TFT LCD

RoHS Compliant



Description

MP010830 is a 4.3 (16:9) inch diagonally measured active display with high resolution WXGA 800x480 display and high brightness. This model is composed of a TFT LCD panel, backlight system, a projected capacitive touch panel and HDMI interface. It is designed to make Raspberry Pi usage easy. You can simply use this TFT display with your Raspberry Pi, or also you can use this as computer display with any device which has HDMI output. This 5.0" TFT model comes in 800 × 480 resolution that would be great for embedded computing usage too.

Features

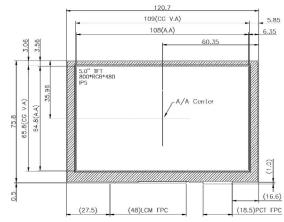
No.	ltem	Specification	Unit
1	Panel Size	5"	Inch
2	Number of Pixels	800 (W) × RGB × 480 (H)	Pixels
3	Active Area	108 (W) × 64.8 (H)	mm
4	Pixel Pitch	0.135 (W) × 0.135 (H)	mm
5	Outline Dimension	120.7 (W) × 75.8 (H) × 19.2 (T)	mm
6	Number of Colors	16.7M	
7	Display Mode	IPS / Normally Black / Transmissive	
8	View Direction	Free direction	
9	Display Format	RGB vertical stripe	
10	Surface Treatment	Surface Treatment Clear (7H)	
11	Contrast Ratio	600 (Typ.)	
12	Luminance (cd/m^2)	850 (Typ.)	cd/m2
13	Video Input Interface	HDMI (Compliance HDMI V1.4)	
14	Backlight	White LED	
15	Operation Temperature	-30 to 70	°C
16	Storage Temperature	-30 to 80	°C
17	Weight	(125)	g

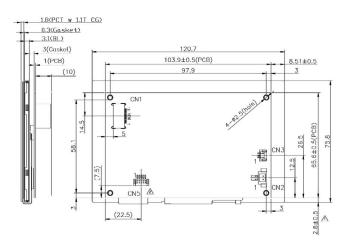


TFT LCD

multicomp PRO

Mechanical Specification





Pin Description

HDMI (CN1)

I1) [HDMI A TYPE: A111974-2-01-R or compatible]

Pin No.	Symbol	I/O	Function
1	TMDS 2+	Ι	TMDS Data2+
2	GND	Р	TMDS Data2 Shield
3	TMDS 2-	Ι	TMDS Data2–
4	TMDS 1+	Ι	TMDS Data1+
5	GND	Р	TMDS Data1 Shield
6	TMDS 1-	I	TMDS Data1–
7	TMDS 0+	I	TMDS Data0+
8	GND	Р	TMDS Data0 Shield
9	TMDS 0-	I	TMDS Data0–
10	TMDS CLK+	I	TMDS Clock+
11	GND	Р	TMDS Clock Shield
12	TMDS CLK-	Ι	TMDS Clock-
13	N.C.	-	N.C.
14	N.C.	-	N.C.
15	DDC_SCL	I	IIC SCL to EDID ROM
16	DDC_SDA	I/O	IIC SDA to EDID ROM
17	GND	Р	DDC/CEC Ground
18	HD_5V	Р	+5V Power
19	HPD	0	Hot Plug Detect



Power Input and PCT Control (CN4) [WAFER P1.25mm: 1251-05-ST-SE or compatible]

Pin No.	Symbol	I/O	Function
1	GND -EARTH	_	Earth Ground (Shield)
2	VDD_5V	Р	Power supply +5V for LCM and USB I/F
3	GND		Power Ground
4	D+	I/O	USB data +
5	D-	1/0	USB data -

Back-light Control(CN3) [WAFER P1.25mm: 1251-03-ST-SE or compatible]

Pin No.	Symbol	I/O	Function	Note
1	GND	Р	Ground	
2	PWM	I	Back-light Dimming control (internal pull up to 3.3V)	*1
3	NC	-	No connection.	

Absolute Maximum Ratings

Electrical Absolute Rating HDMI TFT LCD Module

ltem	Symbol	Values		Unit	
nem	Symbol	Min	Max.	Unit	
Power supply voltage	5V	4.5	5.5	V	

Environment Absolute Rating

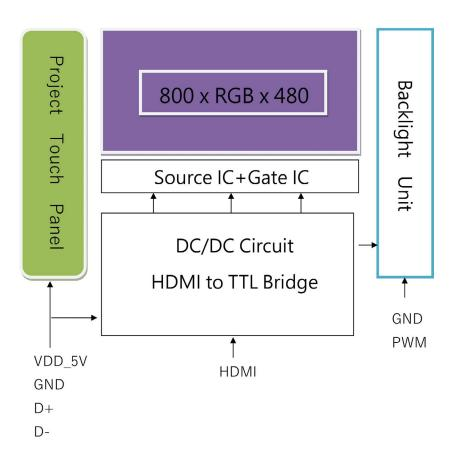
ltem	Symbol	Val	ues	- Unit	Note
nem	Symbol	Min	Max.		note
Operating Temperature	Тор	-30	70	°C	Ambient temperature
Storage Temperature	Tst	-30	80		



TFT LCD

Block Diagram

TFT LCD Module



Electrical Characteristics

HDMI TFT LCD Module

Item	Symbol		Values	Unit	Note	
item	Symbol	Min	Тур.	Max.		Note
Supply Voltage	5V	4.5	5	5.5	V	
PWM frequency		200	-	200K	Hz	
DV/VA Dimming Voltage	VPWM-IH	2	3.3	5	V	
PWM Dimming Voltage	VPWM-IL	-	-	0.8	V	
Supply Current	ICC(5V)	-	440	490	mA	
LED life time		-	50000	-	Hr	(1)

Note

The "LED life time" is defined as the module brightness decrease to 50% original brightness that the ambient temperature is 25°C 60% RH.



Porojected Capacitive Touch Panel Specification

Main Feature

ltem	Specification	Unit
Screen Size	5 inch	Diagonal
Туре	Transparent Type Projected Capacitive	
Input Mode	Human's Finger	
Finger	5	
Interface	USB 2.0	
Operating system OS	Windows / Linux / Android	
Cover glass pencil-hardness	7H	
Response time	25	ms
Driver IC	FT5426	

Optical Characteristics

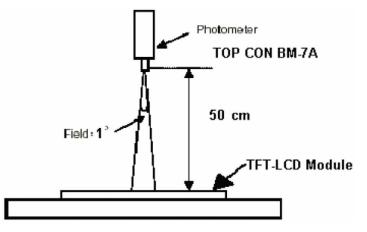
Ite	m	Symbol	Condition	Min.	Тур.	Max.	Unit
Bright	Brightness			680	850		cd/m2
Unifor	rmity	B-uni	Note1, Note 3,	70	75	-	%
Contras	t Ratio	CR	(θ= 0°,	500	600		
Respons	Response Time		Normal		30	40	ms
Colour	White	Wx	Viewing Angle)	0.26	0.31	0.36	
Chromaticity		Wy		0.28	0.33	0.38]
	Horizontal	θx+					
		θx-	Center	70	80		
View angle	Vertical -	θΥ+	CR≥10	70			
		θΥ-					

Note: The following optical specifications shall be measured in a darkroom or equivalent state (ambient luminance $\leq 1 \text{ lux}$, and at room temperature). The operation temperature is 25°C±2°C. The measurement method is shown in Note1.





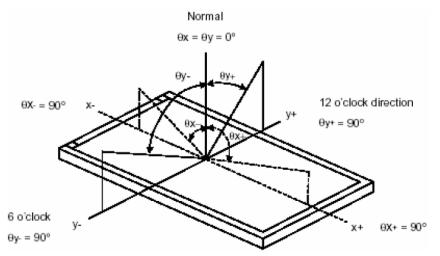
Note1: The method of optical measurement



Note2: Measured at the center area of the panel and at the viewing angle of the $\theta x=\theta y=0^{\circ}$ Note3: Definition of Contrast Ratio (CR):

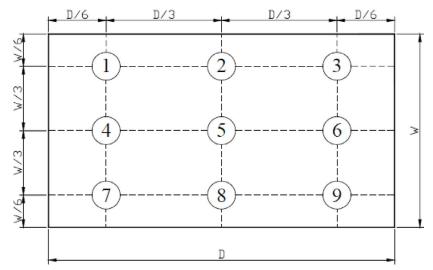
CR = Luminance with all pixels in white state ÷ Luminance with all pixels in Black state

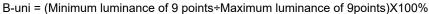
Definition of Viewing Angle





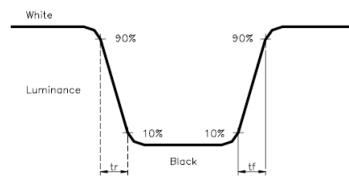
Definition of Brightness Uniformity (B-uni)





Note 6: Definition of Response Time:

The Response Time is set initially by defining the "Rising Time (Tr)" and the "Falling Time (Tf)" respectively. Tr and Tf are defined as following figure



Note 7: Definition of Chromaticity:

The color coordinates (Wx,Wy),(Rx,Ry),(Gx,Gy),and (Bx,By) are obtained with all pixels in the viewing field at white, red, green, and blue states, respectively.

Part Number Table

Description	Part Number
TFT LCD, Capacitive Touch Panel, 5", HDMI, 800 × 480	MP010830

Important Notice : This data sheet and its contents (the "Information") belong to the members of the AVNET group of companies (the "Group") or are licensed to it. No licence is granted for the use of it other than for information purposes in connection with the products to which it relates. No licence of any intellectual property rights is granted. The Information is subject to change without notice and replaces all data sheets previously supplied. The Information supplied is believed to be accurate but the Group assumes no responsibility for its accuracy or completeness, any error in or omission from it or for any use made of it. Users of this data sheet should check for themselves the Information and the suitability of the products for white any assumptions based on information included or omitted. Liability for loss or damage resulting from any reliance on the Information or use of it (including liability resulting from negligence or where the Group was aware of the possibility of such loss or damage arising) is excluded. This will not operate to limit or restrict the Group's liability for death or personal injury resulting from its negligence. Multicomp Pro is the registered trademark of Premier Farnell Limited 2019.

