



## **Datasheet**

# D.C. Milliohm Meter

Stock No.: Model:

1225156 RM-805

1225157 RM-804 GPIB

1225158 RM-804



## **FEATURES**

- 50,000 Counts Display
- 3.5" (320 x 240) TFT LCD Display
- . High Accuracy of 0.05% Precision
- 1Amp Test Current, 1μΩ Resolution
- · Fast Measurement of 60 Readings Per Second
- Four wire Resistance Measurement
- Temperature Compensation Measurement Function
- Delayed Measurement
- 20 sets of Panel Setting Memory
- Dry Circuit (RM-805 Only)
- Drive Modes: DC+/DC-, Pulsed, PWM, Zero (RM-805 Only)
- Interface: USB Device, RS-232C, Handler/Scan/EXT I/O, and GPIB(Option)






## Ideal Equipment for Low-Resistance Measurement

RS PRO launch a new series of D.C. milliohm meter — RM-804/805, which abundantly feature 3.5-inch TFT display, maximum 50,000 counts measurement display, the rapid sampling rate of 60 readings per second, optimum 0.05% measurement precision, four wire measurement method as well as the temperature measurement and temperature compensation measurement function to meet the requirement of low resistance measurement application. The RM-805 also includes various drive modes and Dry circuit for contact resistance measurement applications. More features, including 20 sets of panel setting memory and many external control interface such as RS-232C, USB, Handler/ Scan/EXT IO or GPIB (option), greatly elevate RM-804/805 milliohm meter's convenience on practical applications.

RM-804/805 adopt 3.5-inch color LCD to enhance the clarity of measurement results and to provide display for related setting criteria that tremendously brings up the completeness of test information. Additionally, RM-804/805, with the optimum 0.05% precision, augment the measurement speed to 60 sampling rate per second and maintain the display digits of five instead of four despite of different speed selections. Furthermore, the independent functionality keys and direction keys together increase the operational convenience which allows users to complete their measurement tasks with intuitive convenience and speed.

RM-805 provides Dry circuit and various drive modes (DC+, DC-, Pulsed, PWM) for measurement applications on different materials. The pulsed current output mode is suitable for interacting conductors of different materials and this output mode is to reduce the thermal EMF influence, which is caused by electric potential difference generated from different conductors acting on different temperatures while conducting low resistance measurements. The DC+ and DC- output modes are best for the measurement requirements of inductive components. The PWM output mode, ideal for changing temperature sensitive materials, can avoid resistance value variation which is due to over load happened on current measurement for a long period of time. During the DC+, DC- and Pulsed drive is supplied; the Dry circuit can work with them also. Dry circuit can limit the applied voltage under the open circuit voltage of 20mV to avoid over voltage occurred on the both ends of components. The over voltage will damage the oxide coating and the thin layer of contact surface, as a result, the validity of measurement will then be ruined. For instance, contact resistance of connector measurement is one of the applications.

With respect to connecting the external control, RM-804/805 provide a D-sub 25-pin combined interface to execute, according to the functionalities, Handler, Scan or EXT IO for respectively connecting to a sorting machine; connecting to an external on-off switch, and directly conducting external trigger control. For remote control and measurement result retrieval requirements, RM-804/805 also provide various interface selections such as RS-232C, USB, and GPIB (RM-804(option)/RM-805(standard) interface.







## A. FUNCTIONALITIES



In terms of the basic functionalities and specifications, RM-804/805 support resistance measurement range, 1A test current resistance measurement range, 1A test current (maximum), four wire measurement method, temperature probe (option, accessory model: PT-100) for temperature measurement and temperature compensation measurement, etc. To simply put it, the brand new RM-804/805 not only provide better display interface, fast measurement (60 readings per second), but also collocate with standard communications interface (RS-232C/USB device) to facilitate users in accomplishing measurement tasks rapidly.

## B. FASTER MEASUREMENT WITHOUT SACRIFICING RESOLUTION

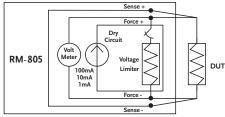




RM-804/805 has two measurement speed selections, which are Fast reaching 60 readings per second, and Slow 10 readings per second. A major departure from the past, users, in the past, had to juggle between speed and display resolution. RM-804/805 will not affect resolution despite of any speed selections and will maintain the highest display digits. In other words, reading resolution will not be changed by changing speed and the display digits remain the same.

## C. DRY CIRCUIT TEST FOR RM-805 ONLY

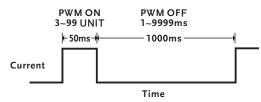
## Dry Circuit



Dry circuit is to limit test voltage and current to certain levels which will not cause contact points to produce physically or electrically changed circuit and its most frequently used application is contact resistance of connector measurement. Based upon MIL-STD-1344 method 3002-1 low signal level contact resistance, tests must be applied under the maximum open circuit voltage of 20mV (or lower), and short circuit current of 100mA (or lower) to avoid over voltage for the both ends of components. The over voltage will damage the oxide coating and the thin layer of contact surface, as a result, the validity of measurement will then be ruined. RM-805 provides three levels  $(500m\,\Omega:100mA/5\,\Omega:100mA/5\,\Omega:10mA)$  to limit open circuit voltage at 20mV to execute Dry circuit tests.

## D. VARIOUS DRIVE MODES FOR RM-805 ONLY

#### **PWM Mode**



1 UNIT: at 60Hz=16.6ms, at 50Hz=20ms

RM-805 provides various current output drive modes to satisfy diversified and accurate low resistance measurement applications. For instance, for interacting conductors of different materials, the pulsed current output mode can be applied to reduce the thermal EMF influence, which is caused by different conductors acting on different temperatures. The PWM output mode, ideal for changing temperature sensitive materials, can avoid resistance value variation which is due to over load on large current measurement in a long period of time. The DC + and DC- output modes are best for the measurement requirements of inductive components.

## STANDARD INTERFACE FOR CONTROL AND COMMUNICATIONS



With respect to connecting the external control, RM-804/805 provide a D-sub 25-pin composite interface to execute, according to the functionalities, Handler, Scan or EXT IO for connecting to a sorting machine; connecting to an external on-off switch, and directly conducting external trigger control

espectively. For remote control and measurement result retrieval requirements, RM-804/805 also provide various interface selections such as RS-232C, USB, and GPIB RM-804(option)/RM-805(standard) interface.





SPECIFICATIONS					
		RM-804		RM-805	
DISPLAY		50,000 counts			
SAMPLING RATE	Slow Fast	10 readings / s 60 readings / s			
RESISTANCE MEASUREMENT	Range/Test Current (fixed)	50Ω / 10mA 50	00mΩ / 100mA 00Ω / 1mA 00kΩ / 10μA	5Ω / 100mA 5kΩ / 100μA 5MΩ / 1μA	
	Accuracy	$50m\Omega$ : (0.1% reading + 0.02% of range) $500m\Omega \sim 50\Omega$ : (0.05% reading + 0.02% of range) $500\Omega \sim 500k\Omega$ : (0.05% reading + 0.008% of range) $5M\Omega$ : (0.2% reading + 0.008% of range)			
	Resolution	$1\mu\Omega, 10\mu\Omega, 100\mu\Omega, 1m\Omega, 10m\Omega, 100m\Omega, 1\Omega, 10\Omega, 100\Omega$			
TEMPERATURE	Range Accuracy Resolution	-50°C~399.9°C -10°C~40°C:0.3% 0.5°C; Other:0.3% 1.0°C 0.1°C			
DRY CIRCUIT				Open circuit less than 20mV; For $500m\Omega$ , $5\Omega$ , $50\Omega$ range only	
DRIVE MODE	DC+ / DC- PULSED PWM ZERO	_		Yes	
OTHER FUNCTIONS		Trigger-Internal, Manual, External \ Math-ABS, REL, %, TC \ Hi/LoAverage 2~10 times \ Measured delay \ Go/No-Go \ TC for TransformerDiode \ Continuity beeper \ Sorting (only for RM-805)			
INTERFACE	USB RS-232C HANDLER/SCAN/EXT I/O GPIB	Standard Standard Standard Option		Standard Standard Standard Standard	<u>.</u> d
DISPLAY		3.5"(320 x 240) TFT LCD			
MEMORY		20 sets for panel setting			
POWER SOURCE		AC 100 ~ 240 V, 50/60Hz			
COMSUMPTION		25VA (max.)			
DIMENSIONS & WEIGHT		223 (W) x 102 (H) x 283 (D) mm ; Approx. 3kg			

Specifications subject to change without notice.

## ORDERING INFORMATION

RM-805 D.C. Milliohm Meter(Handler/RS-232C/USB Device/GPIB)
RM-804 with GPIB D.C. Milliohm Meter(Handler/RS-232C/USB Device/Opt.01 GPIB)
RM-804 D.C. Milliohm Meter(Handler/RS-232C/USB Device)

### **ACCESSORIES**

Quick Start Guide x 1, Power cord x 1, Test lead GTL-308 x 1, CD x1 (complete user manual)

Opt. 1 GPIB Card (only for RM-804 and must be installed at factory before shipment)

### OPTIONAL ASSESSORIES

PT-100 Platinum Temperature Probe
GTL-232 RS-232C cable 9-pin, F-F type, approx. 2000mm
GTL-248 GPIB cable approx. 2000mm

GTL-251 GPIB-USB-HS (high speed) adaptor

GTL-308 Test lead





P. O. Box 99 Corby Northants NN17 9RS England Tel:+44(0)1536 201234