



ENGLISH

Datasheet

ANSI Miniature Thermocouple Connector Quick Wire Panel Mount Socket with Stainless Steel Bracket

Types K, J, T, E, N, R/S & B (ANSI Colour code)




- Miniature size sockets supplied with stainless steel brackets
- Suitable with RS range of aluminium faceplates (see accessories below)
- Available in Thermocouple Types K, J, T, E, N, R/S & B
- For Types K, J, T, E & N contacts are made from true Thermocouple alloys
- R/S type has compensating copper/copper nickel alloy contacts (for R or S Type Thermocouples)
- B type has compensating copper/copper contacts (for B Type Thermocouples)
- Colour coded in accordance with ANSI specification
- Maximum continuous operating temperature 220°C

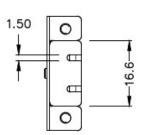
T/C Type	Colour Code (ANSI)	+Positive Contact (alloy type)	-Negative Contact (alloy type)	Allied code	RS order Code
K	Yellow	+Nickel Chromium	-Nickel Alloy	70652161	769-1246
J	Black	+Iron	-Copper Nickel	70652157	769-1243
Т	Blue	+Copper	-Copper Nickel	70652162	769-1252
E	Violet	+Nickel Chromium	-Copper Nickel	70652157	769-1234
N	Orange	+Nickel/Chro/Silicon	-Nickel Silicon	70652159	769-1240
R/S	Green	+Copper	-Copper Alloy	70652164	769-1259
В	Grey	+Copper	-Copper	70652156	769-1230

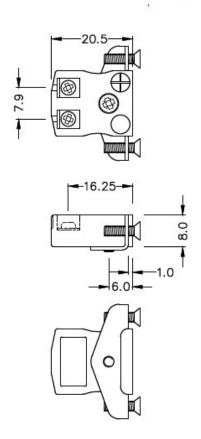
Accessories

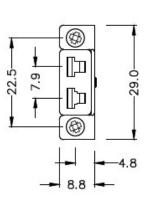
- Aluminium Faceplates in 4 different sizes:

WAY	MINI OR STANDARD	PRODUCT CODE	ALLIED CODE	RS ORDER NUMBER
2	MINIATURE	2 WAY SSPF MINI PANEL	70646186	611-8191
4	MINIATURE	4 WAY SSPF MINI PANEL	70646188	611-8214
6	MINIATURE	6 WAY SSPF MINI PANEL	70646187	611-8208 (shown below)
12	MINIATURE	12 WAY SSPF MINI PANEL	70646189	611-8220









Miniature Socket - Quick Wire with stainless steel mounting bracket (dimensions in mm)

Making your own Thermocouples?

L60 Thermocouple & Fine Wire Welder



The Thermocouple Welder is a compact, simple-to-use instrument designed for thermocouple and fine wire welding

It is primarily designed for use by sensor manufacturers to produce commercial grade thermocouple junctions; it is ideal for producing large numbers of exposed junction thermocouples for test and development laboratories. The L60 Thermocouple Welder is ideally suited to transducer and RTD extension lead attachment

Use of the Thermocouple Welder does not require special skills and most operatives will be capable of producing quality work with little practice. The instrument is supplied with a full range of user accessories including a footswitch

Suitable for use with wires of up to 1.1mm diameter an argon gas shield facility is included but a satisfactory thermocouple junction is produced without the need for argon. The output energy of the L60 Thermocouple Welder can be varied up to 60 Joules

- Simple to use Thermocouple Welder
- Designed for the production of commercial grade thermocouple junctions (See below for range of thermocouple cables)
- Also suitable for other fine wire work
- Front panel or footswitch operation
- · Argon gas shield facility

Supplied complete with the following accessories:

- Wire Holding Pliers & Lead
- Safety Glasses
- Magnifying Eyeglass
- Carbon Electrodes
- Spare 2A Fuse
- Argon Hose
- Mains Lead
- Footswitch for greater ease of use



Carbon Electrode

ORDERING INFORMATION

MODELAllied CodeRS ORDER NUMBERFINE WIRE WELDER70825788363-0351Spare Carbon Electrodes (x5) for 1.1mm 250V Fine Wire Welder70656473814-0184

SPECIFICATIONS

General

Energy Output 0-60 Joules Welding Capacity Wires up to 1.1mm diameter Duty Cycle Minimum 5-10 welds/min

MECHANICAL

Physical Dimensions 220mm Wide x 120mm High x 250mm Depth Weight 4kg

ELECTRICAL

Power Supply 110-120 Vac or 220-250 Vac, 50-60Hz Power Consumption Max 170VA dropping to 20VA during charging

MAINTENANCE

Apart from keeping the electrode in good order, no other maintenance is required

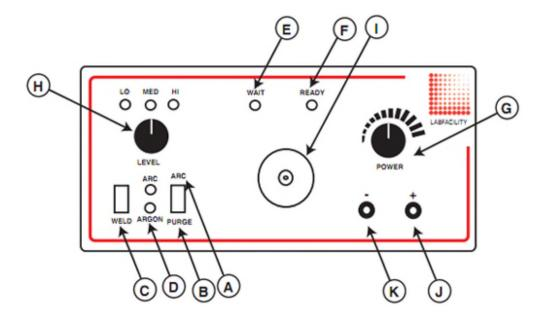
(Front View)



(Rear View)



Thermocouple Welder Controls



Α	Arc	Argon gas and weld current controlled by the "Weld" switch. LED indication
В	Purge	Allows the gas line and electrode shield to be purged of air prior to a new welding period
С	Weld Switch	Initiates a welding operation (in "arc" mode also opens the Argon valve)
D	Argon LED	Indicates when the Argon control valve is open and gas is flowing
E	Wait LED	Glows when weld charge is building
F	Ready LED	"Ready to Weld" indication
G	Power	Rotary control of the capacitor charge voltage
Н	Level Selector	Selects the total capacitance available giving the following
		values with LED indication
		W W

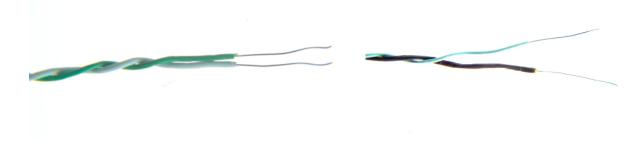
"LO" = 0 to 6 Joules "MED" = 0 to 28 Joules "HI" = 0 to 64 Joules

I Electrode Holder Holds the replaceable carbon electrode which is accessible by removing the outer Argon Shield

J Red Socket Output socket for using the pliers suppliedK Black Socket Output socket, this provides an additional earth

IEC PTFE Insulated Twin Twisted Pair Thermocouple Cable

Available in Thermocouple Types K, J T & N



Type 'K' Type 'T'

- PTFE twin twisted pair for extending or making simple thermocouples
- Single pair of PTFE insulated conductors twisted together
- Good mechanical strength and flexibility, resistant to oils, acids and other adverse fluids
- Suitable for steam & pressure applications, autoclaves, sterilizers etc.
- 25 & 50 metre reel lengths
- Tolerance Class 1 for optimum accuracy
- Insulation rating -75°C to 260°C
- Colour coded to IEC-584-3

T/C Type	Conductors	Cores	Reel Length	Allied code	RS order code
J	1/0.2mm	+Black/-White	25 metres	70657194	827-5980
	1/0.2mm	+Black/-White	50 metres	70657195	827-5984
J J K K T T	1/0.315mm 1/0.315mm 1/0.315mm 1/0.315mm 1/0.315mm 1/0.315mm	+Black/-White +Black/-White +Green/-White +Green/-White +Brown/-White	25 metres 50 metres 25 metres 50 metres 25 metres 50 metres	70657198 70657199 70657200 70657205 70657208 70657206	827-5993 827-5996 827-6000 827-6019 827-6028 827-6022
J	1/0.508mm	+Black/-White	25 metres	70657197	827-5990
J	1/0.508mm	+Black/-White	50 metres	70657201	827-6003
K	1/0.508mm	+Green/-White	25 metres	70657203	827-6012
K	1/0.508mm	+Green/-White	50 metres	70657204	827-6016
J	7/0.2mm	+Black/-White	25 metres	70657202	827-6006
K	7/0.2mm	+Green/-White	25 metres	70657207	827-6025
T	7/0.2mm	+Brown/-White	25 metres	70657209	827-6031
N	7/0.2mm	+Pink/-White	25 metres	70657210	827-6034

IEC PVC Insulated Flat Pair Thermocouple Extension & Compensating Cable

PVC Insulated Flat Pair (to IEC-584)



- PVC insulated flat pair construction
- Conductors laid flat PVC insulated with overall PVC sheath
- All round general purpose cable, both waterproof and very flexible
- Thermocouple extension types for K, J, T & N

- Compensating types VX (KCB) & U (RCA) for types K & R/S Thermocouples respectively
- Stranded conductors available, either 7/0.2mm or 13/0.2mm
- Available in 10, 25, 100 & 200 metre lengths
- Tolerance Class 2
- Insulation rating -10°C to 105°C
- Colour code (cores & jacket) to IEC-584-3

	Conductors	Cores	Jacket	Reel Length	Allied Code	RS order code		
Extension:								
KX	7/0.2mm	+Green/-White	Green	10 metres	70657084	827-5615		
KX	7/0.2mm	+Green/-White	Green	25 metres	70641729	236-3820		
KX	7/0.2mm	+Green/-White	Green	50 metres	70657085	827-5619		
KX	7/0.2mm	+Green/-White	Green	100 metres	70646156	611-7889		
KX	7/0.2mm	+Green/-White	Green	200 metres	70657088	827-5628		
JX	7/0.2mm	+Black/-White	Black	10 metres	70641640	219-4753		
JX	7/0.2mm	+Black/-White	Black	25 metres	70657078	827-5592		
JX	7/0.2mm	+Black/-White	Black	50 metres	70657079	827-5596		
JX	7/0.2mm	+Black/-White	Black	100 metres	70641737	236-3915		
JX	7/0.2mm	+Black/-White	Black	200 metres	70657081	827-5606		
TX	7/0.2mm	+Brown/-White	Brown	10 metres	70641637	219-4703		
TX	7/0.2mm	+Brown/-White	Brown	25 metres	70641734	236-3870		
TX	7/0.2mm	+Brown/-White	Brown	50 metres	70657095	827-5653		
TX	7/0.2mm	+Brown/-White	Brown	100 metres	70651749	762-1146		
TX	7/0.2mm	+Brown/-White	Brown	200 metres	70657098	827-5662		
NX	7/0.2mm	+Pink/-White	Pink	10 metres	70641635	219-4668		
NX	7/0.2mm	+Pink/-White	Pink	25 metres	70657091	827-5637		
NX	7/0.2mm	+Pink/-White	Pink	50 metres	70657089	827-5631		
NX	7/0.2mm	+Pink/-White	Pink	100 metres	70657092	827-5640		

	Conductors	Cores	Jacket	Reel Length	Allied Code	RS order code
Compensating:						
VX (KCB)	7/0.2mm	+Green/-White	Green	10 metres	70657082	827-5609
VX (KCB)	7/0.2mm	+Green/-White	Green	25 metres	70641629	219-4551
VX (KCB)	7/0.2mm	+Green/-White	Green	50 metres	70657080	827-5603
VX (KCB)	7/0.2mm	+Green/-White	Green	100 metres	70641630	219-4573
VX (KCB)	7/0.2mm	+Green/-White	Green	200 metres	70657083	827-5612
VX (KCB)	13/0.2mm	+Green/-White	Green	10 metres	70657086	827-5621
VX (KCB)	13/0.2mm	+Green/-White	Green	25 metres	70657087	827-5625
VX (KCB)	13/0.2mm	+Green/-White	Green	50 metres	70657090	827-5634
VX (KCB)	13/0.2mm	+Green/-White	Green	100 metres	70651750	762-1152
U (RCA)	7/0.2mm	+Orange/-White	Orange	10 metres	70657096	827-5656
U (RCA)	7/0.2mm	+Orange/-White	Orange	25 metres	70646158	611-7902
U (RCA)	7/0.2mm	+Orange/-White	Orange	50 metres	70657097	827-5659
U (RCA)	13/0.2mm	+Orange/-White	Orange	10 metres	70641641	219-4769
U (RCA)	13/0.2mm	+Orange/-White	Orange	25 metres	70657093	827-5643
U (RCA) RS050/0816	13/0.2mm	+Orange/-White	Orange	50 metres	70657094	827-5647

IEC PTFE Single Shot Thermocouple Cable

Type K, 10 metre reel




- Thermocouple type K
- 10 metre spool length
- 7/0.2mm diameter conductor
- Operating range: -75°C to +250°C
- Teflon insulated single shot construction
- Resistant to chemicals, oils and fliuds
- Suitable for aerospace applications and is widly used in autoclaves
- Colour coded to IEC-584-3

Туре	Outer	Length	Allied code	RS Code
K	Green/White	10 metres	70657216	827-6053

ANSI PFA Insulated Twin Twisted Pair Thermocouple Cable

Available in Thermocouple Types K & T (ANSI MC96.1)



- PFA Teflon® twin twisted pair for extending or making simple thermocouples
- Single pair of PFA insulated conductors twisted together
- Good mechanical strength and flexibility, resistant to oils, acids and other adverse fluids, gasses, steam etc.
- Thermocouple types K & T with 1/0.2mm OR 1/0.3 conductors. 7/0.2mm option available for type K
- 25, 50 & 100 metre reel lengths
- Tolerance Class 1 for optimum accuracy


RS050/0816

- Insulation rating -75°C to 260°C
- Colour coded to ANSI MC96.1

T/C Type	Conductors	Cores	Reel Length 25 metres 50 metres 100 metres	Allied code	RS order code
KX	1/0.2mm	+Yellow/-Red		70656106	814-0030
KX	1/0.2mm	+Yellow/-Red		70656111	814-0049
KX	1/0.2mm	+Yellow/-Red		70656109	814-0042
KX	7/0.2mm	+Yellow/-Red	25 metres	70656110	814-0046
KX	7/0.2mm	+Yellow/-Red	50 metres	70656113	814-0055
KX	7/0.2mm	+Yellow/-Red	100 metres	70656114	814-0058
KX	1/0.3mm	+Yellow/-Red	25 metres	70656104	814-0024
KX	1/0.3mm	+Yellow/-Red	50 metres	70656107	814-0033
KX	1/0.3mm	+Yellow/-Red	100 metres	70656108	814-0036
TX	1/0.3mm	+Blue/-Red	25 metres	70656121	814-0080
TX	1/0.3mm	+Blue/-Red	50 metres	70656126	814-0099
TX	1/0.3mm	+Blue/-Red	100 metres	70656124	814-0092
TX	1/0.2mm	+Blue/-Red	25 metres	70656125	814-0096
TX	1/0.2mm	+Blue/-Red	50 metres	70656128	814-0106
TX	1/0.2mm	+Blue/-Red	100 metres	70656129	814-0109

ANSI PVC Thermocouple Extension & Compensating Cable

PVC Insulated Flat Pair (ANSI MC96.1)



- PVC insulated flat pair construction
- Conductors laid flat PVC insulated with overall PVC sheath
- All round general purpose cable, both waterproof and very flexible
- Thermocouple extension types for K, J, & T
- Compensating types VX (KCB) for types K Thermocouples
- Stranded conductors available, 7/0.2mm
- Available in 25, 100 & 200 metre lengths
- Tolerance Class 2
- Insulation rating -10°C to 105°C
- Colour code (cores & jacket) to ANSI MC96.1

T/C Type	Conductors	Cores	Jacket	Reel Length	Allied code	RS order code
Extension:						
KX	7/0.2mm	+Yellow/-Red	Yellow	25 m	70656102	814-0018
KX	7/0.2mm	+Yellow/-Red	Yellow	100 m	70656105	814-0027
KX	7/0.2mm	+Yellow/-Red	Yellow	200 m	70656103	814-0020
JX	7/0.2mm	+ White/-Red	Black	25 m	70656096	813-9995
JX	7/0.2mm	+ White/-Red	Black	100 m	70656098	814-0005
JX	7/0.2mm	+ White/-Red	Black	200 m	70656099	814-0008
TX	7/0.2mm	+Blue/-Red	Blue	25 m	70656119	814-0074
TX	7/0.2mm	+Blue/-Red	Blue	100 m	70656122	814-0083
TX	7/0.2mm	+Blue/-Red	Blue	200 m	70656123	814-0086
Compensating	;:					
VX (KCB)	7/0.2mm	+Yellow/-Red	Yellow	25 m	70656127	814-0103
VX (KCB)	7/0.2mm	+Yellow/-Red	Yellow	100 m	70656130	814-0112
VX (KCB)	7/0.2mm	+Yellow/-Red	Yellow	200 m	70656131	814-0115