# multicomp PRO

#### MP002498

### RoHS Compliant

C2 5A+10A 4P+2P Field Install able Cable end Male Crimp Lock

**Specifications** 

**Recommend Cable Diameter** 

Recommend Gland Nut Torque

Ø20,2

**Recommend Cover Torque** 

: IP67

: 5mm to 6mm

: 6 to 7Kg-cm

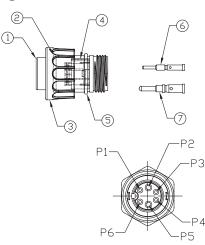
: 9 to 10Kg-cm

(52.7)

**IP** Rating



Diagram





No.	Part Name	Material/Finish	Qty.
1	Housing	Thermoplastic; Colour: Black	
2	O-Ring	Silicone; Colour: Red	
3	Lock Nut	Thermoplastic; Colour: Black	1
4	Base	Thermoplastic; Colour: Black	
5	O-Ring	Silicone; Colour: Red	
6	Contacts (5A)	Copper Alloy; Finish: Au Plated	4
7	Contacts (10A)	Copper Alloy; Finish: Au Plated	2
8	Gasket	Silicone; Colour: Black	
9	Cover	Thermoplastic; Colour: Black	
10	Gland	Silicone; Colour: Green	1
11	Cage	Thermoplastic; Colour: White	
12	Gland Nut	Thermoplastic; Colour: Black	

Dimensions : Millimetres



## **multicomp** PRO

#### MP002499

C2 5A+10A 4P+2P Field Install able Cable to Cable Female Crimp Lock

(4)

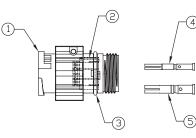
(5)

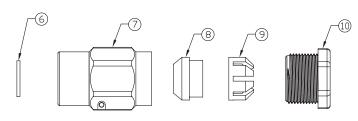


#### **Specifications**

IP Rating	: IP67
Recommend Cable Diameter	: 5mm to 6mm
Recommend Cover Torque	: 6 to 7Kg-cm
Recommend Gland Nut Torque	: 9 to 10Kg-cm

#### Diagram

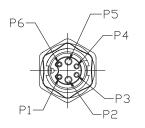




(54.0)

പ ഗ

Ø20. Ø17.



#### Pin Assignment

No.	Part Name	Material/Finish	Qty.
1	Housing	Thermoplastic; Colour: Black	
2	Base	Thermoplastic; Colour: Black	1
3	O-Ring	Silicone; Colour: Red	
4	Contacts (5A)	Copper Alloy; Finish: Au Plated	4
5	Contacts (10A)	Copper Alloy; Finish: Au Plated	2
6	Gasket	Silicone; Colour: Black	
7	Cover	Thermoplastic; Colour: Black	
8	Gland	Silicone; Colour: Green	1
9	Cage	Thermoplastic; Colour: White	
10	Gland Nut	Thermoplastic; Colour: Black	

**Dimensions : Millimetres** 

Newark.com/multicomp-pro Farnell.com/multicomp-pro Element14.com/multicomp-pro



08/12/20 V1.1

# multicomp PRO

#### MP002500

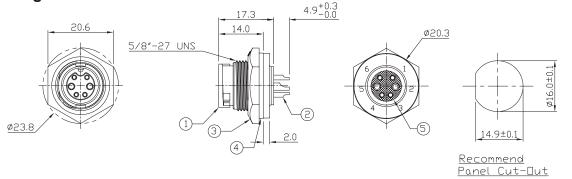
C2 5A+10A 6P Panel Female Solder Lock



#### Specifications

IP Rating: IP67Recommend Panel Thickness: 0.8mm to 4mmRecommend Torque: 9 to 10Kg-cm

Diagram



Dimensions : Millimetres

No.	Part Name	Material/Finish	Qty.
1	Housing	Thermoplastic; Colour: Black	1
2	Contacts	Copper Alloy; Finish: Au Plated	6
3	Hex Nut	Thermoplastic; Colour: Black	1
4	Gasket	Silicone; Colour: Black	
5	Glue	Epoxy; Colour: Black	-



# multicomp PRO

### MP002501

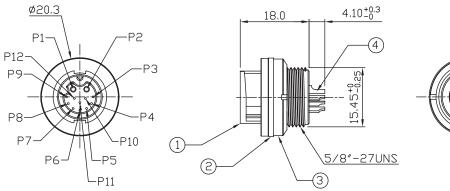
C2 10A+1A 2P+10P Panel Rear Mount Female Solder Lock (Code A)

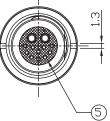


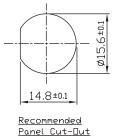
#### Specifications

IP Rating	: IP67
Recommend Panel Thickness	: 0.8mm to 4mm
Recommend Torque	: 9 to 10Kgf-cm

### Diagram







Dimensions : Millimetres

No.	Part Name	Material/Finish	Qty.
1	Housing	Thermoplastic; Colour: Black	
2	Gasket	Silicone; Colour: Black	1
3	Spanner Nut	Thermoplastic; Colour: Black	
4	Contacts	Copper Alloy; Finish: Au Plated	12
5	Glue	Epoxy; Colour: Black	-



## multicomp PRO

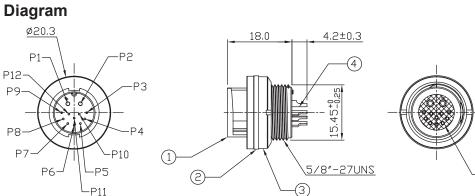
#### MP002502

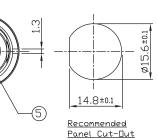
C2 10A+1A 2P+10P Panel Rear Mount Male Solder Lock (Code A)



### Specifications

IP Rating Recommend Panel Thickness Recommend Torque : IP67 : 0.8mm to 3.5mm : 9 to 10Kgf-cm





**Dimensions : Millimetres** 

No.	Part Name	Material/Finish	Qty.
1	Housing	Thermoplastic; Colour: Black	
2	Gasket	Silicone; Colour: Black	1
3	Spanner Nut	Thermoplastic; Colour: Black	
4	Contacts	Copper Alloy; Finish: Au Plated	12
5	Glue	Epoxy; Colour: Black	-



# multicomp PRO

#### MP002503

C2 10A+1A 2P+10P Cable end Female Lock (Code A)

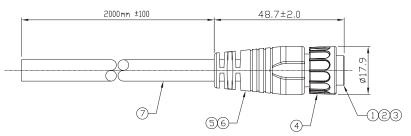


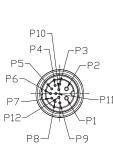
#### Specification

IP Rating

: IP67

### Diagram





	) Black
1	Red
2	Brown
3	
4	Orange
5	Yellow
	Green
6	
7	Blue
	Purple
8	Gray
9	· · · · · · · · · · · · · · · · · · ·
10	White
	Pink
11	
12	Black/White
10	]

Wiring Diagram

#### **Dimensions : Millimetres**

No.	Part Name	Material/Finish	Qty.
1	Housing	Thermoplastic; Colour: Black	1
2	Contacts	Copper Alloy; Finish: Au Plated	12
3	O-Ring	Silicone; Colour: Red	
4	Lock Nut	Thermoplastic; Colour: Black	]
5	Inner Mold	Thermoplastic; Colour: White or Black	
6	Over Mold	PVC; Colour: Black	] '
7	Cable	UL2464 18AWG×2C+26AWG×10C+D+AL/My, OD=8mm; Colour: Black	



## multicomp PRO

#### MP002504

C2 10A+1A 2P+10P Cable end Male Lock (Code A)

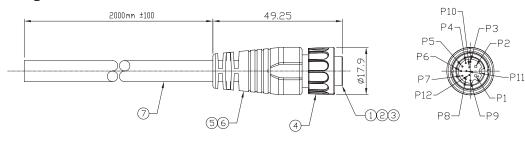


Specification

IP Rating

: IP67

#### Diagram



1	7 Black
	Red
2	Duranus
3	Brown
4	Drange
	Yellow
5	Green
6	
7	Blue
	Purple
8	Gray
9	White
10	white
11	Pink
	Black/White
12	and the second second

Wiring Diagram

Dimensions : Millimetres

No.	Part Name	Material/Finish	Qty.
1	Housing	Thermoplastic; Colour: Black	1
2	Contacts	Copper Alloy; Finish: Au Plated	12
3	O-Ring	Silicone; Colour: Red	
4	Lock Nut	Thermoplastic; Colour: Black	
5	Inner Mold	Thermoplastic; Colour: White or Black	1
6	Over Mold	PVC; Colour: Black	
7	Cable	UL2464 18AWG×2C+26AWG×10C+D+AL/My, OD=8mm; Colour: Black	



# multicomp PRO

#### MP002505

Hybrid C3 15A+2A 2P+2P Panel Female Solder Lock

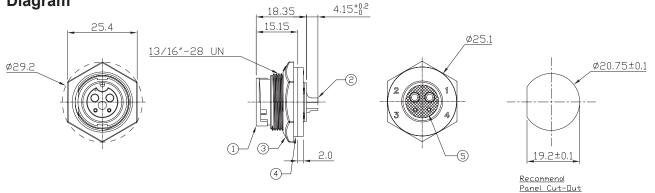


#### Specifications

IP Rating: IP67Recommend Panel Thickness: 0.8mRecommend Torque: 6 to 7

: 0.8mm to 4mm : 6 to 7Kgf-cm

#### Diagram



**Dimensions : Millimetres** 

No.	Part Name	Material/Finish	Qty.
1	Housing	Thermoplastic; Colour: Black	1
2	Contacts	Copper Alloy; Finish: Au Plated	4
3	Hex Nut	Thermoplastic; Colour: Black	1
4	Gasket	Silicone; Colour: Black	
5	Glue	Epoxy; Colour: Black	-



# multicomp PRO

#### MP002506

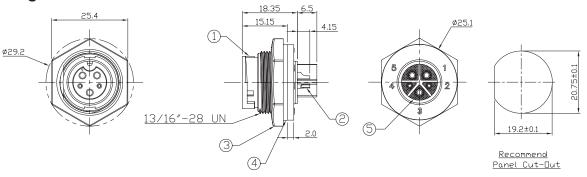
C3 10A+2A 3P+2P Panel Female Solder Lock



### Specifications

IP Rating: IP67Recommend Panel Thickness: 0.8mm to 4mmRecommend Torque: 6 to 7Kgf-cm

#### Diagram



**Dimensions : Millimetres** 

No.	Part Name	Material/Finish	Qty.
1	Housing	Thermoplastic; Colour: Black	1
2	Contacts	Copper Alloy; Finish: Au Plated	5
3	Hex Nut	Thermoplastic; Colour: Black	1
4	Gasket	Silicone; Colour: Black	
5	Glue	Epoxy; Colour: Black	-



# multicomp PRO

#### MP002507

Diagram

2000mm±100

(7)

Hybrid C3 10A+2A 3P+2P Cable End Male Lock with PU Cable



Specification

PR

123

P2

57.7±2.0

56

(4)

: IP67

P5

P1

ø22.5

 1
 Black

 2
 Drange

 3
 Brown

 4
 Yellow

 5
 Red

Wiring Diagram

**Dimensions : Millimetres** 

No.	Part Name	Material/Finish	Qty.
1	Housing	Thermoplastic; Colour: Black	1
2	Contacts	Copper Alloy; Finish: Au Plated	5
3	O-Ring	Silicone; Colour: Red	
4	Lock Nut	Thermoplastic; Colour: Black	
5	Inner Mold	Thermoplastic; Colour: White or Black	1
6	Over Mold	TPE; Colour: Black	
7	Cable	UL20549 16AWG×3C+26AWG×2C+Al/My+D OD=6.9mm, PU, Colour: Black	



# multicomp PRO

#### MP002508

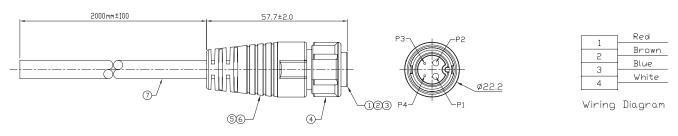
Hybrid C3 15A+2A 2P+2P Cable End Male Lock



Specification

: IP67

### Diagram



Dimensions : Millimetres

No.	Part Name	Material/Finish	Qty.
1	Housing	Thermoplastic; Colour: Black	1
2	Contacts	Copper Alloy; Finish: Au Plated	4
3	O-Ring	Silicone; Colour: Red	
4	Lock Nut	Thermoplastic; Colour: Black	
5	Inner Mold	Thermoplastic; Colour: White or Black	1
6	Over Mold	PVC; Colour: Black	
7	Cable	UL20549 16AWG×3C+26AWG×2C+Al/My+D OD=7.5mm, PU, Colour: Black	



#### **Part Number Table**

Description	Part Number
Circular Connector, 4P+2P, Male, IP67	MP002498
Circular Connector, 4P+2P, Female, IP67	MP002499
Circular Connector, 2P+10P, Female Panel Rear Mount, IP67	MP002501
Circular Connector, 2P+10P, Male Panel Rear Mount, IP67	MP002502
Circular Cable Assembly 10P + 2P Female C2 Panel to Free End, Black, 2m, IP67	MP002503
Circular Cable Assembly 10P + 2P Male C2 Panel to Free End, Black, 2m, IP67	MP002504
Hybrid Circular Connector, 2P+2P, Female, C3 Panel Mount, IP67	MP002505
Circular Connector, 3P+2P, Female, C2 Panel Mount, IP67	MP002506
Circular Cable Assembly, 3P + 2P Male C3 Panel to Free End, Black, 2m, IP67	MP002507
Circular Cable Assembly, 2P + 2P Male C3 Panel to Free End, Black, 2m, IP67	MP002508
Circular Connector, 4P+2P, Female, C2 Panel Mount, IP67	MP002500

Important Notice : This data sheet and its contents (the "Information") belong to the members of the AVNET group of companies (the "Group") or are licensed to it. No licence is granted for the use of it other than for information purposes in connection with the products to which it relates. No licence of any intellectual property rights is granted. The Information is subject to change without notice and replaces all data sheets previously supplied. The Information supplied is believed to be accurate but the Group assumes no responsibility for its accuracy or completeness, any error in or omission from it or for any use made of it. Users of this data sheet should check for themselves the Information and the suitability of the products for their purpose and not make any assumptions based on information included or omitted. Liability for loss or damage resulting from any reliance on the Information or use of it (including liability resulting from negligence or where the Group was aware of the possibility of such loss or damage arising) is excluded. This will not operate to limit or restrict the Group's liability for death or personal injury resulting from its negligence. Multicomp Pro is the registered trademark of Premier Farnell Limited 2019.

