SPECIFICATION FOR APPROVAL

Description	:	Speaker Transducer
Specification No.	:	PKD-7317
Number Of The Edition	:	1.3

CUSTOMER'S APPROVED SIGNATURE			

Approved by	Checked by	Issued by
		Fei 8/11/06'

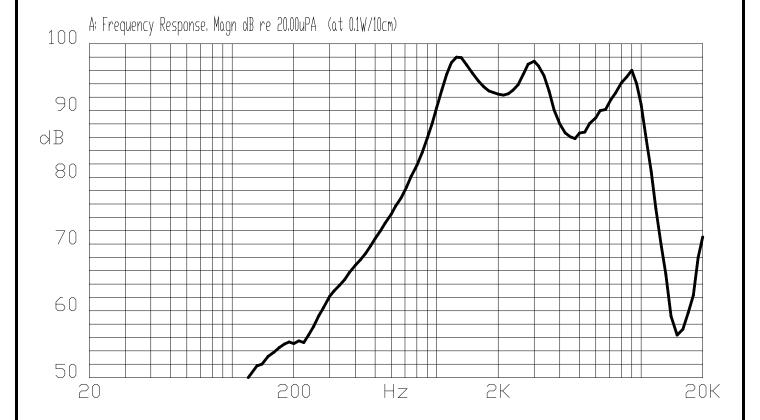
A. SCOPE

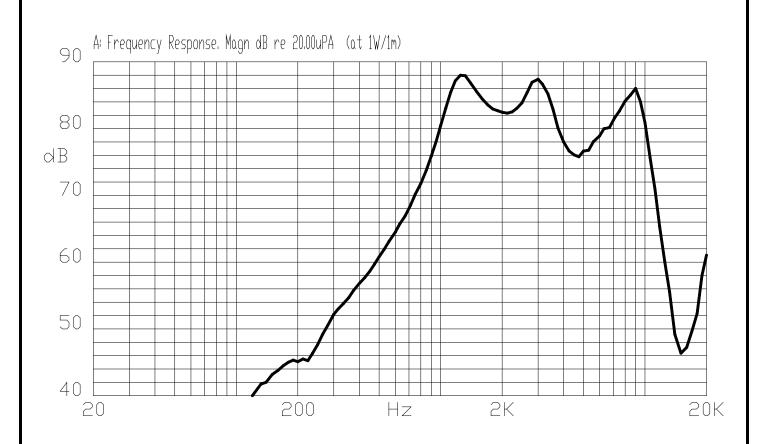
This specification applies speaker, KSSG3108

B. SPECIFICATION

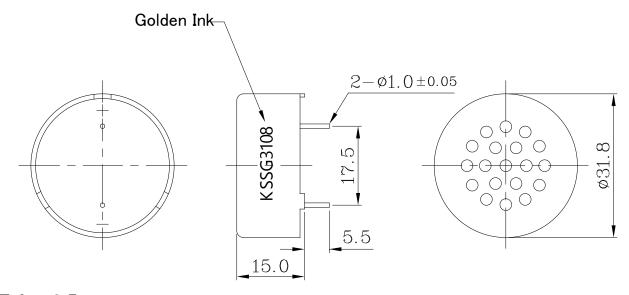
No.	Item	Symbol	Unit	Specification	Condition
1	Dimension		mm	φ 31.8 x 20.5	
2	Power Rating		W	Rated. 0.1 / MAX. 0.2	Maximum Power:IEC-60268-5 Filter 60s On/120s Off 10 Cycles (Room TEMP.)
3	Impedance	Ω	ohm	8 ± 20%	At 1.5kHz 1.0V
4	Resonance Frequency	Fo	Hz	1250 ± 200	At 1.0V
5	Output S.P.L.		dB	95 ± 3dB(0.1w/10cm) 85 ± 3dB(1w/1m)	At 1.5k,2.0k,2.5k,3.0kHz (Average figures)
6	Frequency Rang		Hz	Fo4K	Output S.P.L. ±10dB
7	Distortion		%	10% Max.	At 1kHz , 0.1W
8	Voice Coil		mm		
9	Magnet		mm	φ 16.0 x 7.0 x 2.5	Ferrite
10	Flux Density		Gauss		Min.
11	Operating temp.		$^{\circ}\!\mathbb{C}$	-20 ~ +55	
12	Buzze & Rattle				Not be audible at 0.89V sine wave between Fo ~ 4KHz
13	Weight		g	10.0	
14	Material			ABS UL-94 1/16" HB	
15	Environmental Protection Regulation			RoHS	

C. TYPICAL FREQUENCY RESPONSE CURVE



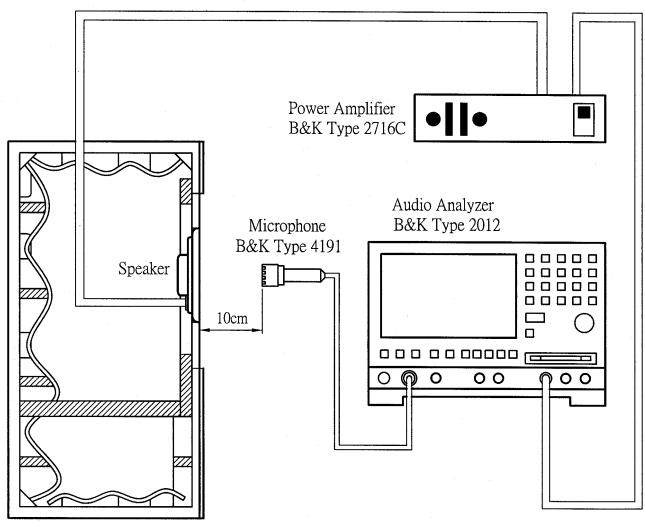


D. APPEARANCE DRAWING



Tol: ± 0.5 Unit: mm

E. MEASUREMENT CIRCUIT



JIS C5531 940mm x 640mm x 1240mm

F. MECHANICAL CHARACTERISTICS

No.	Item	Test condition	Evaluation standard
1	Solderability (Spring Contact excepted) Lead terminals are immersed in rosin for 5 seconds and then immersed in solder bath of +270±5°C for 3±1 seconds		90% min. lead terminals shall be wet with solder. (Except the edge of terminal)
2	Soldering Heat Resistance (Spring Contact excepted)	Resistance Spring Contact body in solder bath of +260±5°C for 3±1 seconds.	
3	Terminal Pull Strength (1) Spring Contact: Applied 3N (0.306kg) load to the Spring Contact for 30 sec. (2) Terminal : Applied 9.8N (1.0kg) load to the Terminal for 30 sec.		No damage and cutting off
4	Vibration Test	Speaker shall be measured after being applied vibration of amplitude of 1.5mm with 10 to 55Hz band of vibration frequency to each of 3 per-pendicular directions for 2 hours.	No obstacle to be harmful to normal operation; damages, cracks, rusts and
5	Drop Test	Drop the speakers contained in normal box onto the board 40mm thick 10 times from the height of 75cm.	distortions. Should not be audible at 0.89V sine wave between Fo ~ 4KHz

G. ENVIRONMENTAL TEST

No.	Item	Test conditions	Evaluation standard
1	High temp. Test	After being placed in a chamber at +55°C for 96 hours	
2	Low temp. Test	After being placed in a chamber at -20°C for 96 hours.	
3	Humidity test	After being placed in a chamber at +40°Cand 90±5% RH relative humidity for 96 hours.	Being placed for 6 hours at
4	Temp. cycle test	The part shall be subjected to 5 cycles. One cycle shall be consist of: +55°C +25°C -20°C 2hrs hr 1hr 2hrs 6hrs 6hrs	+25°C, speaker shall be measured. No obstacle to be harmful to normal operation; damages, cracks, rusts, etc. Should not be audible at 0.89V sine wave between Fo ~ 4KHz. Fo should meet initial one. S.P.L. deviation of unit should be within ±3dB

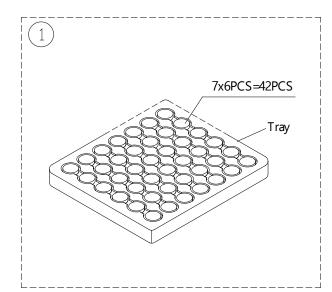
H. RELIABILITY TEST

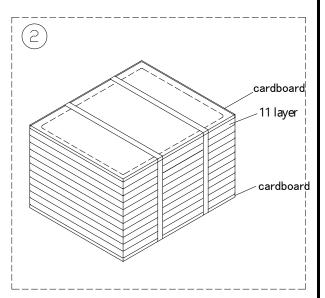
No.	Item	Test conditions	Evaluation standard
1	Load test	0.1W white noise is applied for 24 hours, at room temp.	Being placed for 1 hours at +25°C, speaker shall be measured. No obstacle to be harmful to normal operation; damages, cracks, rusts, etc. Should not be audible at 0.89V sine wave between Fo ~ 4KHz. Fo should meet initial one. S.P.L. deviation of unit should be within ±3dB.

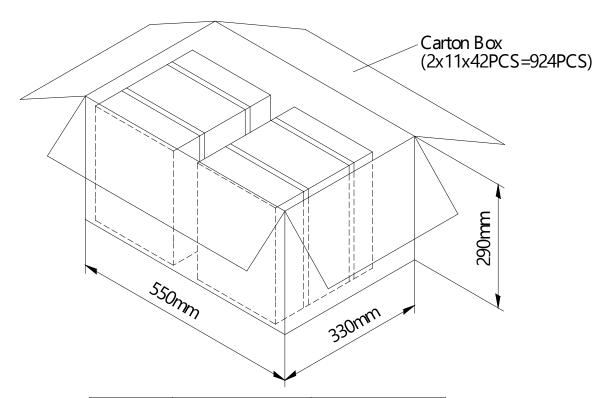
TEST CONDITION.

Standard Test Condition : a) Temperature : $+5 \sim +35^{\circ}$ C b) Humidity : 45-85% c) Pressure : 860-1060mbar Judgement Test Condition: a) Temperature : $+25 \pm 2^{\circ}$ C b) Humidity : 60-70% c) Pressure : 860-1060mbar

I. PACKING STANDARD







	Tray	300mmx255mmx31mm	1x42PCS <i>=</i> 42PCS
Carton Box		550mmx330mmx290mm	2x11x42PCS=924PCS