# multicomp PRO



#### Features:

- Glass Passivated Junction
- · Low Incremental Surge Resistance, Excellent Clamping Capability
- Low Profile Package With Built-In Strain Relief for Surface Mounted Applications
- 600W Peak Pulse Power Capability with a 10/1,000µs Wave Form, Repetition Rate (duty cycle) : 0.01%
- Very Fast Response Time
- High Temperature Soldering Guaranteed : 250°C/10 seconds at Terminals

## **Mechanical Data**

- · Case: JEDEC DO-214AA molded plastic over passivated chip
- Terminals: solder plated, solderable per MIL-STD-750, method 2026
- Polarity : forint-directional types the colour band denotes the cathode, which is positive with respect to the anode under normal TVS operation
- Mounting position: any Weight : 0.007oz, 0.21g

### **Devices for Bidirectional Applications**

For bi-directional devices, use suffix C or CA (e.g. SMAJ10C, SMAJ10CA). Electrical characteristics apply in both directions.

## Maximum Ratings and Thermal Characteristics (T<sub>A</sub>=25°C unless otherwise noted)

| Characteristic  | Symbol   | Value          | Unit |
|---|----------|----------------|------|
| Peak power dissipation with a 10/1,000µs waveform (Note 1,2, Fig.1)                   | Рррм     | Min. 1,500     | W    |
| Peak pulse current with a 10/1,000µs waveform (Note 1)                                | Іррм     | See Next Table | А    |
| Typical thermal resistance, junction to ambient (Note 2)                              | Reja     | 100            | °C/W |
| Peak forward surge current, 8.3ms single half sine-wave uni-directional only (Note 3) | IFSM     | 100            | А    |
| Typical thermal resistance, junction to ambient                                       | Rejl     | 20             | °C/W |
| Operating junction and storage temperature range                                      | ТJ, Tsтg | -55 to +150    | °C   |

#### Note:

(1) Non-repetitive current pules, per Fig. 3 and derated above TA=25 per Fig. 2.

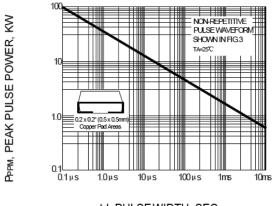
- (2) Mounted on minimum recommended pad layout.
- (3) Mounted on 0.2" × 0.2" (5mm × 5mm) copper pads to each terminal.



|                | Dynamic |      | Vwm         |     | IRM | Іррм  | Vc   |
|----------------|---------|------|-------------|-----|-----|-------|------|
| Part Number    | ١       | /    | <b>@I</b> T |     | Vwм |       | Іррм |
|                | Min.    | Max. | mA          | V   | uA  | Α     | V    |
| SMCJ130A-13-F  | 144     | 159  |             | 130 |     | 7.2   | 209  |
| SMCJ15A-13-F   | 16.7    | 18.5 | а<br>       | 15  |     | 61.5  | 24.4 |
| SMCJ16A-13-F   | 17.8    | 19.7 | а<br>       | 16  | 5   | 57.7  | 26   |
| SMCJ17A-13-F   | 18.9    | 20.9 | 1           | 17  |     | 54.3  | 27.6 |
| SMCJ45A-13-F   | 50      | 55.3 |             | 45  |     | 20.6  | 72.7 |
| SMCJ6.5CA-13-F | 7.22    | 7.98 |             | 6.5 | 500 | 133.9 | 11.2 |
| SMCJ7.5CA-13-F | 8.33    | 9.21 |             | 7.5 | 100 | 116.3 | 12.9 |
| SMCJ9.0CA-13-F | 10      | 11.1 |             | 9.0 | 10  | 97.4  | 15.4 |

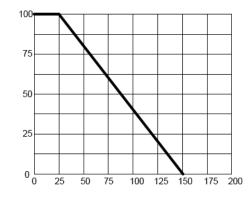
# Electrical Characteristics (T<sub>A</sub> = 25°C)





td, PULSEWIDTH, SEC.

FIG.2 -- PULSE DERATING CURVE

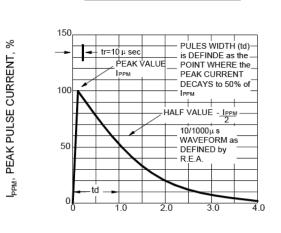


T<sub>A</sub>, AMBIENT TEMPERATURE."C

Newark.com/multicomp-pro Farnell.com/multicomp-pro Element14.com/multicomp-pro



PEAK PULSE POWER (Ppp) OR CURRENT (IPPM) DERATING IN PERCENTAGE, %



%

FIG.3 -- PULSE WAVEFORM

t, TIME, ms

#### FIG.4 -- TYPICAL JUNCTION CAPACITANCE UNIDIRECTIONAL

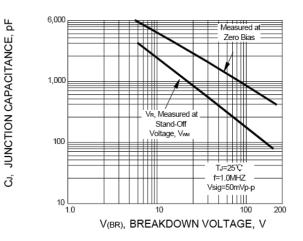


FIG.5 -- TYPICAL TRANSIENT THERMAL IMPEDANCE

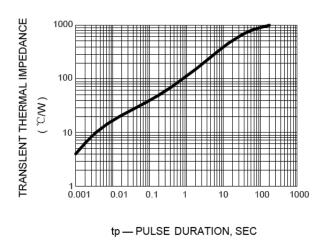
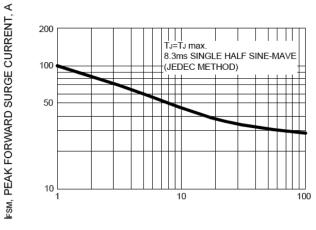


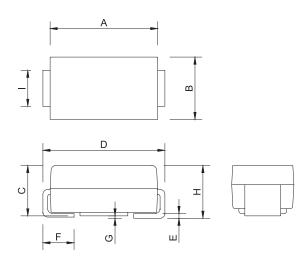
FIG.6 -- MAXIMUM NON-REPETITIVE PEAK FORWARD SURGE CURRENT



NUMBER OF CYCLES AT 60 Hz



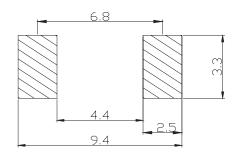
## **Package Outline Dimensions**



| SMC  |           |      |  |  |
|------|-----------|------|--|--|
| Dim. | Min.      | Max. |  |  |
| А    | 6.7       | 7.1  |  |  |
| В    | 5.7       | 6.1  |  |  |
| С    | 2.1       | 2.4  |  |  |
| D    | 7.55      | 80.5 |  |  |
| E    | 0.25 Typ. |      |  |  |
| F    | 1         | 1.6  |  |  |
| G    | 0.2 Max.  |      |  |  |
| Н    | 2.15      | 2.45 |  |  |
| I    | 2.85      | 3.15 |  |  |

**Dimensions : Millimetres** 

## **Soldering Footprint**



Dimensions : Millimetres

## **Package Information**

| Device  | Package       | Shipping               |
|---|---------------|------------------------|
| SMCJ130A-13-F<br>SMCJ15A-13-F<br>SMCJ16A-13-F<br>SMCJ17A-13-F<br>SMCJ45A-13-F<br>SMCJ6.5CA-13-F<br>SMCJ7.5CA-13-F<br>SMCJ9.0CA-13-F | DO-214AC(SMA) | 5,000 / Tape &<br>Reel |



# multicomp PRO

#### Part Number Table

| Description                  | Part Number    |
|------------------------------|----------------|
| Transient Voltage Suppressor | SMCJ130A-13-F  |
|                              | SMCJ15A-13-F   |
|                              | SMCJ16A-13-F   |
|                              | SMCJ17A-13-F   |
|                              | SMCJ45A-13-F   |
|                              | SMCJ6.5CA-13-F |
|                              | SMCJ7.5CA-13-F |
|                              | SMCJ9.0CA-13-F |

Important Notice : This data sheet and its contents (the "Information") belong to the members of the AVNET group of companies (the "Group") or are licensed to it. No licence is granted for the use of it other than for information purposes in connection with the products to which it relates. No licence of any intellectual property rights is granted. The Information is subject to change without notice and replaces all data sheets previously supplied. The Information supplied is believed to be accurate but the Group assumes no responsibility for its accuracy or completeness, any error in or omission from it or for any use made of it. Users of this data sheet should check for themselves the Information or use of it (including liability resulting from negligence or where the Group was aware of the possibility of such loss or damage arising) is excluded. This will not operate to limit or restrict the Group's liability for death or personal injury resulting from its negligence. Multicomp Pro is the registered trademark of Premier Farnell Limited 2019.

