



ENGLISH

Datasheet

Article No:

136-5385 Digital AC Ammeter, 48x96, 1Phase, 1 or 5 Amps AC, Supply 40-300V ac/dc 136-5387 Digital AC Ammeter, 96x96, 1Phase, 1 or 5 Amps AC, Supply 40-300V ac/dc

136-5388 Digital AC Voltmeter, 48x96, 1Phase, 60...600 Volts LN AC, Supply 40-300V ac/dc 136-5389 Digital AC Voltmeter, 96x96, 1Phase, 60...600 Volts LN AC, Supply 40-300V ac/dc

RS Pro







RS Pro

The RS Pro digital panel meters (DPM) have been designed for industrial applications, which frequently require precise and onsite adjustment of the display range. It can be used in industrial automation and for laboratory uses.

Benefits:

- Fast & Easy Installation on panel without any need of external swivel screws (clip-in mounting for 96x96 size only)
- · True RMS measurement.
- 4 Digits ultra bright LED Display (up to 9999).
- On site Programmable CT/PT Ratios.
- User selectable CT Secondary 1A/5A. ·
- User selectable PT Secondary from 60...600 Volts LN AC.
- Wide auxiliary Power Supply which can accept any input between 40V 300V AC/DC.
- Storage of MIN / MAX values.

Product Features

True RMS measurement

The instrument measures distorted waveform up to 15th Harmonic.

On site programmable PT/CT ratios:

It is possible to program primary of external potential Transformer (PT) for Voltage DPM & primary of external Current Transformer (CT) for Current DPM on site via front panel keys by entering into Programming mode.

User selectable CT Secondary 5A/1A

The secondary of external Current Transformer (CT) can be programmed on site to either 5A or 1A for Current DPM using front panel keys.



User selectable PT Secondary

The secondary of external Potential Transformer (PT) can be programmed on site from 660...600 Volts LN AC for Voltage DPM using front panel keys.

User selectable CT Primary

The Primary of current transformer can be programmed on site from 1A to 999kA for Current DPM using front panel keys.

User selectable PT Primary

The Primary of Potential transformer can be programmed on site from 60 VLN to 999 kVLN for Voltage DPM using front panel keys.

Onsite selection of Auto scroll / Fixed Screen

User can set the display in auto scrolling mode or fixed screen mode using front panel keys.

4 digits LED display (up to 9999):

14mm ultra bright 4 digits LED display.

Higher Security

Provides Security with user programmable password protection.



Function keys:

Using two function keys it is possible to Display various parameters in Current and Voltage DPM. These function keys are also used for programming Password, CT/PT Primary & Secondary values, Reset min/max values, Auto ON/OFF mode selection.

Screen No. storage

In case of power failure, the instrument memorizes the last screen stored. For every 1 min. the instrument stores the screen no. in the non-volatile memory.

Min Max storage of parameters possible

The instrument stores minimum and maximum values. Every $60\,\mathrm{sec}$ stored values are updated.

Low back depth

The instrument has very low back depth (behind the panel) of less than 54mm for 96x96 and 68mm for 48x96 type DPM.

Enclosure Protection for dust and water:

Conforms to IP 50 (for front face) IP 20 (for back) & as per IEC60529.

EMC Compatibility

Compliance to International standard IEC 61326.

Interference Emission
 Interference Immunity
 Electrostatic discharge
 IEC 61326-1:2005
 IEC 61326-1:2005
 IEC 61000-4-2 -- 4kV/8kV contact/air. (ESD)

• EM Field : IEC 61000-4-3 -- 10 V/m (80 MHz to 1 GHz)

- 3 V/m (1.4 Ghz to 2 GHz) -- 1 V/m (2 GHz to 2.7 GHz)

Burst : IEC 61000-4-4 -- 2 kV (5/50 ns, 5 kHz)
 Surge : IEC 61000-4-5 -- 1 kVLL/2 kVLN.
 Conducted RF : IEC 61000-4-5 -- 3 V

Conducted RF
 : IEC 61000-4-5 -- 3 V
 (150 kHz to 80 Mhz)

• Rated Power Frequency

magnetic Field : IEC 61000-4-8 -- 30 A/m

• Voltage dip : IEC 61000-4-11 -- 0% during 1 cycle.

-- 40% during 10/12 cycles. -- 70% during 25/30 cycles.

• Short interruptions : IEC 61000-4-11 -

0% during 25/30 cycles. 25 cycles for 50 Hz test. 30 cycles for 60 Hz test.

Technical Specifications

Input Voltage Article No: 136-5388 & 136-5389 Digital AC Voltmeter

Nominal input voltage (AC RMS)

Max continuous input voltage

Nominal input voltage burden

Phase – Neutral 600VL-N AC.

120% of rated value

< 0.3 VA approx.

System PT secondary values 60VLN to 600VLN programmable on site.

System PT primary values 60VLN to 999kVLN programmable on site.

Input Current Article No: 136-5385 & 136-5387 Digital AC Ammeter

Nominal input current 5A AC RMS

 $\begin{array}{ll} \text{System CT secondary values} & 1\text{A \& 5A programmable on site.} \\ \text{System CT primary values} & \text{From 1A up to 999kA (for 1 or 5 Amp)} \end{array}$

Max continuous input current 120% of rated value

Nominal input current burden < 0.2 VA approx. per phase

Auxiliary Supply:

External Aux 40 V - 300V AC/DC (± 5 %)

Frequency range 45 to 65 Hz VA burden 3 VA Approx.

PAGE 2



Technical Specifications Continued

Environmental:

Operating temperature 0 to +50°C
Storage temperature -25°C to +70°C
Relative humidity 0... 90% non-condensing
Warm up time Minimum 3 minute
Shock 15g in 3 planes

Vibration 10... 55 Hz, 0.15mm amplitude

Enclosure:

Front IP 50. Back IP 20.

Dimensions and Weights:

a) 96x96 DPM

 Bezel size
 96 mm x 96 mm DIN 43 718.

 Panel cut-out
 92 +0.8 mm x 92 + 0.8 mm.

Overall depth 55 mm.

Weight 300 gm. Approx.

b) 48x96 DPM

 Bezel size
 96 mm x 48 mm DIN 43 718

 Panel cut-out
 92 + 0.8 mm x 43.5 + 0.6 mm.

Overall depth 68 mm.

Weight 250 gm. Approx.

Overload Withstand:

Voltage 2 x rated value for 1 second, repeated 10 times at 10 second intervals Current 20x rated value for 1 second, repeated 5 times at 5 min intervals

Operating Measuring Ranges:

Voltage Range 10... 120% of rated value Current Range 10... 120% of rated value

Frequency 45...65 Hz

Reference conditions for Accuracy:

Reference temperature 23°C +/- 2°C

Input waveform Sinusoidal (distortion factor 0.005)

Input frequency 50 or 60 Hz ±2% Auxiliary supply voltage Rated Value ±1% Auxiliary supply frequency Rated Value ±1%

Accuracy:

Voltage ±0.5% of range + 1 Digit (10... 100% of Nominal value)
Current ±0.5% of range + 1 Digit (10... 100% of Nominal value)

Issue 1.0 PAGE 3



Technical Specifications Continued

Influence of Variations:

Temperature coefficient:

(for rated value range of use (0...50°C)) $\,$ 0.025%/°C for Voltage

0.05%/°C for Current

Display update rate:

Response time to step input 1 sec approx.

Applicable Standards:

EMC IEC 61326-1: 2005

Safety IEC 61010-1-2001, Permanently connected use

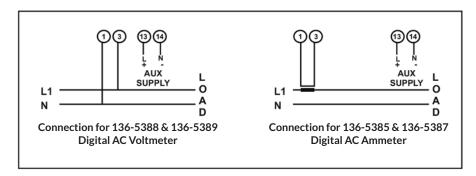
IP for water & dust IEC60529

Safety:

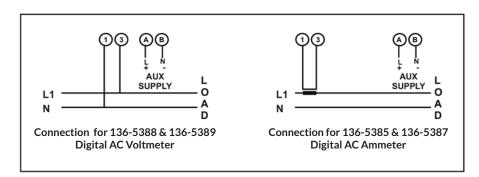
Pollution degree: 2 Installation category: III

High Voltage Test 3.3 kV AC, 50Hz for 1 minute between Aux. and measuring inputs

Electrical Connections A) For 96x96 DPM



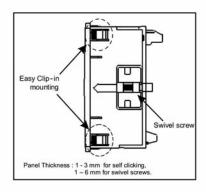
B) For 48x96 PDM



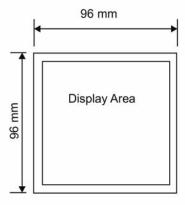


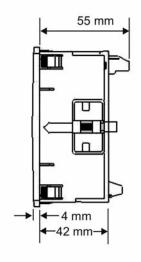
Installation:

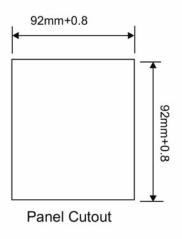
Easy Clip in installation on Panel for 96 x 96 size:



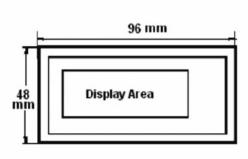
A) For 96x96 DPM

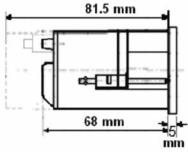


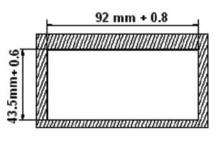




B) For 48x96 DPM







Mounting Position

Installation Cutout



Ordering Information:

Article No: 136-5385

RS Pro

48X96mm, 1 Phase (Single Phase), AC Ammeter 14mm display

Input. 1 or 5 Amps AC,

Voltage supply. 40-300V AC/DC auxiliary

(Programmable CT primary and secondary values & Storage of MIN/MAX Values)

Article No: 136-5387

RS Pro

96X96mm, 1 Phase (Single Phase), AC Ammeter 14mm display

Input. 1 or 5 Amps AC,

Voltage supply. 40-300V AC/DC auxiliary

(Programmable CT primary and secondary values & Storage of MIN/MAX Values)

Article No: 136-5388

RS Pro

48X96mm, 1 Phase (Single Phase), AC Voltmeter 14mm display

Input. 60...600 Volts LN AC,

Voltage Supply. 40-300V AC/DC auxiliary

(Programmable PT primary and secondary values & Storage of MIN/MAX Values)

Article No: 136-5389

RS Pro

96X96mm, 1 Phase (Single Phase), AC Voltmeter 14mm display

Input. 60...600 Volts LN AC,

Voltage Supply. 40-300V AC/DC auxiliary

(Programmable PT primary and secondary values & Storage of MIN/MAX Values)

Articles No: 136-5388 & 136-5389 Digital AC Voltmeter	
Network type	Displayed Parameter
3) 1 Phase 2 wire	a. Phase Voltage V
	b. Max Voltage V
	c. Min Voltage V

Articles No: 136-5385 & 136-5387 Digital AC Ammeter	
Network type	Displayed Parameter
2) 1 Phase 2 wire	a. Phase Current A
	b. Max Phase Current A
	c. Min Phase Current A