

ENGLISH

Datasheet

RS Pro Recessed Indicator Panel Mount, 6mm Mounting Hole Size, Orange LED, Solder Lug Termination, 7 mm Lamp Size RS Stock No: 843-2449



Product Details

RS Pro recessed indicator with 6 mm mounting hole, features orange LEDs for panel mount applications. With an IP67 rating, it is suitable for most environments including outdoor applications. This indicator accommodates a lamp size of 3 mm and offers solder lug termination. It has a voltage rating of 12 V dc. The indicator has a wide operating temperature range of -40 to +85°C, further increasing the potential applications they may be used for. The 3 mm LED requires a 6 mm panel cut-out and is supplied with a fixing nut and spring washer. It offers a wide selection of voltage ratings, bezel finishes and bezel styles.

Features and Benefits

- 6 mm panel mounting LED indicator
- Coloured diffused epoxy lens or water clear super bright LEDs
- Prominent, recessed, chamfer and flush bezel styles
- Sealed to IP67
- Operating temperature range: -40 to +85°C

RS, Professionally Approved Products, gives you professional quality parts across all products categories. Our range has been testified by engineers as giving comparable quality to that of the leading brands without paying a premium price.



ENGLISH

| Specifications: | |
|----------------------|--------------|
| Bezel Colour | Black Chrome |
| Bezel Style | Recessed |
| Current Rating | 20 mA |
| Intensity | 60 mcd |
| IP Rating | IP67 |
| Lamp Size | 3 mm |
| Lamp Type | LED |
| Length | 27 mm |
| Light Output Colour | Orange |
| Mounting Hole Size | 6 mm |
| Termination Type | Solder Lug |
| Туре | Panel Mount |
| Voltage Rating | 12 V dc |
| Temperature Rating | -40 to +85°C |
| Type of Illumination | Fixed Light |
| LED Colour | Orange |
| | |



TECHNICAL SPECIFICATIONS

| Voltage | Operating Voltage | Operating Current |
|------------------|-------------------|--------------------------|
| | (Min to Max) | (Typical All Types) |
| 02 (No Resistor) | 1.8 to 3.8VDC | 20mA max* |
| 6VDC | 5.4 to 6.6VDC | 20mA |
| 12VDC | 10.8 to 13.2VDC | 20mA |
| 24VAC/DC | 21.6 to 26.4VDC | 20mA |
| 28VDC | 25.2 to 30.8VDC | 20mA |

ENGLISH

| Max Reverse Voltage: 5V | |
|--------------------------------|-------------------------------|
| Viewing Angle: 30–100° (depend | dant on model) |
| Life Expectancy: 100,000 hours | |
| Temperature Range: -40 to +8 | 5°C (operating & storage) |
| Torque: 4cNm | |
| PANEL CUTOUT | 8.00[0,315] AF 2.00[0,079] |

| Standard LED Intensity | Prominent and Recessed | Flush | Forward Voltage |
|--------------------------------|---|--------------------------|-----------------|
| HE Red | 40mcd | 10mcd | 2.0V |
| Green | 50mcd | 12mcd | 2.2V |
| Yellow | 30mcd | 6mcd | 2.1V |
| Blue | 1,200mcd | 100mcd | 3.8V |
| White | 1,200mcd | 160mcd | 3.8V |
| Orange | 60mcd | 10mcd | 2.0V |
| Bi-color (Typical) (Red/Green) | 20/15mcd | 10/8mcd | 2.0V/2.2V |
| | The color is changed by reversing the p | olarity of the supply vo | Itage. |

M6 x 0,50 THREAD

| Super Bright LED | Prominent and Recessed | Flush | Forward Voltage |
|------------------|------------------------|----------|-----------------|
| HE Red | 1,000mcd | 700mcd | 2.2V |
| Green | 1,200mcd | 2,000mcd | 3.5V |
| Yellow | 2000mcd | 8,000mcd | 2.3V |
| Blue | 1,600mcd | 200mcd | 3.3V |
| White | 1,200mcd | 350mcd | 3.3V |
| Orange | 10,000mcd | 500mcd | 2.2V |

| Hyper Bright LED | Prominent and Recessed | Flush | Forward Voltage |
|------------------|------------------------|--------|-----------------|
| HE Red | 3,700mcd | 600mcd | 2.2V |
| Green | 2,000mcd | 350mcd | 3.2V |
| Yellow | 1,200mcd | 140mcd | 2.0V |
| Orange | 4,500mcd | 400mcd | 2.2V |

Luminous intensity will be reduced with lower operating current.

Note: The operating voltage must not be exceeded by more that 10% as this will result in reduced life expectancy. The company reserves the right to change specifications without notice.

* Customer to supply resistor for desired operating specifications introductions. Luminous intensity is measured at 20mA on a discrete LED unless otherwise stated.

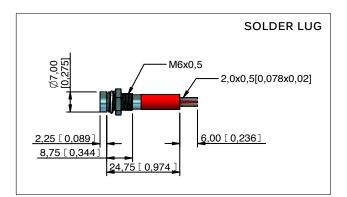
LED characteristics are dependent upon environmental conditions. Therefore published data should be considered nominal.

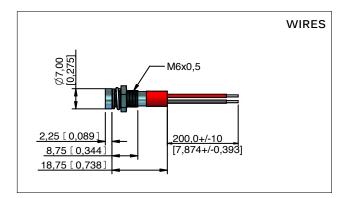
RS, Professionally Approved Products, gives you professional quality parts across all products categories. Our range has been testified by engineers as giving comparable quality to that of the leading brands without paying a premium price.

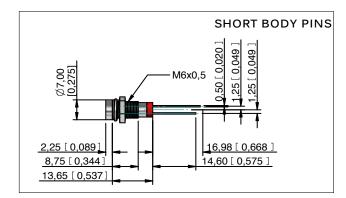


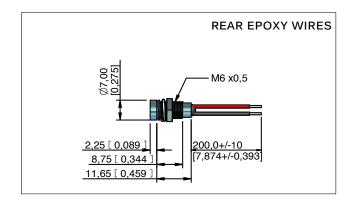
Technical Drawings RECESSED BEZEL

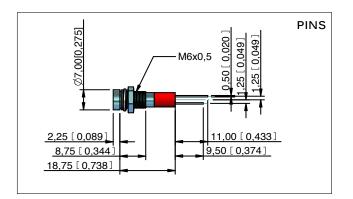
ENGLISH

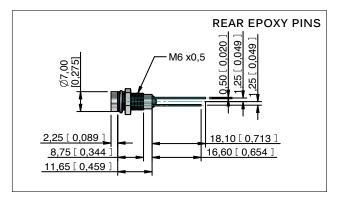


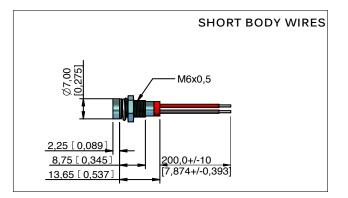












RS, Professionally Approved Products, gives you professional quality parts across all products categories. Our range has been testified by engineers as giving comparable quality to that of the leading brands without paying a premium price.