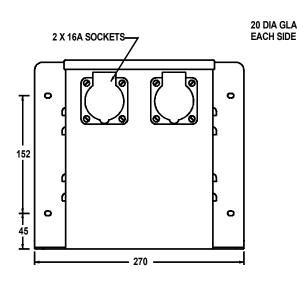
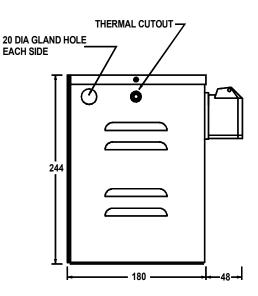


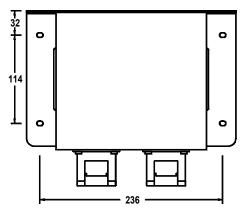


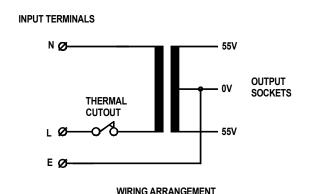
RS Pro Datasheet

Stock No: 1226715









WALL MOUNTED ISOLATION TRANSFORMER

INPUT 230V 50 Hz

OUTPUT 55-0-55V CENTRE TAPPED TO EARTH

RATING 1.65kVA CONTINUOUS

3.3kVA INTERMITTENT 5MINS ON 15 MINS OFF

THERMAL CUTOUT 10 AMP

OUTPUT SOCKETS 2x16A TO BSEN60309

ENCLOSURE POWDER COATED SHEET STEEL

IP RATING IP22

RS, Professionally Approved Products, gives you professional quality parts across all products categories. Our range has been testified by engineers as giving comparable quality to that of the leading brands without paying a premium price.