HIGH PERFORMANCE MODULAR LED FLOODLIGHT



LF90 - 1 SERIES



Key Features

Available in 100-240VACTriac Dimming Compatible

Compact and lightweight design
Safety, EMC and IEC compliance





Application

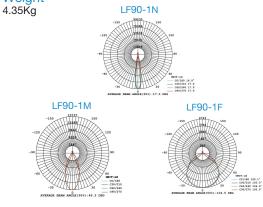
Decks, Marinas, Docks, Ports, Warehouses

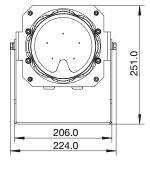
Material

Marine grade aluminium alloy with powder coating, comes with 4mm tempered glass front cover

Optional protection guard: SUS316 stainless steel

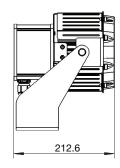
Weight





- Rapid heat-dispensing design to prolong lamp life and optimise lumen output

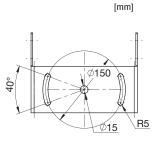
- Long service life of >50,000 hours L70 @ 50°C (Ta)



ABS

IEC 60533

EMC for Ships



TECHNICAL SPECIFICATIONS



Subject to Replacment based on Projection Distance:





400W

| Туре | Modules | Beam Angle (50%) | Beam Angle (10%) | Power | сст | Ambient Temp (Ta) | Lumen | CD | Projection Distance | lllum. Area (Diameter) |
|------------|---------|------------------------|------------------------|-------|-------|----------------------|---------|---------|------------------------|---------------------------|
| | | | | | | | | | @200 Lux | |
| LF90N01A34 | 1M-N | 17° | 32° | 90W | 5000K | -40°C ~ +50°C | 11400lm | 96800cd | 22.0m | 6.6m |
| LF90M01A34 | 1M-M | 45° | 87° | 90W | 5000K | -40°C ~ +50°C | 10800lm | 14000cd | 8.4m | 6.9m |
| LF90F01A34 | 1M-F | 105° | 148° | 90W | 5000K | -40°C ~ +50°C | 11700lm | 4500cd | 4.7m | 12.4m |

Also available in other CCT and beam angle upon request.

