soft starter for asynchronous motor, Altistar 22, control 230V, 230...440V, 45...90kW





Main			
Range of product	Altistart 22		
Product or component type	Soft starter		
Product destination	Asynchronous motors		
Product specific application	Pumps and fans		
Component name	ATS22		
Network number of phases	3 phases		
[Us] rated supply voltage	230440 V - 1510 %		
Motor power kW	45 KW 230 V 90 KW 400 V 90 kW 440 V		
Factory setting current	162 A		
Power dissipation in W	91 W for standard applications		
Utilisation category	AC-53A		
Type of start	Start with torque control (current limited to 3.5 ln)		
IcL starter rating	170 A for connection in the motor supply line for standard applications		
IP degree of protection	IP00		

#### Complementary

Complementary			
Assembly style	With heat sink		
Function available	Internal bypass		
Supply voltage limits	195484 V		
Supply frequency	5060 Hz - 1010 %		
Network frequency	4566 Hz		
Device connection	To the motor delta terminals In the motor supply line		
[Uc] control circuit voltage	230 V - 1510 % 50/60 Hz		
Control circuit consumption	20 W		
Discrete output number	2		
Discrete output type	Relay outputs R1 230 V running, alarm, trip, stopped, not stopped, starting, ready C/O		
	Relay outputs R2 230 V running, alarm, trip, stopped, not stopped, starting, ready C/O		
Minimum switching current	100 mA at 12 V DC (relay outputs)		
Maximum switching current	5 A 250 V AC resistive 1 relay outputs		
	5 A 30 V DC resistive 1 relay outputs		
	2 A 250 V AC inductive 0.4 20 ms relay outputs 2 A 30 V DC inductive 7 ms relay outputs		
B:	, ,		
Discrete input number	3		
Discrete input type	(LI1, LI2, LI3) logic, 5 mA 4.3 kOhm		
Discrete input voltage	24 V <= 30 V		
Discrete input logic	Positive logic LI1, LI2, LI3 at State 0: < 5 V and <= 2 mA at State 1: > 11 V, >= 5 mA		
Output current	0.41 lcl adjustable		
PTC probe input	750 Ohm		
Communication port protocol	Modbus		
Connector type	1 RJ45		

Communication data link	Serial	
Physical interface	RS485 multidrop	
Transmission rate	4800, 9600 or 19200 bps	
Installed device	31	
Protection type	Phase failure: line Thermal protection: motor Thermal protection: starter	
Marking	CE	
Type of cooling	Forced convection	
Operating position	Vertical +/- 10 degree	
Height	356 mm	
Width	150 mm	
Depth	229.5 mm	
Product weight	18 kg	
Motor power range AC-3	3050 KW at 200240 V 3 phases 55100 kW at 380440 V 3 phases	
Motor starter type	Soft starter	
Environment		
Electromagnetic compatibility	Conducted and radiated emissions level A conforming to IEC 60947-4-2 Damped oscillating waves level 3 conforming to IEC 61000-4-12 Electrostatic discharge level 3 conforming to IEC 61000-4-2	

Electromagnetic compatibility	Conducted and radiated emissions level A conforming to IEC 60947-4-2 Damped oscillating waves level 3 conforming to IEC 61000-4-12 Electrostatic discharge level 3 conforming to IEC 61000-4-2 Immunity to electrical transients level 4 conforming to IEC 61000-4-4 Immunity to radiated radio-electrical interference level 3 conforming to IEC 61000-4-3 Voltage/current impulse level 3 conforming to IEC 61000-4-5	
Standards	EN/IEC 60947-4-2	
Product certifications	CSA C-Tick GOST UL CCC	
Vibration resistance	1 gn (f= 13200 Hz) conforming to EN/IEC 60068-2-6 1.5 mm (f= 213 Hz) conforming to EN/IEC 60068-2-6	
Shock resistance	15 gn for 11 ms conforming to EN/IEC 60068-2-27	
Noise level	56 dB	
Pollution degree	Level 2 conforming to IEC 60664-1	
Relative humidity	095 % without condensation or dripping water conforming to EN/IEC 60068-2-3	
Ambient air temperature for operation	-1040 °C (without derating) 4060 °C (with current derating 2.2 % per °C)	
Ambient air temperature for storage	-2570 °C	
Operating altitude	<= 1000 m without derating > 1000< 2000 m with current derating of 2.2 % per additional 100 m	

## **Packing Units**

r doking office		
Unit Type of Package 1	PCE	
Number of Units in Package 1	1	
Package 1 Height	25.0 cm	
Package 1 Width	33.0 cm	
Package 1 Length	41.0 cm	
Package 1 Weight	13.218 kg	
Unit Type of Package 2	P06	
Number of Units in Package 2	4	
Package 2 Height	73.5 cm	
Package 2 Width	80.0 cm	
Package 2 Length	60.0 cm	
Package 2 Weight	64.064 kg	

## Offer Sustainability

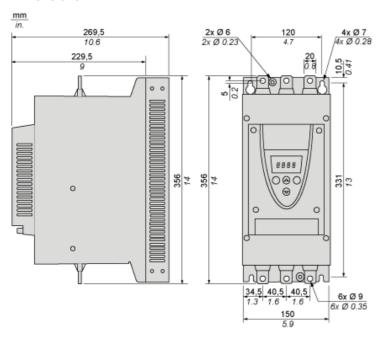
Warranty

Sustainable offer status	Green Premium product	
REACh Regulation	☑ REACh Declaration	
EU RoHS Directive	Pro-active compliance (Product out of EU RoHS legal scope) EU RoHS Declaration	
Mercury free	Yes	
China RoHS Regulation	☑ China RoHS Declaration	
RoHS exemption information	€Yes	
Circularity Profile	End Of Life Information	
WEEE	The product must be disposed on European Union markets following specific waste collection and never end up in rubbish bins	
California proposition 65	WARNING: This product can expose you to chemicals including: Lead and lead compounds, which is known to the State of California to cause cancer and birth defects or other reproductive harm. For more information go to www.P65Warnings.ca.gov	

18 months

## Frame Size C

#### **Dimensions**



#### **Precautions**

#### Standards

The Altistart 22 soft starter is compliant with pollution Degree 2 as defined in NEMA ICS1-1 or IEC 60664-1.

For environment pollution degree 3, install the Altistart 22 soft starter inside a cabinet type 12 or IP54.

#### A DANGER

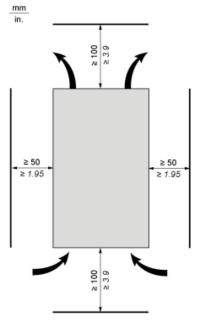
HAZARD OF ELECTRIC SHOCK, EXPLOSION, OR ARC FLASH

ATS22 soft starters are open devices and must be mounted in a suitable enclosure.

Failure to follow these instructions will result in death or serious injury.

#### Air Circulation

Leave sufficient free space to help the air required for cooling purposes to circulate from the bottom to the top of the unit.



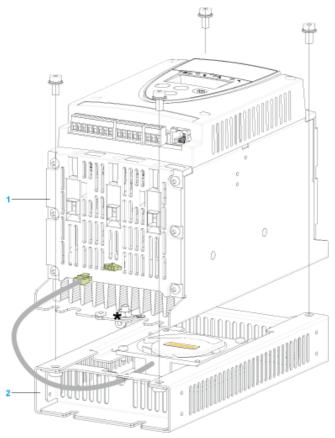
#### Overheating

To avoid the soft starter to overheat, respect the following recommendations:

- Mount the Altistart 22 Soft Starter within ± 10° of vertical.
- Do not locate the Altistart 22 Soft Starter near heat radiating elements.
- Electrical current through the Altistart 22 Soft Starter will result in heat losses that must be dissipated into the ambient air immediately
  surrounding the soft starter. To help prevent a thermal fault, provide sufficient enclosure cooling and/or ventilation to limit the ambient
  temperature around the soft starter.
- If several soft starters are installed in a control panel, arrange them in a row. Do not stack soft starters. Heat generated from the bottom soft starter can adversely affect the ambient temperature around the top soft starter.

#### Mounting

## Connection Between the Fan and the Altistart 22 Soft Starter



- 1 Altistart 22 Soft Starter
- 2 Fan

## Wall mounted or Floor-standing Enclosure with IP 23 Degree of protection

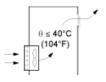
## Introduction

To help proper air circulation in the soft starter, grilles and forced ventilation can be installed.

### **Ventilation Grilles**



## Forced Ventilation Unit



#### **Power Terminal**

## Bar Style



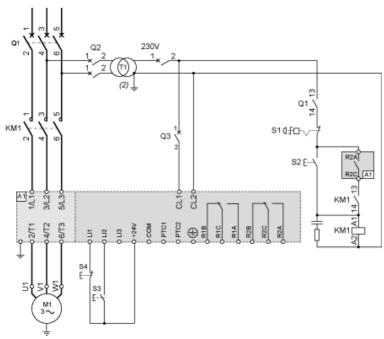
Power supply and output to motor	Bar	b	20 mm (0.79 in)
а	5 mm (0.2 in)		
Bolt	M8 (0.31 in)		
Cable and protective cover	Size	95 mm²	
Gauge	250 MCM		
Protective cover	LA9F702		
Tightening torque	18 N.m		
157.5 lb.in			

#### Power connections, minimum required wiring section

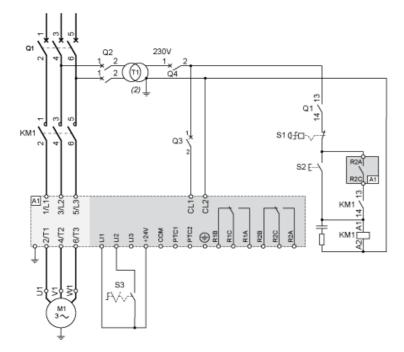
IEC cable	UL cable
mm² (Cu 70°C/158°F) (1)	AWG (Cu 75°C/167°F) (1)
70	4/0

## 230 Vac control, logic Inputs (LI) 24 Vdc, 3-wire control

## With Line Contactor, Freewheel or Controlled Stop



230 Vac control, logic Inputs (LI) 24 Vdc, 2-wire control, freewheel stop

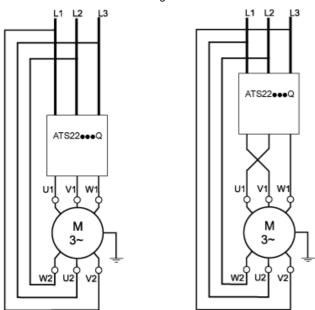


## Connection in the motor delta winding in series with each winding

#### Wiring

ATS22 soft starters connected to motors with the delta connections can be inserted in series in the motor windings.

The following wiring requieres particular attention. It is documented in the Altistart 22 Soft start - soft stop unit user manual. Please contact Schneider Electric commercial organisation for further informations.

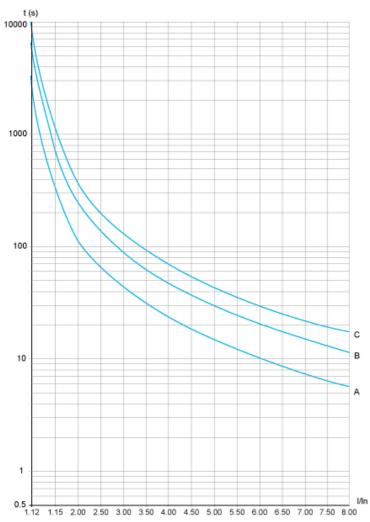


#### Example

A 400 V - 110 kW motor with a line current of 195 A (nominal current for the delta connection). The current in each winding is equal to 195/1.5 or 130 A. The rating is determined by selecting the soft starter with a permanent nominal current (ICL) just above this current.

## Motor Thermal Protection - Cold Curves

#### Curves



A Class 10 B Class 20

C Class 30

## Trip time for a Standard Application (Class 10)

3.5 ln 32 s

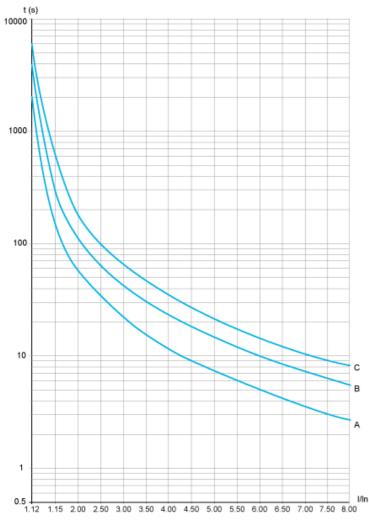
## Trip time for a Severe Application (Class 20)

3.5 ln 63 s

## Trip time for a Severe Application (Class 30)

3.5 ln 95 s





Class 10 Class 20 A B C

Class 30

## Trip time for a Standard Application (Class 10)

3.5 ln 16 s

## Trip time for a Severe Application (Class 20)

3.5 ln 32 s

## Trip time for a Severe Application (Class 30)

3.5 ln 48 s