

RoHS Compliant



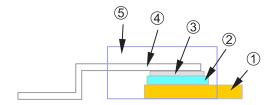
Features

- 35 watts at 25°C case temperature
- TO-263 style power package for surface mounted resistor
- · Molded case for protection
- · Resistor is electrically isolated from metal tab

Applications

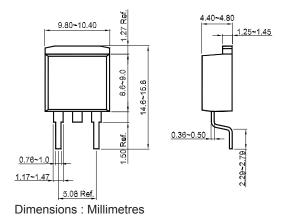
- Switching Power Supplies
- Snubbers Circuits
- Automated Machine Controller
- RF Power Amplifiers
- · Low Energy Pulse Loading
- UPS
- · Voltage Regulation
- · Bleeder Resistors

Construction

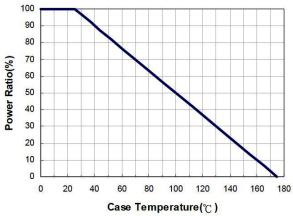


1	Flange
2	Alumina Substrate
3	Resistor Layer
4	Lead
5	Molding

Dimensions



Derating Curve







Electrical Characteristics Specifications

Item		TCR (PPM/°C)			
Туре	±0.5%	±1%	±5%	±10%	TCR (PPIVI/ C)
			0.5Ω –	No Specified	
			±100 ±300		
MCSTR35			±100 ±200		
		>10Ω -	±50 ±100 ±200		

 $\begin{array}{lll} \mbox{Operating Voltage} & : 500 \mbox{V Max}. \\ \mbox{Dielectric Strength} & : 2000 \mbox{V AC} \\ \mbox{Insulation Resistance} & : 10 \mbox{G} \mbox{min}. \\ \mbox{Working Temperature Range} & : -55 \mbox{°C to } +175 \mbox{°C} \\ \mbox{Resistance Value} & : < 1 \mbox{\Omega} \mbox{ is available} \\ \end{array}$

Environmental Characteristics

Item	Requirement	Test Method			
Temperature Coefficient of Resistance (T.C.R.)	As Spec.	JIS-C-5201-1 4.8 IEC 60115-1 4.8 Referenced to 25°C, ΔR taken at +105°C			
Short Time Overload	ΔR±0.3%	JIS-C-5201-1 4.13 IEC 60115-1 4.13 2 times rated power with applied voltage not to exceed 1.5 times maximum continuous operating voltage for 5 seconds JIS-C-5201-1 4.25 IEC 60115-1 4.25 2,000 hours at rated power			
Load Life	ΔR±1.0%				
High Temperature Exposure	ΔR±0.25%	MIL-STD-202 method 108 at +175°C for 1000 hrs. Unpowered.			
Temperature Cycling	ΔR±0.3%	JESD22 Method JA-104 -55°C~+175°C, 1000 cycles			
Damp Heat with Load	ΔR±0.5%	JIS-C-5201-1 4.24 IEC 60115-1 4.24 40±2°C, 90~95% R.H., RCWV for 1000 hrs with 1.5 hrs "ON" and 0.5 hr "OFF"			
Vibration, High Frequency	ΔR±0.2%	MIL-STD-202 Method 204 5 g's for 20 min., 12 cycles each of 3 orientations, 10-2000 Hz			
Resistance to Soldering Heat	ΔR±0.5%	JIS-C-5201-1 4.18 IEC 60115-1 4.18 260±5°C for 10 seconds			





Item	Requirement	Test Method		
Solderability	90% min. coverage	J-STD-002 245±5°C for 3 seconds		
Terminal Strength	No broken	AEC-Q200-006 Force of 1.8kg for 60 seconds.		

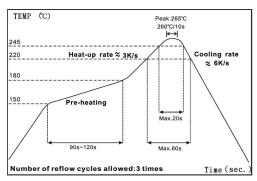
Lead Material: Tinned Copper Maximum Torque: 0.9 N-m

When in Free Air at 25°C, the MCSTR35 is Rated for 2.5W

The Case Temperature is to be used for the Definition of the Applied Power Limit

RCWV(Rated Continuous Working Voltage)=√(P×R) or Max. Operating Voltage whichever is lower.

Soldering Condition

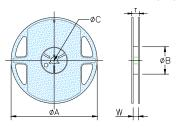


IR Reflow Soldering

- (1) Time of IR reflow soldering at maximum temperature point 260°C: 10s
- (2) Time of soldering iron at maximum temperature point 410°C: 5s

Packaging

Reel Specifications & Packaging Quantity

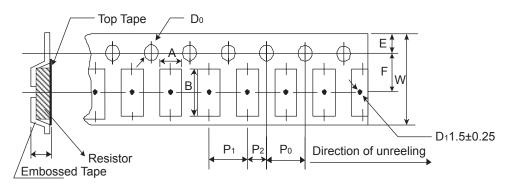


Туре	Packaging	Tape	Reel	ΦA	ФВ	ΦC	W	T
	Quantity	Width	Diameter	(mm)	(mm)	(mm)	(mm)	(mm)
MCSTR35	500 pcs	24mm	13 inch	330 ±1	100 ±0.5	13.5 ±0.3	25.4 ±0.5	30 ±0.5






Embossed Plastic Tape Specifications



Туре	A (mm)	B (mm)	W (mm)	E (mm)	F (mm)	P₀ (mm)	P ₁ (mm)	P ₂ (mm)	D₀ (mm)	T (mm)
MCSTR	10.8 ±0.1	16.13 ±0.1	24 ±0.3	1.75 ±0.1	11.5 ±0.1	4 ±0.1	16 ±0.1	2 ±0.1	1.55 ±0.05	5.25 ±0.2

Part Number Explanation



Important Notice: This data sheet and its contents (the "Information") belong to the members of the AVNET group of companies (the "Group") or are licensed to it. No licence is granted for the use of it other than for information purposes in connection with the products to which it relates. No licence of any intellectual property rights is granted. The Information is subject to change without notice and replaces all data sheets previously supplied. The Information supplied is believed to be accurate but the Group assumes no responsibility for its accuracy or completeness, any error in or omission from it or for any use made of it. Users of this data sheet should check for themselves the Information and the suitability of the products for their purpose and not make any assumptions based on information included or omitted. Liability for loss or damage resulting from any reliance on the Information or use of it (including liability resulting from negligence or where the Group was aware of the possibility of such loss or damage arising) is excluded. This will not operate to limit or restrict the Group's liability for death or personal injury resulting from its negligence. Multicomp Pro is the registered trademark of Premier Farnell Limited 2019.

