



Datasheet RS PRO RS-HQ Compact Inserts





The RS PRO Heavy-Duty Connector series is a full range of heavy-duty inserts, housings, crimps and accessories. The inserts are all made from Polycarbonate to industry standard sizes and are available in a choice of screw, crimp or spring clam terminations in a large variety of current ratings. Modular inserts are also offered allowing for maximum versatility when designing a system. These connectors have been created for applications that are subjected to harsh environments or where high vibration can cause standard connectors to fail. This makes them ideal for food & beverage manufacturing, packaging machines, conveyor belt systems, railway, oil & gas processing and other industrial automation. The entire range of connectors are RoHS compliant and as with all RS PRO products, offer exceptional value for money.

Features & Benefits:

- Compact Inserts
- 5, 7 & 12 Poles
- Crimp Termination
- For use with 10A & 16A crimps
- Polycarbonate Body

Quality Standards



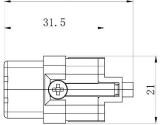


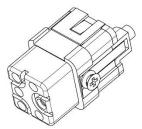


Dimensional line drawings

5 Pole Female Crimp 16A 400V (230V Ground) for RS PRO H3A series Housing



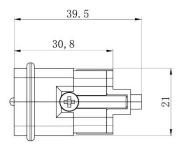


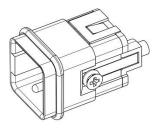


5 Pole Male Crimp 16A 400V (230V Ground) for RS PRO H3A series Housing

208-4605







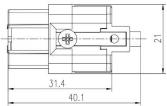





Dimensional line drawings

7 Pole Female Crimp 10A 400V for RS PRO H3A series Housing

208-4607

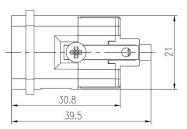


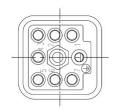




7 Pole Male Crimp 10A 400V for RS PRO H3A series Housing

208-4608









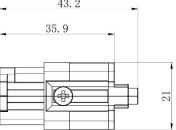


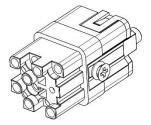
Dimensional line drawings

12 Pole Female Crimp 10A 400V for RS PRO H3A series Housing

208-4609







12 Pole Male Crimp 10A 400V for RS PRO H3A series Housing

208-4610



