

Product Datasheet **Touch Key Switch**Switch Touch Momentary



IP68



Package Contain:

- 1 x Touch Key Switch
- 1 x EVA Washer
- 1 x Nut

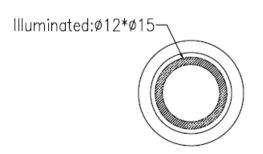
Specification:

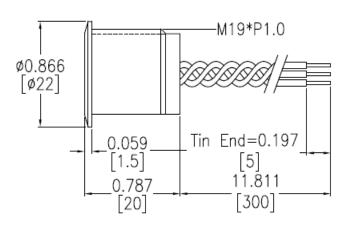
SWITCH TYPE:		3008232750				
POLES:		Vin, Vout, GND				
SWITCH FUNCTIONS:		Туре	Function	Circuit (Illuminated)		
		TK01	NO-MOM	Main Circuit Main Circuit Mon Circuit Mon Circuit Mon Circuit		
	CONTACT RATING:	Max. 1.5A @ 5VDC ~ 30VDC				
	ELECTRICAL LIFE:	1 million cycles at full load				
	MECHANICAL LIFE:	Min. 1 million cycles without load				
(0	CONTACT RESISTANCE:	120m-ohms max. initial @ 5VDC, 50mA for cable contacts				
TIC	LED CURRENT:	Max. 20mA @ 5VDC				
ELECTRICAL & MECHANICAL CHARACTERISTICS	INSULATION RESISTANCE:	Apply 600VDC for 1min±5sec. After which measurement to be made between live parts and dead-metal parts shall result 10M-ohms min.				
	OPERATING TEMPERATURE:	-40Celsius degree to +125Celsius degree				
	DRY COLD TEST:	Stored at temperature –40 Celsius degree for 96 hours, then left at room temperature for 1 hour before electrical performance is measured. Per IEC 68-2-1				
	DRY HEAT TEST:	Stored at temperature +125 Celsius degree for 96 hours, then left at room temperature for 1 hour before electrical performance is measured. Per IEC 68-2-2				
	CHANGE OF TEMPERATURE TEST:	Stored at temperature –40 Celsius degree for 3 hours, change of temperature 1 Celsius degree/min. Stored at temperature +125 Celsius degree for 3 hours, total 2 cycles, then left at room temperature for 1 hour before electrical performance is measured. Per IEC 68-2-14				
	SALT SPRAY RESISTANCE:	Stored at temperature 35 Celsius degree, and salt solution concentration of 5% with full air temperature 47 Celsius degree and air pressure 1.0kg for 48 hours. The switch shall result no corrosion as well as no apparent changes to its functional performance. Per ASTM-B117				
	WATER-PROOF TEST:	(Without load) Protected against water immersion - Immersion for 24 hours at a depth of 1 meter. Per IEC 60529 IP-68				
	UV RESISTANCE:	Irradiated UVA-340 distance of 70mm for 360 hours. Per ASTM G154-06				

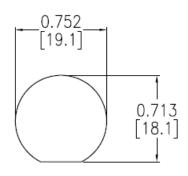


	IMPACT RESISTANCE:	Drop of 5kg object from 40cm height, total 3 cycles (20 joules). Per IEC 60529 IK10		
SO	CASE:	Stainless steel (SUS304)		
	HOUSING:	Polycarbonate (UL94 V-0)		
	LENS:	Polycarbonate (UL94 V-0)		
	KEY:	Stainless steel (SUS304)		
	SIGNAL WIRE:	Carbon steel, tin plated		
ISTI	NUT:	Carbon steel, nickel plated, assembly force 20Nm		
MATERIAL CHARACTERISTICS	GLUE:	Silicone (UL94 V-0)		
	WASHER:	EVA		
	CABLE:	Copper & polyvinyl chloride (UL1007)		
	PRINTED CIRCUIT BOARD:	Epoxy glass fiber laminate, gold anodized		
ER	ELECTRONIC COMPONENT:	Integrated Circuit		
MAI		Transistor		
2		Light-emitting diode (Blue)		
		Capacitor		
		Resistor		
	SOLDER:	Lead-free tin		
PACKAGE	INTERNAL PACKAGING:	1pcs per PE bag		
	RoHS IDENTIFICATIONS:	Bag is attached with a label marking "RoHS"		
PRODUCT HANDLING & STORING	The switch is suitable for (Contact rating section)	power rated applications, rating recommendation is per aforementioned above		
	Problem relates to terminal oxidization can be prevented by storing product in an environment that is dry and cool with the relative humidity less than 90%. Noted, prior to mounting products onto circuit board as well as for unused units, it is recommended to keep them in the tray and vacuum-packed.			









Panel Cutout						
Panel Thickness	0.7~10t					

TK Series Pin Define								
Cable	Position	Power	Load(NO)	Load(NC)				
Vin	Red	Vin	Load(+)	Load(+)				
Vout(NO)	White		Load(-)					
Vout(NC)	White			Load(-)				
GND	Green	GND						