
multicomp PRO

RoHS

Compliant



Specifications

Dice Material Emitted Colour Epoxy Colour Peak Wavelength Surface Ink Colour Luminous Intensity (IV) : AllnGaP/ InGaN / InGaN

- : Super Orange Red / Ultra Green / Super Blue
- : White Diffused
- : 635nm / 525nm / 470nm
- : Black
- : 20mcd / 25mcd / 18mcd

Electrical / Optical Characteristics at TA = 25°C

Parameter	Symbol	Min.	Typ. R/G/B	Max.	Unit	Test
Luminous Intensity	IV	15/20/14	20/25/18	25/30/22	mcd	
Viewing Angle	201/2	-	-	-	Deg.	
Peak Emission Wavelength	λр		635/525/470		nm	IF = 20mA
Dominant Wavelength	λD	620/517/464	625/525/467	630/530/472	nm	IF - 2011A
Spectral Line Half-Width	Δλ		45/36/40		nm	
Forward Voltage	VF*	1.8/2.8/2.8	2/3.1/3.1	2.4/3.5/3.5	V	
Reverse Current	lr	-	-	10	μA	VR=5V

▲ Luminous intensity (IV) ±10%, Forward Voltage (VF) ±0.1V, Wavelength (λd) ±0.5nm * Forward Voltage For One Chip

Absolute Maximum Ratings (TA = 25°C)

Parameter	Symbol	Rating	
Power Dissipation	Pd	85mW	
Peak Forward Current (Duty 1/10 @ 1kHz)	IF (Peak)	100mA	
Recommended Operating Current	IF (Rec)	30mA	
Electrostatic Discharge	ESDнвм	200V	
Operating Temperature Range	Topr	-40°C to +85°C	
Storage Temperature Range	Тѕтс	-40°C to +100°C	
Lead Soldering Temperature Range (1.6mm (1/16 inch) from body)	Reflow Soldering : 260°C for 5 sec. Hand Soldering : 350°C for 3 sec.		

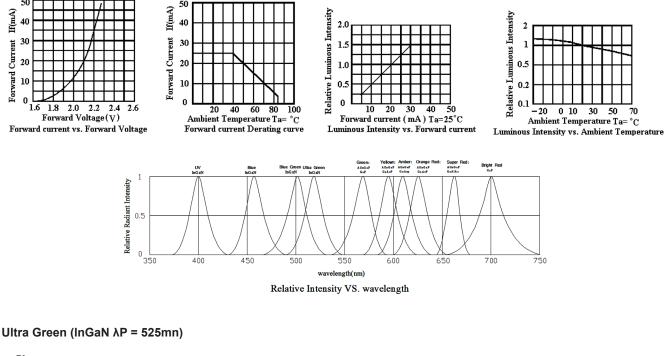
Newark.com/multicomp-pro Farnell.com/multicomp-pro Element14.com/multicomp-pro

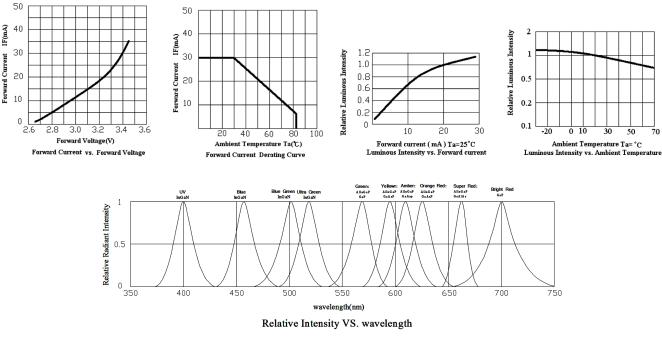


multicomp PRO

Typical Electro-Optical Characteristics Curves

Super Orange (AlInGaP λP = 635mn)



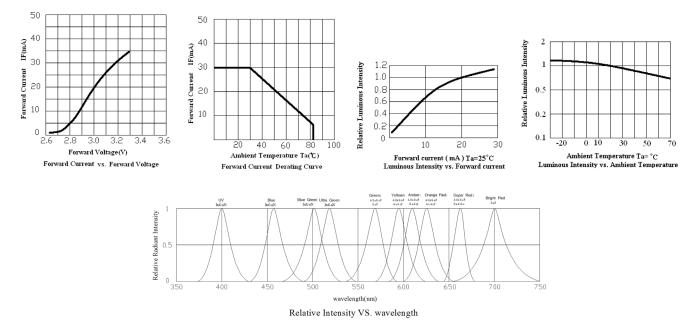


Newark.com/multicomp-pro Farnell.com/multicomp-pro Element14.com/multicomp-pro

multicomp PRO

multicomp PRO

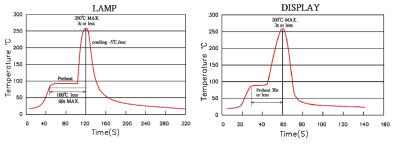
Super Blue (InGaN λP = 470mn)



Soldering

Recommended soldering condition as shown below:

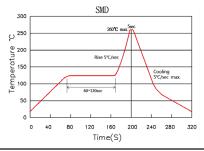
Soldering heat (DIP)



Soldering Iron

Temperature at tip of iron : 350°C Max. Soldering Time: 3 sec. ±1sec. (one time only) If temperature is higher, time should be shorter

Reflow Temp./Time (SMD)

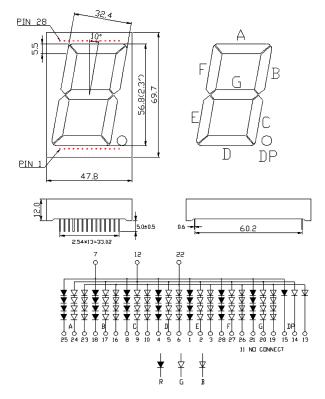


Newark.com/multicomp-pro Farnell.com/multicomp-pro Element14.com/multicomp-pro



multicomp PRO

Diagram



Dimensions : Millimetres Tolerance: ±0.25mm

Part Number Table

Description	Part Number	
7 Segment LED Display, Single Digit, 2.3", Common Anode	MP005916	

Important Notice : This data sheet and its contents (the "Information") belong to the members of the AVNET group of companies (the "Group") or are licensed to it. No licence is granted for the use of it other than for information purposes in connection with the products to which it relates. No licence of any intellectual property rights is granted. The Information is subject to change without notice and replaces all data sheets previously supplied. The Information supplied is believed to be accurate but the Group assumes no responsibility for its accuracy or completeness, any error in or omission from it or for any use made of it. Users of this data sheet should check for themselves the Information and the suitability of the products for their purpose and not make any assumptions based on information included or omitted. Liability for loss or damage resulting from any reliance on the Information or use of it (including liability resulting from negligence or where the Group was aware of the possibility of such loss or damage arising) is excluded. This will not operate to limit or restrict the Group's liability for death or personal injury resulting from its negligence. Multicomp Pro is the registered trademark of Premier Farnell Limited 2019.

Newark.com/multicomp-pro Farnell.com/multicomp-pro Element14.com/multicomp-pro

