Schottky Barrier Rectifier multicomp PRO



RoHS **Compliant**

Features



- For surface mounted applications.
- Metal-Semiconductor junction with guarding.
- Epitaxial construction.
- Very low forward voltage drop.
- High current capability.
- For use in low voltage, high frequency inverters, free wheeling, and polarity protection applications.
- Reverse Voltage: 100 Volts Forward Current: 1 Ampere

Mechanical Data

Case : Moulded plastic.

Polarity : Colour band denotes cathode.

Weight : 0.003oz, 0.093q

Mounting position : Any.

Maximum Ratings and Electrical Characteristics

Rating at 25°C ambient temperature unless otherwise specified.

Single phase, half wave, 60 Hz, resistive or inductive load.

For capacitive load, derate current by 20%

Characteristics	Symbol	Values	Unit
Maximum Recurrent Peak Reverse Voltage	VRRM	100	
Maximum RMS Voltage	VRMS	70	V
Maximum DC Blocking Voltage	VDC	100	
Maximum Average Forward Rectified Current at T∟ = 100°C	I(AV)	1	А
Peak Forward Surge Current 8.3ms Single Half Sine-wave Super Imposed on Rated Load (JEDEC Method)	Ігѕм	40	
Maximum Forward Voltage at 1 A DC	VF	0.85	V
Maximum DC Reverse Current at T _J = 25°C at Rated DC Blocking Voltage at T _J = 100°C	lR	1 10	mA
Typical Junction Capacitance (Note 1)	CJ	110	pF
Typical Thermal Resistance (Note 2)	Rejl	20	C/W
Operating Temperature Range	TJ	-55 to +150	°C
Storage Temperature Range	Тѕтс		

Notes: 1. Measured at 1 MHz and applied reverse voltage of 4 V DC.

2. Thermal resistance junction to lead.

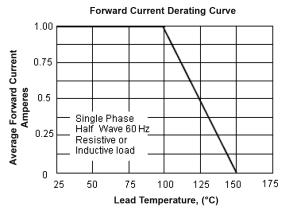


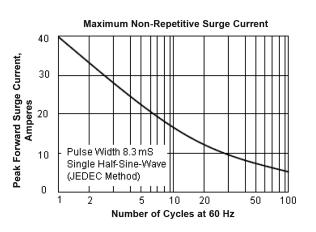


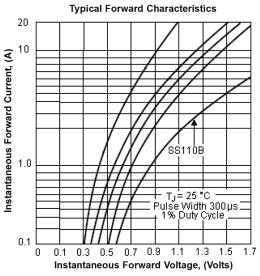
Schottky Barrier Rectifier multicomp PRO

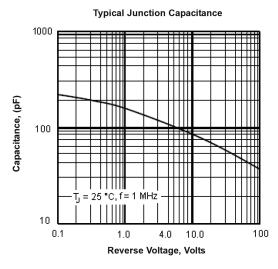


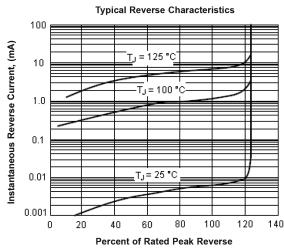
Rating and Characteristics Curves











Newark.com/multicomp-pro Farnell.com/multicomp-pro Element14.com/multicomp-pro

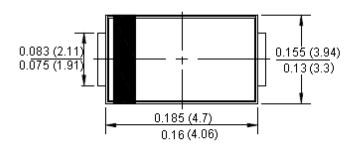


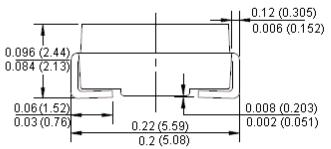
Schottky Barrier Rectifier multicomp PRO



Diagram

SMB





Dimensions: Inches (Millimetres)

Part Number Table

Description	Part Number	
Schottky Barrier Rectifier, 100V, 1A	SS110B	

Important Notice: This data sheet and its contents (the "Information") belong to the members of the AVNET group of companies (the "Group") or are licensed to it. No licence is granted for the use of it other than for information purposes in connection with the products to which it relates. No licence of any intellectual property rights is granted. The Information is subject to change without notice and replaces all data sheets previously supplied. The Information supplied is believed to be accurate but the Group assumes no responsibility for its accuracy or completeness, any error in or omission from it or for any use made of it. Users of this data sheet should check for themselves the Information and the suitability of the products for their purpose and not make any assumptions based on information included or omitted. Liability for loss or damage resulting from any reliance on the Information or use of it (including liability resulting from negligence or where the Group was aware of the possibility of such loss or damage arising) is excluded. This will not operate to limit or restrict the Group's liability for death or personal injury resulting from its negligence. Multicomp Pro is the registered trademark of Premier Farnell Limited 2019.

Newark.com/multicomp-pro Farnell.com/multicomp-pro Element14.com/multicomp-pro

