Unshielded SMD Power Inductors Multicomp PRO



RoHS **Compliant**



Features

- High power, High saturation inductors
- Ideal inductors for DC-DC converters in notebook computer, PDAs, Step-up or step-down converters, flash memory programmers, etc.
- Case code 1608 used ceramic base with gold-plating & others used LCP plastic base

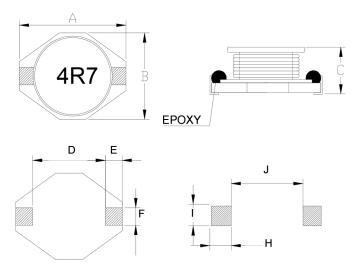
Applications

- Portable Telephones
- **Personal Computers**
- DC/DC Converters, etc.
- Other Various Electronic Appliances

Characteristics

- Saturation Rated Current: The current when the inductance becomes 10% lower than its initial value. (Ta=25°C)
- Operating temperature range: -40°C to 125°C

SMD Power Inductor



Dimensions Unit: mm

Case Code	A max.	B max.	C max.	D	E	F	Н	_	J
1608	6.60	4.45	2.92	4.32	1.02	1.27	1.4	3.56	4.06
3316	12.95	9.4	5.21	7.62	2.54	2.54	2.79	2.92	7.37
5022	18.54	15.24	7.11	12.7	2.54	2.54	2.79	2.92	12.45

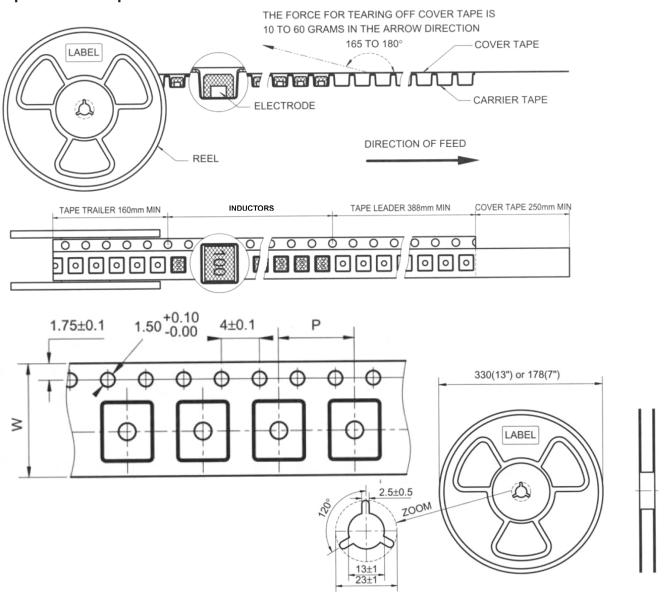
Newark.com/multicomp-pro Farnell.com/multicomp-pro Element14.com/multicomp-pro



Unshielded SMD Power Inductors Multicomp PRO



Tape and Reel specifications



Unit: mm

Case Code	Tape	Parts Per Reel	
	W	Р	13"
1608	16	8	2000
3316	24	12	1000
5022	32	20	250

Newark.com/multicomp-pro Farnell.com/multicomp-pro Element14.com/multicomp-pro





General

Items	Specifications		
Shelf Storage conditions	Temperature range: 15°C to 28°C; Humidity: <80% relative humidity. Recommended product should be used within one year from the time of delivery.		

Environmental test

Test Items	Specifications	Test Conditions / Test Methods		
High temperature Storage test		Temperature 85±2°C, Time: 96±2 hours, Tested after 1 hour at room temperature.		
Low temperature Storage test	No case deformation or change in appearance. ΔL/L≤10%	Temperature -25±2°C, Time: 96±2 hours, Tested after 1 hour at room temperature.		
Humidity test		Temperature 40±2°C, 90% to 95% relative humidity Time: 96±2 hours Tested after 1 hour at room temperature.		
Thermal shock test		First -25°C 30 minutes then 25°C 10 minutes last 85°C 30 minutes, as 1 cycle. Go through 5 cycles. Tested after 1 hour at room temperature.		

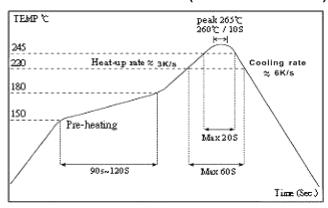
Mechanical test

Test Items	Specifications	Test Conditions / Test Methods		
Solder ability test	Terminal area must have 90% minimum solder coverage.	Product with Lead-free terminal: Dip pads in flux then dip in solder pot at 245±5°C for 3 seconds.		
Resistance to Soldering Heat	No case deformation or change in appearance.	Flux should cover the whole of the sample before heating, then be preheated for about 2 minutes over temperature of 130°C to 150°C. Immersing to 260±5°C for 10 seconds.		
Vibration test	No case deformation or change in	Apply frequency 10Hz to 55Hz. 1.5mm amplitude in each of perpendicular direction for 2 hours.		
Shock resistance	appearance. ΔL/L≤10%	Drop down with 981m/s² (100G) shock attitude upon a rubber block method shock testing machine, for 1 time. In each of three orientations.		

Unshielded SMD Power Inductors Multicomp PRO



The condition of reflow (recommendation)



Electrical Characteristics

Part No	Case Code	L (μH)	Tolerance	Test Condition	DCR (Ω) max.	IDC (A) max.
MP002793		2.2			0.07	2.3
MP002794		4.7			0.09	1.5
MP002795		6.8			0.13	1.2
MP002796	1600	10			0.16	1.1
MP002797	1608	22			0.37	0.70
MP002798		150		100kHz, 0.1V	2	0.27
MP002799		470			6	0.14
MP002800		1000	20%		13.8	0.10
MP002801	3316	33			0.1	2
MP002802		100			0.28	1.25
MP002803		150			0.4	1.05
MP002804		330			1.02	0.62
MP002805		680			2.02	0.42
MP002806		1000			3	0.35
MP002807	5022	15			0.036	8
MP002808		100			0.19	3
MP002809		470			0.85	1.4
MP002810		1000			1.8	1

Important Notice: This data sheet and its contents (the "Information") belong to the members of the AVNET group of companies (the "Group") or are licensed to it. No licence is granted for the use of it other than for information purposes in connection with the products to which it relates. No licence of any intellectual property rights is granted. The Information is subject to change without notice and replaces all data sheets previously supplied. The Information supplied is believed to be accurate but the Group assumes no responsibility for its accuracy or completeness, any error in or omission from it or for any use made of it. Users of this data sheet should check for themselves the Information and the suitability of the products for their purpose and not make any assumptions based on information included or omitted. Liability for loss or damage resulting from any reliance on the Information or use of it (including liability resulting from negligence or where the Group was aware of the possibility of such loss or damage arising) is excluded. This will not operate to limit or restrict the Group's liability for death or personal injury resulting from its negligence. Multicomp Pro is the registered trademark of Premier Farnell Limited 2019.

Newark.com/multicomp-pro Farnell.com/multicomp-pro Element14.com/multicomp-pro

