
# **Product Environmental Profile**

#### 6G trailing socket with switch & USB, WE



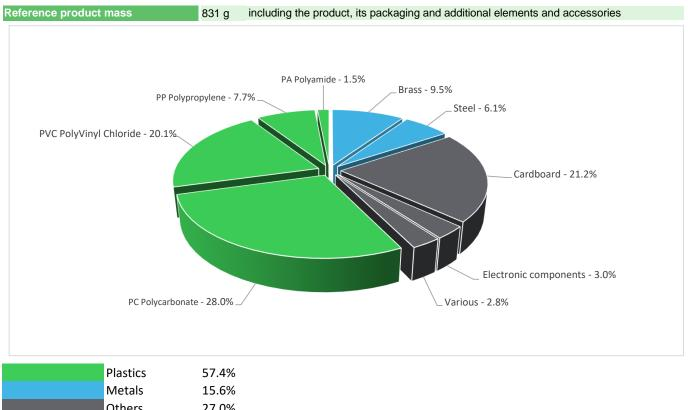




### **General information**

Representative product	6G trailing socket with switch & USB, WE - TSH36U_3_WE				
Description of the product	6G trailing socket with switch & USB is a Multi-gang trailing socket with USB, it can power of charges mobile devices.				
Functional unit	Switch the power supply of downstream devices by electrical or mechanical control within 10 years. The cable connection rules comply with IEC60364-1. The following are the specific parameters.  - Input voltage: MAX250V  - Working current: 0.88mA  - Power rated input: USB 220V-250V AC; 0.45A MAX  - Power rated output: USB 5V DC, 2.4A MAX				

### Constituent materials



# Others 27.0%

#### **E** | Substance assessment

Products of this range are designed in conformity with the requirements of the RoHS directive (European Directive 2011/65/EU of 2 January 2013, amended in March 2015, 2015/863/EU and in November 2017, 2017/2102/EU) and do not contain, or only contain in the authorised proportions, lead, mercury, cadmium, hexavalent chromium or flame retardants (polybrominated biphenyls - PBB, polybrominated diphenyl ethers – PBDE), Bis (2-ethylhexyl)phthalate - DEHP, Benzyl butyl phthalate - BBP, Dibutyl phthalate - DBP, Diisobutyl phthalate - DIBP) as mentioned in the Directive.

Details of ROHS and REACH substances information are available on the Schneider-Electric Green Premium website <a href="http://www2.schneider-electric.com/sites/corporate/en/products-services/green-premium/green-premium.page">http://www2.schneider-electric.com/sites/corporate/en/products-services/green-premium/green-premium.page</a>

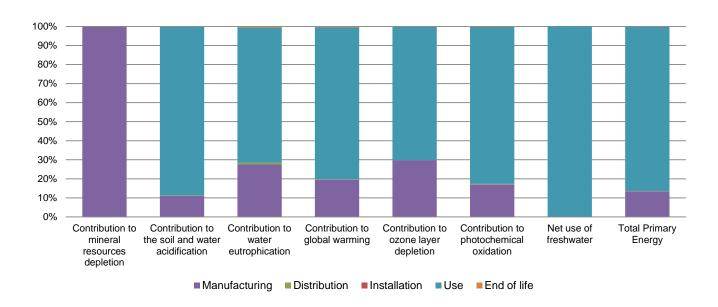
### Additional environmental information

Th	e 6G trailing socket with switch & USB, WE presents the following relevent environmental aspects					
Manufacturing	Manufactured at a Schneider Electric production site ISO14001 certified					
	Weight and volume of the packaging optimized, based on the European Union's packaging directive					
Distribution	Packaging weight is 195 g, consisting of cardboard(88.4%), rubber(11.6%)					
	Product distribution optimised by setting up local distribution centres					
Installation	Ref TSH36U_3_WE does not require any installation operations					
Use	The product does not require special maintenance operations.					
	End of life optimized to decrease the amount of waste and allow recovery of the product components and materials					
	This product contains electronic card (27.95g) that should be separated from the stream of waste so as to optimize end of-life treatment.					
End of life	The location of these components and other recommendations are given in the End of Life Instruction document which is available on the Schneider-Electric Green Premium website					
	http://www2.schneider-electric.com/sites/corporate/en/products-services/green-premium/green-premium.page					
	Recyclability potential:  Based on "ECO'DEEE recyclability and recoverability calculation method"  (version V1, 20 Sep. 2008 presented to the French Agency for Environment and Energy Management: ADEME).					

## **Environmental impacts**

Reference life time	10 years					
Product category	Combination of functions					
Installation elements	No special installation components need during installation phase, but transport of packaging to disposal, and disposal of packaging accounted for during installation.					
Use scenario	The product is in active mode 7% of the time with a power use of 12W, in stand-by mode 31% of the time with a power use of 0.1W, in sleep mode 31% of the time with a power use of 0.1W and in off mode 31% of the time with a power use of 0.1 W, for 10 years.					
Geographical representativeness	UAE					
Technological representativeness	6G trailing socket with switch & USB is a Multi-gang trailing socket with USB, it can power or charges mobile devices.					
	Manufacturing	Installation	Use	End of life		
Energy model used	Energy model used: China	Electricity grid mix; AC; consumption mix, at consumer; < 1kV; EU-27	Electricity grid mix; AC; consumption mix, at consumer; < 1kV; EU-27	Electricity grid mix; AC; consumption mix, at consumer; < 1kV; EU-27		

Compulsory indicators	6G trailing socket with switch & USB, WE - TSH36U_3_WE						
Impact indicators	Unit	Total	Manufacturing	Distribution	Installation	Use	End of Life
Contribution to mineral resources depletion	kg Sb eq	1.53E-03	1.53E-03	0*	0*	3.48E-06	0*
Contribution to the soil and water acidification	kg SO <sub>2</sub> eq	1.88E-01	2.07E-02	4.90E-04	4.77E-05	1.67E-01	2.02E-04
Contribution to water eutrophication	kg PO <sub>4</sub> 3- eq	1.42E-02	3.91E-03	1.13E-04	1.82E-05	1.01E-02	6.67E-05
Contribution to global warming	kg CO <sub>2</sub> eq	5.01E+01	9.77E+00	1.07E-01	1.16E-02	4.00E+01	1.55E-01
Contribution to ozone layer depletion	kg CFC11 eq	3.72E-06	1.10E-06	0*	0*	2.61E-06	5.55E-09
Contribution to photochemical oxidation	kg C <sub>2</sub> H <sub>4</sub> eq	1.11E-02	1.89E-03	3.49E-05	3.58E-06	9.18E-03	2.01E-05
Resources use	Unit	Total	Manufacturing	Distribution	Installation	Use	End of Life
Net use of freshwater	m3	1.45E+02	9.74E-02	0*	0*	1.45E+02	0*
Total Primary Energy	MJ	9.27E+02	1.25E+02	1.52E+00	1.47E-01	8.00E+02	9.46E-01



Optional indicators		6G trailing s	ocket with switch	& USB, WE -	TSH36U_3_W	E	
Impact indicators	Unit	Total	Manufacturing	Distribution	Installation	Use	End of Life
Contribution to fossil resources depletion	MJ	5.43E+02	8.56E+01	1.51E+00	1.44E-01	4.55E+02	7.63E-01
Contribution to air pollution	m³	2.99E+03	1.25E+03	4.56E+00	6.14E-01	1.72E+03	6.94E+00
Contribution to water pollution	m³	3.81E+03	2.13E+03	1.76E+01	1.69E+00	1.65E+03	9.65E+00
Resources use	Unit	Total	Manufacturing	Distribution	Installation	Use	End of Life
Use of secondary material	kg	1.71E-01	1.71E-01	0*	0*	0*	0*
Total use of renewable primary energy resources	MJ	1.05E+02	3.59E+00	0*	0*	1.02E+02	0*
Total use of non-renewable primary energy resources	MJ	8.22E+02	1.21E+02	1.51E+00	1.47E-01	6.98E+02	9.45E-01
Use of renewable primary energy excluding renewable primary energy used as raw material	MJ	1.05E+02	3.08E+00	0*	0*	1.02E+02	0*
Use of renewable primary energy resources used as raw material	MJ	5.14E-01	5.14E-01	0*	0*	0*	0*
Use of non renewable primary energy excluding non renewable primary energy used as raw material	MJ	8.06E+02	1.06E+02	1.51E+00	1.47E-01	6.98E+02	9.45E-01
Use of non renewable primary energy resources used as raw material	MJ	1.53E+01	1.53E+01	0*	0*	0*	0*
Use of non renewable secondary fuels	MJ	0.00E+00	0*	0*	0*	0*	0*
Use of renewable secondary fuels	MJ	0.00E+00	0*	0*	0*	0*	0*
Waste categories	Unit	Total	Manufacturing	Distribution	Installation	Use	End of Life
Hazardous waste disposed	kg	1.53E+01	1.42E+01	0*	0*	2.09E-02	1.08E+00
Non hazardous waste disposed	kg	1.54E+02	4.40E+00	0*	1.93E-02	1.49E+02	0*
Radioactive waste disposed	kg	1.02E-01	1.91E-03	0*	0*	9.97E-02	0*
Other environmental information	Unit	Total	Manufacturing	Distribution	Installation	Use	End of Life
Materials for recycling	kg	4.31E-01	7.68E-02	0*	1.78E-01	0*	1.76E-01
Components for reuse	kg	0.00E+00	0*	0*	0*	0*	0*
Materials for energy recovery	kg	3.12E-02	0*	0*	0*	0*	3.12E-02
Exported Energy	MJ	5.45E-04	5.12E-05	0*	4.94E-04	0*	0*

<sup>\*</sup> represents less than 0.01% of the total life cycle of the reference flow

Life cycle assessment performed with EIME version EIME v5.9.1, database version 2016-11 in compliance with ISO14044.

The use phase is the life cycle phase which has the greatest impact on the majority of environmental indicators (based on compulsory indicators).

Please note that the values given above are only valid within the context specified and cannot be used directly to draw up the environmental assessment of an installation.

Registration number	ENVPEP2105004_V1	Drafting rules	PCR-ed3-EN-2015 04 02
Date of issue	12/2021	Supplemented by	PSR-0005-ed2-EN-2016 03 29
Validity period	5 years	Information and reference documents	www.pep-ecopassport.org

Independent verification of the declaration and data

Internal X External

The elements of the present PEP cannot be compared with elements from another program.

Document in compliance with ISO 14021:2016 « Environmental labels and declarations - Self-declared environmental claims (Type II environmental labelling) »

Schneider Electric Industries SAS
Country Customer Care Center
http://www.schneider-electric.com/contact
35, rue Joseph Monier

CS 30323

F- 92506 Rueil Malmaison Cedex RCS Nanterre 954 503 439 Capital social 896 313 776 € www.schneider-electric.com

Published by Schneider Electric

ENVPEP2105004\_V1 © 2019 - Schneider Electric – All rights reserved

12/2021