2023-R2(effective 21/05/2023)

Contents

Release Overview	3
Enhancements	4
Roadmap	4
 GUI Desktop Interface End of Life 21st May 2023 	4
 Bank Feeds for Bank Rec with new Matching UI - Controlled Beta 	4
 PEPPOL elnvoicing for AP (Beta) 	5
 Reports with PDF Styling upgrade 	5
 Auto Expand on Document Preview 	5
 Email Send History Audit Enquiry - Phase 1 - for SC SOP Documents 	ϵ
PTA Report Hardening	7
Record of Deposits and Withdrawals both PTA & RTA version	7
PTA Ledger	7
PTA Trial Balance Summary	8
 PTA Trust Journal Work Centre - Transactions paid from wrong account tab 	8
 Earlytrade Transaction filtering in Payment Selections 	g
Suggestion Box & Other Enhancements	10
Cash Receipts Upload	10
Extra Fields for the Job Upload	10
 Energy capture and BMR details added to WUI Pending Invoice Upload 	10
 PO Item details added to pre approved AP Invoice upload for WUI 	11
 PMW Upload added to new screen as part of GUI/ WUI parity 	11
 Delete / Amend Pending Invoice - Ability to add an Invoice image to Related Content 	12
 Purchase Order Print to Include the Revision Number in email Subject 	12
 New Cashed Out Columns in Payroll Preprocessing Excel Summary Report 	12
 New Tabs in PO Enquiry - By Order View 	12
 Add Invoice Work Id to Duplicate Invoice Report 	13
Fixes	14
Module – Accounts Payable	14
Module – Accounts Receivable	15
Module – Fixed Assets	15
Module – General Ledger	15
Module – Job Costing	15
Module – Payroll	15
Module – Progress Claims	16
Module – Purchase Orders	16
Module – Stock	16
Module – Subcontracts	16
Module – System Administration	16

Module – Variations	17
Module – Web Services	17
Module – WUI/GUI/JOM/BI	17



Release Overview

The 2023-R2 Release of Jobpac Connect is a slightly smaller release than R1 but significant nonetheless, including the momentous release of our Bank Feeds for Bank Reconciliation Beta, AND PEPPOL elinvoicing for AP, also in Beta. We have a few customers lined up already for our Bank Rec Beta and we are looking forward to get started. The plan is to settle down the Automatic Bank Rec with Bank feeds from NAB and then begin rolling out to more of our Customers who use NAB while incrementally bringing more banks on line in Releases to follow.

This Release includes further PTA Report hardening, based on discussions with the QBCC and our customers, as we steadily move through our PTA Roadmap towards our goal of streamlined touch of a button compliance and reconciliation tools for Retention Trust accounting.

Most significantly, in line with the R2 Release of 2023, the classic GUI Desktop Interface reaches end of life, and will cease to function after the 21st May (extended from May 15th as previously advised.) Be sure your users are ready and trained up on the Web User Interface before this date. Should you have any questions in the final few weeks of GUI to WUI transition please reach out to your Trimble Viewpoint Account Manager as soon as possible.

Kind Regards
Andrew Tucker
Sr. Product Manager Viewpoint APAC

Enhancements

Roadmap

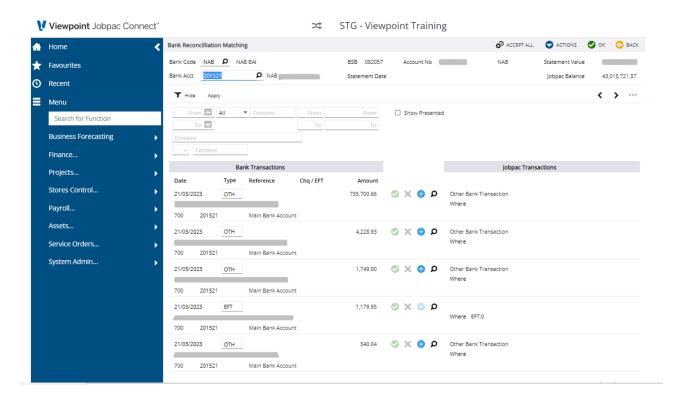
• GUI Desktop Interface End of Life 21st May 2023

In line with the R2 Release, the classic GUI Desktop Interface reaches end of life, and will cease to function after the 21st May 2023 (extended from May 15th as previously advised.) Be sure your users are ready and trained up on the Web User Interface before this date. By now you should be well advanced, if not already completely transitioned to the Web version, but should you have any questions in the final few weeks please reach out to your Trimble Viewpoint Account Manager as soon as possible.

Bank Feeds for Bank Rec with new Matching UI - Controlled Beta

Bank Feeds for Bank Reconciliation will become available in 2023-R2 in a controlled Beta program. We already have a few customers lined up for the Beta program and we are looking forward to getting started with a view to making this feature generally available for NAB customers asap. From there we will steadily bring more Banks on board in Releases to follow. Instructions will be released as we make this feature generally available, but for now see a preview of our new Bank Rec Matching UI below.

Essentially your bank statements can be brought in by Bank Feed \rightarrow Automatic matching will take place \rightarrow you can confirm matches or find matches \rightarrow you can create Direct Debits easily based on past DD's or otherwise \rightarrow and you will be able to see statement values and Bank Balance values align in real time as you confirm matched transactions.



• PEPPOL eInvoicing for AP (Beta)

Following our Elnvoicing by PEPPOL for AR feature, **Elnvoicing by PEPPOL for AP** is now available in Beta as part of our R2 Release for 2023. This completes the loop for elnvoicing and you can now communicate on

both AR and AP invoices completely electronically with other vendors who also have this capability. elnvoicing by PEPPOL is an international electronic Invoicing standard that we expect to see increased traction toward over the next 5 years. Elnvoicing by PEPPOL on the AP side has the following features.

- Easily flag Creditors as elnvoicing Creditors
- Easy Connection to the OZEDI elnvoicing Gateway
- o For participating Creditors automatically bring in Pending AP Invoices with Line details
- Use standard Jobpac Coding programs to match to PO's and compare to elnvoicing Lines
- A Scanned elnvoice will be automatically attached
- Use new mass coding features to quickly code elnvoices that are not matched to a PO.

To begin testing elnvoicing in Beta please reach out to our Support and Services team with a case request and we can help you get setup, and we will remain on hand to assist early adopters in the Beta Program. Note, you must use Jobpac's current elnvoicing methodology to connect to the PEPPOL framework. Additional Documentation will be provided during onboarding. Note also, this new Jobpac feature is included in your current Jobpac subscription at no additional monthly cost, but there are transactional fees from the elnvoicing gateway provider OZEDI and you will need an account with OZEDI to begin.

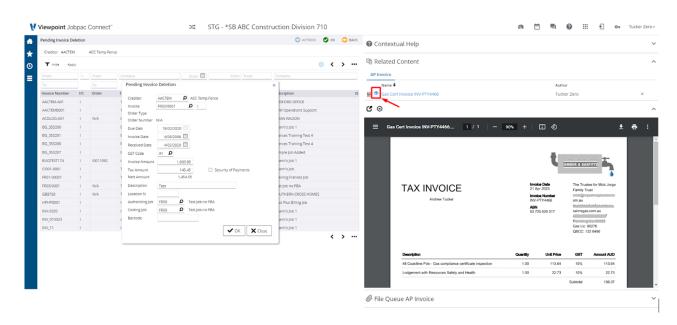
• Reports with PDF Styling upgrade

We are incrementally introducing some styling improvements to our pdf reports with more standard headers and footers, dashed line replacement and more. In this release you will notice incremental improvements in the following reports. Note, this is an ongoing project but we wanted to let you know to avoid surprises should you notice some changes coming through..

- Project Summary Report
- Cost Comparison & Forecast Report
- S/C Status Card
- Cost Type Details Report

• Auto Expand on Document Preview

Previously, clicking on the document Preview Eyeball would open the selected document in a small pane beneath Related Content. Telemetry suggests that the next step for a user would in many cases be to expand the preview pane size or pop out the document to see in larger format. We have now automated the expansion of the document on Document Preview Select, reducing clicks and improving user experience. Now, when selecting the document Preview Eyeball against any document in Related Content, the selected document will preview in a larger pane and the menu bar on the Left hand side will fold away to give more space. To open the menu again simply click on the menu hamburger or any icon on the Left Hand sidebar. An example screenshot is shown below.



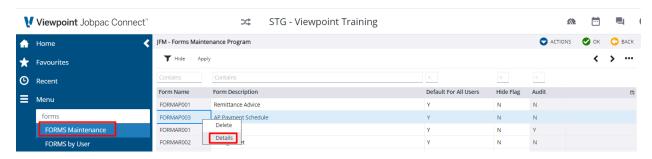
Email Send History Audit Enquiry - Phase 1 - for SC SOP Documents

Previously the external email send history was not available, with the email server being inaccessible for our customers to check email send success. In this release we launch the first phase in our Email Send History Audit Enquiry - for SC SOP Documents. To activate you will need to flag the Form that you want to track email send History in the existing Forms Maintenance program and from that moment the Form will be tracked in the new Email Send History Audit Enquiry. Note in this first phase we are implementing the architecture and making available only the Subcontract SOP documents but in future this will expand to all forms produced from the JOM. Note also in this first phase some features that you might expect are not currently available such as the ability to reprint the form from the new Enquiry. We expect to be incrementally adding more forms and features in releases to come including Send History widgets linked to the Forms themselves.

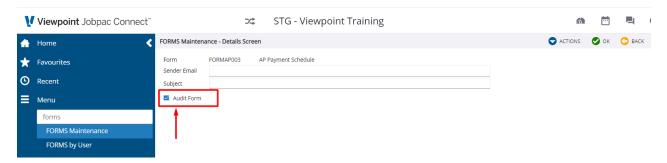
Important: there is no Job security in this enquiry just yet, so if you would like to check it out please add the following program to your menus in an appropriate Administration area accessible to only users who should have access to all externally sent forms from Jobpac.

- Type = 'P'
- Description = 'Email Send History Audit Enquiry''
- Command = 'JOMEMLAEQP'
- Parameter = 'FORMSP'

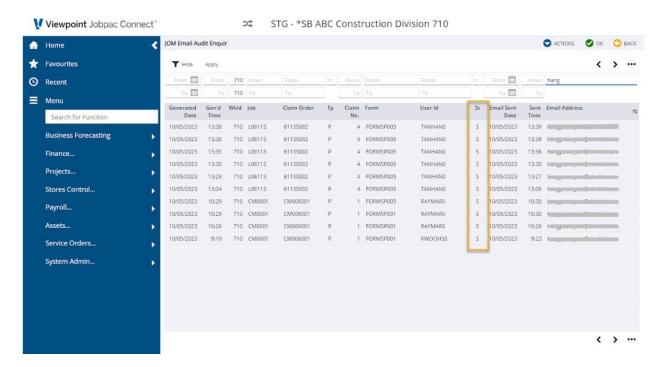
SC Documents can now be flagged for auditing via the "FORMS Maintenance" program. Right click on the form you would like to audit as shown below.



Then Check the "Audit Form" check box as shown below.



The new Email Send History Audit Enquiry looks like the screenshot below but note again, in this first phase we are only showing Form Send history relating to Subcontract Payments. More options will be fleshed out over time in this Enquiry.



• PTA Report Hardening

Based on QBCC and customer feedback we have made further improvements to the PTA Audit reports as follows. You can expect further improvements and refinements to come as we continue to progress our PTA Roadmap, including a refactor of the RTA Ledger to match the style of the PTA Ledger and importantly more control over handling of Direct Debits in Reporting of Trustee Balances.

Record of Deposits and Withdrawals... both PTA & RTA version

- Sorting on this report is now in chronological order
- "Reason/Invoice Description" field on the far right column, on subcontract claims, is now populated from the Invoice description on the transaction.
- Creditor Names are now shown in full next to the Creditor Code.
- GL Batch Details and Batch Line details for Jobpac Reference are now shown on the right.
- Because this report is now in chronological order only one Opening Balance line is shown, based on the bounding screen entry for **End of Last Reporting Period** date.

PTA Ledger

- Creditor Names are shown in full near Creditor Code.
- Opening balance lines are included for Each Section in the Ledger (each beneficiary including the Trustee) based on the bounding screen entry for End of Last Reporting Period date.

PTA Trial Balance Summary

• The last of the 8 audit reports is now available, being the PTA Trial Balance Summary, and is based on the beneficiary subtotals of the PTA Ledger in the same format as the RTA Trial Balance.

• PTA Trust Journal Work Centre - Transactions paid from wrong account tab

To facilitate easier corrections and true-ups where transactions have been paid from the wrong Bank account on projects subject to Project Trust Accounting legislation, we have added a new tab on the Trust Journal Work Centre called "Paid from Wrong Account"

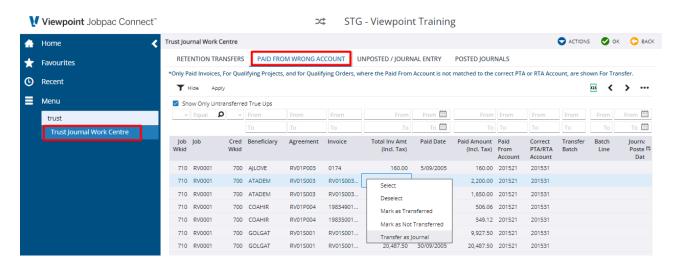
Similar to the Retention Transfers Tab, this tab will bring particular transactions that have by definition been paid from the Wrong Account.

The logic for selection is.... Only Paid Invoices, For Qualifying Projects, and for Qualifying Orders, where the Paid From account is not matched to the correct PTA or RTA account for that project.

- on this tab we include Paid Transactions on Qualifying PO's and SC's
- on this tab we also include Retention Claim Invoices.
- an Invoice is considered to be paid from the wrong account if it is a qualifying invoice and it has not been paid out of the Main PTA account.
- an Invoice is also considered to be paid from the wrong account if it is a qualifying Retention Claim Only Invoice that has not been paid out of the RTA account.
- Note the TJ Work Centre should be used in the WorkID in which the PTA and RTA accounts
 exist.

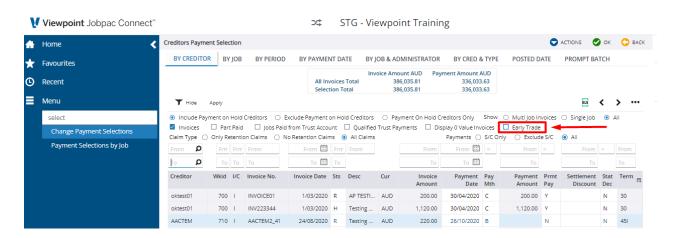
The Trust Journal Transfer logic and features on the new tab will be similar to the existing Retention Transfer Tab logic.

- Unposted Trust Journals can be created for corrections that require subsequent posting, and will need to be followed by a subsequent physical EFT transfer.
- We allow for flagging transactions as "Transferred" if they have already been dealt with.
- You can create batches for bulk corrections using filter and bulk select options.
- We allow for deleting unposted batches.
- We record batch posting details against True up records when the batches are posted



Earlytrade Transaction filtering in Payment Selections

We have added an Earlytrade Filter in Payment selections for those customers that are using our Partner **Earlytrade** to generate substantial early payment discounts. You can use this filter from the *All Invoices* view to show all Invoices flagged for Earlytrade and associated discount Credits to be pushed through for early payment.

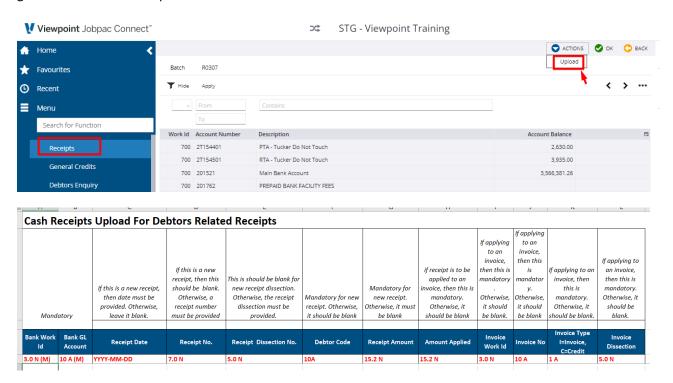


Suggestion Box & Other Enhancements

• Cash Receipts Upload

The New Cash Receipts Upload feature allows uploading of Accounts Receivable receipts into Jobpac & the allocation of them to multiple invoices. The new feature also allows mass application to invoices of already existing receipts. A screenshot of the upload sheet is included below.

Note, The Upload will only work for Debtor Related Deposits and Deposit details will automatically be generated as next in sequence.



• Extra Fields for the Job Upload

The following fields are now available in the Job upload:

- Retention Flag (B=Bonds/Bank Guarantees, R=Cash Retention, D=Both)
- Cost Plus (Y/N)
- Site Manager
- User Defined Field 01
- User Defined Field 02

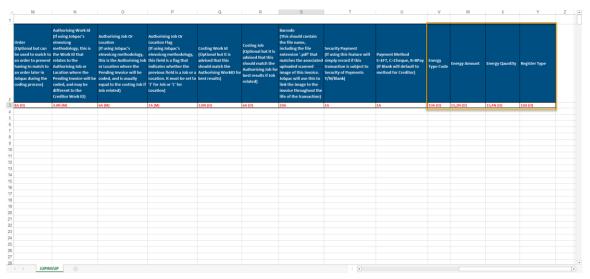
NOTE: Please download the latest version of the template after the release is deployed for the new fields.

• Energy capture and BMR details added to WUI Pending Invoice Upload

The following fields are now available in the Pending Invoice upload:

- Energy Type Code
- Energy Amount
- Energy Quantity
- Bulk Materials Register Type (BMR)

NOTE: Please download the latest version of the template after the release is deployed for the new fields.



They can also be passed in the OCR interface (csv file):

- EnergyTypeCode
- EnergyAmount
- EnergyQuantity
- RegisterType

• PO Item details added to pre approved AP Invoice upload for WUI

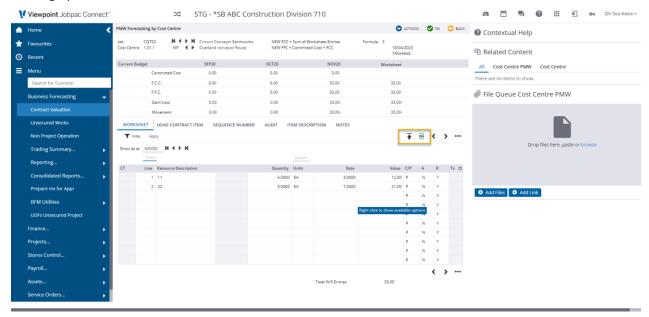
The following fields are now available in the pre approved AP Invoice Upload:

- Purchase Order Work Id
- Purchase Order Number
- Purchase Order Item
- Purchase Order Gross or Nett (G/N)
- Quantity Invoiced

NOTE: Please download the latest version of the template after the release is deployed for the new fields.

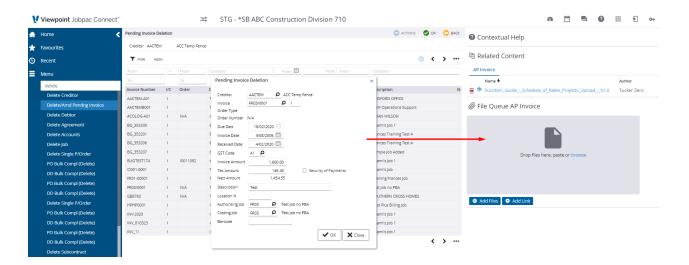
• PMW Upload added to new screen as part of GUI/WUI parity

PMW Download and Upload options have now been added to the PMW Entry screens. This is to provide the missing options that existed in the GUI.



• Delete / Amend Pending Invoice - Ability to add an Invoice image to Related Content

It was requested that we add the ability to upload a new Scanned Invoice Image while using the Delete Amend Pending Invoice screen, including when the relevant invoice was selected for edit. As you can see in the screenshot below the Related content is available and you will note the upload feature is available when the invoice is selected for edit when the pop up is open OR from the main grid screen.



Purchase Order Print to Include the Revision Number in email Subject

The revision number will now be included in the subject of the email when a PO is generated and sent via an email. The revision number is also available to be included on the JOM form if required.

NOTE: Changes to Custom IOM forms are hillable and a support case should be raised to get the estimate to

NOTE: Changes to Custom JOM forms are billable and a support case should be raised to get the estimate to add the field to the JOM form.

New Cashed Out Columns in Payroll Preprocessing Excel Summary Report

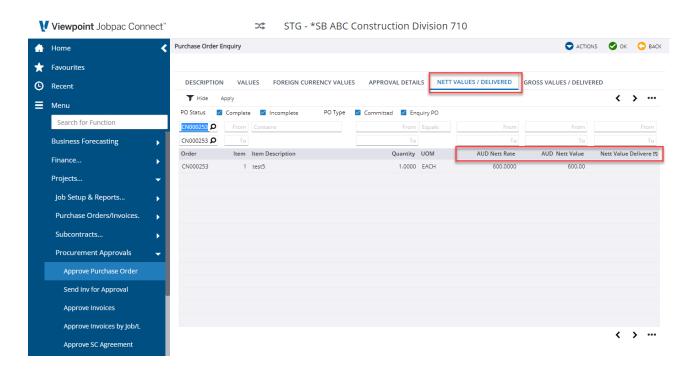
There are new Cashed Out columns on the Payroll Preprocessing excel summary report (both Hours and Amount) that shows additional detail in the breakdown of Normal Time. Example shown below.

											Personal leave					
		Total Normal Time			Other Leave		Cashed Out Leave		Long Service		nal leave	Perso	Annual Leave		nal Time	Norn
t P	Amount	Hours	Unpaid	Paid	Amount	lours	Amount	Hours	Amount	Hours	Amount	Hours	Amount	Hours	Amount	Hours
5.48	9,706.4	173.33	0.00	173.33	0.00	0.00	0.00	0.00	0.00	0.00	0.00	0.00	448.00	8.00	9,258.48	165.33
4.80	4,574.8	80.00	8.08	71.92	0.00	0.00	0.00	0.00	0.00	0.00	0.00	0.00	0.00	0.00	4,674.80	71.92
4.62	314.6	15.20	0.00	15.20	0.00	0.00	0.00	0.00	0.00	0.00	0.00	0.00	0.00	0.00	314.62	15.20
3.15	9,533.1	173.33	0.00	173.33	0.00	0.00	517.00	8.00	0.00	0.00	0.00	0.00	0.00	0.00	9,533.15	173.33
5.45	11,266.4	173.33	0.00	173.33	0.00	0.00	0.00	0.00	0.00	0.00	0.00	0.00	0.00	0.00	11,266.45	173.33
0.00	1,710.0	38.00	0.00	38.00	0.00	0.00	0.00	0.00	0.00	0.00	0.00	0.00	0.00	0.00	1,710.00	38.00
5.50	37,205.5	653.19	8.08	645.11	0.00	0.00	517.00	8.00	0.00	0.00	0.00	0.00	448.00	8.00	36,757.50	637.11
						•										

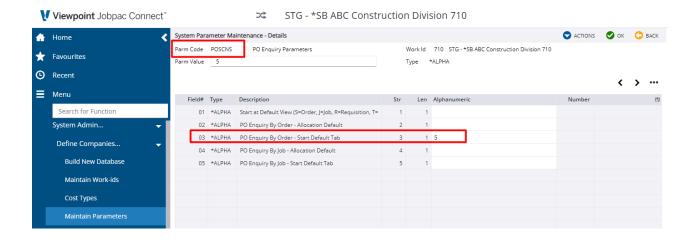
• New Tabs in PO Enquiry - By Order View

Two new tabs have been added to the PO Enquiry - By Order View

- "Nett Values/Delivered" Nett Rate, Nett Value, and Nett Value Delivered
- "Gross Values/Delivered" Gross Rate, Gross Value, Gross Value Delivered



You can also set the default tab that you wish to open on first entry with set up of the Parameter POSCNS as shown below. Use numbers 5 or 6 (in Position 3) to default to the new tabs, with 1-4 representing existing tabs on the By Order View. Note we are planning some further enhancements to our PO Enquiry in Releases to come.



• Add Invoice Work Id to Duplicate Invoice Report

The Invoice Work Id has been added to the "List Of Potential Duplicate Invoices Report" to highlight where the invoice resides. Previously, the user was not provided the information and the task of finding the invoice was difficult.

Viewpoint Jobpac Connect[™]

Fixes

Module - Accounts Payable

- [Fix] AP Enquiry is showing payments that were not associated with the WHT invoice.
 - o Issue# 76725
- [Fix] Error message is stopping the selection to pay by job in the AP Payment Processing when user defined payments terms are active.
 - Issue# 106718
- [Fix] Reports produced from EFT and Cheque cancellations show incorrect details.
 - o Issue# 109693
- [Fix] When a BPay payment is cancelled, it is showing up twice (payment and cancellation) in the Bank Reconciliation
 - o Issue# 109961
- [Fix] Incorrect error messages are appearing in the exception report when uploading AP Invoices (CREDBAL).
 - o Issue# 110031
- [Fix] AP Payment Preview report does not show the customer reference number.
 - o Issue# 110251
- [Fix] Some batches are not listed in the Existing Batches screen when Preparing Invoices for Approval.
 - o Issue# 110367
- [Fix] Some invoices are not visible for a user in the new AP Enquiry due to work id security on the creditor work id, invoice work id, and the costing work id. Flexibility has been introduced to bypass the work id security check for the 3 work ids.
 - System parameter NAPENQ/position 13
 - 'Y' = Bypass work id security for the Creditor Work Id
 - System parameter NAPENQ/position 14
 - 'Y' = Bypass work id security for the Invoice Work Id
 - System parameter NAPENQ/position 15
 - 'Y' = Bypass work id security for the Costing Work Id
 - o Issue# 110508, 110845
- [Fix] Pending invoices linked to subcontract payments are still showing when the system parameter is set to hide them (SCPEND/position 1 set to 'Y').
 - o Issue# 110622
- [Fix] AP Invoice Upload (CREDBAL) does not override existing registered invoices.
 - o Issue# 110688
- [Fix] AP Invoice Upload (CREDBAL) won't allow invoices to be uploaded without a job or an asset.
 - o Issue# 110757
- [Fix] Error when extracting EFT payments.
 - o Issue# 110857
- [Fix] Incorrect values are copied from the header when the Action option 'Use Header Balance' in the 'Prepare Invoices for Approval Dissections' screen.
 - o Issue# 110876
- [Fix] Creditor scan in the elnvoice Edit screen does not have an ABN/GST Number column.
 - o Issue# 110989
- [Fix] Cancellation and reprocessing of BPay payments causes the batch amounts to be incorrect.
 - o Issue# 111022
- [Fix] AP Invoice Upload CREDBAL is accepting transactions with invalid jobs and cost centres.
 - o Issue# 111051
- [Fix] AP Invoice Upload CREDBAL is accepting forward posted invoices when forward posting has not been activated.
 - o Issue# 111094
- [Fix] Formatting errors in the Date Opened and Account Number fields in the Creditor Enquiry Details screen.
 - o Issue# 111157

- [Fix] After selecting filters that return no results, the user is returned to the creditor prompt with an error message in the 'Delete/Amend Pending Invoice'.
 - Internal Issue

Module - Accounts Receivable

- [Fix] AR Receipts posted to previous period are not being reflected in the BFM WIH.
 - o Issue# 109986
- [Fix] AR Sundry Invoice and Journal Uploads are accepting special characters and causing issues when accessing them in Jobpac. The upload has been changed to replace the special characters with blanks.
 - o Issue# 111068

Module - Fixed Assets

- [Fix] Disposal of assets is not allowed for a prior period.
 - o Issue# 109624
- [Fix] Leases calculate the repayments and interest incorrectly for the lease category in some circumstances.
 - Issue# 111092

Module - General Ledger

- [Fix] Consolidated Balance Sheet Report does not present Retained Earnings in the same way as the work id level Balance Sheet Report.
 - o Issue# 106309
- [Fix] Endless emails are sent when reports are submitted and not run interactively.
 - o Issue# 110798
- [Fix] Session hangs when processing the Buildsoft (Estimation) upload.
 - o Issue# 110900
- [Fix] Session hangs when maintaining CASH* parameters in the System Parameter Maintenance.
 - Internal Issue

Module - Job Costing

- [Fix] Parent job status is not updated in the BFM review period when a child job's status is changed that should cause the parent job's status to change.
 - o Issue# 99032
- [Fix] Cost Code Upload is uploading blank PMW entries when there is scope of works with blank lines. The blank PMW entries are then included in the PMW Entries download.
 - o Issue# 110554
- [Fix] Error when doing the Expert Upload.
 - o Issue# 110907
- [Fix] Original Budget and Current Budget are being corrupted which in turn corrupts the Undistributed budget, which is affecting the Cost Completion forecast in the BFM.
 - o Issue# 111023

Module - Payroll

- [Fix] Wrong Dates (From/To) are appearing in the header of the Weekly Pay Details Report.
 - Issue# 110421
- [Fix] ETP termination date does not update in STP2 gross values.
 - o Issue# 110506
- [Fix] Timesheet Entry is failing to include cashed up leave taken into the calculation and no warning pops up if the annual leave exceeds entitlement by less than the cashed up amount.
 - o Issue# 110510
- [Fix] STP2 code V1 is not being displayed.
 - o Issue# 110523
- [Fix] STP2 submission is being rejected due to an incorrect blank date.

- o Issue# 110556
- [Fix] Foreign Income YTD and Foreign Income are missing in the STP 2 submissions.
 - o Issue# 110583
- [Fix] Error when extracting payroll transactions.
 - o Issue# 110756
- [Fix] Incorrect rates are being calculated on timesheet postings.
 - o Issue# 110758
- [Fix] When you have cash ups and you run the Payroll Preprocessing Report summary version, there is no Cash Up column nor is it included in any of the other columns like Taxable Allowances. It is included in the Total Taxable Gross Amount, so the columns do not add up.
 - o Issue# 110771
- [Fix] Taxable flag doesn't automatically get checked in Transaction Definition for CSU transaction type and it doesn't calculate the tax when a 'Y' is entered in the taxable column in Fix Transaction Codes Group Tax Code.
 - o Issue# 110772
- [Fix] Error when printing payslips for prior years.
 - Issue# 110795
- [Fix] Session hangs when running the Contractor RCTI Report.
 - o Issue# 110807
- [Fix] STP 2 submissions are being rejected due to the ETP Tax being included in the YTD Gross Tax.
 - o Issue# 110843
- [Fix] For NZ payroll, transaction code SLCIR cannot be set up correctly as the 'Tax Adjustment Type' field is protected.
 - Issue# 111168
- [Fix] Timesheet upload in the WUI treats transactions with blank pay rate codes differently from the upload in the GUI.
 - Internal Issue

Module - Progress Claims

- [Fix] Only 30 characters of the debtor name are appearing in the Progress Claim JOM form. The full 70 characters should be printed.
 - o Issue# 110567

Module - Purchase Orders

- [Fix] PO Upload is not automatically allocating the Committed Budget against the items.
 - Issue# 110193
- [Fix] Selected revision number does not appear on the PO JOM form when the PO is printed. Also, new
 parameters have been added to control the default and protection of checkboxes when printing Purchase
 Orders.
 - System parameter POPRNT/position 22
 - Y/N = Default value for the checkbox 'This is to be sent to a supplier'
 - System parameter POPRNT/position 23
 - Y/N = Protect the checkbox 'This is to be sent to a supplier'
 - System parameter POPRNT/position 24
 - Y/N = Default value for the checkbox 'Print Revision No'
 - System parameter POPRNT/position 25
 - Y/N = Protect the checkbox 'Print Revision No'
 - o Issue# 110597
- [Fix] Rate field is protected for items that are not complete in PO Maintenance.
 - o Issue# 110760
- [Fix] Incorrect error message appears when matching delivery dockets in elnvoicing if negative dockets exist.
 - o Issue# 110773, 110775

- [Fix] Changes to the Standard PO Conditions are not getting saved.
 - o Issue# 110773, 111201

Module - Stock

- [Fix] Stock Issue to Jobs Upload is not checking if the quantity of stock is greater than the stock in hand.
 - Issue# 111050

Module - Subcontracts

- [Fix] Incorrect job name is appearing in the SC Front Sheet JOM form.
 - o Issue# 110844
- [Fix] The Subcontract Payment Schedule Details Report is excluding Withdrawn variations (status of 'D') where there was a previous authorised value for the variation, and therefore should be included in the previous authorised total.
 - o Issue# 110847
- [Fix] The PTA Reconciliation Report is showing retention balances on subcontract agreements that do not have any remaining retention.
 - o Issue# 110957
- [Fix] Subcontract Claimed values are repeated in the SC Work Docket Entry screen for items without claimed values.
 - Issue# 110474
- [Fix] Collation in the Prepare SC Payment Summary screen does not include the invoice documents.
 - o Issue# 111024
- [Fix] Subcontract Works Order Print is not launching the JOM form.
 - Internal Issue
- [Fix] There is a lag when paging up in the 'Prepare Subcontract Payments Original Works' screen.
 - Internal Issue

Module - System Administration

- [Fix] AP Audit Trail report sent via an email has the incorrect subject 'PAYAUD Payroll Processing Audit Report'.
 - Issue# 110822

Module - Variations

- [Fix] Rejection text is not included in the body of the rejection email for Variation Approvals.
 - o Issue# 109451

Module - Web Services

- [Fix] CreateANewEmployee API does not validate the Work Type correctly.
 - o Issue# 110687
- [Fix] EmployeeListing API is not returning any employees.
 - o Issue# 110784
- [Fix] ARTransactionListing API is not returning any transactions.
 - o Issue# 111103
- [Fix] BFMJobHistoryListing API is removing the leading blanks from the job field.
 - Internal Issue

Module - WUI/GUI/JOM/BI

- [Fix] WUI: Error when doing a PMW Upload via the BFM Contract Valuation.
 - Issue# 110409
- [Fix] WUI: Invalid job is being accepted in Register Invoices.
 - o Issue# 110759
- [Fix] BI: User profiles are not updated in BI and therefore the user cannot access the BI module.
 - Issue# 110799

- [Fix] JOM: Printing payslips using a range produces an invalid forms.
 - o Issue# 110810
- [Fix] WUI: Finish Pay Run field has incorrect formatting and does not allow entry in Print Payslips.
 - o Issue# 110858
- [Fix] WUI: Inconsistent highlighting of expired insurances in Creditor Maintenance.
 - o Issue# 110963
- [Fix] WUI: Documents (with special characters in the file name) uploaded in the Related Content cannot be opened.
 - Issue# 111117
- [Fix] WUI: In Creditor Maintenance, selecting a SC Compliance Code and pressing the Back button returns to a blank screen.
 - o Issue# 111211
- [Fix] WUI: SSO error message appears for non SSO users when clicking on the change password button.
 - Issue# 111213
- [Fix] WUI: Editable grid cells are showing as grey (should be white).
 - Internal Issue