Media Relations: Diana Koval Office: 803.777.7977 Cell: 314.369.6050 Email: dkoval@mailbox.sc.edu Website: www.GamecocksOnline.com Twitter: @GamecocksOnline Facebook: www.Facebook.com/GamecocksOnline

SOUTH CAROLINA

NCAA Tournament March 24-26, 2012 Fresno, Calif. The Save Mart Center (15,596)

2012 BASKETBALL CHAMPIONSHIP Division I women's BasketBall Hirstysecono Rounds

2011-12 Schedule/Results

| Fri., Nov. 11 | at Illinois | W, 71-52 |
|---------------|----------------------------------|------------------|
| Mon., Nov. 14 | Alabama A&M | W, 60-53 |
| Thu., Nov. 17 | at Clemson | W, 65-48 |
| Sun., Nov. 20 | #11/12 Penn State (SS) | L, 50-55 |
| Wed., Nov. 23 | C. of Charleston (SS) | W, 59-40 |
| Sun., Nov. 27 | Presbyterian (SS) | W, 52-24 |
| Wed., Nov. 30 | at Xavier | W, 67-56 |
| Sun., Dec. 4 | at NC State | L, 53-55 |
| Sun., Dec. 11 | Furman (SS) | W, 72-33 |
| Wed., Dec. 14 | South Carolina State | W, 66-21 |
| Carolin | na's Challenge (Myrtle Beach, S. | C.) |
| Sun., Dec. 18 | vs. #18/16 N. Carolina | W, 79-48 |
| Wed., Dec. 21 | Savannah State | W, 65-39 |
| Wed., Dec. 28 | at Drexel | W, 62-58 |
| Sun., Jan. 1 | Alabama* | W, 68-42 |
| Thu., Jan. 5 | #24/21 Vanderbilt* | W, 65-55 |
| Sun., Jan. 8 | at Florida* | W, 49-44 |
| Thu., Jan. 12 | at LSU* | L, 48-58 |
| Sun., Jan. 15 | #9/8 Kentucky* | L, 58-66 |
| Thu., Jan. 19 | at Auburn* | L, 49-53 |
| Sun., Jan. 22 | at #25/22 Vandy* (ESPNU) | W, 65-60 ot |
| Thu., Jan. 26 | Ole Miss* (FSN) | W, 61-43 |
| Sun., Jan. 29 | Mississippi St.* (SECN) | W, 69-43 |
| Thu., Feb. 2 | at #8/8 Tennessee* (CSS) | W, 64-60 |
| Thu., Feb. 9 | at Arkansas* | L, 47-68 |
| Sun., Feb. 12 | Florida* (ESPN2) | W, 62-58 |
| Thu., Feb. 16 | #18/15 Georgia* (FSN) | L, 59-61 |
| Sun., Feb. 19 | at Alabama* (FSN) | W, 69-55 |
| Thu., Feb. 23 | at #13/10 Kentucky* | L, 50-53 |
| Sun., Feb. 26 | Arkansas* (SECN) | W, 53-4 7 |
| SEC | C Tournament (Nashville, Tenn.) |) |
| Thu., Mar. 1 | vs. Alabama (SPSO) | W, 57-38 |
| Fri., Mar. 2 | vs. #16/15 Georgia (FSN) | W, 59-55 |
| Sat., Mar. 3 | vs. #13/10 Tennessee (ESPN) | U) L, 58-74 |
| NCAA | Tournament (West Lafayette, Ir | ıd.) |
| Sat., Mar. 17 | Eastern Michigan (ESPN2) | W, 80-48 |
| Mon., Mar. 19 | #13/15 Purdue (ESPN2) | W, 72-61 |
| Sat., Mar. 25 | #2/2 Stanford (ESPN2) | 11:30 p.m. |
| | | - |

All Times Listed as Eastern; * indicates SEC game SS is SportSouth; FSN is SportsSouth, Fox Sports Southwest and Sun Sports; SECN is SEC Network; CSS is Charter Sports Southeast.



The Gamecocks have added a patch to their uniforms this season to honor teammate Shelbretta Ball, who was medically disqualified from playing this fall. The team wanted Brett and everyone watching to know that she will always be an integral part of them and what they achieve this season.



Game Information

Stanford Series: Stanford leads 3-0 At Neutral Site: Never Met In Columbia: Stanford leads 1-0 In Palo Alto: Stanford leads 2-0 Live Stats: GamecocksOnline.com

TV: ESPN2 (Dave Pasch, play-by-play; Debbie Antonelli, analyst; Heather Cox, reporter) Radio: WISW 1320 AM (Brad Muller); GamecocksOnline.com

South Carolina Notables

- South Carolina is making its ninth NCAA Tournament appearance, but its first since 2003. The Gamecocks have a 10-8 alltime record at the event and have advanced as far as the Elite Eight (2002). This is the program's third Sweet 16 appearance, the most recent coming in 2002.
- Through the first weekend of NCAA Tournament action, the Gamecocks are among the event's top 10 in eight statistical categories third in field goal percentage (.513), fourth in scoring margin (+21.5), sixth in field goal percentage defense (.328), seventh in offense (76.0 ppg) and steals (11.0), eighth in defense (54.5 ppg) and 10th in both assists (16.5) and turnover margin (+4.0). While the defensive numbers were not a surprise for a team ranked fourth in the nation in opponent points per game, the offensive numbers were somewhat unexpected for a team currently ranked only 179th in the nation in points per game and 116th in field goal percentage this season.
- The Gamecocks' 25 wins this season are tied for the most since South Carolina joined the Southeastern Conference for the 1991-92 season. The 2001-02 squad also won 25 games en route to its Elite Eight berth. This season's 10 SEC wins tied that team's effort for the most in school history.
- South Carolina advanced to the semifinals of the SEC Tournament for the first time in program history.
- The Gamecocks have defeated six nationally ranked opponents this season, including four wins over top-20 foes. It is the most wins over ranked foes since seven lost to the 2001-02 Gamecocks, a team that was also ranked for all but the first two weeks of the season.

Tale of the Tape

| Stanford SC |
|---------------------------------|
| 33-1 Overall Record |
| 18-0 Conference Record 10-6 |
| 16-0 Home Record 12-3 |
| 12-1 Away Record |
| 5-0 |
| 76.7Points Per Game61.3 |
| 54.6 |
| .457Field Goal %age |
| .336 Opp. Field Goal %age |
| .313 3-Pt. Field Goal %age |
| .239 Opp. 3-Pt. Field Goal %age |
| .764 Free Throw %age |
| 14.2FTs Made Per Game10.8 |
| 16.711.2 |
| +1.5 Turnover Margin +3.8 |
| 44.4Rebounds Per Game |
| +10.6+3.6 |
| 6.78.6 |
| 4.7Blocked Shots Per Game4.0 |

- weeks of the season.
- Six of South Carolina's nine losses have been by fewer than 10 points. The Gamecocks have lost their games this season by an average of 7.9 points, compared to their 17.2 point average margin of victory.
- The Gamecocks have held a team below its scoring average 33 times this season, holding a team at least 10 points under that mark 21 times, including 10 of 16 SEC games. Only seven games have seen an opponent score 60 or more points.
- Three Gamecocks guards Markeshia Grant, La'Keisha Sutton and Ieasia Walker – earned spots on the All-SEC Second Team, the most in program history. Sutton became the first Gamecock named to the league's All-Defensive Team.

A Look Inside...

| Game Notes | 1-10 |
|---|--------|
| Season Statistics | .11-28 |
| Head Coach and Student-Athlete Profiles | .29-42 |
| NCAA Tournament History | .43-46 |
| News Clippings | .47-90 |

A Snapshot of the 2011-12 Gamecocks

| | | • | aded background and are based on previous game | |
|----|---|---|---|---|
| 0 | | Imani Sellers 5-8 • Jr. • Guard • Holly Hill, S.C. PPG RPG APG SPG BPG MPG 1.3 0.4 0.4 0.1 0.2 3.8 | Has played in 16 games, including five SEC outings and three of the team's five postseason games Career-high six points in SEC Tournament first round vs. Alabama High energy, great teammate | Career Highs PTS: 6 vs. Alabama, 3/1/12 REBS: 2, 4x, at Arkansas, 2/9/12 ASTS: 1, 5x, vs. E. Mich., 3/17/12 STLS: 1 vs. Sav. St., 12/21/11 |
| 1 | | Ebony Wilson 5-8 • Sr. • Guard • Newark, N.J. PPG RPG APG SPG BPG MPG 1.4 1.1 0.2 0.4 0.1 8.7 | Has played in 30 games this season Tied her season high with four points vs. E. Michigan Provided solid 16 minutes at Alabama, her most in SEC game this season Good defender, especially in applying full-court pressure | Career Highs PTS: 8 vs. High Pt., 12/2/09 REBS: 5, 2x, at PSU, 11/21/10 ASTS: 3 vs. SC St., 12/14/11 STLS: 3, 2x, at NC St., 12/4/11 |
| 3 | | Ieasia Walker 5-8 • Jr. • Guard • Amityville, N.Y. PPG RPG APG SPG BPG MPG 8.0 4.3 3.2 1.8 0.5 29.7 | 7th in SEC in assists, 10th in steals, 6th in assist:to ratio (1.2) All-SEC Second Team selection Leads team with 5.0 rpg in postseason action (SEC+NCAA) Second on team with 11.5 ppg in NCAA Tournament games, tied for team-high 4.5 apg and 6.0 rpg | Career Highs PTS: 30 vs. Clemson, 11/18/10 REBS: 11 at Ole Miss, 1/16/11 ASTS: 7 vs. Ole Miss, 1/26/12 STLS: 6 vs. Furman, 12/11/11 |
| 5 | 2 | Markeshia Grant 5-6 • Sr. • Guard • Tampa, Fla. PPG RPG APG SPG BPG MPG 11.0 2.5 1.7 0.9 0.1 26.7 | 20th in SEC in scoring, fifth in 3-point percentage (.355) All-SEC Second Team selection Scored 10+ four of five postseason games, averaging 12.2 pts Has led team in scoring 11 times this season, both NCAA Tournament games | Career Highs PTS: 27 at Tennessee, 2/2/12 REBS: 9 vs. Ole Miss, 3/3/11 ASTS: 6 vs. Ala. A&M, 11/14/11 STLS: 3 vs. Clemson, 11/18/10 |
| 11 | | La'Keisha Sutton 5-8 • Sr. • Guard • Trenton, N.J. PPG RPG APG SPG BPG MPG 10.4 2.8 2.7 1.3 0.3 30.4 | 25th in SEC in scoring, 13th in assists, 5th in FT% (.756) All-SEC Second Team and All-Defensive Team selection Has scored 10+ points in seven of last nine games Team-best 11.0 ppg in SEC Tournament Tied her season high with six assists vs. Eastern Michigan | Career Highs PTS: 24, 2x, vs. Auburn, 2/20/11 REBS: 7, 2x, at Alabama, 2/19/12 ASTS: 8, 2x, vs. Florida, 1/9/11 STLS: 7 at Clemson, 11/17/11 |
| 12 | | Charenee Stephens 6-0 • Sr. • Forward • Decatur, Ga. PPG RPG APG SPG BPG MPG 4.9 5.0 0.4 0.7 0.7 20.4 | Four 10+ scoring games, team's top rebounder 10 times Is 19th in school history in career rebounds Second on team in points (11) and rebounds (6) against Eastern Michigan Athletic post who knows how to neutralize bigger players | Career Highs PTS: 20 vs. SDSU, 11/28/09 REBS: 13 vs. CSU, 12/1/10 BLKS: 3, 3x, vs. Ala., 3/1/12 STLS: 3, 3x, vs. Florida, 2/12/12 |
| 20 | | Sancheon White 5-10 • Jr. • Guard • Hammon, Ind. PPG RPG APG SPG BPG MPG 3.6 2.5 0.6 0.9 0.2 13.5 | Has played in every game with one start Big role in holding Arkansas' Ricketts scoreless in second half of regular-season finale Team-high 13 rebounds at Auburn, including six offensive Great transition player, turning defense to easy scoring | Career Highs PTS: 10, 2x, vs. Sav. St., 12/21/11 REBS: 13 at Auburn, 1/19/12 ASTS: 3, 2x, vs. Presby, 11/27/11 STLS: 3 at NC State, 12/4/11 |
| 21 | | Ashley Bruner 6-0 • Jr. • Forward • Norman, Okla. PPG RPG APG SPG BPG MPG 7.2 5.2 1.1 1.3 0.7 22.0 | 19th in SEC in rebounds, second on team Three 10+ rebound games; team-high rebounder eight times Scored 10+ points three of five postseason games and five of last seven games overall Tenacious rebounder with good instincts | Career Highs PTS: 18 vs. Sav. St., 12/5/10 REBS: 18 vs. Penn St., 11/20/11 ASTS: 4 vs. Sav. St., 12/21/11 STLS: 4, 4x, vs. Furman, 12/11/11 |
| 22 | | Courtney Newton5-9 • Sr. • Forward • Flowery Branch, Ga.PPGRPGAPGSPGBPGMPG0.71.60.10.40.111.5 | Has started 29 of her 31 games this season SEC Women's Basketball Community Service Team Team captain (with La'Keisha Sutton) Tough competitor with never-back-down mentality | Career Highs PTS: 17 vs. Buffalo, 11/17/07 REBS: 7, 2x, LSU, 2/24/11 BLKS: 2 vs. Alabama, 1/23/11 STLS: 4, 2x, at Florida, 2/22/09 |
| 23 | Ø | Tina Roy 5-11 • Fr. • Guard • Kaplan, La. PPG RPG APG SPG BPG MPG 4.5 1.5 0.3 0.3 0.0 11.6 | Four 10+ point games, team's top scorer twice Averaged 8.7 ppg at SEC Tournament, third on team Capped 1st half run with two 3s in SEC Tourn. 1st round Career game vs. Presbyterian – team-high 15 pts on five 3s Excellent shooter with great basketball IQ | Career Highs PTS: 15 vs. Presby, 11/27/11 REBS: 5 at LSU, 1/12/12 ASTS: 2, 2x, vs. Ala., 3/1/12 STLS: 2 vs. Presby, 11/27/11 |
| 24 | | Aleighsa Welch 6-0 • Fr. • Forward • Goose Creek, S.C. PPG RPG APG SPG BPG MPG 7.6 5.9 0.6 0.6 0.7 21.0 | Ranks 13th in SEC in rebounds, shooting team-high 59.1% SEC All-Freshman Team selection Has led team in points three times and rebounds 15 times Eight rebounds at #13/15 Purdue in NCAA second round Led team with 4.7 rebounds per game in SEC Tournament | Career Highs PTS: 19 vs. Vanderbilt, 1/5/12 REBS: 10 vs. Alabama, 1/1/12 BLKS: 4 at NC State, 12/4/11 STLS: 3 at Xavier, 11/30/11 |
| 30 | | Pamela Decheva6-1 • Fr. • Forward • Sofia, BulgariaPPGRPGAPGSPGBPGMPG0.30.20.10.00.03.4 | Has played in 15 games, including five SEC outings Netted a basket in SEC Tourn. first-round win Scored first career points in SEC debut against Alabama Grandmother Vanya Voynova is in the FIBA Hall of Fame | Career Highs PTS: 3 vs. Alabama, 1/1/12 REBS: 1, 2x, vs. EMU, 3/17/12 ASTS: 1 vs. Furman, 12/11/11 STLS: — |
| 33 | 2 | Elem Ibiam6-3 • Fr. • Forward • Fayetteville, Ga.PPGRPGAPGSPGBPGMPG2.93.00.20.10.78.0 | Has played in 24 games, including 10 SEC games Averaging 4.3 points in postseason Five blocks vs. Eastern Michigan were most ever by a Gamecock in NCAA Tournament game Good back-to-the-basket player with great footwork | Career Highs PTS: 7 vs. Furman, 12/11/11 REBS: 7 vs. SC St., 12/14/11 BLKS: 5 vs. E. Mich., 3/17/12 STLS: 1, 2x, vs. Ala., 3/1/12 |

Quick Facts

The University

Location: Columbia, S.C. Founded: 1801 Enrollment: 29,957 Colors: Garnet (PMS 202) and Black Nickname: Gamecocks Conference: Southeastern President: Dr. Harris Pastides Athletics Director: Eric Hyman Facility: Colonial Life Arena (18,000)

Coaching Staff

Head Coach: Dawn Staley (Virginia, 1992) Overall Record: 239-137 (12th season) School Record: 67-57 (4th season) Assoc. Head Coach: Lisa Boyer (Ithaca, 1972) Assistant Coaches: Nikki McCray (Tennessee, 1995) Darius Taylor (Michigan, 2000) Dir. of Basketball Operations: Cynthia Jordan (Temple, 2004)

Team Information

2010-11 Record: 18-15 Home: 14-5 Away: 3-8 Neutral: 1-2 **SEC Record (Finish):** 8-8 (T-5th) Home: 5-3 Away: 3-5 **Letterwinners Returning/Lost:** 8/5 **Starters Returning/Lost:** 3/2

Program History

First Year of Women's Basketball: 1974-75 All-Time Record: 647-486 (38th season) All-Time SEC Record: 91-192 (21st season) NCAA Appearances (Last): 9 (2012) NCAA Tournament Record: 10-8 WNIT Appearances (Last): 4 (2011) WNIT Record: 3-4

Media Relations

Women's Basketball Contact: Diana Koval Office: 803.777.7977 Cell: 314.369.6050 Email: dkoval@mailbox.sc.edu Press Row Phone: 803.777.6182 Athletics Department on the Web Website: GamecocksOnline.com Twitter: @GamecocksOnline.com Facebook: Facebook.com/GamecocksOnline YouTube: YouTube.com/GamecocksOnline Women's Basketball on Twitter Team: @GamecockWBB Head Coach: @DawnStaley

Current Gamecock Streaks

| | Total | Home | Road | Neut. |
|----------------|-------|------|------|-------|
| Overall | W2 | W1 | W1 | W1 |
| SEC | W1 | W1 | L1 | |
| Non-Conference | W2 | W5 | W2 | W1 |
| Ranked Teams | W1 | L2 | W1 | L1 |

A South Carolina Win Would...

- Put the Gamecocks in the NCAA Tournament Elite Eight for the second time in school history (2002).
- Be head coach Dawn Staley's first win over her former USA Basketball head coach Tara VanDerveer.
- Be the Gamecocks' 26 of the season, the most for the program since the 1979-80 squad won a school-record 30 games en route to the AIAW Final Four.

By the Numbers

2

- Gamecocks that stand over six-feet tall Elem Ibiam (6-3) and Pamela Decheva (6-1)
- 3 Wins this season that senior guard La'Keisha Sutton has sealed at the free throw line at Florida (Jan. 8), at Tennessee (Feb. 2) and Florida (Feb. 12)
- 3 Gamecocks on the All-SEC Second Team, the most recognized by the league coaches in program history
- 4 Times this season that forward Aleighsa Welch pulled down six offensive rebounds, the fourth-most by a freshman in school history
- 5 Games scoring in double figures for junior forward Ashley Bruner out of the last seven outings
- 3-pointers by senior guard Markeshia Grant at Tennessee (Feb. 2), which is tied for the most in the SEC this season
- 7.9 Margin of defeat in the Gamecocks' nine losses this season, including five games decided by five or fewer points
 Wins in a row by the Gamecocks (Dec. 11-Jan. 8), the longest win streak of the Staley era and the longest for the program since 2003-04
- 8.7 Points per game from freshman guard Tina Roy in three games at the SEC Tournament, after entering the event averaging 4.1 points
- 9 Games this season that junior guard Ieasia Walker has handed out five or more assists, during which the Gamecocks are 7-2
- 11 Games this season decided by five or fewer points, during which South Carolina is 6-5, including a 4-3 mark in SEC action
- 15 Games in which freshman Aleighsa Welch has led the team in rebounding, during which the Gamecocks are 13-2
- 16 Rank of senior guard La'Keisha Sutton on the Gamecocks' career points list (1,281)
- 18 Games in which South Carolina has allowed under 20.0 percent shooting from 3-point range, including six games of not allowing a single made 3-pointer
- 19 Rank of senior forward Charenee Stephens on the Gamecocks' career rebounds list (596)
- 23 Games this season in which the Gamecock defense held its opponent to 55 or fewer points, during which South Carolina is 19-4
- 27 Games in which South Carolina has led at halftime, during which the Gamecocks were 24-3
- 67 Games won by this year's senior class (assumes four-year careers), making it the most since the 2004 class captured 69
- 76.0 Points per game scored by the Gamecocks in NCAA Tournament action after entering the event netting just 60.3 points per game

Stanford Series Notes

The Cardinal lead the series 3-0 with two of the games played in Palo Alto, Calif. The most recent meeting on Nov. 26, 2010, resulted in a 70-32 victory for then-No. 3 Stanford on its home floor. The two teams opened a home-and home contract in 2006-07 with the Gamecocks traveling to Palo Alto on Jan. 8, 2007. The Cardinal, ranked No.

Possible Second Round Opponents



Duke (26-5, 15-1) Head Coach: Joanne P. M.

Head Coach: Joanne P. McCallie Rec. at Duke: 140-31 (5th) Career Rec.: 456-179 (20th) Record vs. SC: Tied 1-1

Tale of the Tape

| Duke SC |
|--------------------------------|
| 26-5 Overall Record |
| 15-1 Conference Record 10-6 |
| 13-1 Home Record 12-3 |
| 11-2 Away Record |
| 2-2Neutral Record |
| 75.4Points Per Game61.3 |
| 55.4Opp. Points Per Game |
| .477Field Goal %age |
| .361 Opp. Field Goal %age |
| .379 |
| .301Opp. 3-Pt. Field Goal %age |
| .677 Free Throw %age |
| 12.2FTs Made Per Game10.8 |
| 16.711.2 |
| +4.5 Turnover Margin |
| 40.4Rebounds Per Game37.8 |
| +7.5Rebounding Margin+3.6 |
| 12.68.6 |
| 6.0Blocked Shots Per Game4.0 |
| |



St. John's (24-9, 13-3)

Head Coach: Kim Barnes Arico Rec. at STJ: 176-133 (10th) Career Rec.: 176-133 (10th) Record vs. SC: Never Met

Tale of the Tape

| STJ SC | 2 |
|---------------------------------|---|
| 24-9 Overall Record | , |
| 13-3 Conference Record 10-6 | Ś |
| 13-3 Home Record 12-3 | 5 |
| 8-4 Away Record 9-5 | ; |
| 3-2 Neutral Record | |
| 62.0Points Per Game61.3 | ; |
| 55.9 Opp. Points Per Game | 7 |
| .415Field Goal %age |) |
| .374 Opp. Field Goal %age | |
| .286 3-Pt. Field Goal %age | |
| .276 Opp. 3-Pt. Field Goal %age | , |
| .689 Free Throw %age | 7 |
| 13.6FTs Made Per Game10.8 | 3 |
| 11.611.2 | 2 |
| +3.8 Turnover Margin | 3 |
| 36.5Rebounds Per Game | |
| +0.6+3.6 | Ś |
| 8.8 | |
| 4.1Blocked Shots Per Game4.0 | |

10 at the time, collected a 69-54 victory on its home court. Two years later, then-No. 3 Stanford arrived in Columbia and posted a 78-47 win over the Gamecocks in head coach Dawn Staley's first matchup against her former USA Basketball head coach.

South Carolina senior guard La'Keisha Sutton has played in two games against Stanford, averaging 9.0 points and 3.5 rebounds against the Cardinal. Junior guard Ieasia Walker was the team's top scorer in last season's matchup with Stanford, posting eight points, while junior forward Ashley Bruner led the way with seven rebounds, including six offensive.

Familiar Foes

The South Carolina and Stanford coaching staffs are far more familiar with each other than the two games they have played in the last four seasons. South Carolina head coach Dawn Staley played in her first Olympic games under Stanford head coach Tara VanDerveer (1996). Staley, along with Gamecock assistant coach Nikki McCray, were part of the U.S. National Team that spent the 1995-96 season in residency for the first time in USA Basketball history. The group went 60-0 in international competition and helped spark two professional women's basketball leagues in the United States. The 1996 Olympic team, in addition to Staley as an individual, is on the nominee finalist list for the U.S. Olympic Hall of Fame this year.

Five-Second Count

South Carolina is in the midst of its best season in a decade, reaching the NCAA Tournament Sweet 16 for the first time since 2001-02 and making the program's first appearance in the SEC Tournament semifinals earlier this month. The team's 25 victories are tied for the most during the program's time in the SEC, matching that of the 2001-02 team, which advanced to the Elite Eight.

The Gamecocks found success behind a steady dose of stifling defense, ranked fourth in the nation, and a diversified offense. South Carolina has allowed more than 55 points just 11 times this season and have held five nationally ranked opponents to that mark or lower. Seven different players have led the team in scoring, and eight have scored in double figures at least once. South Carolina's 14-2 start earned the program's first national rank since the end of the 2002-03 season, and the Gamecocks have been ranked a total of five weeks this season. The Gamecocks had the most SEC wins since the 2001-02 team also had 10. Signature league wins included the program's first sweeps of Vanderbilt and Florida and its first win over Tennessee in Knoxville.

NCAA Tournament Tidbits

South Carolina is in the NCAA Tournament Sweet 16 for the third time in its nine appearances in the postseason event. Noted for their defensive prowess throughout the season, it was the Gamecocks' offense that wowed opponents through the first two rounds, posting 76.0 points per game last weekend after entering the event scoring 60.3 points per game on the season. The team's 80 points against Eastern Michigan were the program's highest output since Jan. 10, 2010, at Alabama. South Carolina shot 51.3 percent from the field over the two wins over Eastern Michigan and #13/15 Purdue. The Gamecock defense was just as present in the two outings, holding the nation's second-highest scorer, Tavelyn James of EMU, to just 11 points, less than half her 24.2 season average. Against Purdue, South Carolina locked down Courtney Moses, who lit up South Dakota State for nine 3s two nights earlier, allowing her to take just two shots from beyond the arc, neither of which she made. The Gamecocks forced a combined 37 turnovers in the two outings, turning them into 43 of their 152 total points.

SEC Tournament Flashback

The Gamecocks advanced to the semifinals of the SEC Tournament for the first time since joining the league for the 1991-92 season. After finishing the season tied for fourth in the league, South Carolina was the tournament's No. 6 seed. The Gamecocks cruised through the first round to defeat Alabama for the third time this season. South Carolina faced Georgia in the second round for the second-straight year, and the Gamecocks avenged both last year's loss at the event and a narrow Lady Bulldog victory earlier this season with a 59-55 win in Nashville. It was a total team effort for South Carolina as only one Gamecock reached double-figure points. The game featured six ties and six lead changes before South Carolina clinched the win with six straight free throws down the stretch. Playing their third game in three days, the Gamecocks ran out of steam in the semifinals against Tennessee.

Senior guard La'Keisha Sutton led the team offensively with 11.0 points per game at the tournament, while freshman guard Tina Roy was the surprise standout, adding 8.7 points per game. In her first games back after missing the last two regular-season games due to an injury, freshman forward Aleighsa Welch was the team's top rebounder at 4.7 boards per game. Junior guard Ieasia Walker was second in the category with 4.3 boards per outing while tying for team-high honors with five assists.

Gamecocks Against the Field

South Carolina played 14 games this season against the 64 teams in the 2012 NCAA Tournament field, posting a 7-7 record against the eight different opponents. The Gamecocks were most successful against Florida (2-0), a No. 9 seed in the Des Moines Region which lost to Baylor in the second round, and Vanderbilt (2-0), the No. 7 seed in the Fresno Region, which fell to Duke on the second round. Carolina split its two meetings with Arkansas (No. 6 seed, Raleigh Region, lost to Texas A&M in second round), Georgia (No. 4 seed, Raleigh, lost to Marist in first round) and Tennessee (No. 2 seed, Des Moines Region, Sweet 16). The Gamecocks also faced Kentucky, (No. 2 seed, Kingston Region, Sweet 16) LSU (No. 5 seed, Kingston Region, lost to Penn State in second round) and Penn State (No. 4 seed, Kingston Region, Sweet 16).

Awards Season

South Carolina saw a program-record three players earn spots on the All-SEC teams this season as senior guards Markeshia Grant and La'Keisha Sutton and junior guard Ieasia Walker grabbed spots on the second team, as selected by the coaches. Sutton was also named to the All-Defensive Team, and forward Aleighsa Welch was on the All-Freshman team. It is the first season that three Gamecocks have been honored by the SEC and the first appearance by a Gamecock on the league's All-Defensive Team.

The Associated Press honored Grant and Sutton as honorable mention All-SEC.

Front Runners

South Carolina has taken a lead into the locker room at half time 27 times in 34 games this season, and the Gamecocks are 24-3 in those outings. The lone losses were at LSU (Jan. 12), vs. Kentucky (Jan. 15) and vs. Georgia (Feb. 16). In head coach Dawn Staley's fourth season at the helm, South Carolina is 58-13 after leading at halftime and 2-4 when tied at the game's midway point.

Managing March

The Gamecocks are 61-49 (.555) all-time in the month of March, including a 16-6 (.727) record at home. With most March games coming in postseason action, South Carolina is 31-31 (.500) in neutral site games in the third month of the year. Under head coach Dawn Staley, South Carolina is 6-6 in March. The Gamecocks went 0-2 in

Gamecocks in the Rankings

(SEC thru games of 3/20; NCAA thru games of 3/19)

| Team | SEC | NCAA | Actual |
|-------------------------------|-------------|----------------|------------|
| Scoring Offense | 8th | 179th | 61.3 |
| Scoring Defense | 1st | 4th | 50.7 |
| Field Goal Percentage | 7th | 116th | .399 |
| Field Goal %age Def. | 5th | 84th | .371 |
| 3-Point FG %age | 9th | 227th | .275 |
| 3-Point FG %age Def. | 1st | 2nd | .215 |
| 3-Point FG Made/Gm. | 8th | 190th | 4.5 |
| Free Throw Percentage | 12th | 336th | .587 |
| Rebounding Offense | 11th | | 37.8 |
| Rebounding Defense | 2nd | | 34.2 |
| Rebounding Margin | 4th | 61st | +3.8 |
| Assists | 10th | 70th | 11.2 |
| Steals | 8th | 161st | 8.6 |
| Turnover Margin | 4th | 32nd | +3.8 |
| Assist-to-Turnover Ratio | 6th | 125th | +0.8 |
| Blocked Shots | 6th | 90th | 4.0 |
| Ashley Bruner | SEC | NCAA | Actual |
| Rebounding | 19th | | 5.2 |
| 0 | | | |
| Markeshia Grant | SEC | NCAA | Actual |
| Scoring | 20th | | 11.0 |
| 3-Point FG %age | 5th | | .355 |
| 3-Point FG Made/Gm. | 7th | 179th | 1.8 |
| La'Keisha Sutton | SEC | NCAA | Actual |
| Scoring | 25th | | 10.4 |
| Assists | 13th | | 2.7 |
| Free Throw %age | 5th | | .756 |
| Ieasia Walker | SEC | NCAA | Actual |
| Assists | 7th | 237th | 3.2 |
| Assists Steals | /tn 10th | 23/th 280th | 5.2 1.8 |
| Steals Assists-to-TO Ratio | 10th 6th | 280th 144th | 1.8 |
| Assists-to-10 Katio | oth | 144th | 1.2 |
| Aleighsa Welch | SEC | NCAA | Actual |
| Rebounding | 13th | | 5.9 |

Staley's first year at the helm (2008-09), were 0-1 in 2009-10 and finished 2-2 last season. This season, South Carolina is 4-1 in March.

Neutral Parties

South Carolina is 87-76 all-time in games played at a neutral site. Under head coach Dawn Staley, the Gamecocks are 9-9 at neutral sites.

Reading the Rankings

South Carolina appeared in the national polls this season for the first time since closing out the 2002-03 season ranked 16th. This season, the Gamecocks have appeared in one or both of the national polls five times (Jan. 9, Feb. 6, Feb. 13, Feb. 27, March 12), including this week. South Carolina spent the majority of the 2001-02 and 2002-03 seasons in the national rankings, peaking at No. 7 in the Jan. 21, 2002, poll.

In its 38th season of women's basketball, South Carolina has gone 170-73 in games in which it is nationally ranked, including a 6-5 mark this season. While ranked, the Gamecocks boast a 17-6 record against teams ranked below them in the polls and is 15-31 against teams ranking above them.

Gamecock head coach Dawn Staley has led a nationally ranked team before as her Temple squads were in the rankings for a total of 26 weeks during her eight seasons at the helm. She is one of 37 coaches who have coached multiple teams in the national rankings, only 21 of which are currently still coaching at the NCAA Division I level.

Rating vs. the Ranked

South Carolina is 56-194 against nationally ranked teams in its 38th season of women's basketball. The Gamecocks have collected 29 of those 54 wins in Columbia, including 11 in Colonial Life Arena.

In its basketball history, South Carolina's highest-ranked victim was a No. 3-ranked foe, and there are two of those victories, both over Auburn. The first came by a 83-76 score at home on Dec. 29, 1990. The second was a 59-47 decision over the Tigers on Feb. 27, 1993 in the final home game of the season. The Gamecocks have played 22 games all-time against team's ranked No. 1 or No. 2 in the nation.

In the Dawn Staley era, the highest ranked team the Gamecocks have defeated was at then-No. 8 Tennessee on Feb. 9, 2012, by a score of 64-60. In the last three seasons South Carolina has defeated a nationally ranked team 11 times in 31 outings, including this year's 6-5 record.

Success at 60

With its reliance on defense, South Carolina has not needed to generate huge offensive games this season, finding the most success when hovering right around its season average of 61.3 points. The Gamecocks are a perfect 19-0 this season when scoring at least 60 points, including a 5-0 mark when reaching the 70-point plateau.

Locking It Down

South Carolina has held an opponent to 48 or fewer points 14 times this season, the most in school history. South Carolina has never lost a game when holding an opponent to 48 or fewer points, which it has done in a total of 112 games (two games in the 1980-81 season were later forfeited).

For Starters

South Carolina head coach Dawn Staley has started the same five Gamecocks – seniors Markeshia Grant, Courtney Newton, Charenee Stephens and La'Keisha Sutton and junior Ieasia Walker – in 27 of 34 games this season and has always liked the idea of bringing an offensive weapon off the bench. That strategy seems to be working to full effect this season as 42.2 percent of the Gamecocks' scoring has come from someone not in the starting five. It is the highest percentage of bench scoring in Staley's tenure at South Carolina – in 2010-11, the bench netted 36.7 percent of the team's points; in 2009-10, it was 27.5 percent; and in her inaugural season of 2008-09 it was 29.0 percent.

The Gamecock bench has outscored that of their opponent in 30 of 34 games this season, during which the Gamecocks are 23-7. South Carolina reserves have scored more than its starters in 11 games on the season with an 8-3 record. Freshman Aleighsa Welch is the top scorer off the bench and is most productive out of the starting lineup. In her 30 games off the bench, Welch averages 7.9 points while adding just 3.5 points per game in her two starting assignments.

With both junior Ashley Bruner and Welch coming off the bench, the reserves have accounted for 56.3 percent of the team's rebounding this season. Welch has pulled down a team-high 5.9 boards per game, while Bruner has added 5.2. Stephens leads the starting group on the glass as her 5.0 per contest is third-best on the team.

Bringing the Defense

Through games of March 19, South Carolina defense ranked fourth in the nation in points allowed per game behind Connecticut (45.1), Hampton (47.6) and UAB (49.1). The Gamecocks have allowed more than 55 points just 11 times in 34 games this season – at Purdue 61 (March 19), vs. Tennessee 74 (March 3), Georgia 61 (Feb. 16), Florida 58 (Feb. 12), at Arkansas 68 (Feb. 9), at Tennessee 60 (Feb. 2), at Vanderbilt 60 in overtime (Jan. 22), Kentucky 66 (Jan. 15), at LSU 58 (Jan. 12), at Drexel 58 (Dec. 28), at Xavier 56 (Nov. 30) and have held 14 opponents to 48 or fewer points.

Under head coach Dawn Staley, stingy defense has been a staple of the Gamecock game plan. South Carolina has allowed just 59.1 points per game on Staley's watch, including a 50.7 average this season and a 59.6 mark in 2010-11. In the last two seasons, the Gamecocks held their opponent to 55 or fewer points in a game 38 times, including 23 of 34 games this season. In the 124 games with Staley at the helm, South Carolina has held an opponent to 55 points or fewer 45 times. In that same period, an opponent has netted 70 or more points in a game just 27 times.

2011-12 Roster

| No | Name | Pos. | Ht | Yr. | Hometown/Last School |
|----|-------------------|---------|------|-----|--------------------------------------|
| | Imani Sellers | | 5-8 | | |
| 0 | | G | | Jr. | Holly Hill, S.C./Lake Marion |
| 1 | Ebony Wilson | G | 5-8 | Sr. | Newark, N.J./Rend Lake College |
| 2 | Shelbretta Ball # | G | 5-8 | Fr. | Jackson, Miss./Jackson Academy |
| 3 | Ieasia Walker | G | 5-8 | Jr. | Amityville, N.Y./Copiague |
| 5 | Markeshia Grant | G | 5-6 | Sr. | Tampa, Fla./Coll. of Central Florida |
| 11 | La'Keisha Sutton | G | 5-8 | Sr. | Trenton, N.J./Trenton Catholic |
| 12 | Charenee Stephens | F | 6-0 | Sr. | Decatur, Ga./Southwest DeKalb |
| 20 | Sancheon White | G | 5-10 | Jr. | Hammond, Ind./Central Ariz. Coll. |
| 21 | Ashley Bruner | F | 6-0 | Jr. | Norman, Okla./Norman |
| 22 | Courtney Newton | F | 5-9 | Sr. | Flowery Branch, Ga./Flowery Branch |
| 23 | Tina Roy | G | 5-11 | Fr. | Kaplan, La./Kaplan |
| 24 | Aleighsa Welch | F | 6-0 | Fr. | Goose Creek, S.C./Goose Creek |
| 30 | Pamela Decheva | F | 6-1 | Fr. | Sofia, Bulgaria |
| 33 | Elem Ibiam | F | 6-3 | Fr. | Fayetteville, Ga./Fayette County |
| 4. | 1. 1. 11 1. | 1.6 1.6 | | | |

indicates medically disqualified from participating

Head Coach: Dawn Staley Associate Head Coach: Lisa Boyer Assistant Coaches: Nikki McCray, Darius Taylor

Pronunciation Guide

| Ashley Bruner | BREW-ner |
|-------------------|-----------------|
| Pamela Decheva | DETCH-iv-uh |
| Markeshia Grant | mar-KEY-shuh |
| Elem Ibiam | ELL-um IB-ee-um |
| Imani Sellers | i-MAH-nee |
| Charenee Stephens | shar-NAY |
| La'Keisha Sutton | luh-KEY-shuh |
| Ieasia Walker | eye-EESH-uh |
| Aleighsa Welch | uh-LEE-suh |
| Sancheon White | SAN-chee-on |



Miscellaneous Stats

| Double-Doubles | 2011-12 | Career | Record |
|-------------------------------------|---------|--------|--------|
| Ashley Bruner | 2 | 5 | 2-3 |
| Charenee Stephens | 0 | 7 | 4-3 |
| Jeasia Walker | 0 | 1 | 1-0 |
| icasia wantei | 0 | 1 | 10 |
| | | | |
| 30+ Points | 2011-12 | Career | Record |
| Jeasia Walker | 0 | 1 | 1-0 |
| | | | |
| | | | |
| 20+ Points | 2011-12 | Career | Record |
| Markeshia Grant | 6 | 6 | 6-0 |
| La'Keisha Sutton | 3 | 8 | 5-3 |
| Ieasia Walker | 0 | 4 | 2-2 |
| Charenee Stephens | 0 | 1 | 1-0 |
| · · · · · · · · · · · · · · · · · · | | | |
| | | | |
| 10+ Points | 2011-12 | Career | Record |
| La'Keisha Sutton | 22 | 65 | 36-29 |
| Markeshia Grant | 19 | 27 | 22-5 |
| Ieasia Walker | 13 | 43 | 25-18 |
| Aleighsa Welch | 10 | 10 | 7-3 |
| Ashley Bruner | 8 | 20 | 14-6 |
| Tina Roy | 5 | 5 | 4-1 |
| Charenee Stephens | 4 | 21 | 14-7 |
| Sancheon White | 2 | 2 | 2-0 |
| Courtney Newton | 0 | 4 | 3-1 |
| Courtiley rewton | 0 | т | 5-1 |
| | | | |
| 10+ Rebounds | 2011-12 | Career | Record |
| Ashley Bruner | 3 | 6 | 3-3 |
| Charenee Stephens | 2 | 15 | 7-8 |
| Aleighsa Welch | 1 | 1 | 1-0 |
| Sancheon White | 1 | 1 | 0-1 |
| Ieasia Walker | 0 | 1 | 1-0 |
| reading wanter | 0 | - | 10 |
| | | | |
| 5+ Assists | 2011-12 | Career | Record |
| Ieasia Walker | 9 | 13 | 10-3 |
| La'Keisha Sutton | 4 | 24 | 15-9 |
| Markeshia Grant | 1 | 1 | 1-0 |
| Courtney Newton | 0 | 1 | 1-0 |
| | - | - | |
| | | | |
| 5+ Steals | 2011-12 | Career | Record |
| Ieasia Walker | 2 | 4 | 2-2 |
| La'Keisha Sutton | 1 | 4 | 3-1 |
| | | | |
| | | | |
| 5+ Blocks | 2011-12 | Career | Record |
| Elem Ibiam | 1 | 1 | 1-0 |
| | | | |

Games Led Team In...

(Tied for team lead in each category included)

| (| | 8.9 | |
|-------------------|---------|--------|--------|
| Scoring | 2011-12 | Career | Record |
| Markeshia Grant | 11 | 13 | 10-3 |
| La'Keisha Sutton | 10 | 29 | 14-15 |
| Ieasia Walker | 6 | 20 | 10-10 |
| Aleighsa Welch | 4 | 4 | 2-2 |
| Ashley Bruner | 3 | 6 | 4-2 |
| Tina Roy | 2 | 2 | 2-0 |
| Charenee Stephens | 1 | 4 | 4-0 |
| Courtney Newton | 0 | 2 | 2-0 |
| | | | |
| Rebounding | 2011-12 | Career | Record |
| Aleighsa Welch | 15 | 15 | 13-2 |
| Charenee Stephens | 11 | 33 | 17-16 |
| Ashley Bruner | 8 | 23 | 11-12 |
| Ieasia Walker | 3 | 8 | 5-3 |
| Sancheon White | 3 | 3 | 1-2 |
| Markeshia Grant | 2 | 5 | 4-1 |
| La'Keisha Sutton | 2 | 4 | 3-1 |
| Courtney Newton | 1 | 3 | 1-2 |
| Elem Ibiam | 1 | 1 | 1-0 |
| Ebony Wilson | 0 | 1 | 0-1 |
| | | | |
| Assists | 2011-12 | Career | Record |
| Ieasia Walker | 18 | 28 | 16-12 |
| La'Keisha Sutton | 13 | 60 | 31-29 |
| Markeshia Grant | 6 | 8 | 6-2 |
| Ashley Bruner | 3 | 4 | 2-2 |
| Sancheon White | 2 | 2 | 2-0 |
| Tina Roy | 1 | 1 | 1-0 |
| Ebony Wilson | 1 | 1 | 1-0 |
| Courtney Newton | 0 | 5 | 4-1 |
| Charenee Stephens | 0 | 1 | 0-1 |

How Do They Go So Low?

One of the more interesting facets of the Gamecocks' stifling defense is that they have not necessarily held opponents to a sub-par shooting percentage. Through Staley's tenure, opponents have shot 40.6 percent from the field. South Carolina has shot 39.5 percent during that time with the Gamecocks' final season field goal percentage exceeding that of its opponents just once (2009-10).

The defensive success comes from limiting opponent shot attempts entirely, especially from the 3-point line. South Carolina has put up more total shots than its opponents every season except Staley's first (2008-09). Opponents have attempted more 3s than the Gamecocks just once as well (2009-10).

This season alone, the Gamecocks have attempted 6.6 more field goals per game than their opponents, a number that rises to 7.9 when looking at 3-point attempts only. South Carolina has had fewer overall shot attempts than its opponent just four times this season – Kentucky (Jan. 15), Mississippi State (Jan. 29), at Arkansas (Feb. 9) and at Alabama (Feb. 19) – and is 2-2 in those games.

Helping Hand

With arguably the best point guard in international women's basketball history at the helm, South Carolina has been at its best when its assist numbers are highest. In the Dawn Staley era (2008-09 through present), the Gamecocks are 50-17 when handing out 10 or more assists, including an 18-2 mark this season. When missing the 10-assist plateau, South Carolina is just 18-41 overall with Staley, including a 6-25 mark in SEC action. That overall record includes this season's 7-7 ledger.

In the NCAA tournament first round win over Eastern Michigan, the Gamecocks scored their 32 field goals with the benefit of 22 assists, the most in the Staley era. The outing eclipsed the 20-assist effort against Alabama on wv. 15, 2009.

Good Hands

South Carolina is ranked 32nd in the country and fourth in the SEC with a +3.8 turnover margin. The trio of experienced guards have helped the Gamecocks on both sides of the turnover margin. The Gamecocks have forced 20 or more turnovers 13 times this season while committing 20 or more turnovers only six times (21 at Kentucky, Feb. 23; 21 at Alabama, Feb. 19; 23 at Arkansas, Feb. 9; 29 vs. Kentucky, Jan. 15; 25 at LSU, Jan. 12; 22 vs. College of Charleston, Nov. 23). The Gamecocks are 29th in the country in fewest turnovers per game with 14.2, the lowest average for the program since the 1983-84 team set the school record of 8.2.

Free Throw Follies

South Carolina's Achilles heel for much of the season has been free throw shooting as the Gamecocks are last in the SEC and 336th in the nation in free throw percentage (.587). South Carolina has shot better than 60.0 percent from the free throw line just 14 times in 34 games this season. Individually, only senior guard La'Keisha Sutton is shooting over 70.0 percent from the charity stripe. She ranks fifth in the SEC in the category, hitting 75.6 percent of her attempts.

Yet, in the last five games, South Carolina has shot 66.7 percent from the line, including three games hitting 70.0 percent or better. In fact, the Gamecocks sealed their SEC Tournament quarterfinal win over Georgia by hitting six straight free throws.

Triple Play

Coming into the season, may observers felt the fate of the Gamecocks' season rested largely in the hands of its experienced backcourt – seniors Markeshia Grant and La'Keisha Sutton and junior Ieasia Walker. That has certainly been the case as between its points and assists, the trio has contributed to 63.9 percent of the team's 61.3 points per game. That number rose to 67.2 percent of the 58.5 points per SEC contest and 68.4 percent of the team's 76.0 points per NCAA Tournament game.

Grant is leading the trio in scoring with her team-high 11.0 points per game, which ranks 20th in the SEC. Sutton is just behind in 25th place in the league with 10.4 points per game, which includes a team-high 11.8 points per league game (12th). Walker has been the primary play-maker on both sides of the ball, ranking seventh in the SEC in assists (3.2) and 10th in steals (1.8). She is also sixth with a 1.2 assist-to-turnover ratio overall.

Not So Fast

While the backcourt got all the attention leading into the season, the frontcourt has made significant contributions to the team's success as well. Prior to the injury that held her out of the last two regular-season games, the unanticipated spark of the season was freshman forward Aleighsa Welch. Surprising head coach Dawn Staley with her consistent play and ability to absorb and apply every teaching point, the six-foot Goose Creek, S.C., product is fourth on the team with 7.6 points per game and leads the club in rebounding at 5.9 per contest, which ranks her 13th in the SEC. Shooting 59.1 percent from the field, she has led the SEC in the category for much of the last two months. In SEC action, Welch posted seven or more boards seven times in her 14 outings.

While Welch has been the most consistent catalyst in the frontcourt over the full season, Bruner had a significant hand in much of the season's early success as she spent most of the season's first month as the team's top scorer and rebounder and continues to provide solid support numbers. She accounts for 7.2 points and 5.2 rebounds per game. Her 18 rebounds against Penn State remain the second-most by an SEC player this season. In the NCAA Tournament, she has added 10.0 points and 6.0 rebounds per game, which is tied for the team high.

6

Senior Charenee Stephens was a force in the last four games of the regular season, adding 7.8 points and 8.0 rebounds per game over the stretch. She was 17th in the SEC with 5.6 rebounds per league game. In NCAA Tournament action, Stephens has scored 6.5 points per game with 5.0 rebounds per outing.

500 on the Boards

Earlier this season, senior forward Charenee Stephens became just the 25th Gamecock to reach the 500-rebound mark in her career. Currently in 19th place all-time with 596 career boards, Stephens reached the plateau with her six-rebound effort at Florida (Jan. 8). The last Gamecock to reach 500 rebounds was Demetress Adams, who accomplished the feat in 2008 en route to 736 boards during a career that spanned 2006-09.

For Stephens, 42.1 percent of her rebounds (251) have come on the offense glass. It is the fourth-highest percentage of offensive rebounds of the 25 members of the 500-rebound club. Annie Lester (1997-2000) holds the highest percentage with 44.3 percent of her 785 total rebounds coming on the offensive end. Jocelyn Penn (1999-2003) reeled in 43.0 percent of hers on that end, and 42.5 percent of Johnson's 557 were offensive.

Making a Name for Herself

In December, senior guard La'Keisha Sutton etched her name among the top guards in South Carolina women's basketball history. Handing out her 300th career assist against Drexel (Dec. 28) and scoring her 1,000th career point against South Carolina State (Dec. 14), she became just the 11th Gamecock to achieve both milestones in her career. Sutton is just the sixth Gamecock to reach the mark playing any part of her career since South Carolina joined the SEC for the 1991-92 season. The last to achieve the feat was Cristina Ciocan in 2003-04.

Sutton's 1,000th career point game just 8:40 into the 100th game of her career on a trademark drive through the lane. Her effort against South Carolina State, which ended with 12 points, made her just the 27th player in school history to score at least 1,000 points. She also became the 48th player to play in 100 career games in that outing. Her 300th assist came just in time for the Gamecocks to hold off a late rally by Drexel. After driving the lane, Sutton found Ashley Bruner on the right block for a bucket that ended a four-minute scoring drought for the Gamecocks.

Sutton currently has 353 career assists, which is 12th in school history. Sutton's 1,281 career points are tied for 16th most in school history. Sutton is just the 11th Gamecock to reach the 1,000-point plateau playing any part of her career in the SEC. She stands seventh in total points on that list.

The Trenton, N.J., native became the program's 11th player to start at least 100 games in her career this season as well, reaching the mark on March 1 in the first round of the SEC Tournament.

Scoring Differentials

| by 47 (66-19), 2nd-2:14 vs. SC State, 12/14/11 |
|--|
| by 8 (30-38), 2nd-14:58 vs. Arkansas, 2/26/12 |
| by 8 (19-11), 1st-8:02 at Vanderbilt, 1/22/12 |
| by 8 (7-15), 1st-11:18 at Drexel, 12/28/11 |
| by 10 (30-20), 2nd-19:21 at LSU, 1/12/12 |
| by 23 (47-24), 2nd-14:32 at Arkansas, 2/9/12 |
| |

Team Specialty Stats

| | South | h Caroli | na/Oppor | nent | | |
|-------------|--------------|----------|----------|--------|-------|--------------|
| | | Pts. | Pts. | 2nd | Fast | |
| | | in | Off | Chance | Break | |
| | | Paint | TOs | Pts | Pts | |
| 11/11 | at Ill. | 26/20 | 27/16 | 18/12 | 4/4 | 11/11 |
| 11/14 | Ala. A&M | 38/30 | 17/14 | 12/24 | 8/6 | 11/14 |
| 11/17 | at Clemson | 44/36 | 20/6 | 15/6 | 8/6 | <u>11/17</u> |
| 11/20 | Penn St. | 20/26 | 17/8 | 16/3 | 2/4 | 11/20 |
| 11/23 | CofC | 26/20 | 24/9 | 25/9 | 10/2 | 11/23 |
| 11/27 | Presby. | 20/14 | 16/4 | 7/2 | 4/0 | 11/27 |
| 11/30 | at Xavier | 28/28 | 27/13 | 13/10 | 2/4 | 11/30 |
| 12/4 | at NC St. | 38/24 | 14/10 | 18/12 | 6/6 | 12/4 |
| 12/11 | Furman | 44/18 | 35/6 | 20/5 | 16/8 | 12/11 |
| 12/14 | SC State | 28/8 | 27/2 | 19/4 | 6/0 | 12/14 |
| 12/18 | vs. UNC | 34/26 | 16/7 | 10/5 | 7/6 | 12/18 |
| 12/21 | Sav. St. | 36/20 | 21/13 | 16/2 | 10/4 | 12/21 |
| 12/28 | at Drexel | 36/32 | 20/14 | 8/7 | 8/4 | 12/28 |
| 1/1 | Ala. | 40/26 | 18/10 | 18/5 | 6/4 | 1/1 |
| 1/5 | Vandy | 46/40 | 17/18 | 16/17 | 16/2 | 1/5 |
| 1/8 | at Fla. | 30/32 | 17/5 | 11/4 | 2/10 | 1/8 |
| 1/12 | at LSU | 16/28 | 13/27 | 7/8 | 4/2 | 1/12 |
| 1/15 | Kentucky | 26/40 | 11/32 | 20/14 | 4/12 | <u>1/15</u> |
| 1/19 | at Auburn | 22/34 | 20/14 | 9/11 | 2/10 | 1/19 |
| 1/22 | at Vandy | 20/32 | 18/13 | 11/18 | 4/6 | 1/22 |
| 1/26 | Ole Miss | 26/22 | 20/5 | 12/4 | 4/8 | 1/26 |
| 1/29 | Miss. St. | 36/28 | 4/17 | 10/3 | 2/21 | 1/29 |
| 2/2 | at Tenn. | 24/36 | 9/6 | 14/12 | 4/4 | 2/2 |
| 2/9 | at Ark. | 22/34 | 8/26 | 10/12 | 2/8 | 2/9 |
| 2/12 | Fla. | 22/30 | 16/12 | 14/4 | 12/6 | 2/12 |
| 2/16 | Georgia | 20/38 | 13/10 | 15/7 | 4/6 | 2/16 |
| 2/19 | at Ala. | 32/22 | 10/18 | 9/20 | 4/4 | 2/19 |
| 2/23 | at Ky. | 42/30 | 15/15 | 11/7 | 6/8 | 2/23 |
| 2/26 | Ark. | 42/18 | 18/18 | 19/12 | 0/6 | 2/26 |
| 3/1 | vs. Ala. | 24/20 | 21/15 | 6/10 | 6/0 | 3/1 |
| 3/2 | vs. Georgia | 28/34 | 10/5 | 7/13 | 2/2 | 3/2 |
| 3/3 | vs. Tenn. | 20/36 | 11/6 | 16/11 | 4/8 | 3/3 |
| 3/17 | vs. E. Mich. | 46/24 | 20/5 | 13/12 | NA | <u>3/17</u> |
| <u>3/19</u> | at Purdue | 32/22 | 23/1 | 13/10 | NA | 3/19 |
| | | | | | | |

Starters vs. Bench Points

| | | 66 | 0 | | 0 |
|-------|-------------|----------|----------|-------|-------|
| | | SC | Opp. | SC | Opp. |
| | -11 | Starters | Starters | Bench | Bench |
| 11/11 | at Ill. | 35 | 40 | 36 | 12 |
| 11/14 | Ala. A&M | 33 | 49 | 27 | 4 |
| 11/17 | at Clemson | | 33 | 29 | 15 |
| | Penn St. | 38 | 45 | 17 | 10 |
| 11/23 | CofC | 24 | 28 | 35 | 12 |
| 11/27 | Presby. | 10 | 19 | 42 | 5 |
| 11/30 | at Xavier | 28 | 40 | 39 | 16 |
| 12/4 | at NC St. | 25 | 49 | 28 | 6 |
| 12/11 | Furman | 43 | 9 | 29 | 24 |
| 12/14 | SC State | 33 | 10 | 33 | 11 |
| 12/18 | vs. UNC | 52 | 34 | 27 | 14 |
| 12/21 | Sav. St. | 27 | 30 | 38 | 9 |
| 12/28 | at Drexel | 49 | 51 | 13 | 7 |
| 1/1 | Ala. | 27 | 38 | 41 | 4 |
| 1/5 | Vandy | 35 | 37 | 30 | 18 |
| 1/8 | at Fla. | 31 | 37 | 18 | 7 |
| 1/12 | at LSU | 22 | 39 | 26 | 19 |
| 1/15 | Kentucky | 33 | 33 | 25 | 33 |
| 1/19 | at Auburn | 23 | 32 | 26 | 21 |
| 1/22 | at Vandy | 47 | 58 | 18 | 2 |
| 1/26 | Ole Miss | 43 | 39 | 18 | 4 |
| 1/29 | Miss. St. | 47 | 35 | 22 | 8 |
| 2/2 | at Tenn. | 58 | 41 | 6 | 19 |
| 2/9 | at Ark. | 24 | 50 | 23 | 18 |
| 2/12 | Fla. | 43 | 24 | 19 | 34 |
| 2/16 | Georgia | 52 | 61 | 7 | 0 |
| 2/19 | at Ala. | 43 | 50 | 26 | 5 |
| 2/23 | at Ky. | 35 | 43 | 15 | 10 |
| 2/26 | Ark. | 30 | 35 | 23 | 12 |
| 3/1 | vs. Ala. | 27 | 28 | 30 | 10 |
| 3/2 | vs. Georgia | | 48 | 30 | 7 |
| 3/3 | vs. Tenn. | 38 | 54 | 20 | 20 |
| 3/17 | vs. E. Mich | - | 42 | 40 | 8 |
| 3/19 | at Purdue | 50 | 43 | 22 | 18 |
| 0,17 | | | | | |

Wish Granted

Senior guard Markeshia Grant was named USBWA National Player of the Week and SEC Player of the Week after her 27-point performance at then-#8/8 Tennessee on Feb. 2. The Tampa, Fla., native's seven 3-pointers paced the Gamecocks in their first win at Tennessee in program history and their first over the Lady Vols in since January 1980.

The effort was just Grant's exclamation point in a five-game stretch (Jan. 26-Feb. 12) that saw her shoot 21-of-34 (.618) from 3-point range and average 18.2 points. Three of her six 20-point games this season came in that span, and she made at least two 3s in each of the contests. The senior entered the stretch shooting just 20.0 percent from 3-point range in SEC games, but finished the season ranked second in the league in that category (.382) and in made 3s per conference game (2.1).

Hard Work and Dedication

A mantra of this year's team, hard work and dedication also applies to the way senior Courtney Newton approaches community service, for which she earned a spot on the SEC Women's Basketball Community Service Team. The fifth-year senior not only is the first to join in team projects, but has also sought out and taken leadership roles in several on her own. Newton coaches a Girls on the Run team at Epworth Children's Home, was a facilitator for the Read with the Gamecocks Program while doing her practicum at H.B. Rhame Elementary and was a "Big Sister." She instituted an organized Bible study for team through Fellowship of Christian Athletes and serves as the Student-Athlete Advisory Committee President, organizing community service projects for all teams to participate.

Tough to Scout

Throughout the preseason, head coach Dawn Staley talked about the versatility of her team as a key to the season's success. While she may have been speaking more about the various ways individual players could score, it has been the Gamecocks' ability to get points from different players that has delivered the program's most wins since 2001-02. Seven different players have led the team in scoring – Ashley Bruner, Markeshia Grant, Tina Roy, La'Keisha Sutton, Charenee Stephens, leasia Walker and Aleighsa Welch. In all, eight different Gamecocks have scored in double figures at least once this season.

Nail Biters

Seven of the Gamecocks' 16 regular-season SEC games were decided by five or fewer points, and South Carolina won four of those outings thanks to gutty play, especially from seniors, in the final five minutes.

At Florida (Jan. 8), the Gamecocks saw their 10-point lead cut to five with 4:55 left in the game. Strong defense held the margin into the final 30 seconds of the game, but the Gators twice drew within a 3-pointer in the final 30 seconds. The first time they were turned away by Charenee Stephens' offensive rebound and put back with 12 seconds to play. Leading by three with six seconds to go, La'Keisha Sutton hit both ends of a 1-and-1 opportunity to put the game out of reach.

At Vanderbilt (Jan. 22), South Carolina saw the Commodores erase a four-point deficit in the final two minute of regulation to send the game into overtime. Sutton's five points early in the OT period allowed the Gamecocks to reassert themselves and score the five-point win.

At Tennessee (Feb. 2), the Gamecocks trailed the Lady Vols for 7:50 of the final 10 minutes, but delivered when it counted most. South Carolina turned a seven-point deficit at the five-minute mark into the program's first win in Knoxville by scoring 14 of the game's final 17 points in every way imaginable – transition 3-pointer from Markeshia Grant, layup from Ashley Bruner, transition layup from Aleighsa Welch, driving layup by Ieasia Walker, and free throws by Walker and the final two by Sutton to make it a two-possession game with 12 seconds to play.

Against Florida (Feb. 12), South Carolina answered a 6-0 run that had tied the score with a Grant 3-pointer with 5:02 left to play. The Gators closed within a point with 2:04 to play, but Sutton delivered a left-handed scoop shot on a clear-out to put the Gamecocks up 61-58 with 32 seconds to go. Walker forced a travel on the Gators' next possession, and Welch ripped down a defensive rebound with six seconds to go. Sutton went to the line with one second remaining and made it a two-possession game and out of reach for Florida.

| CONFERENCE. | | | C St | | | |
|-----------------|----|----|------|----|-------|------|
| DERD | | | ames | |)vera | |
| | W | L | Pct. | W | L | Pct. |
| Kentucky | 13 | 3 | .813 | 27 | 6 | .818 |
| Tennessee | 12 | 4 | .750 | 26 | 8 | .765 |
| Georgia | 11 | 5 | .688 | 22 | 9 | .710 |
| LSU | 10 | 6 | .625 | 23 | 11 | .676 |
| Arkansas | 10 | 6 | .625 | 24 | 9 | .727 |
| South Carolina | 10 | 6 | .625 | 25 | 9 | .735 |
| Vanderbilt | 9 | 7 | .563 | 23 | 10 | .697 |
| Florida | 8 | 8 | .500 | 20 | 13 | .606 |
| Auburn | 5 | 11 | .313 | 13 | 17 | .433 |
| Mississippi St. | 4 | 12 | .250 | 14 | 16 | .467 |
| Alabama | 2 | 14 | .125 | 12 | 19 | .387 |
| Ole Miss | 2 | 14 | .125 | 12 | 18 | .400 |
| | | | | | | |

Defense Is the Difference

How solid is the South Carolina defense this season? Just look at its performances in games against five of the nation's top 25 offenses.

In two games against Kentucky, which is currently ranked 17th in the nation in points per game, the Gamecocks held the Wildcats to 59.5 points per game – 16.5 points below their average of 76.0 points per game entering the most recent matchup (Feb. 23). South Carolina allowed Kentucky just 53 points on its home floor (Feb. 23) after the Wildcats scored 66 in Columbia (Jan. 15) when they had averaged 81.1 points per game coming into that contest.

The Gamecocks challenged Tennessee (currently 16th in scoring offense) in Knoxville (Feb. 2), limiting the Lady Vols, who entered the game scoring 75.9 points per game on the season to 60 points.

The Gamecocks limited Vanderbilt (Jan. 5) to just 55 points after the Commodores entered the game ranked ninth in the country with 80.0 points per game. South Carolina crippled the nation's top 3-point shooting team, which entered the game hitting 43.8 percent from the arc and making 6.5 3-pointers per game, allowing Vanderbilt to take just six 3-pointers in the game, making one of them. In the second meeting between the two teams, the Gamecocks were just as effective, yielding just 60 points in their overtime victory and allowing the Commodores to shoot just 17.6 percent (3-of-17) from 3-point range.

Entering its Dec. 18 game against the Gamecocks, North Carolina led the nation in scoring, pouring in 87.5 points per game. South Carolina allowed the Tar Heels just 54.9 percent of that average – 48 points – the lowest scoring output for the Tar Heels since Connecticut held them to 47 points on Jan. 9, 2010.

The first evidence of the stingy South Carolina defense came early in the season when the Gamecocks allowed Penn State, which is currently ranked eighth in the nation in scoring offense, just 55 points on Nov. 20. The Lady Lions have not scored lower than 65 points in any other game this season and have topped out at 103 in three games.

Record Book Rewrite

The South Carolina defense made its mark on the program's record book just 10 games into the 2011-12 season. The Gamecocks both tied and broke the previous record for fewest points allowed in a game – holding Presbyterian to 24 to tie the mark on Nov. 27 then limiting SC State to just 21 to reset the record on Dec. 14. Presbyterian's 11 second-half points lowered that record by two, while SC State's 13 in the second stanza tied the previous low. The Lady Bulldogs became just the fifth opponent in Gamecock history to fail to reach double figures in the first half, and they now hold the Gamecocks' record for lowest opponent field goal percentage at 12.5 (6-of-48).

We're Back...

South Carolina returns eight letterwinners from last season's Women's NIT team. All are juniors and seniors, including three starters. Additionally, the group includes the top two in points, rebounds and assists for the season. The two seniors that departed in May provided vast leadership and experience, but did not necessarily have a significant game-to-game statistical impact.

The returning Gamecocks accounted for 74.5 percent of last season's scoring, 63.1 percent of rebounding and 81.4 percent of assists. The group of five seniors and three juniors amassed 103 starting assignments a year ago.

Fresh Look

South Carolina head coach Dawn Staley added five student-athletes to her roster this season, providing depth and height on the backcourt while building a foundation for the frontcourt. As a group, the newcomers accumulated two state titles, eight all-conference selections, six all-state honors and six player of the year awards during their pre-Gamecock careers.

On the Horizon

Head coach Dawn Staley inked four players in the early signing period. Below is a brief look at each of the future Gamecocks.

- Tiffany Davis (Houston, Texas/Westbury Christian) is a 5-foot-8 point guard rated the 29th in the 2012 class at that position. Before transferring to Westbury Christian, she helped Westside High to the 2011 District 20-5A championship game. Davis earned all-region and first-team all-district honors as a junior, netting 16.0 points per game.
- Asia Dozier (Columbia, S.C./Spring Valley) is a 5-foot-11 guard who helped Spring Valley to state championships in 2009 and 2011. Rated the 34th-best guard in the 2012 class and a four-star player by *ESPN Hoop/Gurlz*, Dozier averaged 17.1 ppg and 3.8 apg as a junior as the Lady Vikings went 29-0. As a freshman, her 18.3 ppg and 3.8 apg earned her Class 4A Area Player of the Year honors from *The State* newspaper. Her father, Perry, and uncle Terry Dozier also played basketball for the Gamecocks.
- Tiffany Mitchell (Charlotte, N.C./Providence Day) is a 5-foot-10 guard who is rated among the top 50 players in the 2012 class by *ESPN Hoop/Gurlz*. She earned South Charlotte player of the year honors and was an *Associated Press* All-State selection after averaging 18.4 points, 6.9 rebounds, 4.2 steals and 3.9 assists as a junior. She guided the Chargers to 21 straight wins in 2010-11, including the program's second-straight NCISAA state title.
- Khadijah Sessions (Myrtle Beach, S.C./Myrtle Beach) is a 5-foot-6 point guard rated the seventh-best in the class at her position by *ESPN Hoop/Gurlz*. The 40th-ranked player overall, she averaged 17.9 points and 5.7 assists as a junior while leading the Seahawks to their second-straight AAA state championship. A member of the all-state team, Sessions also captured all-region honors last season.

South Carolina's Record When...

| | Destesson | SEC Only All Como |
|---|------------|---|
| Record | | SEC Only All Games |
| Netoru | | |
| Playing a ranked opponent | 2-1 | |
| Playing at home | | |
| Playing on the road | 1-0 | |
| Playing at neutral site | 3-1 | |
| , 8 | | |
| Leading at half | 4-0 | |
| Trailing at half | 0-1 | |
| Tied at half | 0-0 | |
| | | |
| Playing an overtime game | 0-0 | |
| 0 players score in double-figures | 0-0 | 0-10-1 |
| 1 player scores in double-figures | 1-0 | |
| 2 players score in double-figures | 1-0 | |
| 3 players score in double-figures | | |
| 4 players score in double-figures | | |
| 5 players score in double-figures | 0-0 | |
| 0 | | |
| Starters outscore opponent's starters | 1-0 | |
| Opponent's starters score equal/more | | |
| | | |
| Bench outscores opponent's bench | 4-0 | |
| Opponent's bench scores equal/more | | |
| -rr | | |
| Shooting 50% or better | 1-0 | |
| Shooting between 40-49% | | |
| Shooting between 30-39% | | |
| Shooting less than 30% | | |
| | | 0 2 111110 3 |
| Opponent shoots 50% or better | 0-1 | |
| Opponent shoots between 40-49% | | |
| Opponent shoots between 30-39% | | |
| Opponent shoots less than 30% | | |
| opponent shoots less than 50 /0 | | |
| Shooting better than opponent | 3-0 | 6-1 17-1 |
| Shooting worse than/equal to opponent | 1-1 | 4-5 8-8 |
| onooting worse manyequar to opponent | | |
| Having more FTs made than opponent | 2-0 | 4-0 14-0 |
| Having equal/less FTs made than opponent | 2-1 | 6-6 11-9 |
| | | |
| Outrebounding opponent | 2-0 | 6-5 17-7 |
| Having equal/less rebounds than opponent | | |
| The ring equation resources that opponentiation | | 1 |
| Having more TOs than opponent | 0-0 | |
| Having equal or less TOs than opponent | 4-1 | 9-2 24-5 |
| Therms equal of less 103 than opponent | | |
| Attempting more FT than 3FG | 2-0 | 5-4 15-4 |
| Attempting equal/less FT than 3FG | 2-0 2_1 | 5-2 10-5 |
| ratempting equarities i i than 51 Commission | | 10-) |
| Making 5 or more 3FGs | 2-1 | 7-3 13-5 |
| Making less than 5 3FGs | 2.0 | 3_3 12.4 |
| | | 12-4 |
| Attempting 15 or more 3FGs | 3_1 | 3-5 13-7 |
| Attempting less than 15 3FGs | | 7_1 12.2 |
| rucinpung icos utan 1.7 Ji Os | 1-0 | 12-2 |

| | Destsasson | SEC Only | All Camer |
|--|-------------|------------|-----------|
| No South Carolina players foul out | 1 USISCASUI | SEC Only | 23 7 |
| One or more South Carolina players foul out | | | |
| One of more south Carolina players four out | 0-0 | 1-2 | 2-2 |
| Having 10 or more assists | 2.0 | 0 1 | 10.2 |
| Having 10 or more assists | | 0-1 | |
| Having less than 10 assists | | 2-3 | /-/ |
| Scoring more pts. in paint than opponent | 2.0 | 5 1 | 10.2 |
| | | | |
| Scoring equal/less pts. in paint than opponent | 1-1 | 5-5 | /-/ |
| Scoring more pts. off TOs than opponent | 4.1 | 7.2 | 22.5 |
| | 4-1 | | |
| Scoring equal/less pts. off TOs than opponent | 0-0 | | |
| 6 | 2.1 | 7 4 | 10.7 |
| Scoring more 2nd-chance pts | | | 19-/ |
| Scoring equal/less 2nd-chance pts | 2-0 | | 6-2 |
| | 2.0 | 5.0 | 17.0 |
| Scoring more fast break pts. | | | |
| Scoring equal/less fast break pts | 1-1 | | 8-9 |
| | • • | | |
| Wearing white uniforms | 2-0 | 6-2 | 15-3 |
| Wearing black uniforms | 2-1 | 4-4 | 10-6 |
| Wearing garnet uniforms | 0-0 | 0-0 | 0-0 |
| | | | |
| Playing in tournaments/classics | 4-1 | 0-0 | 4-1 |
| Playing on live television | 4-1 | 7-1 | 14-3 |
| | | | |
| Playing in November | | 0-0 | 6-1 |
| Playing in December | | | |
| Playing in January | | 6-3 | 6-3 |
| Playing in February | | 4-3 | 4-3 |
| Playing in March | 4-1 | 0-0 | 4-1 |
| | | | |
| Playing during the day | 1-0 | 6-1 | 13-3 |
| Playing at night | 3-1 | 4-5 | 12-6 |
| | | | |
| Playing on Sunday | | | |
| Playing on Monday | | | |
| Playing on Tuesday | 0-0 | 0-0 | 0-0 |
| Playing on Wednesday | 0-0 | 0-0 | 5-0 |
| Playing on Thursday | | | |
| Playing on Friday | 1-0 | 0-0 | 2-0 |
| Playing on Saturday | | | |
| , , | | | |
| Margin is 5 pts. or less | 1-0 | 4-3 | 6-5 |
| Margin is between 6-10 | 0-0 | | |
| Margin is between 11-20 | | | |
| Margin is more than 20 | | | |
| 0 | | | |
| Having a 20-pt. scorer | 1-0 | 4-1 | 7-1 |
| Having a 30-pt. scorer | 0-0 | | 0-0 |
| 0-0- F | | | |
| Scoring 49 points or less | 0-0 | | 1-3 |
| Scoring 50-59 points | | | |
| Scoring 60-69 points | | | |
| Scoring 70-79 points | | | |
| Scoring 80-89 points | | | |
| Scoring 90-99 points | 1-0 | 0-0 0 0 | 0 0 |
| scoring 90-99 points | | | 0-0 |

9

The Last Time ...

| | Individual | | Team |
|---|---|---|---|
| Scored 50 Poi | nts | Scored 100 Po | oints |
| South Carolina | 51, Jocelyn Penn vs. Stetson, 1/4/03 | South Carolina | 102 vs. North Carolina A&T, 3/21/08 |
| Opponent | Never | Opponent | 103, Clemson, 11/21/03 |
| Scored 40 Poin | | Won by 30 or | |
| South Carolina | 51, Jocelyn Penn vs. Stetson, 1/4/03 | South Carolina | 80-48 (32) vs. Eastern Michigan, 3/17/12 |
| Opponent | 46, Cornelia Gayden, LSU, 1/14/95 | Opponent | 66-34 (32), Georgia, 3/4/11 |
| Scored 30 Poi | | | Better from the Field |
| South Carolina | 30, Ieasia Walker vs. Clemson, 11/18/10 | South Carolina | .652 (45-69) vs. East Tennessee State, 12/19/00 |
| Opponent | 32, LaQueta Ferguson, Florida International, 11/25/07 | Opponent | Never |
| Grabbed 20 R | | | Better from the Field |
| South Carolina | 25, Kelsey Bone vs. Boston University, 12/28/09 | South Carolina | .608 (31-51) vs. Jackson State, 12/7/07 |
| Opponent | 24, Courtney Paris, Oklahoma, 12/30/07 | Opponent | .604 (29-48), Vanderbilt, 1/18/01 |
| Grabbed 15 R | | | Better from the Field |
| South Carolina | 18, Ashley Bruner vs. Penn State, 11/20/11 | South Carolina | .533 (32-60) vs. Eastern Michigan, 3/17/12 |
| Opponent | 15, Stephanie Holzer, at Vanderbilt, 1/22/12 | Opponent | .509 (27-53), Tennessee, 3/3/12 |
| <u>Two Players w</u> | vith 20 or More Points | | Double-Figure Points |
| South Carolina | La'Keisha Sutton 21/Markeshia Grant 20, vs. North Carolina, | South Carolina | at Auburn, 1/19/12 |
| Opponent | 12/18/11 Angie Bjorklund 23/Shekinna Stricklen 21, Tennessee, 1/17/10 | Opponent | SC State, 12/14/11 |
| | | | 1 Double-Figure Points |
| | vith 10 or More Rebounds | South Carolina | vs. LSU, 1/6/11 |
| South Carolina Opponent | Charenee Stephens 11/Kelsey Bone 10 vs. Mississippi, 3/4/10 Vicki Baugh 10/Glory Johnson 10, Tennessee, 3/3/12 | Opponent | Arkansas, 2/14/10 |
| | 0 75 7 7 7 7 7 7 | Faced AP Top | -25 Opponent |
| Had 10 Assists | s | Win | 72-61 at No. 13 Purdue, 3/19/12 |
| South Carolina Opponent | 10, Samone Kennedy at Florida, 2/24/08 11, Marneshia Richard, Mississippi State, 1/21/07 | Loss | 58-74 vs. No. 13 Tennessee, 3/3/12 |
| | | Faced AP Top | -10 Opponent |
| Had Five Steal | ls | Win | 64-60 at No. 8 Tennessee, 2/2/12 |
| | 6, Ieasia Walker vs. Furman, 12/11/11 | Loss | 58-66 vs. No. 9 Kentucky, 1/15/12 |
| South Carolina | | | |
| South Carolina Opponent | 5, Sam Ramirez, Appalachian State, 3/16/11 | | · |
| Opponent | ** | Faced AP Top | -5 Opponent |
| Opponent Had Five Bloc | cked Shots | Faced AP Top Win | -5 Opponent 70-66 vs. No. 5 Vanderbilt, 1/28/98 |
| Opponent <mark>Had Five Bloc</mark> South Carolina | 5, Elem Ibiam vs. Eastern Michigan, 3/17/12 | Faced AP Top | -5 Opponent |
| Opponent <mark>Had Five Bloc</mark> South Carolina | cked Shots | Faced AP Top Win Loss | -5 Opponent 70-66 vs. No. 5 Vanderbilt, 1/28/98 60-82 at No. 4 Tennessee, 2/17/11 |
| Opponent <u>Had Five Bloc</u> South Carolina Opponent | 5, Elem Ibiam vs. Eastern Michigan, 3/17/12 5, Anne Marie Armstrong, Georgia, 2/16/12 | Faced AP Top Win | -5 Opponent 70-66 vs. No. 5 Vanderbilt, 1/28/98 60-82 at No. 4 Tennessee, 2/17/11 |
| Opponent <u>Had Five Bloc</u> South Carolina Opponent <u>Had a Double</u> South Carolina | Scked Shots 5, Elem Ibiam vs. Eastern Michigan, 3/17/12 5, Anne Marie Armstrong, Georgia, 2/16/12 Schouble Ashley Bruner (13 pts/11 reb) at Kentucky, 2/23/12 | Faced AP Top Win Loss Faced AP No. | -5 Opponent 70-66 vs. No. 5 Vanderbilt, 1/28/98 60-82 at No. 4 Tennessee, 2/17/11 1 Team |
| Opponent Had Five Bloc South Carolina Opponent Had a Double | 5, Elem Ibiam vs. Eastern Michigan, 3/17/12 5, Anne Marie Armstrong, Georgia, 2/16/12 2-Double | Faced AP Top Win Loss Faced AP No. Win | -5 Opponent 70-66 vs. No. 5 Vanderbilt, 1/28/98 60-82 at No. 4 Tennessee, 2/17/11 1 Team Never 48-77 vs. No. 1 UConn, 12/29/08 |
| Opponent Had Five Bloc South Carolina Opponent Had a Double South Carolina Opponent | Scked Shots 5, Elem Ibiam vs. Eastern Michigan, 3/17/12 5, Anne Marie Armstrong, Georgia, 2/16/12 Schouble Ashley Bruner (13 pts/11 reb) at Kentucky, 2/23/12 | Faced AP Top Win Loss Faced AP No. Win Loss | -5 Opponent 70-66 vs. No. 5 Vanderbilt, 1/28/98 60-82 at No. 4 Tennessee, 2/17/11 1 Team Never 48-77 vs. No. 1 UConn, 12/29/08 |
| Opponent Had Five Bloc South Carolina Opponent Had a Double South Carolina Opponent Two Players ha | Seked Shots 5, Elem Ibiam vs. Eastern Michigan, 3/17/12 5, Anne Marie Armstrong, Georgia, 2/16/12 e-Double Ashley Bruner (13 pts/11 reb) at Kentucky, 2/23/12 Natachia Watkins (10 pts/12 reb), Eastern Michigan, 3/17/12 ad a Double-Double Kelsey Bone (20 pts/10 reb)/Charenee Stephens vs. Mississippi, | Faced AP Top Win Loss Faced AP No. Win Loss Overtime Gar | -5 Opponent 70-66 vs. No. 5 Vanderbilt, 1/28/98 60-82 at No. 4 Tennessee, 2/17/11 1 Team Never 48-77 vs. No. 1 UConn, 12/29/08 ne |
| Opponent Had Five Bloc South Carolina Opponent Had a Double South Carolina Opponent Two Players ha South Carolina | Seked Shots 5, Elem Ibiam vs. Eastern Michigan, 3/17/12 5, Anne Marie Armstrong, Georgia, 2/16/12 e-Double Ashley Bruner (13 pts/11 reb) at Kentucky, 2/23/12 Natachia Watkins (10 pts/12 reb), Eastern Michigan, 3/17/12 ad a Double-Double | Faced AP Top Win Loss <u>Faced AP No.</u> Win Loss <u>Overtime Gar</u> Win Loss | -5 Opponent 70-66 vs. No. 5 Vanderbilt, 1/28/98 60-82 at No. 4 Tennessee, 2/17/11 1 Team Never 48-77 vs. No. 1 UConn, 12/29/08 ne 64-62 at Arkansas, 2/6/11 60-74 vs. Vanderbilt, 2/27/11 |
| Opponent Had Five Bloc South Carolina Opponent Had a Double South Carolina Opponent Two Players ha South Carolina | Seked Shots 5, Elem Ibiam vs. Eastern Michigan, 3/17/12 5, Anne Marie Armstrong, Georgia, 2/16/12 e-Double Ashley Bruner (13 pts/11 reb) at Kentucky, 2/23/12 Natachia Watkins (10 pts/12 reb), Eastern Michigan, 3/17/12 ad a Double-Double Kelsey Bone (20 pts/10 reb)/Charenee Stephens vs. Mississippi, 3/4/10 | Faced AP Top Win Loss Faced AP No. Win Loss Overtime Gar Win | -5 Opponent 70-66 vs. No. 5 Vanderbilt, 1/28/98 60-82 at No. 4 Tennessee, 2/17/11 1 Team Never 48-77 vs. No. 1 UConn, 12/29/08 ne 64-62 at Arkansas, 2/6/11 60-74 vs. Vanderbilt, 2/27/11 time Game |
| Opponent Had Five Bloc South Carolina Opponent Had a Double South Carolina Opponent Two Players he South Carolina Opponent | Sked Shots 5, Elem Ibiam vs. Eastern Michigan, 3/17/12 5, Anne Marie Armstrong, Georgia, 2/16/12 2-Double Ashley Bruner (13 pts/11 reb) at Kentucky, 2/23/12 Natachia Watkins (10 pts/12 reb), Eastern Michigan, 3/17/12 ad a Double-Double Kelsey Bone (20 pts/10 reb)/Charenee Stephens vs. Mississippi, 3/4/10 Shekinna Stricklen (18 pts/16 reb) and Kelley Cain (11 pts/11 reb), Tennessee, 1/20/11 | Faced AP Top Win Loss Faced AP No. Win Loss Overtime Gar Win Loss Double-Overt | -5 Opponent 70-66 vs. No. 5 Vanderbilt, 1/28/98 60-82 at No. 4 Tennessee, 2/17/11 1 Team Never 48-77 vs. No. 1 UConn, 12/29/08 ne 64-62 at Arkansas, 2/6/11 60-74 vs. Vanderbilt, 2/27/11 |
| Opponent Had Five Bloc South Carolina Opponent Had a Double South Carolina Opponent Two Players h South Carolina Opponent Had a Triple-I | 5, Elem Ibiam vs. Eastern Michigan, 3/17/12 5, Anne Marie Armstrong, Georgia, 2/16/12 2-Double Ashley Bruner (13 pts/11 reb) at Kentucky, 2/23/12 Natachia Watkins (10 pts/12 reb), Eastern Michigan, 3/17/12 ad a Double-Double Kelsey Bone (20 pts/10 reb)/Charenee Stephens vs. Mississippi, 3/4/10 Shekinna Stricklen (18 pts/16 reb) and Kelley Cain (11 pts/11 reb), Tennessee, 1/20/11 Double | Faced AP Top Win Loss Faced AP No. Win Loss Overtime Gar Win Loss Double-Overt Win Loss | -5 Opponent 70-66 vs. No. 5 Vanderbilt, 1/28/98 60-82 at No. 4 Tennessee, 2/17/11 1 Team Never 48-77 vs. No. 1 UConn, 12/29/08 ne 64-62 at Arkansas, 2/6/11 60-74 vs. Vanderbilt, 2/27/11 time Game 92-91 at Florida State, 2/4/91 92-94 at Clemson, 11/19/09 |
| Opponent Had Five Bloc South Carolina Opponent Had a Double South Carolina Opponent Two Players he South Carolina Opponent Had a Triple-I South Carolina | Sked Shots 5, Elem Ibiam vs. Eastern Michigan, 3/17/12 5, Anne Marie Armstrong, Georgia, 2/16/12 2-Double Ashley Bruner (13 pts/11 reb) at Kentucky, 2/23/12 Natachia Watkins (10 pts/12 reb), Eastern Michigan, 3/17/12 ad a Double-Double Kelsey Bone (20 pts/10 reb)/Charenee Stephens vs. Mississippi, 3/4/10 Shekinna Stricklen (18 pts/16 reb) and Kelley Cain (11 pts/11 reb), Tennessee, 1/20/11 Double Iva Sliskovic (18 pts, 15 reb, 10 asst) vs. High Point, 12/20/06 | Faced AP Top Win Loss Faced AP No. Win Loss Overtime Gar Win Loss Double-Overt Win Loss South Carolin | -5 Opponent 70-66 vs. No. 5 Vanderbilt, 1/28/98 60-82 at No. 4 Tennessee, 2/17/11 1 Team Never 48-77 vs. No. 1 UConn, 12/29/08 ne 64-62 at Arkansas, 2/6/11 60-74 vs. Vanderbilt, 2/27/11 time Game 92-91 at Florida State, 2/4/91 92-94 at Clemson, 11/19/09 na Was Ranked |
| Opponent <u>Had Five Bloc</u> South Carolina Opponent <u>Had a Double</u> South Carolina Opponent <u>Two Players ha</u> South Carolina | 5, Elem Ibiam vs. Eastern Michigan, 3/17/12 5, Anne Marie Armstrong, Georgia, 2/16/12 2-Double Ashley Bruner (13 pts/11 reb) at Kentucky, 2/23/12 Natachia Watkins (10 pts/12 reb), Eastern Michigan, 3/17/12 ad a Double-Double Kelsey Bone (20 pts/10 reb)/Charenee Stephens vs. Mississippi, 3/4/10 Shekinna Stricklen (18 pts/16 reb) and Kelley Cain (11 pts/11 reb), Tennessee, 1/20/11 Double | Faced AP Top Win Loss Faced AP No. Win Loss Overtime Gar Win Loss Double-Overt Win Loss | -5 Opponent 70-66 vs. No. 5 Vanderbilt, 1/28/98 60-82 at No. 4 Tennessee, 2/17/11 1 Team Never 48-77 vs. No. 1 UConn, 12/29/08 ne 64-62 at Arkansas, 2/6/11 60-74 vs. Vanderbilt, 2/27/11 time Game 92-91 at Florida State, 2/4/91 92-94 at Clemson, 11/19/09 |



2011-12 South Carolina Basketball South Carolina Combined Team Statistics (as of Mar 20, 2012) All games



| | RECO | RD: | | | ov | 'ERA | LL | н | OME | | A | WAY | , | | NEU | TRA | ۱L | | | | | |
|----|--------------------|-------|------|------|----------|------|---------|------|---------|------|-----|-------|------|------|-----|-----|-----|-----|-----|-----|------|------|
| | ALL GA | AMES | | | | 25-9 | | : | 12-3 | | | 9-5 | | | 4 | -1 | | | | | | |
| | CONFE | | | | | 10-6 | | | 6-2 | | | 4-4 | | | - | -0 | | | | | | |
| | NON-C | ONFE | RENC | E | | 15-3 | | | 6-1 | | | 5-1 | | | 4 | -1 | | | | | | |
| | | | | | Total | | 3-Poir | nt | F-Thro | | | Rebou | inds | | | | | | | | | |
| ## | Player | gp-gs | min | avg | | | 3fg-fga | 3fg% | ft-fta | ft% | off | def | tot | avg | pf | dq | а | to | blk | stl | pts | avg |
| 05 | GRANT, Markeshia | 34-34 | 909 | | 139-339 | .410 | | .355 | 35-49 | .714 | 31 | 55 | 86 | 2.5 | 49 | 0 | 58 | 65 | 4 | 30 | 373 | 11.0 |
| 11 | SUTTON, La'Keisha | 34-34 | 1034 | 30.4 | 131-347 | .378 | 24-91 | .264 | 68-90 | .756 | 32 | 63 | 95 | 2.8 | 63 | 3 | 93 | 107 | 10 | 45 | 354 | 10.4 |
| 03 | WALKER, leasia | 34-32 | 1009 | 29.7 | 97-303 | .320 | 20-84 | .238 | 57-87 | .655 | 35 | 110 | 145 | 4.3 | 67 | 0 | 109 | 88 | 17 | 62 | 271 | 8.0 |
| 24 | WELCH, Aleighsa | 32-2 | 672 | 21.0 | 94-159 | .591 | 0-1 | .000 | 56-98 | .571 | 96 | 92 | 188 | 5.9 | 40 | 0 | 18 | 40 | 22 | 19 | 244 | 7.6 |
| 21 | BRUNER, Ashley | 34-3 | 747 | 22.0 | 97-213 | .455 | 0-0 | .000 | 51-132 | .386 | 93 | 85 | 178 | 5.2 | 66 | 0 | 37 | 51 | 25 | 45 | 245 | 7.2 |
| 12 | STEPHENS, Charenee | 34-34 | 695 | 20.4 | 72-136 | .529 | 0-0 | .000 | 23-34 | .676 | 75 | 94 | 169 | 5.0 | 52 | 1 | 14 | 31 | 24 | 25 | 167 | 4.9 |
| 23 | ROY, Tina | 33-0 | 379 | 11.5 | 53-180 | .294 | 32-126 | .254 | 10-22 | .455 | 20 | 29 | 49 | 1.5 | 20 | 0 | 10 | 15 | 1 | 9 | 148 | 4.5 |
| 20 | WHITE, Sancheon | 34-1 | 459 | 13.5 | 45-131 | .344 | 7-30 | .233 | 25-43 | .581 | 31 | 54 | 85 | 2.5 | 49 | 0 | 21 | 30 | 7 | 30 | 122 | 3.6 |
| 33 | IBIAM, Elem | 24-0 | 191 | 8.0 | 25-58 | .431 | 0-1 | .000 | 20-33 | .606 | 33 | 39 | 72 | 3.0 | 33 | 0 | 4 | 16 | 16 | 2 | 70 | 2.9 |
| 01 | WILSON, Ebony | 30-1 | 261 | 8.7 | 12-25 | .480 | 1-3 | .333 | 16-23 | .696 | 13 | 20 | 33 | 1.1 | 28 | 0 | 7 | 16 | 4 | 11 | 41 | 1.4 |
| 00 | SELLERS, Imani | 16-0 | 61 | 3.8 | 8-17 | .471 | 2-8 | .250 | 3-9 | .333 | 1 | 6 | 7 | 0.4 | 11 | 0 | 6 | 4 | 3 | 1 | 21 | 1.3 |
| 22 | NEWTON, Courtney | 31-29 | 357 | 11.5 | 7-40 | .175 | 6-35 | .171 | 2-3 | .667 | 20 | 29 | 49 | 1.6 | 36 | 0 | 2 | 13 | 3 | 13 | 22 | 0.7 |
| 30 | DECHEVA, Pamela | 15-0 | 51 | 3.4 | 2-10 | .200 | 1-9 | .111 | 0-0 | .000 | 0 | 3 | 3 | 0.2 | 6 | 0 | 2 | 1 | 0 | 0 | 5 | 0.3 |
| | Team | | | | | | | | | | 66 | 60 | 126 | | 2 | | | 10 | | | | |
| | Total | 34 | 6825 | | 782-1958 | .399 | 153-557 | .275 | 366-623 | .587 | 546 | 739 | 1285 | 37.8 | 522 | 4 | 381 | 487 | 136 | 292 | 2083 | 61.3 |
| | Opponents | 34 | 6825 | | 644-1735 | .371 | 62-289 | .215 | 374-538 | .695 | 411 | 752 | 1163 | 34.2 | 567 | - | 273 | 616 | 148 | 229 | 1724 | 50.7 |

| TEAM STATISTICS | SC | OPP | _ | Date | Opponent | | Score | Att. |
|------------------------|----------|----------|---|----------|--------------------------|-----|-------|-------|
| SCORING | 2083 | 1724 | | 11/11/11 | at Illinois | W | 71-52 | 770 |
| Points per game | 61.3 | 50.7 | | 11/14/11 | ALABAMA A&M | W | 60-53 | 2118 |
| Scoring margin | +10.6 | - | | 11/17/11 | at Clemson | W | 65-48 | 938 |
| FIELD GOALS-ATT | 782-1958 | 644-1735 | | 11/20/11 | #11/12 PENN STATE | L | 50-55 | 2391 |
| Field goal pct | .399 | .371 | | 11/23/11 | COLL. OF CHARLESTON | W | 59-40 | 2314 |
| 3 POINT FG-ATT | 153-557 | 62-289 | | 11/27/11 | PRESBYTERIAN | W | 52-24 | 1752 |
| 3-point FG pct | .275 | .215 | | 11/30/11 | at Xavier | W | 67-56 | 1032 |
| 3-pt FG made per game | 4.5 | 1.8 | | 12/04/11 | at NC State | L | 53-55 | 1697 |
| FREE THROWS-ATT | 366-623 | 374-538 | | 12/11/11 | FURMAN | W | 72-33 | 1827 |
| Free throw pct | .587 | .695 | | 12/14/11 | SOUTH CAROLINA STATE | W | 66-21 | 4869 |
| F-Throws made per game | 10.8 | 11.0 | < | 12/18/11 | vs #18/16 North Carolina | W | 79-48 | 2100 |
| REBOUNDS | 1285 | 1163 | | 12/21/11 | SAVANNAH STATE | W | 65-39 | 3007 |
| Rebounds per game | 37.8 | 34.2 | | 12/28/11 | at Drexel | W | 62-58 | 2469 |
| Rebounding margin | +3.6 | - | * | 01/01/12 | ALABAMA | W | 68-42 | 3026 |
| ASSISTS | 381 | 273 | * | 01/05/12 | #24/21 VANDERBILT | W | 65-55 | 2077 |
| Assists per game | 11.2 | 8.0 | * | 01/08/12 | at Florida | W | 49-44 | 1229 |
| TURNOVERS | 487 | 616 | * | 01/12/12 | at LSU | L | 48-58 | 4676 |
| Turnovers per game | 14.3 | 18.1 | * | 01/15/12 | #9/8 KENTUCKY | L | 58-66 | 4655 |
| Turnover margin | +3.8 | - | * | 01/19/12 | at Auburn | L | 49-53 | 2298 |
| Assist/turnover ratio | 0.8 | 0.4 | * | 01/22/12 | at #25/22 Vanderbilt | Wot | 65-60 | 5138 |
| STEALS | 292 | 229 | * | 01/26/12 | OLE MISS | W | 61-43 | 2198 |
| Steals per game | 8.6 | 6.7 | * | 01/29/12 | MISSISSIPPI STATE | W | 69-43 | 2279 |
| BLOCKS | 136 | 148 | * | 02/02/12 | at #8/8 Tennessee | W | 64-60 | 15021 |
| Blocks per game | 4.0 | 4.4 | * | 02/09/12 | at Arkansas | L | 47-68 | 1508 |
| ATTENDANCE | 47082 | 70732 | * | 02/12/12 | FLORIDA | W | 62-58 | 6517 |
| Home games-Avg/Game | 15-3139 | 14-3424 | * | 02/16/12 | #18/15 GEORGIA | L | 59-61 | 2835 |
| Neutral site-Avg/Game | - | 5-4558 | * | 02/19/12 | at Alabama | W | 69-55 | 1457 |
| | | | * | 02/23/12 | at #13/10 Kentucky | L | 50-53 | 7062 |
| | | otals | * | 02/26/12 | ARKANSAS | W | 53-47 | 5217 |
| | | 2083 | ٨ | 03/01/12 | vs Alabama | W | 57-38 | 3919 |
| Opponents 777 | 943 4 | 1724 | ۸ | 03/02/12 | vs #16/15 Georgia | W | 59-55 | 5743 |
| | | | ۸ | 03/03/12 | vs #13/10 Tennessee | L | 58-74 | 11029 |
| | | | ! | 03/17/12 | vs Eastern Michigan | W | 80-48 | 0 |
| | | | ! | 03/19/12 | at #13/15 Purdue | W | 72-61 | 2646 |

< = Carolinas Challenge (Myrtle Beach, S.C.)

* = SEC Game

^ = SEC Tournament (Nashville, Tenn.) ! = NCAA Tournament (West Lafayette, Ind.)



2011-12 South Carolina Basketball South Carolina Combined Team Statistics (as of Feb 26, 2012) Conference games



| RECORD: | OVERALL | HOME | AWAY | NEUTRAL |
|----------------|---------|------|------|---------|
| ALL GAMES | 10-6 | 6-2 | 4-4 | 0-0 |
| CONFERENCE | 10-6 | 6-2 | 4-4 | 0-0 |
| NON-CONFERENCE | 0-0 | 0-0 | 0-0 | 0-0 |

| | | | | | Total | | 3-Poi | nt | F-Thro | w | | Rebou | nds | | | | | | | | | |
|----|--------------------|-------|------|------|---------|------|---------|------|---------|------|-----|-------|-----|------|-----|----|-----|-----|-----|-----|-----|------|
| ## | Player | gp-gs | min | avg | fg-fga | fg% | 3fg-fga | 3fg% | ft-fta | ft% | off | def | tot | avg | pf | dq | а | to | blk | stl | pts | avg |
| 11 | SUTTON, La'Keisha | 16-16 | 528 | 33.0 | 71-165 | .430 | 15-38 | .395 | 32-42 | .762 | 18 | 28 | 46 | 2.9 | 37 | 2 | 38 | 58 | 5 | 18 | 189 | 11.8 |
| 05 | GRANT, Markeshia | 16-16 | 441 | 27.6 | 62-164 | .378 | 34-89 | .382 | 12-20 | .600 | 12 | 28 | 40 | 2.5 | 24 | 0 | 23 | 40 | 3 | 10 | 170 | 10.6 |
| 24 | WELCH, Aleighsa | 14-2 | 341 | 24.4 | 48-86 | .558 | 0-0 | .000 | 20-40 | .500 | 42 | 46 | 88 | 6.3 | 19 | 0 | 9 | 25 | 8 | 8 | 116 | 8.3 |
| 03 | WALKER, leasia | 16-14 | 504 | 31.5 | 47-160 | .294 | 9-44 | .205 | 26-39 | .667 | 15 | 57 | 72 | 4.5 | 34 | 0 | 59 | 45 | 10 | 23 | 129 | 8.1 |
| 21 | BRUNER, Ashley | 16-3 | 344 | 21.5 | 40-96 | .417 | 0-0 | .000 | 24-63 | .381 | 35 | 38 | 73 | 4.6 | 29 | 0 | 11 | 32 | 10 | 16 | 104 | 6.5 |
| 12 | STEPHENS, Charenee | 16-16 | 381 | 23.8 | 36-68 | .529 | 0-0 | .000 | 7-12 | .583 | 36 | 53 | 89 | 5.6 | 34 | 1 | 9 | 18 | 15 | 15 | 79 | 4.9 |
| 20 | WHITE, Sancheon | 16-1 | 236 | 14.8 | 24-55 | .436 | 5-11 | .455 | 4-9 | .444 | 14 | 28 | 42 | 2.6 | 27 | 0 | 9 | 19 | 3 | 14 | 57 | 3.6 |
| 23 | ROY, Tina | 15-0 | 127 | 8.5 | 17-64 | .266 | 11-45 | .244 | 4-10 | .400 | 7 | 10 | 17 | 1.1 | 11 | 0 | 5 | 5 | 0 | 4 | 49 | 3.3 |
| 33 | IBIAM, Elem | 10-0 | 58 | 5.8 | 5-11 | .455 | 0-0 | .000 | 8-10 | .800 | 9 | 12 | 21 | 2.1 | 6 | 0 | 1 | 3 | 1 | 0 | 18 | 1.8 |
| 00 | SELLERS, Imani | 5-0 | 14 | 2.8 | 1-5 | .200 | 0-3 | .000 | 2-5 | .400 | 0 | 2 | 2 | 0.4 | 2 | 0 | 3 | 1 | 0 | 0 | 4 | 0.8 |
| 01 | WILSON, Ebony | 13-1 | 104 | 8.0 | 3-8 | .375 | 0-0 | .000 | 4-5 | .800 | 5 | 8 | 13 | 1.0 | 10 | 0 | 1 | 3 | 1 | 3 | 10 | 0.8 |
| 22 | NEWTON, Courtney | 13-11 | 136 | 10.5 | 3-14 | .214 | 2-13 | .154 | 0-0 | .000 | 10 | 9 | 19 | 1.5 | 16 | 0 | 1 | 4 | 0 | 4 | 8 | 0.6 |
| 30 | DECHEVA, Pamela | 5-0 | 11 | 2.2 | 1-3 | .333 | 1-3 | .333 | 0-0 | .000 | 0 | 1 | 1 | 0.2 | 0 | 0 | 0 | 0 | 0 | 0 | 3 | 0.6 |
| | Team | | | | | | | | | | 37 | 33 | 70 | | 2 | | | 5 | | | | |
| | Total | 16 | 3225 | | 358-899 | .398 | 77-246 | .313 | 143-255 | .561 | 240 | 353 | 593 | 37.1 | 251 | 3 | 169 | 258 | 56 | 115 | 936 | 58.5 |
| | Opponents | 16 | 3225 | | 332-855 | .388 | 27-145 | .186 | 175-242 | .723 | 197 | 348 | 545 | 34.1 | 256 | - | 134 | 269 | 79 | 127 | 866 | 54.1 |

| TEAM STATISTICS | SC | OPP | | Date | Opponent | | Score | Att. |
|------------------------|---------|---------|---|------------|----------------------|-----|-------|-------|
| SCORING | 936 | 866 | _ | | | | | |
| | | | * | 01/01/12 | ALABAMA | W | 68-42 | 3026 |
| Points per game | 58.5 | 54.1 | * | 01/05/12 | #24/21 VANDERBILT | W | 65-55 | 2077 |
| Scoring margin | +4.4 | - | * | 01/08/12 | at Florida | W | 49-44 | 1229 |
| FIELD GOALS-ATT | 358-899 | 332-855 | * | 01/12/12 | at LSU | L | 48-58 | 4676 |
| Field goal pct | .398 | .388 | * | 01/15/12 | #9/8 KENTUCKY | L | 58-66 | 4655 |
| 3 POINT FG-ATT | 77-246 | 27-145 | * | 01/19/12 | at Auburn | L | 49-53 | 2298 |
| 3-point FG pct | .313 | .186 | * | 01/22/12 | at #25/22 Vanderbilt | Wot | 65-60 | 5138 |
| 3-pt FG made per game | 4.8 | 1.7 | * | 01/26/12 | OLE MISS | W | 61-43 | 2198 |
| FREE THROWS-ATT | 143-255 | 175-242 | * | 01/29/12 | MISSISSIPPI STATE | W | 69-43 | 2279 |
| Free throw pct | .561 | .723 | * | 02/02/12 | at #8/8 Tennessee | W | 64-60 | 15021 |
| F-Throws made per game | 8.9 | 10.9 | * | 02/09/12 | at Arkansas | L | 47-68 | 1508 |
| REBOUNDS | 593 | 545 | * | 02/12/12 | FLORIDA | W | 62-58 | 6517 |
| Rebounds per game | 37.1 | 34.1 | * | 02/16/12 | #18/15 GEORGIA | L | 59-61 | 2835 |
| Rebounding margin | +3.0 | - | * | 02/19/12 | at Alabama | W | 69-55 | 1457 |
| ASSISTS | 169 | 134 | * | 02/23/12 | at #13/10 Kentucky | L | 50-53 | 7062 |
| Assists per game | 10.6 | 8.4 | * | 02/26/12 | ARKANSAS | w | 53-47 | 5217 |
| TURNOVERŠ | 258 | 269 | | | | | | |
| Turnovers per dame | 16 1 | 16.8 | * | Conforance | | | | |

| * - Conference gam | ۱e |
|--------------------|----|
|--------------------|----|

| TURNOVERS | | | 25 | 8 269 |
|-----------------------|-----|-----|-------|----------|
| Turnovers per game | | | 16. | .1 16.8 |
| Turnover margin | | | +0. | .7 - |
| Assist/turnover ratio | | | 0. | .7 0.5 |
| STEALS | | | 11 | 5 127 |
| Steals per game | | | 7. | .2 7.9 |
| BLOCKS | | | 5 | 6 79 |
| Blocks per game | | | 3. | .5 4.9 |
| ATTENDANCE | | | 2880 | 4 38389 |
| Home games-Avg/Gar | me | | 8-360 | 0 8-4799 |
| Neutral site-Avg/Game | e | | | - 0-0 |
| Score by Periods | 1st | 2nd | ОТ | Totals |
| South Carolina | 465 | 462 | 9 | 936 |
| Opponents | 390 | 472 | 4 | 866 |



2011-12 South Carolina Basketball South Carolina Team Game-by-Game Comparison (as of Mar 20, 2012) All games



| Opponent | 1st | 2nd | Score | Mar | Total FG | FG Pct | 3-Pointers | 3FG Pct | Free Throws | FT Pct | Rebo | unds | Assist | T/Over | Block | Steal | Fouls |
|-----------------------|-------|-------|-------|------|-------------|-----------|------------|-----------|-------------|-----------|-------|------|--------|--------|-------|-------|-------|
| Illinois | 31/24 | 40/28 | 71-52 | +19 | 24-57/13-38 | .421/.342 | 5-16/1-2 | .313/.500 | 18-25/25-35 | .720/.714 | 34/32 | +2 | 14/5 | 14/22 | 2/5 | 9/6 | 21/20 |
| ALABAMA A&M | 30/24 | 30/29 | 60-53 | +7 | 22-60/20-60 | .367/.333 | 3-16/2-10 | .188/.200 | 13-21/11-13 | .619/.846 | 39/41 | (2) | 14/5 | 13/18 | 9/5 | 11/9 | 14/21 |
| Clemson | 43/26 | 22/22 | 65-48 | +17 | 25-63/19-47 | .397/.404 | 1-6/0-7 | .167/.000 | 14-24/10-18 | .583/.556 | 40/37 | +3 | 11/11 | 12/22 | 1/11 | 14/4 | 19/20 |
| #11/12 PENN STATE | 22/26 | 28/29 | 50-55 | (5) | 19-76/21-42 | .250/.500 | 6-29/0-6 | .207/.000 | 6-10/13-14 | .600/.929 | 40/39 | +1 | 8/10 | 10/23 | 3/9 | 10/6 | 15/16 |
| COLL. OF CHARLESTON | 22/21 | 37/19 | 59-40 | +19 | 18-58/15-45 | .310/.333 | 3-21/3-11 | .143/.273 | 20-31/7-15 | .645/.467 | 47/31 | +16 | 8/9 | 22/29 | 3/1 | 13/9 | 14/20 |
| PRESBYTERIAN | 22/13 | 30/11 | 52-24 | +28 | 21-53/10-40 | .396/.250 | 8-20/2-6 | .400/.333 | 2-9/2-7 | .222/.286 | 40/28 | +12 | 17/5 | 15/19 | 6/0 | 8/7 | 7/9 |
| Xavier | 34/20 | 33/36 | 67-56 | +11 | 22-50/20-49 | .440/.408 | 2-11/4-12 | .182/.333 | 21-38/12-18 | .553/.667 | 34/36 | (2) | 9/16 | 15/23 | 8/4 | 11/6 | 19/25 |
| NC State | 18/27 | 35/28 | 53-55 | (2) | 22-64/20-57 | .344/.351 | 1-15/3-7 | .067/.429 | 8-15/12-15 | .533/.800 | 44/41 | +3 | 10/11 | 12/16 | 9/4 | 12/8 | 16/15 |
| FURMAN | 40/11 | 32/22 | 72-33 | +39 | 28-63/11-44 | .444/.250 | 3-14/1-8 | .214/.125 | 13-24/10-13 | .542/.769 | 38/36 | +2 | 15/5 | 8/29 | 11/6 | 21/4 | 16/18 |
| SOUTH CAROLINA STATE | 35/8 | 31/13 | 66-21 | +45 | 25-52/6-48 | .481/.125 | 7-22/1-10 | .318/.100 | 9-16/8-14 | .563/.571 | 46/28 | +18 | 13/2 | 13/15 | 3/0 | 6/5 | 11/16 |
| #18/16 North Carolina | 50/27 | 29/21 | 79-48 | +31 | 33-70/18-51 | .471/.353 | 9-21/3-10 | .429/.300 | 4-11/9-16 | .364/.563 | 47/30 | +17 | 19/5 | 9/17 | 2/6 | 5/4 | 15/13 |
| SAVANNAH STATE | 33/17 | 32/22 | 65-39 | +26 | 21-50/16-39 | .420/.410 | 1-14/0-3 | .071/.000 | 22-30/7-12 | .733/.583 | 38/19 | +19 | 9/4 | 18/20 | 2/2 | 11/5 | 12/19 |
| Drexel | 27/26 | 35/32 | 62-58 | +4 | 23-51/22-45 | .451/.489 | 3-17/3-8 | .176/.375 | 13-24/11-19 | .542/.579 | 32/28 | +4 | 10/11 | 11/14 | 0/2 | 10/7 | 19/20 |
| ALABAMA | 27/15 | 41/27 | 68-42 | +26 | 27-58/18-48 | .466/.375 | 6-18/1-10 | .333/.100 | 8-17/5-6 | .471/.833 | 38/22 | +16 | 12/7 | 15/20 | 4/3 | 6/9 | 10/19 |
| #24/21 VANDERBILT | 35/25 | 30/30 | 65-55 | +10 | 23-59/21-48 | .390/.438 | 0-4/1-6 | .000/.167 | 19-24/12-22 | .792/.545 | 37/33 | +4 | 9/7 | 18/26 | 2/4 | 13/9 | 20/20 |
| Florida | 31/15 | 18/29 | 49-44 | +5 | 21-56/20-53 | .375/.377 | 2-11/1-10 | .182/.100 | 5-13/3-5 | .385/.600 | 39/37 | +2 | 11/7 | 14/20 | 2/7 | 11/6 | 14/14 |
| LSU | 27/20 | 21/38 | 48-58 | (10) | 16-54/19-45 | .296/.422 | 2-19/0-2 | .105/.000 | 14-22/20-25 | .636/.800 | 39/34 | +5 | 5/6 | 25/21 | 1/5 | 9/15 | 26/20 |
| #9/8 KENTUCKY | 29/28 | 29/38 | 58-66 | (8) | 20-52/25-59 | .385/.424 | 6-15/2-13 | .400/.154 | 12-24/14-18 | .500/.778 | 40/30 | +10 | 9/11 | 29/18 | 5/8 | 10/13 | 20/21 |
| Auburn | 19/28 | 30/25 | 49-53 | (4) | 18-63/21-50 | .286/.420 | 6-18/3-6 | .333/.500 | 7-9/8-9 | .778/.889 | 42/33 | +9 | 9/13 | 15/16 | 2/10 | 4/7 | 14/15 |
| #25/22 Vanderbilt | 27/21 | 29/35 | 65-60 | +5 | 20-60/20-58 | .333/.345 | 8-22/3-17 | .364/.176 | 17-24/17-20 | .708/.850 | 41/39 | +2 | 14/9 | 14/15 | 7/7 | 6/5 | 18/21 |
| OLE MISS | 35/16 | 26/27 | 61-43 | +18 | 26-63/17-48 | .413/.354 | 9-18/2-7 | .500/.286 | 0-3/7-8 | .000/.875 | 35/32 | +3 | 14/6 | 9/19 | 2/4 | 9/4 | 13/6 |
| MISSISSIPPI STATE | 30/22 | 39/21 | 69-43 | +26 | 28-57/19-62 | .491/.306 | 5-20/0-8 | .250/.000 | 8-14/5-9 | .571/.556 | 34/40 | (6) | 17/6 | 11/16 | 5/2 | 9/6 | 13/16 |
| #8/8 Tennessee | 29/28 | 35/32 | 64-60 | +4 | 26-66/24-58 | .394/.414 | 7-22/1-8 | .318/.125 | 5-14/11-15 | .357/.733 | 36/44 | (8) | 12/7 | 4/11 | 2/6 | 7/0 | 15/12 |
| Arkansas | 17/33 | 30/35 | 47-68 | (21) | 17-48/26-54 | .354/.481 | 4-17/2-6 | .235/.333 | 9-18/14-23 | .500/.609 | 34/34 | - | 8/13 | 23/14 | 5/6 | 5/15 | 19/18 |
| FLORIDA | 43/33 | 19/25 | 62-58 | +4 | 24-58/23-56 | .414/.411 | 8-13/4-15 | .615/.267 | 6-13/8-13 | .462/.615 | 36/36 | - | 11/12 | 13/16 | 5/6 | 7/8 | 11/15 |
| #18/15 GEORGIA | 31/29 | 28/32 | 59-61 | (2) | 21-59/25-50 | .356/.500 | 8-23/2-7 | .348/.286 | 9-14/9-14 | .643/.643 | 34/32 | +2 | 14/11 | 10/13 | 2/5 | 4/4 | 10/15 |
| Alabama | 38/26 | 31/29 | 69-55 | +14 | 25-45/19-69 | .556/.275 | 5-9/2-11 | .556/.182 | 14-23/15-21 | .609/.714 | 37/41 | (4) | 11/7 | 21/14 | 5/2 | 7/13 | 18/18 |
| #13/10 Kentucky | 21/23 | 29/30 | 50-53 | (3) | 23-52/20-51 | .442/.392 | 0-7/1-9 | .000/.111 | 4-10/12-14 | .400/.857 | 35/28 | +7 | 7/5 | 21/14 | 2/1 | 4/7 | 15/11 |
| ARKANSAS | 26/28 | 27/19 | 53-47 | +6 | 23-49/15-46 | .469/.326 | 1-10/2-10 | .100/.200 | 6-13/15-20 | .462/.750 | 36/30 | +6 | 6/7 | 16/16 | 5/3 | 4/6 | 15/15 |
| Alabama | 32/14 | 25/24 | 57-38 | +19 | 18-55/14-53 | .327/.264 | 3-12/1-8 | .250/.125 | 18-24/9-15 | .750/.600 | 42/40 | +2 | 9/1 | 16/22 | 7/1 | 5/4 | 14/17 |
| #16/15 Georgia | 30/26 | 29/29 | 59-55 | +4 | 21-57/22-53 | .368/.415 | 3-20/2-11 | .150/.182 | 14-20/9-13 | .700/.692 | 33/38 | (5) | 7/5 | 5/11 | 0/0 | 5/2 | 12/19 |
| #13/10 Tennessee | 22/28 | 36/46 | 58-74 | (16) | 22-63/27-53 | .349/.509 | 7-22/5-12 | .318/.417 | 7-12/15-20 | .583/.750 | 30/38 | (8) | 6/8 | 7/10 | 1/5 | 4/4 | 14/10 |
| Eastern Michigan | 39/23 | 41/25 | 80-48 | +32 | 32-60/16-60 | .533/.267 | 5-19/0-3 | .263/.000 | 11-14/16-22 | .786/.727 | 38/36 | +2 | 22/10 | 17/17 | 11/3 | 11/6 | 18/12 |
| #13/15 Purdue | 33/26 | 39/35 | 72-61 | +11 | 28-57/22-56 | .491/.393 | 6-16/4-10 | .375/.400 | 10-20/13-17 | .500/.765 | 30/40 | (10) | 11/16 | 12/20 | 2/5 | 11/6 | 15/21 |

Note: Game totals are displayed in the format TEAM/OPPONENT for each category



2011-12 South Carolina Basketball South Carolina Game-by-Game Highs (as of Mar 20, 2012) All games



| Opponent | Date | Score | Points | Rebounds | Assists | Steals | Blocked shots |
|--------------------------|----------|-------|---|---|--|---|--|
| at Illinois | 11/11/11 | 71-52 | 14-BRUNER, Ashley | 6-BRUNER, Ashley | 3-GRANT, Markeshia WHITE, Sancheon SUTTON, La'Keisha | 3-WILSON, Ebony BRUNER, Ashley | 1-WILSON, Ebony NEWTON, Courtney |
| Alabama A&M | 11/14/11 | 60-53 | 15-BRUNER, Ashley | 9-WELCH, Aleighsa | 6-GRANT, Markeshia | 4-BRUNER, Ashley | 3-BRUNER, Ashley |
| at Clemson | 11/17/11 | 65-48 | 19-STEPHENS, Char | 5-WELCH, Aleighsa WALKER, leasia NEWTON, Courtney STEPHENS, Charen | 6-SUTTON, La'Keish | 7-SUTTON, La'Keish | 1-SUTTON, La'Keish |
| #11/12 PENN STATE | 11/20/11 | 50-55 | 15-WALKER, leasia | 18-BRUNER, Ashley | 3-SUTTON, La'Keish | 5-WALKER, leasia | 2-BRUNER, Ashley |
| COLL. OF CHARLESTON | 11/23/11 | 59-40 | 14-GRANT, Markeshi | 9-WELCH, Aleighsa BRUNER, Ashley | 3-WALKER, leasia | 4-BRUNER, Ashley | 2-BRUNER, Ashley |
| PRESBYTERIAN | 11/27/11 | 52-24 | 15-ROY, Tina | 11-BRUNER, Ashley | 6-WALKER, leasia | 2-SUTTON, La'Keish ROY, Tina WALKER, leasia | 3-WELCH, Aleighsa |
| at Xavier | 11/30/11 | 67-56 | 18-GRANT, Markeshi | 8-WELCH, Aleighsa | 5-SUTTON, La'Keish | 3-BRUNER, Ashley WELCH, Aleighsa | 3-IBIAM, Elem |
| at NC State | 12/04/11 | 53-55 | 14-WELCH, Aleighsa | 8-WHITE, Sancheon STEPHENS, Charen BRUNER, Ashley | 3-BRUNER, Ashley WALKER, leasia SUTTON, La'Keisha | 3-WHITE, Sancheon WILSON, Ebony | 4-WELCH, Aleighsa |
| FURMAN | 12/11/11 | 72-33 | 22-GRANT, Markeshi | 8-GRANT, Markeshia WELCH, Aleighsa | 4-WALKER, leasia | 6-WALKER, leasia | 2-SELLERS, Imani WELCH, Aleighsa IBIAM, Elem STEPHENS, Charen BRUNER, Ashley |
| SOUTH CAROLINA STATE | 12/14/11 | 66-21 | 12-ROY, Tina SUTTON, La'Keisha | 9-WELCH, Aleighsa | 3-WILSON, Ebony SUTTON, La'Keisha GRANT, Markeshia | 3-WALKER, leasia | 1-WELCH, Aleighsa SUTTON, La'Keisha ROY, Tina |
| vs #18/16 North Carolina | 12/18/11 | 79-48 | 21-SUTTON, La'Keish | 6-WELCH, Aleighsa | 6-WALKER, leasia | 2-GRANT, Markeshia | 1-WALKER, leasia STEPHENS, Charen |
| SAVANNAH STATE | 12/21/11 | 65-39 | 15-WELCH, Aleighsa | 7-STEPHENS, Chare | 4-BRUNER, Ashley | 4-WALKER, leasia | 2-IBIAM, Elem |
| at Drexel | 12/28/11 | 62-58 | 18-WALKER, leasia | 5-STEPHENS, Chare SUTTON, La'Keisha | 4-WALKER, leasia | 4-WALKER, leasia | None |
| ALABAMA | 01/01/12 | 68-42 | 12-WALKER, leasia | 10-WELCH, Aleighsa | , | 2-WHITE, Sancheon | 2-WHITE, Sancheon |
| #24/21 VANDERBILT | 01/05/12 | 65-55 | 19-WELCH, Aleighsa | | 3-GRANT, Markeshia | | 1-WHITE, Sancheon BRUNER, Ashley |
| at Florida | 01/08/12 | 49-44 | 11-SUTTON, La'Keish GRANT, Markeshia | 7-WHITE, Sancheon | 4-SUTTON, La'Keish | 2-GRANT, Markeshia BRUNER, Ashley STEPHENS, Charen | 2-WELCH, Aleighsa |
| at LSU | 01/12/12 | 48-58 | 13-WELCH, Aleighsa | 8-WALKER, leasia | 2-GRANT, Markeshia | 2-STEPHENS, Chare WALKER, leasia GRANT, Markeshia | 1-STEPHENS, Chare |
| #9/8 KENTUCKY | 01/15/12 | 58-66 | 14-WALKER, leasia | 8-STEPHENS, Chare | 5-WALKER, leasia | 3-WALKER, leasia | 2-STEPHENS, Chare |
| at Auburn | 01/19/12 | 49-53 | | 13-WHITE, Sancheon | | 2-WHITE, Sancheon | 1-STEPHENS, Chare GRANT, Markeshia |
| at #25/22 Vanderbilt | 01/22/12 | 65-60 | 20-SUTTON, La'Keish | 9-WELCH, Aleighsa | 6-SUTTON, La'Keish | 2-WALKER, leasia | 2-WELCH, Aleighsa STEPHENS, Charen |
| OLE MISS | 01/26/12 | 61-43 | 20-GRANT, Markeshi | 5-GRANT, Markeshia | 7-WALKER, leasia | 2-WALKER, leasia WELCH, Aleighsa NEWTON, Courtney | 1-WALKER, leasia IBIAM, Elem |
| MISSISSIPPI STATE | 01/29/12 | 69-43 | 17-SUTTON, La'Keish | 6-IBIAM, Elem | 6-WALKER, leasia | 2-BRUNER, Ashley GRANT, Markeshia SUTTON, La'Keisha STEPHENS, Charen | 2-WALKER, leasia BRUNER, Ashley |



2011-12 South Carolina Basketball South Carolina Game-by-Game Highs (as of Mar 20, 2012) All games



| Opponent | Date | Score | Points | Rebounds | Assists | Steals | Blocked shots |
|---------------------|----------|-------|--------------------------------------|---|--|---|--|
| at #8/8 Tennessee | 02/02/12 | 64-60 | 27-GRANT, Markeshi | 9-WELCH, Aleighsa | 6-WALKER, leasia | 2-WALKER, leasia BRUNER, Ashley GRANT, Markeshia | 1-WELCH, Aleighsa WALKER, leasia |
| at Arkansas | 02/09/12 | 47-68 | 11-WALKER, leasia | 5-BRUNER, Ashley WELCH, Aleighsa STEPHENS, Charen | 3-WALKER, leasia | 2-SUTTON, La'Keish | 3-STEPHENS, Chare |
| FLORIDA | 02/12/12 | 62-58 | 20-GRANT, Markeshi | 7-WELCH, Aleighsa STEPHENS, Charen | 5-WALKER, leasia | 3-STEPHENS, Chare | 2-WELCH, Aleighsa |
| #18/15 GEORGIA | 02/16/12 | 59-61 | 20-SUTTON, La'Keish | 11-STEPHENS, Char | 5-WALKER, leasia | 2-STEPHENS, Chare | 1-WALKER, leasia WELCH, Aleighsa |
| at Alabama | 02/19/12 | 69-55 | 13-SUTTON, La'Keish | 7-SUTTON, La'Keish | 4-WALKER, leasia | 3-BRUNER, Ashley | 2-STEPHENS, Chare |
| at #13/10 Kentucky | 02/23/12 | 50-53 | 14-SUTTON, La'Keish | 11-BRUNER, Ashley | 4-WALKER, leasia | 1-WALKER, leasia STEPHENS, Charen SUTTON, La'Keisha WHITE, Sancheon | 1-STEPHENS, Chare SUTTON, La'Keisha |
| ARKANSAS | 02/26/12 | 53-47 | 16-SUTTON, La'Keish | 11-STEPHENS, Char | 3-SUTTON, La'Keish | 2-SUTTON, La'Keish | 2-STEPHENS, Chare BRUNER, Ashley |
| vs Alabama | 03/01/12 | 57-38 | 15-SUTTON, La'Keish | 5-STEPHENS, Chare WELCH, Aleighsa | 2-ROY, Tina BRUNER, Ashley WHITE, Sancheon | 2-GRANT, Markeshia | 3-STEPHENS, Chare |
| vs #16/15 Georgia | 03/02/12 | 59-55 | 12-BRUNER, Ashley | 5-WALKER, leasia | 3-SUTTON, La'Keish | 3-BRUNER, Ashley | None |
| vs #13/10 Tennessee | 03/03/12 | 58-74 | 13-GRANT, Markeshi WALKER, leasia | 5-WELCH, Aleighsa | 2-SUTTON, La'Keish WALKER, leasia | 2-WALKER, leasia | 1-WALKER, leasia |
| vs Eastern Michigan | 03/17/12 | 80-48 | 12-GRANT, Markeshi | 7-BRUNER, Ashley | 6-SUTTON, La'Keish | 2-SUTTON, La'Keish WELCH, Aleighsa GRANT, Markeshia BRUNER, Ashley NEWTON, Courtney | 5-IBIAM, Elem |
| at #13/15 Purdue | 03/19/12 | 72-61 | 21-GRANT, Markeshi | 8-WELCH, Aleighsa | 4-WALKER, leasia | 3-SUTTON, La'Keish | 1-BRUNER, Ashley STEPHENS, Charen |



2011-12 South Carolina Basketball South Carolina Points-Rebounds-Assists (as of Mar 20, 2012) All games



| | | | | 00 | 01 | 03 | 05 | 11 | 12 | 20 |
|---|--|---|--|--|--|--|---|--|--|----------------|
| Opponent | Date | Score | | SELLERS,IM | WILSON,EBO | WALKER,IEA | GRANT,MARK | SUTTON,LA' | STEPHENS,C | WHITE,SANC |
| at Illinois | 11/11/11 | 71-52 | W | 0-1-0 | 4-2-1 | 8-5-2 | 11-4-3 | 10-2-3 | 4-2-0 | 6-3-3 |
| ALABAMA A&M | 11/14/11 | 60-53 | W | DNP | 0-1-0 | 13-5-1 | 1-2-6 | 13-6-4 | 0-1-0 | 0-1-0 |
| at Clemson | 11/17/11 | 65-48 | W | 0-0-0 | 3-2-0 | 6-5-2 | 6-2-2 | 5-2-6 | 19-5-0 | 1-2-0 |
| #11/12 PENN STATE | 11/20/11 | 50-55 | L | DNP | 0-0-0 | 15-4-1 | 7-0-2 | 7-2-3 | 4-8-0 | 1-2-0 |
| COLL. OF CHARLESTON PRESBYTERIAN | 11/23/11 11/27/11 | 59-40 52-24 | W | 0-0-0 3-0-1 | 3-2-0 0-1-0 | 2-2-3 2-6-6 | 14-5-2 6-0-0 | 3-2-2 2-2-4 | 5-4-0 0-3-0 | 1-1-0 3-3-3 |
| at Xavier | 11/30/11 | 67-56 | W | DNP | DNP | 0-2-0 | 18-1-2 | 2-2-4 10-1-5 | 0-3-0 | 10-3-0 |
| at NC State | 12/04/11 | 53-55 | L | DNP | 2-1-0 | 0-2-3 | 9-1-0 | 8-3-3 | 8-8-1 | 6-8-0 |
| FURMAN | 12/11/11 | 72-33 | W | 2-2-0 | 2-1-0 | 10-3-4 | 22-8-2 | 11-0-3 | 0-4-1 | 6-3-0 |
| SOUTH CAROLINA STATE | 12/14/11 | 66-21 | W | 0-0-0 | 3-1-3 | 7-6-2 | 5-2-3 | 12-3-3 | 6-2-0 | 3-1-0 |
| vs #18/16 North Carolin | 12/18/11 | 79-48 | W | 0-2-0 | 0-0-0 | 5-4-6 | 20-3-4 | 21-5-2 | 6-5-1 | 8-3-2 |
| SAVANNAH STATE | 12/21/11 | 65-39 | W | 0-0-1 | 3-3-0 | 11-0-2 | 6-3-1 | 2-3-0 | 8-7-0 | 10-3-1 |
| at Drexel ALABAMA | 12/28/11 01/01/12 | 62-58 68-42 | W | DNP 0-0-1 | 0-0-0 0-0-0 | 18-4-4 12-4-2 | 17-4-3 11-2-3 | 10-5-3 2-2-1 | 4-5-0 2-3-0 | 4-2-0 9-1-1 |
| #24/21 VANDERBILT | 01/05/12 | 65-55 | W | 0-0-0 | 0-2-0 | 6-3-1 | 6-2-3 | 10-1-2 | 11-8-0 | 8-2-1 |
| at Florida | 01/08/12 | 49-44 | w | DNP | 2-0-0 | 2-4-3 | 11-3-0 | 11-3-4 | 7-6-1 | 0-7-1 |
| at LSU | 01/12/12 | 48-58 | L | DNP | 2-1-0 | 9-8-1 | 3-3-2 | 10-3-1 | 0-5-0 | 6-0-0 |
| #9/8 KENTUCKY | 01/15/12 | 58-66 | L | DNP | 0-1-0 | 14-6-5 | 0-1-1 | 12-4-2 | 0-8-0 | 9-3-0 |
| at Auburn | 01/19/12 | 49-53 | L | DNP | 0-3-0 | 8-3-2 | 9-3-1 | 4-1-4 | 2-2-1 | 7-13-1 |
| at #25/22 Vanderbilt | 01/22/12 | 65-60 | W | DNP | 0-0-0 | 8-6-3 | 10-4-1 | 20-2-6 | 9-3-0 | 3-6-2 |
| OLE MISS MISSISSIPPI STATE | 01/26/12 01/29/12 | 61-43 69-43 | W | 0-0-1 2-0-1 | 0-2-0 0-0-0 | 2-4-7 4-5-6 | 20-5-2 15-2-4 | 17-1-2 17-2-2 | 4-4-1 6-3-1 | 4-2-1 3-4-1 |
| at #8/8 Tennessee | 01/29/12 | 64-60 | W | DNP | DNP | 11-4-6 | 27-2-1 | 12-6-2 | 3-3-0 | 0-2-0 |
| at Arkansas | 02/09/12 | 47-68 | L | 2-2-0 | 0-1-0 | 11-2-3 | 9-2-0 | 2-0-2 | 2-5-0 | 4-0-0 |
| FLORIDA | 02/12/12 | 62-58 | W | DNP | DNP | 10-4-5 | 20-3-0 | 9-2-2 | 2-7-1 | 4-1-1 |
| #18/15 GEORGIA | 02/16/12 | 59-61 | L | DNP | DNP | 9-6-5 | 11-3-2 | 20-2-3 | 7-11-3 | 0-1-0 |
| at Alabama | 02/19/12 | 69-55 | W | DNP | 4-2-0 | 10-4-4 | 11-1-2 | 13-7-2 | 6-5-1 | 0-0-0 |
| at #13/10 Kentucky | 02/23/12 02/26/12 | 50-53 53-47 | L | DNP DNP | 2-0-0 0-1-1 | 5-3-4 8-6-2 | 6-4-1 1-0-0 | 14-6-0 16-4-3 | 10-5-0 8-11-0 | 0-0-0 0-0-0 |
| ARKANSAS vs Alabama | 02/26/12 | 57-38 | W | 6-0-0 | 2-2-1 | 0-0-2 | 10-3-1 | 15-3-0 | 2-5-0 | 4-3-2 |
| vs #16/15 Georgia | 03/02/12 | 59-55 | W | DNP | 0-0-0 | 9-5-2 | 5-4-1 | 8-4-3 | 7-4-0 | 0-0-0 |
| vs #13/10 Tennessee | 03/03/12 | 58-74 | L | 2-0-0 | 0-0-0 | 13-4-2 | 13-0-1 | 10-2-2 | 2-2-0 | 0-2-0 |
| vs Eastern Michigan | 03/17/12 | 80-48 | W | 4-0-1 | 4-2-0 | 6-6-5 | 12-1-1 | 8-2-6 | 11-6-0 | 2-3-1 |
| at #13/15 Purdue | 03/19/12 | 72-61 | W | DNP | 5-2-1 | 17-6-4 | 21-3-1 | 10-2-3 | 2-4-2 | 0-0-0 |
| | | | | | | | | | | |
| | | | | 21 | 22 | 23 | 24 | 30 | 33 | |
| Opponent | Date | Score | | BRUNER,ASH | NEWTON,COU | ROY,TINA | WELCH,ALEI | 30 DECHEVA,PA | IBIAM,ELEM | |
| at Illinois | 11/11/11 | 71-52 | W | BRUNER,ASH 14-6-2 | NEWTON,COU 2-1-0 | ROY,TINA 5-0-0 | WELCH,ALEI 2-3-0 | DECHEVA,PA 0-0-0 | IBIAM,ELEM 5-4-0 | |
| at Illinois ALABAMA A&M | 11/11/11 11/14/11 | 71-52 60-53 | W W | BRUNER,ASH 14-6-2 15-8-2 | NEWTON,COU 2-1-0 6-1-0 | ROY,TINA 5-0-0 0-1-0 | WELCH,ALEI 2-3-0 12-9-1 | DECHEVA,PA 0-0-0 DNP | IBIAM,ELEM 5-4-0 0-1-0 | |
| at Illinois ALABAMA A&M at Clemson | 11/11/11 11/14/11 11/17/11 | 71-52 60-53 65-48 | W W W | BRUNER,ASH 14-6-2 15-8-2 6-4-0 | NEWTON,COU 2-1-0 6-1-0 0-5-0 | ROY,TINA 5-0-0 0-1-0 9-2-0 | WELCH,ALEI 2-3-0 12-9-1 6-5-1 | DECHEVA,PA 0-0-0 DNP 0-0-0 | IBIAM,ELEM 5-4-0 0-1-0 4-4-0 | |
| at Illinois ALABAMA A&M at Clemson #11/12 PENN STATE | 11/11/11 11/14/11 11/17/11 11/20/11 | 71-52 60-53 65-48 50-55 | W W W L | BRUNER,ASH 14-6-2 15-8-2 6-4-0 9-18-2 | NEWTON,COU 2-1-0 6-1-0 0-5-0 0-0-0 | ROY,TINA 5-0-0 0-1-0 9-2-0 5-0-0 | WELCH,ALEI 2-3-0 12-9-1 6-5-1 2-6-0 | DECHEVA,PA 0-0-0 DNP 0-0-0 DNP | IBIAM,ELEM 5-4-0 0-1-0 4-4-0 DNP | |
| at Illinois ALABAMA A&M at Clemson #11/12 PENN STATE COLL. OF CHARLESTON | 11/11/11 11/14/11 11/17/11 11/20/11 11/23/11 | 71-52 60-53 65-48 50-55 59-40 | W W L W | BRUNER,ASH 14-6-2 15-8-2 6-4-0 9-18-2 13-9-1 | NEWTON,COU 2-1-0 6-1-0 0-5-0 0-0-0 0-3-0 | ROY,TINA 5-0-0 0-1-0 9-2-0 5-0-0 9-3-0 | WELCH,ALEI 2-3-0 12-9-1 6-5-1 2-6-0 5-9-0 | DECHEVA,PA 0-0-0 DNP 0-0-0 DNP 0-0-0 | IBIAM,ELEM 5-4-0 0-1-0 4-4-0 DNP 4-4-0 | |
| at Illinois ALABAMA A&M at Clemson #11/12 PENN STATE COLL. OF CHARLESTON PRESBYTERIAN | 11/11/11 11/14/11 11/17/11 11/20/11 11/23/11 11/27/11 | 71-52 60-53 65-48 50-55 59-40 52-24 | W W L W W | BRUNER,ASH 14-6-2 15-8-2 6-4-0 9-18-2 13-9-1 10-11-2 | NEWTON,COU 2-1-0 6-1-0 0-5-0 0-0-0 0-3-0 0-3-0 | ROY,TINA 5-0-0 0-1-0 9-2-0 5-0-0 9-3-0 15-4-0 | WELCH,ALEI 2-3-0 12-9-1 6-5-1 2-6-0 5-9-0 9-3-1 | DECHEVA,PA 0-0-0 DNP 0-0-0 DNP 0-0-0 0-0-0 | IBIAM,ELEM 5-4-0 0-1-0 4-4-0 DNP 4-4-0 2-3-0 | |
| at Illinois ALABAMA A&M at Clemson #11/12 PENN STATE COLL. OF CHARLESTON | 11/11/11 11/14/11 11/17/11 11/20/11 11/23/11 | 71-52 60-53 65-48 50-55 59-40 52-24 67-56 53-55 | W W L W | BRUNER,ASH 14-6-2 15-8-2 6-4-0 9-18-2 13-9-1 10-11-2 8-2-1 6-8-3 | NEWTON,COU 2-1-0 6-1-0 0-5-0 0-0-0 0-3-0 0-3-0 0-3-0 0-1-0 0-2-0 | ROY,TINA 5-0-0 0-1-0 9-2-0 5-0-0 9-3-0 | WELCH,ALEI 2-3-0 12-9-1 6-5-1 2-6-0 5-9-0 9-3-1 16-8-1 14-5-0 | DECHEVA,PA 0-0-0 DNP 0-0-0 DNP 0-0-0 | IBIAM,ELEM 5-4-0 0-1-0 4-4-0 DNP 4-4-0 2-3-0 3-6-0 DNP | |
| at Illinois ALABAMA A&M at Clemson #11/12 PENN STATE COLL. OF CHARLESTON PRESBYTERIAN at Xavier at NC State FURMAN | 11/11/11 11/14/11 11/17/11 11/20/11 11/23/11 11/27/11 11/30/11 12/04/11 12/11/11 | 71-52 60-53 65-48 50-55 59-40 52-24 67-56 53-55 72-33 | W W L W W W L | BRUNER,ASH 14-6-2 15-8-2 6-4-0 9-18-2 13-9-1 10-11-2 8-2-1 6-8-3 5-3-2 | NEWTON,COU 2-1-0 6-1-0 0-5-0 0-5-0 0-3-0 0-3-0 0-3-0 0-1-0 0-2-0 0-1-0 | ROY,TINA 5-0-0 9-2-0 5-0-0 9-3-0 15-4-0 2-2-0 0-1-0 2-1-0 | WELCH,ALEI 2-3-0 12-9-1 6-5-1 2-6-0 5-9-0 9-3-1 16-8-1 14-5-0 5-8-2 | DECHEVA,PA 0-0-0 DNP 0-0-0 DNP 0-0-0 0-0-0 DNP DNP 0-0-1 | IBIAM,ELEM 5-4-0 0-1-0 4-4-0 DNP 4-4-0 2-3-0 3-6-0 DNP 7-2-0 | |
| at Illinois ALABAMA A&M at Clemson #11/12 PENN STATE COLL. OF CHARLESTON PRESBYTERIAN at Xavier at NC State FURMAN SOUTH CAROLINA STATE | 11/11/11 11/14/11 11/17/11 11/20/11 11/23/11 11/23/11 11/27/11 11/30/11 12/04/11 12/11/11 12/14/11 | 71-52 60-53 65-48 50-55 59-40 52-24 67-56 53-55 72-33 66-21 | W W L W W U U W W | BRUNER,ASH 14-6-2 15-8-2 6-4-0 9-18-2 13-9-1 10-11-2 8-2-1 6-8-3 5-3-2 4-3-0 | NEWTON,COU 2-1-0 6-1-0 0-5-0 0-3-0 0-3-0 0-3-0 0-1-0 0-2-0 0-1-0 3-1-0 | ROY,TINA 5-0-0 0-1-0 9-2-0 5-0-0 9-3-0 15-4-0 2-2-0 0-1-0 2-1-0 12-4-0 | WELCH,ALEI 2-3-0 12-9-1 6-5-1 2-6-0 5-9-0 9-3-1 16-8-1 14-5-0 5-8-2 9-9-1 | DECHEVA,PA 0-0-0 DNP 0-0-0 DNP 0-0-0 DNP DNP 0-0-1 0-0-1 0-1-0 | IBIAM,ELEM 5-4-0 0-1-0 4-4-0 DNP 4-4-0 2-3-0 3-6-0 DNP 7-2-0 2-7-1 | |
| at Illinois ALABAMA A&M at Clemson #11/12 PENN STATE COLL. OF CHARLESTON PRESBYTERIAN at Xavier at NC State FURMAN SOUTH CAROLINA STATE vs #18/16 North Carolin | 11/11/11 11/14/11 11/17/11 11/20/11 11/23/11 11/27/11 11/20/11 12/04/11 12/14/11 12/14/11 12/14/11 | 71-52 60-53 65-48 50-55 59-40 52-24 67-56 53-55 72-33 66-21 79-48 | W W L W W U W W W W | BRUNER,ASH 14-6-2 15-8-2 6-4-0 9-18-2 13-9-1 10-11-2 8-2-1 6-8-3 5-3-2 4-3-0 4-4-2 | NEWTON,COU 2-1-0 6-1-0 0-5-0 0-3-0 0-3-0 0-3-0 0-1-0 0-2-0 0-1-0 3-1-0 0-2-0 | ROY,TINA 5-0-0 0-1-0 9-2-0 5-0-0 9-3-0 15-4-0 2-2-0 0-1-0 2-1-0 12-4-0 3-2-1 | WELCH,ALEI 2-3-0 12-9-1 6-5-1 2-6-0 5-9-0 9-3-1 16-8-1 14-5-0 5-8-2 9-9-1 10-6-1 | DECHEVA,PA 0-0-0 DNP 0-0-0 0-0-0 0-0-0 DNP DNP 0-0-1 0-0-1 0-1-0 0-0-0 | IBIAM,ELEM 5-4-0 0-1-0 4-4-0 2-3-0 3-6-0 DNP 7-2-0 2-7-1 2-5-0 | |
| at Illinois ALABAMA A&M at Clemson #11/12 PENN STATE COLL. OF CHARLESTON PRESBYTERIAN at Xavier at NC State FURMAN SOUTH CAROLINA STATE vs #18/16 North Carolin SAVANNAH STATE | 11/11/11 11/14/11 11/17/11 11/20/11 11/23/11 11/27/11 11/30/11 12/04/11 12/11/11 12/14/11 12/18/11 12/21/11 | 71-52 60-53 65-48 50-55 59-40 52-24 67-56 53-55 72-33 66-21 79-48 65-39 | W W L W W U U W W W W | BRUNER,ASH 14-6-2 15-8-2 6-4-0 9-18-2 13-9-1 10-11-2 8-2-1 6-8-3 5-3-2 4-3-0 4-4-2 2-4-4 | NEWTON,COU 2-1-0 6-1-0 0-5-0 0-3-0 0-3-0 0-3-0 0-1-0 0-2-0 0-1-0 0-1-0 0-1-0 0-1-0 0-1-0 0-1-0 0-1-0 0-3-0 | ROY,TINA 5-0-0 0-1-0 9-2-0 5-0-0 9-3-0 15-4-0 2-2-0 0-1-0 2-1-0 12-4-0 3-2-1 2-2-0 | WELCH,ALEI 2-3-0 12-9-1 6-5-1 2-6-0 5-9-0 9-3-1 16-8-1 14-5-0 5-8-2 9-9-1 10-6-1 15-5-0 | DECHEVA,PA 0-0-0 DNP 0-0-0 DNP 0-0-0 DNP DNP 0-0-1 0-1-0 0-0-0 0-0-0 0-0-0 | IBIAM,ELEM 5-4-0 0-1-0 4-4-0 DNP 4-4-0 2-3-0 3-6-0 DNP 7-2-0 2-7-1 2-7-1 2-5-0 6-5-0 | |
| at Illinois ALABAMA A&M at Clemson #11/12 PENN STATE COLL. OF CHARLESTON PRESBYTERIAN at Xavier at NC State FURMAN SOUTH CAROLINA STATE vs #18/16 North Carolin | 11/11/11 11/14/11 11/17/11 11/20/11 11/23/11 11/27/11 11/20/11 12/04/11 12/14/11 12/14/11 12/14/11 | 71-52 60-53 65-48 50-55 59-40 52-24 67-56 53-55 72-33 66-21 79-38 65-39 62-58 68-42 | W W L W W U W W W W | BRUNER,ASH 14-6-2 15-8-2 6-4-0 9-18-2 13-9-1 10-11-2 8-2-1 6-8-3 5-3-2 4-3-0 4-4-2 | NEWTON,COU 2-1-0 6-1-0 0-5-0 0-3-0 0-3-0 0-3-0 0-1-0 0-2-0 0-1-0 3-1-0 0-2-0 | ROY,TINA 5-0-0 0-1-0 9-2-0 5-0-0 9-3-0 15-4-0 2-2-0 0-1-0 2-1-0 12-4-0 3-2-1 | WELCH,ALEI 2-3-0 12-9-1 6-5-1 2-6-0 5-9-0 9-3-1 16-8-1 14-5-0 5-8-2 9-9-1 10-6-1 | DECHEVA,PA 0-0-0 DNP 0-0-0 0-0-0 0-0-0 DNP DNP 0-0-1 0-0-1 0-1-0 0-0-0 | IBIAM,ELEM 5-4-0 0-1-0 4-4-0 2-3-0 3-6-0 DNP 7-2-0 2-7-1 2-5-0 | |
| at Illinois ALABAMA A&M at Clemson #11/12 PENN STATE COLL. OF CHARLESTON PRESBYTERIAN at Xavier at NC State FURMAN SOUTH CAROLINA STATE vs #18/16 North Carolin SAVANNAH STATE at Drexel | 11/11/11 11/14/11 11/17/11 11/20/11 11/23/11 11/27/11 11/20/11 12/04/11 12/14/11 12/14/11 12/18/11 12/28/11 01/01/12 01/05/12 | 71-52 60-53 65-48 50-55 59-40 52-24 67-56 67-56 67-56 67-56 67-56 67-33 66-21 79-48 65-39 62-58 | W W W W W W W W W W W W | BRUNER,ASH 14-6-2 15-8-2 6-4-0 9-18-2 13-9-1 10-11-2 8-2-1 6-8-3 5-3-2 4-3-0 4-4-2 2-4-4 9-2-0 7-5-1 5-4-1 | NEWTON,COU 2-1-0 6-1-0 0-5-0 0-3-0 0-3-0 0-3-0 0-1-0 0-1-0 3-1-0 0-2-0 0-3-0 0-1-0 0-5-0 0-1-0 | ROY,TINA 5-0-0 9-2-0 5-0-0 9-3-0 15-4-0 2-2-0 0-1-0 2-1-0 12-4-0 3-2-1 2-2-0 0-1-0 10-2-2 0-3-0 | WELCH,ALEI 2-3-0 12-9-1 6-5-1 2-6-0 5-9-0 9-3-1 16-8-1 14-5-0 5-8-2 9-9-1 10-6-1 15-5-0 0-1-0 9-10-1 19-7-1 | DECHEVA,PA | IBIAM,ELEM 5-4-0 0-1-0 4-4-0 DNP 4-4-0 2-3-0 3-6-0 DNP 7-2-0 2-7-1 2-5-0 6-5-0 DNP 3-2-0 0-0-0 | |
| at Illinois ALABAMA A&M at Clemson #11/12 PENN STATE COLL. OF CHARLESTON PRESBYTERIAN at Xavier at NC State FURMAN SOUTH CAROLINA STATE vs #18/16 North Carolin SAVANNAH STATE at Drexel ALABAMA #24/21 VANDERBILT at Florida | 11/11/11 11/14/11 11/17/11 11/20/11 11/23/11 11/27/11 11/30/11 12/04/11 12/14/11 12/14/11 12/21/11 12/28/11 01/05/12 01/05/12 01/08/12 | 71-52 60-53 65-48 50-55 59-40 67-56 53-55 72-33 66-21 79-48 65-39 62-58 68-42 65-55 49-44 | W W W W W W W W W W W W W W W W W W | BRUNER,ASH 14-6-2 15-8-2 6-4-0 9-18-2 13-9-1 10-11-2 8-2-1 6-8-3 5-3-2 4-3-0 4-4-2 2-4-4 9-2-0 7-5-1 5-4-1 1-4-1 | NEWTON,COU 2-1-0 6-1-0 0-5-0 0-3-0 0-3-0 0-1-0 0-1-0 0-2-0 0-1-0 0-3-0 0-1-0 0-5-0 0-1-0 0-1-0 0-5-0 0-1-0 0-0-0 | ROY,TINA 5-0-0 9-2-0 5-0-0 9-3-0 15-4-0 2-2-0 0-1-0 2-1-0 12-4-0 3-2-1 2-2-0 0-1-0 12-2-0 0-1-0 10-2-2 0-3-0 5-0-1 | WELCH,ALEI 2-3-0 12-9-1 6-5-1 2-6-0 5-9-0 9-3-1 16-8-1 14-5-0 5-8-2 9-9-1 10-6-1 15-5-0 0-1-0 9-10-1 19-7-1 10-6-0 | DECHEVA,PA 0-0-0 DNP 0-0-0 0-0-0 0-0-0 DNP DNP 0-0-1 0-1-0 0-0-0 0-0-0 DNP 3-0-0 0-0-0 DNP 3-0-0 0-0-0 DNP | IBIAM,ELEM 5-4-0 0-1-0 4-4-0 DNP 4-4-0 2-3-0 3-6-0 DNP 7-2-0 2-7-1 2-5-0 6-5-0 DNP 3-2-0 0-0-0 DNP | |
| at Illinois ALABAMA A&M at Clemson #11/12 PENN STATE COLL. OF CHARLESTON PRESBYTERIAN at Xavier at NC State FURMAN SOUTH CAROLINA STATE vs #18/16 North Carolin SAVANNAH STATE at Drexel ALABAMA #24/21 VANDERBILT at Florida at LSU | 11/11/11 11/14/11 11/17/11 11/20/11 11/23/11 11/23/11 11/20/11 12/04/11 12/14/11 12/14/11 12/18/11 12/21/11 12/28/11 01/05/12 01/05/12 01/12/12 | 71-52 60-53 65-48 50-55 59-40 52-24 67-56 53-55 72-33 66-21 79-48 65-39 62-58 68-42 65-55 49-44 48-58 | W W W W W W W W W W W W W W W W W W U L | BRUNER,ASH 14-6-2 15-8-2 6-4-0 9-18-2 13-9-1 10-11-2 8-2-1 6-8-3 5-3-2 4-3-0 4-4-2 2-4-4 9-2-0 7-5-1 5-4-1 1-4-1 5-1-0 | NEWTON,COU 2-1-0 6-1-0 0-5-0 0-3-0 0-3-0 0-3-0 0-1-0 0-1-0 0-1-0 0-2-0 0-3-0 0-3-0 0-1-0 0-5-0 0-1-0 0-5-0 0-1-0 0-1-0 0-0-0 0-0-0 | ROY,TINA 5-0-0 0-1-0 9-2-0 5-0-0 9-3-0 15-4-0 2-2-0 0-1-0 2-2-0 0-1-0 12-4-0 3-2-1 2-2-0 0-1-0 10-2-2 0-3-0 5-0-1 0-5-0 | WELCH,ALEI 2-3-0 12-9-1 6-5-1 2-6-0 5-9-0 9-3-1 16-8-1 14-5-0 5-8-2 9-9-1 10-6-1 15-5-0 0-1-0 9-10-1 19-7-1 10-6-0 13-7-1 | DECHEVA,PA 0-0-0 DNP 0-0-0 0-0-0 0-0-0 DNP 0-0-1 0-1-0 0-0-0 0-0-0 DNP 3-0-0 DNP 3-0-0 0 DNP | IBIAM,ELEM 5-4-0 0-1-0 4-4-0 DNP 4-4-0 2-3-0 3-6-0 DNP 7-2-0 2-7-1 2-5-0 6-5-0 DNP 3-2-0 0-0-0 DNP DNP | |
| at Illinois ALABAMA A&M at Clemson #11/12 PENN STATE COLL. OF CHARLESTON PRESBYTERIAN at Xavier at NC State FURMAN SOUTH CAROLINA STATE vs #18/16 North Carolin SAVANNAH STATE at Drexel ALABAMA #24/21 VANDERBILT at Florida at LSU #9/8 KENTUCKY | 11/11/11 11/14/11 11/17/11 11/20/11 11/23/11 11/27/11 11/27/11 12/04/11 12/14/11 12/14/11 12/18/11 12/28/11 01/05/12 01/08/12 01/12/12 01/15/12 | 71-52 60-53 65-48 50-55 59-40 52-24 67-55 53-55 72-33 66-21 79-48 65-39 62-58 68-42 65-53 68-42 65-54 48-58 58-66 | W W W W W W W W W W W W W W W W W W U L L | BRUNER,ASH 14-6-2 15-8-2 6-4-0 9-18-2 13-9-1 10-11-2 8-2-1 6-8-3 5-3-2 4-3-0 4-4-2 2-4-4 9-2-0 7-5-1 5-4-1 5-4-1 1-4-1 5-1-0 7-4-1 | NEWTON,COU 2-1-0 6-1-0 0-5-0 0-3-0 0-3-0 0-3-0 0-1-0 0-1-0 0-2-0 0-1-0 0-2-0 0-3-0 0-2-0 0-3-0 0-1-0 0-5-0 0-1-0 0-1-0 0-0-0 0-0 0-0 0-0 | ROY,TINA 5-0-0 0-1-0 9-2-0 5-0-0 9-3-0 15-4-0 2-2-0 0-1-0 2-1-0 12-4-0 3-2-1 2-2-0 0-1-0 12-4-0 3-2-1 2-2-0 0-1-0 10-2-2 0-3-0 5-0-1 0-5-0 5-0-1 0-5-0 | WELCH,ALEI 2-3-0 12-9-1 6-5-1 2-6-0 5-9-0 9-3-1 16-8-1 14-5-0 5-8-2 9-9-1 10-6-1 15-5-0 0-1-0 9-10-1 19-7-1 10-6-0 13-7-1 11-7-0 | DECHEVA,PA 0-0-0 DNP 0-0-0 0-0-0 DNP 0-0-1 0-1-1 0-1-0 0-0-1 0-0-0 DNP 3-0-0 DNP 3-0-0 0-0-0 DNP 3-0-0 DNP 3-0-0 DNP | IBIAM,ELEM 5-4-0 0-1-0 4-4-0 DNP 4-4-0 2-3-0 3-6-0 DNP 7-2-0 2-7-1 2-5-0 6-5-0 DNP 3-2-0 0-0-0 DNP DNP | |
| at Illinois ALABAMA A&M at Clemson #11/12 PENN STATE COLL. OF CHARLESTON PRESBYTERIAN at Xavier at NC State FURMAN SOUTH CAROLINA STATE vs #18/16 North Carolin SAVANNAH STATE at Drexel ALABAMA #24/21 VANDERBILT at Florida at LSU #9/8 KENTUCKY at Auburn | 11/11/11 11/14/11 11/17/11 11/20/11 11/23/11 11/27/11 11/27/11 12/04/11 12/14/11 12/14/11 12/14/11 12/14/11 12/28/11 01/05/12 01/05/12 01/12/12 01/15/12 01/12/12 | $\begin{array}{c} 71-52\\ 60-53\\ 65-48\\ 50-55\\ 59-40\\ 52-24\\ 67-56\\ 53-55\\ 72-33\\ 66-21\\ 79-48\\ 65-39\\ 62-58\\ 68-42\\ 65-55\\ 49-48\\ 48-58\\ 58-66\\ 49-53\\ \end{array}$ | W W W W W W W W W W W W W W U L L L | BRUNER,ASH 14-6-2 15-8-2 6-4-0 9-18-2 13-9-1 10-11-2 8-2-1 6-8-3 5-3-2 4-3-0 4-4-2 2-4-4 9-2-0 7-5-1 5-4-1 1-4-1 5-4-1 1-4-1 5-1-0 7-4-1 8-6-0 | NEWTON,COU 2-1-0 6-1-0 0-5-0 0-3-0 0-3-0 0-3-0 0-1-0 0-2-0 0-1-0 0-2-0 0-3-0 0-1-0 0-5-0 0-1-0 0-1-0 0-0-0 DNP 0-1-0 | ROY,TINA 5-0-0 0-1-0 9-2-0 5-0-0 9-3-0 15-4-0 2-2-0 0-1-0 2-1-0 12-4-0 3-2-1 2-2-0 0-1-0 10-2-2 0-3-0 5-0-1 0-5-0 5-0-0 | WELCH,ALEI 2-3-0 12-9-1 6-5-1 2-6-0 5-9-0 9-3-1 16-8-1 14-5-0 5-8-2 9-9-1 10-6-1 15-5-0 0-1-0 9-10-1 19-7-1 10-6-0 13-7-1 11-7-0 4-2-0 | DECHEVA,PA 0-0-0 DNP 0-0-0 DNP 0-0-0 DNP 0-0-1 0-0-1 0-0-1 0-0-0 0-0-0 DNP 3-0-0 DNP 3-0-0 DNP 3-0-0 DNP 3-0-0 DNP DNP DNP | IBIAM,ELEM 5-4-0 0-1-0 4-4-0 DNP 4-4-0 2-3-0 3-6-0 DNP 7-2-0 2-7-1 2-5-0 6-5-0 DNP 3-2-0 0-0-0 DNP DNP 2-2-0 | |
| at Illinois ALABAMA A&M at Clemson #11/12 PENN STATE COLL. OF CHARLESTON PRESBYTERIAN at Xavier at NC State FURMAN SOUTH CAROLINA STATE vs #18/16 North Carolin SAVANNAH STATE at Drexel ALABAMA #24/21 VANDERBILT at Florida at LSU #9/8 KENTUCKY at Aubum at #25/22 Vanderbilt | 11/11/11 11/14/11 11/17/11 11/20/11 11/20/11 11/27/11 11/30/11 12/04/11 12/04/11 12/14/11 12/14/11 12/21/11 12/21/11 12/21/11 01/05/12 01/05/12 01/15/12 01/15/12 01/19/12 01/22/12 | $\begin{array}{c} 71-52\\ 60-53\\ 65-48\\ 50-55\\ 59-40\\ 67-56\\ 53-55\\ 72-33\\ 66-21\\ 79-48\\ 65-35\\ 62-58\\ 68-42\\ 65-55\\ 49-44\\ 48-58\\ 58-65\\ 58-60\\ \end{array}$ | W W W W W W W W W W W W W W W W W W U L L | BRUNER,ASH 14-6-2 15-8-2 6-4-0 9-18-2 13-9-1 10-11-2 8-2-1 6-8-3 5-3-2 4-3-0 4-3-0 4-4-2 2-4-4 9-2-0 7-5-1 5-4-1 1-4-1 5-1-0 7-4-1 8-6-0 4-4-1 | NEWTON,COU 2-1-0 6-1-0 0-5-0 0-3-0 0-3-0 0-3-0 0-1-0 0-2-0 0-1-0 0-2-0 0-1-0 0-2-0 0-3-0 0-1-0 0-5-0 0-1-0 0-0-0 0-1-0 0-0 0-0 0-1-0 0-1-0 0-1-0 | ROY,TINA 5-0-0 0-1-0 9-2-0 5-0-0 9-3-0 15-4-0 2-2-0 0-1-0 2-1-0 12-4-0 3-2-1 2-2-0 0-1-0 10-2-2 0-3-0 5-0-1 0-5-0 5-0-1 0-5-0 5-0-0 DNP | WELCH,ALEI 2-3-0 12-9-1 6-5-1 2-6-0 5-9-0 9-3-1 16-8-1 14-5-0 5-8-2 9-9-1 10-6-1 15-5-0 0-1-0 9-10-1 19-7-1 10-6-0 13-7-1 11-7-0 4-2-0 11-9-1 | DECHEVA,PA 0-0-0 DNP 0-0-0 DNP 0-0-0 DNP 0-0-1 0-0-1 0-0-1 0-0-0 0-0-0 DNP 3-0-0 DNP 3-0-0 DNP 3-0-0 DNP 3-0-0 DNP 0-0-1 DNP 0-0-1 DNP 0-0-1 0-0-0 0-0 0-0 0-0-0 0 0-0-0 0-0 0-0 0-0 0-0 0-0 0-0 0-0 0-0 0-0 0-0 0 0-0 0 0-0 0 0-0 0 0-0 | IBIAM,ELEM 5-4-0 0-1-0 4-4-0 DNP 4-4-0 2-3-0 3-6-0 DNP 7-2-0 2-5-0 6-5-0 DNP 3-2-0 0-0-0 DNP 2-2-0 0-1-0 | |
| at Illinois ALABAMA A&M at Clemson #11/12 PENN STATE COLL. OF CHARLESTON PRESBYTERIAN at Xavier at NC State FURMAN SOUTH CAROLINA STATE vs #18/16 North Carolin SAVANNAH STATE at Drexel ALABAMA #24/21 VANDERBILT at Florida at LSU #9/8 KENTUCKY at Auburn | 11/11/11 11/14/11 11/17/11 11/20/11 11/23/11 11/23/11 11/20/11 12/04/11 12/04/11 12/14/11 12/14/11 12/28/11 01/05/12 01/05/12 01/05/12 01/15/12 01/25/12 01/25/12 01/26/12 01/29/12 | $\begin{array}{c} 71-52\\ 60-53\\ 65-48\\ 50-55\\ 59-40\\ 52-24\\ 67-56\\ 53-55\\ 72-33\\ 66-21\\ 79-48\\ 65-39\\ 62-58\\ 68-42\\ 65-55\\ 49-48\\ 48-58\\ 58-66\\ 49-53\\ \end{array}$ | W W W W W W W W W W W W W U L L L U W | BRUNER,ASH 14-6-2 15-8-2 6-4-0 9-18-2 13-9-1 10-11-2 8-2-1 6-8-3 5-3-2 4-3-0 4-4-2 2-4-4 9-2-0 7-5-1 5-4-1 1-4-1 5-1-0 7-4-1 8-6-0 4-4-1 8-3-0 5-4-2 | NEWTON,COU 2-1-0 6-1-0 0-5-0 0-3-0 0-3-0 0-1-0 0-1-0 0-2-0 0-1-0 0-3-0 0-1-0 0-5-0 0-1-0 0-0-0 DNP 0-1-0 0-0-0 0-0 | ROY,TINA 5-0-0 9-2-0 5-0-0 9-3-0 15-4-0 2-2-0 0-1-0 2-1-0 12-4-0 3-2-1 2-2-0 0-1-0 10-2-2 0-3-0 5-0-1 0-5-0 5-0-0 DNP 2-2-0 5-0-0 | WELCH,ALEI 2-3-0 12-9-1 6-5-1 2-6-0 5-9-0 9-3-1 16-8-1 14-5-0 5-8-2 9-9-1 10-6-1 15-5-0 0-1-0 9-10-1 19-7-1 10-6-0 13-7-1 10-6-0 13-7-1 11-9-1 4-4-0 6-5-0 | DECHEVA,PA 0-0-0 DNP 0-0-0 0-0-0 DNP 0-0-1 0-0-1 0-0-1 0-0-1 0-0-0 0-0-0 0-0-0 DNP 0-0-0 DNP 0-0-0 DNP DNP DNP DNP DNP DNP 0-0-0 0-0-0 0-0-0 0-0-0 0-0-0 0-0-0 | IBIAM,ELEM 5-4-0 0-1-0 4-4-0 DNP 4-4-0 2-3-0 3-6-0 DNP 7-2-0 2-7-1 2-5-0 6-5-0 DNP 3-2-0 0-0-0 DNP 2-2-0 0-1-0 0-1-0 6-6-0 | |
| at Illinois ALABAMA A&M at Clemson #11/12 PENN STATE COLL. OF CHARLESTON PRESBYTERIAN at Xavier at NC State FURMAN SOUTH CAROLINA STATE vs #18/16 North Carolin SAVANNAH STATE at Drexel ALABAMA #24/21 VANDERBILT at Florida at LSU #9/8 KENTUCKY at Auburn at #25/22 Vanderbilt OLE MISS MISSISSIPPI STATE at #8/8 Tennessee | 11/11/11 11/14/11 11/17/11 11/20/11 11/23/11 11/23/11 11/20/11 11/23/11 11/20/11 12/04/11 12/14/11 12/14/11 12/21/11 12/28/11 01/05/12 01/08/12 01/12/12 01/15/12 01/12/12 01/26/12 01/29/12 01/29/12 02/02/12 | $\begin{array}{c} 71-52\\ 60-53\\ 65-48\\ 50-55\\ 59-40\\ 67-56\\ 53-55\\ 72-33\\ 66-21\\ 79-48\\ 65-39\\ 62-58\\ 68-42\\ 65-55\\ 49-44\\ 48-58\\ 58-66\\ 49-53\\ 65-40\\ 61-43\\ 69-43\\ 69-43\\ 64-60\\ \end{array}$ | W W W W W W W W W W W W W W W W W W W | BRUNER,ASH 14-6-2 15-8-2 6-4-0 9-18-2 13-9-1 10-11-2 8-2-1 6-8-3 5-3-2 4-3-0 4-4-2 2-4-4 9-2-0 7-5-1 5-4-1 1-4-1 5-1-0 7-4-1 8-6-0 4-4-1 8-6-0 4-4-1 8-6-0 4-4-1 8-6-0 5-4-2 5-5-2 | NEWTON,COU 2-1-0 6-1-0 0-5-0 0-3-0 0-3-0 0-1-0 0-1-0 0-1-0 0-2-0 0-3-0 0-1-0 0-5-0 0-1-0 0-5-0 0-1-0 0-0-0 0-0 0-0 DNP 0-1-0 0-2-0 0-1-0 0-1-0 0-1-0 0-2-0 DNP DNP | ROY,TINA 5-0-0 0-1-0 9-2-0 5-0-0 9-3-0 15-4-0 2-2-0 0-1-0 2-1-0 12-4-0 3-2-1 2-2-0 0-1-0 10-2-2 0-3-0 5-0-1 0-5-0 5-0-1 0-5-0 DNP 2-2-0 5-0-0 DNP 2-2-0 5-0-0 0-1-0 0-2-2 0-3-0 0-1-0 0-2-2 0-3-0 0-5-0 0-1-0 0-5-0 0-1-0 0-5-0 0-1-0 0-5-0 0-1-0 0-5-0 0-1-0 0-5-0 0-1-0 0-1-0 0-5-0 0-1-0 0-5-0 0-1-0 0-5-0 0-5-0 0-1-0 0-5-0 0-5-0 0-1-0 0-5-0 0-5-0 0-1-0 0-5-0 0-5-0 0-1-0 0-5-0 0-5-0 0-1-0 0-5-0 | WELCH,ALEI 2-3-0 12-9-1 6-5-1 2-6-0 5-9-0 9-3-1 16-8-1 14-5-0 5-8-2 9-9-1 10-6-1 15-5-0 0-1-0 9-10-1 19-7-1 10-6-0 13-7-1 10-6-0 13-7-1 11-9-1 4-2-0 11-9-1 4-4-0 6-5-0 6-5-0 6-9-1 | DECHEVA,PA 0-0-0 DNP 0-0-0 DNP 0-0-0 DNP 0-0-1 0-0-1 0-0-0 0-0-0 DNP 0-0-0 DNP 3-0-0 DNP 0-0-0 DNP 0-0-0 DNP 0-0-0 DNP 0-0-0 0-0 0 0 0 0 0 0 0 0 0 0 0 0 0 0 0 0 0 0 0 | IBIAM,ELEM 5-4-0 0-1-0 4-4-0 DNP 4-4-0 2-3-0 3-6-0 DNP 7-2-0 2-7-1 2-5-0 6-5-0 DNP 3-2-0 0-0-0 DNP DNP 2-2-0 0-1-0 0-1-0 0-1-0 0-1-0 0-10 0-10 0-10 0-10 | |
| at Illinois ALABAMA A&M at Clemson #11/12 PENN STATE COLL. OF CHARLESTON PRESBYTERIAN at Xavier at NC State FURMAN SOUTH CAROLINA STATE vs #18/16 North Carolin SAVANNAH STATE at Drexel ALABAMA #24/21 VANDERBILT at Florida at LSU #9/8 KENTUCKY at Auburn at #25/22 Vanderbilt OLE MISS MISSISSIPPI STATE at #8/8 Tennessee at Arkansas | 11/11/11 11/14/11 11/17/11 11/20/11 11/23/11 11/23/11 11/20/11 11/20/11 11/20/11 12/04/11 12/14/11 12/14/11 12/14/11 12/18/11 12/28/11 01/05/12 01/05/12 01/12/12 01/15/12 01/12/12 01/22/12 01/29/12 02/02/12 02/09/12 | $\begin{array}{c} 71-52\\ 60-53\\ 65-48\\ 50-55\\ 59-40\\ 52-24\\ 67-56\\ 53-55\\ 72-33\\ 66-21\\ 79-48\\ 65-39\\ 62-58\\ 68-42\\ 65-55\\ 49-44\\ 48-58\\ 58-66\\ 49-53\\ 65-60\\ 61-43\\ 69-43\\ 69-43\\ 69-43\\ 64-60\\ 47-68\\ \end{array}$ | W W W W W W W W W W W W W W W W U L L L W W W U L | BRUNER, ASH 14-6-2 15-8-2 6-4-0 9-18-2 13-9-1 10-11-2 8-2-1 6-8-3 5-3-2 4-3-0 4-4-2 2-4-4 9-2-0 7-5-1 5-4-1 5-4-1 5-4-1 5-1-0 7-4-1 8-6-0 4-4-1 8-3-0 5-4-2 5-5-2 5-5-2 5-5-0 | NEWTON,COU 2-1-0 6-1-0 0-5-0 0-3-0 0-3-0 0-3-0 0-1-0 0-1-0 0-2-0 0-3-0 0-2-0 0-3-0 0-1-0 0-5-0 0-1-0 0-0-0 0-0-0 DNP 0-1-0 0-2-0 DNP DNP DNP 0-1-0 | ROY,TINA 5-0-0 0-1-0 9-2-0 5-0-0 9-3-0 15-4-0 2-2-0 0-1-0 12-4-0 3-2-1 2-2-0 0-1-0 12-4-0 3-2-1 2-2-0 0-1-0 10-2-2 0-3-0 5-0-1 0-5-0 5-0-1 0-5-0 5-0-0 DNP 2-2-0 5-0-0 0-1-0 3-2-1 | WELCH,ALEI 2-3-0 12-9-1 6-5-1 2-6-0 5-9-0 9-3-1 16-8-1 14-5-0 5-8-2 9-9-1 10-6-1 15-5-0 0-1-0 9-10-1 19-7-1 10-6-0 13-7-1 10-6-0 13-7-1 11-7-0 4-2-0 11-9-1 4-4-0 6-9-1 7-5-1 | DECHEVA,PA 0-0-0 DNP 0-0-0 DNP 0-0-0 DNP 0-0-1 0-1-0 0-0-1 0-1-0 0-0-0 DNP 0-0-0 DNP 3-0-0 0-0-0 DNP 0-0-0 DNP DNP DNP DNP DNP DNP 0-0-0 DNP 0-0-0 DNP 0-0-0 DNP 0-0-0 DNP 0-0-0 DNP 0-0-0 DNP 0-0-0 0-0 0-0-0 0-0 0-0-0 0-0 0-0-0 0-0 0-0-0 000000 | IBIAM,ELEM 5-4-0 0-1-0 4-4-0 DNP 4-4-0 2-3-0 3-6-0 DNP 7-2-0 2-7-1 2-5-0 6-5-0 DNP 3-2-0 0-0-0 DNP 2-2-0 0-1-0 0-1-0 0-1-0 0-1-0 0-10 0-10 2-4-1 | |
| at Illinois ALABAMA A&M at Clemson #11/12 PENN STATE COLL. OF CHARLESTON PRESBYTERIAN at Xavier at NC State FURMAN SOUTH CAROLINA STATE vs #18/16 North Carolin SAVANNAH STATE at Drexel ALABAMA #24/21 VANDERBILT at Florida at LSU #9/8 KENTUCKY at Aubum at #25/22 Vanderbilt OLE MISS MISSISPIPI STATE at #8/8 Tennessee at Arkansas FLORIDA | 11/11/11 11/14/11 11/17/11 11/20/11 11/23/11 11/23/11 11/27/11 12/04/11 12/14/11 12/14/11 12/14/11 12/14/11 12/28/11 01/05/12 01/05/12 01/12/12 01/12/12 01/12/12 01/12/12 01/26/12 01/26/12 01/26/12 02/02/12 02/02/12 02/12/12 | 71-52 60-53 65-48 50-55 59-40 52-24 67-55 53-55 72-33 66-21 79-48 65-39 62-58 68-42 65-39 62-58 68-42 65-60 61-43 65-60 61-43 65-60 61-43 65-60 61-68 64-60 47-68 62-58 | W W W W W W W W W W W W W W W W W W W | BRUNER,ASH 14-6-2 15-8-2 6-4-0 9-18-2 13-9-1 10-11-2 8-2-1 6-8-3 4-3-0 4-4-2 2-4-4 9-2-0 7-5-1 5-4-1 5-4-1 5-4-1 8-6-0 4-4-1 8-3-0 5-4-2 5-5-2 5-5-0 4-4-0 | NEWTON,COU 2-1-0 6-10 0-5-0 0-3-0 0-3-0 0-3-0 0-1-0 0-1-0 0-2-0 0-1-0 0-2-0 0-3-0 0-2-0 0-3-0 0-1-0 0-5-0 0-1-0 0-0-0 0-0-0 DNP 0-1-0 0-2-0 DNP 0-1-0 0-2-0 DNP 0-1-0 0-2-0 DNP 0-1-0 0-2-0 DNP 0-1-0 0-2-0 0-1-0 0-0 0 | ROY,TINA 5-0-0 0-1-0 9-2-0 5-0-0 9-3-0 15-4-0 2-2-0 0-1-0 12-4-0 3-2-1 2-2-0 0-1-0 12-4-0 3-2-1 2-2-0 0-1-0 10-2-2 0-3-0 5-0-1 0-5-0 5-0-1 0-5-0 DNP 2-2-0 5-0-0 DNP 2-2-0 5-0-0 0-1-0 3-2-1 11-0-1 | WELCH,ALEI 2-3-0 12-9-1 6-5-1 2-6-0 5-9-0 9-3-1 16-8-1 14-5-0 5-8-2 9-9-1 10-6-1 15-5-0 0-1-0 9-10-1 19-7-1 10-6-0 13-7-1 11-7-0 4-2-0 11-9-1 4-4-0 6-5-0 6-9-1 7-5-1 2-7-1 | DECHEVA,PA | IBIAM,ELEM 5-4-0 0-1-0 4-4-0 DNP 4-4-0 2-3-0 3-6-0 DNP 7-2-0 2-7-1 2-5-0 6-5-0 DNP 3-2-0 0-0-0 DNP DNP DNP DNP DNP DNP DNP DNP 2-2-0 0-1-0 0-1-0 0-1-0 0-10 0-10 0-10 0-10 0-10 0-10 0-10 0-10 0-10 0-10 0-10 0-10 0-10 0-10 | |
| at Illinois ALABAMA A&M at Clemson #11/12 PENN STATE COLL. OF CHARLESTON PRESBYTERIAN at Xavier at NC State FURMAN SOUTH CAROLINA STATE vs #18/16 North Carolin SAVANNAH STATE at Drexel ALABAMA #24/21 VANDERBILT at Florida at LSU #9/8 KENTUCKY at Auburn at #25/22 Vanderbilt OLE MISS MISSISPIPI STATE at #8/8 Tennessee at Arkansas FLORIDA #18/15 GEORGIA | 11/11/11 11/14/11 11/17/11 11/20/11 11/23/11 11/23/11 11/27/11 11/30/11 12/04/11 12/14/11 12/14/11 12/21/11 12/21/11 12/21/11 01/05/12 01/05/12 01/05/12 01/15/12 01/15/12 01/29/12 01/29/12 02/12/12 02/12/12 02/12/12 02/12/12 02/12/12 | $\begin{array}{c} 71-52\\ 60-53\\ 65-48\\ 50-55\\ 59-40\\ 67-56\\ 53-55\\ 72-33\\ 66-21\\ 79-48\\ 65-39\\ 62-58\\ 68-42\\ 65-55\\ 49-44\\ 48-58\\ 58-63\\ 65-55\\ 49-44\\ 48-58\\ 58-60\\ 61-43\\ 69-43\\ 69-43\\ 69-43\\ 64-60\\ 47-68\\ 59-61\\ \end{array}$ | W W W W W W W W W W W W W W W W W W W | BRUNER,ASH 14-6-2 15-8-2 6-4-0 9-18-2 13-9-1 10-11-2 8-2-1 6-8-3 5-3-2 4-3-0 4-4-2 2-4-4 9-2-0 7-5-1 5-4-1 5-4-1 5-4-1 8-6-0 4-4-1 8-3-0 5-4-2 5-5-2 5-5-2 5-5-2 5-5-0 4-4-0 4-3-0 | NEWTON,COU 2-1-0 6-10 0-5-0 0-3-0 0-3-0 0-3-0 0-1-0 0-2-0 0-1-0 0-2-0 0-1-0 0-2-0 0-1-0 0-5-0 0-1-0 0-1-0 0-0-0 DNP 0-1-0 0-2-0 DNP DNP 0-1-0 0-1- | ROY,TINA 5-0-0 0-1-0 9-2-0 5-0-0 9-3-0 15-4-0 2-2-0 0-1-0 2-1-0 12-4-0 3-2-1 2-2-0 0-1-0 10-2-2 0-3-0 5-0-1 0-5-0 5-0-0 DNP 2-2-0 5-0-0 DNP 2-2-0 5-0-0 0-1-0 3-2-1 11-0-1 3-1-0 | WELCH,ALEI 2-3-0 12-9-1 6-5-1 2-6-0 5-9-0 9-3-1 16-8-1 14-5-0 5-8-2 9-9-1 10-6-1 15-5-0 0-1-0 9-10-1 19-7-1 10-6-0 13-7-1 10-6-0 13-7-1 11-7-0 4-2-0 11-9-1 4-4-0 6-5-0 6-9-1 7-5-1 2-7-1 5-5-1 | DECHEVA,PA | IBIAM,ELEM 5-4-0 0-1-0 4-4-0 DNP 4-4-0 2-3-0 3-6-0 DNP 7-2-0 2-7-1 2-5-0 6-5-0 DNP 3-2-0 0-0-0 DNP DNP DNP 0-0-0 DNP DNP 2-2-0 0-1-0 0-0-0 | |
| at Illinois ALABAMA A&M at Clemson #11/12 PENN STATE COLL. OF CHARLESTON PRESBYTERIAN at Xavier at NC State FURMAN SOUTH CAROLINA STATE vs #18/16 North Carolin SAVANNAH STATE at Drexel ALABAMA #24/21 VANDERBILT at Florida at LSU #9/8 KENTUCKY at Auburn at #25/22 Vanderbilt OLE MISS MISSISSIPPI STATE at #8/8 Tennessee at Arkansas FLORIDA #18/15 GEORGIA at Alabama | 11/11/11 11/14/11 11/17/11 11/20/11 11/23/11 11/27/11 11/20/11 11/27/11 11/20/11 12/04/11 12/14/11 12/14/11 12/28/11 01/05/12 01/05/12 01/05/12 01/05/12 01/05/12 01/05/12 01/15/12 01/15/12 01/29/12 01/29/12 02/02/12 02/02/12 02/16/12 02/19/12 | $\begin{array}{c} 71-52\\ 60-53\\ 65-48\\ 50-55\\ 59-40\\ 52-24\\ 67-56\\ 53-55\\ 72-33\\ 66-21\\ 79-48\\ 65-39\\ 62-58\\ 68-42\\ 65-55\\ 49-44\\ 48-58\\ 58-66\\ 49-53\\ 65-60\\ 61-43\\ 69-43\\ 65-60\\ 61-43\\ 69-43\\ 64-60\\ 47-68\\ 62-55\\ 59-61\\ 69-55\\ \end{array}$ | W W W W W W W W W W W W W W W W W W W | BRUNER,ASH 14-6-2 15-8-2 6-4-0 9-18-2 13-9-1 10-11-2 8-2-1 6-8-3 5-3-2 4-3-0 4-4-2 2-4-4 9-2-0 7-5-1 5-4-1 1-4-1 5-1-0 7-4-1 8-3-0 4-4-2 5-5-2 5-5-0 4-4-0 4-3-0 8-2-1 | NEWTON,COU 2-1-0 6-1-0 0-5-0 0-3-0 0-3-0 0-3-0 0-1-0 3-1-0 0-2-0 0-1-0 0-3-0 0-1-0 0-5-0 0-1-0 0-0-0 DNP 0-1-0 0-1-0 0-2-0 DNP DNP 0-1-0 0-1 | ROY,TINA 5-0-0 0-1-0 9-2-0 5-0-0 9-3-0 15-4-0 2-2-0 0-1-0 2-1-0 12-4-0 3-2-1 2-2-0 0-1-0 10-2-2 0-3-0 5-0-1 0-5-0 5-0-0 DNP 2-2-0 5-0-0 DNP 2-2-0 5-0-0 0-1-0 3-2-1 11-0-1 3-2-1 11-0-1 3-1-0 0-0-0 | WELCH,ALEI 2-3-0 12-9-1 6-5-1 2-6-0 5-9-0 9-3-1 16-8-1 14-5-0 5-8-2 9-9-1 10-6-1 15-5-0 0-1-0 9-10-1 19-7-1 10-6-0 13-7-1 10-6-0 13-7-1 11-7-0 4-2-0 11-9-1 4-4-0 6-5-0 6-9-1 7-5-1 2-7-1 5-5-1 9-5-1 | DECHEVA,PA 0-0-0 DNP 0-0-0 DNP 0-0-0 DNP DNP 0-0-1 0-0-0 0-0-0 0-0-0 DNP 3-0-0 0-0-0 DNP DNP DNP DNP DNP DNP DNP DNP DNP DNP | IBIAM,ELEM 5-4-0 0-1-0 4-4-0 DNP 4-4-0 2-3-0 3-6-0 DNP 7-2-0 2-7-1 2-5-0 6-5-0 DNP 3-2-0 0-0-0 DNP 2-2-0 0-1-0 0-0-0 5-4-0 | |
| at Illinois ALABAMA A&M at Clemson #11/12 PENN STATE COLL. OF CHARLESTON PRESBYTERIAN at Xavier at NC State FURMAN SOUTH CAROLINA STATE vs #18/16 North Carolin SAVANNAH STATE at Drexel ALABAMA #24/21 VANDERBILT at Florida at LSU #9/8 KENTUCKY at Auburn at #25/22 Vanderbilt OLE MISS MISSISPIPI STATE at #8/8 Tennessee at Arkansas FLORIDA #18/15 GEORGIA | 11/11/11 11/14/11 11/17/11 11/20/11 11/23/11 11/23/11 11/27/11 11/30/11 12/04/11 12/14/11 12/14/11 12/21/11 12/21/11 12/21/11 01/05/12 01/05/12 01/05/12 01/15/12 01/15/12 01/29/12 01/29/12 02/12/12 02/12/12 02/12/12 02/12/12 02/12/12 | $\begin{array}{c} 71-52\\ 60-53\\ 65-48\\ 50-55\\ 59-40\\ 67-56\\ 53-55\\ 72-33\\ 66-21\\ 79-48\\ 65-39\\ 62-58\\ 68-42\\ 65-55\\ 49-44\\ 48-58\\ 58-66\\ 49-55\\ 65-55\\ 49-44\\ 48-58\\ 58-66\\ 49-55\\ 61-43\\ 69-43\\ 64-60\\ 47-68\\ 62-58\\ 59-55\\ 50-53\\ \end{array}$ | W W W W W W W W W W W W W W W W W W W | BRUNER,ASH 14-6-2 15-8-2 6-4-0 9-18-2 13-9-1 10-11-2 8-2-1 6-8-3 5-3-2 4-3-0 4-4-2 2-4-4 9-2-0 7-5-1 5-4-1 5-4-1 5-4-1 8-6-0 4-4-1 8-3-0 5-4-2 5-5-2 5-5-2 5-5-2 5-5-0 4-4-0 4-3-0 | NEWTON,COU 2-1-0 6-1-0 0-5-0 0-3-0 0-3-0 0-3-0 0-1-0 0-1-0 0-2-0 0-1-0 0-1-0 0-1-0 0-1-0 0-1-0 0-1-0 0-1-0 0-1-0 0-1-0 0-1-0 0-1-0 0-1-0 0-1-0 0-1-0 0-2-0 DNP DNP 0-1-0 0-2-0 DNP 0-1-0 0-2-0 0-1-0 0-2-0 0-1-0 0-2-0 0-1-0 0-2-0 0-1-0 0-2-0 0-1-0 0-2-0 0-1-0 0-2-0 0-1 | ROY,TINA 5-0-0 0-1-0 9-2-0 5-0-0 9-3-0 15-4-0 2-2-0 0-1-0 2-1-0 12-4-0 3-2-1 2-2-0 0-1-0 10-2-2 0-3-0 5-0-1 0-5-0 5-0-1 0-5-0 5-0-0 DNP 2-2-0 5-0-0 DNP 2-2-0 5-0-0 0-1-0 3-2-1 11-0-1 3-2-1 11-0-1 3-2-1 0-1-0 0-0-0 0-1-0 0-0-0 | WELCH,ALEI 2-3-0 12-9-1 6-5-1 2-6-0 5-9-0 9-3-1 16-8-1 14-5-0 5-8-2 9-9-1 10-6-1 15-5-0 0-1-0 9-10-1 19-7-1 10-6-0 13-7-1 10-6-0 13-7-1 11-7-0 4-2-0 11-9-1 4-4-0 6-5-0 6-9-1 7-5-1 2-7-1 5-5-1 | DECHEVA,PA | IBIAM,ELEM 5-4-0 0-1-0 4-4-0 DNP 4-4-0 2-3-0 3-6-0 DNP 7-2-0 2-7-1 2-5-0 6-5-0 DNP 3-2-0 0-0-0 DNP DNP DNP 0-0-0 DNP DNP 2-2-0 0-1-0 0-0-0 | |
| at Illinois ALABAMA A&M at Clemson #11/12 PENN STATE COLL. OF CHARLESTON PRESBYTERIAN at Xavier at NC State FURMAN SOUTH CAROLINA STATE vs #18/16 North Carolin SAVANNAH STATE at Drexel ALABAMA #24/21 VANDERBILT at Florida at LSU #9/8 KENTUCKY at Auburn at #25/22 Vanderbilt OLE MISS MISSISSIPPI STATE at #8/8 Tennessee at Arkansas FLORIDA #18/15 GEORGIA at Alabama at #13/10 Kentucky ARKANSAS vs Alabama | 11/11/11 11/14/11 11/17/11 11/20/11 11/23/11 11/23/11 11/20/11 11/23/11 11/20/11 12/04/11 12/14/11 12/14/11 12/14/11 12/28/11 01/05/12 01/05/12 01/05/12 01/05/12 01/05/12 01/05/12 01/05/12 01/25/12 01/25/12 01/29/12 02/09/12 02/10/12 02/12/12 | $\begin{array}{c} 71-52\\ 60-53\\ 65-48\\ 50-55\\ 59-40\\ 52-24\\ 67-56\\ 53-55\\ 72-33\\ 66-21\\ 79-48\\ 65-39\\ 62-58\\ 66-258\\ 68-42\\ 65-55\\ 49-44\\ 48-58\\ 58-66\\ 49-53\\ 65-60\\ 61-43\\ 69-43\\ 69-43\\ 69-43\\ 69-43\\ 69-53\\ 59-61\\ 69-55\\ 50-53\\ 5$ | W W W U U W W W W W W W W W W W W W W W | BRUNER,ASH 14-6-2 15-8-2 6-4-0 9-18-2 13-9-1 10-11-2 8-2-1 6-8-3 5-3-2 4-3-0 4-4-2 2-4-4 9-2-0 7-5-1 5-4-1 1-4-1 5-1-0 7-4-1 8-6-0 4-4-1 8-6-0 4-4-1 8-3-0 5-5-2 5-5-2 5-5-2 5-5-2 5-5-0 4-4-0 4-3-0 8-2-1 13-11-1 13-11-1 13-11-1 13-11-1 | NEWTON,COU 2-1-0 6-1-0 0-5-0 0-3-0 0-3-0 0-1-0 0-1-0 0-1-0 0-2-0 0-3-0 0-1-0 0-2-0 0-1-0 0-5-0 0-1-0 0-1-0 0-0 0-0 DNP 0-1-0 0-1-0 0-1-0 DNP DNP DNP DNP DNP 0-1-0 0-2-0 0-1-0 0-2-0 | ROY,TINA 5-0-0 0-1-0 9-2-0 5-0-0 9-3-0 15-4-0 2-2-0 0-1-0 2-1-0 12-4-0 3-2-1 2-2-0 0-1-0 10-2-2 0-3-0 5-0-1 0-5-0 5-0-1 0-5-0 5-0-0 DNP 2-2-0 5-0-0 DNP 2-2-0 5-0-0 DNP 2-2-0 5-0-0 0-1-0 3-2-1 11-0-1 3-2-1 10-0-0 0-0-0 0-0-0 0-0-0 0-0-0 0-0-0 0-1-0 0-1-0 0-1-0 0-1-0 0-1-0 0-1-0 0-1-0 0-1-0 0-1-0 0-1-0 0-1-0 0-1-0 0-1-0 0-1-0 0-1-0 0-1-0 0-1-0 0-1-0 0-0 0 | WELCH,ALEI 2-3-0 12-9-1 6-5-1 2-6-0 5-9-0 9-3-1 16-8-1 14-5-0 5-8-2 9-9-1 10-6-1 15-5-0 0-1-0 9-10-1 19-7-1 10-6-0 13-7-1 10-6-0 13-7-1 11-9-1 4-2-0 11-9-1 4-2-0 11-9-1 4-2-0 6-5-0 6-9-1 7-5-1 9-5-1 DNP DNP DNP 0-5-0 | DECHEVA,PA 0-0-0 DNP 0-0-0 DNP 0-0-0 DNP 0-0-1 0-1-0 0-0-0 DNP 0-0-1 0-0-0 DNP 0-0-0 DNP 0-0-0 DNP 0NP DNP DNP DNP DNP DNP 0-0-0 0-0 0-0 0-0 0-0 0-0 0-0 | IBIAM,ELEM 5-4-0 0-1-0 4-4-0 DNP 4-4-0 2-3-0 3-6-0 DNP 7-2-0 2-7-1 2-5-0 6-5-0 DNP 3-2-0 0-0-0 DNP 2-2-0 0-1-0 6-6-0 DNP 2-4-1 DNP 2-4-1 DNP 0-0-0 5-4-0 0-1-0 | |
| at Illinois ALABAMA A&M at Clemson #11/12 PENN STATE COLL. OF CHARLESTON PRESBYTERIAN at Xavier at NC State FURMAN SOUTH CAROLINA STATE vs #18/16 North Carolin SAVANNAH STATE at Drexel ALABAMA #24/21 VANDERBILT at Florida at LSU #9/8 KENTUCKY at Auburn at #25/22 Vanderbilt OLE MISS MISSISSIPPI STATE at #8/8 Tennessee at Arkansas FLORIDA #18/15 GEORGIA at Alabama at #13/10 Kentucky ARKANSAS vs Alabama vs #16/15 Georgia | 11/11/11 11/14/11 11/17/11 11/20/11 11/23/11 11/23/11 11/20/11 11/23/11 11/20/11 12/04/11 12/14/11 12/14/11 12/14/11 12/21/11 12/21/11 12/21/11 12/21/11 01/05/12 01/05/12 01/12/12 01/25/12 01/29/12 02/02/12 02/09/12 02/26/12 03/01/12 03/02/12 | $\begin{array}{c} 71-52\\ 60-53\\ 65-48\\ 50-55\\ 59-40\\ 52-24\\ 67-56\\ 53-55\\ 72-33\\ 66-21\\ 79-48\\ 65-39\\ 62-58\\ 66-25\\ 49-44\\ 48-58\\ 58-66\\ 49-53\\ 65-55\\ 49-44\\ 48-58\\ 58-66\\ 61-43\\ 69-43\\ 69-43\\ 69-43\\ 69-55\\ 50-58\\ 59-61\\ 69-55\\ 50-53\\ 53-47\\ 57-38\\ 59-55\\ \end{array}$ | W W W W W W W W W W W W W W U L L L W W W W | BRUNER, ASH 14-6-2 15-8-2 6-4-0 9-18-2 13-9-1 10-11-2 8-2-1 6-8-3 5-3-2 4-3-0 4-4-2 2-4-4 9-2-0 7-5-1 5-4-1 1-4-1 5-1-0 7-4-1 8-6-0 4-4-1 8-3-0 5-4-2 5-5-2 5-5-0 4-4-0 4-3-0 8-2-1 13-11-1 15-8-0 3-4-2 12-3-1 | NEWTON,COU 2-1-0 6-1-0 0-5-0 0-3-0 0-3-0 0-3-0 0-1-0 0-1-0 0-2-0 0-3-0 0-1-0 0-2-0 0-3-0 0-1-0 0-5-0 0-1-0 0-1-0 0-0-0 DNP 0-1-0 0-1-0 0-2-0 DNP 0-1-0 0-1-0 0-2-0 DNP 0-1-0 0-2-0 0-1-0 0-2-0 0-1-0 0-2-0 0-1-0 0-2-0 0-1-0 0-2-0 0-1-0 0-2-0 0-2-0 0-2-0 0-1-0 0-2-0 0-2-0 0-1-0 0-2-0 0-2-0 0-1-0 0-1-0 0-2-0 0-2-0 0-1-0 0-2-0 0-2-0 0-1-0 0-2-0 0-2-0 0-1-0 0-1-0 0-1-0 0-2-0 0-1-0 0-1-0 0-1-0 0-2-0 0-1-0 0-1-0 0-1-0 0-1-0 0-1-0 0-2-0 0-1-0 0-1-0 0-1-0 0-1-0 0-2-0 0-1-0 0-1-0 0-1-0 0-1-0 0-2-0 0-1-0 0-1-0 0-1-0 0-1-0 0-2-0 0-1-0 0-1-0 0-1-0 0-2-0 0-1-0 0-1-0 0-1-0 0-2-0 0-2-0 0-1-0 0-1-0 0-1-0 0-1-0 0-2-0 0-2-0 0-1-0 0-1-0 0-1-0 0-1-0 0-1-0 0-2-0 0-2-0 0-1-0 0-1-0 0-2 | ROY,TINA 5-0-0 0-1-0 9-2-0 5-0-0 9-3-0 15-4-0 2-2-0 0-1-0 12-4-0 3-2-1 2-2-0 0-1-0 12-4-0 3-2-1 2-2-0 0-1-0 10-2-2 0-3-0 5-0-1 0-5-0 5-0-1 0-5-0 5-0-0 DNP 2-2-0 5-0-0 DNP 2-2-0 5-0-0 0-1-0 3-2-1 11-0-1 3-1-0 0-0-0 0-1-0 0-1-0 0-5-0 0-5-0 0-1-0 0-5-0 0-1-0 0-5-0 0-1-0 0-1-0 0-5-0 0-1-0 0-1-0 0-5-0 0-1-0 0-1-0 0-1-0 0-1-0 0-5-0 0-1-0 0-0 0-0 0- | WELCH,ALEI 2-3-0 12-9-1 6-5-1 2-6-0 5-9-0 9-3-1 16-8-1 14-5-0 5-8-2 9-9-1 10-6-1 15-5-0 0-1-0 9-10-1 19-7-1 10-6-0 13-7-1 10-6-0 13-7-1 10-6-0 13-7-1 10-6-0 13-7-1 10-5-0 6-9-1 7-5-1 2-7-1 5-5-1 9-5-1 DNP DNP 0-5-0 9-4-0 | DECHEVA,PA 0-0-0 DNP 0-0-0 DNP 0-0-0 DNP 0-0-1 0-1-0 0-0-0 DNP 0-0-1 0-0-0 DNP 0-0-0 DNP 0-0-0 DNP DNP DNP DNP DNP DNP DNP DNP | IBIAM,ELEM 5-4-0 0-1-0 4-4-0 DNP 4-4-0 2-3.0 3-6-0 DNP 7-2-0 2-7-1 2-5-0 6-5-0 DNP 3-2-0 0-0-0 DNP 2-2-0 0-1-0 0-1-0 0-1-0 0-1-0 0-1-0 0-10 | |
| at Illinois ALABAMA A&M at Clemson #11/12 PENN STATE COLL. OF CHARLESTON PRESBYTERIAN at Xavier at NC State FURMAN SOUTH CAROLINA STATE vs #18/16 North Carolin SAVANNAH STATE at Drexel ALABAMA #24/21 VANDERBILT at Florida at LSU #9/8 KENTUCKY at Aubum at #25/22 Vanderbilt OLE MISS MISSISSIPPI STATE at #8/8 Tennessee at Arkansas FLORIDA #18/15 GEORGIA at Alabama at #13/10 Kentucky ARKANSAS vs Alabama vs #16/15 Georgia vs #13/10 Tennessee | 11/11/11 11/14/11 11/17/11 11/20/11 11/23/11 11/27/11 11/30/11 12/04/11 12/14/11 12/14/11 12/14/11 12/21/11 12/21/11 12/21/11 12/21/12 01/05/12 01/05/12 01/05/12 01/05/12 01/05/12 01/12/12 01/29/12 02/12/12 02/12/12 02/12/12 02/12/12 02/12/12 03/03/12 03/03/12 | $\begin{array}{c} 71-52\\ 60-53\\ 65-48\\ 50-55\\ 59-40\\ 67-56\\ 53-55\\ 72-33\\ 66-21\\ 79-48\\ 65-35\\ 62-58\\ 68-42\\ 65-55\\ 49-44\\ 48-58\\ 58-63\\ 65-55\\ 49-44\\ 48-58\\ 58-63\\ 65-60\\ 61-43\\ 69-43\\ 65-60\\ 61-43\\ 69-43\\ 65-60\\ 61-43\\ 69-43\\ 65-60\\ 61-43\\ 65-55\\ 50-53\\ 53-47\\ 57-38\\ 59-51\\ 59-55\\ 58-74\\ \end{array}$ | W W W W W W W W W W W W W W W U L L W W W U L W W U L W W U L W W W U L W W W W | BRUNER, ASH 14-6-2 15-8-2 6-4-0 9-18-2 13-9-1 10-11-2 8-2-1 6-8-3 5-3-2 4-3-0 4-4-2 2-4-4 9-2-0 7-5-1 5-4-1 1-4-1 5-4-1 8-3-0 5-4-2 5-5-2 5-5-2 5-5-0 4-4-0 4-3-0 8-2-1 13-11-1 15-8-0 3-4-2 13-11-1 15-8-0 3-4-2 13-11-1 15-8-0 3-4-2 13-11-1 15-8-0 3-4-2 13-11-1 15-8-0 3-4-2 13-11-1 15-8-0 3-4-2 13-11-1 15-8-0 3-4-2 13-11-1 15-8-0 3-4-2 13-11-1 15-8-0 3-4-2 13-11-1 15-8-0 3-4-2 13-11-1 15-8-0 3-4-2 13-11-1 15-8-0 3-4-2 13-11-1 15-8-0 3-4-2 13-11-1 15-8-0 3-4-2 13-11-1 15-8-0 3-4-2 13-11-1 15-8-0 3-4-2 13-11-1 15-8-0 3-4-2 13-11-1 15-8-0 13-11-1 15-8-0 13-11-1 15-8-0 13-11-1 15-8-0 13-11-1 15-8-0 13-11-1 15-8-0 13-11-1 15-8-0 13-11-1 15-8-0 13-11-1 15-8-0 13-11-1 15-8-0 13-11-1 15-8-0 13-11-1 15-8-0 13-11-1 15-8-0 13-11-1 15-8-0 13-11-1 15-8-0 13-11-1 15-8-0 13-12-1 15-8-0 13-11-1 15-8-0 13-12-1 15-8-0 13-11-1 15-8-0 13-12-1 15-8-0 13-11-1 15-8-0 13-11-1 15-8-0 13-12-3-1 14-0 14-1 15-8-0 13-12-3-1 15-8-0 13-12-3-1 15-8-0 13-12-3-1 15-8-0 13-12-3-1 15-8-0 15 | NEWTON,COU 2-1-0 6-10 0-5-0 0-3-0 0-3-0 0-3-0 0-1-0 0-1-0 0-2-0 0-1-0 0-2-0 0-3-0 0-1-0 0-5-0 0-1-0 0-1-0 0-0-0 DNP 0-1-0 0-1-0 0-2-0 DNP 0-1-0 0-2-0 DNP 0-1-0 0-2-0 DNP 0-1-0 0-2-0 0-1-0 0-2-0 0-1-0 0-2-0 0-1-0 0-2-0 0-1-0 0-2-0 0-1-0 0-2-0 0-1-0 0-2-0 0-1-0 0-2-0 0-1-0 0-2-0 0-1-0 0-2-0 0-1-0 0-2-0 0-1-0 0-2-0 0-1-0 0-2-0 0-1-0 0-2-0 0-1-0 0-2-0 0-1-0 0-2-0 0-1-0 0-1-0 0-2-0 0-1-0 0-2-0 0-1-0 0-2-0 0-1-0 0-2-0 0-1-0 0-2-0 0-1-0 0-2-0 0-1-0 0-2-0 0-1-0 0-2-0 0-1-0 0-2-0 0-1-0 0-2-0 0-2-1 0-2-0 0-2-1 0-2-0 0-2-1 0-2-0 | ROY,TINA 5-0-0 0-1-0 9-2-0 5-0-0 9-3-0 15-4-0 2-2-0 0-1-0 2-2-10 12-4-0 3-2-1 2-2-0 0-1-0 12-4-0 3-2-1 2-2-0 0-1-0 10-2-2 0-3-0 5-0-1 0-5-0 5-0-0 DNP 2-2-0 5-0-0 DNP 2-2-0 5-0-0 DNP 2-2-0 5-0-0 DNP 2-2-0 5-0-0 0-1-0 3-2-1 11-0-1 3-1-0 0-0-0 0-0-0 0-0-0 0-0-0 7-3-2 9-4-0 10-1-0 | WELCH,ALEI 2-3-0 12-9-1 6-5-1 2-6-0 5-9-0 9-3-1 16-8-1 14-5-0 5-8-2 9-9-1 10-6-1 15-5-0 0-1-0 9-10-1 19-7-1 10-6-0 13-7-1 10-6-0 13-7-1 10-6-0 13-7-1 10-6-0 13-7-1 10-6-0 6-9-1 7-5-1 2-7-1 5-5-1 9-5-1 DNP DNP DNP 0-5-0 9-4-0 2-5-1 | DECHEVA,PA 0-0-0 DNP 0-0-0 DNP 0-0-0 DNP 0-0-1 0-1-0 0-0-1 0-1-0 0-0-0 DNP 0-0-0 DNP 0-0-0 DNP 0-0-0 DNP DNP 0-0-0 DNP 0-0-0 0-0-0 DNP DNP DNP DNP DNP DNP DNP DNP | IBIAM,ELEM 5-4-0 0-1-0 4-4-0 DNP 4-4-0 2-3.0 3-6-0 DNP 7-2-0 2-7-1 2-5-0 6-5-0 DNP 3-2-0 0-0-0 DNP 2-20 0-1-0 0-1-0 0-1-0 0-1-0 0-1-0 0-10 0-1-0 | |
| at Illinois ALABAMA A&M at Clemson #11/12 PENN STATE COLL. OF CHARLESTON PRESBYTERIAN at Xavier at NC State FURMAN SOUTH CAROLINA STATE vs #18/16 North Carolin SAVANNAH STATE at Drexel ALABAMA #24/21 VANDERBILT at Florida at LSU #9/8 KENTUCKY at Auburn at #25/22 Vanderbilt OLE MISS MISSISSIPPI STATE at #8/8 Tennessee at Arkansas FLORIDA #18/15 GEORGIA at Alabama at #13/10 Kentucky ARKANSAS vs Alabama vs #16/15 Georgia | 11/11/11 11/14/11 11/17/11 11/20/11 11/23/11 11/23/11 11/20/11 11/23/11 11/20/11 12/04/11 12/14/11 12/14/11 12/14/11 12/21/11 12/21/11 12/21/11 12/21/11 01/05/12 01/05/12 01/12/12 01/25/12 01/29/12 02/02/12 02/09/12 02/26/12 03/01/12 03/02/12 | $\begin{array}{c} 71-52\\ 60-53\\ 65-48\\ 50-55\\ 59-40\\ 52-24\\ 67-56\\ 53-55\\ 72-33\\ 66-21\\ 79-48\\ 65-39\\ 62-58\\ 66-25\\ 49-44\\ 48-58\\ 58-66\\ 49-53\\ 65-55\\ 49-44\\ 48-58\\ 58-66\\ 61-43\\ 69-43\\ 69-43\\ 69-43\\ 69-55\\ 50-58\\ 59-61\\ 69-55\\ 50-53\\ 53-47\\ 57-38\\ 59-55\\ \end{array}$ | W W W W W W W W W W W W W W U L L L W W W W | BRUNER, ASH 14-6-2 15-8-2 6-4-0 9-18-2 13-9-1 10-11-2 8-2-1 6-8-3 5-3-2 4-3-0 4-4-2 2-4-4 9-2-0 7-5-1 5-4-1 1-4-1 5-1-0 7-4-1 8-6-0 4-4-1 8-3-0 5-4-2 5-5-2 5-5-0 4-4-0 4-3-0 8-2-1 13-11-1 15-8-0 3-4-2 12-3-1 | NEWTON,COU 2-1-0 6-1-0 0-5-0 0-3-0 0-3-0 0-3-0 0-1-0 0-1-0 0-2-0 0-3-0 0-1-0 0-2-0 0-3-0 0-1-0 0-5-0 0-1-0 0-1-0 0-0-0 DNP 0-1-0 0-1-0 0-2-0 DNP 0-1-0 0-1-0 0-2-0 DNP 0-1-0 0-2-0 0-1-0 0-2-0 0-1-0 0-2-0 0-1-0 0-2-0 0-1-0 0-2-0 0-1-0 0-2-0 0-2-0 0-2-0 0-1-0 0-2-0 0-2-0 0-1-0 0-2-0 0-2-0 0-1-0 0-1-0 0-2-0 0-2-0 0-1-0 0-2-0 0-2-0 0-1-0 0-2-0 0-2-0 0-1-0 0-1-0 0-1-0 0-2-0 0-1-0 0-1-0 0-1-0 0-2-0 0-1-0 0-1-0 0-1-0 0-1-0 0-1-0 0-2-0 0-1-0 0-1-0 0-1-0 0-1-0 0-2-0 0-1-0 0-1-0 0-1-0 0-1-0 0-2-0 0-1-0 0-1-0 0-1-0 0-1-0 0-2-0 0-1-0 0-1-0 0-1-0 0-2-0 0-1-0 0-1-0 0-1-0 0-2-0 0-2-0 0-1-0 0-1-0 0-1-0 0-1-0 0-2-0 0-2-0 0-1-0 0-1-0 0-1-0 0-1-0 0-1-0 0-2-0 0-2-0 0-1-0 0-1-0 0-2 | ROY,TINA 5-0-0 0-1-0 9-2-0 5-0-0 9-3-0 15-4-0 2-2-0 0-1-0 12-4-0 3-2-1 2-2-0 0-1-0 12-4-0 3-2-1 2-2-0 0-1-0 10-2-2 0-3-0 5-0-1 0-5-0 5-0-1 0-5-0 5-0-0 DNP 2-2-0 5-0-0 DNP 2-2-0 5-0-0 0-1-0 3-2-1 11-0-1 3-1-0 0-0-0 0-1-0 0-1-0 0-5-0 0-5-0 0-1-0 0-5-0 0-1-0 0-5-0 0-1-0 0-1-0 0-5-0 0-1-0 0-1-0 0-5-0 0-1-0 0-1-0 0-1-0 0-1-0 0-5-0 0-1-0 0-0 0-0 0- | WELCH,ALEI 2-3-0 12-9-1 6-5-1 2-6-0 5-9-0 9-3-1 16-8-1 14-5-0 5-8-2 9-9-1 10-6-1 15-5-0 0-1-0 9-10-1 19-7-1 10-6-0 13-7-1 10-6-0 13-7-1 10-6-0 13-7-1 10-6-0 13-7-1 10-5-0 6-9-1 7-5-1 2-7-1 5-5-1 9-5-1 DNP DNP 0-5-0 9-4-0 | DECHEVA,PA 0-0-0 DNP 0-0-0 DNP 0-0-0 DNP 0-0-1 0-1-0 0-0-0 DNP 0-0-1 0-0-0 DNP 0-0-0 DNP 0-0-0 DNP DNP DNP DNP DNP DNP DNP DNP | IBIAM,ELEM 5-4-0 0-1-0 4-4-0 DNP 4-4-0 2-3.0 3-6-0 DNP 7-2-0 2-7-1 2-5-0 6-5-0 DNP 3-2-0 0-0-0 DNP 2-2-0 0-1-0 0-1-0 0-1-0 0-1-0 0-1-0 0-10 | |



2011-12 South Carolina Basketball South Carolina Combined Team Statistics (as of Mar 20, 2012)



2011-12 South Carolina Basketball South Carolina Combined Team Statistics (as of Mar 07, 2012)



| | South Carolina Comb NC | ined Team Statistic AA Tournam | | 2) | | | Sou | | ined Team Stat EC Tournar | istics (as of Mar 07 nent | , 2012) | N |
|--|---|---|--|---|--|--|--|---|--|--|---|---|
| RECORD: ALL GAMES CONFERENCE NON-CONFERENCE | OVERALL 2-0 0-0 2-0 | HOME 0-0 0-0 0-0 | AWAY 1-0 0-0 1-0 | NEUTRAL 1-0 0-0 1-0 | | RECORD: ALL GAMES CONFERENCE NON-CONFER | | OVERALL 2-1 0-0 2-1 | HOME 0-0 0-0 0-0 | AWAY 0-0 0-0 0-0 | NEUTRA 2-1 0-0 2-1 | |
| 05 GRANT, Markeshia 2-2 45.5 03 WALKER, Resaia 2-2 63.3 21 BRUNER, Ashley 2-0 42.2 11 SUTTON, LaYkeisha 2-2 64.3 12 STEPHENS, Charence 2-2 38.4 12 STEPHENS, Charence 2-0 34.4 23 ROY, Trans 2-0 24.8 31 BUAN, Ebony 2-0 20 00 SELLERS, Imari 1-0 6 31 BUAN, Ebony 2-0 16 32 ROY, Trans 2-0 17 30 DECHEVA, Pamela 1-0 4 Total Total -0 17 30 DECHEVA, Pamela 1-0 4 Total Total -0 17 | 115 8.15 .5.33 2.4 12.0 9-16 .563 0.0 12.0 9.20 .460 0.3 19.0 6.10 .600 0.0 19.0 6.10 .600 0.0 10.0 1.4 .571 0.0 10.0 3.13 .211 .3.11 0.0 0.0 0.0 0.0 8.0 2.4 .500 0.0 11.5 1.4 .250 1.4 5.5 1.2 .500 0.0 14.0 0.0 .000 .00 | 3fg% ft-fta ft' 417 44 100 500 5.7 7.1 000 2.6 33 000 1.2 50 000 1.2 50 000 1.2 50 000 1.4 50 000 3.4 75 000 2.2 100 000 2.2 100 000 0.0 0.0 000 0.0 0.0 341 21.34 61 | | $\begin{array}{cccccccccccccccccccccccccccccccccccc$ | to bik at pts avg 5 0 4 33 165 7 0 3 23 115 1 3 20 100 7 7 1 5 18 9.0 2 1 15 16 5 1 0 0 9 4.5 1 0 0 4.4 4.0 1 5 0.6 30 0 1 5 0.0 0 0.0 1 5 0.0 0 0.0 1 5 0.0 0.0 0.0 1 5 0.0 0.0 0.0 1 5 0.0 0.0 0.0 1 0 0 0 0.0 1 0 0 0 0.0 1 0 0 0 0.0 1 0 </td <td># Player op-gs 11 SUTTON, La'Keisha 3-3 05 GRANT, Markeshia 3-3 28 ROY, Tima 3-0 03 BIAM, Elemin 3-3 31 IBLAM, Elemin 2-0 31 IBLAM, Elemin 2-0 02 SELLERS, Inami 2-0 03 VELCH, Aleightsa 3-0 04 DECHEVA, Pamela 1-0 04 DECHEVA, Pamela 1-0 04 DECHEVA, Pamela 3-0 05 DELERS, Inami 3-0 04 DECHEVA, Pamela 3-0 05 DELEVA, Pamela 3-0 05 DECHEVA, Pamela 3-0 05 NEWTON, Courtney 3-0 16 MEVAN 3-0 17 Total 3-0</td> <td>92 30.7 10 84 28.0 9 56 18.7 10 76 25.3 7 24 12.0 4 63 21.0 5 9 4.5 3 58 19.3 5 56 18.7 5 4 4.0 2 24 8.0 2 20 6.7 3 34 11.3 0 600 61</td> <td>3-3 1.000 1-1 -10 .500 0-0 -10 .500 0-1 1-2 .500 0-1 1-8 .125 0-3 1-2 .500 0-0 0-0 .000 0-0 1-75 .349 13-54</td> <td>3fg% ft-fta .091 12-13 .286 6-6 .294 1-2 .286 6-8 .000 6-13 .1000 1-2 .000 1-1 .000 1-1 .000 -0 .000 2-4 .000 -0 .000 -0</td> <td>ff% off def to 9/23 2 7 6 9/23 2 7 6 5/00 4 4 7 5/00 4 4 6 6/00 3 3 6 6/00 3 3 6 5/00 0 0 0 5/00 5 6 1 1000 8 6 1 5/00 0 0 0 0 5/00 2 3 8 6 5/00 2 3 8 6 5/00 0 0 0 0 0 5/00 2 3 8 6 1 6/00 0 0 2 3 8 0/00 1 4 9 4 6/96 45 6 10 10</td> <td>3.0 1 0 2.3.0 1 0 2.3.1 6 0 3.2.7 2 0 3.3.1 5 0 3.3.0 5 0 3.7 6 0 3.7 3 0 4.4.7 1 0 0.0.1 1 0 0.7 2 0 5 1.7 3 6 1.7 3 6 1.7 3 6 5.7 4.0</td> <td>a to bik still pts avg 5 6 0 1 33 11.0 3 4 0 2 28 9.3 5 7 0 2 28 9.3 5 7 2 3 22 7.3 0 0 1 1 15 5.3 1 1 1 1 5.5 3 1 1 4 16 5.3 0 0 1 3 1 11 3.7 0 0 0 1 4 16 3.7 0 0 0 2 2.0 1 4.1 3.7 0 0 0 2 2.0 2 2.1 4.1 1.3 1 1 3 0 0 0 2 0.0 0 0 0 0 0 0 0 0</td> | # Player op-gs 11 SUTTON, La'Keisha 3-3 05 GRANT, Markeshia 3-3 28 ROY, Tima 3-0 03 BIAM, Elemin 3-3 31 IBLAM, Elemin 2-0 31 IBLAM, Elemin 2-0 02 SELLERS, Inami 2-0 03 VELCH, Aleightsa 3-0 04 DECHEVA, Pamela 1-0 04 DECHEVA, Pamela 1-0 04 DECHEVA, Pamela 3-0 05 DELERS, Inami 3-0 04 DECHEVA, Pamela 3-0 05 DELEVA, Pamela 3-0 05 DECHEVA, Pamela 3-0 05 NEWTON, Courtney 3-0 16 MEVAN 3-0 17 Total 3-0 | 92 30.7 10 84 28.0 9 56 18.7 10 76 25.3 7 24 12.0 4 63 21.0 5 9 4.5 3 58 19.3 5 56 18.7 5 4 4.0 2 24 8.0 2 20 6.7 3 34 11.3 0 600 61 | 3-3 1.000 1-1 -10 .500 0-0 -10 .500 0-1 1-2 .500 0-1 1-8 .125 0-3 1-2 .500 0-0 0-0 .000 0-0 1-75 .349 13-54 | 3fg% ft-fta .091 12-13 .286 6-6 .294 1-2 .286 6-8 .000 6-13 .1000 1-2 .000 1-1 .000 1-1 .000 -0 .000 2-4 .000 -0 .000 -0 | ff% off def to 9/23 2 7 6 9/23 2 7 6 5/00 4 4 7 5/00 4 4 6 6/00 3 3 6 6/00 3 3 6 5/00 0 0 0 5/00 5 6 1 1000 8 6 1 5/00 0 0 0 0 5/00 2 3 8 6 5/00 2 3 8 6 5/00 0 0 0 0 0 5/00 2 3 8 6 1 6/00 0 0 2 3 8 0/00 1 4 9 4 6/96 45 6 10 10 | 3.0 1 0 2.3.0 1 0 2.3.1 6 0 3.2.7 2 0 3.3.1 5 0 3.3.0 5 0 3.7 6 0 3.7 3 0 4.4.7 1 0 0.0.1 1 0 0.7 2 0 5 1.7 3 6 1.7 3 6 1.7 3 6 5.7 4.0 | a to bik still pts avg 5 6 0 1 33 11.0 3 4 0 2 28 9.3 5 7 0 2 28 9.3 5 7 2 3 22 7.3 0 0 1 1 15 5.3 1 1 1 1 5.5 3 1 1 4 16 5.3 0 0 1 3 1 11 3.7 0 0 0 1 4 16 3.7 0 0 0 2 2.0 1 4.1 3.7 0 0 0 2 2.0 2 2.1 4.1 1.3 1 1 3 0 0 0 2 0.0 0 0 0 0 0 0 0 0 |
| | 38-116 .328 4-13 C OPP 52 109 | Date | Opponent | | 37 8 12 109 54.5 Score Att. 80-48 0 | Opponents 3 TEAM STATISTICS SCORING | 600 63 <u>SC</u> 174 | -159 .396 8-31 <u>OPP</u> 167 | .258 33-48 | .688 41 75 116 Opponent vs Alabama | 38.7 46 - | 14 43 6 10 167 55.7 <u>Score Att.</u> w 57-38 3919 |
| Points per game 77 Scoring margin +21 FIELD GOALS-ATT 60-1 Field golp ct 5 3 POINT FG-ATT 11-1 3-point FG pot 3 3-point FG pot 3 FRE TIRKOWS-ATT 21-1 Free tirkows pot 6 F-Throws made per game 10 Rebounds per game 13 Assistis per game 14 Assistis per game 14 TURNOVERS 1 TURNOVERS 1 TURNOVERS 1 Steals per game 16 Assistis per game 16 CKALS 5 Steals per game 11 BLOCKS 11 BLOCKS per game 11 BLOCKS per game 0 Neutral site-Avg/Game 0 Neutral site-Avg/Game 14 Storth Genina 7.2 7.0 | $\begin{array}{cccccccccccccccccccccccccccccccccccc$ | 03/19/12 < = Carolinas Chi * = SEC Game ^ = SEC Tournan | vs Eastern Michigan at #13/15 Purdu lange (Myrtle Beach, S nemt (Wast Valle, Tenn.) ment (West Lafayette, In | | 0044 72-61 2646 | Points per game Scoring margin FIELD GOALS-ATT Field goal pct 3 POINT FG-ATT 3-point FG pct 3-prif FG made per game FREE TI-ROWS-ATT Free throw pct F-Throws made per game Rebounds per game Rebounds per game Rebounds per game TURNOVERS TURNOVERS TURNOVERS TURNOVERS TURNOVERS Stable per game BLOCKS Blocks per game ATELDANCE BLOCKS Blocks per game ATELDANCE | 58.0 -2.3 -2.3 561.175 .349 13.54 .241 4.3 .39.956 696 .105 35.0 .30 105 .35,7 22 .37,7 22 .39,956 9.3 .4,7 8 .28 14.7 .8 2.7 .0 0.0 .0 0.0 .4 .7 .8 2.7 .9,3 +5.0 .0 0.0 .0 0.0 .4 .7 .7 .74 | 55.7 63.159 396 8.31 258 2.7 7.3 3.48 6.0 110 116 3.8.7 - 14 4.7 4.7 4.7 4.7 4.7 4.7 4.7 4.7 4.7 4. | * 03/02/12 03/03/12 | vs #16/15 Georgia vs #13/10 Tennes | | w 59.85 5743 L 58-74 11029 |
| - | 2011 12 5 | with Courting | Deskethell | | | - | | 2011 12 0 | | De skratkel | | |
| | 2011-12 Sc South Carolina Combi | outh Carolina ined Team Statistic Last 5 | | 2) | | | Sou | th Carolina Comb | | na Basketbal istics (as of Mar 20 nents | | |
| RECORD: ALL GAMES CONFERENCE NON-CONFERENCE | South Carolina Combi OVERALL 4-1 0-0 | ined Team Statistic | | 2) <u>NEUTRAL</u> <u>3-1</u> 0-0 <u>3-1</u> | | RECORD: ALL GAMES CONFERENCE NON-CONFER | E | th Carolina Comb | ined Team Stat | istics (as of Mar 20 | | |
| ALL GAMES CONFERENCE NON-CONFERENCE NON-CONFERENCE SOR 05 GRANT, Markeshia 5-5 129 15 SUTTON, LaYkeishia 5-5 150 03 WALKER, lessia 5-5 139 21 BRUNER, Ashley 5-0 105 23 ROY, Tran 5-0 84 12 STEPHENS, Charence 5-5 96 24 WELCH, Aleightas 5-0 90 3 IBAM, Elem 4-0 40 00 SELLERS, Imani 3-0 15 16 WILSON, Ebory 5-0 41 30 DECHEVA, Pamelia 2-0 8 21 NEVTON, Courtinge 5-5 7 | South Carolina Combina 4-1 0-2 3-Poin 4-1 1 9-fag 10 12 15-60 3-30 12 15-61 3-30 1-41 12 15-63 3-34 4-11 110 14-31 452 0-0 10 16-33 3-39 1-14 10 14-31 452 0-0 0 1-12 550 0-00 0 1-12 550 0-00 0 9-17 29-00 0-0 0.0 6-12 500 0-0 0.0 6-12 500 1-11 8.0 9-17 52 0.00 1-11 8.0 4-66 6-67 0.0 2-2 8.2 1.00 0-14 200 0-14 | ined Team Statistic Last 5 HOME 0-0 0-0 0-0 nt F-Throw | State of Mar 20, 201: I -0 0-0 1-0 0-0 1 2 off def tot arrow arrow arrow 1-0 -0 -0 -0 0-0 1-0 -0 -0 -0 0 off def tot arrow arrow arrow arrow 7 18 2 6 1 2 1 0 4 7 18 2 4 6 1 2 5 12 14 2 5 12 14 2 5 12 14 14 2 5 12 14 2 4 16 12 25 12 14 14 16 12 25 12 14 16 12 25 12 14 16 10 25 14 14 16 10 25 14 14 16 10 22 16 16 1 | NEUTRAL 3-1 3-1 0-0 3-1 3-1 IO 0 5 IO 0 2 IO 1 1 | to bik at/ pts avg 9 0 6 61 122 13 1 6 51 102 14 2 6 51 102 2 4 7 36 7.0 3 5 2 24 4.8 3 0 1 3 2.4 1 1 0 12 4.0 1 1 0 12 4.0 3 1 1 1 2.4 0 1 2 2.4 1.2 0 1 2 2.4 1.8 3 0 1 2 4.0 1 1 0 12 4.0 0 0 2 1.0 0 0 1 3 3 0.6 | ALL GAMES CONFERENCE NON-CONFER Markesha 11-11 05 GRANT, Markesha 11-11 05 GRANT, Markesha 11-11 05 WALEGR, leasia 11-11 03 WALEGR, leasia 11-11 13 WALEGR, leasia 11-11 14 WELCH, Aleightsa 10-11 12 BRUMER, Ashley 11-2 12 STEPHENS, Charence 11-11 13 BILMA, Elem 7-0 10 WLSCB, Bohry 9-0 00 SELLERS, Imani 3-0 30 DECHEVA, Pamela 2-0 20 KEVTOR, Courtney 9-8 | min avg fg 390 35.5 56 338 30.7 45 3243 24.3 32 243 24.3 32 263 28.0 22 80 8.0 14 114 10.4 9 27 3.9 2 34 4.9 2 3 1.5 0 | OVERALL Gend | HOME 1-3 1-2 1-2 0-1 mt F-Throw 3fg% ft-fta 316 20-24 .338 13-17 | Istics (as of Mar 20 nents 3-1 -2-1 1-0 N Reburds 8.83 12 24 8.83 12 24 9.84 9.85 12 9.85 1 | t neutran 2-1 0-0 0-2-1 0-0 1 3 2 1 24 1 24 1 0 5.5 24 1 1.3 3 0 9.55 24 1 1.3 3 0 0.5.5 24 1 1.3 3 0 0.5.5 0.4 1 0.5.5 0.4 1 0.5.5 0.4 1 0.5.5 0.4 1 0.3 0.5 0.6 0.6.6 10 0 0.5 0.6 10 1.0 1.0 0 | a to bit stl pts avg 28 33 3 13 144 13.1 18 20 1 9 126 11.5 39 31 6 23.1 12 10.2 6 10 4 3 79 7.9 11 20 6 11 74 6.7 5 1 8 27 2.0 3.8 5 5 1 2.2 7 7.0 1 20 0 0 0 0.0 1 2 0 2 7 1.8 0 0 0 0 0 0.0 1 2 0 2 7 0.8 |
| ALL GAMES CONFERENCE NON-CONFERENCE NON-CONFERENCE NON-CONFERENCE SUITON, Larkeisha 5-5 129 II SUITON, Larkeisha 5-5 139 OS GRANT, Markashi 5-5 139 WALKER, lessia 5-5 139 Zi BRUNER, Ashiey 5-0 105 Zi ROT, Tran 5-0 84 Zi STEPHENS, Charenee 5-0 90 33< IBIAM, Elem 4-0 40 00 SELLERS, Imani 3-0 15 01 WILSON, Ebory 5-0 44 20 WHITE, Sancheon 5-0 410 | South Carolina Combina 4-1 0-2 3-Poin 4-1 1 9-fag 10 12 15-60 3-30 12 15-61 3-30 1-41 12 15-63 3-34 4-11 110 14-31 452 0-0 10 16-33 3-39 1-14 10 14-31 452 0-0 0 1-12 550 0-00 0 1-12 550 0-00 0 9-17 29-00 0-0 0.0 6-12 500 0-0 0.0 6-12 500 1-11 8.0 9-17 52 0.00 1-11 8.0 4-66 6-67 0.0 2-2 8.2 1.00 0-14 200 0-14 | Ined Team Statistic Last 5 International Statistic Colspan="2">International Statistic Colspan="2">International Statistic Colspan="2">Internatistic Colspan="2">Internatistic Colspan="2" International Statistic Colspan="2">International Statistic Colspan="2">International Statistic Colspan="2">International Statistic Colspan="2" International StatisticC | AWAY 1-0 0-0 1-0 0-0 0 4 1 0 4 1 1 0 4 1 2 1 2 1 2 1 2 1 2 3 4 5 0 4 6 0 1 1 2 1 2 1 2 3 4 6 0 1 0 2 4 5 2 4 6 1 0 1 1 | PF dq a 3-1 0-0 3-1 3-1 3-0 3-1 7 0 5 7 0 5 5 0 4 7 0 5 3 0 1 9 0 4 3 0 1 4 0 3 1 0 1 4 0 1 73 0 55 | 9 0 6 61 122 1 1 6 51 102 1 2 6 51 102 2 4 7 36 72 3 5 2 24 48 3 0 1 35 70 3 5 2 24 48 3 0 3 23 46 2 6 1 7 40 1 1 0 12 40 3 1 1 1 2 40 0 1 3 3 0.6 1 1 0 1 2 10 0 1 3 3 0.6 57 21 36 326 652 | ALL GAMES CONFERENCE NON-CONFER 11 SUTTON, La'Keisha 11 RUINER, Ashiey 11 SUBANG, Charenee 11-11 SIBIAM, Elem 70 DECHEVA, Pamola 20 DECHEVA, Pamola 20 DECHEVA, Pamola 21 NEWTON, Courtney 7 Total 11 Total | min avg fg 390 35.5 56 367 33.8 30.7 43 243 243 34.3 32 263 24.5 24 39.3 263 24.5 24 80 8.0 1.14 114 10.4 9 2 44 4.9 2.0 3 1.5 6 2.0 1 1.11 1.1 <td>th Carolina Comb Rai OVERALL 6-5 3-3 -2 Total 3-Poi 400 12-38 121 372 23-68 122 295 13-44 259 542 0-11 259 13-44 0-0 545 578 0-0 152 269 8-35 269 8-35</td> <td>Inde Team Stat nked Oppo 1-3 1-2 0-1 nt F-Throo 336 20-24 338 13-17 295 21-27 300 15-34 000 16-50 000 9-12 228 23 000 15-34 000 16-50 000 9-12 229 20 001 1-2 000 34 000 0-0 000 0-0 299 107-183</td> <td>Sale ALV AV 3-1 </td> <td>x012) 2-1 0-0 2-1 2-1 0-0 2-1 2-1 2-1 2-1 2-2 2-3 2-1 1-1 2-1 2-1 2-2 2-3 2-4 1</td> <td>a to bik stl pts avg 28 33 3 13 144 13.1 18 20 1 9 126 11.5 3 3 12 126 11.5 3 6 10 4 3 79 7.9 1 20 6 17 74 6.7 6 8 7 8 61 5.5 1 4 0 1 38 2.6 0 0 0 0 7 1.0 1 2 0 1 7 1.3 5 6 1 8 29 2.6 0 0 0 2 7 0.8 0 0 0 0 0 0 1.4</td> | th Carolina Comb Rai OVERALL 6-5 3-3 -2 Total 3-Poi 400 12-38 121 372 23-68 122 295 13-44 259 542 0-11 259 13-44 0-0 545 578 0-0 152 269 8-35 269 8-35 | Inde Team Stat nked Oppo 1-3 1-2 0-1 nt F-Throo 336 20-24 338 13-17 295 21-27 300 15-34 000 16-50 000 9-12 228 23 000 15-34 000 16-50 000 9-12 229 20 001 1-2 000 34 000 0-0 000 0-0 299 107-183 | Sale ALV AV 3-1 | x012) 2-1 0-0 2-1 2-1 0-0 2-1 2-1 2-1 2-1 2-2 2-3 2-1 1-1 2-1 2-1 2-2 2-3 2-4 1 | a to bik stl pts avg 28 33 3 13 144 13.1 18 20 1 9 126 11.5 3 3 12 126 11.5 3 6 10 4 3 79 7.9 1 20 6 17 74 6.7 6 8 7 8 61 5.5 1 4 0 1 38 2.6 0 0 0 0 7 1.0 1 2 0 1 7 1.3 5 6 1 8 29 2.6 0 0 0 2 7 0.8 0 0 0 0 0 0 1.4 |

South Carolina Opponents
 1st
 2nd
 OT
 Totals

 329
 341
 9
 679

 287
 357
 4
 648



24 21 BRUNER, Astric, 23 ROY, Tina 12 STEPHENS, Charenee 20 WHITE, Sancheon "RIAM, Elem ~urtney

2011-12 South Carolina Basketball South Carolina Combined Team Statistics (as of Feb 26, 2012) Home games



2011-12 South Carolina Basketball South Carolina Combined Team Statistics (as of Mar 20, 2012) Away/Neutral



| ALL | ORD: | OVERALL | HOME | AWAY | NEUTRAL | | | RECORD: | | OVERALL | HOME | | | | |
|--|------------------------|--|--|---|----------------------------|--------------------------------------|--------------|---|----------------|--|--|---|------------|--------------------------|---------------|
| CON | | 12-3 | 12-3 | 0-0 | 0-0 | | | ALL GAMES | | 13-6 | 0-0 | AWAY 9-5 | 4-1 | - | |
| NON | FERENCE | 6-2 | 6-2 6-1 | 0-0 0-0 | 0-0 0-0 | | | CONFERENC NON-CONFE | | 4-4 9-2 | 0-0 0-0 | 4-4 5-1 | 0-0 4-1 | | |
| | | | oint F-Throw | | | | | | | Total 3-Poi | | | | | |
| # Player | | avg fg-fga fg% 3fg-fg | | ft% off def tot | | | | # Player gp-gs | | | | ft% off def tot av | | to blk sti | |
| 11 SUTTON, La'Keisha | | 28.2 59-155 .381 14-4 | | .750 13 23 36 | 2.4 23 1 36 | | | 05 GRANT, Markeshia 19-19 | | | .369 22-30 | .733 19 29 48 2 .758 19 40 59 3 | | 40 2 20 | |
| 05 GRANT, Markeshia 03 WALKER, leasia | 15-15 386 15-13 439 | 25.7 55-136 .404 22-66 29.3 48-144 .333 10-38 | | .684 12 26 38 .576 18 46 64 | 2.5 19 0 31 4.3 24 0 52 | | | 11 SUTTON, La'Keisha 19-19 03 WALKER, leasia 19-19 | | | .217 47-62 .217 38-54 | .758 19 40 59 3 .704 17 64 81 4 | | 64 4 25 44 8 23 | |
| 24 WELCH, Aleighsa | | 21.9 43-73 .589 0-0 | .000 27-44 | .614 54 40 94 | 6.7 11 0 9 | | | 24 WELCH, Aleighsa 18-0 | 366 20.3 | | 000 29-54 | .537 42 52 94 5 | | 19 11 10 | |
| 21 BRUNER, Ashlev | | 22.7 46-93 .495 0-0 | .000 21-52 | .404 48 43 91 | 6.1 28 0 18 | | | 21 BRUNER, Ashlev 19-1 | 406 21.4 | | .000 30-80 | .375 45 42 87 4 | | 27 8 24 | 132 6 |
| 23 ROY, Tina | 15-0 167 | | | .583 8 16 24 | 1.6 6 0 3 | | | 12 STEPHENS, Charenee 19-19 | | | .000 10-17 | .588 35 50 85 4 | | 19 17 13 | |
| 12 STEPHENS, Charen | nee 15-15 283 | | .000 13-17 | .765 40 44 84 | 5.6 18 0 7 | 12 7 12 6 | 3 4.2 | 23 ROY, Tina 18-0 | 212 11.8 | 3 25-97 .258 14-66 | .212 3-10 | .300 12 13 25 1 | 4 14 0 7 | 9 0 4 | 67 3. |
| 20 WHITE, Sancheon | 15-1 217 | 14.5 22-60 .367 3-14 | .214 14-22 | .636 11 17 28 | 1.9 24 0 9 | 9 12 4 14 6 | 1 4.1 | 20 WHITE, Sancheon 19-0 | 242 12.7 | 7 23-71 .324 4-16 | .250 11-21 | .524 20 37 57 3 | 0 25 0 12 | 18 3 16 | 61 3 |
| 33 IBIAM, Elem | 11-0 92 | | .000 10-18 | .556 13 18 31 | 2.8 15 0 1 | 11 7 1 30 | 0 2.7 | 33 IBIAM, Elem 13-0 | | 6 15-35 .429 0-1 | .000 10-15 | .667 20 21 41 3 | | 591 | 40 3. |
| 22 NEWTON, Courtney | | 11.8 5-25 .200 4-21 | .190 0-1 | .000 11 13 24 | 1.8 13 0 0 | | | 00 SELLERS, Imani 7-0 | 27 3.9 | | .500 1-3 | .333 1 4 5 0 | | 1 1 0 | |
| 01 WILSON, Ebony | 13-1 129 | | .333 6-11 | .545 5 10 15 | 1.2 12 0 4 | 0 1 0 1 | 1 0.0 | 01 WILSON, Ebony 17-0 | 132 7.8 | | .000 10-12 | .833 8 10 18 1 | | 8 3 8 | 30 1. |
| 00 SELLERS, Imani | 9-0 34 | | .167 2-6 | | 0.2 6 0 5 | | . 0.0 | 22 NEWTON, Courtney 18-18 | | | .143 2-2 | 1.000 9 16 25 1 | | 8 3 6 | |
| 30 DECHEVA, Pamela | 9-0 29 | 3.2 1-4 .250 1-4 | .250 0-0 | | 0.1 2 0 1 | | 3 0.3 | 30 DECHEVA, Pamela 6-0 | 22 3.7 | 7 1-6 .167 0-5 | .000 0-0 | .000 0 2 2 0 | | 1 0 0 | 2 0. |
| Team | 45 0000 | 040.007 000 74.00 | 7 000 450 000 | 26 20 46 | 0.5 004 4 47 | 6 | 0 01 0 | Team 10 | 2005 | 400 4004 400 70 200 | 002 012 200 | 40 40 80 | 2 2 205 | | 1164 61 |
| Total Opponents | 15 3000 15 3000 | | | .582 259 319 578 .672 170 307 477 | | 5 220 67 142 919 7 297 58 104 680 | | Total 19 Opponents 19 | 3825 3825 | 436-1091 .400 79-300 382-1000 .382 39-159 | .263 213-360 .245 241-340 | .592 287 420 707 37 .709 241 445 686 36 | | 267 69 150 319 90 125 | |
| TEAM STATISTICS | | SC OPP | Date | Opponent | | Score | Att. | TEAM STATISTICS | SC | OPP | Date | Opponent | | Score | Att. |
| SCORING | | 919 680 | 11/14/11 | ALABAMA A&M | v | | 2118 | SCORING Points per game | 1164 61.3 | 1044 54.9 | 11/11/11 | at Illinois | W | 71-52 | 770 |
| Points per game Scoring margin | | 61.3 45.3 15.9 - | 11/20/11 11/23/11 | #11/12 PENN STAT COLL. OF CHARLES | | | 2391 2314 | Scoring margin | +6.3 | 04.9 | 11/17/11 11/30/11 | at Clemson at Xavier | W | 65-48 67-56 | 938 1032 |
| FIELD GOALS-ATT | 346 | | 11/23/11 | PRESBYTERIAN | 510N V | | 1752 | FIELD GOALS-ATT | 436-1091 | 382-1000 | 12/04/11 | at NC State | | 53-55 | 1697 |
| Field goal pct | | .356 | 12/11/11 | FURMAN | v | v 72-33 | 1827 | Field goal pct | .400 | .382 | < 12/18/11 | vs #18/16 North Caroli | | 79-48 | 2100 |
| 3 POINT FG-ATT 3-point FG pct | | 257 23-130 288 .177 | 12/14/11 | SOUTH CAROLINA | | | 4869 | 3 POINT FG-ATT 3-point FG pct | 79-300 .263 | 39-159 .245 | 12/28/11 • 01/08/12 | at Drexel at Florida | W | 62-58 49-44 | 2469 1229 |
| 3-pt FG made per game | | 49 15 | 12/21/11 • 01/01/12 | SAVANNAH STATE ALABAMA | v | | 3007 3026 | 3-pt FG made per game | 4.2 | 2.1 | · 01/12/12 | atISU | | 48-58 | 4676 |
| FREE THROWS-ATT | - 153 | 263 133-198 | · 01/05/12 | #24/21 VANDERBIL | | | 2077 | FREE THROWS-ATT | 213-360 | 241-340 | · 01/19/12 | at Auburn | L | 49-53 | 2298 |
| Free throw pct | | 582 .672 | · 01/15/12 | #9/8 KENTUCKY | | | 4655 | Free throw pct F-Throws made per game | .592 11.2 | .709 12.7 | · 01/22/12 | at #25/22 Vanderbilt | We | | 5138 |
| F-Throws made per gar REBOUNDS | | 10.2 8.9 578 477 | • 01/26/12 | OLE MISS MISSISSIPPI STATE | . v | | 2198 2279 | REBOUNDS | 707 | 686 | 02/02/12 02/09/12 | at #8/8 Tennessee at Arkansas | W | 64-60 47-68 | 15021 1508 |
| Rebounds per game | | 38.5 31.8 | 01/29/12 02/12/12 | FLORIDA | E v | | 6517 | Rebounds per game | 37.2 | 36.1 | · 02/19/12 | at Alabama | Ŵ | 69-55 | 1457 |
| Rebounding margin | | +6.7 - | · 02/16/12 | #18/15 GEORGIA | | | 2835 | Rebounding margin | +1.1 | - | · 02/23/12 | at #13/10 Kentucky | L | 50-53 | 7062 |
| ASSISTS | | 176 107 | · 02/26/12 | ARKANSAS | v | v 53-47 | 5217 | ASSISTS Assists per game | 205 10.8 | 166 8.7 | ^ 03/01/12 | vs Alabama | W | 57-38 | 3919 |
| Assists per game TURNOVERS | | 11.7 7.1 220 297 | | | | | | TURNOVERS | 267 | 319 | 03/02/12 03/03/12 | vs #16/15 Georgia vs #13/10 Tennessee | W | 59-55 58-74 | 5743 11029 |
| Turnovers per game | | 14.7 19.8 | * - Conferenc | e game | | | | Turnovers per game | 14.1 | 16.8 | 1 03/17/12 | vs Eastern Michigan | Ŵ | 80-48 | 0 |
| Turnover margin | | +5.1 - | | | | | | Turnover margin | +2.7 | | ! 03/19/12 | at #13/15 Purdue | W | 72-61 | 2646 |
| Assist/turnover ratio STEALS | | 0.8 0.4 142 104 | | | | | | Assist/turnover ratio STEALS | 0.8 150 | 0.5 125 | r - Camboo | s Challenge (Myrtle Beach.) | 201 | | |
| Steals per game | | 9.5 6.9 | | | | | | Steals per game | 7.9 | 6.6 | * = Carolina * = SEC Gar | | 5.0.) | | |
| BLOCKS | | 67 58 | | | | | | BLOCKS | 69 | 90 | | rnament (Nashville, Tenn.) | | | |
| Blocks per game | | 4.5 3.9 | | | | | | Blocks per game | 3.6 | 4.7 70732 | ! = NCAA To | urnament (West Lafayette, | nd.) | | |
| ATTENDANCE | | 082 0 | | | | | | ATTENDANČE Home games-Avg/Game | 0 0-0 | 14-3424 | | | | | |
| Home games-Avg/Game Neutral site-Avg/Game | ie 15-3 | - 0-0 | | | | | | Neutral site-Avg/Game | - | 5-4558 | | | | | |
| Score by Periods | 1st 2nd To 460 459 | otals 919 | | | | | | Score by Periods 1st 2nd South Carolina 568 58 | | otals 1164 | | | | | |
| South Carolina Opponents | | 680 | | | | | | Opponents 461 57 | | 1044 | | | | | |
| spononia | 0.0 004 | | | | | | | | | | | | | | |
| | | | | | | | | | | | | | | | |
| 17 - E | | 2011-12 S South Carolina Com | | na Basketball stics (as of Mar 20, 2 | 012) | | D | | | | | ina Basketball listics (as of Mar 13, 20 | 12) | | T |
| | | | Games wo | | | 0 | | Sec. 2 | | | Games lo | | | | U |

| - | | | ς. |
|-----|-----|----|----|
| 10 | 201 | 1 | |
| - 2 | | | |
| | 1. | | - |
| | | 22 | |

| | ALL GAMES | | | | ov | ERA | LL | HOME | | AWAY | | | NEU | TR/ | L | | | | | | | |
|----|--------------------|-------|------|------|----------|------|---------|------|---------|------|-----|-------|------|------|-----|----|-----|-----|-----|-----|------|------|
| | ALL GA | AMES | | | | 25-0 | | | 12-0 | | | 9-0 | | | 4 | -0 | | | | | | |
| | CONFE | | | | | 10-0 | | | 6-0 | | | 4-0 | | | | -0 | | | | | | |
| | NON-C | ONFE | RENC | E | | 15-0 | | 6-0 | | 5-0 | | | 4 | -0 | | | | | | | | |
| | | | | | Total | | 3-Poi | nt | F-Thro | w | | Rebou | inde | | | | | | | | | |
| = | Player | gp-gs | min | ava | | fa% | | 3fg% | ft-fta | ft% | off | def | tot | avg | pf | da | а | to | blk | etl | pts | avg |
| 05 | GRANT, Markeshia | 25-25 | | | 115-255 | .451 | 47-118 | .398 | 29-41 | .707 | 25 | 44 | 69 | 2.8 | 32 | 0 | 48 | 40 | 3 | 24 | 306 | 12.2 |
| 11 | SUTTON, La'Keisha | 25-25 | | | 102-250 | .408 | 18-70 | .257 | 45-65 | .692 | 23 | 49 | 72 | 2.9 | 42 | 1 | 73 | 69 | 7 | 37 | 267 | 10.7 |
| 24 | WELCH, Aleighsa | 24-1 | 481 | 20.0 | | .619 | 0-1 | .000 | 46-78 | .590 | 73 | 73 | 146 | 6.1 | 30 | 0 | 14 | 26 | 17 | 16 | 186 | 7.8 |
| 21 | BRUNER, Ashley | 25-2 | 535 | 21.4 | 74-161 | .460 | 0-0 | .000 | 39-96 | .406 | 63 | 55 | 118 | 4.7 | 45 | 0 | 30 | 32 | 20 | 40 | 187 | 7.5 |
| 03 | WALKER, leasia | 25-23 | 713 | 28.5 | 66-191 | .346 | 9-43 | .209 | 46-71 | .648 | 25 | 82 | 107 | 4.3 | 43 | 0 | 83 | 63 | 11 | 46 | 187 | 7.5 |
| 12 | STEPHENS, Charenee | 25-25 | 497 | 19.9 | 56-103 | .544 | 0-0 | .000 | 20-28 | .714 | 49 | 66 | 115 | 4.6 | 36 | 1 | 9 | 19 | 16 | 17 | 132 | 5.3 |
| 23 | ROY, Tina | 24-0 | 303 | 12.6 | 42-133 | .316 | 25-89 | .281 | 8-15 | .533 | 13 | 25 | 38 | 1.6 | 15 | 0 | 9 | 12 | 1 | 7 | 117 | 4.9 |
| 20 | WHITE, Sancheon | 25-1 | 331 | 13.2 | 31-90 | .344 | 4-23 | .174 | 23-37 | .622 | 14 | 42 | 56 | 2.2 | 35 | 0 | 20 | 21 | 5 | 20 | 89 | 3.6 |
| 33 | IBIAM, Elem | 19-0 | 169 | 8.9 | 22-53 | .415 | 0-1 | .000 | 17-28 | .607 | 28 | 35 | 63 | 3.3 | 29 | 0 | 3 | 16 | 16 | 2 | 61 | 3.2 |
| 01 | WILSON, Ebony | 22-1 | 211 | 9.6 | 11-22 | .500 | 1-3 | .333 | 12-19 | .632 | 10 | 16 | 26 | 1.2 | 19 | 0 | 7 | 13 | 4 | 8 | 35 | 1.6 |
| 00 | SELLERS, Imani | 14-0 | 54 | 3.9 | 6-13 | .462 | 2-7 | .286 | 3-8 | .375 | 1 | 4 | 5 | 0.4 | 11 | 0 | 6 | 4 | 3 | 1 | 17 | 1.2 |
| 22 | NEWTON, Courtney | 23-22 | 280 | 12.2 | 7-35 | .200 | 6-30 | .200 | 2-3 | .667 | 18 | 22 | 40 | 1.7 | 30 | 0 | 1 | 12 | 3 | 12 | 22 | 1.0 |
| 30 | DECHEVA, Pamela | 14-0 | 47 | 3.4 | 2-8 | .250 | 1-7 | .143 | 0-0 | .000 | 0 | 2 | 2 | 0.1 | 6 | 0 | 2 | 1 | 0 | 0 | 5 | 0.4 |
| | Team | | | | | | | | | | 43 | 47 | 90 | | | | | 7 | | | | |
| | Total | 25 | 5025 | | 604-1427 | .423 | 113-392 | .288 | 290-489 | .593 | 385 | 562 | 947 | 37.9 | 373 | 2 | 305 | 335 | 106 | 230 | 1611 | 64.4 |
| | Opponents | 25 | 5025 | | 440-1274 | .345 | 44-221 | .199 | 257-386 | .666 | 316 | 538 | 854 | 34.2 | 426 | - | 185 | 471 | 95 | 150 | 1181 | 47.2 |

| TEAM STATISTICS | SC | OPP | Date | Opponent | | Score | Att. |
|------------------------|----------|----------|----------|--------------------------------------|-----|-------|-------|
| SCORING | 1611 | 1181 | 11/11 | /11 at Illinois | W | 71-52 | 770 |
| Points per game | 64.4 | 47.2 | 11/14 | /11 ALABAMA A&M | w | 60-53 | 2118 |
| Scoring margin | +17.2 | - | 11/17 | /11 at Clemson | W | 65-48 | 938 |
| FIELD GOALS-ATT | 604-1427 | 440-1274 | 11/23 | /11 COLL. OF CHARLESTON | W | 59-40 | 2314 |
| Field goal pct | .423 | .345 | 11/27 | /11 PRESBYTERIAN | w | 52-24 | 1752 |
| 3 POINT FG-ATT | 113-392 | 44-221 | 11/30 | /11 at Xavier | W | 67-56 | 1032 |
| 3-point FG pct | .288 | .199 | 12/11 | /11 FURMAN | W | 72-33 | 1827 |
| 3-pt FG made per game | 4.5 | 1.8 | 12/14 | /11 SOUTH CAROLINA STATE | W | 66-21 | 4869 |
| FREE THROWS-ATT | 290-489 | 257-386 | < 12/18 | /11 vs #18/16 North Carolina | w | 79-48 | 2100 |
| Free throw pct | .593 | .666 | 12/21 | /11 SAVANNAH STATE | W | 65-39 | 3007 |
| F-Throws made per game | 11.6 | 10.3 | 12/28 | /11 at Drexel | W | 62-58 | 2469 |
| REBOUNDS | 947 | 854 | · 01/01 | /12 ALABAMA | w | 68-42 | 3026 |
| Rebounds per game | 37.9 | 34.2 | · 01/05 | /12 #24/21 VANDERBILT | W | 65-55 | 2077 |
| Rebounding margin | +3.7 | - | · 01/08 | /12 at Florida | W | 49-44 | 1229 |
| ASSISTS | 305 | 185 | · 01/22 | /12 at #25/22 Vanderbilt | Wot | 65-60 | 5138 |
| Assists per game | 12.2 | 7.4 | · 01/26 | /12 OLE MISS | W | 61-43 | 2198 |
| TURNOVERS | 335 | 471 | · 01/29 | | W | 69-43 | 2279 |
| Turnovers per game | 13.4 | 18.8 | · 02/02 | /12 at #8/8 Tennessee | W | 64-60 | 15021 |
| Turnover margin | +5.4 | - | · 02/12 | /12 FLORIDA | W | 62-58 | 6517 |
| Assist/turnover ratio | 0.9 | 0.4 | · 02/19 | | W | 69-55 | 1457 |
| STEALS | 230 | 150 | · 02/26 | /12 ARKANSAS | W | 53-47 | 5217 |
| Steals per game | 9.2 | 6.0 | ^ 03/01 | | W | 57-38 | 3919 |
| BLOCKS | 106 | 95 | ^ 03/02 | | W | 59-55 | 5743 |
| Blocks per game | 4.2 | 3.8 | ! 03/17 | /12 vs Eastern Michigan | W | 80-48 | 0 |
| ATTENDANCE | 37201 | 42462 | ! 03/19 | /12 at #13/15 Purdue | W | 72-61 | 2646 |
| Home games-Avg/Game | 12-3100 | 9-3411 | | | | | |
| Neutral site-Avg/Game | - | 4-2940 | | linas Challenge (Myrtle Beach, S.C.) | | | |
| | | | * = SEC | | | | |
| Score by Periods 1st | | otals | ^ = SEC | Tournament (Nashville, Tenn.) | | | |
| South Carolina 822 | | 1611 | ! = NCA/ | Tournament (West Lafayette, Ind.) | | | |
| Opponents 535 | 642 4 | 1181 | | | | | |

| CONFERENCE 0-6 0-2 0-4 0-1 ref Pager op-an min avg forda | | ALL GA | MES | | | | 0-9 | | | 0-3 | | | 0-5 | | | 0 | -1 | | | | | | |
|---|----|----------------------|-------|------|------|---------|------|-------|------|----------|--------|------|---------|-------|------|-----|----|----|-----|------|-----|-----|------|
| Total S-Point F-Throw Rebounds # Player gp-gs min avg folda fg/s 3fg/s ft/s off et avg pf dg s bl kt pl avg ft/s opt avg ft/s opt ft/s ft/s opt ft/s opt ft/s opt ft/s ft/s opt | | | | | | | | | | | | | | | | | | | | | | | |
| Piper gr-ga min soft fb-fa fb's off-fa ft ft <td></td> <td>NON-C</td> <td>ONFE</td> <td>RENC</td> <td>E</td> <td></td> <td>0-3</td> <td></td> <td></td> <td>0-1</td> <td></td> <td></td> <td>0-1</td> <td></td> <td></td> <td>0</td> <td>-1</td> <td></td> <td></td> <td></td> <td></td> <td></td> <td></td> | | NON-C | ONFE | RENC | E | | 0-3 | | | 0-1 | | | 0-1 | | | 0 | -1 | | | | | | |
| Piper gr-ga min soft fb-fa fb's off-fa ft ft <td></td> <td></td> <td></td> <td></td> <td></td> <td>Total</td> <td></td> <td>2 Dei</td> <td></td> <td>E Three</td> <td></td> <td></td> <td>Deher</td> <td></td> | | | | | | Total | | 2 Dei | | E Three | | | Deher | | | | | | | | | | |
| 11 SUTTON, Larkesha 9-9 228 20 294 297 296 621 286 225 200 9 14 20 38 3 8 87 97 03 WALKER, lessin 9-9 266 223 31:12 227 11:41 228 13:61 285 648 750 6 11 17 10 10 25 1 6 67 7.4 24 WELCH, Akejhsa 8-1 191 23.3 22 46 0.00 12:26 33.3 30 0.6 67 1 0 1 1 5 5 6.4 12 BRUNER, Ashep 9-1 12:36 33:33 10 0.6 7 1 0 1 0 1 0 1 0 1 1 1 1 1 1 1 1 1 1 1 1 1 1 0 1 0 0 1 1 1 1 1 1 1 0 1 0 | | Player | an ae | min | 21/2 | | | | | | | | | | 21/0 | nf | da | | ** | ык | eti | nte | 21/2 |
| 01 WALKER, lessin 9-9 226 623 31.11 277 11.41 288 11.61 688 10 28 38 42 24 0 26 61 17 19 17 0 10 26 16 67 7.4 05 GRAMT, Markship 9-1 212 23.2 24.46 522 0.000 10.20 500 23 19 42 53 10 0 4 4 53 58 7.3 21 BRUNKER, Ashley 9-1 212 23.2 44 0 0.03 6 0 1 0 1 2 8 8 3 3 30 0 0 1 2 8 8 3 3 3 30 0 0 1 1 1 1 1 1 1 1 1 1 1 1 1 1 3 30 0 0 | _ | | | | | | | | | | | | | | | | | | | | | | |
| bit of RANT, Markeshia 9-9 251 729 24.44 226 13-51 225 6.8 750 6 11 17 19 17 19 17 19 17 19 17 19 17 19 17 19 10 10 10 12 15 3 5 3 5 5 5 6 6 24 URLURE, Anshep 9-1 122.35 23.42 442 0.0 10 23.1 17 12 9 10 0 1 37 18 37 24 24 14.1 137 37 12 22 13 37 12 12 1 0 1 0 1 0 1 0 1 0 1 10 10 0 0 0 1 13 13 33 44 14 11 12 10 0 10 0 0 0 10 10 0 0 0 0 0 0 0 0 0 0 < | | | | | | | | | | | | | | | | | | | | | | | |
| 24 WELCH, Akephas 8-1 191 22.4 6 32.0 0.00 10.20 500 23 13 42 53 10 4 14 5 5 56 64 21 BRUNER, Ashup 6-1 21 22.3 23.2 44 0.00 36 500 26 28 4 0.0 1 2.4 35 3.9 30 60 67 21 0 7 19 2 5 5.6 64 1.4 31 37 7.4 2.2 2.1 0 1 0 2 2 1.4 1.4 34 37 7.45 2.4 35 0.0 0.0 0.0 1 0.0 | | 1 | | | | | | | | | | | | | | | | | | | | | |
| 21 BRUNER, Ashey 9-1 212 212 213 234 234 30 60 67 21 71 9 5 58 6.4 12 STEPHENS, Charemee 9-9 188 22.0 16.33 485 0-0 000 3.6 500 26 28 54 6.0 16 0 7 19 5 13 3.3 37 30 60 67 21 14 14.1 14.1 14.2 14.2 14.3 14.3 14.2 24 24 33 17 12 29 10 | | | | | | | | | | | | | | | | | | | | | | | |
| 12 STEPHENS, Charence 9-9 198 20 116 31 485 0-0 000 36 500 26 25 54 60 16 5 12 8 8 33 33 20 WHITE, Sancheon 9-0 128 14.2 14.1 341 37 429 26 33 17 12 29 3.2 14 0 1 9.2 10 33 33 33 00 SELLERS, Innani 2-0 7 3.5 2.4 500 0 1.00 0 2 2 10 | | | | | | | | | | | | | | | | | | | | | | | |
| 20 WHITE, Sancheon 9.0 128 14.2 14.41 3.41 3.7 4.29 2.6 3.33 17 12 29 3.2 14 0 1 9 2 10 3.3 3.7 20 WHITE, Sancheon 9.0 78 6.4 11.47 234 7.4 11 12 2.6 3.3 1.7 12 2.9 3.0 1 3.0 0.2 3.0 3.0 0.0 <t< td=""><td></td><td></td><td></td><td></td><td></td><td></td><td></td><td></td><td></td><td></td><td></td><td></td><td></td><td></td><td></td><td></td><td></td><td></td><td></td><td></td><td></td><td></td><td></td></t<> | | | | | | | | | | | | | | | | | | | | | | | |
| 23 ROV, Time 9-0 76 8.4 114 72.7 189 2.7 286 7 4 11 12 5 1 3 0 2 3 3 0 2 3 3 0 2 3 3 0 2 3 3 0 2 3 3 0 <th< td=""><td></td><td></td><td></td><td></td><td></td><td></td><td></td><td></td><td></td><td></td><td></td><td></td><td></td><td></td><td></td><td></td><td>-</td><td>-</td><td></td><td>-</td><td>-</td><td></td><td></td></th<> | | | | | | | | | | | | | | | | | - | - | | - | - | | |
| DC SELLERS, Imani 2-0 7 3.5 2-4 600 0-0 0 <td></td> | | | | | | | | | | | | | | | | | | | | | | | |
| BIAM Elem 5-0 22 24 3.5 600 0.0 0.00 3.4 4 9 18 4 0 1 0 0 0 9 18 11 WILSON, Ebony 8.0 50 6.3 1.3 3.33 0.0 0.00 4.4 100 | | | | | | | | | | | | | | | | | | | | | | | |
| Display 8-0 50 63 13 333 0-0 000 4 100 3 4 7 9 9 0 3 0 000 0 1 1 0 0 0 3 0 <td></td> <td>-</td> <td></td> <td></td> <td></td> | | | | | | | | | | | | | | | | | | | | - | | | |
| DEDECHEVA.Pamela 1-0 4 4.0 0.2 000 0.2 000 0.0 0 <th< td=""><td></td><td>1 .</td><td></td><td></td><td></td><td></td><td></td><td></td><td></td><td></td><td></td><td></td><td></td><td></td><td></td><td></td><td></td><td></td><td></td><td></td><td></td><td></td><td></td></th<> | | 1 . | | | | | | | | | | | | | | | | | | | | | |
| 22 NEWTON, Courtney 8-7 77 9.6 0-5 000 0-5 000 0-2 7 9 1.1 6 0 1 0 1 0 | | | | | | | | | | | | | | | | | | | | | | | |
| Team 23 33 6 2 3 Total 9 1800 178-531 335 40-165 242 76-134 567 161 177 338 37.6 149 2 76 152 30 62 472 52.4 60.3 TEAM STATISTICS SC OPP Date Opponent Score Att SCORING 472 543 76 149 2 76 152 30 62 472 524 60.3 Team statistics SC OPP Date Opponent Score Att Scoring margin 7-9 - 011/3/12 411/2/011 411/2/2 120/4/1 411/2/2 41.5 53.55 1697 Field goal pct 335 4.45 011/9/12 at Akcina L 49.83 228 228 Spoint FG pct 242 265 02/01/12 at Akainas L 49.83 228.73 228 228 | | | | | | | | | | | | - | | | | - | - | - | - | - | - | - | |
| Total 9 1000 178-531 335 40-465 242 76-134 567 161 177 338 376 149 2 76 152 30 64 47 52.4 Opponents 9 1800 204-461 443 168-68 265 117.152 770 95 214 309 34.3 141 - 88 145 53 79 543 60.3 SCORING 472 543 50.5 2391 11/20/11 #11/20/11 <th< td=""><td>22</td><td></td><td>8-7</td><td>11</td><td>9.6</td><td>0-5</td><td>.000</td><td>0-5</td><td>.000</td><td>0-0</td><td>.000</td><td></td><td></td><td></td><td>1.1</td><td></td><td>U</td><td>1</td><td></td><td>U</td><td>1</td><td>U</td><td>0.0</td></th<> | 22 | | 8-7 | 11 | 9.6 | 0-5 | .000 | 0-5 | .000 | 0-0 | .000 | | | | 1.1 | | U | 1 | | U | 1 | U | 0.0 |
| Opponents 9 1800 204-461 443 18-88 265 117-152 770 95 214 309 34.3 141 - 88 145 53 79 54.3 60.3 TEAM STATISTICS SC OPP Dents per game 52.4 60.3 117/10/1 #11/12/PENN STATE L 50.5 2391 Dents per game 52.4 60.3 117/10/1 #11/12/PENN STATE L 50.55 2391 Scong margin 7.7.9 - 01/15/21 #98/KENTUCY L 58.66 4655 Fleid gaal pct 335 443 - 01/15/21 #98/KENTUCY L 58.66 4655 20/NT FG pct 24.24 265 - 00/16/12 #18/15/GEORGIA L 59.61 2335 3 point FG pct 24.24 265 - 00/201/21 #18/15/GEORGIA L 59.61 2335 FREE TINKOWS-ATT 76-134 117.752 - 0303/12 v #13/10 Tennessee L | - | | | | | | | | | | | | | | | | | | | | | 100 | |
| TEM STATISTICS SC OPP SOORNG 412 543 Points perigrim 524 603 120/411 at NC State 1 50-55 2391 Points perigrim 524 603 120/411 at NC State 1 50-55 2391 Picit perigrim 574 603 120/411 at NC State 1 53-55 1697 Field goal pat 178-531 20-441 - 01/1912 at Auburn L 45-88 4676 3-point FG pat 40-165 18-88 - 001/1912 at Auburn L 45-83 2928 Shif G madp per game 44 2.0 - 002/912 at Auburn L 45-83 1950 FREE INHOWSATT 76-134 117-122 - 002/912 at 313/10 Tennessee L 50-53 7062 Friber throw pct 5677 770 - 02/912 at 313/10 Tennessee L 56-74 11029 Friber throw pct 76 84 3.0 | | | | | | | | | | | | | | | | | 2 | | | | | | |
| SCORING 472 643 11/20/11 #11/12 PENN STATE L 50.62 223 Soning margin 7.9 - 11/20/11 #11/12 PENN STATE L 50.65 223 Soning margin 7.9 - 11/20/11 #11/12 PENN STATE L 50.65 223 FIELD GOLSATT 175.531 204.461 - 011/51/2 #01K DSTUCKY L 48.84 4676 JPOINT FG ACT 242 265 - 02/01/11/2 #Atkansas L 47.68 1598 Sprif G made pargame 4.4 2.0 - 02/02/12 #18/15 GORGAA L 59.63 208.7 FREE THROWS-ATT 76.134 117.52 - 02/23/12 #18/15 GORGAA L 59.63 706.2 F-Throws made pargame 8.4 13.0 * - 02/23/12 #18/13/16 Tennessee L 59.63 706.2 Free throw pargame 3.63 3.09 * * SCORIFOR SEC Tournament (Nashvile | | Opponents | 9 | 1800 | | 204-461 | .443 | 18-68 | .265 | 117-152 | .//0 | 95 | 214 | 309 | 34.3 | 141 | | 88 | 145 | 53 | 79 | 543 | 60.3 |
| SCORING 472 543 11/20/11 #11/12 FUN STATE L 50.46 2231 Points per game 52.4 60.3 11/20/11 #11/12 FUN STATE L 50.45 2234 Soning margin 7.9 - 11/20/11 #11/12 FUN STATE L 50.45 2234 FIELD GOLLSATT 17.5531 204.461 - 011/51/2 #80 KENTUCKY L 48.48 4676 JPIONT FG pct 242 265 - 02/01/12 #14/12 FUN STATE L 49.43 2238 Sport FG pct 242 265 - 02/01/12 #14/16 SCORGIA L 59.43 2083 Spit FG made per game 4.4 10.0 - 02/201/2 #14/16 SCORGIA L 59.43 2084 FREE THROWS-ATT 76.134 117.52 - 02/201/2 #14/16 SCORGIA L 59.43 10029 Frafe made per game 37.6 34.3 - 02/201/2 #14/10 Kenubcly L 59.43 | | | | | ~~ | | | | | | ~ | | | | | | | | | • | | | • |
| Points per game 52.4 60.3 100/111 p11X_State L 0.53.45 267 Sconing margin 7.9 - 01/12/12 p11X_State L 53.45 267 Field Gold SATT 178-531 204-461 - 01/12/12 p11S/12 p30 RENTUCKY L 54.84 6476 Field Gold SATT 178-531 204-461 - 01/19/12 p14Junt L 49.63 2298 3 POINT FG-ATT 305 443 - 01/19/12 p14Arbansa L 49.63 2298 3 point FG pct 242 285 - 02/01/12 #10/15 CARGA L 59.61 2305 3 point FG pct 242 285 - 02/01/12 #10/15 CARGA L 59.61 2305 3 point FG pct 242 285 - 02/01/12 #13/10 Kenucky L 59.63 7062 Friet Mixoy AC 55 7.0 - - 6.7 70 + | | | | | | | | | | | | | | OTA | | | | | | | | | |
| Sontingmargin -79 -011/21/2 at LSU L 48.88 4676 FIELD GOLLSATT 178.531 204461 -011/51/2 at LSU L 48.88 4676 FIELD GOLLSATT 178.531 204461 -011/51/2 at Auburn L 49.83 2238 3 POINT FG ACT 40.461 -011/51/2 at Auburn L 49.83 2238 3 POINT FG ACT 40.453 18.68 -002/01/2 at Auburn L 49.83 2238 3 Point FG Apt 242 265 -002/01/2 at Maturn L 59.61 2835 294 285 -002/21/2 at Maturn L 59.61 2835 296 705 7062 Filtomosymathy at Maturn L 59.61 2856 7062 7062 Filtomosymathy at Maturn L 59.63 7062 7062 7062 7062 7062 7062 7062 7062 7062 7062 7062 7062 7062 7062 7062 7062 | | | | | | | | | | | | | | SIA | IE | | | | | | | | |
| FIELD GOALS-ATT 178-531 204-461 • 01/13/12 #98 KENTUCKY L 58-66 4655 Field goal pot 335 .443 • 01/13/12 #14 kuburn L 49-53 2238 3 POINT FG-ATT 40-165 18-66 • 02001/2 at kuburn L 47-68 1508 3 POINT FG-ATT 40-165 18-66 • 02001/2 at kuburn L 47-68 1508 3 point FG (made per game 4.4 2.0 • 0223/12 atf3101 Kentucky L 50-63 7052 Free Thricows ATT -567 .700 • 0303/12 vs f1310 Tennessee L 58-74 11029 Free Thricows made per game 3.7<6 | | | | | 7.9 | | | | | | | | tato | | | | | | | | | | |
| 3 POINT FG-ATT 40-165 18-68 - 02001/2 at Arkansas 1 47-68 1508 3-point FG cht 242 265 - 02161/2 at Arkansas 1 50-81 50-81 50-81 50-81 2385 3-priot FG cht 242 265 - 02161/2 at #1310 Kentucky 1 50-83 7062 FREE THROWNSATT 76-134 117-152 - 0.03031/2 vs #1310 Tennessee L 58-74 11029 Free Throw pct 576 34.3 * = Conference game - ASSISTS 76 8 Rebounding per game 37.6 34.3 * = SEC Tournament (Nashville, Tenn.) - < | | | | 178- | 531 | 204-46 | 51 | | | | | | NTUC | СКҮ | | | | | | | | | |
| 3-point FG pct 242 265 • 027/61/2 #1915 GEORGA 1 59,47 303 205 2023/12 #1915 GEORGA 1 59,43 7062 FREE THROWS-ATT 76,134 117,152 • 03/03/12 vs #1310 Kentocky L 59,43 7062 Free throw port 567 ,70 • 03/03/12 vs #1310 Kentocky L 58,74 11029 F-Throws made per game 8.4 13.0 * - Conference game - - Assistive game - </td <td></td> <td></td> <td></td> <td></td> <td></td> <td></td> <td></td> <td></td> <td>•</td> <td>01/19/12</td> <td>at</td> <td>Aubu</td> <td>rn</td> <td></td> <td></td> <td></td> <td></td> <td>L</td> <td></td> <td>49-5</td> <td>i3</td> <td></td> <td></td> | | | | | | | | | • | 01/19/12 | at | Aubu | rn | | | | | L | | 49-5 | i3 | | |
| 3-pit FG made per game 4.4 2.0 0.02/231/2 at #13/10 Kenbucky L 50.53 7062 FREE THROWNSATT 76.134 117.152 0.03/231/2 vs #13/10 Kenbucky L 50.53 7062 Free throw pct 76.134 117.152 0.03/21/2 vs #13/10 Kenbucky L 50.53 7062 Free throw pct 76.134 117.152 0.03/01/2 vs #13/10 Kenbucky L 50.53 7062 Free throw pct 3.03 * = Conference game R 10.29 r 717 * 50.53 7062 R R R 10.29 * S1.11 10.29 R R 10.29 R R 110.29 R R 110.29 R R R 10.29 R R 10.27 R | | | | | | | | | | | | | | | | | | | | | | | |
| FREE THROWS-ATT 76-134 117-152 0.231/2 ait = 15.07.04 micks/see L 56.7 11029 Free throw pct 557 770 • 0.00011/2 sit = 15.07.04 micks/see L 58.74 11029 F-Throws made per game 8.4 13.0 * - Conference game F <t< td=""><td></td><td></td><td></td><td></td><td></td><td></td><td></td><td></td><td></td><td></td><td></td><td></td><td></td><td></td><td></td><td></td><td></td><td></td><td></td><td></td><td></td><td></td><td></td></t<> | | | | | | | | | | | | | | | | | | | | | | | |
| Free firew pct 567 770 Content on the formation of | | | | | | | | | | | | | | | | | | | | | | | |
| F-Throws made per game 8.4 13.0 * - Conference game REBOUNDS 338 309 * = SEC Tournament (Nashville, Tenn.) Rebounding per game 37.6 34.3 Assists per game 7.6 88 Assists per game 8.4 9.8 TURNOVERS 152 145 Tumovers per game 16.9 16.1 Tumovers ratio 0.5 0.6 Steals per game 6.9 8.3 BLOCKS 30 5.3 Blocks per game 3.5 5.9 AttrenDANCE 9881 28270 Home games-Avg/Game 3.3234 5.3448 | | | | | | | | | ^ | 03/03/12 | VS | #13/ | IU I er | ness | ee | | | L | | 58-/ | 4 | 11 | 029 |
| REBOUNDS 338 309 * = SEC Tournament (Nashville, Tenn.) Rebounding margin +32 - ASSISTS 76 88 Assists por game 8.4 9.8 TURNOVERS 152 145 Tumovers per game 16.9 16.1 Tumover margin -0.8 - Assistymover ratio 0.5 0.6 STEALS 62 79 Stals per game 3.3 5.9 ATTENDAVCE 9881 28270 Atome game-Skrg/Game 3.3234 5.3448 | | | | | | | | | * = | Conferen | ce nam | ne | | | | | | | | | | | |
| Rebounds per game 37.6 34.3 Rebounding margin -3.2 - ASSISTS 76 88 TURNOVERS 152 145 Turnovers per game 16.9 16.1 Turnovers ratio 0.5 0.6 Stasist per game 6.9 8.8 BLOCKS 30 53 Blocks per game 3.3 5.9 ATTENDANCE 9881 28270 | | | | | 338 | 30 |)9 | | | | | | shville | e Ten | n) | | | | | | | | |
| ASSISTS 76 88 Assists per game 8.4 9.8 TURROVERS 152 145 Tumovers per game 16.9 16.1 Tumovers margin -0.8 - Assister per game 6.2 79 Steals per game 6.9 8.8 BLOCKS 30 53 Blocks per game 3.3 5.9 ATTENDANCE 9881 28270 Home games-Avg/Game 3.234 5.3448 | | | | | | 34 | .3 | | | | | | - | ., | , | | | | | | | | |
| Assists per game 8.4 9.8 TURNOVERS 152 145 Turnovers per game 16.9 16.1 Assist/Linvover ratio 0.8 - Assist/Linvover ratio 0.5 0.6 Steals per game 6.9 8.8 Blocks per game 6.9 8.8 Blocks per game 3.3 5.9 ATTENDANCE 9881 28270 Home games-Avg/Game 3.3234 5.3448 | | | | + | | | | | | | | | | | | | | | | | | | |
| TurkinOvErkS 152 145 Turmovers pergame 16.9 16.1 Turmover margin -0.8 - Assist/turmover ratio 0.5 0.6 Steals per game 6.2 79 Steals per game 6.9 8.8 BLOCKS 30 53 Blocks per game 3.3 5.9 ATTENDANCE 9881 28270 Home games-Avg/Game 3.234 5.3448 | | | | | | | | | | | | | | | | | | | | | | | |
| Turnover per game 16.9 16.1 Turnover margin -0.8 - Assighturnover ratio 0.5 0.6 STEALS 62 79 Staals per game 6.9 8.8 BLOCKS 30 63 Blocks per game 3.3 5.9 ATTENDAVCE 9881 28270 Home games-Avg/Game 3.3294 5.3448 | | | | | | | | | | | | | | | | | | | | | | | |
| Turnover margin -0.8 - Assist/turnover ratio 0.5 0.6 STEALS 62 79 Steals per game 6.9 8.8 BLOCKS 30 53 Blocks per game 3.3 5.9 ATTENDANCE 9881 28270 Home games-Avg/Game 3.2324 5.3448 | | | | | | | | | | | | | | | | | | | | | | | |
| Assid/humover/atio 0.5 0.6 StraLS 62 79 Stals per game 6.9 8.8 ELOCKS 30 53 Blocks per game 3.3 5.9 ATTENDAVCE 9681 28270 Home games-Avg/Game 3.3294 5.3448 | | | | | | 10 | | | | | | | | | | | | | | | | | |
| STEALS 62 79 Steals per game 6.9 8.8 BLOCKS 30 53 Blocks per game 3.3 5.9 ATTENDANCE 9881 28270 Home games-Avg/Game 3.2324 5.3445 | | | | | | 0 | | | | | | | | | | | | | | | | | |
| BLOCKS 30 53 Blocks per game 3.3 5.9 ATTENDANCE 9881 28270 Home games-Avg/Game 3-3294 5-3448 | | | | | | | | | | | | | | | | | | | | | | | |
| BLOCKS 3 30 53 Blocks per game 3.3 5.9 ATTENDANCE 9881 28270 Home games-AryGame 3-3294 5-3445 | S | teals per game | | | 6.9 | 8 | .8 | | | | | | | | | | | | | | | | |
| ATTENDANČE 9881 28270 Home games-Avg/Game 3-3294 5-3448 | | | | | | | | | | | | | | | | | | | | | | | |
| Home games-Avg/Game 3-3294 5-3448 | | | | | | | | | | | | | | | | | | | | | | | |
| | | | | | | | | | | | | | | | | | | | | | | | |
| Neutral site-Avg/Game - 1-11029 | | | | 3-3 | 294 | | | | | | | | | | | | | | | | | | |
| | N | eutrai site-Avg/Game | | | - | 1-1102 | 19 | | | | | | | | | | | | | | | | |

OVERALL HOME

AWAY

NEUTRAL

Home games-Avg/Game Neutral site-Avg/Game Score by Periods South Carolina Opponents
 1st
 2nd
 Totals

 206
 266
 472

 242
 301
 543

RECORD:

2011-12 Team High/ Low

| South Carolina | Game High | S | Game Lows | 3 |
|-----------------------|--------------|-------------------------------|--------------|------------------------|
| POINTS | 80 | vs. Eastern Michigan, 3/17/12 | 47 | at Arkansas, 2/9/12 |
| FIELD GOALS MADE | 33 | vs. North Carolina, 12/18/11 | 16 | at LSU, 1/12/12 |
| FIELD GOAL ATTEMPTS | 76 | Penn State, 11/20/11 | 45 | at Alabama, 2/19/12 |
| FIELD GOAL PERCENTAGE | .556 (25-45) | at Alabama, 2/19/12 | .250 (19-76) | Penn State, 11/20/11 |
| 3 PT FIELD GOALS MADE | 9 | Ole Miss, 1/26/12 | 0 | at Kentucky, 2/23/12 |
| | | vs. North Carolina, 12/18/11 | | Vanderbilt, 1/5/12 |
| 3 PT FG ATTEMPTS | 29 | Penn State, 11/20/11 | 4 | Vanderbilt, 1/5/12 |
| 3 PT FG PERCENTAGE | .615 (8-13) | Florida, 2/12/12 | .000 (0-7) | at Kentucky, 2/23/12 |
| | | | .000 (0-4) | Vanderbilt, 1/5/12 |
| FREE THROWS MADE | 22 | Savannah State, 12/21/11 | 0 | Ole Miss, 1/26/12 |
| FREE THROW ATTEMPTS | 38 | at Xavier, 11/30/11 | 3 | Ole Miss, 1/26/12 |
| FREE THROW PERCENTAGE | .792 (19-24) | Vanderbilt, 1/5/12 | .000 (0-3) | Ole Miss, 1/26/12 |
| REBOUNDS | 47 | vs. North Carolina, 12/18/11 | 30 | at Purdue, 3/19/12 |
| | | | | vs. Tennessee, 3/3/12 |
| ASSISTS | 22 | vs. Eastern Michigan, 3/17/12 | 5 | at LSU, 1/12/12 |
| STEALS | 21 | Furman, 12/11/11 | 4 | vs. Tennessee, 3/3/12 |
| | | | | Arkansas, 2/16/12 |
| | | | | at Kentucky, 2/23/12 |
| | | | | Georgia, 2/16/12 |
| | | | | at Auburn, 1/19/12 |
| BLOCKED SHOTS | 11 | vs. Eastern Michigan, 3/17/12 | 0 | vs. Georgia, 3/2/12 |
| | | Furman, 12/11/11 | | at Drexel, 12/28/11 |
| TURNOVERS | 29 | Kentucky, 1/15/12 | 4 | at Tennessee, 2/2/12 |
| FOULS | 26 | at LSU, 1/12/12 | 7 | Presbyterian, 11/27/11 |

| Game High | 15 | Game Low | S |
|--------------|---|---|--|
| 74 | vs. Tennessee, 3/3/12 | 21 | SC State, 12/14/11 |
| 27 | vs. Tennessee, 3/3/12 | 6 | SC State, 12/14/11 |
| 69 | at Alabama, 2/19/12 | 38 | at Illinois, 11/11/11 |
| .509 (27-53) | vs. Tennessee, 3/3/12 | .125 (6-48) | SC State 12/14/11 |
| 5 | vs. Tennessee, 3/3/12 | 0 | vs. Eastern Michigan, 3/17/12 |
| | | | Mississippi State 1/29/12 |
| | | | at LSU, 1/12/12 |
| | | | Savannah State, 12/21/11 |
| | | | Penn State, 11/20/11 |
| | | | at Clemson, 11/17/11 |
| 17 | at Vanderbilt, 1/22/12 | 2 | at LSU, 1/12/12 |
| | | | at Illinois, 11/11/11 |
| .500 (3-6) | at Auburn, 1/19/12 | .000 (0-3) | vs. Eastern Michigan, 3/17/12 |
| | | .000 (0-8) | Mississippi State, 1/29/12 |
| | | .000 (0-2) | at LSU, 1/12/12 |
| | | .000 (0-3) | Savannah State, 12/21/11 |
| | | .000 (0-6) | Penn State, 11/20/11 |
| | | .000 (0-7) | at Clemson, 11/17/11 |
| 25 | at Illinois, 11/11/11 | 2 | Presbyterian, 11/27/11 |
| 35 | at Illinois, 11/11/11 | 5 | at Florida, 1/8/12 |
| .929 (13-14) | Penn State, 11/20/11 | .286 (2-7) | Presbyterian, 11/27/11 |
| 44 | at Tennessee, 2/2/12 | 19 | Savannah State, 12/21/11 |
| 16 | at Purdue, 3/19/12 | 1 | vs. Alabama, 3/1/12 |
| | at Xavier, 11/30/11 | | |
| 15 | at Arkansas, 2/9/12 | 0 | at Tennessee, 2/2/12 |
| | at LSU, 1/12/12 | | |
| 11 | at Clemson, 11/17/11 | 0 | vs. Georgia, 3/2/12 |
| | | | SC State, 12/14/11 |
| | | | Presbyterian, 11/27/11 |
| 29 | Furman, 12/11/11 | 10 | vs. Tennessee, 3/3/12 |
| | College of Charleston, 11/23/11 | | |
| 25 | at Xavier, 11/30/11 | 6 | Ole Miss, 1/26/12 |
| | 74 27 69 .509 (27-53) 5 17 .500 (3-6) 25 35 .929 (13-14) 44 16 15 11 29 | 27 vs. Tennessee, 3/3/12 69 at Alabama, 2/19/12 .509 (27-53) vs. Tennessee, 3/3/12 5 vs. Tennessee, 3/3/12 5 vs. Tennessee, 3/3/12 17 at Vanderbilt, 1/22/12 .500 (3-6) at Auburn, 1/19/12 25 at Illinois, 11/11/11 35 at Auburn, 1/19/12 26 at Illinois, 11/11/11 .500 (3-6) at Auburn, 1/19/12 16 at Perne State, 11/20/11 44 at Tennessee, 2/2/12 16 at Purdue, 3/19/12 at Axivier, 11/30/11 15 15 at LSU, 1/12/12 11 at Clemson, 11/17/11 29 Furman, 12/11/11 College of Charleston, 11/23/11 | 74 vs. Tennessee, $3/3/12$ 21 27 vs. Tennessee, $3/3/12$ 6 69 at Alabama, $2/19/12$ 38 .509 (27-53) vs. Tennessee, $3/3/12$.125 (6-48) 5 vs. Tennessee, $3/3/12$ 0 17 at Vanderbilt, $1/22/12$ 2 .500 (3-6) at Auburn, $1/19/12$.000 (0-3) .000 (0-3) .000 (0-3) .000 (0-2) .000 (0-3) .000 (0-2) .000 (0-6) .000 (0-7) .000 (0-7) 25 at Illinois, $11/11/11$ 2 35 at Illinois, $11/11/11$.286 (2-7) 44 at Tennessee, $2/2/12$ 19 16 at Purdue, $3/19/12$ 1 at Xavier, $11/30/11$.00 .01 15 at Arkansas, $2/9/12$ 0 at LSU, $1/12/12$ 1 .29 Furman, $12/11/11$ 0 .29 Furman, $12/11/11$ 10 |



Official Basketball Box Score -- Game Totals -- Final Statistics South Carolina vs Illinois 11/11/11 3:30 pm at Champaign, Ill.



Min

0

1 0 0

16 5 9

9 200 2

Deadball Rebounds 2,1

TP

0 4 2

2 3 3

0

A TO Blk Stl

1 1

Alabama A&M 53 • 0-2

Official Basketball Box Score -- Game Totals -- Final Statistics Alabama A&M vs South Carolina 11/14/11 7 p.m. at Columbia, S.C./Colonial Life Arena

Rehounds

Total 3-Ptr



South Carolina 71 • 1-0 Total 3-Ptr Rebounds ## Player 12 STEPHENS, Charenee 20 NEWTON, Courtney 03 WALKER, Ieasia 05 GRANT, Markeshia 11 SUTTON, La'Keisha 00 SELLERS, Imani 01 WILSON, Ebony 02 WHITE, Sancheon 23 ROY, Tina 24 WELCH, Aleighsa 30 DECHEVA, Pamela 33 IBIAM, Elem Team Team FG-FGA FG-FGA FT-FTA Off Def Tot PF 0-0 0-0 0-0 2-2 2-3 0-0 1 0 2 1 1 3 1 0-1 3-7 0-2 4-6 2-2 4-6 5 4 2 1 2 3 6 0 3 0 4 g g g 2-5 3-8 3-10 0-0 2-2 1-9 6-9 2-4 1 2 2 4 2 0 1 3 0 2 2 0-2 0-0 1-4 0-0 1-2 4-6 0-0 0-0 3-4 2-3 0-0 0 1 0 2 0 1 1 4 2 0 0

8 11 10 0 4 6 14 5 2 0 5 1-2 0-0 2-5 0-0 0-0 0-0 0-0 0-0 1-2 2 0 1 1 0 3 1 1 1 2 2 3 Team Totals 0 1 34 21 5-16 18-25 18 24-57 71 14 14 16
 FG % 1st Half:
 9-34
 26.5%
 2nd half:
 15-23
 65.2%

 3FG % 1st Half:
 4-11
 36.4%
 2nd half:
 1-5
 20.0%

 FT % 1st Half:
 9-10
 90.0%
 2nd half:
 9-15
 60.0%
 Game: 24-57 42.1% Game: 5-16 31.3% Game: 18-25 72.0%

Tllinois 52 • 0-1

| 1111 | nois 52 • 0-1 | | | | | | | | | | | | | | | |
|---------------------|---|------------|-----|------------|----------|---------|-------|------|-----|-----|-----|---|-----|-----|-----|----------|
| | | | | Total | 3-Ptr | | Reb | oun | ds | | | | | | | |
| ## | Player | | | FG-FGA | FG-FGA | FT-FTA | Off | Def | Tot | PF | TP | А | то | Blk | Stl | Min |
| 00 | Penn, Karisma | | f | 2-5 | 0-0 | 6-9 | 2 | 2 | 4 | 5 | 10 | 2 | 4 | 5 | 2 | 34 |
| 44 | Magrum, Kersten | | f | 1-5 | 0-0 | 6-6 | 2 | 4 | 6 | 4 | 8 | 1 | 0 | 0 | 0 | 17 |
| 12 | McCully, Lydia | | g | 3-8 | 0-0 | 7-8 | 4 | 1 | 5 | 3 | 13 | 0 | 3 | 0 | 2 | 37 |
| 22 | Crawford, Ivory | | g | 0-6 | 0-1 | 1-2 | 1 | 3 | 4 | 2 | 1 | 0 | 1 | 0 | 0 | 26 |
| 42 | Moore, Amber | | g | 3-3 | 1-1 | 1-2 | 0 | 4 | 4 | 1 | 8 | 2 | 6 | 0 | 1 | 31 |
| 03 | Tuck, Taylor | | | 0-1 | 0-0 | 0-0 | 0 | 1 | 1 | 0 | 0 | 0 | 1 | 0 | 1 | 8 |
| 05 | Oden, Nia | | | 1-3 | 0-0 | 0-0 | 1 | 1 | 2 | 0 | 2 | 0 | 0 | 0 | 0 | 7 |
| 11 | Mitchell, Eboni | | | 0-1 | 0-0 | 0-0 | 0 | 0 | 0 | 0 | 0 | 0 | 1 | 0 | 0 | 3 |
| 20 | Burke, Alexis | | | 3-3 | 0-0 | 0-2 | 1 | 1 | 2 | 2 | 6 | 0 | 2 | 0 | 0 | 12 |
| 21 | Blinn, Macie | | | 0-2 | 0-0 | 0-0 | 0 | 0 | 0 | 1 | 0 | 0 | 1 | 0 | 0 | 3 |
| 23 | Smith, Alexis | | | 0-1 | 0-0 | 2-4 | 0 | 0 | 0 | 1 | 2 | 0 | 2 | 0 | 0 | 14 |
| 34 | Rukavina, Lana | | | 0-0 | 0-0 | 2-2 | 0 | 1 | 1 | 1 | 2 | 0 | 0 | 0 | 0 | 8 |
| | Team | | | | | | 1 | 2 | 3 | | | | 1 | | | |
| | Totals | | | 13-38 | 1-2 | 25-35 | 12 | 20 | 32 | 20 | 52 | 5 | 22 | 5 | 6 | 200 |
| FC | 6 % 1st Half: 8-22 | 36.4% | 2nc | i half: 5- | 16 31.3 | 3% Gan | ne: 1 | 3-38 | 34 | .2% | | | | | 0 | Deadball |
| 3FC | 6 % 1st Half: 0-1 | 0.0% | 2nc | i half: 1 | -1 100 |).0 Gan | ne: | 1-2 | 50 | .0% | | | | | R | ebounds |
| F | 5 % 1st Half: 8-11 | 72.7% | 2nc | i half: 17 | -24 70.8 | 3% Gan | ne: 2 | 5-35 | 71 | .4% | | | | | | 6 |
| Tecl Atte GAN | cials: Tina Napier, Fe nnical fouls: South Ca ndance: 770 IE ID: 1026021 | arolina-No | nė. | Illinois-N | one. | | | | | | | | | | | |
| Sco | re by periods | 1: | st | 2nd To | otal | | | | | In | Off | F | 2nd | Fa | ist | |

| Score by periods | 1st | 2nd | Total | | In | Off | 2nd | Fast | |
|--|------------|-----|-------|--------------|----------|-----------|-------------------------------|-------|-----|
| South Carolina | 31 | 40 | 71 | Points SC | Paint | T/O 27 | Chance 18 | Break | Ber |
| Illinois | 24 | 28 | 52 | ILL | 26 20 | 16 | 18 | 4 | 30 |
| Last FG - SC 2nd-01:31, ILL Largest lead - SC by 30 2nd | 2nd-03:05. | | | ILL | Sco | ore tied | 12 - 3 times aed - 1 ti | | |

| Official Basketball Box Score Game Totals Final Statistics South Carolina vs Clemson 11/17/11 7:00 PM at Clemson, SC - Littlejohn Coliseum | | | | | | | | | | | | | D | | |
|--|---|-------|---------|--------------------------------|-------|-------|---------------------|-------------|----|--------|----|----|-----|----|---------------------------|
| So | uth Carolina 65 • 3 | -0 | | | | | | | | | | | | | |
| | | | Total | 3-Ptr | | | ound | | | | | | | | |
| ## | Player | | | FG-FGA | | | Def T | | PF | TP | Α | | Blk | | |
| 22 | NEWTON, Courtney | f | 0-1 | 0-0 | 0-0 | 2 | 3 | 5 | 1 | 0 | 0 | 1 | 0 | 1 | 15 |
| 03 | WALKER, Ieasia | g | 2-5 | 0-0 | 2-2 | 1 | 4 | 5 | 4 | 6 | 2 | 1 | 0 | 1 | 31 |
| 05 | GRANT, Markeshia | g | 3-11 | 0-1 | 0-1 | 1 | 1 | 2 | 1 | 6 | 2 | | 0 | 1 | 24 |
| 11 | SUTTON, La'Keisha | g | 2-7 | 0-1 | 1-4 | 1 | 1 | 2 5 | 1 | 5 | 6 | 2 | 1 | 7 | 31 |
| 12 | STEPHENS, Charene | e g | 8-12 | 0-0 | 3-4 | 4 | 1 | 5 | 2 | 19 | 0 | 1 | 0 | 2 | 21 |
| 00 | SELLERS, Imani | | 0-0 | 0-0 | 0-0 | 0 | 0 | 0 | 0 | 0 | 0 | 0 | 0 | 0 | 3 |
| 01 | WILSON, Ebony | | 1-1 | 0-0 | 1-2 | 1 | 1 | 2 2 4 | 1 | 3 1 | 0 | 1 | 0 | 0 | 3 |
| 20 | WHITE, Sancheon | | 0-4 | 0-0 | 1-2 | 0 | 2 | 2 | 0 | 1 | 0 | 1 | 0 | 1 | 10 |
| 21 | BRUNER, Ashley | | 2-6 | 0-0 | 2-3 | 1 | 3 | | 3 | 6 | 0 | 0 | 0 | 1 | 18 |
| 23 | ROY, Tina | | 3-6 | 1-3 | 2-4 | 0 | 2 | 2 | 2 | 9 | 0 | 1 | 0 | 0 | 17 |
| 24 | WELCH, Aleighsa | | 2-4 | 0-0 | 2-2 | 1 | 4 | 5 | 3 | 6 | 1 | 0 | 0 | 0 | 16 |
| 30 | DECHEVA, Pamela | | 0-1 | 0-1 | 0-0 | 0 | 0 | 0 | 0 | 0 | 0 | 0 | 0 | 0 | 3 |
| 33 | IBIAM, Elem | | 2-5 | 0-0 | 0-0 | 3 | 1 | 4 | 1 | 4 | 0 | 2 | 0 | 0 | 8 |
| | Team | | | | | 0 | 2 | 2 | | | | 1 | | | |
| | Totals | | 25-63 | 1-6 | 14-24 | 15 | 25 4 | 40 | 19 | 65 | 11 | 12 | 1 | 14 | 200 |
| 3FG | 6 % 1st Half: 17-34 50.0 6 % 1st Half: 1-2 50.0 7 % 1st Half: 8-14 57.1 | % 2nd | half: 0 | -29 27.6 -4 0.0 -10 60.0 | % Gan | ne: | 5-63 1-6 4-24 | 16. | 7% | | | | | | Deadball Lebounds 5 |
| Cle | emson 48 • 2-1 | | Tatal | 2 Dt- | | D - 4 | | - | | | | | | | |

Total 3-Ptr Rebounds Player FG-FGA FG-FGA FT-FTA Off Def Tot PF TΡ А TO Blk Stl Min Pauldo,Shaniqua 0 3 1 7 1 2 4 1 0 2 9 4 14 11 27 36 0 44 1-2 0-1 0-1 3 0 2 2 3 4 2 0 6 3 4 1 0 1 3 Mason,Lindsey Lindsay,Chelsea Dixon,Nikki 3-6 1-4 31 с 0-0 0-0 0-5 0-1 0-0 0-0 0-0 3-4 2-3 2-6 0-0 0-0 3-4 0-0 8 3 02 g g 2 2 2 6 3 6-12 2-5 1-4 4-11 37 33 14 26 1 21 3 2 5 9 3 3 3 3 3 3 14 4 2 11 2 23 Dunn,Chancie 0 g 05 Gramlich, Kelly 3 3 Pettaway,Quinyotta Ford,Natiece 1 12 34 1 1-3 0 0 2 2 16 Team Totals 0 <u>1</u> <u>1</u> 0-7 10-18 9 28 37 20 19-47 48 11 22 11 4 200 FG % 1st Half: 12-24 50.0% 2nd half: 7-23 30.4% 3FG % 1st Half: 0-4 0.0% 2nd half: 0-3 0.0% FT % 1st Half: 2-6 33.3% 2nd half: 8-12 66.7% Game: 19-47 40.4% Game: 0-7 0.0% Game: 10-18 55.6% Deadball Rebounds 2 Officials: Carla Fountain, Ed Novak, Cameron Inouye Technical fouls: South Carolina-None. Clemson-Dixon,Nikki. Attendance: 938

| | | | Tota | | | | ooun | ds . | | | | | | | |
|-----|---|-------|--------------------|-----------|---------|--------------|-------|------|-------------|---------|----|-------------|------|----------|---------------------|
| ## | Player | | FG-FG | A FG-FGA | FT-FTA | Off | Def | Tot | PF | TP | Α | то | Blk | Stl | Min |
| 24 | SANDERS, Jasmine | f | 2-3 | 0-0 | 0-0 | 0 | 4 | 4 | 3 | 4 | 0 | 1 | 0 | 2 | 22 |
| 55 | ROBERTSON, Nadra | С | 5-7 | 0-0 | 0-1 | 5 | 5 | 10 | 3 | 10 | 1 | 3 | 2 | 1 | 28 |
| 14 | WATKINS, Nesfayia | g | 0-3 | 0-1 | 4-4 | 2 | 2 | 4 | 1 | 4 | 1 | 1 | 0 | 0 | 28 |
| 22 | DAVIS, Shundray | g | 5-17 | 1-2 | 0-0 | 2 | 5 | 7 | 4 | 11 | 1 | 2 | 0 | 3 | 35 |
| 23 | TOBAR, Whiguitta | q | 7-20 | | 5-6 | 3 | 2 | 5 | 2 | 20 | 0 | 6 | 2 | 1 | 37 |
| 03 | STRICKLAND, Alyssa | 5 | 0-1 | 0-0 | 0-0 | 0 | 0 | 0 | 0 | 0 | 0 | 0 | 0 | 0 | 1 |
| 12 | SIPPAL, Taylor | | 0-0 | 0-0 | 0-0 | Ő | õ | õ | õ | Ő | õ | 2 | Ő | õ | 1 |
| 20 | FAUNTLEROY, Kierster | 1 | 0-0 | 0-0 | 2-2 | Ő | Ő | Ő | 2 | 2 | Ő | 1 | Ő | Ő | 11 |
| 25 | ONEAL, Danielle | | 1-6 | 0-2 | 0-0 | 2 | 0 | 2 | 2 | 2 | 0 | 1 | 0 | 2 | 17 |
| 33 | WILLIAMS, Gabrielle | | 0-2 | 0-0 | 0-0 | 2 | 1 | 3 | 4 | 0 | 2 | 0 | 1 | 0 | 13 |
| 44 | FARRIS, Shatavia | | 0-1 | 0-0 | 0-0 | 1 | Ô | 1 | 0 | Ő | 0 | õ | Ô | õ | 7 |
| | Team | | 01 | | | 3 | 2 | 5 | Ŭ | 0 | Ŭ | 1 | Ŭ | Ŭ | |
| | Totals | | 20-6 | 0 2-10 | 11-13 | 20 | 21 | 41 | 21 | 53 | 5 | 18 | 5 | 9 | 200 |
| | | | | | • | | | | | | - | | - | - | |
| | % 1st Half: 9-28 32.1% % 1st Half: 1-4 25.0% | | d half: d half: | 11-32 34. | | ne: 2 ne: | | | .3% | | | | | | Deadball ebounds |
| | % 1st Half: 5-7 71.4% | | d half: | | | ne: 1 | | | | | | | | | 3,1 |
| | , 10 10 CHAIN 5 7 7 11 7 | | | 00 10 | 0.0 00. | | | | .0 /0 | | | | | | |
| So | uth Carolina 60 • 2-0 | כ | | | | | | | | | | | | | |
| | | | Tota | 3-Ptr | | Rel | ooun | ds | | | | | | | |
| ## | Player | | FG-FG | A FG-FGA | FT-FTA | Off | Def | Tot | PF | ΤP | Α | то | Blk | Stl | Min |
| 12 | STEPHENS, Charenee | f | 0-0 | 0-0 | 0-0 | 0 | 1 | 1 | 0 | 0 | 0 | 1 | 0 | 0 | 5 |
| 03 | WALKER, Ieasia | g | 4-7 | 0-1 | 5-8 | 2 | 3 | 5 | 3 | 13 | 1 | 3 | 2 | 3 | 34 |
| 05 | GRANT, Markeshia | g | 0-5 | 0-3 | 1-2 | 2 | 0 | 2 | 0 | 1 | 6 | 2 | 1 | 2 | 27 |
| 11 | SUTTON, La'Keisha | g | 5-15 | 1-5 | 2-2 | 3 | 3 | 6 | 3 | 13 | 4 | 2 | 0 | 0 | 36 |
| 22 | NEWTON, Courtney | g | 2-4 | 2-4 | 0-0 | 0 | 1 | 1 | 2 | 6 | 0 | 0 | 0 | 2 | 16 |
| 01 | WILSON, Ebony | | 0-0 | 0-0 | 0-0 | 0 | 1 | 1 | 0 | 0 | 0 | 0 | 1 | 0 | 12 |
| 20 | WHITE, Sancheon | | 0-4 | 0-2 | 0-0 | 0 | 1 | 1 | 1 | 0 | 0 | 0 | 0 | 0 | 8 |
| 21 | BRUNER, Ashley | | 7-16 | 6 0-0 | 1-3 | 5 | 3 | 8 | 4 | 15 | 2 | 1 | 3 | 4 | 32 |
| 23 | ROY, Tina | | 0-1 | 0-1 | 0-0 | 1 | 0 | 1 | 0 | 0 | 0 | 0 | 0 | 0 | 5 |
| 24 | WELCH, Aleighsa | | 4-6 | 0-0 | 4-6 | 4 | 5 | 9 | 1 | 12 | 1 | 2 | 1 | 0 | 21 |
| 33 | IBIAM, Elem | | 0-2 | 0-0 | 0-0 | 1 | 0 | 1 | 0 | 0 | 0 | 2 | 1 | 0 | 4 |
| | Team | | | | | 3 | 0 | 3 | | | | | | | |
| | Totals | | 22-6 | 0 3-16 | 13-21 | 21 | 18 | 39 | 14 | 60 | 14 | 13 | 9 | 11 | 200 |
| FC | % 1st Half: 13-36 36.1% | | d half: | 9-24 37. | E0/ Car | ne: 2 | | | 70/ | | | | | | Deadball |
| | % 1st Half: 3-12 25.0% | | d half: | | | ne: 2 | | | .8% | | | | | | ebounds |
| | % 1st Half: 1-2 50.0% | | | 12-19 63. | | ne: 1 | | | | | | | | | 3,1 |
| | | | | | | | | | | | | | | | |
| | ials: Dee Kantner, Denise E nical fouls: Alabama A&M-N | | | | | | | | | | | | | | |
| | nical fouls: Alabama A&M-r ndance: 2118 | uone. | Journ C | | ie. | | | | | | | | | | |
| | | | | | | | | | | | | | | | |
| | re by periods | 1st | 2nd | Total | | | | | In | 0 | | 2nd | | ast | |
| | ama A&M | 24 | 29 | 53 | | | Point | | Paint 30 | T/ 1 | | Chanc 24 | e Br | eak 6 | Bench 4 |
| Sou | th Carolina | 30 | 30 | 60 | | | SC | - | 38 | 1 | | 12 | | 8 | 27 |
| | | | | | | | | | | | | | | | |

Last FG - AAMU 2nd-00:38, SC 2nd-03:32. Largest lead - AAMU by 3 1st-18:00, SC by 15 1st-08:17.



Official Basketball Box Score -- Game Totals -- Final Statistics #11/12 Penn State vs South Carolina 11/20/11 3 p.m. at Columbia, S.C./Colonial Life Arena

#11/12 Penn State 55 • 3-1

| <i>m</i> ± | 1/11 / chill State 55 + 1 | | - | | | | | | | | | | | | |
|-------------------|---------------------------|-----|--------|--------------------------------|--------|-----------------------|------|-----|-------------------|----|----|----|-----|-----|--------------------------|
| | | | Total | 3-Ptr | | Rel | ooun | ds | | | | | | | |
| ## | Player | | FG-FGA | FG-FGA | FT-FTA | Off | Def | Tot | PF | TP | Α | то | Blk | Stl | Min |
| 23 | EDWARDS, Ariel | f | 5-7 | 0-1 | 0-0 | 1 | 6 | 7 | 3 | 10 | 1 | 4 | 0 | 1 | 31 |
| 54 | GREENE, Nikki | с | 2-4 | 0-0 | 1-2 | 1 | 3 | 4 | 4 | 5 | 1 | 3 | 1 | 0 | 19 |
| 12 | GRAY, Zhaque | g | 1-5 | 0-1 | 4-4 | 0 | 4 | 4 | 2 | 6 | 2 | 1 | 1 | 1 | 38 |
| 20 | BENTLEY, Alex | g | 1-4 | 0-0 | 4-4 | 0 | 2 | 2 | 2 | 6 | 3 | 7 | 0 | 1 | 32 |
| 33 | LUCAS, Maggie | g | 7-13 | 0-4 | 4-4 | 0 | 2 | 2 | 2 | 18 | 2 | 2 | 0 | 1 | 38 |
| 05 | EAST, Talia | | 3-6 | 0-0 | 0-0 | 1 | 14 | 15 | 2 | 6 | 0 | 3 | 7 | 1 | 29 |
| 25 | STUDEVENT, Gizelle | | 0-0 | 0-0 | 0-0 | 0 | 1 | 1 | 0 | 0 | 1 | 2 | 0 | 1 | 5 |
| 40 | WOLFE, Marisa | | 2-3 | 0-0 | 0-0 | 0 | 0 | 0 | 1 | 4 | 0 | 0 | 0 | 0 | 7 |
| 44 | WALDNER, Tori | | 0-0 | 0-0 | 0-0 | 0 | 0 | 0 | 0 | 0 | 0 | 1 | 0 | 0 | 1 |
| | Team | | | | | 2 | 2 | 4 | | | | | | | |
| | Totals | | 21-42 | 0-6 | 13-14 | 5 | 34 | 39 | 16 | 55 | 10 | 23 | 9 | 6 | 200 |
| 3FG | 6 % 1st Half: 0-2 0.0% | 2nd | | -20 50.0 -4 0.0 -10 90.0 | % Gan | ne: 2 ne: ne: 1 | 0-6 | 0 | .0% .0% .9% | | | | | | Deadball ebounds 0 |

South Carolina 50 • 3-1

| | | | Total | 3-Ptr | | Rel | ooun | ds | | | | | | | |
|-------|----------------------------------|-----|------------|----------|---------|-------|-----------|-----|----------|-----|-----|---------|-----|--------|----------|
| ## | Player | | FG-FGA | FG-FGA | FT-FTA | Off | Def | Tot | PF | TP | А | то | Blk | Stl | Min |
| 12 | STEPHENS, Charenee | f | 1-3 | 0-0 | 2-3 | 5 | 3 | 8 | 0 | 4 | 0 | 2 | 0 | 1 | 19 |
| 03 | WALKER, Ieasia | g | 6-20 | 3-9 | 0-0 | 1 | 3 | 4 | 1 | 15 | 1 | 1 | 0 | 5 | 38 |
| 05 | | g | 3-12 | 1-8 | 0-0 | 0 | 0 | 0 | 3 | 7 | 2 | 0 | 0 | 1 | 33 |
| 11 | | g | 2-17 | 1-4 | 2-2 | 2 | 0 | 2 | 1 | 7 | 3 | 2 | 1 | 0 | 30 |
| 22 | | g | 0-1 | 0-1 | 0-0 | 0 | 0 | 0 | 1 | 0 | 0 | 1 | 0 | 0 | 10 |
| 01 | WILSON, Ebony | | 0-0 | 0-0 | 0-0 | 0 | 0 | 0 | 2 | 0 | 0 | 0 | 0 | 0 | 1 |
| 20 | WHITE, Sancheon | | 0-4 | 0-1 | 1-2 | 2 | 0 | 2 | 2 | 1 | 0 | 0 | 0 | 1 | 12 |
| 21 | BRUNER, Ashley | | 4-8 | 0-0 | 1-3 | 9 | 9 | 18 | 3 | 9 | 2 | 2 | 2 | 1 | 30 |
| 23 | ROY, Tina | | 2-7 | 1-6 | 0-0 | 0 | 0 | 0 | 0 | 5 | 0 | 0 | 0 | 0 | 7 |
| 24 | WELCH, Aleighsa | | 1-4 | 0-0 | 0-0 | 6 | 0 | 6 | 2 | 2 | 0 | 0 | 0 | 1 | 20 |
| | Team | | | | | 0 | 0 | 0 | | | | 2 | | | |
| | Totals | | 19-76 | 6-29 | 6-10 | 25 | 15 | 40 | 15 | 50 | 8 | 10 | 3 | 10 | 200 |
| FG | % 1st Half: 9-38 23.7% 2 | nd | half: 10 | -38 26.3 | % Gan | ne: 1 | 9-76 | 25 | .0% | | | | | | Deadball |
| | | | | 17 23.5 | | | 6-29 | | .7% | | | | | R | ebounds |
| FT | % 1st Half: 2-3 66.7% 2 | nd | half: 4 | -7 57.1 | .% Gan | ne: | 6-10 | 60 | .0% | | | | | | 2,2 |
| Offic | ials: Beverly Roberts, Eric Brew | /to | n, Felicia | Grinter | | | | | | | | | | | |
| Tech | nical fouls: #11/12 Penn State | | | | a-None. | | | | | | | | | | |
| Atte | ndance: 2391 | | | | | | | | | | | | | | |
| Sco | re by periods 1s | t | 2nd To | otal | | | | | In | Of | f | 2nd | Fa | ast | |
| | /12 Penn State 26 | 5 | 29 | 55 | | | Point | ts | Paint | Т/0 | o c | Chanc | | | Bench |
| | th Carolina 22 | 2 | 28 | 50 | | | PSU SC | | 26 20 | 8 | , | 3 16 | | 4 2 | 10 17 |
| | | _ | | | | | | | | - ' | | | | - | |

Last FG - PSU 2nd-00:23, SC 2nd-05:47. I aroest lead - PSU by 6 1st-00:50, SC by 8 2nd-06:40.

| 16 | 2 | 17 |
|----|---|--------------|
| | | |
| | | d - 4 times. |

Score tied - 1 time. Lead changed - 5 times.



Official Basketball Box Score -- Game Totals -- Final Statistics Coll. of Charleston vs South Carolina 11/23/11 7 p.m. at Columbia, S.C./Colonial Life Arena



Presbyterian 24 • 2-4

PIETROWSKI, Mariah SMITH, Sherece DAVID, Dria FOTHERGILL, Devin

Player

51

03

05

20

24

Official Basketball Box Score -- Game Totals -- Final Statistics Presbyterian vs South Carolina 11/27/11 1 p.m. at Columbia, S.C./Colonial Life Arena

0-0

0-0

1-1 0-1

0-1

FG-FGA FG-FGA FT-FTA Off Def Tot PF

0-0 0-1

0-2 2-4 0

0-0 0 3

Rehounds

2 5 1 0 2 8

1 5

1 0

0

3

1 5 3 1 7 2 1 7 1 4 0

0 0

Total 3-Ptr

1-9 4-8

0-1

g g 3-3 0-4

g



28 28

32 27

Stl Min

1 1

 A
 TO
 Blk

 1
 2
 0

 0
 1
 0

 1
 7
 0

TP

| Co | II. of Charlestor | 140 • 1 | -3 | | | | | | | | | | | | | |
|-----|--|---------|-----|---------|--------------------------------|--------|-----|----------------------|-----|-------------------|----|---|----|-----|-----|--------------------------|
| | | | | Total | 3-Ptr | | Ret | ooun | ds | | | | | | | |
| ## | Player | | | FG-FGA | FG-FGA | FT-FTA | Off | Def | Tot | PF | TP | Α | то | Blk | Stl | Min |
| 05 | Cathryn Hardy | | f | 1-8 | 0-2 | 6-7 | 1 | 4 | 5 | 4 | 8 | 0 | 2 | 0 | 3 | 33 |
| 11 | Christy Hewatt | | f | 2-9 | 1-3 | 0-3 | 3 | 1 | 4 | 2 | 5 | 1 | 3 | 0 | 1 | 32 |
| 55 | Latisha Harris | | с | 2-2 | 0-0 | 1-2 | 1 | 5 | 6 | 4 | 5 | 0 | 3 | 1 | 1 | 17 |
| 22 | Jillian Brown | | g | 0-2 | 0-0 | 0-3 | 0 | 2 | 2 | 0 | 0 | 7 | 8 | 0 | 2 | 38 |
| 32 | Megan Fischer | | g | 4-11 | 2-5 | 0-0 | 1 | 0 | 1 | 3 | 10 | 0 | 4 | 0 | 1 | 32 |
| 02 | Deidre Ramer | | | 3-5 | 0-1 | 0-0 | 1 | 3 | 4 | 3 | 6 | 0 | 3 | 0 | 1 | 15 |
| 20 | Brittany Johnson | n | | 2-4 | 0-0 | 0-0 | 1 | 1 | 2 | 2 | 4 | 1 | 2 | 0 | 0 | 20 |
| 30 | Mikaela Hopkins | | | 1-4 | 0-0 | 0-0 | 3 | 2 | 5 | 2 | 2 | 0 | 2 | 0 | 0 | 13 |
| | Team | | | | | | 1 | 1 | 2 | | | | 2 | | | |
| | Totals | | | 15-45 | 3-11 | 7-15 | 12 | 19 | 31 | 20 | 40 | 9 | 29 | 1 | 9 | 200 |
| 3F0 | 5 % 1st Half: 8-21 5 % 1st Half: 2-5 F % 1st Half: 3-4 | 40.0% | 2nc | half: 1 | -24 29.2 6 16.7 -11 36.4 | % Gan | | 5-45 3-11 7-15 | 27 | .3% .3% .7% | | | | | | Deadball ebounds 5 |

South Carolina 59 • 4-1

aulastan 40 a 1 3

| uth Carolina 59 • 4-1 | | | | | | | | | | | | | | |
|---|---|---|--|--|---|--|--|--|--|--|---|--|---|--|
| | | Total | 3-Ptr | | Reb | oun | ds | | | | | | | |
| Player | | FG-FGA | FG-FGA | FT-FTA | Off | Def | Tot | PF | TP | Α | то | Blk | Stl | Min |
| STEPHENS, Charenee | f | 1-4 | 0-0 | 3-4 | 3 | 1 | 4 | 0 | 5 | 0 | 0 | 0 | 1 | 16 |
| WALKER, Ieasia | g | 1-4 | 0-2 | 0-0 | 2 | 0 | | 1 | | | 7 | 0 | 3 | 25 |
| GRANT, Markeshia | g | 6-14 | 0-4 | 2-3 | | | | - | | | | | 1 | 24 |
| SUTTON, La'Keisha | g | 1-10 | 1-6 | 0-0 | 1 | 1 | 2 | 0 | | 2 | 2 | 0 | 1 | 24 |
| NEWTON, Courtney | g | 0-1 | 0-1 | 0-0 | | | | _ | | | 1 | | 1 | 13 |
| SELLERS, Imani | | 0-1 | 0-1 | 0-2 | 0 | 0 | | 1 | | 0 | 0 | 0 | 0 | 3 |
| WILSON, Ebony | | 0-1 | 0-0 | 3-6 | 1 | 1 | | 1 | | 0 | 1 | 0 | 1 | 15 |
| WHITE, Sancheon | | 0-3 | 0-1 | 1-2 | 1 | 0 | 1 | 1 | 1 | 0 | 1 | 0 | 0 | 12 |
| BRUNER, Ashley | | 5-7 | 0-0 | 3-4 | 7 | 2 | | 2 | 13 | 1 | 3 | 2 | 4 | 19 |
| ROY, Tina | | 2-8 | 2-6 | 3-4 | 1 | 2 | | 0 | 9 | 0 | 1 | 0 | 1 | 16 |
| WELCH, Aleighsa | | 1-3 | 0-0 | 3-4 | 5 | 4 | | 2 | 5 | 0 | 2 | 1 | 0 | 17 |
| DECHEVA, Pamela | | 0-0 | 0-0 | 0-0 | 0 | 0 | 0 | 1 | 0 | 0 | 0 | 0 | 0 | 5 |
| IBIAM, Elem | | 1-2 | 0-0 | 2-2 | 2 | 2 | 4 | 2 | 4 | 0 | 1 | 0 | 0 | 11 |
| Team | | | | | 2 | 1 | 3 | | | | 1 | | | |
| Totals | | 18-58 | 3-21 | 20-31 | 27 | 20 | 47 | 14 | 59 | 8 | 22 | 3 | 13 | 200 |
| 5 % 1st Half: 2-10 20.0% 2 7 % 1st Half: 6-9 66.7% 2 cials: Bryan Entertline, Mary Da nnical fouls: Coll. of Charleston- | nd nd | half: 1- half: 14 Melanie D | -11 9.1 -22 63.6 avis | % Gan % Gan | ne: 3 | 3-21 | 14 | .3% | | | | | | Deadball ebounds 5,1 |
| | Player STEPHENS, Charenee WALKER, Ieasia GRANT, Markeshia SUTTON, La'Keisha NEWTON, Courtney SELLERS, Imani WILSON, Ebony WHITE, Sancheon BRUNER, Ashley ROY, Tina WELCH, Aleighsa DECHEVA, Pamela IBIAM, Elem Team Totals 3 % 1st Half: 7-28 25.0% 2 3 % 1st Half: 7-28 25.0% 2 3 % 1st Half: 6-9 66.7% 2 5 % 1st Half: 6-9 66.7% 2 | Player STEPHENS, Charenee f WALKER, Ieasia g GRANT, Markeshia g SUTTON, La'Keisha g NEWTON, Courtney g SELLERS, Imani WILSON, Ebony WHITE, Sancheon BRUNER, Ashley ROY, Tina WELCH, Aleighsa DECHEVA, Pamela IBIAM, Elem Team Totals 5 % 1st Half: 7-28 25.0% 2nd 5 % 1st Half: 2-10 20.0% 2nd 7 % 1st Half: 2-20.0% 2nd 6 % 1st Half: 2-20.0% 2nd 7 % 1st Half: 2-2 | Player Total Player FG-FGA STEPHENS, Charenee f 1-4 WALKER, Ieasia g WALKER, Ieasia g 1-4 GRANT, Markeshia g 6-14 SUTTON, La'Keisha g 1-10 NEWTON, Courtney g 0-1 WHISON, Ebony 0-1 1 WHISON, Ebony 0-1 1 WHISON, Ashley 5-7 7 ROY, Tina 2-8 1-3 DECHEVA, Ashley 5-7 1-3 DECHEVA, Pamela 0-0 1 BIAM, Elem 1-2 2-8 Totals 18-58 3 % ist half: 2-10 3 % ist half: 2-10 20.0% 2nd half: 11 5 % ist half: 2-10 20.0% 2nd half: 14 Cials: 5-7% 2nd half: 14 5 % ist half: 2-10 20.0% 2nd half: 14 Cials: 6-0 6.7% 2nd half: 14 Cials: 5-78 6.7% 2nd half: 14< | Total 3-Ptr Player FG-FGA FG-FGA STEPHENS, Charenee f 1-4 0-0 WALKER, Ieasia g 1-4 0-2 GRANT, Markeshia g 6-14 0-4 SUTTON, La'Keisha g 1-10 1-6 NEWTON, Courtney g 0-1 0-1 SELLERS, Imani g 0-1 0-1 WILSON, Ebony 0-1 0-1 0-1 BRUNER, Ashley 5-7 0-0 ROY, Tina 2-8 2-6 WELCH, Aleighsa 1-3 0-0 0-0 1BAM, Elem 1-2 0-0 Team 1-2 0-0 18-58 3-21 36/:3 % Ist Half: 7-28 25.0% 2nd half: 1-11 9: 34:51 1-11 9: 34:51 1-11 1-11 36/:7 3/:3 % Ist Half: 2-10 20:0% 2nd half: 1-11 1-11 1-11 36/:7 3/:3 % Ist Half: 2-10 20:0% 2nd half: 1-11 1-11 1-11 1' 1' 36/:7 3/:5 % Ist Half: 1-20 20:0% 2nd | Total 3-Ptr Player FG-FGA FG-FGA FF-FTA STEPHENS, Charenee f 1-4 0-0 3-4 WALKER, Ieasia g 1-10 1-6 0-0 GRANT, Markeshia g 1-10 1-6 0-0 SUTTON, La'Keisha g 1-10 1-6 0-0 SELLERS, Imani 0-1 0-1 0-1 0-2 WILSON, Ebony 0-1 0-1 0-0 3-6 WHUCH, Ashley 5-7 0-0 3-4 ROY, Tina 2-8 2-6 3-4 WELCH, Aleighsa 1-3 0-0 3-6 0-0 1-0 1-2 WELCH, Aleighsa 1-3 0-0 3-4 2-0 2-2 3-4 Totals 18-58 3-21 20- | Total 3-Ptr Reb Player FG-FGA FG-FGA | Player Total 3-Ptr Reboun Player FG-FGA FG-FGA FT-FTA Off Def STEPHENS, Charenee f 1-4 0-0 3-4 3 1 WALKER, Ieasia g 1-4 0-0 3-4 3 1 WALKER, Ieasia g 1-4 0-0 3-4 3 1 WALKER, Ieasia g 1-4 0-2 0-0 2 0 GRANT, Markeshia g 1-10 1-6 0-0 1 1 NEWTON, Courtney g 0-1 0-1 0-2 0 0 SELLERS, Imani 0-1 0-1 0-2 0 0 0 1-2 1 0 BRUNER, Ashley 5-7 0-0 3-4 1 2 2 2 0 0 0 0 0 0 0 0 0 0 0 0 0 0 0 0 0 0 | Total 3-Ptr Rebounds Player FG-FGA FG-FGA FG-FGA FG-MA STEPHENS, Charenee f 1-4 0-0 3-4 3 1 WALKER, Ieasia g 1-4 0-0 3-4 3 1 4 WALKER, Ieasia g 1-4 0-2 0-0 2 0 2 GRANT, Markeshia g 6-14 0-4 2-3 2 3 2 3 S SUTTON, La'Keisha g 0-1 0-4 2-3 2 3 S S S S S 1 1 D C 0 0 3 S S S S 1 1 D O 0 3 S <t< td=""><td>Player Total 3-Ptr Rebounds Player FG-FGA FG-FGA FT-FTA Off Def Tot PF STEPHENS, Charence f 1-4 0-0 3-4 3 1 4 0 WALKER, Ieasia g 1-4 0-2 0-0 2 0 2 1 GRANT, Markeshia g 6-14 0-4 2-3 2 3 5 1 SUTTON, La'Keisha g 0-1 0-4 2-3 2 3 2 SELLERS, Imani 0-1 1 0-0 0 3 3 2 SELLERS, Imani 0-1 0-1 0-0 3 3 2 ROY, Tina 2-8 2-6 3-4 1 2 3 0 WELCH, Aleighsa 1-3 0-0 3-4 7 2 2 2 2 4 2 DECHEVA, Pamela 0-0 0-0 3-6.74 5 4 2<td>Total 3-Ptr Rebounds Player FG-FGA FG-FGA FT-FTA Off Def Tot PF TP STEPHENS, Charenee f 1-4 0-0 3-4 3 1 4 0 5 WALKER, Ieasia g 1-4 0-2 0-2 2 2 1 2 GRANT, Markeshia g 6-14 0-4 2-3 2 3 5 1 14 SUTTON, La'Keisha g 6-14 0-4 2-3 2 3 5 1 14 SUTTON, La'Keisha g 0-1 0-1 0-0 1 2 3 2 0 3 SELLERS, Imani 0-1 0-1 0-2 0 0 1<!--</td--><td>Total 3-Ptr Rebounds Player FG-FGA FG-FGA FT-FTA Off Def Tot PF TP A STEPHENS, Charence f 1-4 0-0 3-4 3 1 4 0 5 0 WALKER, Ieasia g 1-4 0-2 0-2 2 2 1 2 3 5 1 14 2 GRANT, Markeshia g 6-14 0-4 2-3 2 3 5 1 14 2 SUTTON, La'Keisha g 0-1 0-1 0-0 3 3 2 0 0 1 0 0 1 14 2 1 3 0 0 0 1 0 0 0 1 0 0 0 1 0 0 0 1 0 0 0 0 0 0 0 0 0 0 0 0 0 0 0</td></td></td></t<> <td>Total 3-Ptr Rebounds Player FG-FGA FG-FGA FT-FTA Off Def Tot PF TP A TO STEPHENS, Charenee f 1-4 0-0 3-4 3 1 4 0 5 0 0 WALKER, Ieasia g 1-4 0-2 0-2 2 2 1 2 3 7 GRANT, Markeshia g 6-14 0-4 2-3 2 3 5 1 14 2 2 SUTTON, La'Keisha g 0-1 0-1 0-0 3 3 2 0 0 1 0 0 0 1 0 0 0 0 1 0 0 0 1 0 0 0 1 0 0 0 0 1 0 0 0 0 1 0 0 0 0 1 0 0 0 1 1 0<td>Total 3-Ptr Rebounds Player FG-FGA FG-FGA FT-FA Off Def Tot PF TP A TO Bik STEPHENS, Charenee f 1-4 0-0 3-4 3 1 4 0 5 0 0 0 WALKER, Ieasia g 1-4 0-2 0-2 2 2 1 2 3 7 0 GRANT, Markeshia g 6-14 0-4 2-3 2 3 5 1 14 2 0 2 0 3 2 0 0 1 2 0 3 2 0 0 1 0<td>Total 3-Ptr Rebounds Player FG-FGA FG-FGA FT-FTA Off Def Tot PF TP A TO Bik Sti STEPHENS, Charenee f 1-4 0-0 3-4 3 1 4 0 5 0 0 0 1 WALKER, Ieasia g 1-4 0-2 0-2 2 2 1 2 3 7 0 3 GRANT, Markeshia g 6-14 0-4 2-3 2 3 5 1 14 2 2 0 1 2 1 2 2 0 1 0 0 3 2 0 1 0 1 0</td></td></td> | Player Total 3-Ptr Rebounds Player FG-FGA FG-FGA FT-FTA Off Def Tot PF STEPHENS, Charence f 1-4 0-0 3-4 3 1 4 0 WALKER, Ieasia g 1-4 0-2 0-0 2 0 2 1 GRANT, Markeshia g 6-14 0-4 2-3 2 3 5 1 SUTTON, La'Keisha g 0-1 0-4 2-3 2 3 2 SELLERS, Imani 0-1 1 0-0 0 3 3 2 SELLERS, Imani 0-1 0-1 0-0 3 3 2 ROY, Tina 2-8 2-6 3-4 1 2 3 0 WELCH, Aleighsa 1-3 0-0 3-4 7 2 2 2 2 4 2 DECHEVA, Pamela 0-0 0-0 3-6.74 5 4 2 <td>Total 3-Ptr Rebounds Player FG-FGA FG-FGA FT-FTA Off Def Tot PF TP STEPHENS, Charenee f 1-4 0-0 3-4 3 1 4 0 5 WALKER, Ieasia g 1-4 0-2 0-2 2 2 1 2 GRANT, Markeshia g 6-14 0-4 2-3 2 3 5 1 14 SUTTON, La'Keisha g 6-14 0-4 2-3 2 3 5 1 14 SUTTON, La'Keisha g 0-1 0-1 0-0 1 2 3 2 0 3 SELLERS, Imani 0-1 0-1 0-2 0 0 1<!--</td--><td>Total 3-Ptr Rebounds Player FG-FGA FG-FGA FT-FTA Off Def Tot PF TP A STEPHENS, Charence f 1-4 0-0 3-4 3 1 4 0 5 0 WALKER, Ieasia g 1-4 0-2 0-2 2 2 1 2 3 5 1 14 2 GRANT, Markeshia g 6-14 0-4 2-3 2 3 5 1 14 2 SUTTON, La'Keisha g 0-1 0-1 0-0 3 3 2 0 0 1 0 0 1 14 2 1 3 0 0 0 1 0 0 0 1 0 0 0 1 0 0 0 1 0 0 0 0 0 0 0 0 0 0 0 0 0 0 0</td></td> | Total 3-Ptr Rebounds Player FG-FGA FG-FGA FT-FTA Off Def Tot PF TP STEPHENS, Charenee f 1-4 0-0 3-4 3 1 4 0 5 WALKER, Ieasia g 1-4 0-2 0-2 2 2 1 2 GRANT, Markeshia g 6-14 0-4 2-3 2 3 5 1 14 SUTTON, La'Keisha g 6-14 0-4 2-3 2 3 5 1 14 SUTTON, La'Keisha g 0-1 0-1 0-0 1 2 3 2 0 3 SELLERS, Imani 0-1 0-1 0-2 0 0 1 </td <td>Total 3-Ptr Rebounds Player FG-FGA FG-FGA FT-FTA Off Def Tot PF TP A STEPHENS, Charence f 1-4 0-0 3-4 3 1 4 0 5 0 WALKER, Ieasia g 1-4 0-2 0-2 2 2 1 2 3 5 1 14 2 GRANT, Markeshia g 6-14 0-4 2-3 2 3 5 1 14 2 SUTTON, La'Keisha g 0-1 0-1 0-0 3 3 2 0 0 1 0 0 1 14 2 1 3 0 0 0 1 0 0 0 1 0 0 0 1 0 0 0 1 0 0 0 0 0 0 0 0 0 0 0 0 0 0 0</td> | Total 3-Ptr Rebounds Player FG-FGA FG-FGA FT-FTA Off Def Tot PF TP A STEPHENS, Charence f 1-4 0-0 3-4 3 1 4 0 5 0 WALKER, Ieasia g 1-4 0-2 0-2 2 2 1 2 3 5 1 14 2 GRANT, Markeshia g 6-14 0-4 2-3 2 3 5 1 14 2 SUTTON, La'Keisha g 0-1 0-1 0-0 3 3 2 0 0 1 0 0 1 14 2 1 3 0 0 0 1 0 0 0 1 0 0 0 1 0 0 0 1 0 0 0 0 0 0 0 0 0 0 0 0 0 0 0 | Total 3-Ptr Rebounds Player FG-FGA FG-FGA FT-FTA Off Def Tot PF TP A TO STEPHENS, Charenee f 1-4 0-0 3-4 3 1 4 0 5 0 0 WALKER, Ieasia g 1-4 0-2 0-2 2 2 1 2 3 7 GRANT, Markeshia g 6-14 0-4 2-3 2 3 5 1 14 2 2 SUTTON, La'Keisha g 0-1 0-1 0-0 3 3 2 0 0 1 0 0 0 1 0 0 0 0 1 0 0 0 1 0 0 0 1 0 0 0 0 1 0 0 0 0 1 0 0 0 0 1 0 0 0 1 1 0 <td>Total 3-Ptr Rebounds Player FG-FGA FG-FGA FT-FA Off Def Tot PF TP A TO Bik STEPHENS, Charenee f 1-4 0-0 3-4 3 1 4 0 5 0 0 0 WALKER, Ieasia g 1-4 0-2 0-2 2 2 1 2 3 7 0 GRANT, Markeshia g 6-14 0-4 2-3 2 3 5 1 14 2 0 2 0 3 2 0 0 1 2 0 3 2 0 0 1 0<td>Total 3-Ptr Rebounds Player FG-FGA FG-FGA FT-FTA Off Def Tot PF TP A TO Bik Sti STEPHENS, Charenee f 1-4 0-0 3-4 3 1 4 0 5 0 0 0 1 WALKER, Ieasia g 1-4 0-2 0-2 2 2 1 2 3 7 0 3 GRANT, Markeshia g 6-14 0-4 2-3 2 3 5 1 14 2 2 0 1 2 1 2 2 0 1 0 0 3 2 0 1 0 1 0</td></td> | Total 3-Ptr Rebounds Player FG-FGA FG-FGA FT-FA Off Def Tot PF TP A TO Bik STEPHENS, Charenee f 1-4 0-0 3-4 3 1 4 0 5 0 0 0 WALKER, Ieasia g 1-4 0-2 0-2 2 2 1 2 3 7 0 GRANT, Markeshia g 6-14 0-4 2-3 2 3 5 1 14 2 0 2 0 3 2 0 0 1 2 0 3 2 0 0 1 0 <td>Total 3-Ptr Rebounds Player FG-FGA FG-FGA FT-FTA Off Def Tot PF TP A TO Bik Sti STEPHENS, Charenee f 1-4 0-0 3-4 3 1 4 0 5 0 0 0 1 WALKER, Ieasia g 1-4 0-2 0-2 2 2 1 2 3 7 0 3 GRANT, Markeshia g 6-14 0-4 2-3 2 3 5 1 14 2 2 0 1 2 1 2 2 0 1 0 0 3 2 0 1 0 1 0</td> | Total 3-Ptr Rebounds Player FG-FGA FG-FGA FT-FTA Off Def Tot PF TP A TO Bik Sti STEPHENS, Charenee f 1-4 0-0 3-4 3 1 4 0 5 0 0 0 1 WALKER, Ieasia g 1-4 0-2 0-2 2 2 1 2 3 7 0 3 GRANT, Markeshia g 6-14 0-4 2-3 2 3 5 1 14 2 2 0 1 2 1 2 2 0 1 0 0 3 2 0 1 0 1 0 |

| y periods 1st 2nd Total |
|------------------------------|
| Charleston 21 19 40 Points |
| arolina 22 37 59 COFC |

Official Basketball Box Score -- Game Totals -- Final Statistics South Carolina vs Xavier 11/30/11 7:00 p.m. at Cincinnati, Ohio (Cintas Center)

28 3 25 STEVENS, Kristen CARTER, Noelle 3 2 1 0 1 0 0 0 1 0 0-2 0-0 0-0 2 0 0 0 01 TAYLOR, Karlee PARKER, Chelsea BURNSIDE, Shonda 1 2 1 0 0 0 1 0 1 0 10 1-6 1 - 30-0 0 1 3 0 1 0 1 1 2 0 0 0-1 1-5 0-0 0-0 0-0 0-0 0 1 0 12 11 11 1 0 1 02 22 SCHAAF, Megan TOWERS-SOLIS, Olivia 0 0 0 0 0 23 0-1 0-0 0-0 0 0 0 0 3 3 0-0 0-0 0-0 0 õ 0 Õ 34 Team Totals 2 2 4 6 22 28 10-40 9 24 5 19 7 200 2-6 2-7 0 2nd half: 4-24 16.7% 2nd half: 1-5 20.0% 2nd half: 2-2 100.0
 FG % 1st Half:
 6-16
 37.5%
 2nd half:

 3FG % 1st Half:
 1-1
 100.0
 2nd half:

 FT % 1st Half:
 0-5
 0.0%
 2nd half:
 Game: 10-40 25.0% Game: 2-6 33.3% Game: 2-7 28.6% Deadball Rebounds South Carolina 52 • 5-1 Total 3-Ptr Rebounds
 ##
 Player

 12
 STEPHENS, Charenee

 03
 WALKER, Ieasia

 05
 GRANT, Markeshia

 11
 SUTTON, La'Keisha

 A
 TO
 Blk
 Stl
 Min

 0
 2
 0
 0
 11

 6
 2
 0
 2
 27

 0
 2
 0
 1
 18

 4
 4
 1
 2
 20
 FG-FGA FG-FGA FT-FTA Off Def Tot PF TP 0-2 1-7 0-0 0-0 0 6 4 0 1 0 3 2 0-0 0-2 2 0 1 0 1 0 1 0 2 1 0 0 0 0 2 6 2 1 5 3 6 0 2 3 0 0 2 1 2 0 g 2-6 1-3 2-2 0-2 0-0 0-0 0 0 g g 0 0-2 1-1 0-0 002 14 5 11 NEWTON, Courtney SELLERS, Imani 0-0 0-0 0 22 0-3 2 1 0 0 0 0 3 0 1-1 00 0-0 1-1 0-4 01 WILSON, Ebony WHITE, Sancheon 0-0 0 1 1 3 0 0 1 0 0-2 0-0 1-5 27 1 0 16 27 20 BRUNER, Ashley 5-9 4 11 21 10 1 4 3 0 3 23 ROY, Tina WELCH, Aleighsa 5-10 4-4 5-9 0-0 0-2 1-2 0 4 15 0 1 0 2 22 21 24 1 9 1 0 0 3 30 DECHEVA, Pamela 0-0 0-0 0-0 0 2 0 0 0 0 0 1 0 3 5 33 IBIAM, Elem 1-3 0-0 0-0 1 Team Totals 0 21-53 8-20 52 17 15 2-9 8 200 14 26 40 7 6
 FG % 1st Half:
 9-29
 31.0%
 2nd half:
 12-24
 50.0%

 3FG % 1st Half:
 3-10
 30.0%
 2nd half:
 5-10
 50.0%

 FT % 1st Half:
 1-4
 25.0%
 2nd half:
 1-5
 20.0%
 Game: 21-53 39.6% Deadball Rebounds 3,1 Game: 8-20 2-9 40.0% Game: Officials: Scott Yarbrough, Kim Thebo, Dave Pitock Technical fouls: Presbyterian-None. South Carolina-None Attendance: 1752
 1st
 2nd
 Total

 13
 11
 24

 22
 30
 52
 Score by periods
 Off
 2nd
 Fast

 T/O
 Chance
 Break

 4
 2
 0

 16
 7
 4
 In Paint 14 20 Points PC SC Bench 5 42 Presbyterian South Carolina

Last FG - PC 2nd-03:40, SC 2nd-01:13. Largest lead - PC by 2 1st-18:58, SC by 28 2nd-01:13.

Score tied - 2 times. Lead changed - 3 times.



| | | - | |
|-----|----|-----|---|
| 6 | h | | |
| | 11 | | |
| -67 | | - 2 | 1 |
| | | ÷. | |
| | | | |

| So | uth Carolina 67 • 6-1 | | | | | | | | | | | | | | |
|----|--|---|--------|--------|--------|-----|------|-----|----|----|---|----|-----|-----|-----|
| | | | Total | 3-Ptr | | Rel | boun | ds | | | | | | | |
| ## | Player | | FG-FGA | FG-FGA | FT-FTA | Off | Def | Tot | PF | TP | Α | то | Blk | Stl | Min |
| 12 | STEPHENS, Charenee | f | 0-2 | 0-0 | 0-0 | 2 | 3 | 5 | 0 | 0 | 0 | 0 | 1 | 0 | 16 |
| 22 | NEWTON, Courtney | f | 0-2 | 0-2 | 0-0 | 1 | 0 | 1 | 2 | 0 | 0 | 2 | 1 | 0 | 9 |
| 03 | WALKER, Ieasia | g | 0-6 | 0-0 | 0-0 | 0 | 2 | 2 | 2 | 0 | 0 | 1 | 0 | 1 | 25 |
| 05 | GRANT, Markeshia | g | 7-12 | 2-4 | 2-2 | 0 | 1 | 1 | 2 | 18 | 2 | 2 | 0 | 2 | 34 |
| 11 | SUTTON, La'Keisha | g | 4-7 | 0-1 | 2-5 | 0 | 1 | 1 | 5 | 10 | 5 | 5 | 0 | 1 | 33 |
| 20 | WHITE, Sancheon | | 4-5 | 0-0 | 2-3 | 1 | 2 | 3 | 2 | 10 | 0 | 1 | 1 | 1 | 15 |
| 21 | BRUNER, Ashley | | 2-5 | 0-0 | 4-11 | 0 | 2 | 2 | 3 | 8 | 1 | 3 | 0 | 3 | 22 |
| 23 | ROY, Tina | | 1-4 | 0-3 | 0-0 | 0 | 2 | 2 | 0 | 2 | 0 | 0 | 0 | 0 | 14 |
| 24 | WELCH, Aleighsa | | 3-4 | 0-0 | 10-15 | 6 | 2 | 8 | 1 | 16 | 1 | 1 | 2 | 3 | 23 |
| 33 | IBIAM, Elem | | 1-3 | 0-1 | 1-2 | 2 | 4 | 6 | 2 | 3 | 0 | 0 | 3 | 0 | 9 |
| | Team | | | | | 2 | 1 | 3 | | | | | | | |
| | Totals | | 22-50 | 2-11 | 21-38 | 14 | 20 | 34 | 19 | 67 | 9 | 15 | 8 | 11 | 200 |
| | FG % 1st Half: 12-28 42.9% 2nd half: 10-22 45.5% Game: 22-50 44.0% Deadball FG % 1st Half: 0-3 0.0% 2nd half: 2-8 25.0% Game: 2-11 18.2% Rebounds | | | | | | | | | | | | | | |

3FG % 1st Half: 0-3 0.0% 2nd half: 2-8 25.0% Game: 2-11 18.2% FT % 1st Half: 10-19 52.6% 2nd half: 11-19 57.9% Game: 21-38 55.3%

Total 3-Ptr

Xavier 56 • 1-4

| ## | Player | | FG-FGA | FG-FGA | FT-FTA | Off | Def | Tot | PF | TP | Α | то | Blk | Stl | Min |
|-----|---------------------------------|-----|---------------------------------------|---------|--------|-----------------------|------|-----|-------------------|----|----|----|-----|-----|--------------------------|
| 02 | GRAY, Amber | f | 1-3 | 0-1 | 0-0 | 0 | 4 | 4 | 5 | 2 | 1 | 1 | 1 | 0 | 16 |
| 12 | PACHKO, Jessica | f | 1-2 | 0-0 | 2-4 | 1 | 5 | 6 | 5 | 4 | 1 | 4 | 3 | 1 | 19 |
| 00 | MOSS, Tyeasha | g | 5-13 | 2-5 | 0-2 | 0 | 1 | 1 | 2 | 12 | 2 | 8 | 0 | 0 | 38 |
| 03 | HAWKES, Shatyra | g | 5-12 | 2-5 | 6-8 | 3 | 3 | 6 | 2 | 18 | 6 | 3 | 0 | 4 | 40 |
| 10 | HOLMES, Lynette | g | 2-8 | 0-0 | 0-0 | 3 | 2 | 5 | 2 | 4 | 1 | 2 | 0 | 0 | 32 |
| 05 | STRATMAN, Liz | | 4-6 | 0-0 | 0-0 | 1 | 3 | 4 | 3 | 8 | 3 | 2 | 0 | 1 | 21 |
| 13 | WANNINGER, Ashley | | 0-1 | 0-1 | 2-2 | 0 | 1 | 1 | 2 | 2 | 1 | 1 | 0 | 0 | 11 |
| 22 | JOHNSON, Sabrina | | 2-4 | 0-0 | 2-2 | 3 | 5 | 8 | 4 | 6 | 1 | 2 | 0 | 0 | 23 |
| | Team | | | | | 1 | 0 | 1 | | | | | | | |
| | Totals | | 20-49 | 4-12 | 12-18 | 12 | 24 | 36 | 25 | 56 | 16 | 23 | 4 | 6 | 200 |
| 3FG | 6 % 1st Half: 1-4 25.0% | 2nd | i half: 11 i half: 3 i half: 11 | -8 37.5 | % Gan | ne: 2 ne: ne: 1 | 4-12 | 33 | .8% .3% .7% | | | | | | Deadball ebounds 3 |
| | ials: Laura Morris, Bonita Sper | | | | | | | | | | | | | | |

Rebounds

Technical fouls: South Carolina-None. Xavier-None.

| Attendance: 1032 | | | | | | | | | |
|---|-----|---------|---------|----------|----------|-----------|----------------------------|-------|------------|
| Score by periods | 1st | 2nd | Total | | In | Off | 2nd | Fast | |
| South Carolina | 34 | 33 | 67 | Points | Paint | T/O 27 | Chance 13 | Break | Benc 39 |
| Xavier | 20 | 36 | 56 | SC XU | 28 28 | 13 | 13 | 4 | 39 16 |
| Last FG - SC 2nd-00:41, XU 2nd-0 Largest lead - SC by 17 2nd-04:56 | | y 2 1st | -18:55. | | | | l - 1 time. nged - 1 ti | | |

| Off Off | Sout | h Carolina | Game Totals Final Statistics vs NC State I.C. (Reynolds Coliseum) |
|-------------------------|-------|------------|---|
| South Carolina 53 • 6-2 | | | |
| | Total | 3-Ptr | Rebounds |

Rebounds FG-FGA FG-FGA FT-FTA Off Def Tot PF ## Player ΤP A TO Blk Stl Min WALKER, Ieasia GRANT, Markeshia 31 28 29 0-3 1-5 0-6 0-1 2 1 4 3 0 9 3 3 1 2 03 1 1 1 1 1 0 3 3 1 0 4-11 0-0 0 0 0 05 6 0 0 2 SUTTON, La'Keisha 2-13 0-2 4-4 0 3 3 3 8 3 0 11 3 6 1 0 0 0 0 2 0 0 3 0 0 0 0 0 0 0 0-0 0-0 2-2 0-1 3 2 1 23 23 5 9 STEPHENS, Charenee NEWTON, Courtney 8 2 1 12 4-6 0-0 5 0 8 0 2 1 2 0 0 0 2 1 0-1 0-0 0-1 22 0 2 6 6 01 WILSON, Ebony WHITE, Sancheon 0-0 0 3-9 3-7 0-1 0-0 3 8 4 8 5 4 16 29 20 BRUNER, Ashley 21 0-4 23 ROY, Tina WELCH, Aleighsa 0-4 0-3 0-0 1 0 4 1 5 0 0 6 24 6-7 0-0 2-3 4 0 1 14 24 Team Totals 9 12 200 22-64 1-15 8-15 19 25 44 16 53 10 12 FG % 1st Half: 9-32 28.1% 2nd half: 13-32 40.6% 3FG % 1st Half: 0-10 0.0% 2nd half: 1-5 20.0% FT % 1st Half: 0-2 0.0% 2nd half: 8-13 61.5% Game: 22-64 34.4% Game: 1-15 6.7% Game: 8-15 53.3% Deadball Rebounds 3 NC State 55 • 5-2 Total 3-Ptr Rebounds ## Player FG-FGA FG-FGA FT-FTA Off Def Tot PF TΡ A TO Blk Stl Min 2 0 1 0 2 1 5 0 3 2 2 1 01 M. Goodwin-Coleman 2-4 0-0 3-3 1 7 5 1 30 6 4 0 0 0 1 2 1 2 1 33 33 30 Emili Tasler Bonae Holston 2-4 9-18 1-2 1-1 0-0 1-2 11 2 2 0 1 2 4 1 20 12 22 3-3 23 Marissa Kastanek 4-13 1-3 0-0 1-1 0-0 18 15 Kody Burke 2-6 44 5 0 Krystal Barrett 0-4 12 Erica Donovan Lakeesa Daniel 1-5 0-3 0-1 0-0 1-2 2-2 11 19 21 41 3 2 0 0 0 1 0 0 0 1 52 Kiana Evans 0-0 0-0 1-2 1 0 0 0 0 11 Team Totals 20-57 3-7 12-15 14 27 8 200 41 15 55 11 16 4 FG % 1st Half: 10-29 34.5% 2nd half: 10-28 35.7% 3FG % 1st Half: 2-5 40.0% 2nd half: 1-2 50.0% FT % 1st Half: 5-6 83.3% 2nd half: 7-9 77.8% Game: 20-57 35.1% Game: 3-7 42.9% Game: 12-15 80.0% Deadball Rebounds 1 Officials: Eric Brewton, Bonita Spence, Dawn Marsh Technical fouls: South Carolina-None. NC State-None. Attendance: 1697

Last FG - SC 2nd-01:49, ST 2nd-00:06. Largest lead - SC by 4 2nd-01:49, ST by 12 2nd-17:15.

1st 2nd Total

18 35 **53** 27 28 **55**

Score by periods

South Carolina

NC State

| | In | Off | 2nd | Fast | |
|-----|-------|--------|------------|-------|-------|
| nts | Paint | T/O | Chance | Break | Bench |
| | 38 | 14 | 18 | 6 | 28 |
| | 24 | 10 | 12 | 6 | 6 |
| | | | - 9 times | | |
| | Lea | d chan | ged - 14 t | imes. | |

Poi SC ST



Official Basketball Box Score -- Game Totals -- Final Statistics Furman vs South Carolina 12/11/11 1 p.m. at Columbia, S.C./Colonial Life Arena



Official Basketball Box Score -- Game Totals -- Final Statistics South Carolina State vs South Carolina 12/14/11 Noon at Columbia, S.C./Colonial Life Arena



A TO Blk Stl Min

TP

| Furman 33 • 5-3 | | South Carolina State 21 • 3-6 |
|--|---|--|
| | Total 3-Ptr Rebounds | Total 3-Ptr Rebounds |
| ## Player | FG-FGA FG-FGA FT-FTA Off Def Tot PF TP A TO Blk Stl Min | ## Player FG-FGA FG-FGA FT-FTA Off Def Tot PF |
| 31 HODGES, Brittany f | 0-0 0-0 0-0 0 2 2 3 0 0 2 0 0 8 | 42 FLOWERS, Tracey f 1-8 0-0 0-2 2 1 3 2 |
| 32 BOOKER, Lashana f | 1-4 1-2 0-0 1 3 4 2 3 1 5 0 0 19 | 32 ALSTON, Paris c 0-2 0-0 0-0 1 3 4 3 |
| 14 MURPHY, Kaitlin q | | 03 KNOTTS, Tiara g 2-10 1-2 1-2 0 0 0 3 |
| 20 THOMPSON, Raegan g | | 04 DUREN,Cabriel g 0-9 0-2 2-2 2 2 4 2 |
| 33 GRISWOLD, Teshia g | | 15 FOX,Trinese q 0-4 0-1 0-0 1 2 3 1 |
| 04 ROBERTS, Janice | | 01 WILLIAMS,Kourtney 2-7 0-0 2-4 2 1 3 1 |
| 10 DURDALLER, Sarah | | 05 GOODWIN,Persephone 0-0 0-0 0-0 0 2 2 0 |
| 11 REIMER, Courtney | | 13 JOHNSON,Lauren 1-6 0-4 2-2 0 0 0 |
| 13 RANDOLPH, Ayanna | | 21 PETES.Alanda 0-0 0-0 0-0 0 1 1 1 |
| 15 BRYAN, Savonia | 1-2 0-0 0-0 1 3 4 0 2 0 2 1 0 15 | 22 RICHARDSON,London 0-1 0-0 1-2 0 1 1 0 |
| 23 PETERSON, Alexis | | 23 PERKINS, Christiana 0-1 0-1 0-0 0 0 0 |
| 24 MORRISSEY, Brigid | | 34 HEMPHILL, Tiana 0-0 0-0 0-0 1 1 2 3 |
| Team | | Team 4 1 5 |
| Totals | 11-44 1-8 10-13 16 20 36 18 33 5 29 6 4 200 | Totals 6-48 1-10 8-14 13 15 28 16 |
| 3FG % 1st Half: 1-4 25.0% 2n | Id half: 6-25 24.0% Game: 11-44 25.0% Deadball Id half: 0-4 0.0% Game: 1-8 12.5% Rebounds Id half: 10-13 76.9% Game: 10-13 76.9% 1,1 | $ \begin{array}{c} {\sf FG} \ \ \ \ \ \ \ \ \ \ \ \ \ \ \ \ \ \ \$ |
| South Carolina 72 • 7-2 | | South Carolina 66 • 8-2 |
| | Total 3-Ptr Rebounds | Total 3-Ptr Rebounds |
| ## Player | FG-FGA FG-FGA FT-FTA Off Def Tot PF TP A TO Blk Stl Min | ## Player FG-FGA FG-FGA FT-FTA Off Def Tot PF |
| 12 STEPHENS, Charenee f | | 12 STEPHENS, Charenee f 3-4 0-0 0-1 1 1 2 1 |
| 03 WALKER, Ieasia g | | 03 WALKER, Ieasia g 3-8 0-3 1-2 2 4 6 0 |
| 05 GRANT, Markeshia g | | 05 GRANT, Markeshia g 1-4 1-3 2-2 0 2 2 0 |
| 11 SUTTON, La'Keisha g | | 11 SUTTON, La'Keisha g 5-9 2-3 0-0 0 3 3 0 |
| 22 NEWTON, Courtney g | | 22 NEWTON, Courtney g 1-3 1-3 0-1 0 1 1 1 |
| 00 SELLERS, Imani | 1-1 0-0 0-0 0 2 2 1 2 0 0 2 0 7 | 00 SELLERS, Imani 0-1 0-0 0-0 0 0 1 |
| 01 WILSON, Ebony | 1-2 0-0 0-0 1 0 1 0 2 0 0 0 0 9 | 01 WILSON, Ebony 1-2 1-2 0-0 0 1 1 2 |
| 20 WHITE, Sancheon | 2-4 0-0 2-4 1 2 3 0 6 0 1 1 2 19 | 20 WHITE, Sancheon 1-5 0-1 1-2 1 0 1 2 |
| 21 BRUNER, Ashley | 1-6 0-0 3-6 3 0 3 3 5 2 1 2 4 19 | 21 BRUNER, Ashley 1-1 0-0 2-4 2 1 3 1 |
| 23 ROY, Tina | 1-5 0-4 0-0 1 0 1 2 2 0 0 0 1 13 | 23 ROY, Tina 5-8 2-5 0-0 2 2 4 0 |
| 24 WELCH, Aleighsa | 2-6 0-0 1-2 6 2 8 1 5 2 1 2 2 22 | 24 WELCH, Aleighsa 3-3 0-0 3-3 3 6 9 0 |
| 30 DECHEVA, Pamela | 0-1 0-1 0-0 0 0 0 0 1 0 0 4 | 30 DECHEVA, Pamela 0-2 0-2 0-0 0 1 1 1 |
| 33 IBIAM, Elem | 3-6 0-0 1-5 0 2 2 4 7 0 1 2 1 12 | 33 IBIAM, Elem 1-2 0-0 0-1 2 5 7 2 |
| Team | 2 0 2 | Team 2 4 6 |
| Totals | 28-63 3-14 13-24 21 17 38 16 72 15 8 11 21 200 | Totals 25-52 7-22 9-16 15 31 46 11 |
| 3FG % 1st Half: 3-7 42.9% 2n | ud haff: 12-31 38.7% Game: 28-63 44.4% Deadball ud haff: 0-7 0.0% Game: 3-14 21.4% Rebounds ud haff: 8-13 61.5% Game: 13-24 54.2% 4,2 | FG % 1st Half: 12-23 52.2% 2nd half: 13-29 44.8% Game: 25-52 48.1% 3FG % 1st Half: 4-8 50.0% 2nd half: 3-14 21.4% Game: 7-22 31.8% FT % 1st Half: 7-9 77.8% 2nd half: 2-7 28.6% Game: 9-16 56.3% |
| Officials: Lisa Mattingly, Metta Robert Technical fouls: Furman-None. South Attendance: 1827 | | Officials: Felicia Grinter, Kylie Galloway, Angel Stanton Technical fouls: South Carolina State-None. South Carolina-None. Attendance: 4869 |

| periods | 1st | 2nd | Total | | In | Off | 2nd | Fast | |
|---------|-----|-----|-------|-----------|----------|---------|--------|---------|----|
| | 11 | 22 | 33 | Points | Paint | T/0 | Chance | | Be |
| na | 40 | 32 | 72 | FUR SC | 18 44 | 6 35 | 20 | 8 16 | 2 |

| ## Playel | | FG-FGA | FG-FGA | FI-FIA | UII | Der | 101 | PF | IP | A | 10 | DIK | Su | MIN |
|---|------------|--------------------|---------------------------------|----------|---------------------|----------------------|-----|-------------------|----|----|----|-----|------|---------------------------|
| 42 FLOWERS, Tracey | f | 1-8 | 0-0 | 0-2 | 2 | 1 | 3 | 2 | 2 | 0 | 1 | 0 | 0 | 26 |
| 32 ALSTON, Paris | с | 0-2 | 0-0 | 0-0 | 1 | 3 | 4 | 3 | 0 | 0 | 2 | 0 | 0 | 26 |
| 3 KNOTTS, Tiara | q | 2-10 | 1-2 | 1-2 | 0 | 0 | 0 | 3 | 6 | 1 | 1 | 0 | 1 | 37 |
| 04 DUREN,Cabriel | q | 0-9 | 0-2 | 2-2 | 2 | 2 | 4 | 2 | 2 | 1 | 4 | 0 | 2 | 28 |
| 15 FOX,Trinese | q | 0-4 | 0-1 | 0-0 | 1 | 2 | 3 | 1 | 0 | 0 | 4 | 0 | 0 | 19 |
| 1 WILLIAMS,Kourtney | | 2-7 | 0-0 | 2-4 | 2 | 1 | 3 | 1 | 6 | 0 | 1 | 0 | 0 | 14 |
| 5 GOODWIN, Persephone | | 0-0 | 0-0 | 0-0 | 0 | 2 | 2 | 0 | 0 | 0 | 0 | 0 | 0 | 7 |
| 3 JOHNSON, Lauren | | 1-6 | 0-4 | 2-2 | 0 | 0 | 0 | 0 | 4 | 0 | 1 | 0 | 1 | 18 |
| 1 PETES,Alanda | | 0-0 | 0-0 | 0-0 | 0 | 1 | 1 | 1 | 0 | 0 | 0 | 0 | 0 | 6 |
| 2 RICHARDSON,London | | 0-1 | 0-0 | 1-2 | 0 | 1 | 1 | 0 | 1 | 0 | 0 | 0 | 0 | 4 |
| 23 PERKINS, Christiana | | 0-1 | 0-1 | 0-0 | 0 | 0 | 0 | 0 | 0 | 0 | 0 | 0 | 0 | 2 |
| 4 HEMPHILL, Tiana | | 0-0 | 0-0 | 0-0 | 1 | 1 | 2 | 3 | 0 | 0 | 1 | 0 | 1 | 13 |
| Team | | | | | 4 | 1 | 5 | | | | | | | |
| Totals | | 6-48 | 1-10 | 8-14 | 13 | 15 | 28 | 16 | 21 | 2 | 15 | 0 | 5 | 200 |
| BFG % 1st Half: 0-5 0.0% 2 FT % 1st Half: 2-2 100.0 2 | 2nd | half: 1 | -23 13.0 -5 20.0 -12 50.0 | % Gan | | 6-48 1-10 8-14 | 10 | .5% .0% .1% | | | | | | eadball ebounds 2,1 |
| South Carolina 66 • 8-2 | | Total | 3-Ptr | | Rel | boun | ds | | | | | | | |
| # Player | | | EG-EGA | FT-FTA | | Def | | PF | TP | А | то | Blk | Stil | Min |
| 2 STEPHENS, Charenee | f | 3-4 | 0-0 | 0-1 | 1 | 1 | 2 | 1 | 6 | 0 | 0 | 0 | 0 | 15 |
| 3 WALKER, Ieasia | | 3-4 | 0-3 | 1-2 | 2 | 4 | 6 | 0 | 7 | 2 | 2 | 0 | 3 | 27 |
| 5 GRANT, Markeshia | g q | 1-4 | 1-3 | 2-2 | 0 | 2 | 2 | 0 | 5 | 2 | 1 | 0 | 0 | 26 |
| 1 SUTTON, La'Keisha | q | 5-9 | 2-3 | 0-0 | 0 | 3 | 3 | 0 | 12 | 3 | 2 | 1 | 1 | 23 |
| 2 NEWTON, Courtney | q | 1-3 | 1-3 | 0-1 | 0 | 1 | 1 | 1 | 3 | Ő | 0 | 0 | 2 | 15 |
| 0 SELLERS, Imani | 9 | 0-1 | 0-0 | 0-0 | 0 | 0 | 0 | 1 | 0 | Ő | 0 | 0 | 0 | 3 |
| 1 WILSON, Ebony | | 1-2 | 1-2 | 0-0 | 0 | 1 | 1 | 2 | 3 | 3 | 2 | 0 | õ | 15 |
| 0 WHITE, Sancheon | | 1-5 | 0-1 | 1-2 | 1 | 0 | 1 | 2 | 3 | 0 | 1 | 0 | Ő | 11 |
| 1 BRUNER, Ashley | | 1-1 | 0-0 | 2-4 | 2 | 1 | 3 | 1 | 4 | Õ | 1 | Ō | õ | 13 |
| 3 ROY, Tina | | 5-8 | 2-5 | 0-0 | 2 | 2 | 4 | 0 | 12 | 0 | 1 | 1 | 0 | 14 |
| 4 WELCH, Aleighsa | | 3-3 | 0-0 | 3-3 | 3 | 6 | 9 | 0 | 9 | 1 | 1 | 1 | Ō | 19 |
| 0 DECHEVA, Pamela | | 0-2 | 0-2 | 0-0 | 0 | 1 | 1 | 1 | 0 | 0 | 0 | 0 | 0 | 4 |
| 3 IBIAM, Elem | | 1-2 | 0-0 | 0-1 | 2 | 5 | 7 | 2 | 2 | 1 | 2 | 0 | 0 | 15 |
| Team | | | | | 2 | 4 | 6 | | | | | | | |
| Totals | | 25-52 | 7-22 | 9-16 | 15 | 31 | 46 | 11 | 66 | 13 | 13 | 3 | 6 | 200 |
| BFG % 1st Half: 4-8 50.0% 2 FT % 1st Half: 7-9 77.8% 2 | 2nd 2nd | half: 3 half: 2 | -29 44.8 -14 21.4 -7 28.6 | 6 Gan | ne: 2 ne: ne: | 7-22 | 31 | .1% .8% .3% | | | | | | eadball ebounds 3,2 |
| Officials: Felicia Grinter, Kylie Gallo echnical fouls: South Carolina Sta Attendance: 4869 | | | | na-None. | | | | | | | | | | |

Last FG - SCSUW 2nd-04:16, SC 2nd-02:14. Largest lead - SCSUW None, SC by 47 2nd-04:37.

 1st
 2nd
 Total

 8
 13
 21

 35
 31
 66

In Points Paint SCSUW 8 SC 28
 Off
 2nd
 Fast

 T/O
 Chance
 Break
 Bench

 2
 4
 0
 11

 27
 19
 6
 33
 Score tied - 0 times. Lead changed - 0 times.

Official Basketball Box Score -- Game Totals -- Final Statistics #18/16 North Carolina vs South Carolina 12-18-11 3:00 p.m. at Myrtle Beach (SC) Convention Center



#18/16 North Carolina 48 • 7-2 Total

| # I | 6/10 North Carolina 4 | • | , ,-2 | | | | | | | | | | | | |
|--|-----------------------|---|--------|--------|--------|-----|-----|-----|----|----|---------|----|-----|-----|-----|
| | | | Total | 3-Ptr | | Ret | oun | ds | | | | | | | |
| ## | Player | | FG-FGA | FG-FGA | FT-FTA | Off | Def | Tot | PF | TP | А | то | Blk | Stl | Min |
| 01 | WHITE, She'la | * | 2-11 | 1-4 | 2-2 | 0 | 2 | 2 | 0 | 7 | 1 | 2 | 0 | 1 | 38 |
| 10 | BUTTS, Danielle | * | 2-3 | 0-0 | 0-0 | 0 | 1 | 1 | 3 | 4 | 0 | 0 | 0 | 0 | 18 |
| 11 | ROUNTREE, Brittany | * | 0-4 | 0-0 | 1-4 | 1 | 4 | 5 | 3 | 1 | 2 | 5 | 0 | 1 | 30 |
| 20 | SHEGOG, Chay | * | 7-16 | 0-0 | 3-5 | 2 | 2 | 4 | 2 | 17 | 1 | 2 | 5 | 1 | 36 |
| 21 | GROSS, Krista | * | 1-4 | 0-0 | 3-5 | 2 | 1 | 3 | 3 | 5 | 0 | 2 | 1 | 0 | 25 |
| 03 | BUCKLAND, Megan | | 0-1 | 0-0 | 0-0 | 0 | 0 | 0 | 0 | 0 | 0 | 1 | 0 | 0 | 4 |
| 04 | WOOD, Candace | | 6-7 | 2-3 | 0-0 | 2 | 3 | 5 | 0 | 14 | 0 | 2 | 0 | 1 | 29 |
| 05 | SMITH, Shannon | | 0-4 | 0-2 | 0-0 | 0 | 1 | 1 | 1 | 0 | 1 | 2 | 0 | 0 | 12 |
| 24 | ADAMS, Whitney | | 0-1 | 0-1 | 0-0 | 0 | 2 | 2 | 1 | 0 | 0 | 1 | 0 | 0 | 8 |
| | Team | | | | | 4 | 3 | 7 | | | | | | | |
| | Totals | | 18-51 | 3-10 | 9-16 | 11 | 19 | 30 | 13 | 48 | 5 | 17 | 6 | 4 | 200 |
| FG % 1st Half: 11-28 39.3% 2nd half: 7-23 30.4% Game: 18-51 35.3% Deadbal 3FG % 1st Half: 1-3 33.3% 2nd half: 2-7 28.6% Game: 3-10 30.0% Rebound FT % 1st Half: 4-6 6.7% 2nd half: 5-10 50.0% Game: 9-16 56.3% 3.1 | | | | | | | | | | | ebounds | | | | |

Rebounds

Total 3-Ptr

South Carolina 79 • 9-2

| ## | Player | F | G-FGA | FG-FGA | FT-FTA | Off | Def | Tot | PF | TP | Α | TO | Blk | Stl | Min |
|----|----------------------------------|-----|-------|--------|------------|-----|-----|-----|----|-------------------------|----|----|-----|-----|-----|
| 03 | WALKER, Ieasia * | < | 2-5 | 1-3 | 0-0 | 1 | 3 | 4 | 3 | 5 | 6 | 0 | 1 | 0 | 25 |
| 05 | GRANT, Markeshia * | 4 | 8-13 | 3-3 | 1-2 | 1 | 2 | 3 | 0 | 20 | 4 | 1 | 0 | 2 | 29 |
| 11 | SUTTON, La'Keisha * | < (| 9-15 | 3-7 | 0-1 | 0 | 5 | 5 | 1 | 21 | 2 | 2 | 0 | 1 | 29 |
| 12 | STEPHENS, Charenee * | ۲ | 3-4 | 0-0 | 0-0 | 1 | 4 | 5 | 2 | 6 | 1 | 1 | 1 | 0 | 20 |
| 22 | NEWTON, Courtney * | < | 0-1 | 0-1 | 0-0 | 1 | 1 | 2 | 1 | 0 | 0 | 1 | 0 | 0 | 12 |
| 00 | SELLERS, Imani | | 0-1 | 0-0 | 0-0 | 1 | 1 | 2 | 0 | 0 | 0 | 0 | 0 | 0 | 2 |
| 01 | WILSON, Ebony | | 0-1 | 0-0 | 0-0 | 0 | 0 | 0 | 1 | 0 | 0 | 0 | 0 | 0 | 5 |
| 20 | WHITE, Sancheon | | 2-5 | 1-1 | 3-4 | 1 | 2 | 3 | 1 | 8 | 2 | 0 | 0 | 1 | 17 |
| 21 | BRUNER, Ashley | | 2-5 | 0-0 | 0-0 | 3 | 1 | 4 | 2 | 4 | 2 | 2 | 0 | 0 | 20 |
| 23 | ROY, Tina | | 1-8 | 1-4 | 0-0 | 1 | 1 | 2 | 0 | 3 | 1 | 1 | 0 | 0 | 13 |
| 24 | WELCH, Aleighsa | | 5-7 | 0-1 | 0-4 | 4 | 2 | 6 | 2 | 10 | 1 | 1 | 0 | 1 | 18 |
| 30 | DECHEVA, Pamela | | 0-1 | 0-1 | 0-0 | 0 | 0 | 0 | 1 | 0 | 0 | 0 | 0 | 0 | 2 |
| 33 | IBIAM, Elem | | 1-4 | 0-0 | 0-0 | 3 | 2 | 5 | 1 | 2 | 0 | 0 | 0 | 0 | 8 |
| | Team | | | | | 4 | 2 | 6 | | | | | | | |
| | Totals | 3 | 3-70 | 9-21 | 4-11 | 21 | 26 | 47 | 15 | 79 | 19 | 9 | 2 | 5 | 200 |
| | | | | | | | | | | eadball ebounds 3 | | | | | |
| | ials: Bryan Enterline, Mark Zent | | | | U.S. Maria | | | | | | | | | | |

echnical fouls: #18/16 North Carolina-None. South Carolina-None.

Attendance: 2011 Crescent Bank Carolinas Challenge

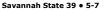
| Score by periods | 1st | 2nd | Total | | In | Off | 2nd | Fast | |
|-----------------------|-----|-----|-------|----------|----------|-----|---------|-------|---|
| #18/16 North Carolina | 27 | 21 | 48 | Points | Paint | T/O | Chance | Break | В |
| South Carolina | 50 | 29 | 79 | NC SC | 26 34 | 16 | 5 10 | 5 | |



Score by periods

South Carolina State South Carolina

Official Basketball Box Score -- Game Totals -- Final Statistics Savannah State vs South Carolina 12/21/11 Noon at Columbia, S.C./Colonial Life Arena



| | | | Total | 3-Ptr | | Ret | ooun | ds | | | | | | | |
|-----|---|-----|-----------|---------------------|--------|-----|----------------------|-----|---------------------|----|---|----|-----|-----|----------------------------|
| ## | Player | | FG-FGA | FG-FGA | FT-FTA | Off | Def | Tot | PF | TP | Α | то | Blk | Stl | Min |
| 20 | NELSON, Alisha | f | 0-0 | 0-0 | 0-0 | 0 | 1 | 1 | 3 | 0 | 0 | 0 | 0 | 0 | 24 |
| 21 | KIRKLAND, Jasmine | f | 6-14 | 0-0 | 1-2 | 1 | 2 | 3 | 2 | 13 | 1 | 4 | 0 | 3 | 32 |
| 24 | GREENE, Charmaine | С | 1-1 | 0-0 | 0-0 | 0 | 1 | 1 | 1 | 2 | 0 | 1 | 0 | 0 | 14 |
| 05 | UBA,Blessing | g | 2-6 | 0-0 | 1-2 | 0 | 4 | 4 | 2 | 5 | 2 | 1 | 0 | 1 | 28 |
| 23 | KALU,Ezinne | g | 4-8 | 0-0 | 2-2 | 0 | 0 | 0 | 3 | 10 | 1 | 8 | 0 | 1 | 35 |
| 10 | POLLARD,Zadous | | 0-0 | 0-0 | 0-0 | 0 | 0 | 0 | 1 | 0 | 0 | 1 | 0 | 0 | 1 |
| 12 | JOHNSON, Paige | | 1-2 | 0-0 | 0-2 | 0 | 1 | 1 | 2 | 2 | 0 | 0 | 0 | 0 | 9 |
| 13 | THOMAS, Jazmin | | 0-1 | 0-1 | 0-0 | 0 | 1 | 1 | 1 | 0 | 0 | 2 | 0 | 0 | 14 |
| 15 | SMITH,Fila | | 0-1 | 0-0 | 0-0 | 1 | 1 | 2 | 0 | 0 | 0 | 1 | 0 | 0 | 4 |
| 22 | TAYLOR, Alexandria | | 0-0 | 0-0 | 0-0 | 0 | 0 | 0 | 1 | 0 | 0 | 0 | 0 | 0 | 8 |
| 33 | SAMUEL, Artisma | | 0-0 | 0-0 | 0-0 | 0 | 0 | 0 | 0 | 0 | 0 | 0 | 0 | 0 | 1 |
| 44 | CUK,Smiljana | | 2-5 | 0-2 | 3-4 | 0 | 1 | 1 | 2 | 7 | 0 | 1 | 1 | 0 | 19 |
| 50 | GATLING, Rikiah | | 0-1 | 0-0 | 0-0 | 0 | 1 | 1 | 1 | 0 | 0 | 1 | 1 | 0 | 11 |
| | Team | | | | | 2 | 2 | 4 | | | | | | | |
| | Totals | | 16-39 | 0-3 | 7-12 | 4 | 15 | 19 | 19 | 39 | 4 | 20 | 2 | 5 | 200 |
| 3FC | 5 % 1st Half: 7-18 38.9% 5 % 1st Half: 0-1 0.0% 7 % 1st Half: 3-4 75.0% | 2nd | d half: C | -21 42.9)-2 0.0 | 0% Gan | ne: | .6-39 0-3 7-12 | C | .0% 1.0% 1.3% | | | | | | Deadball ebounds 3,2 |

South Carolina 65 • 10-2

| | | Total | 3-Ptr | | Reb | oun | ds | | | | | | | |
|------|---|----------|--------|--------|-----|-----|-----|----|----|---|----|-----|-----|-----|
| ## | Player | FG-FGA | FG-FGA | FT-FTA | Off | Def | Tot | PF | TP | А | то | Blk | Stl | Min |
| 12 | STEPHENS, Charenee | 2-4 | 0-0 | 4-4 | 3 | 4 | 7 | 0 | 8 | 0 | 1 | 0 | 0 | 15 |
| 03 | WALKER, Ieasia | 4-8 | 1-2 | 2-4 | 0 | 0 | 0 | 0 | 11 | 2 | 2 | 0 | 4 | 27 |
| 05 | GRANT, Markeshia | 2-5 | 0-2 | 2-3 | 2 | 1 | 3 | 2 | 6 | 1 | 2 | 0 | 0 | 15 |
| 11 | SUTTON, La'Keisha | 1-6 | 0-2 | 0-0 | 1 | 2 | 3 | 1 | 2 | 0 | 2 | 0 | 2 | 19 |
| 22 | NEWTON, Courtney | 0-2 | 0-1 | 0-0 | 2 | 1 | 3 | 1 | 0 | 0 | 0 | 0 | 0 | 15 |
| 00 | SELLERS, Imani | 0-2 | 0-2 | 0-0 | 0 | 0 | 0 | 0 | 0 | 1 | 2 | 0 | 1 | 6 |
| 01 | WILSON, Ebony | 0-2 | 0-1 | 3-4 | 2 | 1 | 3 | 3 | 3 | 0 | 2 | 0 | 0 | 15 |
| 20 | WHITE, Sancheon | 3-5 | 0-1 | 4-5 | 0 | 3 | 3 | 3 | 10 | 1 | 1 | 0 | 2 | 18 |
| 21 | BRUNER, Ashley | 1-2 | 0-0 | 0-0 | 2 | 2 | 4 | 1 | 2 | 4 | 1 | 0 | 1 | 19 |
| 23 | ROY, Tina | 1-5 | 0-3 | 0-0 | 1 | 1 | 2 | 0 | 2 | 0 | 1 | 0 | 0 | 20 |
| 24 | WELCH, Aleighsa | 5-6 | 0-0 | 5-6 | 2 | 3 | 5 | 0 | 15 | 0 | 3 | 0 | 1 | 13 |
| 30 | DECHEVA, Pamela | 0-0 | 0-0 | 0-0 | 0 | 0 | 0 | 0 | 0 | 0 | 0 | 0 | 0 | 6 |
| 33 | IBIAM, Elem | 2-3 | 0-0 | 2-4 | 2 | 3 | 5 | 1 | 6 | 0 | 1 | 2 | 0 | 12 |
| | Team | | | | 0 | 0 | 0 | | | | | | | |
| | Totals | 21-50 | 1-14 | 22-30 | 17 | 21 | 38 | 12 | 65 | 9 | 18 | 2 | 11 | 200 |
| 3FG | Totals 21-50 1-14 22-30 17 21 38 12 65 9 18 2 11 200 FG % 1st Half: 11-25 44.0% 2nd half: 10-25 40.0% Game: 21-50 40.0% Deadball FG % 1st Half: 17 1.4% 2nd half: 0-7 0.0% Game: 21-30 73.3% Deadball Rebounds FF % 1st Half: 10-13 76.9% 2nd half: 12-17 70.6% Game: 22-30 73.3% 3 | | | | | | | | | | | | | |
| 066. | Jaley Jennifer Dense, Billy Cmith | Dawn Mar | - de | | | | | | | | | | | |

Officials: Jennifer Rezac, Billy Smith, Dawn Marsh Technical fouls: Savannah State-KALU, Ezinne. South Carolina-None. Attendance: 3007

 1st
 2nd
 Total

 17
 22
 39

 33
 32
 65
 Score by periods Savannah State South Carolina

Last FG - SSU 2nd-00:21, SC 2nd-00:43. Largest lead - SSU None, SC by 33 2nd-06:04

| Points SSU SC | In Paint 20 36 | Off T/O 13 21 | 2nd Chance 2 16 | Fast Break 4 10 | Bench 9 38 |
|---------------------|-------------------------|------------------------|--------------------------|--------------------------|------------------|
| | | | - 0 times ged - 0 tii | | |



Player

Team Totals

Drexel 58 • 5-5

Hale, Tyler Wootton, Taylor

Lee, Ayana Flanagan, Fiona

Totals

Score by periods

South Carolina

Drexel

Nacickaite, Kamile

Mershon, Hollie Crane, Marisa

Jones, Nicole Johnson-Allen, Renee

Player

03

20

23

11

12

01

04 22

33 Team

12

22

03

05

11 01

20

South Carolina 62 • 11-2

STEPHENS, Charenee NEWTON, Courtney

WALKER, Ieasia GRANT, Markeshia

SUTTON, La'Keisha WILSON, Ebony

WHITE, Sancheon 20 WHITE, Sancheon 21 BRUNER, Ashley 23 ROY, Tina 24 WELCH, Aleighsa

Official Basketball Box Score -- Game Totals -- Final Statistics South Carolina vs Drexel 12/28/11 5:00 pm at Daskalakis Athletic Center, Philadelphia

 FG-FGA
 FG-FGA
 FT-FTA
 Off
 Def
 Tot

 1-2
 0-0
 2-2
 1
 4
 5

 0-0
 0-0
 0-0
 1
 1

Rebounds

Rebounds

Game: 22-45 48.9% Game: 3-8 37.5% Game: 11-19 57.9%

Points

SC DREXEL

21 28 20

PF TΡ

4

18 17

Total 3-Ptr

 FG % 1st Half:
 11-25
 44.0%
 2nd half:
 12-26
 46.2%
 Game:
 23-51
 45.1%

 3FG % 1st Half:
 1-8
 12.5%
 2nd half:
 2-9
 22.2%
 Game:
 3-17
 17.6%

 FT % 1st Half:
 4-10
 40.0%
 2nd half:
 9-14
 64.3%
 Game:
 13-24
 54.2%

Total

4-8

3-6 0-1 0-1

0-0

1st 2nd Total

27 35 **62** 26 32 **58**

22-45 3-8

f

f

g

q

 FG % 1st Half:
 11-25
 44.0%
 2nd half:
 11-20
 55.0%

 3FG % 1st Half:
 0-1
 0.0%
 2nd half:
 3-7
 42.9%

 FT % 1st Half:
 4-8
 50.0%
 2nd half:
 7-11
 63.6%

Officials: Carla Fountain, Daryl Humphrey, Angel Stanton Technical fouls: South Carolina-None. Drexel-None. Attendance:

Last FG - SC 2nd-02:12, DREXEL 2nd-00:44. Largest lead - SC by 17 2nd-09:59, DREXEL by 8 1st-11:18.

3-Ptr

0-1

1-1

0-0 0-0

0-0

0-0

 FG-FGA
 FG-FGA
 FG-FGA
 FT-FTA
 Off Def Tot

 7-10
 0-0
 0-0
 1
 3
 4

 1-4
 0-0
 0-0
 1
 1
 2

 4-12
 2-6
 4-6
 0
 5
 5

6-8

0-0

1-4 0-0 0-1

0-0

11-19

g g g



Stl Min 27

2 0 18

4 1

0 10 200

A TO Blk Stl Min

1

1 0

2 7 200

2nd Fast Chance Break 8 8 7 4

Score tied - 3 times. Lead changed - 5 times.

33 31

28 4

24 11 11

Deadball Rebounds 5,1

23 23 33

18

Deadball Rebounds

Bench 13

A TO Blk 0 1 0 0 2 0

4 0 0 3 2 0

62 10 11

0 2 1 3 0 0

1 3

0 0

0 1 0

0 0 0

58 11 14

ΤР PF

14 2 14

3 3 4

1 14 7 7 0 0 4 4 0

1

1 1 3

In Paint 36 32 Off T/O 20 14

Official Basketball Box Score -- Game Totals -- Final Statistics Alabama vs South Carolina

01/01/12 3 p.m. at Columbia, S.C./Colonial Life Arena

Alahama 42 • 10-5 0-1

| - | 10umu 42 + 10 5/ 0 1 | | | | | | | | | | | | | | |
|-----|----------------------------|----|---------|-------------------------------|--------|-----|----------------------|-----|-------------------|----|---|----|-----|-----|----------------------------|
| | | | Total | 3-Ptr | | Rel | ooun | ds | | | | | | | |
| ## | Player | | FG-FGA | FG-FGA | FT-FTA | Off | Def | Tot | PF | TP | Α | то | Blk | Stl | Min |
| 21 | Crosby, Kyra f | : | 2-6 | 0-0 | 1-2 | 2 | 2 | 4 | 2 | 5 | 0 | 2 | 0 | 1 | 21 |
| 03 | Robinson, Jasmine g | 1 | 6-12 | 0-2 | 4-4 | 0 | 0 | 0 | 3 | 16 | 1 | 3 | 1 | 1 | 34 |
| 10 | Perkins, Meghan g |] | 2-5 | 0-0 | 0-0 | 1 | 1 | 2 | 4 | 4 | 0 | 3 | 1 | 0 | 22 |
| 12 | Myers, Shafontaye g | , | 2-7 | 0-1 | 0-0 | 0 | 3 | 3 | 3 | 4 | 2 | 1 | 0 | 3 | 28 |
| 23 | Russell, Ericka g | , | 4-10 | 1-4 | 0-0 | 0 | 0 | 0 | 1 | 9 | 1 | 3 | 0 | 3 | 36 |
| 01 | Daniels, Aneesah | | 2-4 | 0-0 | 0-0 | 0 | 3 | 3 | 3 | 4 | 1 | 8 | 1 | 0 | 20 |
| 05 | Farmer, Celiscia | | 0-1 | 0-1 | 0-0 | 0 | 1 | 1 | 3 | 0 | 0 | 0 | 0 | 0 | 5 |
| 14 | Hogue, Erin | | 0-0 | 0-0 | 0-0 | 1 | 0 | 1 | 0 | 0 | 0 | 0 | 0 | 0 | 12 |
| 33 | Merritt, Jessica | | 0-3 | 0-2 | 0-0 | 0 | 3 | 3 | 0 | 0 | 2 | 0 | 0 | 1 | 22 |
| | Team | | | | | 1 | 4 | 5 | | | | | | | |
| | Totals | | 18-48 | 1-10 | 5-6 | 5 | 17 | 22 | 19 | 42 | 7 | 20 | 3 | 9 | 200 |
| 3FG | 6 % 1st Half: 1-6 16.7% 2r | nd | half: 0 | -24 45.8 -4 0.0 -6 83.3 | % Gan | ne: | 18-48 1-10 5-6 | 10 | .5% .0% .3% | | | | | | Deadball ebounds 1,1 |
| So | uth Carolina 68 • 12-2, : | 1 | -0 | | | | | | | | | | | | |
| | | | Total | 3-Ptr | | | ooun | ids | | | | | | | |
| ## | Player | | FG-FGA | FG-FGA | FT-FTA | Off | Def | Tot | PF | TP | Α | то | Blk | Stl | Min |
| 12 | STEPHENS, Charenee f | : | 1-4 | 0-0 | 0-0 | 2 | 1 | 3 | 1 | 2 | 0 | 0 | 0 | 0 | 18 |
| 03 | WALKER, Ieasia g | , | 5-11 | 1-3 | 1-4 | 1 | 3 | 4 | 1 | 12 | 2 | 3 | 0 | 1 | 26 |
| | | | | | | | | | | | | | | | |

| 12 | STEPHENS, Charenee | f | 1-4 | 0-0 | 0-0 | 2 | 1 | 3 | 1 | 2 | 0 | 0 | 0 | 0 | 18 |
|----------------------------|--|-----|-------|------|------|----|------------|----|-------------|---------|----|-------------|-----------|----|------------|
| 03 | WALKER, Ieasia | g | 5-11 | 1-3 | 1-4 | 1 | 3 | 4 | 1 | 12 | 2 | 3 | 0 | 1 | 26 |
| 05 | GRANT, Markeshia | g | 5-9 | 1-3 | 0-0 | 0 | 2 | 2 | 2 | 11 | 3 | 3 | 0 | 0 | 26 |
| 11 | SUTTON, La'Keisha | g | 1-5 | 0-2 | 0-2 | 1 | 1 | 2 | 2 | 2 | 1 | 3 | 1 | 1 | 23 |
| 22 | NEWTON, Courtney | g | 0-2 | 0-2 | 0-0 | 2 | 3 | 5 | 0 | 0 | 0 | 1 | 0 | 0 | 15 |
| 00 | SELLERS, Imani | | 0-0 | 0-0 | 0-0 | 0 | 0 | 0 | 1 | 0 | 1 | 0 | 0 | 0 | 2 |
| 01 | WILSON, Ebony | | 0-1 | 0-0 | 0-0 | 0 | 0 | 0 | 0 | 0 | 0 | 0 | 0 | 0 | 10 |
| 20 | WHITE, Sancheon | | 4-6 | 1-2 | 0-0 | 0 | 1 | 1 | 0 | 9 | 1 | 3 | 2 | 2 | 15 |
| 21 | BRUNER, Ashley | | 3-6 | 0-0 | 1-3 | 3 | 2 | 5 | 1 | 7 | 1 | 1 | 1 | 1 | 18 |
| 23 | ROY, Tina | | 3-7 | 2-5 | 2-2 | 0 | 2 | 2 | 0 | 10 | 2 | 0 | 0 | 0 | 17 |
| 24 | WELCH, Aleighsa | | 4-5 | 0-0 | 1-2 | 4 | 6 | 10 | 1 | 9 | 1 | 1 | 0 | 1 | 19 |
| 30 | DECHEVA, Pamela | | 1-1 | 1-1 | 0-0 | 0 | 0 | 0 | 0 | 3 | 0 | 0 | 0 | 0 | 2 |
| 33 | IBIAM, Elem | | 0-1 | 0-0 | 3-4 | 1 | 1 | 2 | 1 | 3 | 0 | 0 | 0 | 0 | 9 |
| | Team | | | | | 2 | 0 | 2 | | | | | | | |
| | Totals | | 27-58 | 6-18 | 8-17 | 16 | 22 | 38 | 10 | 68 | 12 | 15 | 4 | 6 | 200 |
| 3FG FT Offic Tech | Totals 27-58 6-18 8-17 16 22 38 10 68 12 15 4 6 200 FG % 1st Half: 13-33 39.4% 2nd half: 14-25 56.0% Game: 27-58 46.6% Deadball 3FG % 1st Half: 1-10 10.0% 2nd half: 14-25 56.0% Game: 27-58 46.6% Deadball 3FG % 1st Half: 1-10 10.0% 2nd half: 8-15 82.5% Game: 6-18 33.3% Rebounds 6.3 0fficials: Bob Trammell, Roy Gulbeyan, Felicia Grinter 7 47.1% 6.3 6.3 Attendance: 3026 Subama-None. South Carolina-None. Attendance: 3026 | | | | | | | | | | | | | | |
| Sco | re by periods | 1st | | otal | | | | | In | 0 | | 2nd | Fas | | |
| Alat | oama | 15 | | 12 | | | Poin UA | ts | Paint 26 | T/ 1 | | Chance 5 | Brea 4 | ik | Bench 4 |
| Sou | th Carolina | 27 | 41 6 | 58 | | | SC | | 40 | 1 | | 18 | 6 | | 41 |

| Score by periods | 1st | 2nd | Total |
|------------------|-----|-----|-------|
| Alabama | 15 | 27 | 42 |
| South Carolina | 27 | 41 | 68 |

Last FG - UA 2nd-01:48, SC 2nd-00:13. Largest lead - UA by 2 1st-19:38, SC by 26 2nd-00:13.

Official Basketball Box Score -- Game Totals -- Final Statistics #24/21 Vanderbilt vs South Carolina 01/05/12 7 p.m. at Columbia, S.C./Colonial Life Arena

#24/21 Vanderbilt 55 • 12-2, 0-1

| | | | Total | 3-Ptr | | Ret | our | ids _ | | | | | | | |
|-----|--------------------------|-----|--------|--------------------------------|--------|-----|---------------------|-------|-------------------|----|---|----|-----|-----|----------------------------|
| ## | Player | | FG-FGA | FG-FGA | FT-FTA | Off | Def | Tot | PF | TP | Α | то | Blk | Stl | Min |
| 21 | HOLZER, Stephanie | с | 5-7 | 0-0 | 0-1 | 2 | 3 | 5 | 4 | 10 | 0 | 2 | 0 | 3 | 19 |
| 05 | SCHRANN, Kady | g | 4-8 | 0-1 | 0-0 | 0 | 1 | 1 | 2 | 8 | 0 | 6 | 1 | 1 | 39 |
| 10 | FOGGIE, Christina | g | 3-9 | 0-0 | 3-5 | 2 | 0 | 2 | 2 | 9 | 1 | 4 | 1 | 2 | 34 |
| 11 | LISTER, Jasmine | ġ | 2-9 | 0-2 | 4-6 | 1 | 1 | 2 | 1 | 8 | 4 | 7 | 0 | 0 | 34 |
| 30 | BROWN, Elan | g | 1-5 | 0-1 | 0-0 | 2 | 3 | 5 | 3 | 2 | 1 | 2 | 0 | 0 | 21 |
| 12 | COLEMAN, Jordan | | 0-1 | 0-0 | 0-0 | 1 | 1 | 2 | 2 | 0 | 0 | 0 | 0 | 0 | 3 |
| 32 | SMITH, Gabby | | 1-2 | 1-2 | 0-0 | 0 | 1 | 1 | 3 | 3 | 1 | 1 | 1 | 1 | 26 |
| 34 | CLARKE, Tiffany | | 4-6 | 0-0 | 5-8 | 2 | 5 | 7 | 2 | 13 | 0 | 3 | 1 | 1 | 19 |
| 55 | WATKINS, Clair | | 1-1 | 0-0 | 0-2 | 1 | 0 | 1 | 1 | 2 | 0 | 1 | 0 | 1 | 5 |
| | Team | | | | | 2 | 5 | 7 | | | | | | | |
| | Totals | | 21-48 | 1-6 | 12-22 | 13 | 20 | 33 | 20 | 55 | 7 | 26 | 4 | 9 | 200 |
| 3FG | 6 % 1st Half: 0-2 0.0% 2 | 2nc | | -23 47.8 -4 25.0 14 50.0 | % Gan | ne: | 1-48 1-6 2-22 | 16 | .8% .7% .5% | | | | | | Deadball ebounds 3,1 |

Rebounds

South Carolina 65 • 13-2, 2-0 Total 3-Ptr

| ## | Player | | FG-FGA | FG-FGA | FT-FTA | Off | Def | Tot | PF | TP | А | то | Blk | Stl | Min |
|-------|--|----|-------------|--------|--------|-----|-----|-----|----|----|---|----|-----|-----|-----|
| 12 | STEPHENS, Charenee | f | 4-7 | 0-0 | 3-3 | 2 | 6 | 8 | 4 | 11 | 0 | 0 | 0 | 1 | 27 |
| 05 | GRANT, Markeshia | g | 2-9 | 0-1 | 2-2 | 1 | 1 | 2 | 1 | 6 | 3 | 3 | 0 | 1 | 29 |
| 11 | | g | 4-10 | 0-2 | 2-3 | 0 | 1 | 1 | 3 | 10 | 2 | 3 | 0 | 2 | 34 |
| 20 | | g | 3-5 | 0-0 | 2-2 | 1 | 1 | 2 | 2 | 8 | 1 | 1 | 1 | 2 | 18 |
| 22 | NEWTON, Courtney | g | 0-1 | 0-1 | 0-0 | 1 | 0 | 1 | 2 | 0 | 0 | 0 | 0 | 0 | 10 |
| 00 | SELLERS, Imani | | 0-0 | 0-0 | 0-0 | 0 | 0 | 0 | 0 | 0 | 0 | 0 | 0 | 0 | 1 |
| 01 | WILSON, Ebony | | 0-0 | 0-0 | 0-0 | 0 | 2 | 2 | 2 | 0 | 0 | 1 | 0 | 2 | 6 |
| 03 | WALKER, Ieasia | | 2-12 | 0-0 | 2-2 | 1 | 2 | 3 | | 6 | 1 | 5 | 0 | 4 | 28 |
| 21 | BRUNER, Ashley | | 1-3 | 0-0 | 3-6 | 1 | 3 | 4 | 2 | 5 | 1 | 3 | 1 | 1 | 18 |
| 23 | ROY, Tina | | 0-2 | 0-0 | 0-0 | 1 | 2 | 3 | 1 | 0 | 0 | 1 | 0 | 0 | 4 |
| 24 | WELCH, Aleighsa | | 7-10 | 0-0 | 5-6 | 6 | 1 | 7 | 1 | 19 | 1 | 1 | 0 | 0 | 23 |
| 30 | DECHEVA, Pamela | | 0-0 | 0-0 | 0-0 | 0 | 0 | 0 | 0 | 0 | 0 | 0 | 0 | 0 | 1 |
| 33 | IBIAM, Elem | | 0-0 | 0-0 | 0-0 | 0 | 0 | 0 | 0 | 0 | 0 | 0 | 0 | 0 | 1 |
| | Team | | | | | 3 | 1 | 4 | | | | | | | |
| | Totals | | 23-59 | 0-4 | 19-24 | 17 | 20 | 37 | 20 | 65 | 9 | 18 | 2 | 13 | 200 |
| 3FG | Fig Stat Interface Interface | | | | | | | | | | | | | | |
| Offic | ials: Mark Zentz, Brian Hall, An | ge | lica Suffre | en | | | | | | | | | | | |

Technical fouls: #24/21 Vanderbilt-None. South Carolina-None. Attendance: 2077

| 1st | 2nd | Total | | In | Off | 2nd | Fast |
|-----|-----|-------|-----------------|--------------------------|-----------------------------------|--|--|
| 25 | 30 | 55 | Points | Paint | T/0 | Chance | Break |
| 35 | 30 | 65 | VANDY SC | 40 46 | 18 17 | 17 | 2 |
| | 25 | 25 30 | 25 30 55 | 25 30 55 Points VANDY | 25 30 55 Points Paint VANDY 40 | 25 30 55 Points Paint T/O VANDY 40 18 | 25 30 55 Points Paint T/O Chance VANDY 40 18 17 |

Largest lead - VANDY by 4 1st-15:43, SC by 14 2nd-08:10.



Official Basketball Box Score -- Game Totals -- Final Statistics South Carolina vs Florida 01/08/12 2 pm ET at Gainesville, FL * O'Connell Center

South Carolina 49 • 14-2, 3-0 SEC

| | | | Total | 3-Ptr | | Reb | ounds | s . | | | | | | |
|-----------|--|---|--------|--------|--------|-------|-------|------|-------|----|----|-----|-----|-----|
| ## | Player | | FG-FGA | FG-FGA | FT-FTA | Off D | ef T | ot P | PF TP | Α | то | Blk | Stl | Min |
| 12 | STEPHENS, Charenee | f | 3-6 | 0-0 | 1-2 | 3 | 3 | 6 | 2 7 | 1 | 2 | 0 | 2 | 23 |
| 22 | NEWTON, Courtney | f | 0-1 | 0-1 | 0-0 | 0 | 0 | 0 | 2 0 | 0 | 0 | 0 | 0 | 7 |
| 03 | WALKER, Ieasia | g | 1-6 | 0-1 | 0-0 | 0 | 4 | | 0 2 | 3 | 3 | 0 | 1 | 29 |
| 05 | GRANT, Markeshia | g | 5-14 | 1-6 | 0-2 | 0 | 3 | 3 | 2 11 | 0 | 0 | 0 | 2 | 26 |
| 11 | SUTTON, La'Keisha | g | 4-12 | 0-2 | 3-4 | 2 | 1 | 3 | 3 11 | 4 | 2 | 0 | 1 | 35 |
| 01 | WILSON, Ebony | | 1-1 | 0-0 | 0-0 | 0 | 0 | | 0 2 | 0 | 0 | 0 | 0 | 4 |
| 20 | WHITE, Sancheon | | 0-1 | 0-0 | 0-0 | 2 | 5 | 7 | 3 0 | 1 | 2 | 0 | 1 | 22 |
| 21 | BRUNER, Ashley | | 0-3 | 0-0 | 1-2 | 3 | 1 | | 0 1 | 1 | 2 | 0 | 2 | 18 |
| 23 | ROY, Tina | | 2-3 | 1-1 | 0-0 | 0 | 0 | 0 | 1 5 | 1 | 0 | 0 | 1 | 6 |
| 24 | WELCH, Aleighsa | | 5-9 | 0-0 | 0-3 | 3 | 3 | 6 | 1 10 | 0 | 1 | 2 | 1 | 30 |
| | Team | | | | | 3 | 3 | 6 | | | 2 | | | |
| | Totals | | 21-56 | 2-11 | 5-13 | 16 3 | 23 3 | 39 1 | 4 49 | 11 | 14 | 2 | 11 | 200 |
| 3FG FT | Totals 21-56 2-11 5-13 16 23 39 4 49 11 14 2 11 200 FG % 1st Half: 14-30 46.7% 2nd half: 7-26 26.9% Game: 2-156 37.5% Deadball Deadball FG % 1st Half: 1-2 20.0% Came: 2-11 18.2% 2 Deadball Rebounds FT % 1st Half: 1-2 50.0% 2nd half: 4-41 36.4% Game: 5-13 38.5% 2 | | | | | | | | | | | | | |
| | | | Total | 3-Ptr | | Reb | ounds | s | | | | | | |

| | | | Iotai | 3-Ptr | | кес | oun | as | | | | | | | |
|--|---------------------------------|---|--------|--------|--------|-----|-----|-----|----|--------------------------|---|----|-----|-----|-----|
| ## | Player | | FG-FGA | FG-FGA | FT-FTA | Off | Def | Tot | PF | TP | А | то | Blk | Stl | Min |
| 13 | Stewart, Azania | f | 0-3 | 0-0 | 0-1 | 0 | 2 | 2 | 4 | 0 | 2 | 0 | 1 | 2 | 21 |
| 32 | George, Jennifer | f | 8-10 | 0-0 | 0-0 | 3 | 8 | 11 | 1 | 16 | 0 | 4 | 6 | 0 | 35 |
| 10 | Bonds, Jaterra | g | 3-12 | 0-3 | 0-0 | 0 | 2 | 2 | 4 | 6 | 0 | 4 | 0 | 1 | 34 |
| 12 | Allen,Deana | g | 4-10 | 0-2 | 1-1 | 5 | 5 | 10 | 2 | 9 | 3 | 4 | 0 | 2 | 30 |
| 33 | Jones,Jordan | g | 2-9 | 0-3 | 2-3 | 0 | 1 | 1 | 2 | 6 | 2 | 1 | 0 | 0 | 34 |
| 03 | Bartley,Lanita | | 1-2 | 0-0 | 0-0 | 1 | 5 | 6 | 0 | 2 | 0 | 3 | 0 | 0 | 15 |
| 14 | Madu, Ndidi | | 0-4 | 0-0 | 0-0 | 0 | 1 | 1 | 1 | 0 | 0 | 0 | 0 | 1 | 14 |
| 20 | Vilaro Aragones,A | | 0-0 | 0-0 | 0-0 | 0 | 0 | 0 | 0 | 0 | 0 | 0 | 0 | 0 | 4 |
| 23 | Shine,Brittany | | 0-0 | 0-0 | 0-0 | 0 | 0 | 0 | 0 | 0 | 0 | 1 | 0 | 0 | 3 |
| 31 | Svete,Lily | | 2-3 | 1-2 | 0-0 | 0 | 0 | 0 | 0 | 5 | 0 | 1 | 0 | 0 | 10 |
| _ | Team | | | | | 3 | 1 | 4 | | | | 2 | | | |
| | Totals | | 20-53 | 1-10 | 3-5 | 12 | 25 | 37 | 14 | 44 | 7 | 20 | 7 | 6 | 200 |
| FG % 1st Half: 7-23 30.4% 2nd half: 13-30 43.3% Game: 20-53 37.7% Deadl 3FG % 1st Half: 0-1 0.0% 2nd half: 1-9 11.1% Game: 1-10 10.0% Rebou FT % 1st Half: 1-2 50.0% 2nd half: 2-3 66.7% Game: 3-5 60.0% 0 | | | | | | | | | | Deadball ebounds 0 | | | | | |
| | ials: Felicia Grinter, Lawson M | | | | nell | | | | | | | | | | |

Technical fouls: South Carolina-None. Florida-None Attendance: 1229

| Fast | 2nd | Off | In | | otal | 2nd | 1st | Score by periods |
|-------|--------------------------------|---------|----------|----------|------|-----|------|---|
| sreak | Chance | T/O | Paint | Points | 19 | 18 | 31 | South Carolina |
| 10 | 4 | 17 5 | 30 32 | SC UF | 14 | 29 | 15 | Florida |
| | 4 - 3 times. ged - 1 tin | | Sco | UF | | | :06. | Last FG - SC 2nd-00:12, UF 2nd-00 Largest lead - SC by 17 1st-00:46. |

2011-12 South Carolina Women's Basketball NCAA Tournament Guide

l

^{26 10 5 4} 40 18 18 6 41 Score tied - 3 times. Lead changed - 1 time.



Official Basketball Box Score -- Game Totals -- Final Statistics South Carolina vs LSU 01/12/12 7:00 PM at Maravich Center (Baton Rouge, LA)



Official Basketball Box Score -- Game Totals -- Final Statistics #9/8 Kentucky vs #24/rv South Carolina 01/15/12 3 p.m. at Columbia, S.C./Colonial Life Arena



South Carolina 48 • 14-3 (3-1)

| | | | Total | 3-Ptr | | Ret | oun | ds | | | | | | | |
|-----|--|-----|---------|------------------------------|--------|-----|----------------------|-----|-------------------|----|---|----|-----|-----|--------------------------|
| ## | Player | | FG-FGA | FG-FGA | FT-FTA | Off | Def | Tot | PF | TP | А | то | Blk | Stl | Min |
| 12 | STEPHENS, Charenee | f | 0-0 | 0-0 | 0-0 | 2 | 3 | 5 | 3 | 0 | 0 | 2 | 1 | 2 | 23 |
| 22 | NEWTON, Courtney | f | 0-0 | 0-0 | 0-0 | 0 | 0 | 0 | 1 | 0 | 0 | 0 | 0 | 0 | 8 |
| 03 | WALKER, Ieasia | g | 4-16 | 1-5 | 0-0 | 1 | 7 | 8 | 3 | 9 | 1 | 2 | 0 | 2 | 35 |
| 05 | GRANT, Markeshia | g | 1-5 | 0-4 | 1-1 | 2 | 1 | 3 | 2 | 3 | 2 | 7 | 0 | 2 | 18 |
| 11 | SUTTON, La'Keisha | g | 2-7 | 1-2 | 5-6 | 2 | 1 | 3 | 5 | 10 | 1 | 8 | 0 | 0 | 30 |
| 01 | WILSON, Ebony | | 0-0 | 0-0 | 2-2 | 1 | 0 | 1 | 0 | 2 | 0 | 0 | 0 | 0 | 5 |
| 20 | WHITE, Sancheon | | 3-5 | 0-1 | 0-0 | 0 | 0 | 0 | 3 | 6 | 0 | 1 | 0 | 0 | 16 |
| 21 | BRUNER, Ashley | | 1-3 | 0-0 | 3-7 | 1 | 0 | 1 | 3 | 5 | 0 | 2 | 0 | 1 | 17 |
| 23 | ROY, Tina | | 0-8 | 0-7 | 0-1 | 3 | 2 | 5 | 2 | 0 | 0 | 0 | 0 | 1 | 18 |
| 24 | WELCH, Aleighsa | | 5-10 | 0-0 | 3-5 | 2 | 5 | 7 | 2 | 13 | 1 | 3 | 0 | 1 | 30 |
| | Team | | | | | 5 | 1 | 6 | 2 | | | | | | |
| | Totals | | 16-54 | 2-19 | 14-22 | 19 | 20 | 39 | 26 | 48 | 5 | 25 | 1 | 9 | 200 |
| 3FC | 6 % 1st Half: 9-25 36.0% 6 % 1st Half: 2-10 20.0% 7 % 1st Half: 7-10 70.0% | 2nc | half: 0 | 29 24.1 -9 0.0 12 58.3 | % Gan | | 6-54 2-19 4-22 | 10 | .6% .5% .6% | | | | | | Deadball ebounds 2 |

LSU 58 • 13-3 (4-0)

| | | | Total | 3-Ptr | | Reb | oun | ds | | | | | | | |
|-----------|--|---|--------|--------|--------|-----|-----|-----|----|----|---|----|-----|-----|-----|
| ## | Player | | FG-FGA | FG-FGA | FT-FTA | Off | Def | Tot | PF | TP | Α | то | Blk | Stl | Min |
| 22 | JONES, Courtney | f | 3-8 | 0-0 | 2-2 | 2 | 2 | 4 | 1 | 8 | 1 | 3 | 2 | 3 | 29 |
| 55 | BARRETT, LaSondra | f | 3-7 | 0-0 | 8-10 | 1 | 5 | 6 | 3 | 14 | 0 | 0 | 0 | 4 | 27 |
| 05 | KENNEY, Jeanne | g | 0-2 | 0-0 | 2-2 | 0 | 2 | 2 | 4 | 2 | 2 | 2 | 0 | 0 | 25 |
| 10 | WEBB, Adrienne | g | 2-4 | 0-2 | 0-0 | 0 | 1 | 1 | 3 | 4 | 0 | 2 | 0 | 0 | 27 |
| 20 | HUGHES, Destini | g | 3-4 | 0-0 | 5-6 | 0 | 1 | 1 | 4 | 11 | 2 | 4 | 0 | 2 | 24 |
| 03 | LUTLEY, Bianca | | 3-6 | 0-0 | 1-2 | 0 | 1 | 1 | 1 | 7 | 1 | 2 | 0 | 1 | 20 |
| 12 | FORTHAN, Krystal | | 4-12 | 0-0 | 0-1 | 3 | 9 | 12 | 1 | 8 | 0 | 5 | 0 | 4 | 26 |
| 23 | McKINNEY, Shanece | | 0-0 | 0-0 | 0-0 | 0 | 0 | 0 | 1 | 0 | 0 | 0 | 1 | 0 | 2 |
| 24 | PLAISANCE, Theresa | | 0-0 | 0-0 | 2-2 | 0 | 1 | 1 | 2 | 2 | 0 | 2 | 1 | 1 | 11 |
| 35 | TURNBOW, Taylor | | 1-2 | 0-0 | 0-0 | 0 | 1 | 1 | 0 | 2 | 0 | 1 | 1 | 0 | 9 |
| | Team | | | | | 3 | 2 | 5 | | | | | | | |
| | Totals | | 19-45 | 0-2 | 20-25 | 9 | 25 | 34 | 20 | 58 | 6 | 21 | 5 | 15 | 200 |
| 3FG FT | | | | | | | | | | | | | | | |
| Tech | nnical fouls: South Carolina-TEA ndance: 4676 | | | | | | | | | | | | | | |

 1st
 2nd
 Total

 27
 21
 48

 20
 38
 58
 In Points Paint SC 16 LSU 28
 Off
 2nd
 Fast

 T/O
 Chance
 Break

 13
 8
 2

 27
 7
 4
 Score by periods Bench 26 19 South Carolina LSU Last FG - SC 2nd-00:08, LSU 2nd-05:05. Largest lead - SC by 10 2nd-19:21, LSU by 13 2nd-02:54. Score tied - 3 times. Lead changed - 4 times.

Official Basketball Box Score -- Game Totals -- Final Statistics South Carolina vs Auburn 01-19-12 6 p.m. at Auburn, Ala. -- Auburn Arena

Rebounds



South Carolina 49 • 14-5, 3-3 SEC Total 3-Ptr

| | | | . iotai | | | | Jouin | 143 | | | | | | | |
|-----|--|-----|---------|--------------------------------|--------|-----|----------------------|-----|-------------------|----|---|----|-----|-----|--------------------------|
| ## | Player | | FG-FGA | FG-FGA | FT-FTA | Off | Def | Tot | PF | TP | Α | то | Blk | Stl | Min |
| 12 | STEPHENS, Charenee | f | 1-5 | 0-0 | 0-1 | 2 | 0 | 2 | 2 | 2 | 1 | 1 | 1 | 0 | 16 |
| 03 | WALKER, Ieasia | g | 3-7 | 1-1 | 1-1 | 2 | 1 | 3 | 1 | 8 | 2 | 1 | 0 | 1 | 26 |
| 05 | GRANT, Markeshia | g | 3-14 | 3-9 | 0-0 | 2 | 1 | 3 | 0 | 9 | 1 | 4 | 1 | 0 | 30 |
| 11 | SUTTON, La'Keisha | g | 1-7 | 0-2 | 2-2 | 0 | 1 | 1 | 2 | 4 | 4 | 3 | 0 | 0 | 28 |
| 22 | NEWTON, Courtney | g | 0-1 | 0-1 | 0-0 | 1 | 0 | 1 | 1 | 0 | 0 | 0 | 0 | 1 | 15 |
| 01 | WILSON, Ebony | | 0-1 | 0-0 | 0-0 | 1 | 2 | 3 | 1 | 0 | 0 | 0 | 0 | 0 | 6 |
| 20 | WHITE, Sancheon | | 3-9 | 1-1 | 0-1 | 6 | 7 | 13 | 2 | 7 | 1 | 1 | 0 | 2 | 25 |
| 21 | BRUNER, Ashley | | 2-7 | 0-0 | 4-4 | 1 | 5 | 6 | 3 | 8 | 0 | 2 | 0 | 0 | 24 |
| 23 | ROY, Tina | | 2-5 | 1-4 | 0-0 | 0 | 0 | 0 | 0 | 5 | 0 | 1 | 0 | 0 | 8 |
| 24 | WELCH, Aleighsa | | 2-5 | 0-0 | 0-0 | 1 | 1 | 2 | 2 | 4 | 0 | 2 | 0 | 0 | 19 |
| 33 | IBIAM, Elem | | 1-2 | 0-0 | 0-0 | 1 | 1 | 2 | 0 | 2 | 0 | 0 | 0 | 0 | 3 |
| | Team | | | | | 6 | 0 | 6 | | | | | | | |
| | Totals | | 18-63 | 6-18 | 7-9 | 23 | 19 | 42 | 14 | 49 | 9 | 15 | 2 | 4 | 200 |
| 3FG | 6 % 1st Half: 7-29 24.1% 6 % 1st Half: 3-9 33.3% 7 % 1st Half: 2-2 100.0 | 2nc | | -34 32.4 -9 33.3 -7 71.4 | % Gan | ne: | .8-63 6-18 7-9 | 33 | .6% .3% .8% | | | | | | Deadball ebounds 0 |

Auburn 53 • 10-9,2-4 SEC

| | | | Total | 3-Ptr | | Ret | oun | ds | | | | | | | |
|--------------|--|-----|--------|-------------------------------|-----------|-----|--------------------|-----|-------------------|----|----|----|-----|-----|----------------------------|
| ## | Player | | FG-FGA | FG-FGA | FT-FTA | Off | Def | Tot | PF | TP | Α | то | Blk | Stl | Min |
| 00 | Muhammad, Hasina | f | 5-10 | 0-0 | 1-1 | 3 | 2 | 5 | 2 | 11 | 1 | 2 | 2 | 2 | 30 |
| 14 | Alverson, Blanche | f | 2-4 | 2-2 | 0-0 | 0 | 4 | 4 | 0 | 6 | 0 | 0 | 2 | 2 | 25 |
| 23 | Hilliard, Chantel | с | 2-7 | 0-0 | 2-2 | 1 | 2 | 3 | 3 | 6 | 1 | 3 | 2 | 0 | 16 |
| 03 | Ouardad, Najat | g | 3-8 | 1-2 | 0-0 | 1 | 2 | 3 | 4 | 7 | 6 | 5 | 0 | 3 | 30 |
| 22 | Glymph, Camille | g | 1-5 | 0-1 | 0-0 | 0 | 2 | 2 | 0 | 2 | 1 | 1 | 1 | 0 | 30 |
| 02 | Jennings, Morgan | | 1-2 | 0-0 | 0-0 | 0 | 0 | 0 | 1 | 2 | 0 | 1 | 0 | 0 | 14 |
| 04 | Simmons, Parrisha | | 2-4 | 0-0 | 0-0 | 3 | 4 | 7 | 1 | 4 | 0 | 1 | 0 | 0 | 16 |
| 25 | Williams, Jassany | | 0-0 | 0-0 | 0-0 | 0 | 1 | 1 | 1 | 0 | 0 | 1 | 1 | 0 | 9 |
| 32 | Tanner, Tyrese | | 5-10 | 0-1 | 5-6 | 1 | 3 | 4 | 3 | 15 | 4 | 2 | 2 | 0 | 30 |
| | Team | | | | | 1 | 3 | 4 | | | | | | | |
| | Totals | | 21-50 | 3-6 | 8-9 | 10 | 23 | 33 | 15 | 53 | 13 | 16 | 10 | 7 | 200 |
| 3FG | 6 % 1st Half: 2-4 50.0% | 2nc | | -22 45.5 -2 50.0 -4 100 | % Gan | ne: | 1-50 3-6 8-9 | 50 | .0% .0% .9% | | | | | | Deadball ebounds 1,1 |
| Tech Atte | cials: Joe Cunningham (R), Roy nnical fouls: South Carolina-Nor ndance: 2298 | ne. | | lone. | Morris (l | J2) | | | | | | | | | |

| Score by periods | 1st | 2nd | Total |
|--|-----|--------|---------|
| South Carolina | 19 | 30 | 49 |
| Auburn | 28 | 25 | 53 |
| ast FG - SC 2nd-05:31, AU 2nd-02 argest lead - SC by 3 1st-18:49, A | | 13 2nd | -10:20. |

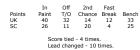
| | | | Total | 3-Ptr | | Reb | oun | ds | | | | | | | |
|-----|-------------------------|----|--------|---------------------------------|--------|-------------------------|------|-----|-------------------|----|----|----|-----|-----|----------------------------|
| ## | Player | | FG-FGA | FG-FGA | FT-FTA | Off | Def | Tot | PF | TP | Α | то | Blk | Stl | Min |
| 10 | Henderson, Brittany | F | 4-5 | 0-0 | 0-0 | 4 | 2 | 6 | 3 | 8 | 0 | 1 | 0 | 0 | 17 |
| 01 | Mathies, A'dia | 3 | 3-8 | 0-0 | 2-4 | 0 | 2 | 2 | 4 | 8 | 3 | 3 | 3 | 3 | 29 |
| 13 | Goss, Bria g | 3 | 0-6 | 0-1 | 3-4 | 1 | 1 | 2 | 1 | 3 | 1 | 1 | 0 | 2 | 25 |
| 24 | Smith, Amber g | 3 | 1-8 | 0-4 | 7-8 | 2 | 2 | 4 | 1 | 9 | 6 | 5 | 1 | 1 | 26 |
| 32 | | 3 | 2-3 | 1-1 | 0-0 | 4 | 2 | 6 | 2 | 5 | 0 | 2 | 1 | 1 | 27 |
| 03 | Riley, Crystal | | 0-0 | 0-0 | 0-0 | 0 | 0 | 0 | 0 | 0 | 0 | 0 | 0 | 0 | 4 |
| 04 | Snowden, Keyla | | 7-15 | 1-5 | 0-0 | 1 | 2 | 3 | 0 | 15 | 1 | 1 | 0 | 3 | 23 |
| 10 | Pinkett, Bernisha | | 1-4 | 0-1 | 2-2 | 1 | 1 | 2 | 2 | 4 | 0 | 1 | 0 | 0 | 13 |
| 20 | Conwright, Maegan | | 1-3 | 0-1 | 0-0 | 0 | 0 | 0 | 3 | 2 | 0 | 0 | 0 | 0 | 12 |
| 23 | Walker, Samarie | | 4-5 | 0-0 | 0-0 | 0 | 1 | 1 | 2 | 8 | 0 | 1 | 0 | 2 | 11 |
| 50 | Bishop, Azia | | 2-2 | 0-0 | 0-0 | 0 | 1 | 1 | 3 | 4 | 0 | 2 | 3 | 1 | 13 |
| | Team | | | | | 2 | 1 | 3 | | | | 1 | | | |
| | Totals | | 25-59 | 2-13 | 14-18 | 15 | 15 | 30 | 21 | 66 | 11 | 18 | 8 | 13 | 200 |
| 3FC | % 1st Half: 0-5 0.0% 2r | ٦d | | -31 38.7 -8 25.0 -15 80.0 | 0% Gan | ne: 2 ne: 2 ne: 1 | 2-13 | 15 | .4% .4% .8% | | | | | | Deadball ebounds 2,3 |

| | | | Total | 3-Ptr | | Reb | oun | ds | | | | | | | |
|-----------|---|------|------------|---------|--------|-------|-----|-----|----|----|---|----|-----|-----|-----|
| ## | Player | | FG-FGA | FG-FGA | FT-FTA | Off [| Def | Tot | PF | TP | Α | то | Blk | Stl | Min |
| 12 | STEPHENS, Charenee | f | 0-0 | 0-0 | 0-0 | 4 | 4 | 8 | 1 | 0 | 0 | 0 | 2 | 0 | 23 |
| 21 | BRUNER, Ashley | f | 3-5 | 0-0 | 1-7 | 2 | 2 | 4 | 3 | 7 | 1 | 6 | 1 | 2 | 28 |
| 03 | WALKER, Ieasia | g | 4-13 | 3-6 | 3-3 | 3 | 3 | 6 | 4 | 14 | 5 | 7 | 1 | 3 | 38 |
| 05 | GRANT, Markeshia | g | 0-5 | 0-2 | 0-0 | 0 | 1 | 1 | 2 | 0 | 1 | 3 | 0 | 1 | 15 |
| 11 | SUTTON, La'Keisha | g | 5-9 | 0-1 | 2-2 | 1 | 3 | 4 | 5 | 12 | 2 | 8 | 1 | 2 | 34 |
| 01 | WILSON, Ebony | | 0-1 | 0-0 | 0-0 | 0 | 1 | 1 | 1 | 0 | 0 | 0 | 0 | 0 | 7 |
| 20 | WHITE, Sancheon | | 3-7 | 2-2 | 1-2 | 1 | 2 | 3 | 3 | 9 | 0 | 1 | 0 | 2 | 22 |
| 23 | ROY, Tina | | 1-4 | 1-4 | 2-3 | 1 | 0 | 1 | 0 | 5 | 0 | 0 | 0 | 0 | 2 |
| 24 | WELCH, Aleighsa | | 4-8 | 0-0 | 3-7 | 4 | 3 | 7 | 1 | 11 | 0 | 3 | 0 | 0 | 31 |
| | Team | | | | | 3 | 2 | 5 | | | | 1 | | | |
| | Totals | | 20-52 | 6-15 | 12-24 | 19 | 21 | 40 | 20 | 58 | 9 | 29 | 5 | 10 | 200 |
| 3FG FT | Totals 20-52 6-15 12-24 19 21 40 20 58 9 29 5 10 200 FG % 1st Half: 10-27 37.0% 2nd half: 10-25 40.0% Game: 20-52 38.5% Deadball Deadball FG % 1st Half: 3-5 60.0% 2nd half: 310 30.0% Game: 20-52 38.5% Deadball FG % 1st Half: 3-5 60.0% 2nd half: 3-10 30.0% Game: 12-24 50.0% Teable Deadball FT % 1st Half: 6-9 66.7% 2nd half: 6-15 40.0% Game: 12-24 50.0% Teable Teable | | | | | | | | | | | | | | |
| Offic | ials: Eric J. Brewton, Kelly Jo | hnso | n, Kevin I | Pethtel | | | | | | | | | | | |

Umcials: Eric J. Brewton, Kelly Johnson, Kevin Pethtel Technical fouls: #9/8 Kentucky-None. #24/rv South Carolina-None. Attendance: 4655

| Score by periods | 1st | 2nd | Total |
|-----------------------|-----|-----|-------|
| #9/8 Kentucky | 28 | 38 | 66 |
| #24/rv South Carolina | 29 | 29 | 58 |

Last FG - UK 2nd-03:03, SC 2nd-00:25. Largest lead - UK by 8 2nd-00:49, SC by 9 2nd-10:01.





Official Basketball Box Score -- Game Totals -- Final Statistics South Carolina vs #25/22 Vanderbilt 01/22/12 12:32 p.m. at Nashville, Tenn. (Memorial Gymnasium)



South Carolina 65 • 15-5, 4-3 SEC

| | | | Total | 3-Ptr | | Reb | oun | ds | | | | | | | |
|----|--|-----|-----------|---------|--------|------------|-----|--------------|----|----------------|-----|----|----------------|-----|---------------------|
| ## | Player | | FG-FGA | FG-FGA | FT-FTA | Off [| Def | Tot | PF | TP | Α | то | Blk | Stl | Min |
| 12 | STEPHENS, Charenee | f | 4-6 | 0-0 | 1-1 | 2 | 1 | 3 | 5 | 9 | 0 | 0 | 2 | 1 | 29 |
| 03 | WALKER, Ieasia | g | 2-9 | 1-6 | 3-4 | 2 | 4 | 6 | 2 | 8 | 3 | 5 | 1 | 2 | 42 |
| 05 | GRANT, Markeshia | g | 2-10 | 2-10 | 4-4 | 1 | 3 | 4 | 0 | 10 | 1 | 1 | 1 | 0 | 33 |
| 11 | SUTTON, La'Keisha | g | 7-14 | 4-5 | 2-2 | 1 | 1 | 2 | 2 | 20 | 6 | 4 | 0 | 1 | 43 |
| 22 | NEWTON, Courtney | g | 0-0 | 0-0 | 0-0 | 1 | 0 | 1 | 2 | 0 | 0 | 0 | 0 | 0 | 6 |
| 01 | WILSON, Ebony | | 0-0 | 0-0 | 0-0 | 0 | 0 | 0 | 0 | 0 | 0 | 0 | 0 | 0 | 2 |
| 20 | WHITE, Sancheon | | 1-4 | 1-1 | 0-0 | 1 | 5 | 6 | 3 | 3 | 2 | 1 | 0 | 1 | 16 |
| 21 | BRUNER, Ashley | | 1-8 | 0-0 | 2-6 | 3 | 1 | 4 | 1 | 4 | 1 | 1 | 1 | 1 | 22 |
| 24 | WELCH, Aleighsa | | 3-9 | 0-0 | 5-7 | 4 | 5 | 9 | 3 | 11 | 1 | 2 | 2 | 0 | 30 |
| 33 | IBIAM, Elem | | 0-0 | 0-0 | 0-0 | 1 | 0 | 1 | 0 | 0 | 0 | 0 | 0 | 0 | 2 |
| | Team | | | | | 2 | 3 | 5 | | | | | | | |
| | Totals | | 20-60 | 8-22 | 17-24 | 18 | 23 | 41 | 18 | 65 | 14 | 14 | 7 | 6 | 225 |
| | % 1st Half: 8-28 28.6% % 1st Half: 5-12 41.7% | | | -7 28.6 | | 1-6 1-3 | | 6.7% 3.3% | | Game: Game: | | | 33.39 36.49 | | Deadball ebounds |
| FT | % 1st Half: 6-9 66.7% | 2nc | i half: 5 | -7 71.4 | 1% OT: | 6-8 | 7 | 5.0% | 6 | Same: | 17- | 24 | 70.8% | 6 | 5 |
| #2 | 5/22 Vanderbilt 60 • | 14- | 5, 2-4 | SEC | | | | | | | | | | | |
| | | | Total | 3-Ptr | | Reb | oun | ds | | | | | | | |

| | | Total | 510 | | | boui | 143 | | | | | | | |
|----|---------------------|--------|--------|--------|-----|------|-----|----|----|---|----|-----|-----|-----|
| ## | Player | FG-FGA | FG-FGA | FT-FTA | Off | Def | Tot | PF | TP | Α | то | Blk | Stl | Min |
| 34 | CLARKE, Tiffany f | 5-9 | 0-0 | 5-8 | 4 | 3 | 7 | 5 | 15 | 2 | 3 | 4 | 0 | 32 |
| 21 | HOLZER, Stephanie c | 2-6 | 0-0 | 3-3 | 5 | 10 | 15 | 5 | 7 | 1 | 4 | 3 | 1 | 29 |
| 05 | SCHRANN, Kady g | 4-11 | 0-3 | 0-0 | 0 | 1 | 1 | 1 | 8 | 1 | 0 | 0 | 2 | 40 |
| 10 | FOGGIE, Christina g | 4-12 | 1-4 | 7-7 | 2 | 2 | 4 | 2 | 16 | 2 | 2 | 0 | 2 | 37 |
| 11 | LISTER, Jasmine g | 4-12 | 2-7 | 2-2 | 0 | 1 | 1 | 2 | 12 | 2 | 2 | 0 | 0 | 43 |
| 12 | COLEMAN, Jordan | 0-1 | 0-0 | 0-0 | 0 | 0 | 0 | 1 | 0 | 1 | 0 | 0 | 0 | 2 |
| 30 | BROWN, Elan | 0-2 | 0-1 | 0-0 | 1 | 1 | 2 | 3 | 0 | 0 | 0 | 0 | 0 | 21 |
| 32 | SMITH, Gabby | 0-2 | 0-2 | 0-0 | 0 | 2 | 2 | 1 | 0 | 0 | 3 | 0 | 0 | 17 |
| 55 | WATKINS, Clair | 1-3 | 0-0 | 0-0 | 1 | 0 | 1 | 1 | 2 | 0 | 1 | 0 | 0 | 4 |
| | Team | | | | 3 | 3 | 6 | | | | | | | |
| | Totals | 20-58 | 3-17 | 17-20 | 16 | 23 | 39 | 21 | 60 | 9 | 15 | 7 | 5 | 225 |

 FG % 1st Half:
 10-25
 40.0%
 2nd half:
 9-27
 33.3%
 OT:
 1-6
 16.7%
 Game:
 20-58
 34.5%
 Deadball

 3FG % 1st Half:
 1-7
 14.3%
 2nd half:
 2-6
 33.3%
 OT:
 0-4
 0.0%
 Game:
 3-17
 17.6%
 Rebounds

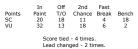
 FT % 1st Half:
 0-0
 0.0%
 2nd half:
 15-17
 88.2%
 OT:
 2-3
 66.7%
 Game:
 17-20
 85.0%
 2,1

Officials: Beverly Roberts, Mary Day, Bonita Spence Technical fouls: South Carolina-None. #25/22 Vanderbilt-None. Attendance: 5138

 Score by periods
 1st
 2nd
 OT
 Total

 South Carolina
 27
 29
 9
 65

 #25/22 Vanderbilt
 21
 35
 4
 60
 Last FG - SC OT-04:40, VU OT-04:22. Largest lead - SC by 9 2nd-18:32, VU by 8 1st-08:02.





Player

22 25

03

30 32

05

11 14

15

20

21 23 42

12

03

05 11

22 00

01 20

21 23

24

30

33

12 21

03

05

11

20

23

24

11 40

25

05

10

04

13

15

21

Ole Miss 43 • 12-9, 2-6 SEC

Byrd, Nikki Marbra, Courtney

McFarland, Valencia McFarland, Valencia Hameth, Whitney Faleru, Tia Trotter, Jasmine Jenkins, Kenyotta McFerrin, Maggie Hone Pa'Sonna

Hope, Pa'Sonna Singletary, Amber

McCray, Danielle Laws, LaTosha Jackson, Monique

STEPHENS, Charenee

WALKER, Ieasia GRANT, Markeshia

SUTTON, La'Keisha

NEWTON, Courtney SELLERS, Imani

Team Totals

Player

Official Basketball Box Score -- Game Totals -- Final Statistics Ole Miss vs South Carolina 01/26/12 7 p.m. at Columbia, S.C./Colonial Life Arena

FG-FGA FG-FGA FT-FTA Off Def Tot

3-4 0-0

2-2 0-0 2-2

0-0 0-0 0-0

0-0 0-0 0 0 0 0

0-0 0-0 0-0 0 0 0

7-8

FG-FGA FG-FGA FT-FTA Off Def Tot

0-0 0-0 0-0 0-0

0-0

Game: Game: 2-7 7-8 28.6% 87.5%

0-0 0-0

0-1 2-6 0-0

0-0 0-0 0-0

0-0 0-0

0-0 0-0 0-0

3-Ptr

0-0

0-1 4-7

5-7

0-1 0-0 0-0

0-0

Rehounds

0

4 0 0

25

Game: 17-48 35.4%

Rebounds

3 4 3

2

2

1 0 2

0

2 0 0

0

0

4 0 0

1 32

3 0

0

0 0

0

PF TP

3

0 12

0 6 12

1 0 0

0

6 43

PF ΤР

4 2 1

1

0

8 0

9 0 0 0

4 0 0

4 1 7 2 2 1 0

20

17

0 0

0 0 0

0

0

302 4
2
2

0 0

0 0

0 0 3

0

6 19 4

A TO Blk Stl

3

0 0 0

A TO BIK StI

1 1

1 0

0

0 2 0

Q

2nd Fast Chance Break 4 8 12 4

A TO Blk Stl Min

4 2

A TO Blk Stl Min

> 2 3 0 26

3 0

1 1 0

0

6

0 35

0 0 0

2 0

3 0 4 0 0 0

0 0 1 0 0 0 0

1

0 2 0

7 11

32 22 38

34 38

5

26

7 200

Deadball Rebounds 5

8

40 24 17

31

10

Deadball Rebounds

0 200

9

0

1

1 2 0

9

0 1 1

3 0

1

0

Total 3-Ptr

3-10 0-0

2-8 5-10

0-0 0-1 0-1

0-0 0-2

2-6 0-0 0-0

17-48 2-7

Total

2-4 1-7 8-15 6-15

f

g g g

g 0-1 0-0

g g g 5-10

 FG % 1st Half:
 7-28
 25.0%
 2nd half:
 10-20
 50.0%

 3FG % 1st Half:
 2-4
 50.0%
 2nd half:
 0-3
 0.0%

 FT % 1st Half:
 0-0
 0.0%
 2nd half:
 7-8
 87.5%

South Carolina 61 • 16-5, 5-3 SEC



Official Basketball Box Score -- Game Totals -- Final Statistics



Min

29 19

4 5

5 9 5

21

Min

19 15 23

14

Mississippi State vs South Carolina 01/29/12 2 p.m. at Columbia, S.C./Colonial Life Arena Mississippi State 43 • 13-8, 3-5 SEC Total 3-Ptr Rehounds FG-FGA FG-FGA FT-FTA Off Def Tot PF Min ## Player TP A TO Blk Stl Martha Alwal Catina Bett 3-9 3-4 31 6 0-0 0-0 0-0 0-0 6 6 0 5 0 0 1 10 34 6 0 3 0 1 0-2 0-2 0-3 0-0 3-5 2-4 03 Diamber Johnson 1-11 0 34 33 36 1 2 19 1 1 0 0 0 0 0 1 3 1 1 0 g g g 1 3 1 7 3 0 1-11 8-19 0-6 0-0 0-1 0-4 0-0 0-0 0 6 04 14 Porsha Porter 4 Kendra Grant 14 Kendra Grant 01 Danielle Rector 02 Darriel Gaynor 11 Katia May 12 Candace Foster 15 Brittany Young 20 Shamia Robinson 21 Jerica James 23 Carnecia Williams 25 Ashley Brown Tame Tame 0-0 0-0 0-0 0-0 0-0 0-0 0 0 0 0 0 0 0 1 0 0 1 1 0 0 0 0 00000 0 1 0 0 6 0-0 0-0 0-0 0-0 0 0 0 0 0 0 1 28 2 6 1-3 1-1 0-2 2-2 0-1 0-0 0-0 0-0 0-0 0-0 0-0 0-0 0 1 0 2 0 0 0 0 0 0 0 0 5 3 0 6 3 1 3 2 2 0 4 1 1 0 0 0 4 0 1 1 4 200 Team Totals 5-9 17 7 40 16 23 6 200 19-62 0-8 43 6 16 2 Deadball Rebounds 2 Game: 19-62 30.6% Game: 0-8 0.0% Game: 5-9 55.6% FG % 1st Half: 11-28 39.3% 2nd half: 8-34 23.5% 3FG % 1st Half: 0-3 0.0% 2nd half: 0-5 0.0% FT % 1st Half: 0-3 0.0% 2nd half: 5-6 83.3% Deadball Rebounds 2 South Carolina 69 • 17-5, 6-3 SEC 3-Ptr Min Total Rebounds FG-FGA FG-FGA FT-FTA Off Def Tot TP ## Player PF A TO Blk Stl 17 I I 2 1 1 2 1 2 2 0 2 1 2 0 2 3 0 2 1 0 0 1 0 0 1 0 0 1 0 0 0 0 0 1 0 0 1 0 0 1 0 0 1 0 0 1 0 0 THEYET STEPHENS, Charenee BRUNER, Ashley WALKER, Ieasia GRANT, Markeshia SUTTON, La'Keisha SELLERS, Imani WILCON Ebary 30 25 32 3-3 1-5 2-5 0-0 0-0 0-1 3-7 1-3 0-0 3-5 0-0 0 2 3 6 5 4 1 2 3 4 5 2 2 0 0 4 0 5 0 6 1 2 6 4 2 0-0 0-0 2-4 0-1 0 2 0 0 15 17 6-11 8-14 1 q 7 a 0-2 0-1 1-2 2-8 3-3 00 01 0-2 0-0 0 1 2 1 WILSON, Ebony WHITE, Sancheon ROY, Tina WELCH, Aleighsa 20 0-1 1-6 0-0 1-2 0-0 0-0 20 23 24 1 0 0 20 0 0 1 1 4 0 4 0 4 3 5 6 0 6 6 25 0 1 30 DECHEVA, Pamela 0-0 2-3 0-0 0-0 0-0 2-2 0 2 0 0 0 33 IBIAM, Elem 8 Team Totals 28-57 5-20 8-14 9 200 200 27 34 13 69 17 11 FG % 1st Half: 13-30 43.3% 2nd half: 15-27 55.6% 3FG % 1st Half: 1-9 11.1% 2nd half: 4-11 36.4% FT % 1st Half: 3-5 60.0% 2nd half: 5-9 55.6% Game: Game: Game: 28-57 49.1% 5-20 25.0% 8-14 57.1% Deadball Rebounds 1,1 Rebounds 5,1 Officials: Amy Bonner, Bill Larance, Frank Steratore Technical fouls: Mississippi State-None. South Carolina-None Attendance: 2279 1st 2nd Total 22 21 43 30 39 69 Off 2nd Fast T/O Chance Break Bench 4 3 2 8 17 10 21 22 Score by periods In Paint 28 36 Points MS SC Bench Mississippi State 4 18 South Carolina

Last FG - MS 2nd-01:20, SC 2nd-02:54. Largest lead - MS by 2 1st-19:27, SC by 32 2nd-05:13.

Score tied - 1 time. Lead changed - 1 time. Official Basketball Box Score -- Game Totals -- Final Statistics #24 SOUTH CAROLINA vs Arkansas



#24 SOUTH CAROLINA 47 • 18-6, 7-4 SEC

| | | | Total | 3-Ptr | | Rel | ooun | ds | | | | | | | |
|-----|--|-----|--------|--------------------------------|--------|-----|-----------------------|-----|-------------------|----|---|----|-----|-----|--------------------------|
| ## | Player | | FG-FGA | FG-FGA | FT-FTA | Off | Def | Tot | PF | TP | Α | то | Blk | Stl | Min |
| 12 | STEPHENS, Charenee | f | 1-3 | 0-0 | 0-0 | 1 | 4 | 5 | 3 | 2 | 0 | 3 | 3 | 0 | 18 |
| 22 | NEWTON, Courtney | f | 0-0 | 0-0 | 0-0 | 1 | 0 | 1 | 0 | 0 | 0 | 0 | 0 | 0 | 4 |
| 03 | WALKER, Ieasia | g | 4-13 | 1-7 | 2-3 | 0 | 2 | 2 | 3 | 11 | 3 | 3 | 1 | 0 | 31 |
| 05 | GRANT, Markeshia | g | 3-6 | 2-2 | 1-2 | 1 | 1 | 2 | 3 | 9 | 0 | 4 | 0 | 0 | 22 |
| 11 | SUTTON, La'Keisha | g | 0-3 | 0-0 | 2-2 | 0 | 0 | 0 | 2 | 2 | 2 | 2 | 0 | 2 | 31 |
| 00 | SELLERS, Imani | | 1-3 | 0-1 | 0-1 | 0 | 2 | 2 | 0 | 2 | 0 | 0 | 0 | 0 | 4 |
| 01 | WILSON, Ebony | | 0-0 | 0-0 | 0-0 | 1 | 0 | 1 | 1 | 0 | 0 | 0 | 0 | 0 | 9 |
| 20 | WHITE, Sancheon | | 2-2 | 0-0 | 0-0 | 0 | 0 | 0 | 1 | 4 | 0 | 3 | 0 | 1 | 16 |
| 21 | BRUNER, Ashley | | 2-6 | 0-0 | 1-3 | 2 | 3 | 5 | 1 | 5 | 0 | 3 | 1 | 0 | 17 |
| 23 | ROY, Tina | | 1-6 | 1-5 | 0-3 | 1 | 1 | 2 | 3 | 3 | 1 | 1 | 0 | 1 | 16 |
| 24 | WELCH, Aleighsa | | 3-3 | 0-0 | 1-1 | 3 | 2 | 5 | 1 | 7 | 1 | 4 | 0 | 1 | 21 |
| 30 | DECHEVA, Pamela | | 0-2 | 0-2 | 0-0 | 0 | 1 | 1 | 0 | 0 | 0 | 0 | 0 | 0 | 4 |
| 33 | IBIAM, Elem | | 0-1 | 0-0 | 2-3 | 2 | 2 | 4 | 1 | 2 | 1 | 0 | 0 | 0 | 7 |
| | Team | | | | | 2 | 2 | 4 | | | | | | | |
| | Totals | | 17-48 | 4-17 | 9-18 | 14 | 20 | 34 | 19 | 47 | 8 | 23 | 5 | 5 | 200 |
| 3FC | 6 % 1st Half: 6-23 26.1% 6 % 1st Half: 2-8 25.0% 7 % 1st Half: 3-8 37.5% | 2nc | | -25 44.0 -9 22.2 10 60.0 | % Gan | ne: | .7-48 4-17 9-18 | 23 | .4% .5% .0% | | | | | | Deadball ebounds 4 |

02-09-12 7 p.m. at Fayetteville, Ark. (Bud Walton Arena)

Arkansas 68 • 18-5, 7-4 SEC

| | | | Total | 3-Ptr | | Ret | ooun | ds | | | | | | | |
|-----|--|-----|------------|---------|--------|-------|------|-----|-----|----|----|----|-----|-----|--------------------|
| ## | Player | | FG-FGA | FG-FGA | FT-FTA | Off | Def | Tot | PF | TP | Α | то | Blk | Stl | Min |
| 04 | WATKINS, Sarah | f | 4-10 | 0-2 | 1-2 | 0 | 2 | 2 | 3 | 9 | 0 | 2 | 3 | 0 | 33 |
| 12 | DANIELS, Ashley | f | 6-14 | 0-0 | 1-2 | 3 | 6 | 9 | 2 | 13 | 2 | 4 | 1 | 3 | 35 |
| 21 | ROBINSON, Dominique | f | 3-7 | 0-1 | 6-6 | 3 | 1 | 4 | 2 | 12 | 0 | 0 | 0 | 1 | 19 |
| 22 | RICKETTS, C'eira | g | 6-11 | 0-0 | 4-7 | 2 | 5 | 7 | 3 | 16 | 7 | 1 | 1 | 3 | 34 |
| 33 | HARRIS, Lyndsay | g | 0-0 | 0-0 | 0-0 | 1 | 0 | 1 | 3 | 0 | 0 | 2 | 0 | 0 | 10 |
| 01 | PEAK, Keira | * | 4-7 | 0-0 | 1-2 | 2 | 2 | 4 | 3 | 9 | 1 | 1 | 0 | 2 | 22 |
| 02 | HATCHER, Kelsey | | 0-0 | 0-0 | 0-0 | 0 | 0 | 0 | 0 | 0 | 0 | 0 | 0 | 0 | 2 |
| 03 | TOWNSEND, Jamesha | | 0-0 | 0-0 | 0-0 | 0 | 0 | 0 | 0 | 0 | 0 | 0 | 0 | 0 | 2 |
| 11 | BERNA, Calli | | 2-3 | 2-3 | 0-2 | 0 | 0 | 0 | 1 | 6 | 2 | 2 | 0 | 6 | 30 |
| 13 | INMAN, Julie | | 0-0 | 0-0 | 0-0 | 0 | 1 | 1 | 0 | 0 | 0 | 1 | 0 | 0 | 1 |
| 14 | GATLING, Erin | | 1-1 | 0-0 | 1-2 | 0 | 2 | 2 | 0 | 3 | 0 | 0 | 0 | 0 | 2 |
| 24 | WILLIAMS, Quistelle | | 0-1 | 0-0 | 0-0 | 0 | 2 | 2 | 1 | 0 | 1 | 1 | 1 | 0 | 10 |
| | Team | | | | | 1 | 1 | 2 | | | | | | | |
| | Totals | | 26-54 | 2-6 | 14-23 | 12 | 22 | 34 | 18 | 68 | 13 | 14 | 6 | 15 | 200 |
| 3FG | 6 % 1st Half: 13-23 56.5% 6 % 1st Half: 1-3 33.3% | 2nd | | -3 33.3 | % Gan | | 2-6 | 33 | .3% | | | | | | eadball ebounds |
| FT | % 1st Half: 6-8 75.0% | 2nc | d half: 8- | 15 53.3 | % Gan | ne: 1 | 4-23 | 60 | .9% | | | | | | 5 |
| | ials: Scott Yarbrough, Camero | | | | | | | | | | | | | | |

Officials: Scott Yarbrough, Cameron Inouye, Roy Guibeyan Technical fouls: #24 SOUTH CAROLINA-None. Arkansas-None. Attendance: 1508 Estimated Actual Attendance: 953

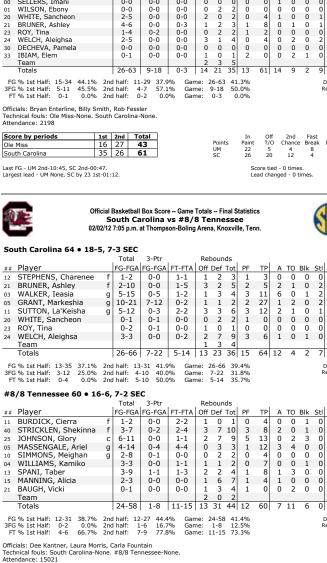
Last FG - SC 2nd-02:02, AR 2nd-01:33. Laroest lead - SC by 3 1st-18:16, AR by 23 2nd-15:47.

1st 2nd Total 17 30 **47** 33 35 **68**

Score by periods

#24 SOUTH CAROLINA

| | In | Off | 2nd | Fast | |
|--------|-------|-----|-------------------------|-------|-------|
| Points | Paint | T/O | Chance | Break | Bench |
| SC | 22 | 8 | 10 | 2 | 23 |
| AR | 34 | 26 | 12 | 8 | 9 |
| | | | - 0 times ged - 1 ti | | |



UT's

| o fouls out @ 12.0/2 | 1st | 2nd | Total | | In | Off | 2nd | Fast | |
|---|-----|-------|--------|----------|----------|--------|-----------------------|--------|---|
| h Carolina | 29 | 35 | 64 | Points | Paint | T/O | Chance | Break | |
| Tennessee | 28 | 32 | 60 | SC UT | 24 36 | 9 6 | 14 12 | 4 4 | 1 |
| tt FG - SC 2nd-02:15, UT 2nd-03 gest lead - SC by 5 1st-16:18, U | | 2nd-0 | 15:02. | | | | - 5 times ged - 10 | | |



Official Basketball Box Score -- Game Totals -- Final Statistics Florida vs #24/24 South Carolina 02/12/12 5 p.m. at Columbia, S.C./Colonial Life Arena



Official Basketball Box Score -- Game Totals -- Final Statistics #18/15 Georgia vs #25/- South Carolina 02/16/12 7 p.m. at Columbia, S.C./Colonial Life Arena



Florida 58 • 16-9, 6-6 Total 3-Ptr Rebounds A TO Blk 4 1 0 0 2 4 2 5 0 0 3 0 ##Player14Madu,Ndidi13Stewart,Azania FG-FGA FG-FGA FT-FTA Off Def Tot PF TΡ A TO Blk Stl 4 1 0 0 0 2 4 2 2 5 0 2 0 3 0 1 3 3 0 3 0 0 0 0 0 0 0 0 0 0 0 0 0 1 0 0 0 1 0 0 0 1 0 0 0 1 0 0 2 1 2 0 Stl Min 0 1 1 2 1 3 3 5 8 0 0 0 1-3 3-6 0-1 0-0 0-0 0-0 2 18 28 1 2 2 2 с 2 6 2 10 2 3 4 3 2 14 0 0 0 3 0 0 2 17 Bartley,Lanita Bonds,Jaterra 3-8 1-6 1-7 6-12 0-2 1-1 4-4 0-0 30 23 34 26 03 g g g 10 Jones, Jordan Allen, Deana Vilaro Aragones, A Shine, Brittany Svete, Lily 1-5 1-4 0-0 1-1 0-1 0-1 1-4 0-0 0-0 0-0 33 12 0 0 0 3 0 0 2 17 0-0 1-2 0-1 2 4 3 20 23 31 32 George, Jennifer 32 7-11 0-0 3-4 23-56 4-15 8-13 13 23 36 15 Team 58 12 16 6 8 200 Totals FG % 1st Half: 13-29 44.8% 2nd half: 10-27 37.0% Game: 23-56 41.1% 3FG % 1st Half: 2-8 25.0% 2nd half: 2-7 28.6% Game: 4-15 26.7% FT % 1st Half: 5-7 71.4% 2nd half: 3-6 50.0% Game: 8-13 61.5% Deadball Rebounds 1,1

#24/24 South Carolina 62 • 19-6, 8-4

| | | | Total | 3-Ptr | | Reb | oun | ds | | | | | | | |
|----------------------------|--|---------------------|-----------------------------------|--------|------------------|-------|----------------------|-----|-------------------|----|----|-----|-----|-----|----------------------------|
| ## | Player | | FG-FGA | FG-FGA | FT-FTA | Off I | Def | Tot | PF | TP | Α | то | Blk | Stl | Min |
| 12 | STEPHENS, Charenee | f | 1-5 | 0-0 | 0-0 | 3 | 4 | 7 | 0 | 2 | 1 | 0 | 0 | 3 | 27 |
| 24 | WELCH, Aleighsa | f | 1-4 | 0-0 | 0-2 | 4 | 3 | 7 | 1 | 2 | 1 | 3 | 2 | 2 | 28 |
| 03 | WALKER, Ieasia | g | 4-10 | 0-1 | 2-3 | 0 | 4 | 4 | 2 | 10 | 5 | 3 | 1 | 1 | 34 |
| 05 | GRANT, Markeshia | g | 7-13 | 5-6 | 1-2 | 1 | 2 | 3 | 1 | 20 | 0 | 0 | 1 | 0 | 31 |
| 11 | SUTTON, La'Keisha | g | 3-8 | 0-1 | 3-5 | 1 | 1 | 2 | 2 | 9 | 2 | 4 | 1 | 1 | 32 |
| 20 | WHITE, Sancheon | | 2-4 | 0-0 | 0-0 | 0 | 1 | 1 | 2 | 4 | 1 | 0 | 0 | 0 | 10 |
| 21 | BRUNER, Ashley | | 2-5 | 0-0 | 0-0 | 0 | 4 | 4 | 2 | 4 | 0 | 1 | 0 | 0 | 21 |
| 22 | NEWTON, Courtney | | 0-0 | 0-0 | 0-0 | 0 | 1 | 1 | 1 | 0 | 0 | 1 | 0 | 0 | 4 |
| 23 | ROY, Tina | | 4-9 | 3-5 | 0-1 | 0 | 0 | 0 | 0 | 11 | 1 | 0 | 0 | 0 | 13 |
| | Team | | | | | 5 | 2 | 7 | | | | 1 | | | |
| | Totals | | 24-58 | 8-13 | 6-13 | 14 | 22 | 36 | 11 | 62 | 11 | 13 | 5 | 7 | 200 |
| 3FG FT Offic Tech | % 1st Half: 17-33 51.5% % 1st Half: 7-10 70.0% % 1st Half: 2-3 66.7% ials: Beverly Roberts, Bruce I Inical fouls: inical fouls: Florida-None. #2 #2 indance: 6517 ************************************ | 2nd 2nd Morri | half: 1 half: 4- s, Gina Ci | | 8% Gan 9% Gan | | 4-58 3-13 5-13 | 61 | .4% .5% .2% | | | | | | 0eadball ebounds 3,2 |
| Sco | re by periods | 1st | 2nd To | otal | | | | | In | 0 | ff | 2nd | Fa | st | |

| Score by periods | 1st | 2nd | Total |
|--|-----|---------|--------|
| Florida | 33 | 25 | 58 |
| #24/24 South Carolina | 43 | 19 | 62 |
| st FG - UF 2nd-02:04, SC 2 rgest lead - UF by 2 1st-19: | | .2 1st- | 01:40. |

| I | | | | Total | 3-Ptr | | Re | bour | nds | | | | | | | |
|---|-----|-------------------------|-----|--------|-------------------------------|--------|-----|----------------------|-----|-------------------|----|----|----|-----|-----|--------------------------|
| I | ## | Player | | FG-FGA | FG-FGA | FT-FTA | Off | Def | Tot | PF | TP | Α | то | Blk | Stl | Min |
| I | 03 | Armstrong, Anne Marie | f | 3-4 | 0-0 | 4-4 | 0 | 7 | 7 | 3 | 10 | 1 | 1 | 5 | 2 | 40 |
| I | 12 | Hassell, Jasmine | f | 8-13 | 0-0 | 2-2 | 2 | 5 | 7 | 2 | 18 | 0 | 5 | 0 | 0 | 33 |
| I | 01 | Miller, Khaalidah | g | 4-8 | 2-4 | 1-2 | 0 | 1 | 1 | 2 | 11 | 6 | 3 | 0 | 0 | 40 |
| I | 10 | James, Jasmine | g | 3-11 | 0-1 | 1-1 | 3 | 5 | 8 | 4 | 7 | 2 | 3 | 0 | 0 | 40 |
| I | 11 | Mitchell, Meredith | g | 7-14 | 0-2 | 1-5 | 0 | 4 | 4 | 4 | 15 | 2 | 0 | 0 | 2 | 40 |
| I | 23 | Willis,Tamika | | 0-0 | 0-0 | 0-0 | 1 | 1 | 2 | 0 | 0 | 0 | 1 | 0 | 0 | 6 |
| I | 31 | Ford,Erika | | 0-0 | 0-0 | 0-0 | 0 | 0 | 0 | 0 | 0 | 0 | 0 | 0 | 0 | 1 |
| I | | Team | | | | | 2 | 1 | 3 | | | | | | | |
| I | | Totals | | 25-50 | 2-7 | 9-14 | 8 | 24 | 32 | 15 | 61 | 11 | 13 | 5 | 4 | 200 |
| | 3FC | 6 % 1st Half: 2-5 40.0% | 2nc | | -23 56.5 -2 0.0 -8 75.0 | % Gan | ne: | 25-50 2-7 9-14 | 28 | .0% .6% .3% | | | | | | Deadball ebounds 2 |

#25/- South Carolina 59 • 19-7, 8-5

#18/15 Georgia 61 • 20-6, 9-4

| | | | Total | 3-Ptr | | Rel | bour | ds | | | | | | | |
|-----|--|-----|---------|---------------------------------|--------|-----|-----------------------|-----|-------------------|----|----|----|-----|-----|---------------------------|
| ## | Player | | FG-FGA | FG-FGA | FT-FTA | Off | Def | Tot | PF | TP | А | то | Blk | Stl | Min |
| 12 | STEPHENS, Charenee | f | 3-5 | 0-0 | 1-2 | 4 | 7 | 11 | 2 | 7 | 3 | 1 | 0 | 2 | 30 |
| 24 | WELCH, Aleighsa | f | 2-6 | 0-0 | 1-4 | 4 | 1 | 5 | 1 | 5 | 1 | 2 | 1 | 0 | 24 |
| 03 | WALKER, Ieasia | g | 3-15 | 1-4 | 2-2 | 1 | 5 | 6 | 4 | 9 | 5 | 2 | 1 | 1 | 34 |
| 05 | GRANT, Markeshia | g | 3-10 | 3-10 | 2-3 | 0 | 3 | 3 | 1 | 11 | 2 | 0 | 0 | 0 | 37 |
| 11 | SUTTON, La'Keisha | g | 7-15 | 3-5 | 3-3 | 0 | 2 | 2 | 0 | 20 | 3 | 3 | 0 | 1 | 35 |
| 20 | WHITE, Sancheon | - | 0-0 | 0-0 | 0-0 | 1 | 0 | 1 | 1 | 0 | 0 | 1 | 0 | 0 | 8 |
| 21 | BRUNER, Ashley | | 2-3 | 0-0 | 0-0 | 3 | 0 | 3 | 1 | 4 | 0 | 1 | 0 | 0 | 21 |
| 22 | NEWTON, Courtney | | 0-0 | 0-0 | 0-0 | 0 | 1 | 1 | 0 | 0 | 0 | 0 | 0 | 0 | 3 |
| 23 | ROY, Tina | | 1-5 | 1-4 | 0-0 | 0 | 1 | 1 | 0 | 3 | 0 | 0 | 0 | 0 | 7 |
| 33 | IBIAM, Elem | | 0-0 | 0-0 | 0-0 | 0 | 0 | 0 | 0 | 0 | 0 | 0 | 0 | 0 | 1 |
| | Team | | | | | 1 | 0 | 1 | | | | | | | |
| | Totals | | 21-59 | 8-23 | 9-14 | 14 | 20 | 34 | 10 | 59 | 14 | 10 | 2 | 4 | 200 |
| 3FC | 6 % 1st Half: 12-31 38.7% 6 % 1st Half: 6-16 37.5% 7 % 1st Half: 1-1 100.0 | 2nc | half: 2 | -28 32.1 -7 28.6 -13 61.5 | 6% Gan | ne: | 21-59 8-23 9-14 | 34 | .6% .8% .3% | | | | | | Deadball tebounds 5 |

FT % 1st Half: 1-1 100.0 2nd half: 8-13 61.5% Game: 9-14 64.3%

Officials: Bob Trammell, Lisa Mattingly, Tina Napier Technical fous: #18/15 Georgia-None. #25/- South Carolina-None.

| Attendance: 2835 | | | |
|----------------------|-----|-----|-------|
| Score by periods | 1st | 2nd | Total |
| #18/15 Georgia | 29 | 32 | 61 |
| #25/- South Carolina | 31 | 28 | 59 |

| Points GA SC | In Paint 38 20 | Off T/O 10 13 | 2nd Chance 7 15 | Fast Break 6 4 | Bench 0 7 | |
|--------------------|-------------------------|------------------------|--------------------------|-------------------------|-----------------|--|
| | | | - 5 times | | | |

Last FG - GA 2nd-01:25, SC 2nd-01:37. Largest lead - GA by 8 2nd-09:25, SC by 9 1st-16:33.

#25/- South Carolina





Official Basketball Box Score -- Game Totals -- Final Statistics South Carolina vs Alabama 02/19/12 2 p.m. at Tuscaloosa, Ala. (Foster Auditorium)



5 7 200

4

10

Deadball Rebounds 4

Official Basketball Box Score -- Game Totals -- Final Statistics SOUTH CAROLINA vs #13/10 KENTUCKY 02/23/12 7:00 PM at Memorial Coliseum, Lexington, KY SOUTH CAROLINA 50 • 20-8, 9-6

| | | | Total | 3-Ptr | | Ret | oun | ds | | | | | | | |
|-----------|--|------------|------------------------|-------------------------------|--------|-----|----------------------|-----|---------------------|----|---|----|-----|-----|--------------------------|
| ## | Player | | FG-FGA | FG-FGA | FT-FTA | Off | Def | Tot | PF | TP | Α | то | Blk | Stl | Min |
| 12 | STEPHENS, Charenee | f | 5-8 | 0-0 | 0-0 | 2 | 3 | 5 | 2 | 10 | 0 | 3 | 1 | 1 | 29 |
| 03 | WALKER, Ieasia | g | 2-9 | 0-2 | 1-2 | 0 | 3 | 3 | 2 | 5 | 4 | 4 | 0 | 1 | 33 |
| 05 | GRANT, Markeshia | g | 3-9 | 0-2 | 0-0 | 1 | 3 | 4 | 1 | 6 | 1 | 4 | 0 | 0 | 34 |
| 11 | SUTTON, La'Keisha | g | 6-13 | 0-0 | 2-2 | 3 | 3 | 6 | 2 | 14 | 0 | 4 | 1 | 1 | 37 |
| 22 | NEWTON, Courtney | g | 0-2 | 0-2 | 0-0 | 0 | 2 | 2 | 3 | 0 | 1 | 0 | 0 | 0 | 24 |
| 01 | WILSON, Ebony | | 1-1 | 0-0 | 0-0 | 0 | 0 | 0 | 2 | 2 | 0 | 1 | 0 | 0 | 11 |
| 20 | WHITE, Sancheon | | 0-2 | 0-1 | 0-0 | 0 | 0 | 0 | 0 | 0 | 0 | 2 | | 1 | 6 |
| 21 | BRUNER, Ashley | | 6-8 | 0-0 | 1-6 | 6 | 5 | 11 | | 13 | 1 | 3 | | 0 | 23 |
| 23 | ROY, Tina | | 0-0 | 0-0 | 0-0 | 0 | 0 | 0 | 0 | 0 | 0 | 0 | 0 | 0 | 0+ |
| 33 | IBIAM, Elem | | 0-0 | 0-0 | 0-0 | 0 | 1 | 1 | 0 | 0 | 0 | 0 | 0 | 0 | 3 |
| | Team | | | | | 0 | 3 | 3 | | | | | | | |
| | Totals | | 23-52 | 0-7 | 4-10 | 12 | 23 | 35 | 15 | 50 | 7 | 21 | 2 | 4 | 200 |
| 3FG FT | 6 % 1st Half: 10-28 35.7% 6 % 1st Half: 0-4 0.0% 7 % 1st Half: 1-2 50.0% | 2nc 2nc | I half: 0 I half: 3 | -24 54.2 -3 0.0 -8 37.5 | % Gan | ne: | :3-52 0-7 4-10 | 0 | .2% 1.0% 1.0% | | | | | | Deadball ebounds 3 |
| #1 | 3/10 KENTUCKY 53 • | 23 | -5, 12-3 | 3 | | | | | | | | | | | |

| | | | Total | 3-Ptr | | Reb | ooun | ds | | | | | | | |
|-----|--|-----|-----------|----------------------|--------|-----|---------------------|-----|-------------------|----|---|----|-----|-----|----------------------------|
| ## | Player | | FG-FGA | FG-FGA | FT-FTA | Off | Def | Tot | PF | TP | Α | то | Blk | Stl | Min |
| 23 | Walker, Samarie | f | 2-7 | 0-0 | 1-2 | 3 | 2 | 5 | 4 | 5 | 0 | 4 | 1 | 2 | 32 |
| 32 | Evans, Kastine | f | 1-3 | 1-2 | 0-0 | 0 | 0 | 0 | 0 | 3 | 1 | 0 | 0 | 1 | 22 |
| 01 | Mathies, A'dia | g | 8-17 | 0-2 | 5-5 | 1 | 5 | 6 | 2 | 21 | 2 | 1 | 0 | 2 | 38 |
| 13 | Goss, Bria | g | 6-11 | 0-2 | 2-3 | 1 | 1 | 2 | 2 | 14 | 0 | 2 | 0 | 1 | 32 |
| 24 | Smith, Amber | g | 0-1 | 0-0 | 0-0 | 0 | 0 | 0 | 0 | 0 | 1 | 1 | 0 | 0 | 3 |
| 03 | Riley, Crystal | | 0-0 | 0-0 | 0-0 | 0 | 0 | 0 | 0 | 0 | 0 | 0 | 0 | 0 | 4 |
| 04 | Snowden, Keyla | | 0-3 | 0-2 | 0-0 | 0 | 2 | 2 | 2 | 0 | 0 | 0 | 0 | 0 | 19 |
| 10 | Pinkett, Bernisha | | 0-0 | 0-0 | 0-0 | 0 | 1 | 1 | 1 | 0 | 0 | 0 | 0 | 0 | 9 |
| 20 | Conwright, Maegan | | 3-9 | 0-1 | 2-2 | 3 | 4 | 7 | 0 | 8 | 0 | 4 | 0 | 1 | 34 |
| 31 | Drake, Samantha | | 0-0 | 0-0 | 2-2 | 0 | 1 | 1 | 0 | 2 | 1 | 1 | 0 | 0 | 5 |
| 40 | Henderson, Brittany | | 0-0 | 0-0 | 0-0 | 0 | 1 | 1 | 0 | 0 | 0 | 0 | 0 | 0 | 2 |
| | Team | | | | | 1 | 2 | 3 | | | | 1 | | | |
| | Totals | | 20-51 | 1-9 | 12-14 | 9 | 19 | 28 | 11 | 53 | 5 | 14 | 1 | 7 | 200 |
| 3FC | 6 % 1st Half: 8-24 33.3% 6 % 1st Half: 1-4 25.0% 7 % 1st Half: 6-7 85.7% | 2nd | i half: C | 2-27 44.4 1-5 0.0 | % Gan | ne: | 0-51 1-9 2-14 | 11 | .2% .1% .7% | | | | | | Deadball ebounds 1,1 |

Officials: Dennis Demayo, Beverly Roberts, Maj Forsberg Technical fouls: SOUTH CAROLINA-None. #13/10 KENTUCKY-TEAM. Attendance: 7062

| Score by periods 1st 2n | d Total |
|-------------------------|---------|
| SOUTH CAROLINA 21 29 | 50 |
| #13/10 KENTUCKY 23 30 |) 53 |
| | |

| | | Total | 3-Ptr | | Rel | oour | ids _ | | | | |
|----|----------------------|--------|--------|--------|-----|------|-------|----|----|----|------|
| ## | Player | FG-FGA | FG-FGA | FT-FTA | Off | Def | Tot | PF | TP | Α | TO E |
| 03 | WALKER, Ieasia * | 1-4 | 0-0 | 8-10 | 0 | 4 | 4 | 2 | 10 | 4 | 3 |
| 05 | GRANT, Markeshia * | 4-8 | 3-4 | 0-0 | 0 | 1 | 1 | 2 | 11 | 2 | 2 |
| 11 | SUTTON, La'Keisha * | 5-7 | 1-2 | 2-3 | 1 | 6 | 7 | 0 | 13 | 2 | 5 |
| 12 | STEPHENS, Charenee * | 3-4 | 0-0 | 0-2 | 0 | 5 | 5 | 2 | 6 | 1 | 2 |
| 22 | NEWTON, Courtney * | 1-2 | 1-2 | 0-0 | 1 | 1 | 2 | 2 | 3 | 0 | 1 |
| 01 | WILSON, Ebony | 1-2 | 0-0 | 2-2 | 1 | 1 | 2 | 2 | 4 | 0 | 1 |
| 20 | WHITE, Sancheon | 0-1 | 0-0 | 0-2 | 0 | 0 | 0 | 1 | 0 | 0 | 2 |
| 21 | BRUNER, Ashley | 4-7 | 0-0 | 0-2 | 0 | 2 | 2 | 3 | 8 | 1 | 3 |
| 23 | ROY, Tina | 0-1 | 0-1 | 0-0 | 0 | 0 | 0 | 1 | 0 | 0 | 1 |
| 24 | WELCH, Aleighsa | 4-6 | 0-0 | 1-1 | 1 | 4 | 5 | 2 | 9 | 1 | 1 |
| 33 | IBIAM, Elem | 2-3 | 0-0 | 1-1 | 1 | 3 | 4 | 1 | 5 | 0 | 0 |
| | Team | | | | 1 | 4 | 5 | | | | |
| | Totals | 25-45 | 5-9 | 14-23 | 6 | 31 | 37 | 18 | 69 | 11 | 21 |

 FG % 1st Half:
 15-29
 51.7%
 2nd half:
 10-16
 62.5%
 Game:
 25-45
 55.6%

 3FG % 1st Half:
 3-5
 60.0%
 2nd half:
 2-4
 50.0%
 Game:
 59
 55.6%

 FT % 1st Half:
 5-7
 71.4%
 2nd half:
 9-16
 56.3%
 Game:
 14-23
 60.9%

Alabama 55 • 12-16, 2-12 SEC

South Carolina 69 • 20-7, 9-5 SEC

| Ala | ibama 55 • 12-16, 2-1 | 25 | EC | | | | | | | | | | | | |
|-----------|--|------------|-------------------------|--------|--------|-------------------------|------|-----|-----|----|---|----|-----|-----|---------------------------|
| | | | Total | 3-Ptr | | Reb | ooun | ds | | | | | | | |
| ## | Player | | FG-FGA | FG-FGA | FT-FTA | Off | Def | Tot | PF | TP | А | то | Blk | Stl | Min |
| 03 | Robinson, Jasmine | * | 5-12 | 1-3 | 6-8 | 2 | 0 | 2 | 0 | 17 | 0 | 1 | 0 | 2 | 35 |
| 10 | Perkins, Meghan | * | 2-8 | 0-1 | 5-6 | 2 | 4 | 6 | 5 | 9 | 0 | 2 | 1 | 1 | 36 |
| 21 | Crosby, Kyra | * | 5-20 | 0-0 | 1-2 | 7 | 3 | 10 | 3 | 11 | 2 | 4 | 0 | 1 | 36 |
| 22 | Lee, Khristin | * | 3-9 | 0-0 | 1-3 | 6 | 2 | 8 | 4 | 7 | 3 | 5 | 0 | 4 | 31 |
| 33 | Merritt, Jessica | * | 2-6 | 0-0 | 2-2 | 1 | 4 | 5 | 2 | 6 | 1 | 0 | 1 | 0 | 28 |
| 05 | Farmer, Celiscia | | 1-4 | 0-0 | 0-0 | 0 | 1 | 1 | 3 | 2 | 0 | 0 | 0 | 1 | 8 |
| 12 | Myers, Shafontaye | | 1-10 | 1-7 | 0-0 | 2 | 2 | 4 | 1 | 3 | 1 | 2 | 0 | 4 | 26 |
| | Team | | | | | 2 | 3 | 5 | | | | | | | |
| | Totals | | 19-69 | 2-11 | 15-21 | 22 | 19 | 41 | 18 | 55 | 7 | 14 | 2 | 13 | 200 |
| 3FG FT | 6 % 1st Half: 11-34 32.4% 6 % 1st Half: 0-3 0.0% 7 % 1st Half: 4-5 80.0% | 2nc 2nc | I half: 2 I half: 11 | | 0% Gan | ne: 1 ne: 1 ne: 1 | 2-11 | 18 | .2% | | | | | | Deadball Bebounds 3 |
| | ials: Cameron Inouye, Bruce | | | | | | | | | | | | | | |

Technical fouls: South Carolina-None. Alabama-None.

| | | | | | | | | | ance: 1457 |
|----|--------|-----------------|----------|----------|----------|-------|-----|-----|---|
| st | Fast | 2nd | Off | In | | Total | 2nd | 1st | ore by periods |
| | | Chance | T/0 | Paint | Points | 69 | 31 | 38 | uth Carolina |
| | 4 4 | 9 20 | 10 18 | 32 22 | SC UA | 55 | 29 | 26 | abama |
| | 4 | 20 - 1 time. | | 22 | | 55 | 29 | | Alabama Last FG - SC 2nd-00:19, UA 2nd-0 |

26



Official Basketball Box Score -- Game Totals -- Final Statistics Arkansas vs South Carolina 02/26/12 2 p.m. at Columbia, S.C./Colonial Life Arena



Official Basketball Box Score -- Game Totals -- Final Statistics Alabama vs SOUTH CAROLINA 03/01/12 9 PM CST at Bridgestone Arena-Nashville, Tenn.

| | | | Total | 3-Ptr | | Rel | boun | ds | | | | | | | |
|-----|-----------------------|-----|---------|-------------------------------|--------|-----------------------|------|-----|-------------------|----|---|----|-----|-----|--------------------------|
| ## | Player | | FG-FGA | FG-FGA | FT-FTA | Off | Def | Tot | PF | TP | А | то | Blk | Stl | Min |
| 21 | ROBINSON, Dominique | f | 2-4 | 1-2 | 1-1 | 0 | 1 | 1 | 0 | 6 | 1 | 0 | 0 | 1 | 17 |
| 22 | RICKETTS, C'eira | f | 3-14 | 0-1 | 1-3 | 3 | 2 | 5 | 2 | 7 | 4 | 3 | 0 | 3 | 38 |
| 04 | WATKINS, Sarah | с | 2-6 | 0-1 | 1-2 | 2 | 4 | 6 | 5 | 5 | 1 | 2 | 2 | 0 | 24 |
| 12 | DANIELS, Ashley | g | 2-7 | 0-1 | 7-8 | 2 | 2 | 4 | 1 | 11 | 0 | 5 | 0 | 0 | 38 |
| 33 | HARRIS, Lyndsay | g | 2-7 | 1-4 | 1-2 | 0 | 1 | 1 | 5 | 6 | 1 | 2 | 0 | 1 | 27 |
| 01 | PEAK, Keira | | 2-4 | 0-0 | 2-2 | 2 | 1 | 3 | 1 | 6 | 0 | 2 | 0 | 0 | 20 |
| 11 | BERNA, Calli | | 0-1 | 0-1 | 0-0 | 1 | 1 | 2 | 1 | 0 | 0 | 2 | 1 | 0 | 18 |
| 13 | INMAN, Julie | | 0-0 | 0-0 | 0-0 | 0 | 0 | 0 | 0 | 0 | 0 | 0 | 0 | 0 | 0+ |
| 24 | WILLIAMS, Quistelle | | 2-3 | 0-0 | 2-2 | 5 | 1 | 6 | 0 | 6 | 0 | 0 | 0 | 1 | 18 |
| | Team | | | | | 1 | 1 | 2 | | | | | | | |
| | Totals | | 15-46 | 2-10 | 15-20 | 16 | 14 | 30 | 15 | 47 | 7 | 16 | 3 | 6 | 200 |
| 3FG | % 1st Half: 1-3 33.3% | 2nc | half: 1 | 24 20.8 -7 14.3 11 72.7 | % Gan | ne: 1 ne: ne: 1 | 2-10 | 20 | .6% .0% .0% | | | | | | Deadball ebounds 2 |

South Carolina 53 • 21-8, 10-6

| | | | Total | 3-Ptr | | Reb | our | ids _ | | | | | | | |
|--------------------|-------------------------|------------|------------------------|----------------------------|--------|-----|----------------------|-------|-------------------|----|---|-----|-----|-----|--------------------------|
| ## | Player | | FG-FGA | FG-FGA | FT-FTA | Off | Def | Tot | PF | TP | Α | то | Blk | Stl | Min |
| 12 | STEPHENS, Charenee | f | 4-6 | 0-0 | 0-0 | 6 | 5 | 11 | 2 | 8 | 0 | 2 | 2 | 0 | 31 |
| 01 | WILSON, Ebony | g | 0-0 | 0-0 | 0-0 | 1 | 0 | 1 | 0 | 0 | 1 | 0 | 0 | 0 | 10 |
| 05 | GRANT, Markeshia | g | 0-5 | 0-4 | 1-2 | 0 | 0 | 0 | 3 | 1 | 0 | 4 | 0 | 0 | 27 |
| 11 | SUTTON, La'Keisha | ġ | 7-14 | 0-1 | 2-4 | 1 | 3 | 4 | 4 | 16 | 3 | 4 | 0 | 2 | 38 |
| 22 | NEWTON, Courtney | g | 2-4 | 1-3 | 0-0 | 1 | 1 | 2 | 1 | 5 | 0 | 0 | 0 | 0 | 17 |
| 03 | WALKER, Ieasia | | 4-8 | 0-1 | 0-3 | 2 | 4 | 6 | 0 | 8 | 2 | 4 | 1 | 0 | 31 |
| 20 | WHITE, Sancheon | | 0-1 | 0-1 | 0-0 | 0 | 0 | 0 | 4 | 0 | 0 | 0 | 0 | 1 | 9 |
| 21 | BRUNER, Ashley | | 6-11 | 0-0 | 3-4 | 6 | 2 | 8 | 1 | 15 | 0 | 1 | 2 | 0 | 31 |
| 23 | ROY, Tina | | 0-0 | 0-0 | 0-0 | 0 | 0 | 0 | 0 | 0 | 0 | 0 | 0 | 1 | 6 |
| | Team | | | | | 1 | 3 | 4 | | | | 1 | | | |
| | Totals | | 23-49 | 1-10 | 6-13 | 18 | 18 | 36 | 15 | 53 | 6 | 16 | 5 | 4 | 200 |
| 3FG FT Offic | 6 % 1st Half: 1-5 20.0% | 2nc 2nc | l half: 1 Metta Rol | -5 0.0 -5 20.0 perts | % Gan | | 3-49 1-10 5-13 | 10 | .9% .0% .2% | | | | | | Deadball ebounds 1 |
| | ndance: 5217 | | 2nd To | tal | | | | | In | 0 | Ŧ | 2nd | F | st | |

| Score by periods | 1st | 2nd | Iotai | | In | Off | 2nd | Fast | |
|---|-----|--------|--------|----------|----------|----------|----------------------------|-------|----------|
| Arkansas | 28 | 19 | 47 | Points | Paint | T/O | Chance | Break | Ben |
| South Carolina | 26 | 27 | 53 | AR SC | 18 42 | 18 18 | 12 | 6 | 12 23 |
| Last FG - AR 2nd-11:32, SC 2nd Largest lead - AR by 8 2nd-14:5 | | 6 2nd- | 02:41. | | | | i - 4 time: 1ged - 1 ti | | |

Official Basketball Box Score -- Game Totals -- Final Statistics SOUTH CAROLINA vs #16/15 Georgia

03/02/12 9 p.m. at Bridgesonte Arena / Nashville, Tenn.

| Ald | bama 38 • 12-19 | | Total | 3-Ptr | | Reb | oun | ds | | | | | | | |
|-----|----------------------|-----|---------|-------------------------------|--------|-----|---------------------|-----|-------------------|----|---|----|-----|-----|------------------------|
| ## | Player | - 1 | FG-FGA | FG-FGA | FT-FTA | Off | Def | Tot | PF | TP | А | то | Blk | Stl | Min |
| 21 | Crosby, Kyra | f | 0-2 | 0-0 | 0-2 | 1 | 2 | 3 | 4 | 0 | 1 | 4 | 0 | 0 | 27 |
| 03 | Robinson, Jasmine | g | 0-2 | 0-0 | 2-2 | 0 | 1 | 1 | 0 | 2 | 0 | 3 | 1 | 0 | 16 |
| 10 | Perkins, Meghan | g | 1-9 | 0-4 | 0-0 | 0 | 3 | 3 | 4 | 2 | 0 | 1 | 0 | 1 | 30 |
| 22 | Lee, Khristin | g | 1-9 | 0-2 | 0-0 | 4 | 1 | 5 | 1 | 2 | 0 | 0 | 0 | 2 | 30 |
| 33 | Merritt, Jessica | g | 0-0 | 0-0 | 0-0 | 0 | 0 | 0 | 0 | 0 | 0 | 0 | 0 | 0 | 0 |
| 01 | Daniels, Aneesah | | 3-10 | 0-0 | 0-0 | 1 | 4 | 5 | 4 | 6 | 0 | 1 | 0 | 0 | 18 |
| 02 | Bush, Kristin | | 4-7 | 1-2 | 2-2 | 2 | 1 | 3 | 2 | 11 | 0 | 4 | 0 | 0 | 26 |
| 05 | Farmer, Celiscia | | 1-5 | 0-0 | 3-4 | 1 | 4 | 5 | 1 | 5 | 0 | 6 | 0 | 0 | 20 |
| 15 | Waters, Erika | | 4-9 | 0-0 | 2-5 | 3 | 5 | 8 | 1 | 10 | 0 | 3 | 0 | 1 | 33 |
| | Team | | | | | 4 | 3 | 7 | | | | | | | |
| | Totals | | 14-53 | 1-8 | 9-15 | 16 | 24 | 40 | 17 | 38 | 1 | 22 | 1 | 4 | 200 |
| 3FG | % 1st Half: 0-3 0.0% | 2nd | half: 1 | 29 27.6 -5 20.0 11 63.6 | % Gan | ne: | 4-53 1-8 9-15 | 12 | .4% .5% .0% | | | | | | eadba ebound 2,1 |

SOUTH CAROLINA 57 • 22-8

| | | | - | | | | | | | | | | | | |
|-----|--------------------------|-----|-----------|---------|--------|-------|------|------|-----|----|---|----|-----|-----|----------|
| | | | Total | 3-Ptr | | Reb | ooun | ds | | | | | | | |
| ## | Player | | FG-FGA | FG-FGA | FT-FTA | Off | Def | Tot | PF | TP | Α | то | Blk | Stl | Min |
| 12 | STEPHENS, Charenee | f | 1-2 | 0-0 | 0-0 | 3 | 2 | 5 | 0 | 2 | 0 | 1 | 3 | 0 | 17 |
| 22 | NEWTON, Courtney | f | 0-0 | 0-0 | 0-0 | 1 | 1 | 2 | 2 | 0 | 0 | 0 | 0 | 0 | 16 |
| 03 | WALKER, Ieasia | g | 0-6 | 0-1 | 0-0 | 1 | 3 | 4 | 0 | 0 | 1 | 3 | 1 | 0 | 21 |
| 05 | GRANT, Markeshia | g | 3-7 | 0-1 | 4-4 | 2 | 1 | 3 | 0 | 10 | 1 | 1 | 0 | 2 | 21 |
| 11 | SUTTON, La'Keisha | g | 4-11 | 0-1 | 7-7 | 0 | 3 | 3 | 0 | 15 | 0 | 3 | 0 | 0 | 20 |
| 00 | SELLERS, Imani | | 2-2 | 1-1 | 1-2 | 0 | 0 | 0 | 1 | 6 | 0 | 0 | 1 | 0 | 6 |
| 01 | WILSON, Ebony | | 1-2 | 0-0 | 0-0 | 0 | 2 | 2 | 2 | 2 | 1 | 3 | 0 | 0 | 15 |
| 20 | WHITE, Sancheon | | 1-4 | 0-2 | 2-4 | 0 | 3 | 3 | 1 | 4 | 2 | 2 | 0 | 1 | 15 |
| 21 | BRUNER, Ashley | | 1-4 | 0-0 | 1-2 | 2 | 2 | 4 | 3 | 3 | 2 | 0 | 1 | 1 | 18 |
| 23 | ROY, Tina | | 2-7 | 2-5 | 1-2 | 2 | 1 | 3 | 1 | 7 | 2 | 0 | 0 | 0 | 22 |
| 24 | WELCH, Aleighsa | | 0-2 | 0-0 | 0-0 | 3 | 2 | 5 | 1 | 0 | 0 | 2 | 0 | 0 | 9 |
| 30 | DECHEVA, Pamela | | 1-2 | 0-1 | 0-0 | 0 | 0 | 0 | 1 | 2 | 0 | 0 | 0 | 0 | 4 |
| 33 | IBIAM, Elem | | 2-6 | 0-0 | 2-3 | 1 | 3 | 4 | 2 | 6 | 0 | 1 | 1 | 1 | 16 |
| | Team | | | | | 0 | 4 | 4 | | | | | | | |
| | Totals | | 18-55 | 3-12 | 18-24 | 15 | 27 | 42 | 14 | 57 | 9 | 16 | 7 | 5 | 200 |
| FG | 6 % 1st Half: 9-28 32.1% | 2nc | half: 9- | 27 33.3 | 3% Gan | ne: 1 | 8-55 | 5 32 | .7% | | | | | | Deadball |
| | 6 % 1st Half: 2-5 40.0% | | | -7 14.3 | | | 3-12 | | .0% | | | | | R | ebounds |
| FT | % 1st Half: 12-15 80.0% | 2nc | i half: 6 | -9 66.7 | '% Gan | ne: 1 | 8-24 | 1 75 | .0% | | | | | | 3 |
| ~~~ | | | | | | | | | | | | | | | |

Officials: BRYAN ENTERLINE, ERIC BREWTON, ROY GULBEYAN Technical fouls: Alabama-None. SOUTH CAROLINA-None. Attendance: 3919

| Score by periods | 1st | 2nd | Total |
|------------------|-----|-----|-------|
| Attendance: 3919 | | | |

| Alabama | 14 | 24 | 38 |
|----------------|----|----|----|
| SOUTH CAROLINA | 32 | 25 | 57 |
| | | | |

Last FG - UA 2nd-00:54, SC 2nd-00:32. Largest lead - UA by 2 1st-19:15, SC by 23 2nd-03:45.

In Off 2nd Fast Points Paint T/O Chance Break UA 20 15 10 0 SC 24 21 6 6 Bench 10 30 Score tied - 2 times. Lead changed - 1 time.

| | | | Total | 3-Ptr | | Reb | oun | ds | | | | | | | |
|----|-----------------------|-----|----------|--------------------------------|--------|-----|----------------------|-----|-------------------|----|---|----|-----|-----|------------------------|
| # | Player | | FG-FGA | FG-FGA | FT-FTA | Off | Def | Tot | PF | TP | Α | то | Blk | Stl | Min |
| 2 | STEPHENS, Charenee | f | 3-5 | 0-0 | 1-2 | 1 | 3 | 4 | 0 | 7 | 0 | 0 | 0 | 0 | 24 |
| 2 | NEWTON, Courtney | f | 0-0 | 0-0 | 0-0 | 0 | 1 | 1 | 1 | 0 | 0 | 0 | 0 | 0 | 10 |
| 3 | WALKER, Ieasia | g | 2-9 | 1-2 | 4-4 | 3 | 2 | 5 | 4 | 9 | 2 | 2 | 0 | 1 | 25 |
| 5 | GRANT, Markeshia | g | 2-7 | 1-4 | 0-0 | 1 | 3 | 4 | 4 | 5 | 1 | 1 | 0 | 0 | 29 |
| 1 | SUTTON, La'Keisha | g | 2-12 | 0-5 | 4-4 | 1 | 3 | 4 | 0 | 8 | 3 | 1 | 0 | 0 | 38 |
| 1 | WILSON, Ebony | | 0-0 | 0-0 | 0-0 | 0 | 0 | 0 | 0 | 0 | 0 | 0 | 0 | 0 | 3 |
| 0 | WHITE, Sancheon | | 0-1 | 0-1 | 0-0 | 0 | 0 | 0 | 1 | 0 | 0 | 0 | 0 | 0 | 2 |
| 1 | BRUNER, Ashley | | 4-6 | 0-0 | 4-9 | 2 | 1 | 3 | 1 | 12 | 1 | 1 | 0 | 3 | 22 |
| 3 | ROY, Tina | | 4-12 | 1-8 | 0-0 | 1 | 3 | 4 | 1 | 9 | 0 | 0 | 0 | 1 | 22 |
| 4 | WELCH, Aleighsa | | 4-5 | 0-0 | 1-1 | 3 | 1 | 4 | 0 | 9 | 0 | 0 | 0 | 0 | 25 |
| | Team | | | | | 2 | 2 | 4 | | | | | | | |
| | Totals | | 21-57 | 3-20 | 14-20 | 14 | 19 | 33 | 12 | 59 | 7 | 5 | 0 | 5 | 200 |
| FG | % 1st Half: 1-9 11.1% | 2nd | half: 2- | -27 37.0 11 18.2 10 70.0 | % Gan | | 1-57 3-20 4-20 | 15 | .8% .0% .0% | | | | | | Deadba eboun 2,2 |

#16/15 Georgia 55 • 22-8

| | | | Total | 3-Ptr | | Reb | ooun | ıds | | | | | | | |
|----|------------------------|------|-------------|----------|---------|-------|------|------|-----|----|---|----|-----|-----|---------|
| ## | Player | | FG-FGA | FG-FGA | FT-FTA | Off | Def | Tot | PF | TP | А | то | Blk | Stl | Min |
| 03 | Armstrong, Anne Mar | ie t | 1-10 | 0-2 | 2-2 | 1 | 6 | 7 | 2 | 4 | 1 | 2 | 0 | 0 | 37 |
| 12 | Hassell, Jasmine | 1 | 7-9 | 0-0 | 2-2 | 4 | 1 | 5 | 4 | 16 | 0 | 1 | 0 | 0 | 30 |
| 01 | Miller, Khaalidah | ç | 3-10 | 1-6 | 1-2 | 0 | 1 | 1 | 3 | 8 | 1 | 2 | 0 | 1 | 32 |
| 10 | James, Jasmine | ç | 3-7 | 0-1 | 4-7 | 2 | 8 | 10 | 4 | 10 | 1 | 3 | 0 | 0 | 40 |
| 11 | Mitchell, Meredith | ç | 5-12 | 0-1 | 0-0 | 1 | 2 | 3 | 2 | 10 | 2 | 0 | 0 | 1 | 35 |
| 15 | Donald, Krista | | 0-0 | 0-0 | 0-0 | 0 | 2 | 2 | 1 | 0 | 0 | 1 | 0 | 0 | 4 |
| 23 | Willis, Tamika | | 1-2 | 0-0 | 0-0 | 1 | 2 | 3 | 2 | 2 | 0 | 1 | 0 | 0 | 9 |
| 31 | Ford,Erika | | 2-3 | 1-1 | 0-0 | 1 | 0 | 1 | 1 | 5 | 0 | 1 | 0 | 0 | 13 |
| | Team | | | | | 2 | 4 | 6 | | | | | | | |
| | Totals | | 22-53 | 2-11 | 9-13 | 12 | 26 | 38 | 19 | 55 | 5 | 11 | 0 | 2 | 200 |
| FG | % 1st Half: 11-28 39.3 | % 21 | nd half: 11 | -25 44.0 | % Gan | ne: 2 | 2-53 | 3 41 | .5% | | | | | (| Deadbal |
| | % 1st Half: 2-6 33.3 | | |)-5 0.0 | | | 2-11 | | .2% | | | | | R | ebound |
| FT | % 1st Half: 2-6 33.3 | % 21 | nd half: 7 | 7-7 100 |).0 Gan | ne: 9 | 9-13 | 69 | .2% | | | | | | 2 |

Technical fouls: SOUTH CAROLINA-None. #16/15 Georgia-None.

| ttendance: 5743 | | | | | | | | | |
|------------------|-----|-----|-------|-----------|----------|-----|--------|-------|---|
| Score by periods | 1st | 2nd | Total | | In | Off | 2nd | Fast | |
| SOUTH CAROLINA | 30 | 29 | 59 | Points | Paint | T/0 | Chance | Break | E |
| #16/15 Georgia | 26 | 29 | 55 | SC UGA | 28 34 | 10 | 13 | 2 | |

Official Basketball Box Score -- Game Totals -- Final Statistics SOUTH CAROLINA vs #13/10 Tennessee 03/03/12 5:30 p.m. at Bridgestone Arena / Nashville, Tenn.

SOUTH CAROLINA 58 • 23-9 Total 3-Ptr

| SO | UTH CAROLINA 58 • 2 | 23-9 | 9 | | | | | | | | | | | | |
|-----|--|------|--------|---------------------------------|--------|-------|----------------------|------|-------------------|----|---|----|-----|-----|-----------------------------|
| | | | Total | 3-Ptr | | Reb | oun | ds . | | | | | | | |
| ## | Player | | FG-FGA | FG-FGA | FT-FTA | Off I | Def | Tot | PF | TP | Α | то | Blk | Stl | Min |
| 12 | STEPHENS, Charenee | f | 1-3 | 0-0 | 0-0 | 1 | 1 | 2 | 3 | 2 | 0 | 0 | 0 | 1 | 17 |
| 22 | NEWTON, Courtney | f | 0-0 | 0-0 | 0-0 | 0 | 2 | 2 | 0 | 0 | 0 | 0 | 0 | 0 | 8 |
| 03 | WALKER, Ieasia | g | 5-13 | 1-4 | 2-4 | 1 | 3 | 4 | 2 | 13 | 2 | 2 | 1 | 2 | 30 |
| 05 | GRANT, Markeshia | g | 4-12 | 3-9 | 2-2 | 0 | 0 | 0 | 2 | 13 | 1 | 2 | 0 | 0 | 34 |
| 11 | SUTTON, La'Keisha | g | 4-13 | 1-5 | 1-2 | 1 | 1 | 2 | 1 | 10 | 2 | 2 | 0 | 1 | 34 |
| 00 | SELLERS, Imani | | 1-1 | 0-0 | 0-0 | 0 | 0 | 0 | 0 | 2 | 0 | 0 | 0 | 0 | 3 |
| 01 | WILSON, Ebony | | 0-0 | 0-0 | 0-0 | 0 | 0 | 0 | 0 | 0 | 0 | 0 | 0 | 0 | 2 |
| 20 | WHITE, Sancheon | | 0-3 | 0-0 | 0-0 | 2 | 0 | 2 | 1 | 0 | 0 | 0 | 0 | 0 | 7 |
| 21 | BRUNER, Ashley | | 0-5 | 0-0 | 1-2 | 2 | 2 | 4 | 2 | 1 | 0 | 0 | 0 | 0 | 23 |
| 23 | ROY, Tina | | 4-8 | 2-4 | 0-0 | 1 | 0 | 1 | 0 | 10 | 0 | 1 | 0 | 0 | 12 |
| 24 | WELCH, Aleighsa | | 1-3 | 0-0 | 0-0 | 2 | 3 | 5 | 0 | 2 | 1 | 0 | 0 | 0 | 22 |
| 33 | IBIAM, Elem | | 2-2 | 0-0 | 1-2 | 2 | 0 | 2 | 3 | 5 | 0 | 0 | 0 | 0 | 8 |
| | Team | | | | | 4 | 2 | 6 | | | | | | | |
| | Totals | | 22-63 | 7-22 | 7-12 | 16 | 14 | 30 | 14 | 58 | 6 | 7 | 1 | 4 | 200 |
| 3FG | % 1st Half: 9-31 29.0% % 1st Half: 4-15 26.7% % 1st Half: 0-0 0.0% | 2nc | | -32 40.6 -7 42.9 -12 58.3 | % Gan | ne: 7 | 2-63 7-22 7-12 | 31 | .9% .8% .3% | | | | | | Deadball Lebounds 4,1 |

#13/10 Tennessee 74 • 23-8

| | | | Total | 3-Ptr | | Reb | our | ids _ | | | | | | | |
|-----------|---|------------|-------------|---------------------|------------------|-------------------------|------|-------|-------------------|----|---|----|-----|-----|----------------------------|
| ## | Player | | FG-FGA | FG-FGA | FT-FTA | Off | Def | Tot | PF | TP | А | то | Blk | Stl | Min |
| 15 | MANNING, Alicia | f | 3-5 | 1-1 | 0-0 | 2 | 4 | 6 | 2 | 7 | 2 | 0 | 0 | 0 | 27 |
| 21 | BAUGH, Vicki | f | 4-8 | 0-0 | 0-0 | 2 | 8 | 10 | 4 | 8 | 2 | 2 | 3 | 0 | 33 |
| 25 | JOHNSON, Glory | f | 7-14 | 0-0 | 9-14 | 5 | 5 | 10 | 1 | 23 | 0 | 0 | 0 | 0 | 35 |
| 01 | BASS, Briana | g | 0-1 | 0-1 | 0-0 | 0 | 0 | 0 | 2 | 0 | 0 | 1 | 0 | 1 | 9 |
| 40 | STRICKLEN, Shekinna | g | 5-10 | 2-4 | 4-4 | 2 | 3 | 5 | 1 | 16 | 0 | 2 | 1 | 0 | 34 |
| 04 | WILLIAMS, Kamiko | | 0-0 | 0-0 | 0-0 | 0 | 0 | 0 | 0 | 0 | 0 | 0 | 0 | 0 | 5 |
| 05 | MASSENGALE, Ariel | | 3-6 | 0-1 | 0-0 | 0 | 3 | 3 | 0 | 6 | 3 | 3 | 0 | 2 | 30 |
| 10 | SIMMONS, Meighan | | 2-4 | 1-2 | 0-0 | 0 | 0 | 0 | 0 | 5 | 1 | 1 | 0 | 1 | 9 |
| 11 | BURDICK, Cierra | | 1-2 | 1-2 | 2-2 | 2 | 0 | 2 | 0 | 5 | 0 | 1 | 0 | 0 | 7 |
| 13 | SPANI, Taber | | 1-2 | 0-1 | 0-0 | 0 | 1 | 1 | 0 | 2 | 0 | 0 | 0 | 0 | 9 |
| 20 | HARRISON, Isabelle | | 1-1 | 0-0 | 0-0 | 0 | 0 | 0 | 0 | 2 | 0 | 0 | 1 | 0 | 2 |
| | Team | | | | | 0 | 1 | 1 | | | | | | | |
| | Totals | | 27-53 | 5-12 | 15-20 | 13 | 25 | 38 | 10 | 74 | 8 | 10 | 5 | 4 | 200 |
| 3FG FT | 6 % 1st Half: 11-25 44.0% 6 % 1st Half: 3-8 37.5% 6 % 1st Half: 3-4 75.0% | 2nc 2nc | half: 12 | -4 50.0 -16 75.0 | 0% Gan 0% Gan | ne: 2 ne: ! ne: 1 | 5-12 | 41 | .9% .7% .0% | | | | | | Deadball ebounds 3,1 |
| Offic | ials: Lisa Matthingly, Beverly | Rob | erts, Felic | ia Grinter | | | | | | | | | | | |

Poin SC TN

Officials: Lisa Matthingly, Beverly Roberts, Felicia Grinter Technical fouls: SOUTH CAROLINA-None. #13/10 Tennessee-None. Attendance: 11029

| Score by periods | 1st | 2nd | Total |
|------------------|-----|-----|-------|
| SOUTH CAROLINA | 22 | 36 | 58 |
| #13/10 Tennessee | 28 | 46 | 74 |

Last FG - SC 2nd-00:19, TN 2nd-00:36. Largest lead - SC by 2 1st-11:23, TN by 21 2nd-03:41.

| nts | In Paint 20 36 | Off T/O 11 6 | 2nd Chance 16 11 | Fast Break 4 8 | Bench 20 20 |
|-----|-------------------------|-----------------------|---------------------------|-------------------------|-------------------|
| | | | - 1 time. ged - 6 tii | mes. | |



Eastern Michigan 48 • 23-9

Official Basketball Box Score -- Game Totals -- Final Statistics Eastern Michigan vs #25/- South Carolina 03/17/12 11:05 AM at Mackey Arena - West Lafayette, IN



#25/- South Carolina 72 • 25-9

Official Basketball Box Score -- Game Totals -- Final Statistics #25/- South Carolina vs #13/15 Purdue 03/19/12 7:20 PM at Mackey Arena - West Lafayette, IN



| Eastern Michigan 48 • 23- | 9 | | | #25/- South Car |
|--|---------------------------------------|---|--|--|
| | Total 3-Ptr | Rebounds | | |
| ## Player | FG-FGA FG-FGA | FT-FTA Off Def Tot PF | TP A TO Blk Stl Min | ## Player |
| 32 Redditt, Paige | f 5-14 0-0 | 4-6 3 2 5 1 | 14 1 3 2 0 38 | 12 STEPHENS, Chi |
| 33 Fouty, Olivia 1 | f 3-6 0-0 | 0-0 1 4 5 1 | 6 1 2 1 1 29 | 22 NEWTON, Cour |
| 10 Watkins, Natachia | 4-16 0-0 | 2-2 3 9 12 2 | 10 1 2 0 2 36 | 03 WALKER, Ieasi |
| 11 Thomas, Desyree | 0-1 0-0 | 1-2 2 0 2 2 | 1 3 5 0 3 37 | 05 GRANT, Markes |
| 24 James, Tavelyn | 2-17 0-3 | 7-8 0 2 2 2 | 11 4 5 0 0 35 | 11 SUTTON, La'Ke |
| 01 Bird, Taylor | 1-1 0-0 | 0-2 1 1 2 2 | 2 0 0 0 0 11 | 01 WILSON, Ebony |
| 05 Collins, Iesha | 0-0 0-0 | 2-2 0 0 0 0 | 2 0 0 0 0 1 | 20 WHITE, Sanche |
| 20 Bogard, Amber | 1-3 0-0 | | 2 0 0 0 0 7 | 21 BRUNER, Ashle |
| 34 Hairston, India | 0-2 0-0 | | 0 0 0 0 0 6 | 23 ROY, Tina |
| Team | | 4 1 5 | | 24 WELCH, Aleight |
| Totals | 16-60 0-3 | 16-22 16 20 36 12 | 48 10 17 3 6 200 | 33 IBIAM, Elem |
| | | | | Team |
| | nd half: 6-29 20. | | Deadball Rebounds | Totals |
| | nd half: 0-2 0. nd half: 13-16 81. | 0% Game: 0-3 0.0% 3% Game: 16-22 72.7% | 6 Rebounds | |
| 11 % ISCHAIL 5-0 50.0% 21 | iu iidii. 15-10 81. | 5% Game. 10-22 72.7% | 0 | FG % 1st Half: 14-31 |
| #25/- South Carolina 80 • | 24-9 | | | 3FG % 1st Half: 3-10 FT % 1st Half: 2-7 |
| -, | Total 3-Ptr | Rebounds | | 11 % ISCHAIL 2-7 |
| ## Player | EG-EGA EG-EGA | FT-FTA Off Def Tot PF | TP A TO Blk Stl Min | #13/15 Purdue 6 |
| | f 5-8 0-0 | 1-2 2 4 6 0 | 11 0 1 1 0 19 | - |
| | f 1-3 1-3 | | 3 1 0 1 2 15 | ## Player |
| 03 Walker, Ieasia | | 2-3 2 4 6 1 | 6 5 4 0 1 27 | 32 Ostarello, Sam |
| | 4-7 2-5 | 2-2 0 1 1 3 | 12 1 2 0 2 14 | 40 Jones, Chelsea |
| 11 Sutton, LaKeisha | | 0-0 0 2 2 3 | 8 6 4 1 2 26 | 05 Rayburn, Britta |
| 00 Sellers, Imani | 2-2 0-0 | 0-0 0 0 0 2 | 4 1 1 0 0 6 | 15 Moses, Courtne |
| 01 Wilson, Ebony | 2-2 0-0 | 0-0 0 2 2 0 | 4 0 0 1 0 13 | 22 Houser, Kk |
| 20 White, Sancheon | 1-2 0-1 | 0-0 0 3 3 1 | 2 1 2 0 0 16 | 02 Howard, Antior |
| 21 Bruner, Ashley | 5-7 0-0 | 0-0 5 2 7 0 | 10 2 1 2 2 18 | 04 Thornton, Torri |
| 23 Roy, Tina | 2-9 2-7 | | 6 2 1 0 0 20 | 20 Williams, Dee I |
| 24 Welch, Aleighsa | 2-3 0-0 | 4-5 0 1 1 1 | 8 0 0 0 2 10 | 23 Clemons, Liza |
| 30 Decheva, Pamela | 0-0 0-0 | 0-0 0 1 1 0 | | 41 Guyton, Alex |
| 33 Ibiam, Elem | 2-4 0-0 | 2-2 1 3 4 4 | 6 2 1 5 0 12 | 41 Guyton, Alex 43 Poston, Chante |
| | 2-4 0-0 | | 6 2 1 5 0 12 | 54 Woods, Saman |
| Team Totals | 32-60 5-19 | 11-14 11 27 38 18 | 80 22 17 11 11 200 | Team |
| TOLAIS | 32-00 3-19 | 11-14 11 27 36 16 | 80/22 17 11 11/200 | Totals |
| | nd half: 17-30 56. | | Deadball | Totais |
| | | 6% Game: 5-19 26.3% | Rebounds 0.1 | FG % 1st Half: 10-18 |
| FT % 1st Half: 6-7 85.7% 2r | nd half: 5-7 71. | 4% Game: 11-14 78.6% | 0,1 | 3FG % 1st Half: 2-5 |
| Officials: Felecia Grinter, Bonnie Pett | us. Angie Enlund | | | FT % 1st Half: 4-6 |
| Technical fouls: Eastern Michigan-No | | arolina-None. | | Officials: Felicia Grinter |
| Attendance: | | | | Technical fouls: #25/- 9 |
| - • • • • • • • • • • • • • • • • • • • | | | | Purdue-Guyton, Alex; P |
| Score by periods 1st Eastern Michigan 23 | | In Points Pain | Off 2nd Fast t T/O Chance Break Bench | Attendance: 2646 |
| | | EMU 24 | | Score by periods |
| #25/- South Carolina 39 | 41 80 | SC 46 | 20 13 69 40 | #25/- South Carolina |
| Last FG - EMU 2nd-00:23, SC 2nd-01:26 | | | Score tied - 5 times. | |
| Largest lead - EMU by 6 1st-14:10, SC b | | | Lead changed - 3 times. | #13/15 Purdue |
| | , | | | Last FG - SC 2nd-02:54. P |

| #2 | 5/- South Carolina 7 | 2 • 3 | 25-9 | | | | | | | | | | | | |
|--------------------|--|---------------------|---------------------------|-----------------------------------|--------------------------|-------------------------|-------|-----|-------------------|------------------------|----------|--------------|-----|------------|-------------------------|
| | - | | Total | 3-Ptr | | Reb | oun | ds | | | | | | | |
| ## | Player | | FG-FGA | FG-FGA | FT-FTA | Off | Def | Tot | PF | TP | Α | то | Blk | Stl | Min |
| 12 | STEPHENS, Charenee | f | 1-2 | 0-0 | 0-0 | 1 | 3 | 4 | 4 | 2 | 2 | 1 | 1 | 1 | 19 |
| 22 | NEWTON, Courtney | f | 0-1 | 0-1 | 0-0 | 0 | 0 | 0 | 0 | 0 | 0 | 0 | Ō | 1 | 8 |
| 03 | WALKER, Ieasia | q | 6-12 | 2-3 | 3-4 | 0 | 6 | 6 | 2 | 17 | 4 | 3 | 0 | 2 | 36 |
| 05 | GRANT, Markeshia | g | 8-13 | 3-7 | 2-2 | 1 | 2 | 3 | 1 | 21 | 1 | 3 | 0 | 2 | 31 |
| 11 | SUTTON, La'Keisha | q | 5-10 | 0-1 | 0-1 | 0 | 2 | 2 | 3 | 10 | 3 | 3 | ŏ | 3 | 38 |
| 01 | WILSON, Ebony | 9 | 1-2 | 0-0 | 3-4 | 2 | 0 | 2 | 2 | 5 | 1 | 0 | 0 | 0 | 7 |
| 20 | WHITE, Sancheon | | 0-0 | 0-0 | 0-0 | 0 | õ | 0 | 0 | 0 | 0 | 0 | ŏ | 0 | 1 |
| 21 | BRUNER, Ashley | | 4-9 | 0-0 | 2-6 | 2 | 3 | 5 | 1 | 10 | 0 | 0 | 1 | 1 | 24 |
| 23 | ROY, Tina | | 1-4 | 1-4 | 0-0 | 0 | 0 | Ő | ĩ | 3 | õ | 1 | Ô | Ô | 8 |
| 24 | WELCH, Aleighsa | | 2-4 | 0-0 | 0-3 | 4 | 4 | 8 | 1 | 4 | 0 | 1 | 0 | 1 | 24 |
| 33 | IBIAM, Elem | | 0-0 | 0-0 | 0-0 | 0 | 0 | õ | 0 | 0 | Õ | 0 | Ō | 0 | 4 |
| 55 | Team | | | | | 0 | 0 | Ő | Ŭ | Ŭ | Ŭ | Ű | Ŭ | 0 | |
| | Totals | | 28-57 | 6-16 | 10-20 | 10 | 20 | 30 | 15 | 72 | 11 | 12 | 2 | 11 | 200 |
| 3FG FT | % 1st Half: 14-31 45.2% % 1st Half: 3-10 30.0% % 1st Half: 2-7 28.6% 3/15 Purdue 61 • 25 | 2nd 2nd | | -6 50.0 -13 61.5 |)% Gar | ne: 2 ne: 0 ne: 1 | 5-16 | 37 | .1% .5% .0% | | | | | | Deadbal tebound 5 |
| | | | Total | 3-Ptr | | Reb | oun | ds | | | | | | | |
| ## | Player | | FG-FGA | FG-FGA | FT-FTA | Off | Def | Tot | PF | TP | Α | то | Blk | Stl | Min |
| 32 | Ostarello, Sam | f | 2-9 | 0-0 | 0-0 | 4 | 9 | 13 | 3 | 4 | 3 | 1 | 1 | 0 | 27 |
| 40 | Jones, Chelsea | c | 2-3 | 0-0 | 0-0 | 0 | 5 | 5 | 4 | 4 | 1 | 3 | 2 | 1 | 25 |
| 05 | Rayburn, Brittany | q | 5-6 | 0-0 | 3-5 | 2 | 4 | 6 | 1 | 13 | 4 | 1 | 0 | 1 | 35 |
| 15 | Moses, Courtney | g | 2-8 | 0-2 | 3-4 | 4 | 1 | 5 | 3 | 7 | 2 | 4 | 0 | 1 | 26 |
| 22 | Houser, Kk | g | 3-11 | 3-6 | 6-6 | 1 | 1 | 2 | 2 | 15 | 3 | 6 | 0 | 1 | 29 |
| 02 | Howard, Antionette | - | 1-5 | 0-1 | 0-0 | 0 | 0 | 0 | 1 | 2 | 0 | 1 | 1 | 0 | 13 |
| 04 | Thornton, Torrie | | 0-0 | 0-0 | 0-0 | 0 | 0 | 0 | 0 | 0 | 0 | 0 | 0 | 0 | 2 |
| 20 | Williams, Dee Dee | | 1-1 | 0-0 | 0-0 | 1 | 0 | 1 | 0 | 2 | 0 | 0 | 1 | 0 | 8 |
| 23 | Clemons, Liza | | 1-1 | 0-0 | 0-0 | 0 | 0 | 0 | 0 | 2 | 0 | 0 | 0 | 1 | 2 |
| 41 | Guyton, Alex | | 1-8 | 0-0 | 0-0 | 1 | 0 | 1 | 4 | 2 | 0 | 1 | 0 | 0 | 10 |
| 43 | Poston, Chantel | | 3-3 | 0-0 | 1-2 | 0 | 0 | 0 | 3 | 7 | 3 | 3 | 0 | 1 | 21 |
| 54 | Woods, Samantha | | 1-1 | 1-1 | 0-0 | 0 | 1 | 1 | 0 | 3 | 0 | 0 | 0 | 0 | 2 |
| | Team | | | | | 3 | 3 | 6 | | | | | | | |
| | Totals | | 22-56 | 4-10 | 13-17 | 16 | 24 | 40 | 21 | 61 | 16 | 20 | 5 | 6 | 200 |
| 3FG FT Offic | % 1st Half: 10-18 55.6% % 1st Half: 2-5 40.0% % 1st Half: 4-6 66.7% ials: Felicia Grinter, Brenda | 2nd 2nd Panto | d half: 9- oja, Michae | 2-5 40.0 -11 81.8 el McConr |)% Gar 3% Gar hell | ne: 2 ne: 4 ne: 1 | 4-10 | 40 | .3% .0% .5% | | | | | | Deadbal tebound 2 |
| Purd Attei | nical fouls: #25/- South Ca ue-Guyton, Alex; Poston, Cl ndance: 2646 | | l | La'Keishi | a. #13/15 | | | | In | 0 | <i>#</i> | 2nd | | ast | |
| | /- South Carolina | 33 | | 72 | | | Point | s | Paint | T/ | o c | 2nd Chanc | | ast eak | Bench |
| | /15 Purdue | 26 | | 51 | | | SC | | 32 | 2 | 3 | 13 | 6 | 50 | 22 |
| Last | FG - SC 2nd-02:54, PUR 2nd-0 est lead - SC by 16 2nd-02:38, | 0:25. | | | | | PUR | | | 1 core ti ead ch | ed - : | | es. | 18 5. | 18 |



Staley Capsule

Coaching Experience • 239-137 (.636) South Carolina, head coach 2008-present

- 67-57 (.540) fourth season
- One NCAA Tournament appearance, 2012

• One Women's NIT appearance, 2011 *Temple University, head coach, 2000-08*

- 172-80 (.683) eight seasons
- Six seasons of 20 or more wins
- Four Atlantic 10 Tournament titles
- Six NCAA Tournaments (2002, 2004-08)
- One Women's NIT appearance, 2001
- WBCA Region 1 Coach of the Year, 2005
- Two-time Atlantic 10 Coach of the Year (2004-05) USA Basketball Select Team, court coach, 2010 USA Basketball Sr. Nat'l. Team, asst. coach, 2006-08
- Beijing Olympics gold medal, 2008
- FIBA Americas Championship gold medal, 2007
- FIBA World Championship bronze medal, 2007

Playing Experience

WNBA, 1999-2006

- Houston Comets and Charlotte Sting
- Five-time All-Star (2001-03, 2005-06)
- ABL, 1997-98
- Richmond/Philadelphia Rage
- Two-time All-Star (1997-98)
- USA Basketball, 1994-2004
- Three Olympic gold medals (1996, 2000, 2004)
 Two-time USA Basketball Female Athlet of the Year (1994, 2004)
- University of Virginia, 1989-92
- Three Kodak All-American (1990-92)
- Two-time ACC Player of the Year (1991-92)
- Sports Illustrated Player of the Year (1991)
- NCAA Tournament MOP (1991)

DAWN STALEY Ath season at South Carolina



4th season at South Carolina • 12th season overall

Three-time Olympic gold medalist Dawn Staley took the reins of the University of South Carolina women's basketball program on May 10, 2008, instantly raising the Gamecocks' presence in both the Southeastern Conference and the national stage. In her fourth season at the helm, she has put together a team that justifies that new stature as the Gamecocks are making their first NCAA Tournament Sweet 16 appearance in a decade. It is Staley's first Sweet 16 spot as a head coach after competing in three Final Fours as a player.

One of the most decorated participants in United States women's basketball history, Staley was recognized this summer as one of the WNBA's Top 15, honoring the most influential players in the league's history. That award was just the start of a summer of accolades as the Women's Basketball Hall of Fame announced that she will be part of the Class of 2012 and she is one of the final nominees for induction to the U.S. Olympic Hall of Fame.

At the helm of the Gamecocks over the last four seasons, Staley has coached six All-SEC selections, three SEC All-Freshman team selections and the Associated Press SEC Rookie of the Year en route to a 67-57 record. In 2011-12, the Gamecocks have matched their highest win total (25) since joining the SEC for the 1991-92 season, tying the win total of 2001-02 team, which advanced to the Elight Eight. In her second season at South Carolina, Staley saw her team lift its SEC record from 2-12 to 7-9, the largest one-season percentage jump for the Gamecocks since the 2005-06 group turned a 2-12 mark the previous season into a 7-7 league slate. Staley's team continued that trend with an 8-8 SEC record in 2010-11, which put them in a tie for fifth in the league. In 2009-10, South Carolina posted three wins over nationally-ranked teams for the first time since the 2002-03 season, during which the Gamecocks were also ranked for most of the campaign.

Staley has been a fixture in USA Basketball coaching, serving as a member of the women's staff from February 2006 through the Beijing Olympics in 2008, where the United States won its fourth-straight Olympic gold medal. She helped the team to a gold medal at the 2007 FIBA Americas Championship in Chile to qualify for the 2008 Olympics after the team won bronze at the FIBA World Championship in 2006. Staley served as the head coach at the 2007 Pan American Games where the U.S. won its first gold medal since 1987 and served as an assistant coach for the silver medal winning team in the Good Luck Beijing Tournament, held in Beijing, China in April 2008. Staley also served as the USA Select Team Court Coach with her former head coach Debbie Ryan in the summer of 2010.

As a player, Staley's career began with being named *USA Today*'s National High School Player of the Year in 1988 as a senior at Dobbins Tech. She went on to a four-year career at Virginia that featured three trips to the NCAA Final Four, including a championship game appearance in 1991 after which she was named Most Outstanding Player. A two-time National Player of the Year (1991, 1992) and three-time Kodak All-American (1990, 1991, 1992), Staley was the ACC Player of the Year in 1991 and 1992 and the league's Rookie of the Year in 1989.She finished her career as the only player in ACC history to record more than 2,000 points, 700 rebounds, 700 assists and 400 steals. Staley was named to the ACC's 50th Anniversary Women's Basketball Team in 2002 and earned a spot on *ESPN.com*'s "Top Players of the Past 25 Years." In April 2008, she was inducted into the Virginia Sports Hall of Fame.

On the international scene, Staley made her first appearance in a USA Basketball uniform as a member of the 1989 Junior World Championship Team and 15 years later played her final international game after helping the organization to a 196-10 record. Olympic gold medals in 1996, 2000 and 2004 highlight her collection of 10 gold medals and one bronze on the world stage. She was twice named USA Basketball's Female Athlete of the Year (1994, 2004).

Following the 1996 Olympic Games, Staley joined the Richmond Rage of the ABL, one of two women's basketball professional leagues started in the wake of USA Basketball's success on the world stage. After two all-star seasons with the organization, she switched leagues, signing with the WNBA's Charlotte Sting in 1999. Including the 2005 and 2006 seasons with the Houston Comets, Staley played in the WNBA All-Star game five times and was the first player in league history to represent both the East and West teams during her career. A member of the WNBA's All-Decade Team, as selected by a panel of national and WNBA-market media as well as the league's players and coaches, Staley twice earned the Kim Perrot Sportsmanship Award (1999, 2006) and won the WNBA Entrepreneurial Spirit Award in 1999. Following her retirement from the league, the WNBA began awarding the Dawn Staley Community Leadership Award in 2007, honoring the player who best exemplifies the characteristics of a leader in the community in which she works or lives.

Staley Year-by-Year

| V | C 1 1 | D 1 | C (D | | |
|----------------|-------------------------|------------------|-------------------|--------------|--|
| Year | School | Record | Conf. Rec. | Conf. Finish | Postseason |
| 2000-01 | Temple | 19-11 | 11-5 | 2nd East | WNIT First Round |
| 2001-02 | Temple | 20-11 | 12-4 | 2nd East | A-10 Tourn. Champ./NCAA First Round |
| 2002-03 | Temple | 14-15 | 9-7 | 2nd East | |
| 2003-04 | Temple | 21-10 | 14-2 | 1st East | A-10 Tourn. Champ./NCAA First Round |
| 2004-05 | Temple | 28-4 | 16-0 | 1st East* | A-10 Tourn. Champ./NCAA Secound Round |
| 2005-06 | Temple | 24-8 | 12-4 | 3rd | A-10 Tourn. Champ./NCAA First Round |
| 2006-07 | Temple | 25-8 | 13-1 | 2nd | NCAA Second round |
| 2007-08 | Temple | 21-13 | 12-2 | T-1st | NCAA First Round |
| 2008-09 | South Carolina | 10-18 | 2-12 | 11th | |
| 2009-10 | South Carolina | 14-15 | 7-9 | T-7th | |
| 2010-11 | South Carolina | 18-15 | 8-8 | T-5th | WNIT Second Round |
| 2011-12 | South Carolina | 25-9 | 10-6 | T-4th | NCAA Second Round |
| Career | 12th season | 239-137 | 126-60 | | 7 NCAAs, 2 WNITs, 4 Conference Tournament Titles |
| * indicates fi | nal season of divisiona | l play in the At | lantic 10 Confere | nce | |



Miscellaneous Stats

| Career Games | Team Record |
|--------------|-------------------|
| 5 | 2-3 |
| 20 | 14-6 |
| 6 | 3-3 |
| 5 | 3-2 |
| 23 | 11-12 |
| 1 | 0-1 |
| | 5 20 6 5 |

ASHLEY BR



S ТР

3 14

4 15

1 6 9

1

4 13

0 10

3 8

1 6

4 5

0 4

0 4

1 9

0

1

1

2 1

1

2 7

0 8

1

1 8

2 5

2 5

0 5

0 4

0 4

3

0 13

0 15

1 3

0 10

1

0 3 12

0 1

0

8

10

245

7.2

104

6.5

2

5

6-0 • Junior • Forward • Norman, Okla, • Norman

- · Has played in every game this season, including three starts
- Is 19th in the SEC, second on the team, in rebounding
- Has two double-doubles this season (Presby., at Kentucky)
- Has been the team's top rebounder seven times (at Illinois, Penn State, CofC, Presby., at NC State, at Arkansas, at Kentucky, vs. E. Michigan) and top scorer three times (at Illinois, Ala. A&M, vs. Georgia)
- Has scored in double figures nine times and has two double-figure rebound games
- Tied for team lead with 6.0 rebounds and is third in scoring (10.0 ppg) in NCAA Tournament games
- Scored seven of her 10 points in second half to hold off #13/15 Purdue (March 19) in NCAA second round
- Five of seven rebounds against Eastern Michigan (March 17) were offensive •
- Led offense with 12 points in SEC Tournament second-round win over Georgia (March 2)

2011-12 Game-by-Game

- Put back a missed free throw to help spark a 14-4 run in the second half that put the Gamecocks on top of Arkansas (Feb. 26) for good.
- Scored 10 of her 13 points and grabbed eight of her 11 rebounds in the second half at #13/10 Kentucky (Feb. 23), including a putback to bring the Gamecocks within two with 42 seconds left
- Sparked the game-winning 9-0 run in the final 3:18 at #8/8 Tennessee (Feb. 2) with a basket and a steal on the Lady Vols' next possession
- Scored three of her four points at #25/22 Vanderbilt (Jan. 22) on back-to-back possessions early in the second half to stop the Commodores' 10-2 run and preserve the team's lead
- Scored all eight of her points and pulled down five of her six boards at Auburn (Jan. 19) in the second half as the Gamecocks tried to rally back from a nine-point halftime deficit
- Drew her first start of the season against #9/8 Kentucky (Jan. 15)
- Pulled down 18 rebounds against #11/12 Penn State (Nov. 20), tying for third-most in Colonial Life Arena history

Career and Season Highs

| Points | |
|--|--|
| Career: 18 vs. Savannah State 12/5/10 | Season: 15 vs. Alabama A&M, 11/14 |
| | |
| Field Goals | |
| Career: 8 vs. Florida, 1/9/11 | Season: 7 vs. Alabama A&M, 11/14 |
| Field Goal Attempts | |
| Career: 16 vs. Alabama A&M, 11/14/11 | Season: Same |
| Field Goal Percentage | |
| Career: 1.00 (8-8) vs. Florida, 1/9/11 | Season: .750 (6-8) at Kentucky, 2/23 |
| Free Throws | |
| Career: 6 vs. Charlotte, 3/20/11 | Season: 4, 2x, last vs. Georgia, 3/2 |
| Free Throw Attempts | |
| Career: 11 at Xavier, 11/30/11 | Season: Same |
| Free Throw Percentage | |
| Career: 1.000 (4-4), 2x, last vs Auburn, 1/19/1 | 2 Season: 1.000(4-4) vs. Auburn, 1/19 |
| | |
| Rebounds | |
| Career: 18 vs. Penn State, 11/20/11 | Season: Same |
| Offensive Rebounds | |
| Career: 9 vs. Penn State, 11/20/11 | Season: Same |
| Defensive Rebounds | |
| Career: 9 vs. Penn State, 11/20/11 | Season: Same |
| | |
| Assists | |
| Career: 4 vs. Savannah State, 12/21/11 | Season: Same |
| Steals | |
| Career: 4, 4x, last, vs. Furman, 12/11/11 | Season: 4, 3x, last, vs. Furman, 12/11 |
| Blocks | |
| Career: 4, 2x, last, vs. Savannah St., 12/5/10 | Season: 3 vs. Alabama A&M, 11/14 |
| | |
| | |
| Minutes Career: 34, 2x, last, at LSU, 2/24/11 | Season: 32 vs. Alabama A&M, 11/14 |

Date Opponent GS MIN FG-A 3FG-A FT-A Reb PF А то В 11/11 at Illinois 0-0 2-3 26 6-9 6 2 2 0 11/14Alabama A&M 32 7-16 0-0 1-3 8 4 2 3 11/17 at Clemson 18 2-6 0-0 2-3 4 3 0 0 0 11/20 #11/12 Penn State 30 4-8 0-0 1-3 18 3 2 2 2 11/23 C. of Charleston 19 5-7 0-0 9 3-4 2 3 2 1 27 5-9 11/27 Presbyterian 0-0 0-4 0 11 1 2 1 22 11/30at Xavier 2-5 0-0 4-11 2 3 1 3 0 12/4at NC State 29 3-7 0-0 0-4 8 2 3 0 1 19 12/11Furman 1-6 0-0 3-6 3 3 2 1 2 12/14SC State 13 1-1 0-0 2-4 3 1 0 1 0 12/18vs #18/16 N. Carolina 20 2-5 0-0 0-0 4 2 2 2 0 12/21 19 1-2 0-0 4 Savannah State 0-0 1 4 1 0 12/28 at Drexel 24 4-5 0-0 1-5 2 3 0 2 0 1/1Alabama* 18 3-6 0-0 1-3 5 1 1 1 1 1/5 # 24/21 Vanderbilt* 1-3 0-0 18 3-6 2 3 1 1 1/8at Florida* 0-3 0-0 1-2 4 0 2 18 1 0 at LSU* 1-3 2 1/1217 0-0 3-7 0 0 1 3 # 9/8 Kentucky 1/1528 3-5 0-01-7 4 3 1 6 1 1/19at Auburn* 24 2-7 0-0 4-4 6 3 0 2 0 1/22 at #25/22 Vanderbilt* 22 1-8 0-0 2-6 4 1 1 1 1 1/26 Ole Miss* 20 0-0 0-3 4-6 3 0 0 Mississippi State* 1/29 25 1-5 4 0-0 3-5 2 2 2 at #8/8 Tennessee* 22 2/22-10 0-0 1-5 5 2 2 0 1-3 2/9 at Arkansas* 17 2-6 0-0 5 1 0 3 1 2/12 Florida* 21 2-5 0-0 0-0 4 0 0 2 1 #18/15 Georgia* 2/1621 2 - 30-0 0-0 0 3 1 1 0 at Alabama* 2/1919 4-7 0-0 0-2 2 3 1 3 1 2/23 at #13/10 Kentucky* 23 6-8 0-0 1-6 11 3 1 3 0 2/26 Arkansas* 31 6-11 0-0 3-4 8 1 0 1 2

18 1-4

22 4-6

23

18 5-7

24

22.0

344

21.5 .417

3 747 97-213

0-5

4-9

.455

40-96

0-01-2

0-0 4-9

0-0 1-2

0-0 0-0

0-0 2-6

0-0

0-0 24-63 73 29 11 32 10 16

.381 4.5 4

3

4 2 0 0 0 0 1

7 0

51-132 178

.386 5.2 3 2 0

66 37 51 23 45

2

0

Career Stats at South Carolina

| Year | GP | GS | Min | Avg | FG | FGA | Pct | 3FG | FGA | Pct | FT | FTA | Pct | Off | Def | Tot | Avg | PF | FO | Α | то | Blk | Stl | Pts | Avg |
|---------------|----|----|------|------|-----|-----|------|-----|-----|------|-----|-----|------|-----|-----|-----|-----|-----|----|----|-----|-----|-----|-----|-----|
| 2009-10 | | | | ~ | | | | 0 | | | | | | | | | ~ | | | | | | | | ~ |
| 2010-11 | 33 | 8 | 727 | 22.0 | 116 | 215 | .540 | 0 | 0 | | 44 | 88 | .500 | 98 | 77 | 175 | 5.3 | 64 | 1 | 21 | 55 | 21 | 24 | 276 | 8.4 |
| 2011-12 | 34 | 3 | 747 | 22.0 | 97 | 213 | .455 | 0 | 0 | .000 | 51 | 132 | .386 | 93 | 85 | 178 | 5.2 | 66 | 0 | 37 | 51 | 25 | 45 | 245 | 7.2 |
| Career Totals | 94 | 11 | 1778 | 18.9 | 238 | 487 | .489 | 0 | 1 | .000 | 112 | 256 | .438 | 229 | 200 | 429 | 4.6 | 162 | 2 | 63 | 133 | 55 | 81 | 588 | 6.3 |

3/1

3/2

3/3

3/17

3/19

Totals

SEC Only

vs. Alabama^

vs. #16/15 Georgia^

vs. #13/10 Tennessee^

vs. Eastern Michigan!

at #13/15 Purdue







6-1 • Freshman • Forward • Sofia, Bulgaria

- · Has come off the bench in 15 games this season, including five SEC contests and two postseason games ٠
 - Added late points in the first round SEC Tournament win over Alabama (March 1)
- Scored her first career points in her SEC debut, netting a 3-pointer against Alabama (Jan. 1) •
- ٠ Played season-high six minutes against Savannah State (Dec. 21)
- Grabbed her first career rebound against South Carolina State (Dec. 14)
- Made her Gamecock debut in season opener at Illinois (Nov. 11)

| Points | | |
|---|--|--|
| Career: 3 vs. Alabama, 1/1/12 | Season: Same | |
| Field Goals | | |
| Career: 1, 2x, last, vs. Alabama, 3/1/12 | Season: Same | |
| Field Goal Attempts | | |
| Career: 2, 3x, last, vs. Alabama, 3/1/12 | Season: Same | |
| Field Goal Percentage | | |
| Career: .500 (1-2) vs. Alabama, 3/1/12 | Season: Same | |
| | | |
| Free Throws | | |
| Career: 1 vs. Alabama, 1/1/12 | Season: Same | |
| Free Throw Attempts | | |
| Career: 1 vs. Alabama, 1/1/12 | Season: Same | |
| Free Throw Percentage | | |
| Career: — | Season: Same | |
| | | |
| Rebounds | | |
| Career: 1, 2x, last, at Arkansas, 2/9/12 | Season: Same | |
| | | |
| Offensive Rebounds | | |
| | Season: Same | |
| Offensive Rebounds Career: — Defensive Rebounds | Season: Same | |
| Career: — | | |
| Career: — Defensive Rebounds | | |
| Career: — Defensive Rebounds | | |
| Career: — Defensive Rebounds Career: 1, 2x, last, at Arkansas, 2/9/12 | Season: Same | |
| Career: — Defensive Rebounds Career: 1, 2x, last, at Arkansas, 2/9/12 Assists | Season: Same | |
| Career: — Defensive Rebounds Career: 1, 2x, last, at Arkansas, 2/9/12 Assists Career: 1, 2x, last, vs. Eastern Mich., 3/17/12 | Season: Same | |
| Career: — Defensive Rebounds Career: 1, 2x, last, at Arkansas, 2/9/12 Assists Career: 1, 2x, last, vs. Eastern Mich., 3/17/12 Steals | Season: Same Season: Same | |
| Career: — Defensive Rebounds Career: 1, 2x, last, at Arkansas, 2/9/12 Assists Career: 1, 2x, last, vs. Eastern Mich., 3/17/12 Steals Career: — | Season: Same Season: Same | |
| Career: — Defensive Rebounds Career: 1, 2x, last, at Arkansas, 2/9/12 Assists Career: 1, 2x, last, vs. Eastern Mich., 3/17/12 Steals Career: — Blocks | Season: Same Season: Same Season: Same | |
| Career: — Defensive Rebounds Career: 1, 2x, last, at Arkansas, 2/9/12 Assists Career: 1, 2x, last, vs. Eastern Mich., 3/17/12 Steals Career: — Blocks | Season: Same Season: Same Season: Same | |

| 20 ⁻ | 11-12 Game-b | y-Gan | 10 | | | | | | | | | |
|------------------------|-----------------------|--------|------|---------|----------|---------|---------|---|----|---|---|-----|
| Date | Opponent | GS MIN | FG-A | 3FG-4 | A FT-A | Reb | PF | A | то | В | S | ТР |
| 11/11 | at Illinois | 5 | 0-0 | 0-0 | 0-0 | 0 | 2 | 0 | 1 | 0 | 0 | 0 |
| 11/14 | Alabama A&M | | | - DNP | (Coach's | s Deci | sion) | | | | | |
| 11/17 | at Clemson | 3 | 0-1 | 0-1 | 0-0 | 0 | 0 | 0 | 0 | 0 | 0 | 0 |
| | #11/12 Penn State | | | | (Coach's | | | | | | | |
| | C. of Charleston | 5 | 0-0 | 0-0 | 0-0 | 0 | 1 | 0 | 0 | 0 | 0 | 0 |
| | Presbyterian | 3 | 0-0 | 0-0 | 0-0 | 0 | 0 | 0 | 0 | 0 | 0 | 0 |
| 11/30 | at Xavier | | | | (Coach's | | | | | | | |
| 12/4 | at NC State | | | - DNP | (Coach's | s Deci | sion) | | | | | |
| | Furman | 4 | 0-1 | 0-1 | 0-0 | 0 | 0 | 1 | 0 | 0 | 0 | 0 |
| | SC State | 4 | 0-2 | 0-2 | 0-0 | 1 | 1 | 0 | 0 | 0 | 0 | 0 |
| 12/18 | vs #18/16 N. Carolin | ia 2 | 0-1 | 0-1 | 0-0 | 0 | 1 | 0 | 0 | 0 | 0 | 0 |
| 12/21 | Savannah State | 6 | 0-0 | 0-0 | 0-0 | 0 | 0 | 0 | 0 | 0 | 0 | 0 |
| 12/28 | at Drexel | | | | (Coach's | | · · · / | | | | | |
| 1/1 | Alabama* | 2 | 1-1 | 1-1 | 0-0 | 0 | 0 | 0 | 0 | 0 | 0 | 3 |
| 1/5 | #24/21 Vanderbilt* | 1 | 0-0 | 0-0 | 0-0 | 0 | 0 | 0 | 0 | 0 | 0 | 0 |
| 1/8 | at Florida* | | | | (Coach's | | | | | | | |
| 1/12 | at LSU* | | | | (Coach's | | | | | | | |
| 1/15 | #9/8 Kentucky* | | | | (Coach's | | | | | | | |
| 1/19 | at Auburn* | | | | (Coach's | | | | | | | |
| 1/22 | at #25/22 Vanderbilt* | c. | | - Did N | lot Dres | s (Illn | ess) – | | | | | |
| 1/26 | Ole Miss* | 1 | 0-0 | 0-0 | 0-0 | 0 | 0 | 0 | 0 | 0 | 0 | 0 |
| 1/29 | Mississippi State* | 3 | 0-0 | 0-0 | 0-0 | 0 | 0 | 0 | 0 | 0 | 0 | 0 |
| 2/2 | at #8/8 Tennessee* | | | | (Coach's | s Deci | sion) | | | | | |
| 2/9 | at Arkansas* | 4 | 0-2 | 0-2 | 0-0 | 1 | 0 | 0 | 0 | 0 | 0 | 0 |
| 2/12 | Florida* | | | | (Coach's | | | | | | | |
| 2/16 | #18/15 Georgia* | | | | (Coach's | | | | | | | |
| 2/19 | at Alabama* | | | | (Coach's | | | | | | | |
| 2/23 | at #13/10 Kentucky* | | | | (Coach's | | | | | | | |
| 2/26 | Arkansas* | | | | (Coach's | s Deci | sion) | | | | | |
| 3/1 | vs. Alabama^ | 4 | 1-2 | 0-1 | 0-0 | 0 | 1 | 0 | 0 | 0 | 0 | 2 |
| 3/2 | vs. #16/15 Georgia^ | | | | (Coach's | | | | | | | |
| 3/3 | vs. #13/10 Tennessee | | | | (Coach's | | | | | | | |
| 3/17 | vs. Eastern Michigan | 4 | 0-0 | 0-0 | 0-0 | 1 | 0 | 1 | 0 | 0 | 0 | 0 |
| 3/19 | at #13/15 Purdue! | | | | (Coach's | | | | | | | |
| Totals | | 0 51 | 2-10 | 1-9 | 0-0 | 3 | 6 | 2 | 1 | 0 | 0 | 5 |
| 050.0 | , | 3.4 | .200 | .111 | | 0.2 | | | | | | 0.3 |
| SEC O | nly | 0 11 | 2-2 | 1-3 | 0-0 | 1 | 0 | 0 | 0 | 0 | 0 | 3 |
| | | 2.2 | .333 | .333 | — | 0.2 | | | | | | 0.6 |

Career Stats at South Carolina

GP GS Min FG FGA Pct 3FG FGA FT FTA Pct Avg Pct Off Def Tot Avg PF FO A TO Blk Stl Pts Avg Year 2 10 .200 3 2011-12 15 0 51 9.111 0 .000 3 0.2 6 0 0 0 3.4 0 0 2 1 5 0.3 1



2012 All-SEC Second Team (Coaches) USBWA National Player of the Week (Feb. 7, 2012) 2010 NJCAA All-America Third Team

Miscellaneous Stats

| | Career Games | Team Record |
|-----------------------|--------------|-------------|
| 20+ Points | 6 | 6-0 |
| 10+ Points | 27 | 22-5 |
| 5+ Assists | 1 | 1-0 |
| Tm-High Points | 13 | 10-3 |
| Tm-High Rebs. | 5 | 4-1 |
| Tm-High Assts. | 8 | 6-2 |

Senior • Guard • Tampa, Fla. • College of Central Florida 5-6



- Has started every game this season
- Leads the team and is 20th in the SEC in scoring
- Ranks fifth in SEC in 3-point percentage and seventh in 3-pointers made per game (1.8)
- Was second in the SEC in 3-pointers per league game (2.1) and in 3-point percentage in conference action
- Has been the team's top scorer 10 times (CofC, at Xavier, Furman, at Florida, at Auburn, Ole Miss, at Tennessee, Florida, vs. Tennessee, vs. Eastern Michigan, at Purdue) and has led the team in assists five times (at Illinois, Ala. A&M, SC State, Alabama, at LSU)
- Has scored in double figures 19 times this season, including six 20-point outings
- Led team with 16.5 ppg in NCAA Tournament play in West Lafayette, Ind., shooting 60.0 percent from the field
- Back-to-back 3s early in first half of NCAA second-round game killed early run by #13/15 Purdue (March 19)
- Scored eight of her 10 points against Alabama (March 1) in SEC Tournament early in 22-4 run that decided game
- Scored 11 of team's first 15 points at Alabama (Feb. 19) to key 22-point halftime lead
- Netted 5-of-6 3s against Florida (Feb. 12), including last one to break 54-54 tie with 5:00 left
- Earned USBWA National Player of the Week and SEC Player of the Week honors after career-high 27 points at #8/8 Tennessee (Feb. 2), including seven 3s, two shy of the school record
- Scored 12 of her 15 points and handed out three of her four assists against Mississippi State (Jan. 29) in second half as Gamecocks turned eight-point halftime lead into 20-point margin five minutes into the period
- Netted four 3s on way to 20-point mark and hauled in a team-high five boards in the win over Ole Miss (Jan. 26) ... scored 11 of her points to hold off a Rebel charge in second half
- Against #18/16 North Carolina (Dec. 18), was part of Gamecocks' first game with multiple players scoring 20 or more points since Feb. 4, 2010
- Posted first career 20-point game with 22 against Furman (Dec. 11), 16 of which came in the first half
- Scored 10 of her 14 points against College of Charleston (Nov. 23) in the second half, including eight of the team's 10 in the first three minutes of the period to turn a one-point halftime advantage into a nine-point lead
- Handed out a career-high six assists against Alabama A&M (Nov. 14)

Career and Season Highs

| Points | |
|--|--|
| Career: 27 at Tennessee, 2/2/12 | Season: Same |
| Field Goals | |
| Career: 10, 2x, last, at Tennessee, 2/2/12 | Season: Same |
| Field Goal Attempts | |
| Career: 21 at Tennessee, 2/2/12 | Season: Same |
| Field Goal Percentage | |
| Career: .769 (10-13) vs. Furman, 12/11/11 | Season: Same |
| 3-Point Field Goals | |
| Career: 7 at Tennessee, 2/2/12 | Season: Same |
| 3-Point Field Goal Attempts | |
| Career: 12 at Tennessee, 2/2/12 | Season: Same |
| 3-Point Field Goal Percentage | |
| Career: 1.000 (3-3) vs. UNC, 12/18/11 | Season: Same |
| Free Throws | |
| Career: 4, 3x, last, vs. Alabama, 3/12/12 | Season: 4, 2x, last, vs. Alabama, 3/1 |
| Free Throw Attempts | |
| Career: 5 vs. Ole Miss, 3/3/11 | Season: 4 at Vanderbilt 1/22 |
| Free Throw Percentage | |
| Career: 1.00 (4-4), 3x, last vs. Alabama, 3/1/12 | Season: 1.00 (4-4),2x, last, vs. Ala., 3/1 |
| | |
| Rebounds | |
| Career: 9 vs. Ole Miss, 3/3/11 | Season: 8 vs. Furman, 12/11 |
| Offensive Rebounds | |
| Career: 4, 2x, last, vs. Georgia, 3/4/11 | Season: 3 at Drexel, 12/28 |
| Defensive Rebounds | |
| Career: 7 vs. Kentucky, 2/10/11 | Season: 6 vs. Furman, 12/11 |
| Assists | |
| Career: 6 vs. Alabama A&M, 11/14/11 | Season: Same |
| Steals | |
| Career: 3 vs. Clemson, 11/18/10 | Season: 2, 9x, last, vs. Purdue, 3/19 |
| Minutes | |
| Career: 37 vs Georgia, 2/16/12 | Season: Same |
| č | |

2011-12 Game-by-Game

| Date | Opponent | GS | MIN | FG-A | 3FG-A | FT-A | Reb | PF | Α | то | B | S | TP |
|--------|----------------------|-----|------|---------|--------|-------|-----|----|----|----|---|----|------|
| 11/11 | at Illinois | * | 22 | 3-8 | 3-7 | 2-2 | 4 | 0 | 3 | 0 | 0 | 0 | 11 |
| 11/14 | Alabama A&M | * | 27 | 0-5 | 0-3 | 1-2 | 2 | 0 | 6 | 2 | 1 | 2 | 1 |
| 11/17 | at Clemson | * | 24 | 3-11 | 0-1 | 0-1 | 2 | 1 | 2 | 1 | 0 | 1 | 6 |
| 11/20 | #11/12 Penn State | * | 33 | 3-12 | 1-8 | 0-0 | 0 | 3 | 2 | 0 | 0 | 1 | 7 |
| 11/23 | C. of Charleston | * | 24 | 6-14 | 0-4 | 2-3 | 5 | 1 | 2 | 2 | 0 | 1 | 14 |
| 11/27 | Presbyterian | * | 18 | 2-6 | 2-2 | 0-0 | 0 | 1 | 0 | 2 | 0 | 1 | 6 |
| 11/30 | at Xavier | * | 34 | 7-12 | 2-4 | 2-2 | 1 | 2 | 2 | 2 | 0 | 2 | 18 |
| 12/4 | at NC State | * | 28 | 4-11 | 1-5 | 0-0 | 1 | 3 | 0 | 1 | 0 | 2 | 9 |
| 12/11 | Furman | * | 28 | 10-13 | 2-4 | 0-0 | 8 | 0 | 2 | 0 | 0 | 1 | 22 |
| 12/14 | SC State | * | 26 | 1-4 | 1-3 | 2-2 | 2 | 0 | 3 | 1 | 0 | 0 | 5 |
| 12/18 | vs #18/16 N. Carolin | 1a* | 29 | 8-13 | 3-3 | 1-2 | 3 | 0 | 4 | 1 | 0 | 2 | 20 |
| 12/21 | Savannah State | * | 15 | 2-5 | 0-2 | 2-3 | 3 | 2 | 1 | 2 | 0 | 0 | 6 |
| 12/28 | at Drexel | * | 31 | 7-15 | 2-8 | 1-2 | 4 | 2 | 3 | 2 | 0 | 1 | 17 |
| 1/1 | Alabama* | * | 26 | 5-9 | 1-3 | 0-0 | 2 | 2 | 3 | 3 | 0 | 0 | 11 |
| 1/5 | #24/21 Vanderbilt* | * | 29 | 2-9 | 0-1 | 2-2 | 2 | 1 | 3 | 3 | 0 | 1 | 6 |
| 1/8 | at Florida* | * | 26 | 5-14 | 1-6 | 0-2 | 3 | 2 | 0 | 0 | 0 | 2 | 11 |
| 1/12 | at LSU* | * | 18 | 1-5 | 0-4 | 1-1 | 3 | 2 | 2 | 7 | 0 | 2 | 3 |
| 1/15 | #9/8 Kentucky* | * | 15 | 0-5 | 0-2 | 0-0 | 1 | 2 | 1 | 3 | 0 | 1 | 0 |
| 1/19 | at Auburn* | * | 30 | 3-14 | 3-9 | 0-0 | 3 | 0 | 1 | 4 | 1 | 0 | 9 |
| 1/22 | at #25/22 Vanderbilt | * * | 33 | 2-10 | 2-10 | 4-4 | 4 | 0 | 1 | 1 | 1 | 0 | 10 |
| 1/26 | Ole Miss* | * | 25 | 8-15 | 4-7 | 0-0 | 5 | 1 | 2 | 1 | 0 | 0 | 20 |
| 1/29 | Mississippi State* | * | 25 | 6-11 | 3-7 | 0-0 | 2 | 1 | 4 | 2 | 0 | 2 | 15 |
| 2/2 | at #8/8 Tennessee* | * | 34 | 10-21 | 7-12 | 0-2 | 2 | 2 | 1 | 2 | 0 | 2 | 27 |
| 2/9 | at Arkansas* | * | 22 | 3-6 | 2-2 | 1-2 | 2 | 3 | 0 | 4 | 0 | 0 | 9 |
| 2/12 | Florida* | * | 31 | 7-13 | 5-6 | 1-2 | 3 | 1 | 0 | 0 | 1 | 0 | 20 |
| 2/16 | #18/15 Georgia* | * | 37 | 3-10 | 3-10 | 2-3 | 3 | 1 | 2 | 0 | 0 | 0 | 11 |
| 2/19 | at Alabama* | * | 29 | 4-8 | 3-4 | 0-0 | 1 | 2 | 2 | 2 | 0 | 0 | 11 |
| 2/23 | at #13/10 Kentucky | * * | 34 | 3-9 | 0-2 | 0-0 | 4 | 1 | 1 | 4 | 0 | 0 | 6 |
| 2/26 | Arkansas* | * | 27 | 0-5 | 0-4 | 1-2 | 0 | 3 | 0 | 4 | 0 | 0 | 1 |
| 3/1 | vs. Alabama^ | * | 21 | 3-7 | 0-1 | 4-4 | 3 | 0 | 1 | 1 | 0 | 2 | 10 |
| 3/2 | vs. #16/15 Georgia^ | * | 29 | 2-7 | 1-4 | 0-0 | 4 | 4 | 1 | 1 | 0 | 0 | 5 |
| 3/3 | vs. #13/10 Tennessee | ^ * | 34 | 4-12 | 3-9 | 2-2 | 0 | 2 | 1 | 2 | 0 | 0 | 13 |
| 3/17 | vs. Eastern Michigan | * | 14 | 4-7 | 2-5 | 2-2 | 1 | 3 | 1 | 2 | 0 | 2 | 12 |
| 3/21 | at #13/15 Purdue! | * | 31 | 8-13 | 3-7 | 2-2 | 3 | 1 | 1 | 3 | 0 | 2 | 21 |
| Totals | | 34 | 909 | 139-339 | 60-169 | 35-49 | 86 | 49 | 58 | 65 | 4 | 30 | 373 |
| | | | 26.7 | .410 | .355 | .714 | 2.5 | | | | | | 11.0 |
| SEC O | nly | 15 | 441 | 62-164 | 34-89 | 12-20 | 40 | 24 | 23 | 40 | 3 | 10 | 170 |
| | | | 27.6 | .378 | .382 | .600 | 2.5 | | | | | | 10.6 |
| | | | | | | | | | | | | | |

| Year | GP | GS | Min | Avg | FG | FGA | Pct | 3FG | FGA | Pct | FT | FTA | Pct | Off | Def | Tot | Avg | PF | FO | A | то | Blk | Stl | Pts | Avg |
|---------------|----|----|------|------|-----|-----|------|-----|-----|------|----|-----|------|-----|-----|-----|-----|----|----|-----|-----|-----|-----|-----|------|
| 2010-11 | 33 | 2 | 670 | 20.3 | 79 | 236 | .335 | 32 | 111 | .288 | 26 | 38 | .684 | 28 | 66 | 94 | 2.8 | 43 | 0 | 43 | 44 | 2 | 28 | 216 | 6.5 |
| 2011-12 | 34 | 34 | 909 | 26.7 | 139 | 339 | .410 | 60 | 169 | .355 | 35 | 49 | .714 | 31 | 55 | 86 | 2.5 | 49 | 0 | 58 | 65 | 4 | 30 | 373 | 11.0 |
| Career Totals | 67 | 36 | 1579 | 23.6 | 218 | 575 | .379 | 92 | 280 | .329 | 61 | 87 | .701 | 59 | 121 | 180 | 2.7 | 92 | 0 | 101 | 109 | 6 | 58 | 589 | 8.8 |



Miscellaneous Stats

Career GamesTeam RecordTm-High Rebs.11-0

ELEM IBIAM

٠



6-3 • Freshman • Forward • Fayetteville, Ga. • Fayette County

- · Has come off the bench in 24 games this season, including 10 SEC contests and four postseason games
 - Has been the team's top rebounder one time (Miss. State)
- Tied South Carolina freshman record with five blocks in first-round win over Eastern Michigan (March 17), the most blocks by any Gamecock in program's history in the NCAA Tournament
- Was perfect from the floor in SEC Tournament semifinal against #13/10 Tennessee (March 3)
- Played a season-high 16 minutes in first round SEC Tournament game vs. Alabama (March 1)
- Was solid presence in middle of zone that held Alabama (Feb. 19) to just 27.7 percent shooting, the lowest by an SEC opponent this season
- Posted six points and team-high six rebounds against Mississippi State (Jan. 29), all during her 10 minutes of second-half play
- Was solid at Auburn (Jan. 19), adding a basket and two rebounds in just three minutes of action late in the first half
- Pulled down season-high seven rebounds against SC State (Dec. 14) in 15 minutes of action
- Netted season-best seven points against Furman (Dec. 11) on 3-of-6 shooting
- Swatted away three shots at Xavier (Nov. 30)
- Made her Gamecock debut in season opener at Illinois (Nov. 11)

| Career and Season Highs | | 201 | 1-1 |
|--|-----------------|--------|------------------|
| Points | | Date | Орр |
| Career: 7 vs. Furman, 12/11/11 | Season: Same | 11/11 | at Illi |
| | | 11/14 | Alaba |
| Field Goals | | 11/17 | |
| Career: 3 vs. Furman, 12/11/11 | Season: Same | 11/20 | |
| Field Goal Attempts | Season: Same | 11/23 | |
| Career: 6, 2x, last, vs. Alabama, 3/1/12 | Season: Same | 11/27 | at Xa |
| | Season: Same | | at NO |
| Field Goal Percentage | | 12/11 | |
| Career: 1.00 (2-2) vs. Tennessee, 3/3/12 | Season: Same | 12/14 | |
| | | 12/18 | |
| Free Throws | | 12/21 | Savar |
| Career: 3 vs. Alabama, 1/1/12 | Season: Same | 12/28 | at Dr |
| Free Throw Attempts | | | Alaba |
| Career: 5 vs. Furman, 12/11/11 | Season: Same | | #24/2 |
| Free Throw Percentage | | | at Flo |
| Career: 1.00 (2-2), 2x, last, vs. E. Mich., 3/17/1 | 12 Season: Same | | at LS |
| | | | #9/8 |
| Rebounds | | | at Au at #2 |
| Career: 7 vs. SC State, 12/14/11 | Season: Same | | Ole N |
| Offensive Rebounds | Season: Same | | Missi |
| | 6 | | at #8 |
| Career: 3, 3x, last, vs. UNC, 12/18/11 | Season: Same | | at Arl |
| Defensive Rebounds | | | Florid |
| Career: 5 vs. SC State, 12/14/11 | Season: Same | 2/16 | #18/1 |
| | | 2/19 | at Ala |
| Assists | | | at #1 |
| Career: 2 vs. Eastern Michigan, 3/17/12 | Season: Same | | Arkar |
| Steals | | | vs. Al |
| Career: 1, 2x, last, vs. Alabama, 3/1/12 | Season: Same | | vs. #1 |
| Blocks | | | vs. #1 |
| Career: 5 vs. Eastern Michigan, 3/17/12 | Season: Same | | vs. Ea at #1] |
| Carcer. 9 vs. Lastern Wienigan, 9/1//12 | Season. Same | Totals | at #1. |
| Minutes | | | |
| Career: 16 vs. Alabama, 3/1/12 | Season: Same | SEC On | ly |

2011-12 Game-by-Game

| Date | Opponent | GS MIN | FG-A | 3FG-A | FT-A | Reb | PF | A | то | В | S | Т |
|--------|-----------------------|--------|-------|-------|---------|-------|---------|---|----|----|---|---|
| 11/11 | at Illinois | 9 | 2-5 | 0-0 | 1-2 | 4 | 3 | 0 | 1 | 0 | 0 | |
| 11/14 | Alabama A&M | 4 | 0-2 | 0-0 | 0-0 | 1 | 0 | 0 | 2 | 1 | 0 | |
| 11/17 | at Clemson | 8 | 2-5 | 0-0 | 0-0 | 4 | 1 | 0 | 2 | 0 | 0 | |
| 11/20 | #11/12 Penn State | | | DNP (| Coach's | Decis | sion) - | | | | | |
| 11/23 | C. of Charleston | 11 | 1-2 | 0-0 | 2-2 | 4 | 2 | 0 | 1 | 0 | 0 | |
| 11/27 | Presbyterian | 5 | 1-3 | 0-0 | 0-0 | 3 | 2 | 0 | 1 | 1 | 0 | |
| 11/30 | at Xavier | 9 | 1-3 | 0-1 | 1-2 | 6 | 2 | 0 | 0 | 3 | 0 | |
| 12/1 | at NC State | | | DNP (| Coach's | Decis | sion) - | | | | | |
| 12/11 | Furman | 12 | 3-6 | 0-0 | 1-5 | 2 | 4 | 0 | 1 | 2 | 1 | |
| 12/14 | SC State | 15 | 1-2 | 0-0 | 0-1 | 7 | 2 | 1 | 2 | 0 | 0 | |
| 12/18 | vs #18/16 N. Carolina | a 8 | 1-4 | 0-0 | 0-0 | 5 | 1 | 0 | 0 | 0 | 0 | |
| 12/21 | Savannah State | 12 | 2-3 | 0-0 | 2-4 | 5 | 1 | 0 | 1 | 2 | 0 | |
| 12/28 | at Drexel | | | DNP (| Coach's | Decis | sion) - | | | | | |
| 1/1 | Alabama* | 9 | 0-1 | 0-0 | 3-4 | 2 | 1 | 0 | 0 | 0 | 0 | |
| 1/5 | #24/21 Vanderbilt* | 1 | 0-0 | 0-0 | 0-0 | 0 | 0 | 0 | 0 | 0 | 0 | |
| 1/8 | at Florida* | | | DNP (| Coach's | Decis | sion) - | | | | | |
| 1/12 | at LSU* | | | | Coach's | | | | | | | |
| 1/15 | #9/8 Kentucky* | | | | Coach's | | | | | | | |
| 1/19 | at Auburn* | 3 | 1-2 | 0-0 | 0-0 | 2 | 0 | 0 | 0 | 0 | 0 | |
| 1/22 | at #25/22 Vanderbilt* | 2 | 0-0 | 0-0 | 0-0 | 1 | Ő | 0 | Ő | Õ | 0 | |
| 1/26 | Ole Miss* | 8 | 0-1 | 0-0 | 0-0 | 1 | 2 | 0 | 2 | 1 | 0 | |
| 1/29 | Mississippi State* | 14 | 2-3 | 0-0 | 2-2 | 6 | 1 | 0 | 1 | 0 | 0 | |
| 2/2 | at #8/8 Tennessee* | | | | Coach's | Decis | sion) - | | - | | - | |
| 2/9 | at Arkansas* | 7 | 0-1 | 0-0 | 2-3 | 4 | 1 | 1 | 0 | 0 | 0 | |
| | Florida* | , | | | Coach's | - | - | - | 0 | Ŭ | Ŭ | |
| 2/16 | #18/15 Georgia* | 1 | 0-0 | 0-0 | 0-0 | 0 | | 0 | 0 | 0 | 0 | |
| 2/19 | at Alabama* | 10 | 2-3 | 0-0 | 1-1 | 4 | 1 | 0 | Ő | Ő | 0 | |
| 2/23 | at #13/10 Kentucky* | 3 | 0-0 | 0-0 | 0-0 | 1 | 0 | Ő | Ő | Ő | 0 | |
| 2/26 | Arkansas* | 5 | | | Coach's | Decis | sion) - | | 0 | 0 | Ŭ | |
| 3/1 | vs. Alabama^ | 16 | 2-6 | 0-0 | 2-3 | 4 | | 0 | 1 | 1 | 1 | |
| 3/2 | vs. #16/15 Georgia^ | 10 | | | Coach's | Decis | sion) - | | | | • | |
| 3/3 | vs. #13/10 Tennessee/ | × 8 | 2-2 | 0-0 | 1-2 | 2 | , | 0 | 0 | 0 | 0 | |
| 3/17 | vs. Eastern Michigan! | 12 | 2-2 | 0-0 | 2-2 | 4 | | 2 | 1 | 5 | 0 | |
| 3/19 | at #13/15 Purdue! | 4 | 0-0 | 0-0 | 0-0 | 0 | | 0 | - | | 0 | |
| Totals | at # 15, 19 I uldue. | 0 191 | 25-58 | | 20-33 | 72 | 33 | 4 | 16 | 16 | 2 | , |
| 101415 | | 8.0 | .431 | .000 | .606 | 3.0 | 55 | • | 10 | 10 | - | 2 |
| SEC O | nly | 0 58 | 5-11 | 0-0 | 8-10 | 21 | 6 | 1 | 3 | 1 | 0 | |
| | 2 | 5.8 | .455 | | .800 | 2.1 | | | - | | | i |

Career Stats at South Carolina

GP GS Min Year Avg FG FGA Pct 3FG FGA Pct FT FTA Pct Off Def Tot Avg PF FO A TO Blk Stl Pts Avg 2011-12 1 .000 33 24 0 191 8.0 25 58 .431 0 20 33 .606 39 72 3.0 33 0 4 16 16 2 70 2.9



Career Highlights
2012 SEC Community Service Team

| Miscellaneous Stats | | | | | | | | | | |
|-----------------------|--------------|-------------|--|--|--|--|--|--|--|--|
| | Career Games | Team Record | | | | | | | | |
| 10+ Points | 4 | 3-1 | | | | | | | | |
| 5+ Assists | 1 | 1-0 | | | | | | | | |
| Tm-High Points | 2 | 2-0 | | | | | | | | |
| Tm-High Rebs. | 3 | 1-2 | | | | | | | | |
| Tm-High Assts. | 5 | 4-1 | | | | | | | | |

Career and Season Highs

| Points | |
|---|--|
| Career: 17 vs. Buffalo, 11/17/07 | Season: 6 vs. Alabama A&M, 11/14 |
| Field Goals | |
| Career: 6 vs. Buffalo, 11/17/07 | Season: 2 vs. Alabama A&M, 11/14 |
| Field Goal Attempts | |
| Career: 11, 2x, last, at Kentucky, 2/5/09 | Season: 4 vs. Alabama A&M, 11/14 |
| Field Goal Percentage | |
| Career: .833 (5-6) vs. Georgia, 1/27/11 | Season: .500 (2-4) vs. Ala. A&M, 11/14 |
| 3-Point Field Goals | |
| Career: 5 vs. Georgia, 1/27/11 | Season: 2 vs. Alabama A&M, 11/14 |
| 3-Point Field Goal Attempts | |
| Career: 7 vs. Saint Francis, 11/9/07 | Season: 4 vs. Alabama A&M, 11/14 |
| 3-Point Field Goal Percentage | |
| Career: 1.00 (5-5) vs. Georgia, 1/27/11 | Season: .500 (2-4) vs. Ala. A&M, 11/14 |
| Free Throws | |
| Career: 4, 2x, last, vs. LSU, 1/29/09 | Season: 2 at Illinois, 11/11 |
| Free Throw Attempts | |
| Career: 6 at Ole Miss, 1/22/09 | Season: 2 at Illinois, 11/11 |
| Free Throw Percentage | |
| Career: 1.00 (4-4) vs. LSU, 1/29/09 | Season: 1.00 (2-2) at Illinois, 11/11 |
| Rebounds | |
| Career: 7, 2x, last, at LSU, 2/24/11 | Season: 5, 2x, last vs. Alabama, 1/1 |
| Offensive Rebounds | |
| Career: 3, 3x, last, vs. Ole Miss, 3/3/11 | Season: 2, 4x, last, vs. Alabama, 1/1 |
| Defensive Rebounds | |
| Career: 7, 2x, last, at LSU, 2/24/11 | Season: 3, 2x, last, vs. Alabama, 1/1 |
| Assists | |
| Career: 6 vs. Saint Francis, 11/9/07 | Season: 1, 2x, last vs. East. Mich., 3/17 |
| Steals | |
| Career: 4, 2x, last, at Florida, 2/22/09 | Season: 2, 3x, last, vs. East. Mich., 3/17 |
| Minutes | |
| Career: 35 at Florida, 2/22/09 | Season: 24 at Kentucky, 2/23 |
| | |

COURTNEY NEWTON 5-9 • Senior • Forward • Flowery Branch, Ga. • Flowery Branch

- Has started 29 of the 31 games in which she has played
- Has been the team's top rebounder once (Clemson)
- Hit a 3-pointer early in NCAA first-round win over Eastern Michigan (March 17) to stymie a quick start to the Eagle offense
- Added five points on Senior Day against Arkansas (Feb. 26) with a 3-pointer and a put-back of her own miss
- Played a season-high 24 minutes at #13/10 Kentucky (Feb. 23)
- Hit a 3 to start the second half at Alabama (Feb. 19), her first in SEC play this season
- Suffered a concussion late in the first half against Ole Miss (Jan. 26) and missed the next two games
- Hit a pair of 3-pointers for season-high six points against Alabama A&M (Nov. 14)

| 20 ⁻ | 11-12 Game-b |)v-(| Gam | е | | | | | | | | | |
|-----------------|----------------------|------|------|------|-------|---------|--------|-------|---|----|---|----|-----|
| Date | Opponent | | MIN | | 3FG-A | FT-A | Reb | PF | A | то | В | S | ТР |
| 11/11 | at Illinois | * | 7 | 0-0 | 0-0 | 2-2 | 1 | 3 | 0 | 1 | 1 | 0 | 2 |
| 11/14 | Alabama A&M | * | 16 | 2-4 | 2-4 | 0-0 | 1 | 2 | 0 | 0 | 0 | 2 | 6 |
| 11/17 | at Clemson | * | 15 | 0-1 | 0-0 | 0-0 | 5 | 1 | 0 | 1 | 0 | 1 | 0 |
| 11/20 | #11/12 Penn State | * | 10 | 0-1 | 0-1 | 0-0 | 0 | 1 | 0 | 1 | 0 | 0 | 0 |
| 11/23 | C. of Charleston | * | 13 | 0-1 | 0-1 | 0-0 | 3 | 2 | 0 | 1 | 0 | 1 | 0 |
| 11/27 | Presbyterian | * | 14 | 0-3 | 0-2 | 0-0 | 3 | 0 | 0 | 0 | 0 | 0 | 0 |
| 11/30 | at Xavier | * | 9 | 0-2 | 0-2 | 0-0 | 1 | 2 | 0 | 2 | 1 | 0 | 0 |
| 12/4 | at NC State | * | 5 | 0-1 | 0-1 | 0-0 | 2 | 0 | 0 | 0 | 0 | 0 | 0 |
| 12/11 | Furman | * | 15 | 0-3 | 0-2 | 0-0 | 1 | 1 | 0 | 0 | 0 | 0 | 0 |
| 12/14 | SC State | * | 15 | 1-3 | 1-3 | 0-1 | 1 | 1 | 0 | 0 | 0 | 2 | 3 |
| 12/18 | vs #18/16 N. Carolin | 1a* | 12 | 0-1 | 0-1 | 0-0 | 2 | 1 | 0 | 1 | 0 | 0 | 0 |
| 12/21 | Savannah State | * | 15 | 0-2 | 0-1 | 0-0 | 3 | 1 | 0 | 0 | 0 | 0 | 0 |
| 12/28 | at Drexel | * | 18 | 0-0 | 0-0 | 0-0 | 1 | 1 | 0 | 2 | 0 | 0 | 0 |
| 1/1 | Alabama* | * | 15 | 0-2 | 0-2 | 0-0 | 5 | 0 | 0 | 1 | 0 | 0 | 0 |
| 1/5 | #24/21 Vanderbilt* | * | 10 | 0-1 | 0-1 | 0-0 | 1 | 2 | 0 | 0 | 0 | 0 | 0 |
| 1/8 | at Florida* | * | 7 | 0-1 | 0-1 | 0-0 | 0 | 2 | 0 | 0 | 0 | 0 | 0 |
| 1/12 | at LSU* | * | 8 | 0-0 | 0-0 | 0-0 | 0 | 1 | 0 | 0 | 0 | 0 | 0 |
| 1/15 | #9/8 Kentucky* | | | | DNP (| Coach's | s Deci | sion) | | | | | |
| 1/19 | at Auburn* | * | 15 | 0-1 | 0-1 | 0-0 | 1 | 1 | 0 | 0 | 0 | 1 | 0 |
| 1/22 | at #25/22 Vanderbilt | * * | 6 | 0-0 | 0-0 | 0-0 | 1 | 2 | 0 | 0 | 0 | 0 | 2 |
| 1/26 | Ole Miss* | * | 7 | 0-1 | 0-1 | 0-0 | 2 | 1 | 0 | 1 | 0 | 2 | 0 |
| 1/29 | Mississippi State* | | | | DNP (| Injured |) | | | | | | |
| 2/2 | at #8/8 Tennessee* | | | | DNP (| Injured |) | | | | | | |
| 2/9 | at Arkansas* | * | 4 | 0-0 | 0-0 | 0-0 | 1 | 0 | 0 | 0 | 0 | 0 | 0 |
| 2/12 | Florida* | | 4 | 0-0 | 0-0 | 0-0 | 1 | 1 | 0 | 1 | 0 | 0 | 0 |
| 2/16 | #18/15 Georgia* | | 3 | 0-0 | 0-0 | 0-0 | 1 | 0 | 0 | 1 | 0 | 0 | 0 |
| 2/19 | at Alabama* | * | 16 | 1-2 | 1-2 | 0-0 | 2 | 2 | 0 | 1 | 0 | 1 | 3 |
| 2/23 | at #13/10 Kentucky* | * | 24 | 0-2 | 0-2 | 0-0 | 2 | 3 | 1 | 0 | 0 | 0 | 0 |
| 2/26 | Arkansas* | * | 17 | 2-4 | 1-3 | 0-0 | 2 | 1 | 0 | 0 | 0 | 0 | 5 |
| 3/1 | vs. Alabama^ | * | 16 | 0-0 | 0-0 | 0-0 | 2 | 2 | 0 | 0 | 0 | 0 | 0 |
| 3/2 | vs. #16/15 Georgia^ | * | 10 | 0-0 | 0-0 | 0-0 | 1 | 1 | 0 | 0 | 0 | 0 | 0 |
| 3/3 | vs. #13/10 Tennessee | ۸ × | 8 | 0-0 | 0-0 | 0-0 | 2 | 0 | 0 | 0 | 0 | 0 | 0 |
| 3/17 | vs. Eastern Michigan | ! * | 15 | 1-3 | 1-3 | 0-0 | 1 | 1 | 1 | 0 | 1 | 2 | 3 |
| 3/19 | at #13/15 Purdue! | * | 8 | 0-1 | 0-1 | 0-0 | 0 | 0 | 0 | 0 | 0 | 1 | 0 |
| Totals | | 29 | 357 | 7-40 | 6-35 | 2-3 | 49 | 36 | 2 | 13 | 3 | 13 | 22 |
| | | | 11.5 | .175 | .171 | .667 | 1.6 | | | | | | 0.7 |
| SEC O | nly | 10 | 136 | 3-14 | 2-13 | 0-0 | 19 | 16 | 1 | 4 | 0 | 4 | 8 |
| | - | | 10.5 | .214 | .154 | _ | 1.5 | | | | | | 0.6 |
| | | | | | | | | | | | | | |

| Year | GP | GS | Min | Avg | FG | FGA | Pct | 3FG | FGA | Pct | FT | FTA | Pct | Off | Def | Tot | Avg | PF | FO | Α | то | Blk | Stl | Pts | Avg |
|---------------|----|----|------|------|----|-----|------|-----|-----|------|----|-----|-------|-----|-----|-----|-----|-----|----|----|----|-----|-----|-----|-----|
| 2007-08 | 5 | 4 | 97 | 19.4 | 8 | 20 | .400 | 4 | 12 | .333 | 4 | 4 | 1.000 | 0 | 4 | 4 | 0.8 | 8 | 0 | 15 | 11 | 0 | 4 | 24 | 4.8 |
| 2008-09 | 22 | 8 | 365 | 16.6 | 19 | 71 | .268 | 11 | 48 | .229 | 15 | 20 | .750 | 16 | 44 | 60 | 2.7 | 34 | 0 | 12 | 19 | 3 | 20 | 64 | 2.9 |
| 2009-10 | 3 | 0 | 30 | 10.0 | 1 | 4 | .250 | 1 | 2 | .500 | 0 | 1 | .000 | 1 | 2 | 3 | 1.0 | 3 | 0 | 0 | 2 | 0 | 1 | 3 | 1.0 |
| 2010-11 | 29 | 16 | 474 | 16.3 | 22 | 72 | .306 | 15 | 55 | .273 | 12 | 24 | .500 | 23 | 51 | 74 | 2.6 | 33 | 1 | 14 | 14 | 5 | 8 | 71 | 2.4 |
| 2011-12 | 31 | 29 | 357 | 11.5 | 7 | 40 | .175 | 6 | 35 | .171 | 2 | 3 | .667 | 20 | 29 | 49 | 1.6 | 36 | 0 | 2 | 13 | 3 | 13 | 22 | 0.7 |
| Career Totals | 90 | 57 | 1323 | 14.7 | 57 | 207 | 275 | 37 | 152 | 243 | 33 | 52 | 635 | 60 | 130 | 190 | 2.1 | 114 | 1 | 43 | 59 | 11 | 46 | 184 | 2.0 |



2011 Farm Bureau Louisiana Miss Basketball Two-time Louisiana Class 3A MVP (2010, 2011)

| Miscel | laneous | Stats |
|--------|----------|-------|
| | 14110040 | |

| | Career Games | Team Record |
|-----------------------|--------------|-------------|
| 10+ Points | 5 | 4-1 |
| Tm-High Points | 2 | 2-0 |
| Tm-High Assists | 1 | 1-0 |

TINA ROY



5-11 • Freshman • Guard • Kaplan, La. • Kaplan

- Has played in 33 games this season
- Is second on team in 3-pointers made
- Has been the team's top scorer twice (Presby., SC State) and handed out the most assists once (vs. Alabama)
- Has scored in double figures five times
- Capped sharp-shooting first half of NCAA first-round win over Eastern Michigan (March 17) with a 3-point just before halftime
- Was third on team with 8.7 points per game in SEC Tournament
- Hit one of her two 3s to give team an early lead in SEC Tournament semifinal against #13/10 Tennessee (March 3)
- Gave team four-point halftime lead with late 3 in SEC Tournament second round vs. #16/15 Georgia (March 2)
 Hit back-to-back 3-pointers to cap a 22-4 run in the final 10 minutes of the first half in the SEC Tournament
- first-round win over Alabama (March 1), while tying her career highs in assists and minutes playedHit 3-of-5 from 3-point range against Florida (Feb. 12), including two in the final three minutes of the first half
- Hit 3-of-5 from 3-point range against Florida (Feb. 12), including two in the final three minutes of the first half to help build a 10-point halftime lead
- Pulled down a career-high five rebounds at LSU (Jan. 12), including three on the offensive end
- Scored 10 points in her SEC debut against Alabama (Jan. 1)
- Shot 5-of-9 from 3-point range en route to 15 points against Presbyterian (Nov. 27), playing a season-high 22 minutes

| Career and | Season | Highs |
|------------|--------|-------|
| | | |

| Points | | | | GS 1 | MIN | |
|--|--------------|--------------|-------------------------------------|------|-------------|---|
| Career: 15 vs. Presbyterian, 11/27/11 | Season: Same | | at Illinois | | 10 | |
| Field Goals | | | Alabama A&M | | 5 | |
| Career: 5, 2x, last, vs. SC State, 12/14/11 | Season: Same | | at Clemson | | 17 | |
| Field Goal Attempts | | | #11/12 Penn State | | 7 | |
| Career: 12 vs. Georgia, 3/2/12 | Season: Same | | C. of Charleston Presbyterian | | 16 22 | |
| Field Goal Percentage | Scason. Same | | at Xavier | | 14 | |
| Career: .667 (2-3) at Florida, 1/8/12 | Season: Same | 11/50 | | | 6 | |
| | Season: Same | | Furman | | 13 | |
| 3-Point Field Goals | | | SC State | | 14 | |
| Career: 5 vs. Presbyterian, 11/17/11 | Season: Same | | vs #18/16 N. Carolina | L | 13 | |
| 3-Point Field Goal Attempts | | 12/21 | Savannah State | | 20 | |
| Career: 9 vs. Presbyterian, 11/17/11 | Season: Same | 12/28 | at Drexel | | 11 | |
| 3-Point Field Goal Percentage | | 1/1 | Alabama* | | 17 | |
| Career: .600 (3-5) vs. Florida, 2/12/12 | Season: Same | 1/5 | #24/21 Vanderbilt* | | 4 | |
| Free Throws | | 1/8 | at Florida* | | 6 | |
| Career: 3 vs. Coll. of Charleston, 11/23/11 | Season: Same | 1/12 | at LSU* | | 18 | |
| Free Throw Attempts | Season. Same | 1/15 | #9/8 Kentucky* | | 2 | |
| Career: 4, 2x, last, vs. CofC, 11/23/11 | Season: Same | 1/19 | at Auburn* at #25/22 Vanderbilt* | | 8 | |
| | Season: Same | 1/22 | at #25/22 Vanderbilt* Ole Miss* | | 6 | |
| Free Throw Percentage | | 1/20 | Mississippi State* | | 15 | |
| Career: 1.00 (2-2) vs. Alabama, 1/1/12 | Season: Same | 2/2 | at #8/8 Tennessee* | | 5 | |
| | | 2/2 2/9 | at Arkansas* | | 16 | |
| Rebounds | | 2/12 | Florida* | | 13 | |
| Career: 5 at LSU, 1/12/12 | Season: Same | 2/16 | #18/15 Georgia* | | 7 | |
| Offensive Rebounds | | 2/19 | at Alabama* | | 4 | |
| Career: 3 at LSU, 1/12/12 | Season: Same | 2/23 | at #13/10 Kentukcy* | | 0+ | |
| Defensive Rebounds | | 2/26 | Arkansas* | | 6 | |
| Career: 4 vs. Presbyterian, 11/27/11 | Season: Same | 3/1 | vs. Alabama^ | | 22 | |
| Assists | Season. Same | 3/2 | vs. #16/15 Georgia^ | | 22 | |
| Career: 2, 3x, last, vs. East. Mich., 3/7/12 | Season: Same | 3/3 | vs. #13/10 Tennessee^ | | 12 | |
| | Season: Same | 3/17 | vs. Eastern Michigan! | | 20 | |
| Steals | 2 2 | 3/19 | at #13/15 Purdue! | 0 | 8 | _ |
| Career: 2 vs. Presbyterian, 11/27/11 | Season: Same | Totals | | 0 | 379 | |
| Minutes | | <u>SEC C</u> | | 0 | 11.5 121 | _ |
| Career: 22, 3x, last, vs. Georgia, 3/2/12 | Season: Same | SEC 0 | niy | 0 | 121 8.5 | |
| - | | | | | 0.) | |

2011-12 Game-hy-Game

| Date | Opponent | GS MIN | FG-A | 3FG-A | FT-A | Reb | PF | Α | то | В | S | ΤĪ |
|--------|-----------------------|--------|-------|--------|---------|------|-------|----|----|---|---|----|
| 11/11 | at Illinois | 10 | 2-4 | 1-2 | 0-0 | 0 | 0 | 0 | 1 | 0 | 0 | 4 |
| 1/14 | Alabama A&M | 5 | 0-1 | 0-1 | 0-0 | 1 | 0 | 0 | 0 | 0 | 0 | (|
| 11/17 | at Clemson | 17 | 3-6 | 1-3 | 2-4 | 2 | 2 | 0 | 1 | 0 | 0 | 9 |
| 11/20 | #11/12 Penn State | 7 | 2-7 | 1-6 | 0-0 | 0 | 0 | 0 | 0 | 0 | 0 | 1 |
| 11/23 | C. of Charleston | 16 | 2-8 | 2-6 | 3-4 | 3 | 0 | 0 | 1 | 0 | 1 | 9 |
| 11/27 | Presbyterian | 22 | 5-10 | 5-9 | 0-2 | 4 | 0 | 0 | 1 | 0 | 2 | 1 |
| 11/30 | at Xavier | 14 | 1-4 | 0-3 | 0-0 | 2 | 0 | 0 | 0 | 0 | 0 | 2 |
| 12/4 | at NC State | 6 | 0-4 | 0-3 | 0-0 | 1 | 0 | 0 | 0 | 0 | 0 | (|
| 12/11 | Furman | 13 | 1-5 | 0-4 | 0-0 | 1 | 2 | 0 | 0 | 0 | 1 | 1 |
| 12/14 | SC State | 14 | 5-8 | 2-5 | 0-0 | 4 | 0 | 0 | 1 | 1 | 0 | 12 |
| 12/18 | vs #18/16 N. Carolin | a 13 | 1-8 | 1-4 | 0-0 | 2 | 0 | 1 | 1 | 0 | 0 | 3 |
| 12/21 | Savannah State | 20 | 1-5 | 0-3 | 0-0 | 2 | 0 | 0 | 1 | 0 | 0 | 1 |
| 12/28 | at Drexel | 11 | 0-6 | 0-4 | 0-0 | 1 | 0 | 0 | 0 | 0 | 0 | (|
| 1/1 | Alabama* | 17 | 3-7 | 2-5 | 2-2 | 2 | 0 | 2 | 0 | 0 | 0 | 10 |
| 1/5 | #24/21 Vanderbilt* | 4 | 0-2 | 0-0 | 0-0 | 3 | 1 | 0 | 1 | 0 | 0 | (|
| 1/8 | at Florida* | 6 | 2-3 | 1-1 | 0-0 | 0 | 1 | 1 | 0 | 0 | 1 | 4 |
| 1/12 | at LSU* | 18 | 0-8 | 0-7 | 0-1 | 5 | 2 | 0 | 0 | 0 | 1 | (|
| 1/15 | #9/8 Kentucky* | 2 | 1-4 | 1-4 | 2-3 | 1 | 0 | 0 | 0 | 0 | 0 | 1 |
| 1/19 | at Auburn* | 8 | 2-5 | 1-4 | 0-0 | 0 | 0 | 0 | 1 | 0 | 0 | ł |
| 1/22 | at #25/22 Vanderbilt* | | | DNP (| Coach's | Deci | sion) | | | | | |
| 1/26 | Ole Miss* | 6 | 1-4 | 0-2 | 0-0 | 2 | 1 | 0 | 0 | 0 | 0 | |
| 1/29 | Mississippi State* | 15 | 2-8 | 1-6 | 0-0 | 0 | 2 | 0 | 1 | 0 | 0 | 4 |
| 2/2 | at #8/8 Tennessee* | 5 | 0-2 | 0-1 | 0-0 | 1 | 0 | 0 | 0 | 0 | 0 | (|
| 2/9 | at Arkansas* | 16 | 1-6 | 1-5 | 0-3 | 2 | 3 | 1 | 1 | 0 | 1 | 2 |
| 2/12 | Florida* | 13 | 4-9 | 3-5 | 0-1 | 0 | 0 | 1 | 0 | 0 | 0 | 1 |
| 2/16 | #18/15 Georgia* | 7 | 1-5 | 1-4 | 0-0 | 0 | 1 | 0 | 0 | 0 | 0 | 3 |
| 2/19 | at Alabama* | 4 | 0-1 | 0-1 | 0-0 | 0 | 1 | 0 | 1 | 0 | 0 | (|
| 2/23 | at #13/10 Kentukcy* | 0+ | 0-0 | 0-0 | 0-0 | 0 | 0 | 0 | 0 | 0 | 0 | (|
| 2/26 | Arkansas* | 6 | 0-0 | 0-0 | 0-0 | 0 | 0 | 0 | 0 | 0 | 1 | (|
| 3/1 | vs. Alabama^ | 22 | 2-7 | 2-5 | 1-2 | 3 | 1 | 2 | 0 | 0 | 0 | 5 |
| 3/2 | vs. #16/15 Georgia^ | 22 | 4-12 | 1-8 | 0-0 | 4 | 1 | 0 | 0 | 0 | 1 | 9 |
| 3/3 | vs. #13/10 Tennessee/ | 12 | 4-8 | 2-4 | 0-0 | 1 | 0 | 0 | 1 | 0 | 0 | 10 |
| 3/17 | vs. Eastern Michigan! | 20 | 2-9 | 2-7 | 0-0 | 1 | 2 | 2 | 1 | 0 | 0 | |
| 3/19 | at #13/15 Purdue! | 8 | 1-4 | 1-4 | 0-0 | 0 | 1 | 0 | 1 | 0 | 0 | 1 |
| Fotals | | 0 379 | | 32-126 | | - | 20 | 10 | 15 | 1 | 9 | 14 |
| | | 11.5 | .294 | .254 | .455 | 1.5 | | | | | | 4. |
| SEC O | nly | 0 121 | 17-64 | 11-45 | 4-10 | 17 | 11 | 5 | 5 | 0 | 4 | 4 |
| | | 8.5 | .266 | .244 | .400 | 1.1 | | | | | | 3. |

| Year | GP | GS | Min | Avg | FG | FGA | Pct | 3FG | FGA | Pct | FT | FTA | Pct | Off | Def | Tot | Avg | PF | FO | A | то | Blk | Stl | Pts | Avg |
|---------|----|----|-----|------|----|-----|------|-----|-----|------|----|-----|------|-----|-----|-----|-----|----|----|----|----|-----|-----|-----|-----|
| 2011-12 | 33 | 0 | 379 | 11.5 | 53 | 180 | .294 | 32 | 126 | .254 | 10 | 22 | .455 | 20 | 29 | 49 | 1.5 | 20 | 0 | 10 | 15 | 1 | 9 | 148 | 4.5 |







5-8 • Junior • Guard • Holly Hill, S.C. • Lake Marion

- · Has come off the bench in 16 games this season, including five SEC contests and three postseason outings
- Hit both her shot attempts in NCAA first-round win over Eastern Michigan (March 17)
- Doubled her previous career high with six points in the SEC Tournament first-round win over Alabama (March • 1), playing just six minutes
- Matched her career high with a pair of rebounds at Arkansas (Feb. 9) in just four minutes on the floor •
- Tied her career high with two rebounds against #18/16 North Carolina (Dec. 18) and Furman (Dec. 11)
- Tied her career high with three points against Presbyterian (Nov. 27), hitting her lone 3-point attempt of the game Made her season debut at Illinois (Nov. 11) •

| Career and Season Highs | |
|--|---------------------------------------|
| Points | |
| Career: 6 vs. Alabama, 3/1/12 | Season: Same |
| | |
| Field Goals | |
| Career: 2, 2x last vs. East. Mich., 3/17/12 | Season: Same |
| Field Goal Attempts | 0 |
| Career: 3 at Arkansas, 2/9/12 | Season: Same |
| Field Goal Percentage | |
| Career: 1.00 (2-2) 2x, last, vs. E. Mich., 3/17/12 | Season: Same |
| 3-Point Field Goals | |
| Career: 1, 3x, last, vs. Alabama, 3/1/12 | Season: 1, 2x, last, vs. Alabama, 3/1 |
| 3-Point Field Goal Attempts | |
| Career: 2, 2x, last, vs. Sav. St., 12/21/11 | Season: 2 vs. Savannah St., 12/21 |
| 3-Point Field Goal Percentage | |
| Career: — | Season: — |
| Free Throws | |
| Career: 2 vs. Appalachian St., 3/16/11 | Season: — |
| Free Throw Attempts | |
| Career: 2, 3x, last, vs. Alabama, 3/1/12 | Season: 2, 2x, last, vs. Alabama, 3/1 |
| Free Throw Percentage | |
| Career: 1.00 (2-2) vs. App. St., 3/16/11 | Season: — |
| · · · · · · · · · · · · · · · · · · · | |
| Rebounds | |
| Career: 2, 4x, last, at Arkansas, 2/9/12 | Season: 2, 3x, last, at Arkansas, 2/9 |
| Offensive Rebounds | |
| Career: 1 vs. UNC, 12/18/11 | Season: Same |
| Defensive Rebounds | |
| Career: 2, 3x, last, at Arkansas, 2/9/12 | Season: 2, 2x, last, at Arkansas, 2/9 |
| | , |
| Blocks | |
| Career: 2 vs. Furman, 12/11/11 | Season: Same |
| Minutes | |
| Career: 8, 2x, last vs. Georgia, 3/4/11 | Season: 7 vs. Furman, 12/11 |
| | · · · · · · · · · · · · · · · · · · · |
| | |

011-12 Game-by-Game

| Date | | GS MIN | | 3FG-A | | | | | то | B | S | TP |
|--------|-----------------------|--------|------|---------|----------|------|-------|---|-----|---|---|-----|
| 11/11 | at Illinois | 3 | 0-0 | 0-0 | 0-0 | 1 | 2 | 0 | 0 | 0 | 0 | 0 |
| 11/14 | Alabama A&M | | | - DNP | (Coach's | Deci | sion) | | | | | |
| 11/17 | at Clemson | 3 | 0-0 | 0-0 | 0-0 | 0 | 0 | 0 | 0 | 0 | 0 | 0 |
| 11/20 | #11/12 Penn State | | | - DNP | (Coach's | Deci | sion) | | | | | |
| 11/23 | C. of Charleston | 3 | 0-1 | 0-1 | 0-2 | 0 | 1 | 0 | 0 | 0 | 0 | 0 |
| 11/27 | Presbyterian | 5 | 1-1 | 1-1 | 0-0 | 0 | 1 | 1 | 0 | 0 | 0 | 3 |
| 11/30 | at Xavier | | | - DNP | (Coach's | Deci | sion) | | | | | |
| 12/4 | at NC State | | | - DNP | (Coach's | Deci | sion) | | | | | |
| 12/11 | Furman | 7 | 1-1 | 0-0 | 0-0 | 2 | 1 | 0 | 0 | 2 | 0 | 2 |
| 12/14 | SC State | 3 | 0-1 | 0-0 | 0-0 | 0 | 1 | 0 | 0 | 0 | 0 | 0 |
| 12/18 | vs #18/16 N. Carolina | a 2 | 0-1 | 0-0 | 0-0 | 2 | 0 | 0 | 0 | 0 | 0 | 0 |
| 12/21 | Savannah State | 6 | 0-2 | 0-2 | 0-0 | 0 | 0 | 1 | 2 | 0 | 1 | 0 |
| 12/28 | at Drexel | | | - DNP | (Coach's | Deci | sion) | | | | | |
| 1/1 | Alabama* | 2 | 0-0 | 0-0 | 0-0 | 0 | 1 | 1 | 0 | 0 | 0 | 0 |
| 1/5 | #24/21 Vanderbilt* | 1 | 0-0 | 0-0 | 0-0 | 0 | 0 | 0 | 0 | 0 | 0 | 0 |
| 1/8 | at Florida* | | | - DNP | (Coach's | Deci | sion) | | | | | |
| 1/12 | at LSU* | | | - DNP | (Coach's | Deci | sion) | | | | | |
| 1/15 | #9/8 Kentucky* | | | - DNP | | | | | | | | |
| 1/19 | at Auburn* | | | - DNP | | | | | | | | |
| 1/22 | at #25/22 Vanderbilt* | | | - DNP | | | | | | | | |
| 1/26 | Ole Miss* | 2 | 0-0 | 0-0 | 0-0 | 0 | 0 | 1 | 0 | 0 | 0 | 0 |
| 1/29 | Mississippi State* | 5 | 0-2 | 0-2 | 2-4 | 0 | 1 | 1 | 1 | 0 | 0 | 2 |
| 2/2 | at #8/8 Tennessee* | - | | - DNP | (Coach's | Deci | sion) | | | | | |
| 2/9 | at Arkansas* | 4 | 1-3 | 0-1 | 0-1 | 2 | 0 | 0 | 0 | 0 | 0 | 2 |
| 2/12 | Florida* | | | - DNP | (Coach's | Deci | sion) | | | | | |
| 2/16 | #18/15 Georgia* | | | - DNP | | | , | | | | | |
| 2/19 | at Alabama* | | | - DNP | | | | | | | | |
| 2/23 | at #13/10 Kentucky* | | | - DNP | | | | | | | | |
| 2/26 | Arkansas* | | | - DNP | | | | | | | | |
| 3/1 | vs. Alabama^ | 6 | 2-2 | 1-1 | 1-2 | 0 | 1 | 0 | 0 | 1 | 0 | 6 |
| 3/2 | vs. #16/15 Georgia^ | Ū | | - DNP | | | - | | | - | Ŭ | Ŭ |
| 3/3 | vs. #13/10 Tennessee/ | 3 | 1-1 | 0-0 | 0-0 | 0 | 0 | 0 | 0 | 0 | 0 | 2 |
| 3/17 | vs. Eastern Michigan! | 6 | 2-2 | 0-0 | 0-0 | Ő | 2 | 1 | 1 | Ő | 0 | 4 |
| 3/19 | at #13/15 Purdue! | 0 | | - DNP (| | | - | | . 1 | Ŭ | 0 | |
| Totals | are so, so rurdude | 0 61 | 8-17 | 2-8 | 3-9 | 7 | 11 | 6 | 4 | 3 | 1 | 21 |
| | | 3.8 | .471 | .250 | .333 | 0.4 | | | | - | | 1.3 |
| SEC O | nly | 0 14 | 1-5 | 0-3 | 2-5 | 2 | 2 | 3 | 1 | 0 | 0 | 4 |
| | | 2.8 | .200 | .000 | .400 | 0.4 | | | | | | 0.8 |
| | | | | _ | _ | _ | | | _ | | | _ |
| | | | | | | | | | | | | |

| Year | GP | GS | Min | Ave | FG | FGA | Pct | 3FG | FGA | Pct | FT | FTA | Pct | Off | Def | Tot | Ave | PF | FO | А | то | Blk | Stl | Pts | Ave |
|----------------------|----|----|-----|-----|----|-----|------|-----|-----|------|----|-----|------|-----|-----|-----|-----|----|----|---|----|-----|-----|-----|-----|
| 2010-11 | | | | | | | | 1 | | | | | | | | | | | | | | | | | 0.5 |
| 2011-12 | 16 | 0 | 61 | 3.8 | 8 | 17 | .471 | 2 | 8 | .250 | 3 | 9 | .333 | 1 | 6 | 7 | 0.4 | 11 | 0 | 6 | 4 | 3 | 1 | 21 | 1.3 |
| Career Totals | 30 | 0 | 109 | 3.6 | 8 | 26 | .308 | 3 | 15 | .200 | 5 | 14 | .357 | 2 | 11 | 13 | 0.4 | 15 | 0 | 6 | 5 | 3 | 1 | 24 | 0.8 |



Miscellaneous Stats

| | Career Games | Team Record |
|-----------------------|--------------|-------------|
| Double-Double | 7 | 4-3 |
| 20+ Points | 1 | 1-0 |
| 10+ Points | 21 | 14-7 |
| 10+ Rebounds | 14 | 6-8 |
| Tm-High Points | 4 | 4-0 |
| Tm-High Rebs. | 33 | 17-16 |
| | | |

CHARENEE STEPHENS #12

- Has started every game this season
- Became just the 25th player in school history to reach the 500-rebound plateau, reaching the mark at Florida (Jan. 8), with 42.1 percent (251) of her total rebounds (596) coming on the offensive end
- Ranks 19th in school history in career rebounds
- Was 17th in the SEC with 5.6 rebounds per conference game and is third on the team in rebounding overall
 Has led the team on the boards 11 times (at Clemson at NC State Savanah State at Drevel Vanderbilt
 - Has led the team on the boards 11 times (at Clemson, at NC State, Savannah State, at Drexel, Vanderbilt, Kentucky, at Arkansas, Florida, Georgia, Arkansas, vs. Alabama) and been the top scorer once (at Clemson)
- Has four double-digit scoring games and two double-digit rebounds games
- Scored seven of 11 points against Eastern Michigan (March 17) in first half as team built 16-point halftime lead
- Tied her career high with three blocks in the first four minutes of SEC Tournament first-round win over Alabama (March 1)
 Grabbed eight of her 11 rebounds against Arkansas (Feb. 26) in the second half, including four in the final 5:25, and swatted away a sure layup in the final 35 seconds to help preserve the victory
- Ripped down a season-high 11 rebounds against #18/15 Georgia (Feb. 16) while adding a career-high three assists
- Tied for team-high honors with seven boards against Florida (Feb. 12) and swiped a season-high three steals, including one in the final three minutes to help seal the victory
- Battled for the offensive rebound that set up Ieasia Walker's go-ahead basket with 2:15 to play at #8/8 Tennessee (Feb. 2)
- Three of her nine points at #25/22 Vanderbilt (Jan. 22) came during final 3:00 of first half when Gamecocks turned 16-21 deficit into 27-21 halftime lead
- Snagged a clutch offensive rebound and put it back for a bucket late in the win at Florida

2011-12 Game-by-Game

- Was outstanding against #24/21 Vanderbilt (Jan. 5) with a game-high eight rebounds to go with 11 points while battling the Commodores' taller front line
- Scored six of the team's first 10 points in the first half at Clemson (Nov. 17) and scored eight straight points to hold off a second-half rally by the Tigers

Career and Season Highs

| Points | |
|--|---|
| Career: 20 vs. San Diego St., 11/28/09 | Season: 19 at Clemson, 11/17 |
| - | |
| Field Goals | |
| Career: 9 vs. San Diego St., 11/28/09 | Season: 8 at Clemson, 11/17 |
| Field Goal Attempts | |
| Career: 13 vs. San Diego St., 11/28/09 | Season: 12 at Clemson, 11/17 |
| Field Goal Percentage | , |
| Career: 1.00 (6-6) vs. Butler, 12/21/10 | Season: .750 (3-4), 3x, last, vs. Alabama, 2/19 |
| Sarcer: 1.00 (0 0) 13. Dutiel, 12/21/10 | ocubori. 17 90 (9 17, 5x, iast, 10.1 intouring 2/19 |
| Free Throws | |
| Career: 5 vs. Penn State, 11/22/09 | Season: 4 vs. Savannah St., 12/21 |
| Free Throw Attempts | Season: 4 vs. Savannan St., 12/21 |
| | <u> </u> |
| Career: 9, 2x, last, vs. Kentucky, 1/14/10 | Season: 4, 3x, last, vs. Sav. St., 12/21 |
| Free Throw Percentage | |
| Career: 1.00 (4-4), 2x, last, vs. Sav. St., 12/21/11 | Season: 1.00 (4-4) vs. Sav. St., 12/21 |
| | |
| Rebounds | |
| Career: 13 vs. Chas. Southern, 12/1/10 | Season: 11 vs. Georgia, 2/16 |
| Offensive Rebounds | |
| Career: 9 vs. Chas. Southern, 12/1/10 | Season: 5, 2x, last at NC State, 12/4 |
| Defensive Rebounds | |
| Career: 10 at Ole Miss, 1/22/09 | Season: 7, vs. Georgia, 2/16 |
| | 0 |
| Assists | |
| Career: 3 vs. Georgia, 2/16/12 | Season: Same |
| Steals | |
| Career: 3, 3x, last vs. Florida, 2/12/12 | Season: 3 vs. Florida, 2/12 |
| Blocks | Season. 5 vs. 110110a, 2/12 |
| | <u>C 2 2 1 . Al 1 2/1</u> |
| Career: 3, 3x, last vs. Alabama, 3/1/12 | Season: 3, 2x, last vs. Alabama, 3/1 |
| | |
| Minutes | |
| Career: 34 at Charlotte, 11/16/09 | Season: 30 vs. Georgia 2/16 |

Opponent GS MIN FG-A 3FG-A FT-A Reb PF Α ΤΟ в S ТР Date 11/11 at Illinois 16 2-3 0-0 0-0 2 1 0 0 0 0 4 0 0-0 Alabama A&M 5 0-0 0-0 0 0 0 0 11/141 1 11/17at Clemson 21 8-12 0-03-4 5 2 0 1 0 2 19 11/20#11/12 Penn State 19 1-3 0-0 2-3 8 0 0 2 0 1 4 11/23C. of Charleston 16 1-4 0-0 3-4 4 0 0 0 0 1 5 11/27Presbyterian 11 0-2 0-0 0-0 3 0 0 2 0 0 0 11/30 at Xavier 0-2 5 0 16 0-0 0-0 0 0 1 0 0 23 12/4at NC State 4-6 0-0 0-0 8 0 1 0 0 1 8 12/11 Furman 14 0-2 0-0 0-0 4 2 0 3 1 1 1 SC State 3-4 0-1 2 0 0 12/1415 0-0 0 0 6 1 12/18 vs #18/16 N. Carolina? 20 3-4 0-0 0-0 5 0 2 1 1 1 6 0 0 12/2115 2-40-0 4-4 7 0 0 8 Savannah State 1 5 27 1 - 22-2 12/28at Drexel 0-02 0 1 0 2 4 1/1Alabama* 18 1-4 0-0 0-0 3 1 0 0 0 0 2 1/5 #24/21 Vanderbilt* 27 4-7 0-0 3-3 8 4 0 0 0 1 11 1/8 at Florida* 23 3-6 0-0 1-2 6 2 1 2 0 2 7 at LSU* 23 0-0 0 1/12 0-0 0-0 5 3 0 2 1 2 1/15 #9/8 Kentucky 23 0-0 0-0 0-0 8 0 0 2 0 0 1 1/19 at Auburn* 16 1-5 0-0 0-1 2 2 1 0 2 1 1 1/22at #25/22 Vanderbilt* 29 4-6 0-0 1-1 3 5 0 0 2 1 9 1/26Ole Miss 17 2-4 0-0 0-0 4 4 0 1 4 1 1 1/29Mississippi State 15 0 6 3-3 00 0-0 3 1 1 1 2 at #8/8 Tennessee* 2/2 32 1-2 0-0 1-1 3 1 0 0 0 0 3 2/9 at Arkansas* 18 1-3 0-0 0-0 5 3 0 3 3 0 2 2/12Florida* 27 1-5 0-0 0-0 7 0 0 2 0 1 3 #18/15 Georgia* 1-2 2/1630 3-5 0-011 2 3 1 0 2 7 2/19 at Alabama* 23 3-4 0-0 0-2 5 2 2 2 0 6 29 2/23 at #13/10 Kentucky* 5-8 0-0 0-0 5 2 0 3 1 1 10 2/26 31 0-0 2 0 2 2 0 Arkansas* 4-6 0-0 8 11 3/1vs. Alabama/ 17 1 - 20-0 0-0 0 0 3 0 2 5 1 vs. #16/15 Georgia^ 7 3/224 3-5 0-0 1-2 4 0 0 0 0 0 3/3 vs. #13/10 Tennessee^ * 17 1-3 0-0 0-0 2 3 0 0 0 2 1 3/17vs. Eastern Michigan! 19 5-8 0-0 1-2 6 0 0 1 1 0 11 3/19 at #13/15 Purdue! 19 1 - 20-0 0-0 4 4 2 1 1 1 2 167 Totals 695 72-136 23-34 169 52 24 34 0-0 14 31 25 .529 20.4 .676 5.0 4.9 SEC Only 16 .381 27-68 0-0 7-12 89 .34 79 4.9 23.8 .397 . 583 5.6

| Year | GP | GS | Min | Avg | FG | FGA | Pct | 3FG I | FGA | Pct | FT | FTA | Pct | Off | Def | Tot | Avg | PF | FO | Α | то | Blk | Stl | Pts | Avg |
|---------------|-----|----|------|------|-----|-----|------|-------|-----|-----|----|-----|------|-----|-----|-----|-----|-----|----|----|-----|-----|-----|-----|-----|
| 2008-09 | 18 | 1 | | 17.8 | 38 | | .535 | 0 | | | 10 | 18 | .556 | | | | | | | | | | | | 4.8 |
| 2009-10 | 25 | 2 | 558 | 22.3 | 88 | 147 | .599 | 0 | 0 | | 34 | 52 | .654 | 78 | 101 | 179 | 7.2 | 44 | 0 | 2 | 28 | 8 | 21 | 210 | 8.4 |
| 2010-11 | 32 | 11 | 548 | 17.1 | 50 | 96 | .521 | 0 | 0 | | 23 | 38 | .605 | 64 | 89 | 153 | 4.8 | 53 | 1 | 6 | 28 | 15 | 18 | 123 | 3.8 |
| 2011-12 | 34 | 34 | 695 | 20.4 | 72 | 136 | .529 | 0 | 0 | | 23 | 34 | .676 | 75 | 94 | 169 | 5.0 | 52 | 1 | 14 | 31 | 24 | 25 | 167 | 4.9 |
| Career Totals | 109 | 48 | 2122 | 19.5 | 248 | 450 | .551 | 0 | 0 | | 90 | 142 | .634 | 251 | 345 | 596 | 5.5 | 166 | 2 | 24 | 108 | 52 | 69 | 586 | 5.4 |



2012 All-SEC Second Team (Coaches) 2012 SEC All-Defensive Team (Coaches) 2009 SEC All-Freshman Team (Coaches)

Miscellaneous Stats

| | Career Games | Team Record |
|-----------------------|--------------|-------------|
| 20+ Points | 8 | 5-3 |
| 10+ Points | 65 | 36-29 |
| 5+ Assists | 24 | 15-9 |
| 5+ Steals | 4 | 3-1 |
| Tm-High Points | 29 | 14-15 |
| Tm-High Assts. | 60 | 31-29 |

Career and Season Highs

| Points | |
|--|---|
| Career: 24, 2x, last, vs. Auburn, 2/20/11 | Season: 21 vs. North Carolina, 12/18 |
| Field Goals | |
| Career: 10, 2x, last, vs. Auburn, 2/20/11 | Season: 9 vs. North Carolina, 12/18 |
| Field Goal Attempts | |
| Career: 24 at Clemson, 11/19/09 | Season: 17 vs. Penn State, 11/20 |
| Field Goal Percentage | |
| Career: 1.00 (6-6) vs. Presby., 12/28/10 | Season: .714 (5-7) at Alabama, 2/19 |
| 3-Point Field Goals | |
| Career: 5, vs. Ole Miss, 1/26/12 | Season: Same |
| 3-Point Field Goal Attempts | |
| Career: 7, 2x, last vs. Ole Miss, 1/26/12 | Season: Same |
| 3-Point Field Goal Percentage | |
| Career: 1.00 (3-3), 3x, last, vs. Tenn., 1/31/10 | Season: .800 (4-5) at Vanderbilt, 1/22 |
| Free Throws | |
| Career: 8 vs. USC Upstate, 12/16/08 | Season: 5 vs. Furman, 12/11 |
| Free Throw Attempts | |
| Career: 14 vs. USC Upstate, 12/16/08 | Season: 6, 2x, last at LSU, 1/12 |
| Free Throw Percentage | |
| Career: 1.000 (7-7) vs. Alabama, 3/1/12 | Season: Same |
| | |
| Rebounds | |
| Career: 7, 2x, last at Alabama, 2/19/12 | Season: 7 at Alabama, 2/19 |
| Offensive Rebounds | |
| Career: 5 at Clemson, 11/19/09 | Season: 3, 2x, last, at Kentucky, 2/23 |
| Defensive Rebounds | · · · · · · · · · · · · · · · · · · · |
| Career: 6, 2x, last at Alabama 2/19/12 | Season: 6 at Alabama, 2/19 |
| Assists | |
| Career: 8, 2x, last, vs. Florida, 1/9/11 | Season: 6, 3x, last vs. E. Michigan, 3/17 |
| Steals | |
| Career: 7 at Clemson, 11/17/11 | Season: Same |
| Minutes | |
| Career: 43, 2x, last at Vanderbilt, 1/22/12 | Season: 43 at Vanderbilt, 1/22 |

SHA S 5-8 • Senior • Guard • Trenton, N.J. • Trenton Catholic



- Became just 11th player in school history to record 300 assists while scoring at least 1,000 points in her career
- Is tied for 16th in career points (1,281) in school history and is 12th in career assists (353)
- Ranks 25th in SEC in scoring and 13th in assists one of five players to appear that high in both categories
- Has been the team's top scorer 10 times (SC State, vs. UNC, at Fla., at Vandy, Miss. State, Georgia, at Alabama, at Kentucky, Arkansas, vs. Alabama) and handed out the most assists 12 times (at Illinois, at Clemson, Penn St., at Xavier, at NC State, SC State, at Fla., at Auburn, at Vandy, Arkansas, vs. Georgia, vs. E. Michigan)
- Has scored in double figures 22 times this season, including three 20-point games, and handed out five or more assists four times Handed out 4.5 assists per game in NCAA Tournament games in West Lafayette
- Scored team's first six points and locked down #13/15 Purdue's best 3-point shooters in NCAA second-round win (March 19)
- Tied season-high with six assists against Eastern Michigan (March 17) in NCAA first round
- Hit all four of her free throws in final 3:10 to seal win over #16/15 Georgia in SEC Tournament second round (March 2)
- Was 7-of-7 in free throws, scoring 13 of her 15 points in first half of SEC Tournament win over Alabama (March 1)
- Tied the Arkansas game (Feb. 26) with a pull-up jumper as part of the 14-4 run that put the Gamecocks on top for good
- Hit a pair of technical-foul free throws with 3.2 seconds left at Kentucky (Feb. 23) to get team within three points
- Led team with 20 points against #18/15 Georgia (Feb. 16), including two free throws in the final minute to keep Gamecocks within reach
- Scored team's last three points to deliver win over Florida (Feb. 12) as jumper stretched lead to three and free throw in final second iced it Hit game-sealing free throws after fighting for offensive rebound in final 12 seconds at #8/8 Tennessee
- Scored 10 of her team-high 17 points against Mississippi State in first half to help team to eight-point halftime lead
- Tallied 17 points, including a career-best five 3s, in the win over Ole Miss (Jan. 26), going 4-of-4 from 3 with 14 points in first half
- Scored five of team's nine OT points at #25/22 Vanderbilt (Jan. 22), while setting up another 14 points with team-high six assists
- Scored last of her 11 points at Florida (Jan. 8) on two free throws with five seconds left to make it a two-possession game
- Handed out her 300th career assist at Drexel (Dec. 28), setting up Ashley Bruner for a basket that ended a four-minute scoreless drought and slowed a late-game Dragon run
- Shot 60.0 percent (9-of-15), including three 3s, en route to 21 points in win over #18/16 North Carolina (Dec. 18)
- Scored her 1,000th career point as part of her 12 against SC State (Dec. 14)
- Picked up a career-high seven steals at Clemson (Nov. 17) while handing out six assists

2011-12 Game-by-Game

| Date | Opponent | GS | MIN | FG-A | 3FG-A | FT-A | Reb | PF | Α | то | В | S | T |
|--------|-----------------------|-----|------|---------|-------|-------|-----|----|-----|-----|----|----|----|
| 11/11 | at Illinois | * | 30 | 3-10 | 0-2 | 4-6 | 2 | 2 | 3 | 3 | 0 | 1 | 1 |
| 11/14 | Alabama A&M | * | 36 | 5-15 | 1-5 | 2-2 | 6 | 3 | 4 | 2 | 0 | 0 | 1 |
| 11/17 | at Clemson | * | 31 | 2-7 | 0-1 | 1-4 | 2 | 1 | 6 | 2 | 1 | 7 | |
| 11/20 | #11/12 Penn State | * | 30 | 2-17 | 1-4 | 2-2 | 2 | 1 | 3 | 2 | 1 | 0 | |
| 11/23 | C. of Charleston | * | 24 | 1-10 | 1-6 | 0-0 | 2 | 0 | 2 | 2 | 0 | 1 | |
| 11/27 | Presbyterian | * | 20 | 1-3 | 0-2 | 0-0 | 2 | 0 | 4 | 4 | 1 | 2 | |
| 11/30 | at Xavier | * | 33 | 4-7 | 0-1 | 2-5 | 1 | 5 | 5 | 5 | 0 | 1 | 1 |
| 12/4 | at NC State | * | 29 | 2-13 | 0-2 | 4-4 | 3 | 3 | 3 | 6 | 0 | 1 | |
| 12/11 | Furman | * | 18 | 3-5 | 0-1 | 5-5 | 0 | 0 | 3 | 0 | 0 | 3 | 1 |
| 12/14 | SC State | * | 23 | 5-9 | 2-3 | 0-0 | 3 | 0 | 3 | 2 | 1 | 1 | 1 |
| 12/18 | vs #18/16 N. Carolin | a* | 29 | 9-15 | 3-7 | 0-1 | 5 | 1 | 2 | 2 | 0 | 1 | 2 |
| 12/21 | Savannah State | * | 19 | 1-6 | 0-2 | 0-0 | 3 | 1 | 0 | 2 | 0 | 2 | |
| 12/28 | at Drexel | * | 28 | 3-9 | 0-3 | 4-5 | 5 | 2 | 3 | 4 | 0 | 1 | 1 |
| 1/1 | Alabama* | * | 23 | 1-5 | 0-2 | 0-2 | 2 | 2 | 1 | 3 | 1 | 1 | |
| 1/5 | #24/21 Vanderbilt* | * | 34 | 4-10 | 0-2 | 2-3 | 1 | 3 | 2 | 3 | 0 | 2 | |
| 1/8 | at Florida* | * | 35 | 4-12 | 0-2 | 3-4 | 3 | 3 | 4 | 2 | 0 | 1 | |
| 1/12 | at LSU* | * | 30 | 2-7 | 1-2 | 5-6 | 3 | 5 | 1 | 8 | 0 | 0 | |
| 1/15 | #9/8 Kentucky* | * | 34 | 5-9 | 0-1 | 2-2 | 4 | 5 | 2 | 8 | 1 | 2 | |
| 1/19 | at Auburn* | * | 28 | 1-7 | 0-2 | 2-2 | 1 | 2 | 4 | 3 | 0 | 0 | |
| 1/22 | at #25/22 Vanderbilt* | * | 43 | 7-14 | 4-5 | 2-2 | 2 | 2 | 6 | 4 | 0 | 1 | |
| 1/26 | Ole Miss* | * | 32 | 6-15 | 5-7 | 0-0 | 1 | 1 | 2 | 1 | 0 | 0 | |
| 1/29 | Mississippi State* | * | 25 | 8-14 | 1-3 | 0-0 | 2 | 1 | 1 | 3 | 0 | 2 | |
| 2/2 | at #8/8 Tennessee* | * | 38 | 5-12 | 0-3 | 2-2 | 6 | 3 | 2 | 1 | 0 | 1 | |
| 2/9 | at Arkansas* | * | 31 | 0-3 | 0-0 | 2-2 | 0 | 2 | 2 | 2 | 0 | 2 | |
| 2/12 | Florida* | * | 32 | 3-8 | 0-1 | 3-5 | 2 | 2 | 2 | 4 | 1 | 1 | |
| 2/12 | #18/15 Georgia* | * | 35 | 7-15 | 3-5 | 3-3 | 2 | õ | 3 | 3 | 0 | 1 | - |
| 2/19 | at Alabama* | * | 33 | 5-7 | 1-2 | 2-3 | 7 | Ő | 2 | 5 | 1 | 1 | |
| 2/23 | at #13/10 Kentucky* | * | 37 | 6-13 | 0-0 | 2-2 | 6 | 2 | 0 | 4 | 1 | 1 | |
| 2/26 | Arkansas | * | 38 | 7-14 | 0-1 | 2-4 | 4 | 4 | 3 | 4 | 0 | 2 | |
| 3/1 | vs. Alabama^ | * | 20 | 4-11 | 0-1 | 7-7 | 3 | 0 | 0 | 3 | 0 | 0 | |
| 3/2 | vs. #16/15 Georgia^ | * | 38 | 2-12 | 0-5 | 4-4 | 4 | Ő | 3 | 1 | 0 | 0 | |
| 3/3 | vs. #13/10 Tennessee | ۸ * | 34 | 4-13 | 1-5 | 1-2 | 2 | 1 | 2 | 2 | 0 | 1 | |
| 3/17 | vs. Eastern Michigan | | 26 | 4-10 | 0-2 | 0-0 | 2 | 3 | 6 | 4 | 1 | 2 | |
| 3/19 | at #13/15 Purdue! | * | 38 | 5-10 | 0-1 | 0-1 | 2 | 3 | 3 | 3 | 0 | 3 | |
| Totals | ac # 15, 15 Turdue. | 34 | | 131-347 | | | 95 | 63 | | 107 | 10 | 45 | 3 |
| | | 51 | 30.4 | .378 | .264 | .756 | 2.8 | | 2.6 | -•/ | | | 10 |
| SEC O | nlv | 15 | 528 | 71-165 | 15-38 | 32-42 | 46 | 37 | 38 | 58 | 5 | 18 | 1 |
| | 2 | | 33 | .430 | .394 | .761 | 2.8 | | 2.3 | | - | | 11 |

| Year | GP | GS | Min | Avg | FG | FGA | Pct | 3FG | FGA | Pct | FT | FTA | Pct | Off | Def | Tot | Avg | PF | FO | A | то | Blk | Stl | Pts | Avg |
|---------------|-----|-----|------|------|-----|------|------|-----|-----|------|-----|-----|------|-----|-----|-----|-----|-----|----|-----|-----|-----|-----|------|------|
| 2008-09 | 28 | 14 | 734 | 26.2 | 108 | 263 | .411 | 15 | 36 | .417 | 77 | 114 | .675 | 21 | 35 | 56 | 2.0 | 70 | 2 | 68 | 107 | 5 | 36 | 308 | 11.0 |
| 2009-10 | 29 | 24 | 858 | 29.6 | 109 | 273 | .399 | 15 | 37 | .405 | 49 | 86 | .570 | 30 | 38 | 68 | 2.3 | 70 | 1 | 74 | 82 | 4 | 25 | 282 | 9.7 |
| 2010-11 | 33 | 32 | 1090 | 33.0 | 128 | 314 | .408 | 13 | 55 | .236 | 68 | 112 | .607 | 30 | 58 | 88 | 2.7 | 75 | 1 | 118 | 130 | 4 | 47 | 337 | 10.2 |
| 2011-12 | 34 | 34 | 1034 | 30.4 | 131 | 347 | .378 | 24 | 91 | .264 | 68 | 90 | .756 | 32 | 63 | 95 | 2.8 | 63 | 3 | 93 | 107 | 10 | 45 | 354 | 10.4 |
| Career Totals | 124 | 104 | 3716 | 30.0 | 476 | 1197 | 398 | 67 | 219 | 306 | 262 | 402 | 652 | 113 | 194 | 307 | 2.5 | 278 | 7 | 353 | 426 | 23 | 153 | 1281 | 10.3 |



2012 All-SEC Second Team (Coaches) 2011 All-SEC Second Team (Coaches) 2011 All-SEC Honorable Mention (AP)

Miscellaneous Stats

| | Career Games | Team Record |
|-----------------------|--------------|-------------|
| 30+ Points | 1 | 1-0 |
| 20+ Points | 4 | 2-2 |
| 10+ Points | 43 | 25-18 |
| 5+ Assists | 13 | 10-3 |
| 5+ Steals | 4 | 2-2 |
| Tm-High Points | 20 | 10-10 |
| Tm-High Rebs. | 8 | 5-3 |
| Tm-High Assts. | 27 | 16-11 |

IEASIA WA



5-8 • Junior • Guard • Amityville, N.Y. • Copiague

- Has started 32 games this season
- Leads the team in assists and steals, ranking seventh in the SEC in assists and 10th in steals
- In SEC games, ranked fifth in assists and fourth in assist-to-turnover ratio (1.2)
- Has led the team in scoring six times this season (Penn State, at Drexel, Alabama, Kentucky, at Arkansas, vs. Tennessee) and led the team in assists a team-high 17 times (CofC, Presby., at NC State, Furman, vs. UNC, at Drexel, Kentucky, Ole Miss, Miss. State, at Tennessee, at Arkansas, Florida, Georgia, at Alabama, at Kentucky, vs. Tennessee, at Purdue) Has scored in double figures 13 times
- Has handed out five or more assists nine times and twice swiped five or more steals •
- Was second on team with 11.5 points per NCAA Tournament game while tying for team-high honors in assists (4.5) and rebounds (6.0)
- Huge factor in repelling late run by #13/15 Purdue (March 19) in NCAA second round, scoring 11 second-half points
- Hit game-sealing free throws in final :13 in SEC Tournament second-round win over #16/15 Georgia (March 2)
- Scored six of her eight points during the Gamecocks' 14-4 second-half run against Arkansas (Feb. 26), including the layup that gave the team the lead for the first time in the game
 - Picked up eight of her 10 points at Alabama (Feb. 19) from the free throw line, tying her career high
- Scored all nine of her points against #18/15 Georgia (Feb. 16) in game's last 10 minutes, including the tying free throws :12 left
- Scored on two of last three possessions at #8/8 Tennessee (Feb. 2), including go-ahead basket, handing out six assists with no TOs
- Dished out a career high seven assists, with no turnovers, in win over Ole Miss (Jan. 26) Sprinted down the court to block the potential game-tying shot late in the game at #25/22 Vanderbilt (Jan. 22) and went on to hit a free
- throw to make it a two-possession advantage in the final 26 seconds of overtime Posted all eight of her points at Auburn (Jan. 19) in second half as Gamecocks tried to rally back from nine-point halftime deficit
- Scored 14 points and dished out five assists in 38 minutes against #9/8 Kentucky Led the team with a season-high eight rebounds at LSU
- Sealed win at Drexel (Dec. 28) by hitting both ends of 1-and-1 in final seven seconds to make it a two-possession game after Dragons stormed back from 17-point deficit ... was also crucial to Gamecocks run late in first half at Drexel, scoring five of team's last seven points in half to take a one-point lead into locker room
- Tied her career high with six assists against both #18/16 North Carolina (Dec. 18) and Presbyterian (Nov. 27)
- Picked up a career-high six steals against Furman (Dec. 11), tied for ninth-most in Colonial Life Arena history

2011-12 Game-by-Game

Career and Season Highs

| Season: 18 at Drexel, 12/28/11 |
|--|
| Season. 10 at Diexei, 12/20/11 |
| |
| Season: 6, 3x, last, vs. East. Mich., 3/17 |
| |
| Season: 20 vs. Penn State, 11/20 |
| |
| Season: .600 (6-10) at Drexel, 12/28 |
| |
| Season: 3, 2x, last vs. Kentucky, 1/15 |
| |
| Season: 9 vs. Penn State, 11/20 |
| |
| Season: .667 (2-3) vs. East. Mich., 3/17 |
| |
| Season: 8 at Alabama, 2/19 |
| |
| Season: 10 at Alabama, 2/19 |
| |
| Season: 1.000 (3-3), vs. Kentucky, 1/15 |
| |
| |
| Season: 8, at LSU, 1/12 |
| |
| Season: 3 vs. Kentucky, 1/15 |
| |
| Season: 7 at LSU, 1/12 |
| |
| Season: Same |
| |
| Season: Same |
| |
| Season: 42 at Vanderbilt,1/22 |
| |

| | Date | Opponent | GS | MIN | FG-A | 3FG-A | FT-A | Reb | PF | Α | то | В | S | ТР |
|-----|--------|-----------------------|-----|------|--------|-------|-------|-----|----|-----|----|----|-----|-----|
| - | 11/11 | | * | 23 | 2-5 | 0-1 | 4-6 | 5 | 3 | 2 | 4 | 0 | 0 | 8 |
| | 11/14 | Alabama A&M | * | 34 | 4-7 | 0-1 | 5-8 | 5 | 3 | 1 | 3 | 2 | 3 | 13 |
| .7 | 11/17 | at Clemson | * | 31 | 2-5 | 0-0 | 2-2 | 5 | 4 | 2 | 1 | 0 | 1 | 6 |
| ./ | 11/20 | #11/12 Penn State | * | 38 | 6-20 | 3-9 | 0-0 | 4 | 1 | 1 | 1 | 0 | 5 | 15 |
| _ | 11/23 | C. of Charleston | * | 25 | 1-4 | 0-2 | 0-0 | 2 | 1 | 3 | 7 | 0 | 3 | 2 |
| | 11/27 | Presbyterian | * | 27 | 1-7 | 0-2 | 0-0 | 6 | 0 | 6 | 2 | 0 | 2 | 2 |
| | 11/30 | at Xavier | * | 25 | 0-6 | 0-0 | 0-0 | 2 | 2 | 0 | 1 | 0 | 1 | 0 |
| 8 | 12/4 | at NC State | * | 31 | 0-6 | 0-3 | 0-1 | 2 | 4 | 3 | 3 | 2 | 1 | 0 |
| | 12/11 | Furman | * | 20 | 4-9 | 1-2 | 1-2 | 3 | 1 | 4 | 3 | 0 | 6 | 10 |
| 5 | 12/14 | SC State | * | 27 | 3-8 | 0-3 | 1-2 | 6 | 0 | 2 | 2 | 0 | 3 | 7 |
| 2 | 12/18 | vs #18/16 N. Carolir | 1a* | 25 | 2-5 | 1-3 | 0-0 | 4 | 3 | 6 | 0 | 1 | 0 | 5 |
| _ | 12/21 | Savannah State | * | 27 | 4-8 | 1-2 | 2-4 | 0 | 0 | 2 | 2 | 0 | 4 | 11 |
| | 12/28 | at Drexel | * | 33 | 6-10 | 1-1 | 5-8 | 4 | 2 | 4 | 0 | 0 | 4 | 18 |
| | 1/1 | Alabama* | * | 26 | 5-11 | 1-3 | 1-4 | 4 | 1 | 2 | 3 | 0 | 1 | 12 |
| .7 | 1/5 | #24/21 Vanderbilt* | | 28 | 2-12 | 0-0 | 2-2 | 3 | 2 | 1 | 5 | 0 | 4 | 6 |
| · / | 1/8 | at Florida* | * | 29 | 1-6 | 0-1 | 0-0 | 4 | 0 | 3 | 3 | 0 | 1 | 2 |
| - | 1/12 | at LSU* | * | 35 | 4-16 | 1-5 | 0-0 | 8 | 3 | 1 | 2 | 0 | 2 | 9 |
| | 1/15 | #9/8 Kentucky* | * | 38 | 4-13 | 3-6 | 3-3 | 6 | 4 | 5 | 7 | 1 | 3 | 14 |
| _ | 1/19 | at Auburn* | * | 26 | 3-7 | 1-1 | 1-1 | 3 | 1 | 2 | 1 | 0 | 1 | 8 |
| | 1/22 | at #25/22 Vanderbilt* | * * | 42 | 2-9 | 1-6 | 3-4 | 6 | 2 | 3 | 5 | 1 | 2 | 8 |
| | 1/26 | Ole Miss* | * | 30 | 1-7 | 0-1 | 0-0 | 4 | 2 | 7 | 0 | 1 | 2 | 2 |
| 5 | 1/29 | Mississippi State* | * | 20 | 2-5 | 0-1 | 0-0 | 5 | 3 | 6 | 0 | 2 | 1 | 4 |
| | 2/2 | at #8/8 Tennessee* | * | 38 | 5-15 | 0-5 | 1-2 | 4 | 3 | 6 | 0 | 1 | 2 | 11 |
| | 2/9 | at Arkansas* | * | 31 | 4-13 | 1-7 | 2-3 | 2 | 3 | 3 | 3 | 1 | 0 | 11 |
| _ | 2/12 | Florida* | * | 34 | 4-10 | 0-1 | 2-3 | 4 | 2 | 5 | 3 | 1 | 1 | 10 |
| | 2/16 | #18/15 Georgia* | * | 34 | 3-15 | 1-4 | 2-2 | 6 | 4 | 5 | 2 | 1 | 1 | 9 |
| _ | 2/19 | at Alabama* | * | 29 | 1-4 | 0-0 | 8-10 | 4 | 2 | 4 | 3 | 0 | 1 | 10 |
| | 2/23 | at #13/10 Kentucky* | * | 33 | 2-9 | 0-2 | 1-2 | 3 | 2 | 4 | 4 | 0 | 1 | 5 |
| | 2/26 | Arkansas | | 31 | 4-8 | 0-1 | 0-3 | 6 | 0 | 2 | 4 | 1 | 0 | 8 |
| - | 3/1 | vs. Alabama^ | * | 21 | 0-6 | 0-1 | 0-0 | 4 | 0 | 1 | 3 | 1 | 0 | 0 |
| | 3/2 | vs. #16/15 Georgia^ | * | 25 | 2-9 | 1-2 | 4-4 | 5 | 4 | 2 | 2 | 0 | 1 | 9 |
| - | 3/3 | vs. #13/10 Tennessee | | 30 | 5-13 | 1-4 | 2-4 | 4 | 2 | 2 | 2 | 1 | 2 | 13 |
| | 3/17 | vs. Eastern Michigan | ! * | 27 | 2-3 | 0-1 | 2-3 | 6 | 1 | 5 | 4 | 0 | 1 | 6 |
| _ | 3/19 | at #13/15 Purdue! | * | 36 | 6-12 | 2-3 | 3-4 | 6 | 2 | 4 | 3 | 0 | 2 | 17 |
| | Totals | | 32 | 1009 | | | | | 67 | 109 | 88 | 17 | 62 | 271 |
| | | | | 29.7 | .320 | .238 | .655 | 4.3 | | 3.1 | | | 1.8 | 8.0 |
| - | SEC O | nly | 14 | 504 | 47-160 | - | 26-39 | 72 | 34 | 59 | 45 | 10 | _ | 129 |
| | | | | 31.5 | .293 | .204 | .667 | 4.5 | | 3.7 | | | 1.4 | 8.1 |

Career Stats at South Carolina

| Year | GP | GS | Min | Avg | FG | FGA | Pct | 3FG | FGA | Pct | FT | FTA | Pct | Off | Def | Tot | Avg | PF | FO | A | то | Blk | Stl | Pts | Avg |
|---------------|----|----|------|------|-----|-----|------|-----|-----|------|-----|-----|------|-----|-----|-----|-----|-----|----|-----|-----|-----|-----|-----|------|
| 2009-10 | 29 | 6 | 589 | 20.3 | 57 | 174 | .328 | 17 | 47 | .362 | 26 | 40 | .650 | 31 | 44 | 75 | 2.6 | 55 | 0 | 35 | 58 | 8 | 26 | 157 | 5.4 |
| 2010-11 | 33 | 31 | 991 | 30.0 | 137 | 389 | .352 | 38 | 132 | .288 | 91 | 146 | .623 | 37 | 90 | 127 | 3.8 | 81 | 2 | 56 | 82 | 10 | 79 | 403 | 12.2 |
| 2011-12 | 34 | 32 | 1009 | 29.7 | 97 | 303 | .320 | 20 | 84 | .238 | 57 | 87 | .655 | 35 | 110 | 145 | 4.3 | 67 | 0 | 109 | 88 | 17 | 62 | 271 | 8.0 |
| Career Totals | 96 | 69 | 2589 | 27.0 | 291 | 866 | .336 | 75 | 263 | .285 | 174 | 273 | .637 | 103 | 244 | 347 | 3.6 | 203 | 2 | 200 | 228 | 35 | 167 | 831 | 8.7 |

2011-12 South Carolina Women's Basketball NCAA Tournament Guide



2012 SEC All-Freshman Team (Coaches)

- SEC Freshman of the Week (Jan. 9, 2012)
- 2011 South Carolina Miss Basketball
- 2011 South Carolina 4A Player of the Year

Miscellaneous Stats

| | Career Games | Team Record |
|-----------------------|--------------|-------------|
| 10+ Points | 10 | 7-3 |
| 10+ Rebounds | 1 | 1-0 |
| Tm-High Points | 4 | 2-2 |
| Tm-High Rebs. | 15 | 13-2 |



6-0 • Freshman • Forward • Goose Creek, S.C. • Goose Creek

- · Has played in 32 games, including two starts
- Is 13th in the SEC in rebounding
- Has pulled in six offensive rebounds fourth-most by a freshman in South Carolina history four times (Penn State, at Xavier, Furman, Vanderbilt)
- Has led the team in rebounding a team-high 15 times (Ala. A&M, at Clemson, CofC, at Xavier, Furman, SC State, vs. UNC, Alabama, at Vanderbilt, at Tennessee, at Arkansas, Florida, vs. Alabama, vs. Eastern Michigan, at Purdue) and been the team's top scorer four times (at NC State, Sav. State, Vanderbilt, at LSU)
- Has posted double-figure points 10 times
- Has pulled down double-digit rebounds once (Alabama)
- Averaged 6.0 points and 4.5 rebounds in NCAA Tournament games in West Lafayette
- Turned in 4.7 rebounds and 3.7 points per SEC Tournament game after missing last two of regular season with injury
- Grabbed three of her four rebounds on offensive end in SEC Tourny second-round win over #16/15 Georgia (March 1)
- Tied for team-high rebound honors, playing nine minutes in SEC Tournament first-round win over Alabama (March 1) • Earned SEC Freshman of the Week honors on Jan. 9 for her week of 14.5 points and 6.5 rebounds per game to help team
- defeat Vanderbilt and Florida
- Scored transition layup to pull within one inside 3:00 to go at #8/8 Tennessee (Feb. 2) while leading team in rebounds
- Led the team with nine rebounds at #25/22 Vanderbilt (Jan. 22), including two in heavy traffic in the waning seconds of overtime to help secure the victory
- Led offense with 13 points at LSU (Jan. 12), including six of the team's 21 in the second half as rest of offense faded
- Scored a season-high 19 points in win over #24/21 Vanderbilt (Jan. 5), thanks largely to six offensive rebounds against a taller Vanderbilt front line.
- Posted her first career double-digit rebound game in her SEC debut against Alabama (Jan. 1), also scoring nine points in the contest to narrowly miss her first career double-double
- Tied for third in South Carolina freshman history with four blocked shots at NC State (Dec. 4)
- Scored 16 points at Xavier (Nov. 30), hitting 10 free throws second-most ever by a Gamecock freshman on 15 attempts - tied for the South Carolina freshman record

Career and Season Highs

| Career allu Seasuli filylis | |
|--|--------------|
| Points | |
| Career: 19 vs. Vanderbilt, 1/5/12 | Season: Same |
| | |
| Field Goals | |
| Career: 7 vs. Vanderbilt, 1/5/12 | Season: Same |
| Field Goal Attempts | |
| Career: 10, 2x, last at LSU, 1/12/12 | Season: Same |
| Field Goal Percentage | |
| Career: 1.00 (4-4) vs. Presby., 11/27/11 | Season: Same |
| Free Throws | |
| Career: 10 at Xavier, 11/30/11 | Season: Same |
| Free Throw Attempts | |
| Career: 15 at Xavier, 11/30/11 | Season: Same |
| Free Throw Percentage | |
| Career: 1.00 (3-3) vs. SC State, 12/14/11 | Season: Same |
| | |
| Rebounds | |
| Career: 10 vs. Alabama, 1/1/12 | Season: Same |
| Offensive Rebounds | |
| Career: 6, 4x, last vs. Vanderbilt, 1/5/12 | Season: Same |
| Defensive Rebounds | |
| Career: 7 at Tennessee, 2/2/12 | Season: Same |
| | |
| Assists | |
| Career: 2 vs. Furman, 12/11/11 | Season: Same |
| Steals | |
| Career: 3 at Xavier, 11/30/11 | Season: Same |
| Blocks | |
| Career: 4 at NC State, 12/4/11 | Season: Same |
| | |
| Minutes | |

2011-12 Game-by-Game

| Date | Opponent | GS M | 4IN | FG-A | 3FG-A | FT-A | Reb | PF | Α | то | В | S | Т |
|--------|-----------------------|------|------|--------|-------|---------|-----|----|----|----|----|----|----|
| 11/11 | at Illinois | | 16 | 1-2 | 0-0 | 0-0 | 3 | 2 | 0 | 1 | 0 | 0 | í |
| 11/14 | Alabama A&M | | 21 | 4-6 | 0-0 | 4-6 | 9 | 1 | 1 | 2 | 1 | 0 | 12 |
| 11/17 | at Clemson | | 16 | 2-4 | 0-0 | 2-2 | 5 | 3 | 1 | 0 | 0 | 0 | (|
| 11/20 | #11/12 Penn State | | 20 | 1-4 | 0-0 | 0-0 | 6 | 2 | 0 | 0 | 0 | 1 | 1 |
| 11/23 | C. of Charleston | | 17 | 1-3 | 0-0 | 3-4 | 9 | 2 | 0 | 2 | 1 | 0 | 1 |
| 11/27 | Presbyterian | | 21 | 4-4 | 0-0 | 1-2 | 3 | 0 | 1 | 0 | 3 | 0 | 1 |
| 11/30 | at Xavier | | 23 | 3-4 | 0-0 | 10-15 | 8 | 1 | 1 | 1 | 2 | 3 | 1 |
| 12/4 | at NC State | | 24 | 6-7 | 0-0 | 2-3 | 5 | 1 | 0 | 0 | 4 | 0 | 1 |
| 12/11 | Furman | | 22 | 2-6 | 0-0 | 1-2 | 8 | 1 | 2 | 1 | 2 | 2 | |
| 12/14 | SC State | | 19 | 3-3 | 0-0 | 3-3 | 9 | 0 | 1 | 1 | 1 | 0 | |
| 12/18 | vs #18/16 N. Carolin | a | 18 | 5-7 | 0-1 | 0-4 | 6 | 2 | 1 | 1 | 0 | 1 | 1 |
| 12/21 | Savannah State | | 13 | 5-6 | 0-0 | 5-6 | 5 | 0 | 0 | 3 | 0 | 1 | 1 |
| 12/28 | at Drexel | | 11 | 0-0 | 0-0 | 0-2 | 1 | 3 | 0 | 0 | 0 | 0 | |
| 1/1 | Alabama* | | 19 | 4-5 | 0-0 | 1-2 | 10 | 1 | 1 | 1 | 0 | 1 | |
| 1/5 | #24/21 Vanderbilt* | | 23 | 7-10 | 0-0 | 5-6 | 7 | 1 | 1 | 1 | 0 | 0 | 1 |
| 1/8 | at Florida* | | 30 | 5-9 | 0-0 | 0-3 | 6 | 1 | 0 | 1 | 2 | 1 | 1 |
| 1/12 | at LSU* | | 30 | 5-10 | 0-0 | 3-5 | 7 | 2 | 1 | 3 | 0 | 1 | 1 |
| 1/15 | #9/8 Kentucky* | | 31 | 4-8 | 0-0 | 3-7 | 7 | 1 | 0 | 3 | 0 | 0 | 1 |
| 1/19 | at Auburn* | | 19 | 2-5 | 0-0 | 0-0 | 2 | 2 | 0 | 2 | 0 | 0 | |
| 1/22 | at #25/22 Vanderbilt* | | 30 | 3-9 | 0-0 | 5-7 | 9 | 3 | 1 | 2 | 2 | 0 | 1 |
| 1/26 | Ole Miss* | | 25 | 2-5 | 0-0 | 0-0 | 4 | 0 | 0 | 2 | 0 | 2 | |
| 1/29 | Mississippi State* | | 23 | 3-3 | 0-0 | 0-0 | 5 | 0 | 0 | 0 | 0 | 0 | |
| 2/2 | at #8/8 Tennessee* | | 26 | 3-3 | 0-0 | 0-2 | 9 | 3 | 1 | 0 | 1 | 0 | |
| 2/9 | at Arkansas* | | 21 | 3-3 | 0-0 | 1-1 | 5 | 1 | 1 | 4 | 0 | 1 | |
| 2/12 | Florida* | * | 28 | 1-4 | 0-0 | 0-2 | 7 | 1 | 1 | 3 | 2 | 2 | |
| 2/16 | #18/15 Georgia* | * | 24 | 2-6 | 0-0 | 1-4 | 5 | 1 | 1 | 2 | 1 | 0 | |
| 2/19 | at Alabama* | | 12 | 4-6 | 0-0 | 1-1 | 5 | 2 | 1 | 1 | 0 | 0 | |
| 2/23 | at #13/10 Kentucky* | | | | DNP (| (niurv) | | | | | | | |
| 2/26 | Arkansas* | | | | DNP (| | | | | | | | |
| 3/1 | vs. Alabama^ | | 9 | 0-2 | 0-0 | 0-0 | 5 | 1 | 0 | 2 | 0 | 0 | |
| 3/2 | vs. #16/15 Georgia^ | | 25 | 4-5 | 0-0 | 1-1 | 4 | 0 | 0 | 0 | 0 | 0 | |
| 3/3 | vs. #13/10 Tennessee/ | ^ | 22 | 1-3 | 0-0 | 0-0 | 5 | Ő | 1 | Ő | 0 | Ő | |
| 3/17 | vs. Eastern Michigan! | | 10 | 2-3 | 0-0 | 4-5 | 1 | 1 | 0 | 0 | 0 | 2 | |
| 3/19 | at #13/15 Purdue! | | 24 | 2-4 | 0-0 | 0-3 | 8 | 1 | 0 | 1 | 0 | 1 | |
| Totals | | 2 | 672 | 94-159 | 0-1 | 56-98 | 188 | 40 | 18 | 40 | 22 | 19 | 24 |
| | | 2 | 21.0 | .591 | .000 | .571 | 5.9 | | | | | | 7. |
| SEC O | nly | 2 | 341 | 48-86 | 0-0 | 20-40 | 88 | 19 | 9 | 25 | 8 | 8 | 11 |
| | - | 2 | 24.4 | .558 | | .500 | 6.3 | | | | | | 8. |

Career Stats at South Carolina

GP GS Min FG FGA Pct 3FG FGA Pct FT FTA Pct Off Def Tot Avg PF FO A TO Blk Stl Year Avg Pts Avg 2011-12 1 .000 2 672 21.0 94 159 .591 56 98.571 92 188 5.9 18 40 22 19 244 7.6 32 0 96 40 0



Miscellaneous Stats

| | Career Games | Team Record |
|----------------|--------------|-------------|
| 10+ Points | 2 | 2-0 |
| 10+ Rebounds | 1 | 0-1 |
| Tm-High Rebs. | 3 | 1-2 |
| Tm-High Assts. | 2 | 2-0 |
| | | |

SANCHEON WHITE



5-10 • Junior • Guard • Hammond, Ind. • Central Arizona College

- · Has played in every game this season, including one start
- Has scored in double figures twice
- Tied for team-high honors in assists in SEC Tournament first-round win over Alabama (March 1)
- Was a key defender against Arkansas (Feb. 26) as the Gamecocks limited leading scorer C'eira Ricketts to just seven points, all in the first half
- Was good defensively against Ole Miss and Mississippi State, helping Gamecocks hold each to just 43 points
- Hit a 3-pointer during the final three minutes of the first half when the Gamecocks turned a 16-21 deficit into a 27-21 halftime lead at #25/22 Vanderbilt (Jan. 22)
- Led team with a career-high 13 rebounds, including six offensive boards, at Auburn (Jan. 19), also adding seven points and two steals to the comeback effort
- Led team with seven rebounds at Florida, including a key offensive board late in the game to help secure the victory
- Earned her first career start against #24/21 Vanderbilt (Jan. 5), adding eight points and two steals
- Enjoyed break-out game at Xavier (Nov. 30), shooting 4-of-5 from the field after hitting just two of her first 29 shot attempts of the season

| Career and Season Highs | |
|--|--------------|
| Points | |
| Career: 10, 2x, last, vs. Sav. State, 12/21/11 | Season: Same |
| Field Goals | |
| Career: 4, 2x, last, vs. Alabama, 1/1/12 | Season: Same |
| Field Goal Attempts | |
| Career: 9, 3x, last, at Auburn, 1/19/12 | Season: Same |
| Field Goal Percentage | |
| Career: .800 (4-5) at Xavier, 11/30/11 | Season: Same |
| 3-Point Field Goals | |
| Career: 2 vs. Kentucky, 1/15/12 | Season: Same |
| 3-Point Field Goal Attempts | |
| Career: 4 at Illinois, 11/11/11 | Season: Same |
| 3-Point Field Goal Percentage | |
| Career: 1.00 (2-2) vs. Kentucky, 1/15/12 | Season: Same |
| Free Throws | |
| Career: 4 vs. Savannah State, 12/21/11 | Season: Same |
| Free Throw Attempts | |
| Career: 5 vs. Savannah State, 12/21/11 | Season: Same |
| ree Throw Percentage | |
| Career: 1.0 (2-2) vs. Vanderbilt 1/5/12 | Season: Same |
| Rebounds | |
| Career: 13 at Auburn, 1/19/12 | Season: Same |
| Offensive Rebounds | |
| Career: 6 at Auburn, 1/19/12 | Season: Same |
| Defensive Rebounds | |
| Career: 7 at Auburn, 1/19/12 | Season: Same |
| Assists | |
| Career: 3, 2x, last, vs. Presby., 11/27/11 | Season: Same |
| Steals | |
| Career: 3 at NC State, 12/4/11 | Season: Same |
| Minutes | |
| Career: 25, at Auburn, 1/19/12 | Season: Same |
| | |

2011-12 Game-by-Game

| Date | Opponent | GS MIN | FG-A | 3FG-A | FT-A | Reb | PF | Α | то | B | S | TP |
|--------|-----------------------|--------|--------|-------|-------|-----|----|----|----|---|----|-----|
| 11/11 | at Illinois | 15 | 1-9 | 1-4 | 3-4 | 3 | 0 | 3 | 0 | 0 | 2 | 6 |
| 11/14 | Alabama A&M | 8 | 0-4 | 0-2 | 0-0 | 1 | 1 | 0 | 0 | 0 | 0 | (|
| 11/17 | at Clemson | 10 | 0-4 | 0-0 | 1-2 | 2 | 0 | 0 | 1 | 0 | 1 | 1 |
| 11/20 | #11/12 Penn State | 12 | 0-4 | 0-1 | 1-2 | 2 | 2 | 0 | 0 | 0 | 1 | 1 |
| 11/23 | C. of Charleston | 12 | 0-3 | 0-1 | 1-2 | 1 | 1 | 0 | 1 | 0 | 0 | 1 |
| 11/27 | Presbyterian | 16 | 1-5 | 0-2 | 1-1 | 3 | 2 | 3 | 1 | 0 | 1 | 3 |
| 11/30 | at Xavier | 15 | 4-5 | 0-0 | 2-3 | 3 | 2 | 0 | 1 | 1 | 1 | 1(|
| 12/4 | at NC State | 16 | 3-9 | 0-1 | 0-1 | 8 | 1 | 0 | 0 | 2 | 3 | (|
| 12/11 | Furman | 19 | 2-4 | 0-0 | 2-4 | 3 | 0 | 0 | 1 | 1 | 2 | (|
| 12/14 | SC State | 11 | 1-5 | 0-1 | 1-2 | 1 | 2 | 0 | 1 | 0 | 0 | 3 |
| 12/18 | vs #18/16 N. Carolina | a 17 | 2-5 | 1-1 | 3-4 | 3 | 1 | 2 | 0 | 0 | 1 | 8 |
| 12/21 | Savannah State | 18 | 3-5 | 0-1 | 4-5 | 3 | 3 | 1 | 1 | 0 | 2 | 10 |
| 12/28 | at Drexel | 13 | 2-4 | 0-1 | 0-0 | 2 | 3 | 0 | 0 | 0 | 1 | 4 |
| 1/1 | Alabama* | 15 | 4-6 | 1-2 | 0-0 | 1 | 0 | 1 | 3 | 2 | 2 | 9 |
| 1/5 | #24/21 Vanderbilt* | * 18 | 3-5 | 0-0 | 2-2 | 2 | 2 | 1 | 1 | 1 | 2 | 8 |
| 1/8 | at Florida* | 22 | 0-1 | 0-0 | 0-0 | 7 | 3 | 1 | 2 | 0 | 1 | (|
| 1/12 | at LSU* | 16 | 3-5 | 0-1 | 0-0 | 0 | 3 | 0 | 1 | 0 | 0 | (|
| 1/15 | #9/8 Kentucky* | 22 | 3-7 | 2-2 | 1-2 | 3 | 3 | 0 | 1 | 0 | 2 | 9 |
| 1/19 | at Auburn* | 25 | 3-9 | 1-1 | 0-1 | 13 | 2 | 1 | 1 | 0 | 2 | 5 |
| 1/22 | at #25/22 Vanderbilt* | 16 | 1-4 | 1-1 | 0-0 | 6 | 3 | 2 | 1 | 0 | 1 | 2 |
| 1/26 | Ole Miss* | 20 | 2-5 | 0-0 | 0-0 | 4 | 0 | 1 | 0 | 0 | 1 | 4 |
| 1/29 | Mississippi State* | 19 | 1-2 | 0-1 | 1-2 | 4 | 1 | 1 | 1 | 0 | 0 | 3 |
| 2/2 | at #8/8 Tennessee* | 5 | 0-1 | 0-1 | 0-0 | 2 | 1 | 0 | 0 | 0 | 0 | (|
| 2/9 | at Arkansas* | 16 | 2-2 | 0-0 | 0-0 | 0 | 1 | 0 | 3 | 0 | 1 | 4 |
| 2/12 | Florida* | 10 | 2-4 | 0-0 | 0-0 | 1 | 2 | 1 | 0 | 0 | 0 | 4 |
| 2/16 | #18/15 Georgia* | 8 | 0-0 | 0-0 | 0-0 | 1 | 1 | 1 | 1 | 0 | 0 | (|
| 2/19 | at Alabama* | 9 | 0-1 | 0-0 | 0-2 | 0 | 1 | 0 | 2 | 0 | 0 | (|
| 2/23 | at #13/10 Kentucky* | 6 | 0-2 | 0-1 | 0-0 | 0 | 0 | 0 | 2 | 0 | 1 | (|
| 2/26 | Arkansas* | 9 | 0-1 | 0-1 | 0-0 | 0 | 4 | 0 | 0 | 0 | 1 | (|
| 3/1 | vs. Alabama^ | 15 | 1-4 | 0-2 | 2-4 | 3 | 1 | 2 | 2 | 0 | 1 | 4 |
| 3/2 | vs. #16/15 Georgia^ | 2 | 0-1 | 0-1 | 0-0 | 0 | 1 | 0 | 0 | 0 | 0 | (|
| 3/3 | vs. #13/10 Tennessee^ | 7 | 0-3 | 0-0 | 0-0 | 2 | 1 | 0 | 0 | 0 | 0 | (|
| 3/17 | vs. Eastern Michigan! | 16 | 1-2 | 0-1 | 0-0 | 3 | 1 | 1 | 2 | 0 | 0 | 1 |
| 3/19 | at #13/15 Purdue! | 1 | 0-0 | 0-0 | 0-0 | 0 | 0 | 0 | 0 | 0 | 0 | (|
| Totals | | 1 459 | 45-131 | 7-30 | 25-43 | 85 | 49 | 21 | 30 | 7 | 30 | 122 |
| | | 13.5 | .344 | .233 | .581 | 2.5 | | | | | | 3.6 |
| SEC O | nly | 1 236 | 24-55 | 5-11 | 4-9 | 42 | 27 | 9 | 19 | 3 | 14 | 57 |
| | | 14.8 | .436 | .454 | .444 | 2.6 | | | | | | 3.5 |

PF FO

0 21 30 7 30

49

A TO Blk Stl

2011-12 South Carolina Women's Basketball NCAA Tournament Guide

FT FTA

25

Pct

31

43 .581

Off Def Tot Avg

54 85

2.5

Pct

30 .233

Pts Avg

122

Year

2011-12

Career Stats at South Carolina

Avg

13.5

FG FGA

45 131 .344

Pct

3FG FGA

7

GP GS Min

34 1 459



Miscellaneous Stats

| | Career Games | Team Record |
|---------------|--------------|-------------|
| Tm-High Rebs. | 1 | 0-1 |
| Tm-High Asst. | 1 | 1-0 |





5-8 • Senior • Guard • Newark, N.J. • Rend Lake College

- Has played in 30 games this season, including 13 SEC contests and one start
- Netted season-high five points in NCAA second-round win at #13/15 Purdue (March 19), playing just seven
 minutes
- Was a key defender against Arkansas (Feb. 26) as the Gamecocks limited leading scorer C'eira Ricketts to just seven points, all in the first half
- Was a great contributor at Alabama (Feb. 19) with a well-rounded 16 minutes, her most in SEC play this season
- Pulled down a season-best three rebounds at Auburn (Jan. 19)
- Picked up a pair of steals during a 12-0 first-half run against #24/21 Vanderbilt (Jan. 5)
- Tied for team-high honors with a career-high three assists against SC State (Dec. 14)
- Twice swiped a career-high three steals NC State (Dec. 4) and Illinois (Nov. 11)

| Career and Season Highs | | 20 | 11-12 Game-b | y-Ga | am | e _ | | | | | | | | | |
|---|---|--------|----------------------------------|------|---------|------------|------------|------------|--------|--------|--------|--------|--------|--------|----|
| Points | | Date | Opponent | GS M | IN | FG-A | 3FG-A | FT-A | Reb | PF | A | то | В | S | Т |
| Career: 8 vs. High Point, 12/2/09 | Season: 5 at Purdue, 3/19 | 11/11 | at Illinois | | 18 | 2-2 | 0-0 | 0-0 | 2 | 1 | 1 | 0 | 1 | 3 | |
| 0 | | 11/14 | | | 12 | 0-0 | 0-0 | 0-0 | 1 | 0 | 0 | 0 | 1 | 0 | |
| Field Goals | | 11/17 | | | 3 | 1-1 | 0-0 | 1-2 | 2 | 1 | 0 | 1 | 0 | 0 | |
| Career: 3 vs. High Point, 12/2/09 | Season: 2 at Illinois, 11/11 | 11/20 | | | 1 | 0-0 | 0-0 | 0-0 | 0 | 2 | 0 | 0 | 0 | 0 | |
| Field Goal Attempts | Season. 2 at minois, 11/11 | 11/23 | C. of Charleston | | 15 | 0-1 | 0-0 | 3-6 | 2 | 1 | 0 | 1 | 0 | 1 | |
| | <u> </u> | 11/27 | Presbyterian | | 11 | 0-0 | 0-0 | 0-0 | 1 | 0 | 0 | 2 | 0 | 0 | |
| Career: 5 vs. High Point, 12/2/09 | Season: 2, 8x, last, at Purdue, 3/19 | 11/30 | at Xavier | | 0 | | DNP (| | | | | 2 | 0 | | |
| Field Goal Percentage | | 12/4 | at NC State | | 9 | 0-0 | 0-0 | 2-2 | 1 | 2 | 0 | 2 | 0 | 3 | |
| Career: .600 (3-5) vs. High Point, 12/2/09 | Season: 1.00 (2-2), 2x, vs. East. Mich., 3/17 | | Furman SC State | | 9 | 1-2 1-2 | 0-0 1-2 | 0-0 0-0 | 1 | | 0 | 0 | 0 | 0 | |
| | | 12/14 | sc state vs #18/16 N. Carolin | | 15 5 | 0-1 | 1-2 0-0 | 0-0 | 1 | 2 | 3 0 | 2 0 | 0 0 | 0 0 | |
| Free Throws | | 12/18 | Savannah State | 1a | 15 | 0-1 | 0-0 | 3-4 | 3 | 3 | 0 | 2 | 0 | 0 | |
| Career: 4 vs. NC State, 12/13/09 | Season: 3, 3x, vs. Purdue, 3/19 | 12/21 | at Drexel | | 4 | 0-2 | 0-1 | 5-4 0-0 | 0 0 | 3 1 | 0 | 2 | 0 | 1 | |
| Free Throw Attempts | Season: 5, 5x, vs. 1 ardae, 5/17 | 1/1 | Alabama* | | 4 10 | 0-0 | 0-0 | 0-0 | 0 | 0 | 0 | 0 | 0 | 0 | |
| Career: 4 vs. NC State, 12/13/09 | Season: 6 vs. CofC, 11/23 | 1/5 | #24/21 Vanderbilt* | | 6 | 0-0 | 0-0 | 0-0 | 2 | 2 | 0 | 1 | 0 | 2 | |
| | Season: 6 vs. CofC, 11/25 | 1/8 | at Florida* | | 4 | 1-1 | 0-0 | 0-0 | 0 | 0 | 0 | 0 | 0 | 0 | |
| Free Throw Percentage | | 1/12 | at LSU* | | 5 | 0-0 | 0-0 | 2-2 | 1 | Ő | 0 | 0 | 0 | 0 | |
| Career: 1.00 (4-4) vs. NC State, 12/13/09 | Season: 1.00 (2-2), 3x, last at Alabama, 2/19 | 1/12 | #9/8 Kentucky* | | 7 | 0-1 | 0-0 | 0-0 | 1 | 1 | 0 | 0 | 0 | 0 | |
| | | 1/19 | at Auburn* | | 6 | 0-1 | 0-0 | 0-0 | 3 | 1 | Ő | 0 | 0 | 0 | |
| Rebounds | | 1/22 | at #25/22 Vanderbilt* | * | 2 | 0-0 | 0-0 | 0-0 | 0 | 0 | Õ | Õ | 0 | Ő | |
| Career: 5, 2x, last, at Penn State, 11/21/10 | Season: 3, 2x, last at Auburn, 1/19 | 1/26 | Ole Miss* | | 7 | 0-0 | 0-0 | 0-0 | 2 | 0 | 0 | 0 | 0 | 0 | |
| Offensive Rebounds | | 1/29 | Mississippi State* | | 11 | 0-1 | 0-0 | 0-1 | 0 | 1 | 0 | 0 | 0 | 0 | |
| Career: 5 at Penn State, 11/21/10 | Season: 2, 2x, last at Purdue, 3/19 | 2/2 | at #8/8 Tennessee* | | | | DNP (| Coach's | s Deci | sion) | | | | | |
| | Season: 2, 2x, last at Fuldue, 5/19 | 2/9 | at Arkansas | | 9 | 0-0 | 0-0 | 0-0 | 1 | 1 | 0 | 0 | 0 | 0 | |
| Defensive Rebounds | | 2/12 | Florida* | | | | DNP (| Coach's | 5 Deci | sion) | | | | | |
| Career: 3, 2x, last, vs. NC State, 12/12/10 | Season: 2, 3x, last vs. E. Michigan, 3/17 | 2/16 | #18/15 Georgia* | | | | DNP (| Coach's | s Deci | sion) | | | | | |
| | | 2/19 | at Alabama* | | 16 | 1-2 | 0-0 | 2-2 | 2 | 2 | 0 | 1 | 1 | 1 | |
| Assists | | 2/23 | at #13/10 Kentucky* | ¢ | 11 | 1-1 | 0-0 | 0-0 | 0 | 2 | 0 | 1 | 0 | 0 | |
| Career: 3 vs. SC State, 12/14/11 | Season: Same | 2/26 | Arkansas | * | 10 | 0-0 | 0-0 | 0-0 | 1 | 0 | 1 | 0 | 0 | 0 | |
| Steals | | 3/1 | vs. Alabama^ | | 15 | 1-2 | 0-0 | 0-0 | 2 | 2 | 1 | 3 | 0 | 0 | |
| Career: 3, 2x, last, at NC State, 12/4/11 | Season: Same | 3/2 | vs. #16/15 Georgia^ | | 3 | 0-0 | 0-0 | 0-0 | 0 | 0 | 0 | 0 | 0 | 0 | |
| Blocks | Season. Same | 3/3 | vs. #13/10 Tennessee | | 2 | 0-0 | 0-0 | 0-0 | 0 | 0 | 0 | 0 | 0 | 0 | |
| | | 3/17 | vs. Eastern Michigan | ! | 13 | 2-2 | 0-0 | 0-0 | 2 | 0 | 0 | 0 | 1 | 0 | |
| Career: 1, 7x, last, vs. East. Mich., 3/17/12 | Season: 1, 4x, last vs. E. Michigan, 3/17 | 3/19 | at #13/15 Purdue! | | 7 | 1-2 | 0-0 | 3-4 | 2 | 2 | 1 | 0 | 0 | 0 | |
| | | Totals | | | 261 | 12-25 | 1-3 | 16-23 | | 28 | 7 | 16 | 4 | 11 | 4 |
| Minutes | | CEC C | | | 8.7 | .480 | .333 | .696 | | 10 | | | - | | 1 |
| Career: 29 vs. High Point, 12/2/09 | Season: 18 at Illinois, 11/11 | SEC C | nty | 1 | 104 | 3-8 | 0-0 | 4-5 | 13 | 10 | 1 | 3 | 1 | 3 | 1 |
| 0 | • | 1 | | | 8 | .375 | | .800 | 1.0 | | | | | | 0. |

GP GS Min Avg FG FGA Pct 3FG FGA Pct FT FTA Pct Off Def Tot Avg PF FO A TO Blk Stl Pts Avg Year 2009-10 239 9.2 12 .522 2 .000 14 .786 27 0 0 2 5 35 26 2 23 0 11 21 14 35 1.3 8 1.3 3 11 2010-11 223 .200 0 5 9 28 3 8.0 4 20 .000 2 7 .286 15 14 29 1.0 23 0 3 10 0.4 7 2011-12 30 1 261 8.7 12 25 .480 1 3 .333 16 23 .696 13 20 33 1.1 28 0 16 4 11 41 1.4 68.412 10 .100 **48** 97 78 9 27 86 **Career Totals** 723 28 1 29 44 .659 49 1.2 0 10 1.0 84 6 8.6 33

South Carolina's NCAA Tournament History

| 2012 | 2012 No. 5 Seed in Fresno Region • Head Coach: Dawn Staley • Current record: 25-9, 10-6 SEC | | | | | | | | | | |
|------|---|--------|-------|----------------------|-----------|----------|--------------------|--------------|--|--|--|
| Date | Opponent | Result | Score | Site | SC Points | SC Rebs. | Opp. Points | Opp. Rebs. | | | |
| 3/17 | vs. 12 Eastern Michigan | W | 80-48 | West Lafayette, Ind. | 12-Grant | 7-Bruner | 14-Redditt | 12-Watkins | | | |
| 3/25 | at No. 4 Purdue | W | 72-61 | West Lafayette, Ind. | 21-Grant | 8-Welch | 15-Houser | 13-Ostarello | | | |

2003 No. 5 Seed in East Region • Second Round • Head Coach: Susan Walvius • Final record: 23-8; 9-5 SEC

| Date | Opponent | Result | Score | Site | SC Points | SC Rebs. | Opp. Points | Opp. Rebs. |
|------|------------------------|--------|-------|----------------------|-----------|------------|--------------------|------------------|
| 3/23 | vs. No. 12 Chattanooga | W | 68-54 | University Park, Pa. | 18-Ciocan | 14-Ujhelyi | 18-Warfield | 7-Patton |
| 3/25 | at No. 4 Penn State | L | 67-77 | University Park, Pa. | 21-Penn | 9-Penn | 27-Mazzante | 4-Joseph, Wright |

2002 No. 3 Seed in East Region • Elite Eight • Head Coach: Susan Walvius • Final record: 25-7; 10-4 SEC

| Date | Opponent | Result | Score | Site | SC Points | SC Rebs. | Opp. Points | Opp. Rebs. |
|------|------------------|--------|-------|----------------|------------------|----------|----------------|-----------------|
| 3/16 | No. 14 Liberty | W | 69-61 | Columbia, S.C. | 19-Ujhelyi | 14-Penn | 19-Walker | 9-Foreid |
| 3/18 | No. 6 Cincinnati | W | 75-56 | Columbia, S.C. | 21-Geter | 10-Geter | 13-Sharp, King | 8-Wilder |
| 3/23 | vs. No. 7 Drake | W | 79-65 | Raleigh, N.C. | 19-Penn, Gortman | 8-Penn | 20-Bennett | 8-Anderson |
| 3/25 | vs. No. 1 Duke | L | 68-77 | Raleigh, N.C. | 17-Gortman | 9-Penn | 24-Beard | 7-Beard, Tillis |

| 199 | 1991 No. 7 Seed in Mideast Region* • First Round • Head Coach: Nancy Wilson • Final record: 22-9; 12-2 Metro | | | | | | | | | | | |
|------------|--|--------|-------|------------------|-------------|-------------|--------------------|--------------|--|--|--|--|
| Date | Opponent | Result | Score | Site | SC Points | SC Rebs. | Opp. Points | Opp. Rebs. | | | | |
| 3/13 | at No. 10 Vanderbilt | L | 64-73 | Nashville, Tenn. | 27-Williams | 14-Williams | 24-Scholtens | 16-Scholtens | | | | |

| 1990 No. 5 Seed in Mideast Region* • Sweet 16 • Head Coach: Nancy Wilson • Final record: 24-9; 13-1 Metro | | | | | | | | | | |
|---|----------------------|--------|-------|-------------|--------------|----------|------------------------|--|--|--|
| Date | Opponent | Result | Score | Site | SC Points | SC Rebs. | Opp. Points Opp. Rebs. | | | |
| 3/1/1 | No. 12 Bowling Croop | W/ | 03 50 | Columbia SC | 22 Middleton | 11 Hunt | 15 Thompson 7 Bonner | | | |

| Date | Opponent | Result | Score | Site | SC Points | SC Rebs. | Opp. Points | Opp. Rebs. |
|------|-----------------------|--------|-------|-----------------|--------------|-----------|-------------|--------------------|
| 3/14 | No. 12 Bowling Green | W | 93-50 | Columbia, S.C. | 22-Middleton | 11-Hunt | 15-Thompson | 7-Bonner |
| 3/17 | at No. 4 Northwestern | W | 76-67 | Evanston, Ill. | 21-Middleton | 15-Banner | 19-Savage | 7-Savage, Kennelly |
| 3/22 | vs. No. 1 Washington | L | 61-73 | Iowa City, Iowa | 20-Hunt | 10-Hunt | 17-Deden | 10-Deden |
| | | | | | | | | |

1989 No. 6 Seed in Midwest Region* • First Round • Head Coach: Nancy Wilson • Final record: 23-7; 10-2 Metro

| Date | Opponent | Result | Score | Site | SC Points | SC Rebs. | Opp. Points | Opp. Rebs. |
|------|-------------------|--------|-------|----------------|-----------|----------|--------------------|------------|
| 3/15 | No. 11 Tenn. Tech | L | 73-77 | Columbia, S.C. | 31-Hunt | 12-Hunt | 23-Brown | 12-Clayton |

| 198 | 1988 No. 8 Seed in Midwest Region# • Second Round • Head Coach: Nancy Wilson • Final record: 23-11; 10-2 Metro | | | | | | | | | | |
|------|--|--------|-------|----------------|--------------|------------|--------------------|------------|--|--|--|
| Date | Opponent | Result | Score | Site | SC Points | SC Rebs. | Opp. Points | Opp. Rebs. | | | |
| 3/16 | No. 9 Alabama | W | 77-63 | Columbia, S.C. | 21-Middleton | 11-Parker | 22-Vaughn | 12-Heard | | | |
| 3/20 | at No. 1 Texas | L | 58-77 | Austin, Texas | 15-Parker | 10-Hawkins | 19-Wimbish | 9-Conwell | | | |

1986 No. 7 Seed in Mideast Region# • First Round • Head Coach: Nancy Wilson • Final record: 19-11; 9-1 Metro

| Date | Opponent | Result | Score | Site | SC Points | SC Rebs. | Opp. Points | Opp. Rebs. |
|------|------------------------|--------|------------|----------------|-------------|------------|--------------------|--------------|
| 3/12 | No. 10 Middle Tenn. St | t. L | 77-78 (OT) | Columbia, S.C. | 24-Southers | 18-Gilmore | 20-Willbanks | 11-Willbanks |

| 198 | 2 No. 3 in Midwest | t Region | # • Seco | nd Round • Head (| Coach: Terry Ke | lly • Final record: | 23-8 | |
|------|---------------------|----------|----------|-------------------|-----------------|---------------------|--------------------|------------|
| Date | Opponent | Result | Score | Site | SC Points | SC Rebs. | Opp. Points | Opp. Rebs. |
| 3/14 | No. 6 East Carolina | W | 79-54 | Columbia, S.C. | 30-Southers | 19-Southers, Foste | r 14-Denkler | 9-Chaney |
| 3/18 | vs. No. 2 Kentucky | L | 69-73 | Ruston, La. | 23-Foster | 19-Foster | 29-Still | 13-Still |

Field of 40 teams

* Field of 48 teams

Opponents listed with regional seed, not national ranking

South Carolina's NCAA Tournament Game-by-Game NCAA Tournament Line Scores

| | | | | | | | | | | | | | | REBOUNDS | | | | | |
|--------------|----------------------|------|--------|-----|----|------|-----|-------|------|-------|--------|--------------|-------|-------------|---------|----|-----|-----|-----|
| Date | Team | Site | Result | | | OT ' | | FG-A | Pct. | 3FG-A | A Pct. | FT-A | Pct. | Off-Def-Tot | PF | Α | то | Blk | Stl |
| 3/14/82 | South Carolina | Н | W | 34 | 45 | - | 79 | 33-57 | .579 | | | 13-22 | .591 | 50 | 21 | 20 | 25 | 8 | 7 |
| | East Carolina | | | 14 | 40 | - | 54 | 21-75 | .280 | | | 12-22 | .545 | 40 | 23 | 12 | 17 | 0 | 11 |
| 3/18/82 | South Carolina | Ν | L | 34 | 35 | - | 69 | 32-67 | .478 | | _ | 5-9 | .555 | 13-37-50 | 17 | 18 | 26 | 4 | 6 |
| | Kentucky | | | 38 | 35 | - | 73 | 33-74 | .446 | | | 7-16 | .438 | 13-22-35 | 14 | 17 | 12 | 0 | 12 |
| | | | | | | | | | | | | | | | | | | | |
| 3/12/86 | South Carolina | Н | L (OT) | 35 | 31 | 11 | 77 | 32-70 | .457 | | | 13-20 | .650 | 48 | 18 | 22 | 16 | 3 | 9 |
| | Middle Tennessee Sta | ite | | 28 | 38 | 12 | 78 | 35-79 | .443 | | | 8-17 | .471 | 48 | 22 | 20 | 15 | 4 | 8 |
| | | | | | | | | | | | | | | | | | | | |
| 3/16/88 | South Carolina | Н | W | 34 | 43 | - | 77 | 24-44 | .545 | 1-3 | .333 | 28-45 | .622 | 13-31-44 | 17 | 18 | 22 | | 10 |
| | Alabama | | | 22 | 41 | - | 63 | 26-72 | .361 | 2-12 | .167 | 9-21 | .429 | 21-22-43 | 31 | 11 | 19 | 0 | 14 |
| 3/20/88 | South Carolina | А | L | 30 | 28 | - | 58 | 25-65 | .385 | 0-4 | .000 | 8-12 | .667 | 21-24-45 | 19 | 7 | 24 | 2 | 7 |
| | Texas | | | 34 | 43 | - | 77 | 32-68 | .471 | 0-0 | | 13-24 | .542 | 15-21-36 | 15 | 11 | 13 | 3 | 13 |
| | | | | | | | | | | | | | | | | | | | |
| 3/15/89 | South Carolina | Н | L | 49 | 24 | - | 73 | 28-58 | .483 | 3-9 | .333 | 14-17 | .824 | 12-17-29 | 16 | 21 | 16 | 4 | 8 |
| | Tennessee Tech | | | 38 | 39 | - | 77 | 34-67 | .504 | 1-3 | .333 | 8-13 | .615 | 16-24-40 | 15 | 15 | 21 | 1 | 9 |
| 2/1//22 | 0 1 0 h | | | (2 | | | | | | · - | | | | 0.05 (0 | | | | | |
| 3/14/90 | South Carolina | Н | W | 42 | 51 | - | 93 | 36-60 | .600 | 4-7 | .571 | 17-23 | .739 | 8-35-43 | 16 | 23 | 20 | 3 | 13 |
| <u>- / /</u> | Bowling Green | | | 22 | 28 | - | 50 | 19-65 | .292 | 0-7 | .000 | 12-16 | .750 | 11-22-33 | 16 | 12 | 25 | 0 | 10 |
| 3/17/90 | South Carolina | А | W | 38 | 38 | - | 76 | 32-67 | .478 | 5-5 | 1.000 | 7-12 | .583 | 13-26-39 | 15 | 7 | 13 | 0 | 5 |
| | Northwestern | | | 32 | 35 | - | 67 | 28-60 | .467 | 0-2 | .000 | 11-14 | .786 | 9-25-34 | 17 | 15 | 11 | 0 | 6 |
| 3/22/90 | South Carolina | Ν | L | 26 | 35 | - | 61 | 25-66 | .378 | 1-6 | .167 | 10-16 | .625 | 18-16-34 | 13 | 8 | 21 | 0 | 10 |
| | Washington | | | 29 | 44 | - | 73 | 32-59 | .542 | 1-3 | .333 | 8-10 | .800 | 11-27-38 | 17 | 9 | 17 | 3 | 9 |
| 2/12/01 | C I C I | • | T | 21 | 22 | | () | 26.64 | 40(| 6 10 | 222 | 0.12 | (15 | 15 25 40 | 20 | 12 | 1.4 | 1 | |
| 3/13/91 | South Carolina | А | L | 31 | 33 | - | 64 | 26-64 | .406 | 4-18 | .222 | 8-13 | .615 | 15-25-40 | 20 | 13 | 14 | 1 | 4 |
| | Vanderbilt | | | 25 | 48 | - | 73 | 26-62 | .419 | 3-14 | .214 | 18-23 | .783 | 13-29-42 | 12 | 16 | 10 | 5 | 6 |
| 3/16/02 | South Carolina | Н | W | 41 | 28 | _ | 69 | 26-64 | .406 | 4-16 | .250 | 13-23 | .565 | 19-28-47 | 16 | 22 | 19 | 3 | 10 |
| 5/10/02 | Liberty | 11 | vv | 29 | 32 | _ | 61 | 20-04 | .375 | 2-11 | .182 | 11-15 | .733 | 16-28-44 | 19 | 10 | 19 | 3 | 7 |
| 3/18/02 | South Carolina | Н | W | 29 | 48 | _ | 75 | 29-66 | .439 | 4-12 | .333 | 13-17 | .765 | 14-30-44 | 13 | 19 | 12 | 5 | 9 |
| 5/10/02 | Cincinnati | 11 | vv | 24 | 32 | _ | 56 | 20-62 | .323 | 8-19 | .421 | 8-9 | .889 | 13-26-39 | 13 | 9 | 12 | 2 | 3 |
| 3/23/02 | South Carolina | N | W | 39 | 40 | _ | 79 | 31-66 | .470 | 7-15 | .467 | 10-15 | .667 | 20-17-37 | 14 | 20 | 12 | 1 | 16 |
| 5125102 | Drake | 19 | vv | 23 | 42 | _ | 65 | 24-50 | .480 | 6-18 | .333 | 11-14 | .786 | 11-18-29 | 11 | 15 | 21 | 3 | 6 |
| 3/25/02 | South Carolina | N | L | 23 | 46 | _ | 68 | 30-68 | .441 | 4-10 | .400 | 4-6 | .667 | 11-18-29 | 20 | 13 | 16 | 1 | 12 |
| 5125102 | Duke | IN | L | 35 | 40 | _ | 77 | 28-58 | .441 | 3-10 | .300 | 4-0 18-24 | .750 | 9-26-35 | 20 9 | 19 | 16 | 9 | 7 |
| | Duke | | | 55 | 42 | | // | 20-30 | .405 | 5-10 | .300 | 10-24 | ./)0 | 9-20-33 | 9 | 19 | 14 | 9 | |
| 3/23/03 | South Carolina | N | W | 35 | 33 | _ | 68 | 24-61 | .393 | 6-28 | .214 | 14-18 | .778 | 18-29-47 | 17 | 15 | 20 | 3 | 7 |
| 5125105 | Chattanooga | 11 | | 32 | 22 | _ | 54 | 21-60 | .350 | 4-20 | .200 | 8-13 | .615 | 11-20-31 | 15 | 16 | 17 | 0 | 12 |
| 3/25/03 | South Carolina | А | L | 23 | 44 | _ | 67 | 23-57 | .404 | 6-18 | .333 | 15-20 | .750 | 13-28-41 | 19 | 15 | 22 | 3 | 8 |
| 5125105 | Penn State | 11 | - | 37 | 40 | _ | 77 | 30-60 | .500 | 7-18 | .389 | 10-16 | .625 | 7-23-30 | 19 | 21 | 13 | 2 | 14 |
| | - Shir Otate | | | 51 | 10 | | , / | 50 00 | .,00 | , 10 | | 10 10 | | , 25 50 | 1/ | 21 | 15 | | |
| 3/17/12 | South Carolina | N | W | 39 | 41 | _ | 80 | 32-60 | .533 | 5-19 | .263 | 11-14 | .786 | 11-27-38 | 18 | 22 | 17 | 11 | 11 |
| | Eastern Michigan | | | 23 | 25 | _ | 48 | 16-60 | .267 | 0-3 | .000 | 16-22 | .727 | 16-20-36 | 12 | 10 | 17 | 3 | 6 |
| 3/19/12 | South Carolina | A | W | 33 | 39 | _ | 72 | 28-57 | .491 | 6-16 | .375 | 10-20 | .500 | 10-20-30 | 15 | 11 | 12 | 2 | 11 |
| | Purdue | | | 26 | 35 | _ | 61 | 22-56 | .393 | 4-10 | .400 | 13-17 | .765 | 16-24-40 | 21 | 16 | 20 | 5 | 6 |
| | | | | | | | | 22 90 | | 1.10 | | 10 17 | ., 0) | 10 21 10 | | 10 | | | |

South Carolina NCAA Tournament Records

| Individual | Team |
|--|---|
| 31 by Beth Hunt vs. Tennessee Tech, 3/15/89 | 93 vs. Bowling Green, 3/14/90 |
| | 58 at Texas, 3/20/88 |
| | 43 (93-50) vs. Bowling Green, 3/14/90 |
| | 19 (58-77) at Texas, 3/20/88 |
| 13 by Brantley Southers vs. East Carolina, 3/14/82 | 36 vs. Bowling Green, 3/14/90 |
| 23 by Brantley Southers vs. Middle Tennessee State, 3/12/86 | 70 vs. Middle Tennessee State, 3/12/86 |
| .800 (8-10) by Jocelyn Penn at Penn State, 3/25/03 | .600 (36-60) vs. Bowling Green, 3/14/90 |
| 5 by Karen Middleton at Northwestern, 3/17/90 | 7 vs. Drake, 3/23/02 |
| 12 by Karen Middleton at Vanderbilt, 3/13/91 | 28 vs. Chattanooga, 3/23/03 |
| 1.000 (5-5) by Karen Middleton at Northwestern, 3/17/90 | 1.000 (5-5) at Northwestern, 3/17/90 |
| 9 by Teresa Geter vs. Cincinnati, 3/18/02 | 28 vs. Alabama, 3/16/88 |
| by Beth Hunt vs. Tennessee Tech, 3/15/89 | |
| 13 by Martha Parker vs. Alabama, 3/16/88 | 45 vs. Alabama, 3/16/88 |
| .900 (9-10) by Teresa Geter vs. Cincinnati, 3/18/02 by Beth Hunt vs. Tennessee Tech, 3/15/89 | .824 (14-17) vs. Tennessee Tech, 3/15/89 |
| 19 by Sheila Foster vs. Kentucky, 3/18/82 | 50 vs. Kentucky, 3/18/82 |
| by Sheila Foster vs. East Carolina, 3/14/82 | vs. East Carolina, 3/14/82 |
| by Brantley Southers vs. East Carolina, 3/14/82 | |
| 9 by Martha Parker vs. Tennessee Tech, 3/15/89 | 23 vs. Bowling Green, 3/14/90 |
| 5 by Elem Ibiam vs. Eastern Michigan, 3/17/12 | 11 vs. Eastern Michigan, 3/17/12 |
| 6 by Jocelyn Penn vs. Drake, 3/23/02 | 16 vs. Drake, 3/23/02 |
| | |
| by Monica Williams vs. Alabama, 3/16/88 | |
| Individual | Team |
| | Team 78 by Middle Tennessee State, 3/12/86 |
| Individual | |
| Individual | 78 by Middle Tennessee State, 3/12/86 |
| Individual 29 by Valerie Still, Kentucky, 3/18/82 | 78 by Middle Tennessee State, 3/12/86 48 by Eastern Michigan, 3/17/12 |
| Individual 29 by Valerie Still, Kentucky, 3/18/82 12 by Valerie Still, Kentucky, 3/18/82 | 78 by Middle Tennessee State, 3/12/86 48 by Eastern Michigan, 3/17/12 |
| Individual 29 by Valerie Still, Kentucky, 3/18/82 12 by Valerie Still, Kentucky, 3/18/82 by Wendy Scholtens, Vanderbilt, 3/13/91 | 78 by Middle Tennessee State, 3/12/86 48 by Eastern Michigan, 3/17/12 35 by Middle Tennessee State, 3/12/86 |
| Individual 29 by Valerie Still, Kentucky, 3/18/82 12 by Valerie Still, Kentucky, 3/18/82 by Wendy Scholtens, Vanderbilt, 3/13/91 23 by Angela Brown, Tennessee Tech, 3/15/89 | 78 by Middle Tennessee State, 3/12/86 48 by Eastern Michigan, 3/17/12 35 by Middle Tennessee State, 3/12/86 |
| Individual 29 by Valerie Still, Kentucky, 3/18/82 12 by Valerie Still, Kentucky, 3/18/82 by Wendy Scholtens, Vanderbilt, 3/13/91 23 by Angela Brown, Tennessee Tech, 3/15/89 by Valerie Still, Kentucky, 3/18/82 .818 (9-11) Carla Bennett, Drake, 3/23/02 4 by Kelly Mazzante, Penn State, 3/25/03 | 78 by Middle Tennessee State, 3/12/86 48 by Eastern Michigan, 3/17/12 35 by Middle Tennessee State, 3/12/86 79 by Middle Tennessee State, 3/12/86 |
| Individual 29 by Valerie Still, Kentucky, 3/18/82 12 by Valerie Still, Kentucky, 3/18/82 by Wendy Scholtens, Vanderbilt, 3/13/91 23 by Angela Brown, Tennessee Tech, 3/15/89 by Valerie Still, Kentucky, 3/18/82 .818 (9-11) Carla Bennett, Drake, 3/23/02 | 78 by Middle Tennessee State, 3/12/86 48 by Eastern Michigan, 3/17/12 35 by Middle Tennessee State, 3/12/86 79 by Middle Tennessee State, 3/12/86 .542 (32-59) by Washington, 3/22/90 8 by Cincinnati, 3/18/02 20 by Chattanooga, 3/23/03 |
| Individual29 by Valerie Still, Kentucky, 3/18/8212 by Valerie Still, Kentucky, 3/18/82by Wendy Scholtens, Vanderbilt, 3/13/9123 by Angela Brown, Tennessee Tech, 3/15/89by Valerie Still, Kentucky, 3/18/82.818 (9-11) Carla Bennett, Drake, 3/23/024 by Kelly Mazzante, Penn State, 3/25/038 by Tracey Rutledge, Alabama, 3/23/86.600 (3-5) by Krista Gingrich, Duke, 3/25/02 | 78 by Middle Tennessee State, 3/12/86 48 by Eastern Michigan, 3/17/12 35 by Middle Tennessee State, 3/12/86 79 by Middle Tennessee State, 3/12/86 .542 (32-59) by Washington, 3/22/90 8 by Cincinnati, 3/18/02 20 by Chattanooga, 3/23/03 .421 (8-19) by Cincinnati, 3/18/02 |
| Individual29 by Valerie Still, Kentucky, 3/18/8212 by Valerie Still, Kentucky, 3/18/82by Wendy Scholtens, Vanderbilt, 3/13/9123 by Angela Brown, Tennessee Tech, 3/15/89by Valerie Still, Kentucky, 3/18/82.818 (9-11) Carla Bennett, Drake, 3/23/024 by Kelly Mazzante, Penn State, 3/25/038 by Tracey Rutledge, Alabama, 3/23/86 | 78 by Middle Tennessee State, 3/12/86 48 by Eastern Michigan, 3/17/12 35 by Middle Tennessee State, 3/12/86 79 by Middle Tennessee State, 3/12/86 .542 (32-59) by Washington, 3/22/90 8 by Cincinnati, 3/18/02 20 by Chattanooga, 3/23/03 |
| Individual29 by Valerie Still, Kentucky, 3/18/8212 by Valerie Still, Kentucky, 3/18/82by Wendy Scholtens, Vanderbilt, 3/13/9123 by Angela Brown, Tennessee Tech, 3/15/89by Valerie Still, Kentucky, 3/18/82.818 (9-11) Carla Bennett, Drake, 3/23/024 by Kelly Mazzante, Penn State, 3/25/038 by Tracey Rutledge, Alabama, 3/23/86.600 (3-5) by Krista Gingrich, Duke, 3/25/028 by Stephanie Walker, Liberty, 3/16/02 | 78 by Middle Tennessee State, 3/12/86 48 by Eastern Michigan, 3/17/12 35 by Middle Tennessee State, 3/12/86 79 by Middle Tennessee State, 3/12/86 .542 (32-59) by Washington, 3/22/90 8 by Cincinnati, 3/18/02 20 by Chattanooga, 3/23/03 .421 (8-19) by Cincinnati, 3/18/02 18 by Duke, 3/25/02 by Vanderbilt, 3/13/91 |
| Individual29 by Valerie Still, Kentucky, 3/18/8212 by Valerie Still, Kentucky, 3/18/82by Wendy Scholtens, Vanderbilt, 3/13/9123 by Angela Brown, Tennessee Tech, 3/15/89by Valerie Still, Kentucky, 3/18/82.818 (9-11) Carla Bennett, Drake, 3/23/024 by Kelly Mazzante, Penn State, 3/25/038 by Tracey Rutledge, Alabama, 3/23/86.600 (3-5) by Krista Gingrich, Duke, 3/25/02 | 78 by Middle Tennessee State, 3/12/86 48 by Eastern Michigan, 3/17/12 35 by Middle Tennessee State, 3/12/86 79 by Middle Tennessee State, 3/12/86 .542 (32-59) by Washington, 3/22/90 8 by Cincinnati, 3/18/02 20 by Chattanooga, 3/23/03 .421 (8-19) by Cincinnati, 3/18/02 18 by Duke, 3/25/02 |
| Individual29 by Valerie Still, Kentucky, 3/18/8212 by Valerie Still, Kentucky, 3/18/8212 by Valerie Still, Kentucky, 3/18/8223 by Angela Brown, Tennessee Tech, 3/15/89 by Valerie Still, Kentucky, 3/18/82.818 (9-11) Carla Bennett, Drake, 3/23/024 by Kelly Mazzante, Penn State, 3/25/03 8 by Tracey Rutledge, Alabama, 3/23/86 .600 (3-5) by Krista Gingrich, Duke, 3/25/02 8 by Stephanie Walker, Liberty, 3/16/0210 by Valerie Still, Kentucky, 3/18/82 | 78 by Middle Tennessee State, 3/12/86 48 by Eastern Michigan, 3/17/12 35 by Middle Tennessee State, 3/12/86 79 by Middle Tennessee State, 3/12/86 .542 (32-59) by Washington, 3/22/90 8 by Cincinnati, 3/18/02 20 by Chattanooga, 3/23/03 .421 (8-19) by Cincinnati, 3/18/02 18 by Duke, 3/25/02 by Vanderbilt, 3/13/91 24 by Duke, 3/25/02 by Texas, 3/20/88 |
| Individual29 by Valerie Still, Kentucky, 3/18/8212 by Valerie Still, Kentucky, 3/18/82by Wendy Scholtens, Vanderbilt, 3/13/9123 by Angela Brown, Tennessee Tech, 3/15/89 by Valerie Still, Kentucky, 3/18/82.818 (9-11) Carla Bennett, Drake, 3/23/024 by Kelly Mazzante, Penn State, 3/25/03 8 by Tracey Rutledge, Alabama, 3/23/86.600 (3-5) by Krista Gingrich, Duke, 3/25/02 8 by Stephanie Walker, Liberty, 3/16/0210 by Valerie Still, Kentucky, 3/18/82.889 (8-9) by Stephanie Walker, Liberty, 3/16/02 | 78 by Middle Tennessee State, 3/12/86 48 by Eastern Michigan, 3/17/12 35 by Middle Tennessee State, 3/12/86 79 by Middle Tennessee State, 3/12/86 .542 (32-59) by Washington, 3/22/90 8 by Cincinnati, 3/18/02 20 by Chattanooga, 3/23/03 .421 (8-19) by Cincinnati, 3/18/02 18 by Duke, 3/25/02 by Vanderbilt, 3/13/91 24 by Duke, 3/25/02 by Texas, 3/20/88 .800 (8-10) by Washington, 3/22/90 |
| Individual29 by Valerie Still, Kentucky, 3/18/8212 by Valerie Still, Kentucky, 3/18/8212 by Valerie Still, Kentucky, 3/18/8223 by Angela Brown, Tennessee Tech, 3/15/89 by Valerie Still, Kentucky, 3/18/82.818 (9-11) Carla Bennett, Drake, 3/23/024 by Kelly Mazzante, Penn State, 3/25/038 by Tracey Rutledge, Alabama, 3/23/86.600 (3-5) by Krista Gingrich, Duke, 3/25/028 by Stephanie Walker, Liberty, 3/16/0210 by Valerie Still, Kentucky, 3/18/82.889 (8-9) by Stephanie Walker, Liberty, 3/16/0216 by Wendy Scholtens, Vanderbilt, 3/13/91 | 78 by Middle Tennessee State, 3/12/86 48 by Eastern Michigan, 3/17/12 35 by Middle Tennessee State, 3/12/86 79 by Middle Tennessee State, 3/12/86 .542 (32-59) by Washington, 3/22/90 8 by Cincinnati, 3/18/02 20 by Chattanooga, 3/23/03 .421 (8-19) by Cincinnati, 3/18/02 18 by Duke, 3/25/02 by Vanderbilt, 3/13/91 24 by Duke, 3/25/02 by Texas, 3/20/88 .800 (8-10) by Washington, 3/22/90 48 by Middle Tennessee State, 3/12/86 |
| Individual29 by Valerie Still, Kentucky, 3/18/8212 by Valerie Still, Kentucky, 3/18/8212 by Valerie Still, Kentucky, 3/18/8223 by Angela Brown, Tennessee Tech, 3/15/89by Valerie Still, Kentucky, 3/18/82.818 (9-11) Carla Bennett, Drake, 3/23/024 by Kelly Mazzante, Penn State, 3/25/038 by Tracey Rutledge, Alabama, 3/23/86.600 (3-5) by Krista Gingrich, Duke, 3/25/028 by Stephanie Walker, Liberty, 3/16/0210 by Valerie Still, Kentucky, 3/18/82.889 (8-9) by Stephanie Walker, Liberty, 3/16/0216 by Wendy Scholtens, Vanderbilt, 3/13/918 by Jess Strom, Penn State, 3/25/03 | 78 by Middle Tennessee State, 3/12/86 48 by Eastern Michigan, 3/17/12 35 by Middle Tennessee State, 3/12/86 79 by Middle Tennessee State, 3/12/86 .542 (32-59) by Washington, 3/22/90 8 by Cincinnati, 3/18/02 20 by Chattanooga, 3/23/03 .421 (8-19) by Cincinnati, 3/18/02 18 by Duke, 3/25/02 by Vanderbilt, 3/13/91 24 by Duke, 3/25/02 by Texas, 3/20/88 .800 (8-10) by Washington, 3/22/90 48 by Middle Tennessee State, 3/12/86 21 by Penn State, 3/25/03 |
| Individual29 by Valerie Still, Kentucky, 3/18/8212 by Valerie Still, Kentucky, 3/18/8212 by Valerie Still, Kentucky, 3/18/82by Wendy Scholtens, Vanderbilt, 3/13/9123 by Angela Brown, Tennessee Tech, 3/15/89by Valerie Still, Kentucky, 3/18/82.818 (9-11) Carla Bennett, Drake, 3/23/024 by Kelly Mazzante, Penn State, 3/25/038 by Tracey Rutledge, Alabama, 3/23/86.600 (3-5) by Krista Gingrich, Duke, 3/25/028 by Stephanie Walker, Liberty, 3/16/0210 by Valerie Still, Kentucky, 3/18/82.889 (8-9) by Stephanie Walker, Liberty, 3/16/0216 by Wendy Scholtens, Vanderbilt, 3/13/918 by Jess Strom, Penn State, 3/25/034 by Michele Matyasovsky, Duke, 3/25/02 | 78 by Middle Tennessee State, 3/12/86 48 by Eastern Michigan, 3/17/12 35 by Middle Tennessee State, 3/12/86 79 by Middle Tennessee State, 3/12/86 .542 (32-59) by Washington, 3/22/90 8 by Cincinnati, 3/18/02 20 by Chattanooga, 3/23/03 .421 (8-19) by Cincinnati, 3/18/02 18 by Duke, 3/25/02 by Vanderbilt, 3/13/91 24 by Duke, 3/25/02 by Texas, 3/20/88 .800 (8-10) by Washington, 3/22/90 48 by Middle Tennessee State, 3/12/86 21 by Penn State, 3/25/03 9 by Duke, 3/25/02 |
| Individual29 by Valerie Still, Kentucky, 3/18/8212 by Valerie Still, Kentucky, 3/18/82by Wendy Scholtens, Vanderbilt, 3/13/9123 by Angela Brown, Tennessee Tech, 3/15/89 by Valerie Still, Kentucky, 3/18/82.818 (9-11) Carla Bennett, Drake, 3/23/024 by Kelly Mazzante, Penn State, 3/25/038 by Tracey Rutledge, Alabama, 3/23/86.600 (3-5) by Krista Gingrich, Duke, 3/25/028 by Stephanie Walker, Liberty, 3/16/0210 by Valerie Still, Kentucky, 3/18/82.889 (8-9) by Stephanie Walker, Liberty, 3/16/0216 by Wendy Scholtens, Vanderbilt, 3/13/918 by Jess Strom, Penn State, 3/25/034 by Michele Matyasovsky, Duke, 3/25/025 by Tanisha Wright, Penn State, 3/25/03 | 78 by Middle Tennessee State, 3/12/86 48 by Eastern Michigan, 3/17/12 35 by Middle Tennessee State, 3/12/86 79 by Middle Tennessee State, 3/12/86 .542 (32-59) by Washington, 3/22/90 8 by Cincinnati, 3/18/02 20 by Chattanooga, 3/23/03 .421 (8-19) by Cincinnati, 3/18/02 18 by Duke, 3/25/02 by Vanderbilt, 3/13/91 24 by Duke, 3/25/02 by Texas, 3/20/88 .800 (8-10) by Washington, 3/22/90 48 by Middle Tennessee State, 3/12/86 21 by Penn State, 3/25/03 9 by Duke, 3/25/02 14 by Penn State, 3/25/03 |
| Individual29 by Valerie Still, Kentucky, 3/18/8212 by Valerie Still, Kentucky, 3/18/8212 by Valerie Still, Kentucky, 3/18/82by Wendy Scholtens, Vanderbilt, 3/13/9123 by Angela Brown, Tennessee Tech, 3/15/89by Valerie Still, Kentucky, 3/18/82.818 (9-11) Carla Bennett, Drake, 3/23/024 by Kelly Mazzante, Penn State, 3/25/038 by Tracey Rutledge, Alabama, 3/23/86.600 (3-5) by Krista Gingrich, Duke, 3/25/028 by Stephanie Walker, Liberty, 3/16/0210 by Valerie Still, Kentucky, 3/18/82.889 (8-9) by Stephanie Walker, Liberty, 3/16/0216 by Wendy Scholtens, Vanderbilt, 3/13/918 by Jess Strom, Penn State, 3/25/034 by Michele Matyasovsky, Duke, 3/25/02 | 78 by Middle Tennessee State, 3/12/86 48 by Eastern Michigan, 3/17/12 35 by Middle Tennessee State, 3/12/86 79 by Middle Tennessee State, 3/12/86 .542 (32-59) by Washington, 3/22/90 8 by Cincinnati, 3/18/02 20 by Chattanooga, 3/23/03 .421 (8-19) by Cincinnati, 3/18/02 18 by Duke, 3/25/02 by Vanderbilt, 3/13/91 24 by Duke, 3/25/02 by Texas, 3/20/88 .800 (8-10) by Washington, 3/22/90 48 by Middle Tennessee State, 3/12/86 21 by Penn State, 3/25/03 9 by Duke, 3/25/02 |
| | 31 by Beth Hunt vs. Tennessee Tech, 3/15/89 13 by Brantley Southers vs. East Carolina, 3/14/82 23 by Brantley Southers vs. Middle Tennessee State, 3/12/86 .800 (8-10) by Jocelyn Penn at Penn State, 3/25/03 5 by Karen Middleton at Northwestern, 3/17/90 12 by Karen Middleton at Northwestern, 3/13/91 1.000 (5-5) by Karen Middleton at Northwestern, 3/17/90 9 by Teresa Geter vs. Cincinnati, 3/18/02 by Beth Hunt vs. Tennessee Tech, 3/15/89 13 by Martha Parker vs. Alabama, 3/16/88 .900 (9-10) by Teresa Geter vs. Cincinnati, 3/18/02 by Sheila Foster vs. East Carolina, 3/14/82 by Sheila Foster vs. East Carolina, 3/14/82 9 by Martha Parker vs. Tennessee Tech, 3/15/89 5 by Elem Ibiam vs. Eastern Michigan, 3/17/12 6 by Jocelyn Penn vs. Drake, 3/23/02 |