



2012-2013 Women's Golf Media Guide



SCHEDULE/QUICK FACTS/CONTENTS

THE TEAM

Schedule/Quick Facts)
Roster	3
Head Coach Kalen Anderson4-5	;
Director of Golf Puggy Blackmon6	3

2011-12 IN REVIEW

2011-12 Results	7
Tournament-by-Tournament	8-12
2012 NCAA Championship	
Statistical Breakdown	
Individual Results	14

TABLE OF CONTENTS

2012 NCAA Regional Champions15 2010 NCAA Regional Champions16

HISTORY & RECORDS

NCAA Regional History	17
NCAA Championship History	
2002 SEC Champions	19
Conference History	
Year-by-Year Results	22-24
All-Americans	
All-Conference	
Academic Honors	27-28

Team Records29-30Individual Records31-32All-Time Individual Stats33-37Gamecocks in the Pros38

2012-13 SCHEDULE

Dates	Event	Course (Location)
Sept. 9-11	Cougar Classic	Yeamans Hall Club (Hanahan, S.C.)
Oct. 5-7	NCAA Fall Preview	Georgia Golf Course (Athens, Ga.)
Oct. 12-14	Tar Heel Invitational	UNC Finley Golf Course (Chapel Hill, N.C.)
Oct. 26-28	The Landfall Tradition	Country Club of Landfall (Wilmington, N.C.)
Feb. 10-12	UCF Challenge	RedTail Golf Club (Sorrento, Fla.)
March 8-10	Darius Rucker Intercollegiate	Long Cove Club (Hilton Head Island, S.C.)
March 29-31	Bryan National Collegiate	Bryan Park Golf Course (Greensboro, N.C.)
April 12-14	Ping ASU Invitational	ASU Karsten Golf Course (Tempe, Ariz.)
April 19-21	SEC Championship	Greystone Golf Club (Birmingham, Ala.)
May 9-11	NCAA Regionals	TBA*
May 21-24	NCAA Championship	Georgia Golf Course (Athens, Ga.)

* NCAA Regional Sites:

- Auburn University Club in Auburn, Ala.
- OU Golf Course in Norman, Okla.
- Stanford Golf Course in Stanford, Calif.

QUICK FACTS

Location	Columbia, S.C.
Enrollment	
Founded	
Team Name	Gamecocks
President	Dr. Harris Pastides
Faculty Representative	Dr. Zach Kelehear
Athletics Director	Ray Tanner
Colors	Garnet (PMS 202C), Black
	Southeastern
Home Course	Cobblestone Park

COACHING STAFF

Head Coach	
	6th Year (Duke, 2001)
Dir. of Golf/Asst. Coach	Puggy Blackmon
18th Year	(Carson-Newman, 1973)

PROGRAM HISTORY

12
19
4
16
1 (2002)

TEAM INFORMATION

2012 SEC Finish	5th/12
2012 NCAA Regional Finish	1st/24
2012 NCAA Champ. Finish	5th/24
Letterwinners R/L.	
Newcomers	5

MEDIA RELATIONS

Media Relations Director	Steve Fink
Asst. SID/Golf Contact	Justin Holt
E-mail	N/A
Office	
Cell	
Media Relations Fax	
Official Website	GamecocksOnline.com
Twitter	@GamecockWGolf



2012-2013 SOUTH CAROLINA GAMECOCKS



From left to right: Assistant coach/director of golf Puggy Blackmon, Kaitlin Matheson, Chelsey Couch, Samantha Swinehart, Karoline Woie, Justine Dreher, Sarah Schmelzel, Meredith Swanson, Mary Fran Hillow, Suzie Lee and head coach Kalen Harris.

2012-13 ROSTER

Name	Class	Hometown	Last School
Chelsey Couch	Freshman	Ware Shoals, S.C.	Ware Shoals HS
Justine Dreher	Sophomre	Valbonne, France	Lycée Audiberti
Mary Fran Hillow	Freshman	Orlando, Fla.	Lake Highland Prep
Suzie Lee	Junior	East Northport, N.Y.	Commack HS
Kaitlin Matheson	Freshman	Easley, S.C.	Wren HS
Sarah Schmelzel	Freshman	Phoenix, Ariz.	Xavier Prep
Meredith Swanson	Senior	Roanoke, Va.	Hidden Valley HS
Samantha Swinehart	Junior	Lancaster, Ohio	Lancaster HS
Karoline Woie	Freshman	Stavanger, Norway	Wang Toppidrett HS

Head Coach: Kalen Harris - 6th year at South Carolina (Duke, 2001) **Director of Golf:** Puggy Blackmon - 18th year at South Carolina (Carson-Newman, 1973)

COACHING STAFF

SOUTH CAROLINA WOMEN'S GOLF



Kalen Harris enters her sixth year as the head coach of the South Carolina women's golf team on the heels of three straight NCAA Championship appearances and the 2012 NCAA East Regional title, the program's second in three years.

South Carolina tabbed Harris to mentor its program in January 2008. She joined the Gamecocks after two years as an assistant at Duke, where she had an All-American career as a

player, and a four-year stint as a professional on the FUTURES Tour. And her philosophy on coaching has led to immediate success for the Carolina program.

"I am dedicated to building a championship program at the University of South Carolina," Harris said. "The Gamecock women's golf team is committed to achieving

"I am dedicated to building a championship program at the University of South Carolina. The Gamecock women's golf team is committed to achieving shortgame and scoring game excellence, and our much of our practice time reflects this goal. I also place a strong emphasis on building individual relationships and finding what motivates players on an individual level. I focus on individual skill development within a competitive, supportive team environment. I bring intensity to practices and training, while also creating a structure that allows players to lead a balanced life as a student-athlete."

Kalen Harris Head Coach :: Duke, 2001 :: 6th year at South Carolina

--- Kalen Harris

short-game and scoring game excellence, and our much of our practice time reflects this goal. I also place a strong emphasis on building individual relationships and finding what motivates players on an individual level. I focus on individual skill development within a competitive, supportive team environment. I bring intensity to practices and training, while also creating a structure that allows players to lead a balanced life as a student-athlete.

In five seasons at South Carolina, Harris has overseen a seamless, successful transition from the previous coaching staff, highlighted by the program's first regional title at the 2010 NCAA East Regional. In addition, two players have earned All-America accolades, equaling the number of All-Americans in program history prior to her arrival. Under Harris, the Gamecocks have won two NCAA East Regional titles and have advanced to four NCAA Championships in five seasons; the program had appeared in the NCAA Championship a total of eight times since 1980 before her arrival in 2008.



The Harris File

Coaching Career

2008-present: Head Coach, University of South Carolina 2006-07: Assistant Coach, Duke University

Instructional Background

2001-present: Instructor, Private clients and various clinics

Playing Career

2001-05: FUTURES Tour, LPGA Qualifying School 2000: Competed in U.S. Women's Open 1997-2001: Duke women's golf team

Playing Accolades

NGCA Second-Team All-American (2000) All-Atlantic Coast Conference (1999, 2000, 2001) ACC Co-Rookie of the Year (1998) Academic All-America (1999, 2000, 2001) Liz Murphey Intercollegiate Individual Champion (2001) NCAA Team National Champion (1999) ACC Team Champion (2001, 2000, 1999, 1998)

Education

Bachelor of arts in psychology, certificate in markets and management, Duke University, 2001

Personal

Given Name: Kalen Marie Anderson Born: August 8, 1978 in St. Paul, Minn. High School: Edina High in Edina, Minn.



COACHING STAFF

Last season Harris guided the Gamecocks to new heights as Carolina claimed the 2012 NCAA East Regional title in State College, Pa., and went on to finish fifth at the NCAA Championship in Franklin, Tenn., which is the best finish in program history at the national championship. Katie Burnett led the way with a fifth-place showing, the best ever by a Gamecock at the event. Burnett wrapped up her career with a scoring average of 74.18, which ranks first all-time at South Carolina, as she earned second team All-America honors from both Golfweek and the National Golf Coaches Association.


What was thought to be a rebuilding year in 2011 - one junior, two sophomores and three freshmen comprised the entire Carolina roster - turned into unforeseen success as the Gamecocks battled through being shipped to the West Coast for their NCAA Regional to finish in sixth place and earn their third NCAA Championship berth in four years. Suzie Lee and Samantha Swinehart led the charge at the West Regional in Auburn, Wash., tying for 15th place after battling through cold, wind and rain for three days. The team would finish in 18th place at the NCAA Championships in College Station, Texas, setting the stage for what could be a very strong 2011-12 campaign.

The 2010 season was a banner year for Harris and the Gamecocks, capped by the team's second NCAA Championship appearance in three years where they earned a tie for 14th place. This followed Burnett's and the Gamecocks' triumph at the NCAA East Regional in Greenville, N.C., where Burnett earned medalist honors in leading Carolina to its first regional title.

In 2009, her first full season at Carolina, the team grew together as the season progressed and earned a spot in the NCAA East Regional in Gainesville, Fla. Highlighting the year was Benedicte Toumpsin's tie for medalist honors at the LSU Golf Classic and the emergence of a freshman star in Burnett.

Her first season in 2008, Harris guided the Gamecocks into the NCAA Championship for the first time since 2003. Team leader Toumpsin earned third-team All-America status from Golfweek and an honorable mention All-America nod from the National Golf Coaches Association, becoming South Carolina's first All-American since Kristy McPherson earned the honor for the third time in her career in 2003.

Harris joined the staff of Duke's Hall of Fame head coach Dan Brooks in the spring of 2006 and helped the Blue Devils to their second-straight national title. Duke went on to add a third title in 2007. Duke also claimed back-to-back Atlantic Coast Conference championships in her time on staff. Harris was the designated coach during source to remain and sour four Blue Devils or All America status in 2006



As a player at Duke, Harris was a three-time All-ACC selection. She earned second-team All-America status in 2000 and was part of Duke's first national championship team in 1999.

during several tournaments and saw four Blue Devils earn All-America status in 2006, including three first-team selections.

"In coaching, we work on skills and techniques during practice, so when we get to tournament play, my major role is to help players keep a positive attitude and stay in the right frame of mind to let their hard work and talent shine," Harris said. "In addition to being a resource to help players make smart decisions during competition, I like to use humor to keep them loose while also pushing them toward productivity."

Outside of tournament play, Harris focused on short game, course management and mental coaching with her players. She helped three-time All-ACC selection Jennifer Pandolfi raise her short game from 431st in the nation in December 2005 to 84th in April 2007, while her chipping stats improved from 341st to 15th over the same period. Additionally, Harris helped personalize fitness plans for players and actively participated in team workouts.

Off the course, Harris was just as involved with shaping college players. At Duke, she assisted in arranging community service opportunities and monitored academic progress. She designed practices and skill sets, arranged team travel, ordered and managed equipment and uniforms, and assisted in fundraising projects for the Blue Devils. Harris also worked hard as a recruiter, evaluating top-ranked prospects on the state, national and international level. Organizing and leading recruiting visits, she helped the Blue Devils land the top golfer in the class of 2008.

"I am extremely grateful to have had the opportunity to be mentored by Coach Brooks and be part of an elite program both as a player and a coach," Harris said. "My many experiences at Duke have taught me how to keep players motivated, excited about golf and focused on attaining their goals. I will draw on that experience to help build South Carolina women's golf into a championship program."

Prior to her start in coaching, Harris played golf professionally from 2001 through 2005. She played a total of 56 events on the FUTURES Tour, recording her best finish at the 2002 Florida Hospital FUTURES Golf Classic in SeBring, Fla., where she tied for fourth. Harris also participated in four LPGA Qualifying Schools and played in the 2000 U.S. Women's Open. While playing, she also worked to network and generate sponsorships to support her career, raising \$120,000 of capital.

Harris kicked off her college career by earning Atlantic Coast Conference co-Rookie of the Year honors in 1998. Playing in the NCAA Championship all four years of her career, she helped the Blue Devils to their first national title in 1999, finishing 12th in the individual standings. She captured All-ACC and Academic All-America honors that year, a feat she would repeat over the remaining two years of her career. With the nation's top-rated total short game in 2000, Harris picked up second-team All-America status. Finishing ninth in the NCAA Regional in 2000, she was the Blue Devils' top finisher at the NCAA Championship, claiming 21st place. In all, Harris collected 16 top-10 finishes in her career, including the individual title in the 2001 Liz Murphey Intercollegiate.

A native of Edina, Minn., Harris earned her bachelor's degree in psychology with a certificate in markets and management from Duke in 2001. She is engaged to Deuce Harris of Durham, N.C., a former wrestler at Duke University.



COACHING STAFF



Puggy Blackmon

Director of Golf :: Carson-Newman, 1973 :: 18th year at South Carolina

After 12 seasons at the helm of the South Carolina men's golf program, Puggy Blackmon was named director of golf in July 2007. Blackmon, who was inducted to the Golf Coaches' Association of America Hall of Fame in 2005, is now the unifying presence for Carolina golf, sharing his wealth of knowledge with both the men's and women's teams. His experience building both successful teams and players will help both teams continue to improve and compete at a national level.

As a head coach, Blackmon steered his teams to 23 straight trips to NCAA postseason, including all 12 seasons he coached the Gamecocks. At South Carolina, eight of his 12 NCAA Regional berths resulted in NCAA Championship appearances. South Carolina golf won nine team tournament titles in Blackmon's tenure, including the 2007 NCAA West Regional. The Gamecocks have spent a considerable amount of time in the national polls, including a No. 3 national ranking in 1999 and fourth in 2000.

Under Blackmon's tutelage, Gamecocks captured 11 individual titles, including five from All-American Kyle Thompson. Six golfers earned 10 All-America honors, and 11 Gamecocks were named to 17 All-Southeastern Conference first or second teams. Blackmon also coached two SEC Freshmen of the Year (Mark Anderson, 2005 and Eric Ecker, 1998) and an SEC Scholar-Athlete of the Year (West Streib, 2005).

In Blackmon's final season at the helm of the men's program, the team celebrated with a victory at the 2007 NCAA West Regional, during which the team's total of 820 shattered the school record for a 54-hole tournament by 25 strokes. In arguably the most important event of the season, Blackmon's golfers posted just two scores over par among the 15 rounds played. George Bryan IV led the way en route to PING All-Southeast Region and honorable mention All-America honors at season's end.

Blackmon's players excelled academically as well. The men's golf team posted the highest team grade point average of any of the school's men's programs for three consecutive semesters in the spring of 2005, fall of 2005 and spring of 2006. Former Gamecock Lars Cederqvist was named a 2000 Academic All-American as a senior after maintaining a 4.0 in mechanical engineering throughout his collegiate career. Eight different golfers have earned 10 GCAA All-America Scholar honors while 40 players have been named to the SEC Academic Honor Roll.

In addition to serving as director of golf at South Carolina, Blackmon serves as swing coach for PGA and LPGA Tour players David Duval, Kyle Thompson and Clarissa Childs. Before coming to Carolina on June 5, 1995, Blackmon coached Georgia Tech to five Atlantic Coast Conference Championships, 11-consecutive NCAA Championship appearances and 34 team tournament titles.

During his 12-year tenure at Georgia Tech, Blackmon built the Yellow Jacket program into one of the most successful and dominant in college golf. At that time, only six other college golf programs had matched his program's 11 straight trips to the NCAA Tournament. Blackmon's Tech squad finished runner-up at the 1993 NCAA Championship, and he led the Rambling Wreck to five top-seven national finishes. His Georgia Tech teams either won or finished second in the ACC Championship nine times.

A four-time ACC Coach of the Year (1984, 1985, 1992, 1993), three of Blackmon's former golfers finished second at the NCAA Championships, and his players at South Carolina and Georgia Tech combined for 31 individual tournament crowns. Blackmon coached 31 All-Americans at Tech and Carolina and two national players of the year in the 1990s at Tech. Duval, a four-time All-American, was the 1993 National Player of the Year, while Stewart Cink, one of the brightest young stars in the professional ranks, was named the 1995 National Player of the Year.

Blackmon has coached 30 All-SEC or All-ACC performers in his tenure, while five of those individuals -- Bob McDonnell (1985), David Duval (1991, 1993), Mikko Rantanen (1994) and Eric Ecker (1998) -- were conference medalists. The Yellow Jackets won the ACC team title in 1985, 1991, 1992, 1993 and 1994, while Carolina was runner up by one stroke at the 1998 SEC Championship - USC's best finish ever. In addition, Blackmon coached his teams at 43 tournament titles and finished his coaching career with a streak of 23 straight postseason appearances at Carolina and Georgia Tech.

Blackmon has also proven to be an effective fundraiser, which is a role he has expanded as director of golf. At Carolina, Blackmon has orchestrated and raised funds for the Wardle Golf House, South Carolina's state of the art teaching facility, and a complete renovation of the on-campus short-game facility. His creation of Cock N' Fire and Head Ball Coach wines have raised over \$250,000 for the purchase of a conversion van and two mini-vans for the team's travel. Blackmon also spearheaded the efforts that raised \$1.2 million for endowment of his team's scholarships at Georgia Tech.

Born William Dempsey Blackmon III on Dec. 9, 1950 in Beaufort, S.C., he is a 1969 graduate of Ridgeland High School. Blackmon played collegiately at Carson-Newman College, where he received his bachelor of arts in business administration in 1973. He was chosen one of the Outstanding College Athletes of America in 1971 and 1973. After receiving his master of science in economics from Clemson in 1977, Blackmon worked for six years in the golf resort operations and development field in Florida.

Blackmon and his wife, Gail, also a Ridgeland native, have three children: a daughter, Ashley, and two sons, Jordan and Tate. Ashley, a South Carolina and Medical School at South Carolina graduate, is a physician in Columbia and is married to Jared Jones. Jordan is a recent USC graduate, and Tate, is a recent graduate of Blythewood High School.



Puggy Blackmon and Benedicte Toumpsin at the 2009 SEC Championship at Cobblestone Park.



2011-12 REVIEW

2011-12 TEAM RESULTS

Date	Tournament	Team Score	Finish	Low Individual	Score	Low Individual Finish
Sept. 11-13	Cougar Classic	307-283-279=869 (+5)	10th/22	Katie Burnett	73-66-74=213 (-3)	T9th/117
<u>Oct. 7-9</u>	Tar Heel Invitational	289-299-294=882 (+18)	11th/18	Katie Burnett	68-73-78=219 (+3)	T21st/95
Oct. 21-23	SEC/Pac 12 Challenge	310-305-293=908 (+44)	17th/23	K. Burnett/S. Swinehart	224 (+8)	T44th/120
Oct. 28-30	The Landfall Tradition	307-314-301=922 (+58)	4th/18	Katie Burnett	76-76-72=224 (+8)	T4th/88
Feb. 12-14	UCF Challenge	290-299-300=889 (+25)	7th/18	Katie Burnett	74-72-73=219 (+3)	T14th/99
March 2-4	Darius Rucker Intercollegiate	303-301=604 (+36)	8th/15	Katie Burnett	72-71=143 (+1)	6th/81
March 30-Apr	il 1 Liz Murphy Collegiate Classic	285-292-298=875 (+11)	5th/18	Katie Burnett	70-70-72=212 (-4)	5th/90
April 6-8	Bryan National Collegiate	292-300-302=894 (+30)	6th/17	Katie Burnett	70-78-71=219 (+3)	T5th/93
April 20-22	SEC Championship	315-308-313=936 (+72)	6th/12	K. Burnett/J. Dreher	230 (+14)	T12th/60
May 10-12	NCAA East Regional	288-294-291=873 (+9)	1st/24	Katie Burnett	72-71-73=216 (E)	T3rd/126
May 22-25	NCAA Championship	302-281-300-293=1176 (+24)	5th/24	Katie Burnett	74-67-74-73=288 (E)	5th/126

2011-12 INDIVIDUAL STATISTICS

Name	Tourn.	Rounds	Low 54	Low 18	Par/Better	Top 5	Top 10	Top 20	Strokes	Avg.
Katie Burnett	11	33	212	66	13	5	7	9	2407	72.94
Justine Dreher	8	24	221	68	2	0	0	3	1812	75.50
Katie Rose Higgins	7	20	221	67	1	0	0	0	1552	77.60
Suzie Lee	6	18	223	68	3	0	0	0	1375	76.39
Amanda Strang	11	33	220	69	6	0	1	2	2480	75.15
Meredith Swanson	11	33	214	68	9	0	1	2	2509	76.03
Samantha Swinehart	8	23	224	71	2	0	0	0	1782	77.48
TEAM	11	33	869	279	36	5	9	16	9828	297.82



The 2011-12 Gamecocks put together one of the most successful sesaons in school history, winning the NCAA East Regional and claiming fifth at the NCAA Championship. Front row from left: Katie Burnett, Katie Rose Higgins, Meredith Swanson, Suzie Lee. Back row from left: Assistant coach/director of golf Puggy Blackmon, Amanda Strang, Justine Dreher, Samantha Swinehart and head coach Kalen Harris.



Cougar Classic Yeamans Hall Club Sept. 11-13, 2011 • Hanahan, S.C. Par 72 • 6,210 Yards 10th of 22

TEAM SCORES

1.	LSU	280-291-277=848	-16
2.	North Carolina	285-282-286=853	-11
3.	Florida	284-284-288=856	-8
T4.	Georgia	295-286-283=864	Е
T4.	North Carolina State	287-290-287=864	Е
6.	Vanderbilt	290-291-284=865	+1
T7.	Alabama	287-294-286=867	+3
T7.	Duke	292-293-282=867	+3
T7.	Tennessee	289-292-286=867	+3
10.	South Carolina	307-283-279=869	+5
11.	Mississippi	296-287-293=876	+12
12.	Miami	302-303-292=897	+33
13.	Furman	301-302-295=898	+34
14.	Maryland	299-305-297=901	+37
15.	Wake Forest	307-300-297=904	+40
16.	Charleston	293-309-304=906	+42
T17.		305-301-305=911	+47
T17.		308-304-299=911	+47
19.	UNCG	305-312-298=915	+51
20.	Wisconsin	308-315-293=916	+52
21.	Richmond	315-321-307=943	+79
22.	Charleston Southern	320-323-316=959	+95
	INDIVID	DUAL MEDALIST	
Austi	n Ernst, LSU	67-69-67=203	-13
	C/	MECOCKS	
Т9.	Katie Burnett	73-66-74=213	-3
T12.	Meredith Swanson	77-69-68=214	-2
T44.	Amanda Strang	78-73-70=221	+5
T44.	Katie Rose Higgins	79-75-67=221	+5
T92.	Samantha Swinehart	79-82-74=235	+19
102.	camantia cominimati	10 02 11 200	110

HANAHAN, S.C. - South Carolina had three golfers post scores under par on Tuesday in the final round of the Cougar Classic on its way to setting the record for the lowest round in school history with a 279 (-9) at Yeamans Hall Club. The Gamecocks finished the tournament with a three-round total of 869 (+5) to claim 10th place in the 22-team field.

South Carolina's score of 279 broke the previous school record by three strokes, which was set in the second round of the 2002 Southeastern Conference Championship. It also tied for the second lowest round in Cougar Classic history. The Gamecocks' tournament total was the fourth best 54-hole total in program history.

Sophomore Katie Rose Higgins posted South Carolina's lowest score of the round with a careerbest 67 (-5), tying Burnett and three former Gamecocks for the third lowest round in school history. Higgins' three-round total of 221 (+5) left her in a tie for 44th.

After posting a career-low 69 in the second round, South Carolina junior Meredith Swanson was at it again on Tuesday. Swanson fired the ninth-best round in Gamecock history with a 4-under 68. She finished the tournament in a tie for 12th with a three-day score of 214 (-2), which is tied for the 10th best 54-hole total in school history.

Senior Katie Burnett finished in the top 10 for the eighth time in her career as her final-round 74 (+2) moved her into a tie for ninth with a three-day total of 213 (-3). Burnett's 54-hole score is tied for the eighth best in program history. South Carolina's third round under par came from junior Amanda Strang, who carded a 2-under 70 for her lowest round of the tournament. Sophomore Samantha Swinehart turned in her best round of the event with a 74 (+2).

Tar Heel Invitational UNC Finley Golf Course Oct. 7-9, 2011 • Chapel Hill, N.C. Par 72 • 6,285 Yards 11th of 18

TEAM SCORES				
1.	LSU	284-285-287=856	-8	
2.	Alabama	281-288-291=860	-4	
3.	Auburn	287-290-284=861	-3	
4.	North Carolina	290-286-286=862	-2	
5.	North Carolina State	291-289-289=869	+5	
T6.	Tennessee	293-290-287=870	+6	
T6.	Georgia	295-286-289=870	+6	
T8.	Michigan State	291-291-295=877	+13	
T8.	Wake Forest	284-297-296=877	+13	
10.	Duke	298-287-294=879	+15	
11.	South Carolina	289-299-294=882	+18	
T12.	Louisville	296-296-292=884	+20	
T12.	Virginia	297-292-295=884	+20	
14.	Tulane	295-300-293=888	+24	
15.	Arkansas	300-302-288=890	+26	
16.	Chattanooga	307-297-293=897	+33	
17.	Coastal Carolina	304-296-301=901	+37	
18.	Notre Dame	307-305-297=909	+45	
INDIVIDUAL MEDALIST				

ואטוע	IDUAL IMEDALIJI	
Marta Sanz, Auburn	69-70-68=207	-9
	GAMECOCKS	
T21. Katie Burnett	68-73-78=219	+3
T37. Meredith Swanson	71-79-72=222	+6
T44. Suzie Lee	73-77-73=223	+7
T55. Katie Rose Higgins	77-74-74=225	+9
T73. Amanda Strang	77-75-75=227	+11
*T37. Justine Dreher	77-68-77=222	+6
*Played as an individual		

CHAPEL HILL, N.C. - The South Carolina women's golf team posted a final-round 294 (+6) on Sunday to finish in 11th place at the Tar Heel Invitational at the UNC Finley Golf Course. The Gamecocks concluded the tournament with a three-day score of 882 (+18).

Junior Meredith Swanson bounced back from a 79 on Saturday to lead the way for South Carolina in the final round. Swanson carded an even-par 72 and finished the tournament in a tie for 37th with a score of 222 (+6).

Senior Katie Burnett claimed the highest finished for the Gamecocks despite a final-round 78 (+6) as she tied for 21st with a score of 219 (+3).

Sophomore Suzie Lee shaved four strokes off her second-round score to shoot 1-over 73 on Sunday. Lee's three-day score of 223 (+7) left her in a tie for 44th.

Sophomore Katie Rose Higgins carded her second-consecutive round of 74 (+2) to wrap up the tournament in a tie for 55th with a score of 225 (+9), while junior Amanda Strang recorded a 75 (+3) on Sunday to tie for 73rd with a 227 (+11).

Freshman Justine Dreher played the event as an individual and turned in a final-round 77 (+5). Dreher, whose round of 68 on Saturday was the lowest round ever by a South Carolina freshman, finished the tournament in a tie for 37th with a score of 222 (+6).

LSU claimed the team title with a three-day score of 856 (-8), followed by Alabama (860), Auburn (861), host North Carolina (862) and North Carolina State (869). Auburn's Marta Sanz fired a final-round 68 (-4) to win medalist honors by a stroke with a three-round total of 207 (-9).



SEC/Pac-12 Challenge Holston Hills Country Club Oct. 21-23, 2011 • Knoxville, Tenn. Par 72 • 6,447 Yards 17th of 23

TEAM SCORES

1.	Alabama	284-289-292=865	+1
2.	UCLA	281-297-291=869	+5
3.	Auburn	296-286-297=879	+15
T4.	Southern California	298-295-287=880	+16
T4.	Tennessee	291-292-297=880	+16
6.	Vanderbilt	296-290-301=887	+23
7.	Georgia	305-292-291=888	+24
8.	Florida	298-299-296=893	+29
9.	Arizona	296-303-295=894	+30
T10.	Arizona State	300-301-294=895	+31
T10.	Washington	295-301-299=895	+31
12.	Oregon	301-300-295=896	+32
13.	Mississippi	301-294-303=898	+34
14.	Colorado	295-301-303=899	+35
15.	LSU	307-295-298=900	+36
16.	California	299-302-300=901	+37
17.	South Carolina	310-305-293=908	+44
18.	Stanford	300-308-301=909	+45
19.	Arkansas	303-303-304=910	+46
20.	Kentucky	312-303-298=913	+49
21.	Oregon State	313-300-308=921	+57
22.	Washington State	312-309-307=928	+64
23.	Mississippi State	317-310-305=932	+68
	INDIVID	UAL MEDALIST	
Step	hanie Meadow, Alabama		-5
	GA	MECOCKS	
	Katie Burnett	76-75-73=224	+8
	Samantha Swinehart	78-75-71=224	+8
	Amanda Strang	77-74-76=227	+11
T87.	Meredith Swanson	79-81-73=233	+17

KNOXVILLE, Tenn. - The South Carolina women's golf team saved its best round for Sunday

80-81-77=238

80-78-82=240

at the SEC/Pac-12 Challenge as it shot a 293 (+5) in the final round at Holston Hills Country Club. The Gamecocks improved 17 strokes from their first-round score and 12 from the second round to wrap up the tournament in 17th place with a three-day total of 908 (+44). Carolina's score was the fifth lowest of the day in the 23-team field.

Sophomore Samantha Swinehart posted a season-low 71 (-1) to lead the Gamecocks on the final day. She recorded three birdies, two bogeys and 13 pars to finish the tournament tied for 44th with a score of 224 (+8).

Senior Katie Burnett also tied for 44th with a score of 224 (+8) after carding a final-round 73 (+1). Junior Amanda Strang was Carolina's next highest finisher as she shot a 76 (+4) on Sunday to finish tied for 59th with a score of 227 (+11). Junior Meredith Swanson recorded her best round of the tournament with a 1-over 73, while sophornore Katie Rose Higgins turned in a 77 (+5). Sophornore Suzie Lee, who played as an individual, shot an 82 (+10).

Alabama held off defending national champion UCLA to win the tournament with a score of 865 (+1). The Bruins claimed second with a three-round total of 869 (+5), followed by Auburn (879), Tennessee (880) and Southern California (880). The SEC won the conference competition with a three-round average of 896.1 compared to the Pac-12's average of 898.8.

Landfall Tradition Country Club of Landfall (Nicklaus) Oct. 28-30, 2011 • Wilmington, N.C. Par 72 • 6,208 Yards 4th of 18

	TEAM SCORES				
1.	Purdue	304-303-297=904	+40		
2.	Auburn	297-312-309=918	+54		
3.	Ohio State	308-311-300=919	+55		
4.	South Carolina	307-314-301=922	+58		
T5.	Iowa State	315-306-302=923	+59		
T5.	Michigan State	312-308-303=923	+59		
7.	Duke	314-303-307=924	+60		
T8.	North Carolina	306-313-313=932	+68		
T8.	North Carolina State	311-313-308=932	+68		
T10.	Florida State	315-309-310=934	+70		
T10.	Notre Dame	306-314-314=934	+70		
T10.		311-315-308=934	+70		
13.	Virginia	321-312-305=938	+74		
14.	Mississippi	315-321-307=943	+79		
15.	Tulane	317-316-315=948	+84		
16.	Northwestern	320-316-314=950	+86		
17.	Chattanooga	309-328-318=955	+91		
18.	UNCW	322-319-328=969	+105		
Daula		UAL MEDALIST	0		
Paula	i Reto, Purdue	71-77-70=218	+2		
GAMECOCKS					

GAMECOCKS				
T4.	Katie Burnett	76-76-72=224	+8	
	Amanda Strang	75-79-79=233	+17	
T34.	Samantha Swinehart	81-80-74=235	+19	
T39.	Meredith Swanson	78-79-79=236	+20	
T39.	Katie Rose Higgins	78-82-76=236	+20	

WILMINGTON, N.C. - The South Carolina women's golf team wrapped up its fall schedule with a strong performance on Sunday in the third round at the Landfall Tradition. The Gamecocks shot a 301 (+13) at the Country Club of Landfall's Jack Nicklaus Course to climb four spots to finish the event in fourth place with a score of 922 (+58).

South Carolina finished 18 strokes back of tournament champion Purdue (904) and just four strokes behind second-place Auburn (918). The fourth-place showing is the Gamecocks' best this season.

South Carolina senior Katie Burnett added another top five finish to her list of career accomplishments as she shot a final-round 72 (E) to end the tournament tied for fourth with a score of 224 (+8). Burnett now has four top five finishes as a Gamecock. The Brunswick, Ga., native started the day on the seventh hole and birdied No. 9 to move to 1-under early. After recording 13 straight pars, Burnett birdied the fifth to go to 2-under but she double bogeyed her final hole, the sixth, to end the day at even.

Junior Amanda Strang was Carolina's next highest finisher as she shot a final-round 79 (+7) to tie for 29th with a three-day total of 233 (+17).

Sophomore Samantha Swinehart posted her best round of the tournament with a 2-over 74 to tie for 34th with a score of 235 (+19). Swinehart recorded double bogey on her second hole of the day but she finished strong by playing even par the rest of the way.

Sophomore Katie Rose Higgins and junior Meredith Swanson carded rounds of 76 (+4) and 79 (+7), respectively, to tie for 39th with a score of 236 (+20).

Purdue's Paula Reto fired a 2-under 70 on Sunday to win medalist honors with a score of 218 (+2).

T100. Katie Rose Higgins

*Played as an individual

*T105. Suzie Lee

+22

+24



UCF Challenge RedTail Golf Club Feb. 12-14, 2012 • Sorrento, Fla. Par 72 • 6,319 Yards 7th of 18

TEAM SCORES

1.	Auburn	285 284 294 863	-1
2.	Baylor	284 285 296 865	+1
3.	Tulane	287 289 290 866	+2
4.	UCF	295 282 296 873	+9
5.	Augusta State	286 293 300 879	+15
6.	South Florida	292 291 300 883	+19
7.	South Carolina	290 299 300 889	+25
8.	Kentucky	297 297 296 890	+26
9.	Texas	292 306 293 891	+27
10.	Kennesaw State	300 295 305 900	+36
11.	Miami	301 297 308 906	+42
12.	UTSA	299 300 311 910	+46
13.	Memphis	300 304 308 912	+48
T14.	Coastal Carolina	303 308 304 915	+51
T14.	Mississippi State	308 299 308 915	+51
16.	Kansas	306 302 309 917	+53
17.	Georgia State	302 310 312 924	+60
18.	Minnesota	310 301 318 929	+65

INDIVIDUAL MEDALIST

Victoria Trapani, Auburn	68-72-73=213	-3
	GAMECOCKS	
T14. Katie Burnett	74-72-73=219	+3
T38. Samantha Swinehar	t 72-75-77=224	+8
T38. Amanda Strang	73-75-76=224	+8
T43. Suzie Lee	71-77-77=225	+9
T43. Justine Dreher	74-77-74=225	+9
*T32. Meredith Swanson	75-72-76=223	+7
*Played as an individual		

SORRENTO, Fla. - On what proved to be a tough scoring day, the South Carolina women's golf team shot a final-round 300 (+12) at RedTail Golf Club on Tuesday afternoon to wrap up the UCF Challenge in seventh place with a three-round total of 889 (+25).

After several teams posted red numbers the first two days, not a single team was below par on Tuesday, and only four individuals carded rounds under par. Cold temperatures and windy conditions left the field battling for low numbers.

Senior Katie Burnett led the way for the Gamecocks for the second straight day as she posted a final-round 73 (+1) to move seven spots up the leaderboard to finish tied for 14th with a score of 219 (+3). The Brunswick, Ga., native began her day at hole No. 6 with a bogey but she recovered with birdies on holes 10 and 12 to move to 1-under. After recording pars on the next six holes, Burnett struggled down the stretch with bogeys on No. 1 and No. 5 to finish the day at 1-over.

Junior Meredith Swanson, who played as an individual, carded a 76 (+4) to finish the tournament tied for 32nd with a score of 223 (+7). Swanson was 2-over through 17 holes but she recorded her first double bogey of tournament on the final hole to close out the day at 4-over.

Sophomore Samantha Swinehart and junior Amanda Strang finished tied for 38th with a score of 224 (+8). Swinehart carded a final-round 77 (+77), while Strang turned in a 76 (+4).

Freshman Justine Dreher bounced back from Monday's 77 to shoot a 2-over 74 on Tuesday. Dreher recorded one birdie, three bogeys and 14 pars on the day to finish the tournament in a tie for 43rd with a three-round score of 225 (+9). Sophomore Suzie Lee joined Dreher in the group tied for 43rd after shooting 5-over 77.

No. 3 Auburn swept the team and individual honors. The Tigers won the tournament with a three-round total of 863 (-1), while Auburn's Victoria Trapani claimed medalist honors with a score of 213 (-3).

Darius Rucker Intercollegiate Long Cove Club March 2-4, 2012 • Hilton Head Island, S.C. Par 71 • 6,160 Yards 8th of 15

TEAM SCORES 1. Alabama 288-283=571 +3 2. North Carolina 292-290=582 +14 3. Vanderbilt 299-294=593 +254. UCF 297-299=596 +28 5. Virginia 297-301=598 +306. Georgia 297-303=600 +32 7. TCU 301-301=602 +348. South Carolina 303-301=604 +36 T9. Tennessee 305-303=608 +40Wake Forest 302-306=608 +40T9. T11. Texas 305-312=617 +49T11. Arkansas 305-312=617 +4913. Notre Dame 301-319=620 +5214. Coastal Carolina 307-314=621 +53 15. USC - Beaufort 327-333=660 +92

INDIVIDU	JAL MEDALISTS	
Stephanie Meadow, Alabama	67-70=137	-5
GA	MECOCKS	
6. Katie Burnett	72-71=143	+1
T20. Justine Dreher	77-73=150	+8
T60. Suzie Lee	80-78=158	+16
T62. Samantha Swinehart	80-79=159	+17
T62. Meredith Swanson	74-85=159	+17
*T49. Amanda Strang	75-81=156	+14
*T68. Katie Rose Higgins	80-80=160	+18
*Played as an individual		

HILTON HEAD ISLAND, S.C. - he South Carolina women's golf team shot a final-round 301 (+17) on Sunday to finish in eighth place in the inaugural Darius Rucker Intercollegiate at Long Cove Club.

The Gamecocks posted a two-round score of 604 (+36) for the event, which was shortened to 36 holes after severe storms postponed the second round on Saturday.

The golfers struggled to put up low numbers during all three days of competition, as only six rounds under par were posted on the weekend. Burnett had a stellar day to lead the Gamecocks as she recorded 14 pars, two birdies and two bogeys to card an even-par 71. Burnett wrapped up the tournament in sixth place with a two-round score of 143 (+1), which is her eighth career top-10 finish. Her weekend total also lowers her career scoring average to 74.37, which ranks first all-time at Carolina.

Dreher earned the first top-20 finish of her career as she carded a 2-over 73 to tie for 20th with a two-round score of 150 (+8). Her round consisted of three birdies, three bogeys, a double bogey and 11 pars.

Sophomore Suzie Lee tied for 60th with a two-round total of 158 (+16) after carding a final-round 78 (+7), while junior Meredith Swanson and sophomore Samantha Swinehart tied for 62nd with a score of 159 (+17). Swanson shot 85 (+14) on Sunday, and Swinehart turned in a 79 (+8).

Junior Amanda Strang and sophomore Katie Rose Higgins played as individuals for the Gamecocks and finished tied for 49th and tied for 68th, respectively. Strang posted an 81(+10) on Sunday, while Higgins turned in an 80 (+9).

Second-ranked Alabama claimed the team title by 11 strokes with a score of 571 (+3). North Carolina took second with a 582, followed by Vanderbilt (593), UCF (596) and Virginia (598).

Alabama's Stephanie Meadow won medalist honors after posting two rounds under par. Meadow shot a 1-under 70 on Sunday and finished the tournament with a total of 137 (-5).



Liz Murphey Collegiate Classic University of Georgia Golf Course March 30-April 1, 2012 • Athens, Ga. Par 72 • 6,335 Yards 5th of 18

TEAM SCORES

Alabama	278-287-289=854	-10
Georgia	284-289-293=866	+2
Florida	286-298-283=867	+3
Virginia	287-297-289=873	+9
South Carolina	285-292-298=875	+11
Purdue	293-289-296=878	+14
Auburn	297-292-290=879	+15
Michigan State	296-291-294=881	+17
Arkansas	305-291-290=886	+22
Notre Dame	301-292-299=892	+28
Oklahoma	296-304-295=895	+31
Wake Forest	302-297-297=896	+32
Florida State	296-304-297=897	+33
Kent State	293-306-302=901	+37
Denver		+43
Augusta State	311-308-303=922	+58
Missouri	305-310-310=925	+61
Georgia (B)	308-316-311=935	+71
INDIVI	DUAL MEDALIST	
fer Kirby, Alabama	66-72-71=209	-7
G	AMECOCKS	
Katie Burnett	70-70-72=212	-4
Meredith Swanson	71-69-74=214	-2
Amanda Strang	69-78-76=223	+7
Katie Rose Higgins	75-75-81=231	+15
	Georgia Florida Virginia South Carolina Purdue Auburn Michigan State Arkansas Notre Dame Oklahoma Wake Forest Florida State Kent State Denver Augusta State Missouri Georgia (B) INDIVII fer Kirby, Alabama K atie Burnett Meredith Swanson Amanda Strang	Georgia 284-289-293=866 Florida 286-298-283=867 Virginia 287-297-289=873 South Carolina 285-292-298=875 Purdue 293-289-296=878 Auburn 297-292-290=879 Michigan State 296-291-294=881 Arkansas 305-291-290=886 Notre Dame 301-292-299=892 Oklahoma 296-304-295=895 Wake Forest 302-297-297=896 Florida State 296-304-297=897 Kent State 293-306-302=901 Denver 303-305-299=907 Augusta State 311-308-303=922 Missouri 305-310-310=925 Georgia (B) 308-316-311=935 GAMECOCKS Katie Burnett 70-70-72=212 Meredith Swanson 71-69-74=214 Amanda Strang 69-78-76=223

ATHENS, Ga. - The South Carolina women's golf team shot a final-round 298 (+10) on Sunday to finish in fifth place at the Liz Murphey Collegiate Classic at the University of Georgia Golf Course. The Gamecocks wrapped up the tournament with a three-day total of 875 (+11), giving Carolina

77-84-76=237

78-76-80=234

its best finish at the Liz Murphey Classic since a fourth-place showing at the event in 2002.

Senior Katie Burnett continued her steady play from the first two rounds by posting an even-par 72 to lead the Gamecocks on Sunday. Burnett claimed fifth place with a score of 212 (-4), which is the eighth-lowest 54-hole score in school history. She recorded four birdies, four bogeys and 10 pars for the round and she recorded 11 birdies and never scored worse than a bogey on the weekend.

Junior Meredith Swanson carded a 2-over 74 on Sunday to earn the first top-10 finish of her career as she tied for 10th place with a score of 214 (-2). Swanson struggled to a 4-over 39 on the front nine but she settled down and closed out the round in strong fashion, making two birdies and seven pars on the back nine to finish the round at 2-over.

Junior Amanda Strang and sophomore Samantha Swinehart each shot a 4-over 76. Strang finished in a tie for 33rd with a score of 223 (+7), while Swinehart tied for 85th with a total of 237 (+21). Sophomore Katie Rose Higgins turned in an 81 (+9) and finished in a tie for 66th with a score of 231 (+15).

Freshman Justine Dreher, who played as an individual, posted an 80 (+8) to finish in a tie for 75th.

Second-ranked Alabama shot a 1-over 289 to hold onto the lead and win the tournament with a score of 854 (-10). Host Georgia placed second with a score of 866 (+1), followed by Florida (867) and Virginia (873). Alabama's Jennifer Kirby led wire-to-wire to claim medalist honors with a 209 (-7).

Bryan National Collegiate Bryan Park Golf and Enrichment Center April 6-8, 2012 • Greensboro, N.C. Par 72 • 6,323 Yards 6th of 17

TEAM SCORES

T1.	Tennessee (Won Playoff)	293-291-298=882	+18
T1.	Duke	298-295-289=882	+18
3.	Florida State	297-289-303=889	+25
T4.	Ohio State	297-294-301=892	+28
T4.	North Carolina	301-289-302=892	+28
6.	South Carolina	292-300-302=894	+30
7.	Wake Forest	295-299-301=895	+31
8.	Northwestern	290-305-301=896	+32
9.	UNCG	306-300-294=900	+36
10.	Tulane	306-296-300=902	+38
11.	Virginia	299-303-301=903	+39
12.	Michigan State	310-300-299=909	+45
13.	Kentucky	304-309-298=911	+47
14.	North Carolina State	306-299-307=912	+48
15.	UNC Wilmington	310-307-309=926	+62
16.	Louisville	317-316-308=941	+77
17.	College of Charleston	313-322-312=947	+83

INDIVIDUAL MEDALIST 71-71-70=212 Lindv Duncan. Duke -4 GAMECOCKS T5. Katie Burnett 70-78-71=219 +3 T7. Amanda Strang 72-72-76=220 +4T30. Justine Dreher 73-78-75=226 +10 T43. Meredith Swanson 77-72-80=229 +13 T82. Katie Rose Higgins 77-78-86=241 +25 *T22. Samantha Swinehart 73-75-76=224 +8 *Played as an individual

GREENSBORO, N.C. - The South Carolina women's golf team shot a final-round 302 (+14) on Sunday to finish in sixth place at the Bryan National Collegiate at Bryan Park Golf and Enrichment Center.

Carolina wrapped up the weekend with a three-round total of 894 (+30). The sixth-place showing matches the Gamecocks' finish at the 2009 Bryan National Collegiate as their best all-time at the event.

Senior Katie Burnett carded a 1-under 71 to lead Carolina on Sunday as she finished the tournament in a tie for fifth place with a score of 219 (+3), marking the ninth straight event she has been the Gamecocks' top finisher. It was also her sixth career top-five finish, which moves her into a tie for sixth on Carolina's all-time list with former Gamecocks Vikki Valentine (1988-92) and Truie Timmons (1984-88).

Junior Amanda Strang played her best golf of the season on the weekend as she turned in a 4-over 76 to finish in a tie for seventh with a score of 220 (+4). Strang produced two birdies, six bogeys and 10 pars for the round.

Sophomore Samantha Swinehart, who played as an individual, shot a final-round 76 (+4) to tie for 22nd with a score of 224 (+8).

Freshman Justine Dreher carded a 3-over 75 and finished in a tie for 30th with a three-round score of 226 (+10). Junior Meredith Swanson and sophomore Katie Rose Higgins shot rounds of 80 (+8) and 86 (+14), respectively. Swanson closed out the tournament in a tie for 43rd, while Higgins tied for 82nd.

Tennessee and Duke were tied atop the leaderboard after the final round with scores of 882 (+18), but the Lady Vols captured the team title by recording four pars in a playoff on the 18th hole. Florida State finished third with a score of 889 (+25), followed by Ohio State (892) and North Carolina (892). Duke's Lindy Duncan claimed medalist honors with a three-round total of 212 (-4).

T85. Samantha Swinehart

*Played as an individual

*T75. Justine Dreher

+21

+18



SEC Championship Blessings Golf Club April 20-22, 2012 • Fayetteville, Ark. Par 72 • 6,134 Yards 6th of 12

TEAM SCORES

1.	Auburn	306-297-313=916	+52
2.	Arkansas	309-295-313=917	+53
3.	Alabama	297-312-313=922	+58
4.	Florida	307-305-313=925	+61
5.	Georgia	308-306-319=933	+69
6.	South Carolina	315-308-313=936	+72
7.	LSU	310-309-318=937	+73
8.	Vanderbilt	318-307-315=940	+76
9.	Kentucky	317-307-322=946	+82
10.	Mississippi	309-315-326=950	+86
11.	Tennessee	320-309-322=951	+87
12.	Mississippi State	315-326-333=974	+110
	INDIVI	DUAL MEDALIST	
Patrio	cia Sanz, Auburn	69-73-77=219	+3
	G	AMECOCKS	
T12.	Katie Burnett	80-75-75=230	+14
T12.	Justine Dreher	77-75-78=230	+14
T26.	Amanda Strang	77-81-77=235	+19
T42.	Samantha Swinehart	81-77-86=244	+28
T46.	Meredith Swanson	81-82-83=246	+30

FAYETTEVILLE, Ark. - The South Carolina women's golf team posted a score of 313 (+25) on Sunday to conclude play at the 2012 SEC Championship at the Blessings Golf Club.

The Gamecocks moved up one spot to claim sixth place with a three-round total of 936 (+72). Carolina's round of 313 was tied for the lowest score of the day.

Senior Katie Burnett and freshman Justine Dreher played the most consistent golf of the weekend in extremely challenging conditions to lead the Gamecocks. With winds gusting up to 30 mph on Sunday, Burnett carded a 3-over 75, and Dreher turned in a 6-over 78, as both golfers finished the tournament in a tie for 12th with a score of 230 (+14). The finish is the lowest of Burnett's career at the SEC Championship, while it is Dreher's career best.

Burnett began the day on hole No. 12 and got off to a quick start with birdies on her first two holes. She then bogeyed three of her next five holes before making five straight pars. Burnett closed out her round with two birdies, two bogeys, a par and a double bogey to finish the day at 3-over.

Dreher recorded one birdie, three bogeys, two double bogeys and 12 pars for her round. The lone birdie came on the par-4 11th, which was her final hole of the day.

Junior Amanda Strang earned her best career finish in three tries at the SEC Championship as she turned in a 5-over 77 and finished in a tie for 26th with a score of 235 (+19). Strang closed out the round in strong fashion, playing 1-under on the back nine.

Junior Meredith Swanson shot an 83 (+11) to wrap up the event in a tie for 46th, while sophomore Samantha Swinehart posted an 86 (+14) to finish in a tie for 42nd.

Fifth-ranked Auburn held off a late charge from host Arkansas to win its second straight SEC title and eighth overall with a score of 916 (+52). The Razorbacks came up one stroke short to finish second with a score of 917 (+53), followed by Alabama (922), Florida (925) and Georgia (933).

Auburn's Patricia Sanz shot a final-round 77 (+5) to claim medalist honors with a three-day score of 219 (+3).

NCAA East Regional Penn State Golf Course May 10-12, 2012 • State College, Pa. Par 72 • 6,253 Yards 1st of 24

TEAM SCORES			
1.	South Carolina	288-294-291=873	+9
T2.	Texas A&M	296-296-286=878	+14
T2.	Texas	296-300-282=878	+14
T4.	Alabama	292-297-290=879	+15
T4.	Florida	294-297-288=879	+15
T6.	Arizona State	303-298-286=887	+23
T6.	Michigan State	300-304-283=887	+23
T6.	Duke	302-293-292=887	+23
9.	Arizona	302-296-293=891	+27
10.	Campbell	313-290-290=893	+29
11.	Oklahoma State	299-308-289=896	+32
12.	Tulane	298-305-300=903	+39
13.	Washington	296-303-305=904	+40
T14.	UCF	301-307-299=907	+43
T14.	Wake Forest	304-304-299=907	+43
16.	Kent State	306-301-301=908	+44
17.	Maryland	303 -307-304=914	+50
18.	Northwestern	305-308-303=916	+52
19.	Chattanooga	311-306-302=919	+55
T20.	Augusta State	311-296-316=923	+59
T20.	San Diego State	311-299-313=923	+59
22.	Jacksonville St.	314-304-309=927	+63
23.	Oral Roberts	327-315-310=952	+88
24.	Long Island	324-321-333=978	+114

INDIVIDU Katerina Ruzickova, Texas A&M	AL MEDALISTS 67-73-73=213	-3
GAI	MECOCKS	
T3. Katie BurnettT14. Amanda StrangT19. Justine DreherT41. Suzie Lee	72-71-73=216 73-75-72=220 70-73-78=221 73-83-68=224	E +4 +5 +8
T87. Meredith Swanson	78-75-80=233	+17

STATE COLLEGE, Pa. - For the second time in three years, the South Carolina women's golf team claimed the NCAA East Regional title. The Gamecocks led wire-to-wire and wrapped up the tournament with a final-round 291 (+3) to win by five strokes on Saturday at the Penn State Golf Course.

Carolina held a seven-shot lead heading into the round and was never threatened as it went on to post a three-day total of 873 (+9), which ties for the fifth lowest 54-hole total in school history. Sophomore Suzie Lee made sure the Gamecocks held on to first place by firing a career-low 68 (-4), which ties for the third lowest score by a sophomore in school history. Lee bounced back from Friday's 83 to climb the leaderboard and finish in a tie for 41st with a score of 224 (+8).

Senior Katie Burnett carded a 1-over 73 and finished in a tie for third with a score of 216 (E). She came up three shots shy of forcing a playoff to play for her second medalist honor at the NCAA East Regional in three years. Junior Amanda Strang shot an even-par 72 to post a career-best NCAA Regional finish of a tie for 14th with a score of 220 (+4).

Freshman Justine Dreher wrapped up an impressive NCAA Regional debut with a final-round 78 (+6). She finished the tournament in a tie for 19th with a score of 221 (+5).

Junior Meredith Swanson turned in an 80 (+8) to finish in a tie for 87th. She produced one birdie on the day as she sank a three-foot putt on the par-4 13th after narrowly holing out on her approach shot from the rough.



2011-12 REVIEW



ľ

Rounds at Par or Better

Katie Burnett	13
Meredith Swanson	9
Amanda Strang	6
Suzie Lee	
Samantha Swinehart, Justine Dreher	2
Katie Rose Higgins	

Eagles

Suzie Lee
Meredith Swanson, Amanda Strang

Birdies

Katie Burnett	
Amanda Strang	
Meredith Swanson	73
Justine Dreher, Samantha Swinehart	44
Katie Rose Higgins	
Suzie Lee	

Pars Per Round

Justine Dreher	11.50
Katie Burnett	11.18
Meredith Swanson	
Amanda Strang	10.48
Katie Rose Higgins	
Samantha Swinehart	9 87

Bogeys Per Round

Katie Burnett	3.09
Justine Dreher	3.92
Amanda Strang	4.27
Meredith Swanson	
Katie Rose Higgins	5.05



2011-12 STATISTIC <i>i</i>	AL BREAKDOV	NN
Samantha Swinehart		A

Par 3 Scoring

Katie Burnett	3.19
Samantha Swinehart	
Amanda Strang	3.25
Justine Dreher	
Meredith Swanson	3.36
Katie Rose Higgins	3.41

Par 4 Scoring

2

Katie Burnett	0
Justine Dreher4.2	1
Meredith Swanson	5
Amanda Strang4.2	6
Katie Rose Higgins4.3	6
Samantha Swinehart4.4	1

Par 5 Scoring

4.80
4.89
5.03
5.04
5.15

First-Round Average

Katie Burnett	73 18
Amanda Strang	
Justine Dreher	
Meredith Swanson	
Samantha Swinehart	
Last-Dound Avorago	

ast-Round Average

Amanda Strang	75.27
Justine Dreher	
Samantha Swinehart	76.63
Meredith Swanson	77.09
Fairways Hit Pct.	
Justine Dreher	85.8
Meredith Swanson	84.0
Katie Burnett	70.6
Samantha Swinehart	64.2
Amanda Strang	61.1
Ŭ	
Greens in Regulation Pct.	
Katie Burnett	
Amanda Strang	62.8
Samantha Swinehart	60.6
Meredith Swanson	
Putts Per Round	
Katie Burnett	
Meredith Swanson	
Justine Dreher	
Amanda Strang	
Samantha Swinehart	
ournantia ournonart	



2011-12 INDIVIDUAL RESULTS

SEC Championship	81-82-83=246 (+30)	T46
NCAA East Regional	78-75-80=233 (+17)	T87
NCAA Championship	76-71-75-78=300 (+12)	T59
Samantha Swinehart (So., La	ncaster, Ohio)	
Tourney	Rounds	Finish
Cougar Classic	79-82-74=235 (+19)	T92
SEC/Pac-12 Challenge	78-75-71=224 (+8)	T44
Landfall Tradition	81-80-74=235 (+19)	T34
UCF Challenge	72-75-77=224 (+8)	T38
Darius Rucker Intercollegiate	80-79=159 (+17)	T62
Liz Murphey Collegiate Classic	77-84-76=237 (+21)	T85
*Bryan National Collegaite	73-75-76=224 (+8)	T22
SEC Championship	81-77-86=244 (+28)	T42

* Played as an individual; Score does not count toward team total

Katie Burnett (Sr., Brunswick	, ua.)	
Tourney	Rounds	Finish
Cougar Classic	73-66-74=213 (-3)	Т9
Tar Heel Invitational	68-73-78=219 (+3)	T21
SEC/Pac-12 Challenge	76-75-73=224 (+8)	T44
Landfall Tradition	76-76-72=224 (+8)	T4
UCF Challenge	74-72-73=219 (+3)	T14
Darius Rucker Intercollegiate	72-71=143 (+1)	6
Liz Murphey Collegiate Classic	70-70-72=212 (-4)	5
Bryan National Collegiate	70-78-71=219 (+3)	T5
SEC Championship	80-75-75=230 (+14)	T12
NCAA East Regional NCAA Championship	72-71-73=216 (E) 74-67-74-73=288 (E)	T3 5
Justine Dreher (Fr., Valbonne,	•	Eininh.
Tourney *Tar Heel Invitational	Rounds 77-68-77=222 (+6)	Finish T37
UCF Challenge	74-77-74=225 (+9)	T43
Darius Rucker Intercollegiate	77-73=150 (+8)	T43 T20
*Liz Murphey Collegiate Classic	78-76-80=234 (+18)	T75
Bryan National Collegiate	73-78-75=226 (+10)	T30
SEC Championship	77-75-78=230 (+14)	T12
NCAA East Regional	70-73-78=221 (+5)	T12
NCAA Championship	77-77-75-75=304 (+16)	T77
Katie Rose Higgins (So., Char Tourney	rleston, S.C.) Rounds	Finish
Cougar Classic	79-75-67=221 (+5)	
Tar Heel Invitational	77-74-74=225 (+9)	T55
SEC/Pac-12 Challenge	80-81-77=238 (+22)	T100
Landfall Tradition	78-82-76=236 (+20)	T39
*Darius Rucker Intercollegiate	80-80=160 (+18)	T68
Liz Murphey Collegiate Classic	75-75-81=231 (+15)	T66
Bryan National Collegiate	77-78-86=241 (+25)	T82
Suria Los (Co. Fost Northnor	4 N V)	
Suzie Lee (So., East Northpor Tourney		Finish
Tourney	Rounds	Finish T44
Tourney Tar Heel Invitational	Rounds 73-77-73=223 (+7)	Finish T44 T105
Tourney Tar Heel Invitational SEC/Pac-12 Challenge	Rounds 73-77-73=223 (+7) 80-78-82=240 (+24)	T44
Tourney Tar Heel Invitational SEC/Pac-12 Challenge UCF Challenge	Rounds 73-77-73=223 (+7)	T44 T105
Tourney Tar Heel Invitational SEC/Pac-12 Challenge	Rounds 73-77-73=223 (+7) 80-78-82=240 (+24) 71-77-77=225 (+9)	T44 T105 T43
Tourney Tar Heel Invitational SEC/Pac-12 Challenge UCF Challenge Darius Rucker Intercollegiate	Rounds 73-77-73=223 (+7) 80-78-82=240 (+24) 71-77-77=225 (+9) 80-78=158 (+16)	T44 T105 T43 T60
Tourney Tar Heel Invitational SEC/Pac-12 Challenge UCF Challenge Darius Rucker Intercollegiate NCAA East Regional NCAA Championship	Rounds 73-77-73=223 (+7) 80-78-82=240 (+24) 71-77-77=225 (+9) 80-78=158 (+16) 73-83-68=224 (+8) 79-70-81-75=305 (+17)	T44 T105 T43 T60 T41
Tourney Tar Heel Invitational SEC/Pac-12 Challenge UCF Challenge Darius Rucker Intercollegiate NCAA East Regional	Rounds 73-77-73=223 (+7) 80-78-82=240 (+24) 71-77-77=225 (+9) 80-78=158 (+16) 73-83-68=224 (+8) 79-70-81-75=305 (+17)	T44 T105 T43 T60 T41
Tourney Tar Heel Invitational SEC/Pac-12 Challenge UCF Challenge Darius Rucker Intercollegiate NCAA East Regional NCAA Championship Amanda Strang (Jr., Jonstorp	Rounds 73-77-73=223 (+7) 80-78-82=240 (+24) 71-77-77=225 (+9) 80-78=158 (+16) 73-83-68=224 (+8) 79-70-81-75=305 (+17) b, Sweden)	T44 T105 T43 T60 T41 T84
Tourney Tar Heel Invitational SEC/Pac-12 Challenge UCF Challenge Darius Rucker Intercollegiate NCAA East Regional NCAA Championship Amanda Strang (Jr., Jonstorp Tourney	Rounds 73-77-73=223 (+7) 80-78-82=240 (+24) 71-77-77=225 (+9) 80-78=158 (+16) 73-83-68=224 (+8) 79-70-81-75=305 (+17) b, Sweden) Rounds 78-73-70=221 (+5) 77-75-75=227 (+11)	T44 T105 T43 T60 T41 T84 Finish
Tourney Tar Heel Invitational SEC/Pac-12 Challenge UCF Challenge Darius Rucker Intercollegiate NCAA East Regional NCAA Championship Amanda Strang (Jr., Jonstorp Tourney Cougar Classic	Rounds 73-77-73=223 (+7) 80-78-82=240 (+24) 71-77-77=225 (+9) 80-78=158 (+16) 73-83-68=224 (+8) 79-70-81-75=305 (+17) b, Sweden) 80-78-73-70=221 (+5) 77-75-75=227 (+11) 77-74-76=227 (+11)	T44 T105 T43 T60 T41 T84 <u>Finish</u> T44
Tourney Tar Heel Invitational SEC/Pac-12 Challenge UCF Challenge Darius Rucker Intercollegiate NCAA East Regional NCAA Championship Amanda Strang (Jr., Jonstorp Tourney Cougar Classic Tar Heel Invitational	Rounds 73-77-73=223 (+7) 80-78-82=240 (+24) 71-77-77=225 (+9) 80-78=158 (+16) 73-83-68=224 (+8) 79-70-81-75=305 (+17) b , Sweden) Rounds 78-73-70=221 (+5) 77-75-75=227 (+11) 77-74-76=227 (+11) 75-79-79=233 (+17)	T44 T105 T43 T60 T41 T84 Finish T44 T73
Tourney Tar Heel Invitational SEC/Pac-12 Challenge UCF Challenge Darius Rucker Intercollegiate NCAA East Regional NCAA Championship Amanda Strang (Jr., Jonstory Tourney Cougar Classic Tar Heel Invitational SEC/Pac-12 Challenge Landfall Tradition UCF Challenge	Rounds 73-77-73=223 (+7) 80-78-82=240 (+24) 71-77-77=225 (+9) 80-78=158 (+16) 73-83-68=224 (+8) 79-70-81-75=305 (+17) b , Sweden) Rounds 78-73-70=221 (+5) 77-75-75=227 (+11) 77-74-76=227 (+11) 75-79-79=233 (+17) 73-75-76=224 (+8)	T44 T105 T43 T60 T41 T84 Finish T44 T73 T59
Tourney Tar Heel Invitational SEC/Pac-12 Challenge UCF Challenge Darius Rucker Intercollegiate NCAA East Regional NCAA Championship Amanda Strang (Jr., Jonstorp Tourney Cougar Classic Tar Heel Invitational SEC/Pac-12 Challenge Landfall Tradition UCF Challenge *Darius Rucker Intercollegiate	Rounds 73-77-73=223 (+7) 80-78-82=240 (+24) 71-77-77=225 (+9) 80-78=158 (+16) 73-83-68=224 (+8) 79-70-81-75=305 (+17) b , Sweden) Rounds 78-73-70=221 (+5) 77-75-75=227 (+11) 77-74-76=227 (+11) 75-79-79=233 (+17) 73-75-76=224 (+8) 75-81=156 (+14)	T44 T105 T43 T60 T41 T84 Finish T44 T73 T59 T29 T38 T49
Tourney Tar Heel Invitational SEC/Pac-12 Challenge UCF Challenge Darius Rucker Intercollegiate NCAA East Regional NCAA Championship Amanda Strang (Jr., Jonstory Tourney Cougar Classic Tar Heel Invitational SEC/Pac-12 Challenge Landfall Tradition UCF Challenge *Darius Rucker Intercollegiate Liz Murphey Collegiate Classic	Rounds 73-77-73=223 (+7) 80-78-82=240 (+24) 71-77-77=225 (+9) 80-78=158 (+16) 73-83-68=224 (+8) 79-70-81-75=305 (+17) b , Sweden) Rounds 78-73-70=221 (+5) 77-75-75=227 (+11) 77-74-76=227 (+11) 75-79-79=233 (+17) 73-75-76=224 (+8) 75-81=156 (+14) 69-78-76=223 (+7)	T44 T105 T43 T60 T41 T84 Finish T44 T73 T59 T29 T38
Tourney Tar Heel Invitational SEC/Pac-12 Challenge UCF Challenge Darius Rucker Intercollegiate NCAA East Regional NCAA Championship Amanda Strang (Jr., Jonstory Tourney Cougar Classic Tar Heel Invitational SEC/Pac-12 Challenge Landfall Tradition UCF Challenge *Darius Rucker Intercollegiate Liz Murphey Collegiate Classic Bryan National Collegiate	Rounds 73-77-73=223 (+7) 80-78-82=240 (+24) 71-77-77=225 (+9) 80-78=158 (+16) 73-83-68=224 (+8) 79-70-81-75=305 (+17) b , Sweden) Rounds 78-73-70=221 (+5) 77-75-75=227 (+11) 77-74-76=227 (+11) 75-79-79=233 (+17) 73-75-76=224 (+8) 75-81=156 (+14) 69-78-76=223 (+7) 72-72-76=220 (+4)	T44 T105 T43 T60 T41 T84 Finish T44 T73 T59 T29 T38 T49 T33 T7
Tourney Tar Heel Invitational SEC/Pac-12 Challenge UCF Challenge Darius Rucker Intercollegiate NCAA East Regional NCAA Championship Amanda Strang (Jr., Jonstory Tourney Cougar Classic Tar Heel Invitational SEC/Pac-12 Challenge Landfall Tradition UCF Challenge *Darius Rucker Intercollegiate Liz Murphey Collegiate Classic Bryan National Collegiate SEC Championship	Rounds 73-77-73=223 (+7) 80-78-82=240 (+24) 71-77-77=225 (+9) 80-78=158 (+16) 73-83-68=224 (+8) 79-70-81-75=305 (+17) b , Sweden) Rounds 78-73-70=221 (+5) 77-75-75=227 (+11) 77-74-76=227 (+11) 75-79-79=233 (+17) 73-75-76=224 (+8) 75-81=156 (+14) 69-78-76=223 (+7) 72-72-76=220 (+4) 77-81-77=235 (+19)	T44 T105 T43 T60 T41 T84 Finish T44 T73 T59 T29 T38 T49 T33 T7 T26
Tourney Tar Heel Invitational SEC/Pac-12 Challenge UCF Challenge Darius Rucker Intercollegiate NCAA East Regional NCAA Championship Amanda Strang (Jr., Jonstory Tourney Cougar Classic Tar Heel Invitational SEC/Pac-12 Challenge Landfall Tradition UCF Challenge *Darius Rucker Intercollegiate Liz Murphey Collegiate Classic Bryan National Collegiate SEC Championship NCAA East Regional	Rounds 73-77-73=223 (+7) 80-78-82=240 (+24) 71-77-77=225 (+9) 80-78=158 (+16) 73-83-68=224 (+8) 79-70-81-75=305 (+17) b , Sweden) B ounds 78-73-70=221 (+5) 77-75-75=227 (+11) 77-74-76=227 (+11) 75-79-79=233 (+17) 73-75-76=224 (+8) 75-81=156 (+14) 69-78-76=223 (+7) 72-72-76=220 (+4) 77-81-77=235 (+19) 73-75-72=220 (+4)	T44 T105 T43 T60 T41 T84 Finish T44 T73 T59 T29 T38 T49 T33 T7 T26 T14
Tourney Tar Heel Invitational SEC/Pac-12 Challenge UCF Challenge Darius Rucker Intercollegiate NCAA East Regional NCAA Championship Amanda Strang (Jr., Jonstory Tourney Cougar Classic Tar Heel Invitational SEC/Pac-12 Challenge Landfall Tradition UCF Challenge *Darius Rucker Intercollegiate Liz Murphey Collegiate Classic Bryan National Collegiate SEC Championship	Rounds 73-77-73=223 (+7) 80-78-82=240 (+24) 71-77-77=225 (+9) 80-78=158 (+16) 73-83-68=224 (+8) 79-70-81-75=305 (+17) b , Sweden) Rounds 78-73-70=221 (+5) 77-75-75=227 (+11) 77-74-76=227 (+11) 75-79-79=233 (+17) 73-75-76=224 (+8) 75-81=156 (+14) 69-78-76=223 (+7) 72-72-76=220 (+4) 77-81-77=235 (+19)	T44 T105 T43 T60 T41 T84 Finish T44 T73 T59 T29 T38 T49 T33 T7 T26
Tourney Tar Heel Invitational SEC/Pac-12 Challenge UCF Challenge Darius Rucker Intercollegiate NCAA East Regional NCAA Championship Amanda Strang (Jr., Jonstorp Tourney Cougar Classic Tar Heel Invitational SEC/Pac-12 Challenge Landfall Tradition UCF Challenge *Darius Rucker Intercollegiate Liz Murphey Collegiate Classic Bryan National Collegiate SEC Championship NCAA East Regional NCAA Championship Meredith Swanson (Jr., Roan	Rounds $73-77-73=223 (+7)$ $80-78-82=240 (+24)$ $71-77-77=225 (+9)$ $80-78=158 (+16)$ $73-83-68=224 (+8)$ $79-70-81-75=305 (+17)$ b. Sweden) Rounds $78-73-70=221 (+5)$ $77-75-75=227 (+11)$ $77-75-75=227 (+11)$ $77-74-76=227 (+11)$ $75-79-79=233 (+17)$ $73-75-76=224 (+8)$ $75-81=156 (+14)$ $69-78-76=223 (+7)$ $72-72-76=220 (+4)$ $77-81-77=235 (+19)$ $73-75-76=294 (+6)$ oke, Va.)	T44 T105 T43 T60 T41 T84 Finish T44 T73 T59 T29 T38 T49 T33 T7 T26 T14 T21
Tourney Tar Heel Invitational SEC/Pac-12 Challenge UCF Challenge Darius Rucker Intercollegiate NCAA East Regional NCAA Championship Amanda Strang (Jr., Jonstory Tourney Cougar Classic Tar Heel Invitational SEC/Pac-12 Challenge Landfall Tradition UCF Challenge *Darius Rucker Intercollegiate Liz Murphey Collegiate Classic Bryan National Collegiate SEC Championship NCAA East Regional NCAA Championship NCAA Championship	Rounds 73-77-73=223 (+7) 80-78-82=240 (+24) 71-77-77=225 (+9) 80-78=158 (+16) 73-83-68=224 (+8) 79-70-81-75=305 (+17) b , Sweden) Rounds 78-73-70=221 (+5) 77-75-75=227 (+11) 77-75-75=227 (+11) 77-74-76=227 (+11) 75-79-79=233 (+17) 73-75-76=224 (+8) 75-81=156 (+14) 69-78-76=223 (+7) 72-72-76=220 (+4) 77-81-77=235 (+19) 73-75-76=294 (+6) oke, Va.) Rounds	T44 T105 T43 T60 T41 T84 Finish T44 T73 T59 T29 T38 T49 T33 T7 T26 T14 T21 Finish
Tourney Tar Heel Invitational SEC/Pac-12 Challenge UCF Challenge Darius Rucker Intercollegiate NCAA East Regional NCAA Championship Amanda Strang (Jr., Jonstory Tourney Cougar Classic Tar Heel Invitational SEC/Pac-12 Challenge Landfall Tradition UCF Challenge *Darius Rucker Intercollegiate Liz Murphey Collegiate Classic Bryan National Collegiate SEC Championship NCAA East Regional NCAA Championship NCAA Championship NCAA Championship NCAA Championship NCAA Championship Meredith Swanson (Jr., Roan Tourney Cougar Classic	Rounds 73-77-73=223 (+7) 80-78-82=240 (+24) 71-77-77=225 (+9) 80-78=158 (+16) 73-83-68=224 (+8) 79-70-81-75=305 (+17) b , Sweden) B counds 78-73-70=221 (+5) 77-75-75=227 (+11) 77-75-75=227 (+11) 77-74-76=227 (+11) 75-79-79=233 (+17) 73-75-76=224 (+8) 75-81=156 (+14) 69-78-76=223 (+7) 72-72-76=220 (+4) 77-81-77=235 (+19) 73-75-76=224 (+6) oke, Va.) Rounds 77-69-68=214 (-2)	T44 T105 T43 T60 T41 T84 Finish T44 T73 T59 T29 T38 T49 T33 T7 T26 T14 T21 Finish T12
Tourney Tar Heel Invitational SEC/Pac-12 Challenge UCF Challenge Darius Rucker Intercollegiate NCAA East Regional NCAA Championship Amanda Strang (Jr., Jonstory Tourney Cougar Classic Tar Heel Invitational SEC/Pac-12 Challenge Landfall Tradition UCF Challenge *Darius Rucker Intercollegiate Liz Murphey Collegiate Classic Bryan National Collegiate SEC Championship NCAA East Regional NCAA Championship Meredith Swanson (Jr., Roan Tourney Cougar Classic Tar Heel Invitational	Rounds 73-77-73=223 (+7) 80-78-82=240 (+24) 71-77-77=225 (+9) 80-78=158 (+16) 73-83-68=224 (+8) 79-70-81-75=305 (+17) b , Sweden) Rounds 78-73-70=221 (+5) 77-75-75=227 (+11) 77-75-75=227 (+11) 77-74-76=227 (+11) 75-79-79=233 (+17) 73-75-76=224 (+8) 75-81=156 (+14) 69-78-76=223 (+7) 72-72-76=220 (+4) 77-81-77=235 (+19) 73-75-76=224 (+6) oke, Va.) Rounds 77-69-68=214 (-2) 71-79-72=222 (+6)	T44 T105 T43 T60 T41 T84 Finish T44 T73 T59 T29 T38 T49 T33 T7 T26 T14 T21 Finish T12 T37
Tourney Tar Heel Invitational SEC/Pac-12 Challenge UCF Challenge Darius Rucker Intercollegiate NCAA East Regional NCAA Championship Amanda Strang (Jr., Jonstory Tourney Cougar Classic Tar Heel Invitational SEC/Pac-12 Challenge Landfall Tradition UCF Challenge *Darius Rucker Intercollegiate Liz Murphey Collegiate Classic Bryan National Collegiate SEC Championship NCAA East Regional NCAA Championship NCAA Championship NCAA East Regional NCAA Championship NCAA Championship NCAA Championship NCAA Championship NCAA Championship NCAA Championship Meredith Swanson (Jr., Roan Tourney Cougar Classic Tar Heel Invitational SEC/Pac-12 Challenge	Rounds 73-77-73=223 (+7) 80-78-82=240 (+24) 71-77-77=225 (+9) 80-78=158 (+16) 73-83-68=224 (+8) 79-70-81-75=305 (+17) b , Sweden) Rounds 78-73-70=221 (+5) 77-75-75=227 (+11) 77-75-75=227 (+11) 77-74-76=227 (+11) 75-79-79=233 (+17) 73-75-76=224 (+8) 75-81=156 (+14) 69-78-76=223 (+7) 72-72-76=220 (+4) 77-81-77=235 (+19) 73-75-76=224 (+6) oke, Va.) Rounds 77-69-68=214 (-2) 71-79-72=222 (+6) 79-81-73=233 (+17)	T44 T105 T43 T60 T41 T84 Finish T44 T73 T59 T29 T38 T49 T33 T7 T26 T14 T21 Finish T12 T37 T87
Tourney Tar Heel Invitational SEC/Pac-12 Challenge UCF Challenge Darius Rucker Intercollegiate NCAA East Regional NCAA Championship Amanda Strang (Jr., Jonstory Tourney Cougar Classic Tar Heel Invitational SEC/Pac-12 Challenge Landfall Tradition UCF Challenge *Darius Rucker Intercollegiate Liz Murphey Collegiate Classic Bryan National Collegiate SEC Championship NCAA East Regional NCAA Championship NCAA Championship NCAA East Regional NCAA Championship NCAA Championship NCAA Championship NCAA Championship NCAA Championship NCAA Championship Meredith Swanson (Jr., Roan Tourney Cougar Classic Tar Heel Invitational SEC/Pac-12 Challenge Landfall Tradition	Rounds 73-77-73=223 (+7) 80-78-82=240 (+24) 71-77-77=225 (+9) 80-78=158 (+16) 73-83-68=224 (+8) 79-70-81-75=305 (+17) b , Sweden) Rounds 78-73-70=221 (+5) 77-75-75=227 (+11) 77-75-75=227 (+11) 77-75-75=227 (+11) 75-79-79=233 (+17) 73-75-76=224 (+8) 75-81=156 (+14) 69-78-76=223 (+7) 72-72-76=220 (+4) 77-81-77=235 (+19) 73-75-76=224 (+6) oke, Va.) Rounds 77-69-68=214 (-2) 71-79-72=222 (+6) 79-81-73=233 (+17) 78-79-79=236 (+20)	T44 T105 T43 T60 T41 T84 Finish T44 T73 T59 T29 T38 T49 T33 T7 T26 T14 T21 Finish T12 T37 T87 T39
Tourney Tar Heel Invitational SEC/Pac-12 Challenge UCF Challenge Darius Rucker Intercollegiate NCAA East Regional NCAA Championship Amanda Strang (Jr., Jonstory Tourney Cougar Classic Tar Heel Invitational SEC/Pac-12 Challenge Landfall Tradition UCF Challenge *Darius Rucker Intercollegiate Liz Murphey Collegiate Classic Bryan National Collegiate SEC Championship NCAA East Regional NCAA Championship NCAA Championship NCAA East Regional NCAA Championship Meredith Swanson (Jr., Roan Tourney Cougar Classic Tar Heel Invitational SEC/Pac-12 Challenge Landfall Tradition *UCF Challenge	Rounds 73-77-73=223 (+7) 80-78-82=240 (+24) 71-77-77=225 (+9) 80-78=158 (+16) 73-83-68=224 (+8) 79-70-81-75=305 (+17) b , Sweden) Rounds 78-73-70=221 (+5) 77-75-75=227 (+11) 77-75-75=227 (+11) 77-75-75=227 (+11) 77-75-76=224 (+8) 75-79-79=233 (+17) 73-75-76=224 (+8) 75-81=156 (+14) 69-78-76=223 (+7) 72-72-76=220 (+4) 77-81-77=235 (+19) 73-75-72=220 (+4) 75-73-76-70=294 (+6) oke, Va.) Rounds 77-69-68=214 (-2) 71-79-72=222 (+6) 79-81-73=233 (+17) 78-79-79=236 (+20) 75-72-76=223 (+7)	T44 T105 T43 T60 T41 T84 Finish T44 T73 T59 T29 T38 T49 T33 T7 T26 T14 T21 Finish T12 T37 T87 T39 T32
Tourney Tar Heel Invitational SEC/Pac-12 Challenge UCF Challenge Darius Rucker Intercollegiate NCAA East Regional NCAA Championship Amanda Strang (Jr., Jonstory Tourney Cougar Classic Tar Heel Invitational SEC/Pac-12 Challenge Landfall Tradition UCF Challenge *Darius Rucker Intercollegiate Liz Murphey Collegiate Classic Bryan National Collegiate SEC Championship NCAA East Regional NCAA Championship NCAA Championship NCAA East Regional NCAA Championship Meredith Swanson (Jr., Roan Tourney Cougar Classic Tar Heel Invitational SEC/Pac-12 Challenge Landfall Tradition *UCF Challenge Darius Rucker Intercollegiate	Rounds 73-77-73=223 (+7) 80-78-82=240 (+24) 71-77-77=225 (+9) 80-78=158 (+16) 73-83-68=224 (+8) 79-70-81-75=305 (+17) b , Sweden) Rounds 78-73-70=221 (+5) 77-75-75=227 (+11) 77-75-75=227 (+11) 77-74-76=227 (+11) 75-79-79=233 (+17) 73-75-76=224 (+8) 75-81=156 (+14) 69-78-76=223 (+7) 72-72-76=220 (+4) 77-81-77=235 (+19) 73-75-72=220 (+4) 75-73-76-70=294 (+6) oke, Va.) Rounds 77-69-68=214 (-2) 71-79-72=222 (+6) 79-81-73=233 (+17) 78-79-79=236 (+20) 75-72-76=223 (+7) 74-85=159 (+17)	T44 T105 T43 T60 T41 T84 Finish T44 T73 T59 T29 T38 T49 T33 T7 T26 T14 T21 Finish T12 T37 T87 T39 T32 T62
Tourney Tar Heel Invitational SEC/Pac-12 Challenge UCF Challenge Darius Rucker Intercollegiate NCAA East Regional NCAA Championship Amanda Strang (Jr., Jonstory Tourney Cougar Classic Tar Heel Invitational SEC/Pac-12 Challenge Landfall Tradition UCF Challenge *Darius Rucker Intercollegiate Liz Murphey Collegiate Classic Bryan National Collegiate SEC Championship NCAA East Regional NCAA Championship NCAA Championship NCAA East Regional NCAA Championship Meredith Swanson (Jr., Roan Tourney Cougar Classic Tar Heel Invitational SEC/Pac-12 Challenge Landfall Tradition *UCF Challenge	Rounds 73-77-73=223 (+7) 80-78-82=240 (+24) 71-77-77=225 (+9) 80-78=158 (+16) 73-83-68=224 (+8) 79-70-81-75=305 (+17) b , Sweden) Rounds 78-73-70=221 (+5) 77-75-75=227 (+11) 77-75-75=227 (+11) 77-75-75=227 (+11) 77-75-76=224 (+8) 75-79-79=233 (+17) 73-75-76=224 (+8) 75-81=156 (+14) 69-78-76=223 (+7) 72-72-76=220 (+4) 77-81-77=235 (+19) 73-75-72=220 (+4) 75-73-76-70=294 (+6) oke, Va.) Rounds 77-69-68=214 (-2) 71-79-72=222 (+6) 79-81-73=233 (+17) 78-79-79=236 (+20) 75-72-76=223 (+7)	T44 T105 T43 T60 T41 T84 Finish T44 T73 T59 T29 T38 T49 T33 T7 T26 T14 T21 Finish T12 T37 T87 T39 T32

2012-13 MEDIA GUIDE



2012 NCAA East Regional Champions

South Carolina leads wire-to-wire to claim second East Regional title in three seasons

STATE COLLEGE, Pa. – For the second time in three years, the South Carolina women's golf team claimed the NCAA East Regional title. The Gamecocks led wire-to-wire and wrapped up the tournament with a final-round 291 (+3) to win by five strokes on Saturday at the Penn State Golf Course.

Carolina held a seven-shot lead heading into the round and was never threatened as it went on to post a three-day total of 873 (+9), which ties for the fifth lowest 54-hole total in school history. The win is the Gamecocks' first since claiming the 2010 NCAA East Regional.

"It's unbelievable. To come out on top in such a deep regional, we just did a phenomenal job," South Carolina head coach Kalen Harris said. "We are lucky to come away with it. The team played so solid. They were mentally tough every day and just stayed in the present. That's more than we can ask for, and we just need to do that going into the NCAA Championship."

Texas A&M and Texas finished tied for second with a score of 878 (+14) to clinch two of the eight available spots for the NCAA Championships, while Alabama (879), Florida (879), Arizona State (887), Michigan State (887) and Duke (887) will also advance.

Sophomore Suzie Lee made sure the Gamecocks held on to first place by firing a career-low 68 (-4), which ties for the third lowest score by a sophomore in school history. Lee bounced back from Friday's 83 to climb the leaderboard and finish in a tie for 41st with a score of 224 (+8). She played her best golf of the season on the front nine, shooting a 4-under 32. The highlight of her round came on the par-4 sixth when she sank her approach shot from 127 yards for eagle.

"That's so impressive," Harris said. "She got off to a 1-under start. Then the eagle at No. 6 got her to 3-under, and she just kept it going. I couldn't be prouder of her for her comeback after an 83 (on Friday)."

Senior Katie Burnett carded a 1-over 73 and finished in a tie for third with a score of 216 (E). She came up three shots shy of forcing a playoff to play for her second medalist honor at the NCAA East Regional in three years. After shooting even par on the front side, she struggled at times on the back nine with three bogeys as she fell back to 2-over heading to the 18th tee box. However, she closed out the round on a positive note by making birdie on the final hole to secure the seventh top-five finish of her career, which moves her into a tie for fourth in top-five finishes all-time at South Carolina.

Junior Amanda Strang shot an even-par 72 to post a career-best NCAA. Regional finish of a tie for 14th with a score of 220 (+4). After shooting a 3-over 39 on the front nine, she settled down to play her best nine holes of the tournament

er best golf of the of her round came ards for eagle. Her start. Then the buildn't be prouder ie for third with a for fo play for her rs. After shooting k nine with three wever, she closed hole to secure the for fourth in top-

The Gamecocks won the 2012 NCAA East Regional title by five strokes with a three-round total of 873, which tied for the fifth lowest 54-hole total in school history.

2012 NCAA

WOMEN'S GOLF

EAST REGIONALS

SOUTH CAROLINA TEXAS A&M

FLORIDA ARIZONA STATE

MICHIGAN STATE

OKLAHOMA STATE

CENTPE" FLORIDA

TEXAS

DUKE

ARIZONA

CAMPBELL

KENT STATE WAKE FOREST 'ODAY

2

TOTAL

1 /

15

23

27

32

15

23

23

29

32

on the back side, recording birdies on three of her first four holes and making par the rest of the way to get back to even for the round.

Freshman Justine Dreher wrapped up an impressive NCAA Regional debut with a final-round 78 (+6). She finished the tournament in a tie for 19th with a score of 221 (+5). On the day, Dreher carded one birdie, three bogeys, two double bogeys and 13 pars. She played a key role in building Carolina's cushion heading into the final day with rounds of 70 (-2) and 73 (+1) on the first two days.

Junior Meredith Swanson turned in an 80 (+8) to finish in a tie for 87th. She produced one birdie on the day as she sank a three-foot putt on the par-4 13th after narrowly holing out on her approach shot from the rough.

Texas A&M's Katerina Ruzickova shot a 1-over 73 to hold on to win medalist honors with a score of 213 (-3).

The Gamecocks will now advance to the NCAA Championship for the fourth time in five years. This year's tournament will be held May 23-26 at the Vanderbilt Legends Club in Franklin, Tenn. South Carolina will be joined by SEC foes Alabama, Arkansas, Florida, LSU, Tennessee and Vanderbilt. The Gamecocks finished 18th at last year's NCAA Championship.



NCAA HISTORY

2010 NCAA East Regional Champions

South Carolina holds off Tennessee by two strokes to win first regional title in program history; Burnett shoots 210 (-6) to take medalist honors

GREENVILLE, N.C. – It finally all came together.

After going five years without a team tournament victory of any kind, the South Carolina women's golf team took down some of the nation's best teams in winning the NCAA East Regional on Saturday, posting a 54-hole score of 864 (E) to defeat Tennessee by two shots.

The key component of the Gamecocks' team victory came in the person of sophomore Katie Burnett, who shot a closing round of 71 (-1) to earn medalist honors for the first time in her collegiate career with a 3-day total of 210 (-6), one shot ahead of Auburn's Carlie Yadloczky.

"I'm really proud of them," coach Kalen Harris said. "They played really steady for three days, and played very well under really windy conditions today. We've been knocking on the door for a couple of tournaments now where they've been close and just haven't finished one, but they finished one at the right time (today) and I'm really proud of them."

The Gamecocks posted the best team round of the final day at 290 (+2) to overcome a five-shot deficit entering Saturday's third round. Duke, who led after two rounds of play, fell back to a tie for third after a closing round of 300 (+12). Tennessee, meanwhile, traded the lead with South Carolina and Duke for most of the day, but struggled down the stretch to post a final-day score of 296 (+8).

Carolina traded the lead back and forth with Duke, Tennessee, Auburn and Pepperdine throughout the day, but it appeared late in the day that it would come down to a duel with the Lady Vols. But the Gamecocks, as a team, were 3-under over their final three holes of the day while Tennessee was 1-over in that same stretch on the back nine, including one double-bogey at 18 that proved to be the difference.



Head Coach Kalen Anderson, Taylor Barrett, Benedicte Toumpsin, Katie Burnett, Amanda Strang, Corrine Carr, Director of Golf Puggy Blackmon.

Burnett was steady as a rock throughout the day and throughout the tournament. On a day when par was a very good score, the sophomore from Brunswick, Ga., had 15 of them. She first moved into red figures with a birdie at the dogleg-left par-4 14th, then saw a putt at the 18th just miss as she made the turn at 1-under. She faced a tough start to the more-exposed front nine as she fought her way out of a fairway bunker to make bogey at No. 2, then had a birdie putt at No. 4 lip out. She took dead aim at the par-5 seventh hole to card what would be the clinching birdie, then made pars at the eighth and ninth to hold on for the victory.

"To be honest, I don't think it's really hit me yet," Burnett said. "I'm still a little speechless at the moment. But I really couldn't be happier. I missed a few putts here and there, but I knew that if I kept playing the way I was playing, a few putts would fall coming down to the end."

Coming to the ninth and final hole, Burnett hit her approach past the flag to about 12 feet, but didn't know if she needed to make it to secure the victory. It turned out that all she needed was a two-putt for par, and that's what she managed to do as the awaiting Gamecock team stormed the green for hugs and high-fives all around.

Burnett's round of 210 ties for the fifth-best 54-hole individual total in school history, equaling an effort by Siew-Ai Lim at the 1994 Carolyn Cudone Invitational. In addition to becoming the 12th different Gamecock women's golfer to win an individual title, she is the third to win an NCAA East Regional. Teammate Benedicte Toumpsin won the 2008 event in Athens, Ga., and Lim was the medalist at the 1995 regional in Memphis, Tenn.

But it wasn't just Burnett's effort that led to the 17th team title in program history. Toumpsin turned in her second-straight round of even-par 72 to post a three-day total of 218 (+2) and a likely top-20 finish. She started off her final round with eight consecutive pars before coming to the 18th hole that had been a death trap for the Gamecocks all week. The pond down the left side claimed Toumpsin's tee shot, and she settled for a bogey to make the turn at 1-over. She would get that stroke right back at No. 1 with a birdie, then rolled off five more pars before running into trouble at No. 7. After an errant drive forced a layup, she hit her third shot into the hazard. But somehow, she was able to get up and down for bogey to minimize the damage. And once again, she fought right back for a birdie at No. 8 to get back to even par; a par at the ninth finished a strong day.

Senior Corrine Carr was the second-highest finisher for the Gamecocks, fighting her way to a closing 74 (+2) to finish at 217 (+1) overall, also a likely top-20 placement. Carr fought off bogeys at 12 and 13 by making back-to-back birdies at 14 and 15, then dropped another shot after a three-putt bogey at 16. She would hold on to par 17 and 18, then rolled off three more pars before bogeys at the windswept fourth and fifth holes. She would get one shot back with birdie at the seventh, then made two pars to close. Her 54-hole total of 217 equals a career-best, which previously came at the Mercedes-Benz Collegiate earlier this season.

Amanda Strang recovered from a tough 79 in Friday's second round to sign for a 73 (+1) Saturday, a six-shot improvement for the freshman. Standing 2-over after bogeys at 11 and 18, she finally got one stroke back with a birdie at the par-4 fifth. A bogey at No. 6 dropped her back to 2-over, then she made back-to-back birdies at the par-5 seventh and the lengthy par-3 eighth. However, a missed four-footer at nine kept her from level par as she finished 1-over for the day, 6-over for the week.

Taylor Barrett, the third senior on the Gamecock roster, was consistent throughout the week as she carded rounds of 76 (+4) all three days. A bogey-birdie start preceded six straight pars to keep her even as she came to the 18th. As with two of her teammates, she found rough going on the course's closing hole and made bogey to make the turn at 1-over. The wind got the best of her on the opening holes of the front nine as she made bogey on Nos. 1, 2 and 5, but recovered to post four straight pars to close a solid tournament.

South Carolina joined fellow SEC schools Tennessee, Auburn and Vanderbilt in advancing to the NCAA Championship, which runs May 18-21 at the Country Club of Landfall in Wilmington, N.C. Other schools advancing from the East Regional included Duke, Tulane, Pepperdine and TCU. Burnett's victory came by one shot over Auburn's Carlie Yadloczky, with Texas Tech's Rosalyn Kim earning the individual invitation to the NCAA Championships with her third-place finish at 4-under. First-round leader Nina Muehl of East Tennessee State tied for fourth place at 3-under with Tennessee freshman Erica Popson, the SEC runner-up.

71-78-75=224

82-76-72=230

76-77-79=232

79-78-81=238

82-74-84=240

75-75-77-227

82-80-79=241

84-79-79=242

86-79-89=254

85-86-85=256

73-71-70=214

79-76-78=233

73-80-82=235

75-80-82-237

77-84-76=237

77-71-78=226

76-75-77=228

77-75-81=233

77-82-76=235

87-82-78=247

74-82-77=233

84-84-77=245

82-85-78=245

80-83-85=248

84-84-86=254

73-79-75=227

75-74-79=228

79-70-79=228

76-80-74=230

75-79-79=233

1993 - 7th of 18

Santa Maria Golf Course

May 13-15 • Baton Rouge, La.

308-305-307=920

1994 - 10th of 19

Forest Akers Country Club

May 12-14 • East Lansing, Mich. 326-313-320=959

1995 - 4th of 19

Quail Ridge Country Club

May 11-13 • Memphis, Tenn.

298-307-306=911

1996 - T-5th of 19

Grand National Lakes Course

May 9-11 • Auburn, Ala.

307-303-309=919

1997 - 13th of 18

Prairie Vista Golf Course

May 8-10 • Normal, III.

320-333-317=970

1999 - 7th of 19

The University Club

May 6-8 • Blythewood, S.C.

299-302-307=908

Siew Ai Lim

Kerry Zebick

Rachel Bates

Siew Ai I im

Rebekah Lee

Lea Bagwell

Siew Ai Lim

Rebekah Lee

Julie Norris

Karin Fries

Clarissa Childs

Clarissa Childs

Siew Ai Lim

Rebekah Lee

Libby Howard

Rebekah Lee

Emma Lofgren

Libby Howard

Cecilia Ekelundh

Stefanie Reynolds

Emma Lofgren

Lotte Moeller

Apryl Arrants

3

Karin Fries

C. Faaborg-Andersen

Karin Fries

Jill Darr

Clarissa Childs

Tara Joy

Clarissa Childs



77-78-79=234 -65th 77-79-84=240 T-94th 79-91-80=250 T-118th

Taylor Barrett

T-9th

T-41st T-45th

T-54th

T-70th

2nd

T-40th

T-54th

T-64th

T-79th

14th

T-28th

T-51st

T-77th

T-81st

34th

T-54th

T-61st

T-61st

T-86th

2001 - 6th of 21 **Finley Golf Course** May 10-12 • Chapel Hill, N.C. 305-293-306=904

Kristy McPherson Stefanie Reynolds Marci Robinson Sarah Kidd Kacy Thompson

Kacy Thompson

Emma Loforen

Apryl Arrants

10th

29th

34th

62nd

71st

6th

T-42nd

T-46th

T-90th

96th

1st

T-46th

T-57th

T-67th

T-67th

T-12th

T-18th

T-32nd

T-40th

T-83rd

T-9th

T-57th

T-57th

T-75th

T-97th

T-27th

T-33rd

T-33rd

T-47th

T-60th

3rd
T-30th
T-30th
T-70th
T-73rd

2002 - 6th of 21 **The University Club** May 9-11 • Baton Rouge, La. 298-293-298=889

Adrienne Gautreaux Marci Robinson Kacy Thompson Kristy McPherson	75-69-74=218 74-74-76=224 78-74-73=225 75-76-75=226
Reetta Laakkonen	74-77-80=231

2003 - 7th of 21 **Salem Glen Country Club** May 8-10 • Clemmons, N.C. 303-287-294=884

68-71-70=209

80-72-73=225

81-70-76=227

80-74-75=229

75-82-76=233

Kristy McPherson Adrienne Gautreaux Marci Robinson Kacy Thompson Tiffany Catafygiotu

2004 - 15th of 21 **Mission Inn Resort** May 6-8 • Howey-In-The-Hills, Fla. 303-287-294=884

Adrienne Gautreaux Jenna Pearson Erica Battle Marci Robinson Kory Thompson

71-77-74=222 T-9th 83-76-82=241 T-69th 84-82-77=243 T-78th 79-85-81=245 T-83rd 83-85-84=252 T-92nd

2005 - 9th of 21 University of Florida Golf Course May 5-7 • Gainesville, Fla. 293-307-303=903

Jenna Pearson 70-77-72=219 73-75-76=224 Whitney Simons Erica Battle 72-78-79=229 81-77-77=235 Caroline Rominger Blythe Worley 78-81-78=237

2006 - 13th of 21 **Bryan Park Champions Course** May 11-13 • Browns Summit, N.C. 296-297-304=897

75-74-73=222

73-75-78=226

72-74-81=227

76-74-77=227

76-80-76=232

Blythe Worley Laura Raffo Erica Battle Jenna Pearson Whitney Simons

NCAA REGIONAL HISTORY

2007 - T-9th of 21 The University Club May 10-12 • Baton Rouge, La. 290-289-295=875

Bénédicte Toumpsin	72-73-72=217	T-26th
Camila Mori	73-72-73=218	T-36th
Blythe Worley	72-72-74=218	T-36th
Whitney Simons	73-73-76=222	T-56th
Jenna Pearson	73-72-78=223	T-59th
2008 - T-6th of 21 UGA Golf Course May 8-10 ● Athens, Ga. 291-303-305=899		
Bénédicte Toumpsin	68-70-76=214	1st
Camila Mori	74-76-75=225	T-24th
Blythe Worley	75-78-77=230	T-48th
Whitney Simons	78-79-77=234	T-68th

2009 - 12th of 21 **Mark Bostick Golf Course** May 7-9 • Gainesville, Fla. 308-290-299=897

74-80-81=235

T-68th

Bénédicte Toumpsin Katie Burnett	79-71-71=221 75-72-75=222	T-30th T-34th
Corrine Carr	75-76-76=227	T-58th
Taylor Barrett	80-72-77=229	T-67th
Meredith Taylor	79-75-81=235	T-84th

2010 - 1st of 24 Ironwood Golf & Country Club May 6-8 • Greenville, N.C. 283-291-290=864

Katie Burnett	67-72-71=210	1st
Corrine Carr	72-71-74=217	T-13th
Bénédicte Toumpsin	74-72-72=218	T-19th
Amanda Strang	70-79-73=222	T-39th
Taylor Barrett	76-76-76=228	T-73rd

2011 - 6th of 24 Washington National Golf Course May 5-7 • Auburn, Wash. 303-299-300=902

Suzie Lee	77-72-73=222	T-15th
Samantha Swinehart	75-71-76=222	T-15th
Katie Rose Higgins	76-78-76=230	T-49th
Katie Burnett	75-81-75=231	T-52nd
Amanda Strang	79-78-81=238	T-84th

2012 - 1st of 24 **Penn State Golf Course** May 10-12 • State College, Pa. 288-294-291=873

Katie Burnett	72-71-73=216	T3
Amanda Strang	73-75-72=220	T-14th
Justine Dreher	70-73-78=221	T-19th
Suzie Lee	73-83-68=224	T-41st
Meredith Swanson	78-75-80=233	T-87th

OSU Scarlet Course May 11-13 • Columbus. Ohio 306-314-314=934

2000 - 18th of 24

Kristy McPherson	73-81-76=230	T-40th
Stefanie Reynolds	79-76-79=234	T-65th

2012-13 MEDIA GUIDE



NCAA HISTORY

1987 - T-14th of 17 The Championship Course at UNM May 27-30 • Albuquerque, N.M. 298-303-304-320=1225

Marianne Morris	75-74-72-76=297	T-15th
Truie Timmons	74-77-78-78=307	T-60th
Kim Belk	74-76-77-83=310	T-73rd
Kelly Brannon	75-76-78-83=312	T-77th
Elizabeth Macfie	80-85-77-83=325	T-102nd
1993 - 12th of 17 UGA Golf Course May 26-29 • Athens, Ga. 309-310-315-304=1238		
Tara Joy	79-79-77-73=308	T-41st
Bachel Bates	75-76-77-83=311	T-49th

iaia Juy	13-13-11-13-300	1-4130
Rachel Bates	75-76-77-83=311	T-49th
Siew Ai Lim	77-77-82-76=312	T-53rd
Kerry Zebick	78-78-79-80=315	T-61st
Clarissa Childs	83-80-82-75=320	T-74th

1995 - T-9th of 18 Pete Dye Course at Landfall May 24-27 • Wilmington, N.C. 299-300-297-308=1204

Siew Ai Lim Clarissa Childs Rebekah Lee	74-73-73-73=293 71-75-74-76=296 77-74-75-80=306	T-9th T-14th T-44th
Karin Fries	77-78-75-81=311	T-67th
Katie Weiss	83-89-86-79=337	T-99th

1996 - 14th of 18 LaQuinta Dunes Golf Resort May 22-25 • Palm Springs, Calif. 334-311-329-321=1295

Siew Ai Lim	78-74-84-70=306	T-6th
Libby Howard	87-76-79-82=324	T-51st
Clarissa Childs	84-79-81-83=327	T-61st
Rebekah Lee	87-72-85-86=340	T-86th
Karin Fries	85-87-90-90-352	T-94th
Karin Fries	85-87-90-90=352	T-94th

1999 - 14th of 19 Tulsa Country Club May 19-22 • Tulsa, Okla. 313-313-315=941

Cecilia Ekelundh	78-76-77=231	T-35th
Emma Lofgren Apryl Arrants	79-77-80=236 76-78-83=237	T-57th T-63rd
Lotte Moeller	80-82-80=242	T-77th
Stefanie Reynolds	82-84-78=244	T-85th

2001 - 24th of 24 Mission Inn Resort May 22-25 • Howey-In-The-Hills, Fla. 308-323-311-312=1254

Kristy McPherson Marci Robinson Stefanie Reynolds Sarah Kidd	75-83-72-73=303 76-77-81-79=313 78-83-78-78=317 79-80-85-84=328	T-44th T-88th T-100th T-114th
Sarah Kidd	79-80-85-84=328	T-114th
Kacy Thompson	81-86-80-82=329	T-116th



The 2012 Gamecocks posted the best NCAA Championship finish in school history, claiming fifth place at the Vanderbilt Legends Club in Franklin, Tenn.

D

T-37th

2002 - 23rd of 24
Univ. of Washington Golf Course
May 21-24 • Auburn, Wash.
298-298-308-313=1217

Kristy McPherson	76-71-74-79=300	T-55th
Reetta Laakkonen	72-74-80-75=301	T-60th
Adrienne Gautreaux	74-75-78-81=308	T-95th
Kacy Thompson	76-78-77-78=309	T-99th
Marci Robinson	76-78-79-81=314	112th

2003 - 17th of 24 Birck Boilermaker Golf Course May 20-23 • West Lafayette, Ind. 318-318-309-303=1248

Kristy McPherson Adrienne Gautreaux	79-78-75-73=305 80-79-75-76=310	T-39th T-61st
Tiffany Catafygiotu	79-81-78-75=313 80-81-81-79=321	T-76th T-90th
Kacy Thompson Marci Robinson	85-80-81-82=328	T-115th

2008 - 22nd of 24 UNM Championship Course May 20-23 • Albuquerque, N.M. 306-316-310-303=1235

78-73-76-74=301	T-41st
76-79-76-72=303	T-48th
75-85-79-76=315	T-96th
77-83-79-82=321	T-114th
84-81-82-81=328	T-122nd
	76-79-76-72=303 75-85-79-76=315 77-83-79-82=321

2010 - T-14th of 24 Country Club of Landfall (Dye) May 18-21 • Wilmington, N.C. 300-297-293-296=1186

Katie Burnett	72-74-69-71=286	T-9th
Corrine Carr	76-75-76-71=298	T-54th
Bénédicte Toumpsin	77-75-72-77=301	T-67th
Amanda Strang	75-73-81-77=306	T-99th
Taylor Barrett	77-76-76-78=307	T-102nd
2011 - 18th of 24 Texas A&M Traditions Club May 18-21 • College Station, Texas		

302-315-298-296=1211

Katie Burnett 71-80-70-78=299

Samantha Swinehart	78-77-77-71=303	T-55th
Amanda Strang	75-79-75-76=305	T-65th
Suzie Lee	78-83-76-71=308	T-80th
Katie Rose Higgins	84-79-79-80=322	T-115nd

2012 - 5th of 24 Vanderbilt Legends Club May 22-25 • Franklin, Tenn. 302-281-300-293=1176

Katie Burnett	74-67-74-73=288	5th
Amanda Strang	75-73-76-70=294	T-21st
Meredith Swanson	76-71-75-78=300	T-59th
Justine Dreher	77-77-75-75=304	T-77th
Suzie Lee	79-70-81-75=305	T-84th

Individual Gamecocks in NCAA Championships

May 28-31, 1986 OSU Golf Course • Columbus, Ohio			
Marianne Morris	76-76-78-75=305	38th	

May 23-26, 1990				
Arthur Hills GC • Hilton Head, S.C.				
Debbie Eckroth	80-82-77-72=311	35t		

May 25-28, 1994 Oregon Golf Club ● Eugene, Ore.

Siew Ai Lim	/5-/4-/9-80=308	201

May 21-24, 1997 OSU Scarlet Course • Columbus, Ohio

	oourse - oorunnsus,	
Rebekah Lee	80-73-76-80=309	61st

May 18-21, 2004

Grand National Lake	Course • Auburn	, Ala.
Adrienne Gautreaux	72-78-70=293	22nd

Meadows	May 17-20, 2005 Golf Course • Sunriver,	Ore.
Jenna Pearson	79-79-72-73=303	60th



CONFERENCE HISTORY

2002 SEC Champions

South Carolina knocks off top-ranked Auburn by three strokes to claim first SEC crown; McPherson earns medalist honors for second-straight year.

No. 25 South Carolina captured the women's golf program's first Southeastern Conference Championship behind a school-record three-day total of 861. The Gamecocks finished three shots ahead of Auburn after entering the final round tied with the top-ranked team

While the Gamecocks were posting their first team title, junior All-American Kristy McPherson made it a clean sweep as she became just the second player in SEC women's golf history to win back-to-back individual titles. She carded a three-day 209 to win the title by two strokes over Vanderbilt's Nicki Cutler. McPherson continued her mastery of the SEC Tournament by posting her sixth-straight sub-par round in the event and, after opening last year's tournament with a five-under 67, has led each round in the SEC Championship over the last two seasons. The only other SEC women's golfer to earn back-to-back SEC individual titles was Florida's Deb Richard, who won three-consecutive crowns from 1982-84.

"I'm so proud of the ladies," said head coach Kristi Coggins. "They played with so much heart and fought until the final putt dropped. Our goal was to be in contention coming into the final round because we have played so well all spring on the last day.

The Gamecocks picked the right time to crush the previous school record for team tournament score, topping it by 23 strokes. The 861 was also three strokes better than the SEC Championship record of 864 set by Georgia at the 1988 event at Gulf Breeze, Fla. Prior to posting 290 or lower in all three rounds at the event, Carolina had turned in just four sub-300 rounds all season.

South Carolina shot its highest score of the tournament in the final round, but played a solid back nine to recapture the lead and hold on. USC stood at five-over par after the first nine holes and fell three strokes behind No. 9 Tennessee, which was eight-under at the turn.



Head coach Kristi Coggins, Adrienne Gautreaux, Marci Robinson, Kristy McPherson, Reeta Laakkonen, Kacy Thompson and assistant coach Clarissa Childs.

But the Lady Vols cooled down, and the Gamecocks played the back nine collectively at three-under to win the title. Carolina handed Auburn its fifth second-place showing on the year to go along with its five tournament victories. Tennessee finished third, five shots off the pace.

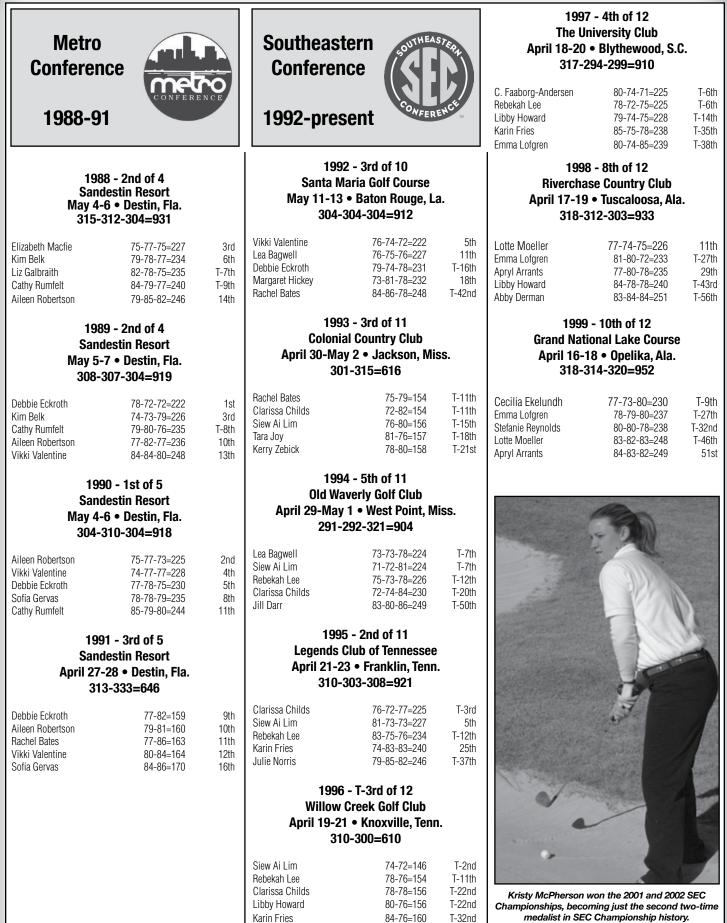
In the individual competition, McPherson got a scare from Vanderbilt's Nicki Cutler, who finished before her and was in the clubhouse with a five-under 211 after a final-round 67. Tied with Cutler entering the final six holes, McPherson carded three birdies down the stretch and earned the win. Her 209 was the second-best individual three-round score in SEC Tournament history, two strokes off the previous record of 207, which she shot in 2001.

"Every putt ... every shot ... all I wanted to do was make it for the team," McPherson said. "(Winning the individual title) this year is so much better because the team won. It

			pionship : Par 72 :: 6,104 yards		wrong – but I get to share it wit team this season. I was thinking team honors all weekend, and i
Team Standings 1. South Carolina 2. Auburn 3. Tennessee	289-282-290=861 280-291-293=864 295-282-289=866	Int 1. 2. 3.	dividual Top 25 Kristy McPherson (S. Car.) Nicki Cutler (Vanderbilt) Celeste Troche (Auburn)	69-69-71=209 (-7) 72-72-67=211 (-5) 70-71-71=212 (-4)	so happened that the individual v came around." Junior Kacy Thompson of Columb from fourth to 15th place with a
I. Vanderbilt 5. Georgia 5. Florida 7. Alabama 3. LSU	300-294-281=875 298-302-288=888 298-295-304=897 305-306-307=918 303-313-305=921	5. 8.	Young-A Yang (Tennessee) Meredith Duncan (LSU) Mary Jan Fernandez (Tenn.) Tina Schneeberger (Tenn.) Danielle Downey (Auburn)	69-72-71=212 (-4) 69-75-71=212 (-4) 77-66-72=215 (-1) 71-71-73=215 (-1) 69-76-72=217 (+1)	round 79 (219 total). Junior Adr Gautreaux had a three-over 75 o last day and finished tied for 17th at 222. Reetta Laakkonen had a t day total of 223 and finished tie
 Mississippi State Ole Miss Arkansas Kentucky 	317-310-302=929 310-314-305=929 320-301-313=934 312-317-315=944	9. 10.	Angela Jerman (Georgia) Sarah Jacobs (Vanderbilt) Diana Ramage (Auburn) Summer Sirmons (Georgia) Courtney Swaim (Auburn)	74-74-70=218 (+2) 76-71-72=219 (+3) 70-75-74=219 (+3) 73-75-71=219 (+3) 71-72-76=219 (+3)	18th place, thanks to second- and round 71s, which tied her lowest of rounds. Sophomore Marci Rob had a one-over 73 in the last roun- tied for 22nd place.
SOUTHE	ASTERN	15. 17.	Sarah Johnston (Alabama) Kacy Thompson (S. Carolina) Courtney Wood (Vanderbilt) Adrienne Gautreaux (S. Car.)	75-72-73=220 (+4) 72-70-79=221 (+5) 78-75-68=221 (+5) 75-72-75=222 (+6)	
			Jeanne Cho (Florida) Whitney Code (Florida) Elizabeth Hoffman (Ole Miss) Reetta Laakkonen (S. Carolina)	76-75-72=223 (+7) 70-73-80=223 (+7) 76-76-71=223 (+7) 81-71-71=223 (+7)	
CONFE	DENCE	22.	Natalia Nicholls (Georgia) Marci Robinson (S. Carolina) Brittany Straza (Florida) Meredith Ward (Vanderbilt)	76-75-74=225 (+9) 73-79-73=225 (+9) 76-74-75=225 (+9) 74-77-74=225 (+9)	



CONFERENCE HISTORY





CONFERENCE HISTORY

82-76-84=242

57th

2000 - 8th of 12 **Pinnacle Country Club** April 21-23 • Rogers, Ark.

Kory Thompson

314-3	26-319=959		Apr
Kristy McPherson Apryl Arrants Emma Lofgren Stefanie Reynolds Kacy Thompson	77-79-74=230 80-82-81=243 79-86-79=244 78-84-85=247 86-81-85=252	T-11th T-37th T-41st T-45th T-52nd	Jenna Pearson Whitney Simon Erica Battle Blythe Worley Laura Raffo
Univ. of Flo April 20-22	- T-3rd of 12 orida Golf Course • Gainesville, Fla 90-302=887		April
Kristy McPherson Sarah Kidd Marci Robinson Stefanie Reynolds Kacy Thompson	67-70-70=207 75-74-77=226 75-73-78=226 78-73-77=228 86-77-81=244	1st T-20th T-20th T-26th T-51st	Jenna Pearson Blythe Worley Camila Mori Benedicte Toun Whitney Simon
	2 - 1st of 12 Golf Course		
April 19-2	21 • Athens, Ga. 82-290=861		Ар
Kristy McPherson Kacy Thompson Adrienne Gautreaux Reetta Laakkonen Marci Robinson	69-69-71=209 72-70-79=221 75-72-75=222 81-71-71=223 73-79-73=225	1st T-15th T-17th T-18th T-22nd	Benedicte Toun Taylor Barrett Camila Mori Blythe Worley Whitney Simon
Univ April 18-20	8 - 4th of 12 versity Club D • Lexington, Ky. v08-311=914		Col April
Kristy McPherson Adrienne Gautreaux Marci Robinson Kacy Thompson Tiffany Catafygiotu	68-71-81=220 73-77-74=224 84-80-73=237 76-80-85=241 78-82-83=243	3rd T-8th T-29th T-38th T-42nd	Bénédicte Toun Katie Burnett Corrine Carr Taylor Barrett
UGA April 16-	- 7th of 12 Golf Course 18 • Athens, Ga. 00-296=899		
Erica Battle Adrienne Gautreaux Marci Robinson Jenna Pearson	79-74-71=224 75-74-75=224 73-77-75=225 76-75-76=227	T-20th T-20th T-26th T-31st	

2005 - 7th of 12 **Tunica National Golf Course** April 15-17 • Tunica, Miss. 313-301-300=914

79-80-75=234

T-42nd

Whitney Simons	76-73-78=227	T-12th
Erica Battle	80-78-70=228	T-15th
Caroline Rominger	79-76-73=228	T-15th
Jenna Pearson	78-74-82=234	T-34th
Tiffany Catafygiotu	80-83-79=242	T-51st

2006 - 8th of 12 Vanderbilt Legends Club April 14-16 • Franklin, Tenn. 310-293-300=903

ns

75-74-72=221 75-73-75=223 79-73-78=230 84-73-75=232 T-41st 81-81-78=240 T-53rd

2007 - 4th of 12 **Old Waverly Golf Club** il 20-22 • West Point, Miss. 295-289-303=887

mpsin ns

74-66-77=217 T-5th 70-74-76=220 10th 76-70-77=223 T-18th 75-79-73=227 T-25th 81-81-77=239 T-49th

2008 - 5th of 12 **Tennessee National** oril 18-20 • Loudon. Tenn. 300-319-296=915

mpsin ns

75-DQ-78 2009 - 9th of 12 bblestone Park Golf Club il 17-19 • Blythewood, S.C. 299-300-298=897

72-72-72=216

76-79-71=226

78-84-75=237

77-84-80=241

3rd

14th

T-36th

T-46th

DQ

2nd

72-69-73=213 mpsin 74-78-74=226 T-32nd 73-77-76=226 T-32nd 80-78-75=233

April 16-18 • Tuscaloosa, Ala. T-7th T-16th T-35th k

Cayci Ruppe

289-290-288=867			
Katie Burnett	72-70-72=214	15th	
Benedicte Toumpsin	68-72-77=217	20th	
Corrine Carr	76-75-67=218	T-21st	
Amanda Strang	74-74-72=220	T-28th	
Tavlor Barrett	75-74-78=227	T-44th	

2010 - 7th of 12

NorthRiver Yacht Club

2011 - 7th of 12 **NorthRiver Yacht Club** April 16-18 • Tuscaloosa, Ala. 289-290-288=867

zie Lee	73-73-73=219	T-9th
tie Burnett	75-79-73=227	T-24th
tie Rose Higgins	77-78-72=227	T-24th
nanda Strang	83-76-69=228	T-29th
mantha Swinehart	77-77-75=229	T-32nd
	tie Burnett tie Rose Higgins nanda Strang	tie Burnett 75-79-73=227 tie Rose Higgins 77-78-72=227 nanda Strang 83-76-69=228

2012 - 6th of 12 **Blessings Golf Club** April 20-22 • Fayetteville, Ark. 315-308-313=936

Katie Burnett	80-75-75=230	T-12th
Justine Dreher	77-75-78=230	T-12th
Amanda Strang	77-81-77=235	T-26th
Samantha Swinehart	81-77-86=244	T-42nd
Meredith Swanson	81-82-83=246	T-46th



The Gamecocks' home course of Cobblestone Park played host to the SEC Women's Championship in 1997 and 2009.

Г



1980-8	1	Head Coach: Bobby Foster
1980-81	Purdue Invitational (Fall)	
1980-81		
1980-81	Lady Tar Heel Invitational (Fall)	
9/22-24	Lady Seminole Invitational	
10/13-15	Georgia Invitational	
3/6-8	Tiger-Tide Invitational	
3/20-22	Duke Spring Invitational	
3/26-28	Lady Paladin Invitational	
4/3-5	Lady Gamecock Invitational	
4/6-7	Wake Forest-App. StS. Carolina	a1 of 3
4/13-15	Lady Kat Invitational	
4/17-18	Marshall Invitational	
6/17-20	AIAW Invitational	

1981-8	32	Head Coach: Bobby Foster
1981-82	Lady Gator Invitational	
1981-82	Memphis State Invitational (Fall)	
9/18-20	Lady Seminole Invitational	
10/1-2	Dick McGuire Tournament	
2/28-3/2	Peggy Kirk Bell Invitational	NA
3/8-10	NC State Invitational	NA
3/25-27	Lady Paladin Invitational	
4/9-22	Lady Gamecock Invitational	
4/23-25	Duke Spring Invitational	
4/30-5/2	Women's Southern Intercollegiate	eNA

1982-83	8	Head Coach: Jeff	Howell
	University of Alabama Tournament		
2/11-12	Lady Gator Invitational		14 of 18
1982-83	Peggy Kirk Bell Invitational (Spring)		13 of 17
	Azalea Invitational (Spring)		3 of 8
1982-83	Duke Spring Invitational		11 of 15
4/29-5/1	Women's Southern Invitational		16 of 17

1983-8	4	Head Coach: Donna Noonan
9/25-27	Lady Seminole Classic	
10/7-9	Duke Invitational	
10/15-17	Lady Kat Invitational	
10/21-23	Lady Tar Heel Tournament	
11/6-8	Alabama Seascape Tournamer	t
11/13-15	Pat Bradley Invitational	
2/24-26	Lady Gator Invitational	
3/9-11	Lady Trojan Invitational	
3/22-24		Scores Unavailable13 of 20
4/6-8	Duke Spring Invitational	
4/15-17	Fall Creek Falls Cancelled Cla	ssic8 of 11
4/27-29	Women's Southern Intercolleg	ate9 of 17

1984-8	5	Head Coach: Donna Noonan
9/23-25	Lady Seminole Classic	
10/8-9	Lady Tiger Invitational	
10/15-17	Lady Kat Invitational	
10/26-28	Lady Tar Heel Tournament	
11/3-5		t4 of 18
1/25-27	OSU/Guadalajara Invitational .	
2/22-24	Lady Gator Invitational	
3/8-10	Hudson Industries Invitational	
3/21-23	,	
3/29-31	South Carolina Invitational	
4/26-28	Women's Southern Intercollegi	ate13 of 16

1985-8	6 Hea	d Coach: Donna Noonan
9/20-22	Lady Seminole Classic	
10/6-8	Memphis Women's Intercollegiate	
10/25-27	Lady Tar Heel Invitational	
11/1-3	Ford Collegiate Invitational	
1/26-28	OSU/Guadalajara Invitational	
3/9-10	Hudson Industries Invitational	
3/20-22	Lady Paladin Invitational	

YEAR-BY-YEAR RESULTS

3/28-30		
4/11-13		
4/25-27	Women's Southern Intercollegiate	
1986-8	87 Hea	d Coach: Donna Noonan
9/19-21	Ford Collegiate Invitational	
9/26-28	Lady Seminole Invitational	
10/5-7	Memphis Women's Intercollegiate	
10/24-26	Lady Tar Heel Tournament	
11/17-19	U.S. International Invitational	
2/27-28	LSU Intercollegiate	
3/6-8	Hudson Industries Invitational	
3/27-29	South Carolina Invitational	
4/17-19		
4/24-26	Southern Intercollegiate	
5/27-30	NCAA Championship	298-303-304-320=122514 of 17
1987-8	18 He	ad Coach: Linda Mescan
9/25-27	Lady Seminole Invitational	
10/4-6	Memphis Women's Intercollegiate	9556 of 16
10/23-25	Lady Tar Heel Invitational	
11/23-25		
3/4-6	Hudson Industries Invitational	

11/23-25	ULLA Desert Classic	
3/4-6	Hudson Industries Invitational	
3/25-27	South Carolina Invitational	
4/8-10	Lady Mustang Roundup	
4/15-17	Woodbridge Collegiate	
4/22-24	Women's Southern Intercollegiate	
5/6-8	Metro Conference Championship	

1988-8	89	Head Coach: Linda Mescan
9/16-18	Lady Tar Heel Invitational	
9/23-25	Lady Seminole Invitational	
10/2-4	Memphis Women's Invitational	
10/21-23	Lady Lion Invitational	
10/30-11/1	Pat Bradley Championship	
3/3-5	Hudson Industries Invitational	
3/24-26	South Carolina Invitational	
3/31-4/1	Duke Invitational	
4/14-16	Woodbridge Collegiate Invitation	nal
5/5-7	Metro Conference Championshi	p

1989-9	0	Head Coach: Linda Mescan
9/18-19	Lady Tar Heel Invitational	
9/22-24	Duke Classic	
10/1-3	Memphis Women's Invitational.	
10/27-29	Tiger Tide Invitational	
11/12-14	Pat Bradley Championship	
1/19-20	Guadalajara Intercollegiate	
3/3-5	Hudson Industries Invitational	
3/23-25	South Carolina Invitational	
3/30-10/2	Memphis Women's Invitational	
4/7-8	Furman Invitational	
4/20-22	Woodbridge Invitational	
5/4-6	Metro Conference Championshi	p1 of 5

1990-9	1	Head Coach: Linda Mescan
9/7-9	Lady Tar Heel Invitational	
9/21-23	James Madison Invitational	
11/3-5	Tiger Tide Intercollegiate	
3/1-3	Alabama Invitational	
3/29-31	South Carolina Invitational	
4/6-7	Lady Paladin Tournament	
4/19-21	Woodbridge Invitational	
4/26-28	Metro Conference Championshi	p3 of 5

1991-92		Head Coach: Kim Erickson
9/7-9	Lady Tar Heel Invitational	
9/16-17	Lady Kat Invitational	
9/29-10/1	Memphis Intercollegiate	
10/18-20	Lady Paladin Invitational	



3/8-10 3/27-29	Alabama Invitational	 2 of 10
3/27-29	South Carolina Invitational	 5 of 14
4/10-12	Woodbridge Invitational	 7 of 10
4/17-19	Southern Intercollegiate	 4 of 17
4/10-12 4/17-19 5/11-13	SEC Championship	 3 of 10

1992-9	3	Head Coach: Kim Erickson
9/11-13	Lady Tar Heel Invitational	
9/27-29	Memphis Intercollegiate	
10/9-11	Lady Kat Invitational	
10/16-18	Lady Paladin Intercollegiate	
11/13-15	Carolyn Cudone Intercollegiate	
2/22-23	Arizona Invitational	
3/26-28	Lady Gamecock Classic	
4/16-18	Southern Intercollegiate	
4/30-5/2	SEC Championship	
5/13-15	NCAA East Regional	
5/26-29	NCAA Championship	

1993-94		Head Coach: Kim Erickson
9/10-12 L	ady Tar Heel Invitational	
10/8-10 L	ady Kat Invitational	
10/22-24 L	ady Paladin Tournament	
11/12-14 C	arolyn Cudone Intercollegiate	
2/21-23 C	hris Johnson Arizona Invitational	
3/13-15 S	palding/Peggy Bell Invitational	
3/25-27 L	ady Gamecock Classic	
4/15-17 W	Vomen's Southern Intercollegiate.	
4/29-5/1 S	EC Championship	
5/12-14 N	ICAA East Regional	

1994-9	5	Head Coach: Kristi Coggins
9/30-10/2 L	ady Tar Heel Invitational	
10/22-23	Lady Paladin Invitational	
11/4-6	Carolyn Cudone Intercollegiate	
11/11-13	National Collegiate Tournament	
2/20-22	Chris Johnson Invitational	
3/3-5	Lady Gator Invitational	
3/24-26	Lady Gamecock Classic	
4/14-16	Liz Murphey Collegiate	
4/21-23	SEC Championships	
5/11-13	NCAA East Regional	
5/24-27	NCAA Championship	

1995-9	6	Head Coach: Kristi Coggins
9/15-17	Rolex NCAA Preview	
9/28-30	DIck McGuire Invitational	
10/20-22	Lady Paladin Invitational	
11/10-12	Golf World Invitational	
2/26-28	Conquistadores Intercollegiate.	319-312-298=92914 of 21
3/8-10		
3/22-24	Lady Gamecock Classic	
4/12-14	Liz Murphey Collegiate Classic	
4/19-21	SEC Championship	
5/9-11	NCAA East Regional	
5/22-25	NCAA Championship	

1996-9)7	Head Coach: Kristi Coggins
9/19-21	Dick McGuire Invitational	
10/4-9	Rolex NCAA Preview	
10/18-20	Lady Paladin Invitational	
2/9-11	Miami Preview Classic	
3/1-2	Lady Gator Invitational	
3/7-9	Fripp Island Invitational	
3/22-24	Lady Gamecock Classic	
4/11-13	Liz Murphey Collegiate Classic	
4/18-20	SEC Championship	
5/8-10	NCAA East Regional	
1997-0	98	Head Coach: Kristi Coggins

1997-9	98	Head Coach: Kristi Coggins
9/12-14	Lady Seminole Invitational	

YEAR-BY-YEAR RESULTS

9/26-28	Mercedes-Benz Intercollegiate	
10/17-19	Lady Paladin Invitational	
2/27-3/1	Lady Gator Invitational	
3/6-8	Fripp Island Invitational	
3/20-22	Lady Gamecock Classic	
3/27-29	Bryan Cup Invitational	
4/10-12	Liz Murphey Collegiate Classic	
4/17-19	SEC Championship	

1998-99		Head Coach: Kristi Coggins
9/18-20	Lady Seminole Invitational	
9/25-27	Lady Tar Heel Invitational	
10/16-18	Mercedes-Benz Intercollegiate	
10/23-25	Lady Paladin Invitational	
2/26-27	Lady Gator Invitational	
3/12-13	Casa De Campo Invitational	
3/19-21	Lady Gamecock Classic	
4/2-4	Liz Murphey Intercollegiate	
4/16-18	SEC Championship	
5/6-8	NCAA East Regional	
5/19-22		

1999-2	000	Head Coach: Kristi Coggins
9/12-15	NCAA Preview	
10/8-10	Lady Tar Heel Invitational	
10/15-17	Mercedes-Benz Invitational	
10/29-31	Lady Paladin Invitational	
2/7-9	SMU/OSU Regional Challenge.	
2/25-27	Lady Gator Invitational	
3/17-19	Lady Gamecock Classic	
3/31-4/2	Liz Murphey Collegiate	
4/21-23	SEC Championship	
5/11-13	NCAA East Regional	

2000-01
2000-01

2000-01		Head Coach: Kristi Coggins
9/29-10/1 A	CC/SEC Shootout	
10/6-8	Lady Tar Heel Invitational	
10/20-22	Lady Paladin Invitational	
2/12-14	TRW Regional Challenge	
2/23-25	Lady Gator Invitational	
3/16-18	Lady Gamecock Classic	
3/30-4/1	Liz Murphey Classic	
4/6-8	Bryan National Collegiate	
4/20-22	SEC Championship	
5/10-12	NCAA East Regional	
5/22-25	NCAA Championship	

2001-0	2	Head Coach: Kristi Coggins
9/29-10/1A	CC/SEC Shootout	
10/12-14	Mercedes-Benz Championship	
10/26-28	Lady Paladin Invitational	
2/22-24	Lady Gator Invitational	
3/4-6	Spartan Invitational	
3/15- 17	Lady Gamecock Classic	
3/22-24	Liz Murphey Collegiate Classic	
4/5-7	LSU/Cleveland Classic	
4/19-21	SEC Championship	
5/9-11	NCAA East Regional	
5/21-24	NCAA Championship	

	2002-0	3	Head Coach: Kristi Coggins
	9/15-17	NCAA Fall Preview	
	10/4-6	Tar Heel Invitational	
	10/25-27	Lady Paladin Invitational	
	11/1-3	Auburn Tiger Derby Invitational	
	2/28-3/1	Lady Puerto Rico Classic	
	3/14	Lady Gamecock Classic	
	3/28-30	Bryan National Tournament	
	4/4-6	Liz Murphey Classic	
	4/18-20	SEC Championship	
I	5/8-10	NCAA East Regional	



0001			
5/20-23	NCAA Championship	318-318-309-303-1248	17 of 24
0,20 20			
2003-0	04 He	ad Coach: Kristi C	oaains 🔤
9/9-11	TOPY Cup of Japan		
9/26-28	Mason Rudolph Championships		11 of 17
10/19-21	Mercedez Benz Collegiate Champs		12 of 16
2/9-11	Northrop Grumman Challenge		15 of 15
3/5-7	LSU/Cleveland Classic		7 of 17
3/12-14	Lady Gamecock Classic		
3/26-28 4/2-4	Liz Murphey Collegiate Classic Bryan National Collegiate		
4/2-4	SEC Championship		
5/6-8	NCAA East Regional		
0,00			
2004-0)5 He	ad Coach: Kristi C	oggins ¹
9/20-22	NCAA Fall Preview		17 of 21
10/1-3	Mason Rudolph Championship		17 of 18
10/8-10	Franklin Street Partners Invitational		7 of 9
10/29-31	ACC/SEC Challenge		7 of 16
3/4-6	Sun Trust Lady Gator Invitational		9 of 18
3/11-13	Lady Gamecock Classic		4 01 12
3/25-27	Liz Murphey Collegiate Classic		14 01 18
4/1-3	Bryan National Collegiate		13 01 17
4/15-17 5/5-7	SEC Championship NCAA East Regional		/ UI 12
5/5-7	NGAA East negional		90121
2005-0		ad Coach: Kristi C	
9/26-28	Branch Law Firm/Dick McGuire Inter		
10/7-9	Lady Tar Heel Invitational		
10/28-30	ACC/SEC Challenge		1 of 7
11/4-6	The Derby Invitational		7 of 17
2/24-26	Lady Puerto Rico Classic		11 of 16
3/10-12	Lady Gamecock Classic		
3/24-26	Liz Murphey Collegiate Classic		6 01 18
3/31-4/2	Bryan National Collegiate		/ 01 1/
4/14-16 5/11-13	SEC Championship NCAA East Regional		0 01 12
0/11-13	NGAA East neyional		13 01 21
2006-0		ead Coach: Kristi Co	
9/11-12	Branch Law Firm/Dick McGuire Inter		
10/6-8	Lady Tar Heel Invitational		15 of 17
10/28-29	The Derby Invitational		5 of 17
11/3-5	NGCA Match Play Champ	. L, Duke 5-0; L, Florida 2-2-1	
2/23-25	Lady Puerto Rico Classic		5 of 16
3/9-11	"Mo" Morial Invitational		/ 01 10 ,
3/16-18	LSU Cleveland Classic		90121
3/23-25	Liz Murphey Collegiate Classic		90118
4/6-8 4/20-22	Bryan National Collegiate SEC Championship		
5/10-12	NCAA East Regional		
0,1012	Norve Lust Hogional		
2007-0)8 Head Coach: Kri	sti Coggins/Kalen l	Harris*
9/9-11	Cougar Classic		
9/14-16	Mason Rudolph Championship		
10/5-7	Lady Tar Heel Invitational		
10/26-28	UA-Ann Rhoades Intercollegiate		
11/4-5	NGCA Match Play ChampL		
2/24-26*	Lady Puerto Rico Classic		
3/14-16	LSU Cleveland Classic		
3/21-23	Liz Murphey Collegiate Classic		
3/28-30 4/18-20	Bryan National Collegiate		
4/10-20 5/8-10	SEC Championship NCAA East Regional		
5/20-23	NCAA Championship		
-, _0 _0	* Kalen Harris took over as hea		
		,	
2008-0		Head Coach: Kalen	
9/14-16	Cougar Classic		

 9/14-16
 Cougar Classic
 290-296-296-882
 6 of 22

 10/3-5
 Lady Tar Heel Invitational
 310-307-309-926
 13 of 18

 10/10-12
 Mercedes-Benz Collegiate
 297-313-302=912
 15 of 18

YEAR-BY-YEAR RESULTS

× 7	YE	AR-BY-YEAR RESULTS
10/24-26		
2/16-17		
3/13-15	LSU Golf Classic	
3/20-22	Betsy Rawls Longhorn Invitational	
4/3-5		
4/17-19		
5/7-9	NCAA East Regional	
2009-1	0	Head Coach: Kalen Harris
9/6	NGCA Match Play Qualifying	
9/7-8	NGCA Match Play - vs. Virginia	L, 2-1-2
		L, 3-1-1
		W, 3-27 of 16
9/25-27		
10/9-11		
10/16-18	Mercedes-Benz Collegiate	
2/22-23		
3/1-2		
3/26-28		
4/2-4	Bryan National Collegiate	
4/16-18	SEC Championship	
4/24		
5/6-8		
5/18-21	NCAA Championship	
2010-1		Head Coach: Kalen Harris
9/12-14		
10/8-10		291-297-290=878T-11 of 18
10/22-24		299-307-313=919T-11 of 18
11/5-7		
2/13-15	UCF Challenge	
3/11-13		
3/25-27		
4/1-3		
4/15-17		
5/5-7		
5/18-21	NGAA Gnampionship	302-315-298-296=121118 of 24
2011-1	2	Head Coach: Kalen Harris
9/11-13		
10/7-9		
10/21-23		
10/28-30		
2/12-14	UCF Challenge	
3/2-4	Darius Rucker Intercollegiate	
3/30-4/1		
4/6-8		
4/20-22		
5/10-12		
5/22-25	NCAA Championship	302-281-300-293=11765 of 24



ALL-AMERICANS



Katie Burnett

2010 - Hon. Mention (Golfweek, NGCA) • 2012 - Second Team (Golfweek, NGCA)

Katie Burnett put together a stellar career that saw her win the 2010 NCAA East Regional, post the best NCAA Championship finish in school history (fifth place) and become the career scoring average leader at South Carolina (74.18). Burnett led the Gamecocks to a team title at the NCAA East Regional in Greenville, N.C., the first regional team title in program history and the first team victory of any kind in five years. In her sophomore season, she amassed a pair of top-5 finishes, three top-10s and nine top-20 showings. As a senior, she guided the Gamecocks to a second NCAA East Regional title in three years and a fifth-place showing at the NCAA Championship, which was the best finish in school history at the natinoal championship.

Siew Ai Lim

1994 - Second Team (NGCA) • 1995 - First Team (NGCA)

Siew Ai Lim completed her career in 1995 as the only Gamecock women's golfer to compete in the NCAA Championship four times. She has the best record of any South Carolina player at the national championship, posting three top-20 efforts - including a tie for sixth place in 1996 and a tie for ninth in 1995 - in her four appearances. She propelled the Gamecocks to the 1995 NCAA Championship by winning the NCAA East Regional - the first NCAA Regional title for Gamecock women's golf - and helped the team to its best-ever NCAA finish, a tie for ninth. Named the 1995 SEC Player of the Year, her regional title was one of two individual medalist honors claimed by the Kuala Lumpur, Malaysia, native; the other being a win at the 1994 Carolyn Cudone Intercollegiate. She completed her career as the all-time scoring leader at South Carolina; she now ranks fifth all-time with a 76.23 career stroke average.





Kristy McPherson

2001, 2002, 2003 - First Team (NGCA)

The most decorated golfer in South Carolina history, Kristy McPherson remains one of only two players in Southeastern Conference history to win back-to-back SEC Women's Golf Championship titles, claiming medalist honors in 2001 and 2002. The second year, her 7-under-par 209 helped lead the Gamecocks to its first team SEC Championship, defeating Auburn by three strokes. She led the Gamecocks to the NCAA Championship each year from 2001 to 2003 and was the team's top finisher each time. McPherson is the all-time leader in individual victories at South Carolina, winning six tournaments in her four years. A four-time All-SEC selection and the 2003 SEC Player of the Year, McPherson left USC with the all-time lead in scoring average at 74.42; she currently ranks second all-time. She also posted the top three individual seasons, her best being her senior year of 2002-03 with a 73.42 stroke average.

Benedicte Toumpsin

2008 - Third Team (Golfweek); Honorable Mention (NGCA)

Benedicte Toumpsin was named an All-American following a stellar sophomore campaign in 2008 when she captured medalist honors at the NCAA East Regional, propelling South Carolina into the NCAA Championship for the first time in five seasons. Also a two-time All-SEC selection, Toumpsin won at least a share of medalist honors twice in her career - the 2008 regional and the 2009 LSU Golf Classic. She finished her career with an NCAA Championship appearance in 2010, helping the team to a tie for 14th place





ALL-CONFERENCE PERFORMERS

Metro Conference (1988-1991)



ALL-METRO CONFERENCE

Debbie Eckroth 1989 - First Team 1990 - First Team

Aileen Robertson 1990 - First Team

Vikki Valentine 1990 - First Team

SEC Players of the Year



1995 - Siew Ai Lim



2003 - Kristy McPherson

Southeastern Conference (1992-present)

ALL-SEC

Libby Bagwell 1994 - Second Team

Rachel Bates 1993 - First Team

Katie Burnett 2010 - Second Team 2012 - Second Team

Clarissa Childs

1993 - Second Team 1994 - First Team 1995 - First Team 1996 - Second Team

Justine Dreher 2012 - Frshman Team

Adrienne Gautreaux 2002 - Second Team 2004 - First Team

Libby Howard 1996 - Second Team

Suzie Lee 2011 - Freshman Team

Siew Ai Lim 1993 - Second Team 1994 - First Team 1995 - First Team 1996 - First Team

Emma Lofgren 1999 - Second Team

Kristy McPherson 2000 - Second Team 2001 - First Team 2002 - First Team 2003 - First Team

Jenna Pearson 2007 - Second Team

Samantha Swinehart 2011 - Freshman Team CONFERENCE

UTHEASTE

Benedicte Toumpsin 2008 - First Team 2009 - Second Team

SEC PLAYERS OF THE WEEK

Adrienne Gautreaux March 19, 2004

Kristy McPherson Feb. 23, 2000 March 14, 2002 March 21, 2002 Third week, 2003

2012

2011

2010 Taylor Barrett

2009

2008

Katie Burnett

Justine Dreher

Cayci Ruppe

Katie Burnett

Corrine Carr

Cayci Ruppe

Corrine Carr

Katie Burnett

Cayci Ruppe

Taylor Barrett

Katie Burnett

Corrine Carr

Cayci Ruppe

Taylor Barrett

Erika Holmen

Camila Mori

Whitney Simons

Meredith Taylor

Blythe Worley

Taylor Barrett

Camila Mori

Laura Raffo

Jenna Pearson

Whitney Simons

Meredith Taylor

Blythe Worley

2006

2005

Erica Battle

Tiffany Catafygiotu

Lauren Huhnerkoch

Caroline Rominger

Whitney Simons

Laura McCaslin

Jenna Pearson

Laura Raffo

Erica Battle

Laura Raffo

Laura McCaslin

Jenna Pearson

Whitney Simons

Meredith Taylor Blythe Worley

Benedicte Toumpsin

2007

Laura Raffo

Amanda Strang

Meredith Swanson

Benedicte Toumpsin

Amanda Strang

Katie Rose Higgins

Samantha Swinehart

Amanda Strang

Katie Rose Higgins

Meredith Swanson

Samantha Swinehart



ACADEMIC HONORS

NGCA All-American Scholars

2012

Katie Burnett Justine Dreher Katie Rose Higgins Amanda Strang Samantha Swinehart

2011

Katie Burnett Katie Rose Higgins Amanda Strang Samantha Swinehart

2010 Taylor Barrett Katie Burnett Corrine Carr Amanda Strang

2009 Taylor Barrett Katie Burnett Corrine Carr

2008 Taylor Barrett Whitney Simons Blythe Worley

2007

Taylor Barrett Jenna Pearson Laura Raffo Whitney Simons Blythe Worley

2006

Erica Battle Laura McCaslin Jenna Pearson Laura Raffo Whitney Simons Blythe Worley

2005

Erica Battle Tiffany Catafygiotu Jenna Pearson Caroline Rominger Whitney Simons Blythe Worley

2004

Erica Battle Tiffany Catafygiotu Adrienne Gautreaux Laura McCaslin Jenna Pearson Kory Thompson

2003 Kacy Thompson Kory Thompson

2002 Reetta Laakkonen

2001 Stephanie Reynolds Kacy Thompson

Southeastern Conference Academic Honor Roll

Blythe Worley

2004 Erica Battle

Tiffany Catafygiotu Adrienne Gautreaux Laura McCaslin Megan Miller Jenna Pearson Kory Thompson

2003

Tiffany Catafygiotu Adrienne Gautreaux Kristy McPherson Marci Robinson Kacy Thompson Kory Thompson

2002

Sarah Kidd Reetta Laakkonen Kristy McPherson Kristen Ruble Kacy Thompson

2001

Abby Derman Apryl Arrants Sarah Kidd Emma Lofgren Stefanie Reynolds Kristin Ruble Kacy Thompson

2000

Apryl Arrants Abby Derman Sarah Kidd Emma Lofgren Stefanie Reynolds

1999

Apryl Arrants Emma Lofgren Abby Derman Lotte Moeller

1999 Apryl Arrants Libby Howard Emma Lofgren Katy Schlotman

1997 Karin Fries Apryl Arrants Libby Howard

1996 Clarissa Childs Karen Fries Libby Howard Siew Ai Lim Julie Norris

1995 Siew Ai Lim



Julie Norris

1994 Jill Darr Siew Ai Lim Julie Norris

1993

Rachel Bates Jill Darr Margaret Hickey Tara Joy












ACADEMIC HONORS



Dinah Shore Trophy

Erica Battle 2006 Dinah Shore Trophy

The Dinah Shore Trophy Award, a part of the Dinah Shore Scholarship Fund, is a cooperative effort between The LPGA Foundation, the Friends of Golf (FOG), and the Nabisco Dinah Shore, one of the LPGA's four major championships and the largest contributor to the Dinah Shore Scholarship Fund.

The LPGA Foundation introduced the Dinah Shore Scholarship Fund in March 1994 in honor of the late Dinah Shore, and together with FOG and the Nabisco Dinah Shore, developed the Dinah Shore Trophy Award and its criteria. A fundraising organization administered by Eddie Merrins, head golf professional at Bel Air Golf Club in Beverly Hills, CA, FOG contributes annually to collegiate, high school and junior golf programs throughout the country, and Dinah Shore was considered the "First Lady" of FOG.

A selection committee of The LPGA Foundation chooses the Dinah Shore Trophy Award recipient from nominations submitted by the National Golf Coaches Association. Nominees for the award must meet the following criteria:

* An overall grade point average (GPA) of at least 3.2 on a 4.0 scale;

- * Played in at least 50% of her team's scheduled events;
- * Maintained a scoring average of 78 or less; and
- * Demonstrated leadership skills and/or extraordinary community affairs work.

The perpetual Dinah Shore Trophy is a crystal trophy, created by Tiffany & Co. with an engraving of Dinah Shore. The trophy is housed at Mission Hills Country Club, site of the annual Nabisco Dinah Shore.

2011 - Pia Halbig	University of California, Berkeley	2002 - Meredith Duncan	LSU
2010 - Katie Detlefsen	Central Florida	2001 - Melanie Hagewood	Baylor
2009 - Amanda Blumenhei	rst Duke	2000 - Lisette Lee	ĹSU
2008 - Amanda Blumenhei	rst Duke	1999 - Mallory Crosland	Vanderbilt
2007 - Stacy Lewis	Arkansas	1998 - Riko Higashio	Florida
2006 - Erica Battle	South Carolina	1997 - Kellee Booth	Arizona State
2005 - Karin Sjodin	Oklahoma State	1996 - Marcie Clemens	Auburn
2004 - Adrienne Gautr	eaux South Carolina	1995 - Stephanie Neil	Wake Forest
2003 - Katherine Hull	Pepperdine		



	RECORDS
EAN	RELIKUS

C	Cinale Cesser Ter	. F Fi nishes	Teen Ohemmienshine	
Year Rds. Strokes Avg 1. 2011-12 33 9,828 297.8 2. 2009-10 34 10,128 297.8 3. 2010-11 34 10,262 301.8 4. 2006-07 29 8,775 302.5 5. 2002-03 31 9,380 302.5 6. 2005-06 30 9,107 303.5 7. 2001-02 34 10,326 303.7 8. 2007-08 34 10,376 305.1 9. 1986-87 33 10,116 306.55 10. 1994-95 34 10,439 307.0	2 2. 1994-95 3 1980-81 2 4. 1991-92 9 1990-91 8 6. 2001-02 7 1998-99 1 1992-93 8 9. 1999-2000 5 1995-96	9 8 7 7 6 6 6 5 5 5 5 5 5 5 5 5 5 5 5 5 5 5	Team Championships NCAA East Regional, 5/10-12/12 NCAA East Regional, 5/6-8/10 ACC/SEC Challenge, 10/28-30/05 SEC Championship, 4/19-21/02 Casa De Campo Inv., 3/12-13/99 Miami Preview Classic, 2/9-11/97 Carolyn Cudone Inter., 11/12-14/93 Memphis Inter, 9/29-10/1/91 Alabama Invitational, 3/1-3/91 James Madison Inv., 9/21-23/90 Metro Conf. Champ., 5/4-6/90 Lady Lion Inv., 10/21-23/88 Woodbridge Collegiate, 4/17-19/87 Hudson Industries Inv., 3/6-8/87 South Carolina Inv., 3/29-31/85 Lady Gamecock Inv., 4/9-11/82 Lady Gamecock Inv., 4/3-5/81 Purdue Invitational, 1980-81	$\begin{array}{c} 288 - 294 - 291 = 873\\ 283 - 291 - 290 = 864\\ 297 - 290 - 316 = 903\\ 289 - 282 - 290 = 861\\ 317 - 312 - 309 = 938\\ 303 - 313 - 320 = 936\\ 305 - 311 - 294 = 910\\ 314 - 314 - 312 = 940\\ 312 - 300 = 612\\ 305 - 297 - 314 = 916\\ 304 - 310 - 304 = 918\\ 317 - 315 - 313 = 945\\ 291 - 300 - 299 = 890\\ 296 - 316 - 307 = 919\\ 313 - 304 - 307 = 924\\ 295 - 293 - 309 = 897\\ 306 - 307 - 312 = 925\\ 317 - 298 = 615\\ \end{array}$
 Hole Score Cougar Classic, 3rd Rd., 9/13/11 NCAA Championship, 2nd Rd., 5/23/12 SEC Championship, 2nd Rd., 4/20/02 NCAA East Regional, 1st Rd., 5/6/10 UCF Challenge, 2nd Rd., 2/14/11 Liz Murphey Collegiate Classic, 1st Rd., 3/30/12 Liz Murphey Collegiate Classic, 1st Rd., 4/3/11 SEC Championship, 3rd Rd., 4/17/11 NCAA East Regional, 2nd Rd., 5/9/03 LSU Golf Classic, 3rd Rd., 3/15/09 	279 281 282 283 284 285 285 285 287 287 287	 NCAA East Regional, 5/ SEC Championship, 4/ Cougar Classic, 9/11-1 NCAA East Regional, 5/ Cougar Classic, 9/12-1 NCAA East Regional, 5/ Liz Murphey Collegiate Tar Heel Invitational, 10 	'6-8/10 16-18/10 3/11 '10-12/12 4/10 '10-12/07 Classic, 3/30-4/1/12 /8-10/10 6/08	861 (289-282-290) 864 (283-291-290) 867 (289-290-288) 869 (307-283-279) 873 (288-294-291) 873 (291-288-294) 874 (290-289-295) 875 (285-292-298) 878 (291-297-290) 882 (290-296-296) 882 (294-284-304)
 36-Hole Tournament NGCA Match Play Qualifying, 9/6/09 ECU/Duke Tri-Match, 4/24/10 Mason Rudolph Championship, 9/25-27/09 Lady Gamecock Classic, 3/19-21/99 Bryan Park National Coll., 3/28-30/03 Darius Rucker Intercollegiate, 3/2-4/12 The Derby Inv., 10/28-29/06 SEC Championship, 4/19-21/96 Alabama Inv., 3/1-3/91 Lady Gator Inv., 2/26-27/99 Purdue Invitational, 1980-81 	586 (292-294) 588 (295-293) 596 (300-296) 596 (300-296) 601 (294-307) 604 (303-301) 610 (311-299) 610 (310-300) 612 (312-300) 615 (311-304) 615 (317-298)	 NCAA Championship, 5 	5/18-21/10 5/24-27/95 5/18-21/11 5/21-24/02 5/27-30/87 5/20-23/08 5/26-29/93 5/20-23/03	1,176 (302-281-300-293) 1,186 (300-297-293-296) 1,204 (299-300-297-308) 1,211 (302-315-298-296) 1,217 (298-298-308-313) 1,225 (298-303-304-320) 1,235 (306-316-310-303) 1,238 (309-310-315-304) 1,248 (318-318-309-303) 1,254 (308-323-311-312)
2. Liz Murphey Collegiate Classic, 3/30/12 2 3. NCAA East Regional, 5/10/12 2 4. Tar Heel Invitational, 10/7/11 2 SEC Championship, 4/16/10 2 SEC Championship, 4/19/02 2 7. UCF Challenge, 2/12/12 2 NCAA East Regional, 5/10/07 2 9. Cougar Classic, 9/12/10 2 Tar Heel Invitational, 10/8/10 2 Ocugar Classic, 9/12/10 2 SEC Championship, 4/29/94 2	Second-Round Sc 1. NCAA Championsh 2. SEC Championship 3. Cougar Classic, 9/ 4. UCF Challenge, 2/ 5. NCAA East Regiona 6. Cougar Classic, 9/ Dick McGuire Inter. 8. NCAA East Regiona SEC Championship 10. Mercedes-Benz Co ACC/SEC Challeng 91 91 91 91	hip, 5/22/12 281 o, 4/20/02 282 11/11 283 14/11 284 al, 5/9/03 287 13/10 288 c, 9/11/06 288 al, 5/11/07 289 o, 4/21/07 289 ullegiate, 10/17/09 290 ge, 10/29/05 290	 Final-Round Score 1. Cougar Classic, 9/13/ 2. Liz Murphy Classic, 4/ 3. LSU Golf Classic, 3/15/0 4. SEC Championship, 4/18 5. Tar Heel Invitational, 10/ NCAA East Regional, 5/8 SEC Championship, 4/2* 8. NCAA East Regional, 5/1 Lady Paladin Inv., 10/27/ 10. Lady Paladin Inv., 10/22/ 	3/11 285 9 287 3/10 288 10/10 290 /10 290 //02 290 2/12 291 02 291



Career Average (Min. 55 rds. and two years)

	Player	Years	, Rds.	Strokes	Avg.
1.	Katie Burnett	2008-2012	130	9,643	74.18
2.	Kristy McPherson	1999-2003	129	9,600	74.42
3.	Bénédicte Toumpsin	2006-2010	122	9,100	74.59
4.	Adrienne Gautreaux	2001-04	100	7,575	75.75
5.	Amanda Strang	2009-2012	101	7,683	76.07
6.	Siew Ai Lim	1992-96	130	9,910	76.23
7.	Corrine Carr	2008-10	58	4,431	76.39
8.	Samantha Swinehart	2010-pres.	57	4,357	76.44
9.	Jenna Pearson	2003-07	114	8,723	76.52
10.	Meredith Swanson	2009-pres.	60	4,623	77.05
11.	Camila Mori	2005-08	73	5,627	77.08
12.	Erica Battle	2002-06	94	7,260	77.23
13.	Whitney Simons	2004-08	101	7,810	77.33
14.	Blythe Worley	2004-08	96	7,426	77.35
15.	Debbie Eckroth	1988-92	110	8,535	77.59
16.	Elizabeth Macfie	1985-88	78	6,055	77.63
17.	Clarissa Childs	1992-96	123	9,552	77.66
18.	Truie Timmons	1984-88	97	7,557	77.91
19.	Marianne Morris	1983-87	121	9,434	77.97
20.	Taylor Barrett	2006-10	96	7,499	78.11

Individual Medalists

Katie Burnett	NCAA East Regional, 5/6-8/10	67-72-71=210
Clarissa Childs	Carolyn Cudone Inter., 11/12-14/93	79-74-76=224
Debbie Eckroth	Metro Conference Champ., 5/5-7/89	78-72-72=222
Siew Ai Lim	Carolyn Cudone Inter., 11/6/94	68-72-70=210
Siew Ai Lim	NCAA East Regional, 5/11-13/95	73-71-70=214
Kristy McPherson	SEC Championship, 4/20-22/01	67-70-70=207
Kristy McPherson	ACC/SEC Shootout, 9/29-10/1/01	71-70-76=217
Kristy McPherson	Spartan Invitational, 3/4-6/02	71-69-71=211
Kristy McPherson	SEC Championship, 4/19-21/02	69-69-71=209
Kristy McPherson	Bryan Park National Coll., 3/28-30/03	69-73=142
Kristy McPherson	Lady Boilermaker Inv., 4/11-12/03	70-78-70=218
Lotte Moeller	Casa De Campo Inv., 3/12-13/99	79-78-71=228
Marianne Morris	Hudson Industries Inv., 3/6-8/87	72-76-74=222
Jan Rikard	Lady Gamecock Inv., 4/9-11/82	73-69-77=219
Lynn Stiffler	Lady Gamecock Inv., 4/3-5/81	69-73-76=218
Kacy Thompson	Lady Gamecock Classic, 3/14/03	72
Bénédicte Toumpsin	NCAA East Regional, 5/8-10/08	68-70-76=214
Bénédicte Toumpsin	LSU Golf Classic, 3/13-15/09	70-71-68=209
Vikki Valentine	Alabama Invitational, 3/1-3/91	75-74=149

Career Top-5 Finishes 1. Kristy McPherson 1999-2003

1.	Kristy McPherson	1999-200
2.	Siew Ai Lim	1992-96
3.	Katie Burnett	2008-12
	B. Toumpsin	2006-10
5.	Clarissa Childs	1992-96
	Debbie Eckroth	1988-92
7.	Vikki Valentine	1988-92
	Truie Timmons	1984-88

9. A. Gautreaux Elizabeth Macfie Marianne Morris Lynn Stiffler 1980-82

Career	Top-10	Finishes
--------	--------	----------

1.	Kristy McPherson	1999-2003
2.	Siew Ai Lim	1992-96
3.	Debbie Eckroth	1988-92
4.	Marianne Morris	1983-87
5.	Katie Burnett	2008-12
6.	Clarissa Childs	1992-96
	Vikki Valentine	1988-92
8.	Elizabeth Macfie	1985-88
9.	Truie Timmons	1984-88
10.	A. Gautreaux	2001-04
	B. Toumpsin	2006-10.

Season Average	(Min. 18 rounds)
----------------	------------------

		roundo)			
	Player	Years	Rds.	Strokes	Avg.
1.	Katie Burnett	2011-12	33	2,407	72.94
2.	Kristy McPherson	2002-03	31	2,276	73.42
3.	Katie Burnett	2009-10	34	2,502	73.58
	Kristy McPherson	2001-02	34	2,502	73.58
5.	Kristy McPherson	2000-01	34	2,510	73.82
6.	Bénédicte Toumpsin	2008-09	30	2,217	73.90
7.	Bénédicte Toumpsin	2007-08	34	2,517	74.03
8.	Siew Ai Lim	1994-95	31	2,305	74.35
9.	Adrienne Gautreaux	2003-04	34	2,531	74.44
10.	Jenna Pearson	2006-07	29	2,169	74.79
11.	Corrine Carr	2009-10	34	2,545	74.85
12.	Bénédicte Toumpsin	2009-10	30	2,249	74.96
13.	Katie Burnett	2010-11	33	2,476	75.03
14.	Amanda Strang	2011-12	33	2,480	75.15
15.	Suzie Lee	2010-11	28	2,111	75.39
16.	Justine Dreher	2011-12	24	1,812	75.50
17.	Bénédicte Toumpsin	2006-07	28	2,117	75.61
18.	Lise Russell	1983-84	18	1,362	75.67
19.	Amanda Strang	2009-10	34	2,575	75.73
20.	Samantha Swinehart	2010-11	34	2,575	75.74



Kristy McPherson was the individual medalist in a school-record six events during her four-year career (1999-2003), including two SEC Championships.

Single-Season Top-5 Finishes

1. Kristy McPherson	2002-03
2. Katie Burnett	2011-12
B. Toumpsin	2007-08
Kristy McPherson	2001-02
Kristy McPherson	2000-01
Debbie Eckroth	1989-90
7. Siew Ai Lim	1994-95
Lynn Stiffler	1980-81
9. Jenna Pearson	2006-07
Clarissa Childs	1994-95
Clarissa Childs	1993-94
Siew Ai Lim	1993-94
Vikki Valentine	1991-92
Kim Belk	1988-89
Marianne Morris	1986-87
Truie Timmons	1986-87
Robin Abare	1980-81

Single-Season Top-10s

1.	Siew Ai Lim	1994-95	10
2.	Kristy McPherson	2002-03	8
	Kristy McPherson	2000-01	8
	Debbie Eckroth	1989-90	8
5.	Katie Burnett	2011-12	7
	Kristy McPherson	2001-02	7
7.	Siew Ai Lim	1993-94	6
	Debbie Eckroth	1991-92	6
	Marianne Morris	1985-86	6
	Lynn Stiffler	1980-81	6
11.	B. Toumpsin	2007-08	5
	Marianne Morris	1986-87	5
	Truie Timmons	1986-87	5

72-Hole Tournament Total

1. Katie Burnett	NCAA Championship, 5/18-21/10	286 (72-74-69-71)
2. Katie Burnett	NCAA Championship, 5/22-25/12	288 (74-67-74-73)
3. Adrienne Gautreaux	NCAA Championship, 5/18-21/04	293 (73-72-78-70)
Siew Ai Lim	NCAA Championship, 5/24-27/95	293 (74-73-73-73)
5. Amanda Strang	NCAA Championship, 5/22-25/12	294 (75-73-76-70)
6. Clarissa Childs	NCAA Championship, 5/24-27/95	296 (71-75-74-76)
7. Marianna Morris	NCAA Championship, 5/27-30/87	297 (75-74-72-76)
8. Corrine Carr	NCAA Championship, 5/18/21/10	298 (76-75-76-71)
9. Katie Burnett	NCAA Championship, 5/18-21/11	299 (71-80-70-78)
10. Kristy McPherson	NCAA Championship, 5/21-24/02	300 (76-71-74-79)
Meredith Swanson	NCAA Championship, 5/22-25/12	300 (76-71-75-78)
54-Hole Tournamen	t Total	
1. Kristy McPherson	SEC Championship, 4/20-22/01	207 (67-70-70)
2. Bénédicte Toumpsin	LSU Golf Classic, 3/13-15/09	209 (70-71-68)
Kristy McPherson	NCAA East Regional, 5/8-10/03	209 (68-71-70)

	Kristy McPherson	SEC Championship, 4/19-21/02	209 (69-69-71
5.	Katie Burnett	NCAA East Regional, 5/6-8/10	210 (67-72-71
	Siew Ai Lim	Carolyn Cudone Inter., 11/4-6/94	210 (68-72-70
7.	Kristy McPherson	Spartan inv., 3/4-6/02	211 (71-69-71
8.	Katie Burnett	Liz Murphey Collegiate Classic, 3/30-4/1/12	212 (70-70-72
9.	Katie Burnett	Cougar Classic, 9/11-13/11	213 (73-66-74
	Katie Burnett	Cougar Classic, 9/14-16/08	213 (70-70-73

36-Hole Tournament Total

1.	Katie Burnett	Mason Rudolph W. Champ., 9/25-27/09	142 (69-73)
	Kristy McPherson	Bryan Park National Coll., 3/28-30/03	142 (69-73)
3.	Katie Burnett	Darius Rucker Intercollegiate, 3/2-4/12	143 (72-71)
4.	Katie Burnett	NGCA Match Play Qualifying, 9/6/09	144 (69-75)
	Amanda Strang	NGCA Match Play Qualifying, 9/6/09	144 (72-72)
6.	Katie Burnett	ECU/Duke Tri-Match, 4/24/10	145 (72-73)
	Corrine Carr	ECU/Duke Tri-Match, 4/24/10	145 (71-74)
	Corrine Carr	NGCA Match Play Qualifying, 9/6/09	145 (72-73)
9.	Siew Ai Lim	SEC Championship, 4/19-21/96	146 (74-72)
10.	Emma Lofgren	Lady Gamecock Classic, 3/19-21/99	147 (73-74)

18-Hole Score

Katie Burnett	Cougar Classic, 2nd Rd., 9/12/11	66
Jenna Pearson	SEC Championship, 2nd Rd., 4/21/07	66
Katie Burnett	NCAA Championship, 2nd Rd., 5/23/12	67
Katie Rose Higgins	Cougar Classic, 3rd Rd., 9/13/11	67
Katie Burnett	UCF Challenge, 2nd Rd., 2/14/11	67
Corrine Carr	SEC Championship, 3rd Rd., 4/18/10	67
Katie Burnett	NCAA East Regional, 1st Rd., 5/6/10	67
Jenna Pearson	Dick McGuire Inter., 2nd Rd., 9/11/06	67
	Jenna Pearson Katie Burnett Katie Rose Higgins Katie Burnett Corrine Carr Katie Burnett	Jenna PearsonSEC Championship, 2nd Rd., 4/21/07Katie BurnettNCAA Championship, 2nd Rd., 5/23/12Katie Rose HigginsCougar Classic, 3rd Rd., 9/13/11Katie BurnettUCF Challenge, 2nd Rd., 2/14/11Corrine CarrSEC Championship, 3rd Rd., 4/18/10Katie BurnettNCAA East Regional, 1st Rd., 5/6/10



Jenna Pearson is tied for the two best single-round scores in school history, both of which came in her senior season. Her second-round 66 at the 2007 SEC Championship topped her 67 in the second round of the 2006 Dick McGuire Intercollegiate.



INDIVIDUAL RECORDS

	1	Kristy McPherson	SEC Championship, 1st Rd., 4/20/01	67
	10	Suzie Lee	NCAA East Regional, 3rd Rd., 5/12/12	68
-71)	10.			
-73)		Meredith Swanson	Cougar Classic, 3rd Rd., 9/13/11	68
-70)		Justine Dreher	Tar Heel Invitational, 2nd Rd., 10/8/11	68
-73)		Samantha Swinehart	UCF Challenge, 2nd Rd., 2/14/11	68
		Bénédicte Toumpsin	SEC Championship, 1st Rd., 4/16/10	68
-70)		Bénédicte Toumpsin	LSU Golf Classic, 3rd Rd., 3/15/10	68
-76)		Bénédicte Toumpsin	NCAA East Regional, 1st Rd., 5/8/08	68
-76)		Bénédicte Toumpsin	Lady Puerto Rico Classic, 2nd Rd., 2/25/08	68
-71)				
-78)		Jenna Pearson	Bryan Park National Coll., 1st Rd., 4/6/07	68
-79)		Marianne Morris	Lady Seminole Classic, 2nd Rd., 9/21/85	68
-78)		Siew Ai Lim	Carolyn Cudone Inter., 1st Rd., 11/4/04	68
10)		Kristy McPherson	NCAA East Regional, 1st Rd., 5/8/03	68
		Kristy McPherson	SEC Championship, 1st Rd., 4/18/03	68
70)				
-70)	Firs	t-Round Score		
-68)	-	Katie Burnett	NCAA East Regional, 5/6/10	67
-70)	···			
-71)		Kristy McPherson	SEC Championship, 4/20/01	67
-71)	3.	Katie Burnett	Tar Heel Invitational, 10/7/11	68
-70)		Bénédicte Toumpsin	SEC Championship, 4/16/10	68
-71)		Bénédicte Toumpsin	NCAA East Regional, 5/8/08	68
-72)		Jenna Pearson	Bryan Park National Coll., 4/6/07	68
-74)		Kristy McPherson	NCAA East Regional, 5/8/03	68
		Kristy McPherson	SEC Championship, 4/18/03	68
-73)		Siew Ai Lim		68
	10		Carolyn Cudone Inter., 11/4/04	
	10.	Amanda Strang	Liz Murphey Collegiate Classic, 3/30/12	69
70)		Katie Burnett	NGCA Match Play Qualifying, 9/6/09	69
-73)		Katie Burnett	Mason Rudolph W. Champ., 9/25/09	69
-73)		Jenna Pearson	NCAA Fall Preview, 9/20/04	69
-71)		Kristy McPherson	Bryan Park National Coll., 3/28/03	69
-75)		Kristy McPherson	SEC Championship, 4/19/02	69
-72)		Truie Timmons	Alabama Seascape Tourn., 11/3/84	69
-73)				
-74)		Lynn Siffler	Lady Gamecock Inv., 4/3/81	69
-73)	0	and Darred Cases		
-72)		ond-Round Score		
-74)	1.	Katie Burnett	Cougar Classic, 9/12/11	66
		Jenna Pearson	SEC Championship, 4/21/07	66
	3.	Katie Burnett	NCAA Championship, 5/23/12	67
		Katie Burnett	UCF Challenge, 2/14/11	67
66		Jenna Pearson	Dick McGuire Inter., 9/11/06	67
66	6	Samantha Swinehart	UCF Challenge, 2/14/11	68
67	0.	Bénédicte Toumpsin	Lady Puerto Rico Classic, 2/25/08	68
67				
		Marianne Morris	Lady Seminole Classic, 9/21/85	68
67	9.	Meredith Swanson	Cougar Classic, 9/12/11	69
67		Meredith Swanson	Liz Murphey Collegiate Classic, 3/31/12	69
67		Katie Burnett	Cougar Classic, 9/13/10	69
67		Bénédicte Toumpsin	SEC Championship, 4/19/09	69
		Bénédicte Toumpsin	Dick McGuire Inter., 9/11/06	69
		Adrienne Gautreaux	NCAA East Regional, 5/10/02	69
		Kristy McPherson	SEC Championship, 4/20/02	69
		,		
		Kristy McPherson	Spartan Invitational, 3/5/02	69
		Kristy McPherson	NCAA East Regional, 5/11/01	69
		Jan Rikard	Lady Gamecock Inv., 4/10/82	69
		d-Round Score		
	1.	Katie Rose Higgins	Cougar Classic, 9/13/11	67
		Corrine Carr	SEC Championship, 4/18/10	67
	3	Suzie Lee	NCAA East Regional, 5/12/12	68
	.	Meredith Swanson	Cougar Classic, 9/13/11	68
	F	Amanda Strang	SEC Championship, 4/17/11	69
) ^{3.}			
		Katie Burnett	NCAA Championship, 5/20/10	69
		Adrienne Gautreaux	Liz Murphey Collegiate, 3/28/04	69
		Adrienne Gautreaux	Mason Rudolph Champ., 9/28/03	69
		Kristy McPherson	Bryan Park National Collegiate, 4/8/01	69
		Kerry Zebick	Carolyn Cudone Inter., 11/14/93	69
		Debbie Eckroth	Memphis Women's Inv., 10/3/89	69
				55



RECORDS BY CLASS

Senior

Season Average (Min. 18 rounds)

		io iounao)				
	Player	Year	Rds.	Strok	kes	Avg.
1.	Katie Burnett	2011-12	33	240	7	72.94
2.	Kristy McPherson	2002-03	31	227	6	73.42
3.	Adrienne Gautreaux	2003-04	34	253	1	74.44
4.	Jenna Pearson	2006-07	29	216	9	74.79
5.	Corrine Carr	2009-10	34	254	5	74.85
54-	54-Hole Tournament Total					
1.	Kristy McPherson	NCAA East Regional, 5/	8-10/03		209 (68-71-70)
2.	Katie Burnett	Liz Murphey Colleigate C	lassic, 3/30-	4/1/12	212 (70-70-72)
3.	Katie Burnett	Cougar Classic, 9/11-1	3/11		213 (73-66-74)
4.	Katie Burnett	NCAA East Regional			216 (72-71-73)
	Jenna Pearson	Dick McGuire Inter., 9/1	1-12/06		216 (72-67-77)

18-Hole Score

1.	Katie Burnett	Cougar Classic, 2nd Rd., 9/11/11	66
	Jenna Pearson	SEC Championship, 2nd Rd., 4/21/07	66
3.	Katie Burnett	NCAA Championship, 2nd Rd., 5/23/12	67
	Corrine Carr	SEC Championship, 3rd Rd., 4/18/10	67
	Jenna Pearson	Dick McGuire Inter., 2nd Rd., 9/11/06	67

Single-Season Top-5 Finishes

1. Kristy McPherson	2002-03	7	
2. Katie Burnett	2011-12	5	
3. Jenna Pearson	2006-07	3	
Vikki Valentine	1991-92	3	
Kim Belk	1988-89	3	
Marianne Morris	1986-87	3	

Sophomore

Sea	ason Average (Min.	18 rounds)			
	Player	Year	Rds.	Strokes	Avg.
1.	Katie Burnett	2009-10	34	2502	73.59
2.	Kristy McPherson	2000-01	34	2510	73.82
3.	Bénédicte Toumpsin	2007-08	34	2517	74.03
4.	Whitney Simons	2005-06	30	2277	75.90
5.	Adrienne Gautreaux	2001-02	34	2596	76.35
54	Hole Tournament	Total			
1.	Kristy McPherson	SEC Championship, 4/2	0-22/01	207 (67-	70-70)
2.	Katie Burnett	NCAA East Regional, 5/6	6-8/10	210 (67-	72-71)
3.	Katie Burnett	SEC Championship, 4/16-18/10 214 (72-70-72)			
	Bénédicte Toumpsin	NCAA East Regional, 5/8-10/08 214 (68-70-76)			
	Bénédicte Toumpsin	Puerto Rico Classic, 2/24-26/08 214 (74-68-7			
	Kristy McPherson	NCAA East Regional, 5/10)-12/01	214 (73-6	69-72)
	Kristy McPherson	Lady Paladin Inv., 10/20	-22/00	214 (72-	72-70)
18-	Hole Score				
1.	Katie Rose Higgins	Cougar Classic, 3rd	Rd., 9/13/1	1	67
	Katie Burnett	NCAA East Regional,	1st Rd., 5/	/6/10	67
	Kristy McPherson	SEC Championship,	1st Rd., 4/2	20/01	67
4.	Suzie Lee	NCAA East Regional,	3rd Rd., 5	/12/12	68
	Bénédicte Toumpsin	NCAA East Regional,	1st Rd., 5/	/8/08	68
	Bénédicte Toumpsin	Puerto Rico Classic,	2nd Rd., 2,	/25/08	68
Sin	gle-Season Top-5	Finishes			

•••••	igio ocacon iop	0.1.11101100	
1.	Bénédicte Toumpsin	2007-08	5
	Kristy McPherson	2001-02	5
	Debbie Eckroth	1989-90	5
4.	Clarissa Childs	1993-94	3
	Siew Ai Lim	1993-94	3

<u>Junior</u>

Season Average (Min. 18 rounds)

	Player	Year	Rds.	Strokes	Avg.		
1.	Kristy McPherson	2001-02	34	2502	73.59		
2.	Siew Ai Lim	1994-95	31	2305	74.35		
3.	Katie Burnett	2010-11	33	2476	75.03		
4.	Amanda Strang	2011-12	33	2480	75.15		
5.	Lise Russell	1983-84	18	1362	75.67		
54-	Hole Tournamen	t Total					
1.	Kristy McPherson	SEC Championship	, 4/19-21	/02	209 (69-69-71)		
	Siew Ai Lim	Carolyn Cudone Int		6/94	210 (68-72-70) 211 (71-69-71)		
	Kristy McPherson		Spartan Inv., 3/4-6/02				
4.	Meredith Swanson	Cougar Classic, 9/11-13/11			214 (77-69-68)		
	Katie Burnett	Cougar Classic, 9/12-14/10			214 (75-69-70)		
	Siew Ai Lim	NCAA East Regiona	1, 5/11-13	3/05	214 (73-71-70)		
10							
	Hole Score						
	Katie Burnett	UCF Challenge, 2n			67		
2.	Meredith Swanson	Cougar Classic, 3rd			68		
	Siew Ai Lim	Carolyn Cudone Int	er., 1st Ro	1., 11/4/94	68		

	Meredith Swanson Amanda Strang Kristy McPherson	Liz Murphey Classic, 2nd Rd., 3/31/12 Liz Murphey Classic, 1st Rd., 3/30/12 SEC Championship, 2nd Rd., 4/20/02	69 69 69
	Kristy McPherson	SEC Championship, 2nd Rd., 4/20/02 SEC Championship, 1st Rd., 4/19/02	69 69
	Kristy McPherson	Spartan Inv., 2nd Rd., 3/5/02	69
	Kerry Zebick	Carolyan Cudone, Inter., 3rd Rd., 11/14/93	69
~.			

Single-Season Top-5 Finishes

Kristy McPherson	2001-02
Siew Ai Lim	1994-95
Clarissa Childs	1994-95
Truie Timmons	1986-87
Vikki Valentine	1990-91
Emma Lofgren	1998-99
	Vikki Valentine

<u> Freshman</u>

Season Average (Min. 18 rounds)

	Player	Year	Rds.	Strokes	Avg.
1.	Katie Burnett	2008-09	30	2258	75.27
2.	Suzie Lee	2010-11	28	2111	75.39
3.	Justine Dreher	2011-12	24	1812	75.50
4.	Bénédicte Toumpsin	2006-07	28	2117	75.61
5.	Amanda Strang	2009-10	34	2575	75.73

54-Hole Tournament Total

2. 3.	Katie Burnett Bénédicte Toumpsin Suzie Lee	Cougar Classic, 9/14-16/08 Dick McGuire Inter., 9/11-12/06 Tar Heel Invitational, 10/8-10/10	213 (70-70-73) 215 (71-69-75) 216 (72-72-72)
	Samantha Swinehart Bénédicte Toumpsin	UCF Challenge, 2/13-15/11 NCAA East Regional, 5/10-12/07	217 (73-68-76) 217 (72-73-72)
	Denouiolo Tournpain	110/17 Last 11091011al, 5/10 12/01	211 (12 10 12)

18-Hole Score

1.	Justine Dreher	Tar Heel Invitational, 2nd Rd., 10/8/11	68
2.	Bénédicte Toumpsin	Dick McGuire Inter., 2nd Rd., 9/11/06	69
	Truie Timmons	Alabama Seascape Tourn., 1st Rd., 11/3/84	69
	Lynn Stiffler	Lady Gamecock Inv., 1st Rd., 4/3/81	69
5.	Justine Dreher	NCÁA East Regional, 1st Rd., 5/10/12	70
	Amanda Strang	NCAA East Regional, 1st Rd., 5/6/10	70
	Katie Burnett	LSU Golf Classic, 3rd Rd., 3/15/09	70
	Katie Burnett	Cougar Classic, 2nd Rd., 9/15/08	70
	Katie Burnett	Cougar Classic, 1st Rd., 9/14/08	70
	Erika Holmen	Mason Rudolph Champ., 1st Rd., 9/14/07	70
	Taylor Barrett	LSU/Cleveland Classic, 2nd Rd., 3/17/07	70
	Kim Belk	TPC Inv., 1st Rd., 4/11/86	70
~ .			

Single-Season Top-5 Finishes

1.	Lynn Stiffler	1980-81	4	
2.	Robin Abare	1980-81	3	
3.	Debbie Eckroth	1988-89	2	



ALL-TIME INDIVIDUAL STATISTICS

I						
Robin Abare				Kim Belk		
		Low Low Low	Top Top Top Best	_	Low Low Low	Top Top Top Best
Year Tourn.Rds. Strokes	Avg.	18 36 54	5 10 20 Finish	Year Tourn.Rds. Strokes Avg.	18 36 54	5 10 20 Finish
1980-81 13 35 2828	80.80	74 156 236	23 3 4 3rd	1985-86 9 30 2380 79.33		0 1 0 6th
1981-82 4 12 951	79.25	71 — 227	0 1 1 6th	1986-87 9 27 2124 78.67		0 0 3 14th
1982-83 4 14 1162	83.00	NA NA NA	NA NA NA NA	1987-88 6 18 1443 80.17		0 1 3 6th
1983-84 9 25 2032	81.28	76 164 234	0 0 1 15th	1988-89 10 30 2363 78.77		3 4 6 2nd
Career 30 86 6973	81.08	71 156 227	23 4 6 3rd	Career 34 105 8310 79.14	70 160 224	3 6 12 2
				Lynn Berstein		
Dallas Ambrose			Tan Tan Tan Daat		Low Low Low	Top Top Top Best
Year Tourn.Rds. Strokes	Ava	Low Low Low 18 36 54	Top Top Top Best 5 10 20 Finish	Year Tourn.Rds. Strokes Avg.	18 36 54	<u>5 10 20 Finish</u>
<u>Year Tourn.Rds. Strokes</u> 1998-99 5 14 1100	<u>Avg.</u> 78.57	<u>18 36 54</u> 73 167 225	<u>5 10 20 Finish</u> 0 0 1 19th	1983-84 3 9 797 88.56		0 0 0 78th
1999-2000 3 9 710	78.89	77 — 233	0 0 1 15th	<u>1984-85 1 3 256 85.33</u> Career 4 12 1053 87.75		0 0 0 62nd 0 0 0 62nd
Career 8 17 1338	78.71	73 167 225	0 0 2 15th	Career 4 12 1053 87.75	82 — 255	0 0 0 62nd
				Kelly Brannon		
Apryl Arrants					Low Low Low	Top Top Top Best
		Low Low Low	Top Top Top Best	Year Tourn.Rds. Strokes Avg.	18 36 54	5 10 20 Finish
Year Tourn.Rds. Strokes	Avg.	18 36 54	5 10 20 Finish	1982-83 5 14 1190 85.00		NA NA NA NA
1996-97 8 24 1940	80.83	75 — 234	0 0 0 21st	1983-84 11 31 2502 80.71	72 155 229	0 1 3 10th
1997-98 9 27 2136	79.11	74 — 226	0 0 1 18th	1984-85 11 31 2418 78.00	71 156 224	0 1 6 8th
1998-99 11 30 2354	78.47	73 149 226	0 1 1 6th	<u>1986-87 9 27 2098 77.70</u>		0 3 6 8th
<u>1999-2000 10 30 2361</u> Career 38 111 8791	78.70 79.20	<u>72 — 224</u> 72 149 224		Career 36 103 8208 79.69	71 155 224	1 5 15 3td
Career 38 111 8791	19.20	12 149 224	U 3 4 DIN			
Lea Bagwell				Katie Burnett		T T T T
Lua Daywell		Low Low Low	Top Top Top Best	Voor Tours D-1- Oti-Line A	Low Low Low	Top Top Top Best
Year Tourn.Rds. Strokes	Avg.	18 36 54	5 10 20 Finish	<u>Year Tourn.Rds. Strokes Avg.</u> 2008-09 10 30 2258 75.27	<u>18 36 54</u> 70 — 213	<u>5 10 20 Finish</u> 0 1 4 8th
1991-92 8 23 1796	78.09	74 — 227	1 2 4 4th	2009-10 12 34 2502 73.59		2 3 9 1st
1992-93 5 15 1197	79.80	76 — 233	0 0 2 14th	2010-11 11 33 2476 75.03		1 2 2 T4th
1993-94 10 30 2386	79.53	73 — 224	0 1 3 7th	2011-12 11 33 2407 72.94		5 7 9 T3rd
1994-95 6 18 1437	79.83	74 — 230	0 0 1 13th	Career 44 130 9643 74.18	66 142 210	8 14 24 1st
Career 29 86 6816	79.26	73 — 224	1 3 10 4th			
Cecilia Barksdale				Corrine Carr		
Geellia Dalksuale		Low Low Low	Top Top Top Best		Low Low Low	Top Top Top Best
Year Tourn.Rds. Strokes	Avg.	18 36 54	5 10 20 Finish	<u>Year Tourn.Rds. Strokes Avg.</u> 2008-09 8 24 1886 78.58	<u>18 36 54</u> 73 — 226	<u>5 10 20 Finish</u> 0 0 0 32nd
1995-96 2 6 487	81.17	76 — 242	0 0 0 69th	2008-09 8 24 1886 78.58 2009-10 12 34 2545 74.85		0 0 0 32nd <u>1 2 3 5th</u>
				Career 20 58 4431 76.39		1 2 3 5th
Taylor Barrett						
		Low Low Low	Top Top Top Best	Tiffany Catafygiotu		
Year Tourn.Rds. Strokes	Avg.	18 36 54	5 10 20 Finish	Tiffany Catafygiotu	Low Low Low	Top Top Top Best
2006-07 8 17 1338	78.71	18 36 54 70 151 232	<u>5 10 20 Finish</u> 0 0 1 14th	Year Tourn.Rds. Strokes Avg.	18 36 54	5 10 20 Finish
2006-0781713382007-0810251965	78.71 78.60	18 36 54 70 151 232 71 — 226	<u>5 10 20 Finish</u> 0 0 1 14th 0 0 1 14th	<u>Year Tourn.Rds. Strokes Avg.</u> 2001-02 4 12 972 81.00	<u>18 36 54</u> 75 — 231	<u>5 10 20 Finish</u> 0 0 1 19th
2006-0781713382007-08102519652008-0910302342	78.71 78.60 78.07	18 36 54 70 151 232 71 — 226 71 — 228	5 10 20 Finish 0 0 1 14th 0 0 1 14th 0 0 1 23rd	Year Tourn.Rds. Strokes Avg. 2001-02 4 12 972 81.00 2002-03 11 31 2435 78.55	18 36 54 75 231 71 159 219	5 10 20 Finish 0 0 1 19th 1 0 0 4th
2006-0781713382007-0810251965	78.71 78.60	18 36 54 70 151 232 71 — 226	<u>5 10 20 Finish</u> 0 0 1 14th 0 0 1 14th	Year Tourn.Rds. Strokes Avg. 2001-02 4 12 972 81.00 2002-03 11 31 2435 78.55 2003-04 7 21 1673 79.67	18 36 54 75 231 71 159 219 75 235	5 10 20 Finish 0 0 1 19th 1 0 0 4th 0 0 1 17th
2006-07 8 17 1338 2007-08 10 25 1965 2008-09 10 30 2342 2009-10 9 24 1854	78.71 78.60 78.07 77.25	18 36 54 70 151 232 71 — 226 71 — 228 74 150 227	5 10 20 Finish 0 0 1 14th 0 0 1 14th 0 0 1 14th 0 0 1 23rd 0 0 0 44th	Year Tourn.Rds. Strokes Avg. 2001-02 4 12 972 81.00 2002-03 11 31 2435 78.55 2003-04 7 21 1673 79.67 2004-05 8 24 1891 78.75	18 36 54 75 — 231 71 159 219 75 — 235 73 — 222	5 10 20 Finish 0 0 1 19th 1 0 0 4th
2006-07 8 17 1338 2007-08 10 25 1965 2008-09 10 30 2342 2009-10 9 24 1854	78.71 78.60 78.07 77.25	18 36 54 70 151 232 71 — 226 71 — 228 74 150 227	5 10 20 Finish 0 0 1 14th 0 0 1 14th 0 0 1 14th 0 0 1 23rd 0 0 0 44th	Year Tourn.Rds. Strokes Avg. 2001-02 4 12 972 81.00 2002-03 11 31 2435 78.55 2003-04 7 21 1673 79.67	18 36 54 75 — 231 71 159 219 75 — 235 73 — 222	5 10 20 Finish 0 0 1 19th 1 0 0 4th 0 0 1 17th 0 0 0 21st
2006-07 8 17 1338 2007-08 10 25 1965 2008-09 10 30 2342 2009-10 9 24 1854 Career 32 96 7499 Rachel Bates	78.71 78.60 78.07 77.25	18 36 54 70 151 232 71 — 226 71 — 228 74 150 227 70 150 226 Low Low Low Low	5 10 20 Finish 0 0 1 14th 0 0 1 14th 0 0 1 14th 0 0 23rd 0 0 24th 0 0 2 14th 0 0 2 14th	Year Tourn.Rds. Strokes Avg. 2001-02 4 12 972 81.00 2002-03 11 31 2435 78.55 2003-04 7 21 1673 79.67 2004-05 8 24 1891 78.75 Career 30 88 6971 79.22	18 36 54 75 — 231 71 159 219 75 — 235 73 — 222	5 10 20 Finish 0 0 1 19th 1 0 0 4th 0 0 1 17th 0 0 0 21st
2006-07 8 17 1338 2007-08 10 25 1965 2008-09 10 30 2342 2009-10 9 24 1854 Career 32 96 7499 Rachel Bates Year Tourn.Rds. Strokes	78.71 78.60 78.07 77.25 78.11	18 36 54 70 151 232 71 — 226 71 — 228 74 150 227 70 150 226 Low Low Low Low 18 36 54	5 10 20 Finish 0 0 1 14th 0 0 1 14th 0 0 1 14th 0 0 23rd 0 0 24th 0 0 2 14th 0 0 2 14th 0 0 2 14th 0 0 2 14th 70p Top Top Best 5 10 20 Finish	Year Tourn.Rds. Strokes Avg. 2001-02 4 12 972 81.00 2002-03 11 31 2435 78.55 2003-04 7 21 1673 79.67 2004-05 8 24 1891 78.75	18 36 54 75 — 231 71 159 219 75 — 235 73 — 222	5 10 20 Finish 0 0 1 19th 1 0 0 4th 0 0 1 17th 0 0 0 21st
2006-07 8 17 1338 2007-08 10 25 1965 2008-09 10 30 2342 2009-10 9 24 1854 Career 32 96 7499 Rachel Bates Year Tourn.Rds. Strokes 1989-90 2 6 523	78.71 78.60 78.07 77.25 78.11 <i>Avg.</i> 87.17	18 36 54 70 151 232 71 — 226 71 — 228 74 150 227 70 150 226 Low Low Low Low 18 36 54 81 — 259	5 10 20 Finish 0 0 1 14th 0 0 1 14th 0 0 1 14th 0 0 23rd 0 0 24th 0 0 2 14th	Year Tourn.Rds. Strokes Avg. 2001-02 4 12 972 81.00 2002-03 11 31 2435 78.55 2003-04 7 21 1673 79.67 2004-05 8 24 1891 78.75 Career 30 88 6971 79.22	$\begin{array}{cccccccccccccccccccccccccccccccccccc$	5 10 20 Finish 0 0 1 19th 1 0 0 4th 0 0 1 17th 0 0 0 21st 1 0 2 4th
2006-07 8 17 1338 2007-08 10 25 1965 2008-09 10 30 2342 2009-10 9 24 1854 Career 32 96 7499 Rachel Bates Year Tourn.Rds. Strokes 1989-90 2 6 523 1990-91 9 25 1984	78.71 78.60 78.07 77.25 78.11 <u>Avg.</u> 87.17 79.36	36 54 70 151 232 71 — 226 71 — 228 74 150 227 70 150 226 Low Low Low Low 236 8 36 54 81 — 259 72 151 234	5 10 20 Finish 0 0 1 14th 0 0 1 14th 0 0 1 14th 0 0 23rd 0 0 24th 0 0 2 14th 1 1 4 2nd	Year Tourn.Rds. Strokes Avg. 2001-02 4 12 972 81.00 2002-03 11 31 2435 78.55 2003-04 7 21 1673 79.67 2004-05 8 24 1891 78.75 Career 30 88 6971 79.22 Clarissa Childs Year Tourn.Rds. Strokes Avg. 1992-93 9 27 2138 79.15	18 36 54 75 — 231 71 159 219 75 — 235 73 — 222 71 158 219 27 71 158 219 20 71 158 219 20 23 23 23 10 158 219 20 20 21 21	5 10 20 Finish 0 0 1 19th 1 0 0 4th 0 0 1 17th 0 0 0 21st 1 0 2 4th 70p Top Top Best
2006-07 8 17 1338 2007-08 10 25 1965 2008-09 10 30 2342 2009-10 9 24 1854 Career 32 96 7499 Rachel Bates Year Tourn.Rds. Strokes 1989-90 2 6 523 1990-91 9 25 1984 1991-92 7 21 1665	78.71 78.60 78.07 77.25 78.11 <i>Avg.</i> 87.17 79.36 79.29	18 36 54 70 151 232 71 — 226 71 — 228 74 150 227 70 150 226 8 . . 8 . . 81 — 259 72 151 234 74 . .	5 10 20 Finish 0 0 1 14th 0 0 1 14th 0 0 1 14th 0 0 23rd 0 0 23rd 0 0 24th 0 0 2 14th 0 0 2 14th 0 0 2 14th 0 0 2 14th 0 0 70p Best 5 10 20 Finish 0 0 0 71st 1 1 4 2nd 0 0 2 16th	Year Tourn.Rds. Strokes Avg. 2001-02 4 12 972 81.00 2002-03 11 31 2435 78.55 2003-04 7 21 1673 79.67 2004-05 8 24 1891 78.75 Career 30 88 6971 79.22 Clarissa Childs Year Tourn.Rds. Strokes Avg. 1992-93 9 27 2138 79.19 1993-94 10 30 2338 77.93	18 36 54 75 — 231 71 159 219 75 — 235 73 — 222 71 158 219 20 71 158 219 20 71 158 219 21 71 158 219 20 71 158 219 21 71 158 219 21 71 158 219	5 10 20 Finish 0 0 1 19th 1 0 0 4th 0 0 1 17th 0 0 0 21st 1 0 2 4th Top Top Top Best 5 10 20 Finish 0 2 3 7th 3 3 7 1st
2006-07 8 17 1338 2007-08 10 25 1965 2008-09 10 30 2342 2009-10 9 24 1854 Career 32 96 7499 Rachel Bates Year Tourn.Rds. Strokes 1989-90 2 6 523 1990-91 9 25 1984 1991-92 7 21 1665 1992-93 10 30 2330	78.71 78.60 78.07 77.25 78.11 <i>Avg.</i> 87.17 79.36 79.29 77.67	18 36 54 70 151 232 71 — 226 71 — 228 74 150 227 70 150 226 8 . . 8 . . 81 — 259 72 151 234 74 — 232 71 154 223	5 10 20 Finish 0 0 1 14th 0 0 1 14th 0 0 1 14th 0 0 0 23rd 0 0 0 44th 0 0 2 14th 0 0 2 14th 0 0 2 14th 0 0 2 14th 0 0 70p Best 5 10 20 Finish 0 0 0 71st 1 1 4 2nd 0 0 2 16th 1 3 4 2nd	Year Tourn.Rds. Strokes Avg. 2001-02 4 12 972 81.00 2002-03 11 31 2435 78.55 2003-04 7 21 1673 79.67 2004-05 8 24 1891 78.75 Career 30 88 6971 79.22 Clarissa Childs Year Tourn.Rds. Strokes Avg. 1992-93 9 27 2138 79.16 1993-94 10 30 2338 77.93 1994-95 11 34 2584 76.00	$\begin{array}{cccccccccccccccccccccccccccccccccccc$	5 10 20 Finish 0 0 1 19th 1 0 0 4th 0 0 1 17th 0 0 2.1st 1 1 0 2 4th 0 0 2.1st 1 1 0 2 4th 0 2 3.1th 3 1 0 2 3.1th 0 2 3 7th 3 3 7 1st 3 4 8 3rd
2006-07 8 17 1338 2007-08 10 25 1965 2008-09 10 30 2342 2009-10 9 24 1854 Career 32 96 7499 Rachel Bates Year Tourn.Rds. Strokes 1989-90 2 6 523 1990-91 9 25 1984 1991-92 7 21 1665	78.71 78.60 78.07 77.25 78.11 <i>Avg.</i> 87.17 79.36 79.29	18 36 54 70 151 232 71 — 226 71 — 228 74 150 227 70 150 226 8 . . 8 . . 81 — 259 72 151 234 74 . .	5 10 20 Finish 0 0 1 14th 0 0 1 14th 0 0 1 14th 0 0 23rd 0 0 23rd 0 0 24th 0 0 2 14th 0 0 2 14th 0 0 2 14th 0 0 2 14th 0 0 70p Best 5 10 20 Finish 0 0 0 71st 1 1 4 2nd 0 0 2 16th	Year Tourn.Rds. Strokes Avg. 2001-02 4 12 972 81.00 2002-03 11 31 2435 78.55 2003-04 7 21 1673 79.67 2004-05 8 24 1891 78.75 Career 30 88 6971 79.22 Clarissa Childs Year Tourn.Rds. Strokes Avg. 1992-93 9 27 2138 79.16 1993-94 10 30 2338 77.93 1994-95 11 34 2584 76.00 1995-96 11 32 2492 77.86	$\begin{array}{cccccccccccccccccccccccccccccccccccc$	$\begin{array}{c ccccccccccccccccccccccccccccccccccc$
2006-07 8 17 1338 2007-08 10 25 1965 2008-09 10 30 2342 2009-10 9 24 1854 Career 32 96 7499 Rachel Bates Year Tourn.Rds. Strokes 1989-90 2 6 523 1990-91 9 25 1984 1991-92 7 21 1665 1992-93 10 30 2330 Career 28 82 6502	78.71 78.60 78.07 77.25 78.11 <i>Avg.</i> 87.17 79.36 79.29 77.67	18 36 54 70 151 232 71 — 226 71 — 228 74 150 227 70 150 226 8 . . 8 . . 81 — 259 72 151 234 74 — 232 71 154 223	5 10 20 Finish 0 0 1 14th 0 0 1 14th 0 0 1 14th 0 0 0 23rd 0 0 0 44th 0 0 2 14th 0 0 2 14th 0 0 2 14th 0 0 2 14th 0 0 70p Best 5 10 20 Finish 0 0 0 71st 1 1 4 2nd 0 0 2 16th 1 3 4 2nd	Year Tourn.Rds. Strokes Avg. 2001-02 4 12 972 81.00 2002-03 11 31 2435 78.55 2003-04 7 21 1673 79.67 2004-05 8 24 1891 78.75 Career 30 88 6971 79.22 Clarissa Childs Year Tourn.Rds. Strokes Avg. 1992-93 9 27 2138 79.16 1993-94 10 30 2338 77.93 1994-95 11 34 2584 76.00	$\begin{array}{cccccccccccccccccccccccccccccccccccc$	5 10 20 Finish 0 0 1 19th 1 0 0 4th 0 0 1 17th 0 0 2.1st 1 1 0 2 4th 0 0 2.1st 1 1 0 2 4th 0 2 3.1th 3 1 0 2 3.1th 0 2 3 7th 3 3 7 1st 3 4 8 3rd
2006-07 8 17 1338 2007-08 10 25 1965 2008-09 10 30 2342 2009-10 9 24 1854 Career 32 96 7499 Rachel Bates 1989-90 2 6 523 1990-91 9 25 1984 1991-92 7 21 1665 1992-93 10 30 2330	78.71 78.60 78.07 77.25 78.11 <i>Avg.</i> 87.17 79.36 79.29 77.67	18 36 54 70 151 232 71 — 226 71 — 228 74 150 227 70 150 226 8 . . 8 . . 81 — 259 72 151 234 74 — 232 71 154 223	5 10 20 Finish 0 0 1 14th 0 0 1 14th 0 0 1 14th 0 0 0 23rd 0 0 0 23rd 0 0 0 44th 0 0 2 14th 0 0 0 71st 1 1 4 2nd 0 0 2 16th 1 3 4 2nd 2 4 10 2nd	Year Tourn.Rds. Strokes Avg. 2001-02 4 12 972 81.00 2002-03 11 31 2435 78.55 2003-04 7 21 1673 79.67 2004-05 8 24 1891 78.75 Career 30 88 6971 79.22 Clarissa Childs Year Tourn.Rds. Strokes Avg. 1992-93 9 27 2138 79.19 1993-94 10 30 2338 77.93 1994-95 11 34 2584 76.00 1995-96 11 32 2492 77.86 Career 41 123 9552 77.66	$\begin{array}{cccccccccccccccccccccccccccccccccccc$	$\begin{array}{c ccccccccccccccccccccccccccccccccccc$
2006-07 8 17 1338 2007-08 10 25 1965 2008-09 10 30 2342 2009-10 9 24 1854 Career 32 96 7499 Rachel Bates Year Tourn.Rds. Strokes 1989-90 2 6 523 1990-91 9 25 1984 1991-92 7 21 1665 1992-93 10 30 2330 Career 28 82 6502	78.71 78.60 78.07 77.25 78.11 <i>Avg.</i> 87.17 79.36 79.29 77.67	18 36 54 70 151 232 71 226 71 228 74 150 227 70 150 226 Low Low Low 18 36 54 81 259 72 151 234 74 223 71 154 223 71 151 223 151 224 23 71 154 223 71 154 223 71 154 223 71 154 254 Low Low Low Low Low Low	5 10 20 Finish 0 0 1 14th 0 0 1 14th 0 0 1 14th 0 0 0 23rd 0 0 0 44th 0 0 2 14th 0 0 2 14th 0 0 2 14th 0 0 2 14th 0 0 70p Best 5 10 20 Finish 0 0 0 71st 1 1 4 2nd 0 0 2 16th 1 3 4 2nd	Year Tourn.Rds. Strokes Avg. 2001-02 4 12 972 81.00 2002-03 11 31 2435 78.55 2003-04 7 21 1673 79.67 2004-05 8 24 1891 78.75 Career 30 88 6971 79.22 Clarissa Childs Year Tourn.Rds. Strokes Avg. 1992-93 9 27 2138 79.16 1993-94 10 30 2338 77.93 1994-95 11 34 2584 76.00 1995-96 11 32 2492 77.86	18 36 54 75 — 231 71 159 219 75 — 235 73 — 222 71 158 219 Low Low Low 18 36 54 71 154 226 71 154 226 71 154 224 70 153 222	$\begin{array}{c ccccccccccccccccccccccccccccccccccc$
2006-07 8 17 1338 2007-08 10 25 1965 2008-09 10 30 2342 2009-10 9 24 1854 Career 32 96 7499 Rachel Bates Year Tourn.Rds. Strokes 1990-91 9 25 1984 1991-92 7 21 1665 1992-93 10 30 2330 Career 28 82 6502 Erica Battle Year Tourn.Rds. Strokes 2002-03 5 13 1018	78.71 78.60 78.07 77.25 78.11 87.17 79.36 79.29 77.67 79.29	18 36 54 70 151 232 71 226 71 228 74 150 227 70 150 226 Low Low Low 18 36 54 81 259 72 151 232 71 154 223 71 154 223 71 151 224 Low Low Low X 232 71 154 223 71 154 223 71 151 224 Low Low Low X 36 54 72 221	5 10 20 Finish 0 0 1 14th 0 0 1 14th 0 0 1 14th 0 0 0 23rd 0 0 0 23rd 0 0 0 44th 0 0 2 14th 0 0 0 71st 1 1 4 2nd 0 0 2 16th 1 3 4 2nd 2 4 10 2nd 70p Top Top Best	Year Tourn.Rds. Strokes Avg. 2001-02 4 12 972 81.00 2002-03 11 31 2435 78.55 2003-04 7 21 1673 79.67 2004-05 8 24 1891 78.75 Career 30 88 6971 79.22 Clarissa Childs Year Tourn.Rds. Strokes Avg. 1992-93 9 27 2138 79.19 1993-94 10 30 2338 77.93 1994-95 11 34 2584 76.00 1995-96 11 32 2492 77.86 Career 41 123 9552 77.66	$\begin{array}{cccccccccccccccccccccccccccccccccccc$	
2006-07 8 17 1338 2007-08 10 25 1965 2008-09 10 30 2342 2009-10 9 24 1854 Career 32 96 7499 Rachel Bates Year Tourn.Rds. Strokes 1989-90 2 6 523 1990-91 9 25 1984 1991-92 7 21 1665 1992-93 10 30 2330 Career 28 82 6502 Erica Battle Year Tourn.Rds. Strokes Strokes 2002-03 5 13 1018 2002-03 5 13 1018	78.71 78.60 78.07 77.25 78.11 87.17 79.36 79.29 77.67 79.29 <i>Avg.</i> 78.31 78.11	18 36 54 70 151 232 71 — 226 71 — 228 74 150 227 70 150 226 ////////////////////////////////////	5 10 20 Finish 0 0 1 14th 0 0 1 14th 0 0 1 14th 0 0 0 23rd 0 0 0 23rd 0 0 2 14th 0 0 2 16th 1 1 4 2nd 0 0 2 16th 1 3 4 2nd 2 4 10 2nd 700 Top Top Best 5 10 20 Finish 0 1 0 8th 1 0 1	Year Tourn.Rds. Strokes Avg. 2001-02 4 12 972 81.00 2002-03 11 31 2435 78.55 2003-04 7 21 1673 79.67 2004-05 8 24 1891 78.75 Career 30 88 6971 79.22 Clarissa Childs Year Tourn.Rds. Strokes Avg. 1992-93 9 27 2138 79.19 1993-94 10 30 2338 77.93 1994-95 11 34 2584 76.00 1995-96 11 32 2492 77.86 Career 41 123 9552 77.66	18 36 54 75 — 231 71 159 219 75 — 235 73 — 222 71 158 219 Low Low Low Low 18 36 54 71 154 226 71 154 226 71 154 224 70 153 222 70 153 222 Low Low Low Low Low 13 36 54	5 10 20 Finish 0 0 1 19th 1 0 0 4th 0 0 1 17th 0 0 2 1st 1 0 2 4th 0 0 2 4th 0 0 2 3th 3 7 1st 3 3 4 8 3rd 1 2 5 3rd 1 2 5 3rd 3 4 8 3rd 1 2 5 3rd 7 11 23 1st Top Top Top Best
2006-07 8 17 1338 2007-08 10 25 1965 2008-09 10 30 2342 2009-10 9 24 1854 Career 32 96 7499 Rachel Bates Year Tourn.Rds. Strokes 1989-90 2 6 523 1990-91 9 25 1984 1991-92 7 21 1665 1992-93 10 30 2330 Career 28 82 6502 Erica Battle Year Tourn.Rds. Strokes 2002-03 5 13 1018 2002-03 5 13 1018 2003-04 9 27 2109 2004-05 8 24 1848	78.71 78.60 78.07 77.25 78.11 87.17 79.36 79.29 77.67 79.29 <i>Avg.</i> 78.31 78.11 78.11 77.00	18 36 54 70 151 232 71 — 226 71 — 228 74 150 227 70 150 226 36 54 81 — 259 72 151 234 74 — 232 71 154 223 71 154 223 71 154 223 71 154 223 71 26 54 83 6 54 72 — 221 71 154 223 71 154 223 72 — 221 71 — 224 70 — 218	5 10 20 Finish 0 0 1 14th 0 0 1 14th 0 0 1 14th 0 0 0 23rd 0 0 0 23rd 0 0 0 24th 0 0 2 14th 0 0 2 14th 0 0 2 14th 0 0 2 14th 0 0 0 71st 1 1 4 2nd 0 0 2 16th 1 3 4 2nd 2 4 10 2nd 7 70p Top Best 5 10 20 Finish 0 1 0 8th 1 0 1 5th 0 0 4 <t< th=""><th>Year Tourn.Rds. Strokes Avg. 2001-02 4 12 972 81.00 2002-03 11 31 2435 78.55 2003-04 7 21 1673 79.67 2004-05 8 24 1891 78.75 Career 30 88 6971 79.22 Clarissa Childs Year Tourn.Rds. Strokes Avg. 1992-93 9 27 2138 79.12 1992-94 10 30 2338 77.93 1993-94 10 30 238 77.93 1995-96 11 32 2492 77.86 Career 41 123 9552 77.66 JIII Darr Year Tourn.Rds. Strokes Avg. 1992-93 2 6 501 83.50 1993-94 7 21 1786 85.05</th><th>$\begin{array}{cccccccccccccccccccccccccccccccccccc$</th><th>$\begin{array}{c ccccccccccccccccccccccccccccccccccc$</th></t<>	Year Tourn.Rds. Strokes Avg. 2001-02 4 12 972 81.00 2002-03 11 31 2435 78.55 2003-04 7 21 1673 79.67 2004-05 8 24 1891 78.75 Career 30 88 6971 79.22 Clarissa Childs Year Tourn.Rds. Strokes Avg. 1992-93 9 27 2138 79.12 1992-94 10 30 2338 77.93 1993-94 10 30 238 77.93 1995-96 11 32 2492 77.86 Career 41 123 9552 77.66 JIII Darr Year Tourn.Rds. Strokes Avg. 1992-93 2 6 501 83.50 1993-94 7 21 1786 85.05	$\begin{array}{cccccccccccccccccccccccccccccccccccc$	$\begin{array}{c ccccccccccccccccccccccccccccccccccc$
2006-07 8 17 1338 2007-08 10 25 1965 2008-09 10 30 2342 2009-10 9 24 1854 Career 32 96 7499 Rachel Bates Year Tourn.Rds. Strokes 1989-90 2 6 523 1990-91 9 25 1984 1991-92 7 21 1665 1992-93 10 30 2330 Career 28 82 6502 Erica Battle Year Tourn.Rds. Strokes 2002-03 5 13 1018 2003-04 9 27 2109 2004-05 8 24 1848 2005-06 10 30 2285	78.71 78.60 78.07 77.25 78.11 87.17 79.36 79.29 77.67 79.29 77.67 79.29 78.31 78.11 78.11 78.11 77.00 76.17	18 36 54 70 151 232 71 — 226 71 — 228 74 150 227 70 150 226 Low Low Low Low 4 81 — 259 72 151 234 74 — 232 71 154 223 71 151 223 71 151 223 72 151 234 74 — 232 71 154 223 71 151 223 Low Low Low Low Low 18 36 54 72 — 221 71 — 224 70 — 218 72 — 223	5 10 20 Finish 0 0 1 14th 0 0 1 14th 0 0 1 14th 0 0 23rd 0 0 0 23rd 0 0 0 2 14th 0 0 2 14th 0 0 2 14th 0 0 2 14th 0 0 0 71st 1 1 4 2nd 0 0 2 16th 1 3 4 2nd 2 4 10 2nd 700 Top Top Best 5 10 20 Finish 0 1 0 8th 1 0 1 5th 0 0 4 11th 0 1 2	Year Tourn.Rds. Strokes Avg. 2001-02 4 12 972 81.00 2002-03 11 31 2435 78.55 2003-04 7 21 1673 79.67 2004-05 8 24 1891 78.75 Career 30 88 6971 79.22 Clarissa Childs Year Tourn.Rds. Strokes Avg. 1992-93 9 27 2138 79.19 1993-94 10 30 2338 77.93 1994-95 11 34 2584 76.00 1995-96 11 32 2492 77.86 Career 41 123 9552 77.66 JIII Darr Year Tourn.Rds. Strokes Avg. 1992-93 2 6 501 83.50 1992-93 2 6 501 83.50 1992-93 2 6 501	$\begin{array}{cccccccccccccccccccccccccccccccccccc$	$\begin{array}{c ccccccccccccccccccccccccccccccccccc$
2006-07 8 17 1338 2007-08 10 25 1965 2008-09 10 30 2342 2009-10 9 24 1854 Career 32 96 7499 Rachel Bates Year Tourn.Rds. Strokes 1989-90 2 6 523 1990-91 9 25 1984 1991-92 7 21 1665 1992-93 10 30 2330 Career 28 82 6502 Erica Battle Year Tourn.Rds. Strokes 2002-03 5 13 1018 2002-03 5 13 1018 2003-04 9 27 2109 2004-05 8 24 1848	78.71 78.60 78.07 77.25 78.11 87.17 79.36 79.29 77.67 79.29 <i>Avg.</i> 78.31 78.11 78.11 77.00	18 36 54 70 151 232 71 — 226 71 — 228 74 150 227 70 150 226 36 54 81 — 259 72 151 234 74 — 232 71 154 223 71 154 223 71 154 223 71 154 223 71 26 54 83 6 54 72 — 221 71 154 223 71 154 223 72 — 221 71 — 224 70 — 218	5 10 20 Finish 0 0 1 14th 0 0 1 14th 0 0 1 14th 0 0 0 23rd 0 0 0 23rd 0 0 0 24th 0 0 2 14th 0 0 2 14th 0 0 2 14th 0 0 2 14th 0 0 0 71st 1 1 4 2nd 0 0 2 16th 1 3 4 2nd 2 4 10 2nd 7 70p Top Best 5 10 20 Finish 0 1 0 8th 1 0 1 5th 0 0 4 <t< th=""><th>Year Tourn.Rds. Strokes Avg. 2001-02 4 12 972 81.00 2002-03 11 31 2435 78.55 2003-04 7 21 1673 79.67 2004-05 8 24 1891 78.75 Career 30 88 6971 79.22 Clarissa Childs Year Tourn.Rds. Strokes Avg. 1992-93 9 27 2138 79.12 1992-94 10 30 2338 77.93 1993-94 10 30 238 77.93 1995-96 11 32 2492 77.86 Career 41 123 9552 77.66 JIII Darr Year Tourn.Rds. Strokes Avg. 1992-93 2 6 501 83.50 1993-94 7 21 1786 85.05</th><th>$\begin{array}{cccccccccccccccccccccccccccccccccccc$</th><th>$\begin{array}{c ccccccccccccccccccccccccccccccccccc$</th></t<>	Year Tourn.Rds. Strokes Avg. 2001-02 4 12 972 81.00 2002-03 11 31 2435 78.55 2003-04 7 21 1673 79.67 2004-05 8 24 1891 78.75 Career 30 88 6971 79.22 Clarissa Childs Year Tourn.Rds. Strokes Avg. 1992-93 9 27 2138 79.12 1992-94 10 30 2338 77.93 1993-94 10 30 238 77.93 1995-96 11 32 2492 77.86 Career 41 123 9552 77.66 JIII Darr Year Tourn.Rds. Strokes Avg. 1992-93 2 6 501 83.50 1993-94 7 21 1786 85.05	$\begin{array}{cccccccccccccccccccccccccccccccccccc$	$\begin{array}{c ccccccccccccccccccccccccccccccccccc$
2006-07 8 17 1338 2007-08 10 25 1965 2008-09 10 30 2342 2009-10 9 24 1854 Career 32 96 7499 Rachel Bates Year Tourn.Rds. Strokes 1989-90 2 6 523 1990-91 9 25 1984 1991-92 7 21 1665 1992-93 10 30 2330 Career 28 82 6502 Erica Battle Year Tourn.Rds. Strokes 2002-03 5 13 1018 2003-04 9 27 2109 2004-05 8 24 1848 2005-06 10 30 2285	78.71 78.60 78.07 77.25 78.11 87.17 79.36 79.29 77.67 79.29 77.67 79.29 78.31 78.11 78.11 78.11 77.00 76.17	18 36 54 70 151 232 71 — 226 71 — 228 74 150 227 70 150 226 Low Low Low Low 4 81 — 259 72 151 234 74 — 232 71 154 223 71 151 223 71 151 223 72 151 234 74 — 232 71 154 223 71 151 223 Low Low Low Low Low 18 36 54 72 — 221 71 — 224 70 — 218 72 — 223	5 10 20 Finish 0 0 1 14th 0 0 1 14th 0 0 1 14th 0 0 23rd 0 0 0 23rd 0 0 0 2 14th 0 0 2 14th 0 0 2 14th 0 0 2 14th 0 0 0 71st 1 1 4 2nd 0 0 2 16th 1 3 4 2nd 2 4 10 2nd 700 Top Top Best 5 10 20 Finish 0 1 0 8th 1 0 1 5th 0 0 4 11th 0 1 2	Year Tourn.Rds. Strokes Avg. 2001-02 4 12 972 81.00 2002-03 11 31 2435 78.55 2003-04 7 21 1673 79.67 2004-05 8 24 1891 78.75 Career 30 88 6971 79.22 Clarissa Childs Year Tourn.Rds. Strokes Avg. 1992-93 9 27 2138 79.19 1993-94 10 30 2338 77.93 1994-95 11 34 2584 76.00 1995-96 11 32 2492 77.86 Career 41 123 9552 77.66 JIII Darr Year Tourn.Rds. Strokes Avg. 1992-93 2 6 501 83.50 1992-93 2 6 501 83.50 1992-93 2 6 501	$\begin{array}{cccccccccccccccccccccccccccccccccccc$	$\begin{array}{c ccccccccccccccccccccccccccccccccccc$
2006-07 8 17 1338 2007-08 10 25 1965 2008-09 10 30 2342 2009-10 9 24 1854 Career 32 96 7499 Rachel Bates Year Tourn.Rds. Strokes 1989-90 2 6 523 1990-91 9 25 1984 1991-92 7 21 1665 1992-93 10 30 2330 Career 28 82 6502 Erica Battle Year Tourn.Rds. Strokes 2002-03 5 13 1018 2003-04 9 27 2109 2004-05 8 24 1848 2005-06 10 30 2285	78.71 78.60 78.07 77.25 78.11 87.17 79.36 79.29 77.67 79.29 77.67 79.29 78.31 78.11 78.11 78.11 77.00 76.17	18 36 54 70 151 232 71 — 226 71 — 228 74 150 227 70 150 226 Low Low Low Low 4 81 — 259 72 151 234 74 — 232 71 154 223 71 151 223 71 151 223 72 151 234 74 — 232 71 154 223 71 151 223 Low Low Low Low Low 18 36 54 72 — 221 71 — 224 70 — 218 72 — 223	5 10 20 Finish 0 0 1 14th 0 0 1 14th 0 0 1 14th 0 0 23rd 0 0 0 23rd 0 0 0 2 14th 0 0 2 14th 0 0 2 14th 0 0 2 14th 0 0 0 71st 1 1 4 2nd 0 0 2 16th 1 3 4 2nd 2 4 10 2nd 700 Top Top Best 5 10 20 Finish 0 1 0 8th 1 0 1 5th 0 0 4 11th 0 1 2	Year Tourn.Rds. Strokes Avg. 2001-02 4 12 972 81.00 2002-03 11 31 2435 78.55 2003-04 7 21 1673 79.67 2004-05 8 24 1891 78.75 Career 30 88 6971 79.22 Clarissa Childs Year Tourn.Rds. Strokes Avg. 1992-93 9 27 2138 79.19 1993-94 10 30 2338 77.93 1994-95 11 34 2584 76.00 1995-96 11 32 2492 77.86 Career 41 123 9552 77.66 JIII Darr Year Tourn.Rds. Strokes Avg. 1992-93 2 6 501 83.50 1992-93 2 6 501 83.50 1992-93 2 6 501	$\begin{array}{cccccccccccccccccccccccccccccccccccc$	$\begin{array}{c ccccccccccccccccccccccccccccccccccc$



ALL-TIME INDIVIDUAL STATISTICS

Abby Derman		Adrienne Gautreaux	
Year Tourn.Rds. Strokes Avg.	Low Low Low Top Top Top Best 18 36 54 5 10 20 Finish	Year Tourn.Rds. Strokes Avg.	Low Low Low Top Top Top Best 18 36 54 5 10 20 Finish
1997-98821176383.951999-20002649682.67	79 — 247 0 0 0 41st 78 — 247 0 0 0 48th	2001-021134259676.352002-031132244876.50	69 — 218 2 4 6 4th 72 — 223 0 1 6 8th
2000-01 4 12 971 80.92 Career 14 39 3230 82.82	78 — 233 0 0 1 17th 78 — 233 0 0 1 17th	2003-04 11 34 2531 74.44 Career 33 100 7575 75.75	<u>69 — 218 2 3 8 2nd</u> <u>69 — 218 4 8 20 2nd</u>
	70 — 235 0 0 1 17th	Sofia Gervas	
Laurie Dion	Low Low Low Top Top Top Best		Low Low Low Top Top Top Best
<u>Year Tourn.Rds. Strokes Avg.</u> 1984-85 6 18 1495 83.06	<u>18 36 54 5 10 20 Finish</u> 75 — 237 0 0 1 17th	<u>Year Tourn.Rds. Strokes Avg.</u> 1988-89 4 12 1002 83.50	<u>18 36 54 5 10 20 Finish</u> 81 — 246 0 0 0 45th
1985-86 1 3 238 79.33	78 — 238 0 0 0 NA	1989-90927219781.371990-91925203581.40	73 — 235 0 2 0 8th 76 161 233 0 1 4 7th
1987-88 3 9 766 85.11 1988-89 4 12 998 83.17	81 — 253 0 0 0 55th 79 — 244 0 0 1 16th	1991-92 4 12 975 81.25	77 — 236 0 0 0 23rd
Career 14 42 3497 83.26	75 — 237 0 0 2 16th	Career 26 76 6209 81.70	73 161 233 0 3 4 7th
Justine Dreher		Margaret Hickey	Low Low Low Top Top Top Best
	Low Low Low Top Top Top Best	Year Tourn.Rds. Strokes Avg.	<u>18 36 54 5 10 20 Finish</u>
<u>Year Tourn.Rds. Strokes Avg.</u> 2011-12 8 24 1812 75.50	<u>18 36 54 5 10 20 Finish</u> <u>68 150 221 0 0 3 T12th</u>	1989-903976785.221990-911325083.33	80 — 252 0 0 1 17th NA NA 250 NA NA NA NA
Career 8 24 1812 75.50	68 150 221 0 0 3 T12th	1991-92618142979.391992-933975283.56	73 — 232 0 0 2 18th 76 — 239 0 0 1 20th
Debbie Eckroth		Career 13 39 3198 82.00	73 — 232 0 0 4 17th
Year Tourn.Rds. Strokes Avg.	Low Low Low Top Top Top Best 18 36 54 5 10 20 Finish	Katie Rose Higgins	
1988-89 7 21 1639 78.05 1989-90 12 37 2865 77.43	72 — 222 2 2 4 1st 71 — 225 5 8 9 2nd	Year Tourn.Rds. Strokes Avg.	Low Low Low Top Top Top Best 18 36 54 5 10 20 Finish
1990-91 9 25 1955 78.20	73 157 226 0 4 7 6th	2010-11 11 34 2476 77.88	72 — 221 0 0 0 T24th
1991-92 9 27 2076 76.89 Career 37 110 8535 77.59	<u>72 — 224 0 6 7 6th</u> 71 157 222 7 20 27 1st	2011-12 7 20 1552 77.60 Career 18 54 4200 77.78	67 160 221 0 0 0 T39th 67 160 221 0 0 0 T24th
Cecilia Ekelundh			
-	Low Low Low Top Top Top Best	Erika Holmen	Low Low Low Top Top Top Best
Year Tourn.Rds. Strokes Avg. 1998-99 7 19 1465 77.11	<u>18 36 54 5 10 20 Finish</u> 73 151 227 1 2 3 5th	<u>Year Tourn.Rds. Strokes Avg.</u> 2007-08 6 15 1179 78.60	<u>18 36 54 5 10 20 Finish</u> 70 — 225 0 0 0 48th
Suzie Ellison			
	Low Low Low Top Top Top Best	Libby Howard	Low Low Low Top Top Top Best
Year Tourn.Rds. Strokes Avg. 1980-81 2 5 414 82.80	<u> 18 36 54 5 10 20 Finish</u> NA NA NA NA NA NA NA NA	<u>Year Tourn.Rds. Strokes Avg.</u> 1994-95 3 9 733 81.44	<u>18 36 54 5 10 20 Finish</u> 79 — 241 0 0 0 47th
1981-82815122081.331982-83514115382.36	76 — 232 0 0 2 16th 78 159 247 NA NA NA NA	1995-96 9 26 2045 78.65	70 156 226 0 1 2 10th
Career 12 34 2787 81.97	76 159 232 0 0 2 16th	1996-97927218180.781997-98927217480.52	73 — 228 0 0 2 14th 77 — 234 0 0 1 17th
Camila Faaborg-Andersen		Career 30 89 7133 80.15	70 156 226 0 1 5 10th
Year Tourn.Rds. Strokes Avg.	Low Low Low Top Top Top Best 18 36 54 5 10 20 Finish	Allison Jarrett	
1996-97 10 30 2332 77.73	71 — 225 0 3 4 6th	Year Tourn.Rds. Strokes Avg.	Low Low Low Top Top Top Best 18 36 54 5 10 20 Finish
Karin Fries		1988-89412102085.001989-902651385.50	78 — 242 0 0 0 30th 84 — 249 0 0 0 45th
	Low Low Low Top Top Top Best	Career 6 18 1533 85.17	78 — 242 0 0 0 30th
Year Tourn.Rds. Strokes Avg. 1994-95 7 22 1779 80.86	<u>18 36 54 5 10 20 Finish</u> 74 — 237 0 0 0 25th	Tara Joy	
1995-96823187181.351996-97824191479.75	74 160 230 0 0 0 21st 75 — 234 0 0 1 20th	-	Low Low Low Top Top Best
Career 23 69 5564 80.64	74 160 230 0 0 1 20th	<u>Year Tourn.Rds. Strokes Avg.</u> 1991-92 3 9 728 80.89	<u>18 36 54 5 10 20 Finish</u> 74 — 230 1 1 1 5th
Liz Galbraith		1992-93721165578.81Career1030238379.43	<u>74 — 233 0 0 2 15th</u> 74 — 230 1 1 3 5th
Year Tourn.Rds. Strokes Avg.	Low Low Low Top Top Top Best 18 36 54 5 10 20 Finish		
1984-85 8 23 1910 83.04	78 175 241 0 0 0 47th	Kandi Kessler	Low Low Low Top Top Top Best
1986-87 3 9 715 79.44	76 — 237 0 0 0 37th 75 — 235 0 0 1 19th	<u>Year Tourn.Rds. Strokes Avg.</u> 1981-82 7 21 1631 77.67	<u>18 36 54 5 10 20 Finish</u> 73 — 229 0 2 4 9th
1987-88 9 27 2201 81.52 Career 25 74 6057 81.85	<u>72 — 235 0 1 1 7th</u> 72 175 235 0 1 2 7th	1981-82 7 21 1631 77.67	13 — 229 U Z 4 9111



ALL-TIME INDIVIDUAL STATISTICS

Sarah Kidd		Career 14 42 3313 78.88	71 — 219 0 1 3 10th
	w Low Top Top Top Best	Krists Ma Dhamaan	
Year Tourn.Rds. Strokes Avg. 18 3	6 54 5 10 20 Finish	Kristy McPherson	
1998-99 4 11 929 84.45 79 18	32 243 0 0 0 52nd		Low Low Low Top Top Top Best
	— 243 0 0 0 40th	<u>Year Tourn.Rds. Strokes Avg.</u> 1999-2000 10 30 2312 77.07	<u>18 36 54 5 10 20 Finish</u> 72 — 219 1 2 5 2nd
	— 226 0 0 1 20th	2000-01 11 34 2510 73.82	67 — 207 5 8 9 1st
2001-02 1 3 245 81.67 78 -	<u> </u>	2001-02 11 34 2502 73.59	69 - 209 - 5 - 7 - 9 - 1st
Career 14 42 3407 81.12 74 18	32 226 0 0 1 20th	2002-03 11 31 2276 73.42	68 142 209 7 8 9 1st
		Career 43 129 9600 74.42	67 142 207 18 25 32 1st
Reetta Laakkonen		Megan Miller	
	ow Low Top Top Top Best		Low Low Low Top Top Top Best
	6 54 5 10 20 Finish	Year Tourn.Rds. Strokes Avg.	18 36 54 5 10 20 Finish
2000-01 3 9 761 84.56 73 -	- 236 0 0 0 53rd	2003-04 3 9 715 79.44	73 — 226 0 0 0 35th
2001-02 10 31 2411 77.77 71 -	- 223 0 0 1 18th	2004-05 1 3 241 80.33	80 — 241 0 0 0 99th
Career 13 40 3172 79.30 71 -	- 223 0 0 1 18th	Career 4 12 956 79.67	73 — 226 0 0 0 35th
Rebekah Lee		Lotte Moeller	
	ow Low Top Top Top Best	Vaar Taura Dda Strakaa Aug	Low Low Low Top Top Top Best
Year Tourn.Rds. Strokes Avg. 18 3	6 54 5 10 20 Finish	<u>Year Tourn.Rds. Strokes Avg.</u> 1997-98 6 18 1395 77.50	<u>18 36 54 5 10 20 Finish</u> 74 — 226 0 0 3 11th
1993-94 6 18 1427 79.28 73 -	— 226 0 0 1 12th	1998-99 11 31 2409 77.71	
	— 226 0 0 2 12th	$\begin{array}{c ccccccccccccccccccccccccccccccccccc$	<u>70 150 223 1 3 6 1st</u> 70 150 223 1 3 9 1st
	54 227 0 1 3 8th		
1996-97 10 31 2444 78.84 72 -	<u>- 225 0 2 4 6th</u>	Camila Mori	
Career 37 112 8860 79.11 72 15	54 225 0 3 10 6th		Low Low Low Top Top Top Best
		Year Tourn.Rds. Strokes Avg.	18 36 54 5 10 20 Finish
Suzie Lee		2005-06 6 18 1399 77.72	71 — 227 0 0 0 31st
Low Lo	ow Low Top Top Top Best	2006-07 9 27 2070 76.67	72 — 218 0 0 2 12th
Year Tourn.Rds. Strokes Avg. 18 3	<u>16 54 5 10 20 Finish</u>	<u>2007-08 9 28 2158 77.07</u>	72 — 225 0 0 0 24th
	— 216 0 1 3 T9th	Career 24 73 5627 77.08	71 — 218 0 0 2 12th
2011-12 6 18 1375 76.39 68 15	58 223 0 0 0 T41st		
Career 15 46 3486 75.78 68 15	58 216 0 1 3 T9th	Marianne Morris	
			Low Low Low Top Top Top Best
Siew Ai Lim		<u>Year Tourn.Rds. Strokes Avg.</u> 1983-84 10 29 2345 80.86	<u>18 36 54 5 10 20 Finish</u> 76 156 232 0 1 3 10th
	ow Low Top Top Top Best	1983-84 10 29 2345 80.86 1984-85 10 28 2206 78.79	76 156 232 0 1 3 10th 74 — 227 0 4 4 7th
	6 54 5 10 20 Finish	1985-86 11 31 2370 76.45	68 - 221 - 1 - 6 - 6 - 4
	56 224 0 4 7 6th	1986-87 11 33 2513 76.15	70 155 220 3 5 9 1st
	— 224 3 6 9 2nd	Career 42 121 9434 77.97	68 155 220 4 16 22 1st
1994-95 10 31 2305 74.35 70 -	— 210 4 10 10 1st		
1995-96 11 32 2427 75.84 71 -	- 218 2 4 9 2nd	Julie Norris	
Career 43 130 9910 76.23 70 15	56 210 9 24 35 1st		Low Low Low Top Top Top Best
		Year Tourn.Rds. Strokes Avg.	18 36 54 5 10 20 Finish
Julie Loebs		1992-93 2 6 514 85.67	83 — 254 0 0 0 36th
Low Lo	ow Low Top Top Top Best	1993-94 4 12 980 81.67	76 — 240 0 0 0 24th
	<u>16 54 5 10 20 Finish</u>	1994-95 10 30 2386 79.53	73 — 230 0 0 3 14th
1980-81 12 32 2650 82.81 73 16		<u>1995-96 1 3 238 79.33</u> Career 17 51 4118 80.75	<u>76 — 238 0 0 59th</u> 73 — 230 0 0 3 14th
	<u>- 241 0 0 36th</u>	Career 17 51 4118 80.75	73 - 230 - 0 - 5 - 1401
Career 15 41 3389 82.66 73 16	53 239 1 2 4 4th	Jenna Pearson	
Emma Lofgren			Low Low Low Top Top Top Best
-	ow Low Top Top Top Best	Year Tourn.Rds. Strokes Avg.	18 36 54 5 10 20 Finish
	6 54 5 10 20 Finish	2003-04 7 21 1650 78.57	72 — 227 0 0 1 15th
	-227 0 1 1 10th	2004-05 11 34 2619 77.03	69 — 217 0 0 3 14th
	- 229 0 2 3 7th	2005-06 10 30 2285 76.17	70 — 221 0 2 2 6th
1998-99 11 31 2388 77.03 72 14		<u>2006-07 10 29 2169 74.79</u>	66 — 216 3 3 6 5th
1999-2000 9 30 2347 78.23 72 -	— 225 0 1 2 9th	Career 38 114 8723 76.52	66 — 216 3 5 12 5th
Career 39 118 9241 78.31 71 14			
		Sandy Persinger	
Elizabeth Macfie		Vaar Taura Dda Strakaa Aug	Low Low Low Top Top Top Best
	w Low Top Top Top Best	<u>Year Tourn.Rds. Strokes Avg.</u> 1983-84 9 25 2000 80.00	<u>18 36 54 5 10 20 Finish</u> 76 — 236 0 0 3 11th
	<u>16 54 5 10 20 Finish</u>	1983-84 9 23 2000 80.00 1984-85 1 3 245 81.67	80 - 245 0 0 0 70th
	- 225 2 4 6 3rd	Career 10 28 2245 80.18	76 - 236 0 0 3 11th
	— 222 1 3 5 3rd — 225 1 3 6 3rd		
1987-88 9 27 2118 78.44 71 - Career 26 78 6055 77.63 71 -	<u>- 225 1 3 6 3rd</u> - 222 4 10 17 3rd	GayLynn Pohlman	
Career 26 78 6055 77.63 71 -	222 4 IU I/ JIU		Low Low Low Top Top Top Best
Laura McCaslin		Year Tourn.Rds. Strokes Avg.	18 36 54 5 10 20 Finish
	ow Low Top Top Top Best	1983-84 1 2 180 90.00	90 180 — 0 0 0 90th
	6 54 5 10 20 Finish	1984-85 3 8 682 85.25	82 173 252 0 0 0 54th
2003-04 5 15 1183 78.87 72 -	- 224 0 0 1 17th	<u>1986-87 1 3 244 81.33</u>	80 — 244 0 0 0 49th
	— 245 0 0 0 33rd	Career 5 13 1106 85.08	80 173 244 0 0 0 49th
	— 219 0 1 2 10th	I	



ALL-TIME INDIVIDUAL STATISTICS

<i></i>			
Laura Raffo	Low Low Low Top Top Top Best	Cayci Ruppe	Low Low Low Top Top Top Best
Year Tourn.Rds. Strokes Avg.		Year Tourn.Rds. Strokes Avg.	18 36 54 5 10 20 Finish
2004-05 3 9 733 81.44		2008-09 5 14 1111 79.36	74 — 229 0 0 0 32nd
2005-06 8 24 1873 78.04 2006-07 6 11 885 80.45			
2007-08 4 8 629 78.63	3 72 — 223 0 0 0 21st	Lise Russell	Low Low Low Top Top Top Best
Career 21 52 4120 79.23	23 72 156 223 0 0 0 21st	Year Tourn.Rds. Strokes Avg.	Low Low Low Top Top Top Best 18 36 54 5 10 20 Finish
Sue Redard		1981-82 7 21 1670 79.52	74 — 227 0 1 1 6th
	Low Low Low Top Top Top Best	1982-83 1 3 242 80.67 1983-84 7 18 1362 75.67	NA — 242 0 1 1 6th 74 154 233 0 2 3 8th
Year Tourn.Rds. Strokes Avg. 1985-86 4 12 956 79.66		Career 15 42 3274 77.95	74 154 235 0 2 5 6th
1985-86 4 12 956 79.6 1986-87 3 8 638 79.7			
1987-88 4 12 984 82.00	00 75 — 236 0 0 1 15th	Lisa Scally	
Career 11 32 2578 80.56	6 74 154 232 1 1 3 5th	Year Tourn.Rds. Strokes Avg.	Low Low Low Top Top Top Best 18 36 54 5 10 20 Finish
Stefanie Reynolds		1982-83 4 11 950 86.36	85 — 261 0 0 0 78th
	Low Low Low Top Top Top Best		
Year Tourn.Rds. Strokes Avg. 1998-99 11 31 2440 78.7		Katy Schlotman	
1999-2000 9 27 2127 78.78		Year Tourn.Rds. Strokes Avg.	Low Low Low Top Top Top Best 18 36 54 5 10 20 Finish
2000-01 7 22 1729 78.59		1997-98 2 6 573 95.50	91 — 283 0 0 0 65th
Career 27 80 6296 78.70	70 71 158 225 0 0 3 12th		
Jan Rikard		Kim Simmons	
	Low Low Low Top Top Top Best	Year Tourn.Rds. Strokes Avg.	Low Low Low Top Top Top Best 18 36 54 5 10 20 Finish
Year Tourn.Rds. Strokes Avg. 1980-81 13 23 1852 80.52		1981-82 1 3 251 83.67	82 — 251 0 0 0 72nd
1981-82 6 18 1402 77.89		<u>1982-83 4 12 993 82.75</u>	<u>83 — 244 0 0 1 12th</u>
Career 19 41 3254 79.37		Career 5 15 1244 82.93	82 — 244 0 0 1 12th
Aileen Robertson		Whitney Simons	
	Low Low Low Top Top Top Best		Low Low Low Top Top Top Best
Year Tourn.Rds. Strokes Avg.		Year Tourn.Rds. Strokes Avg.	18 36 54 5 10 20 Finish
1987-88 5 15 1272 84.80 1988-89 4 12 975 81.25		2004-05 7 21 1634 77.81	71 - 224 0 0 2 12th 71 - 219 0 2 5 6th
1989-90 11 33 2622 79.45		2005-06 10 30 2277 75.90 2006-07 9 20 1556 77.80	71 — 219 0 2 5 6th 73 158 222 0 0 0 39th
1990-91 9 25 1950 78.00		2007-08 12 30 2343 78.10	70 — 224 0 0 34th
Career 29 85 6819 80.22	22 70 — 223 3 7 16 2nd	Career 38 101 7810 77.33	70 158 219 0 2 7 6th
Marci Robinson		K Smith	
	Low Low Low Top Top Top Best	K Oliniti	Low Low Low Top Top Top Best
Year Tourn.Rds. Strokes Avg. 2000-01 10 31 2461 79.35		Year Tourn.Rds. Strokes Avg.	<u>18 36 54 5 10 20 Finish</u>
2001-02 10 31 2435 78.55		1985-86 1 3 259 86.33	84 — 259 0 0 0 64th
2002-03 10 31 2425 78.23		Monica Smith	
2003-04 8 24 1888 78.67			Low Low Low Top Top Top Best
Career 38 117 9209 78.7	'1 70 154 224 0 1 3 7th	Year Tourn.Rds. Strokes Avg.	<u>18 36 54 5 10 20 Finish</u>
Caroline Rominger		1997-98 5 15 1336 89.07	82 — 258 0 0 0 64th
	Low Low Low Top Top Top Best	Kim Staples	
Year Tourn.Rds. Strokes Avg.	n. 18 36 54 5 10 20 Finish		Low Low Low Top Top Top Best
2004-05 9 27 2097 77.67	57 72 — 225 1 1 2 3rd	Year Tourn.Rds. Strokes Avg.	<u>18 36 54 5 10 20 Finish</u>
Kristin Ruble		1983-84 5 14 1212 86.57	81 167 255 0 0 0 54th
	Low Low Low Top Top Top Best	Lynn Stiffler	
Year Tourn.Rds. Strokes Avg.			Low Low Low Top Top Top Best
1999-2000 3 9 729 81.00 2000-01 2 6 492 82.00		<u>Year Tourn.Rds. Strokes Avg.</u> 1980-81 13 35 2730 78.00	<u>18 36 54 5 10 20 Finish</u> 69 154 218 4 6 7 1st
Career 5 15 1221 81.40		1980-811335273078.001981-821324381.00	69 154 218 4 6 7 1st 76 — 243 0 0 0 61st
		Career 14 38 2973 78.24	69 154 218 4 6 7 1st
Cathy Rumfelt	Low Low Low Top Top Top Best	Amondo Strong	
Year Tourn.Rds. Strokes Avg.		Amanda Strang	Low Low Low Top Top Top Best
1987-88 10 30 2456 81.87	37 75 — 235 0 1 1 9th	Year Tourn.Rds. Strokes Avg.	<u>18 36 54 5 10 20 Finish</u>
1988-89 9 27 2155 79.8 ⁻		2009-10 12 34 2575 75.73	70 144 220 1 1 1 3rd
1989-90 11 33 2659 80.58 Career 30 90 7270 80.78		2010-11 11 34 2628 77.29	69 — 223 0 0 0 T28th 69 156 220 0 1 2 T7th
		<u>2011-12 11 33 2480 75.15</u> Career 34 101 7683 76.07	69 156 220 0 1 2 T7th 69 144 220 1 2 3 3rd
			55 TT 220 T 2 5 310



ALL-TIME INDIVIDUAL STATISTICS


-			
Meredith Swanson		Beth Ward	
	Low Low Low Top Top Top Best		Low Low Low Top Top Top Best
Year Tourn.Rds. Strokes Avg.	18 36 54 5 10 20 Finish	Year Tourn.Rds. Strokes Avg.	<u>18 36 54 5 10 20 Finish</u>
2009-10 5 12 942 78.50		1983-84 5 15 1309 87.27	78 — 251 0 0 0 48th
2010-11 5 15 1172 78.13		<u>1984-85</u> 7 19 1554 81.79	78 162 239 0 0 0 26th
<u>2011-12 11 33 2509 76.03</u>		Career 12 34 2863 84.21	78 162 239 0 0 0 26th
Career 21 60 4623 77.05	68 154 214 0 1 3 T10th	Taylor Weaver	
			Low Low Low Top Top Top Best
Samantha Swinehart		Year Tourn.Rds. Strokes Avg.	18 36 54 5 10 20 Finish
	Low Low Low Top Top Top Best	2008-09 1 3 232 77.33	76 — 232 0 0 0 81st
Year Tourn.Rds. Strokes Avg.	<u>18 36 54 5 10 20 Finish</u>	<u>2009-10 1 2 161 80.50</u>	<u>80 161 — 0 0 88th</u>
2010-11 11 34 2575 75.74		Career 2 5 393 78.60 Katie Weiss	76 161 232 0 0 0 81st
<u>2011-12 8 23 1782 77.48</u> Career 19 57 4357 76.44		Ralle Weiss	Low Low Low Top Top Top Best
Career 19 57 4357 76.44	00 139 217 0 0 4 1110	Year Tourn.Rds. Strokes Avg.	18 36 54 5 10 20 Finish
Manadah Taulan		1993-94 3 9 773 85.89	82 — 253 0 0 0 64th
Meredith Taylor		1994-95 5 16 1318 82.38	77 — 242 0 0 0 42nd
Voor Tourn Ddo Strokoo Ava	Low Low Low Top Top Top Best 18 36 54 5 10 20 Finish	1995-96 5 15 1208 80.53	74 — 230 0 0 0 22nd
<u>Year Tourn.Rds. Strokes Avg.</u> 2007-08 2 6 505 84.17		1996-97 2 6 492 82.00	<u>78 — 241 0 0 0 59th</u>
2008-09 8 24 1868 77.83		Career 15 46 3791 82.41	74 — 230 0 0 0 22nd
Career 10 30 2373 79.10		Lee Whittemore	
			Low Low Low Top Top Top Best
Kacy Thompson		Year Tourn.Rds. Strokes Avg.	18 36 54 5 10 20 Finish
	Low Low Low Top Top Top Best	1980-81 13 35 2828 80.80	76 163 239 1 1 3 4th
Year Tourn.Rds. Strokes Avg.	<u>18 36 54 5 10 20 Finish</u>	<u>1981-82 2 6 472 78.67</u>	<u>76 — 233 0 0 1 16th</u>
1999-2000 9 27 2134 79.04		Career 15 41 3300 80.49	76 163 233 1 1 4 4th
2000-01 11 34 2689 79.09 2001-02 11 34 2637 77.56		Blythe Worley	
2001-02 11 34 2637 77.56 2002-03 8 22 1710 77.73			Low Low Low Top Top Top Best
Career 39 117 9170 78.38		Year Tourn.Rds. Strokes Avg.	18 36 54 5 10 20 Finish
		2004-05 6 18 1419 78.83	73 — 226 0 0 0 26th
Kory Thompson		2005-06 6 18 1382 76.78	73 — 222 0 0 0 36th
	Low Low Low Top Top Top Best	2006-07 11 26 1998 76.85	70 149 218 0 2 2 7th
Year Tourn.Rds. Strokes Avg.	18 36 54 5 10 20 Finish	2007-08 13 34 2627 77.26 Career 36 96 7426 77.35	<u>73 — 222 0 0 1 15th</u> 70 149 218 0 2 3 7th
2000-01 6 18 1445 80.28		Career 36 96 7426 77.35	70 149 218 0 2 3 7th
2001-02 4 12 951 79.25		Kerry Zebick	
2002-03 6 15 1144 76.27 2003-04 8 24 1931 80.46			Low Low Low Top Top Top Best
$\begin{array}{c ccccccccccccccccccccccccccccccccccc$		Year Tourn.Rds. Strokes Avg.	18 36 54 5 10 20 Finish
		1992-93 8 24 1903 79.29	73 158 221 1 0 2 4th
Truie Timmons		<u>1993-94 4 12 962 80.17</u> Career 12 36 2865 79.58	<u>69 — 228 0 1 1 7th</u> 69 158 221 1 1 3 4th
	Low Low Low Top Top Top Best	Career 12 36 2865 79.58	69 158 221 1 1 3 411
Year Tourn.Rds. Strokes Avg.	<u>18 36 54 5 10 20 Finish</u>		
1984-85 11 31 2420 78.06			
1985-86 7 21 1643 78.24			
1986-87 10 31 2375 76.61 1987-88 3 9 706 78.44			
$\begin{array}{c ccccccccccccccccccccccccccccccccccc$			
Bénédicte Toumpsin			
	Low Low Low Top Top Top Best		
Year Tourn.Rds. Strokes Avg.	18 36 54 5 10 20 Finish		
2006-07 12 28 2117 75.61			
2007-08 13 34 2517 74.03			
2008-09 10 30 2217 73.90 2009-10 10 30 2249 74.96			
2009-10 10 30 2249 74.96 Career 45 122 9100 74.59			
10 ILL 0100 /4.00			
Vikki Valentine			
	Low Low Low Top Top Top Best		
Year Tourn.Rds. Strokes Avg.	18 36 54 5 10 20 Finish		
1988-89 9 27 2221 82.26			
1989-90 11 33 2619 79.36			
1990-91 9 24 1879 78.29 1001 02 0 27 2088 77 22			
<u>1991-92 9 27 2088 77.33</u> Career 38 111 8807 79.34			
001001 00 111 0007 73.04			



Former Gamecocks on Tour

Kristy McPherson

Siew-Ai Lim



LPGA Tour: 2007-present 2009 U.S. Solheim Cup Team Top-10 finishes in first three majors of 2009 T-2 at Kraft Nabisco; T-5 at LPGA Championship T-7 at Women's British Open Duramed FUTURES Tour: 2003-2006 Two career wins: 14 career top-10 finishes Never missed a cut in 60 events entered University of South Carolina: 1999-2003 Two-time SEC Champion (2001, 2002) School-record six career wins School-record 18 career top-five finishes School-record 25 career top-10 finishes



LPGA Tour: 1999-2008 T-2nd at 2004 Kellogg/Keebler Classic Earned career-best \$177.377 in 2004 Duramed FUTURES Tour: 1997-2000 Won 2000 Carolina National FUTURES Classic 15 career top-10 finishes University of South Carolina: 1993-1997 First Gamecock to win NCAA Regional title (1995) Nine career top-five finishes Career average of 76.23, fifth-best in school history Only Gamecock to compete in four NCAA Championships

T-9th at 1995 NCAA Championship; best finish in school history

Clarissa Childs LPGA, Duramed FUTURES



Kristy McPherson LPGA, Duramed FUTURES



Debbie Eckroth Duramed FUTURES



Camila Mori Duramed FUTURES



Cecilia Ekelundh Ladies European



Marianne Morris LPGA, Duramed FUTURES



Adrienne Gautreaux Duramed FUTURES



Jenna Pearson Duramed FUTURES





Aileen Robertson Duramed FUTURES



FUTURES

Vikki Valentine

Duramed

FUTURES



Bénédicte Toumpsin Ladies European Tour





Katie Weiss Duramed FUTURES

2012-13 MEDIA GUIDE

GAMECOCKSONLINE.COM