FIVE STRAIGHT NCAA TOURNAMENTS

FIVE STRAIGHT 25-PLUS WIN SEASONS

FOUR SWEET 16 AND THREE ELITE EIGHT APPEARANCES IN THE LAST FIVE SEASONS

2014-15 SCHEDULE

PIKEVILLE (EXH) 11/6 SFCN+ W 141-63 11/14 APPALACHIAN STATE SECN+ W, 111-74 11/17 #8/9 BAYLOR (Pack the House)! ESPN2 N, 74-54 11/19 MOREHEAD (Terry Hall Memorial) SECN+W, 91-62 11/22 at Central Michigan ESPN3 W. 71-68 11/27 vs. Illinois Paradisejam.com L, 71-77 11/28 vs. Oklahoma Paradisejam.com OT W, 92-88 11/29 vs. South Florida Paradisejam.com W, 61-57 12/3 NORTHERN KENTUCKY SECN+W, 82-64 12/7 at #7/7 Louisville ESPN3 W, 77-68 12/12 MTSU SEC Network ^ W, 78-62 SEC Network ^ W, 71-55 12/14 BELMONT 12/21 at #13/13 Duke ESPN2 ^ L, 68-89 12/28 TENNESSEE STATE SECN+ W. 87-75 SECN+W, 78-66 1/2 at Alabama* 1/4 OLF MISS SEC Network ^ W, 64-58 1/8 **AUBURN** SECN+ 7 p.m. ESPN2 ^ 1/11 at #1/1 South Carolina 1 p.m. **FLORIDA** SEC Network ^ 1/15 7 p.m. ESPNU ^ at LSU 1/18 2 p.m. 1/25 at Missouri SEC Network ^ 4 p.m. 1/29 **TENNESSEE** SEC Network ^ 7 p.m. GEORGIA (Alumni Day) SEC Network ^ 2/1 1 p.m. 2/8 SEC Network ^ at Vanderbilt 1 p.m. 2/12 MISSISSIPPI STATE SEC Network ^ 7 p.m. 2/15 ESPN2 ^ at Tennessee 3 p.m. 2/19 TEXAS A&M (Play4Kay) SECN+ 7 p.m. 2/23 at Ole Miss SEC Network ^ 7 p.m. 2/26 at Arkansas SECN+ 8 p.m. SOUTH CAROLINA (Senior Day)ESPNU/2 ^ 2/5 p.m. 3/1 SEC Tournament (N2) SEC Network/ESPNU/ESPN

SECN+ (SEC Network +) - Games are available only on WatchESPN via computers, smartphones and tablets

- ^ Denotes games included in the ESPN package (ESPN, ESPN2, ESPNU) and the SEC Network will be available through WatchESPN, accessible online at WatchESPN.com, on smartphones and tablets via the WatchESPN app, and streamed on televisions through Amazon Fire TV, Apple TV, Chromecast, Roku, Xbox 360 or Xbox One to fans who receive their video subscription from an affiliated provider.
- Games listed as "ESPNU/2" are considered net flex and will be determined 7-10 days out.
- All game times are EASTERN STANDARD TIME
- All home games will be played in Memorial Coliseum except for Nov. 17 vs. Baylor

FOLLOW #UKHOOPS

INTERNET - ESPN2

Play-by-play Pam Ward Color Analyst Carolyn Peck

RADIO - UK SPORTS NETWORK

Play-by-Play Neil Price

LIVE STREAM - ESPN3 / WatchESPN

LIVE GAME STATS ON YOUR LAPTOP!

Just open a web browser to - kentucky.statbroadcast.com (home games only)

TICKETS

Tickets are available on www.gamecocksonline.com

No. 10/11 Kentucky Wildcats (13-2, 2-0 SEC) vs. South Carolina Gamecocks (15-0, 3-0 SEC)

Jan. 11, 2015 • UK Radio Network • ESPN2 • WatchESPN

Columbia, S.C. • Colonial Life Arena (18,000)

UK Media Relations • (859) 257-3838 • (859) 608-5019 (cell) • www.UKAthletics.com

Women's Basketball Contacts: Susan Lax (slax0@uky.edu) and Chris Shoals (christopher.shoals@uky.edu)

NO. 10/11 KENTUCKY TAKES ON TOP-RANKED SOUTH CAROLINA ON THE ROAD

No. 10/11 Kentucky travels to Columbia, S.C., Sunday to face undefeated and top-ranked South Carolina, looking to do what only one other team in program history has accomplished and that is defeat a No. 1 team. The Wildcats are 1-16 vs. No. 1 teams, the only win coming in 2006 in Rupp Arena over top-ranked Tennessee, 66-63.

The Wildcats are riding a four-game winning streak after defeating Tennessee State in their non-conference finale and beginning Southeastern Conference play at 3-0 for the first time since 2012-13 and third time in the Matthew Mitchell era.

Leading the way has been the outstanding guard play of senior Jennifer O'Neill, sophomores Makayla Epps and Linnae Harper and junior point guard Janee Thompson. The foursome makes up 61 percent of the overall scoring. The Cats are still without senior leader and guard Bria Goss who has missed the last five games with a broken left thumb. Goss, who played in 117 straight games before missing her first at Duke on Dec. 21, is one of the team's best defenders and she averages 7.4 points and 3.1 rebounds per game. She is listed as doubtful for Sunday.

O'Neill, who has come off the bench in the last three games, is UK's leading scorer with 14.9 points per game. She netted a team-high 17 points after hitting a career-high tying five 3-pointers on Thursday vs. Auburn. Epps and Harper follow with 13.3 and 10.8 ppg, while Thompson adds 10.1 ppg. Despite standing at just 5-foot-8, Harper is the team's leading rebounder with 6.8 boards per game. She has pulled down a team-high 52 offensive boards and against Ole Miss grabbed a career-high 14 caroms, the most rebounds for a UK player under six feet since Amani Franklin had 14 vs. Butler in 2009.

Senior center Azia Bishop, who ranks second in rebounding with 6.6 rpg, has swatted a team-high 29 blocks and currently ranks second in the SEC in blocks per game (1.9). She had five blocks and four steals to go along with eight points and 10 rebounds in UK's last game vs. Auburn.

GAME CENTER

@UKHOOPCATS

Overall Record: 14-2, 3-0 SEC

Home Record: 9-0 (8-0 in Memorial, 1-0 in Rupp Arena)

Away Record: 3-1 Neutral Record: 2-1

RPI/SOS: No. 2 / No. 8

Ranking: No. 10 AP / 11 USA Today Coaches' Poll

Last game: W, 78-57, Auburn (H)

Coach: Matthew Mitchell (Miss. State, '95) Overall: 214-102 (.677) (10th season)

at UK: 184-73 (.716) (Eighth season)

SEC: 74-37 (.667)

Mitchell vs. South Carolina: 9-6 UK vs. USC: 32-21, 9-15 in Columbia @GamecockWBB

Overall Record: 15-0, 3-0 SEC

Home Record: 7-0 Away Record: 4-0

Neutral Record: 4-0 RPI/SOS: No. 12 / No. 128

Ranking: No. 1 AP / 1 USA Today Coaches' Poll

Last game: W, 102-59, Alabama (A)
Coach: Dawn Staley (Virginia '92)
Overall: 308-151 (.671) (15th season)
at USC: 136-71 (.657) (Seventh season)

SEC: 55-42 (.567)

Staley vs. UK: 5-9

QUICK NOTES

- UK is 74-37 in SEC games under Matthew Mitchell, including 31-24 on the road.
- UK is looking to begin SEC play at 4-0 for the first time since 2012-13 and third time in the Matthew Mitchell era.
- UK is looking to chart its second all-time win over a top-ranked opponent and first on the road. The Cats are 1-16 vs. No. 1 teams, the lone win coming against Tennessee in Rupp Arena in 2006.
- South Carolina is UK's fourth ranked opponent this season. UK is 2-1 vs. the ranked this season, 2-0 vs. the top 10 with wins over No. 8/9 Baylor and No. 7/7 Louisville.
- Sunday will mark the 53rd meeting in the all-time series vs. South Carolina. UK leads the all-time series 31-21 but trails 15-9 when playing in Columbia.
- UK has dropped two straight games in Columbia. UK's last win in Columbia was Jan. 15, 2012 (66-58). UK dropped last year's road game, 68-59.
- UK has forced at least 21 turnovers in all but one game this season (vs. USF). UK currently ranks ninth nationally and second in the SEC (all games) in turnover margin (+7.1). In league games only, UK leads the SEC with +10.7 turnover margin.







DV THE DIO DI HE MUMDEDO

-More Quick Notes-

- UK ranks second nationally in free-throw attempts with 484. That averages to 30.2 attempts per game.
- UK was picked to finish fourth in both the SEC preseason voting by the media and the league's coaches. Senior guard Jennifer O'Neill was named to the All-SEC First Team by the league's coaches, while senior guard Bria Goss was named to the Second Team. Alabama was picked to finish 13th.
- UK is No. 2 in the current RPI poll. UK is the only school in the nation with both its men's and women's basketball team in the top 10 of the RPI. The UK men are No. 1.
- The Wildcats earned a 3.335 grade-point average in the 2014 fall semester, the highest mark in the Matthew Mitchell era and the third straight semester with a 3.0 GPA or better. Overall, 10 of UK's 12 players had a 3.0 GPA or better, including two Wildcats, freshman Alyssa Rice and senior Jelléah Sidney who earned a perfect 4.0.
- Senior center Azia Bishop ranks second in the SEC in blocks per game (1.9) and has 129 in her career which ranks fourth on the all-time list. She needs 27 more to move up to No. 3 with Valerie Still (156 from 1979-83).
- UK is No. 11 in both the AP poll and the USA Today Coaches' Poll. UK has been ranked in the national polls for 93 consecutive weeks. UK is one of three programs (the others are Louisville and Texas) to currently have both its men's and women's basketball teams ranked in top 10 of the AP poll. The UK men's team is No. 1.
- Two Wildcats are members of UK's elite 1,000-point club. Senior Jennifer O'Neill has 1,199 career points, for No. 17 on the all-time scoring list, while senior Bria Goss has scored 1,140 career points for No. 23.
- UK is 33-0 in under Matthew Mitchell, including 3-0 this season when scoring 90 or more points.
- Kentucky's 367-game streak with a 3-pointer came to an end vs. Illinois (0-of-6) on Nov. 27, 2014. The last time the Wildcats went without a trey was Nov. 29, 2003 against San Francisco. The current streak is now 11
- UK ranks in the top five of four statistical categories in the SEC. The Cats are third in scoring offense (78.4), fifth in blocked shots (4.2), second in turnover margin (+7.1) and third in offensive rebounds (17.9).
- After 22,075 fans, the second-highest in school history, attended UK's "Pack the House" game vs. Baylor in Rupp Arena on Nov. 17, UK currently ranks seventh nationally in average attendance with 7,132 fans per game. UK Hoops has ranked in the top 25 nationally in average attendance 11 straight years.
- UK's schedule currently ranks as the nation's eighth-toughest. The Cats are 2-1 vs. ranked teams this season with wins over No. 8/9 Baylor and No. 7/7 Louisville and a loss at No. 13/13 Duke. The Cats are set to face five other teams currently ranked in the Top 25 AP poll, including top-ranked South Carolina and No. 7/9 Tennessee twice.
- Head coach Matthew Mitchell is UK's all-time winningest coach with a 184-73 (.715) record in eight seasons at Kentucky.
- Since 2009-10, the Wildcats have charted a 151-41 (.786) record, including an impressive 87-7 mark at home, won an average of 27.4 games per season, advanced to a school-record five straight NCAA Tournaments, including four Sweet 16s and three Elite Eights, won the SEC regular-season championship, played in four SEC Tournament championship games and defeated 26 ranked teams, including 12 in the top 10.
- Kentucky is just one of 10 schools in the country to chart 25-plus wins in five straight seasons, joining Duke, Baylor, UConn, Gonzaga, James Madison, Marist, Notre Dame, Stanford and Tennessee.
- A school-record tying seven high school All-Americans are on this year's squad (Makayla Epps, Bria Goss, Linnae Harper, Jennifer O'Neill, Janee Thompson, Alyssa Rice and Alexis Jennings).
- UK inked its sixth straight top-20 recruiting class with the signing of Batouly Camara, Maci Morris, Taylor Murray and Morgan Rich.
- Rupp Arena and UK have been selected to host the NCAA Regionals in 2016, 2017 and 2018. It marks the first NCAA championship event for women's basketball in Rupp Arena since the Final Four in 1986.

2014-15 SEC STANDINGS

Team	SEC	Pct.	All	Pct.
Mississippi State	3-0	1.000	18-0	1.000
South Carolina	3-0	1.000	15-0	1.000
Kentucky	3-0	1.000	14-2	.875
Tennessee	3-0	1.000	13-2	.867
Georgia	2-1	.667	14-2	.875
Texas A&M	2-1	.667	14-3	.823
Ole Miss	2-1	.667	12-4	.750
LSU	2-1	.667	8-7	.533
Florida	1-2	.333	9-7	.562
Arkansas	0-3	.000	10-5	.667
Missouri	0-3	.000	10-6	.625
Alabama	0-3	.000	11-7	.611
Auburn	0-3	.000	9-7	.562
Vanderbilt	0-3	.000	8-7	.533

QUICK FACTS

Location: Lexington, Ky. Founded: 1865 Enrollment: 29,928 Nickname: Wildcats

Colors: Blue (PMS 286) and White

Conference: Southeastern (Eastern Division)

Arena: Memorial Coliseum (8,000) President: Dr. Eli Capilouto Athletics Director: Mitch Barnhart

Faculty Representative: Dr. Joseph L. Fink III

COACHING STAFF

Head Coach: Matthew Mitchell Assistant Coaches: Adeniyi Amadou, Tamika Williams

MEDIA RELATIONS

Assoc. Media Relations Dir./WBB Contact

Susan Lax 859-608-5019 - cell slax0@uky.edu Twitter: slax0

Media Relations Assistant (No. 2 WBB Contact)

Chris Shoals 513-312-2489 - cell christopher.shoals@uky.edu Twitter: @ukchris7

WHO'S UP NEXT?



Florida
Memorial Coliseum
(8,000)
Jan. 15, 2015
7 p.m. ET
SEC Network
WatchESPN
UK Radio Network (Radio)

Tickets available on www.ukhoopstix.com

COMPARISON VS. SOUTH CAROLINA

 Coach
 Matthew Mitchell / Dawn Staley

 Overall Record
 214-102 (10th) / 308-151 (15th)

 Record at School
 184-73 (8th) / 136-71 (7th)

 Top Scorer
 O'Neill (14.9) / Mitchell (14.5)

 Top Rebounder
 Harper (6.8) / Coates (8.4)

 Top FG%
 Bishop (.576) / Welch (.626)

 Top 3FG%
 KGR (.342) / Mitchell (.515)

 Top FT%
 Thompson (78.3) / Mitchell (.825)

 Min. Per Game
 Thompson (30.7) / Mitchell (26.9)

	UK	USC
2014-15 Record	14-2	15-0
Conference Record	3-0	3-0
Points Per Game	78.4	80.9
Points Allowed	67.8	49.3
Scoring Margin	+10.6	+31.6
FG Percentage	.405	.501
Opp. FG	.410	.334
3FG Percentage	.281	.369
Opp. 3FG%	.282	.256
FT Percentage	.630	.666
Opp. FT%	.679	.672
Rebounds	42.0	42.3
Opp. Rebounds	40.2	31.3
Rebound Margin	+1.8	+11.0
Assists	12.3	19.8
Opp. Assists	11.7	8.5
Turnovers	17.1	13.3
Opp. Turnovers	24.3	19.1
TO Margin	+7.1	+5.9
Steals	10.6	10.2
Opp. Steals	7.1	3.1
Blocks	4.3	6.2
Opp. Blocks	4.9	3.1

KENTUCKY VS. THE SEC

All-time SEC Record: 171-225 (.431) (regular-season games only, 1983-current) SEC Championships: 2: 1982, 2012 SEC Tournament Championships: 1: 1982

overali (includes post	season):	wiitcheii
Alabama:	25-17	8-2
Arkansas:	18-13	8-1
Auburn:	19-25	9-2
Florida:	26-24	8-3
Georgia:	14-36	5-7
LSU:	12-31	5-7
Mississippi:	16-20	7-1
Mississippi State:	23-	8-1
Missouri:	3-1	2-0
South Carolina:	32-21	9-6
Tennessee:	10-50	4-9
Texas A&M:	3-1	3-1
Vanderbilt:	20-27	8-3

INJURY UPDATE

- Senior Bria Goss is out indefinitely with a broken left thumb. She has missed the last five games.
- Junior Ivana Jacubcova is out indefinitely with a right fibular stress fracture. She has not seen action this season.
- Senior Jelléah Sidney has missed the last 12 games with soreness in her knees. She is listed as doubtful for the South Carolina game.

LAST YEAR VS. THE GAMECOCKS

The Wildcats fell in both regular-season games, dropping, 68-59, in Columbia on Jan. 9 and suffering their worst loss of the season in Lexington on Feb. 20, 81-58. The teams also met in the semifinals of the SEC Tournament with UK upsetting the top-seeded and No. 5/7 Gamecocks, 68-58. The Wildcats held the Gamecocks to their second-lowest offensive output of the season and forced 16 turnovers, while committing only five of their own, the lowest turnover mark in the Matthew Mitchell era.

KENTUCKY VS. SOUTH CAROLINA

- This is the 53rd meeting in the all-time series vs. South Carolina. UK leads the all-time series 31-21 but trails 15-9 when playing in Columbia.
- Seven of the last nine games have been decided by 10 points or less. The Cats went 4-3 in those games.
- UK has dropped two straight games in Columbia. UK's last win in Columbia was Jan. 15, 2012 (66-58). UK dropped last year's road game, 68-59.
- Coach Mitchell is 9-6 all-time vs. the Gamecocks, 3-4 in Columbia.
- For 20 straight seasons, UK and USC have played twice each season as South Carolina is UK's permanent SEC home-and-home opponent.

KENTUCKY VS. RANKED OPPONENTS

- UK has played in 277 all-time games against opponents ranked in the AP poll. The Wildcats own a 72-205 record in those games.
- UK is 2-1 vs. the ranked this season. South Carolina is UK's fourth ranked opponent.

 No. 8/9 Baylor Nov. 17 (H) W, 74-64

 No. 7 Louisville Dec. 7 (A) W, 77-68

 No. 9 Duke Dec. 21 (A) L, 89-68

 No. 1 South Carolina Jan. 11 (A) & March 1 (H)

 No. 7 Tennessee Jan. 29 (H) & Feb. 15 (A)

 No. 20 Georgia Feb. 1 (H)

 No. 14 Mississippi State Feb. 12 (H)

 No. 9 Texas A&M Feb. 19 (H)
- Matthew Mitchell is 32-38 all-time vs. ranked teams, 14-21 vs. the top 10.
- UK's last win over a ranked team on the road was on Dec. 7, 2014 at No. 7/7 Louisville (77-68).
- UK is 1-16 vs. the AP's top-ranked team. The lone win came over No. 1 Tennessee in Rupp Arena on Jan. 26, 2006.
- UK is 5-8 all-time against USC when the Cocks are ranked in the AP poll.
- In six of the last seven meetings, both teams have been ranked in the nation's top 25.

Jan. 15, 2012 - No. 9/8 UK vs. No. 24/RV USC Feb. 23, 2012 - No. 13/10 UK vs. RV/RV USC Jan. 24, 2013 - No. 5/5 UK vs. No. 18/14 USC Feb. 14, 2013 - No. 9/7 UK vs. No. 16/14 USC Jan. 9, 2014 - No. 9/10 UK vs. No. 10/11 USC Feb, 20, 2014 - No. 15 UK vs. No. 4/6 USC March 9, 2014 - No. 12/13 UK vs. No. 5/7 USC

SERIES RECORD VS. USC

South Carolina		32-21
at Lexington: UK		
at Columbia: US		
at Neutral: UK lea	ads 4-0	
Overall Streak: UK	has won one	
Largest Margin of Vi	ictory:+28,	
UK 93 - USC 65, 2/	21/99 (H)	
Largest Margin of D	efeat: -46,	
USC 97 - UK 51, 2/27	7/03 (A)	
1/10/79	41-66	L(H)
1/3/80	61-84	L(A)
1/24/81	70-65	WOT(H)
3/14/81	87-69	W(N)
2/13/82	81-91	L(A)
3/18/82	73-69	W(N)
12/10/83	77-69	W(A)
2/2/83	89-77	W(H)
12/1/84	75-63	W(H)
12/3/91	75-63	W(A)
12/9/92	76-55	W(H)
1/8/94	82-63	W(A)
3/4/94	83-80	W(N)
1/7/95	85-67	W(H)
1/24/96	53-66	L(H)
2/24/96	65-76	L(A)
1/29/97	59-68	L(A)
2/22/97	76-52	W(H)
2/8/98	87-73	W(H)
2/21/98	65-67	L(A)
2/11/99	78-76	W(A)
2/21/99	93-65	W(H)
2/13/2000 2/20/2000	73-71 51-64	W(H)
2/11/01	62-70	L(A)
2/11/01 2/18/01	61-59	L(A) W(H)
1/20/02	49-78	L(A)
2/10/02	73-74	L(H)
2/2/03	46-49	L(H)
2/27/03	51-97	L(A)
1/25/04	75-61	W(A)
2/26/04	71-54	W(H)
1/30/05	66-50	W(H)
2/24/05	47-60	L(A)
1/8/06	72-60	W(H)
2/9/06	75-71	W(A)
1/4/07	59-55	W(H)
1/28/07	56-66	L(A)
1/24/08	66-62	W(A)
3/2/08 !	57-65	L(H)
2/5/09	61-47	W(H)
3/1/09	70-53	W(A)
1/14/10	71-79	L(A)
2/21/10	71-50	W(H)
1/13/11	66-48	W(H)
2/10/11	61-66	L(A)
1/15/12	66-58	W(A)
2/23/12	53-50	W(H)
1/24/13	50-55	L(A)
2/14/13	78-74	W(H)
1/9/14	59-68	L(A)
2/20/14	58-81	L(H)
3/8/14	68-58	W(N)
		. ,
LIK	VS NO 1 T	FAMS

UK VS. NO. 1 TEAMS

UK is 1	-16 all-ti	ime	vs. te	op-ra	anked te	ams
Date Oppon	ent UK	Opp	. Site	W/L	Score Po	int Diff.
2/25/78 Tenn	essee NR	1	Α	L	66-69	3
3/10/78 Tenn	essee NR	1	Н	L	60-76	16
1/28/79 ODU	NR	1	Н	L	65-81	16
3/20/82 La. T	ech 14	1	Α	L	60-82	22
12/29/84 ODU	13	1	N	L	59-66	7
1/13/85 ODU	12	1	Н	L	63-64	1
2/25/89 Aubu	ırn NR	1	N	L	70-89	19
2/6/93 Tenn	essee NR	1	Α	L	61-85	24
2/20/94 Tenn	essee NR	1	Н	L	89-95 (OT)	6
2/13/96 Geor	gia NR	1	Α	L	55-75	20
1/18/98 Tenn	essee NR	1	Н	L	65-93	28
1/17/99 Tenn	essee NR	1	Α	L	60-98	38
11/24/99 Conr	necticut NR	1	Α	L	62-68	6
1/29/04 Tenn	essee NR	1	Н	L	72-81	9
2/17/05 LSU	NR	1	Α	L	58-81	23
1/26/06 Tenr	nessee NR	1	Н	W	66-63	3
11/13/12 Baylo	or 6	1	Α	L	51-85	34

PROBABLE STARTERS QUICK NOTES



MAKAYLA EPPS

G 5-10 So. Lebanon, Ky. Major: Undergraduate Studies

- · UK's second-leading scorer with 13.3 points per game (12th in the SEC) ... Second on the team in assists (45) and third in rebounds (5.0).
- · Came off the bench in first 12 games ... Started the last four ... Leads the SEC in assist/turnover ratio at 4.5 (9/2) in league games.
- Has played 30-plus minutes in eight of the last nine games.
- · Has attempted a team-high 88 free throws.
- Has scored in double digits in 13 of 16 games, including four in a row ... 12 points and a season-high tying six assists in UK's last game.
- Charted first career double-double with a career-high 29 points and 10 rebounds vs. Oklahoma.
- · Named MVP of the Paradise Jam Reef Division.
- One of seven high school All-Americans on the team ... 2013 Gatorade Player of the Year.



JANEE THOMPSON

PG 5-7 Jr. Chicago, III. Major: Journalism

- Fourth on the team in scoring with 10.1 points per game ... Averaging 10.7 ppg in SEC play ... Two-time SEC Player of the Week.
- · Leads the team and ranks fourth in the SEC in FT shooting percentage (.783) ... Also leads team in assists (49) and is second in steals (28).
- Charted her first career double-double with 12 points and a career-high 10 assists vs. Alabama ... Marked the most assists by a Wildcat since Carly Ormerod had 11 vs. Ball State on March 19, 2007.
- · Has scored in double digits eight times this season, including two of the last three games.
- · Has started a team-high 30 consecutive games.
- · Netted a game- and season-high 19 points and hit a key 3-pointer in UK's comeback win over No. 7 Louisville.



LINNAE HARPER

5 5-8 So. Chicago, III. Major: Pre-Communications

- · Leads the team in rebounding (6.8) and steals (32) ... Third on the team in scoring (10.8) in 25.2 minutes per game.
- Charted third career double-double vs. Ole Miss with 12 points and a career-high 14 rebounds ... Most rebounds by a Wildcat under 6-feet since Amani Franklin vs. Butler on Nov. 15, 2009.
- Earned a starting spot in last five games ... Fourth the SEC in steals (league games), averaging 2.6 per game.
- Has grabbed a team-high 52 offensive rebounds.
- Has scored in double figures 11 times this season, including four of the last six games.
- · UK's highest ranked recruit at No. 5 ... One of seven high school All-Americans on the team ... Only lefty on the team.



ALEXIS JENNINGS

F 6-2 Fr. Madison, Ala. Major: Integrated Strategic Communications

- Averaging 8.3 points per game and 3.1 rebounds per game in 15.3 minutes per game.
- · Started first career game vs. Auburn, scoring 12 points, her sixth double-digit scoring game in the last seven.
- In the last seven games, has averaged 15.2 ppg, 4.8 rpg and shot .757 percent from the free-throw line (25-of-33).
- Earned SEC Freshman of the Week honors for the second time in three weeks after scoring a career-high 27 points vs. Tennessee State ... The 27 points marked the second-highest single-game output by a UK player this season (Epps, 29, vs. Oklahoma).
- Had back-to-back 20-point games after scoring 27 vs. Tennessee State and 21 vs. Alabama ... First UK freshman to accomplish that feat since A'dia Mathies in 2010.



AZIA BISHOP

C 6-3 Sr. Toledo, Ohio Major: Social Work

- Averaging 7.5 ppg (sixth on the team) and 6.6 rpg (second on the team) ... Has swatted a team-high 30 blocks this season.
- Ranks second in the SEC in blocks per game (1.9) ... Swatted a career-high six blocks vs. Tennessee State (12/28/14).
- Ranks fourth on UK's career blocks list with 129 ... Would need 27 more to tie Valerie Still (1979-83, 156) at No. 3.
- Has 508 career rebounds, the only Wildcat on the team with 500 or more in her career.
- · Has pulled down double-digit rebounds in four games, including a game-high 10 vs. Auburn (1/8/14).
- Has five career double-doubles, two this season vs. Morehead State (11/19/14) and Belmont (12/14/14).
- · Set to graduate in May of 2015.

Ю	ст	\cap		ты	Е.	Ю	= N	
 l s	3 1	U	FF	ш	Е.	D		чСг

Pos./#	Name	PPG RPG Quick	k Notes
G-0	Jennifer O'Neill (5-6, Sr., Bronx, N.Y.)	14.9 2.9 UK's leading scorer (5th in the SEC); Double figures 6 of last 7; Team-high 26 3s; Naismith Wa	atch List
F-5	Kyvin Goodin-Rogers (6-1, So., Lebanon, Ky.)	6.2 4.6 2nd on team with 13 3-pointers; Came off the bench for the 1st time vs. Aubum; Two double-digi	it games
<u>C-45</u>	Alyssa Rice (6-3, Fr., Reynoldsburg, Ohio)	2.6 3.1 Started in three games this season; Rated the No. 3 post player in the country by ESP	² N.com.
G-24	Jaycee Coe (5-11, Fr., Gainesville, Tenn.)	0.4 0.4 Has seen action seven games and averages 5.9 mpg; Rated 25th-best shooting guard by	y ESPN

Top Home Game Attendances (Includes Rupp)

1.	23,706	Duke!	12/22/13			
2.	22,075	Baylor !	11/17/14			
3.	18,488	DePaul!	12/7/12			
4.	14,508	Duke!	12/8/11			
5.	13,689	Tennessee!	1/26/06			
6.	10,622	Old Dominion	2/05/83			
7.	10,390	Rutgers!	1/12/80			
8.	10,192	Louisville!	12/28/05			
9.	9,120	Alabama !	2/26/06			
10.	8,429	Tennessee	1/29/04			
11.	8,335	LSU!	1/27/08			
12.	8,223	Auburn	2/18/83			
13.	8,200	Tennessee	2/09/83			
! - Games played in Rupp Arena						

Top 10 Memorial Coliseum Attendances

1.	10,622	Old Dominion	2/05/83
2.	8,429	Tennessee	1/29/04
3.	8,223	Auburn	2/18/83
4.	8,200	Tennessee	2/09/83
5.	8,130	Tennessee	1/23/00
6.	7,965	Tennessee	3/3/13
7.	7,963	Louisville	12/11/13
8.	7,961	Tennessee	1/12/12
9.	7,951	Louisville	12/4/11
10.	7,888	Florida	1/22/12

Home Court Winning Streaks (includes Rupp)

	<u>Gms</u>	Began	Ended
1.	34	Feb. 13, 2011	Feb. 3, 2013
2.	30	Feb. 12, 1980	Jan. 31, 1982
3.	25	March 19, 2009	Jan. 9, 2010
4.	19	Feb. 23, 1982	Feb. 9, 1983
5.	14	Jan. 31, 1990	Jan. 27, 1991
6.	13	Jan. 30, 1984	Jan. 13, 1985
7	12	Feb. 27, 2014	Present
8.	11	Feb. 7, 1987	Jan. 7, 1988
	11	Feb. 10, 1979	Feb. 2, 1980
10.	10	Nov. 19, 2004	Jan. 27, 2005
11.	8	Nov. 18, 2005	Dec. 18, 2005
	8	Feb. 14, 2013	Dec. 22, 2013

Total Attendance Averages Last 11 Years

2013-14	121,089*	(18 games) 9th	6,727
2012-13	104,447	(17 games) 11th	6,144
2011-12	113,068	(18 games) 13th	6,282
2010-11	95,453	(15 games) 11th	6,364*
2009-10	95,615	(17 games) 14th	5,624
2008-09	75,194	(17 games) 21st	4,423
2007-08	85,769	(18 games) 23rd	4,765
2006-07	87,943	(15 games) 13th	5,863
2005-06	77,411	(15 games) 20th	5,161
2004-05	90,663	(19 games) 20th	4,772
2003-04	72,533	(14 games) 16th	5,182

* - SCHOOL RECORD



Memorial Coliseum (8,000)

- The Cats own a 394-144 (73.2) mark in Memorial Coliseum, including a 104-16 (86.7) record under Coach Matthew Mitchell.
- UK's current overall home winning streak is 12 but for regular-season games only the streak is 10.
- The Cats are 87-7 (92.5) at home over the last six seasons (including three games in Rupp Arena).
- UK has won 50 consecutive regular season non-conference games in Memorial Coliseum, dating back to Dec. 19, 2008 vs. Alabama A&M.
- The Cats have ranked in the top 25 nationally, and in the SEC's top four, in average attendance 11 straight seasons. UK currently ranks seventh in the nation in average attendance with 7,132 fans per game.
- UK averaged a school-record 6,727 fans per game last season, a mark that ranked ninth nationally.
- UK drew 121,089 fans for its 18 home games last season, the highest total attendance in school history. The previous record was 113,068 in 18 games of the 2011-12 season.



Rupp Arena (23,000)

- The Cats are 23-13 all-time in Rupp Arena (63.8), including a 4-5 mark under Matthew Mitchell.
- The second-highest attendance mark in school history was set on Nov. 17, 2014 when 22,075

fans witnessed UK's upset of No. 8/9 Baylor, 74-64.

• For the first time since the women's basketball Final Four in 1986, Rupp Arena and the University of Kentucky have been selected to host the NCAA regional tournament in 2016, 2017 and 2018 for women's basketball.

2014-15 - NATIONAL ATTENDANCE LEADERS

	Team	Total	Avg	Games
1	South Carolina		60.23	7
2	Tennessee	99,379	9,938	10
3	UConn	47,768	9,554	5
4	Notre Dame	88,004	8,800	10
5	Louisville	87,163	8,716	10
3	lowa St.	74,998	8,333	9
7	Kentucky	64,185	7,132	9
3	Purdue	55,793	6,199	9
9	Michigan St.	53,217	5,913	9
10	Baylor	51,625	5,736	9

NATIONAL POLLS

THE ASSOCIATED PRESS POLL (WEEK 9)

1	South Carolina (24)	14-0	864
2 3 4 5 6	Connecticut (7)	12-1	836
3	Texas (4)	12-0	815
4	Notre Dame	14-1	766
5	Baylor	12-1	709
6	Louisville	14-1	666
7	Tennessee	11-2	652
8	North Carolina	14-1	613
9	Texas A&M	14-2	595
10	Kentucky	13-2	546
11	Oregon St	11-1	509
12	Maryland	11-2	499
13	Duke	10-4	489
14	Mississippi St	17-0	431
15	Stanford	9-4	405
16	Oklahoma St	10-2	289
17	lowa	11-2	274
18	Arizona St	12-1	255
19	Nebraska	10-3	217
20	Georgia	13-2	204
21	Syracuse	10-4	124
22	Princeton	15-0	107
23	Minnesota	14-1	100
24	Rutgers	10-4	94
25	Western Kentucky	12-2	40

Other UK opps receiving votes: South Florida 9, Arkansas 2

USA TODAY COACHES' POLL (WEEK 9)

1 2 3 4 5 6 7 8 9 10 11 12 13 14 15 16 17 18 19 20 21 22	South Carolina (26) Connecticut (5) Texas (1) Notre Dame Baylor North Carolina Louisville Texas A&M Tennessee Maryland Kentucky Duke Oregon St Stanford Mississippi St Oklahoma St lowa Nebraska Georgia Arizona St Syracuse Florida St	14-0 12-1 12-0 14-1 12-1 14-1 14-2 12-2 11-2 10-4 17-0 10-2 11-2 10-3 13-1 10-4 13-2	794 770 736 600 601 596 558 536 529 477 420 413 348 337 307 281 237 213 175 101 90
22		13-2	90
23		10-4	87
24	Princeton	16-0	79
25	West Virginia	10-3	66

Other UK opps receiving votes: South Florida 34

2014-15 UK Opponents in Bold

	WEEK-BY-WEEK	
DATE	AP	COACHES
Preseason	11	10
Week 1	11	10
Week 2	13	9
Week 3	9	10
Week 4	13	13
Week 5	8	8
Week 6	8	8
Week 7	12	13
Week 8	11	11
Week 9	10	11

	2014-15 UK HOOPS ROSTER					
0	Jennifer O'Neill	PG	Sr3L	5-6	Bronx, N.Y./Saint Michael Academy	
2 #	lvana Jakubcova	С	JrJC	6-6	Bratislava, Slovakia/Caney HS/Murray State College	
3	Janee Thompson	PG	Jr2L	5-7	Chicago, III./Whitney Young HS	
5	Kyvin Goodin-Rogers	F	SoRS	6-1	Lebanon, Ky./Marion Co. HS	
12	Jelléah Sidney	F	Sr2L	6-2	Queens Village, N.Y./Saint Michael Academy/Chipola JC	
13	Bria Goss	G	Sr3L	5-10	Indianapolis, Ind./Ben Davis HS	
15	Linnae Harper	G	So1L	5-8	Chicago, III./Whitney Young HS	
24	Jaycee Coe	G	FrHS	5-11	Gainesboro, Tenn./Jackson County HS	
25	Makayla Epps	G	So1L	5-10	Lebanon, Ky./Marion Co. HS	
35	Alexis Jennings	F/C	FrHS	6-2	Madison, Ala./Sparkman HS	

Reynoldsburg, Ohio/Reynoldsburg HS

Toledo, Ohio/Start HS

Head Coach: Matthew Mitchell (Mississippi State, 1995) – 8th Year

Fr.-HS

Sr.-3L

С

Assistant Coaches: Adeniyi Amadou (Indiana University of Pennsylvania, 2008) – 5th Overall, 1st at UK Tamika Williams (Connecticut, 2002) – 8th Overall, 1st at UK

Pronunciation Guide:

45 Alyssa Rice

50 Azia Bishop

Adeniyi (AD-knee) Amadou (AHM-uh-doo)
Azia (Asia) Bishop

Makayla (ma-KAY-lah) Epps

Jelléah (Ja-LAY-uh) Sidney
Janee (Ja-NAY) Thompson
Ivana (e-VON-ah) Jakubcova (YAK-ub-SOV-AH)

6-3

Bria (BREE-ah) Goss Linnae (La-NAY) Harper Kyvin (KYE-vin) Goodin-Rogers

Out indefinitely with a right fibular stress fracture

2014-15 GAME NOTES

A UK WIN WOULD...

- Improve UK to 727-488 in 41 seasons of varsity play.
- Improve Matthew Mitchell's record to 215-102 overall and 185-73 in eight seasons at UK.
- Improve UK to 172-225 in SEC play, including 75-37 under Matthew Mitchell and 32-24 in SEC games on the road.
- Improve Matthew Mitchell's record to 10-6 vs. South Carolina.
- Give UK its second straight win over the Gamecocks and snap a two-game losing skid in Columbia.
- Give UK its fifth consecutive victory this season.
- Give UK a 4-0 record to begin SEC play for the first time since 2012-13 and third time in the Matthew Mitchell era.
- Give UK its third win over a ranked opponent this season, including third over a top-10 team.
- Give UK its second all-time win over a No. 1 team, including first on the road.

THE SKINNY ON KENTUCKY

Kentucky's roster features a school-record tying seven high school All-Americans (Bria Goss, Makayla Epps, Linnae Harper, Alexis Jennings, Jennifer O'Neill, Alyssa Rice and Janee Thompson) ... Senior guard Jennifer O'Neill is on the Naismith Trophy Watch List and was named to the Preseason All-SEC First Team by the league's coaches, while senior guard Bria Goss was a second-team selection ... UK has appeared in a school-record five straight NCAA Tournaments, including three straight Sweet 16s ... UK has won 25-plus games and finished in the top four of the SEC race, five straight seasons, including winning the SEC regular season in 2012, its first in 30 years ... Seven letter winners return from last season's Sweet 16 team, including O'Neill, who was the top scorer and SEC Co-6th Woman of the Year, and starters Goss and Janee Thompson ... Also returning is senior center Azia Bishop who saw action in all 35 games last season with five starts and is UK's leading career shot blocker, and senior forward Jelléah Sidney who averaged 3.1 points and 3.0 rebounds per game and was second on the team in steals with 41 ... The dynamic sophomore duo of Linnae Harper and Makayla Epps are picking up where they left off last season as Harper, a member of the SEC All-Freshman team and SEC All-Tournament team, leads the team in rebounding (6.8) and steals (32), while Epps is averaging 13.3 points per game as UK's second-leading scorer and has dished out 45 assists which ranks second on the team.

KENTUCKY KITTENS

Kentucky has four new faces on its roster this season in freshman shooting guard Jaycee Coe (Gainesboro, Tenn.), freshman forward/center Alexis Jennings (Madison, Ala.) and freshman center Alyssa Rice (Reynoldsburg, Ohio). Junior college transfer and 6-foot-6 center Ivana Jakubcova (Bratislava, Slovakia) is in her first season in the Bluegrass from Murray State College in Tishomingo, Okla., but is out indefinitely with a right fibular stress fracture.

The Wildcats also welcome back forward Kyvin Goodin-Rogers (Lebanon, Ky.) who is back in action

KENTUCKY'S RECORD WHEN...

KENTUCKY'S RECORD	WHEN	
Loading or tipd at halftime	ALL	SEC
Leading or tied at halftime Trailing at halftime	7-0 6-2	1-0 2-0
Shoot 50 percent or higher	1-0	
Shoot 60 percent or higher	0-0	
Shoot less than 50 percent Shoot higher percentage than opp.	13-2 7-0	3-0 2-0
Shoot lower percentage than opp	6-2	1-0
Opp. shoot worse than 50 percent	13-0	3-0
Opp. shoot 50 percent or higher Opp. shoot 60 percent or higher	0-2 0-0	0-0 0-0
Score less than 60 points	0-0	0-0
Score 60 or more points	13-2	3-0
Score 70 or more points Score 80 or more points	11-1 5-0	2-0 0-0
Score 90 or more points	3-0	0-0
Score 100 or more points	1-0 0-0	0-0 0-0
Opp. score 30 or less points Opp. score 40 or less points	0-0	0-0
Opp. score 50 or less points	0-0	0-0
Opp. score 60 or less points Opp. score 70 or less points	2-0 10-0	1-0 3-0
Opp. score 80 or less points	12-1	3-0
Opp. score 60 or more points	10-2	1-0
Opp. score 70 or more points Opp. score 80 or more points	3-2 1-1	0-0 0-0
Opp. score 90 or more points	0-0	0-0
Outrebound or same as opponent	7-1	1-0
Outrebounded by opponent Commit fewer turnovers than opp.	6-1 11-2	2-0 3-0
Commit same turnovers as opp.	0-0	0-0
Commit more turnovers than opp.	2-0 0-0	0-0 0-0
Commit single digit turnovers Force 20 or more turnovers	12-2	3-0
Force 25 or more turnovers	7-2	2-0
Force 30 or more turnovers Force 40 or more turnovers	1-0 0-0	0-0 0-0
Make 6 or more 3-pointers	6-0	2-0
Make 5 or fewer 3-pointers	7-2 3-1	1-0
Opp. make 6 or more 3-pointers Opp. make 5 or fewer 3-pointers	10-1	0-0 3-0
Game decided by 10 pts or less:	6-1	1-0
Game decided by 1-5 pts: Game decided by 6-10 pts:	3-0 3-1	0-0 1-0
Game decided by 11-15 pts:	2-0	1-0
Game decided by 16+ pts:	5-1	1-0
Overtime games: Televised games:	1-0 9-1	0-0 3-0
SEC Network+	6-0	2-0
ESPNU ESPN	0-0 0-0	0-0 0-0
ESPN2	1-1	0-0
SEC Network Games vs. AP ranked opponents:	2-0 2-1	1-0 0-0
Games vs. AP Top 10	2-0	
Games following a loss:	2-0	0-0
Games following a win: More points in the paint than opp.:	11-2 9-0	3-0 3-0
Fewer points in the paint than opp.:	3-1	0-0
Same points in the paint than opp.: More points off turnovers:	1-1 10-2	0-0 3-0
Fewer points off turnovers:	3-0	0-0
Same points off turnovers:	0-0	0-0
More bench points than opp.: Fewer bench points than opp.:	13-1 1-0	3-0 0-0
Same bench points as opp.:	0-0	0-0
More 2nd-chance points than opp.: Fewer 2nd-chance points than opp.:	7-1 6-1	1-0 2-0
Same 2nd-chance points as opp.:	0-0	0-0
One UK player scores 10+:	0-0	0-0
Two UK players score 10+: Three UK players score 10+	0-0 4-2	0-0 0-0
Four UK players score 10+:	7-0	3-0
Five UK players score 10+: Six UK players score 10+:	1-0 0-0	0-0 0-0
Seven UK players score 10+:	1-0	0-0
Eight UK players score 10+:	0-0	0-0
On Monday: On Tuesday:	1-0 0-0	0-0 0-0
On Wednesday:	2-0	0-0
On Thursday: On Friday:	1-1 4-0	1-0 1-0
On Saturday:	2-0	0-0
On Sunday: In November:	3-1 6-1	1-0 0-0
In December:	4-1	0-0
In January:	3-0	3-0
In February: In March:	0-0 0-0	0-0 0-0
In April:	0-0	0-0

after sitting out her freshman season with a pulmonary embolism.

GOSS OUT WITH BROKEN THUMB

Senior guard Bria Goss has missed the last five games with a broken left thumb sustained in shoot around vs. Belmont on Dec. 14. Her return is TBA.

Prior to the Duke game on Dec. 21, Goss had never missed a game in her Wildcat career. She had played in 117 contests with 102 starts, including 17 straight. She currently averages 8.1 points and 3.4 rebounds per game and has netted 1,140 career points which ranks 23rd on UK's all-time scoring list.

HIGH SCHOOL TEAMMATES

Kentucky's roster features three pairs of high school teammates. Seniors Jennifer O'Neill and Jelléah Sidney played together at now defunct Saint Michael Academy in New York City. They helped St. Michael's claim its first Class AA championship title in 2009.

Junior Janee Thompson and Linnae Harper played together at Whitney Young High School in Chicago where they led the Dolphins to a Class 4A state title and a No. 2 national ranking in 2012.

Sophomores Makayla Epps and Kyvin Goodin-Rogers were teammates at Marion County High School in Lebanon, Ky., where they led the Lady Knights to a 39-0 record and the state championship in 2013, the first undefeated state champ since Marshall County in 1984.

KENTUCKY NO. 2 IN THE RPI

The NCAA currently lists Kentucky at No. 2 in the Rating Percentage Index (RPI). The RPI (is a measure of strength of schedule and how a team does against that schedule. It does not consider things like margin of victory, only whether or not a team won and where the game was played. It is used by the NCAA as one of its factors in deciding which teams to invite to the NCAA Tournament and where to seed them.

The basic formula is 25% team winning percentage (WP), 50% opponents' average winning percentage (OWP), and 25% opponents' opponents' average winning percentage (OOWP).

UK is the only program in the country with both its men's and women's team in the top three of the RPI. The UK men are No. 1.

GUARD PLAY LEADS THE WAY

Kentucky guards Jennifer O'Neill, Makayla Epps, Linnae Harper, Janee Thompson are four of the Cats' top six scorers and the foursome make up 61.5 percent of the scoring this season.

Against Louisville, five guards (Bria Goss included) were in double figures, the first time that has happened this year.

CATS SECOND IN NATION IN FT ATTEMPTS

Kentucky is looking to be the fastest and most disruptive team in the country this season and through the first 16 games, the Wildcats seem to be doing just that. The Cats rely on their inside play, dribble penetration, offensive rebounding and transition basketball to get them to the free

IN THE MATTHEW MITCHELL ERA

(2007-Present)
Total Home Games
Memorial Coliseum103-16
Rupp Arena
Neutral Sites 22-14
SEC Games:74-37
Home
Regular season, non-conference
Home58-6
Road
vs. ranked teams in non-conference
SEC Tournament10-7
NCAA Tournament
Leading or tied at halftime
Trailing at halftime
Shoot 50 percent or higher
Shoot less than 30 percent
Shoot lower percentage than opp52-64
Shooting same percentage as opp2-0 Opp. shoots worse than 50 percent172-48
Opp. shoots 50 percent or higher7-25
Score less than 60 points
Score 60 or more points
Score 80 or more points
Score 90 or more points33-0
Score 100 or more points
Opp. scores 40 or less points
Opp. scores 50 or less points41-1
Opp. scores 60 or less points 99-11 Opp. scores 70 or less points 152-31
Opp. scores 80 or less points
Opp. scores 60 or more points
Opp. scores 70 or more points26-32 Opp. scores 80 or more points4-18
Opp. scores 90 or more points1-5
Outrebounds or same as opponent
Commits fewer turnovers than opp
Commits same turnovers as opp
Commits more turnovers than opp
Makes 6 or more 3-pointers94-16
Makes 5 or fewer 3-pointers
Game decided by 10 pts or less:
Game decided by 11-15 pts:27-9
Game decided by 16+ pts: 80-14 Overtime games 7-2
Televised games 97-46
Games vs. ranked opponents32-38
Games vs. top 10 ranked opponents14-21 Games following a loss48-17
Games following a vin
More points in the paint than opp127-17
Fewer points in the paint than opp
More bench points than opp
Fewer bench points than opp
Same bench points as opp1-1 More 2nd-chance points than opp121-40
Fewer 2nd-chance points than opp47-25
Same 2nd-chance points as opp
On Monday8-6 On Tuesday10-5
On Wednesday10-2
On Thursday41-23
On Friday
On Sunday65-26
In November
In December
In February28-21
In March
III April 0-1

STAT SUPERLATIVES

Here are some UK career statistical superlatives among current players:

Most Games Played: 118 by Bria Goss Most Games Started: 102 by Bria Goss

Consecutive Games Started: 30 by Janee Thompson

Games with Double-Figure Scoring:

•	2014-15	Career
Jennifer O'Neill	13	60
Makayla Epps	13	18
Linnae Harper	11	25
Janee Thompson	8	25
Alexis Jennings	7	7
Azia Bishop	5	19
Kyvin Goodin-Rogers	2	2
Bria Goss	3	62

Consecutive Games with Double-Figure Scoring: 4 by Makayla Epps and Jen O'Neill; 2 by Linnae Harper

Games with Double-Figure Rebounding:

	2014-13	Career
Azia Bishop	4	8
Linnae Harper	3	3
Makayla Epps	1	1

Consecutive Games with Double-Figure Rebounding: n/a

Games with a Double-Double:

	2014-15	Career
Azia Bishop	2	5
Linnae Harper	3	3
Makyala Epps	1	1
Janee Thompson (pt/as	ssists)1	1

Consecutive Games with Double-Double: n/a

40-point games:

Jennifer O'Neill

Makavla Epps

Alexis Jennings

Jennifer O'Neill	-	1
30-point games:	2014 15	0
Jennifer O'Neill	<u>2014-15</u> -	<u>Career</u> 1
20-point games:	0044.45	0
Bria Goss Janee Thompson	<u>2014-15</u> -	Career 4
Janee Hillingon	-	1

2014-15 Career

10

Consecutive 20-point games: n/a

Games with a 3-pointer: 80 by Jennifer O'Neill; 65 by Bria Goss; 28 by Janee Thompson; 12 by Azia Bishop; 15 by Makayla Epps; 7 by Jelléah Sidney; 9 by Linnae Harper; 9 by Kyvin Goodin-Rogers; 3 by Alexis Jennings; 1 by Jaycee Coe

Consecutive Games with a 3-pointer: 6 by Jennifer O'Neill

Consecutive Games with at least one steal: 6 by Azia Bishop; 4 by Alexis Jennings; 2 by Jen O'Neill

Consecutive free-throws made: 4 by Bria Goss; 3 by Alexis Jennings; 2 by Azia Bishop

throw line. So far, it's worked. Kentucky has attempted 484 free throws, which ranks second nationally, for an average of 30.2 trips per game.

	School	FTA	FT%
1.	Mississippi State	485	.722
2.	Kentucky	484	.630
3.	Alabama	476	.605

SEC Play		
Ole Miss	87	

2. Kentucky	83	.590
3. Mississippi State	81	.679

HARPER HANDLES THE GLASS

Sophomore Linnae Harper is a rebounding machine. The 5-foot-8 guard, who is second on the team with a 24.5-inch vertical leap, leads the team in rebounding with 6.8 rebounds per game. She also has grabbed a team-high 52 offensive boards.

.655

Harper has pulled down at least seven rebounds in eight of 16 games, including three double-doubles: vs. Morehead State (13 points/10 rebounds), vs. Oklahoma (23 points and a career-high 12 rebounds) and vs. Ole Miss (12 points/14 rebounds).

Her 14 rebounds vs. Ole Miss were the most since 6-3 forward DeNesha Stallworth had 20 vs. Mississippi State on Feb. 27, 2014 and the most by a player under six feet since Amani Franklin vs. Butler on Nov. 15, 2009.

Harper currently ranks 14th in the SEC in rebounding (all games) and is the shortest player to average at least 6.8 boards or better, including one of only three players under six feet in the top 15. LSU's Raigyne Moncrief at 5-10 and Georgia's Krista Donald at 5-11 are the others.

JENNINGS MAKING A MARK

Freshman forward Alexis Jennings came off the bench for back-to-back 20-point games last week, becoming the first freshman to accomplish that feat since A'dia Mathies had two straight in SEC play in 2010.

She was named the SEC Freshman of the Week for the second time this season after posting a career-high 27 points vs. Tennessee State and a team-high 21 points in the SEC opener at Alabama, including 14 in the first half.

Overall, the Madison, Ala., native is averaging 8.3 points per game and 3.1 rebounds per game but in the last six games, has upped her average to a team-high 15.3 points and 4.4 rebounds per game.

THOMPSON EARNS SEC POW, AGAIN

Junior point guard Janee Thompson was named the SEC Player of the Week for the second time this season after averaging 14.5 points and a team-high 6.5 assists in helping UK begin SEC play at 2-0 for the first time since 2012-13.

She was critical in UK's two come-from-behind victories as she combined for 27 of her 29 points all in the decisive second halves.

With UK trailing by 10 points in the second half against at Alabama, Thompson went on a personal 7-0 run to help pull the Cats within single digits. She went on to chart her first career double-double (points/assists) with 12 points and a career-high 10 assists. It marked UK's first points/assists double-double since Carly Ormerod vs. Ball State on March 19, 2007 and most assists in a single game since Omerod's 11 in 2007.

Against Ole Miss, she posted 15 of her teamhigh 17 points in the second half including the go-ahead layup with 2:22 to go in the game. She

DOUBLE-DOUBLES

AZIA BISHOP: 5 CAREER

2014-15 (2)

11 pts - 11 rbs vs. Morehead State, 11-19-14 15 pts - 12 rbs vs. Belmont, 12-14-14

<u> 2013-14 (2)</u>

10 pts - 12 rbs vs. Georgia Southern, 11-13-13 12 pts - 11 rbs vs. South Carolina, 1-9-14

2011-12 (1)

12 pts - 11 rbs vs. Duke, 12-8-11

LINNAE HARPER: 3 CAREER 2014-15 (3)

13 pts - 10 rbs vs. Morehead State, 11-19-14 22 pts - 12 rbs vs. Oklahoma, 11-28-14 12 pts - 14 rbs vs. Ole Miss, 1-4-15

MAKAYLA EPPS: 1 CAREER

2014-15 (1)

29 pts - 10 rbs vs. Oklahoma, 11-19-14

JANEE THOMPSON: 1 CAREER 2014-15 (1)

12 pts - 10 assists vs. Alabama, 1-2-15

CAREER 20-POINT GAMES

	INLER 20-FOINT	CAMILO
Jennifer O	'Neill	10
21	vs. Marist	12/30/12
43	vs. Baylor	12/6/13
21	vs. Arkansas	1/26/14
20	at Florida	2/9/14
27	vs. Ole Miss	2/13/14
24	at Tennessee	2/16/14
21	vs. Wright State	3/22/14
20	vs. Appalachian State	11/14/14
22	vs. Baylor	11/17/14
22	vs. Middle Tennessee	12/12/14
	vo. madio i omioooo	12/12/11
Bria Goss		4
22	at Georgia	1/19/12
23	vs. Grambling State	12/29/13
20	vs. Missouri	1/12/14
20	at Mississippi State	2/27/14
Makayla E	pps	2
20	vs. Illinois	11/27/14
29	vs. Oklahoma	11/28/14
Linnae Ha	rper	1
22	vs. Oklahoma	11/28/14
Alexis Jen	nings	2
27	vs. Tennessee State	12/28/14
21	at Alabama	1/2/15
Janee Tho	mpson	1
20	vs. Baylor	12/6/13

MILESTONES TO WATCH FOR

- Senior Jennifer O'Neill ranks 17th on the all-time scoring list with 1,199 points. She needs 16 more to move up to No. 16 with Stacy McIntyre (1988-92, 1215).
- O'Neill ranks fifth on the career 3-point field goals made list with 169 and needs six more to tie Stacey Reed (175, 1991-95) at No. 4.
- Senior Azia Bishop ranks fourth on the career blocks list with 129 and needs 27 more to tie Valerie Still (1979-83, 156) at No. 3.
- Senior Bria Goss has 1,140 career points for No. 23 on the all-time scoring list. She needs 17 more to move up to No. 22 with Jennifer O'Neill (2010-present, 1140).
- Goss has hit 338 career free throws for No. 6 on the all-time list and needs 30 more to tie Samantha Mahoney (2005-08, 368) at No. 5.

#SOCIALMEDIA



FOLLOW UK HOOPS ON TWITTER

UK Hoops @UKHoopCats **UK Athletics** @UKAthleticsnews Matthew Mitchell @UKCoachMitchell Adeniyi Amadou @CoachAmadou Christian Stefanopoulos @CStef23 Tamika Williams @Twms34 2 - Ivana Jakubcova @IvanaJakubcova 3 - Janee Thompson @Houdini_tonem 5 - Kyvin Goodin-Rogers @_kyvinn 13 - Bria Goss @goss_theboss13 12 - Jelléah Sidney @Jaybeautie23 15 - Linnae Harper @Nae_2smoove @JCbball24 24 - Jaycee Coe 25 - Makayla Epps @ThatEppsKidd_ 35 - Alexis Jennings @lexissjanay3 45 - Alyssa Rice @lyss_45 50 - Azia Bishop @abishop50_



FOLLOW UK HOOPS ON INSTAGRAM

UK Hoops @UKHoopCats **UK Athletics** @UKAthletics Matthew Mitchell @UKCoachMitchell Adeniyi Amadou @CoachAmadou Christian Stefanopoulos @castef23 Tamika Williams @Twms34 0 - Jennifer O'Neill @concretejungle_0 2 - Ivana Jakubcova @IvanaJakubcova 3 - Janee Thompson @Houdini_3 5 - Kyvin Goodin-Rogers @_kyvinn @french_jamaican_beaute 12 - Jelléah Sidney 13 - Bria Goss @goss_theboss13 15 - Linnae Harper @that_harperkid 24 - Jaycee Coe @_jace24 25 - Makayla Epps @eppsanity 35 - Alexis Jennings @lexxxxx3 45 - Alyssa Rice @lyss_45 50 - Azia Bishop @_capriab

#OURSEASON

Kentucky women's basketball is one of the most popular programs on Twitter. UK's account ranks second nationally, while head coach Matthew Mitchell has the third-most followers among Division I women's basketball coaches.

@ukhoopcats - 2nd Nationally with 21,796 followers @UKCoachMitchell - 3rd Nationally with 25,727 followers

also added three assists and two steals in the game.

Overall, Thompson is UK's fourth-leading scorer this season with 10.1 points per game. She also dishes out a team-high 3.1 assists per game. This was her second SEC Player of the Week honor of the season.

THOMPSON CHARTS FIRST CAREER DOUBLE-DOUBLE

Junior point guard Janee Thompson charted her first career double-double with 12 points and a career-high 10 assists at Alabama in the SEC opener.

It marked UK's first points/assists double-double since Carly Ormerod (13 pts/11 assists) vs. Ball State on March 19, 2007 and the most assists in a single game since Omerod's 11 vs. Ball State.

Thompson was critical in the second half against the Tide, scoring all 12 of her points in the final stanza, including seven straight points in the opening minutes to help the Cats claw out of a 10-point deficit.

WATCH OUT FOR THOMPSON

Junior point guard Janee Thompson swiped a career-high seven of Kentucky's season-high 17 steals vs. Tennessee State, marking the most steals in a game since Kastine Evans had seven vs. Ole Miss on Feb. 2, 2012.

Thompson currently ranks second on the team in steals with 28, just four behind the leader, Linnae Harper.

UK has charted double-digits steals in five straight games and is 10-1 on the season when it charts double-digit steals. The only loss came at Duke.

TWO CATS IN 1,000-POINT CLUB

Seniors Bria Goss and Jennifer O'Neill are both members of UK's elite 1,000-point club. In 41 years of varsity basketball, only 30 players have accomplished the feat.

Goss scored her 1,000th point last season vs. Florida in the SEC Tournament and currently ranks 23rd on the all-time scoring list with 1,140 points. O'Neill reached the mark on Nov. 17 vs. Baylor and has 1,199 career points for No. 17 on the list.

DOUBLE-DOUBLE TROUBLE

Four different Wildcats have posted double-doubles this season: Azia Bishop (11 pts, 11 reb vs. Morehead), Linnae Harper (13 pts, 10 reb vs. Morehead, 22 pts, 12 reb vs. Oklahoma and 12 pts, 14 reb vs. Ole Miss), Makayla Epps (29 pts, 10 reb vs. Oklahoma) and Janee Thompson (12 pts, 11 assists vs. Alabama).

LIKE FATHER, LIKE DAUGHTER

Sophomore guard Makayla Epps, daughter of former UK and All-SEC point guard Anthony Epps (1993-97), has come off the bench in 12 of 16 games and provided a huge spark for the Cats this season. She has scored in double figures in 13 games, including four in a row.

• In the Paradise Jam, Epps has averaged a team-high 20.3 points to go along with 5.7

DID YOU KNOW?

SENIOR JENNIFER O'NEILL

- UK's first McDonald's All-American.
- First UK player to wear No. 0.
- Played for the Puerto Rican National Team in May of 2012. O'Neill's mother, Maritza Robles, is full Puerto Rican and her maternal grandmother is a former native of Rio Piedras, Puerto Rico which qualified O'Neill to be eligible for its National Team.

SENIOR BRIA GOSS

- Named Indiana Miss Basketball as a senior in high school.
- Won two state high school championships and led Ben Davis to an impressive 105-3 record in her four seasons.
- 2012 SEC Freshman of the Year.

SENIOR JELLEAH SIDNEY

- High school and AAU teammates with Jennifer O'Neill at now defunct Saint Michael Academy.
- Did not get her driver's license until the summer of her sophomore year in college.

JUNIOR JANEE THOMPSON

 High school teammates with Linnae Harper at Whitney Young HS in Chicago.

JUNIOR IVANA JAKUBCOVA

- Speaks four languages (Slovakian, English, Czech and German).
- · Will have two years of eligibility remaining.

SOPHOMORE LINNAE HARPER

- High school teammates with Janee Thompson at Whitney Young HS in Chicago.
- Gold medalist with the 2013 FIBA U19 Women's Championship team.
- · Team's only left hander.
- · Highest ranked recruit in UK Hoops history (No. 5).

SOPHOMORE MAKAYLA EPPS

- · 2013 Kentucky Miss Basketball.
- Daughter of former Wildcat Anthony Epps who was the starting point guard on the 1996 National Championship team.
- Wearing No. 25, the same jersey number as her father at UK.

FRESHMAN JAYCEE COE

- Mom, Kelly, played basketball at Eastern Kentucky and father, Joey, played at Samford and Tennessee Tech.
- Two-time Class A Tennessee Miss Basketball.

FRESHMAN ALEXIS JENNINGS

 Mother, Tracy McCall, was a four-year starter at the University of North Alabama and was inducted into the UNA Hall of Fame in 2003. Her father, Bennie Jennings, played football at UNA from 1985-90 and was inducted into the Hall of Fame in 2009.

rebounds, 2.7 assists and 1.7 steals per game. She also shot a team-high 57.6 percent from the floor for the week and was key cog in UK winning the Reef Division.

- After a career-high 20 points in the opening-game loss to Illinois, Epps came off the bench the following day to record her first career double-double with a new career-high 29 points and 10 rebounds in the overtime win over Oklahoma.
- Epps made a critical free throw on a technical foul to tie the game with 0.4 seconds remaining and send the game into overtime.
- Scored nine of her 29 points in the overtime

MEDIA INFORMATION

CREDENTIAL REQUESTS

Requests for media credentials and parking passes for the 2014-15 UK Hoops home games should be made to Susan Lax at slax0@uky.edu. Requests for UK away games should go to the media relations office of the home team.

UK WEBSITE -- UKATHLETICS.COM

Visit the official University of Kentucky Athletics web site at ukathletics.com. The official Southeastern Conference web site is secsports.com.

GET THE GAME'S LIVE STATS ON YOUR LAPTOP!

Kentucky has partnered with StatBroadcast Systems to provide stats technologies, namely its StatMonitr wireless stat monitors and online media stats, at Kentucky home women's basketball games this season.

To access live game stats on your personal laptop, go to: http://kentucky.statbroadcast.com.

UK MEDIA CONFERENCE

Each game week in the UK Media Room Coach Matthew Mitchell will hold a press conference to discuss the upcoming game. Selected players are available following the press conference. Check with UK media relations for exact times and dates. Selected guotes from the media conference are available via ukathletics.com.

WEEKDAY INTERVIEWS

Media wanting to interview players or coaches during the week must make arrangements through the UK Media Relations Office. Please contact SID Susan Lax or Chris Shoals at (859) 257-8420 or email at slax0@uky.edu.

The visiting team coach and select players will be available in the Memorial Coliseum media room following a 10-minute cooling off period. UK's Matthew Mitchell will follow the visiting coach and UK players will be last. A member of the UK Media Relations staff will solicit media requests for players at the under 4:00 media timeout. After the game, those players will be escorted to the interview area along with their coaches by a member of that school's media relations office as well as a representative of UK Media Relations. Quotes will be available for all working media in the UK Media Relations Office and on the official UK web site, ukathletics.com.

PRACTICE SCHEDULE

Practice usually runs from 8:30-10:30 a.m. ET in the Joe Craft Center. Practices are open to the public. However, we ask you to please call in advance due to changing practice schedules during the season. Player and coaches interviews can be conducted prior to or following each practice. Contact Susan Lax for further information.

period to lead UK to the win.

- Hit a career-high 11-of-15 free throws vs. the Sooners and dished out a season-high four assists in a career-best 41 minutes of action.
- Came off the bench to score 12 points in the comeback win over a tough South Florida team in the third game in three days, including 11 points in the decisive second half.
- Named the MVP of the 2014 Paradise Jam Tournament.

CATS SCORING BIG

The Cats currently rank third in the SEC and 20th nationally in scoring offense, averaging 78.4 points per game.

The Wildcats opened the season with a commanding 111-74 win over Appalachian State. The 111 points tied for the seventh-most points in a single game. UK is now 46-0 when scoring 100 or more points, including 31-0 in the Matthew Mitchell era.

Points in a Single Game

- 133 vs. Baylor (12/6/13)
- 121 vs. Kentucky State (11/24/89) 117 vs. Bradley (11/27/13)
- 116 vs. Lipscomb (11/21/13) 114 vs. Kent State (11/23/90)
- 112 vs. Florida Atlantic (12/30/2000)
- 111 vs. Charleston (1/31/86)
- 111 vs. Appalachian State (11/14/2014)
- 109 vs. Grambling (12/29/13)
 - 109 vs. National College (2/22/84)
- 108 vs. Ole Miss (2/13/14) 108 vs. Miami (Fla.) (2/8/86)

UK IN OVERTIME

UK is 26-24 all-time in overtime games,

including a 7-2 mark under Matthew Mitchell.

Mitchell is 9-3 in his 10-year career as a head coach in extra minutes.

UK is 1-0 this season with a 92-88 win over Oklahoma in OT.

(see page 126 of the UK Hoops facts book for more info).

KENTUCKY ALL-TIME

Kentucky is 726-488 (.598) in 41 years of varsity women's basketball, including 184-73 (.715) in eight seasons under Matthew Mitchell.

Since 2009-10, the Wildcats have compiled an impressive 151-41 (.786) record and advanced to a school-record five straight NCAA Tournaments.

CATS IN THE NATIONAL POLLS

UK is No. 10 in this week's The Associated Press poll and No. 11 in the 31-member Board of Coaches' poll this week.

The Wildcats have appeared in the AP poll 187 times in the poll's 39-year history. Since the middle of 2009-10, Kentucky has been ranked in both polls a school-record 93 consecutive weeks.

The highest ranking was No. 4 set in the 1982-83 season.

CATS EARN HIGHEST GRADE-POINT AVERAGE IN MITCHELL ERA

Kentucky has not only been excelling on the court this season but in the classroom as well. The Wildcats earned a 3.335 grade-point average in the 2014 fall semester, the highest mark in the Matthew Mitchell era and the third straight semester with a 3.0 GPA or better.

2014-15 HONORS

Jennifer O'Neill

- Preseason All-SEC First Team (Coaches)
- Paradise Jam Reef Division All-Tournament Team
- Naismith Trophy Watch List

Makavla Epps

Paradise Jam Reef Division MVP

- Preseason All-SEC Second Team (Coaches)
- Allstate WBCA Good Works Team nominee

Alexis Jennings

- SEC Freshman of the Week (Dec. 15)
- SEC Freshman of the Week (Dec. 29)

Janee Thompson

- SEC Player of the Week (Dec. 8)
- SEC Player of the Week (Jan. 5)

Overall, 10 of UK's 12 players had a 3.0 GPA or better, including two Wildcats, freshman Alyssa Rice and senior Jelléah Sidney, with a perfect 4.0.

In eight seasons under Mitchell, 16 Wildcats have been named to the SEC Academic Honor Roll and 100 percent of his players in their final season of eligibility have received their degree. Four more players, Azia Bishop, Bria Goss, Jennifer O'Neill and Sidney, are set to graduate in May.

UK's scholarship student-athletes across all 22 varsity sports had a cumulative GPA of 3.112 for the fall semester of 2014.

O'NEILL ON NAISMITH TROPHY WATCH LIST

Senior guard Jennifer O'Neill was selected to the prestigious 2014-15 Naismith Trophy preseason watch list.

The 50-player watch list was compiled by the Atlanta Tipoff Club's Board of Selectors, which based its criteria on player performances from the previous year and expectations for the 2014-2015 college basketball season. The Naismith Women's College Player of the Year presented by AT&T will be awarded on April 6, 2015, in Tampa, Fla.

O'Neill currently leads the Wildcats in scoring at 14.8 points per game, which ranks fifth in the SEC. She has 13 games with double-figure scoring this season, including three with 20 or more.

GOSS NOMINATED FOR ALLSTATE WBCA GOOD **WORKS TEAM**

Senior guard Bria Goss was named one of the 93 candidates in the Women's Basketball Coaches Association nominated for the prestigious Allstate WBCA Good Works Team.

Throughout her UK career, Goss has been active in the Lexington community, but in the summer of 2014, she took it to a different level, traveling to Ethiopia for a week-long service trip. Goss distributed necessities to victims of leprosy, accomplished minor home repairs to impoverished families, served food to prisoners, played games with orphans and spent a day building relationships with street boys. Additionally, Goss delivered beds and mattresses and bedding to several widows, most of whom had been sleeping

COMEBACK CATS

Kentucky's mantra this season could be the "Comeback Cats" as UK has had to battle back from at least nine-point deficits five times and double-digit second half deficits in three games.

- UK trailed Oklahoma by nine in the first half (11-2) and dug itself into an eight-point deficit (78-70) with just 1:20 to go in regulation before mounting what would be one of the most remarkable turnarounds in school history. UK outscored the Sooners 9-1 in the final 1:20 of regulation to tie the game at 79. The Cats went on to score eight of the first 10 points in extra minutes, outscoring OU 13-9 in the overtime period to hang on for the 92-88 win.
- UK trailed South Florida for the first 32:45 of the game before taking its first lead with 6:25 to play. The Cats' largest deficit was nine points (21-12) with 10:13 left in the first half.
- UK clawed back from a 14-point second-half deficit (40-26) vs. No. 8/9 Baylor, tying the 10th largest comeback in school history and the second-largest in the Matthew Mitchell Era.
- UK fell behind by as many as 16 points in the first half and was down 15 with 18:01 to play in the second half before mounting what would tie the largest comeback in the Matthew Mitchell era. UK outscored the Cards 48-26 in the second half by shooting 55.6 percent from the field. With the game tied at 66 with 3:30 to go, junior Janee Thompson hit a crucial 3-pointer to give UK a lead it would not relinquish.
- UK trailed Alabama by 10 points in the second half before using an 18-0 run to take a 56-54 lead with 9:00 minutes to go.

The Cats are 74-42 (.633) in "close games" (games decided by 10 points or less) under Matthew Mitchell, including 6-1 this season. UK is outscoring its opponent 674-554 in the second half and OT periods.

```
Biggest Comebacks
```

- Miami (Ohio), 53-34, 16:27 in second half, (won, 77-71) 11/21/00 2.
 - Miami (Ohio), 14:35 in second half, (won, 108-102, OT) 12/21/02
- Middle Tenn., 31-13, 3:54 in first half (also down 46-29, 14:29 in second half) (won, 68-66) 1/8/89 -18
- Oregon State, 38-21, 2:29 in first half (won 73-70) 11/25/04 4. -17
- WKU, 30-47, 17:09 in second half, (won 76-63) 12/22/03 -17
 - Villanova, 19-2, 11:52 in first half (won 63-54) 12/29/96 -17
- Louisville, 32-16, 6:44 in first half (won 77-68) 12/7/14 7. -16
- South Carolina, 30-46 in second half, (won, 78-74) 2/14/13 -16
 - Vanderbilt, 53-37, 11:19 in second half (won, 74-68) 1/6/89 -16
 - Ole Miss, 24-8, 6:51 in first half (won, 69-61) 2/8/07 -16
- Baylor, 40-26, 18:31 in the second half (won, 74-64) 11/17/14 Louisville, 21-7, 11:16 in first half (won 69-64) 12/1/13 Louisville, 35-21, 15:08 in second half (won, 48-47) 2/2/12 10. -14
 - -14
 - -14
 - Florida, 20-6, 12:46 in first half (won, 71-67) 3/2/12 Mississippi St., 40-26, 18:52 in second half, (won, 76-65) 3/6/10 -14
 - -14
 - Toledo, 32-18, 5:43 in second half (won, 67-62) 3/24/05 -14
 - -14

 - Auburn, 22-8, 8:36 in first half (won 91-90 2OT) 2/2/86 -14

Biggest Comebacks in the Mitchell Era

- Louisville, 32-16, 6:44 in first half (won 77-68) 12/7/14
 - -16
- South Carolina, 30-46 in second half, (won, 78-74) 2/14/13 Baylor, 40-26, 18:31 in the second half (won, 74-64) 11/17/14 2. -14
 - -14 Louisville, 21-7, 11:16 in first half (won 69-64) 12/1/13 -14
 - Louisville, 35-21, 15:08 in second half, (won, 48-47) 12/2/12 -14
 - Florida, 20-6, 12:46 in first half, (won, 71-67) 3/2/12 -14 Mississippi St., 40-26, 18:52 in second half, (won, 76-65) 3/6/10
- Auburn, 25-12, 9:52 in first half, (won, 73-71) 1/19/14
- -12 Cincinnati, 18-6, 13:18 in first half, (won, 58-55) 11/17/08
- -11 Middle Tenn., 52-41, 15:41 in second half, (won 81-72) 12/29/10
 - -11
 - Ole Miss, 36-25, 00:27 in first half, (won 74-68) 1/27/11 Middle Tenn., 23-12, 9:54 in first half (won, 68-66 OT) 3/21/08 Arkansas, 30-19 in first half (won, 80-74 OT) 2/7/13 -11
 - -11
 - DePaul, 21-10 in first half (won, 96-85) 12/12/13

on dirt floors on piles of straw. She has also volunteered locally by packing lunches for underprivileged students in the Lexington school systems for God' Pantry and hand-delivering them to the schools. She has volunteered to stock clothes at Goodwill for countries with limited clothing and she helped make blankets for sick children at Kentucky Children's Hospital.

#OURSEASON

With no one definite "superstar" on the squad this season, UK Hoops' mantra #OURSEASON is fitting for the 2014-15 campaign. Head coach Matthew Mitchell, in his eighth season at the helm, is looking for a collection of talent, which includes seven returning letterwinners and five newcomers, to fill the shoes of departed seniors DeNesha Stallworth, Samarie Walker, Kastine Evans and Bernisha Pinkett. The Wildcats, who are returning to their "40 Minutes of Dread" style of defense, are also looking to be the fastest team in America.

"I'm real excited about this team," Mitchell said. "I think that we don't have a real definite superstar that's going to carry us. We're really going to have to do it together. The players are going to have to take great ownership in their team and really become a group. I just think that they have great, great promise and ability to be a great team but they're going to have to do it together."

POINT GUARD HEAVEN

While the Wildcats may be young in the frontcourt this season, the backcourt is loaded with talent, especially at the point guard position. Junior Janee Thompson started as the floor general most of last season (33-of-35 games) but senior Jennifer O'Neill and sophomore Makayla Epps can also play that role when needed. All three players are former McDonald's All-Americans:

"As far as being able to play multiple people there, it's really, really exciting. You could get three point guards. Your backcourt could be Makayla, Janee, and Jennifer, and that's three point guards on the court at one time. I think you'll see that this year. It's really a tough, tough matchup for another team because anybody can bring the ball down, anybody can make a play, anybody can make the three, or whatever it may be. It's very exciting for me. I think right now, going into it, I'd like for Jennifer to play off the ball as much as possible. Makayla's really an unbelievable player, where she can literally play 1 through 4. Offensively and defensively, it's really amazing what she can do. On the ball, off the ball, she's a handful. Janee, I'm just proud of her progress. I think she's a really pure point guard, but has the skill set and the smarts to play the shooting guard. There is a lot of versatility there, a lot of talent there."

CATS LOOK TO BE 'FASTEST AND MOST **DISRUPTIVE TEAM IN AMERICA'**

For the past five seasons, Kentucky has been known for its up-tempo, trapping and pressing

STARTING LINEUP RECORDS								
Team	F	F	PG	G	G	Result		
Appalachian St.	Goodin-Rogers	Bishop	Thompson	O'Neill	Goss	W, 111-74	H)	
Baylor	Goodin-Rogers	Bishop	Thompson	O'Neill	Goss	W, 74-64	(H)	
Morehead St.	Goodin-Rogers	Bishop	Thompson	O'Neill	Goss	W, 91-62	(H)	
Central Michigan	Goodin-Rogers	Bishop	Thompson	O'Neill	Goss	W, 71-68	(A)	
Illinois	Goodin-Rogers	Bishop	Thompson	O'Neill	Goss	L, 77-71	(N)	
Oklahoma	Goodin-Rogers	Bishop	Thompson	O'Neill	Goss	W, 92-88	(N)	
South Florida	Goodin-Rogers	Bishop	Thompson	O'Neill	Goss	W, 61-57	(N)	
Northern Kentucky	Goodin-Rogers	Bishop	Thompson	O'Neill	Goss	W, 82-64	(H)	
Louisville	Goodin-Rogers	Bishop	Thompson	O'Neill	Goss	W, 77-68	(A)	
Middle Tennessee	Goodin-Rogers	Rice	Thompson	O'Neill	Goss	W, 78-62	(H)	
Belmont	Goodin-Rogers	Rice	Thompson	O'Neill	Goss	W, 71-55	(H)	
Duke	Goodin-Rogers	Rice	Thompson	O'Neill	Harper	L, 89-68	(A)	
Tennessee State	Goodin-Rogers	Bishop	Thompson	Epps	Harper	W, 87-75	(H)	
Alabama	Goodin-Rogers	Bishop	Thompson	Epps	Harper	W, 78-66	(A)	
Auburn	Jennings	Bishop	Thompson	Epps	Harper	W, 78-57	(H)	
Record by Lineup	s:							
1.	Goodin-Rogers	Bishop	Thompson	O'Neill	Goss		8-1	
2.	Goodin-Rogers	Rice	Thompson	O'Neill	Goss		2-0	
3.	Goodin-Rogers	Rice	Thompson	O'Neill	Harper		0-1	
4.	Goodin-Rogers	Bishop	Thompson	Epps	Harper		2-0	
5.	Jennings	Bishop	Thompson	Epps	Harper		1-0	
Bold - Lineup in U	K's last game							

style of play, often dubbed "40 Minutes of Dread." With 11 available players on this year's roster, including seven former high school All-Americans, the Wildcats will vie to be the 'fastest and most disruptive team in America' by pushing the ball on every UK defensive rebound and applying pressure defense on every made UK basket.

"We're working on it really hard right now," Coach Mitchell said. "We're trying to be an up tempo and pressure defense, and it just takes a lot of work. It takes a lot of work, takes a lot of reps, but I think that one thing that we have going for us is we have some mobility in the frontcourt, which is very important. You need to have bigs that will hustle and will work and can actually move, and we have that. We don't know exactly where to go right now, but we'll get there."

The Wildcats have forced at least 21 turnovers in 13 of 14 games this season and currently rank fourth in turnover margin in the SEC at +6.8

"40 MINUTES OF DREAD"

Since Coach Mitchell implemented the "40 minutes of dread" style of play before the 2009-10 season, UK has had quite a remarkable run:

- Recorded an impressive 151-41 overall record, including an 87-7 mark at home.
- Won 25-plus games, averaging 27.4 wins per season over the last five years.
- Advanced to a school-record five straight NCAA Tournaments, including Elite Eight appearances in three of the last four.
- Finished in the top four of the SEC standings five straight seasons, including winning the SEC regular season title in 2012, its first in 30 years.
- Advanced to the SEC Tournament championship game four of the last five years.
- Ranked in the top five nationally four of the last five seasons in turnover margin.
- Forced 800 or more turnovers four of the last five seasons.

• Been ranked in the AP top 25 poll 93 straight weeks, including a stretch of 34 straight weeks in the top 10.

O'NEILL ON UK'S 3-POINT CAREER LISTS

In 115 career games, O'Neill ranks fifth on the career 3-point field goals made list with 169 and ninth on the 3-point field goal percentage list, hitting .348 percent (169-of-485).

3-point Field Goals Made

	Player	Seasons	Pct	3FGA	3FG
1.	Sara Potts	2001-05	.377	719	271
2.	A'dia Mathies	2010-13	.368	481	177
3.		2010-2012	.369	477	176
4.	Stacey Reed	1991-95	.320	548	175
5.	Jennifer O'Neill	2011-present	.348	485	169
	Jenny Pfeiffer	2003-07	.347	467	162
7.	Tiffany Wait	1995-2000	.361	319	115
8.	Sam Mahoney	2005-08	.318	355	113
9.	Kristi Cushenberry	1988-92	.397	277	110
10.	Carly Morrow	2008-11	.273	395	108

3-pt Field Goal Percentage (min. 200 att.)

	Player	Seasons	3FG	3FGA	Pct
1.	Kristi Cushenberry	1988-92	110	277	39.7
2.	Sara Potts	2001-05	271	719	37.7
3.	Keyla Snowden	2010-2012	176	477	36.9
4.	Jodie Whitaker	1985-89	80	217	36.8
	A'dia Mathies	2010-13	177	481	36.8
6.	Shaunda Roberts	1994-96	103	284	36.2
7.	Tiffany Wait	1995-2000	115	319	36.1
8.	Mia Daniel	1989-93	90	253	35.5
9.	Jenny Pfeiffer	2003-07	162	467	34.7
10.	Jennifer O'Neill	2011-present	169	485	34.8

O'NEILL KEY TO CATS' SUCCESS

How important is Jennifer O'Neill's play to the Wildcats' success? Last season, Kentucky went 19-4 when the 5-foot-6 point guard scored in double figures but was 7-5 when she was held to single digits. This season, UK is 11-2 when she has double-figure scoring, 2-0 when she doesn't.

GOSS MOVES UP CAREER LISTS

Senior guard Bria Goss become the 29th member of UK's 1,000-point club last season and now

has 1,140 career points with ranks 22nd on the all-time scoring list. She needs 17 more to move up to No. 21 with Jennifer O'Neill (1,157).

She also ranks sixth on UK's career free-throws made list with 338 and needs 30 more to move up to No. 5 with Samantha Mahoney (368 from 2005-08).

Free Throws Made

	Player	Seasons	G	PCT.	FTA	FTM	
1.	Valerie Still	1979-83	119	.704	748	527	
2.	Victoria Dunlap	2008-11	133	.623	714	445	_
3.	A'dia Mathies	2010-13	140	.700	590	413	
4.	Tiffany Wait	1996-2000	122	.792	500	396	
5.	Sam Mahoney	2005-08	132	.675	545	368	
6.	Bria Goss	2012-present	117	.814	415	338	
7.	Kristi Cushenberry	1989-92	118	.780	407	318	_
8.	Elisabeth Lukschu	1978-81	119	.687	460	316	
9.	Stacy McIntyre	1989-92	116	.710	416	296	
10.	Selia Helm	2001-04	108	.789	369	291	

Free Throw Percentage (min. 200 att.)

	Player	Seasons	FTM	FTA	PCT.
1.	Jenny Pfeiffer	2003-07	247	287	.861
2.	Amani Franklin	2007-10	192	233	.824
3.	Bria Goss	2012-present	338	415	.814
4.	Jodie Whitaker	1986-89	211	259	.810
5.	Tiffany Wait	1996-2000	396	500	.792
	Debbie Miller	1984-87	300	239	.790
7.	Selia Helm	2001-04	291	369	.789
	Sara Potts	2002-05	117	240	.783
9.	Kristi Cushenberry	1989-92	318	407	.780
10.	Sandy Harding	1984-87	173	224	.770

BISHOP BRINGS THE BLOCKS

Senior center Azia Bishop ranks second in the SEC with 1.9 blocks per game this season. She has 129 in her Wildcat career which ranks fourth on UK's all-time list. She would need 27 more to tie Valerie Still at No. 3 (156 from 1979-83).

Against Tennessee State, Bishop blocked a career-high six blocks, including five in the first half. It marked the most blocks since De'Nesha Stallworth had seven last season vs. Texas A&M.

Blocks

	Player	Seasons	G	Avg	Biks	
1.	Sarah Elliott	2005-08	132	1.47	195	
2.	Victoria Dunlap	2008-11	133	1.34	178	
3.	Valerie Still	1979-83	119	1.31	156	
4.	Azia Bishop	2012-present	116	1.11	129	
5.	Jennifer Humphrey	2003-07	129	0.83	107	
6.	Leslie Nichols	1982-86	111	0.92	102	
7.	Samarie Walker	2012-14	96	1.00	96	
8.	Laura Meadows	1997-2000	89	1.17	95	
9.	Rita Adams	1999-2003	110	0.74	81	
	Shantia Owens	1998-2000	61	1.33	81	

A WINNING INSTITUTION

The University of Kentucky is one of just six institutions in the nation that has seen both its men's and women's basketball programs tally 20 or more wins in FIVE consecutive seasons. UK joins BYU, Duke, Gonzaga, Notre Dame and Syracuse in that elite category.

UK has tallied a 314-77 combined record between its two programs. That record includes a 177-11 mark in Lexington in Rupp Arena (men) and Memorial Coliseum (women).

25-WIN SEASONS

The Wildcats have charted a school-record five straight 25-win seasons. UK is one of just 10 women's basketball programs in the country to accomplish that feat. The others are Duke, Baylor,

MITCHELL VS. THE SEC

SEC Record Under Mitchell: 74-37 (66.7)

Home: 43-13 Away: 31-24

SEC Standings in the Mitchell Era:

2008: 4th (8-6) 4-3 (H) - 4-3 (A)

2009: 10th (5-9) 3-4 (H) - 2-5 (A)

2010: 2nd (11-5) 8-0 (H) - 3-5 (A)

2011: 2nd (11-5) 6-2 (H) - 5-3 (A)

2012: 1st (13-3) 8-0 (H) - 5-3 (A)

2013: 2nd (13-3) 7-1 (H) - 6-2 (A)

2014: 4th (10-6) 5-3 (H) - 5-3 (A)

SEC Championships: 2012

SEC Coach of the Year: 2010, 2012

SEC Player of the Year:

Victoria Dunlap: 2010, 2011 A'dia Mathies: 2012, 2013

SEC Freshman of the Year:

A'dia Mathies: 2010 Bria Goss: 2012

SEC Defensive Player of the Year:

Victoria Dunlap: 2011

SEC 6th Woman of the Year:

Keyla Snowden: 2012 (Co-player) Jennifer O'Neill: 2014 (Co-player)

All-SEC First Team Members:

Victoria Dunlap: 2010, 2011 Adia Mathies: 2012, 2013 DeNesha Stallworth: 2013

All-SEC Second Team Members:

Sarah Elliott: 2008

Samantha Mahoney: 2008

Victoria Dunlap: 2009

A'dia Mathies: 2010

Samarie Walker: 2013 Jennifer O'Neill: 2014

DeNesha Stallworth: 2014

All-SEC Freshman Team:

Victoria Dunlap: 2008

Amber Smith: 2008

A'dia Mathies: 2010

Bernisha Pinkett: 2011

Bria Goss: 2012

Linnae Harper: 2014

SEC All-Defensive Team:

Victoria Dunlap: 2010, 2011 A'dia Mathies: 2011, 2012

UConn, Gonzaga, James Madison, Marist, Notre Dame, Stanford and Tennessee.

Overall, UK has totaled 15 20-win seasons with seven of those coming in the last nine seasons.

TOUGH SCHEDULE

Kentucky's schedule is always tough as it plays in the nation's premier women's basketball league, the Southeastern Conference. The schedule is currently eighth nationally and the Wildcats will are set to face five more teams currently ranked in the Top 25 AP poll (South Carolina, Tennessee, Texas A&M, Georgia and Mississippi State), including SEC opponents South Carolina and Tennessee twice.

THE MAGIC "80"

• The Wildcats hold a remarkable 317-21 (.937) record since 1974 when scoring 80 points or more. The last loss came against at Florida on Feb. 9, 2014 when the Cats fell 86-80 in Gainesville, Fla.

- UK is 71-3 (.959) under Coach Mitchell when scoring 80 points or more.
- In the last three seasons, UK is 65-2 when it has exceeded the 80-point mark.

COMEBACK CATS WIN PARADISE JAM: EPPS NAMED MVP, O'NEILL ALL-TOURNEY

Kentucky won the 2014 Paradise Jam Reef Division with wins over Oklahoma and South Florida over the Thanksgiving Break.

- Against Oklahoma, UK rallied from a 78-70 deficit with 1:31 left in the game to pull within one, 79-78, on an Epps' layup with 23 seconds to play. Junior Janee Thompson's go-ahead layup with five seconds left rattled around the rim and fell out before OU's Nicole Kornet grabbed the rebound and was intentionally fouled by Harper. Here's where the drama ensued. Kornet was charged with a technical foul for slamming the ball in frustration, her fifth foul of the game. Epps, who hit 11-of-15 from the stripe for the game, went to the line for the technical foul free throws, missing the first, but tying the game with the second foul shot with just 1.1 seconds on the clock. Because Kornet had fouled out, Oklahoma chose Derica Wyatt to shoot the free throws for Harper's foul but she missed them both. OU had one last chance to win the game as they inbounded the ball, but Sharane Campbell's jumper hit the rim as time expired in regulation.
- In overtime, UK scored eight of the first 10 points to go up 87-81 on Azia Bishop's layup with 2:42 left. Epps had nine of her 29 points in the extra minutes as UK held on the for the 92-88
- Against USF, UK trailed for the first 32:45 of the game, and by as many as nine in the first half, before taking a 51-49 lead with 5:36 to play
- Kentucky went on a 17-7 run to take its first lead and did not relinquish the lead the final 5:29.
- Epps, named MVP of the Jam, came off the bench to score 12 points, including 11 in the decisive second half.
- · O'Neill, who was named to the All-Tournament team, posted a team-high 17 points, including 13 in the second half.
- · Junior Janee Thompson scored a season-high tying 15 points, including a team-high 10 in the first half.

WILDCATS UPSET NO. 7/7 LOUISVILLE ON THE ROAD

Despite trailing 16 points in the first half and by as many as 15 points in the second half, the Wildcats kept their composure and mounted what would tie the largest comeback in the Matthew Mitchell era and seventh-largest comeback in school history when UK upset instate rival and seventh-ranked Louisville in the KFC Yum! Center on Dec. 7.

UK outscored the Cards 48-26 in the second half by shooting 55.6 percent from the field and with the help of the UK guards. With the game tied at 66 with 3:30 to go, junior point guard Janee Thompson hit a crucial 3-pointer to give UK a lead it would not relinquish. Overall,

UK IN THE SEC/NCAA STATS

Team (as of Jan. 9) Category Scoring Offense Scoring Defense Scoring Margin Free Throw % Field Goal % Def. 3-Pt. FG Made 3-Pt. FG % Def. Rebounding Offense Rebounding Defense Rebounds Residue Rebounds Defensive Rebounds Defensive Rebound % Offensive Rebound %		3rd (78.4) 14th (68.7) 6th (+10.6) 11th (630) 8th (.405) 14th (.410) 8th (71) 12th (.281) 7th (.282) 8th (42.0) 14th (42.0) T-13th (+1.8 4th (4.3) 12th (12.3) 8th (10.6) 2nd (+7.1) 10th (0.7) 12th (24.1) 12th (24.1)	7th (3.3) T-3rd (14.3) 3rd (11.0) 1st (+10.7) 3rd (1.1)
Category	Individ	lual <u>Overall</u>	SEC Only
Janee Thompson Scoring Free Throw % Assist/Turnover Minutes Played	- - -	25th (10.1) 4th (.783) 15th (0.9) 7th (30.7)	T9th (14.5) 11th (.818) 4th (36.0)
Jennifer O'Neill Scoring 3-pt FG's made 3-pt GF % Free Throw % Minutes Played	92nd - - -	5th (14.9) 11th (1.5) - 11th (.667)	T16th (12.5) T7th (2.0) T7th (.400) - T5th (35.5)
Makayla Epps Scoring Rebounding Offensive Rebounds Minutes Played Free Throw %		12th (13.3) - - 7th (30.9) 11th (.667)	13th (13.0) T20th (6.5) T8th (3.5) - 15th (.769)
Azia Bishop Blocked Shots Rebounds Per Game Offensive Rebounds	44th 173rd	3rd (1.7) 18th (6.4) 14th (2.9)	:
Linnae Harper Scoring Rebounding Steals Offensive Rebounds Defensive Rebounds Assist/Turnover	-	23rd (10.5) 12th (6.9) T9th (2.1) 8th (3.4)	T30th (9.5) 4th (9.5) 1st (4.0) 2nd (4.5) T10th (5.0) 3rd (2.2)
Alexis Jennings Scoring Field Goal %	-	-	8th (15.0) 1st (.650)

Thompson netted 16 of her season- and gamehigh 19 points in the second half, while also grabbing a game-high four steals. Senior guard Jennifer O'Neill added 17 points, while sophomore guard Linnae Harper added 12 points, senior guard Bria Goss 11 and sophomore guard Makalya Epps 10. The UK guards accounted for 69 of 77 points in the game (89 percent), giving UK its fourth straight win over the Cardinals and second win over a top-10 opponent this season.

CATS UPSET NO. 8/9 BAYLOR IN RUPP ARENA

After being down by 14 points early in the second half, No. 13/10 Kentucky clawed back for one of the largest comebacks in school history by upsetting No. 8/9 Baylor on Monday, Nov. 17 in front of 22,075 fans in Rupp Arena.

The Wildcats trailed 40-26 early in the second half before using a 10-0 run to cut the lead to 40-36 with 16:49 to go in the game. Senior Bria Goss hit a 3-pointer with 7:29 to play, giving UK its first lead, 57-56, since early in the contest. Baylor would fight back to tie the game at 64 with 2:28 to go but senior Jennifer O'Neill, who had struggled from behind the arc all night at 0-of-10, hit a free throw and her lone 3-pointer of the night to give UK a four-point, 68-64, lead with 1:17 left. The Cats would hang on for the 10-point win in what would tie as the 10th largest comeback in school history and the second-largest in the Matthew Mitchell Era.

O'Neill finished with a team-high 22 points, including 18 in the second half, while sophomore guards Makayla Epps and Linnae Harper added 12 and 11 points, respectively.

The attendance was the second largest in school history behind last season's school record of 23,706 vs. No. 2 Duke in Rupp Arena.

FOUR FORMER WILDCATS PLAYING OVERSEAS

Recent UK Hoops graduates Kastine Evans, DeNesha Stallworth and Samarie Walker signed professional contracts to continue their playing careers overseas.

Evans is playing for the Leicester Riders in Leicester, England while also working on a master's degree in applied finance and banking at Loughborough University.

Stallworth signed to play with Universitario de Ferrol in Spain and Walker also is in Spain, playing for Stadium Casablanca.

Former Wildcat A'dia Mathies recently signed to play overseas as well, suiting up with Ramat Hasharon in Israel.

SEVEN HIGH SCHOOL ALL-AMERICANS DON THE BLUE AND WHITE

A school-record tying seven high school All-Americans are on this year's squad (Makayla Epps, Bria Goss, Linnae Harper, Jennifer O'Neill, Janee Thompson, Alexis Jennings and Alyssa Rice). Last year's squad also had seven prep All-Americans.

MATTHEW AND JENNA MITCHELL DONATE \$1 MILLION TO UK ATHLETICS

In June of 2014, Coach Matthew Mitchell and his wife, Jenna, pledged \$1 million over the next 10 years to the University of Kentucky Athletics Department. The donation will provide UK Athletics \$100,000 per year over the next 10 years to be used for a variety of capital projects, including updates and renovations for football. The donation is the largest ever given by a UK athletics employee to the athletics department.

KENTUCKY SIGNS SIXTH STRAIGHT TOP-20 RECRUITING CLASS

Four of the nation's top-rated recruits in Batouly Camara, No. 2 power forward, (Blair Academy in Blairstown, N.J./New York), Maci Morris, No. 10 shooting guard, (Bell County High School/Pineville, Ky.), Taylor Murray (Annapolis Area Christian/Odenton, Md.),

No. 15 overall player, and Morgan Rich (Allen County-Scottsville High School/Scottsville, Ky.) have inked National Letters of Intent to play for Kentucky, giving head coach Matthew Mitchell his sixth straight top-20 recruiting class. The class is ranked seventh nationally by Blue Star Basketball and 13th by Collegiate Girls Basketball Report and espnW hoopgurlz.

RUPP ARENA CHOSEN FOR THREE STRAIGHT NCAA REGIONAL TOURNAMENTS

For the first time since the women's basket-ball Final Four in 1986, Rupp Arena and the University of Kentucky have been selected to host the NCAA regional tournament in 2016, 2017 and 2018 for women's basketball, the NCAA Division I Women's Basketball Committee has announced.

In 2016, Bridgeport, Conn. (Webster Bank Arena), Dallas, Texas (American Airlines Center), Lexington (Rupp Arena) and Sioux Falls, S.D. (Denny Sanford Premier Center) will serve as the four regional sites March 25-28.

In 2017, Bridgeport (Webster Bank Arena) and Lexington (Rupp Arena) will again host, joined by Oklahoma City (Chesapeake Energy Arena) and Stockton (Stockton Arena) March 24-27.

In 2018, Lexington will again play host at Rupp Arena, joined by Albany, N.Y. (Times Union Center), Kansas City, Mo. (Sprint Center) and Spokane, Wash. (Spokane Veterans Memorial Arena), with regional play taking place March 23-26.

KENTUCKY ADDS OREGON TRANSFER CHRISHAE ROWE

Former Oregon women's basketball standout Chrishae Rowe has transferred to play at Kentucky. Per NCAA transfer rules, the 5-foot-10 Rowe will be permitted to practice but will not be able to participate in games or travel with the team. She will be eligible for games following the fall semester of the 2015-16 season.

The native of Corona, Calif., was named the Pac-12 Freshman of the Year and earned All-Pac 12 honors after leading the Ducks in scoring last season with 21.6 points in 32 games. Rowe's 690 total points were the most by a freshman in Oregon history and the 12th most in Pac-12 single-season history. She was just four points shy of breaking the Oregon single-season scoring record of 693, set by Alison Lang in 1982-83. She also set the Oregon record for most points in a single game when she poured in 41 vs. Seattle University on Dec. 4, 2013 with 41, totaling three 35+ point games. She also posted four double-doubles.

At Santiago High School, Rowe averaged a team-high 19.9 points per game to go along with 4.9 rebounds, 3.4 steals and 2.7 assists per game as a senior. She led Santiago to No. 7 national ranking and a 29-3 overall record, including a 10-0 mark in league play. Rowe was rated one of the top 10 players in California and one of the top-20 shooting guards coming out of high school.

She will have three years of eligibility remain-

ing, beginning at the conclusion of the fall semester in December 2015.

WHEN WAS THE LAST TIME ...

Individuals

SCORING

A player score 40+ points: *43, Jennifer O'Neill vs. Baylor, 12-6-13
A player score 30+ points: 43, Jennifer O'Neill vs. Baylor, 12-6-13
A player score 25+ points: 27, Alexis Jennings vs. Tennessee St., 12-28-14
A player score 20+ points: 21, Alexis Jennings vs. Alabama, 1-2-15
Player came off the bench and score 20 or more points:

riayer came on the bench and score 20 or more

21, Alexis Jennings vs. Alabama, 1-2-15

Two players score 20 or more points in a game: vs. Oklahoma, 11-28-14 (29, Makayla Epps and 22, Linnae Harper)

Three players had 20 or more points in a game: vs. Alabama-Birmingham, 2-5-88 (23, Pam Shrum; 20, Bebe Croley and 20, Jodie Whitaker)

Two players score 30 points or more in a game: n/a

A player record four or more consecutive 20-plus point games:

4 by Sara Potts (22 vs. Butler, 11/19/04, 21 vs. Florida A&M, 11/21/04; 27 vs. Oregon State, 11/25/04; 24 vs. South Dakota State, 11/26/04)

A player record three or more consecutive 20-plus point games:

3 by Jennifer O'Neill (20 at Florida, 2-9-14; 27 vs. Ole Miss, 2-13-14; 24 at Tennessee, 2-16-14)

A player record back-to-back 20-plus point games: 2 by Alexis Jennings (27 vs. Tennessee State, 12-28-14; 21 vs. Alabama, 1-2-15)

A player record back-to-back 30-plus point games: Sara Potts (32 vs. UTC, 3/20/05) and (31 vs. Xavier, 3/24/05)

A player score 15 or more points in the 1st half: 16, Kyvin Goodin-Rogers vs. Northern Kentucky, 12-3-14

A player score 15+ points in the 2nd half and OT: 15, Janee Thompson vs. Ole Miss. 1-4-15

A player score 20+ points in the 1st half: 20, Amani Franklin vs. UCSB, 12-21-08 A player score 20+ points in the 2nd half and OT: 33, Jennifer O'Neill vs. Baylor, 12-6-13

A player hit a last-second shot to win the game: Janee Thompson vs. Louisville, 12-2-12 (hit a 3-pointer with 8.7 seconds remaining in the game to give UK a one-point lead and the eventual win, 48-47)

A freshman score 25 points or more: 27, Alexis Jennings vs. Tennessee St., 12-28-14

All five starters in double figures: vs. Missouri, 1-12-14 No player scored in double figures: vs. LSU, 1-16-03

DOUBLE-DOUBLES

A player record a double-double:

Linnae Harper (12 pts/14 rbs) vs. Ole Miss, 1-4-15

10-20 Game: DeNesha Stallworth (16 pts/20 rbs) at Mississippi State, 2-27-14

20-20 Game: Valerie Still (42 pts/20 rbs) vs. Charleston, 12-19-82

20-10 Game: Makayla Epps (29 pts/10 rbs) and Linnae Harper (22 pts/12 rbs) vs. Oklahoma, 11-28-14

30-10 Game: Victoria Dunlap (33 pts/18 rbs) vs. Butler, 11-15-09 More than one player with a double-double in the same game:

Makayla Epps (29 pts/10 rbs) and Linnae Harper (22 pts/12 rbs) vs. Oklahoma, 11-28-14

Three players with a double-double in the same game: Jodie Whitaker (16/14 assists), Pam Shrum (20/11), Bebe Croley (25/15) vs. East Carolina, 11-28-89

A player record back-to-back double-doubles: DeNesha Stallworth (11 pts/12 rbs) at Texas A&M, 2-23-14 and (16 pts/21 rbs) at Mississippi State, 2-27-14

More than one player record back-to-back double-doubles:

Victoria Dunlap (11 pts/12 rbs) and Eleia Roddy (13 pts/10 rbs) vs. NCAT, 1-1-09; Victoria Dunlap (20 pts/15 rbs) and Eleia Roddy (11 pts/10 rbs) vs. Miami (Ohio), 1-3-09

Double-Double in Points and Rebs: Linnae Harper (12 pts/14 rbs) vs. Ole Miss, 1-4-15

Double-Double in Points and Assists: Janee Thompson (12 pts/10 assists) vs. Alabama 1-2-15

Double-Double in Points and Blocks: n/a

Double-Double in Points and Steals: Leslie Nichols (18 pts/11 steals)

vs. Louisville, 2-14-86

A player record four or more consecutive double-doubles: 4 straight Victoria Dunlap (16 pts/12 rbs) vs. Alabama, 1/15/09; (12 pts/13 rbs) vs. Miss. State, 1-18-09; vs. LSU (10 pts/11 rbs, 1/25/09; (16 pts/12 rbs) vs. Florida, 1-29-09; 7 straight - Eleia Roddy vs. ETSU (13 pts/11 rbs) 12/12/08; vs. Louisville (13 pts/15 rbs) 12-14-08; vs. Alabama A&M, 12-19-08 (17 pts/12 rbs); vs. UC Santa Barbara,12-21-08 (14 pts/10 rbs); vs. IUPUI (15 pts/10 rbs) 12-30-08; vs. NCAT (13 pts/10 rbs) 1-1-09; vs. Miami (Ohio) (11 pts/10 rbs), 1-3-09

A player record a triple-double in a game: (only one in school history) Leslie Nichols vs. Louisville, 2-14-86 (18 points, 13 rebounds, 11 steals)

A player record a perfect game (at least five FGs made): Makayla Epps vs. Middle Tennessee, 12-12-14 (6-of-6 FGs)

Five or more players score in double figures: 5 vs. Louisville (12-7-14) - Thompson (19), O'Neill (17), Harper (12), Goss (11) and Epps (10)

Six or more players score in double figures: 6 vs. Grambling (12-29-13) - Goss (23), Harper (15), Thompson (13), Evans (11), Walker (11), Epps (10)

Seven or more players score in double figures: 8 vs. Lipscomb (11-21-13) - Stallworth (14), Walker (10), Thompson (16), Goss (18), Evans (12), O'Neill (11), Pinkett (15), Harper (12)

FIELD GOALS

Made 12 FG in a game: 14, Jennifer O'Neill vs. Baylor, 12-6-13
Made 13 FG in a game: 14, Jennifer O'Neill vs. Baylor, 12-6-13
Made 14 FG in a game: 14, Jennifer O'Neill vs. Baylor, 12-6-13
Made 15 FG in a game: 17, Malinka Salhi vs. Ohio State, 11-28-90
Made 16 FG in a game: 17, Malinka Salhi vs. Ohio State, 11-28-90
Made 17 FG in a game: 17, Malinka Salhi vs. Ohio State, 11-28-90
Made 18 FG in a game: 18, Valerie Still vs. Florida, 2-20-82

FIELD GOALS ATTEMPTED

Attempted 29 FG in a game: *31, Jennifer O'Neill vs. Baylor, 12-6-13 Attempted 28 FG in a game: 31, Jennifer O'Neill vs. Baylor, 12-6-13 Attempted 25 FG in a game: 31, Jennifer O'Neill vs. Baylor, 12-6-13 Attempted 24 FG in a game: 31, Jennifer O'Neill vs. Baylor, 12-6-13 Attempted 23 FG in a game: 31, Jennifer O'Neill vs. Baylor, 12-6-13 Attempted 22 FG in a game: 31, Jennifer O'Neill vs. Baylor, 12-6-13 Attempted 21 FG in a game: 21, Jennifer O'Neill vs. Duke, 12-21-14 Attempted 20 FG in a game: 21, Jennifer O'Neill vs. Duke, 12-21-14 Attempted 19 FG in a game: 21, Jennifer O'Neill vs. Duke, 12-21-14 Attempted 18 FG in a game: 21, Jennifer O'Neill vs. Duke, 12-21-14 Attempted 17 FG in a game: 17, Makayla Epps vs. Ole Miss, 1-4-15

THREE-POINTERS

A player with five in a game: 5, Jennifer O'Neill vs. Auburn, 1-8-15

A player with six in a game: 6, A'dia Mathies vs. Dayton, 3-26-13 (6-of-7)

A player with seven in a game: *7, Sara Potts vs. Chattanooga, 3-20-05 (7-of-14)

Attempted 10 or more in a game: 11, Jennifer O'Neill vs. Auburn, 1-8-15

FREE THROWS

Made 10 FT in a game: 10, Bria Goss vs. Northern Kentucky, 12-3-14
Made 11 FT in a game: 11, Makayla Epps vs. Oklahoma, 11-28-14
Made 12 FT or more in a game: 12, Bria Goss vs. Grambling State, 12-29-13
Attempted 10 FT in a game: 11, Janee Thompson vs. Ole Miss, 1-4-15
Attempted 11 FT in a game: 11, Janee Thompson vs. Ole Miss, 1-4-15
Attempted 12 FT in a game: 12, Harper and Jennings vs. TSU, 12-28-14
Attempted 15 or more FTs in a game: 15, Makayla Epps vs. Oklahoma, 11-28-14
Hit 100% (10 or more attempts): Bria Goss vs. Missouri, 1-12-14 (10-10)

REBOUNDS

A player with 10+ rebounds: 10, Azia Bishop vs. Auburn, 1-8-15
A player with 11+ rebounds: 14, Linnae Harper vs. Ole Miss, 1-4-15
A player with 12+ rebounds: 14, Linnae Harper vs. Ole Miss, 1-4-15
A player with 13+ rebounds: 14, Linnae Harper vs. Ole Miss, 1-4-15

WHEN WAS THE LAST TIME ...

A player with 14+ rebounds: 14, Linnae Harper vs. Ole Miss, 1-4-15
A player with 15+ rebounds: 20, DeNesha Stallworth at Miss. State, 2-27-14
A player with 20+ rebounds: 20, DeNesha Stallworth at Miss. State, 2-27-14
A player with 21+ rebounds: 23, Victoria Dunlap vs. Louisville, 12-05-10
A player with 25+ rebounds: *27, Valerie Still vs. National College, 2-9-82
A player with back-to-back games with 15+ rebounds: Victoria Dunlap 18
vs. Butler (11-15-09) and 16 vs. Morehead State (11-17-09)

10+ Rebs in three consecutive games: 4, Victoria Dunlap (2009)

10+ Rebs in four consecutive games: 4, Victoria Dunlap (2009)

10+ Rebs in five consecutive games: 7, Eleia Roddy (2008)

10+ Rebs in six consecutive games: 7, Eleia Roddy (2008)

Two players grab 10+ rebounds in a game: Makayla Epps (10 rbs) and Linnae Harper (12 rbs) vs. Oklahoma, 11-28-14

Three players grab 10+ rebounds in a game: 13, Samarie Walker, 10, Azia Bishop and DeNesha Stallworth vs. Morehead State, 11-23-12

ASSISTS

A player with 8 or more assists in a game: 10, Janee Thompson vs. Alabama, 1-2-15

A player with 9 or more assists in a game: 10, Janee Thompson vs. Alabama, 1-2-15

A player with 10 or more assists in a game: 10, Janee Thompson vs. Alabama, 1-2-15

A player with 11 or more assists in a game: 11, Carly Ormerod vs. Ball St., 3-19-07 A player with 12 or more assists in a game: 12, Stacey Reed vs. Detroit, 12-1-93

BLOCKS

A player with 5 or more blocks in a game: 5, Azia Bishop vs. Auburn, 1-8-15

A player with 6 or more blocks in a game: 6, Azia Bishop vs. Tennessee State, 12-28-14

A player with 7 or more blocks in a game: *7, DeNesha Stallworth vs. Texas A&M, 2-18-13

STEALS

A player with 5 steals in a game: 7, Janee Thompson vs. TSU, 12-28-14
A player with 6 steals in a game: 7, Janee Thompson vs. TSU, 12-28-14
A player with 7 steals in a game: 7, Janee Thompson vs. TSU, 12-28-14
A player with 8 steals in a game: 9, A'dia Mathies vs. Nebraska-Omaha, 11-23-11
A player with 9 steals in a game: 9, A'dia Mathies vs. Nebraska-Omaha, 11-23-11
A player with 10 steals in a game: 10, Erica Jackson vs. Eastern Kentucky, 2-16-99
A player with 11 or more steals in a game: *11, Leslie Nichols vs. Louisville, 2-14-86

MINUTES

Played every minute of a game: 40, Victoria Dunlap vs. Chattanooga, 3-19-09 Played over 40 minutes: 41, Makayla Epps vs. Oklahoma, 11-28-14 Played over 45 minutes: vs. Baylor, 12-6-13 (Goss 49; Evans 51; O'Neill 46) Played over 50 minutes: 51, Kastine Evans vs. Baylor - 4OT, 12-6-13

FOULS

Four or more UK players foul out in a game: Jennifer Humphrey, Sarah Elliott, Chanté Bowman, Brittany Edelen vs. Louisville, 12-3-06

TEAM

THE LAST TIME KENTUCKY...

Won a game by 20 or more points: +21 (78-57) vs. Auburn, 1-8-15
Won an SEC game by 20 or more points: +30 (108-78) vs. Ole Miss, 2-13-14
Won a game by 30 or more points: +37 (111-74) vs. Appalachian St., 11-14-14
Won an SEC game by 30 or more points: +30 (108-78) vs. Ole Miss, 2-13-14
Won a game by 40 or more points: +46 (106-60) vs. Wright State, 3-22-14
Won an SEC game by 40 or more points: +44 (97-53) vs. Auburn, 1-20-13
Won a game by 50 or more points: +63 (109-49) vs. Grambling St., 12-29-13
Won an SEC game by 50 or more points: *+53 (100-47) vs. Mississippi State, 1-17-13

Won a game by 60 or more points: +63 (109-49) vs. Grambling St., 12-29-13 Won a game by 70 or more points: +75 (100-25) vs. Jacksonville State, 11-15-11 Scored 100 pts or more in a game: 111 vs. Appalachian St., 11-14-14 Scored 100 pts or more in a regular-season game: 111 vs. App. St., 11-14-14 Scored 100 pts or more in an SEC game: 108 vs. Ole Miss, 2-13-14 Scored 90 points or more in a game: 92 vs. Oklahoma, 11-28-14 Scored 90 points or more in three straight games: 96 vs. Wagner, 11-10-13; 103 vs. Georgia Southern, 11-13-13; 96 vs. Central Michigan, 11-17-13 Scored 90 points or more in four straight games: 4 - 96 vs. Wagner, 11-10-13; 103 vs. Georgia Southern, 11-13-13; 96 vs. Central Michigan, 11-17-13, 116 vs. Lipscomb 11-12-13

Scored 80 points or more in a game: 87 vs. TSU, 12-28-14
Scored 50 points or more in the first half: 58 vs. Appalachian St., 11-14-14
Scored 50 points or more in the second half: 50 vs. Alabama, 1-2-15
Scored 60 points or more in first half: 60 vs. Grambling, 12-29-13
Scored 60 points or more in second half: 60 vs. Ole Miss, 2-13-14
Lost a game by 20 or more points: -21 (89-68) vs. Duke, 12-21-2014
Lost a game by 30 or more points: -34 (51-85) vs. Baylor, 11-13-2012

Lost a game by 30 or more points: -34 (51-85) vs. Baylor, 11-13-2012
Lost a game by 40 or more points: -44 (39-83) vs. Tennessee, 1-27-2001
Lost an SEC game by 40 or more points: -44 (39-83) vs. Tennessee, 1-27-2001

Lost a game by 50 or more points: -72 (38-110) vs. Tennessee, 1-21-2001 Lost a game by 60 or more points: -72 (38-110) vs. Tennessee, 1-21-2001 Lost a game by 70 or more points: -72 (38-110) vs. Tennessee, 1-21-2001

Allowed 100 points: 130 by Baylor, 12-6-13 Allowed 90 or more points: 90 by Baylor, 3-29-14 Scored less than 50 points: 48 vs. Louisville, 12-2-12 Scored less than 40 points: 36 vs. LSU, 12-18-2005

Scored less than 25 points in a half: 24 (2nd half) vs. Central Michigan, 11-22-14 Scored less than 20 points in a half: 19 (1st half) vs. Georgia, 3-9-13

Held an opponent to **50** points or less: 46 by Grambling, 12-29-13 Held an opponent to **40** points or less: 38 by Georgia Southern, 11-13-13 Held an opponent to **30** points or less: 23 by Alcorn State, 12-28-12

Held an opponent to 20 points or less in the first half: 19 by Grambling, 12-29-13

Held an opponent to 20 points or less in the second half: 20 by Lipscomb, 11-21-13

Held an SEC opponent to 20 points or less in the first half: 13 by Ole Miss, 2-25-13

Held an opponent to 10 points or less in the first half: *9 by Charleston Southern, 12-10-04

Held an opponent to 10 points or less in the second half: 10 by Florida A&M, 12-13-09

Won a game after trailing at the half: vs. Ole Miss, 1-4-15 (27-25) Won an SEC game after trailing at the half: vs. Ole Miss, 1-4-15 (27-25) Won a game after trailing at the half at home: vs. Ole Miss, 1-4-15 (27-25) Won a game after trailing at the half on the road: vs. Alabama, 1-2-15 (36-28)

Scored 100 or more points and lost: n/a

Scored 80 points or more and lost: at Florida, 2-9-14 (80-86) Scored 50 points or fewer and won: 48 vs. Louisville, 12-2-12

Game decided by one point: vs. Tennessee, 3-9-14 (70-71)
Game decided by two points: vs. Vanderbilt, 3-2-14 (65-63)
Game decided by three points: vs. Central Michigan, 11-22-14 (71-68)

Shot 50 percent or better vs. non-conference opponent: 52.0 % (39-of-75) vs. Appalachian St., 11-14-14

Shot 50 percent or better vs. SEC opponent: 50.0 vs. Mississippi State, 1-17-13 Shot 50 percent or better in consecutive games: Three - Lipscomb (.523)

WHEN WAS THE LAST TIME ...

11-21-13; Middle Tennessee (.500) 11-24-13; Bradley (.506) 11-27-13 **Shot 55 percent or better:** 55.0 % (44-of-80) vs. Wright State, 3-22-14

Shot 60 percent or better: 60.7 vs. Arkansas, 2-18-07

Shot higher 70 percent or higher in a half: 72.2 (2nd half) vs. Liberty, 3-20-10

Shot 30 percent or lower: 30.6 vs. UConn, 4-1-13 (19-of-62) **Shot 20 percent or lower:** 20.0 vs. Georgia, (12-of-60), 3-02-07

Shot 15 percent or lower in a half: 13.6 (1st half) vs. USC (3-of-22), 3-2-08

Held an opponent to lower than 30 percent: 22.9 % (19-of-83) by Wright State, 3-22-14

Held an opponent to lower than 20 percent: 18.0 by Stetson (9-of-50), 11-22-05 Held an opponent to lower than 15 percent in a half: 13.3 (1st half) vs. Alcorn State, 12-28-12

Opponent shot 50 percent or better: 55.8 by Duke (29-of-52), 12-21-14 Opponent shot 60 percent or better: 61.5 by Oklahoma (32-of-52), 3-30-10 Opponent shot 50 percent or better in consecutive games: Four straight - LSU (.567) 2-5-12; Tennessee (.590) 2-13-12; Alabama (.537) 2-16-12; Vanderbilt (.535) 2-20-12

Did not hit a 3-pointer: vs. Illinois, 11-27-14 (0-of-6)
Held opponent without a 3-pointer: Louisville, 12-7-14 (0-5)
Held consecutive opponents without a 3-pointer: Delaware State, 11-10-12 (0-of-0) and Baylor, 11-13-12 (0-3)

Opponent hit 10 or more three-pointers: 10 by Florida, 3-7-14 (10-of-25)

Hit 10 or more 3-pointers: 10 vs. Alabama, 1-2-13 **Hit 11 or more 3-pointers**: 12 vs. Auburn, 1-20-13 **Hit 12 or more 3-pointers**: 12 vs. Auburn, 1-20-13

Hit 13 or more 3-pointers: *14 vs. Mississippi State, 1-8-12 (14-of-30)

Pulled down 60 or more rebounds: *67 vs. Wright State, 3-22-14
Pulled down 65 or more rebounds: *67 vs. Wright State, 3-22-14
Outrebounded by 20 or more rebounds: 25 by South Carolina, 2-20-14 (44-19)

Had 30 or more assists in a game: *34 vs. Western Kentucky (2/16/81)
Had 20 or more assists in a game: 24 vs. Appalachian St., 11-14-14
Had 20 or more assists in three straight games: 4 - 25 vs. Wagner, 11-10-13;
26 vs. Georgia Southern, 11-13-13; 21 vs. Central Michigan, 11-17-13; 22 vs.
Lipscomb, 11-21-13

Had 20 or more assists in four straight games: 25 vs. Wagner, 11-10-13; 26 vs. Georgia Southern, 11-13-13; 21 vs. Central Michigan, 11-17-13; 22 vs. Lipscomb, 11-21-13

Had 20 or more assists in five straight games: 26 vs. Louisville (2/23/82); 25 vs. Alabama (2/26/82); 29 vs. LSU (2/27/82), 27 vs. Tennessee (2/28/82) and 24 vs. Illinois (3/14/82)

Had 19 or more blocks in a game: *19 vs. North Carolina A&T, 12-6-05 Had 10 or more blocks in a game: 12 vs. Wright State, 3-22-14 Opponent had 10 or more blocks in a game: 16 by South Carolina, 1-9-14

Had 10 or more steals in a game: 10 vs. Auburn, 1-8-15
Had 20 or more steals in a game: 24 vs. Georgia Southern, 11-13-13
Had 25 or more steals in a game: *28 vs. West Virginia, 12-12-93
Opponent had 10 or more steals in a game: 10 by Duke, 12-21-14

Forced 30 or more turnovers in a game: 31 vs. Appalachian St., 11-14-14 Forced 30 or more turnovers in an SEC game: 31 vs. Tennessee, 3-3-13 Forced 40 or more turnovers in a game: *49 vs. Arkansas-Pine Bluff, 12-11-11

Committed 30 or more turnovers in a game: 34 vs. Green Bay, 3-19-12 Committed 30 or more turnovers and won a game: 34 vs. Green Bay, 3-19-12 Committed five turnovers or less: 5 vs. South Carolina, 3-8-14 Committed 10 turnovers or less in a non-conference game: 8 vs. Baylor, 3-29-14 Committed 10 turnovers or less in an SEC game: 9 vs. South Carolina, 2-20-14 Committed more turnovers than the opponent: vs. Middle Tennessee,

12-12-14 (28 compared to 25)

Opponent committed less than 10 turnovers: 9 by Baylor, 3-29-14

Attempted 40 FT: 43 vs. Tennessee State, 12-28-14 Attempted less than five FT: 4 vs. South Carolina, 1-13-11

Made 30 FT: 34 vs. Oklahoma, 11-28-14 **Made 40 FT:** 49* vs. Baylor, 12-6-13

Hit 100 percent from the free-throw line (min. 10 made): *12-of-12 vs. Missouri, 1-13-13

Won an overtime game: vs. Oklahoma, 11-28-14 (92-88) (N) Lost an overtime game: vs. Georgia, 1-7-10 (61-60) (A)

Played a double-overtime game: vs. Baylor, 12-6-13 (133-130) (N) 4OT Played a triple-overtime game: vs. Baylor, 12-6-13 (133-130) (N) 4OT Played a quadruple-overtime game: vs. Baylor, 12-6-13 (133-130) (N) 4OT

Started three freshmen in a game: (Evans, Conwright, Drake) vs. UTC, 12-11-10 Started four freshmen in a game: (Mendeng, Helm, Hawthorne, Stoglin) vs. Tennessee, 1-27-2001

Defeated a Top-5 opponent: 3-8-14 - UK 68 - #5/7 South Carolina 58 (N)
Defeated a Top-10 opponent: 12-7-14 - UK 77 - #7/7 Louisville 68 (A)
Defeated a Top-25 opponent: 12-7-14 - UK 77 - #7/7 Louisville 68 (A)
Defeated a Top-25 non-conference opponent at home: 11-17-14 - UK
74 - #8/9 Baylor 64 (H) Rupp Arena

Defeated a Top-25 non-conference opponent on the road: 12-7-14 - UK 77 - #7/7 Louisville 68 (A)

Defeated a Top-25 opponent at a neutral site: 3-8-14 - UK 68 - #5/7 South Carolina 58 (N) - SEC Tournament Semifinals

Defeated a Top-10 SEC opponent at home: 3-3-13 - #8/8 Tennessee (78-65) Defeated a Top-25 SEC opponent at home: 2-2-14 - #14/14 LSU (63-56)

Defeated a Top-25 opponent on the road: 2-23-14 - UK 83 - #16/13 TAMU 74 (A) Defeated a Top-25 SEC opponent on the road: 2-23-14 - UK 83 - #16/13 TAMU 74 (A) Defeated a Top-10 opponent on the road: 12-7-14 - UK 77 - #7/7 Louisville 68 (A) Defeated a Top-10 SEC opponent on the road: 2-16-14 - UK 75 - #8/8 Tennessee 71 (A)

Was defeated by an unranked opponent (while ranked) at home: vs. Alabama (55-57), 1-23-14 (#9/8 in both polls)

Was defeated by an unranked opponent (while ranked) on the road: at Florida (80-86), 2-9-14 (#15/13)

Was defeated by an unranked opponent (while ranked) at a neutral site: vs. Illinois (77-71), 11-27-14 (#9/10)

Was ranked in the AP Poll: No. 10 (1-5-14)

Was ranked in the USA Today/ESPN Coaches poll: No. 11 (1-6-14)

* Denotes a school record

Head Coach Matthew Mitchell

UK's All-Time Winningest Coach 8th Season at Kentucky

- Became UK's all-time winningest coach on March 3, 2013 with 139 wins in just six seasons.
- Two-time AP SEC Coach of the Year (2010 & 2012).
- Has led UK to a postseason tournament in each of his seven seasons.
 (2 WNIT, 5 NCAA)
- · School-record five consecutive NCAA Tournament appearances.
- Three NCAA Elite Eight finishes. (2010, 2012 and 2013)
- Three straight Sweet 16 appearances. (2012, 2013 and 2014)
- Led UK to its first SEC Regular Season Championship in 30 years during the 2011-12 season.
- Five consecutive top-four finishes in the SEC. (2010, 2011, 2012, 2013, 2014).
- Four SEC Tournament title game appearances in the last five years, including two straight. (2010, 2011, 2013, 2014)
- 93 consecutive appearances in the AP Top 25 poll.
- School-record five straight 25-win seasons.
- Compiled an impressive 108-21 (83.5) mark at home (includes Rupp Arena), including an 88-7 (92.5) record over the last six seasons.
- Led UK to a school-record 30 wins in 2012-13.
- Led UK to a school-record 13 SEC wins in 2011-12 and 2012-13.
- Twelve NCAA Tournament wins.
- Thirty-two wins over ranked opponents, including 14 over the top 10.
- · Six consecutive top-20 recruiting classes, including the nation's fifth-ranked

class in 2009-10 and 2012-13.

- Has coached 12 All-Conference Performers, including two who were named SEC Player of the Year in Victoria Dunlap (twice) and A'dia Mathies (twice), two who were SEC Freshman of the Year winners in A'dia Mathies and Bria Goss, and two SEC (Co) 6th Women of the Year winners in Keyla Snowden and Jennifer O'Neill.
- A UK player won the AP SEC Player of the Year four straight seasons, the first SEC school to accomplish that feat.
- Under his leadership, 16 different players have been named to the SEC Academic Honor Roll, six have been All-SEC Freshmen honorees, two were named All-Americans, including just the second State Farm/WBCA All-American in school history in Victoria Dunlap and one player (Chelsea Chowning) was named an Academic All-American, the first in school history. The Cats also have posted three straight semesters with a 3.0 grade-point average or better.
- Three WNBA draft picks, including two in the first round Dunlap was UK's first WNBA first round draft pick when she
 was chosen as the 11th overall pick in the 2011 WNBA Draft and A'dia Mathies became UK's highest draft pick in school
 history when she was selected 10th overall by the Los Angeles Sparks in the 2013 draft.

DID YOU KNOW?

- Coach Mitchell implemented UK's "40 minutes of dread" defense in 2009-10.
- · Coach Mitchell and his three brothers (David, Mark, Stephen) are all Eagle Scouts.
- · Named an honorary Rotarian in the Lexington chapter in 2011.
- Has three daughters, Lacy Lea, Saylor Rose and Presley Blue ... Lacy is a 2012 graduate of Mississippi State ... Daughter, Saylor Rose, is named after former Wildcat, Victoria Essence Rose Dunlap.
- Used to be the lead singer of a band called "Coach Mitchell and the B Team."
- Gave \$100,000 of his new seven-year contract (May, 2012) back to the University of Kentucky for academic purposes.
- Pledged \$1 million over the next 10 years to UK Athletics through the Mitchell Family Foundation.

Year 14-15	School Kentucky	Pos. Head Coach	Record 14-2	SEC 3-0	Postseason
13-14	Kentucky	Head Coach	26-9	10-6	NCAA Sweet 16/SEC Tournament Finals
12-13	Kentucky	Head Coach	30-6	13-3	NCAA Elite Eight/SEC Tournament Finals
11-12	Kentucky	Head Coach	28-7	13-3	NCAA Elite Eight/SEC Regular Season Champions
10-11	Kentucky	Head Coach	25-9	11-5	NCAA Second Round/SEC Tournament Finals
09-10	Kentucký	Head Coach	28-8	11-5	NCAA Elite Eight/SEC Tournament Finals
08-09	Kentucky	Head Coach	16-16	5-9	WNIT Second Round
07-08	Kentucky	Head Coach	17-16	8-6	WNIT Quarterfinals/SEC Tournament Semifinals
06-07	Morehead St.	Head Coach	14-16		Third-place OVC finish
05-06	Morehead St.	Head Coach	16-13		OVC Tournament Semifinals
04-05	Kentucky	Asst. Coach	18-16		WNIT final four
03-04	Kentucky	Asst. Coach	11-17		-
02-03	Florida	Asst. Coach	9-19		-
01-02	Florida	Asst. Coach	18-11		NCAA Tournament
2000-01	Florida	Asst. Coach	24-6		NCAA Tournament
1999-00	Tennessee	Grad. Asst.	33-4		NCAA Runner-up

Mitchell vs. All Opponents

Overall

	UK Overa	
Alabama		-2
Alabama A&M		-0 -0
Appalachian State		-0 -0
Arkansas	8-1 8	-ĭ
Arkansas Pine-Bluff	2-0 2	-0
Auburn		-2
Austin Peay	- 4	-1
Baylor	Z-Z Z: 1_0 1.	-2 -0
Binghamton	- 1	-0
Bradley	1-0 1	-0
Boston	1-0 1	-0
Butler Centenary		-0 -0
Central Michigan	2-0 2	-0
Chattanooga	1-0 1	-0
Cincinnati	2-0 2	-0
Connecticut		-0 -2
Dayton	1-0 1	-0
Delaware	1-0 1	-0
Delaware State		-0
DePaul	2-0 2 1-3 1	-0 -3
DukeEast Tennessee State	1-1 1	-ĭ
Eastern Illinois	- 3	-1
Eastern Kentucky	- 3	-1
Eastern Michigan		-1 -1
Florida		-1 -4
Florida Atlantic	1-0 1	-0
Florida A&M		-0
Furman		-0 -7
Georgia		-/ -0
George Washington	1-1 1	-1
Gonzaga	1-0 1	-0
Grambling State	1-U 2 1-0 4	-0 -0
Green Bay	1-0	-0 -0
High Point	1-0 1	-0
Illinois	0-1 0	-1
IUPUI	1-0 1	-1 -1
Jacksonville State		- I -0
Kentucky Christian		-0
Liberty	1-0	-0
Lipscomb . Long Island	2-0 2	-0
Long Island	1-0 1 5-7 5	-0 -7
Louisville	5-3 5	-3
Marist	2-0 2	-0
Marshall		-2
Marquette	U-1 U 2-0 2	-1 -0
Miami Ohio	4-0 4	-0
Michigan	0-2 0	-2
Michigan State	1-0 1	-0
Middle Tennessee		-2 -1
Mississippi State	8-1 8	-2
Mississippi Valley State	2-0 2	-0
Missouri	2-0 2	-0 -0
Murray State	1-0 2	-3
Navy	1-0 1	-0
Nebraska	1-0 1	-0
Nebraska Omaha		-0 -0
Northeastern		-0 -0
North Carolina	0-1 0	-1
North Carolina A&T	1-0 1	-0
Notre Dame	1-1 1·1·1·1·1·1·1·1·1·1·1·1·1·1·1·1·1·1·	-1 -1
Okianoma		- i -1
Old Dominion	0-1 0	-1
Pepperdine		-0
Pikeville College	- 1 1-0 ?	-0 -3
Sam Houston State	1-0 1	-3 -0
South Alabama	1-0 1	-0
South Carolina		-6
South Carolina-Upstate	∠-∪ 2· 1-0 1	-0 -0
Southeast Missouri	- 1	-0 -3
Southern Miss	2-0 2	-0
Syracuse	1-0 1	-0
Tennessee Tennessee-Chattanooga	4-9 4 2-0 2	-9 -0
Tennessee-Martin	2-0 5	-2
Tennessee State	1-0 5	-0
Tennessee Tech		-4 1
Texas		-1 -1
UC Santa Barbara	3-0 3	-0
Vanderbilt	8-3 8	-3
Virginia Tech	- 0	-1
Wagner	1-U 1 0-2	-0 -3
William & Mary	1-0 1	-3 -0
Wisconsin	0-1 0	-1
Wright State	1-0 1	-0
Wofford	1-U 1 0-2	-0 -3
Yale	1-0	-3 -0
Total	183-73 213-10	

CATS ON THE RECORDS LISTS

CAREER LISTS

Scoring

.vi iiiy				
Player	Seasons	G	Avg.	Points
Valerie Still (C)	1979-83	119	23.2	2,763
A'dia Mathies (G)	2010-2013	140	14.4	2,014
Victoria Dunlap (F)	2008-2011	133	13.9	1,846
Leslie Nichols (F)	1982-86	111	18.2	1,797
Sam Mahoney (G)	2005-2008	132	12.1	1,601
Pam Browning (C)	1974-78	107	14.9	1,598
Sara Potts (G/F)	2001-2005	117	13.4	1,563
Sarah Elliott (C)	2005-2008	132	11.4	1,502
Elisabeth Lukschu (C)	1977-81	119	12.5	1,488
Selia Helm (C)	2000-2004	108	13.8	1,487
Stacey Reed (G)	1991-95	114	13.0	1,482
Tiffany Wait (G)	1995-2000	122	11.8	1,445
Jodie Whitaker (G)	1985-89	111	12.9	1,433
Kristi Cushenberry (G)	1988-92	118	11.5	1,358
Belitta Croley (F)	1984-88	94	14.2	1,339
Stacy McIntyre (F)	1988-92	116	10.5	1,215
Jennifer O'Neill (G)	2011-Present	115	10.4	1,199
Maria Donhoff (G)	1977-81	121	9.8	1,187
LaTonya McDole (F)	1998-2002	117	10.1	1,180
Lea Wise (G)	1979-83	120	9.8	1,179
Patty Jo Hedges (G)	1979-83	120	9.8	1,176
Jocelyn Mills (C)	1989-93	103	11.4	1,170
Bria Goss (G)	2012-Present	117	9.7	1,140
Karen Mosley (F)	1982-86	109	10.4	1,135
Janet Timperman (G)	1975-79	N/A	N/A	1,080
Tedra Eberhart (G)	1990-94	113	9.5	1,071
Kim Denkins (C)	1994-98	107	9.9	1,057
Debbie Miller (G)	1983-87	109	8.5	1,031
Laura Meadows (F)	1997-2000	89	11.5	1,024
Sandy Harding (G)	1983-87	111	9.2	1,023
	Player Valerie Still (C) A'dia Mathies (G) Victoria Dunlap (F) Leslie Nichols (F) Sam Mahoney (G) Pam Browning (C) Sara Potts (G/F) Sarah Elliott (C) Elisabeth Lukschu (C) Selia Helm (C) Stacey Reed (G) Tiffany Wait (G) Jodie Whitaker (G) Kristi Cushenberry (G) Belitta Croley (F) Stacy McIntyre (F) Jennifer O'Neill (G) Maria Donhoff (G) LaTonya McDole (F) Lea Wise (G) Jocelyn Mills (C) Bria Goss (G) Karen Mosley (F) Janet Timperman (G) Tedra Eberhart (G) Kim Denkins (C) Debbie Miller (G) Laura Meadows (F)	Player Seasons Valerie Still (C) 1979-83 A'dia Mathies (G) 2010-2013 Victoria Dunlap (F) 2008-2011 Leslie Nichols (F) 1982-86 Sam Mahoney (G) 2005-2008 Pam Browning (C) 1974-78 Sara Potts (G/F) 2001-2005 Sarah Elliott (C) 2005-2008 Elisabeth Lukschu (C) 1977-81 Selia Helm (C) Selia Helm (C) 2000-2004 Stacey Reed (G) 1991-95 Tiffany Wait (G) 1995-2000 Jodie Whitaker (G) 1985-89 Kristi Cushenberry (G) 1988-92 Belitta Croley (F) 1988-92 Jennifer O'Neill (G) 2011-Present Maria Donhoff (G) 1977-81 La Tonya McDole (F) 1998-2002 Lea Wise (G) 1979-83 Jocelyn Mills (C) 1989-93 Bria Goss (G) 2012-Present Karen Mosley (F) 1982-86 Janet Timperman (G) 1975-79 Tedra Eberhart (G) 1994-98 Debbie Miller (G	Player Seasons G Valerie Still (C) 1979-83 119 Adia Mathies (G) 2010-2013 140 Victoria Dunlap (F) 2008-2011 133 Leslie Nichols (F) 1982-86 111 Sam Mahoney (G) 2005-2008 132 Pam Browning (C) 1974-78 107 Sara Potts (G/F) 2001-2005 117 Sarah Elliott (C) 2005-2008 132 Elisabeth Lukschu (C) 1977-81 119 Selia Helm (C) 2000-2004 108 Stacey Reed (G) 1991-95 114 Tiffany Wait (G) 1995-2000 122 Jodie Whitaker (G) 1985-89 111 Kristi Cushenberry (G) 1988-92 116 Jennifer O'Neill (G) 2011-Present 115 Maria Donhoff (G) 1977-81 121 La Tonya McDole (F) 1998-2002 117 Lea Wise (G) 1979-83 120 Jocelyn Mills (C) 1989-93 103 Bria Goss (G) <td< td=""><td>Player Seasons G Avg. Valerie Still (C) 1979-83 119 23.2 A'dia Mathies (G) 2010-2013 140 14.4 Victoria Dunlap (F) 2008-2011 133 13.9 Leslie Nichols (F) 1982-86 111 18.2 Sam Mahoney (G) 2005-2008 132 12.1 Pam Browning (C) 1974-78 107 14.9 Sara Potts (G/F) 2001-2005 117 13.4 Sarah Elliott (C) 2005-2008 132 11.4 Elisabeth Lukschu (C) 1977-81 119 12.5 Selia Helm (C) 2000-2004 108 13.8 Stacey Reed (G) 1991-95 114 13.0 Tiffany Wait (G) 1995-2000 122 11.8 Jodie Whitaker (G) 1985-89 111 12.9 Kristi Cushenberry (G) 1988-92 116 10.5 Stacy Michtyre (F) 1988-92 116 10.5 Jennifer O'Neill (G) 2011-Present 115</td></td<>	Player Seasons G Avg. Valerie Still (C) 1979-83 119 23.2 A'dia Mathies (G) 2010-2013 140 14.4 Victoria Dunlap (F) 2008-2011 133 13.9 Leslie Nichols (F) 1982-86 111 18.2 Sam Mahoney (G) 2005-2008 132 12.1 Pam Browning (C) 1974-78 107 14.9 Sara Potts (G/F) 2001-2005 117 13.4 Sarah Elliott (C) 2005-2008 132 11.4 Elisabeth Lukschu (C) 1977-81 119 12.5 Selia Helm (C) 2000-2004 108 13.8 Stacey Reed (G) 1991-95 114 13.0 Tiffany Wait (G) 1995-2000 122 11.8 Jodie Whitaker (G) 1985-89 111 12.9 Kristi Cushenberry (G) 1988-92 116 10.5 Stacy Michtyre (F) 1988-92 116 10.5 Jennifer O'Neill (G) 2011-Present 115

3-point Field Goals Made

	Player	Seasons	Pct	3FGA	3FG
1.	Sara Potts	2001-05	.377	719	271
2.	A'dia Mathies	2010-13	.368	481	177
3.	Keyla Snowden	2010-2012	.369	477	176
4.	Stacey Reed	1991-95	.320	548	175
5.	Jennifer O'Neill	2011-present	.348	485	169
6.	Jenny Pfeiffer	2003-07	.347	467	162
7.	Tiffany Wait	1995-2000	.361	319	115
8.	Sam Mahoney	2005-08	.318	355	113
9.	Kristi Cushenberry	1988-92	.397	277	110
10.	Carly Morrow	2008-11	.273	395	108

3-pt Field Goal Percentage (min. 200 att.)

	Player	Seasons	3FG	3FGA	Pct
1.	Kristi Cushenberry	1988-92	110	277	39.7
2.	Sara Potts	2001-05	271	719	37.7
3.	Keyla Snowden	2010-2012	176	477	36.9
4.	Jodie Whitaker	1985-89	80	217	36.8
	A'dia Mathies	2010-13	177	481	36.8
6.	Shaunda Roberts	1994-96	103	284	36.2
7.	Tiffany Wait	1995-2000	115	319	36.1
8.	Mia Daniel	1989-93	90	253	35.5
9.	Jennifer O'Neill	2011-present	169	485	34.8
10.	Jenny Pfeiffer	2003-07	162	467	34.7

Free Throws Made

	Player	Seasons	G	PCI.	FIA	FIM
1.	Valerie Still	1979-83	119	.704	748	527
2.	Victoria Dunlap	2008-11	133	.623	714	445
3.	A'dia Mathies	2010-13	140	.700	590	413
4.	Tiffany Wait	1996-2000	122	.792	500	396
5.	Sam Mahoney	2005-08	132	.675	545	368
6.	Bria Goss	2012-present	117	.814	415	338
7.	Kristi Cushenberry	1989-92	118	.780	407	318
8.	Elisabeth Lukschu	1978-81	119	.687	460	316
9.	Stacy McIntyre	1989-92	116	.710	416	296
10	Selia Helm	2001-04	108	789	369	291

Free Throws Attempted

	Player	Seasons	G	PCT.	FTM	FTA
1.	Valerie Still	1979-83	119	.861	527	748
2.	Victoria Dunlap	2008-11	133	.623	445	714
3.	A'dia Mathies	2010-13	140	.700	413	590

		0005.00	400			- 4-
4	Sam Mahoney	2005-08	132	.675	368	545
5.	Tiffany Wait	1996-2000	122	.792	396	500
6.	Liz Lukschu	1978-81	119	.687	316	460
7.	Stacy McIntyre	1989-92	116	.710	296	416
8.	Bria Goss	2012-preser	t117	.814	338	415
9.	Kristi Cushenberry	1989-92	118	.780	318	407
10.	LaTonya McDole	1999-2002	117	.571	232	406

Free Throw Percentage (min. 200 att.) Seasons FTM FTA PCT. Jenny Pfeiffer 2003-07 247 287 .861 2. Amani Franklin 2007-10 192 233 .824 3. Bria Goss 2012-present 338 415 .814 4. Jodie Whitaker 1986-89 211 259 .810 1996-2000 5. Tiffany Wait 396 500 .792 6. Debbie Miller 1984-87 300 239 .790 7. Selia Helm 2001-04 291 369 .789 2002-05 117 240 .783 8. Sara Potts 9. Kristi Cushenberry 1989-92 .780 318 407 10. Sandy Harding 1984-87 224 .770 173

Blocks

	Player	Seasons	G	Avg	Blks	
1.	Sarah Elliott	2005-08	132	1.47	195	_
2.	Victoria Dunlap	2008-11	133	1.34	178	_
3.	Valerie Still	1979-83	119	1.31	156	
4.	Azia Bishop	2012-present	117	1.10	129	_
5.	Jennifer Humphrey	2003-07	129	0.83	107	_
6.	Leslie Nichols	1982-86	111	0.92	102	_
7.	Samarie Walker	2012-14	96	1.00	96	
8.	Laura Meadows	1997-2000	89	1.17	95	_
9.	Rita Adams	1999-2003	110	0.74	81	_
	Shantia Owens	1998-2000	61	1.33	81	

Blocks Per Game (min. 50 blocks)

	Player	Seasons	G	Blks	Avg
1.	Sarah Elliott	2005-08	132	195	1.47
2.	DeNesha Stallworth	12012-14	65	87	1.34
3.	Shantia Owens	1998-2000	61	81	1.33
	Victoria Dunlap	2008-11	133	178	1.33
5.	Valerie Still	1979-83	119	156	1.31
	Victoria Dunlap	2008-11	100	129	1.29
7.	Laura Meadows	1997-2000	89	95	1.17
8.	Lisa Ellis	1988-90	59	68	1.15
9.	Azia Bishop	2012-present	117	129	1.10
10.	Samarie Walker	2012-14	96	96	1.00

MISCELLANEOUS STATS

LEADING SO Jen O'Neill	JONEIN	7
Alexis Jennin	ne	3
Janee Thomp	nenn	3
Makayla Epp	6	2
Niakayia Epp Azia Bishop	5	1
Kyvin Goodin	Pogore	1
Kyviii Goodiii	i-Rogers	1
LEADING RE	BOUNDER	_
Azia Bishop		7
Linnae Harpe	Parana	5 1
Kyvin Goodin Makayla Epp		4
LEADER IN		7
Makayla Epp	S	7
Janee Thomp	oson	6
Bria Goss		4
Linnae Harpe	er - '''	3
Jennifer O'Ne	9111	3
Azia Bishop		1
CHARGES D	RAWN	40
Kentucky	1.20	43
Jennifer O'N	Neill	12
Bria Goss		9
Alyssa Rice		7
Kyvin Good		7
Janee Thom		5
Alexis Jenni		1
Azia Bishop		1
Makayla Ep	ps	1
Opponents		13
	/E-SECOND CALLS	
Kentucky		9
Opponents		2
	BACKCOURT VIOLATION	
Kentucky		1
Opponent		5
	K VIOLATIONS FORCE	
Kentucky		7
Opponents		1
	CORING GAMES	
Jennifer O'Ne	****	3
Makayla Epp		2
Alexis Jennin		2
Linnae Harpe	er	1
	CORING GAMES	
None		
	CORING GAMES	
None		
DOUBLE-FIG	GURE SCORING GAMES	
Jennifer O'Ne		12
Linnaa Harna		11

Linnae Harper

Makayla Epps

Janee Thompson

Kyvin Goodin-Rogers

DOUBLE-FIGURE REBOUND GAMES

20-PLUS REBOUNDING GAMES

Alexis Jennings

Azia Bishop

Azia Bishop

Linnae Harper

Makayla Epps

None

Bria Goss

SEASON DOUBLE-DOUBLES	
Linnae Harper	3
Azia Bishop	2
Janee Thompson	1
Makayla Epps	1
	-
TECHNICAL FOULS	
Kentucky	0
Opponents	2
UK'S FIRST SUBSTITUTION	
Makayla Epps	7
Alyssa Rice	4
Linnae Harper	4
Azia Bishop	3
Alexis Jennings	3
Jen O'Neill	2
Jaycee Coe	2
•	
FIRST TO SCORE	
Jennifer O'Neill	4
Kyvin Goodin-Rogers	3
Makayla Epps	3
Janee Thompson	2
Alexis Jennings	1
Linnae Harper	1
Bria Goss	1
Aylssa Rice	1
JUMP BALLS CONTROLLED (AND C	,
Kentucky	4
Opponent	13
DUNG OF 40 A OR RETTER	
RUNS OF 10-0 OR BETTER	40
UK	13
Opponent	3
LARGEST HALFTIME LEAD	
+19, 45-24 vs. Morehead St. (11/19/14)	
10, 40-24 vs. Moreneda ot. (11/15/14)	
LARGEST HALFTIME LEAD (SEC)	
+12, 37-25 vs. Auburn 1/8/15	
,	
LARGEST HALFTIME DEFICIT	
-23, 49-26 at Duke (12/21/14)	
,	

		SPECIALITY	STATS					
2nd - Second-chance	e points; FB-	Fast break; Bl	P - Points off t	he bench				
Opponent	PP	POT	2nd	FB	BP			
vs. Appalachian St.	50/24	43/24	26/10	10/6	50/23			
vs. No. 8/9 Baylor	14/28	20/13	9/12	0/6	25/27			
vs. Morehead State	50/34	35/5	30/5	8/4	39/21			
at Central Michigan	34/34	21/22	15/14	17/7	29/26			
vs. Illinois			8/4					
vs. Appalachian St. 50/24 43/24 26/10 10/6 50/23 vs. No. 8/9 Baylor 14/28 20/13 9/12 0/6 25/27 vs. Morehead State 50/34 35/5 30/5 8/4 39/21 at Central Michigan 34/34 21/22 15/14 17/7 29/26								
				12/4				
at Alabama"								
AVERAGES	33.0/32.4	23.0/14.7	13.0/11.4	10.3/0.4	32.1/10.0			
CLUT	NI EDEE TH	DOWC INDI	ADUAL CEA	CON TOTAL	c			
					-			
	minutes of re		overtime in a s	ix-point game	,			
Janee Thompson		4-7						
		1-2			.500			
TOTAL		30-49			.612			
1								
I								

LARGEST UK LEAD -12 at Duke (12/21/14) +40, 111-71 vs. Appalachian State, 0:54 2nd

Half (11/14/14)

LARGEST HALFTIME DEFICIT (SEC) -12, 36-28, at Alabama (1/2/15)

+37, 111-74 vs. Appalachian St. (11/14/14)

LARGEST UK WIN (SEC) +21 vs. Auburn 1/8/15

11

10

8

6

5

5

3

LARGEST UK WIN

LARGEST UK DEFICIT -24, 49-25 (00:47, 1st H), at Duke, (12/21/14)

LARGEST UK DEFICIT (SEC) -10, 42-32 15:56, 2nd H), at Alabama, (1/2/15)

LARGEST UK LOSS -21, at Duke, (12/21/14) LARGEST UK LOSS (SEC)

None

MOST CONSECUTIVE POINTS +14 vs. Morehead State (11/19/14)

MOST CONSECUTIVE POINTS (SEC) +18 at Alabama (1/2/15)

LARGEST 1ST HALF DEFICIT IN SEC WIN MOST CONSECUTIVE OPP. POINTS -8 at Alabama (1/2/15)

MOST CONSECUTIVE OPP. POINTS (SEC) -6 at Alabama (1/2/15), vs. OM (1/4/15), vs. Auburn (1/8/15)

LARGEST LEAD IN 1ST HALF +25, vs. Morehead St., (45-20, 1:46) (11/19/14)

LARGEST DEFICIT IN 1ST HALF -24, 49-25 (00:47, 1st H), at Duke, 12/21/14

LARGEST LEAD IN 2ND HALF +40, 111-71 vs. Appalachian State, 0:54 (11/14/14)

LARGEST DEFICIT IN 2ND HALF -21, 89-68 (00:21), at Duke (12/21/14)

LARGEST LEAD IN LOSS +8 vs. Illinois (11/27/14)

LARGEST 1ST HALF DEFICIT IN WIN -12 vs. Baylor, 3:28 1st H (11/17/14)

LARGEST 2ND HALF DEFICIT IN WIN -14, 40-26 vs. Baylor, 18:31, (11/17/14)

LARGEST 2ND HALF DEFICIT IN SEC WIN -10 at Alabama (1/2/15)

LONGEST WINNING STREAK 6 games (11/28-14-12/21/14)

LONGEST SEC WINNING STREAK 3 games (1/2/15-present)

LONGEST LOSING STREAK 1 game (11/27/14, 12/21/14)

LARGEST MEMORIAL COLISEUM CROWD 6,162 vs. Ole Miss (1/4/15)

LARGEST HOME CROWD 22,075 vs. Baylor (11/17/14)

LARGEST ROAD CROWD 14,862 at Louisville (12/7/14)

LARGEST NEUTRAL CROWD 2.347 vs. USF 11/29/14

Jennifer O'Neill • 5-6 • Point Guard • RS-Senior

Bronx, N.Y. (Saint Michael Academy)



2014-15 (Senior)

- Leads the team and ranks fifth in the SEC in scoring with 14.9 points per game.
 Did not play against Tennessee State due to a strained patella tendon ... Has come off the bench in the last three games since her injury.
- Has scored in double figures in 13 of 15 games this season, including four in a row and five of her last six games.

 • Has 10 20-point career games, including three this season.
- Has drawn a team-high 12 charges this season.
- With a team-high 22 against Baylor, became the 30th member of UK's 1,000-point club ... Currently ranks 17th on the all-time scoring list with 1,199 career points and needs 17 more to move up to No. 16 Stacy McIntyre (1989-92).
- Ranks fifth on UK's career list for 3-point field goals made with 169 ... Needs six more to move up to No. 4 with Stacey Reed (1991-95).
- Made a career-high tying five 3-pointers against Auburn (1/8/15).
- Named to the 2014 Paradise Jam All-Tournament Team with 15.3 points per game.
- Has led UK in scoring in seven games this season.
- Named to the Naismith Watch List.
- Tied her season high with 22 points on 8-of-14 shooting vs. MTSU (12/12/14). Led Kentucky in scoring (18.7 ppg) and 3-point field goals made (56) and was second on the team in field goals made (138) and assists (2.8 apg) in 24.0 minutes per game last season.
- Named to the preseason All-SEC First Team by the league's coaches.
- UK's first McDonald's All-American and is one of seven high school All-Americans on the team.
- Played for the Puerto Rican National Team in May of 2012. O'Neill's mother, Maritza Robles, is full Puerto Rican and her maternal grandmother is a former native of Rio Piedras, Puerto Rico which qualified O'Neill to be eligible for its National O'Neill's 2014-15 Game-by-Game Statistics

		U Ne	III S ZU I	14-10 G	ame-by-	Game 3	otatisti	US			
Opponent	Min	FG-A	3PT-A	FT-A	O-D-T	PF	Α	то	BS	ST	PTS
APPALACHIAN STATE*	31	6-12	3-5	5-11	2-6-8	3	5	2	0	4	20
BAYLOR*	33	6-19	1-11	9-11	1-2-3	3	2	1	0	1	22
MOREHEAD STATE*	23	6-14	1-5	1-4	2-4-6	2	2	1	0	1	14
at Central Michigan*	27	7-21	5-15	0-0	2-0-2	3	2	5	0	1	19
vs. Illinois*	27	5-11	0-3	7-8	0-2-2	5	2	2	0	0	17
vs. Oklahoma*	20	2-10	2-5	6-8	1-1-2	5	0	1	0	1	12
vs. South Florida*	28	7-17	0-0	3-3	0-1-1	2	1	2	0	0	17
NORTHERN KENTUCKY*	15	1-4	0-0	0-0	0-0-0	4	0	3	0	3	2
at Louisville*	37	6-16	0-1	5-10	1-4-5	4	1	3	1	1	17
MIDDLE TENNESSEE STATE*	33	8-14	2-4	4-4	1-3-4	1	1	6	0	2	22
BELMONT*	26	1-7	1-6	0-0	0-1-1	3	2	2	0	0	3
at Duke*	36	5-21	2-12	5-8	0-1-1	1	3	2	0	4	17
TENNESSEE STATE				Did	not play (Inju	ıry)					
at Alabama	38	4-8	2-6	2-4	0-3-3	2	1	1	0	0	12
OLE MISS	33	3-10	2-4	5-7	2-2-4	1	3	3	1	3	13
AUBURN	27	5-14	5-11	2-4	0-1-1	3	4	2	0	3	17
at South Carolina											
FLORIDA											
at LSU											
at Missouri											
TENNESSEE											
GEORGIA											
at Vanderbilt											
MISSISSIPPI STATE											
at Tennessee											
TEXAS A&M											
at Ole Miss											
at Arkansas											
SOUTH CAROLINA											
* Started game											

^{*} Started game

2014-15 Season Highs

Points:	22, twice, last vs. MTSU 12/12/14
FGM:	8 vs. MTSU 12/12/14
FGA:	21, twice, last vs. Duke 12/21/14
FTM:	9 vs. Baylor 11/17/14
FTA:	11, twice, last vs. Baylor 11/17/14
3FGM:	5, twice, last vs. Auburn 1/8/15
3FGA:	15 vs. Central Michigan 11/22/14
O-Rebounds:	2, six times, last vs. Ole Miss 1/4/15
D-Rebounds:	6 vs. Appalachian State 11/14/14
Total Rebounds:	8 vs. Appalachian State 11/14/14
Assists:	5 vs. Appalachian State 11/14/14
Blocks:	1 vs. Louisville, 12/7/14
Steals:	4, three times, last vs. Ole Miss 1/4/15
Minutes:	38 at Alabama 1/2/15

i		
	L	Career Highs
	Points:	43 vs. Baylor 12/6/13
	FGM:	14 vs. Baylor 12/6/13
	FGA:	31 vs. Baylor 12/6/13
	FTM:	13 vs. Baylor 12/6/13
	FTA:	19 vs. Baylor 12/6/13
	3FGM:	5, five times, last vs. Auburn 1/8/15
	3FGA:	15 vs. Central Michigan 11/22/14
	O-Rebounds:	4 vs. Arkansas-Pine Bluff 12/21/10
	D-Rebounds:	6, twice, last vs. Appalachian State 11/14/14
	Total Rebounds:	8, twice. last vs. Appalachian State 11/14/14
	Assists:	8 vs. Texas A&M 1/10/13
	Blocks:	1, six times, last vs. Louisville 12/7/14
	Steals:	5 vs. Navy 3/24/13
	Minutes:	46 vs. Baylor 12/6/13

2014-15 Honors

Preseason All-SEC First Team (Coaches) Paradise Jam All-Tournament Team Nasmith Watch List

	Extra	5		
Scored 10+ Points Scored 15+ Points Scored 20+ Points Made 3+ 3FG Had 5+ Assists Had 3+ Steals Led UK in Scoring Led UK in Assists Led UK in Steals	13-14 19 10 6 8 7 3 10 16	14-15 13 9 3 4 1 3 6 3 3	Career 60 31 10 23 15 13 22 38 9	



	Jennifer O'Neill's Career Stats															
Year	GP-GS	MIN	FG-FGA	PCT	3FG-FGA	PCT	FT-FTA	PCT	OFF-DEF	TOT-AVG	PF-FO	Α	TO	BLK	ST	PTS-AVG
2010-11	30-3	373-12.4	49-146	.336	21-58	.362	34-46	.739	12-27	39-1.3	42-1	26	41	1	14	153-5.1
2011-12							OUT	WITH INJ	JURY							
2012-13	35-32	871-24.9	132-335	.394	67-188	.356	50-70	.714	13-69	82-2.3	78-1	99	103	2	47	381-10.9
2013-14	35-3	840-24.0	138-358	.385	55-151	.364	110-157	.701	21-63	84-2.4	66-1	99	79	2	35	441-12.6
2014-15	15-12	434-28.9	72-198	.364	26-88	.295	54-82	.659	12-31	43-2.9	42-2	29	36	2	24	224-14.9
TOTAL	115-50	2518-21.9	391-1037	.377	169-485	.348	248-355	.699	58-190	248-2.2	228-5	253	259	7	120	1199-10.4



Ivana Jakubcova • 6-6 • Center • Junior

Bratislava, Slovakia [Murray State College]



2014-15 (Junior)

- Out indefinitely with a right fibular stress fracture
 Possesses great size and speed and has the ability to make outside shots
 Transferred to Kentucky after two seasons at Murray State College in Tishomingo, Okla.
 UK's first player from Slovakia and first international player since Melissa Langelier of Quebec, Canada in 2000
 At 6-foot-6, she is the tallest Wildcat since 6-7 Anna Cole in 2010
 Will have two years of eligibility remaining.
 Ranked as the No. 20 overall junior college player, including fourth-ranked post player
 Played on Slovakia's U16 National Team in 2010

2014-15 Season Highs
Points: -
FGM:
FGA: -
FTM: -
FTA: -
3FGM: -
3FGA:
O-Rebounds:
D-Rebounds: -
Total Rebounds:
Assists: -
Blocks:
Steals: -
Minutes:

		Jakubc	ova's 2	014-15	Game-b	y-Game	Statis	stics			
Opponent	Min	FG-A	3PT-A	FT-A	O-D-T	PF	Α	то	BS	ST	PTS
APPALACHIAN STATE					Did n	ot play (Injury	r)				
BAYLOR		Did not play (Injury)									
MOREHEAD STATE		Did not play (Injury)									
at Central Michigan		Did not play (Injury)									
vs. Illinois		Did not play (Injury)									
vs. Oklahoma					Did n	ot play (Injury)				
vs. South Florida	Did not play (Injury)										
NORTHERN KENTUCKY	Y Did not play (Injury)										
at Louisville		Did not play (Injury)									
MIDDLE TENNESSEE STATE		Did not play (Injury)									
BELMONT		Did not play (Injury)									
at Duke		Did not play (Injury)									
TENNESSEE STATE		Did not play (Injury)									
at Alabama		Did not play (Injury)									
OLE MISS		Did not play (Injury)									
AUBURN					Did n	ot play (Injury)				
at South Carolina											
FLORIDA											
at LSU											
at Missouri											
TENNESSEE											
GEORGIA											
at Vanderbilt											
MISSISSIPPI STATE											
at Tennessee											
TEXAS A&M											
at Ole Miss											
at Arkansas											
SOUTH CAROLINA											
* Started game											

Career Highs	
Points:	-
FGM:	-
FGA:	-
FTM:	_
FTA:	
3FGM:	-
3FGA:	
O-Rebounds:	
D-Rebounds:	-
Total Rebounds:	-
Assists:	
Blocks:	-
Steals:	_
Minutes:	-

Extras										
Scored 10+ Points Scored 15+ Points Scored 20+ Points Made 3+ 3FG Double-figure Rebounds 5+ Assists 3+ Steals Led UK in Scoring Led UK in Steals Led UK in Steals	14-15 n/a n/a n/a n/a n/a n/a n/a n/a n/a	Career								

	Ivana Jakubcova's Career Stats															
Year	GP-GS	MIN	FG-FGA	PCT	3FG-FGA	PCT	FT-FTA	PCT	OFF-DEF	TOT-AVG	PF-FO	Α	TO	BLK	ST	PTS-AVG
2014-1	5 0-0	0	0-0	.000	0-0	.000	0-0	.000	0-0	0-0.0	0-0	0	0	0	0	0-0.00
TOTAL	0-0	0	0-0	.000	0-0	.000	0-0	.000	0-0	0-0.0	0-0	0	0	0	0	0-0.00

Janee Thompson • 5-7 • Point Guard • Junior

CHICAGO, ILL. [WHITNEY YOUNG HS]



2014-15 (Junior)

- Averaging 10.1 points (fourth on the team and 25th in the SEC).
- Has started in 49 of 85 career games, including a team-high 30 consecutive. Has dished out a team-leading 49 assists.

 Recorded 3+ steals in three of the last four games.

- Played 35+ minutes in the last four games since Bria Goss' injury.
 Had a career-high 10 assists to go along with 12 points in the SEC opener at Alabama, marking UK's first points/assists double-double since Carly Ormerod vs. Ball State on March 19, 2007 ... Scored all 12 points in the second half.
- SEC Player of the Week (1/5/15) after averaging 14.5 points and a team-high 6.5 assists in helping UK begin SEC play at 2-0 for the first time since 2012-13 ... Combined for 27 of her 29 points all in the decisive second halves at Alabama and vs. Ole Miss.
- SEC Player of the Week (12/8/14) after scoring a season-high 19 points, including 8-of-10 from the free throw line, and a clutch 3-pointer late in the second half in the win at No. 7 Louisville.

 Has hit 46-of-58 from the free-throw line and ranks fifth in the SEC and leads the team with a .793 percent clip.

 Averaged 10.3 points per game in the Paradise Jam (third on the team).

 One of seven high school All-Americans on the squad.

 Teammates with Linnae Harper at Whitney Young High School in Chicago.

Thompson's 2014-15 Game-by-Game Statistics											
Opponent	Min	FG-A	3PT-A	FT-A	O-D-T	PF	Α	то	BS	ST	PTS
APPALACHIAN STATE*	25	4-5	1-2	1-2	1-4-5	1	4	4	0	3	10
BAYLOR*	30	3-6	1-1	2-2	1-5-6	3	2	4	0	1	9
MOREHEAD STATE*	28	5-12	1-5	4-4	0-0-0	2	3	0	0	0	15
at Central Michigan*	25	1-6	1-3	0-0	1-1-2	3	4	2	0	2	4
vs. Illinois*	34	2-9	0-2	1-2	1-1-2	5	2	6	1	1	5
vs. Oklahoma*	38	3-14	1-5	4-5	0-0-0	3	0	3	0	0	11
vs. South Florida*	32	4-7	0-0	7-10	0-2-2	3	1	0	0	0	15
NORTHERN KENTUCKY*	33	2-8	0-2	2-2	0-3-3	1	4	5	0	5	8
at Louisville*	33	5-10	1-1	8-10	2-3-5	2	0	6	0	4	19
MIDDLE TENNESSEE STATE*	24	4-10	0-0	1-1	0-0-0	5	3	5	0	1	9
BELMONT*	29	5-12	1-2	1-1	0-2-2	1	4	3	0	1	12
at Duke*	17	2-4	0-0	2-4	1-3-4	5	0	3	0	0	6
TENNESSEE STATE*	35	2-7	0-2	4-4	1-6-7	0	5	5	0	7	8
at Alabama*	36	5-15	2-4	0-0	0-1-1	2	10	2	0	1	12
OLE MISS*	36	4-11	0-1	9-11	1-2-3	2	3	4	0	2	17
AUBURN*	36	1-4	0-1	1-2	0-5-5	1	4	4	0	0	3
at South Carolina											
FLORIDA											
at LSU											
at Missouri											
TENNESSEE											
GEORGIA											
at Vanderbilt											
MISSISSIPPI STATE											
at Tennessee											
TEXAS A&M											
at Ole Miss											
at Arkansas											
SOUTH CAROLINA											

* Started	game
-----------	------

2014-15 Season Highs

Points:	19 vs. Louisville 12/7/14
FGM:	5, three times, last vs. Belmont 12/14/14
FGA:	15 at Alabama 1/2/15
FTM:	9 vs. Ole Miss 1/4/15
FTA:	11 vs. Ole Miss 1/4/15
3FGM:	1, six times, last vs. Belmont 12/14/14
3FGA:	5, twice, last vs. Oklahoma 11/28/14
O-Rebounds:	2 vs. Louisville 12/7/14
D-Rebounds:	6 vs. Tennessee State 12/28/14
Total Rebounds:	7 vs. Tennessee State 12/28/14
Assists:	10 at Alabama 1/2/15
Blocks:	1 vs. Illinois 11/27/14
Steals:	7 vs. Tennessee State 12/28/14
Minutes:	38 vs. Oklahoma 11/28/14

Career Highs

POINTS:	20 vs. Baylor 12/6/13
FGM:	7 vs. Baylor 12/6/13
FGA:	16 vs. Baylor 12/6/13
FTM:	9 vs. Ole Miss 1/4/15
FTA:	11 vs. Ole Miss 1/4/15
3FGM:	3 vs. Miami (Ohio) 11/28/12
3FGA: 5, T	HREE TIMES, LAST VS. MOREHEAD STATE 11/19/14
O-REBOUNDS:	3 vs. Florida 3/7/14
D-Rebounds:	6 vs. Tennessee State 12/28/14
TOTAL REBOUNDS:	7, TWICE, LAST VS. TENNESSEE STATE 12/28/14
Assists:	10 at Alabama 1/2/15
Blocks:	1 vs. Illinois 11/27/14
Steals:	7 vs. Tennessee State 12/28/14
Minutes:	38 vs. Oklahoma 11/28/14
I .	

Extras

2014-15 Honors

SEC Player of the Week (12/8/14) SEC Player of the Week (1/5/15)



					J	anee	Thom	pson	's Caree	er Stats						
Year	GP-GS	MIN	FG-FGA	PCT	3FG-FGA	PCT	FT-FTA	PCT	OFF-DEF	TOT/AVG	PF-FO	Α	TO	BLK	ST	PTS/AVG
2012-1	3 34-0	365-10.7	47-136	.346	12-40	.300	30-42	.714	9-24	33-1.0	46-2	31	38	1	21	136-4.0
2013-1	4 35-33	715-20.4	107-270	.396	15-58	.259	71-108	.657	22-51	73-2.1	84-1	107	105	1	39	300-8.6
2014-1	5 16-16	491-30.7	53-140	.379	9-31	.290	47-60	.783	8-35	43-2.7	39-2	49	56	1	28	162-10.1
TOTAL	85-49	1571-18.5	207-546	.379	36-129	.279	148-210	.705	39-110	149-1.8	169-5	187	199	3	88	598-7.0



Kyvin Goodin-Rogers • 6-1 • Forward • Freshman

LEBANON, KY. [MARION COUNTY HS]



* Started game

2014-15 (Sophomore)

- Averaging 6.2 points (eighth on the team) and 4.6 rebounds per game (fourth on the team) after missing her freshman season due to a pulmonary embolism.
- Started the first 15 games of the season before coming off the bench for the first time on Thursday night vs. Auburn (1/8/15).
- Has made 13 3-pointers, second most on the team behind Jennifer O'Neill.
- Has made a 3-pointer in four of the last five games.
- Scored a career-high 19 points in just 16 minutes vs. Northern Kentucky (12/3/14), including 16 points in 10 minutes of the first half.
- Played a career-high 25 minutes against Tennessee State (12/28/14).
- Earned first career start vs. Appalachian State (11/14/14) and scored 11 points in her collegiate debut which ties for the 10th-most points in a Wildcat debut.
- Scored UK's first six points on back-to-back 3s to open the season, as part of career-opening performance which included 11 points and six rebounds vs. Appalachian State.

Goodin-Roger's 2014-15 Game-by-Game Statistics

- Led Marion Co. to a perfect 39-0 record as a senior and first state tournament title in eight appearances.
- Averaged 12.1 points, 7.8 rebounds, 3.1 steals and 2.4 blocks per game as a high school senior.
- Ranked as the nation's 59th-best player by Blue Star Basketball out of high school.
- High school teammates with Makayla Epps at Marion County.
- Daughter of former Louisville Cardinals star Tick Rogers who was Kentucky's Mr. Basketball at Hart County in 1992.
- Finalist for the 2013 Kentucky Miss Basketball Award.

Goodin-Roger 3 2014-10 Game-by-Game Glatistics											
Opponent	Min	FG-A	3PT-A	FT-A	O-D-T	PF	Α	TO	BS	ST	PTS
APPALACHIAN STATE*	17	2-5	2-4	5-6	1-5-6	4	1	1	4	0	11
BAYLOR*	24	1-4	1-4	4-6	1-4-5	4	0	3	1	1	7
MOREHEAD STATE*	17	2-8	1-3	0-0	6-3-9	5	0	1	0	1	5
at Central Michigan*	23	2-9	1-4	3-4	2-5-7	1	0	1	0	1	8
vs. Illinois*	22	2-5	0-0	4-6	3-3-6	2	0	1	1	0	8
vs. Oklahoma*	3	0-1	0-1	1-2	1-1-2	2	0	0	1	0	1
vs. South Florida*	21	0-1	0-0	0-0	0-8-8	4	1	4	0	0	0
NORTHERN KENTUCKY	16	7-12	2-2	3-4	4-0-4	3	0	2	1	3	19
at Louisville*	20	1-4	0-2	4-4	0-5-0	5	1	2	0	2	6
MIDDLE TENNESSEE STATE*	11	1-2	1-1	1-2	2-2-4	1	0	1	0	1	4
BELMONT*	10	3-4	2-3	0-2	1-0-1	3	0	0	0	0	8
at Duke*	13	0-8	0-4	3-4	4-2-6	3	0	0	0	0	3
TENNESSEE STATE*	25	4-14	0-5	0-0	3-3-6	1	0	2	0	2	8
at Alabama*	11	2-6	2-2	0-0	0-1-1	2	0	0	1	0	6
OLE MISS*	7	0-2	0-1	0-0	0-1-1	0	0	0	0	0	0
AUBURN	14	1-3	1-2	2-3	0-2-2	2	0	0	0	1	5
at South Carolina											
FLORIDA											
at LSU											
at Missouri											
TENNESSEE											
GEORGIA											
at Vanderbilt											
MISSISSIPPI STATE											
at Tennessee											
TEXAS A&M											
at Ole Miss											
at Arkansas											
SOUTH CAROLINA											

2014-15 Season Highs

Points:	19 vs. NKU 12/3/14
FGM:	7 vs. NKU 12/3/14
FGA:	14 vs. Tennessee State 12/28/14
FTM:	5 vs. Appalachian State 11/14/14
FTA:	6, three times, last vs. Illinois 11/27/14
3FGM:	2, four times, last at Alabama 1/2/15
3FGA:	4, three times, last vs. Duke 12/21/14
O-Rebounds:	6 vs. Morehead State 11/19/14
D-Rebounds:	8 vs. USF 11/29/14
Total Rebounds:	9 vs. Morehead State 11/19/14
Assists:	1, three times, last vs. Louisville 12/7/14
Blocks:	4 vs. Appalachian State 11/14/14
Steals:	3 vs. NKU 12/3/14
Minutes:	25 vs. Tennessee State 12/28/14

Ci	areer Highs
Points:	19 vs. NKU 12/3/14
FGM:	7 vs. NKU 12/3/14
FGA:	14 vs. Tennessee State 12/28/14
FTM:	5 vs. Appalachian State 11/14/14
FTA:	6, three times, last vs. Illinois 11/27/14
3FGM:	2, four times, last at Alabama 1/2/15
3FGA:	4, three times, last vs. Duke 12/21/14
O-Rebounds:	6 vs. Morehead State 11/19/14
D-Rebounds:	8 vs. USF 11/29/14
Total Rebounds:	9 vs. Morehead State 11/19/14
Assists:	1, three times, last vs. Louisville 12/7/14
Blocks:	4 vs. Appalachian State 11/14/14
Steals:	3 vs. NKU 12/3/14
Minutes:	25 vs. Tennessee State 12/28/14

Extras										
Scored 10+ Points Scored 15+ Points Scored 20+ Points Made 3+ 3FG Double-figure Rebounds 5+ Assists 3+ Steals Led UK in Scoring	14-15 2 1 n/a n/a n/a n/a	Career 2 1 1 1 1								
Led UK in Assists Led UK in Steals Led UK in Blocks	n/a n/a 1	- - 1								

					Ku	jvin (Goodin	-Rogi	ers' Car	eer Stat	ts					
Year	GP-GS	MIN	FG-FGA	PCT	3FG-FGA	PCT	FT-FTA	PCT	OFF-DEF	TOT-AVG	PF-FO	Α	TO	BLK	ST	PTS-AVG
2013-1	4					DNP	(Pulmonary	Embolism	1)							
2014-1	5 16-15	254-15.9	28-88	.318	13-38	.342	30-43	.698	28-45	73-4.6	39-1	3	17	9	12	99-6.2
TOTAL	_ 16-15	254-15.9	28-88	.318	13-38	.342	30-43	.698	28-45	73-4.6	39-1	3	17	9	12	99-6.2



Jelléah Sidney • 6-2 • Forward/Center • Senior

QUEENS VILLAGE, N.Y. (CHIPOLA JC)



2014-15 (Senior)

- Has missed the last 12 games with soreness in both knees.
- Had a season-best game vs. Morehead State, setting season highs in points (5), rebounds (4) and steals (2).
- \bullet Tied for second on the team in steals with 41 despite averaging just 10.6 minutes per game in 2013-14.
- $\bullet\,$ Third on the team in blocks with 25 in 2013-14.
- Majoring in social work and is set to graduate in December with a degree in social work.
- Transferred to Kentucky after one season at Chipola Junior College, where she led the team in scoring (11.8 ppg) and was second on the squad in rebounds (8.3 rpg) and steals (2.0 spg).

		Sidne	ey's 201	4-15 G	ame-by-	Game S	Statisti	cs			
Opponent	Min	FG-A	3PT-A	FT-A	O-D-T	PF	Α	то	BS	ST	PTS
APPALACHIAN STATE	4	1-3	0-0	0-0	0-0-0	3	1	1	0	0	2
BAYLOR	3	0-0	0-0	0-0	1-0-1	1	0	2	0	1	0
MOREHEAD STATE	11	2-3	0-1	1-2	3-1-4	1	1	2	1	2	5
at Central Michigan	2	0-1	0-0	0-0	0-1-1	0	0	0	0	0	1
vs. Illinois				Did	not play (Inju	ry)					
vs. Oklahoma				Did	not play (Inju	ry)					
vs. South Florida				Did	not play (Inju	ry)					
NORTHERN KENTUCKY				Did	not play (Inju	ıry)					
at Louisville				Did	not play (Inju	ıry)					
MIDDLE TENNESSEE STATE				Did	not play (Inju	ry)					
BELMONT				Did	not play (Inju	ry)					
at Duke				Did	not play (Inju	ry)					
TENNESSEE STATE				Did	not play (Inju	ry)					
at Alabama				Did	not play (Inju	ry)					
OLE MISS				Did	not play (Injur	ry)					
AUBURN				Did	not play (Injur	ry)					
at South Carolina											
FLORIDA											
at LSU											
at Missouri											
TENNESSEE											
GEORGIA											
at Vanderbilt											
MISSISSIPPI STATE											
at Tennessee											
TEXAS A&M											
at Ole Miss											
at Arkansas											
SOUTH CAROLINA											
* Started game											

2 014	-15 Season Highs
Points:	5 vs. Morehead State 11/19/14
FGM:	2 vs. Morehead State 11/19/14
FGA:	3, two times, last vs. Morehead State 11/19/14
FTM:	1 vs. Morehead State 11/19/14
FTA:	2 vs. Morehead State 11/19/14
3FGM:	-
3FGA:	1 vs. Morehead State 11/19/14
O-Rebounds:	3 vs. Morehead State 11/19/14
D-Rebounds:	1 vs. Morehead State 11/19/14
Total Rebounds:	4 vs. Morehead State 11/19/14
Assists:	1, twice, last vs. Morehead State 11/19/14
Blocks:	1 vs. Morehead State 11/19/14
Steals:	2 vs. Morehead State 11/19/14

Minutes:

11 vs. Morehead State 11/19/14

	Career Highs
Points:	9 vs. Bradley 11/27/13
FGM:	4 vs. Bradley 11/27/13
FGA:	9 vs. Ole Miss 2/13/14
FTM:	4 at Wagner 11/10/13
FTA:	6 vs. Ole Miss 2/13/14
3FGM:	1, seven times, last vs. Bradley 11/27/13
3FGA:	3, three times, last vs. Georgia Southern 11/13/13
O-Rebounds:	5 vs. Alabama 1/23/14
D-Rebounds:	7, twice last vs. Wright State 3/22/14
Total Rebound	ds: 9 vs. ETSU 12/15/13
Assists:	3, four times, last vs. Wright State 3/22/14
Blocks:	3 vs. ETSU 12/15/13
Steals:	4, twice, last vs. Lipscomb 11/21/13
Minutes:	20, twice, last at Texas A&M 2/23/14

	Extra	15	
Scored 10+ Points Scored 15+ Points Scored 20+ Points Made 3+ 3FG Double-Figure Rebounds 5+ Rebounds 2+ Blocks 2+ Steals Led UK in Scoring Led UK in Rebounds Led UK in Blocks	13-14 0 0 0 0 0 7 7 7 11 0 2	14-15 - - - - - - - 1	Career 0 0 0 0 7 8 17 0 2 9



	Jelléah Sidney's Career Stats															
Year	GP-GS	MIN	FG-FGA	PCT	3FG-FGA	PCT	FT-FTA	PCT	OFF-DEF	TOT/AVG	PF-FO	Α	TO	BLK	ST	PTS/AVG
2012-1	3 22-0	127-5.8	16-43	.372	6-19	.316	4-9	.444	16-12	28-1.3	23-0	10	13	6	12	42-1.9
2013-1	4 35-2	371-10.6	44-112	.393	1-13	.077	20-38	.526	37-67	104-3.0	72-1	22	41	25	41	109-3.1
2014-1	5 4-0	20-5.0	3-7	.429	0-1	.000	1-2	.500	4-2	6-1.5	6-0	2	5	1	3	7-1.8
TOTAL	61-2	518-8.5	63-162	.389	7-33	.212	25-49	.510	57-81	138-2.3	101-1	34	59	32	56	158-2.6

Bria Goss • 5-10 • Guard • Senior

Indianapolis, Ind. (Ben Davis)



2014-15 (Senior)

- Has missed the last five games due to a broken left thumb sustained in shoot around on Dec. 14 before the Belmont game.
- Nominee for the prestigious Allstate WBCA Good Works Team.
 Became the 29th Wildcat to score 1,000 career points vs. Florida in the SEC Tournament last season and now ranks 23rd on the all-time scoring list with 1,140 career points.
- Has started in 102 of 117 career games, including 17 straight before her thumb injury.
 Has scored in double figures in three of her last five games.
 Has taken nine charges this season, second on the team behind Jennifer O'Neill.

- Ranks sixth on UK's career list for free throws made (338) and is fourth in FT percentage (.814).
- Scored a season-high 16 points vs. Northern Kentucky, including seven from the free throw line.
- UK's third-leading returning scorer from last season with 10.0 points per game.
- Went on a service trip to Ethiopia over the summer with UK Athletics.
- Is set to graduate in May with a degree in communications.
- Led the SEC and ranked seventh nationally in free throw percentage (.901) last season.
- Her free throw percentage of 90.1 set a new school mark for free throw percentage in a single season in 2013-14.
- Coach Mitchell says, "Bria is the epitome of what we want a Kentucky basketball player to be. She is of highest character, she has the greatest work ethic, she cares about people, cares about this program, cares about Kentucky and winning.'
- One of seven high school All-Americans on the squad.

		Gos	ss' 2014	-15 Ga	ame-by-G	Same St	atistic	S			
Opponent	Min	FG-A	3PT-A	FT-A	O-D-T	PF	Α	то	BS	ST	PTS
APPALACHIAN STATE*	21	2-5	0-1	2-2	1-1-2	3	5	3	1	3	6
BAYLOR*	19	1-6	1-2	2-4	1-5-6	3	1	1	0	1	5
MOREHEAD STATE*	18	2-8	1-3	2-3	2-3-5	1	7	2	1	2	7
at Central Michigan*	28	1-3	0-2	4-5	0-4-4	2	2	4	0	2	6
vs. Illinois*	18	2-5	0-0	0-0	1-0-1	4	3	2	0	0	4
vs. Oklahoma*	33	1-6	0-3	6-12	2-2-4	2	1	3	0	2	8
vs. South Florida*	30	3-7	1-2	3-4	3-2-5	2	0	1	1	0	10
NORTHERN KENTUCKY*	28	4-5	1-2	7-10	2-2-4	1	0	0	0	2	16
at Louisville*	35	5-6	1-2	0-0	1-0-1	3	2	2	1	1	11
MIDDLE TENNESSEE STATE*	27	3-7	1-2	2-2	1-1-2	2	1	3	0	1	9
BELMONT*	3	0-0	0-0	0-0	0-0-0	1	0	0	0	0	0
at Duke				Dic	d not play (Inju	ıry)					
TENNESSEE STATE				Dic	l not play (Inju	ıry)					
at Alabama				Dic	l not play (Inju	ıry)					
OLE MISS				Dic	l not play (Inju	ıry)					
AUBURN				Did	l not play (Inju	ry)					
at South Carolina											
FLORIDA											
at LSU											
at Missouri											
TENNESSEE											
GEORGIA											
at Vanderbilt											
MISSISSIPPI STATE											
at Tennessee											
TEXAS A&M											
at Ole Miss											
at Arkansas											
SOUTH CAROLINA											
* Started game											

* Started game

2014-15 Season Highs

Points:	16 vs. NKU 12/3/14
FGM:	5 at Louisville 12/7/14
FGA:	8 vs. Morehead State 11/19/14
FTM:	7 vs. NKU 12/3/14
FTA:	12 vs. Oklahoma 11/28/14
3FGM:	1, five times, last vs. MTSU 12/12/14
3FGA:	3, twice, last vs. Oklahoma 11/28/14
O-Rebounds:	3 vs. USF 11/29/14
D-Rebounds:	5 vs. Baylor 11/17/14
Total Rebounds:	6 vs. Baylor 11/17/14
Assists:	7 vs. Morehead State 11/19/14
Blocks:	1, three times, last vs. Louisville 12/7/14
Steals:	3 vs. Appalachian State 11/14/14
Minutes:	35 vs. Louisville 12/7/14

Career Highs

23 vs. Grambling State 12/29/13
8 at Georgia 1/18/12
17, twice, last at Georgia 1/18/12
12 vs. Grambling State 12/29/13
12, four times, last vs. Oklahoma 11/28/14
3, seven times, last vs. Lipscomb 11/21/13
7 vs. Miami (Ohio) 11/28/12
5, four times, last vs. Grambling State 12/29/13
6 vs. Wright State 3/22/14
9 vs. Florida 1/22/12
7 vs. Morehead State 11/19/14
2 vs. Baylor 12/6/13
6 vs. Arkansas-Pine Bluff 12/11/11
49 vs. Baylor 12/6/13

	13-14	14-15	Career
cored 10+ Points	19	3	61
cored 15+ Points	8	2	19
cored 20+ Points	3	-	4
Made 3+ 3FG	1	-	6
+ Rebounds	16	3	39
. Assists	0	4	22

Extras

Scored 10-Scored 15-Scored 20-Made 3+ 3 5+ Rebour 3+ Assists 3+ Steals 23 21 15 13 18 Led UK in Scoring Led UK in Assists Led UK in Steals

2014-15 Honors

Allstate WCBA Good Works Team



	Bria Goss' Career Stats															
Year	GP-GS	MIN	FG-FGA	PCT	3FG-FGA	PCT	FT-FTA	PCT	OFF-DEF	TOT-AVG	PF-FO	Α	TO	BLK	ST	PTS-AVG
2011-12	2 35-35	928-26.5	126-339	.372	34-103	.330	98-134	.731	64-77	141-4.0	75-1	52	62	2	50	384-11.0
2012-13	36-22	883-24.5	102-265	.385	28-100	.280	86-102	.843	54-51	105-2.9	65-0	44	55	4	57	318-8.8
2013-14	1 35-34	949-27.1	99-250	.396	32-90	.356	127-141	.901	50-93	143-4.1	72-2	46	39	10	39	357-10.2
2014-1	5 11-11	260-23.6	24-58	.414	6-19	.316	27-38	.711	14-20	34-3.1	25-1	19	21	4	14	81-7.4
TOTAL	117-102	3020-25.8	351-912	.385	100-312	.321	338-415	.814	182-241	423-3.6	237-4	161	177	20	160	1140-9.7

Linnae Harper • 5-8 • Guard • Sophomore

CHICAGO, ILL. (WHITNEY YOUNG HS)



2014-15 (Sophomore)

- Team's third-leading scorer (10.8 ppg) ... Double-figure points in two straight games.
- Has started the last five games, earning first career start at Duke (12/21).
- Loves to rebound and has a knack for crashing the boards ... Leads the team in rebounds, averaging 6.8 per game ... Has a team-high 52 offensive boards ... Shortest player in the SEC to average at least 6.8 rebounds per game.
- Has pulled down seven or more rebounds in five of the last eight games.
- Leads the team in steals with 32.
- Scored 12 points and grabbed a career-high 14 rebounds vs. Ole Miss (1/4/15) for her third career double-double, and third of the season (Morehead State, Oklahoma) ... A career-high eight of her 14 boards were offensive ... Also played a career-high 36 minutes in the win.

 • Has double-figure points in 14 of her last 20 games, dating back to last season.

- Averaged 9.3 points per game in the Paradise Jam.
 Set new career highs in field goals made (10), field goals attempted (21), points (22), minutes played (28) and rebounds (12) against Oklahoma.
- Charted her second career double-double vs. the Sooners (22/12) ... Also grabbed one vs. Morehead on Nov 19.
- Named to the SEC All-Tournament Team after averaging 10.3 points off the bench in three SEC Tournament games. Named to the SEC All-Freshman Team by the league's coaches.
- One of seven high school All-Americans on the squad.
- Rated as the No. 5 recruit in the country as a senior, which makes her the highest-ranked recruit in UK Hoops history.

Harper's 2014-15 Game-by-Game Statistics

- High school teammates with Janee Thompson at powerhouse Whitney Young HS.
- The only left-handed player on the team.

Opponent	Min	FG-A	3PT-A	FT-A	O-D-T	PF	Α	TO	BS	ST	PTS
APPALACHIAN STATE	21	8-16	1-3	0-0	2-5-7	0	4	4	2	0	17
BAYLOR	19	4-10	1-2	2-4	1-5-6	0	0	0	0	0	11
MOREHEAD STATE	25	6-12	0-1	1-4	5-5-10	3	1	1	0	1	13
at Central Michigan	22	5-11	0-1	0-1	5-1-6	1	0	3	0	5	10
vs. Illinois	27	0-5	0-1	2-2	0-2-2	4	1	3	0	3	4
vs. Oklahoma	28	10-21	1-3	1-4	7-5-12	4	2	5	0	4	22
vs. South Florida	17	1-6	0-0	1-2	2-1-3	1	1	2	0	0	3
NORTHERN KENTUCKY	24	5-10	0-0	3-7	3-0-3	2	4	1	0	1	13
at Louisville	17	5-9	1-1	1-3	0-8-8	3	2	2	0	1	12
MIDDLE TENNESSEE STATE	19	2-11	0-0	0-0	3-5-8	1	0	4	1	2	4
BELMONT	30	6-14	0-1	0-0	5-2-7	3	2	0	0	0	12
at Duke*	25	1-8	0-0	0-0	3-2-5	4	2	1	0	2	2
TENNESSEE STATE*	33	5-12	0-1	7-12	6-2-8	3	6	4	0	4	17
at Alabama*	24	3-9	0-1	1-3	1-4-5	3	0	4	1	4	7
OLE MISS*	36	6-16	0-0	0-4	8-6-14	3	1	5	0	4	12
AUBURN*	31	7-15	0-1	1-3	1-4-5	1	2	3	1	0	15
at South Carolina											
FLORIDA											
at LSU											
at Missouri											
TENNESSEE											
GEORGIA											
at Vanderbilt											
MISSISSIPPI STATE											
at Tennessee											
TEXAS A&M											
at Ole Miss											
at Arkansas											
SOUTH CAROLINA											
* Ottt											

*	Started	game
---	---------	------

2014-15 Season Highs

Points:	22 vs. Oklahoma 11/28/14
FGM:	10 vs. Oklahoma 11/28/14
FGA:	21 vs. Oklahoma 11/28/14
FTM:	7 vs. Tennessee State 12/28/14
FTA:	12 vs. Tennessee State 12/28/14
3FGM:	1, five times, last at Alabama 1/2/15
3FGA:	3, three times, last at Alabama 1/2/15
O-Rebounds:	8 vs. Ole Miss 1/4/15
D-Rebounds:	8 vs. Louisville 12/7/14
Total Rebounds:	14 vs. Ole Miss 1/4/15
Assists:	6 vs. Tennessee State 12/28/14
Blocks:	1, twice, last vs. Auburn 1/8/15
Steals:	5 vs. Central Michigan 11/22/14
Minutes:	36 vs. Ole Miss 1/4/15

	areer Highs
Points:	22 vs. Oklahoma 11/28/14
FGM:	10 vs. Oklahoma 11/28/14
FGA:	21 vs. Oklahoma 11/28/14
FTM:	7 vs. Tennessee State 12/28/14
FTA:	12 vs. Tennessee State 12/28/14
3FGM:	2 vs. Baylor 3/29/14
3FGA:	3, four times, last at Alabama 1/2/15
O-Rebounds:	8 vs. Ole Miss 1/4/15
D-Rebounds:	8 vs. Louisville 12/7/14
Total Rebounds:	14 vs. Ole Miss 1/4/15
Assists:	6 vs. Tennessee State 12/28/14
Blocks:	1, three times, last vs. Auburn 1/8/15
Steals:	5 vs. Central Michigan 11/22/14
Minutes:	36 vs. Ole Miss 1/4/15

Extras								
Scored 10+ Points Scored 15+ Points Scored 20+ Points Double-figure rebounds Double-doubles Made 3+ 3FG 5+ Rebounds 3+ Assists 2+ Steals Led UK in Scoring Led UK in Assists Led UK in Steals	13-14 14 3 n/a n/a n/a n/a 2 7 1 n/a 2	14-15 10 3 1 3 3 1 10 3 7 - 3 3	Career 24 6 1 3 3 1 18 5 14 1 3 5 5					



						Linna	ae Har	per's	Career	Stats						
Year	GP-GS	MIN	FG-FGA	PCT	3FG-FGA	PCT	FT-FTA	PCT	OFF-DEF	TOT-AVG	PF-FO	Α	TO	BLK	ST	PTS-AVG
2013-14	35-0	498-14.2	105-224	.469	6-25	.240	27-48	.563	45-52	97-2.8	52-0	27	37	2	25	243-6.9
2014-15	16-5	403-25.2	74-185	.400	4-16	.250	21-51	.412	52-57	109-6.8	36-0	28	40	3	32	173-10.8
TOTAL	51-5	901-17.7	179-409	.438	10-41	.244	48-99	.485	97-109	206-4.0	88-0	55	77	5	57	416-8.2

Jaycee Coe • 5-11 • Guard • Freshman

GAINESBORD, TENN. (JACKSON CO.)



2014-15 (Freshman)

- Scored first career points on a 3-point FG in the first half against Morehead State (11/19/14).
- Possesses a deep and accurate shooting range.
 Collected first career rebounds (3) against Tennessee St. (12/28/14) in a career high 14 minutes.
- Saw first-career SEC playing time vs. Auburn (1/8/15).
- Had a slight setback in October when she was involved in a car crash with teammate Ivana Jakubcova ... Both players suffered concussions and missed Big Blue Madness.
- Saw first-career playing time in the second half against Appalachian State (11/14/14). Played a career-high 11 minutes at Duke (12/21/14).
- Comes from a family of athletes as her mom played basketball and Eastern Kentucky and father played at Samford and Tennessee Tech.

Coe's 2014-15 Game-by-Game Statistics

Aged at Salinburg and Telmissec Telm.

Rated the 25th-best shooting guard in the country by ESPN.com

Two-time Class A Tennessee Miss Basketball ... Compiled over 2,300 points in her career at

Jackson County High School.

		COE	5 20 14	-13 00	iiile-by-c	Janne St	สแรแษ	•			
Opponent	Min	FG-A	3PT-A	FT-A	O-D-T	PF	Α	TO	BS	ST	PTS
APPALACHIAN STATE	3	0-0	0-0	0-0	0-0-0	0	0	0	0	0	0
BAYLOR				Did N	Not Play (Coa	ch's Decision	n)				
MOREHEAD STATE	3	1-3	1-3	0-0	0-0-0	0	0	0	0	0	3
at Central Michigan				Did N	Not Play (Coa	ch's Decision	n)				
vs. Illinois	0	0-0	0-0	0-0	0-0-0	0	0	0	0	1	0
vs. Oklahoma Did Not Play (Coach's Decision)											
vs. South Florida Did Not Play (Coach's Decision)											
NORTHERN KENTUCKY				Did N	Not Play (Coa	ch's Decision	n)				
at Louisville				Did N	Not Play (Coa	ch's Decision	n)				
MIDDLE TENNESSEE STATE				Did N	Not Play (Coa	ch's Decision	n)				
BELMONT	8	0-2	0-2	0-0	0-0-0	1	0	0	0	0	0
at Duke	11	0-4	0-4	0-0	0-0-0	1	1	1	1	0	0
TENNESSEE STATE	14	0-3	0-3	0-0	0-3-3	0	2	0	0	0	0
at Alabama				Did N	Not Play (Coa	ch's Decision	n)				
OLE MISS				Did N	Not Play (Coa	ch's Decision	n)				
AUBURN	1	0-0	0-0	0-0	0-0-0	0	0	0	0	0	0
at South Carolina											
FLORIDA											
at LSU											
at Missouri											
TENNESSEE											
GEORGIA											
at Vanderbilt											
MISSISSIPPI STATE											
at Tennessee											
TEXAS A&M											
at Ole Miss											
at Arkansas											
SOUTH CAROLINA											

*	Started	game

2014-15 Season Highs

Points:	3 vs. Morehead State 11/19/14
FGM:	1 vs. Morehead State 11/19/14
FGA:	4 at Duke 12/21/14
FTM:	-
FTA:	-
3FGM:	1 vs. Morehead State 11/19/14
3FGA:	4 at Duke 12/21/14
O-Rebounds:	-
D-Rebounds:	3 vs. Tennessee State 12/28/14
Total Rebounds:	3 vs. Tennessee State 12/28/14
Assists:	2 vs. Tennessee State 12/28/14
Blocks:	1 at Duke 12/21/14
Steals:	1 vs. Illinois 11/27/14
Minutes:	14 vs. Tennessee State 12/28/14

Career Highs

Points:		3 vs. Morehead State	11/19/14
FGM:		1 vs. Morehead State	11/19/14
FGA:		4 at Duke	12/21/14
FTM:			-
FTA:			-
3FGM:		1 vs. Morehead State	11/19/14
3FGA:		4 at Duke	12/21/14
O-Rebounds:			-
D-Rebounds:		3 vs. Tennessee State	12/28/14
Total Rebounds	s:	3 vs. Tennessee State	12/28/14
Assists:		2 vs. Tennessee State	12/28/14
Blocks:		1 at Duke	12/21/14
Steals:		1 vs. Illinois	11/27/14
Minutes:	1	4 vs. Tennessee State	12/28/14

Extras

0 140 8 14	14-15	Career
Scored 10+ Points	-	-
Scored 15+ Points	-	-
Scored 20+ Points	-	-
Made 3+ 3FG	-	-
Double-figure Rebounds	-	-
5+ Assists	-	-
3+ Steals	-	-
Led UK in Scoring	-	-
Led UK in Assists	-	-
Led UK in Steals	-	-



						Jay	jcee Co	ne's (Career S	itats						
Year	GP-GS	MIN	FG-FGA	PCT	3FG-FGA	PCT	FT-FTA	PCT	OFF-DEF	TOT-AVG	PF-FO	Α	TO	BLK	ST	PTS-AVG
2014-1	5 7-0	41-5.9	1-12	.083	1-12	.083	0-0	.000	0-3	3-0.4	2-0	3	1	1	1	3-0.4
TOTAL	7-0	41-5.9	1-12	.083	1-12	.083	0-0	.000	0-3	3-0.4	2-0	3	1	1	1	3-0.4



Makayla Epps • 5-10 • Guard • Sophomore

LEBANON. KY. (MARION COUNTY HS)



2014-15 (Sophomore)

- Ranks second on the team and 12th in the SEC in scoring with 13.3 ppg.
- Has dished out 45 assists, including a season-high six vs. Middle Tennessee (12/12/14) and Auburn (1/8/15) ... Leads the SEC in league games only in assist/turnover ratio (4.5).
- Has 18 career games in double-digit points, including 13 this season and four straight.
- Has played 30+ minutes in the last eight of the last nine games.
- Attempted 87 free throws, the most on the team, while shooting 59-of-87 (.678) from the line.
- Started second career game, and first of the season against Tennessee State (12/28/14).
- Averaged a Paradise Jam-high 20.3 points per game in three-game tournament.
- Named the MVP of the 2014 Paradise Jam's Reef Division.
- Came off the bench to score 12 points in the comeback win over a tough South Florida team in the third game in three days, including 11 points in the decisive second half.

 Scored a career-high 29 points vs. Oklahoma (11/28/14), including nine in the overtime period
- Also charted new career bests in field goals made (9), attempted (14), minutes (41), free throws made (11), and rebounds
- Scored 12 points, going a perfect 6-for-6 from the floor, and dished out a team-high six assists vs. Middle Tennessee
- (12/12/14).Came off the bench for 12 points vs. No. 8/9 Baylor (11/17/14), hitting 7-of-8 free throws and grabbing a then career-high

Epps' 2014-15 Game-by-Game Statistics

- eight rebounds. As a natural point guard, she charted 46 assists with just 18 turnovers last season.
- One of seven high school All-Americans on the squad.
- Was the first Lady Knight to be named a McDonald's All-American.
- Daughter of former Wildcat Anthony Epps, who was the starting PG for the 1996 National Championship team. Named the 2013 Kentucky Gatorade Player of the Year.
- Majoring in undergraduate studies.

Opponent	Min	FG-A	3PT-A	FT-A	O-D-T	PF	Α	то	BS	ST	PTS
APPALACHIAN STATE	24	6-11	2-6	2-3	3-1-4	3	3	3	0	3	16
BAYLOR	28	2-5	1-1	7-8	1-7-8	2	2	1	0	1	12
MOREHEAD STATE	23	4-9	1-3	0-0	1-3-4	0	4	2	0	0	9
at Central Michigan	30	6-12	0-2	0-1	1-3-4	0	4	2	0	2	12
vs. Illinois	32	7-11	0-0	6-9	1-4-5	2	2	0	0	2	20
vs. Oklahoma	41	9-14	0-1	11-15	3-7-10	3	4	2	1	3	29
vs. South Florida	29	3-8	0-0	6-13	1-1-2	3	2	1	0	0	12
NORTHERN KENTUCKY	32	4-11	1-2	2-4	0-0-6	0	1	0	0	0	11
at Louisville	30	4-11	0-0	2-3	1-3-4	0	2	2	0	2	10
MIDDLE TENNESSEE STATE	32	6-6	0-0	0-2	2-3-5	0	6	3	0	0	12
BELMONT	30	2-8	1-3	2-2	1-2-3	1	2	1	0	0	7
at Duke	31	3-9	0-1	2-3	4-1-5	2	2	2	0	3	8
TENNESSEE STATE	34	5-14	0-4	6-8	2-1-3	2	2	1	1	1	16
at Alabama*	32	5-11	0-1	4-7	4-3-7	3	3	0	0	3	14
OLE MISS*	35	3-17	0-3	6-6	3-3-6	0	0	1	0	0	12
AUBURN*	25	4-9	1-3	3-4	1-3-4	1	6	1	0	1	12
at South Carolina											
FLORIDA											
at LSU											
at Missouri											
TENNESSEE											
GEORGIA											
at Vanderbilt											
MISSISSIPPI STATE											
at Tennessee											
TEXAS A&M											
at Ole Miss											
at Arkansas											
SOUTH CAROLINA											
* Ctarted serve											

* Started game

2014-15 Season Highs

FGA: 17 vs. Ole Miss 1/4/FTM: FTM: 11 vs. Oklahoma 11/28/FTA: 3FGM: 2 vs. Appalachian State 11/14/FTGA: 3FGA: 4 vs. Tennessee State 12/28/FTGA: 0-Rebounds: 4 at Alabama 1/2/FTGA: D-Rebounds: 7, twice, last vs. Oklahoma 11/28/FTGA: Total Rebounds: 10 vs. Oklahoma 11/28/FTGA: Assists: 6, twice, vs. Auburn 1/8/FTGA: Blocks: 1, twice, last vs. Tennessee State 12/28/FTGA: Steals: 3, three times, last at Alabama 1/2/FTGA:	Points:	29 vs. Oklahoma 11/28/14
FTM: 11 vs. Oklahoma 11/28/ FTA: 15 vs. Oklahoma 11/28/ 3FGM: 2 vs. Appalachian State 11/14/ 3FGA: 4 vs. Tennessee State 12/28/ O-Rebounds: 4 at Alabama 1/2/ D-Rebounds: 7, twice, last vs. Oklahoma 11/28/ Total Rebounds: 10 vs. Oklahoma 11/28/ Assists: 6, twice, vs. Auburn 1/8/ Blocks: 1, twice, last vs. Tennessee State 12/28/ Steals: 3, three times, last at Alabama 1/2/	FGM:	9 vs. Oklahoma 11/28/14
FTA: 15 vs. Oklahoma 11/28/ 3FGM: 2 vs. Appalachian State 11/14/ 3FGA: 4 vs. Tennessee State 12/28/ O-Rebounds: 4 at Alabama 1/2/ D-Rebounds: 7, twice, last vs. Oklahoma 11/28/ Total Rebounds: 10 vs. Oklahoma 11/28/ Assists: 6, twice, vs. Auburn 1/8/ Blocks: 1, twice, last vs. Tennessee State 12/28/ Steals: 3, three times, last at Alabama 1/2/	FGA:	17 vs. Ole Miss 1/4/15
3FGM: 2 vs. Appalachian State 11/14/ 3FGA: 4 vs. Tennessee State 12/28/ O-Rebounds: 4 at Alabama 1/2/ D-Rebounds: 7, twice, last vs. Oklahoma 11/28/ Total Rebounds: 10 vs. Oklahoma 11/28/ Assists: 6, twice, vs. Auburn 1/8/ Blocks: 1, twice, last vs. Tennessee State 12/28/ Steals: 3, three times, last at Alabama 1/2/	FTM:	11 vs. Oklahoma 11/28/14
3FGA: 4 vs. Tennessee State 12/28/ O-Rebounds: 4 at Alabama 1/2/ D-Rebounds: 7, twice, last vs. Oklahoma 11/28/ Total Rebounds: 10 vs. Oklahoma 11/28/ Assists: 6, twice, vs. Auburn 1/8/ Blocks: 1, twice, last vs. Tennessee State 12/28/ Steals: 3, three times, last at Alabama 1/2/	FTA:	15 vs. Oklahoma 11/28/14
O-Rebounds: 4 at Alabama 1/2/ D-Rebounds: 7, twice, last vs. Oklahoma 11/28/ Total Rebounds: 10 vs. Oklahoma 11/28/ Assists: 6, twice, vs. Auburn 1/8/ Blocks: 1, twice, last vs. Tennessee State 12/28/ Steals: 3, three times, last at Alabama 1/2/	3FGM:	2 vs. Appalachian State 11/14/14
D-Rebounds: 7, twice, last vs. Oklahoma 11/28/ Total Rebounds: 10 vs. Oklahoma 11/28/ Assists: 6, twice, vs. Auburn 1/8/ Blocks: 1, twice, last vs. Tennessee State 12/28/ Steals: 3, three times, last at Alabama 1/2/	3FGA:	4 vs. Tennessee State 12/28/14
Total Rebounds: 10 vs. Oklahoma 11/28/ Assists: 6, twice, vs. Auburn 1/8/ Blocks: 1, twice, last vs. Tennessee State 12/28/ Steals: 3, three times, last at Alabama 1/2/	O-Rebounds:	4 at Alabama 1/2/15
Assists: 6, twice, vs. Auburn 1/8/ Blocks: 1, twice, last vs. Tennessee State 12/28/ Steals: 3, three times, last at Alabama 1/2/	D-Rebounds:	7, twice, last vs. Oklahoma 11/28/14
Blocks: 1, twice, last vs. Tennessee State 12/28/ Steals: 3, three times, last at Alabama 1/2/	Total Rebounds:	10 vs. Oklahoma 11/28/14
Steals: 3, three times, last at Alabama 1/2/	Assists:	6, twice, vs. Auburn 1/8/15
	Blocks:	1, twice, last vs. Tennessee State 12/28/14
Minutes: 41 vs. Oklahoma 11/28/	Steals:	3, three times, last at Alabama 1/2/15
Williates. 41 vs. Oklatiotila 11/20/	Minutes:	41 vs. Oklahoma 11/28/14

Career Highs

Points:	29 vs. Oklahoma 11/28/14
FGM:	9 vs. Oklahoma 11/28/14
FGA:	17 vs. Ole Miss 1/4/15
FTM:	11 vs. Oklahoma 11/28/14
FTA:	15 vs. Oklahoma 11/28/14
3FGM:	2, four times, last 11 vs. Appalachian State 11/14/14
3FGA:	4 vs. Tennessee State 12/28/14
O-Rebounds	4, two times, last at Alabama 1/2/15
D-Rebounds	: 7, twice, last vs. Oklahoma 11/28/14
Total Rebou	nds: 10 vs. Oklahoma 11/28/14
Assists:	7 vs. Wright State 3/22/14
Blocks:	1, twice, last vs. Tennessee State 12/28/14
Steals:	3, five times, last at Alabama 1/2/15
Minutes:	41 vs. Oklahoma 11/28/14

Extras

Scored 10+ Points Scored 15+ Points Scored 20+ Points Made 3+ 3FG 5+ Assists 4+ Rebounds 3+ Steals Led UK in Scoring	13-14 5 1 n/a n/a 3 4 1	14-15 13 4 2 - 2 11 3 2	Career 18 5 2 n/a 5 15 4	
Led UK in Assists	3	6	9	
Led UK in Steals	1	2	3	

2014-15 Honors

Paradise Jam Tournament MVP Paradise Jam All-Tournament Team



						Mak	ayla E	pps'	Career .	Stats						
Year	GP-GS	MIN	FG-FGA	PCT	3FG-FGA	PCT	FT-FTA	PCT	OFF-DEF	TOT-AVG	PF-FO	Α	TO	BLK	ST	PTS-AVG
2013-14	34-1	391-11.5	56-116	.483	12-41	.293	31-46	.674	10-37	47-1.4	32-0	46	21	0	11	155-4.6
2014-15	16-4	488-30.5	73-166	.440	7-30	.233	59-88	.670	29-51	80-5.0	22-0	45	22	2	21	212-13.3
TOTAL	50-5	879-17.6	129-282	.457	19-71	.268	90-134	.672	39-88	127-2.5	54-0	91	43	2	32	367-7.3

Alexis Jennings • 6-2• Forward/Center • Freshman

Madison, Ala. (Sparkman HS)



* Started game

2014-15 (Freshman)

- Averaging 8.3 points per game and 3.1 rebounds per game in 15.3 minutes per game.
- In the last seven games, has averaged 15.2 ppg, 4.8 rpg and is 25-of-33 from the free throw line
- Started first career game vs. Auburn, scoring 12 points. Earned SEC Freshman of the Week honors for the second time in three weeks after scoring a career-high 27 points vs. Tennessee State ... Also had career highs in minutes (29), field goals made (8), 3-pointers (3) and rebounds (8) ... The 27 points marked the second-highest single-game output by a UK player this season (Epps, 29, vs. Oklahoma).

 Had back-to-back 20 min.
- Had back-to-back 20-point games after scoring 27 vs. Tennessee State and 21 vs. Alabama ...
 First UK freshman to accomplish that feat since A'dia Mathies in 2010.
- Has scored in double figures seven times this season, including five straight from 12/12/14-1/4/15.
- Named SEC Freshman of the Week on Dec. 15 after setting career highs in points, rebounds, blocks, and recording her first back-to-back double-figure games.

 Scored a then career-high 17 points at Duke (12/21/14), for her third-straight double-figure scoring game.

- Finished with 2,594 career points for Sparkman, who retired her jersey in April of 2014.

 Mother, Tracy McCall, was a four-year starter at the University of North Alabama and was inducted in the UNA Hall of Fame in 2003 ... Father, Bennie Jennings, played football at UNA from 1985-90 and was inducted into the Hall of Fame in 2009.
- Named Gatorade Alabama Player of the Year and 6A Player of the Year after averaging 22.5 points, 10.5 rebounds, 3.9 blocks, 3.2 steals per game and shooting 81 percent from the free throw line during the Senators' run to the state championship

Jennings's 2014-15 Game-by-Game Statistics

		Jennin	igs 3 20	17-13	Carrie-by	y-Gaine	Otatio	.103			
Opponent	Min	FG-A	3PT-A	FT-A	O-D-T	PF	Α	то	BS	ST	PTS
APPALACHIAN STATE	14	2-3	0-0	6-8	1-3-4	4	1	3	0	1	10
BAYLOR	4	0-0	0-0	0-0	0-0-0	0	0	1	0	1	0
MOREHEAD STATE	15	3-9	0-1	0-0	1-0-1	0	0	0	0	0	6
at Central Michigan	9	1-3	1-1	2-2	1-1-2	4	0	1	0	0	2
vs. Illinois	6	0-2	0-0	0-0	1-1-2	0	0	1	0	0	0
vs. Oklahoma	12	0-2	0-1	3-4	0-1-1	4	0	4	1	0	3
vs. South Florida	9	0-0	0-0	0-0	2-1-3	1	0	1	1	0	0
NORTHERN KENTUCKY	18	0-3	0-1	1-4	0-4-4	2	0	1	0	0	1
at Louisville	3	0-0	0-0	0-0	0-0-0	1	0	1	0	0	0
MIDDLE TENNESSEE STATE	18	3-6	1-1	4-4	3-4-7	1	0	2	2	0	11
BELMONT	14	3-7	0-2	4-4	2-3-5	2	0	0	1	0	10
at Duke	24	7-13	0-3	3-4	1-2-3	4	0	1	1	1	17
TENNESSEE STATE	29	8-15	3-4	8-12	5-3-8	1	0	0	1	1	27
at Alabama	26	9-14	0-0	3-6	4-1-5	3	0	1	1	2	21
OLE MISS	17	4-6	0-1	1-1	0-2-2	5	0	2	0	1	9
AUBURN*	26	5-9	0-1	1-2	1-0-1	2	0	0	0	1	12
at South Carolina											
FLORIDA											
at LSU											
at Missouri											
TENNESSEE											
GEORGIA											
at Vanderbilt											
MISSISSIPPI STATE											
at Tennessee											
TEXAS A&M											
at Ole Miss											
at Arkansas											
SOUTH CAROLINA											

2014-15 Season Highs

Points:	27 vs. Tennessee State 12/28/14
FGM:	9 at Alabama 1/2/15
FGA:	15 vs. Tennessee State 12/28/14
FTM:	8 vs. Tennessee State 12/28/14
FTA:	12 vs. Tennessee State 12/28/14
3FGM:	3 vs. Tennessee State 12/28/14
3FGA:	4 vs. Tennessee State 12/28/14
O-Rebounds:	5 vs. Tennessee State 12/28/14
D-Rebounds:	4, twice, last vs. MTSU 12/12/14
Total Rebounds:	8 vs. Tennessee State 12/28/14
Assists:	1 vs. Appalachian State 11/14/14
Blocks:	1, three times, last at Alabama 1/2/15
Steals:	2 at Alabama 1/2/15
Minutes:	29 vs. Tennessee State 12/28/14

Career Highs

Points:	27 vs. Tennessee State 12/28/14
FGM:	9 at Alabama 1/2/15
FGA:	15 vs. Tennessee State 12/28/14
FTM:	8 vs. Tennessee State 12/28/14
FTA:	12 vs. Tennessee State 12/28/14
3FGM:	3 vs. Tennessee State 12/28/14
3FGA:	4 vs. Tennessee State 12/28/14
O-Rebounds:	5 vs. Tennessee State 12/28/14
D-Rebounds:	4, twice, last vs. MTSU 12/12/14
Total Rebounds:	8 vs. Tennessee State 12/28/14
Assists:	1 vs. Appalachian State 11/14/14
Blocks:	1, three times, last at Alabama 1/2/15
Steals:	2 at Alabama 1/2/15
Minutes:	29 vs. Tennessee State 12/28/14

Extras

2014-15 Honors

SEC Freshman of the Week (12/15/14) SEC Freshman of the Week (12/29/14)



	Alexis Jenning's Career Stats															
Year	GP-GS	MIN	FG-FGA	PCT	3FG-FGA	PCT	FT-FTA	PCT	OFF-DEF	TOT-AVG	PF-FO	Α	TO	BLK	ST	PTS-AVG
2014-15	16-1	244-15.3	45-92	.489	5-16	.313	37-51	.725	23-26	49-3.1	32-1	1	20	8	8	132-8.3
TOTAL	16-1	244-15.3	45-92	.489	5-16	.313	37-51	.725	23-26	49-3.1	32-1	1	20	8	8	132-8.3

Alyssa Rice • 6-3 • Center • Freshman

REYNOLDSBURG, OHIO (REYNOLDSBURG HS)



2014-15 (Freshman)

- Averaging 2.6 points per game, while grabbing 3.1 boards per game.

 Scored a career-high six points vs. Auburn, shooting 3-of-4 from the floor.

 Started three of the last seven games, after missing the start vs. Tennessee State due to illness.

 Scored a then career-high tying five points vs. Tennessee State (12/28/14).

 Earned her first career start vs. Middle Tennessee State (12/12/14) and swatted away a career-high two blocks in 19 minutes.
- Has scored at least one point in every game but two this season (at Duke and vs. Ole Miss). Grabbed a career-high eight rebounds vs. Oklahoma (11/28/14).
- Led UK with two steals in just 18 minutes of action in the win over No. 8/9 Baylor in Rupp Arena.
- One of seven high school All-Americans on the team.
- Ranked the No. 3 post player in the country and 20th overall player according to ESPN.com.
- Holds the scoring (1433) and rebounding all-time record (904) at Reynoldsburg High School ... Led the Raiders to a 96-11 record during her four seasons.
- Averaged 19.1 points per game as a senior.
- Named Associated Press first-team All-Ohio and The Columbus Dispatch All-Metro team player of the year after averaging 19.1 points per game as a senior

Rice's 2014-15 Game-hy-Game Statistics

		RICE	S 2014	-15 Ga	me-by-G	ame St	atistics	5			
Opponent	Min	FG-A	3PT-A	FT-A	O-D-T	PF	Α	то	BS	ST	PTS
APPALACHIAN STATE	21	2-5	0-0	1-2	2-1-3	3	0	1	0	0	5
BAYLOR	18	1-3	0-0	0-0	1-0-1	3	0	1	0	2	2
MOREHEAD STATE	16	1-2	0-2	1-2	2-0-2	3	1	1	1	1	3
at Central Michigan	10	1-3	0-0	0-0	1-1-2	2	0	1	0	0	4
vs. Illinois	6	1-3	0-0	0-0	1-1-2	2	0	3	1	0	2
vs. Oklahoma	21	0-4	0-0	2-2	1-7-8	5	0	2	1	0	2
vs. South Florida	19	1-5	0-0	1-2	2-3-5	3	1	2	1	0	3
NORTHERN KENTUCKY	13	0-1	0-0	3-4	1-2-3	5	1	1	0	0	3
at Louisville	15	0-3	0-0	0-0	2-1-3	4	0	1	0	1	4
MIDDLE TENNESSEE STATE*	19	1-3	0-0	1-2	2-3-5	1	0	2	2	1	3
BELMONT*	21	1-3	0-0	2-2	0-2-2	1	0	2	1	0	4
at Duke*	16	0-4	0-0	0-2	3-0-3	2	0	2	0	0	0
TENNESSEE STATE	11	1-1	0-0	3-6	1-2-3	2	0	1	1	0	5
at Alabama	6	0-0	0-0	1-2	0-1-1	4	1	1	0	0	1
OLE MISS	12	0-2	0-0	0-0	2-3-5	2	0	0	0	0	0
AUBURN	12	3-4	0-0	0-0	0-1-1	4	0	1	0	0	6
at South Carolina											
FLORIDA											
at LSU											
at Missouri											
TENNESSEE											
GEORGIA											
at Vanderbilt											
MISSISSIPPI STATE											
at Tennessee											
TEXAS A&M											
at Ole Miss											
at Arkansas											
SOUTH CAROLINA											
+ Ottt											

* Started game

2014-15 Season Highs

Points:	6 vs. Auburn 1/8/15
FGM:	3 vs. Auburn 1/8/15
FGA:	5 vs. Appalachian State 11/14/14
FTM:	3, twice, last vs. Tennessee State 12/28/14
FTA:	6 vs. Tennessee State 12/28/14
3FGM:	-
3FGA:	2 vs. Morehead State 11/19/14
O-Rebounds:	3, at Duke 12/21/14
D-Rebounds:	7 vs. Oklahoma 11/28/14
Total Rebounds:	8 vs. Oklahoma 11/28/14
Assists:	1, four times, last at Alabama 1/2/15
Blocks:	2 vs. MTSU 12/12/14
Steals:	2 vs.Baylor 11/17/14
Minutes:	21, three times, last vs. Belmont 12/14/14

Career Highs

Points:	6 vs. Auburn 1/8/15
FGM:	3 vs. Auburn 1/8/15
FGA:	5 vs. Appalachian State 11/14/14
FTM:	3, twice, last vs. Tennessee State 12/28/14
FTA:	6 vs. Tennessee State 12/28/14
3FGM:	
3FGA:	2 vs. Morehead State 11/19/14
O-Rebounds:	3, at Duke 12/21/14
D-Rebounds:	7 vs. Oklahoma 11/28/14
Total Rebounds:	8 vs. Oklahoma 11/28/14
Assists:	1, four times, last at Alabama 1/2/15
Blocks:	2 vs. MTSU 12/12/14
Steals:	2 vs.Baylor 11/17/14
Minutes:	21, three times, last vs. Belmont 12/14/14

Extras

	14-15	Career							
Scored 10+ Points	-	-							
Scored 15+ Points	-	-							
Scored 20+ Points	-	-							
Made 3+ 3FG	-	-							
Double-figure Rebounds	-	-							
5+ Assists	-	-							
3+ Steals	-	-							
Led UK in Scoring	-	-							
Led UK in Assists	-	-							
Led UK in Steals	1	1							



	Alyssa Rice's Career Stats															
Year	GP-GS	MIN	FG-FGA	PCT	3FG-FGA	PCT	FT-FTA	PCT	OFF-DEF	TOT-AVG	PF-FO	Α	TO	BLK	ST	PTS-AVG
2014-15	16-3	236-14.8	13-46	.283	0-0	.000	15-26	.577	21-28	49-3.1	48-2	4	22	8	5	41-2.6
TOTAL	16-3	236-14.8	13-46	.283	0-0	.000	15-26	.577	21-28	49-3.1	48-2	4	22	8	5	41-2.6



Azia Bishop • 6-3 • Forward/Center • Senior

TOLEDO, OHIO (START HS)



2014-15 (Senior)

- Averaging 7.5 points per game (sixth on the team) and is second on the team with 6.6 rebounds per game ... Also second in the SEC with 1.9 blocks per game (30).
 Swatted a career-high six blocks vs. Tennessee State (12/28/14), with five coming in the first half.
 Ranks No. 4 on UK's all-time blocks list with 129 ... Needs 27 more to tie for third all-time.
 Has played in 117 career games with 19 starting assignments, including the last four.
 Eclipsed the 500 career rebound mark vs. Auburn (1/8/15) with 10.
 Has five double-figure scoring games this season, including two of the last five games.
 Collected her second double-double of the season with a season-high 15 points and career-high tying 12 rebounds vs. Belmont (12/14/14) ... Also had a team-high four blocks and three steals.
 Recorded her first double-double of the season and fourth of her career against Morehead State
- Recorded her first double-double of the season and fourth of her career against Morehead State (11/19/14), finishing the game with 11 points and 11 rebounds.

 • Started vs. Appalachian State (11/14/14) in the season opener and scored 14 points while also
- collecting nine rebounds in the win.

Rishon's 2014-15 Game-by-Game Statistics

- Has five career double-doubles, two this season.
- Played in all 35 games last season with five starts ... Averaged 5.3 points, 5.3 rebounds and 1.2 blocks per game.
- Led the team with 41 blocks last season.
- Majoring in social work and is inspired to help children by her six-year-old brother who is autistic.

		BISHO	prs 201	4-15 G	ame-by-	Game 3	otatistic	CS			
Opponent	Min	FG-A	3PT-A	FT-A	O-D-T	PF	Α	то	BS	ST	PTS
APPALACHIAN STATE*	19	6-10	0-1	2-4	5-4-9	5	0	2	2	1	14
BAYLOR*	22	3-6	0-0	0-0	2-1-3	2	2	4	4	0	6
MOREHEAD STATE*	21	5-9	0-1	2-2	6-5-11	1	0	1	0	2	11
at Central Michigan*	24	3-5	0-0	00	4-7-1	4	0	1	3	0	6
vs. Illinois*	27	6-7	0-0	1-6	4-3-7	2	0	2	1	1	13
vs. Oklahoma*	24	2-5	0-0	0-1	1-3-4	2	0	2	1	1	4
vs. South Florida*	15	0-2	0-0	1-2	2-8-10	4	0	0	2	1	4
NORTHERN KENTUCKY*	21	4-6	0-0	1-8	5-1-6	2	3	3	0	2	9
at Louisville*	10	1-1	0-0	0-0	0-1-1	5	0	2	0	0	2
MIDDLE TENNESSEE STATE	17	2-3	0-0	0-1	1-3-4	2	0	2	1	0	4
BELMONT	29	7-12	0-0	1-2	5-7-12	1	0	3	4	3	15
at Duke	27	7-9	0-0	1-2	4-1-5	3	1	2	1	2	15
TENNESSEE STATE*	19	3-5	0-0	0-1	1-3-4	5	3	3	6	2	6
at Alabama*	27	2-3	0-0	1-2	1-3-4	4	3	4	0	2	5
OLE MISS*	24	0-2	0-0	1-3	2-3-5	2	1	0	0	1	1
AUBURN*	28	2-7	0-0	4-9	4-3-10	3	1	0	5	4	8
at South Carolina											
FLORIDA											
at LSU											
at Missouri											
TENNESSEE											
GEORGIA											
at Vanderbilt											
MISSISSIPPI STATE											
at Tennessee											
TEXAS A&M											
at Ole Miss											
at Arkansas											
SOUTH CAROLINA											
* Ctarted game											

*	Started	game
	Ottartou	guillo

2014-15 Season Highs

15, twice, last at Duke 12/21/14
7, twice, last at Duke 12/21/14
12 vs. Belmont 12/14/14
4 vs. Auburn 1/8/15
9 vs. Auburn 1/8/15
-
1, three times, last vs. MTSU 12/12/14
6 vs. Morehead State 11/19/14
8 vs. USF 11/29/14
12 vs. Belmont 12/14/14
3, three times, last at Alabama 1/2/15
6 vs. Tennessee State 12/28/14
4 vs. Auburn 1/8/15
29 vs. Belmont 12/14/14

L	Career Highs
Points:	17 vs. LSU 1/27/13
FGM:	7, three times, last at Duke 12/21/14
FGA:	12 vs. Belmont 12/14/14
FTM:	6 vs. Northeastern 11/17/11
FTA:	10 vs. Northeastern 11/17/11
3FGM:	2 vs. Central Michigan 11/17/13
3FGA:	2, seven times, last at Georgia 1/30/14
O-Rebounds:	7, twice, last vs. Georgia Southern 11/13/13
D-Rebounds:	8 vs. USF 11/29/14
Total Rebounds:	12, twice, last vs. Belmont 12/14/14
Assists:	3, four times, last at Alabama 1/2/15
Blocks:	6 vs. Tennessee State 12/28/14
Steals:	5 vs. Jacksonville State 11/15/11
Minutes:	29 vs. Belmont 12/14/14

	Extra	5	
Scored 10+ Points Scored 15+ Points Scored 20+ Points Made 3+ 3FG Double-figure Rebounds Double-doubles 5+ Assists 3+ Steals Led UK in Scoring Led UK in Blocks Led UK in Steals	13-14 5 1 n/a n/a 4 2 n/a 1 1	14-15 5 2 - - 4 2 - 2 1 9	Career 10 4 n/a n/a 11 5 n/a 7 3 39



	Azia Bishop's Career Stats															
Year	GP-GS	MIN	FG-FGA	PCT	3FG-FGA	PCT	FT-FTA	PCT	OFF-DEF	TOT-AVG	PF-FO	Α	TO	BLK	ST	PTS-AVG
2011-12	2 32-1	362-11.3	63-133	.474	3-10	.300	27-64	.422	54-54	108-3.4	79-2	8	40	31	23	156-4.9
2012-13	34-0	404-11.9	48-129	.372	4-20	.200	25-55	.455	52-56	108-3.2	72-3	15	39	27	15	125-3.7
2013-14	1 35-5	552-15.8	72-166	.434	6-16	.375	34-84	.405	85-101	186-5.3	87-2	16	31	41	18	184-5.3
2014-15	5 16-13	354-22.1	53-92	.576	0-2	.000	14-43	.326	50-56	106-6.6	47-3	14	31	30	22	120-7.5
TOTAL	117-19	1672-14.3	236-520	.454	13-48	.271	100-246	.407	241-267	508-4.3	285-10	53	141	129	78	585-5.0

#11/10 KENTUCKY 111, APPALACHIAN STATE 74

NOV. 14, 2014 • LEXINGTON, KY. (MEMORIAL COLISEUM)



Official Basketball Box Score -- Game Totals -- Final Statist Appalachian State vs #11/10 Kentucky 11/14/14 7:02 pm at Memorial Coliseum, Lexington, KY



Appalachian State 74 • 0	-1													
		Total	3-Ptr		Rel	ooun	ds							
 Player 		FG-FGA	FG-FGA	FT-FTA	Off	Def	Tot	PF	TP	A	то	Blk	Stil	Mir
Cooper, KeKe	f	0-1	0-0	0-0	0	0	0	4	0	0	0	0	0	11
Sydnor, Marvah	f	12-23	2-4	7-8	2	5	7	2	33	0	4	- 1	- 1	35
Marshall, Mia	f	0-1	0-0	2-5	2	4	6	5	2	0	2	0	2	14
Mallow, Katie	g	3-11	1-6	6-7	0	3	3	2	13	4	4	0	1	21
Story, Madi	g	1-4	0-0	1-2	2	1	3	2	3	0	3	0	0	13
Wood, Farrahn	-	0-0	0-0	0-0	0	2	2	0	0	0	2	0	1	11
Carter, Bria		0-3	0-0	3-4	1	2	3	2	3	0	6	0	1	23
Huffman, Bria		1-6	0-1	2-2	1	3	4	3	4	- 1	6	0	0	26
Jones, Joi		3-5	0-0	3-3	0	0	0	2	9	- 1	2	0	1	20
Smith, Peggy		0-0	0-0	0-0	0	0	0	0	0	0	0	0	0	3
Hinnant, Vernessa		0-0	0-0	1-2	0	0	0	0	- 1	0	1	0	0	3
Doub, Katelyn		1-2	0-0	2-2	1	0	- 1	0	4	0	1	0	0	7
Bassett-Smith, A.		1-4	0-0	0-0	0	0	0	3	2	0	0	0	0	6
Team					2	1	3							
Totals		22-60	3-11	27-35	11	21	32	25	74	6	31	- 1	7	200
11/10 Kentucky 111 • 1		Total	3-Ptr		Rel	ooun	ds							
≠ Plaver		FG-FGA	FG-FGA	FT-FTA	Off	Def	Tot	PF	TP	A	то	Blk	Stil	Mi
Goodin-Rogers, Kyvin	f	2-5	2-4	5-6	1	5	6	4	11	1	0	4	0	17
Bishop, Azia	с	6-10	0-1	2-4	5	4	9	5	14	0	2	2	1	19
O'Neill, Jennifer	g	6-12	3-5	5-11	2	6	8	3	20	5	2	0	4	31
Thompson, Janee	g	4-5	1-2	1-2	1	4	5	1	10	4	4	0	3	25
Goss, Bria	g	2-5	0-1	2-2	1	1	2	3	6	5	3	1	3	21
Sidney, Jelleah		1-3	0-0	0-0	0	0	0	3	2	1	1	0	0	4
Harper, Linnae		8-16	1-3	0-0	2	5	7	0	17	4	2	0	1	21
Coe, Jaycee		0-0	0-0	0-0	0	0	0	0	0	0	0	0	0	3
Epps, Makayla		6-11	2-6	2-3	3	1	4	3	16	3	3	0	3	24
5 Jennings, Alexis		2-3	0-0	6-8	1	3	4	4	10	1	3	0	1	14
s Rice, Alyssa		2-5	0-0	1-2	2	1	3	3	5	0	1	0	0	21
Team					1	1	2						_	
Totals		39-75	9-22	24-38	19	31	50	29	111	24	21	7	16	200
		half: 20				9-75		.0%						Deadb
			-11 54.5		ne:			.9%					R	ebour
FT % 1st Half: 17-24 70.8%														
FT % 1st Half: 17-24 70.8% 2nd half: 7-14 50.0% Game: 24-38 63.2% 6,1 Officials: Scott Yarbrough, Dawn Marsh, Douglas Knight														6,1
Technical fouls: Appalachian State-None. #11/10 Kentucky-None.														
schnical fouls: Appalachian State-	tarsi	h, Dougla	s Knight		ne: 2	24-38	63	.2%						
echnical fouls: Appalachian State- ttendance: 4887	tarsi	h, Dougla	s Knight		ne: 2	24-38	63	.2%						

Notables: UK won its sixth straight season opener and sixth straight home opener ... Goodin-Rogers earned her first collegiate start after missing last season with a blood clot in her lung ... Bishop's first start since Feb. 2, 2014 ... UK scored the first 10 points, going the first 2:11 of the game before allowing a point ... O'Neill scored 14 of her team-high 20 points in the second half ... Epps tied her career high with 16 points.

Last FG - APP 2nd-02:22, UK 2nd-00:54. Largest lead - APP None, UK by 40 2nd-00:54. APP led For 00:00 - UK led for 20:48. Games was find for 00:12.

#13/9 KENTUCKY 91, MOREAHEAD STATE 62

| In Off 2nd Fast | Points | Paint T/O | Chance Break Bench | APP | 24 | 24 | 10 | 6 | 23 | UK | 50 | 43 | 26 | 10 | 50 |

NOV. 19, 2014 • LEXINGTON, KY. (MEMORIAL COLISEUM)



Official Basketball Box Score -- Game Totals -- Final Statistics Morehead State vs #13/9 Kentucky 11/19/14 11:02 am at Memorial Coliseum, Lexington, KY



Morehead State 62 • 2-1

			TOTAL	3-1-11		. Rei	Jour	ius							
##	Player		FG-FGA	FG-FGA	FT-FTA	Off	Def	Tot	PF	TP	Α	TO	Blk	Stl	Min
14	STEELE, Shay	f	2-8	0-0	2-2	2	- 1	3	5	6	0	3	2	0	16
45	ARLEDGE, Mackenzie	f	0-2	0-0	0-0	1	4	5	2	0	0	- 1	1	0	20
04	JONES, Almesha	g	3-10	0-4	1-5	0	3	3	2	7	8	6	0	- 1	38
23	VIELA, Maiki	g	7-14	3-5	2-2	0	4	4	4	19	- 1	10	1	0	32
34	WELLS, Aaliyah	g	4-8	1-1	0-0	1	5	6	4	9	0	2	0	1	29
01	RYANS, Casey		5-9	0-1	1-2	2	3	5	2	11	0	0	1	0	31
02	BROOKS, Ja'lyn		0-0	0-0	0-0	0	0	0	0	0	0	0	0	0	0+
20	TODD, Brooke		0-2	0-0	0-0	0	0	0	0	0	0	0	0	1	13
21	GREENWELL, Natalie		5-5	0-0	0-0	0	4	4	2	10	- 1	2	1	0	21
	Team					3	2	5							
	Totals		26-58	4-11	6-11	9	26	35	21	62	10	24	6	3	200
3FC	6 % 1st Half: 11-34 32.4% 6 % 1st Half: 0-3 0.0% 7 % 1st Half: 2-5 40.0%	2nc	half: 4	-24 62.5 -8 50.0 -6 66.7	% Gan	ne:	26-58 4-11 6-11	36	.8% .4%						Deadball tebounds 2,2

	'% 1st Half: 2-5 40.0% 3/9 Kentucky 91 • 3		half: 4	-6 66.7	7% Gan	ne:	6-11	54	.5%						2,2
	5, 5 itematically 52 - 5	•	Total	3-Ptr		Rel	ooun	ıds							
##	Player		FG-FGA	FG-FGA	FT-FTA	Off	Def	Tot	PF	TP	Α	то	Blk	Stl	Min
05	Goodin-Rogers, Kyvin	f	2-8	1-3	0-0	6	3	9	2	5	0	1	0	1	17
50	Bishop, Azia	С	5-9	0-1	1-2	6	5	11	1	11	0	- 1	0	2	21
00	O'Neill, Jennifer	g	6-14	1-5	1-4	2	4	6	2	14	2	- 1	0	1	23
03	Thompson, Janee	g	5-12	1-5	4-4	0	0	0	2	15	3	0	0	0	28
13	Goss, Bria	g	2-8	1-3	2-3	2	3	5	1	7	4	2	1	2	18
12	Sidney, Jelleah		2-3	0-1	1-2	3	- 1	4	1	5	1	2	1	2	11
15	Harper, Linnae		6-12	0-1	1-4	5	5	10	3	13	1	1	0	1	25
24	Coe, Jaycee		1-3	1-3	0-0	0	0	0	0	3	0	0	0	0	3
25	Epps, Makayla		4-9	1-3	0-0	1	3	4	0	9	4	2	0	0	23
35	Jennings, Alexis		3-9	0-1	0-0	1	0	- 1	0	6	0	0	0	0	15
45	Rice, Alyssa		1-2	0-0	1-2	2	0	2	3	3	1	1	1	1	16
	Team					2	- 1	3							
	Totals		37-89	6-26	11-21	30	25	55	15	91	16	11	3	10	200
3FC	% 1st Half: 16-45 35.6% % 1st Half: 4-16 25.0% % 1st Half: 9-14 64.3%	2nd	half: 2	-44 47.7 -10 20.0 -7 28.6)% Gan	ne:	87-89 6-26 11-21	23	.6% .1% .4%						Deadball ebounds 4,1

Officials: Laura Morris, Roy Gulbeyan, Eric Brewton Technical fouls: Morehead State-None. #13/9 Kentucky-None. Attendance: 5923

Score by periods

Notables: Cats won its 10th straight game vs. Morehead, including 15th in Memorial Coliseum ... Bishop recorded her fourth career double-double, while Harper charted her first career double-double ... Coe scored her first career points with a 3-pointer.

#11/10 KENTUCKY 74, #8/9 BAYLOR 64

NOV. 17, 2014 • LEXINGTON, KY. (RUPP ARENA)



Official Basketball Box Score - Game Totals -- Final Statistics #8/9 Baylor vs #11/10 Kentucky 11/17/14 7:02 pm at Rupp Arena, Lexington, KY



##	Player	FG-FGA	FG-FGA	FT-FTA	Off	Def	Tot	PF	TP	Α	TO	Blk	StI	Min
13	Davis, Nina f	6-16	0-1	6-7	1	12	13	4	18	1	4	1	0	39
44	Higgins, Kristina f	1-2	0-0	0-2	1	4	5	0	2	0	2	0	1	11
02	Johnson, Niya g	3-8	0-1	0-0	2	2	4	4	6	3	8	0	2	40
04	Wallace, Kristy g	2-5	0-2	2-2	0	1	1	5	6	2	5	0	1	16
12	Prince, Alexis g	2-8	1-1	0-0	0	1	1	3	5	1	0	1	0	27
03	Fuqua', Chardonae	0-0	0-0	0-0	0	0	0	1	0	0	0	0	0	0
20	Wright, Imani	4-11	2-7	0-0	0	0	0	2	10	0	3	0	1	31
22	Agbuke, Sune	0-1	0-0	0-0	1	2	3	2	0	0	1	0	1	10
55	Cave, Khadijiah	7-13	0-0	3-6	8	1	9	4	17	1	1	1	1	26
	Team				1	5	6							
	Totals	25-64	3-12	11-17	14	28	42	25	64	8	24	3	7	200
3FG	% 1st Half: 1-4 25.0% 2nd		-34 32.4 -8 25.0 -7 85.7	% Gan		25-64 3-12 11-1	25	.1% .0% .7%						Deadball ebounds 3,1

#11/10 Kentucky 74 • 2-0

			Total	3-Ptr	Rebounds										
##	Player		FG-FGA	FG-FGA	FT-FTA	Off	Def	Tot	PF	TP	Α	TO	Blk	StI	Min
05	Goodin-Rogers, Kyvin	f	1-4	1-4	4-6	1	4	5	4	7	0	3	1	1	24
50	Bishop, Azia	с	3-6	0-0	0-0	2	1	3	2	6	2	4	4	0	22
00	O'Neill, Jennifer	g	6-19	1-11	9-11	1	2	3	3	22	2	1	0	1	33
03	Thompson, Janee	g	3-6	1-1	2-2	0	2	2	3	9	2	4	0	1	30
13	Goss, Bria	g	1-6	1-2	2-2	1	5	6	3	5	1	1	0	1	19
12	Sidney, Jelleah		0-0	0-0	0-0	1	0	1	1	0	0	2	0	1	3
15	Harper, Linnae		4-10	1-2	2-4	1	5	6	0	11	0	0	0	0	19
25	Epps, Makayla		2-5	1-1	7-8	1	7	8	2	12	2	1	0	1	28
35	Jennings, Alexis		0-0	0-0	0-0	0	0	0	0	0	0	2	0	1	4
45	Rice, Alyssa		1-3	0-0	0-0	1	0	1	3	2	0	1	0	2	18
	Team					3	2	5							
	Totals		21-59	6-21	26-33	12	28	40	21	74	9	19	5	9	200
3FC	6 % 1st Half: 9-30 30.0% 6 % 1st Half: 2-11 18.2% 6 % 1st Half: 4-4 100.0	2nd	half: 4	-29 41.4 -10 40.0 -29 75.9	% Gan	ne:	21-59 6-21 26-33	28	.6% .6% .8%						Deadball ebounds 4

Officials: Dee Kantner, Bryan Enterline, Jesse Dickerson Technical fouls: #8/9 Baylor-None. #11/10 Kentucky-None.

Score by periods	1st	2nd	Total		In	Off	2nd	Fa
#8/9 Baylor	34	30	64	Points	Paint	T/O	Chance 12	Bre
#11/10 Kentucky	24	50	74	BU UK	28 14	20	9	c
Last FG - BU 2nd-02:34, UK Largest lead - BU by 14 2nd- BU led for 24:08, UK led for	18:31, UK by						i - 7 times nged - 6 ti	

Notables: UK improved to 23-13 in Rupp Arena ... Cats clawed back from a 14point second-half deficit to tie the 10th-largest comeback in school history and second-largest in the Mitchell era ... O'Neill scored 18 of her team-high 22 points in the second half ... O'Neill went 0-of-10 from the 3-point line before hitting her first trey with 1:04 left in the game ... Epps and O'Neill scored 13 of Cats' final 14 points.

#13/9 KENTUCKY 71, CENTRAL MICHIGAN 68

NOV. 22, 2014 • MT. PLEASANT, MICH. (MCGUIRK ARENA)



Official Basketball Box Score -- Game Totals -- Final Statistics #13/9 Kentucky vs Central Michigan 11/22/14 8:00 p.m. at Mount Pleasant, Mich. (McGuirk Arena)



#13/9 Kentucky 71 • 4-0

			Total	3-Ptr		Rei	oour	ıds į							
22	Player		FG-FGA	FG-FGA	FT-FTA	Off	Def	Tot	PF	TP	Α	TO	Blk	Stl	Min
05	Goodin-Rogers, Kyvin	f	2-9	1-4	3-4	2	5	7	1	8	0	- 1	0	1	23
50	Bishop, Azia	c	3-5	0-0	0-0	4	7	11	4	6	0	- 1	3	0	24
00	O'Neill, Jennifer	g	7-21	5-15	0-0	2	0	2	3	19	2	5	0	1	27
03	Thompson, Janee	g	1-6	1-3	0-0	1	1	2	4	3	4	2	0	2	25
13	Goss, Bria	g	1-3	0-2	4-5	0	4	4	2	6	2	4	0	2	28
12	Sidney, Jelleah		0-1	0-0	0-0	0	- 1	1	1	0	0	0	0	0	2
15	Harper, Linnae		5-11	0-1	0-1	5	1	6	1	10	0	3	0	5	22
25	Epps, Makayla		6-12	0-2	0-1	1	3	4	0	12	4	2	0	2	30
35	Jennings, Alexis		1-3	1-1	2-2	2	1	3	2	5	0	1	0	0	9
45	Rice, Alyssa		1-3	0-0	0-0	1	- 1	2	4	2	0	1	0	0	10
	Team					3	1	4							
	Totals		27-74	8-28	9-13	21	25	46	22	71	12	20	3	13	200
3FG	6 % 1st Half: 19-45 42.2% 6 % 1st Half: 5-14 35.7% 7 % 1st Half: 4-5 80.0%	2nc	half: 3-	29 27.6 14 21.4 -8 62.5	% Gan	ne:	27-74 8-28 9-13	28	.5% .6% .2%						Deadball ebounds 1

Central Michigan 68 • 1-1

			Total	3-Ptr		Reb	oour	ds							
##	Player		FG-FGA	FG-FGA	FT-FTA	Off	Def	Tot	PF	TP	Α	TO	Blk	StI	Min
20	COTTON, Jewel	f	3-7	0-0	2-4	2	3	5	3	8	3	3	2	2	25
32	BRACEY, Jas'Mine	f	3-7	0-0	3-6	8	2	10	2	9	0	4	4	0	22
03	GREEN, Jessica	g	7-20	1-6	1-2	3	- 1	4	1	16	2	- 1	0	2	29
12	TAMM, Kerby	g	1-3	1-3	0-0	0	- 1	- 1	1	3	2	0	0	1	26
23	BRADFORD, Crystal	g	2-12	0-3	2-2	0	6	6	4	6	4	5	1	0	30
01	TURNER, Da'Jourie		0-2	0-0	0-0	1	3	4	0	0	0	2	0	0	13
02	JONES, Lorreal		3-8	0-0	6-9	5	5	10	1	12	0	2	1	3	28
10	BREEN, Cassandra		3-4	3-3	2-2	0	4	4	2	11	0	2	0	0	15
14	CORLEY, Amani		1-1	0-0	0-0	0	2	2	0	2	0	2	0	0	11
15	LYNN, Chelsea		0-0	0-0	1-2	0	0	0	0	1	0	1	0	0	1
	Team					1	- 1	2							
	Totals		23-64	5-15	17-27	20	28	48	14	68	11	22	8	8	200
3FG	6 % 1st Half: 10-35 28.6% 6 % 1st Half: 1-7 14.3% 7 % 1st Half: 7-10 70.0%	2nd	half: 4	-29 44.8 -8 50.0 -17 58.8	% Gan	ne:	3-64 5-15 7-27	33	.9% .3% .0%						Deadball ebounds 6,1

Officials: Barb Smith, Bob Enterline, Mark Berger Technical fouls: #13/9 Kentucky-None. Central Michigan-None.

Attendance: 2361								
Score by periods	1st	2nd	Total		In	Off	2nd	Fast
#13/9 Kentucky	47	24	71	Points	Paint	T/O	Chance	Brea
Central Michigan	28	40	68	UK	34 34	21 22	15	7

Notables: The Cats led by as many as 20 points in the game ... CMU pulled as close as three points twice, the final time with 40 seconds to go in the game ... CMU outscored UK 40-24 in the second half ... O'Neill hit a career-high tying five 3s ... Marked UK's eight straight road win in the regular season vs. a non-conference foe.

ILLINOIS 77, #9/10 KENTUCKY 71

NOV. 27, 2014 • ST. THOMAS, V.I. (UVI SPORTS & FITNESS CENTER)



Official Basketball Box Score -- Game Totals -- Final Statistics
Illinois vs Kentucky
11/27/14 7:00 p.m.AST at St. Thomas, U.S. Virgin Islands



Illinois 77 • 5-0

			Total	3-Ptr		Rel	oour	ıds							
##	Player		FG-FGA	FG-FGA	FT-FTA	Off	Def	Tot	PF	TP	Α	TO	Blk	StI	Min
32	WHITE, Chatrice	f	10-13	1-1	2-2	0	4	4	4	23	0	3	3	2	37
34	GRANT, Jacqui	f	4-10	1-4	0-0	1	5	6	5	9	1	3	2	0	36
15	SIMMONS, Kyley	g	2-7	2-6	11-12	0	1	- 1	2	17	1	4	0	0	36
20	CARTER, Brittany	g	2-7	1-3	0-0	0	5	5	5	5	8	2	1	5	30
22	CRAWFORD, Ivory	g	7-10	0-0	8-12	1	2	3	4	22	1	5	0	3	35
05	ODEN, Nia		0-0	0-0	0-0	0	0	0	1	0	0	0	0	0	1
10	COLEMAN, Amarah		0-0	0-0	1-2	1	3	4	3	1	6	6	0	0	17
12	McCONNELL, Ashley		0-0	0-0	0-1	0	0	0	0	0	0	0	0	0	5
25	CATTENHEAD, Kennedy		0-0	0-0	0-1	0	0	0	3	0	0	2	0	0	3
	Team					2	5	7							
	Totals		25-47	5-14	22-30	5	25	30	27	77	17	25	6	10	200
3FC	% 1st Half: 2-7 28.6%	2nc	half: 3	-24 54.2 -7 42.9 -16 87.5	% Gan	ne:	25-47 5-14 22-30	35	1.2% 1.7% 1.3%						Deadball tebounds 4,1

Kentucky 71 • 4-1

			Total 3-Ptr Rebound				ds .								
##	Player		FG-FGA	FG-FGA	FT-FTA	Off	Def	Tot	PF	TP	Α	TO	Blk	Stl	Min
05	Goodin-Rogers, Kyvin	f	2-5	0-0	4-6	3	3	6	2	8	0	1	- 1	0	22
50	Bishop, Azia	c	6-7	0-0	1-6	4	3	7	2	13	0	2	1	1	27
00	O'Neill, Jennifer	g	5-11	0-3	7-8	0	2	2	5	17	2	2	0	0	27
03	Thompson, Janee	g	2-9	0-2	1-2	1	1	2	4	5	2	6	1	1	34
13	Goss, Bria	g	2-5	0-0	0-0	1	0	1	5	4	3	2	0	0	18
15	Harper, Linnae		0-5	0-1	2-2	0	2	2	4	2	1	3	0	3	27
24	Coe, Jaycee		0-0	0-0	0-0	0	0	0	0	0	0	0	0	1	1
25	Epps, Makayla		7-11	0-0	6-9	1	4	5	2	20	2	0	0	2	32
35	Jennings, Alexis		0-2	0-0	0-0	1	1	2	0	0	0	1	0	0	6
45	Rice, Alyssa		1-3	0-0	0-0	1	1	2	2	2	0	3	1	0	6
	Team					2	3	5				1			
	Totals		25-58	0-6	21-33	14	20	34	26	71	10	21	4	8	200
3FC	6 % 1st Half: 13-31 41.9% 6 % 1st Half: 0-2 0.0% 6 % 1st Half: 7-13 53.8%	2nd	half: 0	-27 44.4 -4 0.0 -20 70.0	% Gan	ne:	0-6 21-33	C	1.1% 1.0% 1.6%						Deadball ebounds 5,1

Attendance: 2014 ezybonds Global Payments,U.S. Virgin Islands Paradise Jam Women's Basketball Tournament Presented by Basketball Travelers

Score by periods	1st	2nd	Total	
Illinois	34	43	77	Points
Kentucky	33	38	71	ILL UK

Notables: UK fell in the opening game of the Paradise Jam, its first loss to an unranked opponent since falling at Florida on Feb. 9, 2014 ... UK's 367-game streak of hitting at least one 3-pointer was snapped ... Epps' 20 points were a career-high ... O'Neill scored 14 of her 17 points in the second half ... It marked UK's fourth straight loss to Illinois in the all-time series.

#9/10 KENTUCKY 61, SOUTH FLORIDA 57

NOV. 29 2014 • ST. THOMAS, V.I. (UVI SPORTS & FITNESS CENTER)





T.	5	5	<u>_</u>
Ker	ntuc	ky	61

Official Basketball Box Score – Game Totals – Final Statistics **Kentucky vs USF** 11/29/14 9:15 p.m.AST at St. Thomas, U.S. Virgin Islands

• 6-1 | Total | 3-Ptr | Rebounds | FG-FGA | FG-FGA | FT-FTA | Off Def Tot | PF | O-1 | O-2 | O-2 | O-3 | R | R | A | O-2 | O-2 | O-3 | R | A | O-2 | O-3 | C | O-3 | C | O-3 | C | O-3 | C | O-3 Player Goodin-Rogers, Kyvin Bishop, Azia O'Neill, Jennifer Thompson, Janee Goss, Bria Harper, Linnae Epps, Makayla Jennings, Alexis Rice, Alyssa Team 0 1 17 15 10 3 12 0 3 15 28 32 30 17 29 9 1 200 FG % 1st Half: 9-27 33.3% 2nd half: 10-26 38.5% Game: 19-53 35.8% 3FG % 1st Half: 1-2 50.0% 2nd half: 0-0 0.0% Game: 1-2 50.0% FT % 1st Half: 7-12 58.3% 2nd half: 15-24 62.5% Game: 2-3-6 61.1%

USF 57 • 5-2

			Total	3-Ptr		Rel	ooun	ıds .							
**	Player		FG-FGA	FG-FGA	FT-FTA	Off	Def	Tot	PF	TP	Α	TO	Blk	Stl	Min
20	FERREIRA, Laura	f	1-5	1-4	4-7	3	2	5	3	7	0	0	0	- 1	23
24	JENKINS, Alisia	f	2-9	0-0	2-2	1	4	5	4	6	0	2	1	0	35
45	WEBER, Katelyn	С	0-0	0-0	0-2	0	- 1	1	4	0	0	0	0	0	11
10	WILLIAMS, Courtney	q	10-27	0-3	3-4	0	5	5	1	23	2	1	1	2	34
23	STRINGFIELD, Shaleth	9	3-4	0-0	1-2	0	3	3	4	7	1	- 1	0	0	15
03	TAYLOR, Tamara		3-7	2-5	0-0	1	- 1	2	4	8	1	- 1	0	0	20
13	MARCOS CANEDO, Laur		0-4	0-1	0-0	1	2	3	2	0	1	- 1	0	0	26
14	CASHIN, Paige		0-0	0-0	0-0	0	0	0	0	0	0	0	0	0	2
15	NAYLOR, Shavontae		2-4	0-0	2-4	3	3	6	4	6	0	0	0	0	18
22	FLORES, Laia		0-0	0-0	0-1	0	0	0	0	0	1	0	0	0	4
32	JESPERSEN, Maria		0-1	0-0	0-0	0	3	3	0	0	0	0	0	0	12
	Team					3	2	5				- 1			
	Totals		21-61	3-13	12-22	12	26	38	26	57	6	7	2	3	200

FG % 1st Half: 13-34 38.2% 2nd half: 8-27 29.6% Game: 21-61 34.4% 3FG % 1st Half: 2-9 22.2% 2nd half: 14-4 25.0% Game: 3-13 23.1% FT % 1st Half: 1-4 25.0% 2nd half: 11-18 61.1% Game: 12-22 54.5%

Officials: Dee Kantiner, Mark Merritt, Fatou Clissoko-Stevens Officials: Dee Kantiner, Mark Merritt, Fatou Clissoko-Stevens Altendance: 2347 2014 exploads Global Payments Systems, U.S. Virgin Islands Paradise Jam Kentucky wins the REEF DIVISION REEF DIVISION

Score by periods	1st	2nd	Total
Kentucky	26	35	61
USF	29	28	57

Last FG - UK 2nd-00:33, USF 2nd-00:01. Largest lead - UK by 5 2nd-00:08, USF by 9 1st-10:13. UK led for 04:34, USF led for 32:45. Game was tied for 02:37.

Points	In Paint	Off T/O	2nd Chance	Fast Break	Bench
UK	18	2	3	12	18
USF	1.4	6	7	10	1.4

Notables: UK won the Reef Division of the Paradise Jam ... Epps was named MVP, while O'Neill was named to the All-Tournament team ... UK trailed for the first 32:45 of the game before taking its first lead at 5:36 to go ... Epps had 11 points in the second half.

#9/10 KENTUCKY 92, OKLAHOMA 88 OT

NOV. 28, 2014 • ST. THOMAS, V.I. (UVI SPORTS & FITNESS CENTER)



Official Basketball Box Score -- Game Totals -- Final Statistics **Kentucky vs Oklahoma** 11/28/14 7:00 p.m.AST at St. Thomas, U.S. Virgin Islands



			Total	3-Ptr		Reb	ooun	ıds .							
44	Player		FG-FGA	FG-FGA	FT-FTA	Off	Def	Tot	PF	TP	Α	TO	Blk	Stl	Min
05	Goodin-Rogers, Kyvin	f	0-1	0-1	1-2	1	1	2	2	1	0	0	- 1	0	3
50	Bishop, Azia	f	2-5	0-0	0-1	1	3	4	2	4	0	2	- 1	- 1	24
00	O'Neill, Jennifer	g	2-10	2-5	6-8	1	1	2	5	12	0	- 1	0	- 1	20
03	Thompson, Janee	g	3-14	1-5	4-5	0	0	0	3	11	0	3	0	0	38
13	Goss, Bria	g	1-6	0-3	5-10	2	2	4	2	7	1	3	0	2	33
15	Harper, Linnae		10-21	1-3	2-6	7	5	12	4	23	2	5	0	4	33
25	Epps, Makayla		9-14	0-1	11-15	3	7	10	3	29	4	2	- 1	3	41
35	Jennings, Alexis		0-2	0-1	3-4	0	- 1	1	4	3	0	4	- 1	0	12
45	Rice, Alyssa		0-4	0-0	2-2	1	7	8	5	2	0	2	- 1	0	21
	Team					1	2	3							
	Totals		27-77	4-19	34-53	17	29	46	30	92	7	22	5	11	225
	6 % 1st Half: 10-29 34.5%			-39 30.8		5-9		5.6%		Same:	27-		35.19		Deadball
	6 1st Half: 13-21 61.9%			-24 75.0		3-8		7.5%		Same:	34-		64.29		18,1

Ok	lahoma 88 • 3-2														
			Total	3-Ptr		Rel	ooun	ds							
44	Player		FG-FGA	FG-FGA	FT-FTA	Off	Def	Tot	PF	TP	A	TO	Blk	Stl	Min
24	CAMPBELL, Sharane	f	7-12	2-2	7-11	1	5	6	1	23	3	6	0	3	40
32	WILLIAMS, Lanesia	f	4-10	0-0	0-0	1	- 1	2	5	8	1	0	1	0	21
42	WILLIAMS, Kaylon	С	2-4	0-0	1-2	3	5	8	5	5	0	3	0	0	19
10	LITTLE, Peyton	g	5-9	0-1	1-2	0	3	3	5	11	0	4	0	1	25
21	ORTIZ, Gabbi	g	4-8	1-4	0-4	3	4	7	5	9	4	7	0	- 1	41
01	KORNET, Nicole		7-14	3-6	4-5	0	7	7	5	21	1	2	0	- 1	27
02	EDWARDS, T'ona		0-2	0-1	2-2	0	0	0	2	2	0	0	0	0	3
11	WYATT, Derica		0-1	0-1	0-2	0	0	0	0	0	2	0	0	- 1	9
13	RITCHIE, Whitney		0-0	0-0	0-0	0	0	0	0	0	0	0	0	0	0+
23	MANNING, Maddie		1-3	0-1	1-2	0	0	0	4	3	0	4	0	0	5
25	CARTER, Gioya		1-4	0-0	0-0	2	- 1	3	5	2	1	- 1	0	0	13
30	TREECE, McKenna		1-4	0-1	2-3	2	6	8	3	4	0	2	1	0	22
	Team					2	- 1	3							
	Totals		32-71	6-17	18-33	14	33	47	40	88	12	29	2	7	225
FC	6 % 1st Half: 14-39 35.9%	nc	half: 15	-24 62.5	5% OT:	3-8	3 3	7.59	6 0	Same:	32-	71	45.19	6 1	Deadball
				-5 60.0		1-5		0.09		ame:	6-		35.39		ebounds
E2			I holf. O	10 40 1	9/ OT-	2 4			, ,		10	22	E 4 E O	,	

Officials. Carla Fourtain, Barb Smith, T. Cruise Technical Tools: Kentucky-None. Okiahoma-KORNET, Nicole. Attendance: 1988 2014 ezybonds Global Payments, U.S. Virgin Islands Paradise Jam Presented by Basketball Travelers

Score by periods	1st	2nd	ОТ	Total
Kentucky	35	44	13	92
Oklahoma	38	41	9	88
Last FG - UK OT-00:42, OU OT-00: Largest lead - UK by 9 2nd-07:14, UK led for 13:04. OU led for 28:47.	OU by			r 03:00.

| In Off | 2nd Fast | Bench | Fast | Bench | Chance | Chance | Fast | Bench | Chance | Chance | Fast | Bench | Chance | Cha

Notables: Epps charted a career-high in points and rebounds and recorded her first career double-double ... Harper inked her second double-double of the season ... UK clawed back from an eight-point deficit with just 1:20 to go in the game to force overtime ... Rice grabbed a career-high eight rebounds in the win ... Marked UK's first win over Oklahoma in school history.

#13/13 KENTUCKY 82, NORTHERN KENTUCKY 64

DEC. 3 2014 • LEXINGTON, KY. (MEMORIAL COLISEUM)

Official Basketball Box Score -- Game Totals -- Final Statistic
Northern Kentucky vs #13/13 Kentucky
12/3/14 7:02 pm at Memorial Coliseum, Lexington, KY



Northern Kentucky 64 ● 4-4

			Total	3-Ptr		Re	bour	nds .							
**	Player		FG-FGA	FG-FGA	FT-FTA	Off	Def	Tot	PF	TP	Α	TO	Blk	Stl	Min
31	DOSS, Melody	f	4-6	1-2	2-3	0	3	3	5	11	2	3	0	0	16
32	GERRETY, Kaitlyn	С	6-10	1-3	0-0	0	7	7	5	13	0	3	1	1	26
00	DAVIS, Shar'Rae	g	1-7	0-5	2-2	2	4	6	1	4	2	7	1	1	24
10	ROUSH, Christine	g	4-9	3-6	2-2	2	0	2	4	13	1	3	0	1	19
22	WIEGMAN, Kelley	g	2-5	1-2	4-4	3	- 1	4	2	9	2	2	0	1	38
01	SANDERS, Faith		0-1	0-0	0-0	0	0	0	1	0	0	1	0	0	3
04	TERRY, Mikayla		0-0	0-0	0-0	0	0	0	0	0	0	- 1	0	0	6
05	GAYHEART, Rianna		0-2	0-1	0-1	1	3	4	4	0	3	4	0	0	29
15	KINCH, Sarah		0-0	0-0	0-0	0	0	0	1	0	0	0	0	0	5
23	UETRECHT, Kasey		0-4	0-3	2-2	0	5	5	1	2	0	0	1	0	14
44	FRANSON, Molly		4-6	0-1	4-4	1	2	3	5	12	0	2	0	1	20
	Team					0	2	2							
	Totals		21-50	6-23	16-18	9	27	36	29	64	10	26	3	5	200
FG	% 1st Half: 10-23 43.5%	2nc	half: 11	-27 40.7	% Gan	ne: 2	21-50	42	.0%						Deadball
	% 1st Half: 4-13 30.8%			10 20.0			6-23		.1%					F	tebounds
FT	% 1st Half: 10-11 90.9%	2nc	half: 6	-7 85.7	% Gan	ne: '	16-18	88	.9%						2
#1	3/13 Kentucky 82 • 7	-1													
	-,		Total	3-Ptr		Rel	bour	nds							
**	Player		FG-FGA	FG-FGA	FT-FTA	Off	Def	Tot	PF	TP	Α	то	Blk	Stl	Min
05	Goodin-Rogers, Kyvin	f	7-12	2-2	3-4	4	0	4	3	19	0	2	1	3	16
50	Bishop, Azia	c	4-6	0-0	1-8	5	- 1	6	2	9	3	3	0	2	21

50 Bishop, Azia
00 O'Neill, Jennifer
01 Thompson, Janee
13 Goss, Bria
15 Harper, Linnae
15 Epps, Makayla
15 Jennings, Alexis
16 Rice, Alyssa 1-8 0-0 2-2 7-10 3-7 2-4 1-4 3-4 28-60 4-9 22-43 18 20 FG % 1st Half: 15-29 51.7% 2nd half: 13-31 41.9% Game: 28-60 46.7% 3FG % 1st Half: 4-8 50.0% 2nd half: 0-1 0.0% Game: 4-9 44.4% FT % 1st Half: 11-17 64.7% 2nd half: 11-26 42.3% Game: 22-43 51.2%

Officials: Jesse Dickerson, Jennifer Rezac, Erica Bradley Technical fouls: Northern Kentucky-None. #13/13 Kentucky-None. Attendance: 4615

 Score by periods
 1st
 2nd
 Total

 Northern Kentucky
 34
 30
 64

 #13/13 Kentucky
 45
 37
 82
 Last FG - NKU 2nd-00:35, UK 2nd-00:55. Largest lead - NKU None, UK by 20 2nd-08:40. NKU led for 00:00. UK led for 38:35. Game was tied for 01:10.

Notables: Goodin-Rogers scored 16 of her career-high 19 points in 10 minutes of play in the first half ... Goss' 16 points were a season high ... Marked UK's 47th regular-season non-conference win in Memorial Coliseum.

#13/13 KENTUCKY 77, #7/7 LOUISVILLE 68

DEC.7, 2014 • LOUISVILLE, KY. (KFC YUM! CENTER)



Official Basketball Box Score -- Game Totals -- Final Statistics
KENTUCKY vs LOUISVILLE
12/7/14 2:02PM at KFC Yum! Center, Louisville, KY



KENTUCKY 77 • 8-1

			· IOtai	3-1-11		. Kei	Jour	ius .							
22	Player		FG-FGA	FG-FGA	FT-FTA	Off	Def	Tot	PF	TP	Α	TO	Blk	StI	Min
05	Goodin-Rogers, Kyvin	f	1-4	0-2	4-4	0	5	5	5	6	1	2	0	2	20
50	Bishop, Azia	f	1-1	0-0	0-0	0	1	1	5	2	0	2	0	0	10
00	O'Neill, Jennifer	g	6-16	0-1	5-10	1	4	5	4	17	1	3	1	1	37
03	Thompson, Janee	g	5-10	1-1	8-10	2	3	5	2	19	0	6	0	4	33
13	Goss, Bria	g	5-6	1-2	0-0	1	0	1	3	11	2	2	1	1	35
15	Harper, Linnae		5-9	1-1	1-3	0	8	8	3	12	2	2	0	1	17
25	Epps, Makayla		4-11	0-0	2-3	1	3	4	0	10	2	2	0	2	30
35	Jennings, Alexis		0-0	0-0	0-0	0	0	0	1	0	0	1	0	0	3
45	Rice, Alyssa		0-3	0-0	0-0	2	1	3	4	0	0	1	0	1	15
	Team					2	0	2							
	Totals		27-60	3-7	20-30	9	25	34	27	77	8	21	2	12	200
3FG	6 % 1st Half: 12-33 36.4% 6 % 1st Half: 1-4 25.0% f % 1st Half: 4-11 36.4%	2nc	half: 2	-27 55.6 -3 66.7	% Gan	ne:	27-60 3-7 20-30	42	.0% .9%						Deadball ebounds 4.1

LOUISVILLE 68 • 8-1

			Total	3-Ptr		Ret	ooun	ıds .							
22	Player		FG-FGA	FG-FGA	FT-FTA	Off	Def	Tot	PF	TP	Α	TO	Blk	StI	Min
00	HAMMOND, Sara	f	3-6	0-2	5-6	1	4	5	4	11	0	3	0	- 1	27
02	HINES-ALLEN, Myisha	f	7-15	0-0	3-6	1	8	9	4	17	0	5	1	- 1	27
04	MOORE, Mariya	f	4-9	0-2	6-9	2	4	6	3	14	2	3	0	2	36
21	SMITH, Bria	g	3-6	0-1	9-10	0	4	4	4	15	2	6	1	2	29
22	SCHIMMEL, Jude	g	0-6	0-0	0-0	0	2	2	5	0	4	4	1	3	26
11	CARTER, Arica		2-6	0-0	0-0	1	1	2	2	4	0	2	0	0	14
12	DYER, Shawnta'		1-3	0-0	1-2	4	1	5	1	3	1	0	0	0	15
15	DEINES, Megan		0-1	0-0	0-0	0	1	1	0	0	0	2	1	0	16
32	HENDERSON, Emmonni		2-6	0-0	0-0	4	5	9	3	4	0	2	0	0	10
	Team					3	0	3				1			
	Totals		22-58	0-5	24-33	16	30	46	26	68	9	28	4	9	200
3FC	% 1st Half: 0-2 0.0%	2nc	half: 0	-29 24.1 -3 0.0 -17 70.6	% Gan		2-58 0-5 24-33	0	.9% .0% .7%						Deadball ebounds 3

Officials: Dee Kantner, Denise Brooks, Daryl Humphrey Technical fouls: KENTUCKY-None. LOUISVILLE-None.

Score by periods	1st	2nd	Total
KENTUCKY	29	48	77
LOUISVILLE	42	26	68

Last FG = UK 2nd=01:01, LOU 2nd=00:19. Largest lead = UK by 9 2nd=00:29, LOU by 16 1st=06:44. UK led for 02:40. LOU led for 35:29. Game was tied for 01:21.

Points	In Paint 34	Off T/O 27	2nd Chance 4	Fast Break 8	Bench 22
LOU	36	13	16	10	11
	Scr	are tied	- 2 times		

Notables: UK won its fourth straight game over Louisville, including second in the KFC Yum! Center ... UK came back from a 16-point first half deficit to win, tying the largest comeback in the Mitchell era and seventh-largest in school history ... Thompson netted a season-high 19 points and hit a crucial 3-pointer with 3:30 to play, giving UK a lead it would not relinquish ... All five guards netted double figures.

#8/8 KENTUCKY 71, BELMONT 55

DEC. 14 2014 • LEXINGTON, KY. (MEMORIAL COLISEUM)



Official Basketball Box Score -- Game Totals -- Final Statistics **Belmont vs #8/8 Kentucky**12/14/14 6:02 pm at Memorial Coliseum, Lexington, KY



Belmont	55	•	2-

Be	lmont 55 • 2-7													
		Total	3-Ptr		Reb	oun	ds							
	Player	FG-FG/	FG-FGA	FT-FTA	Off I	Def	Tot	PF	TP	Α	TO	Blk	Stl	Min
03	JOUBRAN, Frankie 1	3-11	0-0	0-0	3	4	7	1	6	0	2	0	0	31
14	THOMPSON, Lauren	1-6	0-0	2-4	2	0	2	0	4	0	2	0	0	18
01	TARRENCE, Adrienne	0-1	0-0	1-2	0	5	5	1	1	3	2	0	0	19
12	JONES, Sierra	4-6	0-1	2-2	1	1	2	4	10	2	8	1	- 1	31
13	LUFFMAN-HARTSFIELD, g	3-9	1-3	3-4	2	4	6	2	10	2	2	0	0	31
00	PERRY, Kia	0-0	0-0	0-0	0	0	0	0	0	0	1	0	0	1
02	MILLS, Taylor	3-5	1-3	6-7	0	0	0	3	13	2	2	0	2	28
10	CARROLL, Katie	0-2	0-1	0-0	0	0	0	0	0	0	0	0	1	11
11	BUNDY, Katelin	0-0	0-0	0-0	0	0	0	0	0	0	0	0	0	1
22	COHLMEYER, Natalie	0-0	0-0	0-0	0	0	0	0	0	0	0	0	0	1
30	BRYCE, Blair	1-2	0-0	1-2	1	0	1	1	3	0	0	1	0	5
50	McCABE, Sally	4-8	0-2	0-0	0	4	4	2	8	- 1	0	2	0	23
	Team				2	5	7				2			
	Totals	19-50	2-10	15-21	11	23	34	14	55	10	21	4	4	200
FG	% 1st Half: 10-26 38 5% 2r	d half-	-24 37 5	5% Gan	ne 1	9-50	38	0%						Deadball
3FG	% 1st Half: 2-5 40.0% 2r	d half:	0-5 0.0	0% Gan	ne: 2	-10	20	.0%					R	ebounds
FT	% 1st Half: 5-8 62.5% 2r	d half: 1	0-13 76.9	9% Gan	ne: 1	5-21	71	.4%						3,1
#8	/8 Kentucky 71 • 10-1													
		Total	3-Ptr		Reb	oun	ds .							
	Player	FG-FG/	FG-FGA	FT-FTA	Off I	Def	Tot	PF	TP	Α	TO	Blk	Stl	Min
05	Goodin-Rogers, Kyvin	3-4	2-3	0-2	1	0	1	3	8	0	0	0	0	10

00	Player		FG-FGA	FG-FGA	FT-FTA	Off	Def	Tot	PF	TP	Α	TO	Blk	Stl	Min
05	Goodin-Rogers, Kyvin	f	3-4	2-3	0-2	1	0	1	3	8	0	0	0	0	10
45	Rice, Alyssa	С	1-3	0-0	2-2	0	2	2	1	4	0	2	1	0	21
00	O'Neill, Jennifer	g	1-7	1-6	0-0	0	1	1	3	3	2	2	0	0	26
03	Thompson, Janee	g	5-12	1-2	1-1	0	2	2	1	12	4	3	0	1	29
13	Goss, Bria	g	0-0	0-0	0-0	0	0	0	1	0	0	0	0	0	3
15	Harper, Linnae		6-14	0-1	0-0	5	2	7	3	12	2	0	0	0	30
24	Coe, Jaycee		0-2	0-2	0-0	0	0	0	1	0	0	0	0	0	8
25	Epps, Makayla		2-8	1-3	2-2	1	2	3	1	7	2	1	0	0	30
35	Jennings, Alexis		3-7	0-2	4-4	2	3	5	2	10	0	0	1	0	14
50	Bishop, Azia		7-12	0-0	1-2	5	7	12	1	15	0	3	4	3	29
	Team					4	3	7							
	Totals		28-69	5-19	10-13	18	22	40	17	71	10	11	6	4	200

FG % 1st Half: 13-34 38.2% 2nd half: 15-35 42.9% Game: 28-69 40.6% 3FG % 1st Half: 2-10 20.0% 2nd half: 3-9 33.3% Game: 5-19 26.3% FT % 1st Half: 6-6 100.0 2nd half: 4-7 57.1% Game: 10-13 76.9%

Score by periods	1st	2nd	Total
Belmont	27	28	55
#8/8 Kentucky	34	37	71

Last FG - BEL 2nd-00:56, UK 2nd-00:39. Largest lead - BEL by 1 1st-17:21, UK by 16 2nd-02:40. BEL led for 00:52. UK led for 37:19. Game was tied for 01:36.

Notables: UK won its ninth straight home game ... With UK holding a slight 43-38 lead, the Cats held Belmont scoreless for 3:18 and went on a 9-2 run to take a 12point lead at 52-40 ... Bishop charted her second double-double of the season.

#8/8 KENTUCKY 78, MIDDLE TENNESSEE 62

DEC. 12, 2014 · LEXINGTON, KY. (MEMORIAL COLISEUM)



Official Basketball Box Score -- Game Totals -- Final Statistics
Middle Tennessee Sta vs #8/8 Kentucky
12/12/14 9:06 pm at Memorial Coliseum, Lexington, KY



Middle Tennessee Sta 62 • 4-3

			· IOtai	3-1-11		Ker	Jour	ius .							
44	Player		FG-FGA	FG-FGA	FT-FTA	Off	Def	Tot	PF	TP	Α	TO	Blk	Stl	Min
11	PARKER, Cheyenne	f	7-15	0-1	1-1	8	4	12	0	15	0	2	6	4	26
34	JONES, Olivia	f	5-21	1-6	1-3	3	5	8	3	12	3	5	1	4	40-
20	PETTY, Ty	g	7-15	0-1	0-0	1	0	1	3	14	3	3	0	2	28
24	DOW, China	9	2-3	0-1	1-2	0	1	1	4	5	3	5	0	4	25
32	WARDEN, Caroline	g	2-5	1-3	1-2	0	0	0	3	6	1	3	0	3	31
02	SISSOM, Abbey		1-2	1-2	0-0	0	1	1	0	3	0	0	0	0	9
05	CASON, Shanice		1-1	0-0	0-0	0	1	1	2	2	1	2	0	0	12
10	SELLS, MacKenzie		0-0	0-0	0-0	0	0	0	0	0	0	1	0	0	2
12	EDWARDS, Brea		1-4	1-3	1-2	1	2	3	0	4	0	0	0	0	7
22	REUTER, Rebecca		0-1	0-0	0-0	0	1	1	1	0	0	3	1	0	8
23	LYON, Gabby		0-0	0-0	1-2	1	1	2	1	1	0	0	0	0	7
31	PORTER, Tianna		0-0	0-0	0-0	0	0	0	1	0	0	1	0	0	5
	Team					1	0	1							
	Totals		26-67	4-17	6-12	15	16	31	18	62	11	25	8	17	200
3FC	6 % 1st Half: 11-34 32.4% 6 % 1st Half: 2-9 22.2% 7 % 1st Half: 2-4 50.0%	2nd	half: 2	-33 45.5 -8 25.0 -8 50.0	1% Gan	ne:	6-6 4-17 6-12	23	.8% .5% .0%						Deadball ebounds 3

	FO/ O Relitucky 70 V 3-1														
			Total	3-Ptr		Reb	oun	ds .							
d	# Player		FG-FGA	FG-FGA	FT-FTA	Off	Def	Tot	PF	TP	Α	TO	Blk	Stl	Min
0	5 Goodin-Rogers, Kyvin	f	1-2	1-1	1-2	2	2	4	1	4	0	1	0	1	11
4	5 Rice, Alyssa	с	1-3	0-0	1-2	2	3	5	1	3	0	2	2	1	19
0	o O'Neill, Jennifer	g	8-14	2-4	4-4	1	3	4	1	22	1	6	0	2	33
0	3 Thompson, Janee	g	4-10	0-0	1-1	0	0	0	5	9	3	5	0	1	24
1	3 Goss, Bria	g	3-7	1-2	2-2	1	1	2	2	9	1	3	0	1	27
1	5 Harper, Linnae		2-11	0-0	0-0	3	5	8	1	4	0	4	1	2	19
2	5 Epps, Makayla		6-6	0-0	0-2	2	3	5	0	12	6	3	0	0	32
3	5 Jennings, Alexis		3-6	1-1	4-4	3	4	7	1	11	0	2	2	0	18
5	o Bishop, Azia		2-3	0-0	0-1	1	3	4	2	4	0	2	1	0	17
	Team					3	5	8							
Ξ	Totals		30-62	5-8	13-18	18	29	47	14	78	11	28	6	8	200
	FG % 1st Half: 16-31 51.6% FG % 1st Half: 3-4 75.0% FT % 1st Half: 6-8 75.0%	2nd	half: 2	-31 45.2 -4 50.0 -10 70.0	1% Gan	ne:	0-62 5-8 3-18	62	.4% .5% .2%						Deadball tebounds 3

Officials: Bob Trammell, Dee Kantner, Michael McConnell Technical fouls: Middle Tennessee Sta-None. #8/8 Kentucky-None. Attendance: 4761

	2nd	Total		
26	36	62		Pa
41	37	78	l	UH

In Off 2nd Fast oints Paint T/O Chance Break Bench T 42 30 11 10 10 K 36 17 16 8 31

Notables: UK won its eighth straight home game ... UK went on an 18-2 run to give UK an 11-point lead at 27-16 after trailing 14-9 ... Alyssa Rice earned her first career start ... Alexis Jennings came off the bench for a career-high 11 points all in the first half ... O'Neill charted her third 20-point scoring game of the season ... The Cats committed a season-high 28 turnovers.

#13/13 DUKE 89, #8/8 KENTUCKY 68

DEC. 21, 2014 • DURHAM, N.C. (CAMERON INDOOR STADIUM)



Official Basketball Box Score -- Game Totals -- Final Statistics #8/8 Kentucky vs #13/13 Duke 12-21-14 3:00 PM at Durham, N.C. (Cameron Indoor Stadium)



#8/8 Kentucky 68 • 10-2

			Total	3-Ptr		Re	bour	nds							
00	Player		FG-FGA	FG-FGA	FT-FTA	Off	Def	Tot	PF	TP	Α	TO	Blk	Stl	Min
05	Goodin-Rogers, Kyvin	f	0-8	0-4	3-4	4	2	6	3	3	0	0	0	0	13
45	Rice, Alyssa	с	0-4	0-0	0-2	3	0	3	2	0	0	2	0	0	16
00	O'Neill, Jennifer	g	5-21	2-12	5-8	0	1	1	1	17	3	2	0	4	36
03	Thompson, Janee	g	2-4	0-0	2-4	1	3	4	5	6	0	3	0	0	17
15	Harper, Linnae	g	1-8	0-0	0-0	3	2	5	4	2	2	1	0	2	25
24	Coe, Jaycee		0-4	0-4	0-0	0	0	0	1	0	1	1	1	0	11
25	Epps, Makayla		3-9	0-1	2-3	4	1	5	2	8	2	2	0	3	31
35	Jennings, Alexis		7-13	0-3	3-4	1	2	3	4	17	0	1	1	- 1	24
50	Bishop, Azia		7-9	0-0	1-2	4	1	5	3	15	1	2	1	2	27
	Team					6	2	8							
	Totals		25-80	2-24	16-27	26	14	40	25	68	9	14	3	12	200
3FC	6 % 1st Half: 9-39 23.1% 6 % 1st Half: 1-13 7.7% F % 1st Half: 7-13 53.8%	2nd	half: 1-	-41 39.0 -11 9.1 -14 64.3	% Gan	ne:	25-80 2-24 16-27		.3% 1.3%						Deadbai Sebound

#1	3/13 Duke 89 • 8-3														
			Total	3-Ptr		Reb	oun	ids							
00	Player		FG-FGA	FG-FGA	FT-FTA	Off	Def	Tot	PF	TP	А	TO	Blk	Stl	Min
11	Azura Stevens	f	6-10	1-2	4-6	3	6	9	4	17	0	1	2	0	18
23	Rebecca Greenwell	f	5-8	2-4	1-2	1	4	5	2	13	4	3	1	2	36
01	Elizabeth Williams	С	5-9	0-0	3-5	2	8	10	3	13	3	6	3	1	31
04	Sierra Calhoun	g	3-9	1-5	6-6	2	5	7	2	13	2	3	0	2	36
14	Ka'lia Johnson	g	1-4	1-2	4-5	1	2	3	2	7	6	3	1	2	33
12	Mercedes Riggs		1-1	0-0	2-2	0	1	1	0	4	0	0	0	1	4
21	Kendall Cooper		0-0	0-0	1-2	0	1	1	0	1	0	1	1	0	1
22	Oderah Chidom		4-6	0-0	2-2	0	2	2	4	10	1	4	0	1	15
30	Amber Henson		4-5	1-1	2-4	1	3	4	2	11	3	2	2	1	25
32	Erin Mathias		0-0	0-0	0-0	0	0	0	1	0	0	0	0	0	1
35	Jenna Frush		0-0	0-0	0-0	0	0	0	0	0	0	0	0	0	1
	Team					3	3	6	1			2			
	Totals		29-52	6-14	25-34	13	35	48	21	89	19	25	10	10	201
3FC	6 % 1st Half: 17-28 60.7% 6 % 1st Half: 5-8 62.5% 7 % 1st Half: 10-13 76.9%	2nd	half: 1	-24 50.0 -6 16.7 -21 71.4	% Gan		9-52 6-14 5-34	42	.8% .9% .5%						Deadball Sebounds 5

Officials: Bryan Brunnette, Pualani Spurlock, Edward Sidlasky Technical fouls: #8/8 Kentucky-None. #13/13 Duke-TEAM.

Score by periods	1st	2nd	Total
#8/8 Kentucky	26	42	68
#13/13 Duke	49	40	89

Points JK DUKE	In Paint 38 42	Off T/O 21 14	2nd Chance 12 13	Fast Break 12 4	Bench 40 26
			- 0 times		

Notables: Freshman Alexis Jennings came off the bench to score 16 of her career-high 17 points in the second half ... UK shot a season-low 31.3 percent from the floor ... UK forced 20-plus turnovers for the fifth straight game.

13

#12/13 KENTUCKY 87, TENNESSEE STATE 75

DEC.28, 2014 • LEXINGTON, KY. (MEMORIAL COLISEUM)



Official Basketball Box Score -- Game Totals -- Final Statistics **Tennessee State vs #12/13 Kentucky**12/28/14 2:02 pm at Memorial Coliseum, Lexington, KY



			Total	3-Ptr		Reb	oour	ıds							
##	Player		FG-FGA	FG-FGA	FT-FTA	Off	Def	Tot	PF	TP	A	TO	Blk	StI	Min
05	MORROW, Briana	f	2-3	0-0	0-0	0	3	3	4	4	0	2	0	1	16
11	WOOTEN, Tia	f	1-4	0-0	0-0	0	0	0	2	2	0	5	0	1	11
30	HUDSON, Chelsea	f	6-14	0-1	4-6	5	4	9	2	16	2	0	0	0	26
12	ALLEN,Rachel	g	3-9	0-0	0-0	0	5	5	2	6	8	6	0	0	32
20	LAWRENCE, Brianna	g	6-10	4-6	3-3	2	1	3	4	19	1	1	2	1	33
02	BEATTY, Diamond		0-0	0-0	0-0	0	1	1	1	0	0	0	0	0	1
03	DAVIS,Imani		3-9	1-3	6-6	4	7	11	5	13	2	5	0	2	26
04	LEONARD, Jemilah		1-1	0-0	0-0	0	0	0	2	2	1	6	0	0	17
15	COX,Michelle		0-0	0-0	0-0	0	0	0	0	0	0	0	0	0	0+
23	PALMA, Samantha		1-3	0-0	0-0	0	3	3	1	2	0	1	1	0	11
25	JOHNSON, Jayda		4-7	1-2	0-1	0	2	2	3	9	1	1	0	1	21
42	HILL,LaTeasha		1-2	0-0	0-0	0	1	1	0	2	0	1	0	0	6
_	Team					_1_	3	4				1			
	Totals		28-62	6-12	13-16	12	30	42	26	75	15	29	3	6	200
3FG	6 % 1st Half: 13-32 40.6% 6 % 1st Half: 3-7 42.9% 7 % 1st Half: 6-6 100.0	2nd	half: 3	-30 50.0 -5 60.0 10 70.0	1% Gan	ne:	28-62 6-12 13-16	50	.2% .0% .3%						Deadball ebounds 1

#12/13 Kentucky 87 • 11-2	1		
	Total	3-Ptr	

00	Player		FG-FGA	FG-FGA	FT-FTA	Off	Def	Tot	PF	TP	Α	то	Blk	StI	Min
05	Goodin-Rogers, Kyvin	f	4-14	0-5	0-0	3	3	6	1	8	0	2	0	2	25
50	Bishop, Azia	С	3-5	0-0	0-1	1	3	4	5	6	3	3	6	2	19
03	Thompson, Janee	g	2-7	0-2	4-4	1	6	7	0	8	5	5	0	7	35
15	Harper, Linnae	g	5-12	0-1	7-12	6	2	8	3	17	6	4	0	4	33
25	Epps, Makayla	g	5-14	0-4	6-8	2	1	3	2	16	2	1	1	1	34
24	Coe, Jaycee		0-3	0-3	0-0	0	3	3	0	0	2	0	0	0	14
35	Jennings, Alexis		8-15	3-4	8-12	5	3	8	1	27	0	0	1	1	29
45	Rice, Alyssa		1-1	0-0	3-6	1	2	3	2	5	0	1	1	0	11
	Team					2	0	2							
	Totals		28-71	3-19	28-43	21	23	44	14	87	18	16	9	17	200
3FC	6 % 1st Half: 16-39 41.0% 6 % 1st Half: 2-10 20.0% 6 % 1st Half: 13-19 68.4%	2nd	half: 1	-32 37.5 -9 11.1 -24 62.5	% Gan	ne:	28-71 3-19 28-43	15	.4% .8% .1%						Deadball ebounds 7,1

Rebounds

Officials: Metta Roberts, Douglas Knight, Jules Gallien Technical fouls: Tennessee State-None. #12/13 Kentucky-None. Attendance: 5810

Score by periods	1st	2nd	Total
Tennessee State	35	40	75
#12/13 Kentucky	47	40	87

Points	In Paint	Off T/O	2nd Chance	Fast Break	Benci
TSU	40	11	15	6	28
UK	50	36	22	12	32

Notables: Jennings' career-high 27 points were the most by a UK freshman since A'dia Mathies had 32 vs. Liberty on March 20, 2010 ... Thompson recorded a career-high seven steals, while Bishop charted a career-high six blocks ... UK won its 50th straight regular season nonconference game in Memorial Coliseum and ended nonconference play with at least 11 wins for the sixth straight season.

15

#11/11 KENTUCKY 64, OLE MISS 58

JAN. 4, 2015 • LEXINGTON, KY. (MEMORIAL COLISEUM)



Official Basketball Box Score – Game Totals – Final Statistics
Ole Miss vs #11/11 Kentucky
01/04/15 2:02 pm at Lexington, KY (Memorial Coliseum)



Ole Miss 58 • 11-4, 1-1

			lotai	3-Ptr		. Rei	bour	ıds į							
##	Player		FG-FGA	FG-FGA	FT-FTA	Off	Def	Tot	PF	TP	Α	TO	Blk	StI	Min
22	Mccray, Danielle	f	4-5	1-1	0-1	0	0	0	5	9	1	3	0	0	15
32	Faleru, Tia	f	8-18	0-1	5-7	3	10	13	4	21	0	3	3	3	39
03	Hayes, A'Queen	g	3-5	0-0	4-4	1	3	4	1	10	4	4	0	3	40-
05	Sisk,Erika	g	1-8	0-3	0-0	1	2	3	4	2	1	3	0	2	28
23	Sessom, Shandricka	g	2-6	0-2	1-2	3	2	5	5	5	1	1	0	0	17
11	Joseph, Shequila		2-9	0-4	4-4	2	2	4	3	8	1	1	3	0	22
12	Frizzell,Gracie		1-7	1-6	0-0	0	3	3	3	3	1	2	0	0	30
15	Briggs, Kelsey		0-1	0-0	0-0	0	0	0	2	0	0	2	0	0	4
20	Singletary, Amber		0-0	0-0	0-0	0	0	0	0	0	0	1	0	0	5
	Team					4	3	7							
	Totals		21-59	2-17	14-18	14	25	39	27	58	9	20	6	8	200
3FC	FG % 1st Half: 11-27														

#11/11 Kentucky 64 • 13-2, 1-0

			Total	3-Ptr		Reb	our	ds							
##	Player		FG-FGA	FG-FGA	FT-FTA	Off	Def	Tot	PF	TP	Α	то	Blk	Stl	Min
05	Goodin-Rogers, Kyvin	f	0-2	0-1	0-0	0	1	1	0	0	0	0	0	0	7
50	Bishop, Azia	с	0-2	0-0	1-3	2	3	5	2	1	1	0	0	1	24
03	Thompson, Janee	g	4-11	0-1	9-11	1	2	3	2	17	3	4	0	2	36
15	Harper, Linnae	g	6-16	0-0	0-4	8	6	14	3	12	1	5	0	4	36
25	Epps, Makayla	g	3-17	0-3	6-6	3	3	6	0	12	0	1	0	0	35
00	O'Neill, Jennifer		3-10	2-4	5-7	2	2	4	1	13	3	3	1	3	33
35	Jennings, Alexis		4-6	0-1	1-1	0	2	2	5	9	0	2	0	1	17
45	Rice, Alyssa		0-2	0-0	0-0	2	3	5	2	0	0	0	0	0	12
	Team					4	2	6							
	Totals		20-66	2-10	22-32	22	24	46	15	64	8	15	1	11	200
3FC	6 % 1st Half: 9-32 28.1% 6 % 1st Half: 0-6 0.0% 7 % 1st Half: 7-9 77.8%	2nc	half: 2	-34 32.4 -4 50.0 -23 65.2	% Gan		0-66 2-10 2-32	20	0.3% 0.0% 1.8%						Deadball tebounds 7,3

Officials: Bob Trammell, Denise Brooks, Roy Gulbeyan Technical fouls: Ole Miss-None. #11/11 Kentucky-None

Score by periods	1st	2nd	Total
Ole Miss	27	31	58
#11/11 Kentucky	25	39	64

Last FG - OM 2nd-03:46, UK 2nd-01:13. Largest lead - OM by 6 2nd-15:53, UK by 6 2nd-00:47. OM led for 25:59. UK led for 09:08. Game was tied for 04:52. | In Off 2nd Fast | Points | Paint T/O | Chance Break | Bench | OM | 30 | 16 | 16 | 0 | 11 | UK | 32 | 22 | 14 | 4 | 22 |

Notables: Thompson scored 15 of her team-high 17 points in the second half, including the go-ahead jumper with 2:22 to play ... Harper grabbed her third career double-double with 12 points and a career-high 14 rebounds ... Cats won 11th straight at home.

14

#11/11 KENTUCKY 78, ALABAMA 66

JAN. 2, 2015 • TUSCALOOSA, ALA. (FOSTER AUDITORIUM)



Official Basketball Box Score -- Game Totals -- Final Statistic: **Kentucky vs Alabama** 01/02/15 2 p.m. at Tuscaloosa, Ala. (Foster Auditorium)



Kentucky 78 • 12-2, 1-0 SEC Total 3-Ptr

			lotai	. 3-Ptr		Rei	oour	ias .							
##	Player		FG-FGA	FG-FGA	FT-FTA	Off	Def	Tot	PF	TP	Α	TO	Blk	Stl	Min
05	Goodin-Rogers, Kyvin	f	2-6	2-2	0-0	0	1	1	2	6	0	0	1	0	11
50	Bishop, Azia	С	2-3	0-0	1-2	1	3	4	4	5	3	4	0	2	27
03	Thompson, Janee	g	5-15	2-4	0-0	0	1	1	2	12	10	2	0	1	36
15	Harper, Linnae	g	3-9	0-1	1-3	1	4	5	3	7	0	4	1	4	24
25	Epps, Makayla	g	5-11	0-1	4-7	4	3	7	3	14	3	0	0	3	32
00	O'Neill, Jennifer		4-8	2-6	2-4	0	3	3	2	12	1	1	0	0	38
35	Jennings, Alexis		9-14	0-0	3-6	4	1	5	3	21	0	1	1	2	26
45	Rice, Alyssa		0-0	0-0	1-2	0	1	1	4	1	1	1	0	0	6
	Team					6	0	6							
	Totals		30-66	6-14	12-24	16	17	33	23	78	18	13	3	12	200
3FC	6 % 1st Half: 12-29 41.4% 6 % 1st Half: 0-3 0.0% 7 % 1st Half: 4-8 50.0%	2nd	half: 6	-37 48.6 -11 54.5 -16 50.0	% Gan	ne:	30-66 6-14 12-24	42	.5% .9% .0%						Deadball tebounds 3

Nabama 66 • 11-5, 0-1 SEC

MIC	ibailia 66 • 11-5, 0-1	SEC													
			Total	3-Ptr		Re	boun	ids							
##	Player		FG-FGA	FG-FGA	FT-FTA	Off	Def	Tot	PF	TP	Α	TO	Blk	StI	Min
13	Hegstetter, Nikki	f	2-7	0-0	2-2	6	8	14	3	6	3	5	1	1	31
20	Williams, Ashley	f	6-10	0-0	1-3	4	3	7	1	13	0	5	0	0	30
25	Hutchen, Briana	f	1-5	1-4	0-0	1	2	3	1	3	1	0	0	0	24
11	Cook, Hannah	g	6-14	3-7	3-4	0	1	1	5	18	1	1	0	0	24
22	Middlebrook, Karyla	g	2-7	0-3	7-10	4	2	6	2	11	5	7	0	0	32
01	Bolton, Quanetria		1-2	0-0	1-2	0	3	3	2	3	3	0	1	0	11
05	Hayden, Breanna		3-5	0-1	0-3	1	5	6	3	6	1	5	1	1	18
15	Knight, Meoshonti		2-5	0-2	2-2	1	3	4	1	6	2	2	0	3	20
33	Rivers, Sharin		0-0	0-0	0-0	0	0	0	0	0	1	0	0	0	5
34	Hamilton, Oceana		0-2	0-0	0-0	0	0	0	0	0	0	0	0	0	5
	Team					4	2	6				2			
	Totals		23-57	4-17	16-26	21	29	50	18	66	17	27	3	5	200
3FC	% 1st Half: 15-36 41.7% % 1st Half: 1-8 12.5% % 1st Half: 5-10 50.0%	2nd	half: 3	-21 38.1 -9 33.3 -16 68.8	3% Gan	ne:	23-57 4-17 16-26	23	.4% .5% .5%						Deadbal tebound 6

Officials: Tina Napier, Billy Smith, Carla Fountain Technical fouls: Kentucky-None. Alabama-None. Attendance: 2654

Score by periods	1st	2nd	Total
Kentucky	28	50	78
Alabama	36	30	66

Points Paint T/O Chance Break Bench UK 36 39 16 14 34 UA 28 13 22 8 15 Score tied - 6 times.

Notables: Jennings led the Cats for the second straight game ... Thompson posted her first career double-double and UK's first points/assists double-double since Carly Ormerod in 2007 ... Thompson scored all 12 of her points in the second half ... UK won its fourth straight SEC opener ... Trailing by 10 points in the second half, UK outscored the Tide, 36-14, and used an 18-0 run to win their third straight at UA.

16

#10/11 KENTUCKY 78, AUBURN 57

JAN. 8, 2015 • LEXINGTON, KY. (MEMORIAL COLISEUM)



Official Basketball Box Score -- Game Totals -- Final Statistics **Auburn vs Kentucky**01/08/15 7:02 pm at Lexington, KY (Memorial Coliseum)



Auburn 57

			Total	3-Ptr		Rel	boun	ıds							
44	Player		FG-FGA	FG-FGA	FT-FTA	Off	Def	Tot	PF	TP	A	TO	Blk	Stl	Min
44	Tra'Cee Tanner	f	9-16	0-0	5-8	3	3	6	3	23	1	2	3	1	31
00	Hasina Muhammad	g	4-9	0-0	4-5	1	5	6	3	12	3	3	5	0	29
13	Katie Frerking	g	0-2	0-1	0-0	0	3	3	3	0	1	0	0	0	14
25	Neydja Petithomme	g	2-8	0-1	0-0	1	2	3	2	4	5	6	1	0	24
40	Khady Dieng	g	0-4	0-1	0-2	3	1	4	1	0	3	1	0	0	18
02	Bria Johnson		0-0	0-0	0-0	0	0	0	0	0	0	1	0	0	1
10	Brandy Montgomery		4-13	0-1	1-2	0	5	5	2	9	1	3	0	1	29
15	Jazmine Jones		0-1	0-0	0-0	0	0	0	2	0	0	0	0	1	4
22	Kiani Parker		1-2	1-1	0-0	0	2	2	1	3	2	3	0	0	15
23	Jessica Jones		1-1	0-0	0-0	0	1	1	1	2	0	0	0	0	5
35	Asia Robeson		0-2	0-0	1-2	0	1	1	0	1	0	0	0	1	11
50	Cabriana Capers		1-1	0-0	1-2	3	3	6	5	3	1	4	0	0	19
	Team					5	3	8				2			
	Totals		22-59	1-5	12-21	16	29	45	23	57	17	25	9	4	200
3FC	6 % 1st Half: 12-36 33.3% 6 % 1st Half: 0-2 0.0% 7 % 1st Half: 1-4 25.0%	2nd	half: 1	-23 43.5 -3 33.3 -17 64.7	1% Gan	ne:	22-59 1-5 12-21	20	.3% 0.0% 1.1%						Deadball ebounds 6,2

Kentucky 78 • 14-2, 3-0

44	Player		FG-FGA	FG-FGA	FT-FTA	Off	Def	Tot	PF	TP	Α	TO	Blk	Stl	Min
35	Jennings, Alexis	f	5-9	0-1	2-2	1	0	1	2	12	0	0	0	1	26
50	Bishop, Azia	С	2-7	0-0	4-9	7	3	10	3	8	1	0	5	4	28
03	Thompson, Janee	g	1-4	0-1	1-2	0	5	5	1	3	4	4	0	0	36
15	Harper, Linnae	g	7-15	0-1	1-3	1	4	5	1	15	2	3	1	0	31
25	Epps, Makayla	g	4-9	1-3	3-4	1	3	4	1	12	6	1	0	1	25
00	O'Neill, Jennifer		5-14	5-11	2-4	0	1	1	3	17	4	2	0	3	27
05	Goodin-Rogers, Kyvin		1-3	1-2	2-3	0	2	2	2	5	0	0	0	1	14
24	Coe, Jaycee		0-0	0-0	0-0	0	0	0	0	0	0	0	0	0	1
45	Rice, Alyssa		3-4	0-0	0-0	0	1	1	4	6	0	1	0	0	12
	Team					2	4	6				1			
	Totals		28-65	7-19	15-27	12	23	35	17	78	17	12	6	10	200
3FC	6 % 1st Half: 14-30 46.7% 6 % 1st Half: 3-8 37.5% F % 1st Half: 6-8 75.0%	2nd	half: 4	-35 40.0 11 36.4 19 47.4	% Gan	ne:	8-65 7-19 5-27	36	.1% .8% .6%						Deadball ebounds 6,1

Officials: Lisa Mattingly, Kevin Pethtel, Rod Creech Technical fouls: Auburn-None. Kentucky-None. Attendance: 4587

Score by periods	1st	2nd	Total
Auburn	25	32	57
Kentucky	37	41	78

Last FG - AU 2nd-00:30, UK 2nd-02:08. Largest lead - AU None, UK by 23 2nd-00:49. AU led for 00:00. UK led for 38:53. Game was tied for 01:07.

Points AU UK	In Paint 28 34	Off T/O 6 23	2nd Chance 10 12	Fast Break 0 8	Bench 18 28
			- 1 time. ged - 0 ti	mes.	

Notables: O'Neill's five 3-pointers tied her career high ... UK starts SEC play at 3-0 for the third time in the Matthew Mitchell era ... Marked UK's seventh straight win over Auburn and 12th consecutive win at home.



#10/11 Kentucky Combined Team Statistics (as of Jan 08, 2015) All games



RECORD:	OVERALL	HOME	AWAY	NEUTRAL
ALL GAMES	14-2	9-0	3-1	2-1
CONFERENCE	3-0	2-0	1-0	0-0
NON-CONFERENCE	11-2	7-0	2-1	2-1

					Total		3-Poi	nt	F-Thro	W		Rebou	ınds									
##	Player	gp-gs	min	avg	fg-fga	fg%	3fg-fga	3fg%	ft-fta	ft%	off	def	tot	avg	pf	dq	a	to	blk	stl	pts	avg
00	O'Neill, Jennifer	15-12	434	28.9	72-198	.364	26-88	.295	54-82	.659	12	31	43	2.9	42	2	29	36	2	24	224	14.9
25	Epps, Makayla	16-4	488	30.5	73-166	.440	7-30	.233	59-88	.670	29	51	80	5.0	22	0	45	22	2	21	212	13.3
15	Harper, Linnae	16-5	403	25.2	74-185	.400	4-16	.250	21-51	.412	52	57	109	6.8	36	0	28	40	3	32	173	10.8
03	Thompson, Janee	16-16	491	30.7	53-140	.379	9-31	.290	47-60	.783	8	35	43	2.7	39	2	49	56	1	28	162	10.1
35	Jennings, Alexis	16-1	244	15.3	45-92	.489	5-16	.313	37-51	.725	23	26	49	3.1	32	1	1	20	8	8	132	8.3
50	Bishop, Azia	16-13	354	22.1	53-92	.576	0-2	.000	14-43	.326	50	56	106	6.6	47	3	14	31	30	22	120	7.5
13	Goss, Bria	11-11	260	23.6	24-58	.414	6-19	.316	27-38	.711	14	20	34	3.1	25	1	19	21	4	14	81	7.4
05	Goodin-Rogers, Kyvin	16-15	254	15.9	28-88	.318	13-38	.342	30-43	.698	28	45	73	4.6	39	1	3	17	9	12	99	6.2
45	Rice, Alyssa	16-3	236	14.8	13-46	.283	0-0	.000	15-26	.577	21	28	49	3.1	48	2	4	22	8	5	41	2.6
12	Sidney, Jelleah	4-0	20	5.0	3-7	.429	0-1	.000	1-2	.500	4	2	6	1.5	6	0	2	5	1	3	7	1.8
24	Coe, Jaycee	7-0	41	5.9	1-12	.083	1-12	.083	0-0	.000	0	3	3	0.4	2	0	3	1	1	1	3	0.4
	Team										45	32	77					3				
	Total	16	3225		439-1084	.405	71-253	.281	305-484	.630	286	386	672	42.0	338	12	197	274	69	170	1254	78.4
	Opponents	16	3226		385-939	.410	60-213	.282	254-374	.679	212	431	643	40.2	380	-	187	388	78	113	1084	67.8

TEAM STATISTICS	UK	OPP
SCORING	1254	1084
Points per game	78.4	67.8
Scoring margin	+10.6	-
FIELD ĞOALS-ATT	439-1084	385-939
Field goal pct	.405	.410
3 POINT FG-ATT	71-253	60-213
3-point FG pct	.281	.282
3-pt FG made per game	4.4	3.8
FREE THROWS-ATT	305-484	254-374
Free throw pct	.630	.679
F-Throws made per game	19.1	15.9
REBOUNDS	672	643
Rebounds per game	42.0	40.2
Rebounding margin	+1.8	-
ASSISTS	197	187
Assists per game	12.3	11.7
TURNOVERS	274	388
Turnovers per game	17.1	24.3
Turnover margin	+7.1	-
Assist/turnover ratio	0.7	0.5
STEALS	170	113
Steals per game	10.6	7.1
BLOCKS	69	78
Blocks per game	4.3	4.9
ATTENDANCE	64185	32233
Home games-Avg/Game	9-7132	4-6480
Neutral site-Avg/Game	-	3-2104

Score by Periods	1st	2nd	OT	Totals
#10/11 Kentucky	580	661	13	1254
Opponents	530	545	9	1084

	Date	Opponent		Score	Att.
	11/14/14	APPALACHIAN STATE	W	111-74	4887
	11/17/14	#8/9 BAYLOR	W	74-64	22075
	11/19/14	MOREHEAD STATE	W	91-62	5923
	11/22/14	at Central Michigan	W	71-68	2361
1	11/27/14	vs Illinois	L	71-77	1978
1	11/28/14	vs Oklahoma	Wot	92-88	1988
1	11/29/14	vs USF	W	61-57	2347
	12/3/14	NORTHERN KENTUCKY	W	82-64	4615
	12/7/14	at #7/7 Louisville	W	77-68	14862
	12/12/14	MIDDLE TENNESSEE	W	78-62	4761
	12/14/14	BELMONT	W	71-55	5365
	12/21/14	at #13/13 Duke	L	68-89	6043
	12/28/14	TENNESSEE STATE	W	87-75	5810
*	01/02/15	at Alabama	W	78-66	2654
*	01/04/15	OLE MISS	W	64-58	6162
*	01/08/15	AUBURN	W	78-57	4587

^{* =} Conference game

^{1 -} Paradise Jam - St. Thomas, Virgin Islands (UVI Sports and Fitness Center)



#10/11 Kentucky Combined Team Statistics (as of Jan 08, 2015) Conference games



RECORD:	OVERALL	HOME	AWAY	NEUTRAL
ALL GAMES	3-0	2-0	1-0	0-0
CONFERENCE	3-0	2-0	1-0	0-0
NON-CONFERENCE	0-0	0-0	0-0	0-0

					Total	l	3-Poi	nt	F-Throw		Rebounds											
##	Player	gp-gs	min	avg	fg-fga	fg%	3fg-fga	3fg%	ft-fta	ft%	off	def	tot	avg	pf	dq	a	to	blk	stl	pts	avg
00	O'Neill, Jennifer	3-0	98	32.7	12-32	.375	9-21	.429	9-15	.600	2	6	8	2.7	6	0	8	6	1	6	42	14.0
35	Jennings, Alexis	3-1	69	23.0	18-29	.621	0-2	.000	6-9	.667	5	3	8	2.7	10	1	0	3	1	4	42	14.0
25	Epps, Makayla	3-3	92	30.7	12-37	.324	1-7	.143	13-17	.765	8	9	17	5.7	4	0	9	2	0	4	38	12.7
15	Harper, Linnae	3-3	91	30.3	16-40	.400	0-2	.000	2-10	.200	10	14	24	8.0	7	0	3	12	2	8	34	11.3
03	Thompson, Janee	3-3	108	36.0	10-30	.333	2-6	.333	10-13	.769	1	8	9	3.0	5	0	17	10	0	3	32	10.7
50	Bishop, Azia	3-3	79	26.3	4-12	.333	0-0	.000	6-14	.429	10	9	19	6.3	9	0	5	4	5	7	14	4.7
05	Goodin-Rogers, Kyvin	3-2	32	10.7	3-11	.273	3-5	.600	2-3	.667	0	4	4	1.3	4	0	0	0	1	1	11	3.7
45	Rice, Alyssa	3-0	30	10.0	3-6	.500	0-0	.000	1-2	.500	2	5	7	2.3	10	0	1	2	0	0	7	2.3
24	Coe, Jaycee	1-0	1	1.0	0-0	.000	0-0	.000	0-0	.000	0	0	0	0.0	0	0	0	0	0	0	0	0.0
	Team										12	6	18					1				
	Total	3	600		78-197	.396	15-43	.349	49-83	.590	50	64	114	38.0	55	1	43	40	10	33	220	73.3
	Opponents	3	600		66-175	.377	7-39	.179	42-65	.646	51	83	134	44.7	68	-	43	72	18	17	181	60.3

TEAM STATISTICS	UK	OPP
SCORING	220	181
Points per game	73.3	60.3
Scoring margin	+13.0	-
FIELD GOALS-ATT	78-197	66-175
Field goal pct	.396	.377
3 POINT FG-ATT	15-43	7-39
3-point FG pct	.349	.179
3-pt FG made per game	5.0	2.3
FREE THROWS-ATT	49-83	42-65
Free throw pct	.590	.646
F-Throws made per game	16.3	14.0
REBOUNDS	114	134
Rebounds per game	38.0	44.7
Rebounding margin	-6.7	-
ASSISTS	43	43
Assists per game	14.3	14.3
TURNOVERS	40	72
Turnovers per game	13.3	24.0
Turnover margin	+10.7	-
Assist/turnover ratio	1.1	0.6
STEALS	33	17
Steals per game	11.0	5.7
BLOCKS	10	18
Blocks per game	3.3	6.0
ATTENDANCE	10749	2654
Home games-Avg/Game	2-5374	1-2654
Neutral site-Avg/Game	-	0-0

Score by Periods	1st	2nd	Totals
#10/11 Kentucky	90	130	220
Opponents	88	93	181

	Date	Opponent		Score	Att.
*	01/02/15	at Alabama	W	78-66	2654
*	01/04/15	OLE MISS	W	64-58	6162
*	01/08/15	AUBURN	W	78-57	4587

^{* =} Conference game

^{1 -} Paradise Jam - St. Thomas, Virgin Islands (UVI Sports and Fitness Center)



#11/11 Kentucky Team Game-by-Game Comparison (as of Jan 07, 2015) All games



Opponent	1st	2nd	Score	Mar	Total FG	FG Pct	3-Pointers	3FG Pct	Free Throws	FT Pct	Rebo	unds	Assist	T/Over	Block	Steal	Fouls
APPALACHIAN STATE	58/42	53/32	111-74	+37	39-75/22-60	.520/.367	9-22/3-11	.409/.273	24-38/27-35	.632/.771	50/32	+18	24/6	21/31	7/1	16/7	29/25
#8/9 BAYLOR	24/34	50/30	74-64	+10	21-59/25-64	.356/.391	6-21/3-12	.286/.250	26-33/11-17	.788/.647	40/42	(2)	9/8	19/24	5/3	9/7	21/25
MOREHEAD STATE	45/24	46/38	91-62	+29	37-89/26-58	.416/.448	6-26/4-11	.231/.364	11-21/6-11	.524/.545	55/35	+20	16/10	11/24	3/6	10/3	15/21
Central Michigan	47/28	24/40	71-68	+3	27-74/23-64	.365/.359	8-28/5-15	.286/.333	9-13/17-27	.692/.630	46/48	(2)	12/11	20/22	3/8	13/8	22/14
Illinois	33/34	38/43	71-77	(6)	25-58/25-47	.431/.532	0-6/5-14	.000/.357	21-33/22-30	.636/.733	34/30	+4	10/17	21/25	4/6	8/10	26/27
Oklahoma	35/38	44/41	92-88	+4	27-77/32-71	.351/.451	4-19/6-17	.211/.353	34-53/18-33	.642/.545	46/47	(1)	7/12	22/29	5/2	11/7	30/40
USF	26/29	35/28	61-57	+4	19-53/21-61	.358/.344	1-2/3-13	.500/.231	22-36/12-22	.611/.545	44/38	+6	7/6	14/7	5/2	1/3	23/26
NORTHERN KENTUCKY	45/34	37/30	82-64	+18	28-60/21-50	.467/.420	4-9/6-23	.444/.261	22-43/16-18	.512/.889	38/36	+2	13/10	16/26	1/3	16/5	20/29
#7/7 Louisville	29/42	48/26	77-68	+9	27-60/22-58	.450/.379	3-7/0-5	.429/.000	20-30/24-33	.667/.727	34/46	(12)	8/9	21/28	2/4	12/9	27/26
MIDDLE TENNESSEE	41/26	37/36	78-62	+16	30-62/26-67	.484/.388	5-8/4-17	.625/.235	13-18/6-12	.722/.500	47/31	+16	11/11	28/25	6/8	8/17	14/18
BELMONT	34/27	37/28	71-55	+16	28-69/19-50	.406/.380	5-19/2-10	.263/.200	10-13/15-21	.769/.714	40/34	+6	10/10	11/21	6/4	4/4	17/14
#13/13 Duke	26/49	42/40	68-89	(21)	25-80/29-52	.313/.558	2-24/6-14	.083/.429	16-27/25-34	.593/.735	40/48	(8)	9/19	14/25	3/10	12/10	25/21
TENNESSEE STATE	47/35	40/40	87-75	+12	28-71/28-62	.394/.452	3-19/6-12	.158/.500	28-43/13-16	.651/.813	44/42	+2	18/15	16/29	9/3	17/6	14/26
Alabama	28/36	50/30	78-66	+12	30-66/23-57	.455/.404	6-14/4-17	.429/.235	12-24/16-26	.500/.615	33/50	(17)	18/17	13/27	3/3	12/5	23/18
OLE MISS	25/27	39/31	64-58	+6	20-66/21-59	.303/.356	2-10/2-17	.200/.118	22-32/14-18	.688/.778	46/39	+7	8/9	15/20	1/6	11/8	15/27

Note: Game totals are displayed in the format TEAM/OPPONENT for each category



THE STAT CREW SYSTEM #10/11 Kentucky Points-Rebounds-Assists (as of Jan 09, 2015) All games



			00	03	05	12	13	15	24
Opponent	Date	Score	O'NEILL,JE	THOMPSON,J	GOODIN-ROG	SIDNEY,JEL	GOSS,BRIA	HARPER,LIN	COE,JAYCEE
APPALACHIAN STATE	11/14/14	111-74 v	v 20-8-5	10-5-4	11-6-1	2-0-1	6-2-5	17-7-4	0-0-0
#8/9 BAYLOR	11/17/14	74-64 v	v 22-3-2	9-2-2	7-5-0	0-1-0	5-6-1	11-6-0	DNP
MOREHEAD STATE	11/19/14	91-62 V	v 14-6-2	15-0-3	5-9-0	5-4-1	7-5-4	13-10-1	3-0-0
at Central Michigan	11/22/14	71-68 v	v 19-2-2	3-2-4	8-7-0	0-1-0	6-4-2	10-6-0	DNP
vs Illinois	11/27/14	71-77	L 17-2-2	5-2-2	8-6-0	DNP	4-1-3	2-2-1	0-0-0
vs Oklahoma	11/28/14	92-88 V	v 12-2-0	11-0-0	1-2-0	DNP	7-4-1	23-12-2	DNP
vs USF	11/29/14	61-57 v	v 17-1-1	15-2-1	0-8-1	DNP	10-5-0	3-3-1	DNP
NORTHERN KENTUCKY	12/3/14	82-64 V	v 2-0-0	8-3-4	19-4-0	DNP	16-4-0	13-3-4	DNP
at #7/7 Louisville	12/7/14	77-68 v	v 17-5-1	19-5-0	6-5-1	DNP	11-1-2	12-8-2	DNP
MIDDLE TENNESSEE	12/12/14	78-62 V	v 22-4-1	9-0-3	4-4-0	DNP	9-2-1	4-8-0	DNP
BELMONT	12/14/14	71-55 v	v 3-1-2	12-2-4	8-1-0	DNP	0-0-0	12-7-2	0-0-0
at #13/13 Duke	12/21/14	68-89	L 17-1-3	6-4-0	3-6-0	DNP	DNP	2-5-2	0-0-1
TENNESSEE STATE	12/28/14	87-75 v	v DNP	8-7-5	8-6-0	DNP	DNP	17-8-6	0-3-2
at Alabama	01/02/15	78-66 v	v 12-3-1	12-1-10	6-1-0	DNP	DNP	7-5-0	DNP
OLE MISS	01/04/15	64-58 V	v 13-4-3	17-3-3	0-1-0	DNP	DNP	12-14-1	DNP
AUBURN	01/08/15	78-57 v	v 17-1-4	3-5-4	5-2-0	DNP	DNP	15-5-2	0-0-0

				25	35	45	50
Opponent	Date	Score		EPPS,MAKAY	JENNINGS,A	RICE, ALYSS	BISHOP,AZI
APPALACHIAN STATE	11/14/14	111-74	W	16-4-3	10-4-1	5-3-0	14-9-0
#8/9 BAYLOR	11/17/14	74-64	W	12-8-2	0-0-0	2-1-0	6-3-2
MOREHEAD STATE	11/19/14	91-62	W	9-4-4	6-1-0	3-2-1	11-11-0
at Central Michigan	11/22/14	71-68	W	12-4-4	5-3-0	2-2-0	6-11-0
vs Illinois	11/27/14	71-77	L	20-5-2	0-2-0	2-2-0	13-7-0
vs Oklahoma	11/28/14	92-88	W	29-10-4	3-1-0	2-8-0	4-4-0
vs USF	11/29/14	61-57	W	12-2-2	0-3-0	3-5-1	1-10-0
NORTHERN KENTUCKY	12/3/14	82-64	W	11-6-1	1-4-0	3-3-1	9-6-3
at #7/7 Louisville	12/7/14	77-68	W	10-4-2	0-0-0	0-3-0	2-1-0
MIDDLE TENNESSEE	12/12/14	78-62	W	12-5-6	11-7-0	3-5-0	4-4-0
BELMONT	12/14/14	71-55	W	7-3-2	10-5-0	4-2-0	15-12-0
at #13/13 Duke	12/21/14	68-89	L	8-5-2	17-3-0	0-3-0	15-5-1
TENNESSEE STATE	12/28/14	87-75	W	16-3-2	27-8-0	5-3-0	6-4-3
at Alabama	01/02/15	78-66	W	14-7-3	21-5-0	1-1-1	5-4-3
OLE MISS	01/04/15	64-58	W	12-6-0	9-2-0	0-5-0	1-5-1
AUBURN	01/08/15	78-57	W	12-4-6	12-1-0	6-1-0	8-10-1



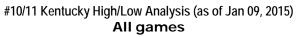
#10/11 Kentucky Team High/Low Analysis (as of Jan 09, 2015) All games



#10/11 Kentucky - TEAM GAME HIGHS

POINTS	111 92 91 87 82		APPALACHIAN STATE (11/14/14) vs Oklahoma (11/28/14) MOREHEAD STATE (11/19/14) TENNESSEE STATE (12/28/14) NORTHERN KENTUCKY (12/3/14)
FIELD GOALS MADE	39 37		APPALACHIAN STATE (11/14/14) MOREHEAD STATE (11/19/14)
FIELD GOAL ATTEMPTS	89 80		MOREHEAD STATE (11/19/14)
FIELD GOAL PERCENTAGE	.520 .484	(39-75) (30-62)	at #13/13 Duke (12/21/14) APPALACHIAN STATE (11/14/14) MIDDLE TENNESSEE (12/12/14)
3 PT FIELD GOALS MADE	9	(,	APPALACHIAN STATE (11/14/14) at Central Michigan (11/22/14)
3 PT FG ATTEMPTS	28 26		at Central Michigan (11/22/14) MOREHEAD STATE (11/19/14)
3 PT FG PERCENTAGE	.625 .500	(5-8) (1-2)	MIDDLE TENNESSEE (12/12/14) vs USF (11/29/14)
FREE THROWS MADE	34	()	vs Oklahoma (11/28/14) TENNESSEE STATE (12/28/14)
FREE THROW ATTEMPTS	53 43 43		vs Oklahoma (11/28/14) TENNESSEE STATE (12/28/14)
FREE THROW PERCENTAGE	.788 .769	(26-33) (10-13)	NORTHERN KENTUCKY (12/3/14) #8/9 BAYLOR (11/17/14) BELMONT (12/14/14)
REBOUNDS	55 50	(10-13)	MOREHEAD STATE (11/19/14) APPALACHIAN STATE (11/14/14)
ASSISTS	24 18		APPALACHIAN STATE (11/14/14) at Alabama (01/02/15)
STEALS	18 17 16		TENNESSEE STATE (12/28/14) TENNESSEE STATE (12/28/14) NORTHERN KENTUCKY (12/3/14) APPALACHIAN STATE (11/14/14)
BLOCKED SHOTS	16 9 7		TENNESSEE STATE (11/14/14) APPALACHIAN STATE (11/14/14)
TURNOVERS	28		MIDDLE TENNESSEE (12/12/14)
FOULS	22 30 29		vs Oklahoma (11/28/14) vs Oklahoma (11/28/14) APPALACHIAN STATE (11/14/14)



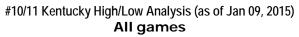




Opponent - GAME HIGHS

POINTS	89 88 77		at #13/13 Duke (12/21/14) vs Oklahoma (11/28/14) vs Illinois (11/27/14)
	75		TENNESSEE STATE (12/28/14)
	74		APPALACHIAN STATE (11/14/14)
FIELD GOALS MADE	32		vs Oklahoma (11/28/14)
	29		at #13/13 Duke (12/21/14)
FIELD GOAL ATTEMPTS	71		vs Oklahoma (11/28/14)
	67		MIDDLE TENNESSEE (12/12/14)
FIELD GOAL PERCENTAGE	.558	(29-52)	·
	.532	(25-47)	
3 PT FIELD GOALS MADE	6		TENNESSEE STATE (12/28/14)
	6		at #13/13 Duke (12/21/14)
	6		NORTHERN KENTUCKY (12/3/14)
0.07.50.477514070	6		vs Oklahoma (11/28/14)
3 PT FG ATTEMPTS	23		NORTHERN KENTUCKY (12/3/14)
	17 17		OLE MISS (01/04/15)
	17 17		at Alabama (01/02/15) MIDDLE TENNESSEE (12/12/14)
	17		vs Oklahoma (11/28/14)
3 PT FG PERCENTAGE	.500	(6-12)	
3 FTT G FERCENTAGE	.429	(6-14)	at #13/13 Duke (12/21/14)
FREE THROWS MADE	27	(U-14)	APPALACHIAN STATE (11/14/14)
THEE THROWS WINDE	25		at #13/13 Duke (12/21/14)
FREE THROW ATTEMPTS	35		APPALACHIAN STATE (11/14/14)
	34		at #13/13 Duke (12/21/14)
FREE THROW PERCENTAGE	.889	(16-18)	NORTHERN KENTUCKY (12/3/14)
	.813	(13-16)	TENNESSEE STATE (12/28/14)
REBOUNDS	50		at Alabama (01/02/15)
	48		at #13/13 Duke (12/21/14)
	48		at Central Michigan (11/22/14)
ASSISTS	19		at #13/13 Duke (12/21/14)
	17		AUBURN (01/08/15)
	17		at Alabama (01/02/15)
0.75.41.0	17		vs Illinois (11/27/14)
STEALS	17		MIDDLE TENNESSEE (12/12/14)
	10		at #13/13 Duke (12/21/14)
DI OCKED CHOTS	10		vs Illinois (11/27/14)
BLOCKED SHOTS	10 9		at #13/13 Duke (12/21/14) AUBURN (01/08/15)
TURNOVERS	31		APPALACHIAN STATE (11/14/14)
TORNOVERS	29		TENNESSEE STATE (12/28/14)
	29		vs Oklahoma (11/28/14)
FOULS	40		vs Oklahoma (11/28/14)
	29		NORTHERN KENTUCKY (12/3/14)



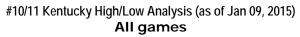




#10/11 Kentucky - GAME LOWS

POINTS	61 64 68 71 71		vs USF (11/29/14) OLE MISS (01/04/15) at #13/13 Duke (12/21/14) at Central Michigan (11/22/14) vs Illinois (11/27/14) BELMONT (12/14/14)
FIELD GOALS MADE	19		vs USF (11/29/14)
FIELD GOAL ATTEMPTS	20 53 58		OLE MISS (01/04/15) vs USF (11/29/14) vs Illinois (11/27/14)
FIELD GOAL PERCENTAGE	.303 .313	(20-66) (25-80)	OLE MISS (01/04/15)
3 PT FIELD GOALS MADE	0 1		vs Illinois (11/27/14) vs USF (11/29/14)
3 PT FG ATTEMPTS	2 6		vs USF (11/29/14) vs Illinois (11/27/14)
3 PT FG PERCENTAGE	.000	(0-6) (2-24)	vs Illinois (11/27/14)
FREE THROWS MADE	9	(= = .)	at Central Michigan (11/22/14) BELMONT (12/14/14)
FREE THROW ATTEMPTS	13 13		at Central Michigan (11/22/14) BELMONT (12/14/14)
FREE THROW PERCENTAGE	.500 .512	(12-24) (22-43)	· · · · · · · · · · · · · · · · · · ·
REBOUNDS	33 34 34	(22 40)	at Alabama (01/02/15) vs Illinois (11/27/14) at #7/7 Louisville (12/7/14)
ASSISTS	7 7		vs Oklahoma (11/28/14) vs USF (11/29/14)
STEALS	1 4		vs USF (11/29/14) BELMONT (12/14/14)
BLOCKED SHOTS	1 1		NORTHERN KENTUCKY (12/3/14) OLE MISS (01/04/15)
TURNOVERS	11 11		MOREHEAD STATE (11/19/14) BELMONT (12/14/14)
FOULS	14 14		MIDDLE TENNESSEE (12/12/14) TENNESSEE STATE (12/28/14)







Opponent - GAME LOWS

POINTS FIELD GOALS MADE	55 57 57 58 62 62 19		BELMONT (12/14/14) vs USF (11/29/14) AUBURN (01/08/15) OLE MISS (01/04/15) MOREHEAD STATE (11/19/14) MIDDLE TENNESSEE (12/12/14) BELMONT (12/14/14)
FIELD GOAL ATTEMPTS	21 21 21 47 50		vs USF (11/29/14) NORTHERN KENTUCKY (12/3/14) OLE MISS (01/04/15) vs Illinois (11/27/14) NORTHERN KENTUCKY (12/3/14)
FIELD GOAL PERCENTAGE	50 .344	(21-61)	BELMONT (12/14/14) vs USF (11/29/14)
3 PT FIELD GOALS MADE	.356 0 1	(21-59)	OLE MISS (01/04/15) at #7/7 Louisville (12/7/14) AUBURN (01/08/15)
3 PT FG ATTEMPTS	5		at #7/7 Louisville (12/7/14)
3 PT FG PERCENTAGE	5 .000 .118	(0-5) (2-17)	AUBURN (01/08/15) at #7/7 Louisville (12/7/14) OLE MISS (01/04/15)
FREE THROWS MADE	6	(=,	MOREHEAD STATE (11/19/14) MIDDLE TENNESSEE (12/12/14)
FREE THROW ATTEMPTS	11 12		MOREHEAD STATE (11/19/14)
FREE THROW PERCENTAGE	.500 .545 .545	(6-12) (6-11) (12-22) (18-33)	MIDDLE TENNESSEE (12/12/14) MIDDLE TENNESSEE (12/12/14) MOREHEAD STATE (11/19/14) vs USF (11/29/14) vs Oklahoma (11/28/14)
REBOUNDS	30	(10-33)	vs Illinois (11/27/14) MIDDLE TENNESSEE (12/12/14)
ASSISTS	6		APPALACHIAN STATE (11/14/14)
STEALS	6		vs USF (11/29/14) MOREHEAD STATE (11/19/14)
BLOCKED SHOTS	3 1 2		vs USF (11/29/14) APPALACHIAN STATE (11/14/14) vs Oklahoma (11/28/14)
TURNOVERS	2 7		vs USF (11/29/14) vs USF (11/29/14)
FOULS	20 14 14		OLE MISS (01/04/15) at Central Michigan (11/22/14) BELMONT (12/14/14)



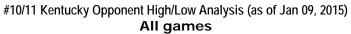
#10/11 Kentucky Player High/Low Analysis (as of Jan 09, 2015) All games



#10/11 Kentucky - INDIVIDUAL GAME HIGHS

Points	29		Epps, Makayla vs Oklahoma (11/28/14)
Tomts	27		Jennings, Alexis vs Tennessee State (12/28/14)
	23		Harper, Linnae vs Oklahoma (11/28/14)
	22		O'Neill, Jennifer vs Middle Tennessee (12/12/14)
	22		O'Neill, Jennifer vs #8/9 Baylor (11/17/14)
Field Goals Made	10		Harper, Linnae vs Oklahoma (11/28/14)
Ticia doals Made	9		Jennings, Alexis at Alabama (01/02/15)
	9		Epps, Makayla vs Oklahoma (11/28/14)
Field Goal Att.	21		· ·
rield Goal Att.			O'Neill, Jennifer at #13/13 Duke (12/21/14)
	21		Harper, Linnae vs Oklahoma (11/28/14)
FC Dat (main F manda)	21	(/ /)	O'Neill, Jennifer at Central Michigan (11/22/14)
FG Pct (min 5 made)	1.000	(6-6)	Epps, Makayla vs Middle Tennessee (12/12/14)
0.0.1.50.14	.857	(6-7)	Bishop, Azia vs Illinois (11/27/14)
3-Point FG Made	5		O'Neill, Jennifer vs Auburn (01/08/15)
	5		O'Neill, Jennifer at Central Michigan (11/22/14)
3-Point FG Att.	15		O'Neill, Jennifer at Central Michigan (11/22/14)
	12	>	O'Neill, Jennifer at #13/13 Duke (12/21/14)
3-Pt FG Pct (min 2 made)	1.000	(2-2)	Goodin-Rogers, Kyvin at Alabama (01/02/15)
	1.000	(2-2)	Goodin-Rogers, Kyvin vs Northern Kentucky (12/3/14)
Free Throws Made	11		Epps, Makayla vs Oklahoma (11/28/14)
	9		Thompson, Janee vs Ole Miss (01/04/15)
	9		O'Neill, Jennifer vs #8/9 Baylor (11/17/14)
Free Throw Att.	15		Epps, Makayla vs Oklahoma (11/28/14)
	13		Epps, Makayla vs USF (11/29/14)
FT Pct (min 3 made)	1.000	(6-6)	Epps, Makayla vs Ole Miss (01/04/15)
	1.000	(4-4)	Thompson, Janee vs Tennessee State (12/28/14)
	1.000	(4-4)	Jennings, Alexis vs Belmont (12/14/14)
	1.000	(4-4)	Jennings, Alexis vs Middle Tennessee (12/12/14)
	1.000	(4-4)	O'Neill, Jennifer vs Middle Tennessee (12/12/14)
	1.000	(4-4)	Goodin-Rogers, Kyvin at #7/7 Louisville (12/7/14)
	1.000	(4-4)	Thompson, Janee vs Morehead State (11/19/14)
	1.000	(3-3)	O'Neill, Jennifer vs USF (11/29/14)
Rebounds	14		Harper, Linnae vs Ole Miss (01/04/15)
	12		Bishop, Azia vs Belmont (12/14/14)
	12		Harper, Linnae vs Oklahoma (11/28/14)
Assists	10		Thompson, Janee at Alabama (01/02/15)
	6		Epps, Makayla vs Auburn (01/08/15)
	6		Harper, Linnae vs Tennessee State (12/28/14)
	6		Epps, Makayla vs Middle Tennessee (12/12/14)
Steals	7		Thompson, Janee vs Tennessee State (12/28/14)
	5		Thompson, Janee vs Northern Kentucky (12/3/14)
	5		Harper, Linnae at Central Michigan (11/22/14)
Blocked Shots	6		Bishop, Azia vs Tennessee State (12/28/14)
	5		Bishop, Azia vs Auburn (01/08/15)
Turnovers	6		O'Neill, Jennifer vs Middle Tennessee (12/12/14)
-	6		Thompson, Janee at #7/7 Louisville (12/7/14)
	6		Thompson, Janee vs Illinois (11/27/14)
Fouls	5		Jennings, Alexis vs Ole Miss (01/04/15)
. 55.5	5		Bishop, Azia vs Tennessee State (12/28/14)
	5		Thompson, Janee at #13/13 Duke (12/21/14)
	5		Thompson, Janee vs Middle Tennessee (12/12/14)
	5		Goodin-Rogers, Kyvin at #7/7 Louisville (12/7/14)
	5		Bishop, Azia at #7/7 Louisville (12/7/14)
	ວ		Dishop, Azia at # 1/1 Louisville (12/1/14)







OPPONENT INDIVIDUAL GAME HIGHS

Points	33		Sydnor, Maryah vs Appalachian State (11/14/14)
Tomts	23		Tra'Cee Tanner vs Auburn (01/08/15)
	23		WILLIAMS, Courtney vs USF (11/29/14)
	23		CAMPBELL, Sharane vs Oklahoma (11/28/14)
	23		WHITE, Chatrice vs Illinois (11/27/14)
Field Goals Made	12		Sydnor, Maryah vs Appalachian State (11/14/14)
	10		WILLIAMS, Courtney vs USF (11/29/14)
	10		WHITE, Chatrice vs Illinois (11/27/14)
Field Goal Att.	27		WILLIAMS, Courtney vs USF (11/29/14)
	23		Sydnor, Maryah vs Appalachian State (11/14/14)
FG Pct (min 5 made)	1.000	(5-5)	GREENWELL, Natalie vs Morehead State (11/19/14)
,	.769	(10-13)	WHITE, Chatrice vs Illinois (11/27/14)
3-Point FG Made	4	(/	LAWRENCE, Brianna vs Tennessee State (12/28/14)
	3		Cook, Hannah at Alabama (01/02/15)
	3		ROUSH, Christine vs Northern Kentucky (12/3/14)
	3		KORNET, Nicole vs Oklahoma (11/28/14)
	3		BREEN, Cassandra at Central Michigan (11/22/14)
	3		VIELA, Maiki vs Morehead State (11/19/14)
3-Point FG Att.	7		Cook, Hannah at Alabama (01/02/15)
	7		Wright, Imani vs #8/9 Baylor (11/17/14)
3-Pt FG Pct (min 2 made)	1.000	(3-3)	BREEN, Cassandra at Central Michigan (11/22/14)
· · · · · · · · · · · · · · · · · · ·	1.000	(2-2)	CAMPBELL, Sharane vs Oklahoma (11/28/14)
Free Throws Made	11	()	SIMMONS, Kyley vs Illinois (11/27/14)
	9		SMITH, Bria at #7/7 Louisville (12/7/14)
Free Throw Att.	12		CRAWFORD, Ivory vs Illinois (11/27/14)
	12		SIMMONS, Kyley vs Illinois (11/27/14)
FT Pct (min 3 made)	1.000	(6-6)	DAVIS,Imani vs Tennessee State (12/28/14)
,	1.000	(6-6)	Sierra Calhoun at #13/13 Duke (12/21/14)
	1.000	(4-4)	Joseph, Shequila vs Ole Miss (01/04/15)
	1.000	(4-4)	Hayes, A'Queen vs Ole Miss (01/04/15)
	1.000	(4-4)	WIEGMAN, Kelley vs Northern Kentucky (12/3/14)
	1.000	(4-4)	FRANSON, Molly vs Northern Kentucky (12/3/14)
	1.000	(3-3)	LAWRENCE, Brianna vs Tennessee State (12/28/14)
	1.000	(3-3)	Jones, Joi vs Appalachian State (11/14/14)
Rebounds	14	, ,	Hegstetter, Nikki at Alabama (01/02/15)
	13		Faleru, Tia vs Ole Miss (01/04/15)
	13		Davis, Nina vs #8/9 Baylor (11/17/14)
Assists	8		ALLEN, Rachel vs Tennessee State (12/28/14)
	8		CARTER, Brittany vs Illinois (11/27/14)
	8		JONES, Almesha vs Morehead State (11/19/14)
Steals	5		CARTER, Brittany vs Illinois (11/27/14)
	4		PARKER, Cheyenne vs Middle Tennessee (12/12/14)
	4		JONES, Olivia vs Middle Tennessee (12/12/14)
	4		DOW, China vs Middle Tennessee (12/12/14)
Blocked Shots	6		PARKER, Cheyenne vs Middle Tennessee (12/12/14)
	5		Hasina Muhammad vs Auburn (01/08/15)
Turnovers	10		VIELA, Maiki vs Morehead State (11/19/14)
	8		JONES, Sierra vs Belmont (12/14/14)
	8		Johnson, Niya vs #8/9 Baylor (11/17/14)
Fouls	5		Cabriana Capers vs Auburn (01/08/15)
	5		Mccray, Danielle vs Ole Miss (01/04/15)
	5		Sessom, Shandricka vs Ole Miss (01/04/15)
	5		Cook, Hannah at Alabama (01/02/15)