



2017-18 SOUTH CAROLINA MEN'S BASKETBALL

DIRECTOR OF ATHLETICS COMMUNICATIONS & PUBLIC RELATIONS: EMILY MILES // EFEENEY@MAILBOX.SC.EDU

CELL: 803-727-3284 // TWITTER: @EMILYMILES_SID

GAMECOCK MEN'S BASKETBALL SOCIAL MEDIA: #GAMECOCKS

TWITTER AND INSTAGRAM: @GAMECOCKMBB // FACEBOOK: /GAMECOCKMBB

GAMECOCK ATHLETICS ON THE WEB: GAMECOCKSONLINE.COM

2017-18 SCHEDULE

OVERALL: 10-5 | SEC: 1-2

HOME: 6-1 | AWAY: 2-2 | NEUTRAL: 2-2

NCAA RPI: 64

OCTOBER

30 Erskine + W, 85-44

NOVEMBER

5 Virginia Tech = L, 86-67
 10 at Wofford W, 73-52
 13 Western Michigan ^ W, 78-60
 16 vs. Illinois State # L, 69-65
 17 vs. UTEP # W, 80-56
 19 vs. Western Michigan # W, 79-66
 27 at FIU W, 78-61
 30 vs. Temple % L, 76-60

DECEMBER

2 UMass W, 76-70
 6 Wyoming W, 80-64
 9 Coastal Carolina W, 80-78
 19 at Clemson L, 64-48
 27 Limestone W, 74-45
 31 at Ole Miss* L, 74-69

JANUARY

3 Missouri* L, 79-68
 6 Vanderbilt* W, 71-60
 9 at Alabama* 7 p.m./SECN
 13 at Georgia* 1 p.m./SECN
 16 Kentucky* 9 p.m./ESPN
 20 Tennessee* 6 p.m./ESPN2
 24 at Florida* 7 p.m./SECN
 27 Texas Tech! 12 p.m./ESPN2
 31 Mississippi State* 8:30 p.m./SECN

FEBRUARY

3 at Texas A&M* 2 p.m./ESPN/2
 6 at Arkansas* 7 p.m./ESPN2
 10 Florida* 12 p.m./CBS
 13 at Tennessee* 9 p.m./ESPNU
 17 Auburn* 3:30 p.m./SECN
 21 Georgia* 6:30 p.m./SECN
 24 at Mississippi State* 3:30 p.m./SECN
 28 LSU* 6:30 p.m./SECN

MARCH

3 at Auburn* 3:30 p.m./SECN
 3-11 SEC Tournament (St. Louis, Mo.) & TBD
 15-18 NCAA Tourn. First/Second Rounds TBD
 23-25 NCAA Tourn. Sweet 16/Elite Eight TBD
 31 Final Four TBD

APRIL

2 National Championship TBD

All home games in bold | All times listed Eastern | SECN+ - SEC Network + | SECN - SEC Network | CBSN - CBS Sports Network | * indicates SEC contest | + indicates exhibition | = - Hoops 4 Hurricane Relief exhibition | ^ - Puerto Rico Tip-Off (Columbia, S.C.) | # - Puerto Rico Tip-Off (Myrtle Beach, S.C.) | % - Under Armour Reunion | ! - Big 12/SEC Challenge (Columbia, S.C.) | & - SEC Tournament (St. Louis, Mo.)



GAMECOCKS
(10-5, 1-2 SEC)

HEAD COACH: Frank Martin (FIU, '93)

AT CAROLINA: 106-79 (6th season)

CAREER: 223-133 (11th season)

VS. ALABAMA: 5-5

TOP SCORER: Silva (14.6)

TOP REBOUNDER: Silva (8.1)

TOP ASSIST MAKER: Gravett (3.9)

COMMUNICATIONS/PR: Emily Miles

TWITTER UPDATES: @GamecockMBB



CRIMSON TIDE
(9-6, 1-2 SEC)

HEAD COACH: Avery Johnson (Southern, '98)

AT ALABAMA: 46-36 (3rd season)

CAREER: 300-222 (10th season)

VS. CAROLINA: 3-1

TOP SCORER: Sexton (20.6)

TOP REBOUNDER: Hall (7.2)

TOP ASSIST MAKER: Sexton (3.4)

MEDIA RELATIONS: Aaron Jordan

TWITTER UPDATES: @AlabamaMBB

PROBABLE STARTERS

SOUTH CAROLINA	HT.	WT.	YR.	HOMETOWN	PPG	RPG	MPG
G - #15 Wesley Myers	6-1	193	GS	Brooklyn, N.Y.	6.3	2.5	19.5
G - #23 Evan Hinson	6-4	240	So.	Deltona, Fla.	2.2	1.2	7.2
F - #10 Justin Minaya	6-5	210	Fr.	Harrington Park, N.J.	8.7	4.5	26.9
F - #21 Maik Kotsar	6-10	260	So.	Tallinn, Estonia	8.7	4.6	27.7
F - #30 Chris Silva	6-9	223	So.	Libreville, Gabon	14.6	8.1	23.7

ALABAMA	HT.	WT.	YR.	HOMETOWN	PPG	RPG	MPG
G - #2 Collin Sexton	6-3	190	Fr.	Mableton, Ga.	20.6	3.4	29.8
G - #10 Herbert Jones	6-7	200	Fr.	Greensboro, Ala.	4.4	3.6	21.2
G - #23 John Petty	6-5	195	Fr.	Huntsville, Ala.	11.9	2.3	29.8
F - #0 Donta Hall	6-9	232	Jr.	Luverne, Ala.	11.4	7.2	23.9
F - #25 Braxton Key	6-8	225	So.	Charlotte, N.C.	2.8	5.0	23.0

STARTING FIVE

> South Carolina notched its first SEC win of the season on Saturday behind a career performance from Chris Silva. The junior forward led the Gamecocks with a career best 27 points, hitting nine baskets, and posting a 9-of-12 mark from the free throw line. Silva paces Carolina, and ranks third in the SEC in strictly league games with 22.0 points per game.

> The Gamecock defense was solid against the Commodores, holding Vanderbilt to just 35.2 percent from the field and 27.6 percent from 3-point range. Entering the game, Vandy's top three scorers - Roberson, Fisher-Davis and LaChance - were averaging 38.7 points per game, but the Gamecocks held the trio to a combined 24 points and 7-of-22 from the field.

> South Carolina begins a tough stretch, playing two on the road this week - at Alabama and at Georgia - before returning home for two the following week, against No. 17/14 Kentucky, and No. 23/22 Tennessee.

> Graduate student guard Wesley Myers scored a season high 17 points in last Saturday's win over Vanderbilt, with all of his scoring coming in the second half. Playing just six minutes in the opening half due to foul trouble, Myers connecting on 4-of-5 attempts in the second half, and hit 8-of-12 at the free throw line in the final 20 minutes to help secure the Gamecock win.

> In four road games this season, Carolina is averaging 67.0 points per game, paced by 17.0 per game from Silva, and 11.8 per game from graduate student guard Frank Booker. The Gamecocks hold a +9.3 rebound margin over opponents in road games as well.

HEADLINES

> South Carolina is in its 110th season of varsity basketball in 2017-18.

> South Carolina advanced to its first Final Four in 2016-17, which included posting its first NCAA Tournament win since the 1973 campaign when it tallied a 93-73 win over Marquette in the First Round.

> The Gamecocks finished the 2016-17 campaign with a 26-11 overall record. The 26 wins were a program record.

> Among active Division I head coaches, South Carolina's Frank Martin holds the sixth-highest NCAA Tournament winning percentage (.667) behind only Duke's Mike Krzyzewski, North Carolina's Roy Williams, Kentucky's John Calipari, Michigan State's Tom Izzo and Kansas' Bill Self.

> Over the course of the last three seasons (2015-16-present), the Gamecocks are 24-18 (.571) combined in games played away from home (away/neutral).

> South Carolina compiled 51 wins over the course of the 2015-16 and 2016-17 seasons.

> Entering the 2017-18 campaign, Frank Martin has led his team to at least 20 wins in seven of 10 seasons.

GAME INFO

ARENA: Coleman Coliseum (15,316)

BROADCAST: SEC Network

PLAY-BY-PLAY: Tom Hart

ANALYST: Jon Sundvold

RADIO: Gamecock Radio Network

PLAY-BY-PLAY: Derek Scott

ANALYST: Casey Manning

SIRIUS: N/A | XM: N/A

WATCH: WatchESPN.com

LIVE STATS: GamecocksOnline.com

TICKETS: rolltide.com

SERIES: Alabama leads 28-16

IN TUSCALOOSA: UA leads 15-2

TREND: Alabama has won two straight and four of the last five meetings

LAST GAME: 64-53 Alabama win in the 2017 SEC Tournament in Nashville on March 10



SOUTH CAROLINA GAMECOCKS

OVERALL: 10-5; SEC: 1-2; HOME: 6-1; AWAY: 2-2; NEUTRAL: 2-2

0		DAVID BEATTY - Fr. - G - 6-2 - 205 - Philadelphia, Pa. MIN PTS RBS AST FG% 3FG% FT% 16.1 5.3 1.0 1.2 33.3 25.7 60.0	- Top scoring output of the season with 13 in the loss to Temple (Nov. 30); 6-11 FG - DNP vs. Coastal Carolina (Dec. 9) due to a left elbow sprain - Season high 16 points, hitting 6-of-11 from the field in win over Limestone (Dec. 27) - Played a season high 33 minutes vs. Ole Miss (Dec. 31), scoring nine points, with a season high six rebounds; 2 assists and 2 steals
1		KORY HOLDEN - R-Jr. - G - 6-1 - 197 - Salisbury, Md. MIN PTS RBS AST FG% 3FG% FT% 10.9 3.3 1.1 1.6 37.8 18.2 54.5	- Averaged 17.7 points and 4.2 assists during sophomore season - Strong vs. WMU (Nov. 13), tallied six points with 3 rebounds, 1 assist - 11 points with two assists in win vs. UTEP; was 4-of-5 from the field vs. Miners - Scored eight points on 4-of-5 shooting vs. Clemson (Dec. 19) - Out indefinitely due to a left hamstring strain suffered in the Clemson contest
2		HASSANI GRAVETT - R-Jr. - G - 6-2 - 187 - Villa Rica, Ga. MIN PTS RBS AST FG% 3FG% FT% 25.0 8.3 3.8 3.9 37.1 26.3 66.7	- Nine points with two assists in win vs. Wyoming (Dec. 6) - Hit game winner with 6.5 seconds remaining vs. Coastal; 9 pts, 4 assts vs. CCU (Dec. 9) - 6 points, 3 assists vs. Limestone (Dec. 27)/8.2 ppg over the course of last five games - Missed Ole Miss (Dec. 31), Missouri (Jan. 3) & Vandy (Jan. 6) contests due to a right ankle sprain
5		FRANK BOOKER - GS - G - 6-3 - 208 - Augusta, Ga. MIN PTS RBS AST FG% 3FG% FT% 26.5 10.9 3.0 1.2 43.0 41.9 63.9	- Season high four 3s in win at FIU (Nov. 27); has hit at least three 3s in five games - Season highs with 16 points, 6 rebounds, 3 steals in win vs. Wyoming (Dec. 6) - Season high 19 points, 7-12 from the floor; also 5 rebounds vs. Coastal Carolina (Dec. 9) - 17 points, matched career high with five 3s vs. Limestone (Dec. 27)/12.6 ppg last 5 games - Career high 6 3s vs. Ole Miss (Dec. 31), also season high 21 points
10		JUSTIN MINAYA - Fr. - F - 6-5 - 210 - Harrington Park, N.J. MIN PTS RBS AST FG% 3FG% FT% 26.9 8.7 4.5 1.3 38.9 37.3 63.9	- Season high 17 points on 6-11 shooting, in win vs. UMass (Dec. 2) - 11 points, a block and two steals in win vs. Wyoming (Dec. 6) - 13 points, including a 3-of-3 start from 3, in win vs. Coastal Carolina (Dec. 9) - Scored six points, with five rebounds, an assist, block and steal vs. Vandy (Jan. 6) - Has six double-figure scoring games this season
12		KHADIM GUEYE - So. - F - 7-0 - 248 - Dakar, Senegal MIN PTS RBS BLK FG% 3FG% FT% 5.8 0.0 0.9 0.0 0.0 0.0 0.0	- Saw action in 28 games last season, scoring 0.4 points per outing - Scored three points in exhibition action vs. Erskine (Oct. 30), and added two points with two rebounds vs. Virginia Tech (Nov. 5) - Saw 10 minutes of action at Wofford (Nov. 10), pulled down 4 rebounds - Collected a rebound and a steal vs. Limestone (Dec. 27)
13		FELIPE HAASE - Fr. - F - 6-9 - 249 - Osorno, Chile MIN PTS RBS AST FG% 3FG% FT% 21.1 6.9 5.3 0.8 44.2 34.1 68.4	- First career double-double in win vs. UMass (Dec. 2), scoring 11 points with 10 rebounds; also two steals and a block - Season high 17 points, 9 rebounds and three assists in win vs. Wyoming (Dec. 6) - Pulled down a team high eight rebounds vs. Limestone (Dec. 27) - 9 points and 6 rebounds in SEC debut at Ole Miss (Dec. 31)
14		IBRAHIM FAMOUKE DOUMBIA - Fr. - F - 6-6 - 205 - Bamako, Mali MIN PTS RBS AST FG% 3FG% FT% 3.5 0.5 1.1 0.0 20.0 0.0 0.0	- Averaged 27 points and 19 rebounds per game as a senior at Miami Country Day - Named 2017 5A-2A First-Team All-Dade County - Represented Mali's National Team at U18 Championships in 2016 - Scored first career points vs. Illinois State (Nov. 16) on a lay-in - Pulled down five rebounds in eight minutes vs. Limestone (Dec. 27)
15		WESLEY MYERS - GS - G - 6-1 - 193 - Brooklyn, N.Y. MIN PTS RBS AST FG% 3FG% FT% 19.5 6.3 2.5 1.7 40.7 30.4 57.9	- Scored 10 points, 4-of-7 from the field in season high 31 min. at Clemson (Dec. 19) - Dished career best 6 helpers, adding 5 points and 5 rebounds vs. Limestone (Dec. 27) - 10 points, two assists in second start of the season vs. Missouri (Jan. 3) - Tallied 17 points - all in the second half - behind 4-of-5 from the floor and an 8-of-12 mark at the free throw line in win vs. Vanderbilt (Jan. 6)
20		TOMMY CORCHIANI - So. - G - 6-3 - 180 - Raleigh, N.C. MIN PTS RBS AST FG% 3FG% FT% 1.5 0.0 1.0 0.0 0.0 0.0 0.0	- Saw action in five games last season - Played a season high four minutes in home win vs. Auburn last season - Son of Chris Corchiani, who played basketball at NC State - Saw action in home win over Limestone (Dec. 27) - Unavailable for the Missouri (Jan. 3) and Vandy (Jan. 6) contests due to a left knee injury
21		MAIK KOTSAR - So. - F - 6-10 - 280 - Tallinn, Estonia MIN PTS RBS AST FG% 3FG% FT% 27.7 8.7 4.6 1.6 48.3 23.1 41.9	- 8 points, 8 rebounds, three steals in home win vs. UMass (Dec. 2) - 6 points, 4 rebounds, two assists in win vs. Wyoming (Dec. 6)/9.6 ppg last 5 games - 6 points, 6 rebounds, 2 blocks in 32 minutes at Clemson (Dec. 19) - 13 points, two blocks in 26 minutes vs. Limestone (Dec. 27)/7.8 ppg, 5.2 rpg last 5 games - 9 points, 4 rebounds, 2 assists and career high 3 blocks vs. Missouri (Jan. 3)
23		EVAN HINSON - So. - G - 6-4 - 240 - Deltona, Fla. MIN PTS RBS AST FG% 3FG% FT% 7.2 2.2 1.2 0.1 42.9 0.0 83.3	- Also a member of the Gamecock football team - Tallied first points of the season in win over Coastal Carolina (Dec. 9) - Missed Limestone (Dec. 27), Ole Miss (Dec. 31) contests due to the Outback Bowl, returned vs. Missouri (Jan. 3), playing career high 14 minutes, 2 pts, 1 assist, block and steal - First career start vs. Vanderbilt (Jan. 6), tallied a career high six points with two rebounds
25		CHRISTIAN SCHMITT - So. - G - 5-11 - 180 - Mars, Pa. MIN PTS RBS AST FG% 3FG% FT% 2.0 0.0 0.0 0.0 0.0 0.0 0.0	- Saw action in five games last season - Played a season high three minutes in win over SC State - Saw action in win vs. WMU (Nov. 13) - Saw court time vs. UTEP (Nov. 17), and Limestone (Dec. 27)
30		CHRIS SILVA - Jr. - F - 6-9 - 223 - Libreville, Gabon MIN PTS RBS BLK FG% 3FG% FT% 23.7 14.6 8.1 1.3 52.2 44.4 76.4	- Early foul trouble vs. Limestone (Dec. 27) - 21 points, 11-14 FT's, matched career high with 13 rebounds at Ole Miss (Dec. 31) - 18 points, 5 rebounds in 17 minutes vs. Missouri (Jan. 3) - Career high 27 points, hitting nine baskets and nine at the free throw line, while also pulling down eight rebounds vs. Vanderbilt (Jan. 6)/16.4 ppg, 8.4 rpg over last five games
33		JASON CUDD - Fr. - F - 7-1 - 255 - Myrtle Beach, S.C. MIN PTS RBS BLK FG% 3FG% FT% 5.8 1.4 1.0 0.1 50.0 0.0 83.3	- Saw first college action in win vs. WMU (Nov. 13) - Played season high nine minutes in win vs. UMass (Dec. 2), collecting an assist - Scored four points and pulled down two rebounds vs. Limestone (Dec. 27) - Played a season high nine minutes of action vs. Missouri (Jan. 3) - Provided spark off the bench vs. Vandy, collecting a block, an assist, a dunk and 3 rebounds

BY THE NUMBERS

6

> Sophomore guard Evan Hinson earned the first start of his career against Vanderbilt last Saturday. He scored a career best six points in 13 minutes of action. He also pulled down two rebounds.

6

> Graduate student guard Frank Booker set a new career high with six made 3s in the SEC opener at Ole Miss (Dec. 31). He is hitting 41.9% (36-86) from beyond the arc this season, eighth in the league.

70+

> South Carolina is a perfect 10-0 this season when hitting the 70-point mark following Saturday's 71-60 victory over Vanderbilt.

12.0

> Chris Silva continues to make his mark at the foul line. His 9-12 mark in the Vanderbilt win marked his seventh double-digit free throw attempt game of the season. In three SEC games thus far, he is averaging 12.0 attempts from the foul line per game.

19

> South Carolina forced 19 Vanderbilt turnovers in the win over the Commodores last Saturday. It marked the most by an opponent since Western Michigan had 22 on Nov. 19.

A CAROLINA WIN WOULD...

- > Improve Carolina's record to 2-2 in league games this season
- > Be the Gamecocks third away win of the season
- > Be Carolina's fifth win away from home this season
- > Be the first Gamecock win in Tuscaloosa since a 75-73 buzzer-beater win on Feb. 14, 2009

KEY STAT

> Junior forward Chris Silva has been stellar at the free throw line this season. He has hit 97-of-127 attempts (76.4%), and that mark jumps to 80.6% (29-36) in SEC games. He has nine games this season with at least eight free throw attempts, and seven games with double-digit free throw attempts. He went 9-for-12 from the foul line Saturday night against Vanderbilt, his seventh game with at least eight makes at the charity stripe in 2017-18.



Last season South Carolina advanced to the school's first Final Four. Carolina posted a 93-73 win over Marquette in the NCAA Tournament First Round, its first Tournament victory since 1973. The Gamecocks went on to defeat three of the East Region's top four seeds in No. 2 Duke, No. 3 Baylor and No. 4 Florida, en route to a school record 26 wins and a berth in the Final Four in Phoenix.

> South Carolina played six of its first seven games away from home to begin the 2017-18 campaign, posting a 4-2 record during the stretch.

> Martin is joined on the bench by assistant coaches Perry Clark (fifth season), Chuck Martin (first season) and Bruce Shingler (second season), and director of basketball operations Andy Assaley in his sixth season. > Clark brings 19 years of head coaching experience to the bench, as he served the combined years as head coach at Tulane, Miami (Fla.) and Texas A&M Corpus Christi, while Chuck Martin served as head coach at Marist for five campaigns.

> Martin is 89-86 (.508) all-time in league play. In his 10 seasons leading a squad through a full slate of league games, his team has posted double-digit conference wins six times.

> South Carolina has improved its conference record in each of Frank Martin's five seasons leading the squad through the SEC slate. In his first SEC campaign (2013), Martin led his squad to four wins, followed by five win sin 2014, six in 2015, 11 in 2016 and 12 last season.

> South Carolina is in its 26th basketball season as a member of the Southeastern Conference. The Gamecocks are 168-261 (.391) all-time in SEC games.

FRANK MARTIN

> South Carolina head coach Frank Martin is in his sixth season leading the Gamecocks and 11th season overall as a head coach in 2017-18. Martin, the 2017 Jim Phelan National Coach of the Year (CollegInsider.com), led South Carolina to its first Final Four and a school record 26 wins a season ago. In his 10 seasons as a head coach, Martin has led his teams to at least 21 wins seven times, including a combined 51 wins for the Gamecocks over the course of the 2005-16 and 2016-17 seasons. Martin is a native of Miami, Fla., and a graduate of FIU.

> Prior to his time on the sidelines in the college ranks, Martin spent 15 years in high school coaching in Miami, Fla., including the last seven as a head coach. He was part of five state championships as an assistant at Miami Senior High School (1985-93), before earn-

ing two titles as the program's head coach (1995-98). Highlighting Martin's stint as the head coach of the program were consecutive 30-win seasons and consecutive Florida 6A State Championships in 1996 and 1997, with his 1997 squad earning a 36-1 overall record and ranking No. 4 in the USA Today Top 25 Poll. He also served as the head coach at North Miami Senior High School (1993-95) and one season at Booker T. Washington High School (1999-2000).

SCOUTING THE GAMECOCKS

> South Carolina is 10-5 on the year and 1-2 in SEC games following last Saturday's 71-60 home win over Vanderbilt.

> The Gamecocks have four wins away from home this season, with two of those - at Wofford and at FIU - true road wins.

> Junior forward Chris Silva led Carolina in the win over the Commodores behind a career high 27 points, while also pulling down a team high eight rebounds.

> Silva has led or shared the team lead in scoring in nine games this season, including in four of the last five.

> Sophomore guard Evan Hinson earned the first start of his Gamecock career against Vanderbilt. He scored a career high six points in 13 minutes of action.

> Freshman big Jason Cudd provided a much needed spark off the bench for Carolina against the Commodores. In a season high 15 minutes, Cudd blocked a shot, which turned into a fast-break 3 from Justin Minaya at the opposite end, and he also had the first dunk of his career during the opening half.

> Over the course of the last five games, Silva is averaging a team high 16.4 points and 8.4 rebounds per game. He is also averaging 8.8 free throw attempts per game over the stretch.

> Silva's 127 free throw attempts on the season (8.4 attempts per game) lead the SEC. He is just ahead of Alabama's Collin Sexton, who has 122 attempts on the year.

> South Carolina will face both SEC schools who are in the football national championship game this week on the hardwood, first Tuesday's contest at Alabama, before traveling to Georgia this weekend.

SCOUTING THE CRIMSON TIDE

> Alabama is led by head coach Avery Johnson in his third season. Johnson is 3-1 all-time vs. Carolina.

> The Crimson Tide is 9-6 on the year, and 1-2 in SEC games. Most recently, Alabama suffered a 65-46 loss on the road at Georgia last Saturday.

> Four average double-figure points for the Tide, led by freshman guard Collin Sexton's 20.6 per game. John Petty (11.9), Donta Hall (11.4) and Dazon Ingram (11.1) also average double-figures.

> Hall paces the squad with 7.2 rebounds per game. Hall has three double-doubles this season.

> Alabama averages 75.4 points per game in home contests this season, and is 6-2 in those games.

> Alabama ranks sixth in the SEC (overall games) with a field goal percent of 46.0 this season, and the Tide ranks ninth in field goal percent defense, as opponents average 40.9 percent per game.

> In games through Jan. 6, Alabama is ninth nationally and second in the SEC with 6.3 blocks per game.

STAT COMPARISON

	SC	ALABAMA	NCAA Rank
Record	10-5	9-6	104/141
Conference Record	1-2	1-2	-
Current Streak	W1	L2	-
Scoring Avg.	71.9	74.9	243/172
Opponent Scoring Avg.	64.9	70.6	34/141
Scoring Margin	+7.0	+4.3	110/156
Field Goal %	.422	.460	285/118
Opponent Field Goal %	.403	.409	48/63
3-Point Field Goal %	.332	.329	255/266
Opponent 3-Point Field Goal %	.346	.321	180/76
3-Point Field Goal Made PG	7.0	6.3	238/298
3-Point Field Goal Attempts PG	21.1	19.1	243/301%
Free Throw %	.665	.686	298/245
Opponent Free Throw %	.685	.652	-
Rebounding Avg.	38.8	36.9	64/145
Opponent Rebounding Avg.	32.1	37.4	-
Rebounding Margin	+6.7	-0.5	36/227
Turnovers Avg.	14.3	13.6	248/195
Opponent Turnover Avg.	15.7	13.8	59/165
Assists Avg.	13.3	13.0	220/235
Blocks Avg.	3.7	6.3	145/9
Steals Avg.	5.7	6.9	245/130

% indicates total attempts

NCAA stats games through Jan. 6

ASSOCIATED PRESS TOP 25

Jan. 1, 2018

Rk.	Team	Record	Pts.
1	Michigan State (43)	14-1	1,600
2	Duke (21)	13-1	1,556
3	Villanova (1)	13-1	1,444
4	Arizona State	12-1	1,336
5	Xavier	14-1	1,325
6	West Virginia	12-1	1,304
7	Oklahoma	11-1	1,160
8	Virginia	12-1	1,048
9	Wichita State	11-2	1,026
10	Kansas	11-2	963
11	Texas A&M	11-2	894
12	North Carolina	12-2	890
13	Purdue	13-2	883
14	Arizona	11-3	832
15	Miami	12-1	782
16	TCU	12-1	760
17	Kentucky	11-2	742
18	Texas Tech	12-1	483
19	Cincinnati	12-2	410
20	Gonzaga	12-3	410
21	Seton Hall	13-2	353
22	Arkansas	11-2	254
23	Tennessee	9-3	198
24	Florida State	11-2	119
25	Clemson	12-1	104

Others receiving votes: Baylor 83, Creighton 54, Notre Dame 37, Butler 23, UCLA 14, Texas 10, St. Bonaventure 7, SMU 5, Syracuse 4, Auburn 4, Rhode Island 2, Nevada 2, Alabama 1, Mississippi State 1, New Mexico State 1, NC State 1

Dropped from rankings: Baylor 18, Creighton 25

ESPN/USA TODAY TOP 25

Jan. 1, 2018

Rk.	Team	Record	Pts.
1	Michigan State (25)	14-1	745
2	Duke (4)	13-1	720
3	Villanova (1)	13-1	658
4	Xavier	14-1	643
5	West Virginia	13-1	613
6	Arizona State	12-1	559
7	Oklahoma	11-1	527
8	Virginia	12-1	514
9	Wichita State	11-2	466
10	Kansas	11-2	455
11	North Carolina	12-2	430
12	Purdue	13-2	427
13	Texas A&M	11-2	389
14	Kentucky	11-2	347
15	TCU	12-1	346
16	Arizona	11-3	315
17	Miami	12-1	313
18	Texas Tech	12-1	243
19	Gonzaga	12-3	208
20	Cincinnati	12-2	168
21	Seton Hall	13-2	166
22	Tennessee	9-3	93
23	Arkansas	11-2	86
24	Creighton	11-3	68
25	Clemson	12-1	60

Others receiving votes: Florida State 50, Baylor 44, Notre Dame 17, Louisville 13, Saint Mary's 11, Boise State 9, Butler 7, Auburn 7, Virginia Tech 6, Rhode Island 5, SMU 5, Alabama 3, Syracuse 3, Texas 3, Missouri 2, New Mexico State 2, Michigan 1, UCLA 1, Florida 1, Nevada 1

Dropped from rankings: Baylor 17, Florida State 25

> Individually in the SEC stats, Sexton leads the league with 20.6 points per game.

BY THE NUMBERS

1.3 - Sophomore forward Maik Kotsar and graduate student guard Frank Booker each pace Carolina this season with 1.3 steals per game.

3.9 - Junior guard Hassani Gravett paces Carolina with 3.9 assists per game this season. He has eight games this season with at least three assists, and four with five or more, including a career high nine vs. Illinois State on Nov. 16.

6-3 - South Carolina was 6-3 last season in games against opponents ranked in the top 25.

8+ - South Carolina has posted at least eight made 3-pointers in 10 of 15 games this season.

+7.6 - Carolina holds a +7.6 rebound margin over its opponent in home games this season.

9 - Junior forward Chris Silva is just nine blocks away from cracking the Gamecock career top-10 in the category. He is just one block away from reaching 100 for his career.

10+ - Chris Silva has five games with at least 10 rebounds this season. Last season, the Libreville, Gabon, native had six double-digit rebound performances, including a career high 13 rebounds in the Final Four matchup vs. Gonzaga.

10 - Chris Silva is just 10 rebounds away from reaching 500 for his career in the Garnet and Black.

23 - The Gamecocks forced 23 UTEP turnovers on Dec. 17, marking the most turnovers in a game by a Carolina opponent since Alabama had 24 turnovers in the 4OT contest last season at Colonial Life Arena (Feb. 7, 2017).

35 - Junior forward Chris Silva played a career high 35 minutes in the Dec. 9 win vs. Coastal Carolina.

36 - Grad transfer guard Frank Booker has 36 3s on the year, which is a team high. He has hit at least three 3s in nine of Carolina's 15 games this season and is averaging 41.9 percent from beyond the arc.

41.9% - Booker's 41.9 percent from 3-point range ranks ninth in the SEC (overall games).

42 - South Carolina tallied a season high 42 points in the paint in the win at FIU on Nov. 27, paced by Chris Silva's then-career high 26 points. The Gamecocks currently average 28.8 points in the paint per game.

70+ - South Carolina is 10-0 this season when scoring 70 or more points. Since the beginning of the 2016-17 campaign, the Gamecocks are 27-4 when scoring 70 or more.

72 - Junior Kory Holden is just 72 points away from reaching 1,000 for his career. He tallied 892 points in just two seasons at Delaware.

UP NEXT

> South Carolina continues road action this weekend when it travels to face Georgia on Saturday in Stegeman Coliseum. Mike Morgan (play-by-play) and Dane Bradshaw (analyst) will have the 1 p.m. ET call on the SEC Network.

LAST SEASON'S 4OT MATCHUP AGAINST BAMA

> South Carolina and Alabama battled through four overtimes on Feb. 7, 2017, before the Crimson Tide collected a 90-86 victory behind four late free throws from Riley Norris. Then-senior guard Sindarius Thornwell put forth an historic performance in the matchup. His 44-point effort tied for the fourth-most points in a game by a Gamecock and the most in a game since 1979, while his 21-rebounds were the most by any player in the SEC last season and the most by a Gamecock since 1993.

CAROLINA BENCH PRODUCTION

GAME	SC-OPP	DIFF.	BENCH SCORER
at Wofford	28-5	+23	Haase/Myers, 10
West. Michigan	24-12	+12	Beatty/Haase, 7
vs. Illinois State	19-33	-14	Beatty, 7
vs. UTEP	24-12	+12	Holden, 11
vs. West. Mich.	30-22	+8	Myers, 14
at FIU	4-11	-7	Haase, 4
vs. Temple	21-25	-4	Beatty, 13
UMass	14-20	-6	Haase, 11
Wyoming	19-15	+4	Haase, 17
Coastal Carolina	18-33	-15	Haase, 7
at Clemson	25-4	+21	Myers, 10
Limestone	30-18	+12	Haase/Myers, 5
at Ole Miss	18-28	-10	Beatty/Haase, 9
Missouri	18-19	-1	Beatty/Haase, 6
Vanderbilt	13-26	-13	Hinson, 6
at Alabama			
at Georgia			
Kentucky			
Tennessee			
at Florida			
Texas Tech			
Miss. State			
at Texas A&M			
at Arkansas			
Florida			
at Tennessee			
Auburn			
Georgia			
at Miss. State			
LSU			
at Auburn			

SPECIALTY STATS

(PP) points in paint; (OT) points off turnovers; (2nd) second chance points; (FB) fast break points

(South Carolina-Opponent)

GAME	PP	OT	2ND	FB
at Wofford	20-14	13-14	9-8	0-0
West. Michigan	32-30	16-13	13-8	11-10
vs. Illinois State	16-22	20-13	12-3	5-6
vs. UTEP	28-20	26-15	14-4	13-2
vs. West. Mich.	36-20	28-6	14-5	11-5
at FIU	42-30	25-18	12-4	13-11
vs. Temple	26-38	20-18	9-10	2-9
UMass	36-24	21-15	9-6	12-12
Wyoming	28-20	24-12	15-7	8-9
Coastal Carolina	24-28	11-16	10-14	2-7
at Clemson	28-16	15-16	11-10	2-4
Limestone	34-8	16-12	14-3	8-2
at Ole Miss	22-20	7-16	11-2	7-4
Missouri	28-16	6-17	12-10	4-11
Vanderbilt	32-20	16-15	8-5	0-5
at Alabama				
at Georgia				
Kentucky				
Tennessee				
at Florida				
Texas Tech				
Miss. State				
at Texas A&M				
at Arkansas				
Florida				
at Tennessee				
Auburn				
Georgia				
at Miss. State				
LSU				
at Auburn				
SC Total	432	264	173	98
SC Average	28.8	17.6	11.5	6.5
Opp Total	326	216	99	97
Opp Average	21.7	14.4	6.6	6.5

UNIVERSITY INFORMATION

Location..... Columbia, S.C.
 Founded..... 1801
 Enrollment..... 34,099
 Nickname..... Gamecocks
 Colors Garnet (PMS 202) and Black
 National Affiliation NCAA Division I
 Conference..... Southeastern (SEC)
 Athletics Web Address www.GamecocksOnline.com
 University Web Address..... www.sc.edu
 President Dr. Harris Pastides
 NCAA Representative Dr. Valinda Littlefield
 Athletics Director..... Ray Tanner
 Basketball Administrator/Exec. Assoc. AD Jeff Crane

BASKETBALL STAFF/INFORMATION

Head Coach Frank Martin
 Alma Mater Florida International, '93
 Record At South Carolina/Seasons 106-79 (.572), 6th seasons
 Overall Record/Seasons 223-133 (.626), 11th seasons
 Assistant Coach Perry Clark (Gettysburg, '74)
 Assistant Coach Chuck Martin (Monmouth, '93)
 Assistant Coach Bruce Shingler (St. Augustine's College, '05)
 Director of Basketball Operations Andy Assaley (Cincinnati, '96)
 Strength & Conditioning Coach..... Scott Greenawalt (Muskingum College, '98)
 Athletic Trainer Mark Rodger (Buffalo, '01)
 Video Coordinator Jay Gibbons (Clayton State, '03)
 Student-Athlete Development Doug Edwards (Florida State, '07)
 Special Assistant to the Head Coach..... Jarett Gerald (South Carolina, '11)
 Director of Social Media..... Dushawn Davis (Coastal Carolina, '11)
 Administrative Assistant John Reynolds (The Citadel, '11)
 Graduate Assistant Manager..... Brian Steele (South Carolina '16)
 Student Assistant Coach TeMarcus Blanton
 Student Assistant Coach Justin McKie (South Carolina '17)
 Dir. Athl. Comm./PR - MBB Emily Miles (Ball State, '03)
 Home Arena..... Colonial Life Arena
 Capacity..... 18,000
 Arena General Manager..... Sid Kenyon
 Press Row Phone Number..... 803-777-6182

BASKETBALL HISTORY

First Year of Basketball..... 1908
 All-Time Record..... 1,402-1,228-1 (.532)
 Overall Postseason Record..... 30-20 (.600)
 NCAA Tournament Appearances..... 9 (1971, 1972, 1973, 1974, 1989, 1997, 1998, 2004, 2017)
 NCAA Tournament Record..... 8-10
 Last NCAA Tournament Appearance..... 2017, Final Four, 77-73 L to Gonzaga
 NIT Appearances 12 (1969, 1975, 1978, 1983, 1991, 1996, 2001, 2002, 2005, 2006, 2009, 2016)
 NIT Record 22-10
 Last NIT Appearance 2016, L vs. Georgia Tech, 83-66
 Conference Championships/Titles..... SoCon Regular Season (1927, 1933, 1934, 1945); SoCon Tournament Champion (1933); ACC Regular Season (1970); ...ACC Champion (1971); SEC Regular Season (1997); SEC East Division Co-Champions (2009)

TEAM INFORMATION

2016-17 Record 26-11
 Southeastern Conference Record/Finish 12-6/t-3rd
 SEC Tournament Record 0-1
 Postseason NCAA Final Four
 Letterwinners Returning/Lost..... 7/8
 Starters Returning/Lost 2/3
 *based on final game starters from 2016-17 season
 Newcomers 7
 Roster Breakdown 2 graduate, 0 seniors, 3 juniors,
 5 sophomores, 5 freshmen



SOUTHEASTERN CONFERENCE STANDINGS

As of Jan. 8

Team	Conference	Overall
Auburn	2-0	14-1
Florida	3-0	11-4
Georgia	2-1	11-3
Kentucky	2-1	12-3
Ole Miss	2-1	9-6
LSU	1-1	10-4
Mississippi State	1-1	13-2
Missouri	1-1	11-4
Alabama	1-2	9-6
Arkansas	1-2	11-4
South Carolina	1-2	10-5
Tennessee	1-2	10-4
Vanderbilt	1-2	6-9
Texas A&M	0-3	11-4

COACHES TELECONFERENCE

The SEC men's basketball coaches teleconference begins January 8 and runs through March 12. Media representatives wishing to participate in the teleconference should contact the SEC Communications Department for further details. Each coach will appear on the teleconference for seven minutes. All SEC basketball teleconferences can be listened to on the internet at www.secsports.com shortly after the conclusion of the teleconference.

ORDER OF APPEARANCE

(All Times Eastern)

11:00 a.m. Bryce Drew, Vanderbilt
 11:07 a.m. Mike White, Florida
11:14 a.m. Frank Martin, South Carolina
 11:21 a.m. Mark Fox, Georgia
 11:28 a.m. Will Wade, LSU
 11:35 a.m. John Calipari, Kentucky
 11:42 a.m. Rick Barnes, Tennessee
 11:49 a.m. Mike Anderson, Arkansas
 11:56 a.m. Avery Johnson, Alabama
 12:03 a.m. Bruce Pearl, Auburn
 12:10 a.m. Andy Kennedy, Ole Miss
 12:17 a.m. Ben Howland, Miss. State
 12:24 a.m. Cuonzo Martin, Missouri
 12:31 a.m. Billy Kennedy, Texas A&M

In addition, the SEC men's basketball teams who make it to postseason will be on a teleconference on Monday, March 12 beginning at 10:00 a.m. CT.

INTERVIEW POLICIES

All interview requests must be made in advance to SID Emily Miles in the South Carolina Athletics Communications and Public Relations Department. Beginning with the start of practice in October, Miles will release a weekly coach and student-athlete availability schedule to media.

Post-Game Interview Policy: After each home game, the visiting coach will address the media first, followed by South Carolina student-athletes then South Carolina head coach Frank Martin. (Depending on deadline, this may be altered on a game-by-game basis).

Road Interview Policy: Interviews with Coach Martin and Gamecock student-athletes while on the road will be scheduled according to the home post-game media procedure.

All interviews are to be coordinated through the Communications and Public Relations Department. This allows the staff to arrange the interview when it best suits the student-athlete's and the reporter's schedules. Please contact the Communications and Public Relations Department in advance to make your interview requests. Media are not permitted to contact student-athletes on their own at any time.

All interviews will take place at the designated media interview site for that day as listed in the weekly availability schedule or in the Communications and Public Relations Department.

Dormitory, apartment and cell phone numbers for student-athletes will not be provided to the media. Should you need to conduct a telephone interview with a student-athlete, a call will be placed to you from the student-athlete at a mutually agreeable time.

SOUTH CAROLINA COMMUNICATIONS & PR

EMILY MILES, PRIMARY CONTACT DIRECTOR

cell: 803-727-3284
 e-mail: efeeny@mailbox.sc.edu
 Twitter: @EmilyMiles_SID
 Website: www.GamecocksOnline.com
 Facebook: www.Facebook.com/GamecockMBB
 Twitter: @GamecockMBB
 Instagram: @GamecockMBB

Below are a few notes on Thornwell's historic performance last season against Alabama:

- Thornwell set the SEC record for made free throws in a game with 25 vs. the Crimson Tide. He broke a record held by LSU's Pete Maravich of 22 made free throws in a game vs. Florida in 1969.
- Thornwell's 25 made free throws and 33 attempts were both South Carolina school records.
- Thornwell's 44 points marked the first 40-point game by a Gamecock since Michael Foster had 40 in a win vs. Vanderbilt on Dec. 28, 1986, in New Orleans. That game was a double-overtime contest.
- Thornwell's 44 points marked the most in a game by a Carolina player since Cedrick Hordges had 44 vs. Biscayne on Dec. 1, 1979.
- Thornwell's 21 rebounds marked the first 20-rebound game by a Gamecock since Emmett Hall pulled down 23 vs. the College of Charleston on Dec. 22, 1993.

THE SERIES

- > Alabama holds a 28-16 upperhand in the all-time series with South Carolina.
- > The Tide holds a 15-2 advantage in games played in Tuscaloosa.
- > Carolina is in search of its first win in Coleman Coliseum since Feb. 14, 2009, when the Gamecocks won at the buzzer.
- > Alabama has won six of the last 10 and two straight.
- > Below is a breakdown of the overall series and a look at the last 10 meetings:

ALABAMA (16-28) H: 12-6; A: 2-15; N: 2-7

J. 25, 2012	H	56-54	W	
M. 8, 2012	N	57-63		L
F. 16, 2013	A	58-68		L
F. 15, 2014	H	67-66	W	
J. 13, 2015	H	68-66	W	
F. 24, 2015	A	51-59		L
J. 13, 2016	A	50-73		L
J. 20, 2016	H	78-64	W	
F. 7, 2017	H	86-90 (4OT)		L
M. 10, 2017	N	53-64		L

CAROLINA TRENDS UNDER MARTIN

Gamecock trends under Frank Martin ...

- > South Carolina is 69-40 when posting at least six made 3s in a game.
- South Carolina posted 11 3s in the season-opening win at Wofford on Nov. 10.
- > South Carolina is 84-32 when scoring more points in the paint than its opponent.
- The Gamecocks out-scored Limestone 34-8 in points in the paint in the Dec. 27 win.
- > South Carolina is 87-37 when holding its opponents to under 45 percent from the field.
- South Carolina held Wyoming to just 33.9% (19-56) from the field on Dec. 6.
- > South Carolina is 85-31 when out-rebounding its opponent.
- South Carolina out-rebounded Vanderbilt 41-34 on Jan. 6.

OLE MISS GAME NOTES

- > Junior guard Hassani Gravett was unavailable for the game due to a right ankle sprain.
- > Today's contest marked junior forward Chris Silva's seventh game this season with at least eight free throw attempts, and his fifth game with double-digit free throw attempts. Silva entered the game ranked 42nd nationally in free throw attempts on the season.
- > Silva finished with 21 points and 13 rebounds, which matched a career-high previously set against Gonzaga in last year's Final Four. It's his fourth double-double of the

season and ninth of his career.

- > Graduate transfer guard Frank Booker connected on six 3s (career-high) in tonight's game. It marked the ninth game this season the Augusta, Ga., native has connected on at least three 3s in a contest. His 21 points vs. the Rebels mark Booker's ninth double-figure scoring game of the season and the 21st of his career.
- > Fellow graduate transfer guard Wesley Myers had five assists in his first start in Garnet and Black this evening. He's had 11 assists the past two games for the Gamecocks.

MISSOURI GAME NOTES

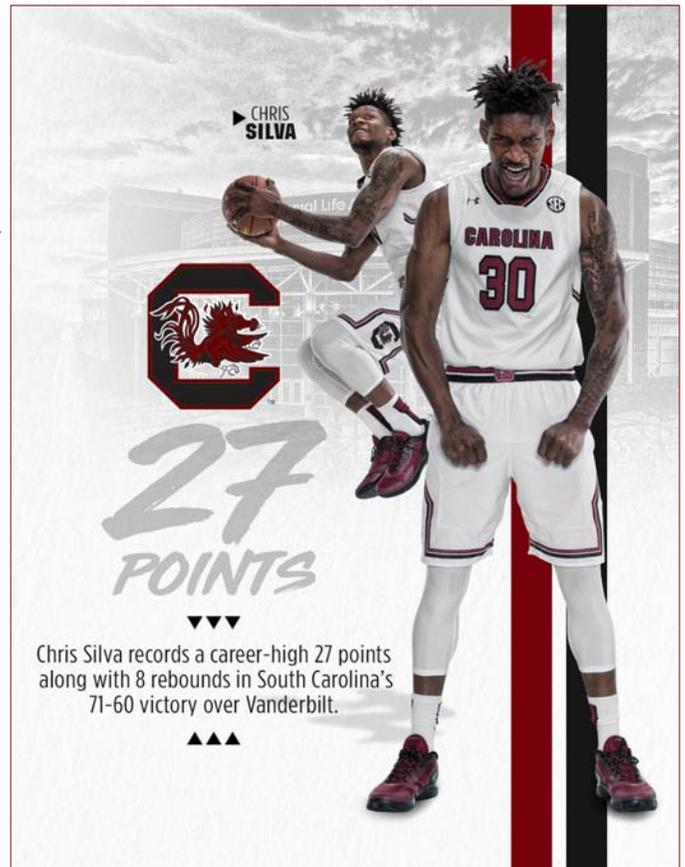
- > Junior guard Hassani Gravett missed his second straight contest with a sprained right ankle.
- > Today's contest marked junior forward Chris Silva's eighth game this season with at least eight free throw attempts, and his sixth game with double-digit free throw attempts. He went 9-for-10 from the foul line Wednesday night, his sixth game with at least eight makes at the charity stripe in 2017-18.
- > Sophomore Maik Kotsar had a new career-high with three blocks against the Tigers.
- > Freshman big man Jason Cudd and freshman wing Ibrahim Famouke Doumbia each made their SEC debuts. Cudd played nine minutes and Famouke Doumbia six.

VANDERBILT GAME NOTES

- > South Carolina is 10-0 during the 2017-18 campaign when scoring 70-plus.
- > Junior guard Hassani Gravett missed his third straight contest with a sprained right ankle.
- > Today's contest marked junior forward Chris Silva's ninth game this season with at least eight free throw attempts, and his seventh game with double-digit free throw attempts. He went 9-for-12 from the foul line Saturday night, his seventh game with at least eight makes at the charity stripe in 2017-18.
- > Silva dropped a new career-high 27 points in 31 minutes. His previous career-high was 26 in the team's blow-out win at FIU (Nov. 27).
- > Graduate transfer guard Wesley Myers scored a season-high 17 points, all coming in the second half on Saturday. He went 8-for-12 at the foul line in tonight's game.
- > Sophomore wing Evan Hinson started his first career game as a Gamecock. He scored a career-high six points in 13 minutes.

SILVA NAMED TO SEC COACHES PRESEASON ALL-SEC SECOND TEAM

- > Junior forward Chris Silva was named to the SEC Coaches Preseason All-SEC Second Team, the conference office announced on Nov. 10 ahead of the official start of the 2017-18 campaign. Silva is Carolina's top returning scorer (10.2), rebounder (6.1) and shot blocker (1.4) and a veteran leader of this year's squad. Silva posted 21 double-figure scoring games last season with five double-doubles, including in South Carolina's Fi-



nal Four matchup versus Gonzaga when he scored 13 points and pulled down a career-high 13 rebounds. In league play in 2017, Silva averaged 10.6 points and 5.0 rebounds per outing, while hitting 54.7 percent from the field.

FUN FACT

> Did you know? Gamecock players combine to speak nine different languages, below is a breakdown:

Famouke Doumbia: English, French, Bambara, Malinké

Silva: English, French, Portuguese

Kotsar: English, Estonian

Gueye: English, Wolof, French

Booker: English, Icelandic

Haase: English, Spanish

INFINITI COACHES CHARITY CHALLENGE

> University of South Carolina head men's basketball coach Frank Martin has teamed up with the South Carolina Center for Fathers and Families in the Infiniti Coaches Charity Challenge, which is underway. Forty-eight coaches are participating in this year's Challenge, and the coach with the most votes after four rounds wins \$100,000 for his charity. Fans can vote for Coach Martin up to three times per day, by visiting the contest website, InfinitiTimeout.com, and on Twitter and Instagram social media platforms. On social media, vote by using the #Timeout2Vote AND #CoachFrankMartin hashtags together, or by using #Timeout2Vote and @FrankMartin_SC together. Ask your followers to retweet with the hashtags as well, every social post with the hashtags equal a vote. The first round of voting ends on Jan. 21 and each coach that advances to the second round will receive \$7,500 for his charity. The winner of the Coaches Charity Challenge will be announced on March 11.

LAST SEASON VS. ALABAMA

GAME 24 - ALABAMA 90, 19/16 CAROLINA 86 FEB. 7, 2017/COLONIAL LIFE ARENA

COLUMBIA, S.C. - No. 19/16 South Carolina (19-5, 9-2 SEC) fell short, 90-86, in a four-overtime contest at Colonial Life Arena to Alabama (14-9, 7-4 SEC) Tuesday night. Senior Sindarius Thornwell tallied career-highs with 44 points and 21 rebounds. He also made 25 free throws, marking a new South Carolina record, and an SEC record in league contests.

The Crimson Tide took advantage of a poor shooting start for the Gamecocks (0-4-7), jumping out to a 10-2 lead at the first media timeout with 15:17 left. They extended the lead to 17-5 with 11:26 left after a 7-0 run. Carolina still couldn't buy a bucket, going 1-for-10 to that point. Alabama started 6-for-11 (55 percent) with 10 points in the paint.

The lead remained in double-digits for the Crimson Tide, as they were in front 23-10 at the next media timeout with 7:36 left. Alabama's attack was balanced early on as seven different players scored.

The shooting woes continued for the Gamecocks, as the Crimson Tide took their biggest lead of the first half, 28-11, with 3:20 to go. Carolina was unable to breakthrough in the final three minutes of the half, and trailed 32-16 at the break.

The Gamecocks' 16 first half points were a new season-low as they were held without a field goal the final 10:23 in the opening half. Thornwell led Carolina with 5 points after going 5-for-6 from the free throw line. Alabama had a 27-19 edge on the glass and outscored the Gamecocks 16-4 in the paint.

South Carolina trimmed the deficit to 11 with just under 17 minutes and trailed 37-24 at the first media timeout of the second half with 15:47 to go. Thornwell had six of the team's first eight points of the second set. The lead remained in double-digits, 46-34, at the under 12 media timeout. Senior Duane Notice knocked down a free throw then corralled his own miss and found Thornwell, who drilled a 3 as the Gamecocks used the four-point swing to trim the deficit to single digits, 48-40 with 10:08 to go.

The lead went back to 10, 50-40, at the under eighth media timeout with 7:26 left. It remained 10, 54-44, at the final media timeout. Two free throws by Chris Silva pushed Carolina within six, 55-49, with 2:30 to go. The Gamecocks continued to chip away at the lead after Thornwell spun to the hoop and scored from the right block with 1:59 left in the game, forcing Alabama head coach Avery Johnson to take a timeout, his team up 55-51.

Two Thornwell free throws made it 55-53 with 47 seconds left. Alabama's Shannon Hale missed the front end of a 1-and-1, as Carolina got the ball with a chance to tie or take the lead with 24.5 seconds left. Thornwell slashed to the basket and made an incredible shot as he was met with contact by two Crimson Tide defenders, drawing a foul with 13.3 seconds left. He missed the ensuing free throw and Johnson took a timeout with 8.3 seconds left. Avery Johnson Jr. missed at the end of regulation, and Thornwell tipped out the rebound as the team's headed to the first of four overtime periods tied at 57-57 after the Gamecocks erased a 16-point halftime deficit.

The teams went back-and-forth in the first overtime period. Alabama took a 62-61 lead with 2:58 to go. Thornwell then got to the line on the ensuing possession and put Carolina ahead 63-62 with 2:44 to go. Hale would hit 1-of-2 to tie it up at 63-63 with 1:40 left. Each team had two chances down the stretch but was unable to capitalize as the score remained 63-63.

In the second overtime, the Gamecocks jumped out to a 70-63 lead behind five points from sophomore PJ Dozier. The Crimson Tide then rattled off eight-straight points to take a 71-70 lead after a Johnson Jr. layup with 48 seconds left. Thornwell then scored and Johnson Jr. answered with a 3 on the other end to put Alabama ahead 74-72 with 19 seconds left. Thornwell attacked the hoop and scored the equalizer with four seconds remaining to send the game to the third overtime tied at 74-74.

Alabama pushed out to a five point lead in the third overtime period 82-77, forcing Frank Martin to take a timeout with 1:44 to play. Dozier nailed a huge 3 from the left wing out of the timeout to make it 82-80 with 1:26 to go. Thornwell got to the line again with 23 seconds left and made two to tie the contest at 82-82. UA's Corban Collins bid for a game-winning 3 fell short and the teams headed to the fourth extra period.

The fourth overtime went back-and-forth again as the team's exchanged buckets in the first three minutes. Dozier was called for his fifth foul, sending Riley Norris to the free throw line with 55 seconds left and the game tied 86-86. Norris hit both to make it 88-86. Notice got up two solid looks from behind the arc, but he was unable to convert at the opposite end. Norris hit another pair of free throws to make it 90-86 with 18 seconds left. Carolina missed two 3s on its final possession of the game, as the Crimson tied held on for the four-point win.

GAME 32 - ALABAMA 64, -/RV CAROLINA 53 MARCH 10, 2017/BRIDGESTONE ARENA/NASHVILLE

NASHVILLE, Tenn. - South Carolina (22-10, 12-6 SEC) fell to Alabama (19-13, 10-8 SEC) 64-53 in an SEC Tournament Quarterfinal matchup on Friday afternoon at Bridgestone Arena. Senior Sindarius Thornwell led the Gamecocks with 16 points in 37 minutes.

It was a defensive showcase in the first 20 minutes as both teams came into the game ranked 1-2 in the SEC in a handful of defensive categories. The Gamecock defense held Alabama to 36 percent shooting in the opening half (10-for-28) and 20 percent (2-for-10) from 3-point land. Thornwell and freshman Rakym Felder led the team with six points each. Alabama's Braxton Key led all scorers with 10 points on 4-of-5 shooting in the first half.

The Crimson Tide scored the game's first bucket, but Carolina's defense locked in and held it scoreless for the next 2:49, as Alabama led 2-0 at the first media timeout of the game with 15:36 on the clock. The Tide remained in front 9-6 at the under 12 media timeout with 10:54 to go.

Evan Hinson provided a huge lift off the Carolina bench to spark an 8-2 run for the Gamecocks' offense. He scored four points and pulled down two rebounds as South Carolina grabbed its first lead of the game 14-13 with 6:50 remaining in the first half.

Alabama regained the lead 21-19 at the final media timeout of the half with 2:56 on the clock. Felder knocked down 1-of-2 at the free throw line with eight seconds to go as the Gamecocks trailed 23-22 at halftime. Carolina's bench scored 11 of the team's first 19 points with Hinson and Felder combining for nine.

The Crimson Tide opened the second half 4-for-7 (57 percent) to take a four-point lead, 31-27, at the first media timeout with 15:57 to play. The Gamecocks then forced five turnovers leading to eight combined points from sophomore PJ Dozier and Felder to go on top 37-36.

Alabama's hot shooting, 7-of-10 to start second half, continued though and it went back in front by three, 40-37, forcing head coach Frank Martin to take a timeout with 11:56 on the clock. Felder and Dozier combined for 12 of the team's first 15 points in the second half.

Both teams exchanged hoops the next several minutes, but the Tide remained in front by four, 52-48, at the final media timeout of the game with 3:57 to play. Felder found Dozier out of the timeout for a huge 3 in front of the Gamecock bench to pull Carolina within one, 52-51, with 3:44 remaining.

The Gamecocks got within one again at 54-53 after a pair of free throws by sophomore Chris Silva with 2:54 left to play. Silva's free throws would be the team's final points of the game.

GAME 24



Official Basketball Box Score - Game Totals - Final Statistics
Alabama vs South Carolina
2/7/17 6:30 p.m. ET at Columbia, S.C. (Colonial Life Arena)

Alabama 90 • 14-9, 7-4 SEC

#	Player	Total			3-Ptr			Rebounds			PF	TP	A	TO	Blk	Stl	Min
		FG	FGA	FT	FTA	Off	Def	Total									
21	Olaniyani, Bola	1-1	0-0	0-0	1	0	1	2	0	2	0	0	0	0	0	8	
25	Key, Braxton	3-6	0-2	0-3	1	5	6	5	6	2	4	0	0	0	0	26	
35	Hall, Donta	3-6	0-0	2-2	2	5	7	4	8	0	4	4	0	0	0	39	
01	Norris, Riley	3-9	0-2	5-5	2	12	14	3	11	4	0	0	0	0	0	46	
12	Ingram, Dazon	2-4	0-0	3-6	1	4	5	7	1	6	0	1	0	0	0	30	
03	Collins, Corban	2-8	0-3	1-2	1	3	4	4	5	0	1	0	0	0	0	33	
05	Johnson Jr, Avery	9-21	5-10	0-0	6	6	3	23	3	3	0	2	0	0	0	44	
10	Taylor, Jimmie	1-1	0-0	1-1	1	4	5	3	1	0	1	0	0	0	0	16	
11	Hale, Shannon	0-3	0-3	6-8	1	5	6	4	6	0	2	0	0	0	0	20	
22	Davis, Ar'Mond	6-12	3-7	4-6	0	2	2	2	19	0	2	0	0	0	0	38	
	Team	3	3	6													
	Totals	30-71	8-27	22-33	13	49	62	36	90	11	24	5	6	300			

FG % 1st Half: 11-27 40.7% 2nd half: 9-24 37.5% OT: 10-20 50.0% Game: 30-71 42.3% Deadball Rebounds
3FG % 1st Half: 3-14 21.4% 2nd half: 2-8 25.0% OT: 3-5 60.0% Game: 8-27 29.6%
FT % 1st Half: 7-8 87.5% 2nd half: 5-13 38.5% OT: 10-12 83.3% Game: 22-33 66.7% 7

South Carolina 86 • 19-5, 9-2 SEC

#	Player	Total			3-Ptr			Rebounds			PF	TP	A	TO	Blk	Stl	Min
		FG	FGA	FT	FTA	Off	Def	Total									
21	KOTSAR, Maik	1-5	0-0	0-0	0	2	2	5	2	0	0	0	0	0	0	24	
30	SILVA, Chris	3-7	0-0	3-4	5	3	8	5	9	1	2	2	0	0	0	22	
00	THORNWELL, Sindarius	9-25	1-7	25-33	10	11	21	4	44	2	6	0	0	0	0	56	
10	NOTICE, Duane	1-11	1-8	2-4	1	2	3	1	5	1	1	0	0	0	0	34	
02	DOZIER, PJ	8-24	3-8	2-6	1	4	5	21	2	3	0	0	0	0	0	54	
04	GRAVETT, Hassani	0-2	0-1	0-0	0	1	1	0	1	0	0	0	0	0	0	1	
04	FELDER, Rakym	0-1	0-0	0-0	0	0	0	0	0	0	0	0	0	0	0	7	
05	BLANTON, TeMarcus	0-2	0-2	2-2	1	2	3	0	2	0	0	0	0	0	0	12	
12	GUEYE, Khadim	0-0	0-0	0-0	0	0	0	1	0	0	0	0	0	0	0	4	
20	MCKIE, Justin	1-9	0-5	1-1	3	2	5	3	3	0	1	0	0	0	0	32	
24	KEITA, Sedee	0-2	0-0	0-0	1	2	3	1	0	0	0	0	0	0	0	6	
	Team	1	0	1													
	Totals	23-88	5-31	35-50	23	29	52	26	86	7	14	2	11	300			

FG % 1st Half: 3-30 10.0% 2nd half: 11-28 39.3% OT: 9-30 30.0% Game: 23-88 26.1% Deadball Rebounds
3FG % 1st Half: 1-7 14.3% 2nd half: 2-9 22.2% OT: 2-15 13.3% Game: 5-31 16.1%
FT % 1st Half: 9-12 75.0% 2nd half: 17-27 63.0% OT: 9-11 81.8% Game: 35-50 70.0% 8,3

Officials: Joe DeRosa, Michael Stephens, Don Dally
Technical fouls: Alabama-Hale, Shannon. South Carolina-None.
Attendance: 14450

Score by periods	1st	2nd	OT	OT2	OT3	OT4	Total
Alabama	32	25	6	11	8	0	90
South Carolina	16	41	6	11	8	4	86

Last FG - UA 07:43:01, SC 07:43:25.
Largest lead - UA by 17:18:03:42, SC by 7:07:02:12.
UA led for 43:12, SC led for 08:02, Game was tied for 08:37.

In Off 2nd Fast
Points Paint T/O Chance Break Bench
UA 44 16 7 17 56
SC 34 18 23 5 5
Score tied - 10 times.
Lead changed - 11 times.

GAME 32



Official Basketball Box Score - Game Totals - Final Statistics
Alabama vs South Carolina
03/10/17 2:30 pm CT at 2017 SEC Men's Tournament-Nashville, TN

Alabama 64 • 19-13, 10-8

#	Player	Total			3-Ptr			Rebounds			PF	TP	A	TO	Blk	Stl	Min
		FG	FGA	FT	FTA	Off	Def	Total									
21	Taylor, Jimmie	0-2	0-0	0-1	1	3	4	2	0	1	2	0	0	0	0	23	
21	Olaniyani, Bola	2-3	0-0	1-2	3	7	10	2	5	0	0	0	0	0	0	20	
25	Key, Braxton	6-8	2-3	4-6	0	7	7	3	18	3	4	0	0	0	0	36	
01	Norris, Riley	5-11	2-5	0-0	0	5	5	3	12	1	2	0	0	0	0	32	
12	Ingram, Dazon	2-9	0-2	3-5	4	2	6	3	7	3	0	0	0	0	0	25	
02	Schaffer, Lawson	0-0	0-0	0-0	0	0	0	0	0	0	0	0	0	0	0	1	
03	Collins, Corban	1-4	0-2	2-2	1	1	2	1	4	5	2	0	0	0	0	20	
05	Johnson Jr, Avery	3-4	1-1	2-2	0	1	1	3	9	0	2	0	0	0	0	20	
22	Davis, Ar'Mond	1-4	0-2	0-0	0	0	0	0	2	0	0	0	0	0	0	6	
35	Hall, Donta	2-4	0-0	3-3	1	4	5	7	0	0	0	0	0	0	0	17	
	Team	2	0	2													
	Totals	22-49	5-15	15-21	12	30	42	22	64	13	13	0	1	200			

FG % 1st Half: 10-28 35.7% 2nd half: 12-21 57.1% Game: 22-49 44.9% Deadball Rebounds
3FG % 1st Half: 2-10 20.0% 2nd half: 3-5 60.0% Game: 5-15 33.3%
FT % 1st Half: 1-2 50.0% 2nd half: 14-19 73.7% Game: 15-21 71.4% 1.1

South Carolina 53 • 22-10, 12-6

#	Player	Total			3-Ptr			Rebounds			PF	TP	A	TO	Blk	Stl	Min
		FG	FGA	FT	FTA	Off	Def	Total									
30	SILVA, Chris	1-4	0-1	4-6	1	4	5	4	6	0	0	2	0	0	0	30	
00	THORNWELL, Sindarius	5-12	2-6	4-7	1	3	4	16	1	1	1	1	2	0	0	37	
02	GRAVETT, Hassani	0-2	0-0	0-0	1	1	2	0	0	0	0	0	0	0	0	6	
10	NOTICE, Duane	0-2	0-1	0-1	1	3	4	2	0	1	1	0	0	0	0	31	
15	DOZIER, PJ	5-13	1-4	4-5	1	4	5	2	15	2	4	0	0	0	0	34	
04	FELDER, Rakym	4-7	1-3	1-4	0	0	0	3	10	1	0	0	0	0	0	23	
20	MCKIE, Justin	0-0	0-0	0-0	0	0	0	0	0	0	0	0	0	0	0	1	
21	KOTSAR, Maik	1-4	0-0	0-0	0	3	3	4	2	0	1	0	0	0	0	31	
23	HINSON, Evann	2-4	0-2	0-0	2	0	2	0	4	0	0	0	0	0	0	4	
24	KEITA, Sedee	0-1	0-0	0-0	0	0	0	1	0	0	0	0	0	0	0	3	
	Team	0	2	2													
	Totals	18-49	4-17	13-23	7	20	27	20	53	5	9	3	6	200			

2017-18 SOUTH CAROLINA MEN'S BASKETBALL ROSTER

ROSTER BREAKDOWN

Returning Starters (2)

Maik Kotsar
Chris Silva
**based on final game of 2016-17 season*

Returning Letterwinners (7)

Tommy Corchiani
Hassani Gravett
Khadim Gueye
Evan Hinson
Maik Kotsar
Christian Schmitt
Chris Silva

Guards (8)

David Beatty
Frank Booker
Tommy Corchiani
Hassani Gravett
Evan Hinson
Kory Holden
Wesley Myers
Christian Schmitt

Forwards (7)

Jason Cudd
Ibrahim Famouke Doumbia
Khadim Gueye
Felipe Haase
Maik Kotsar
Justin Minaya
Chris Silva

By Height

Christian Schmitt (5-11)
Kory Holden (6-1)
Wesley Myers (6-1)
David Beatty (6-2)
Hassani Gravett (6-2)
Frank Booker (6-3)
Tommy Corchiani (6-3)
Evan Hinson (6-4)
Justin Minaya (6-5)
Ibrahim Famouke Doumbia (6-6)
Felipe Haase (6-9)
Chris Silva (6-9)
Maik Kotsar (6-10)
Khadim Gueye (7-0)
Jason Cudd (7-1)

Alphabetical Roster

No.	Name	Pos.	Ht.	Wt.	Cl.	Exp.	Hometown/High/Last School
0	David Beatty	G	6-2	205	FR	HS	Philadelphia, Pa./Imhotep Institute Charter High School
5	Frank Booker	G	6-3	208	GR	3VL/TR	Augusta, Ga./Westside/Oklahoma/FAU
20	Tommy Corchiani	G	6-3	180	SO	1VL	Raleigh, N.C./Ravenscroft High School
33	Jason Cudd	F	7-1	255	FR	HS	Myrtle Beach, S.C./Socastee
14	Ibrahim Famouke Doumbia	F	6-6	205	FR	HS	Bamako, Mali/Miami Country Day School
2	Hassani Gravett	G	6-2	187	R-JR	1VL/TR	Villa Rica, Ga./Alexander/Pensacola State College
12	Khadim Gueye	F	7-0	248	SO	1VL	Dakar, Senegal/Victory Rock Prep (Bradenton, Fla.)
13	Felipe Haase	F	6-9	249	FR	HS	Osorno, Chile/Miami (Fla.) Christian School
23	Evan Hinson	G	6-4	240	SO	1VL	Deltona, Fla./Deltona
1	Kory Holden	G	6-1	197	R-JR	2VL/TR	Salisbury, Md./J.M. Bennett/Delaware
21	Maik Kotsar	F	6-10	260	SO	1VL	Tallinn, Estonia/Sunrise Christian Academy (Wichita, Kan.)
10	Justin Minaya	F	6-5	210	FR	HS	Harrington Park, N.J./Northern Valley at Old Tappan
15	Wesley Myers	G	6-1	193	GR	3VL/TR	Brooklyn, N.Y./Boys and Girls High School/Niagara/Maine
25	Christian Schmitt	G	5-11	180	SO	1VL	Mars, Pa./Mars Area
30	Chris Silva	F	6-9	223	JR	2VL	Libreville, Gabon/Roselle (N.J.) Catholic

Numerical Roster

No.	Name	Pos.	Ht.	Wt.	Cl.	Exp.	Hometown/High/Last School
0	David Beatty	G	6-2	205	FR	HS	Philadelphia, Pa./Imhotep Institute Charter High School
1	Kory Holden	G	6-1	197	R-JR	2VL/TR	Salisbury, Md./J.M. Bennett/Delaware
2	Hassani Gravett	G	6-2	187	R-JR	1VL/TR	Villa Rica, Ga./Alexander/Pensacola State College
5	Frank Booker	G	6-3	208	GR	3VL/TR	Augusta, Ga./Westside/Oklahoma/FAU
10	Justin Minaya	F	6-5	210	FR	HS	Harrington Park, N.J./Northern Valley at Old Tappan
12	Khadim Gueye	F	7-0	248	SO	1VL	Dakar, Senegal/Victory Rock Prep (Bradenton, Fla.)
13	Felipe Haase	F	6-9	249	FR	HS	Osorno, Chile/Miami (Fla.) Christian School
14	Ibrahim Famouke Doumbia	F	6-6	205	FR	HS	Bamako, Mali/Miami Country Day School
15	Wesley Myers	G	6-1	193	GR	3VL/TR	Brooklyn, N.Y./Boys and Girls High School/Niagara/Maine
20	Tommy Corchiani	G	6-3	180	SO	1VL	Raleigh, N.C./Ravenscroft High School
21	Maik Kotsar	F	6-10	260	SO	1VL	Tallinn, Estonia/Sunrise Christian Academy (Wichita, Kan.)
23	Evan Hinson	G	6-4	240	SO	1VL	Deltona, Fla./Deltona
25	Christian Schmitt	G	5-11	180	SO	1VL	Mars, Pa./Mars Area
30	Chris Silva	F	6-9	223	JR	2VL	Libreville, Gabon/Roselle (N.J.) Catholic
33	Jason Cudd	F	7-1	255	FR	HS	Myrtle Beach, S.C./Socastee

Head Coach: Frank Martin (Florida International, '93)

Assistant Coach: Perry Clark (Gettysburg, '74)

Assistant Coach: Chuck Martin (Monmouth, '93)

Assistant Coach: Bruce Shingler (St. Augustine's College, '05)

Director of Basketball Operations: Andy Assaley (Cincinnati, '96)

Strength & Conditioning Coach: Scott Greenawalt (Muskingum College, '98)

Athletic Trainer: Mark Rodger (Buffalo, '01)

Video Coordinator: Jay Gibbons (Clayton State, '03)

Student-Athlete Development: Doug Edwards (Florida State, '07)

Special Assistant to the Head Coach: Jarett Gerald (South Carolina, '11)

Director of Social Media: Dushawn Davis (Coastal Carolina, '11)

Administrative Assistant: John Reynolds (The Citadel, '11)

Graduate Student Manager: Brian Steele (South Carolina, '16)

Student Assistant Coach: TeMarcus Blanton

Student Assistant Coach: Justin McKie (South Carolina, '17)


Director of Athletics Communications and Public Relations: Emily Miles (Ball State, '03)

TOP RETURNING ...

Scorer.....Silva, 10.2 ppg
RebounderSilva, 6.1 rpg
Assist Maker..... Gravett, 1.4 apg
FG Shooter *.....Silva, 52.4% (122-233)
3-Point FG Shooter \$..... Gravett 21.7% (15-69)
FT Shooter \$.....Silva, 74.9% (134-179)
Shot Blocker.....Silva, 1.4 bpg
Steal Maker Kotsar, 0.7 spg

PRONUNCIATION GUIDE

HA-deem Gaye
Mike Coat-sar
Fa-leep-ay Haas-ay
E-BRAH-heem Fa-MOO-kay DOOM-bia



HEAD COACH FRANK MARTIN

HEAD COACH | 11TH SEASON OVERALL | 223-133 (.626) | SIXTH SEASON AT SOUTH CAROLINA | 106-79 (.572)

THE MARTIN FILE

COACHING

Experience

33rd year

College Experience

18th season

College Head Coach Experience

11th season

Hire Date At Carolina

March 27, 2012

PERSONAL

Hometown

Miami, Fla.

Alma Mater

Florida International, 1993 (B.A. Physical Ed.)

Family

Wife, Anya

Children, Brandon, Amalia and Christian

COACHING RESUME

High School

Miami Senior High, 1985-93

Varsity Boys' Assistant Coach

Junior Varsity Boys' Head Coach

North Miami High, Head Coach, 1993-95

Miami Senior High, Head Coach, 1995-98

B.T. Washington High, Head Coach, 1999-2000

College Assistant Coach

Northeastern, 2000-04

Cincinnati, 2004-06

Kansas State, 2006-07

College Head Coach

Kansas State, 2007-12

South Carolina, 2012-present

Frank Martin was named the head men's basketball coach at the University of South Carolina on March 27, 2012, becoming the 32nd head coach in the history of the South Carolina program, which enters its 110th season as a varsity sport in 2017-18. Martin owns a 213-128 (.624) overall record as a head coach, entering his 11th season overall, and a 96-74 (.564) record entering his sixth season at South Carolina. Martin was named the 2017 Jim Phelan National Coach of the Year after leading the Gamecocks to the best season in school history during the 2016-17 campaign, as the squad advanced to the program's first Final Four and recorded a school record 26 wins.

Since his appointment as head coach in Columbia, Martin, 51, and his wife Anya, have become fixtures in the community. He has spoken at numerous events, including Gamecock Club chapter events, numerous community council and rotary club events, coaching clinics, the Fathers and Families Decades of Dads event and the Heroes in Blue Knight of Honor Gala, among others. Martin has also been honored with several community awards, including being named a 2016 Fatherhood Champion at the Palmetto State Fatherhood Awards Breakfast and Fundraiser.

The Martin's have hosted the "B-Ball of the South," an event in conjunction with the National Association of Basketball Coaches (NABC), and the American Cancer Society, benefitting "Coaches vs. Cancer," during their time at Carolina. The first "B-Ball of the South," held in May 2013, raised \$140,000 from charitable donations and a live auction to benefit the "Coaches vs. Cancer" initiative. Year two saw continued success, as the Kentucky Derby themed event raised \$129,470 and year three saw the event raise \$145,735. For his outstanding efforts for the "Coaches vs. Cancer" initiative, Martin was honored with the 2016 Champion Award from the organization at the 2016 Final Four in Houston.

The 2016-17 campaign would go on to be the best season in school history, as the Gamecocks set a school record with 26

wins, advanced to the NCAA Tournament for the first time since 2004, posted the first program win in the NCAA Tournament since 1973, and advanced to the school's first-ever Final Four, falling by just four points, 77-73, to Gonzaga in the national semifinals in Phoenix. South Carolina captured back-to-back 20-win seasons for the first time since a string of three-straight 20-win campaigns from 2003-2006, and the Gamecocks posted double-digit league victories for just the fifth time since joining the SEC in 1992.

South Carolina was ranked in the AP poll for nine weeks and in the coaches poll for 10 weeks during the regular season, and the Gamecocks were ranked No. 6 in the final USA Today Coaches Poll following the Final Four run. Carolina rose to as high as 16th in the AP Poll, which was its highest rank since the Gamecocks were ranked 14th in the final poll of the 1997-98 season.

After the magical season, it would be announced that school records for total attendance and average attendance were set at Colonial Life Arena during the 2016-17 season. Nationally, the Gamecocks ranked 15th in total attendance, as 241,126 fans saw Carolina in action at home during the season, an average of 13,396 fans per game, which ranked 21st nationally.

Prior to his appointment in Columbia, Martin spent the previous five seasons as the head coach at Kansas State University, leading the Wildcats to the NCAA Tournament four times, including a trip to the Elite Eight, during the 2009-10 campaign when the squad won a school record 29 contests. Martin's Wildcats won at least 21 games in each of his five seasons at the helm, as the program compiled a record of 117-54 (.684) under his direction.

A native of Miami, Fla., Martin earned his bachelor's degree in physical education from Florida International in 1993. He and his wife, Anya, have three children, Brandon, Amalia and Christian.

MARTIN'S CAREER RECORD, YEAR-BY-YEAR

YEAR	RECORD	CONFERENCE (FINISH)	POSTSEASON
2007-08	21-12	10-6 (3rd)	1-1; NCAA Tournament 2nd Round
2008-09	22-12	9-7 (t4th)	1-1; NIT
2009-10	29-8	11-5 (t2nd)	3-1; NCAA Tournament Elite Eight
2010-11	23-11	10-6 (t3rd)	1-1; NCAA Tournament Third Round
2011-12	22-11	10-8 (5th)	1-1; NCAA Tournament Third Round
2012-13	14-18	4-14 (t12th)	-
2013-14	14-20	5-13 (13th)	-
2014-15	17-16	6-12 (t11th)	-
2015-16	25-9	11-7 (t3rd)	1-1; NIT
2016-17	26-11	12-6 (t3rd)	4-1; NCAA Final Four
2017-18	10-5	1-2	-
Totals	223-133 (.626)	89-86 (.508)	12-7 (.631)/5 NCAA/2 NIT

GAMECOCK SUPERLATIVES

GAMECOCKS' RECORD WHEN ...

At home	6-1
On the road	2-2
At neutral sites	2-2
In overtime	0-0
vs. Top 25 team	0-0
vs. Top 10 team	0-0
vs. Top 3 team	0-0
Leading at half	7-0
Trailing at half	2-5
Tied at half	1-0
Shooting 50% or better	2-0
Shooting between 39-49%	6-0
Shooting less than 39%	2-5
Opp. shooting 50% or better	0-0
Opp. shooting between 39-49%	5-4
Opp. shooting less than 39%	5-1
Shooting better than opp.	8-0
Shooting worse than/equal to opp.	2-5
Starters out-score opp. starters	9-2
Opp. starters score/equal more	1-3
Bench out-scores opp. bench	6-1
Opp. bench scores/equals more	4-4
Having more FTs than opp.	7-1
Having equal/less FTs than opp.	3-4
Have more TOs than opp.	3-2
Having equal/less TOs than opp.	7-3
Having more rebounds than opp.	9-3
Having equal/less rebounds than opp.	1-2
Making 6 or more 3FGs	8-3
Having 15 or more assists	3-1
Score more points in paint than opp.	9-3
Scoring equal/less points in paint than opp.	1-2
Scoring more points off TOs than opp.	8-2
Scoring equal/less points off TOs than opp.	2-3
Scoring more 2nd-chance points than opp.	9-4
Scoring equal/less 2nd-chance points than opp.	1-1
Scoring more fast break points than opp.	5-1
Scoring equal/less fast break points than opp.	5-4
Wearing white uniforms	5-2
Wearing Garnet uniforms	1-1
Wearing Black uniforms	4-2
Playing on live TV/live broadcast	10-5
Playing in November	5-2
Playing in December	4-2
Playing in January	1-1
Playing in February	0-0
Playing in March	0-0
Playing a day-game	5-1
Playing a night-game	5-4
Playing on Sunday	1-1
Playing on a Monday	1-0
Playing on a Tuesday	0-1
Playing on a Wednesday	2-1
Playing on a Thursday	0-2
Playing on a Friday	2-0
Playing on a Saturday	3-0
Scoring margin is 5 points or less	1-2
Margin is between 6-10	1-0
Margin is between 11-20	5-3
Margin is more than 20	3-0
Scoring 59 points or less	0-1
Scoring 60-69 points	0-4
Scoring 70-79 points	7-0
Scoring 80-89 points	3-0
Scoring 90-99 points	0-0
Scoring 100+ points	0-0

MISCELLANEOUS

Current streak	W1
Home court streak	W1
Away streak	L2
Neutral court streak	L1

(tied for team lead also included)

Scoring Leaders	'17-18	Career
Chris Silva	9	10
Frank Booker	4	4*
Hassani Gravett	2	2
Maik Kotsar	1	2
Wes Myers	1	1*
David Beatty	1	1
Justin Minaya	1	1

Rebounding Leaders	'17-18	Career
Chris Silva	12	34
Felipe Haase	4	4
Hassani Gravett	3	3
Wes Myers	1	1*
Frank Booker	1	1*

Assists Leaders	'17-18	Career
Hassani Gravett	7	12
Wes Myers	5	5*
Maik Kotsar	3	5
Felipe Haase	3	3
Justin Minaya	2	2
David Beatty	1	1
Kory Holden	1	1*

Blocks Leaders	'17-18	Career
Chris Silva	9	36
Maik Kotsar	6	12
Frank Booker	2	2*
Justin Minaya	3	3
Felipe Haase	2	2
Hassani Gravett	1	1
Jason Cudd	1	1

Steals Leaders	'17-18	Career
Maik Kotsar	7	10
Frank Booker	6	6*
Chris Silva	2	8
Justin Minaya	2	2
Felipe Haase	2	2
Hassani Gravett	1	2
David Beatty	2	2
Kory Holden	1	1*
Khadim Gueye	1	1

Double-Figure Scoring	'17-18	Career
Chris Silva	12	40
Frank Booker	9	21
Justin Minaya	6	6
Maik Kotsar	5	15
Wesley Myers	4	27
Felipe Haase	4	4
Hassani Gravett	3	6
David Beatty	2	2
Kory Holden	1	44
Wes Myers	1	1*

20+ points	'17-18	Career
Chris Silva	3	3
Frank Booker	1	2

30+ points	'17-18	Career
-	-	-

Double-Figure Rebounding	'17-18	Career
Chris Silva	5	12
Felipe Haase	1	1

5+ assists	'17-18	Career
Hassani Gravett	4	6
Wes Myers	2	3
Maik Kotsar	1	1

3+ steals	'17-18	Career
Frank Booker	3	4
Maik Kotsar	2	4
Hassani Gravett	1	1

2+ blocks	'17-18	Career
Chris Silva	7	33
Maik Kotsar	3	8

Double-Doubles	'17-18	Career
Chris Silva	4	9
Felipe Haase	1	1

* indicates at South Carolina

Dunks	'17-18	Career
Chris Silva	14	57
Maik Kotsar	2	4
Evan Hinson	1	1
David Beatty	1	1
Jason Cudd	1	1

Miscellaneous

Largest Halftime Lead	
SC	26, vs. UTEP (Nov. 17, 2017)
Opp	12, Missouri (Jan. 3, 2018)
Smallest Halftime Lead	
SC	1, vs. Western Michigan (Nov. 19, 2017)
Opp	1, twice, last at Ole Miss (Dec. 31, 2017)
Fewest Points In First Half	
SC	23, vs. Illinois State (Nov. 16, 2017)
Opp	24, last, vs. UTEP (Nov. 17, 2017)
Most Points In First Half	
SC	50, vs. UTEP (Nov. 17, 2017)
Opp	47, Coastal Carolina (Dec. 9, 2017)
Fewest Points In Second Half	
SC	22, vs. Clemson (Dec. 19, 2017)
Opp	20, Limestone (Dec. 27, 2017)
Most Points In Second Half	
SC	45, 2x, last vs. Vanderbilt (Jan. 6, 2018)
Opp	43, at Ole Miss (Dec. 31, 2017)
Most Points in Overtime	
SC	-
Opp	-
Largest Margin of Victory	
SC	29, vs. Limestone (Dec. 27, 2017)
Opp	16, 2x, last vs. Clemson (Dec. 19, 2017)
Smallest Margin of Victory	
SC	2, vs. Coastal Carolina (Dec. 9, 2017)
Opp	4, Illinois State (Nov. 16, 2017)

2017-18 GAME-BY-GAME

	Date	Result	FG-A	Pct	3FG-A	Pct	FT-A	Pct	O-D-Total	PF	Pts	A	TO	Blk	Stl	Min	Half
at Wofford			17-49	.347	6-19	.316	12-16	.750	8-20-28	16	52	7	13	0	3	200	24
South Carolina	Nov. 10, 2017	W, 73-52	25-54	.463	11-23	.478	12-16	.750	12-28-40	17	73	17	14	3	5	200	33
Western Michigan			21-58	.362	5-21	.238	13-25	.520	8-24-30	24	60	12	11	6	10	200	29
South Carolina	Nov. 13, 2017	W, 78-60	26-57	.456	9-23	.391	17-28	.607	13-33-46	18	78	12	14	3	4	200	38
Illinois State &			18-50	.360	5-16	.313	28-39	.718	5-37-42	20	69	13	14	2	8	200	32
South Carolina	Nov. 16, 2017	L, 69-65	18-61	.295	9-32	.281	20-60	.667	12-33-45	32	65	14	13	4	3	200	23
UTEP &			19-45	.422	5-13	.385	13-20	.650	6-21-27	24	56	12	23	6	8	200	24
South Carolina	Nov. 17, 2017	W, 80-56	27-58	.466	8-24	.333	18-23	.783	13-23-36	20	80	19	17	2	8	200	50
Western Michigan &			21-44	.477	8-21	.381	16-21	.762	6-24-30	24	66	9	22	1	9	200	34
South Carolina	Nov. 19, 2017	W, 79-66	26-57	.456	8-24	.333	19-30	.633	12-21-33	19	79	13	12	3	8	200	35
at FIU			22-53	.415	4-17	.235	13-21	.619	8-17-25	18	61	8	17	6	10	200	36
South Carolina	Nov. 27, 2017	W, 78-61	32-61	.525	8-22	.364	6-12	.500	13-27-40	15	78	22	19	3	8	200	38
vs. Temple #			29-60	.483	4-17	.235	14-21	.667	15-22-37	13	76	11	14	8	12	200	38
South Carolina	Nov. 30, 2017	L, 76-60	22-58	.379	6-21	.386	10-12	.833	13-20-33	14	60	9	17	4	7	200	27
UMass			27-59	.458	12-26	.462	4-5	.800	5-21-26	28	70	13	17	0	3	200	35
South Carolina	Dec. 2, 2017	W, 76-70	28-55	.509	3-15	.200	17-29	.586	8-28-36	12	76	14	15	1	11	200	34
Wyoming			19-56	.339	6-25	.240	20-26	.769	7-27-34	22	64	14	18	3	7	200	25
South Carolina	Dec. 6, 2017	W, 80-64	28-62	.452	8-23	.348	16-29	.552	10-33-43	21	80	17	17	4	7	200	25
Coastal Carolina			29-63	.460	10-24	.417	10-13	.469	13-20-33	25	78	17	15	2	8	200	47
South Carolina	Dec. 9, 2017	W, 80-78	25-55	.455	8-20	.400	22-31	.710	12-19-31	13	80	14	14	4	6	200	47
at Clemson			20-46	.435	8-20	.400	16-24	.667	9-25-34	9	64	8	15	8	9	200	31
South Carolina	Dec. 19, 2017	L, 64-48	19-54	.352	2-16	.125	8-10	.800	12-19-31	17	48	3	14	4	3	200	26
Limestone			13-52	.250	6-22	.273	13-29	.448	10-28-38	17	5	4	17	4	7	200	25
South Carolina	Dec. 27, 2017	W, 74-45	26-68	.382	8-21	.381	14-20	.700	15-37-52	21	74	14	12	4	3	200	34
at Ole Miss*			20-49	.408	8-21	.381	26-33	.788	4-26-30	23	74	15	8	7	9	200	31
South Carolina	Dec. 31, 2017	L, 74-69	22-58	.379	8-20	.400	17-26	.654	14-29-43	21	69	16	14	4	2	200	30
Missouri*			23-49	.469	14-24	.583	19-24	.792	8-23-31	26	79	15	13	8	7	200	39
South Carolina	Jan. 3, 2018	L, 79-68	22-57	.386	5-18	.278	19-26	.731	13-19-32	22	68	8	11	8	4	200	27
Vanderbilt*			19-54	.352	8-29	.276	14-20	.700	9-25-34	31	60	10	19	4	7	200	28
South Carolina	Jan. 6, 2018	W, 71-60	21-54	.389	4-14	.286	25-36	.641	11-30-41	17	71	8	12	4	7	200	26

& - indicates Puerto Rico Tip-Off at Myrtle Beach (Myrtle Beach, S.C./HTC Center) | # - indicates Under Armour Reunion (New York City/Madison Square Garden) | * - SEC contest



SOUTH CAROLINA GAMECOCKS

OVERALL: 10-5; SEC: 1-2; HOME: 6-1; AWAY: 2-2; NEUTRAL: 2-2

DATE	OPP.	W/L	SCORE	RECORD (SEC)	POINTS	REBOUNDS	ASSISTS	BLOCKS	STEALS	ATTENDANCE
11/10/17	at Wofford	W	73-52	1-0 (0-0)	Kotsar (13)	Silva (10)	Kotsar (4)	Silva (2)	Silva (2)	3,400
11/13/17	Western Mich.	W	78-60	2-0 (0-0)	Gravett (15)	Silva (10)	Haase (3)	3 with 1	Kotsar (2)	12,136 (paid)
11/16/17	vs. Illinois St. &	L	69-65	2-1 (0-0)	3 with 10	Gravett (9)	Gravett (5)	Silva (3)	Kotsar (2)	700
11/17/17	vs. UTEP &	W	80-56	3-1 (0-0)	Silva (15)	Silva/Haase (7)	Gravett (9)	Silva (2)	Kotsar (2)	978
11/19/17	vs. West. Mich. &	W	79-66	4-1 (0-0)	Silva/Myers (14)	3 with 5	Gravett (6)	Minaya (2)	Kotsar/Booker (2)	2,119
11/27/17	at FIU	W	78-61	5-1 (0-0)	Silva (26)	Silva/Gravett (10)	Gravett (7)	3 with 1	Booker/Kotsar (3)	1,335
11/30/17	vs. Temple #	L	76-60	5-2 (0-0)	Beatty (13)	Silva (9)	3 with 2	Silva (2)	Minaya/Haase (2)	6,081
12/2/17	UMass	W	76-70	6-2 (0-0)	Minaya (17)	Haase (10)	Gravett (4)	Haase (1)	Kotsar/Gravett (3)	10,832 (paid)
12/6/17	Wyoming	W	80-64	7-2 (0-0)	Silva (19)	Silva (10)	Haase/Myers (3)	4 with 1	Booker (3)	10,205 (paid)
12/9/17	Coastal Carolina	W	80-78	8-2 (0-0)	Booker (19)	Silva (9)	Gravett (4)	Silva (3)	Silva/Booker (2)	11,734 (paid)
12/19/17	at Clemson	L	64-48	8-3 (0-0)	Silva (12)	Silva (9)	3 with 1	Kotsar (2)	3 with 1	8,031
12/27/17	Limestone	W	74-45	9-3 (0-0)	Booker (17)	Haase (8)	Myers (6)	Kotsar (2)	3 with 1	11,305 (paid)
12/31/17	at Ole Miss*	L	74-69	9-4 (0-1)	Silva/Booker (21)	Silva (13)	Myers (5)	Silva (2)	Beatty (2)	5,849
1/3/18	Missouri*	L	79-68	9-5 (0-2)	Silva (18)	Silva/Booker (5)	3 with 2	Kotsar (3)	Booker (2)	9,846 (paid)
1/6/18	Vanderbilt*	W	71-60	10-5 (1-2)	Silva (27)	Silva (8)	Haase (2)	4 with 1	Booker (3)	11,391 (paid)

& - indicates Puerto Rico Tip-Off at Myrtle Beach (Myrtle Beach, S.C./HTC Center) | # - indicates Under Armour Reunion (New York City/Madison Square Garden) | * - indicates SEC contest

STARTING LINEUPS

OPPONENT	GUARD	GUARD	GUARD/FORWARD	FORWARD	FORWARD	RECORD
at Wofford	Gravett	Booker	Minaya	Kotsar	Silva	1-0
Western Michigan	Gravett	Booker	Minaya	Kotsar	Silva	2-0
vs. Illinois State &	Gravett	Booker	Minaya	Kotsar	Silva	2-1
vs. UTEP &	Gravett	Booker	Minaya	Kotsar	Silva	3-1
vs. Western Michigan &	Gravett	Booker	Minaya	Kotsar	Silva	4-1
at FIU	Gravett	Booker	Minaya	Kotsar	Silva	5-1
vs. Temple #	Gravett	Booker	Minaya	Kotsar	Silva	5-2
UMass	Gravett	Booker	Minaya	Kotsar	Silva	6-2
Wyoming	Gravett	Booker	Minaya	Kotsar	Silva	7-2
Coastal Carolina	Gravett	Booker	Minaya	Kotsar	Silva	8-2
at Clemson	Gravett	Booker	Minaya	Kotsar	Silva	8-3
Limestone	Gravett	Booker	Minaya	Kotsar	Silva	9-3
at Ole Miss*	Myers	Booker	Minaya	Kotsar	Silva	0-1
Missouri*	Myers	Booker	Minaya	Kotsar	Silva	0-2
Vanderbilt*	Myers	Hinson	Minaya	Kotsar	Silva	1-0

& - indicates Puerto Rico Tip-Off at Myrtle Beach (Myrtle Beach, S.C./HTC Center) | # - indicates Under Armour Reunion (New York City/Madison Square Garden) | * - indicates SEC contest

GAMECOCK SUPERLATIVES UNDER MARTIN

Most Field Goals Made

- 39, vs. High Point (March 15, 2016)
- 37, vs. Hofstra (Nov. 22, 2015)
- 35, vs. Marquette (March 17, 2017)
35, vs. Lander (Dec. 27, 2016)
- 34, vs. Lipscomb (Nov. 27, 2015)
34, vs. Marshall (Dec. 30, 2013)

Most Field Goals Attempted

- 88, vs. Alabama (Feb. 7, 2017)
73, vs. Georgia (March 3, 2016)
- 72, vs. Oral Roberts (Nov. 16, 2015)
- 70, vs. Texas A&M (Jan. 7, 2017)
- 71, vs. SC State (Jan. 5, 2013)

Highest Field Goal Percent

- 60.0 (39-65) vs. High Point (March 15, 2016)
- 58.7 (27-46) vs. Holy Cross (Nov. 13, 2016)
- 58.3 (28-48) vs. Saint Mary's (Dec. 22, 2013)
- 57.7 (30-52) vs. Arkansas (Jan. 26, 2013)
- 56.4 (22-39) vs. Missouri State (Nov. 24, 2012)

Most 3-Point Field Goals Made

- 15, vs. Auburn (Jan. 24, 2017)
- 13, vs. Rider (Nov. 19, 2012)
- 12, vs. Holy Cross (Nov. 13, 2016)
12, at Texas A&M (Feb. 6, 2016)
- 11, vs. Wofford (Nov. 10, 2017)
11, vs. Georgia (Feb. 4, 2017)
11, vs. Auburn (March 12, 2014)

Most 3-Point Field Goals Attempted

- 32, vs. Illinois State (Nov. 16, 2017)
31, vs. Alabama (Feb. 7, 2017)
31, vs. Mississippi State (March 13, 2013)
- 30, at Ole Miss (March 4, 2017)
30, at Alabama (Feb. 24, 2015)
- 29, vs. USC Upstate (Dec. 19, 2013)

Highest 3-Point Field Goal Percentage (min. 10 attempts)

- 73.3 (11-15) vs. Auburn (March 12, 2014)
- 58.3 (7-12) vs. Arkansas (Jan. 26, 2013)
- 57.7 (15-26) vs. Auburn (Jan. 24, 2017)
- 57.1 (12-21) at Texas A&M (Feb. 6, 2016)
57.1 (8-14) at Georgia (Jan. 22, 2014)

Most Free Throws Made

- 46, vs. Memphis (Jan. 2, 2016)
- 35, vs. Alabama (Feb. 7, 2017)
- 30, vs. Arkansas (March 13, 2014)
- 29, vs. Norfolk State (Nov. 14, 2015)
- 28, vs. Alabama (Jan. 30, 2016)
28, vs. NC A&T (Dec. 30, 2014)
28, vs. Mississippi State (March 6, 2013)
28, at LSU (Jan. 16, 2013)

Most Free Throws Attempted

- 63, vs. Memphis (Jan. 2, 2016)
- 50, vs. Alabama (Feb. 7, 2017)
46, vs. Alabama (Jan. 30, 2016)
- 42, vs. Norfolk State (Nov. 14, 2015)
- 41, vs. Mississippi State (Jan. 26, 2016)
41, vs. Arkansas (March 13, 2014)

Highest Free Throw Percentage (min. 10 attempts)

- 93.8 (15-16) vs. Holy Cross (Nov. 13, 2016)
- 93.3 (14-15) vs. Tennessee (Jan. 20, 2015)
- 92.9 (13-14) at Georgia (Feb. 17, 2015)
- 92.3 (12-13) at Tennessee (March 7, 2015)
- 86.4 (19-22) at Florida (Feb. 21, 2017)

Most Offensive Rebounds

- 26, vs. Vanderbilt (Feb. 13, 2014)
- 24, at St. John's (Nov. 29, 2012)
- 23, vs. Alabama (Feb. 7, 2017)
- 21, vs. Akron (Nov. 23, 2014)
21, at Mississippi State (March 8, 2014)
21, at Clemson (Nov. 17, 2013)

Most Defensive Rebounds

- 38, vs. Oklahoma State (Dec. 6, 2014)
38, vs. Longwood (Nov. 9, 2013)
- 37, vs. Limestone (Dec. 27, 2017)
35, vs. Memphis (Jan. 2, 2016)
- 34, vs. Vanderbilt (Jan. 9, 2016)
34, vs. Western Carolina (Nov. 30, 2015)

Most Total Rebounds

- 53, vs. Memphis (Jan. 2, 2016)
- 52, vs. Limestone (Dec. 27, 2017)
52, vs. Alabama (Feb. 7, 2017)
- 51, vs. Mississippi State (Jan. 26, 2016)
51, vs. Western Carolina (Nov. 30, 2015)

Most Personal Fouls

- 33, at Georgia (Feb. 22, 2014)
- 32, vs. Illinois State (Nov. 16, 2017)
32, vs. Marshall (Dec. 30, 2013)
- 31, at Texas A&M (Jan. 15, 2014)
- 30, at Memphis (Dec. 30, 2016)
30, at Auburn (Feb. 26, 2014)

Most Points

- 98, vs. Auburn (Jan. 24, 2017)
- 94, vs. LSU (Feb. 10, 2016)
94, vs. Hofstra (Nov. 22, 2015)
- 93, vs. Marquette (March 17, 2017)
- 92, vs. SC State (Nov. 18, 2016)
92, vs. Lipscomb (Nov. 27, 2015)
92, vs. Marshall (Dec. 30, 2013)

Fewest Points

- 36, at Florida (Jan. 30, 2012)
- 43, at Kentucky (Feb. 14, 2015)
43, vs. Kentucky (Jan. 24, 2015)
- 44, vs. Tennessee (March 14, 2014)
- 46, vs. Florida (March 4, 2014)
46, vs. LSU (Feb. 14, 2013)

Most Assists

- 25, vs. High Point (March 15, 2016)
- 24, vs. Lipscomb (Nov. 27, 2015)
- 23, vs. Auburn (Jan. 24, 2017)
- 22, at FIU (Nov. 27, 2017)
22, at Texas A&M (Feb. 6, 2015)
22, vs. Rider (Nov. 19, 2012)

Fewest Turnovers

- 5, vs. Gonzaga (April 1, 2017)
6, vs. Texas A&M (Jan. 7, 2017)
6, vs. Kentucky (March 1, 2014)
- 7, at USF (Dec. 17, 2016)
- 7, vs. Mississippi State (Feb. 28, 2015)
7, at Georgia (Feb. 17, 2015)
7, vs. Georgia (Feb. 22, 2014)
7, vs. Akron (Dec. 28, 2013)
7, at Kentucky (Feb. 5, 2013)
7, vs. Vanderbilt (Jan. 19, 2013)

Most Blocks

- 10, vs. Lander (Dec. 27, 2016)
10, vs. High Point (March 15, 2016)
10 vs. UNC Asheville (Nov. 26, 2014)
- 9, vs. SC State (Nov. 18, 2016)
9, at Georgia (Feb. 2, 2016)
9, vs. Drexel (Dec. 15, 2015)
9, vs. Coker (Dec. 21, 2014)

Most Steals

- 13, vs. FIU (Dec. 4, 2016)
13, vs. Francis Marion (Dec. 30, 2015)
13, at Marshall (Dec. 1, 2014)
- 12, at Tennessee (Jan. 11, 2017)
12, vs. Syracuse (Nov. 26, 2016)
12, vs. USF (Dec. 5, 2015)
12, vs. Lipscomb (Nov. 27, 2015)
12, vs. Ole Miss (March 12, 2015)
12, vs. UNC Asheville (Nov. 26, 2014)

Most Points By Opponent

- 97, at Georgia (Jan. 22, 2014)
- 90, vs. Alabama (Feb. 7, 2017)
90, vs. Missouri (Feb. 28, 2013)
- 89, vs. Kentucky (Feb. 13, 2016)
89, at St. John's (Nov. 29, 2012)

Fewest Point By Opponent

- 44, vs. Longwood (Nov. 9, 2013)
- 45, vs. Limestone (Dec. 27, 2017)
45, vs. Akron (Dec. 28, 2013)
45, vs. Cornell (Nov. 20, 2014)
45, vs. Clemson (Dec. 19, 2014)

Most Field Goals Made By Opponent

- 33, at St. John's (Nov. 29, 2012)
- 32, vs. Missouri (Feb. 28, 2013)
- 31, vs. Kentucky (Feb. 13, 2016)
- 30, vs. Arkansas (Feb. 15, 2017)
30, vs. Alabama (Feb. 7, 2017)
30, vs. Georgia Tech (March 21, 2016)
30, vs. Arkansas (March 5, 2015)

Fewest Field Goals Made By Opponent

- 10, vs. Michigan (Nov. 23, 2016)
- 11, vs. Georgia (Jan. 31, 2015)
- 13, vs. Limestone (Dec. 27, 2017)
13, vs. Akron (Dec. 28, 2013)
13, vs. Longwood (Nov. 9, 2013)

Highest Opponent Field Goal Percent

- 69.6 (32-46) vs. Missouri (Feb. 28, 2013)
- 61.4 (27-44) at Kentucky (Feb. 5, 2013)
- 58.5 (24-41) vs. Auburn (Jan. 12, 2013)
- 58.3 (28-48) at Kentucky (Jan. 21, 2017)
- 58.1 (25-43) vs. Georgia (Feb. 2, 2013)

Most Rebounds By Opponent

- 62, vs. Alabama (Feb. 7, 2017)
- 49, vs. Seton Hall (Dec. 12, 2016)
49, vs. LSU (Feb. 14, 2013)
- 47, at Georgia (Feb. 23, 2013)
- 46, five times

Fewest Rebounds By Opponent

- 16, vs. Holy Cross (Nov. 13, 2016)
- 20, vs. NC A&T (Dec. 30, 2014)
- 22, vs. Drexel (Dec. 15, 2015)
22, vs. Morgan State (Nov. 16, 2012)
- 23, vs. Hofstra (Nov. 22, 2015)
23, vs. Alabama (Jan. 13, 2015)
23, vs. Manhattan (Dec. 22, 2012)
23, vs. Rider (Nov. 19, 2012)

ON THE BENCH



> PERRY CLARK, ASSISTANT COACH

- > Fifth season on staff at South Carolina
- > Former head coach at Tulane, Miami (Fla.) and Texas A&M-Corpus Christi
- > Has over 30 years of coaching experience
- > Has coached 19 players who were drafted or have gone on to play in the NBA, including Gamecock Sindarius Thornwell



> CHUCK MARTIN, ASSISTANT COACH

- > Is in his first season on staff at Carolina after serving as an assistant for the past three seasons at Indiana
- > Has over 15 years of coaching experience at the Division I level
- > Was the head coach at Marist for five years (2008-13)
- > Played collegiately at Champlain Junior College, before finishing his career at Monmouth



> BRUCE SHINGLER, ASSISTANT COACH

- > Is in his second season on staff with the Gamecocks
- > Prior to time at Carolina, was an assistant for four seasons at Towson
- > Played collegiately at St. Augustine's College
- > Prior to time in college, coached AAU, sending over 40 of his players to Division I institutions



> ANDY ASSALEY, DIRECTOR OF OPERATIONS

- > Enters his sixth season at Carolina, and his 11th season with Martin
- > Has over 20 years of experience working in college basketball
- > A graduate of Cincinnati



> SCOTT GREENAWALT, STRENGTH AND CONDITIONING COACH

- > Enters his sixth season with the Gamecocks and his 11th with Martin
- > Has coached over 10 all-conference players, including Michael Beasley (Kansas State) and Sindarius Thornwell (Carolina)
- > Has helped train numerous professional athletes, such as Kevin Youkilis, former MLB player
- > Played football at Muskingum College in Ohio



> MARK RODGER, ATHLETIC TRAINER

- > In his 12th season with the Gamecocks
- > Native of Berlin, Germany, and a graduate of the University of Buffalo



> DOUG EDWARDS, DIRECTOR OF PLAYER DEVELOPMENT

- > Is in his sixth season on staff at Carolina
- > Former standout at Florida State, and was the 15th overall pick in the 1993 NBA Draft by the Atlanta Hawks
- > Brother, Allen, is the head coach at Wyoming



> JAY GIBBONS, VIDEO COORDINATOR

- > Enters his third season on staff with the Gamecocks
- > Prior to his time at Carolina, was an assistant coach at Savannah State
- > Played collegiately at Clayton State, where he helped his team reach two NCAA D-II Final Four's



JARETT GERALD
Special Asst. to the Head Coach



DUSHAWN DAVIS
Director of Social Media



JOHN REYNOLDS
Administrative Assistant



BRIAN STEELE
Graduate Student Manager



TEMARCUS BLANTON
Student Assistant Coach



JUSTIN MCKIE
Student Assistant Coach



EMILY MILES
Director of Communications and Public Relations



73
52
GAME 1 (1-0)
 Spartanburg, S.C.
 Jerry Richardson Indoor Stadium
 Nov. 10, 2017
 2017-18 Season Opener

SPARTANBURG, S.C. (AP) - Maik Kotsar had 13 points and Frank Booker added 12 off three 3-pointers in a 73-52 rout of Wofford - the Gamecocks' 17th straight opening-game victory Friday night.

South Carolina (1-0) spoiled the debut of Wofford's glittering Jerry Richardson Indoor Stadium, a 3,400-seat arena funded by Richardson, owner of the Carolina Panthers and a Wofford alumnus.

Wofford (0-1) kept things tight most of the first half and trailed 25-22 on Derrick Brooks' jumper with 3:15 left in the opening half. That's when the Gamecocks took control with a 20-2 run that spanned both periods. Booker and fellow first-year player Wesley Myers had 3s in the run. When Hassani Gravett closed the surge with one more 3, South Carolina led 45-24.

Freshman Felipe Haase and graduate transfer Myers added 10 points each for the Gamecocks, who returned just two starters from the team that that made it to the program's first Final Four a year ago. Chris Silva, along with Kotsar, the only starters back from the NCAA Tournament run, had nine points and a team-best 10 rebounds.

Fletcher Magee had 17 points, 15 in the opening half, to lead Wofford.



78
60
GAME 2 (2-0)
 Columbia, S.C.
 Colonial Life Arena
 Nov. 13, 2017
 Final Four banner unveiled pre-game

COLUMBIA, S.C. (AP) - South Carolina doubled down on a season opening victory, claiming a 78-60 home win Monday night over Western Michigan in its second encounter.

The Gamecocks managed to get a bit of breathing room late in the first half, opening a nine-point lead at the break. They remained on top throughout the second half, gradually increasing the lead.

The inside duo of Chris Silva and Maik Kotsar dominated action inside, allowing USC to connect on 26 of 57 field goals, while holding Western Michigan to 21 of 58.

Despite its statistical dominance, South Carolina watched a 17-point lead cut to nine with 7:50 remaining. The Gamecocks had an answer for each Western Michigan run, however.

While the inside duo was responsible for obtaining the lead, point guard Hassani Gravett hit three late 3-pointers to allow South Carolina's advantage to grow to as much as 19.

He led the Gamecocks in scoring with 15. Frank Booker followed with 14, while Silva and Kotsar each scored 10 and hauled in a combined 13 rebounds.

Western Michigan's Thomas Wilder led all scorers with 21, earning most of his points driving to the basket. Bryce Moore and Josh Davis followed with 12 and 11 points respectively.



65
69
GAME 3 (2-1)
 Conway, S.C.
 HTC Center
 Nov. 16, 2017
 Puerto Rico Tip-Off at Myrtle Beach

CONWAY, S.C. (AP) - Milik Yarbrough had 18 points, six rebounds and six assists to help Illinois State beat South Carolina 69-65 in Thursday's opening game of the relocated Puerto Rico Tip-Off.

Keyshawn Evans added 17 points for the Redbirds (1-1), who frustrated the cold-shooting Gamecocks with their active zone defense and never trailed. Illinois State shot just 36 percent, but made 28 free throws - with 14 from Yarbrough.

Illinois State led by as many as 12 points before halftime and saw the Gamecocks rally to twice tie it before holding on down the stretch. Evans hit a free throw with 4 seconds left to make it a two-possession game and seal the win.

Hassani Gravett had 10 points, nine rebounds and five assists for the Gamecocks (2-1), who shot just 30 percent.

The tournament was set for the coastal city of Fajardo, Puerto Rico, but damage from Hurricane Maria forced it to Coastal Carolina in Conway.



GAME 1

Official Basketball Box Score - Game Totals - Final Statistics
South Carolina vs Wofford
 11/10/17 7:00 PM at Spartanburg, S.C.

#	Player	Total			3-Ptr			Rebounds			PF	TP	A	TO	Bk	Stl	Min
		FG	FGA	FT	FTA	Off	Def	Total									
02	GRAVETT, Hassani	2-7	1-2	0-0	0	2	2	0	5	3	0	0	0	0	0	25	
05	BOOKER, Frank	4-6	3-5	1-2	0	0	0	1	12	0	0	0	0	0	1	25	
10	MINAYA, Justin	2-5	1-2	1-1	2	2	4	1	6	2	2	1	0	0	0	24	
21	KOTSAR, Maik	5-10	0-1	3-4	2	1	3	3	13	4	1	0	1	0	25		
30	SILVA, Chris	2-5	0-1	5-6	3	7	10	3	9	2	5	2	2	0	20		
00	BEATTY, David	2-6	2-4	0-0	0	0	0	2	6	2	1	0	0	0	19		
10	HOLDEY, Kory	1-2	0-1	0-0	1	2	3	2	2	2	0	0	0	0	8		
12	GUEYE, Khadim	0-0	0-0	0-0	2	2	4	2	0	0	2	0	0	0	10		
13	HAASE, Felipe	4-6	2-3	0-1	1	4	5	2	10	0	0	0	0	0	23		
14	FAMOUKE DOUMBIA, I.	0-1	0-0	0-0	2	2	4	0	0	0	0	0	0	0	2		
15	MYERS, Wesley	3-6	2-4	2-2	0	3	3	0	10	2	2	0	1	0	17		
20	CORCHIANI, Tommy	0-0	0-0	0-0	0	0	0	0	0	0	0	0	0	0	1		
33	CUDD, Jason	0-0	0-0	0-0	0	0	0	0	0	0	0	0	0	0	1		
Team		1		4		5											
Totals		25-54	11-23	12-16	12	28	40	17	73	17	14	3	5	200			

FG % 1st Half: 11-27 40.7% 2nd half: 14-27 51.9% Game: 25-54 46.3%
 3FG % 1st Half: 7-14 50.0% 2nd half: 4-9 44.4% Game: 11-23 47.8%
 FT % 1st Half: 4-5 80.0% 2nd half: 8-11 72.7% Game: 12-16 75.0%

Wofford 52 • 0-1

#	Player	Total			3-Ptr			Rebounds			PF	TP	A	TO	Bk	Stl	Min
		FG	FGA	FT	FTA	Off	Def	Total									
03	Fletcher Magee	7-17	3-9	0-0	0	3	3	1	17	0	2	0	0	0	0	37	
10	Nathan Hoover	2-7	1-4	4-5	0	1	1	0	9	0	0	0	0	0	29		
31	Donovan Theme-Love	0-2	0-1	0-0	0	0	0	1	0	1	4	0	0	0	19		
33	Cameron Jackson	3-7	0-1	3-6	3	6	9	4	9	0	2	0	1	0	27		
50	Matthew Pegram	3-7	2-2	4-4	2	5	7	4	12	2	0	0	0	0	29		
01	Derrick Brooks	1-3	0-1	0-0	0	1	1	4	2	0	4	0	0	0	19		
05	Storm Murphy	1-4	0-0	1-1	0	0	0	0	3	4	0	0	0	0	21		
12	Dishon Lowery	0-0	0-0	0-0	0	0	0	0	0	0	0	0	0	0	1		
21	Trey Hollowell	0-2	0-1	0-0	0	0	0	1	0	0	0	0	0	0	8		
24	Keve Aluma	0-0	0-0	0-0	0	1	1	1	0	1	0	0	0	0	10		
Team		3		6		6											
Totals		17-49	6-19	12-16	8	20	28	16	52	7	13	0	3	200			

FG % 1st Half: 10-28 35.7% 2nd half: 7-21 33.3% Game: 17-49 34.7%
 3FG % 1st Half: 3-9 33.3% 2nd half: 3-10 30.0% Game: 6-19 31.6%
 FT % 1st Half: 1-3 33.3% 2nd half: 11-13 84.6% Game: 12-16 75.0%

Score by periods	1st	2nd	Total
South Carolina	31	40	73
Wofford	24	28	52

Officials: Karl Hess, Steven Anderson, Rusty Phillips
 Technical Fouls: South Carolina-None, Wofford-None.
 Attendance: 3400

GAME 2

Official Basketball Box Score - Game Totals - Final Statistics
Western Michigan vs South Carolina
 11/13/17 8 p.m. ET at Columbia, S.C. (Colonial Life Arena)

Western Michigan 60 • 1-1

#	Player	Total			3-Ptr			Rebounds			PF	TP	A	TO	Bk	Stl	Min
		FG	FGA	FT	FTA	Off	Def	Total									
23	JONES, Reoqee	1-11	1-6	0-0	0	1	1	2	7	4	1	2	1	2	22		
35	JOHNSON, Brandon	1-4	0-0	0-0	1	1	2	5	2	0	0	0	0	0	12		
50	DUGAN, Seth	3-5	0-0	0-0	1	4	5	1	6	1	3	0	0	0	27		
00	MOORE, Bryce	2-6	2-4	4-8	0	1	1	2	10	2	3	0	3	0	30		
10	WILDER, Thomas	8-16	1-3	6-10	0	3	3	1	23	4	0	0	6	33			
01	FLOWERS, Michael	0-2	0-1	0-0	0	0	0	0	0	0	0	0	0	0	5		
02	MCDERMID, Kyle	0-0	0-0	0-0	0	0	0	0	0	0	0	0	0	0	2		
03	DAVIS, Josh	4-6	1-2	2-2	4	4	8	5	11	0	1	3	0	0	20		
04	PRINTY, Jared	0-0	0-0	0-0	0	0	0	1	0	0	0	0	0	0	6		
12	RANDALL, Jarrin	0-3	0-3	1-3	0	0	0	0	1	0	0	0	0	0	4		
24	IKONGSHU, Adida	0-2	0-0	0-0	1	2	3	5	0	1	1	0	0	0	14		
30	WHITENS, Jason	0-1	0-1	0-0	0	0	0	0	0	0	0	0	0	0	2		
32	CLIFFORD, TJ	0-0	0-0	0-0	0	0	0	0	0	0	0	0	0	0	2		
42	LAMONT, Drake	0-2	0-0	0-2	0	6	6	2	0	0	1	0	0	0	21		
Team		1		2		3											
Totals		21-58	5-21	13-25	8	24	32	24	60	12	11	6	10	200			

FG % 1st Half: 10-27 37.0% 2nd half: 11-31 35.5% Game: 21-58 36.2%
 3FG % 1st Half: 3-12 25.0% 2nd half: 2-9 22.2% Game: 5-21 23.8%
 FT % 1st Half: 6-11 54.5% 2nd half: 7-14 50.0% Game: 13-25 52.0%

South Carolina 78 • 2-0

#	Player	Total			3-Ptr			Rebounds			PF	TP	A	TO	Bk	Stl	Min
		FG	FGA	FT	FTA	Off	Def	Total									
10	MINAYA, Justin	2-8	0-4	1-3	2	3	5	3	5	2	0	0	0	0	22		
21	KOTSAR, Maik	4-10	0-2	2-6	3	3	6	2	10	1	2	1	0	0	29		
30	SILVA, Chris	3-5	1-1	3-4	2	8	10	3	10	1	1	1	1	0	21		
02	GRAVETT, Hassani	4-5	3-3	4-4	0	4	4	2	15	2	2	0	0	0	19		
05	BOOKER, Frank	5-8	3-6	1-3	0	2	2	1	14	0	1	1	0	0	30		
00	BEATTY, David	2-7	1-2	2-2	0	0	0	1	7	2	1	0	1	0	21		
10	HOLDEY, Kory	3-6	0-1	0-0	0	3	3	0	6	1	2	0	0	0	12		
12	GUEYE, Khadim	0-0	0-0	0-0	0	0	0	0	0	0	0	0	0	0	4		
13	HAASE, Felipe	1-3	1-3	4-5	2	7	9	2	7	3	2	0	0	0	25		
14	FAMOUKE DOUMBIA, I.	0-0	0-0	0-0	0	0	0	0	0	0	0	0	0	0	2		
15	MYERS, Wesley	2-5	0-1	0-0	0	2	2	2	4	0	1	0	0	0	12		
25	SCHMITT, Christian	0-0	0-0	0-0	0	0	0	0	0	0	0	0	0	0	1		
33	CUDD, Jason	0-0	0-0	0-0	0	0	0	1	0	1	0	0	0	0	2		
Team		4		1		5											
Totals		26-57	9-23	17-28	13	33	46	18	78	12	14	3	4	200			

FG % 1st Half: 13-30 43.3% 2nd half: 13-27 48.1% Game: 26-57 45.6%
 3FG % 1st Half: 4-10 40.0% 2nd half: 5-13 38.5% Game: 9-23 39.1%
 FT % 1st Half: 8-12 66.7% 2nd half: 9-16 56.3% Game: 17-28 60.7%

Score by periods	1st	2nd	Total
Western Michigan	29	31	60
South Carolina	38	40	78

Officials: Chuck Jones, Terry Moore, Rob Rorke
 Technical Fouls: Western Michigan-None, South Carolina-None.
 Attendance: 12,136
 Unranked game of the Puerto Rico Tip-Off at Myrtle Beach

GAME 3

Official Basketball Box Score - Game Totals - Final Statistics
Illinois State vs South Carolina
 11/16/17 11:30 AM ET at HTC Center (Conway, SC)

Illinois State 69 • 1-1

#	Player	Total			3-Ptr			Rebounds			PF	TP	A	TO	Bk
---	--------	-------	--	--	-------	--	--	----------	--	--	----	----	---	----	----

80
56

GAME 4 (3-1)
 Conway, S.C.
 HTC Center
 Nov. 17, 2017
Puerto Rico Tip-Off at Myrtle Beach

CONWAY, S.C. (AP) - Chris Silva scored 15 points and South Carolina had a dominating first-half performance to beat UTEP 80-56 in Friday's consolation bracket of the relocated Puerto Rico Tip-Off.



The Gamecocks (3-1) struggled in Thursday's loss to Illinois State, but they were much sharper against the Miners (1-2). They built a double-digit lead in the first 6 minutes and shot 55 percent in the first half, leading 50-24 by the break and by 32 after halftime.

Matt Willms scored 18 points for UTEP, which hit shots early but undercut any momentum with a constant stream of turnovers. UTEP committed 16 turnovers in the first half, leading to 21 points for the Gamecocks, and finished with 23.

The Miners lost leading scorer and rebounder Keith Frazier to a first-half injury. He appeared to land on a close-out defender on a 3-pointer and came up grabbing his right ankle with 2:25 left.

79
66

GAME 5 (4-1)
 Conway, S.C.
 HTC Center
 Nov. 19, 2017
Martin's 100th win at Carolina

CONWAY, S.C. (AP) - South Carolina started the relocated Puerto Rico Tip-Off with a clunker. Coach Frank Martin could at least feel better about the way the Gamecocks finished it in the fifth-place game.



Wesley Myers and Chris Silva each scored 14 points, while South Carolina took control after halftime to beat Western Michigan 79-66 on Sunday.

The Gamecocks (4-1) started slow and trailed 13-2 before leading 35-34 at the break. They took over by running off 14 unanswered points during a 17-1 run while holding Western Michigan (2-3) without a basket for nearly 8 1/2 minutes.

That turned a one-point edge into a 57-40 margin on Kory Holden's 3-pointer with 10:02 left, a margin that stayed in double figures the rest of the game for Martin's 100th career win at South Carolina.

"There was a trophy for the team that won at the end, and anytime there's a trophy in place, you want to play for it," Martin said. "We're disappointed we didn't get that opportunity. But once that first game went away and that was no longer an option, then the goal is about your team to continuing to get better because you want your team playing its best in March."

The defensive performance included harassing the Broncos into 22 turnovers that led to 28 points for the Gamecocks, with a tournament-record 10 turnovers coming from Western Michigan leading scorer Thomas Wilder.

It helped that it was the second time the Gamecocks had seen Western Michigan this week. They won 78-60 at home Monday, then won in Conway after the tournament was relocated due to hurricane damage in Puerto Rico.

"I was real happy with the defensive adjustments that our guys executed today," Martin said. "We didn't get back-cut, we sat on some stuff they ran against us when they got layups, so the guys defensively were sharp on that."

Wilder scored 15 points to lead Western Michigan, while Bryce Moore tied a career-high with four 3-pointers and scored 14 points.

"Good physical effort - lost the ball game in an 8-minute stretch," Broncos coach Steve Hawkins said. "That's kind of what it came down to there."

78
61

GAME 6 (5-1)
 Miami, Fla.
 Ocean Bank Convocation Center
 Nov. 27, 2017
Martin's first time coaching at his alma mater

MIAMI. (AP) - Chris Silva scored a career-high 26 points and grabbed 10 rebounds to lead South Carolina to a 78-61 win over FIU on Monday night.

Maik Kotsar scored 16 points, Justin Minaya added 13, and Frank Booker chipped in 12 for South Carolina (5-1) as head coach Frank Martin faced his alma mater for the first time on the road as a head coach. Martin is 3-0 against FIU.

FIU (2-4) was led by Eric Lockett's 21 points.

After hitting a 3 to give the Gamecocks a 38-36 lead going into the break after a wild first half, Booker picked up where he left off, hitting three 3s in the opening minutes of the second half to give South Carolina a 57-38 lead.

Booker's 3 were part of a pivotal 15-0 run that helped lift the Gamecocks to the win.

FIU cut the deficit to 10 points at 68-58 with six minutes left in the game, but were unable to get within single digits.

Both teams played an entertaining first half with each taking a turn at a big run.

South Carolina opened with a 9-0 run capped by an emphatic breakaway dunk by Silva. The Gamecocks' fast start continued, making 9 of their first 11 shots to build a 20-4 lead.

Then, the Golden Panthers went on its run erasing the 16-point deficit with a 27-3 run over the next 8:41.

Trejon Jacob sparked FIU by scoring seven straight points with a layup, a long 3, and a two-handed dunk to cut the deficit to 20-11.

FIU continued its surge and took a 23-22 lead following a 4-point play by Brian Beard Jr. with 8:04 left in the first half. Moments later, Beard Jr. drilled another 3 for a 29-23 advantage.

South Carolina trailed 31-23 before Silva ended the run with a basket.

The Gamecocks committed 12 turnovers and made 1 of 9 shots from the field during the run.

GAME 4

Official Basketball Box Score - Game Totals - Final Statistics
 South Carolina vs UTEP
 11/17/17 10:30 AM ET at HTC Center (Conway, SC)

South Carolina 80 • 3-1

#	Player	Total		3-Ptr		Rebounds		PF	TP	A	T	Blk	Stl	Min		
		FG	FGA	FG	FGA	FT	FTA								Off	Def
10	MINAYA, Justin	4	7	3	5	3	4	2	1	3	1	14	3	3	0	28
21	KOTSAR, Maik	6	10	1	2	1	2	3	1	2	3	14	0	0	0	20
30	SILVA, Chris	3	8	1	2	8	9	3	4	7	4	15	1	4	2	21
02	GRAVETT, Hassani	3	6	0	1	0	0	1	3	4	2	6	9	4	0	13
05	BOOKER, Frank	2	6	1	4	2	2	2	2	1	7	1	4	0	0	25
09	BEATTY, David	1	5	0	3	0	0	2	2	0	2	2	0	0	1	15
01	HOLDEN, Kory	4	5	1	2	0	0	0	0	1	1	11	2	1	0	16
12	GUEYE, Khadim	0	0	0	0	0	0	0	0	0	0	0	0	0	0	2
13	HAASE, Felipe	3	7	1	3	0	0	2	5	7	2	7	0	0	0	24
14	FAMOUKE DOUMBIA, I.	0	0	0	0	0	0	0	0	0	0	0	0	0	0	3
15	MYERS, Wesley	1	2	0	1	0	0	3	3	1	2	1	1	0	1	14
25	SCHMITT, Christian	0	1	0	1	0	0	0	0	0	0	0	0	0	0	3
33	CUDD, Jason	0	1	0	0	2	2	1	2	3	2	0	0	0	0	6
	Team															
	Totals	27	58	8	24	18	23	13	23	36	20	80	19	17	2	8

FG % 1st Half: 17-31 54.8% 2nd Half: 10-27 37.0% Game: 27-58 46.6%
 3FG % 1st Half: 5-13 38.5% 2nd Half: 3-11 27.3% Game: 8-24 33.3%
 FT % 1st Half: 11-13 84.6% 2nd Half: 7-10 70.0% Game: 18-23 78.3%

UTEP 56 • 1-2

#	Player	Total		3-Ptr		Rebounds		PF	TP	A	T	Blk	Stl	Min		
		FG	FGA	FG	FGA	FT	FTA								Off	Def
01	THOMAS, Paul	0	3	0	1	2	2	0	0	0	4	2	2	1	0	14
04	WILLMS, Matt	6	10	0	0	6	9	2	4	6	3	18	1	3	1	32
02	HARRIS, Omega	4	7	1	2	1	2	0	4	4	3	10	3	4	0	25
03	GILYARD, Evan	2	4	1	2	2	0	0	0	1	7	2	5	0	3	22
25	FRAZIER, Keith	3	5	1	3	0	0	1	1	1	7	2	1	0	0	14
04	SMITH, Tirus	0	4	0	1	2	1	4	5	1	0	2	0	0	1	13
05	WADE, Trey	3	6	1	3	0	1	1	2	3	7	1	0	4	0	23
11	FLAGGERT, Jake	0	0	0	0	0	0	0	0	0	2	0	0	0	0	12
13	OSBORNE, Isaiah	1	4	1	2	1	2	2	1	4	0	1	1	1	24	
15	MAGEE, Kobe	0	1	0	0	0	0	2	0	0	0	1	0	0	15	
21	TOUCHET, Trey	0	1	0	0	0	0	0	0	1	1	3	0	0	6	
	Team															
	Totals	19	45	5	13	13	20	6	21	27	24	56	12	23	6	8

FG % 1st Half: 9-21 42.9% 2nd Half: 10-24 41.7% Game: 19-45 42.2%
 3FG % 1st Half: 3-8 37.5% 2nd Half: 2-5 40.0% Game: 5-13 38.5%
 FT % 1st Half: 3-5 60.0% 2nd Half: 10-15 66.7% Game: 13-20 65.0%

Officials: Kelly Self, Lee Cassell, Jose Carrion
 Technical fouls: South Carolina-None. UTEP-None.
 Attendance: 987
 Game 5 of the Puerto Rico Tip-Off at Myrtle Beach

Score by periods	1st	2nd	Total
South Carolina	50	30	80
UTEP	24	32	56

Points	In	Off	2nd	Fast	Bench
SC	Paint	T/O	Chance	Break	
SC	28	26	14	13	24
UTEP	20	15	4	2	17

Last FG - SC 2nd-01:49, UTEP 2nd-00:45.
 Largest lead - SC by 32 2nd-12:54, UTEP None.
 SC led for 39:35, UTEP led for 00:00. Game was tied for 00:25.

GAME 5

Official Basketball Box Score - Game Totals - Final Statistics
 South Carolina vs Western Michigan
 11/19/17 2:00 PM ET at HTC Center (Conway, SC)

South Carolina 79 • 4-1

#	Player	Total		3-Ptr		Rebounds		PF	TP	A	T	Blk	Stl	Min		
		FG	FGA	FG	FGA	FT	FTA								Off	Def
10	MINAYA, Justin	4	9	1	4	0	0	1	2	3	1	9	0	2	2	33
21	KOTSAR, Maik	3	7	0	0	0	3	1	3	4	3	6	0	1	1	29
30	SILVA, Chris	4	5	0	0	6	8	3	2	5	3	14	2	0	0	25
02	GRAVETT, Hassani	2	8	1	4	4	8	0	5	5	1	9	6	2	0	27
05	BOOKER, Frank	4	10	3	9	0	0	0	0	0	1	11	0	2	0	19
00	BEATTY, David	0	1	0	1	0	0	1	0	1	2	0	1	0	0	5
01	HOLDEN, Kory	1	3	1	1	3	4	1	0	1	3	6	1	0	0	9
13	HAASE, Felipe	3	5	2	2	1	4	5	3	10	1	2	0	1	0	26
15	MYERS, Wesley	5	9	0	1	4	5	2	14	2	2	2	0	1	27	
	Team															
	Totals	26	57	8	24	19	30	12	21	33	19	79	13	12	3	8

FG % 1st Half: 14-28 50.0% 2nd Half: 12-29 41.4% Game: 26-57 45.6%
 3FG % 1st Half: 4-10 40.0% 2nd Half: 4-14 28.6% Game: 8-24 33.3%
 FT % 1st Half: 3-10 30.0% 2nd Half: 16-20 80.0% Game: 19-30 63.3%

Western Michigan 66 • 2-3

#	Player	Total		3-Ptr		Rebounds		PF	TP	A	T	Blk	Stl	Min		
		FG	FGA	FG	FGA	FT	FTA								Off	Def
03	DAVIS, Josh	2	7	1	3	3	4	1	5	6	4	8	2	1	0	28
35	JOHNSON, Brandon	2	5	0	1	4	5	4	4	0	2	0	0	0	0	28
00	MOORE, Bryce	4	10	4	9	2	2	0	1	1	2	14	1	1	0	34
10	WILDER, Thomas	5	7	0	1	7	2	3	4	15	3	10	1	3	34	
01	FLOWERS, Michael	3	6	2	3	2	2	0	0	2	0	2	0	0	16	
21	JONES, Reggie	2	4	0	0	0	2	0	2	0	5	1	3	0	17	
24	IKONGSHUKE, Aidia	0	0	0	0	0	0	3	3	1	0	0	0	0	3	
42	LAMONT, Drake	2	3	0	0	3	4	2	4	7	0	2	0	0	22	
	Team															
	Totals	21	44	8	21	16	21	6	24	30	24	66	9	22	1	9

FG % 1st Half: 12-24 50.0% 2nd Half: 9-20 45.0% Game: 21-44 47.7%
 3FG % 1st Half: 3-9 33.3% 2nd Half: 5-12 41.7% Game: 8-21 38.1%
 FT % 1st Half: 7-8 87.5% 2nd Half: 9-13 69.2% Game: 16-21 76.2%

Officials: Kipp Kissinger, Jeff Malshaw, Rick O'Neill
 Technical fouls: South Carolina-None. Western Michigan-DAVIS, Josh.
 Attendance:
 Game 10 of the Puerto Rico Tip-Off at Myrtle Beach
 5th Place Game

Score by periods	1st	2nd	Total
South Carolina	35	44	79
Western Michigan	34	32	66

Points	In	Off	2nd	Fast	Bench
SC	Paint	T/O	Chance	Break	
SC	36	28	14	11	30
WMU	20	6	5	5	22

Last FG - SC 2nd-03:38, WMU 2nd-00:35.
 Largest lead - SC by 18 2nd-03:38, WMU by 11 1st-15:20.
 SC led for 25:14, WMU led for 11:18. Game was tied for 03:27.

GAME 6

Official Basketball Box Score - Game Totals - Final Statistics
 South Carolina vs FIU
 11/27/17 7:00 p.m. at Ocean Bank Convocation Ctr (Miami, Fla.)

South Carolina 78 • 5-1

#	Player	Total		3-Ptr		Rebounds		PF	TP	A	T	Blk	Stl	Min
		FG												

60 **GAME 7 (5-2)**
New York City
Madison Square Garden
Nov. 30, 2017
2017 Under Armour Reunion

76

NEW YORK (AP) - Quinton Rose scored a season-high 24 points to lead Temple to a 76-60 rout over South Carolina on Thursday night in the second game of the Under Armour Reunion at Madison Square Garden.



Damion Moore finished with 20 points and 10 rebounds, and Obi Enechionya added 15 points for Temple, which improved to 4-1 with its fourth win in its last five games.

South Carolina dropped to 5-2. The game was South Carolina's first at Madison Square Garden since Sweet 16 and Elite Eight wins over Baylor and Florida, respectively, last March.

David Beatty led the Gamecocks with 13 points. Maik Kotsar scored 12 and Justin Minaya tallied 11.

Leading 38-27 at the start of the second half, Temple outscored the Gamecocks 16-12 in the first 8:20 to extend its lead 54-39. The Owls started the second half with two Enechionya dunks and a jumper, a Moore jam and jumper, and eight points from Rose.

The lead grew to 60-41 after Moore's putback and layup on consecutive possessions. Following the layup with 9:39 left, Gamecocks coach Frank Martin called time out. It did not matter as Temple pushed its lead to 23, 66-43, after Rose's lay-in at 6:27.

76 **GAME 8 (6-2)**
Columbia, S.C.
Colonial Life Arena
Dec. 2, 2017
Haase notches first double-double

70

COLUMBIA, S.C. (AP) - Freshman Justin Minaya scored 17 points, Chris Silva had 12 of his 14 points in the second half and South Carolina defeated UMass 76-70 on Saturday.

Silva, coming off a two-point performance in a Thursday loss to Temple at Madison Square Garden, was in foul trouble for most of the game. He and Maik Kotsar entered the game with 5:40 remaining with four fouls apiece and Silva delivered back-to-back dunks in 34 seconds to put USC up by six.

The Minutemen cut the advantage to two with 19.4 seconds remaining on a 3-pointer by Carl Pierre, but Hassani Gravett made four straight free throws to seal it.

Gravett finished with 14 points for South Carolina (6-2), while freshman Felipe Haase chipped in 11.

"The job me and my staff are doing right now is pathetic," South Carolina coach Frank Martin said. "We regressed this week. We're a worse basketball team than we were eight days ago. That's my job to make sure that doesn't happen."

Luwane Pipkins led UMass (3-5) with 25 and Pierre added 12. The Minutemen have lost four straight.

"I thought our guys were prepared. I thought our guys were excited. I thought they were ready to play . . . but, in order to win a game like this, it starts with your approach every single day," UMass coach Matt McCall said.

80 **GAME 9 (7-2)**
Columbia, S.C.
Colonial Life Arena
Dec. 6, 2017
Silva's eighth career double-double

64

COLUMBIA, S.C. (AP) - Chris Silva scored 19 points and grabbed 10 rebounds, Felipe Haase added 17 with nine boards, and South Carolina used a big second-half run to beat Wyoming 80-64 on Wednesday night.

Frank Booker scored 16 points with three 3-pointers, six rebounds and three steals. Freshman Justin Minaya added 11 points for the Gamecocks (7-2), who outrebounded the Cowboys 43-34 and scored 24 points off of 18 Wyoming turnovers.

Haase's 3 put South Carolina up for good, 25-22, and the Gamecocks finished the first half on a 13-3 run to lead 35-25 at halftime.

Wyoming closed to 37-33 on Justin James' free throw early in the second half, but the Gamecocks countered with a 21-6 run to regain control and led by double digits the rest of the way. Minaya hit consecutive threes in the run and Booker scored seven points.

James scored 20 points with 12 rebounds and Hayden Dalton added 12 points and six rebounds for Wyoming (6-3). Louis Adams scored 12 and Alexander Aka Gorski had 10.

GAME 7

Official Basketball Box Score - Game Totals - Final Statistics
SOUTH CAROLINA vs TEMPLE
11/30/17 9pm at Madison Square Garden, New York, NY

SOUTH CAROLINA 60		Total	3-Ptr	Rebounds		PF	TP	A	T	Bk	Stl	Min			
#	Player	FG	FGA	FT	FTA	Off	Def	Total	PF	TP	A	T	Bk	Stl	Min
10	HINES, Malik	2-5	0-0	0-0	0-0	4	4	4	4	0	3	0	0	13	
00	HOLLOWAY, Rashaan	4-6	0-0	0-0	0-0	3	3	6	5	8	0	1	0	0	19
02	PIPKINS, Luwane	10-20	4-11	1-1	0-3	3	4	25	4	5	0	0	0	34	
32	ANDERSON, C.J.	2-4	1-1	0-0	0-0	4	4	2	5	8	3	0	1	37	
23	MILLER, Rayshawn	3-7	2-5	0-0	0-1	1	5	8	1	1	0	0	0	33	
04	MCLAN, Unique	1-3	1-1	2-2	0-0	1	1	0	0	0	0	0	0	15	
05	BALDWIN, Chris	1-3	0-0	0-0	0-1	0	0	0	0	0	0	0	0	3	
12	PIERRE, Carl	4-11	4-8	0-0	1-4	4	12	0	4	2	0	0	0	30	
14	TURNER-MORRIS, Khale	1-2	0-0	1-2	1-2	3	3	0	0	0	0	0	0	16	
Team				0-0		0-0									
Totals		27-59	12-26	4-5	5-21	26	28	70	13	17	0	3	200		
FG % 1st Half: 11-26 42.3%		2nd half: 11-32 34.4%		Game: 22-58 37.9%		Deadball Rebounds								1	
3FG % 1st Half: 4-10 40.0%		2nd half: 4-11 36.4%		Game: 6-21 28.6%		Rebounds								1	
FT % 1st Half: 1-2 50.0%		2nd half: 9-10 90.0%		Game: 10-12 83.3%		Rebounds								1	

TEMPLE 76		Total	3-Ptr	Rebounds		PF	TP	A	T	Bk	Stl	Min			
#	Player	FG	FGA	FT	FTA	Off	Def	Total	PF	TP	A	T	Bk	Stl	Min
00	ENECHIONYA, OBI	6-8	0-1	3-3	0-0	0	5	5	2	15	3	3	6	3	35
01	BROWN, JOSH	3-9	1-3	0-0	0-0	0	2	2	0	7	1	0	0	0	26
24	AFRAKPU, ERNEST	0-0	0-0	0-0	0-0	1	0	1	0	1	0	1	0	8	
00	ALSTON, JR, SHIZZ	2-11	1-5	0-0	0-0	4	4	1	5	2	3	0	0	36	
13	ROSE, QUINTON	10-13	2-3	2-4	0-2	2	24	1	1	0	1	0	1	33	
02	MOORE II, ALANI	0-4	0-0	0-0	0-1	1	0	2	2	0	2	0	0	10	
04	MOORMAN II, JP	0-1	0-1	0-0	0-0	0	0	0	0	0	0	0	0	2	
15	PIERRE-LOUIS, NATE	0-1	0-0	3-4	2-1	3	0	3	0	0	0	0	0	7	
21	HAMILTON, JUSTYN	0-0	0-0	0-0	0-0	0	0	0	0	0	0	0	0	2	
22	PERRY, DEVONDRE	0-2	0-1	2-2	1-1	2	2	0	0	0	1	0	0	14	
23	MOORE, DAMION	8-11	0-0	4-8	5-5	10	2	20	1	1	0	1	0	26	
25	LEONARD, STEVE	0-0	0-0	0-0	0-0	0	0	0	0	0	0	0	0	0+	
32	NUJEZ DE CARVALHO, Team	0-0	0-0	0-0	0-0	0	0	0	0	0	0	0	0	1	
Totals		29-60	4-17	14-21	15-22	37	13	76	11	14	8	12	200		
FG % 1st Half: 14-30 46.7%		2nd half: 15-30 50.0%		Game: 29-60 48.3%		Deadball Rebounds								10	
3FG % 1st Half: 3-10 30.0%		2nd half: 1-7 14.3%		Game: 4-17 23.5%		Rebounds								4	
FT % 1st Half: 7-11 63.6%		2nd half: 7-10 70.0%		Game: 14-21 66.7%		Rebounds								4	

Officials: Tom Eades, Rick Crawford, Antonio Petty
Technical fouls: SOUTH CAROLINA-None. TEMPLE-None.
Attendance: 6081

Score by periods	1st	2nd	Total
SOUTH CAROLINA	27	33	60
TEMPLE	38	38	76

In Off 2nd Fast
Points Paint T/O Chance Break Bench
SC 16 20 9 2 21
TU 38 18 10 9 25

Last FG - SC 2nd-00:29, TU 2nd-01:54.
Largest lead - SC by 2 1st-15:10, TU by 23 2nd-06:28.
SC led for 01:07, TU led for 36:04. Game was tied for 02:49.

Score tied - 2 times.
Lead changed - 6 times.

GAME 8

Official Basketball Box Score - Game Totals - Final Statistics
UMass vs South Carolina
12/2/17 2 p.m. ET at Columbia, S.C. (Colonial Life Arena)

UMass 70 • 3-5		Total	3-Ptr	Rebounds		PF	TP	A	T	Bk	Stl	Min			
#	Player	FG	FGA	FT	FTA	Off	Def	Total	PF	TP	A	T	Bk	Stl	Min
2-5	0-0	0-0	0-0	0-0	0-0	4	4	4	4	0	3	0	0	13	
4-6	0-0	0-0	0-0	0-0	0-0	3	3	6	5	8	0	1	0	0	
10-20	4-11	1-1	0-3	3	4	25	4	5	0	0	0	0	0	34	
2-4	1-1	0-0	0-0	4	2	5	8	3	0	1	0	0	0	37	
3-7	2-5	0-0	0-1	1	5	8	1	1	0	0	0	0	0	33	
1-3	1-1	2-2	0-0	1	1	0	0	0	0	0	0	0	0	15	
4-11	4-8	0-0	1-4	5	4	12	0	4	2	0	0	0	0	30	
1-2	0-0	1-2	1-2	3	3	0	0	0	0	0	0	0	0	16	
Team				0-0		0-0									
Totals		27-59	12-26	4-5	5-21	26	28	70	13	17	0	3	200		
FG % 1st Half: 13-31 41.9%		2nd half: 14-28 50.0%		Game: 27-59 45.8%		Deadball Rebounds								0	
3FG % 1st Half: 7-12 58.3%		2nd half: 5-14 35.7%		Game: 12-26 46.2%		Rebounds								0	
FT % 1st Half: 2-2 100.0		2nd half: 2-3 66.7%		Game: 4-5 80.0%		Rebounds								0	

South Carolina 76 • 6-2		Total	3-Ptr	Rebounds		PF	TP	A	T	Bk	Stl	Min			
#	Player	FG	FGA	FT	FTA	Off	Def	Total	PF	TP	A	T	Bk	Stl	Min
6-11	1-4	4-6	1-3	4	1	17	1	2	0	0	0	0	0	33	
4-8	0-1	9-3	3-5	8	4	8	1	1	0	0	0	0	0	24	
6-7	0-0	2-3	0-4	4	14	1	3	0	2	18					
3-8	0-1	6-9	1-2	0	14	0	0	0	0	31					
4-8	2-5	1-2	0-4	1	9	1	2	0	1	29					
0-1	0-0	0-0	0-0	0	0	0	0	0	0	6					
0-1	0-1	0-0	0-0	0	0	0	0	0	0	0	0	0	0	8	
13	HAASE, Felipe	4-9	0-2	3-4	1	9	10	1	1	1	0	0	0	29	
1-2	0-1	1-2	1-3	0	3	0	2	0	0	0	0	0	0	13	
0-0	0-0	0-0	0-0	0	0	0	0	0	0	1	0	0	0	9	
Team				0-1		1-1									
Totals		28-55	3-15	17-29	8-28	36	12	76	14	15	1	11	200		
FG % 1st Half: 15-27 55.6%		2nd half: 13-28 46.4%		Game: 28-55 50.9%		Deadball Rebounds								10	
3FG % 1st Half: 1-8 12.5%		2nd half: 2-7 28.6%		Game: 3-15 20.0%		Rebounds								10	
FT % 1st Half: 3-9 33.3%		2nd half: 14-20 70.0%		Game: 17-29 58.6%		Rebounds								10	

Officials: Doug Simons, Olanis Poole, Garrick Shannon
Technical fouls: UMass-None, SC 2nd-01:22.
Attendance: 10832
Game Time 1:58

Score by periods	1st	2nd	Total
UMass	35	35	70
South Carolina	34	42	76

In Off 2nd Fast
Points Paint T/O Chance Break Bench
UMASS 14 15 6 12 20
SC 36 21 9 12 14

Last FG - UMass 2nd-00:20, SC 2nd-01:22.
Largest lead - UMass by 5 2nd-13:24, SC by 12 1st-10:10.
UMass led for 07:42, SC led for 29:47. Game was tied for 02:31.

Score tied - 5 times.
Lead changed - 2 times.

GAME 9

Official Basketball Box Score - Game Totals - Final Statistics
Wyoming vs South Carolina
12/6/17 7 p.m. ET at Columbia, S.C. (Colonial Life Arena)

Wyoming 64 • 6-3		Total	3-Ptr	Rebounds		PF	TP	A	T	Bk	Stl	Min			
#	Player	FG	FGA	FT	FTA	Off	Def	Total	PF	TP	A	T	Bk	Stl	Min
3-7	1-5	0-0	0-3	3	2	7	2	2	2	1	0	0	0	31	
5-12	0-2	2-2	2-4	6	4	12	5	5	0	3	0	0	0	34	
0-1	0-1	0-0	0-0	0	0	0	0	0	0	0	0	0	0	10	
4-12	1-3	11-14	1-11	12	3	20	3	1	3	35					
3-8	3-8	1-2	0-3	2	2	2	0	0	0	34					
0-0	0-0	0-0	0-1	1	0	0	0	0	0	2					
0-3	0-2	1-2	0-2	2	2	1	2	0	0	14					
0-1	0-1														



80

GAME 10 (8-2)
Columbia, S.C.
Colonial Life Arena
Dec. 9, 2017
Gravett jumper with 6.5 seconds to play



78

COLUMBIA, S.C. (AP) - Hassani Gravett scored a lay-up, followed by a free throw with 6.5 seconds remaining to give South Carolina an 80-78 victory over Coastal Carolina in Colonial Life Arena on Saturday.

The play allowed the Gamecocks to earn a victory in a game they trailed by as many as five in the second half. They survived Coastal Carolina getting two shots off as time ran out. The win, which improved USC's record to 8-2, was its third straight since returning home.

The loss dropped the Chanticleers to 5-5.

Frank Martin has built his coaching reputation on defense. He has been frustrated that this year's team has not displayed toughness on that side of the court. The Chanticleers deployed South Carolina's defense throughout the first half, connecting on seven of 14 3-point attempts. When Coastal wasn't scoring from long range, its guards managed to beat defenders off the dribble.

The Chanticleers continued to take advantage of USC's defense in the second half, earning its largest lead (69-64) with 7:56 remaining on an Arthur Labinowicz jumper. The Gamecocks pulled within one on several occasions, but appeared unable to regain the lead. USC tied things at 76 with 2:03 remaining on a driving layup by Maik Kotsar.

South Carolina, which trailed in the later stages of the opening 20 minutes, managed to rally and go into the locker room tied at 47. The Gamecocks out-scored Coastal Carolina by 12 on the free throw line.



48

GAME 11 (8-3)
Clemson, S.C.
Littlejohn Coliseum
Dec. 19, 2017
168th meeting all-time



64

CLEMSON, S.C. - Marquise Reed poured in a career-high 25 points, 18 of them coming in the second half, to help lead Clemson (10-1) to a 64-48 victory over in-state rival South Carolina (8-3) Tuesday night at Littlejohn Coliseum.

The game was back-and-forth for much of the first half, but the Tigers pushed in front thanks to four Reed 3s midway in the second half. The Gamecocks were unable to find their rhythm offensively, shooting just 35 percent (19-of-54) from the field.

Chris Silva led Carolina with 12 points and nine rebounds. Wesley Myers, who played a season-high 31 minutes, scored 10 points off the bench.

Gabe DeVoe (12) and Shelton Mitchell (10) each scored in double figures off the bench for Clemson, who never trailed in the contest.



74

GAME 12 (9-3)
Columbia, S.C.
Colonial Life Arena
Dec. 27, 2017
Gamecocks pull away in second half



45

COLUMBIA, S.C. (AP) - Frank Booker was 5 for 9 from 3-point range and scored 17 points to lead South Carolina to a 74-45 victory over Limestone on Wednesday.

Freshman David Beatty added 16 points for the Gamecocks (9-3) while Maik Kotsar had 13.

South Carolina closed the first half on a 17-2 run to take a 34-25 lead. The Gamecocks scored the first 12 points of the second half to take control.

Kenny Hairston had 14 points for the Division II Saints (6-8) and T.J. Shappard added 12.

GAME 10

Official Basketball Box Score - Game Totals - Final Statistics
Coastal Carolina vs South Carolina
12/9/17 12 p.m. ET at Columbia, S.C. (Colonial Life Arena)

Coastal Carolina 78 • 5-5		Total		3-Ptr		Rebounds		PF		TP		A TO Blk Stl		Min	
#	Player	FG	FGA	FG-FTA	FT-FTA	Off	Def	Tot	PF	TP	A	TO	Blk	Stl	Min
40	Cuthbertson, Zac	5	10	1	2	0	2	4	3	11	4	2	1	0	34
30	Coleman, Josh	0	1	0	0	0	0	0	5	0	0	0	0	0	8
01	Sanders, Ajay	5	9	4	5	0	1	3	4	0	14	2	5	1	29
05	Shaw, Jaylen	6	15	0	2	5	6	11	2	17	3	3	0	2	33
13	Lindsey, Matt	1	6	1	4	0	1	1	3	1	0	0	2	28	
00	Brown, Tre	1	2	0	0	0	4	4	2	2	2	0	0	1	7
02	Labinowicz, Artur	2	8	1	7	4	1	2	2	9	3	1	0	20	
15	Bamba, Amidou	1	2	0	0	0	1	1	4	2	0	0	0	13	
20	Beck, Demario	8	10	3	4	1	2	3	6	4	20	2	3	0	25
	Team			4	5			1							
Totals		29	63	10	24	10	13	20	33	25	78	17	15	2	8

FG % 1st Half: 15-29 51.7% 2nd half: 14-34 41.2% Game: 29-63 46.0%
3FG % 1st Half: 7-14 50.0% 2nd half: 3-10 30.0% Game: 10-24 41.7%
FT % 1st Half: 10-13 76.9% 2nd half: 0-0 0.0% Game: 10-13 76.9%

South Carolina 80 • 8-2		Total		3-Ptr		Rebounds		PF		TP		A TO Blk Stl		Min		
#	Player	FG	FGA	FG-FTA	FT-FTA	Off	Def	Tot	PF	TP	A	TO	Blk	Stl	Min	
11	MINAYA, Justin	4	9	3	7	2	2	4	2	13	1	4	0	1	33	
21	KOTSAR, Maik	3	7	0	0	0	2	2	4	1	6	2	0	1	30	
30	SILVA, Chris	2	5	1	10	13	2	7	9	15	1	1	3	2	35	
02	GRAVETT, Hassani	3	9	0	2	3	5	1	0	1	3	9	4	2	0	25
05	BOOKER, Frank	7	12	3	7	2	4	1	4	5	2	19	3	2	34	
01	HOLDEN, Kory	1	5	0	1	0	1	1	2	3	3	1	0	0	13	
13	HAASE, Felipe	3	4	0	1	1	4	5	0	7	0	2	0	0	14	
15	MYERS, Wesley	1	2	1	1	1	1	2	6	0	1	0	0	0	11	
23	HINSON, Evan	1	2	0	0	1	0	1	3	0	1	0	0	0	5	
	Team			1	0			1								
Totals		25	55	8	22	11	19	31	13	80	14	14	4	6	200	

FG % 1st Half: 14-29 48.3% 2nd half: 11-26 42.3% Game: 25-55 45.5%
3FG % 1st Half: 6-11 54.5% 2nd half: 2-9 22.2% Game: 8-20 40.0%
FT % 1st Half: 13-17 76.5% 2nd half: 9-14 64.3% Game: 22-31 71.0%

Officials: Anthony Jordan, Terry Moore, Bart Lenox
Technical fouls: Coastal Carolina-None. South Carolina-None.
Attendance: 11724
Game Time: 1:59

Score by periods	1st	2nd	Total
Coastal Carolina	47	31	78
South Carolina	47	33	80

Score by periods	1st	2nd	Total
Limestone	26	20	46
South Carolina	31	33	64

In Off 2nd Fast
Points Paint T/O Chance Break Bench
SC 28 16 14 7 33
SC 24 11 10 2 18

Last FG - COASTAL 2nd-01:00, SC 2nd-00:06.
Largest lead - COASTAL by 5 2nd-08:05, SC by 7 1st-12:50.
COASTAL led for 17:13. SC led for 17:54. Game was tied for 04:53.

GAME 11

Official Basketball Box Score - Game Totals - Final Statistics
South Carolina vs Clemson
12/19/17 7:01 PM at Clemson, S.C. (Littlejohn Coliseum)

South Carolina 48 • 8-3		Total		3-Ptr		Rebounds		PF		TP		A TO Blk Stl		Min	
#	Player	FG	FGA	FG-FTA	FT-FTA	Off	Def	Tot	PF	TP	A	TO	Blk	Stl	Min
10	MINAYA, Justin	0	6	0	1	0	3	2	5	1	0	1	2	0	29
21	KOTSAR, Maik	3	5	0	0	0	1	5	6	1	6	0	1	2	32
30	SILVA, Chris	4	10	0	1	4	4	3	6	9	4	12	0	4	25
02	GRAVETT, Hassani	1	7	1	5	0	0	1	1	3	3	1	1	0	15
05	BOOKER, Frank	1	7	0	2	2	2	2	4	2	0	1	0	0	15
00	BEATTY, David	2	4	0	2	1	2	0	0	0	1	5	0	0	14
01	HOLDEN, Kory	4	5	0	0	0	1	0	8	1	3	1	1	15	
13	HAASE, Felipe	1	5	0	3	0	0	2	2	0	2	1	0	0	22
15	MYERS, Wesley	4	7	1	2	1	2	3	1	10	0	1	0	0	31
23	HINSON, Evan	0	0	0	0	0	0	2	0	0	0	0	0	0	2
	Team			2	0			2							
Totals		19	54	2	16	8	10	12	19	31	17	48	3	14	4

FG % 1st Half: 9-24 37.5% 2nd half: 10-30 33.3% Game: 19-54 35.2%
3FG % 1st Half: 0-6 0.0% 2nd half: 2-10 20.0% Game: 2-16 12.5%
FT % 1st Half: 8-10 80.0% 2nd half: 0-0 0.0% Game: 8-10 80.0%

Clemson 64 • 10-1		Total		3-Ptr		Rebounds		PF		TP		A TO Blk Stl		Min		
#	Player	FG	FGA	FG-FTA	FT-FTA	Off	Def	Tot	PF	TP	A	TO	Blk	Stl	Min	
32	GRANTHAM, Donte	2	7	1	3	0	2	5	7	3	5	1	2	1	20	
14	THOMAS, Elijah	4	6	0	0	0	3	3	6	1	8	1	2	5	39	
02	REED, Marquise	6	11	5	9	8	11	0	6	6	0	25	3	4	37	
05	MITCHELL, Shelton	3	8	0	1	4	5	0	3	3	1	10	1	2	0	30
10	DEVUE, Gabe	4	10	1	4	3	4	1	2	3	0	12	1	2	0	36
00	TRAPP, Clyde	0	0	0	0	0	0	0	0	0	0	0	0	0	3	
05	DONNAL, Mark	0	1	0	0	0	2	2	4	0	0	0	0	0	11	
24	SKARA, David	1	2	1	2	0	0	2	0	3	0	1	2	1	17	
15	SIMMS, Amair	0	1	0	1	2	0	3	0	1	1	1	0	0	17	
	Team			1	2			1								
Totals		20	46	8	20	16	24	9	25	34	9	64	8	15	8	

FG % 1st Half: 8-19 42.1% 2nd half: 12-27 44.4% Game: 20-46 43.5%
3FG % 1st Half: 3-9 33.3% 2nd half: 5-11 45.5% Game: 8-20 40.0%
FT % 1st Half: 12-16 75.0% 2nd half: 4-8 50.0% Game: 16-24 66.7%

Officials: Mike Eades, Ron Groover, James Breeding
Technical fouls: South Carolina-None. Clemson-None.
Attendance: 8031
Flagrant 1 foul on South Carolina #10 at 3:19 mark of first half
Flagrant 1 foul on South Carolina #30 at 13:19 mark of second half

Score by periods	1st	2nd	Total
Limestone	26	20	46
South Carolina	31	33	64

Score by periods	1st	2nd	Total
Limestone	26	20	46
South Carolina	34	40	74

In Off 2nd Fast
Points Paint T/O Chance Break Bench
SC 29 15 11 2 35
CU 16 16 10 4 4

Last FG - SC 2nd-00:07, CU 2nd-01:05.
Largest lead - SC None, CU by 19 2nd-02:13.
SC led for 00:00. CU led for 38:32. Game was tied for 01:28.

GAME 12

Official Basketball Box Score - Game Totals - Final Statistics
Limestone vs South Carolina
12/27/17 3 p.m. ET at Columbia, S.C. (Colonial Life Arena)

Limestone 45 • 6-8		Total		3-Ptr		Rebounds		PF		TP		A TO Blk Stl		Min		
#	Player	FG	FGA	FG-FTA	FT-FTA	Off	Def	Tot	PF	TP	A	TO	Blk	Stl	Min	
22	Macomber Kane	3	6	1	2	4	0	2	2	2	9	0	1	1	29	
42	Donovan Harris	1	9	0	0	1	3	4	8	12	2	3	0	1	30	
11	Kenny Hairston	4	16	4	14	2	2	0	5	5	2	14	2	5	0	40
14	Jaquan Simms	0	6	0	2	0	2	2	0	2	2	0	0	3	0	30
22	Walter Cole	0	2	0	1	2	0	2	2	2	1	2	1	2	15	
03	Eddie Hunt	4	9	1	3	9	4	4	4	4	12	1	4	1	23	
01	T.J. Sheppard	0	1	0	1	3	0	0	0	0	0	0	0	0	7	
12	Quez Clayton	0	0	0	0	0	0	0	0	0	0	0	0	0	2	
20	Jerry Oliver	0	0	0	0	0	2	2	0	0	0	0	0	0	2	
21	Nehemiah McGriff	1	1	0	0	4	3	1	4	0	6	0	0	0	14	
24	Noah Jenkins	0	2	0	1	1	0	0	0	0	1	0	0	0	8	
	Team			3	0											

69
74
GAME 13 (9-4, 0-1 SEC)
 Oxford, Miss.
 The Pavilion
 Dec. 31, 2017
 SEC Opener

OXFORD, Miss. (AP) - Deandre Burnett scored 18 points and Mississippi converted eight consecutive free throws in the final 90 seconds to defeat South Carolina 74-69 in the Southeastern Conference opener for both teams Sunday.

Markel Crawford and Bruce Stevens added 17 and 10 points, respectively, for the Rebels (8-5). Burnett hit consecutive three-point shots to highlight a 16-6 run and build a 61-55 lead with 6:23 left. Ole Miss closed it at the free throw line, hitting 20 of 23 (87 percent) in the second half.

Chris Silva had 21 points and 13 rebounds for South Carolina (9-4), but was hampered by foul trouble during the decisive Ole Miss surge.

Frank Booker added 21 points, hitting 6 of 10 from the 3-point line.

Ole Miss was 20 of 49 (41 percent) from the field, 8 of 21 (38 percent) from 3-point range and 26 of 33 (78 percent) from the free throw line.

The Rebels forced 14 turnovers and blocked seven shots.

South Carolina finished 22 of 58 (38 percent) from the field, but managed only 10 of 34 apart from Silva and Booker. The Gamecocks were 8 of 20 (40 percent) from the 3-point line and 17 of 26 (65 percent) from the free throw line. The Gamecocks won the rebound battle, 43-30, including 14 offensive boards.

68
79
GAME 14 (9-5, 0-2 SEC)
 Columbia, S.C.
 Colonial Life Arena
 Jan. 3, 2018
 SEC home opener

COLUMBIA, S.C. (AP) - Missouri coach Cuonzo Martin was happy his team opened Southeastern Conference play with a road win - and not just because the Tigers had not accomplished that in almost four years.

"We know how tough they are" to get, Martin said after Missouri's 79-68 win over South Carolina on Wednesday night.

Especially after the Tigers' had lost their past 32 league games on the road.

"The fact that we broke the long, SEC losing streak on the first conference game means a lot," said Jordan Barnett, who had 19 points off four 3-pointers for Missouri (11-3, 1-0 SEC). "We still think we can get a lot better."

Martin understood his players' excitement over the victory after the program had not won an SEC game on the road since topping Arkansas 75-71 on Jan. 28, 2014. But the first-year coach did not want to burden his team any more with what happened before he arrived.

"The past is the past, we learn from it," Martin said. "I know how important, how valuable it is to win road games."

Kassius Robertson had 23 points and Jontay Porter and Barnett scored 19 apiece for Missouri.

Robertson, Porter, the freshman brother of injured star Michael Porter Jr., and Barnett combined 13 of Missouri's 14 3-pointers. Porter set a career high for the Tigers.

Missouri's long-range shooting took care of this one early. It had nine 3s in the opening half to build a 15-point lead and kept the pressure on South Carolina (9-5, 0-2) throughout with its long-range shooting.

It was not the home SEC debut South Carolina envisioned. Point guard Hassani Gravett missed his second straight game with a right ankle injury and a Southern ice and snow storm along the coast dropped temperatures into the 20s and kept many fans home.

The Gamecocks closed to 20-19 on Felipe Haase's 3-pointer with 8:43 left before the half when Missouri took off on a 16-2 run to gain a stronghold it never relinquished. South Carolina got a 21-point deficit to 74-65 on Justin Minaya's 3-pointer with 2:03 to go.

But Robertson had a layup and two foul shots to keep the Tigers out front.

Chris Silva led the Gamecocks with 18 points.

South Carolina coach Frank Martin said his team is lacking in fiery, tough-minded leaders as it had in past years with players like Sindarius Thornwell and Michael Carrera. "We don't have any of that right now," Martin said.

The Gamecocks dropped their first two SEC games for the first time since 2014-15.

71
60
GAME 15 (10-5, 1-2 SEC)
 Columbia, S.C.
 Colonial Life Arena
 Jan. 6, 2018
 Silva leads Gamecocks with career high 27 points in win

COLUMBIA, S.C. (AP) - Chris Silva scored a career-high 27 points and had eight rebounds and South Carolina beat Vanderbilt 71-60 on Saturday for its first Southeastern Conference win of the season.

The Gamecocks (10-5, 1-2) entered with back-to-back losses to Mississippi and Missouri. Vanderbilt, which fell to 6-9 overall, is 1-2 in SEC play.

South Carolina outscored the Commodores by 13 after half-time, thanks mostly to Silva and guard Wesley Myers, who scored all of his 17 points in the second half.

Vanderbilt, which led 28-26 at halftime, closed to 48-45 on Jeff Robertson's free throws with 8:21 to play, but Silva made five straight free throws and the Gamecocks began to pull away, finishing with 10 free throws in the final 58 seconds.

It was a cold-shooting affair from the get-go. The Commodores made just 8 of 23 first-half field goals to South Carolina's 10 of 28. The teams combined for more fouls (20) than made field goals (18) in the opening 20 minutes.

Saben Lee scored 17 points, Matthew Fisher-Davis added 12 and blocked four shots, and Djery Baptiste scored 10 points with three steals for Vanderbilt.

GAME 13



Official Basketball Box Score - Game Totals - Final Statistics
South Carolina vs Ole Miss
 12/31/17 5:05 p.m. at Oxford, Miss.

South Carolina 69 • 9-4, 0-1 SEC

#	Player	Total			3-Ptr			Rebounds			PF	TP	A	T	Blk	Stl	Min
		FG	FGA	FT	FTA	FG	FGA	FT	FTA	Off							
19	MINAYA, Justin	2	3	0	1	3	4	4	3	1	1	0	14				
21	KOTSAR, Malik	0	7	0	1	2	3	0	4	4	3	2	4	1	0	31	
30	SILVA, Chris	5	11	0	0	11	14	6	7	13	4	2	1	1	2	30	
05	BOOKER, Frank	7	13	6	10	1	2	0	1	1	2	2	0	0	0	34	
15	MYERS, Wesley	1	7	0	1	1	2	4	3	5	4	0	0	0	0	30	
00	BEATTY, David	4	10	1	4	0	1	0	6	6	3	9	2	3	0	33	
12	GUEYE, Khadim	0	4	0	0	0	0	0	0	0	0	0	0	0	0	4	
13	HAASE, Felipe	3	7	1	3	2	3	1	5	6	1	9	1	1	0	24	
	Team								5	2	7						
Totals		22	58	8	20	17	26	14	29	43	21	69	16	14	4	2	200

FG % 1st Half: 10-28 35.7% 2nd half: 12-30 40.0% Game: 22-58 37.9%
 3FG % 1st Half: 2-6 33.3% 2nd half: 6-14 42.9% Game: 8-20 40.0%
 FT % 1st Half: 8-13 61.5% 2nd half: 9-13 69.2% Game: 17-26 65.4%

Ole Miss 74 • 8-5, 1-0 SEC

#	Player	Total			3-Ptr			Rebounds			PF	TP	A	T	Blk	Stl	Min
		FG	FGA	FT	FTA	FG	FGA	FT	FTA	Off							
50	Furmanavicius, Justas	1	3	0	0	1	1	5	0	0	0	0	0	0	0	19	
13	Olejniczak, Dominik	0	0	0	0	0	0	2	2	4	0	0	1	2	0	13	
00	Burnett, Devontae	2	7	2	5	0	0	1	1	0	1	0	0	1	0	20	
01	Shuler, Deandre	3	12	3	7	9	14	0	1	1	1	18	6	1	0	33	
05	Crawford, Markel	5	10	3	6	4	4	0	2	2	3	17	1	1	0	30	
02	Hymon, Marcanvis	3	4	0	1	2	2	4	2	7	1	0	2	0	0	22	
03	Davis, Terence	1	4	0	2	2	2	0	5	5	4	4	3	1	2	19	
04	Tyree, Breen	1	5	0	1	5	6	4	4	3	7	2	1	0	0	18	
12	Stevens, Bruce	4	4	0	2	2	4	4	4	10	0	2	1	0	2	26	
	Team								4	6							
Totals		20	49	8	21	26	33	4	26	30	23	74	15	8	7	9	200

FG % 1st Half: 10-28 35.7% 2nd half: 10-21 47.6% Game: 20-49 40.8%
 3FG % 1st Half: 5-14 35.7% 2nd half: 3-7 42.9% Game: 8-21 38.1%
 FT % 1st Half: 6-10 60.0% 2nd half: 20-23 87.0% Game: 26-33 78.8%

Officials: Doug Shous, Patrick Evans, Vladimir Voyard-Tadal
 Technical Fouls: South Carolina-None. Ole Miss-Davis, Terence.
 Attendance: 5849

Score by periods	1st	2nd	Total
South Carolina	30	39	69
Ole Miss	31	43	74

Last FG - SC 2nd-03:43, OM 2nd-05:05.
 Largest lead - SC by 9 1st-11:55, OM by 6 2nd-06:23.
 SC led for 22:29, OM led for 13:53, SC tied for 03:32.

GAME 14



Official Basketball Box Score - Game Totals - Final Statistics
Missouri vs South Carolina
 1/3/18 9 p.m. ET at Columbia, S.C. (Colonial Life Arena)

Missouri 79 • 11-3, 1-0 SEC

#	Player	Total			3-Ptr			Rebounds			PF	TP	A	T	Blk	Stl	Min
		FG	FGA	FT	FTA	FG	FGA	FT	FTA	Off							
21	BARNETT, Jordan	6	9	4	6	3	3	0	2	2	3	19	1	3	1	39	
23	TILMON, Jeremiah	1	2	0	0	2	2	0	2	0	2	5	2	0	3	20	
24	PURYEAR, Kevin	7	16	4	8	2	3	3	6	3	6	2	0	1	0	33	
03	ROBERTSON, Kassius	6	12	4	8	2	3	0	1	1	3	23	1	2	0	34	
15	GEIST, Jordan	3	6	1	2	3	5	0	4	4	3	10	6	1	0	29	
01	PHILLIPS, Terrence	0	0	0	0	0	1	0	0	0	1	0	0	0	0	6	
11	PORTER, Jontay	5	9	5	7	4	4	6	7	5	19	1	2	4	0	27	
14	NIKKO, Reed	0	2	0	0	0	0	2	2	0	0	0	0	0	0	8	
33	VANLEER, Cullen	0	2	0	0	0	0	0	0	0	0	0	0	0	0	2	
55	HARRIS, Blake	0	3	0	0	0	1	2	0	0	3	1	0	1	1	11	
	Team								2	3	5						
Totals		23	49	14	24	19	24	8	23	31	26	79	15	13	8	7	200

FG % 1st Half: 11-25 44.0% 2nd half: 12-24 50.0% Game: 23-49 46.9%
 3FG % 1st Half: 9-16 56.3% 2nd half: 5-8 62.5% Game: 14-24 58.3%
 FT % 1st Half: 8-9 88.9% 2nd half: 11-15 73.3% Game: 19-24 79.2%

South Carolina 68 • 9-5, 0-2 SEC

#	Player	Total			3-Ptr			Rebounds			PF	TP	A	T	Blk	Stl	Min
		FG	FGA	FT	FTA	FG	FGA	FT	FTA	Off							
10	MINAYA, Justin	3	7	1	2	1	3	2	2	4	2	8	2	2	0	30	
21	KOTSAR, Malik	3	8	0	2	3	2	2	4	2	9	2	1	3	0	33	
30	SILVA, Chris	4	6	1	1	9	10	3	2	5	4	18	0	4	1	17	
05	BOOKER, Frank	1	5	0	3	3	4	1	4	5	0	0	0	0	0	25	
15	MYERS, Wesley	5	11	0	2	0	1	1	5	10	2	2	0	0	0	27	
00	BEATTY, David	2	11	1	5	1	2	0	6	1	0	1	0	1	1	18	
12	GUEYE, Khadim	0	0	0	0	0	0	1	0	0	0	0	0	0	0	5	
13	HAASE, Felipe	2	2	0	0	2	2	3	6	0	1	1	0	0	0	16	
14	FAMOUKE DOUMBIA, I.	1	4	0	1	0	1	1	2	0	1	1	2	0	0	6	
23	HINSON, Evan	1	1	0	0	2	2	4	2	2	1	1	1	1	1	14	
33	CUDD, Jason	0	2	0	0	0	0	0	1	2	0	0	0	0	0	9	
	Team								4	5							
Totals		22	57	5	18	19	26	13	19	32	22	68	8	11	8	4	200

FG % 1st Half: 9-30 30.0% 2nd half: 13-27 48.1% Game: 22-57 38.6%
 3FG % 1st Half: 1-9 11.1% 2nd half: 4-9 44.4% Game: 5-18 27.8%
 FT % 1st Half: 8-11 72.7% 2nd half: 11-15 73.3% Game: 19-26 73.1%

Officials: Pat Adams, Joe Lindsay, Anthony Franklin (Brian Shev)
 Technical Fouls: Missouri-None. South Carolina-None.
 Attendance: 9846

Score by periods	1st	2nd	Total
Missouri	39	40	79
South Carolina	27	41	68

Last FG - MZ 2nd-01:42, SC 2nd-02:03.
 Largest lead - MZ by 1 2nd-08:56, SC by 3 1st-17:03.
 MZ led for 37:08, SC led for 02:02. Game was tied for 00:50.


GAME 15



Official Basketball Box Score - Game Totals - Final Statistics
Vanderbilt vs South Carolina
 1/6/18 6:45 p.m. ET at Columbia, S.C. (Colonial Life Arena)

Vanderbilt 60 • 6-9, 1-2 SEC

#	Player	Total			3-Ptr			Rebounds			PF	TP	A	T	Blk	Stl	Min
		FG	FGA	FT	FTA	FG	FGA	FT	FTA	Off							
11	ROBERTSON, Jeff	2	6	1	5	4	6										



#5 FRANK BOOKER

GRADUATE STUDENT | GUARD | 6'3" | 208 | 3 LETTERS

AUGUSTA, GA. | WESTSIDE/OKLAHOMA/FAU

SEASON NOTABLES

- > Graduate transfer who has played at Oklahoma and FAU
- > Tallied season-high 14 points in win vs. Western Michigan (Nov. 13), went 3-for-6 from deep and matched a career-high with 30 minutes of action
- > Scored 10 points with four rebounds and four assists in loss vs. Illinois State (Nov. 16)
- > Had 11 points thanks to a trio of triples in win vs. Western Michigan (Nov. 19) in the final game of the Puerto Rico Tip-Off, also had two steals
- > Dropped 12 points on 4-of-8 shooting from behind the arc in win at FIU (Nov. 27), played career-high 34 minutes and matched career-highs with four assists and three steals
- > Had 16 points after going 6-for-10 in win vs. Wyoming (12/6), added six rebounds and a team-high three steals
- > Recorded season-high 19 points in comeback win over Coastal Carolina (Dec. 9), played 34 minutes and made three 3s, scored 12 of his points in the second half
- > Matched career high with five made 3s vs. Limestone (Dec. 27) for a team high 17 points
- > Scored 21 points in loss at Ole Miss (Dec. 31), set a new career-high with six made 3s on 10 attempts

SUPERLATIVES

	'17-18 Season	Career
Double-figure scoring	9	21
Team high scoring	4	4^

* led or shared team lead | ^ at Carolina

BOOKER'S CAREER HIGHS

Points

Career 22, vs. Middle Tenn. (Jan. 21, 2017)

Season 21, at Ole Miss (Dec. 31, 2017)

Field Goals

Career 7, 3x, last at Ole Miss (Dec. 31, 2017)

Season 7, 2x, last at Ole Miss (Dec. 31, 2017)

Field Goal Attempts

Career 14, vs. Middle Tenn. (Jan. 21, 2017)

Season 13, at Ole Miss (Dec. 31, 2017)

3-Point Field Goals

Career 6, at Ole Miss (Dec. 31, 2017)

Season 6, at Ole Miss (Dec. 31, 2017)

3-Point Field Goal Attempts

Career 11, vs. Middle Tenn. (Jan. 21, 2017)

Season 10, 2x, last at Ole Miss (Dec. 31, 2017)

Free Throws

Career 7, vs. Iowa State (March 2, 2015)

Season 2, vs. Coastal Carolina (Dec. 9, 2017)

Free Throw Attempts

Career 8, vs. Iowa State (March 2, 2015)

Season 4, vs. Coastal Carolina (Dec. 9, 2017)

Rebounds

Career 6, 2x, last vs. Wyoming (Dec. 6, 2017)

Season 6, vs. Wyoming (Dec. 6, 2017)

Assists

Career 4, 2x, last FIU (Nov. 27, 2017)

Season 4, 2x, last FIU (Nov. 27, 2017)

Blocks

Career 2, vs. Idaho (Nov. 13, 2013)

Season 1, 2x, last FIU (Nov. 27, 2017)

Steals

Career 3, 3x, last vs. Wyoming (Dec. 6, 2017)

Season 3, vs. Wyoming (Dec. 6, 2017)

Minutes

Career 34, 3x, last at Ole Miss (Dec. 31, 2017)

Season 34, 3x, last at Ole Miss (Dec. 31, 2017)

2017-18 GAME-BY-GAME STATS

Opponent	Date	GS	Min	FG-FGA	Pct	3FG-FGA	Pct	FT-FTA	Pct	Off	Def	Tot	Avg	PF	FO	A	TO	Blk	Stl	Pts	Avg
at Wofford	11/10	*	25	4-6	.667	3-5	.600	1-2	.500	0	0	0	0.0	1	0	0	0	0	1	12	12.0
Western Michigan	11/13	*	30	5-8	.625	3-6	.500	1-3	.333	0	2	2	1.0	2	0	0	1	1	0	14	13.0
vs. Illinois State	11/16	*	28	3-10	.300	3-10	.300	1-2	.500	0	4	4	2.0	2	0	4	2	0	0	10	12.0
vs. UTEP	11/17	*	25	2-6	.333	1-4	.250	2-2	1.000	0	2	2	2.0	1	0	1	4	0	0	7	10.8
vs. Western Michigan	11/19	*	19	4-10	.400	3-9	.333	0-0	.000	0	0	0	1.6	1	0	0	2	0	2	11	10.8
at FIU	11/27	*	34	4-8	.500	4-8	.500	0-0	.000	1	3	4	2.0	0	0	4	0	1	3	12	11.0
vs. Temple	11/30	*	20	1-7	.143	0-3	.000	2-2	1.000	0	2	2	2.0	1	0	1	0	0	1	4	10.0
UMass	12/2	*	29	3-8	.375	2-5	.400	1-2	.500	0	4	4	2.3	1	0	1	2	0	1	9	9.9
Wyoming	12/6	*	24	6-10	.600	3-5	.600	1-2	.500	1	5	6	2.7	4	0	2	1	0	3	16	10.6
Coastal Carolina	12/9	*	34	7-12	.583	3-7	.429	2-4	.500	1	4	5	2.9	2	0	3	2	0	2	19	11.4
at Clemson	12/19	*	15	0-4	.000	0-2	.000	2-2	1.000	2	0	2	2.8	4	0	0	1	0	0	2	10.5
Limestone	12/27	*	28	6-10	.600	5-9	.555	2-2	1.000	0	4	4	2.9	1	0	0	0	0	0	17	11.1
at Ole Miss	12/31	*	34	7-13	.538	6-10	.600	1-2	.500	0	1	1	2.8	2	0	2	0	0	0	21	11.8
Missouri	1/3	*	25	1-5	.200	0-3	.000	3-4	.750	1	4	5	2.9	0	0	0	0	1	2	5	11.4
Vanderbilt	1/6	-	28	0-4	.000	0-0	.000	4-7	.571	0	4	4	3.0	2	0	0	1	0	3	4	10.9
at Alabama	1/9																				
at Georgia	1/13																				
Kentucky	1/16																				
Tennessee	1/20																				
at Florida	1/24																				
Texas Tech	1/27																				
Miss. State	1/31																				
at Texas A&M	2/3																				
at Arkansas	2/6																				
Florida	2/10																				
at Tennessee	2/13																				
Auburn	2/17																				
Georgia	2/21																				
at Miss. State	2/24																				
LSU	2/28																				
at Auburn	3/3																				
vs. SEC Tourn.	3/7-11																				
vs. NCAA Tourn.	3/15-4/2																				

CAREER STATISTICS

Season	GP-GS	Min	Avg	FG	FGA	Pct	3FG	3FGA	Pct	FT	FTA	Pct	Off	Def	Tot	Avg	PF	FO	Ast	TO	Blk	Stl	Pts	Avg
2013-14%	32-0	451	14.1	49	134	.366	42	114	.368	24	36	.667	14	35	49	1.5	50	0	17	19	5	14	164	5.1
2014-15%	32-0	459	14.3	48	146	.329	36	119	.303	28	34	.824	10	34	44	1.4	45	0	18	23	5	16	160	5.0
2015-16^																								
2016-17^	30-10	502	16.7	58	153	.379	35	119	.294	19	23	.826	13	36	49	1.6	54	1	16	19	2	12	170	5.7
2017-18	15-14	398	26.5	52	121	.430	36	86	.419	23	36	.639	6	39	45	3.0	24	0	18	16	3	18	163	10.9
Totals	109-24	1776	16.3	207	554	.374	149	438	.340	94	129	.729	43	144	187	1.7	171	1	69	77	15	57	657	6.0

% - at Oklahoma // ^ at FAU

(SEC ONLY)

Season	GP-GS	Min	Avg	FG	FGA	Pct	3FG	3FGA	Pct	FT	FTA	Pct	Off	Def	Tot	Avg	PF	FO	Ast	TO	Blk	Stl	Pts	Avg
2018	3-2	87	29.0	8	22	.364	6	13	.462	8	13	.615	1	9	10	3.3	4	0	2	1	1	5	30	10.0



#15 WESLEY MYERS

GRADUATE STUDENT | GUARD | 6'1" | 193 | 3 LETTERS

BROOKLYN, N.Y. | BOYS & GIRLS HIGH SCHOOL/NIAGARA/MAINE

SEASON NOTABLES

- > Graduate transfer who has played at Niagara and Maine
- > Posted eight points with a steal in exhibition vs. Erskine (Oct. 30), and provided 11 points with four steals in the Hoops 4 Hurricane Relief exhibition vs. Virginia Tech (Nov. 5)
- > Scored 10 points off the bench in opener at Wofford (Nov. 10), adding two assists and a steal
- > Matched season-high with three rebounds in win over UTEP (Nov. 17), also had an assist and a steal
- > Tied for the team lead with 14 points in victory over Western Michigan (Nov. 19) in the final game of the Puerto Rico Tip-Off, recorded his 1,000th career point with a fast break layup in the first half, also had five rebounds and two assists in season-high 27 minutes of action
- > Played season-high 31 minutes off the bench, scoring 10 points in loss at Clemson (Dec. 19)
- > Dished put a career-high six assists, adding five points and five rebounds in win vs. Limestone (Dec. 27)
- > Tallied five assists in loss at Ole Miss (Dec. 31), made first career start in Garnet and Black at point guard and played 30 minutes
- > Started second straight game in loss vs. Mizzou (Jan. 3) and scored 10 points
- > Scored season-high 17 points (all in second half) in win vs. Vandy (Jan. 6), went 4-for-5 from the field

SUPERLATIVES

	'17-18 Season	Career
Double-figure scoring	5	27
Team high assists	5	5^

* led or shared team lead | ^ at Carolina

MYERS' CAREER HIGHS

Points

Career 33, vs. UMBC (Feb. 4, 2017)

Season 17, vs. Vanderbilt (Jan. 6, 2018)

Field Goals

Career 12, vs. UML (Jan. 11, 2017)

Season 5, 2x, last vs. Mizzou (Jan. 3, 2018)

Field Goal Attempts

Career 22, vs. UML (Jan. 11, 2017)

Season 11, vs. Mizzou (Jan. 3, 2018)

3-Point Field Goals

Career 4, at Stony Brook (Feb. 12, 2017)

Season 2, at Wofford (Nov. 10, 2017)

3-Point Field Goal Attempts

Career 8, at Stony Brook (Feb. 12, 2017)

Season 4, 2x, last vs. Illinois State (Nov. 16, 2017)

Free Throws

Career 10, at Dartmouth (Dec. 10, 2016)

Season 8, vs. Vanderbilt (Jan. 6, 2018)

Free Throw Attempts

Career 12, 3x, last vs. Vanderbilt (Jan. 6, 2018)

Season 12, vs. Vanderbilt (Jan. 6, 2018)

Rebounds

Career 10, at Stony Brook (Feb. 12, 2017)

Season 5, 2x, last vs. Limestone (Dec. 27, 2017)

Assists

Career 6, vs. Limestone (Dec. 27, 2017)

Season 6, vs. Limestone (Dec. 27, 2017)

Blocks

Career 3, at Brown (Dec. 22, 2016)

Season 1, 2x, last vs. Limestone (Dec. 27, 2017)

Steals

Career 4, vs. UML (Jan. 11, 2017)

Season 1, 4x, last vs. Vanderbilt (Jan. 6, 2018)

Minutes

Career 38, 4x times, last vs. UMBC (Feb. 4, 2017)

Season 31, at Clemson (Dec. 19, 2017)

2017-18 GAME-BY-GAME STATS

Opponent	Date	GS	Min	FG-FGA	Pct	3FG-FGA	Pct	FT-FTA	Pct	Off	Def	Tot	Avg	PF	FO	A	TO	Blk	Stl	Pts	Avg
at Wofford	11/10	-	17	3-6	.500	2-4	.500	2-2	1.000	0	3	3	3.0	0	0	2	2	0	1	10	10.0
Western Michigan	11/13	-	12	2-5	.400	0-1	.000	0-0	.000	0	2	2	2.5	2	0	0	1	0	0	4	7.0
vs. Illinois State	11/16	-	15	2-7	.286	1-4	.250	0-0	.000	0	1	1	2.0	1	0	0	1	0	0	5	6.3
vs. UTEP	11/17	-	14	1-2	.500	0-1	.000	0-0	.000	0	3	3	2.3	1	0	1	1	0	1	2	5.3
vs. Western Michigan	11/19	-	27	5-9	.556	0-1	.000	4-5	.800	0	5	5	2.8	2	0	2	2	0	1	14	7.0
at FIU	11/27	-	7	0-2	.000	0-1	.000	0-0	.000	0	1	1	2.5	1	0	0	1	0	0	0	5.8
vs. Temple	11/30	-	18	2-6	.333	1-2	.500	0-0	.000	2	0	2	2.4	1	0	2	1	0	0	5	5.7
UMass	12/2	-	13	1-2	.500	0-1	.000	1-2	.500	2	1	3	2.5	0	0	2	0	0	0	3	5.4
Wyoming	12/6	-	23	0-4	.000	0-1	.000	1-2	.500	1	1	2	2.4	2	0	3	0	1	1	1	4.9
Coastal Carolina	12/9	-	11	1-2	.500	1-1	1.000	3-4	.750	1	0	1	2.3	2	0	0	1	0	0	6	5.0
at Clemson	12/19	-	31	4-7	.571	1-2	.500	1-2	.500	1	2	3	2.4	1	0	0	1	0	0	10	5.5
Limestone	12/27	-	25	2-6	.333	0-0	.000	1-4	.250	0	5	5	2.6	1	0	6	2	1	0	5	5.4
at Ole Miss	12/31	*	30	1-7	.143	0-1	.000	1-3	.333	1	1	2	2.5	4	0	5	4	0	0	3	5.2
Missouri	1/3	*	27	5-11	.455	0-2	.000	0-2	.000	0	1	1	2.4	5	1	2	2	0	0	10	5.6
Vanderbilt	1/6	*	22	4-5	.800	1-1	1.000	8-12	.667	1	2	3	2.5	3	0	1	2	0	1	17	6.3
at Alabama	1/9																				
at Georgia	1/13																				
Kentucky	1/16																				
Tennessee	1/20																				
at Florida	1/24																				
Texas Tech	1/27																				
Miss. State	1/31																				
at Texas A&M	2/3																				
at Arkansas	2/6																				
Florida	2/10																				
at Tennessee	2/13																				
Auburn	2/17																				
Georgia	2/21																				
at Miss. State	2/24																				
LSU	2/28																				
at Auburn	3/3																				
vs. SEC Tourn.	3/7-11																				
vs. NCAA Tourn.	3/15-4/2																				

CAREER STATISTICS

Season	GP-GS	Min	Avg	FG	FGA	Pct	3FG	3FGA	Pct	FT	FTA	Pct	Off	Def	Tot	Avg	PF	FO	Ast	TO	Blk	Stl	Pts	Avg
2013-14%	33-14	747	22.6	78	198	.394	20	63	.317	44	66	.667	19	73	92	2.8	61	1	39	47	6	21	220	6.7
2014-15%	30-16	882	29.4	94	220	.427	34	81	.420	61	86	.709	21	76	97	3.2	60	1	45	54	10	30	283	9.4
2015-16^																								
DNP - redshirted due to NCAA transfer rules																								
2016-17^	28-20	844	30.1	164	375	.437	34	99	.343	110	142	.775	35	91	126	4.5	57	1	44	62	16	30	472	16.9
2017-18	15-3	292	19.5	33	81	.407	7	23	.304	22	38	.579	9	28	37	2.5	26	1	26	21	2	5	95	6.3
Totals	106-53	2765	26.1	369	874	.422	95	266	.357	237	332	.714	84	268	352	3.3	204	4	154	184	34	86	1070	10.1

% - at Niagara // ^ at Maine

(SEC ONLY)

Season	GP-GS	Min	Avg	FG	FGA	Pct	3FG	3FGA	Pct	FT	FTA	Pct	Off	Def	Tot	Avg	PF	FO	Ast	TO	Blk	Stl	Pts	Avg
2018	3-3	79	26.3	10	23	.435	1	4	.250	9	17	.529	3	4	6	2.0	12	1	8	8	0	1	30	10.0



#2 HASSANI GRAVETT

R-JUNIOR | GUARD | 6'2" | 187 | 1 LETTER

VILLA RICA, GA./ALEXANDER/PENSACOLA STATE COLLEGE

SEASON NOTABLES

- > Averaged 3.2 points, 1.6 rebounds and is the top returning assist maker from last season after dishing 1.4 per game
- > Set a new career-high with 15 points in just 19 minutes of action in win vs. Western Michigan (Nov. 10), went 3-for-3 from deep for a new single-game career-high in made 3s
- > Had 10 points and pulled down a career-high nine rebounds in loss vs. Illinois State (Nov. 16), also dished out five assists with just one turnover in team-high 33 minutes of action
- > Set new career-high with nine assists in just 21 minutes in victory over UTEP (Nov. 17)
- > Led team with six assists in win over Western Michigan in final game of Puerto Rico Tip-Off (Nov. 19), also had five rebounds and nine points in 27 minutes
- > Had seven assists to go alongside just one turnover in win at FIU (Nov. 27), pulled down career-high 10 rebounds in 28 minutes, also had seven points
- > Scored 14 points, had four assists and zero turnovers in win vs. UMASS (Dec. 2), posted career-highs in free throws (6), free throw attempts (9) and steals (3)
- > Sunk the game-winning basket with 6.5 seconds to go vs. Coastal Carolina (Dec. 9) after scoring with contact , made the ensuing FT to finish with nine points

SUPERLATIVES

	'17-18 Season	Career
Double-figure scoring	3	6
5+ assists	4	6
Team high assists*	6	10
Team high steals*	1	2

* led or shared team lead

GRAVETT'S CAREER HIGHS

Points

Career 15, vs. Western Michigan (Nov. 13)

Season 15, vs. Western Michigan (Nov. 13)

Field Goals

Career 4, 4x, last vs. UMASS (Dec. 20)

Season 4, 2x, last vs. UMASS (Dec. 20)

Field Goal Attempts

Career 13, vs. Illinois State (Nov. 16, 2017)

Season 13, vs. Illinois State (Nov. 16, 2017)

3-Point Field Goals

Career 3, vs. Western Michigan (Nov. 13, 2017)

Season 3, vs. Western Michigan (Nov. 13, 2017)

3-Point Field Goal Attempts

Career 10, vs. Illinois State (Nov. 16, 2017)

Season 10, vs. Illinois State (Nov. 16, 2017)

Free Throws

Career 6, vs. UMASS (Dec. 2, 2017)

Season 6, vs. UMASS (Dec. 2, 2017)

Free Throw Attempts

Career 9, vs. UMASS (Dec. 2, 2017)

Season 9, vs. UMASS (Dec. 2, 2017)

Rebounds

Career 10, at FIU (Nov. 27, 2017)

Season 10, at FIU (Nov. 27, 2017)

Assists

Career 9, vs. UTEP (Nov. 17, 2017)

Season 9, vs. UTEP (Nov. 17, 2017)

Blocks

Career 1, 3x, last vs. Wyoming (Dec. 6, 2017)

Season 1, 2x, last vs. Wyoming (Dec. 6, 2017)

Steals

Career 3, UMASS (Dec. 2, 2017)

Season 3, UMASS (Dec. 2, 2017)

Minutes

Career 37, at Ole Miss (March 4, 2017)

Season 33, vs. Illinois State (Nov. 16, 2017))

2017-18 GAME-BY-GAME STATS

Opponent	Date	GS	Min	FG-FGA	Pct	3FG-FGA	Pct	FT-FTA	Pct	Off	Def	Tot	Avg	PF	FO	A	TO	Blk	Stl	Pts	Avg
at Wofford	11/10	*	25	2-7	.285	1-2	.500	0-0	.000	0	2	2	2.0	0	0	3	0	0	0	5	5.0
Western Michigan	11/13	*	19	4-5	.800	3-3	1.000	4-4	1.000	0	4	4	3.0	2	0	2	2	0	0	15	10.0
vs. Illinois State	11/16	*	33	3-13	.231	2-10	.200	2-4	.500	0	9	9	5.0	2	0	5	1	0	0	10	10.0
vs. UTEP	11/17	*	21	3-6	.500	0-1	.000	0-0	.000	1	3	4	4.8	2	0	9	4	0	1	6	9.0
vs. Western Michigan	11/19	*	27	2-8	.250	1-4	.250	4-8	.500	0	5	5	4.8	1	0	6	2	0	0	9	9.0
at FIU	11/27	*	28	3-5	.600	1-2	.500	0-0	.000	3	7	10	5.7	1	0	7	1	0	1	7	8.7
vs. Temple	11/30	*	28	3-6	.500	1-3	.333	0-0	.000	0	3	3	5.3	1	0	1	3	1	0	7	8.4
UMass	12/2	*	31	4-8	.500	0-1	.000	6-9	.667	1	1	2	4.9	0	0	4	0	0	3	14	9.1
Wyoming	12/6	*	24	3-6	.500	0-2	.000	3-4	.750	1	0	1	4.4	3	0	2	3	1	0	9	9.1
Coastal Carolina	12/9	*	25	3-9	.333	0-2	.000	3-5	.600	1	0	1	4.1	3	0	4	2	0	1	9	9.1
at Clemson	12/19	*	15	1-7	.142	1-5	.200	0-0	.000	0	1	1	3.8	3	0	1	1	0	0	3	8.5
Limestone	12/27	*	24	2-9	.222	0-3	.000	2-2	1.000	0	4	4	3.8	1	0	3	3	0	0	6	8.3
at Ole Miss	12/31	-	-	-	-	-	-	-	-	-	-	-	3.8	-	-	-	-	-	-	-	8.3
Missouri	1/3	-	-	-	-	-	-	-	-	-	-	-	3.8	-	-	-	-	-	-	-	8.3
Vanderbilt	1/6	-	-	-	-	-	-	-	-	-	-	-	3.8	-	-	-	-	-	-	-	8.3
at Alabama	1/9	-	-	-	-	-	-	-	-	-	-	-	-	-	-	-	-	-	-	-	-
at Georgia	1/13	-	-	-	-	-	-	-	-	-	-	-	-	-	-	-	-	-	-	-	-
Kentucky	1/16	-	-	-	-	-	-	-	-	-	-	-	-	-	-	-	-	-	-	-	-
Tennessee	1/20	-	-	-	-	-	-	-	-	-	-	-	-	-	-	-	-	-	-	-	-
at Florida	1/24	-	-	-	-	-	-	-	-	-	-	-	-	-	-	-	-	-	-	-	-
Texas Tech	1/27	-	-	-	-	-	-	-	-	-	-	-	-	-	-	-	-	-	-	-	-
Miss. State	1/31	-	-	-	-	-	-	-	-	-	-	-	-	-	-	-	-	-	-	-	-
at Texas A&M	2/3	-	-	-	-	-	-	-	-	-	-	-	-	-	-	-	-	-	-	-	-
at Arkansas	2/6	-	-	-	-	-	-	-	-	-	-	-	-	-	-	-	-	-	-	-	-
Florida	2/10	-	-	-	-	-	-	-	-	-	-	-	-	-	-	-	-	-	-	-	-
at Tennessee	2/13	-	-	-	-	-	-	-	-	-	-	-	-	-	-	-	-	-	-	-	-
Auburn	2/17	-	-	-	-	-	-	-	-	-	-	-	-	-	-	-	-	-	-	-	-
Georgia	2/21	-	-	-	-	-	-	-	-	-	-	-	-	-	-	-	-	-	-	-	-
at Miss. State	2/24	-	-	-	-	-	-	-	-	-	-	-	-	-	-	-	-	-	-	-	-
LSU	2/28	-	-	-	-	-	-	-	-	-	-	-	-	-	-	-	-	-	-	-	-
at Auburn	3/3	-	-	-	-	-	-	-	-	-	-	-	-	-	-	-	-	-	-	-	-
vs. SEC Tourn.	3/7-11	-	-	-	-	-	-	-	-	-	-	-	-	-	-	-	-	-	-	-	-
vs. NCAA Tourn.	3/15-4/2	-	-	-	-	-	-	-	-	-	-	-	-	-	-	-	-	-	-	-	-

CAREER STATISTICS

Season	GP-GS	Min	Avg	FG	FGA	Pct	3FG	3FGA	Pct	FT	FIA	Pct	Off	Def	Tot	Avg	PF	FO	Ast	TO	Blk	Stl	Pts	Avg
2016-17	35-3	582	16.6	39	133	.293	15	69	.217	20	31	.645	16	41	57	1.6	48	1	49	37	1	14	113	3.2
2017-18	12-12	300	25.0	33	89	.371	10	38	.263	24	36	.667	7	39	46	3.8	19	0	47	22	2	6	100	8.3
Totals	47-15	882	18.8	72	222	.324	25	107	.234	44	67	.657	23	80	103	2.2	67	1	96	59	3	20	213	4.5

(SEC ONLY)

Season	GP-GS	Min	Avg	FG	FGA	Pct	3FG	3FGA	Pct	FT	FIA	Pct	Off	Def	Tot	Avg	PF	FO	Ast	TO	Blk	Stl	Pts	Avg
2017	17-2	284	16.7	18	61	.295	8	33	.242	12	17	.706	9	15	24	1.4	23	0	23	17	0	7	56	3.3
2018																								

Totals



#1 KORY HOLDEN

R-JUNIOR | GUARD | 6'1" | 197 | 2 LETTERS

SALISBURY, MD./DELAWARE

SEASON NOTABLES

- > Transfer guard from Delaware who posted 892 career points in two seasons with the Blue Hens
- > Dished two assists in exhibition vs. Erskine (Oct. 30), but didn't play in the Hoops 4 Hurricane Relief exhibition vs. Virginia Tech due to a sore knee
- > Saw first action as a Gamecock at Wofford (Nov. 10), scoring two points with two rebounds and two assists
- > Came off the bench to score six points in win vs. Western Michigan (Nov. 13)
- > Scored in double-digits for the first time as a Gamecock finishing with 11 points in just 16 minutes off the bench in victory over UTEP (Nov. 17), went 4-for-5 from the field and had two assists
- > Tallied eight points in 15 minutes off the bench in loss at Clemson (Dec. 19), left the game early due to injury
- > Out indefinitely due to a left hamstring strain suffered in the Clemson contest

SUPERLATIVES

	'17-18	Career
Double-figure scoring	1	44
3+ assists	2	50
5+ assists	-	29

* led or shared team lead

HOLDEN'S CAREER HIGHS

Points

Career 35, vs. Boston College (Dec. 19, 2015)

Season 11, vs. UTEP (Nov. 17, 2017)

Field Goals

Career 12, vs. Boston College (Dec. 19, 2015)

Season 4, 2x, last at Clemson (Dec. 19, 2017)

Field Goal Attempts

Career 26, vs. Boston College (Dec. 19, 2015)

Season 6, vs. Western Michigan (Nov. 13, 2017)

3-Point Field Goals

Career 6, 3x, last vs. William & Mary (Jan. 28, 2016)

Season 1, vs. UTEP (Nov. 17, 2017)

3-Point Field Goal Attempts

Career 13, vs. Boston College (Dec. 19, 2015)

Season 2, vs. UTEP (Nov. 17, 2017)

Free Throws

Career 15, twice, last at Towson (Jan. 30, 2016)

Season 2, vs. UTEP (Nov. 17, 2017)

Free Throw Attempts

Career 16, at UNCW (Jan. 8, 2015)

Season 4, vs. UTEP (Nov. 17, 2017)

Rebounds

Career 7, 4x, last vs. Col of Charl. (March 4, 2016)

Season 4, vs. Wyoming (Dec. 6, 2017)

Assists

Career 9, vs. William & Mary (Jan. 22, 2015)

Season 3, 2x, last vs. Coastal Carolina (Dec. 9, 2017)

Blocks

Career 1, 7x, last at Clemson (Dec. 19, 2017)

Season 1, at Clemson (Dec. 19, 2017)

Steals

Career 3, at Robert Morris (Dec. 22, 2014)

Season 1, at Clemson (Dec. 19, 2017)

Minutes

Career 45, at Towson (Jan. 30, 2016)

Season 16, 2x, last vs. Wyoming (Dec. 6, 2017)

2017-18 GAME-BY-GAME STATS

Opponent	Date	GS	Min	FG-FGA	Pct	3FG-FGA	Pct	FT-FTA	Pct	Off	Def	Tot	Avg	PF	FO	A	TO	Blk	Stl	Pts	Avg
at Wofford	11/10	-	8	1-2	.500	0-1	.000	0-0	.000	1	1	2	2.0	3	0	2	0	0	0	2	2.0
Western Michigan	11/13	-	12	3-6	.500	0-1	.000	0-0	.000	0	3	3	2.5	0	0	1	2	0	0	6	4.0
vs. Illinois State	11/16	-	7	0-2	.000	0-0	.000	0-0	.000	0	0	0	1.3	3	0	1	2	0	0	0	2.7
vs. UTEP	11/17	-	16	4-5	.800	1-2	.500	2-4	.500	0	0	0	1.3	1	0	2	1	0	0	11	4.8
vs. Western Michigan	11/19	-	9	1-3	.333	1-1	1.000	3-4	.750	1	0	1	1.2	3	6	1	0	0	0	6	5.0
at FIU	11/27	-	12	0-3	.000	0-2	.000	0-1	.000	0	0	0	1.0	1	0	2	2	0	0	0	4.2
vs. Temple	11/30	-	4	0-2	.000	0-0	.000	0-0	.000	0	0	0	0.9	1	0	0	0	0	0	0	3.6
UMass	12/2	-	8	0-1	.000	0-1	.000	0-0	.000	0	0	0	0.8	0	0	3	4	0	0	0	3.1
Wyoming	12/6	-	16	0-3	.000	0-2	.000	1-2	.500	0	4	4	1.1	0	0	2	2	0	0	1	2.9
Coastal Carolina	12/9	-	13	1-5	.200	0-1	.000	0-0	.000	1	0	1	1.1	1	0	3	1	0	0	2	2.8
at Clemson	12/19	-	15	4-5	.800	0-0	.000	0-0	.000	0	1	1	1.1	0	0	1	3	1	1	8	3.3
Limestone	12/27	-	-	-	-	-	-	-	-	-	-	-	1.1	-	-	-	-	-	-	-	3.3
at Ole Miss	12/31	-	-	-	-	-	-	-	-	-	-	-	1.1	-	-	-	-	-	-	-	3.3
Missouri	1/3	-	-	-	-	-	-	-	-	-	-	-	1.1	-	-	-	-	-	-	-	3.3
Vanderbilt	1/6	-	-	-	-	-	-	-	-	-	-	-	1.1	-	-	-	-	-	-	-	3.3
at Alabama	1/9	-	-	-	-	-	-	-	-	-	-	-	1.1	-	-	-	-	-	-	-	3.3
at Georgia	1/13	-	-	-	-	-	-	-	-	-	-	-	-	-	-	-	-	-	-	-	-
Kentucky	1/16	-	-	-	-	-	-	-	-	-	-	-	-	-	-	-	-	-	-	-	-
Tennessee	1/20	-	-	-	-	-	-	-	-	-	-	-	-	-	-	-	-	-	-	-	-
at Florida	1/24	-	-	-	-	-	-	-	-	-	-	-	-	-	-	-	-	-	-	-	-
Texas Tech	1/27	-	-	-	-	-	-	-	-	-	-	-	-	-	-	-	-	-	-	-	-
Miss. State	1/31	-	-	-	-	-	-	-	-	-	-	-	-	-	-	-	-	-	-	-	-
at Texas A&M	2/3	-	-	-	-	-	-	-	-	-	-	-	-	-	-	-	-	-	-	-	-
at Arkansas	2/6	-	-	-	-	-	-	-	-	-	-	-	-	-	-	-	-	-	-	-	-
Florida	2/10	-	-	-	-	-	-	-	-	-	-	-	-	-	-	-	-	-	-	-	-
at Tennessee	2/13	-	-	-	-	-	-	-	-	-	-	-	-	-	-	-	-	-	-	-	-
Auburn	2/17	-	-	-	-	-	-	-	-	-	-	-	-	-	-	-	-	-	-	-	-
Georgia	2/21	-	-	-	-	-	-	-	-	-	-	-	-	-	-	-	-	-	-	-	-
at Miss. State	2/24	-	-	-	-	-	-	-	-	-	-	-	-	-	-	-	-	-	-	-	-
LSU	2/28	-	-	-	-	-	-	-	-	-	-	-	-	-	-	-	-	-	-	-	-
at Auburn	3/3	-	-	-	-	-	-	-	-	-	-	-	-	-	-	-	-	-	-	-	-
vs. SEC Tourn.	3/7-11	-	-	-	-	-	-	-	-	-	-	-	-	-	-	-	-	-	-	-	-
vs. NCAA Tourn.	3/15-4/2	-	-	-	-	-	-	-	-	-	-	-	-	-	-	-	-	-	-	-	-

CAREER STATISTICS

Season	GP-GS	Min	Avg	FG	FGA	Pct	3FG	3FGA	Pct	FT	FTA	Pct	Off	Def	Tot	Avg	PF	FO	Ast	TO	Blk	Stl	Pts	Avg
2014-15%	29-28	990	34.1	117	296	.395	24	64	.375	102	135	.756	16	74	90	3.1	58	2	144	95	4	16	360	12.4
2015-16%	30-27	1088	36.3	181	459	.394	69	178	.388	101	127	.795	16	75	91	3.0	62	0	126	88	2	12	532	17.7
2017-18	11-0	120	10.9	14	37	.378	2	11	.182	6	11	.545	3	9	12	1.1	13	0	18	17	1	1	36	3.3
Totals	70-55	2213	31.6	312	792	.394	95	253	.375	209	273	.766	35	158	193	2.8	133	2	288	200	7	29	928	13.3

% - at Delaware

(SEC ONLY)

Season	GP-GS	Min	Avg	FG	FGA	Pct	3FG	3FGA	Pct	FT	FTA	Pct	Off	Def	Tot	Avg	PF	FO	Ast	TO	Blk	Stl	Pts	Avg
2018																								



#30 CHRIS SILVA

JUNIOR | FORWARD | 6'9" | 223 | 2 LETTERS

LIBREVILLE, GABON/ROSELLE (N.J.)

SEASON NOTABLES

- > Gamecocks top returning scorer (10.2), rebounder (6.1) and shot blocker (1.4)
- > ESPN's Jay Bilas ranked him as one of his "30 best in-your-grill" defenders
- > Had sixth career double-double in win vs. Western Michigan (Nov. 13) with 10 points and 10 rebounds; made first career 3-pointer in the first half
- > Poured in 26 points in road win at FIU (Nov. 27), went 10-for-13 (10 made field goals were career-high) and also had 10 rebounds for his seventh career double-double and his second of the 2017-18 campaign
- > Led team with 19 points and 10 rebounds in win over Wyoming (Dec. 6), marked his third double-double of the season and the eighth of his career
- > Had 15 points and nine rebounds in win over Coastal Carolina (Dec. 9), went 10-for-13 at the free throw line and played career-high 35 minutes
- > Had 21 points & 13 rebounds (tied career high) in loss at Ole Miss (Dec. 31), also went 11-of-14 at FT line & had two blocks
- > Recorded 18 points in just 17 minutes of action in loss vs. Mizzou (Jan. 3), went 9-for-10 at the free throw line and knocked down his fourth 3 of the season in the second half
- > Scored new career-high 27 points in win vs. Vanderbilt (Jan. 6), also had eight rebounds in 31 minutes, went 9-for-15 from the field and 9-for-12 at the charity stripe

SUPERLATIVES

	'17-18	Career
Double-figure scoring	12	40
Double-Figure rebounding	5	12
Double-doubles	4	9
2+ blocks	6	32
Team high scoring*	8	10
Team high rebounding*	12	34
Team high blocks*	9	35

* led or shared team lead

SILVA'S CAREER HIGHS

Points

Career 27, vs. Vanderbilt (Jan. 6, 2018)

Season 27, vs. Vanderbilt (Jan. 6, 2018)

Field Goals

Career 10, at FIU (Nov. 27, 2017)

Season 10, at FIU (Nov. 27, 2017)

Field Goal Attempts

Career 15, vs. Vanderbilt (Jan. 6, 2018)

Season 15, vs. Vanderbilt (Jan. 6, 2018)

3-Point Field Goals

Career 1, 4x, last vs. Mizzou (Jan. 3, 2018)

Season 1, 4x, last vs. Mizzou (Jan. 3, 2018)

3-Point Field Goal Attempts

Career 2, vs. UTEP (Nov. 17, 2017)

Season 2, vs. UTEP (Nov. 17, 2017)

Free Throws

Career 11, at Ole Miss (Dec. 31, 2017)

Season 11, at Ole Miss (Dec. 31, 2017)

Free Throw Attempts

Career 14, 3x, last at Ole Miss (Dec. 31, 2017)

Season 14, 3x, last at Ole Miss (Dec. 31, 2017)

Rebounds

Career 13, 2x, last at Ole Miss (Dec. 31, 2017)

Season 13, at Ole Miss (Dec. 31, 2017)

Assists

Career 2, 3x, last vs. Wyoming (Dec. 6, 2017)

Season 2, 3x, last vs. Wyoming (Dec. 6, 2017)

Blocks

Career 5, vs. FIU (Dec. 4, 2016)

Season 3, 2x, last vs. Coastal Carolina (Dec. 9, 2017)

Steals

Career 3, twice, last vs. FIU (Dec. 4, 2016)

Season 2, 3x, last vs. Coastal Carolina (Dec. 9, 2017)

Minutes Played

Career 35, vs. Coastal Carolina (Dec. 9, 2017)

Season 35, vs. Coastal Carolina (Dec. 9, 2017)

2017-18 GAME-BY-GAME STATS

Opponent	Date	GS	Min	FG-FGA	Pct	3FG-FGA	Pct	FT-FTA	Pct	Off	Def	Tot	Avg	PF	FO	A	TO	Blk	Stl	Pts	Avg
at Wofford	11/10	*	20	2-5	.400	0-1	.000	5-6	.833	3	7	10	10.0	3	0	2	5	2	2	9	9.0
Western Michigan	11/13	*	21	3-5	.600	1-1	1.000	3-4	.750	2	8	10	10.0	3	0	1	1	1	1	10	9.5
vs. Illinois State	11/16	*	17	0-1	.000	0-0	.000	10-14	.714	2	4	6	8.7	5	1	1	2	3	0	10	9.7
vs. UTEP	11/17	*	23	3-8	.375	1-2	.500	8-9	.889	3	4	7	8.3	4	0	1	4	2	1	15	11.0
vs. Western Michigan	11/19	*	25	4-5	.800	0-0	.000	6-8	.750	3	2	5	7.6	3	0	2	0	0	1	14	11.6
at FIU	11/27	*	29	10-13	.770	0-0	.000	6-10	.600	3	7	10	8.0	4	0	1	4	1	0	26	14.0
vs. Temple	11/30	*	28	2-10	.200	0-1	.000	1-2	.500	4	5	9	8.1	3	0	1	6	2	0	5	12.7
UMass	12/2	*	18	6-7	.857	0-0	.000	2-3	.667	0	4	4	7.6	4	0	1	3	0	2	14	12.9
Wyoming	12/6	*	27	5-9	.556	0-1	.000	9-14	.643	2	8	10	7.9	3	0	2	3	1	0	19	13.6
Coastal Carolina	12/9	*	35	2-5	.400	1-1	1.000	10-13	.769	2	7	9	8.0	1	0	1	1	3	2	15	13.7
at Clemson	12/19	*	25	4-10	.400	0-1	.000	4-4	1.000	3	6	9	8.1	4	0	0	4	1	0	12	13.5
Limestone	12/27	*	10	0-3	.000	0-0	.000	4-4	1.000	3	4	7	8.0	3	0	0	0	1	0	4	12.8
at Ole Miss	12/31	*	30	5-11	.455	0-0	.000	11-14	.786	6	7	13	8.4	4	0	1	1	2	0	21	13.4
Missouri	1/3	*	17	4-6	.667	1-1	1.000	9-10	.900	3	2	5	8.1	4	0	0	4	1	0	18	13.7
Vanderbilt	1/6	*	31	9-15	.600	0-0	.000	9-12	.750	2	6	8	8.1	1	0	1	1	0	0	27	14.6
at Alabama	1/9																				
at Georgia	1/13																				
Kentucky	1/16																				
Tennessee	1/20																				
at Florida	1/24																				
Texas Tech	1/27																				
Miss. State	1/31																				
at Texas A&M	2/3																				
at Arkansas	2/6																				
Florida	2/10																				
at Tennessee	2/13																				
Auburn	2/17																				
Georgia	2/21																				
at Miss. State	2/24																				
LSU	2/28																				
at Auburn	3/3																				
vs. SEC Tourn.	3/7-11																				
vs. NCAA Tourn.	3/15-4/2																				

CAREER STATISTICS

Season	GP-GS	Min	Avg	FG	FGA	Pct	3FG	3FGA	Pct	FT	FIA	Pct	Off	Def	Tot	Avg	PF	FO	Ast	TO	Blk	Stl	Pts	Avg
2015-16	32-6	425	13.3	53	110	.482	0	0	.000	67	110	.609	56	87	143	4.5	100	3	6	34	28	14	173	5.4
2016-17	37-37	776	21.0	122	233	.524	0	1	.000	134	179	.749	84	141	225	6.1	141	10	13	69	51	22	378	10.2
2017-18	15-15	356	23.7	59	113	.522	4	9	.444	97	127	.764	41	81	122	8.1	49	1	15	39	20	9	219	14.6
Totals	84-58	1557	18.5	234	456	.513	4	10	.400	298	416	.716	181	309	490	5.8	290	14	34	142	99	45	770	9.2

(SEC ONLY)

Season	GP-GS	Min	Avg	FG	FGA	Pct	3FG	3FGA	Pct	FT	FIA	Pct	Off	Def	Tot	Avg	PF	FO	Ast	TO	Blk	Stl	Pts	Avg
2016	18-6	221	12.3	30	54	.556	0	0	.000	27	47	.574	27	46	73	4.1	57	2	3	15	10	6	87	4.8
2017	18-18	370	20.6	64	117	.547	0	0	.000	62	82	.756	35	55	90	5.0	69	6	5	38	15	13	190	10.6
2018	3-3	78	26.0	18	32	.563	1	1	1.000	29	36	.806	11	15	26	8.7	9	0	2	6	3	0	66	22.0
Totals	39-27	669	17.2	112	203	.552	1	1	1.000	118	165	.715	73	116	189	4.8	135	8	10	59	28	19	343	8.8



#13 TOMMY CORCHIANI

SOPHOMORE | GUARD | 6'3" | 180 | 1 LETTER

RALEIGH, N.C./RAVENS CROFT

SEASON NOTABLES

- > Saw action in five contests during rookie season
- > Saw action in opener at Wofford (Nov. 10)
- > Collected a pair of rebounds in two minutes vs. Limestone (Dec. 27)

CORCHIANI'S CAREER HIGHS

Points

Career -

Season -

Field Goals

Career -

Season -

Field Goal Attempts

Career -

Season -

3-Point Field Goals

Career -

Season -

3-Point Field Goal Attempts

Career -

Season -

Free Throws

Career -

Season -

Free Throw Attempts

Career -

Season -

Rebounds

Career 2, vs. Limestone (Dec. 27, 2017)

Season 2, vs. Limestone (Dec. 27, 2017)

Assists

Career -

Season -

Blocks

Career -

Season -

Steals

Career -

Season -

Minutes

Career 4, vs. Auburn (Jan. 24, 2017)

Season 2, vs. Limestone (Dec. 27, 2017)

2017-18 GAME-BY-GAME STATS

Opponent	Date	GS	Min	FG-FGA	Pct	3FG-3FGA	Pct	FT-FTA	Pct	Off	Def	Tot	Avg	PF	FO	A	TO	Blk	Stl	Pts	Avg
at Wofford	11/10	-	1	0-0	.000	0-0	.000	0-0	.000	0	0	0	0.0	0	0	0	0	0	0	0	0.0
Western Michigan	11/13	-	-	-	-	-	-	-	-	DNP Coaches Decision		-	0.0	-	-	-	-	-	-	-	0.0
vs. Illinois State	11/16	-	-	-	-	-	-	-	-	DNP Coaches Decision		-	0.0	-	-	-	-	-	-	-	0.0
vs. UTEP	11/17	-	-	-	-	-	-	-	-	DNP Coaches Decision		-	0.0	-	-	-	-	-	-	-	0.0
vs. Western Michigan	11/19	-	-	-	-	-	-	-	-	DNP Coaches Decision		-	0.0	-	-	-	-	-	-	-	0.0
at FIU	11/27	-	-	-	-	-	-	-	-	DNP Coaches Decision		-	0.0	-	-	-	-	-	-	-	0.0
vs. Temple	11/30	-	-	-	-	-	-	-	-	DNP Coaches Decision		-	0.0	-	-	-	-	-	-	-	0.0
UMass	12/2	-	-	-	-	-	-	-	-	DNP Coaches Decision		-	0.0	-	-	-	-	-	-	-	0.0
Wyoming	12/6	-	-	-	-	-	-	-	-	DNP Coaches Decision		-	0.0	-	-	-	-	-	-	-	0.0
Coastal Carolina	12/9	-	-	-	-	-	-	-	-	DNP Coaches Decision		-	0.0	-	-	-	-	-	-	-	0.0
at Clemson	12/19	-	-	-	-	-	-	-	-	DNP Coaches Decision		-	0.0	-	-	-	-	-	-	-	0.0
Limestone	12/27	-	2	0-0	.000	0-0	.000	0-0	.000	0	2	2	1.0	0	0	0	0	0	0	0	0.0
at Ole Miss	12/31	-	-	-	-	-	-	-	-	DNP Coaches Decision		-	0.0	-	-	-	-	-	-	-	0.0
Missouri	1/3	-	-	-	-	-	-	-	-	DNP Knee Injury		-	0.0	-	-	-	-	-	-	-	0.0
Vanderbilt	1/6	-	-	-	-	-	-	-	-	DNP Knee Injury		-	0.0	-	-	-	-	-	-	-	0.0
at Alabama	1/9	-	-	-	-	-	-	-	-	-	-	-	-	-	-	-	-	-	-	-	-
at Georgia	1/13	-	-	-	-	-	-	-	-	-	-	-	-	-	-	-	-	-	-	-	-
Kentucky	1/16	-	-	-	-	-	-	-	-	-	-	-	-	-	-	-	-	-	-	-	-
Tennessee	1/20	-	-	-	-	-	-	-	-	-	-	-	-	-	-	-	-	-	-	-	-
at Florida	1/24	-	-	-	-	-	-	-	-	-	-	-	-	-	-	-	-	-	-	-	-
Texas Tech	1/27	-	-	-	-	-	-	-	-	-	-	-	-	-	-	-	-	-	-	-	-
Miss. State	1/31	-	-	-	-	-	-	-	-	-	-	-	-	-	-	-	-	-	-	-	-
at Texas A&M	2/3	-	-	-	-	-	-	-	-	-	-	-	-	-	-	-	-	-	-	-	-
at Arkansas	2/6	-	-	-	-	-	-	-	-	-	-	-	-	-	-	-	-	-	-	-	-
Florida	2/10	-	-	-	-	-	-	-	-	-	-	-	-	-	-	-	-	-	-	-	-
at Tennessee	2/13	-	-	-	-	-	-	-	-	-	-	-	-	-	-	-	-	-	-	-	-
Auburn	2/17	-	-	-	-	-	-	-	-	-	-	-	-	-	-	-	-	-	-	-	-
Georgia	2/21	-	-	-	-	-	-	-	-	-	-	-	-	-	-	-	-	-	-	-	-
at Miss. State	2/24	-	-	-	-	-	-	-	-	-	-	-	-	-	-	-	-	-	-	-	-
LSU	2/28	-	-	-	-	-	-	-	-	-	-	-	-	-	-	-	-	-	-	-	-
at Auburn	3/3	-	-	-	-	-	-	-	-	-	-	-	-	-	-	-	-	-	-	-	-
vs. SEC Tourn.	3/7-11	-	-	-	-	-	-	-	-	-	-	-	-	-	-	-	-	-	-	-	-
vs. NCAA Tourn.	3/15-4/2	-	-	-	-	-	-	-	-	-	-	-	-	-	-	-	-	-	-	-	-

CAREER STATISTICS

Season	GP-GS	Min	Avg	FG	FGA	Pct	3FG	3FGA	Pct	FT	FTA	Pct	Off	Def	Tot	Avg	PF	FO	Ast	TO	Blk	Stl	Pts	Avg
2016-17	5-0	11	2.2	0	0	.000	0	0	.000	0	0	.000	0	1	1	0.2	4	0	0	1	0	0	0	0.0
2017-18	2-0	3	1.5	0	0	.000	0	0	.000	0	0	.000	0	2	2	1.0	0	0	0	0	0	0	0	0.0
Totals	7-0	14	2.0	0	0	.000	0	0	.000	0	0	.000	0	3	3	0.4	4	0	0	1	0	0	0	0.0

(SEC ONLY)

Season	GP-GS	Min	Avg	FG	FGA	Pct	3FG	3FGA	Pct	FT	FTA	Pct	Off	Def	Tot	Avg	PF	FO	Ast	TO	Blk	Stl	Pts	Avg
2017	2-0	6	3.0	0	0	.000	0	0	.000	0	0	.000	0	0	0	0.0	1	0	0	0	0	0	0	0.0



#12 KHADIM GUEYE

SOPHOMORE | FORWARD | 7'0" | 248 | 1 LETTER

DAKAR, SENEGAL/VICTORY ROCK PREP

SEASON NOTABLES

- > Saw action in 28 games last season
- > Scored three points with a block in exhibition vs. Erskine (Oct. 30), and posted two points with two rebounds in Hoops 4 Hurricane Relief exhibition vs. Virginia Tech (Nov. 5)
- > Saw 10 minutes of action in opener at Wofford (Nov. 10), pulling down four rebounds
- > Played seven minutes and notched one rebound in win at FIU (Nov. 27)
- > Pulled down a rebound with one steal vs. Limestone (Dec. 27)

GUEYE'S CAREER HIGHS

Points

Career 6, vs. SC State (Nov. 18, 2016)

Season -

Field Goals

Career 2, vs. Lander (Dec. 27, 2016)

Season -

Field Goal Attempts

Career 3, twice, last vs. Lander (Dec. 27, 2016)

Season -

3-Point Field Goals

Career -

Season -

3-Point Field Goal Attempts

Career -

Season -

Free Throws

Career 4, vs. SC State (Nov. 18, 2016)

Season -

Free Throw Attempts

Career 4, vs. SC State (Nov. 18, 2016)

Season -

Rebounds

Career 5, vs. SC State (Nov. 18, 2016)

Season 4, at Wofford (Nov. 10, 2017)

Assists

Career 1, twice, last vs. Georgia (Feb. 4, 2017)

Season -

Blocks

Career 2, twice, last vs. Lander (Dec. 27, 2016)

Season -

Steals

Career 1, 3x, last vs. Limestone (Dec. 27, 2017)

Season 1, vs. Limestone (Dec. 27, 2017)

Minutes

Career 18, vs. Lander (Dec. 27, 2016)

Season 10, at Wofford (Nov. 10, 2017)

SUPERLATIVES

'17-18 Season Career
Team high blocks* - 2

* led or shared team lead

2017-18 GAME-BY-GAME STATS

Opponent	Date	GS	Min	FG-FGA	Pct	3FG-FGA	Pct	FT-FTA	Pct	Off	Def	Tot	Avg	PF	FO	A	TO	Blk	Stl	Pts	Avg
at Wofford	11/10	-	10	0-0	.000	0-0	.000	0-0	.000	2	2	4	4.0	2	0	0	2	0	0	0	0.0
Western Michigan	11/13	-	4	0-0	.000	0-0	.000	0-0	.000	0	0	0	2.0	0	0	0	0	0	0	0	0.0
vs. Illinois State	11/16	-	5	0-0	.000	0-0	.000	0-0	.000	0	0	0	1.3	1	0	0	0	0	0	0	0.0
vs. UTPEP	11/17	-	2	0-0	.000	0-0	.000	0-0	.000	0	0	0	1.0	1	0	0	0	0	0	0	0.0
vs. Western Michigan	11/19	-	-	-	-	-	-	-	DNP Coaches Decision	-	-	-	1.0	-	-	-	-	-	-	-	0.0
at FIU	11/27	-	7	0-0	.000	0-0	.000	0-0	.000	1	0	1	1.0	2	0	0	2	0	0	0	0.0
vs. Temple	11/30	-	-	-	-	-	-	-	DNP Coaches Decision	-	-	-	1.0	-	-	-	-	-	-	-	0.0
UMass	12/2	-	-	-	-	-	-	-	DNP Coaches Decision	-	-	-	1.0	-	-	-	-	-	-	-	0.0
Wyoming	12/6	-	-	-	-	-	-	-	DNP Coaches Decision	-	-	-	1.0	-	-	-	-	-	-	-	0.0
Coastal Carolina	12/9	-	-	-	-	-	-	-	DNP Coaches Decision	-	-	-	1.0	-	-	-	-	-	-	-	0.0
at Clemson	12/19	-	-	-	-	-	-	-	DNP Coaches Decision	-	-	-	1.0	-	-	-	-	-	-	-	0.0
Limestone	12/27	-	9	0-0	.000	0-0	.000	0-0	.000	0	1	1	1.0	2	0	0	0	0	0	1	0.0
at Ole Miss	12/31	-	4	0-0	.000	0-0	.000	0-0	.000	0	0	0	0.9	0	0	0	0	0	0	0	0.0
Missouri	1/3	-	5	0-0	.000	0-0	.000	0-0	.000	0	1	1	0.9	0	0	0	0	0	0	0	0.0
Vanderbilt	1/6	-	-	-	-	-	-	-	DNP Coaches Decision	-	-	-	0.9	-	-	-	-	-	-	-	0.0
at Alabama	1/9	-	-	-	-	-	-	-	-	-	-	-	-	-	-	-	-	-	-	-	-
at Georgia	1/13	-	-	-	-	-	-	-	-	-	-	-	-	-	-	-	-	-	-	-	-
Kentucky	1/16	-	-	-	-	-	-	-	-	-	-	-	-	-	-	-	-	-	-	-	-
Tennessee	1/20	-	-	-	-	-	-	-	-	-	-	-	-	-	-	-	-	-	-	-	-
at Florida	1/24	-	-	-	-	-	-	-	-	-	-	-	-	-	-	-	-	-	-	-	-
Texas Tech	1/27	-	-	-	-	-	-	-	-	-	-	-	-	-	-	-	-	-	-	-	-
Miss. State	1/31	-	-	-	-	-	-	-	-	-	-	-	-	-	-	-	-	-	-	-	-
at Texas A&M	2/3	-	-	-	-	-	-	-	-	-	-	-	-	-	-	-	-	-	-	-	-
at Arkansas	2/6	-	-	-	-	-	-	-	-	-	-	-	-	-	-	-	-	-	-	-	-
Florida	2/10	-	-	-	-	-	-	-	-	-	-	-	-	-	-	-	-	-	-	-	-
at Tennessee	2/13	-	-	-	-	-	-	-	-	-	-	-	-	-	-	-	-	-	-	-	-
Auburn	2/17	-	-	-	-	-	-	-	-	-	-	-	-	-	-	-	-	-	-	-	-
Georgia	2/21	-	-	-	-	-	-	-	-	-	-	-	-	-	-	-	-	-	-	-	-
at Miss. State	2/24	-	-	-	-	-	-	-	-	-	-	-	-	-	-	-	-	-	-	-	-
LSU	2/28	-	-	-	-	-	-	-	-	-	-	-	-	-	-	-	-	-	-	-	-
at Auburn	3/3	-	-	-	-	-	-	-	-	-	-	-	-	-	-	-	-	-	-	-	-
vs. SEC Tourn.	3/7-11	-	-	-	-	-	-	-	-	-	-	-	-	-	-	-	-	-	-	-	-
vs. NCAA Tourn.	3/15-4/2	-	-	-	-	-	-	-	-	-	-	-	-	-	-	-	-	-	-	-	-

CAREER STATISTICS

Season	GP-GS	Min	Avg	FG	FGA	Pct	3FG	3FGA	Pct	FT	FTA	Pct	Off	Def	Tot	Avg	PF	FO	Ast	TO	Blk	Stl	Pts	Avg
2016-17	28-0	198	7.1	3	12	.250	0	0	.000	5	8	.625	8	18	26	0.9	41	0	2	10	7	2	11	0.4
2017-18	8-0	46	5.8	0	0	.000	0	0	.000	0	0	.000	3	4	7	0.9	8	0	0	4	0	1	0	0.0
Totals	36-0	244	6.8	3	12	.250	0	0	.000	5	8	.625	11	22	33	0.9	49	0	2	14	7	3	11	0.3

(SEC ONLY)

Season	GP-GS	Min	Avg	FG	FGA	Pct	3FG	3FGA	Pct	FT	FTA	Pct	Off	Def	Tot	Avg	PF	FO	Ast	TO	Blk	Stl	Pts	Avg
2017	14-0	77	5.5	0	2	.000	0	0	.000	0	0	.000	2	7	9	0.6	16	0	1	5	1	1	0	0.0
2018	2-0	9	4.5	0	0	.000	0	0	.000	0	0	.000	0	1	1	0.5	0	0	0	0	0	0	0	0.0
Totals	16-0	86	5.4	0	2	.000	0	0	.000	0	0	.000	2	8	10	0.6	16	0	1	5	1	1	0	0.0



#23 EVAN HINSON

SOPHOMORE | GUARD | 6'4" | 240 | 1 LETTER

DELTONA, FLA./DELTONA

SEASON NOTABLES

- > Also a member of the Gamecock football team, and will join the basketball squad following the end of the football season
- > Saw action in eight contests last season, scoring a season best four points in SEC Tournament action vs. Alabama
- > Dressed for the first time in the 2017-18 season vs. UMASS (Dec. 2) but did not log any minutes
- > Saw first action of the season in win vs. Wyoming (Dec. 6), played two minutes off the bench but did not score
- > Played five minutes off the bench and scored three points in win vs. Coastal Carolina (Dec. 9)
- > Logged career-high 14 minutes of action in loss vs. Mizzou (Jan. 3), scored two points, had four rebounds, an assist, a block and a steal
- > Made first career start in win vs. Vanderbilt (Jan. 6), scored career-high six points in 13 minutes of action

HINSON'S CAREER HIGHS

Points

Career 6, vs. Vanderbilt (Jan. 6, 2018)

Season 6, vs. Vanderbilt (Jan. 6, 2018)

Field Goals

Career 2, 2x, last vs. Vanderbilt (Jan. 6, 2018)

Season 6, vs. Vanderbilt (Jan. 6, 2018)

Field Goal Attempts

Career 4, 2x, last vs. Vanderbilt (Jan. 6, 2018)

Season 4, vs. Vanderbilt (Jan. 6, 2018)

3-Point Field Goals

Career 1, vs. Tennessee (Feb. 25, 2017)

Season -

3-Point Field Goal Attempts

Career 2, 2x, last vs. Vanderbilt (Jan. 6, 2018)

Season 2, vs. Vanderbilt (Jan. 6, 2018)

Free Throws

Career 2, 3x, last vs. Vanderbilt (Jan. 6, 2018)

Season 2, 2x, last vs. Vanderbilt (Jan. 6, 2018)

Free Throw Attempts

Career 2, 4x, last vs. Vanderbilt (Jan. 6, 2018)

Season 2, 3x, last vs. Vanderbilt (Jan. 6, 2018)

Rebounds

Career 4, vs. Mizzou (Jan. 3, 2018)

Season 4, vs. Mizzou (Jan. 3, 2018)

Assists

Career 1, 2x, last vs. Mizzou (Jan. 3, 2018)

Season 1, vs. Mizzou (Jan. 3, 2018)

Blocks

Career 1, vs. Mizzou (Jan. 3, 2018)

Season 1, vs. Mizzou (Jan. 3, 2018)

Steals

Career 1, 3x, last vs. Mizzou (Jan. 3, 2018)

Season 1, vs. Mizzou (Jan. 3, 2018)

Minutes

Career 14, vs. Mizzou (Jan. 3, 2018)

Season 14, vs. Mizzou (Jan. 3, 2018)

2017-18 GAME-BY-GAME STATS

Opponent	Date	GS	Min	FG-FGA	Pct	3FG-3FGA	Pct	FT-FTA	Pct	Off	Def	Tot	Avg	PF	FO	A	TO	Blk	Stl	Pts	Avg
at Wofford	11/10	-	-	-	-	-	-	-	-	-	-	-	-	-	-	-	-	-	-	-	-
Western Michigan	11/13	-	-	-	-	-	-	-	-	-	-	-	-	-	-	-	-	-	-	-	-
vs. Illinois State	11/16	-	-	-	-	-	-	-	-	-	-	-	-	-	-	-	-	-	-	-	-
vs. UTEP	11/17	-	-	-	-	-	-	-	-	-	-	-	-	-	-	-	-	-	-	-	-
vs. Western Michigan	11/19	-	-	-	-	-	-	-	-	-	-	-	-	-	-	-	-	-	-	-	-
at FIU	11/27	-	-	-	-	-	-	-	-	-	-	-	-	-	-	-	-	-	-	-	-
vs. Temple	11/30	-	-	-	-	-	-	-	-	-	-	-	-	-	-	-	-	-	-	-	-
UMass	12/2	-	-	-	-	-	-	-	-	-	-	-	-	-	-	-	-	-	-	-	-
Wyoming	12/6	-	2	0-0	.000	0-0	.000	0-0	.000	0	0	0	0.0	-	-	-	-	-	-	-	0.0
Coastal Carolina	12/9	-	5	1-2	.500	0-0	.000	1-2	.500	0	0	0	0.0	1	0	0	1	0	0	3	1.5
at Clemson	12/19	-	2	0-0	.000	0-0	.000	0-0	.000	0	0	0	0.0	2	0	0	0	0	0	0	1.0
Limestone	12/27	-	-	-	-	-	-	-	-	-	-	-	-	-	-	-	-	-	-	-	-
at Ole Miss	12/31	-	-	-	-	-	-	-	-	-	-	-	-	-	-	-	-	-	-	-	-
Missouri	1/3	-	14	0-1	.000	0-0	.000	2-2	1.000	0	4	4	1.0	2	0	1	1	1	1	2	1.3
Vanderbilt	1/6	*	13	2-4	.500	0-2	.000	2-2	1.000	0	2	2	1.2	2	0	0	0	0	0	6	2.2
at Alabama	1/9																				
at Georgia	1/13																				
Kentucky	1/16																				
Tennessee	1/20																				
at Florida	1/24																				
Texas Tech	1/27																				
Miss. State	1/31																				
at Texas A&M	2/3																				
at Arkansas	2/6																				
Florida	2/10																				
at Tennessee	2/13																				
Auburn	2/17																				
Georgia	2/21																				
at Miss. State	2/24																				
LSU	2/28																				
at Auburn	3/3																				
vs. SEC Tourn.	3/7-11																				
vs. NCAA Tourn.	3/15-4/2																				

CAREER STATISTICS

Season	GP-GS	Min	Avg	FG	FGA	Pct	3FG	3FGA	Pct	FT	FIA	Pct	Off	Def	Tot	Avg	PF	FO	Ast	TO	Blk	Stl	Pts	Avg
2016-17	8-0	21	2.6	3	8	.375	1	5	.200	2	2	1.000	2	3	5	0.6	3	0	1	0	0	2	9	1.1
2017-18	5-1	36	7.2	3	7	.429	0	2	.000	5	6	.833	0	6	6	1.2	8	0	1	2	1	1	11	2.2
Totals	13-1	57	4.4	6	15	.400	1	7	.143	7	8	.875	2	9	11	0.8	11	0	2	2	1	3	20	1.5

(SEC ONLY)

Season	GP-GS	Min	Avg	FG	FGA	Pct	3FG	3FGA	Pct	FT	FIA	Pct	Off	Def	Tot	Avg	PF	FO	Ast	TO	Blk	Stl	Pts	Avg
2017	5-0	13	2.6	1	4	.250	1	3	.333	2	2	1.000	0	3	3	0.6	3	0	1	0	0	2	5	1.0
2017-18	2-1	27	13.5	2	5	.400	0	2	.000	4	4	1.000	0	6	6	3.0	4	0	1	1	1	1	8	4.0
Totals	7-1	40	5.7	3	9	.333	1	5	.200	6	6	1.000	0	9	9	1.3	7	0	2	1	1	3	13	1.9



#21 MAIK KOTSAR

SOPHOMORE | FORWARD | 6'10" | 260 | 1 LETTER

TALLIN, ESTONIA/SUNRISE CHRISTIAN ACADEMY

SEASON NOTABLES

- > Led the Gamecocks with 13 points, including 10 in the second half, in opener at Wofford (Nov. 10); also dished a team high four assists vs. the Terriers
- > Scored 10 points and pulled down six rebounds in win vs. Western Michigan (Nov. 13); also has two steals, one block and an assist
- > Tallied season-high 14 points on 6-of-10 shooting in team's blowout victory over UTEP (Nov. 17), led the team with two steals in the contest, also hit first career 3-pointer in the game
- > Had two steals, four rebounds and six points in win vs. Western Michigan in final game of Puerto Rico Tip-Off (Nov. 19), fourth-straight game with multiple steals
- > Matched career-high with 16 points in road win at FIU (Nov. 27), set career-highs for field goals made (8) and assists (6), also had three steals in 33 minutes
- > Had 12 points thanks to a pair of 3s in the first half in loss vs. Temple (Nov. 30) at Madison Square Garden
- > Had season-high eight rebounds to go alongside eight points in win vs. UMass (Dec. 2, 2017)
- > 13 points, four rebounds and a pair of blocks in home win over Limestone (Dec. 27)
- > Scored nine points and pulled down four rebounds in 33 minutes in loss vs. Mizzou (Jan. 3)

SUPERLATIVES

	'17-18 Season	Career
Double-figure scoring	6	15
Double-doubles	-	1
3+ steals	2	4
Team high scoring*	1	2
Team high rebounding*	-	9
Team high blocks*	6	12

* led or shared team lead

KOTSAR'S CAREER HIGHS

Points

Career 16, 2x, last at FIU (Nov. 27, 2017)

Season 16, at FIU (Nov. 27, 2017)

Field Goals

Career 8, at FIU (Nov. 27, 2017)

Season 8, at FIU (Nov. 27, 2017)

Field Goal Attempts

Career 13, 2x, last at FIU (Nov. 27, 2017)

Season 13, at FIU (Nov. 27, 2017)

3-Point Field Goals

Career 2, vs. Temple (Nov. 30, 2017)

Season 2, vs. Temple (Nov. 30, 2017)

3-Point Field Goal Attempts

Career 2, 3x, last vs. Temple (Nov. 30, 2017)

Season 2, 3x, last vs. Temple (Nov. 30, 2017)

Free Throws

Career 4, vs. Auburn (Jan. 24, 2017)

Season 3, 2x, last vs. Mizzou (Jan. 3, 2018)

Free Throw Attempts

Career 7, vs. Auburn (Jan. 24, 2017)

Season 6, vs. Western Michigan (Nov. 13, 2017)

Rebounds

Career 11, vs. Lander (Dec. 27, 2016)

Season 8, vs. UMass (Dec. 2, 2017)

Assists

Career 6, at FIU (Nov. 27, 2017)

Season 6, at FIU (Nov. 27, 2017)

Blocks

Career 3, vs. Mizzou (Jan. 3, 2018)

Season 3, vs. Mizzou (Jan. 3, 2018)

Steals

Career 4, vs. FIU (Dec. 4, 2016)

Season 3, 2x, last vs. Temple (Dec. 2, 2017)

Minutes

Career 36, vs. Florida (March 26, 2017)

Season 33, 2x, last vs. Mizzou (Jan. 3, 2018)

2017-18 GAME-BY-GAME STATS

Opponent	Date	GS	Min	FG-FGA	Pct	3FG-FGA	Pct	FT-FTA	Pct	Off	Def	Tot	Avg	PF	FO	A	TO	Blk	Stl	Pts	Avg
at Wofford	11/10	*	25	5-10	.500	0-1	.000	3-4	.750	2	1	3	3.0	3	0	4	1	0	1	13	13.0
Western Michigan	11/13	*	29	4-10	.400	0-2	.000	2-6	.333	3	3	6	4.5	2	0	1	2	1	2	10	11.5
vs. Illinois State	11/16	*	22	3-6	.500	0-0	.000	1-2	.500	2	4	6	5.0	5	1	1	4	0	2	7	10.0
vs. UTEP	11/17	*	20	6-10	.600	1-2	.500	1-2	.500	1	1	2	4.3	3	0	0	0	0	2	14	11.0
vs. Western Michigan	11/19	*	29	3-7	.429	0-0	.000	0-3	.000	1	3	4	4.2	3	0	0	1	1	2	6	10.0
at FIU	11/27	*	33	8-13	.615	0-1	.000	0-1	.000	3	3	6	4.5	1	0	6	1	1	3	16	11.0
vs. Temple	11/30	*	32	5-7	.714	2-2	1.000	0-0	.000	3	0	3	4.3	4	0	2	2	0	1	12	11.1
UMass	12/2	*	24	4-8	.500	0-1	.000	0-3	.000	3	5	8	4.8	4	0	1	1	0	3	8	10.8
Wyoming	12/6	*	30	3-8	.375	0-1	.000	0-3	.000	0	4	4	4.7	2	0	2	3	0	1	6	10.2
Coastal Carolina	12/9	*	30	3-7	.429	0-0	.000	0-0	.000	2	2	4	4.6	1	0	2	0	1	0	6	9.8
at Clemson	12/19	*	32	3-5	.600	0-0	.000	0-0	.000	1	5	6	4.7	1	0	0	1	2	1	6	9.5
Limestone	12/27	*	26	6-10	.600	0-0	.000	1-1	1.000	3	1	4	4.7	3	0	0	3	2	0	13	9.8
at Ole Miss	12/31	*	31	0-7	.000	0-1	.000	2-3	.666	0	4	4	4.6	3	0	2	4	1	0	2	9.2
Missouri	1/3	*	33	3-8	.375	0-2	.000	3-3	1.000	2	2	4	4.6	2	0	2	1	3	0	9	9.1
Vanderbilt	1/6	*	20	1-2	.500	0-0	.000	0-0	.000	0	5	5	4.6	4	0	1	2	1	0	2	8.7
at Alabama	1/9																				
at Georgia	1/13																				
Kentucky	1/16																				
Tennessee	1/20																				
at Florida	1/24																				
Texas Tech	1/27																				
Miss. State	1/31																				
at Texas A&M	2/3																				
at Arkansas	2/6																				
Florida	2/10																				
at Tennessee	2/13																				
Auburn	2/17																				
Georgia	2/21																				
at Miss. State	2/24																				
LSU	2/28																				
at Auburn	3/3																				
vs. SEC Tourn.	3/7-11																				
vs. NCAA Tourn.	3/15-4/2																				

CAREER STATISTICS

Season	GP-GS	Min	Avg	FG	FGA	Pct	3FG	3FGA	Pct	FT	FIA	Pct	Off	Def	Tot	Avg	PF	FO	Ast	TO	Blk	Stl	Pts	Avg
2016-17	37-33	895	24.2	97	198	.490	0	0	.000	21	53	.396	72	104	176	4.8	117	5	26	44	14	27	215	5.8
2017-18	15-15	416	27.7	57	118	.483	3	13	.231	13	31	.419	26	43	69	4.6	41	1	24	26	13	18	130	8.7
Totals	52-48	1311	25.2	154	316	.487	3	13	.231	34	84	.405	98	147	245	4.7	158	6	50	70	27	45	345	6.6

(SEC ONLY)

Season	GP-GS	Min	Avg	FG	FGA	Pct	3FG	3FGA	Pct	FT	FIA	Pct	Off	Def	Tot	Avg	PF	FO	Ast	TO	Blk	Stl	Pts	Avg
2017	18-15	417	23.2	32	79	.405	0	0	.000	11	29	.379	32	51	83	4.6	63	3	10	26	9	8	75	4.2
2018	3-3	84	28.0	4	17	.235	0	3	.000	5	6	.833	2	11	13	4.3	9	0	5	7	5	0	13	4.3
Totals	21-18	501	23.9	36	96	.375	0	3	.000	16	35	.457	34	62	96	4.6	72	3	15	33	14	8	88	4.2



#25 CHRISTIAN SCHMITT

SOPHOMORE | GUARD | 6'0" | 180 | 1 LETTER

MARS, PA. | MARS AREA HIGH SCHOOL

SEASON NOTABLES

- > Saw action in five games during rookie season
- > Logged one minute of playing time in team's home opener victory over Western Michigan (Nov. 13)
- > Played three minutes in the team's victory over UTEP (Nov. 17)
- > Saw action vs. Limestone (Dec. 27)

SCHMITT'S CAREER HIGHS

Points

Career -

Season -

Field Goals

Career -

Season -

Field Goal Attempts

Career 1, 3x, last vs. Limestone (Dec. 27, 2017)

Season 1, 2x, last vs. Limestone (Dec. 27, 2017)

3-Point Field Goals

Career -

Season -

3-Point Field Goal Attempts

Career 1, 2x, last vs. UTEP (Nov. 17, 2017)

Season 1, vs. UTEP (Nov. 17, 2017)

Free Throws

Career -

Season -

Free Throw Attempts

Career -

Season -

Rebounds

Career -

Season -

Assists

Career -

Season -

Blocks

Career -

Season -

Steals

Career -

Season -

Minutes

Career 3, 2x, last vs. UTEP (Nov. 17, 2017)

Season 2, vs. Limestone (Dec. 27, 2017)

2017-18 GAME-BY-GAME STATS

Opponent	Date	GS	Min	FG-FGA	Pct	3FG-FGA	Pct	FT-FTA	Pct	Off	Def	Tot	Avg	PF	FO	A	TO	Blk	Stl	Pts	Avg
at Wolford	11/10	-	-	-	-	-	-	-DNP - Coaches Decision	-	-	-	-	-	-	-	-	-	-	-	-	-
Western Michigan	11/13	-	1	0-0	.000	0-0	.000	0-0	.000	0	0	0	0.0	0	0	0	0	0	0	0	0.0
vs. Illinois State	11/16	-	-	-	-	-	-	-DNP Coaches Decision-	-	-	-	-	-	-	-	-	-	-	-	-	-
vs. UTEP	11/17	-	3	0-1	.000	0-1	.000	0-0	.000	0	0	0	0.0	0	0	0	0	0	0	0	0.0
vs. Western Michigan	11/19	-	-	-	-	-	-	-DNP Coaches Decision-	-	-	-	-	-	-	-	-	-	-	-	-	-
at FIU	11/27	-	-	-	-	-	-	-DNP Coaches Decision-	-	-	-	-	-	-	-	-	-	-	-	-	-
vs. Temple	11/30	-	-	-	-	-	-	-DNP Coaches Decision-	-	-	-	-	-	-	-	-	-	-	-	-	-
UMass	12/2	-	-	-	-	-	-	-DNP Coaches Decision-	-	-	-	-	-	-	-	-	-	-	-	-	-
Wyoming	12/6	-	-	-	-	-	-	-DNP Coaches Decision-	-	-	-	-	-	-	-	-	-	-	-	-	-
Coastal Carolina	12/9	-	-	-	-	-	-	-DNP Coaches Decision-	-	-	-	-	-	-	-	-	-	-	-	-	-
at Clemson	12/19	-	-	-	-	-	-	-DNP Coaches Decision-	-	-	-	-	-	-	-	-	-	-	-	-	-
Limestone	12/27	-	2	0-1	.000	0-1	.000	0-0	.000	0	0	0	0.0	0	0	0	0	0	0	0	0.0
at Ole Miss	12/31	-	-	-	-	-	-	-DNP Coaches Decision-	-	-	-	-	-	-	-	-	-	-	-	-	-
Missouri	1/3	-	-	-	-	-	-	-DNP Coaches Decision-	-	-	-	-	-	-	-	-	-	-	-	-	-
Vanderbilt	1/6	-	-	-	-	-	-	-DNP Coaches Decision-	-	-	-	-	-	-	-	-	-	-	-	-	-
at Alabama	1/9	-	-	-	-	-	-	-	-	-	-	-	-	-	-	-	-	-	-	-	-
at Georgia	1/13	-	-	-	-	-	-	-	-	-	-	-	-	-	-	-	-	-	-	-	-
Kentucky	1/16	-	-	-	-	-	-	-	-	-	-	-	-	-	-	-	-	-	-	-	-
Tennessee	1/20	-	-	-	-	-	-	-	-	-	-	-	-	-	-	-	-	-	-	-	-
at Florida	1/24	-	-	-	-	-	-	-	-	-	-	-	-	-	-	-	-	-	-	-	-
Texas Tech	1/27	-	-	-	-	-	-	-	-	-	-	-	-	-	-	-	-	-	-	-	-
Miss. State	1/31	-	-	-	-	-	-	-	-	-	-	-	-	-	-	-	-	-	-	-	-
at Texas A&M	2/3	-	-	-	-	-	-	-	-	-	-	-	-	-	-	-	-	-	-	-	-
at Arkansas	2/6	-	-	-	-	-	-	-	-	-	-	-	-	-	-	-	-	-	-	-	-
Florida	2/10	-	-	-	-	-	-	-	-	-	-	-	-	-	-	-	-	-	-	-	-
at Tennessee	2/13	-	-	-	-	-	-	-	-	-	-	-	-	-	-	-	-	-	-	-	-
Auburn	2/17	-	-	-	-	-	-	-	-	-	-	-	-	-	-	-	-	-	-	-	-
Georgia	2/21	-	-	-	-	-	-	-	-	-	-	-	-	-	-	-	-	-	-	-	-
at Miss. State	2/24	-	-	-	-	-	-	-	-	-	-	-	-	-	-	-	-	-	-	-	-
LSU	2/28	-	-	-	-	-	-	-	-	-	-	-	-	-	-	-	-	-	-	-	-
at Auburn	3/3	-	-	-	-	-	-	-	-	-	-	-	-	-	-	-	-	-	-	-	-
vs. SEC Tourn.	3/7-11	-	-	-	-	-	-	-	-	-	-	-	-	-	-	-	-	-	-	-	-
vs. NCAA Tourn.	3/15-4/2	-	-	-	-	-	-	-	-	-	-	-	-	-	-	-	-	-	-	-	-

CAREER STATISTICS

Season	GP-GS	Min	Avg	FG	FGA	Pct	3FG	3FGA	Pct	FT	FIA	Pct	Off	Def	Tot	Avg	PF	FO	Ast	TO	Blk	Stl	Pts	Avg
2016-17	5-0	7	1.4	0	1	.000	0	1	.000	0	0	.000	0	0	0	0.0	1	0	0	2	0	0	0	0.0
2017-18	3-0	6	2.0	0	2	.000	0	2	.000	0	0	.000	0	0	0	0.0	0	0	0	0	0	0	0	0.0
Totals	8-0	13	1.7	0	3	.000	0	3	.000	0	0	.000	0	0	0	0.0	1	0	0	2	0	0	0	0.0

(SEC ONLY)

Season	GP-GS	Min	Avg	FG	FGA	Pct	3FG	3FGA	Pct	FT	FIA	Pct	Off	Def	Tot	Avg	PF	FO	Ast	TO	Blk	Stl	Pts	Avg
2017	1-0	1	1.0	0	0	.000	0	0	.000	0	0	.000	0	0	0	0.0	0	0	0	0	0	0	0	0.0



#0 DAVID BEATTY

FRESHMAN | GUARD | 6'2" | 205 | HS

PHILADELPHIA, PA. | IMHOTEP INSTITUTE CHARTER H.S.

SEASON NOTABLES

- > Scored eight points with three rebounds in exhibition vs. Erskine (Oct. 30)
- > Tallied six points, hitting a pair of 3s, with two assists in Gamecock debut at Wofford (Nov. 10)
- > Scored seven points, adding two assists and a steal in home opener win over Western Michigan (Nov. 13)
- > Played 15 minutes off the bench with seven points and two rebounds in loss vs. Illinois State (Nov. 16)
- > Matched season-high with two assists in 16 minutes of action vs. UTEP (Nov. 17)
- > Scored career-high 13 points in loss vs. Temple (Nov. 30, 2017) at Madsion Square Garden, played a career-high 23 minutes off the bench and went 6-for-11 from the floor
- > Season high 16 points, hitting 6-of-11 attempts from the field, including a 3, in home win over Limestone (Dec. 27); also three assists vs. the Saints
- > Played season-high 33 minutes off the bench in loss at Ole Miss (Dec. 31), had solid all-around game scoring nine points with six rebounds (career high), two assists and two steals

BEATTY'S SEASON HIGHS

Points

16, vs. Limestone (Dec. 27, 2017)

Field Goals

6, twice, last vs. Limestone (Dec. 27, 2017)

Field Goal Attempts

11, 3x, last vs. Mizzou (Jan. 3, 2018)

3-Point Field Goals

2, at Wofford (Nov. 10, 2017)

3-Point Field Goal Attempts

5, 2x, last vs. Mizzou (Jan. 3, 2018)

Free Throws

3, vs. Limestone (Dec. 27, 2017)

Free Throw Attempts

5, vs. Limestone (Dec. 27, 2017)

Rebounds

6, at Ole Miss (Dec. 31, 2017)

Assists

3, vs. Limestone (Dec. 27, 2017)

Blocks

1, 2x, last vs. Mizzou (Jan. 3, 2018)

Steals

2, 2x, last vs. Vanderbilt (Jan. 6, 2018)

Minutes

33, at Ole Miss (Dec. 31, 2017)

2017-18 GAME-BY-GAME STATS

Opponent	Date	GS	Min	FG-FGA	Pct	3FG-FGA	Pct	FT-FTA	Pct	Off	Def	Tot	Avg	PF	FO	A	TO	Blk	Stl	Pts	Avg
at Wofford	11/10	-	19	2-6	.333	2-4	.500	0-0	.000	0	0	0	0.0	2	0	2	1	0	0	6	6.0
Western Michigan	11/13	-	21	2-7	.286	1-2	.500	2-2	1.000	0	0	0	0.0	1	0	2	1	0	1	7	6.5
vs. Illinois State	11/16	-	15	2-6	.333	1-2	.500	2-2	1.000	0	2	2	0.6	5	1	0	0	0	0	7	6.7
vs. UTEP	11/17	-	16	1-5	.200	0-3	.000	0-0	.000	0	2	2	1.0	0	0	2	0	0	1	2	5.5
vs. Western Michigan	11/19	-	5	0-1	.000	0-1	.000	0-0	.000	1	0	1	1.0	2	0	1	1	0	0	0	4.0
at FIU	11/27	-	4	0-1	.000	0-1	.000	0-0	.000	0	0	0	0.8	0	0	0	0	0	0	0	3.7
vs. Temple	11/30	-	23	6-11	.545	1-5	.200	0-0	.000	0	0	0	0.7	3	0	2	1	1	1	13	5.0
UMass	12/2	-	6	0-1	.000	0-0	.000	0-0	.000	0	0	0	0.6	1	0	0	0	0	0	0	4.4
Wyoming	12/6	-	7	0-2	.000	0-1	.000	0-0	.000	0	1	1	0.7	2	0	1	1	0	0	0	3.9
Coastal Carolina	12/9	-	-	-	-	-	-	-	-	-	-	-	0.7	-	-	-	-	-	-	-	3.9
at Clemson	12/19	-	14	2-5	.400	0-2	.000	1-2	.500	0	0	0	0.6	1	0	0	0	0	1	5	4.0
Limestone	12/27	-	22	6-11	.545	1-3	.333	3-5	.600	1	1	2	0.7	4	0	3	1	0	0	16	5.1
at Ole Miss	12/31	-	33	4-10	.400	1-4	.250	0-1	.000	0	6	6	1.2	3	0	2	3	0	2	9	5.4
Missouri	1/3	-	18	2-11	.182	1-5	.200	1-2	.500	0	0	0	1.1	2	0	1	0	1	1	6	5.5
Vanderbilt	1/6	-	24	1-7	.143	1-2	.500	0-1	.000	0	0	0	0	0	0	1	6	0	2	3	
at Alabama	1/9																				
at Georgia	1/13																				
Kentucky	1/16																				
Tennessee	1/20																				
at Florida	1/24																				
Texas Tech	1/27																				
Miss. State	1/31																				
at Texas A&M	2/3																				
at Arkansas	2/6																				
Florida	2/10																				
at Tennessee	2/13																				
Auburn	2/17																				
Georgia	2/21																				
at Miss. State	2/24																				
LSU	2/28																				
at Auburn	3/3																				
vs. SEC Tourn.	3/7-11																				
vs. NCAA Tourn.	3/15-4/2																				

CAREER STATISTICS

Season	GP-GS	Min	Avg	FG	FGA	Pct	3FG	3FGA	Pct	FT	FIA	Pct	Off	Def	Tot	Avg	PF	FO	Ast	TO	Blk	Stl	Pts	Avg
2017-18	14-0	226	16.1	28	84	.344	9	35	.257	9	15	.600	2	12	14	1.0	26	1	17	15	2	9	74	5.3

(SEC ONLY)

Season	GP-GS	Min	Avg	FG	FGA	Pct	3FG	3FGA	Pct	FT	FIA	Pct	Off	Def	Tot	Avg	PF	FO	Ast	TO	Blk	Stl	Pts	Avg
2018	3-0	75	25.0	7	28	.250	3	11	.273	1	4	.250	0	6	6	2.0	5	0	4	9	1	5	18	6.0



#33 JASON CUDD

FRESHMAN | FORWARD | 7'1" | 255 | HS

MYRTLE BEACH, S.C. | SOCASTEE

SEASON NOTABLES

- > Tallied three points with a pair of rebounds and a block in Hoops 4 Hurricane Relief exhibition vs. Virginia Tech (Nov. 5)
- > Saw action in opener at Wofford (Nov. 10)
- > Played two minutes in home-opening victory over MAC favorite Western Michigan (Nov. 13)
- > Scored first collegiate points after sinking a pair of free throws in win over UTEP (Nov. 17), also pulled down three rebounds in six minutes of work
- > Logged nine minutes in win vs. UMass (Dec. 2), posted first collegiate assist in the contest
- > Played eight minutes vs. Limestone (Dec. 27), scoring season high four points with two rebounds
- > Made SEC debut in loss vs. Mizzou (Jan. 3), scored two points in nine minutes of action
- > Saw career-high 15 minutes of action in win vs. Vanderbilt (Jan. 6), had three points, three rebounds and first career block in the victory

CUDD'S SEASON HIGHS

Points

4, vs. Limestone (Dec. 27, 2017)

Field Goals

2, vs. Limestone (Dec. 27, 2017)

Field Goal Attempts

3, vs. Limestone (Dec. 27, 2017)

3-Point Field Goals

-

3-Point Field Goal Attempts

-

Free Throws

2, 2x, last vs. Temple (Nov. 30, 2017)

Free Throw Attempts

2, 3x, last vs. Vanderbilt (Jan. 6, 2018)

Rebounds

3, 2x, last vs. Vanderbilt (Jan. 6, 2018)

Assists

1, 2x, last vs. Vanderbilt (Jan. 6, 2018)

Blocks

1, vs. Vanderbilt (Jan. 6, 2018)

Steals

-

Minutes

15, last vs. Vanderbilt (Jan. 6, 2018)

2017-18 GAME-BY-GAME STATS

Opponent	Date	GS	Min	FG-FGA	Pct	3FG-FGA	Pct	FT-FTA	Pct	Off	Def	Tot	Avg	PF	FO	A	TO	Blk	Stl	Pts	Avg
at Wofford	11/10	-	1	0-0	.000	0-0	.000	0-0	.000	0	0	0	0.0	0	0	0	0	0	0	0	0.0
Western Michigan	11/13	-	2	0-0	.000	0-0	.000	0-0	.000	0	0	0	0.0	1	0	0	1	0	0	0	0.0
vs. Illinois State	11/16	-	-	-	-	-	-	-	-	-	-	-	0.0	-	-	-	-	-	-	-	0.0
vs. UTEP	11/17	-	6	0-1	.000	0-0	.000	2-2	1.000	1	2	3	1.0	3	0	0	0	0	0	2	0.5
vs. Western Michigan	11/19	-	-	-	-	-	-	-	-	-	-	-	1.0	-	-	-	-	-	-	-	0.7
at FIU	11/27	-	-	-	-	-	-	-	-	-	-	-	1.0	-	-	-	-	-	-	-	0.7
vs. Temple	11/30	-	1	0-0	.000	0-0	.000	2-2	1.000	0	1	1	1.0	0	0	0	0	0	0	2	1.0
UMass	12/2	-	9	0-0	.000	0-0	.000	0-0	.000	0	0	0	0.8	0	0	1	1	0	0	0	0.8
Wyoming	12/6	-	1	0-0	.000	0-0	.000	0-0	.000	0	0	0	0.7	0	0	0	0	0	0	0	0.7
Coastal Carolina	12/9	-	-	-	-	-	-	-	-	-	-	-	0.7	-	-	-	-	-	-	-	0.7
at Clemson	12/19	-	-	-	-	-	-	-	-	-	-	-	0.7	-	-	-	-	-	-	-	0.7
Limestone	12/27	-	8	2-3	.667	0-0	.000	0-0	.000	1	1	2	0.9	1	0	0	1	0	0	4	1.1
at Ole Miss	12/31	-	-	-	-	-	-	-	-	-	-	-	0.9	-	-	-	-	-	-	-	1.1
Missouri	1/3	-	9	1-2	.500	0-0	.000	0-0	.000	0	0	0	0.8	1	0	0	0	0	0	2	1.3
Vanderbilt	1/6	-	15	1-2	.500	0-0	.000	1-2	.500	1	2	3	1.0	1	0	1	0	1	0	3	1.4
at Alabama	1/9																				
at Georgia	1/13																				
Kentucky	1/16																				
Tennessee	1/20																				
at Florida	1/24																				
Texas Tech	1/27																				
Miss. State	1/31																				
at Texas A&M	2/3																				
at Arkansas	2/6																				
Florida	2/10																				
at Tennessee	2/13																				
Auburn	2/17																				
Georgia	2/21																				
at Miss. State	2/24																				
LSU	2/28																				
at Auburn	3/3																				
vs. SEC Tourn.	3/7-11																				
vs. NCAA Tourn.	3/15-4/2																				

CAREER STATISTICS

Season	GP-GS	Min	Avg	FG	FGA	Pct	3FG	3FGA	Pct	FT	FTA	Pct	Off	Def	Tot	Avg	PF	FO	Ast	TO	Blk	Stl	Pts	Avg
2017-18	9-0	52	5.8	4	8	.500	0	0	.000	5	6	.833	3	6	9	1.0	7	0	2	3	1	0	13	1.4

(SEC ONLY)

Season	GP-GS	Min	Avg	FG	FGA	Pct	3FG	3FGA	Pct	FT	FTA	Pct	Off	Def	Tot	Avg	PF	FO	Ast	TO	Blk	Stl	Pts	Avg
2018	2-0	24	12.0	2	4	.500	0	0	.000	1	2	.500	1	2	3	1.5	2	0	1	0	1	0	5	2.5



#14 IBRAHIM FAMOUKE DOUMBIA

FRESHMAN | FORWARD | 6'6" | 205 | HS

BAMAKO, MALI | MIAMI COUNTRY DAY SCHOOL

SEASON NOTABLES

- > Tallied four points and collected four rebounds with a block in exhibition vs. Erskine (Oct. 30), before adding two points with an assist in Hoops 4 Hurricane Relief exhibition vs. Virginia Tech (Nov. 5)
- > Saw action in opener at Wofford (Nov. 10), pulling down two rebounds in just two minutes
- > Played two minutes in team's home-opening victory over Western Michigan (Nov. 13)
- > Scored two points (first collegiate basket) in five minutes of action in loss vs. Illinois State (Nov. 16)
- > Saw action vs. Limestone (Dec. 27), pulling down a season high five rebounds in eight minutes of action
- > Made SEC debut in loss vs. Mizzou (Jan. 3), recorded two points and a rebound in six minutes

FAMOUKE DOUMBIA'S SEASON HIGHS

Points

2, 2x, last vs. Mizzou (Jan. 3, 2018)

Field Goals

1, 2x, last vs. Mizzou (Jan. 3, 2018)

Field Goal Attempts

4, 2x, last vs. Mizzou (Jan. 3, 2018)

3-Point Field Goals

-

3-Point Field Goal Attempts

1, vs. Mizzou (Jan. 3, 2018)

Free Throws

-

Free Throw Attempts

-

Rebounds

5, vs. Limestone (Dec. 27, 2017)

Assists

-

Blocks

-

Steals

-

Minutes

8, vs. Limestone (Dec. 27, 2017)

2017-18 GAME-BY-GAME STATS

Opponent	Date	GS	Min	FG-FGA	Pct	3FG-FGA	Pct	FT-FTA	Pct	Off	Def	Tot	Avg	PF	FO	A	TO	Blk	Stl	Pts	Avg
at Wofford	11/10	-	2	0-1	.000	0-0	.000	0-0	.000	0	2	2	2.0	0	0	0	0	0	0	0	0.0
Western Michigan	11/13	-	2	0-0	.000	0-0	.000	0-0	.000	0	0	0	1.0	0	0	0	0	0	0	0	0.0
vs. Illinois State	11/16	-	5	1-1	1.000	0-0	.000	0-0	.000	0	0	0	0.7	2	0	0	0	0	0	2	0.7
vs. UTEP	11/17	-	3	0-0	.000	0-0	.000	0-0	.000	0	0	0	0.5	1	0	0	0	0	0	0	0.5
vs. Western Michigan	11/19	-	-	-	-	-	-	DNP	Coaches Decision	-	-	-	0.5	-	-	-	-	-	-	-	0.5
at FIU	11/27	-	1	0-0	.000	0-0	.000	0-0	.000	0	0	0	0.4	0	0	0	0	0	0	0	0.4
vs. Temple	11/30	-	-	-	-	-	-	DNP	Coaches Decision	-	-	-	0.4	-	-	-	-	-	-	-	0.4
UMass	12/2	-	-	-	-	-	-	DNP	Coaches Decision	-	-	-	0.4	-	-	-	-	-	-	-	0.4
Wyoming	12/6	-	1	0-0	.000	0-0	.000	0-0	.000	0	1	1	0.5	0	0	0	0	0	0	0	0.3
Coastal Carolina	12/9	-	-	-	-	-	-	DNP	Coaches Decision	-	-	-	0.5	-	-	-	-	-	-	-	0.3
at Clemson	12/19	-	-	-	-	-	-	DNP	Coaches Decision	-	-	-	0.5	-	-	-	-	-	-	-	0.3
Limestone	12/27	-	8	0-4	.000	0-1	.000	0-0	.000	1	4	5	1.1	3	0	0	0	0	0	0	0.3
at Ole Miss	12/31	-	-	-	-	-	-	DNP	Coaches Decision	-	-	-	1.1	-	-	-	-	-	-	-	0.3
Missouri	1/3	-	6	1-4	.250	0-1	.000	0-0	.000	1	0	1	1.1	1	0	0	0	0	0	0	0.5
Vanderbilt	1/6	-	-	-	-	-	-	DNP	Coaches Decision	-	-	-	1.1	-	-	-	-	-	-	-	0.5
at Alabama	1/9	-	-	-	-	-	-	-	-	-	-	-	-	-	-	-	-	-	-	-	-
at Georgia	1/13	-	-	-	-	-	-	-	-	-	-	-	-	-	-	-	-	-	-	-	-
Kentucky	1/16	-	-	-	-	-	-	-	-	-	-	-	-	-	-	-	-	-	-	-	-
Tennessee	1/20	-	-	-	-	-	-	-	-	-	-	-	-	-	-	-	-	-	-	-	-
at Florida	1/24	-	-	-	-	-	-	-	-	-	-	-	-	-	-	-	-	-	-	-	-
Texas Tech	1/27	-	-	-	-	-	-	-	-	-	-	-	-	-	-	-	-	-	-	-	-
Miss. State	1/31	-	-	-	-	-	-	-	-	-	-	-	-	-	-	-	-	-	-	-	-
at Texas A&M	2/3	-	-	-	-	-	-	-	-	-	-	-	-	-	-	-	-	-	-	-	-
at Arkansas	2/6	-	-	-	-	-	-	-	-	-	-	-	-	-	-	-	-	-	-	-	-
Florida	2/10	-	-	-	-	-	-	-	-	-	-	-	-	-	-	-	-	-	-	-	-
at Tennessee	2/13	-	-	-	-	-	-	-	-	-	-	-	-	-	-	-	-	-	-	-	-
Auburn	2/17	-	-	-	-	-	-	-	-	-	-	-	-	-	-	-	-	-	-	-	-
Georgia	2/21	-	-	-	-	-	-	-	-	-	-	-	-	-	-	-	-	-	-	-	-
at Miss. State	2/24	-	-	-	-	-	-	-	-	-	-	-	-	-	-	-	-	-	-	-	-
LSU	2/28	-	-	-	-	-	-	-	-	-	-	-	-	-	-	-	-	-	-	-	-
at Auburn	3/3	-	-	-	-	-	-	-	-	-	-	-	-	-	-	-	-	-	-	-	-
vs. SEC Tourn.	3/7-11	-	-	-	-	-	-	-	-	-	-	-	-	-	-	-	-	-	-	-	-
vs. NCAA Tourn.	3/15-4/2	-	-	-	-	-	-	-	-	-	-	-	-	-	-	-	-	-	-	-	-

CAREER STATISTICS

Season	GP-GS	Min	Avg	FG	FGA	Pct	3FG	3FGA	Pct	FT	FTA	Pct	Off	Def	Tot	Avg	PF	FO	Ast	TO	Blk	Stl	Pts	Avg
2017-18	8-0	28	3.5	2	10	.200	0	2	.000	0	0	.000	2	7	9	1.1	7	0	0	0	0	0	4	0.5

(SEC ONLY)

Season	GP-GS	Min	Avg	FG	FGA	Pct	3FG	3FGA	Pct	FT	FTA	Pct	Off	Def	Tot	Avg	PF	FO	Ast	TO	Blk	Stl	Pts	Avg
2018	1-0	6	6.0	1	4	.250	0	1	.000	0	0	.000	1	0	1	1.0	1	0	0	0	0	0	2	2.0



#13 FELIPE HAASE

FRESHMAN | FORWARD | 6'9" | 249 | HS

OSORNO, CHILE | MIAMI (FLA.) CHRISTIAN SCHOOL

SEASON NOTABLES

- > Pulled down a game high 12 rebounds, adding four points, three assists and two steals in exhibition vs. Erskine (Oct. 30)
- > Tallied nine points, with seven rebounds and three assists in Hoops 4 Hurricane Relief exhibition vs. Virginia Tech (Nov. 5)
- > Saw action in opener at Wofford (Nov. 10), scoring 10 points, hitting a pair of 3s, with five rebounds
- > Finished with seven points, nine rebounds and a team-high three assists in win over Western Michigan (Nov. 13)
- > Played career-high 29 minutes in loss vs. Illinois State (Nov. 16), scoring five points with four rebounds, also had an assist and his first collegiate steal and block
- > Had seven points, seven rebounds and a steal in 24 minutes of action in victory over UTEP (Nov. 17)
- > Dropped 10 points with five rebounds, an assist and a steal in 26 minutes in win vs. Western Michigan (Nov. 19) in final game of the Puerto Rico Tip-Off, went 2-for-4 from behind the arc
- > Recorded first career double-double with 11 points and 10 rebounds in win vs. UMass (Dec. 2)
- > Went 7-for-12 from the field en route to scoing new career-high 17 points vs. Wyoming (Dec. 6), was just shy of notching double-double as he finished with nine rebounds, hit season-high three 3s and tied for team lead with three assists in 22 minutes of action
- > Pulled down a team high eight rebounds, adding five points, an assist and a steal in home win over Limestone (Dec. 27)
- > Saw 24 minutes of action off the bench in first career SEC game, a loss at Ole Miss (Dec. 31), scored nine points and pulled down six rebounds
- > Knocked down a pair of 3s in 16 minutes of work off the bench in loss vs. Mizzou (Jan. 3)
- > Grabbed six rebounds in win vs. Vanderbilt (Jan. 6)

HAASE'S SEASON HIGHS

Points

17, vs. Wyoming (Dec. 6, 2017)

Field Goals

7, vs. Wyoming (Dec. 6, 2017)

Field Goal Attempts

12, vs. Wyoming (Dec. 6, 2017)

3-Point Field Goals

3, vs. Wyoming (Dec. 6, 2017)

3-Point Field Goal Attempts

7, vs. Wyoming (Dec. 6, 2017)

Free Throws

4, vs. Western Michigan (Nov. 13, 2017)

Free Throw Attempts

4, 2x, last vs. UMass (Dec. 2, 2017)

Rebounds

10, vs. UMass (Dec. 2, 2017)

Assists

3, 2x, last vs. Wyoming (Dec. 6, 2017)

Blocks

1, 2x, last vs. UMass (Dec. 2, 2017)

Steals

2, 2x, last vs. UMass (Dec. 2, 2017)

Minutes

29, 2x, last vs. UMass (Dec. 2, 2017)

2017-18 GAME-BY-GAME STATS

Opponent	Date	GS	Min	FG-FGA	Pct	3FG-FGA	Pct	FT-FTA	Pct	Off	Def	Tot	Avg	PF	FO	A	TO	Blk	Stl	Pts	Avg
at Wofford	11/10	-	23	4-6	.667	2-3	.667	0-1	.000	1	4	5	5.0	2	0	0	0	0	0	10	10.0
Western Michigan	11/13	-	25	1-3	.333	1-3	.333	4-6	.667	2	7	9	7.0	2	0	3	2	0	0	7	8.5
vs. Illinois State	11/16	-	29	2-6	.333	1-1	1.000	0-0	.000	0	4	4	6.0	2	0	1	0	1	1	5	7.3
vs. UTEP	11/17	-	24	3-7	.429	1-3	.333	0-0	.000	2	5	7	6.3	2	0	0	0	0	1	7	7.3
vs. Western Michigan	11/19	-	26	3-5	.600	2-4	.500	2-2	1.000	1	4	5	6.0	3	0	1	2	0	1	10	7.8
at FIU	11/27	-	9	2-5	.400	0-1	.000	0-0	.000	0	1	1	5.2	2	0	0	5	0	0	4	7.2
vs. Temple	11/30	-	18	0-2	.000	0-2	.000	1-2	.500	0	1	1	4.6	0	0	0	2	0	2	1	6.3
UMass	12/2	-	29	4-9	.444	0-2	.000	3-4	.750	1	9	10	5.3	1	0	0	2	1	2	11	6.9
Wyoming	12/6	-	22	7-12	.583	3-7	.429	0-0	.000	2	7	9	5.7	0	0	3	1	0	0	17	8.0
Coastal Carolina	12/9	-	14	3-4	.750	0-1	.000	1-1	1.000	1	4	5	5.6	0	0	0	2	0	0	7	7.9
at Clemson	12/19	-	22	1-5	.200	0-3	.000	0-0	.000	0	2	2	5.3	0	0	0	1	0	0	2	7.4
Limestone	12/27	-	20	2-5	.400	1-3	.333	0-0	.000	2	6	8	5.5	2	0	1	2	0	1	5	7.2
at Ole Miss	12/31	-	24	3-7	.429	1-3	.333	2-3	.666	1	5	6	5.5	1	0	1	1	0	0	9	7.3
Missouri	1/3	-	16	2-2	1.000	2-2	1.000	0-0	.000	0	2	2	5.3	3	0	0	1	1	0	6	7.2
Vanderbilt	1/6	-	16	1-8	.125	1-6	.167	0-0	.000	2	4	6	5.3	1	0	2	0	1	0	3	6.9
at Alabama	1/9																				
at Georgia	1/13																				
Kentucky	1/16																				
Tennessee	1/20																				
at Florida	1/24																				
Texas Tech	1/27																				
Miss. State	1/31																				
at Texas A&M	2/3																				
at Arkansas	2/6																				
Florida	2/10																				
at Tennessee	2/13																				
Auburn	2/17																				
Georgia	2/21																				
at Miss. State	2/24																				
LSU	2/28																				
at Auburn	3/3																				
vs. SEC Tourn.	3/7-11																				
vs. NCAA Tourn.	3/15-4/2																				

CAREER STATISTICS

Season	GP-GS	Min	Avg	FG	FGA	Pct	3FG	3FGA	Pct	FT	FTA	Pct	Off	Def	Tot	Avg	PF	FO	Ast	TO	Blk	Stl	Pts	Avg
2017-18	15-0	317	21.1	38	86	.442	15	44	.341	13	19	.684	15	65	80	5.3	21	0	12	21	4	8	104	6.9

(SEC ONLY)

Season	GP-GS	Min	Avg	FG	FGA	Pct	3FG	3FGA	Pct	FT	FTA	Pct	Off	Def	Tot	Avg	PF	FO	Ast	TO	Blk	Stl	Pts	Avg
2018	3-0	56	18.7	6	17	.353	4	11	.364	2	3	.667	3	11	14	4.7	5	0	3	2	2	0	18	6.0



#10 JUSTIN MINAYA

FRESHMAN | FORWARD | 6'5" | 210 | HS

HARRINGTON PARK, N.J. | NORTHERN VALLEY AT OLD TAPPAN

SEASON NOTABLES

- > Earned the start in Gamecock debut at Wofford (Nov. 10), scoring six points with two assists and a block
- > Scored five points with five rebounds and two assists in team's home-opening victory vs. Western Mich. (Nov. 13)
- > Posted nine points with a career-high eight rebounds in loss vs. Illinois State (Nov. 16)
- > Scored career-high 14 points on 4-of-7 shooting in victory over UTEP (Nov. 17), knocked down season-high three triples and had three assists and a steal in 28 minutes
- > Had nine points, three rebounds, two blocks and a steal in win over Western Michigan (Nov. 19) in the final game of the Puerto Rico Tip-Off, played 30-plus minutes for the first time in his career
- > Led team in minutes (36) and scored 13 points in road victory at FIU (Nov. 27), went 3-for-6 from behind the arc and had four rebounds, two assists and a steal
- > Dropped 11 points with seven rebounds and a pair of steals in loss vs. Temple (Nov. 30) at Madison Square Gardem
- > Had breakout game, leading the team with a new career-high 17 points in win vs. UMass (Dec. 2), played team-high 33 minutes and also had four rebounds
- > Finished with 11 points in win vs. Wyoming (Dec. 6) for fourth-straight game in double figures
- > Recorded 13 points, his fifth consecutive game in double-figures, in win vs. Coastal Carolina (Dec. 9)
- > Played season-low 14 minutes in SEC debut due to foul trouble in loss at Ole Miss (Dec. 32), scored four points and had four rebounds and four assists in limited action

SUPERLATIVES

'17-18 Season Career
Double-figure scoring 6 6

* led or shared team lead

MINAYA'S SEASON HIGHS

Points

17, vs. UMass (Dec. 2, 2017)

Field Goals

6, vs. UMass (Dec. 2, 2017)

Field Goal Attempts

11, 2x, last vs. UMass (Dec. 2, 2017)

3-Point Field Goals

3, 2x, last at FIU (Nov. 27, 2017)

3-Point Field Goal Attempts

6, at FIU (Nov. 27, 2017)

Free Throws

4, 3x, last vs. UMass (Dec. 2, 2017)

Free Throw Attempts

6, 2x, last vs. UMass (Dec. 2, 2017)

Rebounds

9, vs. Illinois State (Nov. 16, 2017)

Assists

3, 2x, last at Ole Miss (Dec. 31, 2017)

Blocks

2, vs. Western Michigan (Nov. 19, 2017)

Steals

2, 2x, Wyoming (Dec. 6, 2017)

Minutes

36, at FIU (Nov. 27, 2017)

2017-18 GAME-BY-GAME STATS

Opponent	Date	GS	Min	FG-FGA	Pct	3FG-FGA	Pct	FT-FTA	Pct	Off	Def	Tot	Avg	PF	FO	A	TO	Blk	Stl	Pts	Avg
at Wofford	11/10	*	24	2-5	.400	1-2	.500	1-1	1.000	2	2	4	4.0	1	0	2	2	1	0	6	6.0
Western Michigan	11/13	*	22	2-8	.250	0-4	.000	1-3	.333	2	3	5	4.5	3	0	2	0	0	0	5	5.5
vs. Illinois State	11/16	*	24	2-9	.222	1-5	.200	4-6	.667	3	5	8	5.7	4	0	1	1	0	0	9	6.7
vs. UTEP	11/17	*	28	4-7	.571	3-5	.600	3-4	.750	2	1	3	5.0	1	0	3	3	0	1	14	8.5
vs. Western Michigan	11/19	*	33	4-9	.444	1-4	.250	0-0	.000	1	2	3	4.6	1	0	0	2	2	1	9	8.6
at FIU	11/27	*	36	5-11	.455	3-6	.500	0-0	.000	1	3	4	4.5	3	0	2	1	0	1	13	9.3
vs. Temple	11/30	*	28	3-7	.429	1-3	.333	4-4	1.000	1	6	7	4.9	0	0	0	2	0	2	11	9.6
UMass	12/2	*	33	6-11	.545	1-4	.250	4-6	.667	1	3	4	4.8	1	0	1	2	0	0	17	10.5
Wyoming	12/6	*	23	4-8	.500	2-3	.667	1-2	.500	1	2	3	4.6	4	0	0	2	1	2	11	10.6
Coastal Carolina	12/9	*	33	4-9	.444	3-7	.429	2-2	1.000	2	2	4	4.5	2	0	1	4	0	1	13	10.8
at Clemson	12/19	*	29	0-6	.000	0-1	.000	0-0	.000	3	2	5	4.5	1	0	1	2	0	0	0	9.8
Limestone	12/27	*	16	1-6	.167	1-1	1.000	1-2	.500	1	3	4	4.5	1	0	1	0	0	1	4	9.3
at Ole Miss	12/31	*	14	2-3	.666	0-1	.000	0-0	.000	1	3	4	4.5	4	0	3	1	1	0	4	8.9
Missouri	1/3	*	30	3-7	.429	1-2	.500	1-3	.333	2	2	4	4.4	2	0	2	2	0	0	8	8.9
Vanderbilt	1/6	*	31	2-7	.286	1-3	.333	1-3	.333	2	3	5	4.5	3	0	1	0	1	1	6	8.7
at Alabama	1/9																				
at Georgia	1/13																				
Kentucky	1/16																				
Tennessee	1/20																				
at Florida	1/24																				
Texas Tech	1/27																				
Miss. State	1/31																				
at Texas A&M	2/3																				
at Arkansas	2/6																				
Florida	2/10																				
at Tennessee	2/13																				
Auburn	2/17																				
Georgia	2/21																				
at Miss. State	2/24																				
LSU	2/28																				
at Auburn	3/3																				
vs. SEC Tourn.	3/7-11																				
vs. NCAA Tourn.	3/15-4/2																				

CAREER STATISTICS

Season	GP-GS	Min	Avg	FG	FGA	Pct	3FG	3FGA	Pct	FT	FIA	Pct	Off	Def	Tot	Avg	PF	FO	Ast	TO	Blk	Stl	Pts	Avg
2017-18	15-15	404	26.9	44	113	.389	19	51	.373	23	36	.639	25	42	67	4.5	30	0	20	24	6	10	130	8.7

(SEC ONLY)

Season	GP-GS	Min	Avg	FG	FGA	Pct	3FG	3FGA	Pct	FT	FIA	Pct	Off	Def	Tot	Avg	PF	FO	Ast	TO	Blk	Stl	Pts	Avg
2018	3-3	75	25.0	7	17	.412	2	6	.333	2	6	.333	5	8	13	4.3	9	0	6	3	2	1	18	6.0

THE LAST TIME IN SOUTH CAROLINA BASKETBALL


AN INDIVIDUAL ...

Scored 20 or more points:	South Carolina: Chris Silva (27), vs. Vanderbilt, Jan. 6, 2018, in Columbia, S.C. Opponent: Kassius Robertson (23), vs. Missouri, Jan. 3, 2018, in Columbia, S.C.
Scored 30 or more points:	South Carolina: Sindarius Thornwell (44), vs. Alabama, Feb. 7, 2017, in Columbia, S.C. Opponent: Kevin Punter (36), Tennessee, Jan. 23, 2016 in Knoxville, Tenn.
Scored 35 or more points:	South Carolina: Sindarius Thornwell (44) vs. Alabama, Feb. 7, 2017, in Columbia, S.C. Opponent: Kevin Punter (36), Tennessee, Jan. 23, 2016 in Knoxville, Tenn.
Scored 40 or more points:	South Carolina: Sindarius Thornwell (44), vs. Alabama, Feb. 7, 2017, in Columbia, S.C. Opponent: Austin Carr (43), Notre Dame, Dec. 30, 1969 in New Orleans, La.
Collected 20 or more rebounds:	South Carolina: Sindarius Thornwell (21), vs. Alabama, Feb. 7, 2017, in Columbia, S.C. Opponent: Ekpe Udoh (20), Baylor, Jan. 2, 2010 in Columbia, S.C.
Collected 15 or more rebounds:	South Carolina: Sindarius Thornwell (21), vs. Alabama, Feb. 7, 2017, in Columbia, S.C. Opponent: Amile Jefferson (15), Duke, March 19, 2017, in Greenville, S.C.
Made 12 or more field goals:	South Carolina: Laimonas Chatkevicius (15), vs. High Point, March 15, 2016, in Columbia, S.C. Opponent: Michael Frazier II (12), Florida, March 4, 2014 in Columbia, S.C.
Made 10 or more field goals:	South Carolina: Chris Silva (10), at FIU, Nov. 27, 2017, in Miami Opponent: Luwane Pipkins (10), UMass, Dec. 2, 2017, in Columbia, S.C.
Attempted 20 or more field goals:	South Carolina: Sindarius Thornwell (25) & PJ Dozier (24), vs. Alabama, Feb. 7, 2017, in Columbia, S.C. Opponent: Luwane Pipkins (20), UMass, Dec. 2, 2017, in Columbia, S.C.
Attempted 25 or more field goals:	South Carolina: Sindarius Thornwell, 25, vs. Alabama, Feb. 7, 2017 in Columbia, S.C. Opponent: Kemmy Burgess (Alaska-Anchorage), 26, Nov. 24, 2005 in Anchorage, Alaska
Dished 10 or more assists:	South Carolina: Devan Downey, 11, vs. LSU, March 13, 2008 in Atlanta, Ga. Opponent: 11, Jabril Durham, Arkansas, March 5, 2016 in Fayetteville, Ark.
Swiped 5 or more steals:	South Carolina: Sindarius Thornwell, 5, vs. Texas A&M, Jan. 7, 2017 in Columbia, S.C. Opponent: 6, Thomas Wilder, Western Michigan, Nov. 13, 2017 in Columbia, S.C.
Blocked 5 or more shots:	South Carolina: Chris Silva (5), vs. FIU, Dec. 4, 2016 in Columbia, S.C. Opponent: Elijah Thomas (5), Clemson, Dec. 19, 2017, in Clemson, S.C.
Made 5 or more 3-point field goals:	South Carolina: Frank Booker (6), at Ole Miss, Dec. 31, 2017, in Oxford, Miss. Opponent: Johntay Porter (5), Missouri, Jan. 3, 2018, in Columbia, S.C.
Attempted 8 or more 3-point field goals:	South Carolina: Frank Booker (10), at Ole Miss, Dec. 31, 2017, in Oxford, Miss. Opponent: Kassius Robertson (8), Missouri, Jan. 3, 2018, in Columbia, S.C.
Made 10 or more free throws:	South Carolina: Chris Silva (11), at Ole Miss, Dec. 31, 2017, in Oxford, Miss. Opponent: Justin James (11), Wyoming, Dec. 6, 2017, in Columbia, S.C.
Attempted 15 or more free throws:	South Carolina: Sindarius Thornwell (16), at Ole Miss, March 4, 2017, in Oxford, Miss. Opponent: Milik Yarbrough (18), Illinois State, Nov. 16, 2017, in Myrtle Beach, S.C.
Played all 40 minutes of regulation:	South Carolina: Duane Notice, vs. Texas A&M, Feb. 21, 2015 in Columbia, S.C. Opponent: Kenny Hairston, Limestone, Dec. 27, 2017, in Columbia, S.C.
A player hit a last-second shot (within 3 seconds) to win a game:	South Carolina: PJ Dozier (Buzzer Beater), vs. Monmouth, Nov. 15, 2016, in Columbia, S.C. Opponent: JJ Frazier (Free Throws), Georgia, March 11, 2016 in Nashville, Tenn.
A player had a double-double:	South Carolina: Chris Silva (21 points, 13 rebounds), at Ole Miss, Dec. 31, 2017, in Oxford, Miss. Opponent: Justin James (20 points, 12 rebounds), Wyoming, Dec. 6, 2017, in Columbia, S.C.
Two or more players had a double-double:	South Carolina: Michael Carrera (11 points, 10 rebounds), Sindarius Thornwell (18 points, 11 rebounds), at Georgia, Feb. 2, 2016, in Athens, Ga. Opponent: Sebastain Saiz (21 points, 15 rebounds), Justas Furmanavicius (12 points, 10 rebounds), Ole Miss, March 4, 2017, in Oxford, Miss.
A player had a triple-double:	South Carolina: Sam Muldrow (16 points, 14 rebounds, 10 blocks) vs. Vanderbilt, Jan. 8, 2011 in Columbia, S.C. *** Only second triple-double in South Carolina history (Chuck Eidson (25 points, 10 rebounds, 10 assists) vs. SC State, Nov. 29, 2002 in Columbia, S.C. Opponent: Daniel Hackett (Southern California - 22 points, 10 rebounds, 10 assists), Nov. 17, 2007 in Columbia, S.C.
Scored 30 or more points in back-to-back games:	South Carolina: Devan Downey, 30 vs. Kentucky, Jan. 26, 2010 in Columbia, S.C. 33 vs. Georgia, Jan. 30, 2010, in Columbia, S.C.
Scored 25 or more points in back-to-back games:	South Carolina: Sindarius Thornwell, 28 at Mississippi State, Feb. 11, 2017, in Starkville, Miss. 27 vs. Arkansas, Feb. 15, 2017 in Columbia, S.C.

A TEAM ...

Scored 100 or more points:	South Carolina: 103 vs. The Citadel, Nov. 12, 2007 in Columbia, S.C. Opponent: 107, Vanderbilt, Feb. 17, 1996 in Nashville, Tenn.
Scored 50 points or less:	South Carolina: 25, at Clemson, Dec. 19, 2017, in Clemson, S.C. Opponent: 45, Limestone, Dec. 27, 2017, in Columbia, S.C.
Scored 50 points in a half:	South Carolina: 50 (1st half), vs. UTEP, Nov. 17, 2017, in Myrtle Beach, S.C. Opponent: 51 (2nd half), Duke, March 19, 2017, in Greenville, S.C.
Failed to score 25 points in a half:	South Carolina: 22 (2nd half), vs. Clemson, Dec. 19, 2017, in Clemson, S.C. Opponent: 20 (2nd half), Limestone, Dec. 27, 2017, in Columbia, S.C.

Collected 50 or more rebounds:	South Carolina: 52, vs. Limestone, Dec. 27, 2017, in Columbia, S.C. Opponent: 62, Alabama, Feb. 7, 2017, in Columbia, S.C.
Shot 60% or better from the field:	South Carolina: 60.0% (39-65), vs. High Point, March 15, 2016, in Columbia, S.C. Opponent: 69.6% (32-46) Missouri, Feb. 28, 2013, in Columbia, S.C.
Shot 50% or better from the field:	South Carolina: 50.9% (28-55), vs. UMass, Dec. 2, 2017, in Columbia, S.C. Opponent: 53.6% (30-56), Arkansas, Feb. 15, 2017, in Columbia, S.C.
Shot less than 30% from the field:	South Carolina: 29.5 % (18-61), vs. Illinois State, Nov. 16, 2017, in Myrtle Beach, S.C. Opponent: 25.0% (13-52), Limestone, Dec. 27, 2017, in Columbia, S.C.
Shot 50% or better from 3-point range (at least 10 attempts):	South Carolina: 57.7% (15-26), vs. Auburn, Jan. 24, 2017, in Columbia, S.C. Opponent: 58.3% (14-24), Missouri, Jan. 3, 2018, in Columbia, S.C.
Shot 20% or less from 3-point range (at least 10 attempts):	South Carolina: 12.5% (2-16), at Clemson, Dec. 19, 2017, in Clemson, S.C. Opponent: 7.7% (1-13), Tennessee, Feb. 25, 2017, in Columbia, S.C.
Dished 20 or more assists:	South Carolina: 22, at FIU, Nov. 27, 2017, in Miami. Opponent: 20, Mississippi State, Feb. 27, 2016, in Starkville, Miss.
Made 35 or more shots:	South Carolina: 35, vs. Marquette, March 17, 2017, in Greenville, S.C. Opponent: 35, vs. Tennessee, March 5, 2009, in Columbia, S.C.
Attempted 80 or more shots:	South Carolina: 88 vs. Alabama, Feb. 7, 2017, in Columbia, S.C. Opponent: 83, LSU, Feb. 10, 1996, in Columbia, S.C.
Attempted 70 or more shots:	South Carolina: 70, vs. Texas A&M, Jan. 7, 2017, in Columbia, S.C. Opponent: 71, Alabama, Feb. 7, 2017, in Columbia, S.C.
Made 10 or more 3-pointers:	South Carolina: 11, at Wofford, Nov. 10, 2017, in Spartanburg, S.C. Opponent: 14, Missouri, Jan. 3, 2018, in Columbia, S.C.
Did not make a 3-pointer:	South Carolina: vs. Milwaukee, Nov. 11, 2012, in Columbia, S.C. Opponent: Florida, Jan. 18, 2017, in Columbia, S.C.
Attempted 30 or more 3-pointers:	South Carolina: 32, vs. Illinois State, Nov. 16, 2017, in Myrtle Beach, S.C. Opponent: 30, High Point, March 15, 2016, in Columbia, S.C.
Attempted 25 or more 3-pointers:	South Carolina: 32, vs. Illinois State, Nov. 16, 2017, in Myrtle Beach, S.C. Opponent: 29, Vanderbilt, Jan. 6, 2018, in Columbia, S.C.
Made 30 or more free throws:	South Carolina: 35, vs. Alabama, Feb. 7, 2017, in Columbia, S.C. Opponent: 30, Tennessee, Jan. 23, 2016, in Knoxville, Tenn.
Attempted 40 or more free throws:	South Carolina: 50, vs. Alabama, Feb. 7, 2017, in Columbia, S.C. Opponent: 42, Kentucky, March 1, 2014, in Columbia, S.C.
Swiped 15 or more steals:	South Carolina: 15 vs. Vanderbilt, Jan. 16, 2010, in Columbia, S.C. Opponent: 15, Monmouth, Nov. 15, 2016, in Columbia, S.C.
Blocked 12 or more shots:	South Carolina: 12, vs. Vanderbilt, Jan. 8, 2011, in Columbia, S.C. Opponent: 12, Mississippi State, Jan. 26, 2016, in Columbia, S.C.
Blocked 8 or more shots:	South Carolina: 8, at Georgia, Jan. 4, 2017, in Athens, Ga. Opponent: 8, Clemson, Dec. 19, 2017, in Clemson, S.C.
Won by 30 or more points:	South Carolina: 42, vs. SC State, Nov. 18, 2016, in Columbia, S.C. Opponent: 34, Kentucky, Feb. 14, 2015, in Lexington, Ky.
Won by 20 or more points:	South Carolina: 29, vs. Limestone, Dec. 27, 2017, in Columbia, S.C. Opponent: 27, Kentucky, Feb. 13, 2016, in Columbia, S.C.
Played a single overtime game:	Win: 70-69, vs. Monmouth, Nov. 15, 2016, in Columbia, S.C. Loss: 62-54 at Georgia, Feb. 23, 2013, in Athens, Ga.
Played a double overtime game:	Win: 87-85 vs. WKU, Nov. 27, 2010, in Bowling Green, Ky. Loss: 98-88 vs. Louisville, Feb. 20, 1988, in Columbia, S.C.
South Carolina played a No. 1 Team in the country:	Win: 68-62 vs. Kentucky, Jan. 26, 2010, in Columbia, S.C. Loss: 77-43 loss at Kentucky, Feb. 14, 2015, in Lexington, Ky.
South Carolina played a top-5 opponent:	Win: 68-62 vs. No. 1/1 Kentucky, Jan. 26, 2010, in Columbia, S.C. Loss: 85-69 loss to No. 5/5 Kentucky, Jan. 21, 2017, in Lexington, Ky.
South Carolina played a top-10 opponent:	Win: 88-81 win vs. No. 7/7 Duke, March 19, 2017, in Greenville, S.C. Loss: 58-43 loss vs. Kentucky, Jan. 24, 2015, in Columbia, S.C.
South Carolina played a top-25 opponent:	Win: 77-70 vs. No. 20/17 Florida, March 26, 2017, in New York City Loss: 77-73 vs. No. 2/2 Gonzaga, April 1, 2017, in Phoenix, Ariz.
South Carolina defeated a ranked opponent:	Home: 57-53 win vs. No. 19/21 Florida, Jan. 18, 2017, in Columbia, S.C. Away: 77-73 win at No. 13/19 Vanderbilt, March 6, 2010, in Nashville, Tenn. Neutral: 77-70 vs. No. 20/17 Florida, March 26, 2017, in New York City SEC Home: 57-53 win vs. No. 19/21 Florida, Jan. 18, 2017, in Columbia, S.C. SEC Away: 81-78 win at No. 8/8 Texas A&M, Feb. 6, 2016, in College Station, Texas Non-conference away: 85-84 win at No. 19/20 Baylor, Jan. 2, 2009, in Waco, Texas
South Carolina defeated a top 10 opponent:	Home: 68-62 win vs. No. 1/1 Kentucky, Jan. 26, 2010, in Columbia, S.C. Away: 81-78 win at No. 8/8 Texas A&M, Feb. 6, 2016, in College Station, Texas Neutral: 88-81 win vs. No. 7/7 Duke, March 19, 2017, in Greenville, S.C.
A South Carolina win opened the season:	Home: 85-76 win vs. La Tech on Nov. 11, 2016, in Columbia, S.C. Away: 73-52 win at Wofford on Nov. 10, 2017, in Spartanburg, S.C. Neutral: 74-61 win vs. Chaminade, Nov. 19, 2001, in Maui, Hawaii (Maui Invite)
South Carolina opened SEC play:	Home: 79-68 loss vs. Missouri, Jan. 3, 2018, in Columbia, S.C. Away: 74-69 loss at Ole Miss, Dec. 31, 2017, in Oxford, Miss.



2017-18 SOUTH CAROLINA GAMECOCKS

RADIO/TV SPOT CHART




#0 | DAVID
BEATTY



#1 | KORY
HOLDEN



#2 | HASSANI
GRAVETT



#5 | FRANK
BOOKER



#10 | JUSTIN
MINAYA



#12 | KHADIM
GUEYE



#13 | FELIPE
HAASE



#14 | IBRAHIM
FAMOUKE DOUMBIA



#15 | WESLEY
MYERS



#20 | TOMMY
CORCHIANI



#21 | MAIK
KOTSAR



#23 | EVAN
HINSON



#25 | CHRISTIAN
SCHMITT



#30 | CHRIS
SILVA



#33 | JASON
CUDD



FRANK
MARTIN



2017-18 South Carolina Basketball
South Carolina Combined Team Statistics (as of Jan 06, 2018)
All games

RECORD:	OVERALL	HOME	AWAY	NEUTRAL
ALL GAMES	10-5	6-1	2-2	2-2
CONFERENCE	1-2	1-1	0-1	0-0
NON-CONFERENCE	9-3	5-0	2-1	2-2

##	Player	gp-gs	Total		3-Point		F-Throw		Rebounds				pf dq		a		to blk		stl pts		avg				
			min	avg	fg-fga	fg%	3fg-fga	3fg%	ft-fa	ft%	off	def	tot	avg	pf	dq	a	to	blk	stl		pts			
30	SILVA, Chris	15-15	356	23.7	59-113	.522	4-9	.444	97-127	.764	41	81	122	8.1	49	1	15	39	20	9	219	14.6			
05	BOOKER, Frank	15-14	398	26.5	52-121	.430	36-86	.419	23-36	.639	6	39	45	3.0	24	0	18	16	3	18	163	10.9			
10	MINAYA, Justin	15-15	404	26.9	44-113	.389	19-51	.373	23-36	.639	25	42	67	4.5	30	0	20	24	6	10	130	8.7			
21	KOTSAR, Maik	15-15	416	27.7	57-118	.483	3-13	.231	13-31	.419	26	43	69	4.6	41	1	24	26	13	18	130	8.7			
02	GRAVETT, Hassani	12-12	300	25.0	33-89	.371	10-38	.263	24-36	.667	7	39	46	3.8	19	0	47	22	2	6	100	8.3			
13	HAASE, Felipe	15-0	317	21.1	38-86	.442	15-44	.341	13-19	.684	15	65	80	5.3	21	0	12	21	4	8	104	6.9			
15	MYERS, Wesley	15-3	292	19.5	33-81	.407	7-23	.304	22-38	.579	9	28	37	2.5	26	1	26	21	2	5	95	6.3			
00	BEATTY, David	14-0	226	16.1	28-84	.333	9-35	.257	9-15	.600	2	12	14	1.0	26	1	17	15	2	9	74	5.3			
01	HOLDEN, Kory	11-0	120	10.9	14-37	.378	2-11	.182	6-11	.545	3	9	12	1.1	13	0	18	17	1	1	36	3.3			
23	HINSON, Evan	5-1	36	7.2	3-7	.429	0-2	.000	5-6	.833	0	6	6	1.2	8	0	1	2	1	1	11	2.2			
33	CUDD, Jason	9-0	52	5.8	4-8	.500	0-0	.000	5-6	.833	3	6	9	1.0	7	0	2	3	1	0	13	1.4			
14	FAMOUKE DOUMBIA,	8-0	28	3.5	2-10	.200	0-2	.000	0-0	.000	2	7	9	1.1	7	0	0	0	0	0	4	0.5			
20	CORCHIANI, Tommy	2-0	3	1.5	0-0	.000	0-0	.000	0-0	.000	0	2	2	1.0	0	0	0	0	0	0	0	0.0			
25	SCHMITT, Christian	3-0	6	2.0	0-2	.000	0-2	.000	0-0	.000	0	0	0	0.0	0	0	0	0	0	0	0	0.0			
12	GUEYE, Khadim	8-0	46	5.8	0-0	.000	0-0	.000	0-0	.000	3	4	7	0.9	8	0	0	4	0	1	0	0.0			
Team											41	16	57												5
Total.....		15	3000	367-869		.422	105-316	.332	240-361	.665	183	399	582	38.8	279	4	200	215	55	86	1079	71.9			
Opponents.....		15	3000	317-787		.403	109-315	.346	231-337	.685	121	360	481	32.1	320	14	168	236	65	117	974	64.9			

TEAM STATISTICS	SC	OPP	Date	Opponent	Score	Att.	
SCORING	1079	974	11/10/17	at Wofford	w 73-52	3400	
Points per game	71.9	64.9	! 11/13/17	WESTERN MICHIGAN	w 78-60	12136	
Scoring margin	+7.0	-	& 11/16/17	vs Illinois State	L 65-69	700	
FIELD GOALS-ATT	367-869	317-787	& 11/17/17	vs UTEP	w 80-56	987	
Field goal pct	.422	.403	& 11/19/17	vs Western Michigan	w 79-66	2119	
3 POINT FG-ATT	105-316	109-315	11/27/17	at FIU	w 78-61	1335	
3-point FG pct	.332	.346	% 11/30/17	vs TEMPLE	L 60-76	6081	
3-pt FG made per game	7.0	7.3	12/2/17	UMASS	w 76-70	10832	
FREE THROWS-ATT	240-361	231-337	12/6/17	WYOMING	w 80-64	10205	
Free throw pct	.665	.685	12/9/17	COASTAL CAROLINA	w 80-78	11734	
F-Throws made per game	16.0	15.4	12/19/17	at Clemson	L 48-64	8031	
REBOUNDS	582	481	12/27/17	LIMESTONE	w 74-45	11305	
Rebounds per game	38.8	32.1	* 12/31/17	at Ole Miss	L 69-74	5849	
Rebounding margin	+6.7	-	* 1/3/18	MISSOURI	L 68-79	9846	
ASSISTS	200	168	* 1/6/18	VANDERBILT	w 71-60	11391	
Assists per game	13.3	11.2					
TURNOVERS	215	236					
Turnovers per game	14.3	15.7					
Turnover margin	+1.4	-					
Assist/turnover ratio	0.9	0.7					
STEALS	86	117					
Steals per game	5.7	7.8					
BLOCKS	55	65					
Blocks per game	3.7	4.3					
ATTENDANCE	77449	28502					
Home games-Avg/Game	7-11064	4-4654					
Neutral site-Avg/Game	-	4-2472					

* = Conference game
 ! = unbracketed game of the Puerto Rico Tip-Off at Myrtle Beach (Columbia, S.C.)
 & = Puerto Rico Tip-Off at Myrtle Beach (Myrtle Beach, S.C.)
 % = Under Armour Reunion (New York, N.Y.)

Score by Periods	1st	2nd	Totals
South Carolina	503	576	1079
Opponents	478	496	974



2017-18 South Carolina Basketball
 South Carolina Combined Team Statistics (as of Jan 06, 2018)
 Conference games only

RECORD:	OVERALL	HOME	AWAY	NEUTRAL
ALL GAMES	1-2	1-1	0-1	0-0
CONFERENCE	1-2	1-1	0-1	0-0
NON-CONFERENCE	0-0	0-0	0-0	0-0

##	Player	gp-gs	min	avg	Total		3-Point		F-Throw		Rebounds				pf	dq	a	to	blk	stl	pts	avg		
					fg-fga	fg%	3fg-fga	3fg%	ft-fta	ft%	off	def	tot	avg										
30	SILVA, Chris	3-3	78	26.0	18-32	.563	1-1	1.000	29-36	.806	11	15	26	8.7	9	0	2	6	3	0	66	22.0		
05	BOOKER, Frank	3-2	87	29.0	8-22	.364	6-13	.462	8-13	.615	1	9	10	3.3	4	0	2	1	1	5	30	10.0		
15	MYERS, Wesley	3-3	79	26.3	10-23	.435	1-4	.250	9-17	.529	2	4	6	2.0	12	1	8	8	0	1	30	10.0		
13	HAASE, Felipe	3-0	56	18.7	6-17	.353	4-11	.364	2-3	.667	3	11	14	4.7	5	0	3	2	2	0	18	6.0		
10	MINAYA, Justin	3-3	75	25.0	7-17	.412	2-6	.333	2-6	.333	5	8	13	4.3	9	0	6	3	2	1	18	6.0		
00	BEATTY, David	3-0	75	25.0	7-28	.250	3-11	.273	1-4	.250	0	6	6	2.0	5	0	4	9	1	5	18	6.0		
21	KOTSAR, Maik	3-3	84	28.0	4-17	.235	0-3	.000	5-6	.833	2	11	13	4.3	9	0	5	7	5	0	13	4.3		
23	HINSON, Evan	2-1	27	13.5	2-5	.400	0-2	.000	4-4	1.000	0	6	6	3.0	4	0	1	1	1	1	8	4.0		
33	CUDD, Jason	2-0	24	12.0	2-4	.500	0-0	.000	1-2	.500	1	2	3	1.5	2	0	1	0	1	0	5	2.5		
14	FAMOUKE DOUMBIA,	1-0	6	6.0	1-4	.250	0-1	.000	0-0	.000	1	0	1	1.0	1	0	0	0	0	0	2	2.0		
12	GUEYE, Khadim	2-0	9	4.5	0-0	.000	0-0	.000	0-0	.000	0	1	1	0.5	0	0	0	0	0	0	0	0.0		
Team											12	5	17											
Total.....		3	600		65-169	.385	17-52	.327	61-91	.670	38	78	116	38.7	60	1	32	37	16	13	208	69.3		
Opponents.....		3	600		62-152	.408	30-74	.405	59-77	.766	21	74	95	31.7	80	6	40	40	19	23	213	71.0		

TEAM STATISTICS	SC	OPP	Date	Opponent	Score	Att.
SCORING	208	213	* 12/31/17	at Ole Miss	L 69-74	5849
Points per game	69.3	71.0	* 1/3/18	MISSOURI	L 68-79	9846
Scoring margin	-1.7	-	* 1/6/18	VANDERBILT	w 71-60	11391
FIELD GOALS-ATT	65-169	62-152	* = Conference game			
Field goal pct	.385	.408	! = unbracketed game of the Puerto Rico Tip-Off at Myrtle Beach (Columbia, S.C.)			
3 POINT FG-ATT	17-52	30-74	& = Puerto Rico Tip-Off at Myrtle Beach (Myrtle Beach, S.C.)			
3-point FG pct	.327	.405	% = Under Armour Reunion (New York, N.Y.)			
3-pt FG made per game	5.7	10.0				
FREE THROWS-ATT	61-91	59-77				
Free throw pct	.670	.766				
F-Throws made per game	20.3	19.7				
REBOUNDS	116	95				
Rebounds per game	38.7	31.7				
Rebounding margin	+7.0	-				
ASSISTS	32	40				
Assists per game	10.7	13.3				
TURNOVERS	37	40				
Turnovers per game	12.3	13.3				
Turnover margin	+1.0	-				
Assist/turnover ratio	0.9	1.0				
STEALS	13	23				
Steals per game	4.3	7.7				
BLOCKS	16	19				
Blocks per game	5.3	6.3				
ATTENDANCE	21237	5849				
Home games-Avg/Game	2-10618	1-5849				
Neutral site-Avg/Game	-	0-0				

Score by Periods	1st	2nd	Totals
South Carolina	83	125	208
Opponents	98	115	213



2017-18 South Carolina Basketball
 South Carolina Team Game-by-Game Comparison (as of Jan 08, 2018)
 All games

Opponent	1st	2nd	Score	Mar	Total FG	FG Pct	3-Pointers	3FG Pct	Free Throws	FT Pct	Rebounds	Assist	T/Over	Block	Steal	Fouls
Wofford	33/24	40/28	73-52	+21	25-54/17-49	.463/.347	11-23/6-19	.478/.316	12-16/12-16	.750/.750	40/28 +12	17/7	14/13	3/0	5/3	17/16
WESTERN MICHIGAN	38/29	40/31	78-60	+18	26-57/21-58	.456/.362	9-23/5-21	.391/.238	17-28/13-25	.607/.520	46/32 +14	12/12	14/11	3/6	4/10	18/24
Illinois State	23/32	42/37	65-69	(4)	18-61/18-50	.295/.360	9-32/5-16	.281/.313	20-30/28-39	.667/.718	45/42 +3	14/13	13/14	4/2	3/8	32/20
UTEP	50/24	30/32	80-56	+24	27-58/19-45	.466/.422	8-24/5-13	.333/.385	18-23/13-20	.783/.650	36/27 +9	19/12	17/23	2/6	8/8	20/24
Western Michigan	35/34	44/32	79-66	+13	26-57/21-44	.456/.477	8-24/8-21	.333/.381	19-30/16-21	.633/.762	33/30 +3	13/9	12/22	3/1	8/9	19/24
FIU	38/36	40/25	78-61	+17	32-61/22-53	.525/.415	8-22/4-17	.364/.235	6-12/13-21	.500/.619	40/25 +15	22/8	19/17	3/6	8/10	15/18
TEMPLE	27/38	33/38	60-76	(16)	22-58/29-60	.379/.483	6-21/4-17	.286/.235	10-12/14-21	.833/.667	33/37 (4)	9/11	17/14	4/8	7/12	14/13
UMASS	34/35	42/35	76-70	+6	28-55/27-59	.509/.458	3-15/12-26	.200/.462	17-29/4-5	.586/.800	36/26 +10	14/13	15/17	1/0	11/3	12/28
WYOMING	35/25	45/39	80-64	+16	28-62/19-56	.452/.339	8-23/6-25	.348/.240	16-29/20-26	.552/.769	43/34 +9	17/14	17/18	4/3	7/7	21/22
COASTAL CAROLINA	47/47	33/31	80-78	+2	25-55/29-63	.455/.460	8-20/10-24	.400/.417	22-31/10-13	.710/.769	31/33 (2)	14/17	14/15	4/2	6/8	13/25
Clemson	26/31	22/33	48-64	(16)	19-54/20-46	.352/.435	2-16/8-20	.125/.400	8-10/16-24	.800/.667	31/34 (3)	3/8	14/15	4/8	3/9	17/9
LIMESTONE	34/25	40/20	74-45	+29	26-68/13-52	.382/.250	8-21/6-22	.381/.273	14-20/13-29	.700/.448	52/38 +14	14/4	12/17	4/4	3/7	21/17
Ole Miss	30/31	39/43	69-74	(5)	22-58/20-49	.379/.408	8-20/8-21	.400/.381	17-26/26-33	.654/.788	43/30 +13	16/15	14/8	4/7	2/9	21/23
MISSOURI	27/39	41/40	68-79	(11)	22-57/23-49	.386/.469	5-18/14-24	.278/.583	19-26/19-24	.731/.792	32/31 +1	8/15	11/13	8/8	4/7	22/26
VANDERBILT	26/28	45/32	71-60	+11	21-54/19-54	.389/.352	4-14/8-29	.286/.276	25-39/14-20	.641/.700	41/34 +7	8/10	12/19	4/4	7/7	17/31

Note: Game totals are displayed in the format TEAM/OPPONENT for each category



2017-18 South Carolina Basketball
 South Carolina Category Leaders (as of Jan 08, 2018)
 All games

Points	G	Pts	Pts/G
SILVA, Chris	15	219	14.6
BOOKER, Frank	15	163	10.9
KOTSAR, Maik	15	130	8.7
MINAYA, Justin	15	130	8.7
HAASE, Felipe	15	104	6.9
GRAVETT, Hassani	12	100	8.3
MYERS, Wesley	15	95	6.3
BEATTY, David	14	74	5.3
HOLDEN, Kory	11	36	3.3
CUDD, Jason	9	13	1.4
HINSON, Evan	5	11	2.2
FAMOUKE DOUMBIA, I.	8	4	0.5

Scoring Average	G	Pts	Avg/G
SILVA, Chris	15	219	14.6
BOOKER, Frank	15	163	10.9
MINAYA, Justin	15	130	8.7
KOTSAR, Maik	15	130	8.7
GRAVETT, Hassani	12	100	8.3
HAASE, Felipe	15	104	6.9
MYERS, Wesley	15	95	6.3
BEATTY, David	14	74	5.3
HOLDEN, Kory	11	36	3.3
HINSON, Evan	5	11	2.2
CUDD, Jason	9	13	1.4
FAMOUKE DOUMBIA, I.	8	4	0.5

FG Percentage	FG	Att	Pct
SILVA, Chris	59	113	.522
CUDD, Jason	4	8	.500
KOTSAR, Maik	57	118	.483
HAASE, Felipe	38	86	.442
BOOKER, Frank	52	121	.430
HINSON, Evan	3	7	.429
MYERS, Wesley	33	81	.407
MINAYA, Justin	44	113	.389
HOLDEN, Kory	14	37	.378
GRAVETT, Hassani	33	89	.371
BEATTY, David	28	84	.333
FAMOUKE DOUMBIA, I.	2	10	.200

Field Goal Attempts	G	Att	Att/G
BOOKER, Frank	15	121	8.1
KOTSAR, Maik	15	118	7.9
MINAYA, Justin	15	113	7.5
SILVA, Chris	15	113	7.5
GRAVETT, Hassani	12	89	7.4

Field Goals Made	G	Made	Made/G
SILVA, Chris	15	59	3.9
KOTSAR, Maik	15	57	3.8
BOOKER, Frank	15	52	3.5
MINAYA, Justin	15	44	2.9
HAASE, Felipe	15	38	2.5

3-Point Percentage	3FG	Att	Pct
SILVA, Chris	4	9	.444
BOOKER, Frank	36	86	.419
MINAYA, Justin	19	51	.373
HAASE, Felipe	15	44	.341
MYERS, Wesley	7	23	.304
GRAVETT, Hassani	10	38	.263
BEATTY, David	9	35	.257
KOTSAR, Maik	3	13	.231
HOLDEN, Kory	2	11	.182
FAMOUKE DOUMBIA, I.	0	2	.000
SCHMITT, Christian	0	2	.000
HINSON, Evan	0	2	.000

3-Point FG Attempts	G	Att	Att/G
BOOKER, Frank	15	86	5.7
MINAYA, Justin	15	51	3.4
HAASE, Felipe	15	44	2.9
GRAVETT, Hassani	12	38	3.2
BEATTY, David	14	35	2.5

3-Point FG Made	G	Made	Made/G
BOOKER, Frank	15	36	2.4
MINAYA, Justin	15	19	1.3
HAASE, Felipe	15	15	1.0
GRAVETT, Hassani	12	10	0.8
BEATTY, David	14	9	0.6

Free Throw Percent	FG	Att	Pct
CUDD, Jason	5	6	.833
HINSON, Evan	5	6	.833
SILVA, Chris	97	127	.764
HAASE, Felipe	13	19	.684
GRAVETT, Hassani	24	36	.667
MINAYA, Justin	23	36	.639
BOOKER, Frank	23	36	.639
BEATTY, David	9	15	.600
MYERS, Wesley	22	38	.579
HOLDEN, Kory	6	11	.545
KOTSAR, Maik	13	31	.419

Free Throw Attempts	G	Att	Att/G
SILVA, Chris	15	127	8.5
MYERS, Wesley	15	38	2.5
MINAYA, Justin	15	36	2.4
BOOKER, Frank	15	36	2.4
GRAVETT, Hassani	12	36	3.0

Free Throws Made	G	Made	Made/G
SILVA, Chris	15	97	6.5
GRAVETT, Hassani	12	24	2.0
MINAYA, Justin	15	23	1.5
BOOKER, Frank	15	23	1.5
MYERS, Wesley	15	22	1.5



2017-18 South Carolina Basketball
 South Carolina Category Leaders (as of Jan 08, 2018)
 All games

Rebounds	G	Reb	Reb/G
SILVA, Chris	15	122	8.1
HAASE, Felipe	15	80	5.3
KOTSAR, Maik	15	69	4.6
MINAYA, Justin	15	67	4.5
GRAVETT, Hassani	12	46	3.8

Rebound Average	G	Reb	Avg/G
SILVA, Chris	15	122	8.1
HAASE, Felipe	15	80	5.3
KOTSAR, Maik	15	69	4.6
MINAYA, Justin	15	67	4.5
GRAVETT, Hassani	12	46	3.8

Offensive Rebounds	G	No.	Avg/G
SILVA, Chris	15	41	2.7
KOTSAR, Maik	15	26	1.7
MINAYA, Justin	15	25	1.7
HAASE, Felipe	15	15	1.0
MYERS, Wesley	15	9	0.6

Defensive Rebounds	G	No.	Avg/G
SILVA, Chris	15	81	5.4
HAASE, Felipe	15	65	4.3
KOTSAR, Maik	15	43	2.9
MINAYA, Justin	15	42	2.8
BOOKER, Frank	15	39	2.6
GRAVETT, Hassani	12	39	3.3

Fouls	G	No.	Per/G
SILVA, Chris	15	49	3.3
KOTSAR, Maik	15	41	2.7
MINAYA, Justin	15	30	2.0
MYERS, Wesley	15	26	1.7
BEATTY, David	14	26	1.9

Foulsouts	G	No.
BEATTY, David	14	1
MYERS, Wesley	15	1
KOTSAR, Maik	15	1
SILVA, Chris	15	1

Assists	G	No.	Ast/G
GRAVETT, Hassani	12	47	3.9
MYERS, Wesley	15	26	1.7
KOTSAR, Maik	15	24	1.6
MINAYA, Justin	15	20	1.3
HOLDEN, Kory	11	18	1.6
BOOKER, Frank	15	18	1.2

Steals	G	No.	Stl/G
KOTSAR, Maik	15	18	1.2
BOOKER, Frank	15	18	1.2
MINAYA, Justin	15	10	0.7
SILVA, Chris	15	9	0.6
BEATTY, David	14	9	0.6

Blocked Shots	G	No.	Blk/G
SILVA, Chris	15	20	1.3
KOTSAR, Maik	15	13	0.9
MINAYA, Justin	15	6	0.4
HAASE, Felipe	15	4	0.3
BOOKER, Frank	15	3	0.2

Minutes	G	No.	Min/G
KOTSAR, Maik	15	416	27.7
MINAYA, Justin	15	404	26.9
BOOKER, Frank	15	398	26.5
SILVA, Chris	15	356	23.7
HAASE, Felipe	15	317	21.1

Turnovers	G	No.	TO/G
SILVA, Chris	15	39	2.6
KOTSAR, Maik	15	26	1.7
MINAYA, Justin	15	24	1.6
GRAVETT, Hassani	12	22	1.8
MYERS, Wesley	15	21	1.4
HAASE, Felipe	15	21	1.4



2017-18 South Carolina Basketball
South Carolina Team High/Low Analysis (as of Jan 08, 2018)
All games

South Carolina - TEAM GAME HIGHS

POINTS	80	COASTAL CAROLINA (12/9/17)
	80	WYOMING (12/6/17)
	80	vs UTEP (11/17/17)
	79	vs Western Michigan (11/19/17)
	78	at FIU (11/27/17)
	78	WESTERN MICHIGAN (11/13/17)
FIELD GOALS MADE	32	at FIU (11/27/17)
	28	WYOMING (12/6/17)
	28	UMASS (12/2/17)
FIELD GOAL ATTEMPTS	68	LIMESTONE (12/27/17)
	62	WYOMING (12/6/17)
FIELD GOAL PERCENTAGE	.525 (32-61)	at FIU (11/27/17)
	.509 (28-55)	UMASS (12/2/17)
3 PT FIELD GOALS MADE	11	at Wofford (11/10/17)
	9	vs Illinois State (11/16/17)
	9	WESTERN MICHIGAN (11/13/17)
3 PT FG ATTEMPTS	32	vs Illinois State (11/16/17)
	24	vs Western Michigan (11/19/17)
	24	vs UTEP (11/17/17)
3 PT FG PERCENTAGE	.478 (11-23)	at Wofford (11/10/17)
	.400 (8-20)	at Ole Miss (12/31/17)
	.400 (8-20)	COASTAL CAROLINA (12/9/17)
FREE THROWS MADE	25	VANDERBILT (1/6/18)
	22	COASTAL CAROLINA (12/9/17)
FREE THROW ATTEMPTS	39	VANDERBILT (1/6/18)
	31	COASTAL CAROLINA (12/9/17)
FREE THROW PERCENTAGE	.833 (10-12)	vs TEMPLE (11/30/17)
	.800 (8-10)	at Clemson (12/19/17)
REBOUNDS	52	LIMESTONE (12/27/17)
	46	WESTERN MICHIGAN (11/13/17)
ASSISTS	22	at FIU (11/27/17)
	19	vs UTEP (11/17/17)
STEALS	11	UMASS (12/2/17)
	8	at FIU (11/27/17)
	8	vs Western Michigan (11/19/17)
	8	vs UTEP (11/17/17)
BLOCKED SHOTS	8	MISSOURI (1/3/18)
	4	VANDERBILT (1/6/18)
	4	at Ole Miss (12/31/17)
	4	LIMESTONE (12/27/17)
	4	at Clemson (12/19/17)
	4	COASTAL CAROLINA (12/9/17)
	4	WYOMING (12/6/17)
	4	vs TEMPLE (11/30/17)
	4	vs Illinois State (11/16/17)
TURNOVERS	19	at FIU (11/27/17)
	17	WYOMING (12/6/17)
	17	vs TEMPLE (11/30/17)
	17	vs UTEP (11/17/17)
FOULS	32	vs Illinois State (11/16/17)
	22	MISSOURI (1/3/18)



2017-18 South Carolina Basketball
South Carolina High/Low Analysis (as of Jan 08, 2018)
All games

Opponent - GAME HIGHS

POINTS	79	MISSOURI (1/3/18)
	78	COASTAL CAROLINA (12/9/17)
	76	vs TEMPLE (11/30/17)
	74	at Ole Miss (12/31/17)
	70	UMASS (12/2/17)
FIELD GOALS MADE	29	COASTAL CAROLINA (12/9/17)
	29	vs TEMPLE (11/30/17)
FIELD GOAL ATTEMPTS	63	COASTAL CAROLINA (12/9/17)
	60	vs TEMPLE (11/30/17)
FIELD GOAL PERCENTAGE	.483 (29-60)	vs TEMPLE (11/30/17)
	.477 (21-44)	vs Western Michigan (11/19/17)
3 PT FIELD GOALS MADE	14	MISSOURI (1/3/18)
	12	UMASS (12/2/17)
3 PT FG ATTEMPTS	29	VANDERBILT (1/6/18)
	26	UMASS (12/2/17)
3 PT FG PERCENTAGE	.583 (14-24)	MISSOURI (1/3/18)
	.462 (12-26)	UMASS (12/2/17)
FREE THROWS MADE	28	vs Illinois State (11/16/17)
	26	at Ole Miss (12/31/17)
FREE THROW ATTEMPTS	39	vs Illinois State (11/16/17)
	33	at Ole Miss (12/31/17)
FREE THROW PERCENTAGE	.800 (4-5)	UMASS (12/2/17)
	.792 (19-24)	MISSOURI (1/3/18)
REBOUNDS	42	vs Illinois State (11/16/17)
	38	LIMESTONE (12/27/17)
ASSISTS	17	COASTAL CAROLINA (12/9/17)
	15	MISSOURI (1/3/18)
	15	at Ole Miss (12/31/17)
STEALS	12	vs TEMPLE (11/30/17)
	10	at FIU (11/27/17)
	10	WESTERN MICHIGAN (11/13/17)
BLOCKED SHOTS	8	MISSOURI (1/3/18)
	8	at Clemson (12/19/17)
	8	vs TEMPLE (11/30/17)
TURNOVERS	23	vs UTEP (11/17/17)
	22	vs Western Michigan (11/19/17)
FOULS	31	VANDERBILT (1/6/18)
	28	UMASS (12/2/17)



2017-18 South Carolina Basketball
South Carolina High/Low Analysis (as of Jan 08, 2018)
All games

South Carolina - GAME LOWS

POINTS	48	at Clemson (12/19/17)
	60	vs TEMPLE (11/30/17)
	65	vs Illinois State (11/16/17)
	68	MISSOURI (1/3/18)
	69	at Ole Miss (12/31/17)
FIELD GOALS MADE	18	vs Illinois State (11/16/17)
	19	at Clemson (12/19/17)
FIELD GOAL ATTEMPTS	54	at Wofford (11/10/17)
	54	at Clemson (12/19/17)
	54	VANDERBILT (1/6/18)
FIELD GOAL PERCENTAGE	.295 (18-61)	vs Illinois State (11/16/17)
	.352 (19-54)	at Clemson (12/19/17)
3 PT FIELD GOALS MADE	2	at Clemson (12/19/17)
	3	UMASS (12/2/17)
3 PT FG ATTEMPTS	14	VANDERBILT (1/6/18)
	15	UMASS (12/2/17)
3 PT FG PERCENTAGE	.125 (2-16)	at Clemson (12/19/17)
	.200 (3-15)	UMASS (12/2/17)
FREE THROWS MADE	6	at FIU (11/27/17)
	8	at Clemson (12/19/17)
FREE THROW ATTEMPTS	10	at Clemson (12/19/17)
	12	at FIU (11/27/17)
	12	vs TEMPLE (11/30/17)
FREE THROW PERCENTAGE	.500 (6-12)	at FIU (11/27/17)
	.552 (16-29)	WYOMING (12/6/17)
REBOUNDS	31	COASTAL CAROLINA (12/9/17)
	31	at Clemson (12/19/17)
ASSISTS	3	at Clemson (12/19/17)
	8	MISSOURI (1/3/18)
	8	VANDERBILT (1/6/18)
STEALS	2	at Ole Miss (12/31/17)
	3	vs Illinois State (11/16/17)
	3	at Clemson (12/19/17)
	3	LIMESTONE (12/27/17)
BLOCKED SHOTS	1	UMASS (12/2/17)
	2	vs UTEP (11/17/17)
TURNOVERS	11	MISSOURI (1/3/18)
	12	vs Western Michigan (11/19/17)
	12	LIMESTONE (12/27/17)
	12	VANDERBILT (1/6/18)
FOULS	12	UMASS (12/2/17)
	13	COASTAL CAROLINA (12/9/17)



2017-18 South Carolina Basketball
South Carolina High/Low Analysis (as of Jan 08, 2018)
All games

Opponent - GAME LOWS

POINTS	45	LIMESTONE (12/27/17)
	52	at Wofford (11/10/17)
	56	vs UTEP (11/17/17)
	60	WESTERN MICHIGAN (11/13/17)
	60	VANDERBILT (1/6/18)
FIELD GOALS MADE	13	LIMESTONE (12/27/17)
	17	at Wofford (11/10/17)
FIELD GOAL ATTEMPTS	44	vs Western Michigan (11/19/17)
	45	vs UTEP (11/17/17)
FIELD GOAL PERCENTAGE	.250 (13-52)	LIMESTONE (12/27/17)
	.339 (19-56)	WYOMING (12/6/17)
3 PT FIELD GOALS MADE	4	at FIU (11/27/17)
	4	vs TEMPLE (11/30/17)
3 PT FG ATTEMPTS	13	vs UTEP (11/17/17)
	16	vs Illinois State (11/16/17)
3 PT FG PERCENTAGE	.235 (4-17)	at FIU (11/27/17)
	.235 (4-17)	vs TEMPLE (11/30/17)
FREE THROWS MADE	4	UMASS (12/2/17)
	10	COASTAL CAROLINA (12/9/17)
FREE THROW ATTEMPTS	5	UMASS (12/2/17)
	13	COASTAL CAROLINA (12/9/17)
FREE THROW PERCENTAGE	.448 (13-29)	LIMESTONE (12/27/17)
	.520 (13-25)	WESTERN MICHIGAN (11/13/17)
REBOUNDS	25	at FIU (11/27/17)
	26	UMASS (12/2/17)
ASSISTS	4	LIMESTONE (12/27/17)
	7	at Wofford (11/10/17)
STEALS	3	at Wofford (11/10/17)
	3	UMASS (12/2/17)
BLOCKED SHOTS	0	at Wofford (11/10/17)
	0	UMASS (12/2/17)
TURNOVERS	8	at Ole Miss (12/31/17)
	11	WESTERN MICHIGAN (11/13/17)
FOULS	9	at Clemson (12/19/17)
	13	vs TEMPLE (11/30/17)



2017-18 South Carolina Basketball
 South Carolina Player High/Low Analysis (as of Jan 08, 2018)
 All games

South Carolina - I N D I V I D U A L G A M E H I G H S

Points	27		SILVA, Chris vs Vanderbilt (1/6/18)
	26		SILVA, Chris at FIU (11/27/17)
	21		BOOKER, Frank at Ole Miss (12/31/17)
	21		SILVA, Chris at Ole Miss (12/31/17)
	19		BOOKER, Frank vs Coastal Carolina (12/9/17)
	19		SILVA, Chris vs Wyoming (12/6/17)
Field Goals Made	10		SILVA, Chris at FIU (11/27/17)
	9		SILVA, Chris vs Vanderbilt (1/6/18)
Field Goal Att.	15		SILVA, Chris vs Vanderbilt (1/6/18)
	13		BOOKER, Frank at Ole Miss (12/31/17)
	13		KOTSAR, Maik at FIU (11/27/17)
	13		SILVA, Chris at FIU (11/27/17)
	13		GRAVETT, Hassani vs Illinois State (11/16/17)
FG Pct (min 5 made)	.857	(6-7)	SILVA, Chris vs UMass (12/2/17)
	.769	(10-13)	SILVA, Chris at FIU (11/27/17)
3-Point FG Made	6		BOOKER, Frank at Ole Miss (12/31/17)
	5		BOOKER, Frank vs Limestone (12/27/17)
3-Point FG Att.	10		BOOKER, Frank at Ole Miss (12/31/17)
	10		BOOKER, Frank vs Illinois State (11/16/17)
	10		GRAVETT, Hassani vs Illinois State (11/16/17)
3-Pt FG Pct (min 2 made)	1.000	(3-3)	GRAVETT, Hassani vs Western Michigan (11/13/17)
	1.000	(2-2)	HAASE, Felipe vs Missouri (1/3/18)
	1.000	(2-2)	KOTSAR, Maik vs TEMPLE (11/30/17)
Free Throws Made	11		SILVA, Chris at Ole Miss (12/31/17)
	10		SILVA, Chris vs Coastal Carolina (12/9/17)
	10		SILVA, Chris vs Illinois State (11/16/17)
Free Throw Att.	14		SILVA, Chris at Ole Miss (12/31/17)
	14		SILVA, Chris vs Wyoming (12/6/17)
	14		SILVA, Chris vs Illinois State (11/16/17)
FT Pct (min 3 made)	1.000	(4-4)	SILVA, Chris vs Limestone (12/27/17)
	1.000	(4-4)	SILVA, Chris at Clemson (12/19/17)
	1.000	(4-4)	MINAYA, Justin vs TEMPLE (11/30/17)
	1.000	(4-4)	GRAVETT, Hassani vs Western Michigan (11/13/17)
	1.000	(3-3)	KOTSAR, Maik vs Missouri (1/3/18)
Rebounds	13		SILVA, Chris at Ole Miss (12/31/17)
	10		SILVA, Chris vs Wyoming (12/6/17)
	10		HAASE, Felipe vs UMass (12/2/17)
	10		SILVA, Chris at FIU (11/27/17)
	10		GRAVETT, Hassani at FIU (11/27/17)
	10		SILVA, Chris vs Western Michigan (11/13/17)
	10		SILVA, Chris at Wofford (11/10/17)
Assists	9		GRAVETT, Hassani vs UTEP (11/17/17)
	7		GRAVETT, Hassani at FIU (11/27/17)
Steals	3		BOOKER, Frank vs Vanderbilt (1/6/18)
	3		BOOKER, Frank vs Wyoming (12/6/17)
	3		KOTSAR, Maik vs UMass (12/2/17)
	3		GRAVETT, Hassani vs UMass (12/2/17)
	3		KOTSAR, Maik at FIU (11/27/17)
	3		BOOKER, Frank at FIU (11/27/17)
Blocked Shots	3		KOTSAR, Maik vs Missouri (1/3/18)
	3		SILVA, Chris vs Coastal Carolina (12/9/17)
	3		SILVA, Chris vs Illinois State (11/16/17)
Turnovers	6		BEATTY, David vs Vanderbilt (1/6/18)

	6	SILVA, Chris vs TEMPLE (11/30/17)
Fouls	5	MYERS, Wesley vs Missouri (1/3/18)
	5	KOTSAR, Maik vs Illinois State (11/16/17)
	5	BEATTY, David vs Illinois State (11/16/17)
	5	SILVA, Chris vs Illinois State (11/16/17)
Minutes	36	MINAYA, Justin at FIU (11/27/17)
	35	SILVA, Chris vs Coastal Carolina (12/9/17)
	34	BOOKER, Frank at Ole Miss (12/31/17)
	34	BOOKER, Frank vs Coastal Carolina (12/9/17)
	34	BOOKER, Frank at FIU (11/27/17)



2017-18 South Carolina Basketball
South Carolina Opponent High/Low Analysis (as of Jan 08, 2018)
All games

OPPONENT INDIVIDUAL GAME HIGHS

Points	25	REED, Marcquise at Clemson (12/19/17)
	25	PIPKINS, Luwane vs UMass (12/2/17)
	24	ROSE,QUINTON vs TEMPLE (11/30/17)
	23	ROBERTSON, Kassius vs Missouri (1/3/18)
	23	WILDER, Thomas vs Western Michigan (11/13/17)
Field Goals Made	10	PIPKINS, Luwane vs UMass (12/2/17)
	10	ROSE,QUINTON vs TEMPLE (11/30/17)
Field Goal Att.	20	PIPKINS, Luwane vs UMass (12/2/17)
	18	LOCKETT, Eric at FIU (11/27/17)
FG Pct (min 5 made)	.800 (8-10)	Beck, Demario vs Coastal Carolina (12/9/17)
	.769 (10-13)	ROSE,QUINTON vs TEMPLE (11/30/17)
3-Point FG Made	5	PORTER, Jontay vs Missouri (1/3/18)
	5	REED, Marcquise at Clemson (12/19/17)
3-Point FG Att.	14	Kenny Hairston vs Limestone (12/27/17)
	11	PIPKINS, Luwane vs UMass (12/2/17)
3-Pt FG Pct (min 2 made)	1.000 (2-2)	Matthew Pegram at Wofford (11/10/17)
	.800 (4-5)	Sanders, Ajay vs Coastal Carolina (12/9/17)
Free Throws Made	14	Yarbrough, Milik vs Illinois State (11/16/17)
	11	JAMES, Justin vs Wyoming (12/6/17)
Free Throw Att.	17	Yarbrough, Milik vs Illinois State (11/16/17)
	14	Burnett,Deandre at Ole Miss (12/31/17)
	14	JAMES, Justin vs Wyoming (12/6/17)
FT Pct (min 3 made)	1.000 (4-4)	PORTER, Jontay vs Missouri (1/3/18)
	1.000 (4-4)	Crawford,Markel at Ole Miss (12/31/17)
	1.000 (4-4)	Matthew Pegram at Wofford (11/10/17)
	1.000 (3-3)	BARNETT, Jordan vs Missouri (1/3/18)
	1.000 (3-3)	ENECHIONYIA,OBI vs TEMPLE (11/30/17)
Rebounds	12	Donovan Harris vs Limestone (12/27/17)
	12	JAMES, Justin vs Wyoming (12/6/17)
Assists	8	ANDERSON, C.J. vs UMass (12/2/17)
	6	GEIST, Jordan vs Missouri (1/3/18)
	6	Burnett,Deandre at Ole Miss (12/31/17)
	6	Yarbrough, Milik vs Illinois State (11/16/17)
Steals	6	WILDER, Thomas vs Western Michigan (11/13/17)
	3	BAPTISTE, Djery vs Vanderbilt (1/6/18)
	3	Crawford,Markel at Ole Miss (12/31/17)
	3	Walter Cole vs Limestone (12/27/17)
	3	THOMAS, Elijah at Clemson (12/19/17)
	3	REED, Marcquise at Clemson (12/19/17)
	3	DALTON, Hayden vs Wyoming (12/6/17)
	3	JAMES, Justin vs Wyoming (12/6/17)
	3	ENECHIONYIA,OBI vs TEMPLE (11/30/17)
	3	ALSTON,JR, SHIZZ vs TEMPLE (11/30/17)
	3	LOCKETT, Eric at FIU (11/27/17)
	3	WILDER, Thomas vs Western Michigan (11/19/17)
	3	MOORE, Bryce vs Western Michigan (11/19/17)
	3	GILYARD, Evan vs UTEP (11/17/17)
	3	Williams, Madison vs Illinois State (11/16/17)
	3	MOORE, Bryce vs Western Michigan (11/13/17)
Blocked Shots	6	ENECHIONYIA,OBI vs TEMPLE (11/30/17)
	5	THOMAS, Elijah at Clemson (12/19/17)
Turnovers	10	WILDER, Thomas vs Western Michigan (11/19/17)
	6	Yarbrough, Milik vs Illinois State (11/16/17)

Fouls	5	LACHANCE, Riley vs Vanderbilt (1/6/18)
	5	BAPTISTE, Djery vs Vanderbilt (1/6/18)
	5	LEE, Saben vs Vanderbilt (1/6/18)
	5	TILMON, Jeremiah vs Missouri (1/3/18)
	5	PORTER, Jontay vs Missouri (1/3/18)
	5	Davis, Terence at Ole Miss (12/31/17)
	5	Coleman, Josh vs Coastal Carolina (12/9/17)
	5	HOLLOWAY, Rashaan vs UMass (12/2/17)
	5	MILLER, Rayshawn vs UMass (12/2/17)
	5	SMITH, Tirus vs UTEP (11/17/17)
	5	Bruninga, Taylor vs Illinois State (11/16/17)
	5	IKONGSHUL, Adida vs Western Michigan (11/13/17)
	5	JOHNSON, Brandon vs Western Michigan (11/13/17)
	5	DAVIS, Josh vs Western Michigan (11/13/17)