

## SOUTH CAROLINA BASEBALL

### THE NCAA SUPER REGIONAL

June 9-11 Columbia, S.C. (Carolina Stadium)

South Carolina Baseball Contact: Andrew Kitick (803) 777-5257 - kitick@mailbox.sc.edu www.GamecocksOnline.com - @GamecockBasebll - www.Facebook.com/Gamecocksonline

FEBRUA		OUTH CAROLINA SCHEDULE
	17 18 18 24 25 26 28	VMI W, 2-1 VMI W, 3-2 VMI W, 13-1 Elon W, 8-1 Elon W, 3-2 Elon W, 6-0 Presbyterian W, 2-1
MARCH	7 9 10 11 13 14 16 17 18 20 21 22 20 20 20 20 20 20 20 20 20 20 20 20	vs. Clemson (Charleston)  Clemson at Clemson (ESPN3) UNC Asheville Vrinceton V, 2-1 Princeton V, 6-1 Princeton V, 6-1 Charleston Southern Appalachian State at Kentucky* (CSS) at Kentucky* (FS South) at Furman (SportSouth) Wofford (FS South) Florida* (ESPNU) Florida* (CSS) U, 9-3 V,
APRIL	24 27 30 31	Florida* (CSS) L, 8-2  AT The Citadel W, 7-3  at Vanderbilt* W, 8-3  at Vanderbilt* (CSS) L, 12-4  at Vanderbilt* W, 6-4 (13)
MAY	4 6 7 8 10 11 13 14 15 17 20 21 22	at College of Charleston (ESPN3) W, 7-0 Tennessee* L, 5-4 Tennessee* W, 6-1 The Citadel W, 8-0 at Francis Marion L, 5-4 Mississippi State* W, 7-6 Mississippi State* W, 6-3 Mississippi State* W, 6-4 College of Charleston (SSouth) L, 4-3 at Auburn* W, 12-5 at Auburn* (SportSouth) W, 12-3 at Auburn* W, 12-4 Alabama* W, 12-11 Alabama* W, 9-1
JUNE	6 <b>9</b> 11 12 13 <b>15 18 18 19</b> 23-25 at S 23 24	Davidson (FS South)     W, 2-1
	1-3 1 2 3 8-11 9 10	NCAA Regionals (Columbia, S.C.)           Manhattan (ESPNU)         W, 7-0           Clemson (ESPNU)         W, 5-4 (12)           Clemson (ESPNU)         W, 4-3           NCAA Super Regionals (Columbia, S.C.)         Oklahoma (ESPNU)         8 p.m.           Oklahoma (ESPNU)         7 p.m.           Oklahoma (ESPN2) (if nec.)         7 p.m.
All times		College World Series TBA  Dates and times subject to change

## South Carolina 43-17, 18-11 SEC 2012 SEC EASTERN DIVISION CHAMPIONS No. 8 NATIONAL SEED

#### LIVE COVERAGE OF NCAA REGIONALS

Radio: Gamecock IMG Network affiliates/Flagship WNKT FM 107.5 "The Game" in Columbia

Andy Demetra and Tommy Moody will call the action.

Television: Saturday and Sunday televised live on ESPNU and streamed on ESPN3.

Monday if necessary televised live on ESPN2 and streamed on ESPN3.

Mark Neely and Danny Kanell will call the action.

Internet: Live Gametracker Stats at NCAA.com

Additional coverage on Twitter @GamecockBasebll and Facebook/Gamecocksonline

# South Carolina Head Coach: Ray Tanner Associate Head Coach: Chad Holbrook Assistant Head Coach: Jerry Meyers

Assistant Head Coach: Jerry Meyers
Assistant Coach: Sammy Esposito
Student Asst. Coach: Drew Meyer

Overall Record:	43-17
Southeastern Conference Record:	18-11
Current Streak:	W3
Last 5 Games:	4-1
Last 10 Games:	5-5

#### Oklahoma

Head Coach:
Assistant C

Overall Record:	42-23
Big 12 Conference Record:	13-10
Current Streak:	W4
Last 5 Games:	4-1
Overall Record:	8-2

#### NCAA SUPER REGIONAL INFORMATION

The following four super regionals will be played Friday, June 8, Saturday, June 9, and Sunday, June 10 (if necessary). The national seed is indicated before the team name, while updated records through the regionals are in parenthesis.

#### GAMES BEGIN FRIDAY, JUNE 8 - All Times are Eastern

Stony Brook (50-12) at No. 7 LSU (46-16) Noon (ESPN2HD), Noon (ESPN2HD), 1 p.m. (ESPN2HD)

St. John's (NY) (40-21) at Arizona (41-17) 3 p.m. (ESPN2HD), 3 p.m. (ESPN2HD), 4 p.m. (ESPN2HD)

Stanford (41-16) at No. 3 Florida St. (46-15) 7 p.m. (ESPN2HD), 6 p.m. (ESPN2HD), 7 p.m. (ESPN2HD)

TCU (40-20) at No. 2 UCLA (45-14) 9 p.m. (ESPNHD), 9 p.m. (ESPN2HD), 10 p.m. (ESPN2HD)

The following four best-of-three super regionals will be played Saturday, June 9, Sunday, June 10, and Monday, June 11 (if necessary).

#### GAMES BEGIN SATURDAY, JUNE 9 - All times are Eastern

North Carolina St. (43-18) at No. 1 Florida (45-18) 2 p.m. (ESPNUHD), 1 p.m. (ESPNUHD), 1 p.m. (ESPN2HD)

Arkansas (42-19) at No. 4 Baylor (48-15) 5 p.m. (ESPNUHD), 4 p.m. (ESPNUHD), 4 p.m. (ESPNUHD)

Oklahoma (42-23) at No. 8 South Carolina (43-17) 8 p.m. (ESPNUHD), 7 p.m. (ESPNUHD), 7 p.m. (ESPNUHD)

Kent St. (44-17) at No. 5 Oregon (45-17) 11 p.m. (ESPNUHD), 10 p.m. (ESPNUHD), 7 p.m. (ESPNUHD)

The determination of the Men's College World Series order of first-round games both Friday, June 15, and Saturday, June 16, will be announced Monday, June 11. The ESPN family of networks and www.NCAA.com/cws will release the CWS game dates and times as soon as they are available. The 66th College World Series begins play Friday, June 15, at TD Ameritrade Park Omaha in Omaha, Nebraska.



denotes SEC game



#### **SOUTH CAROLINA QUICK FACTS**

Columbia, S.C 29,95 180 Dr. Harris Pastide Eric Hyma
Dr. Harris Pastide Eric Hyma
Dr. Harris Pastide Eric Hyma
Eric Hyma
Dr. Zach Kelehea
Southeaster
Gamecock
Garnet & Blac
Cock
Ray Tanne
313 (.700) (16th year
6-3 (.698) (25th year
Chad Holbroo
Jerry Meyer
Sammy Esposit
Drew Meye
Kristi Davi
Kyle Lipse
Billy Anderso
Brainard Coope
Steve Bondurar
Otovo Bondarar
OUTLOOK
55-1
3/T1st East/T1st Overa
Champions CWS (5-0
4/
9/
18/1
189
199
2,319-1,407-1
324-24
3 (2000, 2002, 2011
1 (2004
<b>02, 2003, 2011, 2012</b> 2 (2010, 2011
2 (2010: 2011
116-56 (.674
ast10/201
28-17 (.622
Steve Fin
Andrew Kitic
803-777-520
803-777-296
803-777-525
803-240-415
.kitick@mailbox.sc.ed
GamecocksOnline.cor
thletic Media Relation
Williams-Brice Stadiur
25 George Rogers Blvo
Columbia, SC 2920

Capacity .... 6,400 permanent seats (8,242 standing-room only)
Press Box Phone......803-777-6648

Probable	South	Carolina	Position	Startors

Pos. C	<b>Player</b> Dante Rosenberg (R-R)	<b>12 Stats (BA-HR-RBI)</b> Jr237-0-7	<b>Notes</b> Has played in 27 games with 18 starts
1B	Christian Walker (R-R)	Jr319-11-53	Earned first-team All-SEC honors
2B or	Erik Payne (R-R) So. Chase Vergason (L-R) J	.264-3-16 r250-1-7	Three-run homer in 11-7 win at Auburn NCAA Regional All-Tournament Team./.403 on-base for yr.
SS	Joey Pankake (R-R) Fr.	.286-2-25	NCAA Regional All-Tournament Team/SEC All-Freshman Team
3B	LB Dantzler (L-R) Jr.	.260-9-44	NCAA Regional All-Tournament Team/walk-off single vs. CU
LF	Tanner English (R-R) Fr		SEC All-Freshman Team/leads Gamecocks with 21 multi-hit games
CF	Evan Marzilli (L-L) Jr.	.288-2-30	SEC All-Defensive Team
RF	Adam Matthews (R-R) S	Sr241-5-25	NCAA Columbia Regional MVP with homer and six RBI
DH	TBA		

(note probable lineup comes from SID)

## **QUICK HITS**

#### **SOUTH CAROLINA IN THE SEC**

For the second consecutive year, South Carolina has won the SEC Eastern Division. The Gamecocks went 17-6 in the final 23 conference games to finish at 18-11, just one-half game behind SEC champion LSU. South Carolina is the No. 2 seed for the SEC Tournament and will play the final game on Wednesday against the low seed winner of either the No.3 Florida-No. 10 Auburn game or the No. 5 Vanderbilt-No. 8 Georgia game. That time is still to be determined.

This is the sixth Eastern Division title for the Gamecocks under head coach Ray Tanner. South Carolina also won the East in 1999, 2000, 2002, 2003 and 2011.

### **SOUTH CAROLINA SEC HISTORY**

<b>YEAR</b> 1992 1993	13-11 15-10-1	DIV. FINISH 2nd 2nd	<b>SEC EAST TITLES (6)</b> 1999, 2000, 2002, 2003, 2011, 2012	
1994 1995 1996	11-15 12-14 13-17	4th 3rd 5th	<b>SEC CHAMPIONSHIPS (3)</b> 2000, 2002, 2011	
	13-17 19-10 15-15 25-5 17-13 21-8 19-11 17-13 16-14 15-15 17-13 15-15 17-13 21-9 22-8 18-11		2nd Place 8 3rd Place 2 4th Place 3 5th Place 2	<b>'S</b> 6 6 1 2 1 0
Overall		351-257-1 (.577)		





287-190 (.602)

**Under Tanner:** 

# 2012 NCAA SUPER REGIONAL TALE OF THE TAPE

SOUTH CARO	LINA (43-17)	OKLAHOMA (42-23)			
HITTING		HITTING			
Batting Avg.	.271	Batting Avg.	.265		
At Bats	2006	At Bats	2119		
Runs Scored	322	Runs Scored	341		
Hits	544	Hits	562		
Doubles	102	Doubles	100		
Triples	17	Triples	20		
Home Runs	41	Home Runs	36		
Runs Batted In	296	Runs Batted In	308		
Slugging Pct.	.400	Slugging Pct.	.382		
Walks	244	Walks	211		
Hit By Pitch	48	Hit By Pitch	84		
Strikeouts	408	Strikeouts	418		
On Base Pct.	.358	On Base Pct.	.351		
Stolen Bases	37-59	Stolen Bases	76-115		
PITCHING		PITCHING			
Earned Run Avg.	3.14	Earned Run Avg.	3.27		
Won-Loss	43-17	Won-Loss	42-23		
Shutouts	7	Shutouts	7		
Saves	24	Saves	15		
Innings Pitched	547.0	Innings Pitched	584.0		
Hits	449	Hits	561		
Runs Allowed	209	Runs Allowed	259		
Earned Runs All.	191	Earned Runs All.	212		
Walks	182	Walks	212		
Strikeouts	499	Strikeouts	502		
Wild Pitches	27	Wild Pitches	45		
Opp. Bat. Avg.	.224	Opp. Bat. Avg.	.257		
FIELDING		FIELDING			
Fielding Pct.	.980	Fielding Pct.	.968		

# SOUTH CAROLINA BASEBALL NATIONAL RANKING SUMMARY

Category	Rnk	Actual	
PITCHING & FIELDING			
Hits Allowed per 9 Innings	3rd	7.39	
Fielding Percentage	4th	.980	
WHIP	4th	1.15	
Strikeouts per 9 Innings	12th	8.2	
WL Pct.	14th	.717	
Strikeout-to-Walk Ratio	17th	2.74	
Earned Run Average	21st	3.14	
HITTING Sacrifice Flies	19th	34.0	
Home Runs	43rd	41.0	
Home huns	431u	41.0	
Base on Balls	46th	244.0	
INDIVIDUALS			
Colby Holmes			
WHIP	38th	1.03	
Evan Marzilli			
Sacrifice Flies	11th	8.0	
Jordan Montgomery			
Strikeout-to-Walk Ratio Walks allowed per 9 inning	20th	5.67 1.21	
	s Zoiu	1.21	
Matt Price Hits allowed per 9 innings	20th	6.31	
Strikeouts per 9 innings	22nd	10.48	
Saves	43rd	10.0	
Michael Roth			
Games Started	14th	16.0	
Christian Walker			
Base on Balls	39th	43.0	
Base on Balls per game	50th	0.74	





	SOUT	H CARO	LINA	
NCAA	<b>TOURNAMENT</b>	<b>PLAYER</b>	<b>STATISTIC</b>	HISTORY

HITTERS										
6-1-12 6-3-12	ght <b>AB</b> 0 4 <b>4</b>	<b>R</b> 0 0 0	<b>H</b> 0 1	<b>2B</b> 0 1	<b>3B</b> 0 0 0	HR 0 0 0	<b>RBI</b> 0 1 <b>1</b>	<b>BB</b> 0 0 0	<b>K</b> 0 2 <b>2</b>	OPPONENT Manhattan Clemson .250
6-2-12	<b>AB</b> 1	<b>R</b> 1	<b>H</b> 0 <b>0</b>	<b>2B</b> 0 <b>0</b>	<b>3B</b> 0 <b>0</b>	HR 0 0	<b>RBI</b> 0 <b>0</b>	<b>BB</b> 0 <b>0</b>	<b>K</b> 0 <b>0</b>	OPPONENT Clemson .000
6-1-12 6-2-12 6-3-12	r <b>AB</b> 2 5 3 <b>10</b>	<b>R</b> 1 1 0 2	<b>H</b> 0 2 2 <b>4</b>	2B 0 0 0	<b>3B</b> 0 0 0 0	HR 0 0 0 0	<b>RBI</b> 0 1 0 <b>1</b>	<b>BB</b> 2 1 1 4	<b>K</b> 0 1 0 <b>1</b>	OPPONENT Manhattan Clemson Clemson .400
6-1-12 6-2-12 6-3-12	lish AB 4 3 4	<b>R</b> 0 0 1 1	<b>H</b> 1 0 2 <b>3</b>	<b>2B</b> 0 0 1 <b>1</b>	<b>3B</b> 1 0 0 1	HR 0 0 0 0	<b>RBI</b> 2 0 0 2	<b>BB</b> 0 0 0 0	<b>K</b> 1 3 0 <b>4</b>	OPPONENT Manhattan Clemson Clemson .273
6-1-12 6-2-12	1 <b>AB</b> 2 1 <b>3</b>	<b>R</b> 0 0 0	<b>H</b> 0 1	<b>2B</b> 0 0 0	<b>3B</b> 0 0 <b>0</b>	HR 0 0 0	<b>RBI</b> 0 0 0	<b>BB</b> 0 0 0	<b>K</b> 0 0 <b>0</b>	OPPONENT Manhattan Clemson .333
6-4-10 6-5-10 6-6-10 6-12-10 6-13-10 6-20-10 6-22-10 6-22-10 6-24-10 6-25-10 6-26-10 6-28-10 6-29-10 6-3-11 6-4-11 6-11-11 6-11-11 6-21-11	IIIAA 325423462345454545542464 <b>98</b>	R 1 1 2 0 0 1 1 0 2 2 1 1 1 1 1 1 0 0 0 1 1 1 1	<b>H</b> 2 1 3 1 1 0 2 2 1 1 2 0 1 1 1 1 0 1 1 3 1 32	2B 0 0 1 1 1 0 0 0 1 0 0 0 1 0 0 0 0 9	3B 0 0 0 0 0 0 0 0 0 0 0 0 0 0 0 0 0 0 0	HR 1 0 0 0 0 0 0 0 0 0 0 0 0 0 0 0 0 0 0	<b>RBI</b> 2 2 1 0 0 0 0 0 0 1 0 0 0 1 0 0 1 1 1 1	<b>BB</b> 0 0 0 1 1 2 0 0 2 1 1 0 0 0 1 1 2 0 0 1 1 1 0 0 0 1 1 1 1	<b>K</b> 1 0 2 1 0 0 1 1 1 0 0 2 2 0 1 4 2 0 1 1 0 0 2 2 2 0 1 4 2 0 1 1 0 0 2 2 1 0 0 2 2 0 1 1 0 0 0 0	OPPONENT Bucknell The Citadel Virginia Tech Coastal Carolina Coastal Carolina Oklahoma Arizona State Oklahoma Clemson UCLA UCLA Georgia Southern Stetson Stetson Connecticut Connecticut Texas A&M Virginia Virginia Florida Florida Florida Manhattan Clemson

## SOUTH CAROLINA NCAA TOURNAMENT PLAYER STATISTIC HISTORY

	tthew	S								
DATE	AB	R	Н	2B	3B	HR	RBI	BB	K	OPPONENT
5-30-09	5	3	4	1	0	2	2	0	1	East Carolina
5-31-09	4	1	1	0	0	0	0	0	0	East Carolina
6-4-10	3	2	2	0	0	0	0	2	0	Bucknell
6-5-10	2	0	0	0	0	0	0	1	2	The Citadel
6-12-10	2	0	0	0	0	0	0	1	0	Coastal Carolina
6-13-10	5	1	2	1	0	0	2	0	1	Coastal Carolina
6-20-10 6-22-10	1 2	0	0	0 0	0	0	0	0	1	Oklahoma
6-24-10	0	0	0	0	0	0	0	0	0	Arizona State Oklahoma
6-26-10	3	0	0	0	0	0	0	0	1	Clemson
6-28-10	1	0	1	0	0	0	0	0	0	UCLA
6-29-10	3	0	0	0	0	0	0	0	0	UCLA
6-3-11	3	0	0	0	0	0	0	0	2	Georgia Southern
6-21-11	1	0	0	0	0	0	0	0	1	Virginia
6-24-11	0	1	0	0	0	0	0	0	0	Virginia
6-27-11	0	0	0	0	0	0	0	1	0	Florida
6-28-11	1	0	0	0	0	0	0	0	0	Florida
6-1-12	4	2	2	0	0	0	3	0	0	Manhattan
6-2-12	5	1	2	1	0	1	2	0	1	Clemson
6-3-12	4	1	1	0	0	0	1	0	0	Clemson
TOTALS	49	12	15	3	0	3	10	5	11	.306
Joey Pan	kake									
DATE	AB	R	Н	2B	3B	HR	RBI	BB	K	OPPONENT
6-1-12	3	1	1	1	0	0	0	2	1	Manhattan
6-2-12	6	1	2	0	0	0	1	0	1	Clemson
6-3-12 <b>TOTALS</b>	4 <b>13</b>	1 <b>3</b>	1 <b>4</b>	0 <b>1</b>	0 <b>0</b>	0 <b>0</b>	0 <b>1</b>	1 <b>3</b>	1 <b>3</b>	Clemson . <b>308</b>
IUIALS	10	J	4	'	U	U	'	J	ð	.300
Dante Ro		•								
DATE								DD	K	
DATE	AB	R	Н	2B	3B	HR	RBI	BB		OPPONENT
6-1-12	3	0	0	0	0	0	0	1	0	Manhattan
6-1-12 6-2-12	3	0	0	0	0	0	0	1	0	Manhattan Clemson
6-1-12 6-2-12 6-3-12	3 3 2	0 0 0	0 1 0	0 0 0	0 0 0	0 0 0	0 0 0	1 1 0	0 1 1	Manhattan Clemson Clemson
6-1-12 6-2-12	3	0	0	0	0	0	0	1	0	Manhattan Clemson
6-1-12 6-2-12 6-3-12 <b>TOTALS</b> Michael F	3 3 2 <b>8</b> Roth	0 0 0 <b>0</b>	0 1 0 <b>1</b>	0 0 0 <b>0</b>	0 0 0 <b>0</b>	0 0 0 <b>0</b>	0 0 0 <b>0</b>	1 1 0 <b>2</b>	0 1 1 <b>2</b>	Manhattan Clemson Clemson .250
6-1-12 6-2-12 6-3-12 TOTALS Michael F DATE	3 3 2 <b>8</b> Roth AB	0 0 0 <b>0</b>	0 1 0 <b>1</b>	0 0 0 <b>0</b>	0 0 0 <b>0</b>	0 0 0 <b>0</b> <b>U</b>	0 0 0 <b>0</b>	1 1 0 <b>2</b> BB	0 1 1 2	Manhattan Clemson Clemson .250
6-1-12 6-2-12 6-3-12 <b>TOTALS</b> <b>Michael F</b> <b>DATE</b> 6-1-12	3 3 2 <b>8</b> Roth AB	0 0 0 <b>0</b> <b>R</b> 0	0 1 0 <b>1</b> <b>H</b> 0	0 0 0 <b>0</b> <b>2B</b> 0	0 0 0 <b>0</b> <b>3B</b> 0	0 0 0 <b>0</b> <b>0</b>	0 0 0 <b>0</b> <b>0</b> <b>RBI</b> 0	1 1 0 <b>2</b> <b>BB</b> 0	0 1 1 2 <b>K</b>	Manhattan Clemson Clemson .250 OPPONENT Manhattan
6-1-12 6-2-12 6-3-12 TOTALS Michael F DATE	3 3 2 <b>8</b> Roth AB	0 0 0 <b>0</b>	0 1 0 <b>1</b>	0 0 0 <b>0</b>	0 0 0 <b>0</b>	0 0 0 <b>0</b> <b>U</b>	0 0 0 <b>0</b>	1 1 0 <b>2</b> BB	0 1 1 2	Manhattan Clemson Clemson .250
6-1-12 6-2-12 6-3-12 TOTALS Michael F DATE 6-1-12 TOTALS Sean Sull	3 3 2 8 Roth AB 1 1	0 0 0 <b>0</b> <b>R</b> 0	0 1 0 <b>1</b> <b>H</b> 0 <b>0</b>	0 0 0 <b>0</b> <b>2B</b> 0	0 0 0 <b>0</b> <b>3B</b> 0	0 0 0 <b>0</b> <b>0</b> <b>HR</b> 0	0 0 0 <b>0</b> <b>RBI</b> 0	1 1 0 2 BB 0 0	0 1 1 2 <b>K</b> 1	Manhattan Clemson Clemson .250 OPPONENT Manhattan .000
6-1-12 6-2-12 6-3-12 TOTALS Michael F DATE 6-1-12 TOTALS Sean Sull DATE	3 3 2 8 Roth AB 1 1	0 0 0 0 0 R 0	0 1 0 1 1 H 0 0	0 0 0 0 0 2B 0 0	0 0 0 0 0 3B 0 0	0 0 0 0 0 HR 0 0	0 0 0 <b>0</b> <b>RBI</b> 0 <b>0</b>	1 1 0 2 BB 0 0	0 1 1 2 <b>K</b> 1 <b>1</b>	Manhattan Clemson .250 OPPONENT Manhattan .000
6-1-12 6-2-12 6-3-12 TOTALS Michael F DATE 6-1-12 TOTALS Sean Sull DATE 6-2-12	3 3 2 8 Roth AB 1 1 1	0 0 0 0 <b>R</b> 0 <b>R</b>	0 1 0 1 H 0 0	0 0 0 0 0 2B 0 0	0 0 0 0 <b>3B</b> 0 <b>0</b>	0 0 0 <b>0</b> <b>HR</b> 0 <b>0</b>	0 0 0 <b>0</b> <b>RBI</b> 0 <b>0</b>	1 1 0 2 BB 0 0	0 1 1 2 <b>K</b> 1 <b>1</b>	Manhattan Clemson Clemson .250  OPPONENT Manhattan .000  OPPONENT Clemson
6-1-12 6-2-12 6-3-12 TOTALS Michael F DATE 6-1-12 TOTALS Sean Sull DATE	3 3 2 8 Roth AB 1 1	0 0 0 0 0 R 0	0 1 0 1 1 H 0 0	0 0 0 0 0 2B 0 0	0 0 0 0 0 3B 0 0	0 0 0 0 0 HR 0 0	0 0 0 <b>0</b> <b>RBI</b> 0 <b>0</b>	1 1 0 2 BB 0 0	0 1 1 2 <b>K</b> 1 <b>1</b>	Manhattan Clemson .250 OPPONENT Manhattan .000
6-1-12 6-2-12 6-3-12 TOTALS Michael F DATE 6-1-12 TOTALS Sean Sull DATE 6-2-12 TOTALS Chase Ve	3 3 2 8 Roth AB 1 1 Sivan AB 5 5	0 0 0 0 0 R 0 0	0 1 0 1 1 H 0 0	0 0 0 0 0 2B 0 0	0 0 0 0 3B 0 0	0 0 0 0 HR 0 0	0 0 0 0 0 RBI 0 0	1 1 0 2 BB 0 0	0 1 1 2 <b>K</b> 1 1	Manhattan Clemson Clemson .250  OPPONENT Manhattan .000  OPPONENT Clemson .000
6-1-12 6-2-12 6-3-12 TOTALS Michael F DATE 6-1-12 TOTALS Sean Sull DATE 6-2-12 TOTALS Chase Ve	3 3 2 8 8 Roth AB 1 1 1 Sivan AB 5 5 Trgaso AB	0 0 0 0 0 0 0 R 0 0 0	0 1 0 1 1 H 0 0 0	0 0 0 0 0 0 2B 0 0	0 0 0 0 0 3B 0 0	0 0 0 0 0 0 HR 0 0	0 0 0 0 0 RBI 0 0	1 1 0 2 BB 0 0 BB 0	0 1 1 2 <b>K</b> 1 1 <b>K</b>	Manhattan Clemson Clemson .250  OPPONENT Manhattan .000  OPPONENT Clemson .000  OPPONENT
6-1-12 6-2-12 6-3-12 TOTALS Michael F DATE 6-1-12 TOTALS Sean Sull DATE 6-2-12 TOTALS Chase Ve DATE 6-1-12	3 3 2 8 8 Roth AB 1 1 1 livan AB 5 5 rgaso AB 2	0 0 0 0 0 0 0 R 0 0 0 0 0	0 1 0 1 1 H 0 0 0 H 1	0 0 0 0 0 0 2B 0 0 0	0 0 0 0 0 3B 0 0 3B 0	0 0 0 0 0 HR 0 0 HR 0 0	0 0 0 0 <b>RBI</b> 0 0	1 1 0 2 8B 0 0 0 8B 0 0	0 1 1 2 <b>K</b> 1 1 <b>K</b> 1	Manhattan Clemson Clemson .250  OPPONENT Manhattan .000  OPPONENT Clemson .000  OPPONENT Manhattan
6-1-12 6-2-12 6-3-12 TOTALS Michael F DATE 6-1-12 TOTALS Sean Sull DATE 6-2-12 TOTALS Chase Ve DATE 6-1-12 6-1-12 6-2-12	3 3 2 8 8 Roth AB 1 1 1 iivan AB 5 5 5 rrgaso AB 2 3	0 0 0 0 0 0 0 0 0 0 0 0 0 0	0 1 0 1 1 H 0 0 0	0 0 0 0 0 2B 0 0 0	0 0 0 0 3B 0 0 3B 0 0	0 0 0 0 0 HR 0 0 0 HR 0	0 0 0 0 0 0 <b>RBI</b> 0 0	1 1 0 2 BBB 0 0 0 BBB 2 2	0 1 1 2 <b>K</b> 1 1 <b>K</b> 1	Manhattan Clemson Clemson .250  OPPONENT Manhattan .000  OPPONENT Clemson .000  OPPONENT Manhattan Clemson
6-1-12 6-2-12 6-3-12 TOTALS Michael F DATE 6-1-12 TOTALS Sean Sull DATE 6-2-12 TOTALS Chase Ve DATE 6-1-12	3 3 2 8 8 Roth AB 1 1 1 livan AB 5 5 rgaso AB 2	0 0 0 0 0 0 0 R 0 0 0 0 0	0 1 0 1 1 H 0 0 0 H 1	0 0 0 0 0 0 2B 0 0 0	0 0 0 0 0 3B 0 0 3B 0	0 0 0 0 0 HR 0 0 HR 0 0	0 0 0 0 <b>RBI</b> 0 0	1 1 0 2 8B 0 0 0 8B 0 0	0 1 1 2 <b>K</b> 1 1 <b>K</b> 1	Manhattan Clemson Clemson .250  OPPONENT Manhattan .000  OPPONENT Clemson .000  OPPONENT Manhattan





#### **SOUTH CAROLINA** NCAA TOURNAMENT PLAYER STATISTIC HISTORY

Christian	Walke	er								
DATE	AB	R	Н	2B	3B	HR	RBI	BB	K	OPPONENT
6-4-10	5	0	0	0	0	0	0	0	0	Bucknell
6-5-10	5	0	2	1	0	0	1	0	0	The Citadel
6-6-10	5	1	3	1	0	0	1	0	0	Virginia Tech
6-12-10	5	0	2	0	0	0	2	0	1	Coastal Carolina
6-13-10	5	2	2	0	0	1	3	0	1	Coastal Carolina
6-20-10	3	1	2	0	0	1	1	1	0	Oklahoma
6-22-10	4	0	0	0	0	0	1	1	1	Arizona State
6-24-10	5	0	3	0	0	0	1	0	0	Oklahoma
6-25-10	4	0	1	0	0	0	0	0	0	Clemson
6-26-10	4	1	2	0	0	1	2	0	0	Clemson
6-28-10	5	1	2	0	0	0	0	0	0	UCLA
6-29-10	4	0	2	0	0	0	0	1	0	UCLA
6-3-11	3	1	0	0	0	0	0	1	0	Georgia Southern
6-4-11	4	1	2	0	0	0	1	0	1	Stetson
6-5-11	4	1	3	0	0	0	0	1	0	Stetson
6-11-11	3	1	1	0	0	0	1	1	1	Connecticut
6-12-11	4	2	1	0	0	1	1	1	1	Connecticut
6-19-11	4	1	1	0	0	0	0	0	0	Texas A&M
6-21-11	5	1	2	1	0	0	2	0	0	Virginia
6-24-11	5	1	1	1	0	0	0	1	1	Virginia
6-27-11	5	1	2	1	0	0	0	0	1	Florida
6-28-11	4	0	2	0	0	0	0	1	0	Florida
6-1-12	3	2	1	0	0	1	1	1	0	Manhattan
6-2-12	6	0	1	1	0	0	1	0	1	Clemson
6-3-12	3	1	0	0	0	0	0	1	0	Clemson
TOTALS	107	19	38	6	0	5	19	11	9	.355

#### **SOUTH CAROLINA** NCAA TOURNAMENT PLAYER STATISTIC HISTORY

PITCHERS									
Evan Beal DATE 6-1-12 TOTALS	IP 1.1 1.1	<b>H</b> 0 <b>O</b>	<b>R</b> 0 <b>0</b>	<b>ER</b> 0 <b>0</b>	<b>BB</b> 0 <b>0</b>	<b>K</b> 2 <b>2</b>	W-L- * 1-0	SV O	OPP./ERA Clemson 0.00
Colby Holi DATE 6-4-11 6-12-11 6-21-11 6-1-12 TOTALS	mes IP 6.2 4.1 4.1 8.0 23.1	<b>H</b> 7 5 4 1 <b>17</b>	<b>R</b> 4 2 1 0 <b>7</b>	<b>ER</b> 4 2 1 0 <b>7</b>	<b>BB</b> 1 0 1 0 2	<b>K</b> 3 2 7 9 <b>21</b>	W-L- * * 2-0	sv o	OPP./ERA Stetson Connecticut Virginia Manhattan 2.70
<b>DATE</b> 6-5-11 6-27-11 <b>TOTALS</b>	umas IP 4.0 5.2 <b>9.2</b>	<b>H</b> 3 3 <b>6</b>	R 1 1	ER 1 1	<b>BB</b> 2 1 <b>3</b>	<b>K</b> 3 4 <b>7</b>	W-L-	SV O	OPP./ERA Stetson Florida 1.86
Matt Price DATE 6-5-10 6-12-10 6-13-10 6-22-10	1.2 2.0 1.0 1.2	<b>H</b> 1 1 0 3	<b>R</b> 0 0 0 0	<b>ER</b> 0 0 0 0	<b>BB</b> 0 1 0 0	<b>K</b> 2 3 1 4	W-L-	<b>SV</b> * *	OPP./ERA The Citadel Coastal Carolina Coastal Carolina Arizona State
6-24-10 6-26-10 6-29-10 6-3-11 6-5-11 6-12-11	3.0 2.1 2.2 1.2 2.2 2.0	0 3 1 0 0 2	0 1 0 0 0	0 1 0 0 0	0 0 1 0 0	5 3 3 2 4	*	* *	Oklahoma Clemson UCLA Georgia Southern Stetson Connecticut
6-19-11 6-21-11 6-24-11 6-27-11 6-28-11 6-2-12 <b>TOTALS</b>	0.2 0.1 5.2 1.0 1.1 3.1 <b>33.0</b>	0 7 1 0 2 <b>21</b>	0 0 0 0 0 1 <b>2</b>	0 0 0 0 0 1	0 0 5 0 0 2 <b>10</b>	1 0 5 1 1 4 <b>42</b>	* *	* *	Texas A&M Virginia Virginia Florida Florida Clemson <b>0.55</b>

### SOUTH CAROLINA NCAA TOURNAMENT PLAYER STATISTIC HISTORY

Michael I	Koth							
DATE	ΙP	Н	R	ER	BB	K	W-L-SV	OPP./ERA
6-4-10	3.1	0	0	0	0	0	*	Bucknell
6-6-10	1.0	0	0	0	0	0		Virginia Tech
6-12-10	0.0	0	0	0	1	0		Coastal Carolina
6-13-10	1.0	2	1	1	0	0		Coastal Carolina
6-20-10	1.0	0	0	0	0	1		Oklahoma
6-24-10	1.1	0	0	0	0	1		Oklahoma
6-25-10	9.0	3	1	1	1	4	*	Clemson
6-29-10	5.0	6	1	1	2	3		UCLA
6-3-11	7.0	2	1	0	2	4	*	Georgia Southern
6-11-11	8.1	6	1	0	3	2	*	Connecticut
6-19-11	7.1	4	4	0	5	8		Texas A&M
6-24-11	7.0	4	1	1	2	3		Virginia
6-28-11	7.2	5	2	2	2	6	*	Florida
6-2-12	6.1	6	3	3	4	1		Clemson
TOTALS	65.1	38	15	9	22	33	5-0 0	1.24
Patrick S	ullivar	,						
DATE	IP	'н	R	ER	BB	K	W-L-SV	OPP./ERA
			<b>R</b> 0	<b>ER</b> 0	<b>BB</b> 0	<b>K</b> 2	W-L-SV	<b>OPP./ERA</b> Manhattan
DATE	IP	Н					W-L-SV 0-0 0	
<b>DATE</b> 6-1-12 <b>TOTALS</b>	IP 1.0 <b>1.0</b>	<b>H</b> 1	0	0	0	2		Manhattan
DATE 6-1-12 TOTALS Tyler Wel	1.0 1.0 1.0	H 1 1	0 <b>0</b>	0 <b>0</b>	0 <b>0</b>	2 <b>2</b>	0-0 0	Manhattan <b>0.00</b>
DATE 6-1-12 TOTALS Tyler Wel DATE	1.0 1.0 1.0 bb	H 1 1 H	0 <b>0</b>	0 <b>0</b> <b>ER</b>	0 <b>0</b> <b>BB</b>	2 <b>2</b> <b>K</b>		Manhattan 0.00 OPP./ERA
DATE 6-1-12 TOTALS  Tyler Wel DATE 6-20-10	1.0 1.0 1.0 bb IP 0.2	H 1 1 H 0	0 <b>0</b> <b>R</b> 0	0 <b>0</b> <b>ER</b> 0	0 <b>0</b> <b>BB</b> 0	2 <b>2</b> <b>K</b>	0-0 0 W-L-SV	Manhattan 0.00 OPP./ERA Oklahoma
DATE 6-1-12 TOTALS  Tyler Wel DATE 6-20-10 6-24-10	1.0 1.0 1.0 bb IP 0.2 1.0	H 1 1 1 H 0 0 0	0 0 R 0 0	0 0 ER 0 0	0 0 8B 0 0	2 2 <b>K</b> 1	0-0 0	Manhattan 0.00  OPP./ERA Oklahoma Oklahoma
DATE 6-1-12 TOTALS Tyler Wel DATE 6-20-10 6-24-10 6-29-10	IP 1.0 1.0 1.0 bb IP 0.2 1.0 0.1	H 1 1 1 1 0 0 0 0 0	0 0 R 0 0	0 0 ER 0 0	0 0 8B 0 0	2 <b>2 K</b> 1 1 0	0-0 0 W-L-SV	Manhattan 0.00  OPP./ERA Oklahoma Oklahoma UCLA
DATE 6-1-12 TOTALS Tyler Wel DATE 6-20-10 6-24-10 6-29-10 6-4-11	IP 1.0 1.0 1.0 bb IP 0.2 1.0 0.1 0.1	H 1 1 1 0 0 0 0 0 0 0	0 0 R 0 0 0	0 0 ER 0 0 0	0 0 8B 0 0 0	2 <b>2 K</b> 1 1 0 0	0-0 0 W-L-SV	Manhattan 0.00  OPP./ERA Oklahoma Oklahoma UCLA Stetson
DATE 6-1-12 TOTALS Tyler Wel DATE 6-20-10 6-24-10 6-29-10 6-4-11 6-5-11	IP 1.0 1.0 1.0 bb IP 0.2 1.0 0.1 0.1 0.2	H 1 1 1 0 0 0 0 0 0 0 0 0 0 0 0 0 0 0 0	0 0 R 0 0 0 0	0 0 ER 0 0 0	0 0 0 8B 0 0 0 0	2 <b>2 K</b> 1 1 0 0 2	0-0 0 W-L-SV	Manhattan 0.00  OPP./ERA Oklahoma Oklahoma UCLA Stetson Stetson
DATE 6-1-12 TOTALS Tyler Wel DATE 6-20-10 6-24-10 6-29-10 6-4-11 6-5-11 6-12-11	IP 1.0 1.0 bb IP 0.2 1.0 0.1 0.1 0.2 0.0	H 1 1 1 0 0 0 0 0 0 1 1	0 0 R 0 0 0 0 0	0 0 0 ER 0 0 0 0 0	0 0 0 8B 0 0 0 0 0	2 <b>2 X</b> 1 1 0 0 2 0	0-0 0 W-L-SV	Manhattan 0.00  OPP./ERA Oklahoma Oklahoma UCLA Stetson Stetson Cononecticut
DATE 6-1-12 TOTALS Tyler Wel DATE 6-20-10 6-24-10 6-29-10 6-4-11 6-5-11 6-12-11 6-27-11	IP 1.0 1.0 bb IP 0.2 1.0 0.1 0.1 0.2 0.0 2.1	H 1 1 1 0 0 0 0 0 0 1 1 1	0 0 R 0 0 0 0 0 0	0 0 0 ER 0 0 0 0 0	0 0 0 8B 0 0 0 0 0 1 0 2	2 <b>2 K</b> 1 1 0 0 2 0 0 0	0-0 0 W-L-SV	Manhattan 0.00  OPP./ERA Oklahoma Oklahoma UCLA Stetson Stetson Cononecticut Florida
DATE 6-1-12 TOTALS Tyler Wel DATE 6-20-10 6-24-10 6-29-10 6-4-11 6-5-11 6-12-11 6-27-11 6-2-12	IP 1.0 1.0 1.0 bb IP 0.2 1.0 0.1 0.2 0.0 2.1 1.0	H 1 1 1 0 0 0 0 0 0 1 1 0 0 0 0 0 0 0 0	0 0 R 0 0 0 0 0 0	0 0 0 ER 0 0 0 0 0 0	0 <b>0 0 0 0</b> 0 0 0 0 1 0 2 1	2 <b>2 X</b> 1 1 0 0 2 0 0 2 2 0 2	0-0 0 W-L-SV	Manhattan 0.00  OPP./ERA Oklahoma Oklahoma UCLA Stetson Stetson Cononecticut Florida Clemson
DATE 6-1-12 TOTALS Tyler Wel DATE 6-20-10 6-24-10 6-29-10 6-4-11 6-5-11 6-12-11 6-27-11	IP 1.0 1.0 bb IP 0.2 1.0 0.1 0.1 0.2 0.0 2.1	H 1 1 1 0 0 0 0 0 0 1 1 1	0 0 R 0 0 0 0 0 0	0 0 0 ER 0 0 0 0 0	0 0 0 8B 0 0 0 0 0 1 0 2	2 <b>2 K</b> 1 1 0 0 2 0 0 0	0-0 0 W-L-SV	Manhattan 0.00  OPP./ERA Oklahoma Oklahoma UCLA Stetson Stetson Cononecticut Florida





## NCAA TOURNAMENT RECORD (includes College World Series games)

Year	Won	Lost	Pct.
2012	3	0	1.000
2011	10	0	1.000
2010	11	1	.917
2009	2	2	.500
2008	2	2	.500
2007	4	2	.667
2006	4	3	.571
2005	3	2	.600
2004	8	2	.800
2003	6	2	.750
2002	9	4	.692
2001	5	3	.625
2000	4	2	.667
1998	2	2	.500
1993	1	2	.333
1992	2	2	.500
1988	3	2	.600
1986	1	2	.333
1985	4	2	.667
1984	2	2	.500
1983	0	2	.000
1982	4	2	.667
1981	5	2	.714
1980	2	2	.500
1977	7	3	.700
1976	1	2	.333
1975	7	2	.778
1974	4	2	.667
Totals	116	56	.674

## COLLEGE WORLD SERIES RECORD

Year	Won	Lost	Pct.
2011	5	0	1.000
2010	6	1	.857
2004	3	2	.600
2003	1	2	.333
2002	4	2	.667
1985	0	2	.000
1982	0	2	.000
1981	2	2	.500
1977	3	2	.600
1975	4	2	.667
Totals	28	17	.622

## NCAA TOURNAMENT HISTORY

NCAA TUUKNAMENT H	1910KI
2012	
NCAA Regional at Columbia, S.C. Won 3, Lost 0 (Finished 1st)	
South Carolina def. Manhattan	7-0
South Carolina def. Clemson	5-4 (12 inn.)
South Carolina def. Clemson	4-3
2011	
College World Series at Omaha, Neb. Won 5, Lost O (Won National Championship)	
South Carolina def. Texas A&M	5-4
South Carolina def. Virginia	7-1
South Carolina def. Virginia  Championship Series	3-2 (13 inn.)
South Carolina def. Florida	W, 2-1 (11 inn.)
South Carolina def. Florida	W, 5-2
NCAA Super Regional at Columbia, S.C. Won 2, Lost 0	
South Carolina def. Connecticut	W, 5-1
South Carolina def. Connecticut  NCAA Regional at Columbia, S.C.	W, 8-2
Won 3, Lost 0 (Finished 1st)	
South Carolina def. Georgia Southern	W, 2-1
South Carolina def. Stetson South Carolina def. Stetson	W, 11-5 W, 8-2
South Garonna doi: Stotson	11, 0 2
2010	
College World Series at Omaha, Neb. Won 6, Lost 1 (Won National Championship)	
Oklahoma def. South Carolina	4-3
South Carolina def. Arizona State	11-4
South Carolina def. Oklahoma South Carolina def. Clemson	3-2 (12 inn.) 5-1
South Carolina def. Clemson	4-3
Championship Series South Carolina def. UCLA	7-1
South Carolina def. UCLA	2-1 (11 inn.)
NCAA Super Regional at Myrtle Beach, S.C.	
Won 2, Lost 0 South Carolina def. Coastal Carolina	4-3
South Carolina def. Coastal Carolina	10-9
NCAA Regional at Columbia, S.C.	
Won 3, Lost 0 (Finished 1st) South Carolina def. Bucknell	9-5
South Carolina def. The Citadel	9-4
South Carolina def. Virginia Tech	10-2
2009	
NCAA Regional at Greenville, N.C.	
Won 2, Lost 2 (Finished 2nd) South Carolina def. George Mason	11-3
South Carolina def. East Carolina	12-2
East Carolina def. South Carolina East Carolina def. South Carolina	8-6 10-9 (10 inn.)
Last Galolilla del. Sodill Galolilla	10-9 (10 11111.)
2008	
NCAA Regional at Raleigh, N.C. Won 2, Lost 2 (Finished 2nd)	
South Carolina def. Charlotte	15-8
NC State def. South Carolina South Carolina def. James Madison	5-4 7-5
NC State def. South Carolina	7-5 2-1
2007 NCAA Super Regional at Chapel Hill, N.C.	
Won 1, Lost 2	
North Carolina def. South Carolina	9-6
South Carolina def. North Carolina North Carolina def. South Carolina	8-6 9-4
NCAA Regional at Columbia, S.C.	0 .
Won 3, Lost 0 (Finished 1st) South Carolina def. Wofford	0.1
South Carolina def. Charlotte	9-1 12-8
South Carolina def. Charlotte	11-6
2006	
NCAA Super Regional at Athens, Ga.	
Won 1, Lost 2	4F.C
South Carolina def. Georgia Georgia def. South Carolina	15-6 11-5
Georgia def. South Carolina	11-6
NCAA Regional at Charlottesville, Va.	
Won 3, Lost 1 (Finished 1st) South Carolina def. Evansville	4-2
South Carolina def. Virginia	8-2
Evansville def. South Carolina South Carolina def. Evansville	15-5 5-1
Tanorino	J 1

2005	
NCAA Regional at Atlanta, Ga.	
Won 3, Lost 2 (Finished 2nd) South Carolina def. Michigan	6-5
Georgia Tech def. South Carolina South Carolina def. Michigan	10-2 4-3
South Carolina def. Georgia Tech	8-3
Georgia Tech def. South Carolina 2004	5-0
College World Series at Omaha, Neb. Won 3, Lost 2	
Cal State Fullerton def. South Carolina	2-0
South Carolina def. LSU South Carolina def. Miami (Fla.)	15-4 15-11
South Carolina def. Cal State Fullerton	5-3
Cal State Fullerton def. South Carolina  NCAA Super Regional at Columbia, S.C.	4-0
Won 2, Lost 0 South Carolina def. East Carolina	4-2
South Carolina def. East Carolina	5-3
NCAA Regional at Columbia, S.C. Won 3, Lost 0 (Finished 1st)	
South Carolina def. The Citadel	12-4
South Carolina def. North Carolina South Carolina def. North Carolina	5-2 7-6
2003	
College World Series at Omaha, Neb.	
Won 1, Lost 2 Stanford def. South Carolina	8-0
South Carolina def. LSU	11-10
Stanford def. South Carolina  NCAA Super Regional at Columbia, S.C.	13-6
Won 2, Lost 0	F 4
South Carolina def. North Carolina South Carolina def. North Carolina	5-4 14-4
NCAA Regional at Atlanta, Ga. Won 3, Lost 0 (Finished 1st)	
South Carolina def. East Carolina	4-0
South Carolina def. Stetson South Carolina def. Stetson	7-2 9-3
2002	
2002 College World Series at Omaha, NE	
College World Series at Omaha, NE Won 4, Lost 2	11-0
College World Series at Omaha, NE Won 4, Lost 2 Georgia Tech def. South Carolina South Carolina def. Nebraska	11-0 10-8
College World Series at Omaha, NE Won 4, Lost 2 Georgia Tech def. South Carolina	
College World Series at Omaha, NE Won 4, Lost 2 Georgia Tech def. South Carolina South Carolina def. Nebraska South Carolina def. Georgia Tech South Carolina def. Clemson South Carolina def. Clemson	10-8 9-5 12-4 10-2
College World Series at Omaha, NE Won 4, Lost 2 Georgia Tech def. South Carolina South Carolina def. Nebraska South Carolina def. Georgia Tech South Carolina def. Clemson South Carolina def. Clemson Texas def. South Carolina NCAA Super Regional at Columbia, S.C.	10-8 9-5 12-4
College World Series at Omaha, NE Won 4, Lost 2 Georgia Tech def. South Carolina South Carolina def. Nebraska South Carolina def. Georgia Tech South Carolina def. Clemson South Carolina def. Clemson Texas def. South Carolina NCAA Super Regional at Columbia, S.C. Won 2, Lost 1	10-8 9-5 12-4 10-2 12-6
College World Series at Omaha, NE Won 4, Lost 2 Georgia Tech def. South Carolina South Carolina def. Nebraska South Carolina def. Georgia Tech South Carolina def. Clemson South Carolina def. Clemson Texas def. South Carolina NCAA Super Regional at Columbia, S.C. Won 2, Lost 1 South Carolina def. Miami (Fla.) Miami (Fla.) def. South Carolina	10-8 9-5 12-4 10-2 12-6
College World Series at Omaha, NE Won 4, Lost 2 Georgia Tech def. South Carolina South Carolina def. Nebraska South Carolina def. Georgia Tech South Carolina def. Clemson South Carolina def. Clemson Texas def. South Carolina NCAA Super Regional at Columbia, S.C. Won 2, Lost 1 South Carolina def. Miami (Fla.)	10-8 9-5 12-4 10-2 12-6
College World Series at Omaha, NE Won 4, Lost 2 Georgia Tech def. South Carolina South Carolina def. Nebraska South Carolina def. Georgia Tech South Carolina def. Clemson South Carolina def. Clemson Texas def. South Carolina NCAA Super Regional at Columbia, S.C. Won 2, Lost 1 South Carolina def. Miami (Fla.) Miami (Fla.) def. South Carolina South Carolina def. Miami (Fla.) NCAA Regional at Columbia, S.C. Won 3, Lost 1 (Finished 1st)	10-8 9-5 12-4 10-2 12-6 10-7 5-2 6-4
College World Series at Omaha, NE Won 4, Lost 2 Georgia Tech def. South Carolina South Carolina def. Nebraska South Carolina def. Ceorgia Tech South Carolina def. Clemson South Carolina def. Clemson Texas def. South Carolina NCAA Super Regional at Columbia, S.C. Won 2, Lost 1 South Carolina def. Miami (Fla.) Miami (Fla.) def. South Carolina South Carolina def. Miami (Fla.) NCAA Regional at Columbia, S.C. Won 3, Lost 1 (Finished 1st) South Carolina def. Virginia Commonwealth South Carolina def. North Carolina	10-8 9-5 12-4 10-2 12-6 10-7 5-2 6-4 6-3 9-6
College World Series at Omaha, NE Won 4, Lost 2 Georgia Tech def. South Carolina South Carolina def. Nebraska South Carolina def. Georgia Tech South Carolina def. Clemson South Carolina def. Clemson South Carolina def. Clemson Texas def. South Carolina NCAA Super Regional at Columbia, S.C. Won 2, Lost 1 South Carolina def. Miami (Fla.) Miami (Fla.) def. South Carolina South Carolina def. Miami (Fla.) NCAA Regional at Columbia, S.C. Won 3, Lost 1 (Finished 1st) South Carolina def. Virginia Commonwealth South Carolina def. North Carolina North Carolina def. South Carolina	10-8 9-5 12-4 10-2 12-6 10-7 5-2 6-4
College World Series at Omaha, NE Won 4, Lost 2 Georgia Tech def. South Carolina South Carolina def. Nebraska South Carolina def. Georgia Tech South Carolina def. Clemson South Carolina def. Clemson Texas def. South Carolina NCAA Super Regional at Columbia, S.C. Won 2, Lost 1 South Carolina def. Miami (Fla.) Miami (Fla.) def. South Carolina South Carolina def. Miami (Fla.) NCAA Regional at Columbia, S.C. Won 3, Lost 1 (Finished 1st) South Carolina def. Virginia Commonwealth South Carolina def. North Carolina North Carolina def. South Carolina South Carolina def. South Carolina South Carolina def. North Carolina South Carolina def. North Carolina	10-8 9-5 12-4 10-2 12-6 10-7 5-2 6-4 6-3 9-6
College World Series at Omaha, NE Won 4, Lost 2 Georgia Tech def. South Carolina South Carolina def. Nebraska South Carolina def. Georgia Tech South Carolina def. Clemson South Carolina def. Clemson South Carolina def. Clemson Texas def. South Carolina NCAA Super Regional at Columbia, S.C. Won 2, Lost 1 South Carolina def. Miami (Fla.) Miami (Fla.) def. South Carolina South Carolina def. Miami (Fla.) NCAA Regional at Columbia, S.C. Won 3, Lost 1 (Finished 1st) South Carolina def. Virginia Commonwealth South Carolina def. North Carolina North Carolina def. South Carolina	10-8 9-5 12-4 10-2 12-6 10-7 5-2 6-4 6-3 9-6 8-4
College World Series at Omaha, NE Won 4, Lost 2 Georgia Tech def. South Carolina South Carolina def. Nebraska South Carolina def. Georgia Tech South Carolina def. Clemson South Carolina def. Clemson Texas def. South Carolina NCAA Super Regional at Columbia, S.C. Won 2, Lost 1 South Carolina def. Miami (Fla.) Miami (Fla.) def. South Carolina South Carolina def. Miami (Fla.) NCAA Regional at Columbia, S.C. Won 3, Lost 1 (Finished 1st) South Carolina def. Virginia Commonwealth South Carolina def. North Carolina North Carolina def. North Carolina South Carolina def. North Carolina	10-8 9-5 12-4 10-2 12-6 10-7 5-2 6-4 6-3 9-6 8-4 3-1
College World Series at Omaha, NE Won 4, Lost 2 Georgia Tech def. South Carolina South Carolina def. Nebraska South Carolina def. Georgia Tech South Carolina def. Clemson South Carolina def. Clemson Texas def. South Carolina NCAA Super Regional at Columbia, S.C. Won 2, Lost 1 South Carolina def. Miami (Fla.) Miami (Fla.) def. South Carolina South Carolina def. Miami (Fla.) NCAA Regional at Columbia, S.C. Won 3, Lost 1 (Finished 1st) South Carolina def. North Carolina North Carolina def. North Carolina North Carolina def. South Carolina South Carolina def. North Carolina South Carolina def. South Carolina	10-8 9-5 12-4 10-2 12-6 10-7 5-2 6-4 6-3 9-6 8-4 3-1
College World Series at Omaha, NE Won 4, Lost 2 Georgia Tech def. South Carolina South Carolina def. Nebraska South Carolina def. Georgia Tech South Carolina def. Clemson South Carolina def. Clemson South Carolina def. Clemson Texas def. South Carolina NCAA Super Regional at Columbia, S.C. Won 2, Lost 1 South Carolina def. Miami (Fla.) Miami (Fla.) def. South Carolina South Carolina def. Miami (Fla.) NCAA Regional at Columbia, S.C. Won 3, Lost 1 (Finished 1st) South Carolina def. Virginia Commonwealth South Carolina def. North Carolina North Carolina def. South Carolina South Carolina def. North Carolina South Carolina def. North Carolina South Carolina def. South Carolina South Carolina def. Stanford Stanford def. South Carolina	10-8 9-5 12-4 10-2 12-6 10-7 5-2 6-4 6-3 9-6 8-4 3-1
College World Series at Omaha, NE Won 4, Lost 2 Georgia Tech def. South Carolina South Carolina def. Nebraska South Carolina def. Georgia Tech South Carolina def. Clemson South Carolina def. Clemson Texas def. South Carolina NCAA Super Regional at Columbia, S.C. Won 2, Lost 1 South Carolina def. Miami (Fla.) Miami (Fla.) def. South Carolina South Carolina def. Miami (Fla.) NCAA Regional at Columbia, S.C. Won 3, Lost 1 (Finished 1st) South Carolina def. Virginia Commonwealth South Carolina def. North Carolina South Carolina def. South Carolina NCAA Super Regional at Palo Alto, Calif. Won 1, Lost 2 Stanford def. South Carolina South Carolina def. South Carolina NCAA Regional at Columbia, S.C. Won 4, Lost 1 (Finished 1st)	10-8 9-5 12-4 10-2 12-6 10-7 5-2 6-4 6-3 9-6 8-4 3-1
College World Series at Omaha, NE Won 4, Lost 2 Georgia Tech def. South Carolina South Carolina def. Nebraska South Carolina def. Georgia Tech South Carolina def. Clemson South Carolina def. Clemson South Carolina def. Clemson Texas def. South Carolina NCAA Super Regional at Columbia, S.C. Won 2, Lost 1 South Carolina def. Miami (Fla.) Miami (Fla.) def. South Carolina South Carolina def. Miami (Fla.) NCAA Regional at Columbia, S.C. Won 3, Lost 1 (Finished 1st) South Carolina def. North Carolina North Carolina def. North Carolina South Carolina def. North Carolina South Carolina def. North Carolina North Carolina def. North Carolina South Carolina def. South Carolina	10-8 9-5 12-4 10-2 12-6 10-7 5-2 6-4 6-3 9-6 8-4 3-1
College World Series at Omaha, NE Won 4, Lost 2 Georgia Tech def. South Carolina South Carolina def. Nebraska South Carolina def. Georgia Tech South Carolina def. Clemson South Carolina def. Clemson South Carolina def. Clemson Texas def. South Carolina NCAA Super Regional at Columbia, S.C. Won 2, Lost 1 South Carolina def. Miami (Fla.) Miami (Fla.) def. South Carolina South Carolina def. Miami (Fla.) NCAA Regional at Columbia, S.C. Won 3, Lost 1 (Finished 1st) South Carolina def. Virginia Commonwealth South Carolina def. South Carolina North Carolina def. South Carolina South Carolina def. North Carolina South Carolina def. North Carolina South Carolina def. South Carolina South Carolina def. South Carolina South Carolina def. Stanford Stanford def. South Carolina South Carolina def. South Carolina NCAA Regional at Columbia, S.C. Won 4, Lost 1 (Finished 1st) South Carolina def. The Citadel Central Florida def. South Carolina South Carolina def. Princeton	10-8 9-5 12-4 10-2 12-6 10-7 5-2 6-4 6-3 9-6 8-4 3-1 11-1 4-3 3-2
College World Series at Omaha, NE Won 4, Lost 2 Georgia Tech def. South Carolina South Carolina def. Nebraska South Carolina def. Georgia Tech South Carolina def. Clemson South Carolina def. Clemson Texas def. South Carolina NCAA Super Regional at Columbia, S.C. Won 2, Lost 1 South Carolina def. Miami (Fla.) Miami (Fla.) def. South Carolina South Carolina def. Miami (Fla.) NCAA Regional at Columbia, S.C. Won 3, Lost 1 (Finished 1st) South Carolina def. North Carolina North Carolina def. North Carolina North Carolina def. North Carolina North Carolina def. North Carolina South Carolina def. South Carolina NCAA Regional at Columbia, S.C. Won 4, Lost 1 (Finished 1st) South Carolina def. The Citadel Central Florida def. South Carolina	10-8 9-5 12-4 10-2 12-6 10-7 5-2 6-4 6-3 9-6 8-4 3-1 11-1 4-3 3-2
College World Series at Omaha, NE Won 4, Lost 2 Georgia Tech def. South Carolina South Carolina def. Nebraska South Carolina def. Georgia Tech South Carolina def. Clemson South Carolina def. Clemson Texas def. South Carolina NCAA Super Regional at Columbia, S.C. Won 2, Lost 1 South Carolina def. Miami (Fla.) Miami (Fla.) def. South Carolina South Carolina def. Miami (Fla.) NCAA Regional at Columbia, S.C. Won 3, Lost 1 (Finished 1st) South Carolina def. Virginia Commonwealth South Carolina def. North Carolina South Carolina def. North Carolina South Carolina def. North Carolina South Carolina def. South Carolina South Carolina def. The Citadel Central Florida def. South Carolina South Carolina def. Princeton South Carolina def. Princeton	10-8 9-5 12-4 10-2 12-6 10-7 5-2 6-4 6-3 9-6 8-4 3-1 11-1 4-3 3-2
College World Series at Omaha, NE Won 4, Lost 2 Georgia Tech def. South Carolina South Carolina def. Nebraska South Carolina def. Georgia Tech South Carolina def. Clemson South Carolina def. Clemson Texas def. South Carolina NCAA Super Regional at Columbia, S.C. Won 2, Lost 1 South Carolina def. Miami (Fla.) Miami (Fla.) def. South Carolina South Carolina def. Miami (Fla.) NCAA Regional at Columbia, S.C. Won 3, Lost 1 (Finished 1st) South Carolina def. Virginia Commonwealth South Carolina def. North Carolina South Carolina def. North Carolina South Carolina def. North Carolina South Carolina def. South Carolina South Carolina def. The Citadel Central Florida def. South Carolina South Carolina def. Princeton South Carolina def. Princeton	10-8 9-5 12-4 10-2 12-6 10-7 5-2 6-4 6-3 9-6 8-4 3-1 11-1 4-3 3-2
College World Series at Omaha, NE Won 4, Lost 2 Georgia Tech def. South Carolina South Carolina def. Nebraska South Carolina def. Georgia Tech South Carolina def. Clemson South Carolina def. Clemson Texas def. South Carolina NCAA Super Regional at Columbia, S.C. Won 2, Lost 1 South Carolina def. Miami (Fla.) Miami (Fla.) def. South Carolina South Carolina def. Miami (Fla.) NCAA Regional at Columbia, S.C. Won 3, Lost 1 (Finished 1st) South Carolina def. Virginia Commonwealth South Carolina def. North Carolina South Carolina def. North Carolina South Carolina def. North Carolina South Carolina def. South Carolina South Carolina def. The Citadel Central Florida def. South Carolina South Carolina def. Princeton South Carolina def. Princeton	10-8 9-5 12-4 10-2 12-6 10-7 5-2 6-4 6-3 9-6 8-4 3-1 11-1 4-3 3-2
College World Series at Omaha, NE Won 4, Lost 2 Georgia Tech def. South Carolina South Carolina def. Nebraska South Carolina def. Georgia Tech South Carolina def. Clemson South Carolina def. Clemson Texas def. South Carolina NCAA Super Regional at Columbia, S.C. Won 2, Lost 1 South Carolina def. Miami (Fla.) Miami (Fla.) def. South Carolina South Carolina def. Miami (Fla.) NCAA Regional at Columbia, S.C. Won 3, Lost 1 (Finished 1st) South Carolina def. Virginia Commonwealth South Carolina def. North Carolina South Carolina def. North Carolina South Carolina def. North Carolina South Carolina def. South Carolina South Carolina def. The Citadel Central Florida def. South Carolina South Carolina def. Princeton South Carolina def. Princeton	10-8 9-5 12-4 10-2 12-6 10-7 5-2 6-4 6-3 9-6 8-4 3-1 11-1 4-3 3-2





## NCAA TOURNAMENT HISTORY

2000 NCAA Super Regional at Columbia, S.C. Won 1, Lost 2	
South Carolina def. La-Lafayette LaLafayette def. South Carolina LaLafayette def. South Carolina NCAA Regional at Columbia, S.C	6-3 7-1 3-2
Won 3, Lost 0 (Finished 1st) South Carolina def. Liberty South Carolina def. Wake Forest South Carolina def. Wake Forest 1998	6-4 6-1 8-4
Atlantic Region Tournament at Coral Gables, Won 2, Lost 2 (Finished 3rd)	Fla.
South Carolina def. Florida International	21-9
South Carolina def. Texas Tech Miami (Fl.) def. South Carolina	9-8 14-2
North Carolina def. South Carolina	4-2
1993	
Atlantic Region Tournament at Atlanta, Ga. Won 1, Lost 2 (Finished 4th)	
South Carolina def. East Carolina	6-5
Wichita State def. South Carolina Georgia Tech def. South Carolina	3-2 12-0
1992	
Atlantic Region Tournament at Coral Gables, F Won 2, Lost 2 (Finished 3rd) South Carolina def. Notre Dame	<b>Fla.</b> 5-1
South Carolina def. N.C. State	9-6
Miami (Fla.) def. South Carolina Notre Dame def. South Carolina	17-2 11-2
1988 Atlantic Region Tournament at Coral Gables, Won 3, Lost 2 (Finished 2nd) South Carolina def. James Madison Georgia Tech def. South Carolina South Carolina def. Towson State South Carolina def. Georgia Tech	Fla.  3-2 7-6 5-1 5-0
Miami (Fla.) def. South Carolina	10-3
1986	
Atlantic Region Tournament at Coral Gables,	Fla.
Won 1, Lost 2 (Finished 4th) South Carolina def. Alabama	5-3
Miami (Fla.) def. South Carolina	7-5
Alabama def. South Carolina	8-7
1985 College World Series at Omaha, Neb. Won 0, Lost 2 (Finished 8th) Arkansas def. South Carolina	1-0 (14)
Oklahoma State def. South Carolina East Region Tournament at Columbia, S.C.	16-11
Won 4, Lost 0 (Finished 1st)	
South Carolina def. LaSalle	11-1 13-6
South Carolina def. St. John's South Carolina def. Western Carolina	14-3
South Carolina def. LaSalle	4-2
1984 South II Region Tournament at Starkville, Mis Won 2, Lost 2 (Finished 3rd)	ss.
South Carolina def. Mississippi State	4-1
South Carolina def. North Carolina New Orleans def. South Carolina	5-4 6-5
Mississippi State def. South Carolina	18-9
1983	
East Region Tournament at Chapel Hill, N.C. Won O, Lost 2 (Finished 5th)	
James Madison def. South Carolina	9-4
Delaware def. South Carolina	12-11

1982 College World Series at Omaha, Neb.	
Won 0, Lost 2 (Finished 7th) Stanford def. South Carolina Oklahoma State def. South Carolina East Region Tournament at Columbia, S.C.	15-4 10-8
Won 4, Lost 0 (Finished 1st) South Carolina def. West Virginia South Carolina def. The Citadel South Carolina def. The Citadel South Carolina def. West Virginia	7-0 6-4 11-2 2-1
1981 College World Series at Omaha, Neb.	
Won 2, Lost 2 (Finished 4th) Oklahoma State def. South Carolina South Carolina def. Maine South Carolina def. Mississippi State Arizona State def. South Carolina	8-5 12-7 6-5 10-7
East Region Tournament at Columbia, S.C Won 3, Lost 0 (Finished 1st) South Carolina def. Temple	15-6
South Carolina def. Memphis State South Carolina def. Memphis State	8-5 11-5
1980 Atlantic Region Tournament at Clemson, S.C. Won 2, Lost 2 (Finished 2nd) South Carolina def. Georgia Southern	7-2
Clemson def. South Carolina South Carolina def. East Tennessee State Clemson def. South Carolina	6-2 8-5 17-12
1977 College World Series at Omaha, Neb. Won 3, Lost 2 (Finished 2nd) South Carolina def. Baylor	3-2 (10)
South Carolina def. Los Angeles State South Carolina def. SIU-Carbondale Arizona State def. South Carolina Arizona State def. South Carolina Arizona State def. South Carolina	6-2 5-4 6-2 2-1
Atlantic Region Tournament at Columbia, S.C. Won 4, Lost 1 (Finished 1st) South Alabama def. South Carolina South Carolina def. East Carolina	7-6 4-1
South Carolina def. South Alabama South Carolina def. Wake Forest South Carolina def. Wake Forest	11-2 5-2 6-1
1976 Atlantic Region Tournament at Columbia, S.C. Won 1, Lost 2 (Finished 3rd)	
South Carolina def. Virginia Tech Clemson def. South Carolina Furman def. South Carolina	7-6 7-4 12-1
1975 College World Series at Omaha, Neb. Won 4, Lost 2 (Finished 2nd)	
South Carolina def. Seton Hall South Carolina def. Eastern Michigan South Carolina def. Arizona State Texas def. South Carolina South Carolina def. Arizona State	3-1 5-1 6-3 17-6 4-1
Texas def. South Carolina Atlantic Region Tournament at Columbia, S.C. Won 3, Lost 0 (Finished 1st)	5-1
South Carolina def. The Citadel South Carolina def. Temple South Carolina def. N.C. State	11-3 15-0 4-3
1974 District III Tournament at Starkville, Miss. Won 4, Lost 2 (Finished 2nd)	0.0
South Carolina def. N.C. State South Carolina def. East Carolina Miami (Fla.) def. South Carolina	9-0 5-1 5-0
South Carolina def. Georgia Southern South Carolina def. Miami (Fla.) Miami (Fla.) def. South Carolina	1-0 3-1 2-1

#### **COLLEGE WORLD SERIES** MOST OUTSTANDING PLAYER

**2011** — Scott Wingo **2010** — Jackie Bradley Jr.

#### **COLLEGE WORLD SERIES ALL-TOURNAMENT TEAM**

2011 — Robert Beary, C; Peter Mooney, SS; Matt Price, P; Michael Roth, P; Brady Thomas, DH; Christian Walker, 1B; Scott Wingo, 2B 2010 — Christian Walker, 1B; Evan Marzilli, OF; Brady Thomas, DH; Jackie Bradley Jr. OF

2004 — Steve Pearce, 1B; Landon Powell, C; Bryan Triplett, 3B 2002 — Justin Harris, OF; Landon Powell, C

1981 — Rod Carraway, SS

1977 — Mookie Wilson, OF (unanimous); Randy Martz, P; Chuck McLean, OF

1975 — Earl Bass, P; Mark Van Bever, 2B; Steve Cook, OF

#### NCAA REGIONAL MVP

**2012 Columbia** — Adam Matthews, OF **2011 Columbia** — Robert Beary, C **2010 Columbia** — Adrian Morales, 3B 2008 Raleigh — Justin Smoak, 1B 2007 Columbia — Justin Smoak, 1B 2006 Charlottesville — Phil Disher, DH 2004 Columbia — Steve Pearce, 1B 2003 Atlanta — Landon Powell, C 2002 Columbia — Yaron Peters, 1B 2001 Columbia — Kip Bouknight, P 2000 Columbia — Peter Bauer, P 1985 East - Mike Cook, P 1982 East — Greg Morhardt, IB 1981 East — Jim Curl, IB

#### NCAA REGIONAL **ALL-TOURNAMENT TEAM**

**2012 Columbia** — LB Dantzler, 3B; Colby Holmes, P; Adam Matthews, OF; Jordan Montgomery, OF; Joey Pankake, SS; Chase Vergason, 2B

**2011 Columbia** — Robert Beary, C; Evan Marzilli, OF; Adrian Morales, 3B; Michael Roth, P; Christian Walker, 1B; Scott

2010 Columbia — Jackie Bradley Jr., OF; Blake Cooper, P; Kyle Enders, C; Evan Marzilli, DH; Adrian Morales, OF; Brady

2009 Greenville — Jackie Bradley, Jr., OF; Blake Cooper, P; Justin Dalles, C; Bobby Haney, SS **2008 Raleigh** — Blake Cooper, P; Reese Havens, SS; DeAngelo

Mack, OF; Whit Merrifield, OF; Justin Smoak, 1B

**2007 Columbia** — Andrew Crisp, OF; James Darnell, 3B; Phil Disher, C; Curtis Johnson, P; Trent Kline, C; Justin Smoak, 1B

**2006 Charlottesville** — Chris Brown, 2B; Mike Cisco, P; Phil Disher, C; Neil Giesler, 3B; Wynn Pelzer, P

2005 Atlanta — Michael Campbell, OF; Neil Giesler, 3B; Steve Pearce 1B

**2004 Columbia** — Matt Campbell, P; Michael Campbell, OF; Kevin Melillo, 2B; Steve Pearce, 1B; Mark Stanley, OF; Bryan Triplett 3B

**2003 Atlanta** — Chris Hernandez, P; Kevin Melillo, 2B; Landon Powell, C; Steven Tolleson, OF; Bryan Triplett, 1B

**2002 Columbia** — Justin Harris, 2B; Drew Meyer, SS; Yaron Peters, 1B; Blake Taylor, P

**2001 Columbia** — Kip Bouknight, P; Lee Gronkiewicz, P; Marcus McBeth, OF; Michael Floyd, OF; Bryon Jeffcoat, 2B; Tim Whittaker, C: Garris Gonce, OF

**2000 Columbia** — Peter Bauer, P; Drew Meyer, SS; John McHenry, IF; Brandon Pack, C; Chris Plummer, 3B

**1998 Atlantic** — Ryan Bordenick, C; Derick Urquhart, OF; Jay Lambert, 2B

**1992 Atlantic** — Jerry Shepherd, OF **1988 Atlantic** — Skeets Thomas, OF; Brian Williams, P; Adrian Adkins, DH

1986 Atlantic — Dave Hollins, 3B

1985 East — Jeff Barns, SS; Dave Hollins, 3B; Scott Mackie, OF; Rob Rinehart, OF; Charlie Aldrich, DH; Mike Cook, P

1984 South II — Kent Anderson, SS; Greg Morhardt, 1B 1982 East — Joe Kucharski, P; Chris Boyle, C; Greg Morhardt, 1B; John Sullivan, 3B; Kent Anderson, SS; Phillip Wilson, OF

1981 East— Bobby Kish, P; Rob Lowery, C; Jim Curl, 1B; Robby Vollmer, OF 1980 Atlantic - Greg Jonson, SS; Joe McCarthy, OF





### NCAA REGIONAL RECAP

#### South Carolina (7) Manhattan (0)

South Carolina junior pitcher Colby Holmes pitched eight scoreless innings as the Gamecocks shut out Manhattan, 7-0, on the first day of the 2012 NCAA Columbia Regional at Carolina Stadium.

Holmes (7-1) surrendered only a single in the eighth inning and fanned a career-high nine batters in eight innings of work to earn the win. He also did not have a walk and hit one batter. The game went into a lightning delay in the bottom of the eighth with two outs, preventing Holmes from completing the game.

Jaspers starting hurler Taylor Sewitt (11-2), who had a no-hitter going through five innings, gave the Manhattan six solid innings of work before being pulled to begin the seventh. He allowed four runs and four hits and struck out three in the loss.

The Gamecocks collected seven hits on the night. Senior right fielder Adam Matthews went 2-for-4 with three RBIs to lead the way, while junior Christian Walker delivered a solo home run and freshman Tanner English contributed a two-run triple.

The pitchers controlled the first five innings, as the teams combined to have just five base runners during that stretch on four walks and a hit batter.

The Gamecocks broke the scoreless tie in the bottom of the sixth with a four-run outburst. Freshman Joey Pankake ripped a leadoff double to the gap in left center to break up Sewitt's no-hitter. After Evan Marzilli singled and Walker drew a walk to load the bases with no outs, Matthews roped a single to left to drive in Pankake and Marzilli to give South Carolina a 2-0 advantage, ending Sewitt's scoreless streak at 39 1/3 innings. English then smashed his team-high fourth triple of the season to right field to clear the bases and push the Gamecocks' lead to 4-0.

Holmes continued to dominate the game into the eighth inning as he retired 18 straight batters from the last out of the second inning until two outs in the eighth, when Joe Rock broke up the no-hitter with a single to left field. However, Holmes bounced back to strike out the next batter to end the inning.

South Carolina added three insurance runs in eighth, including a leadoff solo home run just inside the foul pole in left by Walker, to build a 7-0 cushion.

#### South Carolina (5) Clemson (4)

Junior LB Dantzler blasted a walk-off single off the right-field wall in the bottom of the 12th inning, scoring freshman Joey Pankake to lift South Carolina to a thrilling 5-4 victory over rival Clemson on Saturday in the 2012 NCAA Columbia Regional at Carolina Stadium.

Pankake came through with a leadoff single to begin the 12th. Junior Evan Marzilli then moved Pankake to third with a single to left center, setting the stage for Dantzler. After Christian Walker popped up to right field, Dantzler smashed a 2-2 offering from Kevin Brady to right to drive in Pankake for the victory in front of a sellout crowd of 8,242.

Carolina tallied 12 hits on the evening, including a 3-for-6 night from Marzilli. Dantzler, Pankake and Adam Matthews contributed two hits apiece. Matthews had two RBIs after delivering his fifth home run of the season.

Clemson collected eight hits in the loss. Brad Felder led the way with three base knocks, including a solo home run.

South Carolina reliever Evan Beal (4-4) worked a perfect 1 1/3 innings to earn the win, striking out two batters.

Brady (1-3) picked up the loss after working three innings and giving up one run and five hits. He also had three strikeouts.

In a game that featured big plays in almost every inning, one of the biggest came early on for the Gamecocks. Carolina starting pitcher Michael Roth got in a jam in the top of the second inning as he gave up a single and walked two batters to load the bases with no outs. However, the Gamecocks turned a huge double play that involved interference being called on the base runner going to second, forcing runners to go back to second and third base and taking a run off the board. Roth was then able to get Spencer Kieboom to fly out to center field to end the threat.

After getting the Gamecock offense going in Friday's win, Matthews was back at it on Saturday as he delivered a two-out two-run home run to left field in the fourth to give South Carolina a 2-0 lead.

The Tigers found their offense in the seventh with a three-run rally to take the lead. With one out and runners on first and second, Steve Wilkerson lined a double down the left-field line to drive in one run. Thomas Brittle followed with a RBI single, and Pohl reached on a fielder's choice with the bases loaded to plate another run and give Clemson a 3-2 advantage.

Clemson pushed its lead to 4-2 in the eighth when Felder sent a solo homer over the right-field wall.

The Gamecocks pulled to within a run in the home half of the eighth. Marzilli ripped a single to right field to lead things off. Walker then doubled down the left-field line, scoring Marzilli from first to make it a 4-3 ballgame.

Carolina rallied in the ninth to tie the game. Kyle Martin delivered a pinch-hit single to lead off the frame. After Chase Vergason drew a walk and Dante Rosenberg laid down a sacrifice bunt to move the runners to second and third, Pankake lined a single to center field, scoring pinch runner TJ Costen to tie the game. Vergason was waved home on the play, but he was thrown out at the plate to keep the contest knotted at 4-4, as the teams went to extra innings where Dantzler delivered the game-winning single.





### NCAA REGIONAL RECAP

#### South Carolina (4) Clemson (3)

For the third straight year, South Carolina will play in the NCAA Super Regional. The Gamecocks jumped on rival Clemson early on Sunday en route to claiming the Columbia Regional title with a 4-3 victory at Carolina Stadium in front of a sellout crowd of 8,242.

South Carolina (43-17) will host the winner of the Charlottesville Regional next week in its 10th Super Regional appearance in the last 13 years. The victory is the Gamecocks' NCAA-record 19th consecutive postseason win. Carolina has now won 22 straight postseason games at home, including an 11-0 mark all-time at Carolina Stadium.

With the loss, Clemson concludes its season with a 35-28 record.

One of the keys to Carolina's win was the stellar regional debut of freshman starting pitcher Jordan Montgomery. The Sumter, S.C., native worked 6 2/3 innings, giving up two runs and five hits and fanning six batters to improve his record to 5-1. He kept Clemson's bats under control for most of the day as he retired 12 straight batters at one point during the game. Junior Tyler Webb closed things out for the Gamecocks to pick up his third save of the season, allowing one run and two hits and striking out four in 2 1/3 innings on the mound.

Clemson starter David Haselden (4-2) was tagged with the loss after surrendering three runs and three hits in 2/3 of an inning.

Carolina tallied 10 hits on the afternoon, as LB Dantzler, Tanner English and Chase Vergason led the charge with two hits each. The multi-hit game is English's team-leading 21st of the season. Freshman Joey Pankake added his third triple of the year, and freshman Connor Bright contributed a double, which is the first extra base hit of his career.

Seven Tigers recorded one hit apiece with Thomas Brittle and Spencer McGibbon each tallying a double to lead the way.

The Gamecocks came out swinging early and put together a three-run outburst in the top of the first inning. Pankake ignited the offense as he narrowly missed hitting a leadoff home run off the center-field wall and turned it into a triple. Evan Marzilli followed with a sacrifice fly to left field, and Pankake slid under the tag at home to score Carolina's first run. Marzilli's sac fly was his eighth of the season, which moves him into a tie with Jim Curl (1981) and Jim Pankovits (1974) for first all-time in a single season at Carolina. Christian Walker then drew a walk and later scored on a single to left by regional MVP Adam Matthews, and Bright made it a 3-0 game with a run-scoring double off the wall in left.

Carolina pushed its lead to 4-0 in the sixth. English doubled, advanced to third on a Clemson throwing error by the left fielder and then scored on a single by Vergason to give the Gamecocks a four-run cushion.

Clemson cut Carolina's lead in half in the bottom of the sixth, as Brittle delivered a RBI double and scored two batters later on a groundout by Phil Pohl.

The Tigers made things interesting in the ninth by pulling to within 4-3 on a two-out RBI single by Spencer Kieboom, but Webb was able to get Brad Felder to fly out to right to end the game and send the Gamecocks to the Super Regional.

### **SOUTH CAROLINA BY THE NUMBERS**

Couth Carolina's 2012 Decord

Outil Outollia 3 2012 Hecolu	40.47
Overall:	
Non-Conference Record:	
SEC Record: (denotes conference games only)	
At Home:	
On Road:	
Neutral:	
At Home (SEC):	
On Road (SEC):	
At Home (Non-Conference):	
On Road (Non-Conference):	
Neutral Site (Non-Conference):	
In Extra Inning Games:	
Vs. Top 25 Teams:	
In February:	
In March:	
In April:	
In May:	
In June:	
Playing a day game:	
Playing a night game:	
In one-run game:	
In two-run game:	
In games decided by three runs or less:	
In five + run game:	
When Scoring First:	
When Opponent Scores First:	
When Leading Entering the 7th Inn.:	
When Trailing Entering the 7th Inn.:	
When Tied Entering the 7th Inn.:	
When Scoring 10+ Runs:	
When Allowing 10+ Runs:	
When Scoring 5 runs or less:	
When Allowing 5 runs or less:	
When out-hitting opponent:	
When matching opponent with hits:	
When out-hit by opponent:	
When recording double-digit hits:	
When hitting at least one home run:	
vs. Starting LHP:	
vs. Starting RHP:	
On Monday:	
On Tuesday:	
On Wednesday:	
On Thursday:	
On Friday:	
On Saturday:	
On Sunday:	
Wearing white uniforms/black trim:	
Wearing white pinstripes/garnet trim:	
Wearing white uniforms/garnet trim:	
Wearning black jersey/white:	
Wearing black jersey/grey:	
Wearing garnet "Gamecocks" jersey/white:	
Wearing garnet "Gamecocks" jersey/grey:	
Wearing grey uniforms/black trim:	
Wearing grey pinstripes/garnet trim:	5-2





# CAROLINA BASEBALL CATEGORY LEADERS

HITTING Batting Ave		
Games Play	Christian Walker <b>ved</b>	319
At Bats	Three Players	60
- Al Dais	Evan Marzilli	236
Runs	Evan Marzilli	50
Hits	Evan Marzilli	68
Doubles		
Triples	Joey Pankake	15
Home Runs	Tanner English	4
Runs Batte	Christian Walker	11
	Christian Walker	53
Slugging P	<b>ercentage</b> Christian Walker	548
Walks		
Hit By Pitch	Christian Walker	43
On Page Da	Evan Marzilli	9
On Base Pe	Christian Walker	
Stolen Base	<b>es</b> Evan Marzilli	12
DITCUINC (		_
Earned Run		
Wins	Tyler Webb	2.01
	Colby Holmes	7
<b>Losses</b> Eva	an Beal/Matt Price	4
Appearance	<b>es</b> Tyler Webb	33
Games Sta	rted	
Saves	Michael Roth	
Innings Pite		10
· ·	Michael Roth	107.1
Walks	Michael Roth	35
Strikeouts		78
Opposing B	Satting Average	
	Matt Price	107

### **SOUTH CAROLINA & THE NCAA SUPER REGIONAL**

South Carolina (43-17) is making its 10th appearance in the last 13 years in the NCAA Super Regional as the Gamecocks host Oklahoma (42-23) this weekend with the winner of the series advancing to Omaha and the 2012 College World Series.

The Gamecocks are one of four teams from the SEC to make the NCAA Super Regionals along with Arkansas, Florida and LSU. South Carolina is the back-to-back defending national champion after winning the consecutive titles in the 2010 CWS and 2011 CWS. Carolina has reached 10 College World Series as well.

The super regional at Carolina Stadium is set to begin on Saturday, June 9 with first pitch at 8 p.m. and the game televised on ESPNU. Sunday's game is scheduled for 7 p.m. and will be televised on ESPNU. The if necessary game for Monday will start at 7 p.m. and be televised on ESPN2. South Carolina is making its 10th NCAA Super Regional appearance in the last 13 years, one of only two schools in the country to have accomplished the feat in that span.

## NCAA DIVISION I SCHOOLS TO REACH NCAA SUPER REGIONAL OVER THE LAST 13 YEARS (2000-12)

1.	Florida State	11	2000-01-02-03-04-05-08-09-10-11-12
2.	<b>South Carolina</b>	10	2000-01-02-03-04-06-07-10-11
3.	Cal State Fullerton	9	2001-03-04-05-06-07-08-09-10
	Miami (Fla.)	9	2000-01-02-03-04-05-06-08-10
5.	Rice	8	2001-02-03-05-06-07-08-09
	Clemson	8	2000-01-02-05-06-07-09-10
	LSU	8	2000-01-02-03-06-08-09-12
	Stanford	8	2000-01-02-03-06-08-11-12
	Texas	8	2000-02-03-04-05-06-10-11
10.	Arizona State	7	2003-05-07-08-09-10-11

## SOUTH CAROLINA HAS THE MOST NCAA SUPER REGIONAL APPEARANCES OF THE 12 SEC SCHOOLS IN THE LAST 13 YEARS.

NCAA Super Regional Appearances The Last 13 Years (2000-12)

1.	South Carolina	10	2000-01-02-03-04-06-07-10-11-12
	LSU	8	2000-01-02-03-04-08-09-12
3.	Florida	6	2004-05-09-10-11-12
4.	Arkansas	5	2002-04-09-10-12
5.	Georgia	4	2001-04-06-08
	Mississippi State	4	2000-01-07-11
	Ole Miss	4	2005-06-07-09
8.	Vanderbilt	3	2004-10-11
9.	Alabama	2	2006-10
	Tennessee	2	2001-05
11.	Auburn	0	N/A
	Kentucky	0	N/A

#### **SOUTH CAROLINA & THE NCAA TOURNAMENT**

This is South Carolina's 28th overall appearance in the NCAA Division I Baseball Tournament. The Game-cocks are one of eight teams from the SEC to make the 2012 NCAA Tournament. South Carolina's 13 consecutive trips to the NCAA Baseball Tournament is the longest current streak of the 12 SEC schools. Carolina is one of only six schools in the nation that has reached the NCAA Regional in the last 13 consecutive years.

#### SOUTH CAROLINA IN THE POSTSEASON

The Gamecocks are 11-0 all-time at Carolina Stadium in NCAA Tournament games, and the program has won 22 consecutive postseason games at home, dating back to the 2002 Super Regional vs. Miami.

Carolina has won an NCAA record 19 NCAA Tournament games in a row (last six at the 2010 College World Series, 10 victories in the 2011 Postseason, three victories in the 2012 postseason). The Gamecocks are 24-1 in their last 25 postseason games.

## NCAA DIVISION I SCHOOLS TO REACH NCAA REGIONALS IN LAST 13 CONSECUTIVE SEASONS (2000-12)

- 1) SOUTH CAROLINA
- 2) Cal State Fullerton
- 3) Florida State
- 4) Miami (Fla.)
- 5) Oral Roberts
- 6) Rice





#### NCAA REGIONAL APPEARANCES FROM 2000-12 IN THE SEC

1	South Carolina	13	2000-01-02-03-04-05-06-07-08-09-10-11-12
2.	Arkansas	11	2002-03-04-05-06-07-08-09-10-11-12
	Florida	11	2000-01-02-03-04-05-08-09-10-11-12
4.	LSU	10	2000-01-02-03-04-05-08-09-10-11
	Ole Miss	10	2001-03-04-05-06-07-08-09-10-11
6.	Alabama	9	2000-02-03-05-06-08-09-10-11
	Mississippi State	9	2000-01-03-04-05-06-07-11-12
8.	Vanderbilt	8	2004-06-07-08-09-10-11-12
9.	Georgia	7	2001-02-04-06-08-09-11
10.	Auburn	6	2000-01-02-03-05-10
11.	Kentucky	3	2006-08-12
	Tennessee	3	2001-04-05

#### **SOUTH CAROLINA-OKLAHOMA SERIES**

South Carolina and Oklahoma have met three previous times on the baseball diamond with the Gamecocks owning a 2-1 record over the Sooners. Both teams met twice in the 2010 College World Series with Oklahoma defeating the Gamecocks 4-3 and South Carolina earning a 3-2 win in 12 innings over the Sooners in an elimination game in the 2010 CWS.

#### LAST TIME THE TWO SCHOOLS MET - South Carolina (3) Oklahoma (2) (12 inn.) June 24, 2012

A pair of two-out RBI singles by Jackie Bradley Jr. and Brady Thomas erased a one-run deficit as South Carolina rallied for a dramatic 3-2 win over Oklahoma in 12 innings.

It was a dramatic night at Rosenblatt Stadium with both teams battling back and forth with the result in question until the final play. After Oklahoma took a 2-1 lead in the top of the 12th on a solo home run by Tyler Ogle, the Gamecocks made their move as Robert Beary singled to open the frame and give the Gamecocks the tying run on the base paths. With two outs and Beary on second base in scoring position, Bradley battled Oklahoma closer Ryan Duke to a full count before lacing a RBI single past Oklahoma's diving first baseman Cameron Seitzer to score Beary and tie the game. Jeffery Jones then walked moving Bradley into scoring position setting the stage for Thomas, who roped the first pitch he saw from Duke up the middle for a RBI single to win the game and setting off a celebration among the Gamecock players on the field.

Gamecock left-hander Tyler Webb earned the win in relief after one scoreless inning of relief with a strikeout. Ryan Duke suffered the loss after allowing two runs on three hits in 0.2 innings.

"It was another great baseball game between the Gamecocks and the Sooners," said South Carolina head coach Ray Tanner. "The first time we met, it was a heck of a game and it really was the same thing tonight. It was a battle. We got a great start out of Blake Cooper. We just fought and they fought and we got out of a jam there early with a double play ball. We just kept scrapping and trying to stay in position to win. And it was late, but Jackie came up with a big hit and Brady hits one through the middle. It was an incredible win for us. Just never give up day. Charlie Peters, our buddy here in Omaha, we met back in 2003 at the Children's Hospital, he came out early tonight. He had a little sign: Never give up. Battle hard. And I told Charlie, I said, if we win this game, it's because of you. If we lose it, it's because of me. And I thought I was going to have to shoulder it there for a while. But just a great game by both teams fighting hard. You hate to have anybody lose tonight, really. But I just kept thinking, you know, we lost a close one. Maybe now it's our turn to win a close one. Very difficult to come by. But these guys battled and it worked out for us."

Both Gamecock starting pitcher Blake Cooper and Oklahoma starter Zach Neal had quality starts and kept each of their respective teams in position to win the game. Cooper worked 5.2 innings allowing just one run on four hits with six strikeouts and two walks. Neal lasted seven-plus inning and yielded one run on five hits with seven strikeouts and a walk. Cooper made his 19th start of the year, the most by any pitcher in the country. He has a 2-1 record with a 2.52 ERA in four NCAA Tournament starts with Thursday's no-decision.

The Sooners broke ahead 1-0 in the top of the second inning. Ogle led off with a single and after a one-out walk to Cameron Seitzer would score on a RBI base hit to right center off the bat of Caleb Bushyhead. With runners on the corners, Carolina starter Blake Cooper escaped further damage as he was able to get Danny Black to ground out into a 3-6 double play limiting Oklahoma to just one run in the frame.

The Gamecocks looked to score in the bottom of the fifth inning loading the bases on a two-out walk to Kyle Enders, a double by Bobby Haney and a hit by pitch against Scott Wingo. Neal worked himself out of the jam as he was able to coax Evan Marzilli into fouling out to third baseman Garrett Buechele. Carolina would touch Neal for a run in the bottom of the eighth inning. Evan Marzilli led off with a double off the wall in left field and scored on Christian Walker's one-out RBI single.

The relief efforts by both teams was strong as neither team could muster the run until the dramatic 12th inning. Michael Roth worked 1.1 scoreless innings, John Taylor had one scoreless inning of relief and Matt Price had a strong three innings of relief with five strikeout for Carolina. Jeremy Erben was equally effective in four scoreless innings for Oklahoma as he allowed just two hits and one walk

South Carolina finished with a 10-5 advantage in hits. Walker led the way with a 3-for-5 day at the plate. Marzilli also had two hits. Ogle finished 2-for-3 with two runs scored for Oklahoma.

Bradley's single in the 12th inning extended his hitting streak to 19 games. He is now 6-for-13 in the CWS; his seven RBI is the most by any player in the 2010 CWS. South Carolina is now 4-1 in extra inning games this year. South Carolina's pitching staff finished with 14 strikeouts on the night, the 24th time this season that Carolina has struck out 10 or more batters.

# CAROLINA BASEBALL HITTING STREAKS

	S	

Guilett Gaitle Gock filling Streaks	
MARZILLI, Evan	Į
MATTHEWS, Adam	
PANKAKE, Joey	(
BRIGHT, Connor	4
DANTZLER, LB	4
ENGLISH, Tanner	-
MARTIN, Kyle	-
VERGASON, Chase	-

Longest Player Hitting Streaks - 2012

	_
BRIGHT, Connor	
CELEK, Brison	5
COSTEN, TJ	
DANTZLER, LB	4
ENGLISH, Tanner	5
GREINER, Grayson	
MARTIN, Kyle	
MARZILLI, Evan	9
MATTHEWS, Adam	4
PANKAKE, Joey	
PAYNE, Erik	
ROSENBERG, Dante	
ROTH, Michael	
SULLIVAN, Sean	
VERGASON, Chase	
WALKER, Christian	
,	

## CAREER Longest Player Hitting Streaks

BRIGHT, Connor	4
CELEK, Brison	5
COSTEN, TJ	4
DANTZLER, LB	4
ENGLISH, Tanner	5
GREINER, Grayson	4
MARTIN, Kyle	2
MARZILLI, Evan	9
MATTHEWS, Adam	6
PANKAKE, Joey	9
PAYNE, Erik	7
ROSENBERG, Dante	3
ROTH, Michael	3
SULLIVAN, Sean	1
VERGASON, Chase	
WALKER, Christian	15

**BOLD = CURRENT** 





## CAROLINA BASEBALL 2000-2012

HOME RECORD			
Year	Record	Pct.	
2000	37-4	.902	
2001	31-6	.838	
2002	32-9	.780	
2003	29-7	.806	
2004	35-6	.854	
2005	26-7	.788	
2006	28-8	.778	
2007	27-6	.818	
2008	27-8	.771	
2009	26-9	.743	
2010	30-6	.833	
2011	36-4	.900	
2012	30-7	.811	
TOTAL	394-87	.819	

	HOME ATTENDANC	E
Year	Total	Avg.
2000	134,207	3,273
2001	145,616	3,935
2002	151,521	3,695
2003	105,220	3,086
2004	159,142	3,881
2005	112,984	3,423
2006	133,652	3,818
2007	159,545	4,985
2008	167,393	4,782
2009	231,360	6,804
2010	241,582	6,710
2011	297,279	7,431
2012	278,905	7,537

	SEASON TICKETS SOLD	
Year	Total	
2007	3,949	
2008	3,783	
2009	4,745	
2010	4,585	
2011	4,989	
2012	5,590	

#### SOUTH CAROLINA IN THE SEC TOURNAMENT

South Carolina reached the SEC Tournament for the 16th consecutive season under head coach Ray Tanner. Carolina's 16 straight appearances is the longest current streak among the 12 SEC schools. Carolina won the SEC Tournament in 2004 defeating Vanderbilt in the championship game and finished second in 2002 to Alabama.

#### **SOUTH CAROLINA BASEBALL**

South Carolina has won more games than any SEC team in the league the last 13 years. The Gamecocks own a 240-148 record in that span (.619), from 2000-present.

#### WIN TOTALS OF SEC TEAMS IN CONFERENCE GAMES (2000-12)

1.	South Carolina	240-148
2.	Florida	227-161-2
3.	LSU	221-164-3
4.	Ole Miss	207-182
5.	Alabama	199-191
6.	Arkansas	191-192
7.	Georgia	189-195-1
8.	Vanderbilt	183-200
9.	Auburn	177-213
10.	Mississippi State	172-208
11.	Tennessee	159-225
12.	Kentucky	148-237-2

note\*\*\* only conference games (As of May 20, 2012)

#### ROTH NAMED 2011-12 SEC H. BOYD MCWHORTER MALE SCHOLAR-ATHLETE OF THE YEAR

University of South Carolina baseball player Michael Roth has been named the 2011-12 SEC H. Boyd Mc-Whorter Scholar-Athletes of the Year, SEC Commissioner Mike Slive announced last Friday. The award will be formally presented to Roth at the annual Awards Banquet at the league's spring meeting in Destin, Fla., on May 31.

Roth was chosen by a committee of Faculty Athletics Representatives from SEC universities and will receive a \$15,000 post-graduate scholarship, provided by AT&T, an SEC Corporate Champion sponsor, and the Allstate Sugar Bowl. Roth, a native of Greer, S.C., will earn a B.S. degree in International Business and Marketing in May. He was a first-team Capital One/CoSIDA Academic All-American and a recipient of the NCAA Elite 88 Award, having the highest grade point average of all student-athletes participating in the College World Series last season. A member of the SEC Academic Honor Roll, he is also a member of Carolina's Dean's List and President's List.

Roth was a consensus first-team All-America in 2011 and finished the season with a 14-3 overall record and 1.06 earned run average as a starting pitcher for the Gamecocks. He was a first-team All-SEC choice and member of the College World Series All-Tournament Team. A four-year letter winner, he was a team captain of the 2011 NCAA Champions. He was the winning pitcher in the 2010 and 2011 national championship-clinching games. He was named the 2011 National Player of the Year by CollegeBaseballInsider.com and a semifinalist for USA Baseball's Golden Spikes Award.

In the community, Roth has visited children at various elementary schools and hospitals and took part in the "Light the Night" Walk, helping to raise funds for the Leukemia and Lymphoma Society. He is also a member of Carolina's Student-Athlete Advisory Committee. He has also used his academic interests in the business community. He created and executed a marketing plan to maximize textbook buybacks for Better World Books and consulted with Avwatch, a system integration company, helping it create an international market entry strategy, leading it into new markets in Canada, Chile and the United States. The son of David and Deborah Roth intends to pursue a master's degree in international business and learn new languages. He studied in Alicante, Spain in 2011.

#### ROTH A FINALIST FOR THE LOWE'S SENIOR CLASS AWARD

University of South Carolina senior left-handed pitcher Michael Roth is one of 10 finalists selected as a finalist for the 2012 Lowe's Senior CLASS Award for baseball. To be eligible for the award, a student-athlete must be classified as an NCAA Division I senior and have notable achievements in four areas of excellence – community, classroom, character and competition.

An acronym for Celebrating Loyalty and Achievement for Staying in School®, the Lowe's Senior CLASS Award focuses on the total student-athlete and encourages students to use their platform in athletics to make a positive impact as leaders in their communities.

The finalists were chosen by a media committee from the list of 30 candidates announced in February. Nationwide fan voting begins immediately to determine the winner.

Fans are encouraged to vote on the Lowe's Senior CLASS Award website through June 11. Fan votes will be combined with media and Division I men's head coaches' votes to determine the winner.

Lowe's, an official Corporate Partner of the NCAA, will announce the Senior CLASS Award® winner during the 2012 NCAA College World Series®, which will be held June 15-26 in Omaha.

For more information on all the finalists, visit seniorCLASSaward.com.





#### SEVEN GAMECOCKS HONORED BY SOUTHEASTERN CONFERENCE

South Carolina senior pitcher Michael Roth was named SEC Baseball Scholar-Athlete of the Year, and junior first baseman Christian Walker earned first-team All-SEC honors, as the league announced its annual baseball honors on May 28.

A total of seven Gamecocks received recognition. Junior relief pitcher Matt Price was a second team All-SEC selection, while outfielder Tanner English, shortstop Joey Pankake and catcher Grayson Greiner made the All-Freshman Team. Roth and junior outfielder Evan Marzilli also garnered All-Defensive Team accolades.

Roth adds to his already lengthy list of honors for his efforts on the field and in the classroom, as he is also the 2012 SEC H. Boyd McWhorter Male Scholar-Athlete of the Year, one of 10 finalists for the Lowe's Senior CLASS Award and is on the Golden Spikes Award watch list.

This marks the third-consecutive season Walker has earned All-SEC accolades, as he was named to the second team and earned All-Defensive honors last season and was an All-Freshman Team selection in 2010. Price becomes a three-time All-SEC honoree as he was a first-team selection last season and garnered second-team honors in 2010. English, Pankake and Greiner have all turned in stellar freshman campaigns for the Gamecocks.

#### ROTH LEADS THE WAY ON THE FIELD

Senior left-hander Michael Roth is 6-1 with a 2.68 ERA in 16 starts with 107.1 innings pitched. He has 76 striketouts to 35 walks and opponents are batting just .215 against him. He ranks third in earned run average, fourth in innings pitched and fifth in opposing batting average in the conference. In SEC games, Roth went 3-1 with a 3.43 ERA. He hurled 65.2 innings in 10 league starts.

Roth's victory vs. Vanderbilt was his 20th career win, making him the 20th player in school history to tally 20 or more career victories.

Roth has a career record of 23-6 at South Carolina. He has 90 career appearances as a Gamecock, second only to current teammate Matt Price. He also has hurled 324.2 innings in his career, just four innings shy of the Top 10 career list.

#### Top 10 Career Innings Pitched List at South Carolina

- 482.0 Kip Bouknight (1998-2001)
- 377.0 Blake Cooper (2007-10)
- 370.0 Aaron Rawl (2002-05)
- 361.1 Jason Haynie (1993-96)
- 350.2 Matt Threehouse (1989-93)
- 345.0 Rich Pratt (1990-93)
- 340.1 Dennis Lubert (1979-82)
- 340.1 Greg Ward (1972-75)
- 330.0 Tim Lewis (1973-76)
- 328.2 Earl Bass (1972-75)

#### 324.2 Michael Roth (2009-present)

#### THE PRICE IS RIGHT

Junior right-hander Matt Price is 4-4 on the year with a 3.68 ERA in 22 games with 10 saves. Nine of his 10 saves have come against SEC teams this year. Opponents are batting just .198 against him, second best mark in the league. Price picked up a save in the 5-3 win over Auburn at the SEC Tournament.

Price is the all-time saves leader at South Carolina with 40 as well as appearances with 96 for the Garnet & Black. Price is just one save shy of the SEC record of 41 set by Joshua Fields of Georgia (2005-08).

#### Top 10 Career Saves List in NCAA Division I History

- 53 Blair Erickson, UC Irvine (2004-07)
- 49 Jack Krawczyk, Southern California (1995-98)
- 48 Tom Hickox, Stetson (1988-91)
- 46 Gabe Gonzalez, Long Beach State (1992-95)
- 44 Marc Bluma, Wichita State (1996-99)
- 43 Casey Lambert, Virginia (2004-07) 43 Daniel Latham, Tulane (2004-07)
- 43 Daniel Latham, Tulane (2004-07)41 Joshua Fields, Georgia (2005-08)
- 41 Huston Street, Texas (2002-04)
- 41 Thad Chrismon, North Carolina (1992-95)

#### **CLOSE GAMES**

South Carolina is 14-12 in one-run games this year. South Carolina is also 27-14 in games decided by three runs or less, 68 percent of games played this year.

#### AT THE PLATE, ON THE FIELD & ON THE MOUND

South Carolina is tied with LSU in the SEC in fielding with a .980 fielding percentage. The Gamecocks also lead the conference on the mound in opposing batting average at .224. The Gamecocks 3.14 ERA is fourth best in the league. South Carolina is hitting .271 as a team with a .358 on-base percentage.

#### **WALKER PROVIDES A PUNCH**

Junior first baseman Christian Walker continues to be productive for the Game-cocks. Walker hit his team-leading 11th homer in the 7-0 win over Manhattan in the NCAA Super Regional.

He continues to lead the Gamecocks in hitting with a .319 average (67-for-210) 44 runs scored, 11 doubles, two triples, 11 homers and 53 RBI. Walker has a .447 on-base percentage and a .548 slugging percentage.

Walker is among the best in the SEC as he ranks third in on-base percentage (.456) and walks (41), tied for third in runs batted in (51), sixth in slugging percentage (.551) and seventh in home runs (10)

In SEC games, Walker was also among the best as he ranks first in walks (28), second in runs scored (28), second in on-base percentage (.463), tied for second in home runs (7), tied for second in runs batted in (25), third in slugging percentage (.578) and sixth in total bases (59). Walker is up to 238 career hits for the Garnet & Black, seven hits shy of Hank Small (1972-75) for 10th on the All-Time hits list at South Carolina.

Walker was the top hitter for the Gamecocks in the Vanderbilt series as he hit .500 (6-for-12) with a .625 on-base percentage and a phenomenal 1.250 slugging percentage. Walker belted three homers in the series and drove in five runs with five runs scored as well. Walker tallied his first two-homer game of his career at South Carolina with three RBI and three runs scored in the 8-3 win on Friday vs. the Commodores. In Sunday's 6-4 win, he reached base five times including a game-winning two-run homer in the top of the 13th in the victory.

Walker became the 25th player in South Carolina history to reach the 200 career hit total with his homer in the 8-3 win over Vanderbilt.

#### Top 10 Career Hits List at South Carolina

- 303 Mac White (1991-94)
- 299 Michael Campbell (2003-06)
- 285 Drew Meyer (2000-02)
- 265 Landon Powell (2001-04)
- 265 Derick Urquhart (1995-98)
- 263 Whit Merrifield (2008-10)
- 262 Andrew Crisp (2005-09)
- 250 Mike Curry (1996-98)
- 246 Justin Smoak (2006-08)
- 245 Hank Small (1972-75)

#### 238 Christian Walker (2010-present)

Walker is also tied for 10th on the All-Time singles list at South Carolina with 159 in his three-year career.

### Top 10 Career Singles List at South Carolina

- 209 Drew Meyer (2000-02)
- 201 Michael Campbell (2003-06)
- 198 Mac White (1991-94)
- 194 Whit Merrifield (2008-10)
- 191 Andrew Crisp (2005-09)
- 176 Derick Urquhart (1995-98)
- 172 Greg Jonson (1977-80)
- 165 Dave Willman (1989-92)
- 162 Mike Curry (1996-98)

#### 159 Christian Walker (2010-present)

159 Landon Powell (2001-04)

#### MATTHEWS FINDS HIS WAY HOME

Senior outfielder Adam Matthews Senior outfielder Adam Matthews was named 2012 Columbia Regional MVP after hitting .385 with a homer, four runs scored and six RBI. Matthews had three RBI in the 7-0 win over Manhattan, hit a two-run homer in the 5-4 win over Clemson and tallied a RBI single in the 4-3 victory over the Tigers.

Matthews collected three hits in the 5-3 win vs. Auburn at the SEC Tournament that tied a season-high. Matthews also went 3-for-4 with a RBI double in the 5-4 win over LSU with two stolen bases a few weeks ago.

He was stellar in the outfield in the Arkansas series with two key assists in Sunday's 10-7 victory over the Razorbacks. Matthews threw out a runner attempting to score on a sacrifice fly in the sixth inning and threw out a runner trying to score off a base hit from second base in the seventh inning. He also drove in the first run of the game for the Gamecocks with a two-out RBI single on Sunday in the seventh inning in the Gamecock victory. Matthews has four assists from the outfield this year.

Matthews hit a solo home run in the bottom of the eighth inning to help lift South Carolina to a 1-0 win over the Crimson Tide. Matthews followed that up with a solo home run in the 12-11 win. Three of Matthews' four home runs have come in SEC play. Matthews hit .271 in league games (26-for-96).

#### **HOLMES WITH THE ANSWER**

Junior right-hander Colby Holmes carried a no-hitter into the eighth inning of the 7-0 win over Manhattan. He struck out a career-high nine batters and yielded just one hit in the outing to earn the victory. He was named to the NCAA Regional All-Tournament Team.

Holmes is 7-1 on the year with a 3.00 ERA in 69.0 innings pitched with 58 strikeouts to just 13 walks.

#### PANKAKE SHOWCASE

Freshman shortstop Joey Pankake was named to the NCAA Regional All-Tournament Team and has moved his batting average to .286 (58-for-203) with 40 runs scored, a team-high 15 doubles, three triples, two homers and 25 RBI. He has a .380 on-base percentage.

Pankake had a two-run single in the 12-5 win over Auburn. He also scored two runs in the 11-7 win on Sunday. Pankake gave the Gamecocks some insurance in the 6-4 win over Mississippi State with a two-run single in the bottom of the eighth inning. Pankake, who moved to the leadoff role that weekend, had five hits and hit .357 vs. the Bulldogs.

He had a 5-for-6 game with a pair of RBI in the 8-5 win over Furman. The last Gamecock player with five hits in a game was Christian Walker on April 5, 2011 vs. USC Upstate. He tallied his first career homer and RBI in the 2-1 win vs. Presbyterian. The game-winning hit came in the bottom of the fourth inning. In the Elon series, he was 2-for-4 with a triple and three runs scored in the 8-1 win in the opener. He had two walks in game two and a hit and a run scored in the Sunday series finale.

#### **MARZILLI PUTS ON A SHOW**

Junior outfielder Evan Marzilli continues to show why he is one of the best defensive outfielders in the country with several key catches and diving grabs all over the field throughout the season. He has four assists on the year from the outfield and was named to the SEC All-Defensive Team.

Marzilli tallied three hits and a run scored in the 5-4 win over Clemson. He is hitting .288 (68-for-236) and is tied for sixth in the SEC in runs scored with 50. He has a .371 on-base percentage as well.

Marzilli is tied for the school's single-season record of eight sacrifice flies. Marzilli is tied with Jim Curl (1981) and Jim Pankovits (1974)

Marzilli had two sacrifice flies for the weekend series vs. the Crimson Tide as well as a sacrifice fly vs. Davidson and now leads the team with seven for the season, one short of the school single-season record of eight. Marzilli also leads the Gamecocks with eight stolen bases. He stole a base and scored two runs in the 9-1 win on Saturday vs. Alabama.

Marzilli reached base in the first 31 games of the 2012 season but saw his streak snap in the 6-1 victory vs. the Volunteers.

Marzilli had four hits including a three-run homer in the 8-5 win over Furman and was 3-for-4 win the 9-3 win over Florida. Marzilli had a game-winning three-run double as well as a career-high four RBI in the 6-4 win over Appalachian State. He also tied a school record with three doubles in the 2-1 win over Princeton. It is the 25th time in school history that a player has tallied three doubles in one game.

Marzilli's defense was essential for the Gamecocks in the 3-2 win over Clemson in 11 innings. Marzilli had his first assist of the year with a throw to home plate to nab a Tiger runner trying to score and his diving catch with two outs in the bottom of the 11th inning sealed the Gamecock victory.

Marzilli was effective in the first weekend vs. VMI as he hit .500 (6-for-12) with a .538 on-base percentage. Marzilli had a 3-for-4 day at the plate on Opening Day. He scored the game-winning run in the opener and also was key in the 13-1 victory as he went 2-for-4 with a triple, run scored and two RBI.

#### **CHASE HIM ON BASE**

Junior second baseman Chase Vergason made the NCAA Regional All-Tournament Team after recording a .538 on-base percentage with four walks and three hits. He also drove in a pair of runs.

Vergason has been strong as of late as he went 4-for-9 (.444) in the SEC Tournament at the plate. He also hit .500 (5-for-10) in the Arkansas series with a .545 on-base percentage and a 1.000 slugging percentage with a homer, two doubles, three runs scored and three RBI.

Vergason hit .245 in SEC games (13-for-53) with a .406 on-base percentage in the league as well. For the season he is batting .250 (26-for-104) with a .403 overall on-base percentage.

#### SOUTH CAROLINA PLAYERS PREVIOUSLY DRAFTED

#### Evan Beal

2011 (Eighth round/Kansas City Royals)

#### T.J. Costen

2011 (22nd round/Texas Rangers)

#### **Tanner English**

2011 (13th round/Tampa Bay Rays)

#### **Colby Holmes**

2009 (47th round/Atlanta Braves)

#### **Forrest Koumas**

2010 (48th round/Texas Rangers)

#### **Adam Matthews**

2011 (23rd round/Baltimore Orioles/2008 (41st round/Cleveland Indians)

#### Joey Pankake

2011 (42nd round/Texas Rangers)

#### Matt Price

2012 (Seventh round/Baltimore Orioles) 2011 (Sixth round/Arizona Diamondbacks)

#### Michael Roth

2011 (31st round/Cleveland Indians)

#### Joel Seddon

2011 (20th round/Toronto Blue Jays)

#### **Drake Thomason**

2011 (46th round/Boston Red Sox)

#### Christian Walker

2012 (Seventh round/Baltimore Orioles) 2009 (49th round/Los Angeles Dodgers)

#### Tyler Webb

2011 (48th round/Cincinnati Reds)

#### **Adam Westmoreland**

2008 (35th round/Los Angeles Dodgers)





#### LB LIGHTS IT UP - #FearTheFish

Junior third baseman LB Dantzler made the NCAA Regional All-Tournament Team after hitting .400 (4-for-10) including a walk-off RBI single in the 12th inning of the 5-4 win over Clemson.

Dantzler is hitting .260 (60-for-231) with 12 doubles, nine homers and 44 RBI. His nine homers is eighth best in the SEC with his RBI total 10th best in the conference. In SEC games, Dantzler has six homers and 24 RBI.

Dantzler hit a solo home run in the 3-0 win over Georgia and had a two-run double in the ninth inning of the 6-5 loss to the Bulldogs on Saturday.

Dantzler had a clutch bat in the Auburn series as he went 5-for-13 (.385) with five runs scored, two homers and four RBI. His slugging percentage was .923. Dantzler belted a two-run homer in the 5-3 win on Saturday. He added three hits, three runs scored a RBI double and a homer in the 11-7 win over the Tigers on Sunday.

Dantzler tallied a walk-off RBI single in the 2-1 win on Saturday night vs. Tennessee. He hit his fifth homer of the year and finished with three RBI in the 6-4 win over Vanderbilt. He was 2-for-4 with a season-high three runs scored in the 6-4 win vs. Appalachian State.

Dantzler was solid in his debut vs. VMI as he tallied a game-winning RBI single in the bottom of the eighth inning as South Carolina defeated VMI 2-1 in the opener. Dantzler followed that up with a three-run homer, a double and four RBI in the 13-1 win over VMI that helped Carolina sweep the Keydets. Dantzler finished the weekend 4-for-11 (.364) at the plate with five RBI and a .727 slugging percentage.

#### **ENGLISH HAS A KNACK**

Freshman outfielder Tanner English leads the Gamecocks with 21 multi-hit games and is second on the team in batting average with a .307 mark (66-for-215). He also has nine stolen bases. He has a team-high four triples as well.

English led the Gamecocks in hitting in the MSU series with a .455 average (5-for-11). English scored four runs over the weekend with a triple and also a RBI.

He tallied two hits in the 9-3 win over Florida. He was 2-for-5 with a run scored in the 8-5 win over Furman He had a season-high three hits and a run scored in the 5-2 win over Charleston Southern. English went 2-for-4 with two runs in the 8-1 win over UNC Asheville. He scored a run in all three games of the Elon series and hit safely in all three games as well. English drove in three runs for the weekend with a key two-run triple to left-center in 6-0 win over Elon in the second inning.

#### TYLER WEBB MAKES HIS MARK

Junior left-hander Tyler Webb is tied for eighth all-time for appearances in a single season at South Carolina with 33 on the year. Webb is 5-1 with a 2.01 ERA and has 46 strikeouts to just 11 walks in 44.2 innings pitched. Opponents are hitting just .234 against him.

## LARGEST SINGLE GAME CROWDS AT CAROLINA STADIUM

Single-Game Sellouts at Carolina Stadium (24 all-time/13 in 2012)					
8,242	vs. Clemson	June 3, 2012 (W, 4-3)			
8,242	vs. Clemson	June 2, 2012 (W, 5-4, 12 inn.)			
8,242	vs. LSU	May 19, 2012 (L, 3-2, 10 inn.)			
8,242	vs. LSU	May 18, 2012 (W, 5-4)			
8,242	vs. Alabama	April 28, 2012 (W, 9-1)			
8,242	vs. Alabama	April 27, 2012 (W, 12-11)			
8,242	vs. Mississippi State	April 14, 2012 (W, 5-3)			
8,242	vs. Tennessee	April 6, 2012 (L, 5-4)			
8,242	vs. Florida	March 24, 2012 (L, 5-4)			
8,242	vs. Florida	March 23, 2012 (L, 8-2)			
8,242	vs. Florida	March 22, 2012 (W, 9-3)			
8,242	vs. Clemson	March 3, 2012 (W, 9-6)			
8,242	vs. VMI	February 17, 2012 (W, 2-1)			
8,242	vs. Connecticut (NCAA Super Regional)	June 12, 2011 (W, 8-2)			
8,242	vs. Connecticut (NCAA Super Regional)	June 11, 2011 (W, 5-1)			
8,242	vs. Auburn	April 30, 2011 (W, 10-2)			
8,242	vs. Vanderbilt	April 17, 2011 (W, 5-3)			
8.242	vs. Vanderbilt	April 16, 2011 (L, 6-4)			
8,242	vs. Vanderbilt	April 15, 2011 (W, 3-1)			
8,242	vs. Kentucky	April 2, 2011 (W, 4-3, 10 inn.)			
8,242	vs. Clemson	March 4, 2011 (W, 6-3)			
8,242	vs. Santa Clara	February 19, 2011 (W, 2-1)			
8,242	vs. Santa Clara	February 18, 2011 (W, 12-5)			
8,242	vs. Florida				
	South Carolina All-Time record in sellouts (18-6 (.750))				

#### Top 10 Single-Season Appearances List at South Carolina

- John Taylor (2011)
- 37 Michael Roth (2010)
- 37 Chad Blackwell (2004)
- Blake Taylor (2002) 37
- 36 Matt Price (2011)
- 36 Lee Gronkiewicz (2001)
- 36 Craig Ross (1994)
- 33 Tyler Webb (2012)
- Jose Mata (2010) 33 32 Scott Barber (2000)

South Carolina freshman catcher Grayson Greiner has been selected to the

## **GREINER NAMED TO USA BASEBALL NATIONAL TEAM**

roster for the 2012 USA Baseball Collegiate National Team, it was announced on Monday, May 14. It is the ninth time in school history for a player to be selected to the collegiate team and it is the third consecutive season a Gamecock has been named to the team. Christian Walker was named to last year's squad, although he was unable to participate due to a hamate bone injury. Jackie Bradley Jr. represented the Red, White & Blue after the 2010 season.

#### SOUTH CAROLINA PLAYERS & USA BASEBALL COLLEGIATE NATIONAL **TEAM**

2012 - Grayson Greiner, C

2011 - Christian Walker, 1B (did not play due to injury)

2010 - Jackie Bradlev Jr., OF

2007 - Justin Smoak, 1B

2003 - Matt Campbell, P

2002 - Landon Powell, C

1997 - Adam Everett, SS

1989 - Brian Williams, P/OF

1986 - Dave Hollins, 3B

For the season, Greiner has played in 55 games with 48 starts including 42 behind the plate. He his hitting .236 (41-for-174) with six homers and 31 RBI. Greiner owns a .258 (24-for-93) batting average in the league with 12 of his 234 hits, extra base hits (eight doubles, one triple, three homers). He has also driven in 18 runs and has a .462 slugging percentage in SEC contests.

Greiner caught all 28 innings in the Gamecocks' weekend series victory at 13th ranked Arkansas. Greiner was phenomenal behind the plate as he threw out five runners over the course of the weekend trying to steal. His two-run homer on Friday night was the first homer allowed all season by Arkansas starter Ryne Stanek, a key two-run blast that helped the Gamecocks rally from six runs down to defeat the Razorbacks on the road on Friday night. Greiner also had a sacrifice fly in the contest and tallied a RBI single in the 10th inning of the 8-6 victory. In Sunday's 10-7 win, Greiner drove in two runs with a single in a six-run eighth inning with the bases loaded and one out against Arkansas closer Barrett Astin.

Greiner earned SEC Freshman of the Week after the Mississippi State series. It marked the second straight week a Gamecock had earned Freshman of the Week accolades. Greiner had a key solo home run that jumpstarted a four-run rally in the bottom of the eighth as the Gamecocks came from behind to defeat MSU 7-6. Greiner collected three hits over the weekend with a pair of doubles and the home run. He also scored two runs. He also had a grand slam in the 8-0 win over The Citadel.

#### LARGEST THREE-GAME SERIES CROWDS AT CAROLINA STADIUM

ı	Top 10 T	hree-Game Series Attendance Marks	at Carolina Stadium
ı	24,726	vs. Florida (all three sellouts)	March 22-24, 2012
ı	24,726	vs. Vanderbilt (all three sellouts)	April 15-17, 2011
ı	24,398	vs. LSU (two sellouts)	May 18-19, 2012

24,278 24,204 24,186 23,953 23,887 vs. Alabama......April 26-28, 2012

vs. Santa Clara.....February 18-20, 2011 23,800 23,358 vs. Mississippi State......April 13-15, 2012





#### **MONTGOMERY CONTINUES TO SHINE**

Freshman left-hander Jordan Montgomery is 5-1 with a 4.05 ERA in 66.2 innings with 51 strikeouts to just nine walks. He was named to the NCAA Regional All-Tournament Team after allowing just two runs on five hits in 6.2 innings with six strikeouts in the 4-3 victory over Clemson.

Montgomery won his first SEC road start with his third victory in league play in the 5-3 win vs. Auburn. He allowed two runs on six hits in 5.1 innings with one walk and one strikeout.

Montgomery earned SEC Freshman of the Week after his first career SEC start. He worked a career-high eight innings and limited Tennessee to just one run on three hits on the way to a 2-1 South Carolina victory over the Volunteers. Against a Tennessee team that was on an eight-game winning streak, Montgomery kept UT at bay with 12 batters retired at one point in the game. Montgomery did not walk a batter and tallied seven strikeouts.

#### **BEAL BRINGS IT**

Freshman right-hander Evan Beal picked up the win in the 5-4 victory over Clemson after 1.1 perfect innings with two strikeouts.

Beal is 4-4 on the year with a 3.83 ERA in 26 appearances with 52 strikeouts in 47.0 innings and opponents batting .201 against him.

Beal pitched two scoreless innings in the 2-1 win over Davidson and followed that up with three scoreless innings of relief in the 8-6 win over Arkansas to earn the win. Beal earned his first career win in the 9-6 victory vs. Clemson. Beal entered the game in the bottom of the fifth and retired nine in a row and lasted four innings allowing just two runs on three hits while striking out five and walking one.

#### A WIN IN FAYETTEVILLE

South Carolina's series victory at Arkansas was only the second time in school history that the Gamecocks have won a series in Fayetteville. The previous series victory at Arkansas came in 2010. The Gamecocks have now won three consecutive series vs. the Razorbacks dating back to the 2010 season.

#### **BELCHER KEEPS CONTRIBUTING**

Junior left-hander Nolan Belcher earned two wins in relief vs. the Crimson Tide. Belcher posted a win with one out retired in the 12-11 victory on Friday night and followed that up with 3.1 scoreless innings of relief with four strikeouts in the 9-1 victory on Saturday vs. the Crimson Tide. Belcher is 4-2 with a 2.17 ERA in 29.0 innings pitched with 13 walks and 34 strikeouts.

Belcher hurled 5.2 scoreless innings in his first start of the year as Carolina defeated The Citadel 8-0. Belcher combined with relievers Tyler Webb and Hunter Privette for a five-hit shutout vs. the Citadel.

Belcher had a productive week with a win and two saves in all three victories over Presbyterian and Clemson in late February/early March. Belcher earned his first win since May 11, 2010 with 2.1 scoreless innings of relief in the 2-1 win over Presbyterian. He allowed just one hit and struck out three batters. He followed that up with saves in both the 3-2 and 9-6 wins over Clemson.

### A BRIGHT SPOT

Freshman infielder Connor Bright tallied his first career extra base hit, a RBI double, in the 4-3 win over Clemson. Bright was the starting designated hitter in the Auburn series opener and he had a productive evening with a 3-for-4 day, two runs and three RBI. The three hits and three RBI were season-highs. Bright also had two hits vs. the College of Charleston. Bright is batting .235 (17-for-72) with eight runs scored and nine RBI in 20 starts.

#### IN A PINCH WITH SULLIVAN

Junior outfielder Sean Sullivan had a pinch-hit RBI sacrifice squeeze in the 3-0 win at Georgia. He had a pinch-hit RBI single in the 12-11 rally over Alabama that saw an additional run score as TJ Costen scampered home with the winning run score on a misplay by Alabama's left fielder.

Sullivan also tied the Mississippi State Friday night game with a pinch-hit two-out triple and scoring the winning run on a wild pitch on the way to a 7-6 victory over Mississippi State in the series opener.

#### **BRING THE PAYNE**

Sophomore Erik Payne got the start at designated hitter at Auburn and he was key in the 11-7 win with a three-run homer as well as a sacrifice fly. The four RBI for Payne was a career-high. Payne is hitting .264 (23-for-87) with seven runs scored, three homers and 16 RBI.

He was 6-for-11 (.545) in the Kentucky series as well as 3-for-7 in midweek contests vs. CSU and ASU. Payne had two hits apiece in all three games at Kentucky as well as a solo home run in Friday's 4-3 loss.

#### K-MART

Freshman Kyle Martin had a key pinch-hit single in the ninth inning of the 5-4 win over Clemson. He does well in pinch-hitting situation as he tallied a pinch-hit RBI single with two outs in the ninth inning of the 7-6 loss at Arkansas. The day before, he had a pinch-hit RBI sacrifice fly in the 8-6 win at Arkansas.

Martin had a big pinch-hit two-run single in the 9-3 win over Florida. Martin is hitting .323 (21-for-65) with 11 RBI and 10 runs scored.

Martin was the starting designated hitter the entire weekend of the Princeton series. He hit .556 (5-for-9) with a pair of runs scored and a RBI in the weekend sweep. Martin tied a season-high with three hits including a solo home run in the 2-1 win over Princeton on Friday night.

#### **MORE ON THE AUBURN SERIES**

In the weekend's sweep of Auburn, the Gamecocks had 29 hits in three games as well as 28 runs scored. The Gamecocks also walked 14 times, were hit by five pitches and struck out just 10 times for a team on-base percentage of .378. The Gamecocks did not make an error over the weekend vs. Auburn and the team raised its season fielding percentage to .979. Carolina has just 31 errors for the year with 22 games played without an error. For the weekend, South Carolina's pitching staff struck out 29 batters, the most strikeouts by the staff vs. a SEC opponent. Friday's 12 runs and 13 hits were both season-high totals for the Gamecocks vs. a SEC opponent.

#### **MILESTONES**

The 8-5 win over Furman marked head coach Ray Tanner's 1,100th career win in his 25th year as a head coach in Division I baseball. He won his 700th game as head coach at South Carolina in the 2-1 victory over Princeton.





#### IF YOU BUILD IT - THEY WILL COME

South Carolina is among the nation leaders in attendance. South Carolina has totaled 278,905 in attendance for 37 home games for an average of 7,537.

All three games of the Florida series were sellouts, only the second time in Carolina Stadium history that the Gamecocks have had an entire series sold out. The total of 24,726 was duplicated in 2011 in the Vanderbilt series.

Opening Day was sold out with a crowd of 8,242 in attendance. Carolina's second sellout came on March 3 vs. Clemson. South Carolina has sold out Carolina Stadium with capacity crowds 17 times in school history.

South Carolina set a record for season tickets sold this year with a total of 5,580 sold in the preseason, surpassing the previous record of 5,414 set last year. South Carolina's total attendance of 297,279 for 40 games last year at Carolina Stadium was second highest in the country.

The Gamecocks own a 125-26 (.828) record since opening the facility on Feb. 21, 2009.

#### **CHECK IT OUT!**

The eight-run total allowed by the Gamecock pitching staff through the first seven games was the lowest run total to start a season since 1977, when the Gamecocks allowed just seven runs in their first seven games.

#### **MATTHEWS EARNS TOM PRICE AWARD**

South Carolina senior outfielder Adam Matthews earned the Tom Price Award as MVP of the series for South Carolina vs. Clemson. Matthews hit .417 (5-for-12) in the three games vs. the Tigers with four runs and four RBI. Matthews had two hits including a three-run homer in the 9-6 victory over Clemson on Saturday.

#### **OH CAPTAIN - MY CAPTAIN**

South Carolina senior outfielder Adam Matthews, junior right-handed pitcher Matt Price and senior left-handed pitcher Michael Roth have been named captains for the 2012 season. All three players earned the honor after a vote by their teammates. This is Roth's second straight season as a captain. Both he and Price have earned Preseason All-America honors as well.

#### **OPENING DAY A SUCCESS**

It was a festive day at Carolina Stadium as the Gamecocks celebrated back-to-back national championships in a pregame ceremony on Opening Day. The South Carolina National Guard Band opened with the national anthem and fans were treated to a video tribute to the 2011 national championship squad. Several former Gamecock players from the '11 team were in attendance including Robert Beary, Jackie Bradley Jr., Bryan Harper, Peter Mooney, Adrian Morales, Steven Neff, John Taylor, Brady Thomas and Scott Wingo. Bradley, the 2010 College World Series Most Outstanding Player and Wingo, the 2011 College World Series Most Outstanding Player, each threw out ceremonial first pitches before the game. Bradley threw a strike down the middle from near the pitcher's mound to Thomas with Wingo and Beary simulating a throw from second base to home plate. It was Wingo's throw and Beary's pick at home plate that was a key play in the game one victory in the 2011 championship series with the Florida Gators.

#### **OPENING DAY START GOES TO ROTH**

South Carolina senior left-hander Michael Roth received the Opening Day start for the Gamecocks. Roth is third pitcher under head coach Ray Tanner to have multiple Opening Day starts on the mound along with Aaron Rawl (2004-05) and Kip Bouknight (1999-2000-01).

#### NATIONAL CHAMPIONS HONORED AT THE STATE HOUSE

South Carolina Governor Nikki Haley and the South Carolina House of Representatives honored the University of South Carolina baseball team during Carolina Day at the State House on February 8, 2012. University President Dr. Harris Pastides, Athletics Director Eric Hyman, Head Coach Ray Tanner and members of both the 2010 and 2011 South Carolina baseball teams were among those in attendance at today's festivities.

Governor Haley presented Coach Tanner with the Gamecock Flag that flew above the State House after South Carolina clinched the national championship at the 2011 College World Series. Following Governor Haley's presentation, the team was recognized by the State House of Representatives and House Speaker Bobby Harrell.

Players that attended the event included Jackie Bradley Jr., Blake Cooper, Adam Matthews, Whit Merrifield, Steven Neff, John Taylor, Brady Thomas and Scott Wingo along with associate head coach Chad Holbrook, assistant head coach Jerry Meyers, Assistant Coach Sammy Esposito and Director of Operations Kyle Lipsey.

#### PRESEASON RANKINGS

South Carolina enters the 2012 season ranked No. 2 by Collegiate Baseball and in the USA Today/ESPN coaches' poll as well as ranked No. 3 by Baseball America.

#### PRICE, ROTH & WALKER EARN PRESEASON ALL-AMERICA ACCOLADES

South Carolina senior left-handed pitcher Michael Roth, junior right-handed pitcher Matt Price and junior first baseman Christian Walker have each earned Preseason All-America honors. Price and Roth are first-team selections by Collegiate Baseball, Perfect Game USA and the National Collegiate Baseball Writer's Association. Walker is a first-team selection by Perfect Game USA and a second-team selection by Baseball America, Collegiate Baseball and the NCBWA.





## **SOUTH CAROLINA BY THE NUMBERS**

2012 SEASON												
HITTING												
	G	AVG.	AB	R	Н	2B	3B	HR	RBI	BB	K	SB
All Games	60	.271	2006	322	544	102	17	41	296	244	408	37-59
SEC Games	29	.265	972	163	258	49	8	22	149	116	224	19-28
Non-Conference	31	.277	1034	159	286	53	9	19	147	128	184	18-31
Wins	43	.287	1429	264	410	78	16	32	244	187	267	31-48
Losses	17	.232	577	58	134	24	1	9	52	57	141	6-11
Home	37	.267	1189	192	318	63	13	24	179	151	242	26-41
Road	19	.285	680	118	194	33	3	17	106	80	135	9-15
Netutral	4	.234	137	12	32	6	1	0	11	13	31	2-3
Day	28	.265	946	148	251	44	8	19	134	101	183	20-31
Night	32	.276	1060	174	293	58	9	22	162	143	225	17-28
PITCHING												
	G	W	L	sv	ERA	IP	Н	R	ER	ВВ	K	CG
All Games	60	43	17	24	3.14	547.0	449	209	191	182	499	0
SEC Games	29	18	11	10	4.15	262.2	265	134	121	100	193	0
Non-Conference	31	25	6	14	2.22	284.1	184	75	70	82	306	0
Wins	43	43	0	24	2.24	397.0	274	114	99	116	384	0
Losses	17	0	17	0	5.52	150.0	175	95	92	66	115	0
Home	37	30	7	17	2.36	339.0	231	101	89	104	316	0
Road	19	11	8	5	4.71	170.0	187	93	89	67	146	0
Neutral	4	2	2	2	3.08	38.0	31	15	13	11	37	0
Day	28	19	9	11	3.56	255.2	235	106	101	80	228	0
Night	32	24	8	13	2.78	291.1	214	103	90	102	271	0





2012 SEASON													
SOUTH CAROLINA SE				D		O.D.	an.	ш	DDI	DD.	V	en.	
NON-CONFERENCE	G	AVG.	AB	R	Н	2B	3B	HR	RBI	ВВ	K	SB	
VMI	3	.347	101	18	35	6	1	2	16	8	12	1-3	
Elon	3	.231	91	17	21	1	2	2	16	9	20	1-4	
Presbyterian	1	.148	27	2	4	0	1	1	2	3	5	1-1	
Clemson	3	.255	110	17	28	3	0	4	16	11	31	2-2	
UNC Asheville	1	.367	30	8	11	2	0	0	8	6	3	0-1	
Princeton Charleston Southern	3 1	.287 .324	94 34	11 5	27 11	6 3	0 1	2 0	8 5	16 2	18 3	2-3 1-1	
Appalachian State	1	.265	34	6	9	3	0	0	5	10	3	0-0	
Furman	2	.342	73	15	25	1	0	2	13	10	10	2-3	
Wofford	1	.211	38	4	8	1	0	1	4	5	11	1-1	
The Citadel	2	.294	68	15	20	6	1	1	15	9	9	2-3	
College of Charleston	2	.292	72	10	21	7	0	1	9	6	14	0-1	
Francis Marion	1	.219	32	4	7 6	0	0	1 0	4	4 4	6 2	0-0	
Davidson	1	.222	27	2	р	2	U	U	2	4	2	2-2	
CONFERENCE	2	210	100	9	01	E	0	1	8	9	22	0-2	
Kentucky Florida	3 3	.310 .237	100 97	9 15	31 23	5 3	0	3	o 14	9 11	26	0-2 0-1	
Vanderbilt	3	.252	119	18	30	5	0	4	16	17	28	1-2	
Tennessee	3	.213	89	12	19	6	0	0	11	17	28	1-3	
Mississippi State	3	.313	99	18	31	5	3	1	17	10	26	3-4	
Auburn	3	.279	104	28	29	4	1	3	23	14	10	3-4	
Alabama	3	.258	89	22	23	8	1	5	20	12	14	2-2	
Arkansas Georgia	3 2	.302 .257	106 70	24 8	32 18	6 3	0 1	3 1	24 7	16 4	27 16	1-2 2-2	
LSU	3	.222	99	9	22	4	2	1	9	6	27	6-6	
	Ü		00	ŭ		·	_		Ü	Ü			
POSTSEASON	0	0.40	00	0	0.4	0	4	0	0	40	40	4.0	
SEC Tournament NCAA Regional	3 3	.242 .279	99 104	9 16	24 29	6 6	1 2	0 2	8 16	10 15	18 19	1-2 2-4	
NOAA negional	J	.219	104	10	29	U	2	۷	10	13	19	2-4	
SOUTH CAROLINA SE	ERIES PIT G	CHING STATI	STICS L	sv	ERA	IP	Н	R	ER	ВВ	K	CG	
NON-CONFERENCE	-		-	••	2							-	
VMI	3	3	0	1	1.33	27.0	11	4	4	4	36	0	
Elon	3	3	0	1	0.33	27.0	7	3	1	8	32	0	
Presbyterian	1	1	0	1	1.00	9.0	5	1	1	1	6	0	
Clemson UNC Asheville	3 1	2 1	1 0	2	3.81 1.00	28.1 9.0	26 4	14 1	12 1	13 5	26 8	0	
Princeton	3	3	0	3	1.00	27.0	18	3	3	3	35	0	
Charleston Southern	1	1	0	1	2.00	9.0	8	2	2	1	11	0	
Appalachian State	1	1	0	1	4.00	9.0	5	4	4	0	8	0	
Furman	2	2	0	1	2.50	18.0	11	5	5	8	23	0	
Wofford	1	0	1	0	4.09	11.0	9	5	5	9	9	0	
The Citadel College of Charleston	2	2 1	0 1	0	1.50 2.00	18.0 18.0	12 12	3 4	3 4	2	20 18	0 0	
Francis Marion	1	0	1	0	5.62	8.0	9	5	5	4	8	0	
Davidson	1	1	0	1	1.00	9.0	5	1	1	5	9	0	
CONFERENCE													
Kentucky	3	0	3	0	5.18	24.1	26	14	14	10	22	0	
Florida	3	1	2	0	4.67	27.0	23	16	14	18	20	0	
Vanderbilt	3	2	1	1	5.40	30.0	28	19	18	12	26	0	
Tennessee Mississippi State	3 3	2 3	1 0	1	2.00	27.0 27.0	17 24	7 12	6	4 7	21	0	
Mississippi State Auburn	3	3	0	3 1	4.33 5.00	27.0 27.0	24 36	13 15	13 15	9	13 29	0	
Alabama	3	3	0	1	2.67	27.0	23	12	8	11	17	0	
Arkansas	3	2	1	1	6.00	27.0	39	20	18	10	7	0	
Georgia	2	1	1	1	2.95	18.1	19	6	6	7	17	0	
LSU	3	1	2	1	2.89	28.0	30	12	9	12	21	0	
POSTSEASON													
SEC Tournament	3	1	2	1	4.00	27.0	25	13	12	8	27	0	
NCAA Regional	3	3	0	1	2.10	30.0	17	7	7	8	30	0	





#### SOUTH CAROLINA BY THE NUMBERS

## SOUTH CAROLINA **TEAM SUPERLATIVES 2012 SEASON**

#### BATTING

At-Bats (most) 49, at Vanderbilt (4/1) At-Bats (least) 23, vs. Alabama (4/27) 13, vs. VMI (2/18) Runs (most) Runs (least) 1, vs. Alabama (4/26-27) Hits (most) 16, vs. VMI (2/18) 16, at Furman (3/20) Hits (least) 1, vs. Alabama (4/26-27) 13. vs. VMI (2/18) 5, at College of Charleston (4/4) **Doubles** 5, vs. Alabama (4/27)

1, 17 times, last vs. Clemson (6/3) Triples

Home Runs 3, vs. Alabama (4/27) Total Bases 29, vs. Alabama (4/29) Walks (most) 10, vs. Appalachian State (3/14)

Walks (least) 0, at Georgia (5/11)

0, vs. Florida (5/25) Strikeouts (most) 13, vs. Clemson (3/2)

13, vs. Florida (3/22) 13, vs. Tennessee (4/6)

Strikeouts (least) 2, vs. Princeton (3/11) 2, vs. Alabama (4/28) 2, vs. Davidson (5/2)

3. vs. Clemson (3/2) 3, at Kentucky (3/16) 3. vs. Tennessee (4/7)

Sac Flies 3, vs. Alabama (4/28) 3, at Arkansas (5/4) 3, vs. LSU (5/18) Stolen Bases

Hit By Pitch 5, College of Charleston (4/17)

#### **FIELDING**

Sac Hits

Putouts 39, at Vanderbilt (4/1) 19. at Arkansas (5/5) Assists Errors 5, at Vanderbilt (4/1) Passed Balls 1, twice, last vs. LSÚ (5/19) DPs turned 3, vs. Alabama (4/28) 3, at Arkansas (5/6)

#### **PITCHING**

13.0, at Vanderbilt (4/1) Innings Pitched Runs Allowed (Most) 12, at Vanderbilt (3/31) Earned Runs (Most) 12, at Vanderbilt (3/31) Runs Allowed (Least) 0, vs. Elon (2/26)

0. at College of Charleston (4/4) 0, vs. The Citadel (4/10) 0, vs. Alabama (4/26-27) 0, vs. Furman (5/11) 0, at Georgia (5/11)

10, vs. Florida (3/23) Walks Allowed (Most) 0, vs. VMI (2/17) Walks Allowed (Least) 0, vs. Appalachian State (3/14)

> 0. vs. Tennessee (4/7) 0, at Arkansas (5/5) 0, vs. Auburn (5/24) 16, vs. Elon (2/25)

Strikeouts Hits Allowed (most) 17, at Arkansas (5/5) Hits Allowed (least) 1, vs. Elon (2/24) Doubles Allowed

3, vs. Charleston Southern (3/13) 3, vs. Tennessee (4/6)

3, at Arkansas (5/5)

Triples Allowed 1, five times, last at Auburn (4/20) Homers Allowed 4, vs. Florida (3/23) Wild Pitches: 3, vs. Mississippi State (4/14) Hit Batters 3, vs. VMI (2/18)

3, at Kentucky (3/17) 3, at Furman (3/20)

## **SOUTH CAROLINA** INDIVIDUAL SUPERLATIVES **2012 SEASON**

#### **BATTING**

At-Bats 7, Joey Pankake at Vanderbilt (4/1) Runs Scored 4, Evan Marzilli at Furman (3/20) 4, Christian Walker vs. Alabama (4/27) 5, Joey Pankake at Furman (3/20) Hits **RBIs** 5, Christian Walker vs. Elon (2/24) **Doubles** 3, Evan Marzilli vs. Princeton (3/9)

**Triples** 1, 17 times, last Joey Pankake vs. Clemson (6/3)

Home Runs 2, Grayson Greiner at Clemson (3/4) 2, Christian Walker at Vanderbilt (3/30) Total Bases 8, Grayson Greiner at Clemson (3/4) 8. Christian Walker at Vanderbilt (3/30) Walks 3. Christian Walker vs. Florida (3/22)

3, Grayson Greiner at Vanderbilt (3/30) 3, Christian Walker vs. Tennessee (4/7) Strikeouts 4, Adam Matthews at Kentucky (3/16) Sac Hits 2. Sean Sullivan vs. Princeton (3/11) 2, Dante Rosenberg vs. Clemson (6/3)

Sac Flies 1, 34 times

Stolen Bases 2, Tanner English at Auburn (4/22)

2, Tanner English vs. Davidson (5/2) 2, Adam Matthews vs. LSU (5/18)

Hit By Pitch 2, Chase Vergason vs. College of Charleston (4/17)

#### FIELDING (TEAM GAME HIGHS)

Putouts 15, Grayson Greiner vs. Princeton (3/11) 9, Joey Pankake at Arkansas (5/5) Assists 3, Joey Pankake vs. Alabama (4/27) Frrors Passed Balls 1, Grayson Greiner vs. LSU (5/18) 1, Grayson Greiner vs. LSU (5/19)

#### PITCHING (TEAM GAME HIGHS)

Innings Pitched 8.2, Michael Roth vs. Princeton (3/9) Runs Allowed 10, Jordan Montgomery vs. Alabama (4/27) Earned Runs 7, Matt Price at Arkansas (5/6) Walks Allowed 5. Forrest Koumas vs. Florida (3/23) 5. MIchael Roth at Georgia (5/11) Strikeouts 10, Michael Roth vs. Princeton (3/9)

11, Jordan Montgomery vs. Alabama (4/27) **Doubles Allowed** 2, nine times Triples Allowed 1, five times

Hits Allowed

Hit Batters

Homers Allowed 3, Nolan Belcher vs. College of Charleston (4/17) Wild Pitches

2, Evan Beal vs. Mississippi State (4/14)

3, Matt Price vs. VMI (2/18) 3, Matt Price at Kentucky (3/17)





#### THE LAST TIME

#### **Back to Back Home Runs**

South Carolina: 5/3/10 - Whit Merrifield and Jackie Bradley Jr. hit consecutive home runs in the first inning in a 14-6 South Carolina win over Winthrop in Columbia.

Opponent: 3/23/12 - Mike Zunino and Brian Johnson hit consecutive home runs for Florida in the first inning in a 8-2 Florida win over South Carolina in Columbia.

#### **Three Consecutive Home Runs**

South Carolina: 6/10/06 - Neil Giesler, Justin Smoak, Phil Disher, Andrew Crisp and Robbie Grinestaff hit consecutive home runs in a 15-6 South Carolina win over Georgia in the NCAA

Super Regional at Athens.

Opponent: N/A

#### Four Consecutive Home Runs

South Carolina: 6/10/06 - Neil Giesler, Justin Smoak, Phil Disher, Andrew Crisp and Robbie Grinestaff hit consecutive home runs in a 15-6 South Carolina win over Georgia in the NCAA

Super Regional at Athens.

Opponent: Never.

#### **Five Consecutive Home Runs**

South Carolina: 6/10/06 — Neil Giesler, Justin Smoak, Phil Disher, Andrew Crisp and Robbie Grinestaff hit consecutive home runs in a 15-6 South Carolina win over Georgia in the NCAA

Super Regional at Athens.

Opponent: Never.

#### **Grand Slam Home Run**

South Carolina: 4/10/12 - Grayson Greiner hit a grand slam home run in the seventh inning of a 8-0 South Carolina win over The Citadel in Columbia.

Opponent: 3/7/10 - Phil Pohl hit a grand slam home run in the ninth inning of a 19-6 Clemson win over South Carolina in Columbia.

#### Two Home Run Inning

South Carolina: 2/14/04 - Kevin Melillo hit two home runs in the second inning as South Carolina defeated Charleston Southern 38-0 at Columbia.

Opponent: Never.

#### Two Home Run Game

South Carolina: 3/30/12 - Christian Walker hit two home runs for South Carolina as South Carolina defeated Vanderbilt 8-3 in Nashville.

Opponent: 3/23/12 - Vickash Ramjit hit two home runs for Florida in a 8-2 Florida win over South Carolina in Columbia.

#### **Three Home Run Game**

South Carolina: 4/15/08 – Justin Smoak hit three home runs in a 14-4 South Carolina win vs. USC Upstate at Columbia.

Opponent: 3/28/09 - Gunner Glad hit three home runs in a 20-19 Kentucky loss to South Carolina in Lexington.

#### **Pinch Hit Home Run**

South Carolina: 3/8/11 - Jake Williams hit a pinch hit three-run home run in the seventh inning of a 5-4 South Carolina win vs. Clemson in Greenville, S.C. at Fluor Field.

Opponent: 3/31/12 - Connor Castellano hit a pinch hit solo home run in the eighth inning of a 12-4 Vanderbilt win over South Carolina in Nashville.

#### Inside the Park Home Run

South Carolina: 5/10/09 – Whit Merrifield hit an inside the park home run in the seventh inning of a 15-6 South Carolina win over Tennessee in Knoxville.

Opponent: 4/20/05 – Tyler Colvin hit an inside the park home run in the third inning of a 7-5 Clemson win over South Carolina at Columbia.

#### **Triple Play**

South Carolina: 4/9/99 - South Carolina recorded a triple play in an 8-1 loss to Georgia at Athens (3B Bryon Jeffcoat to C Marcos Rios to 2B Jay Lambert).

Opponent: 5/27/82 — West Virginia recorded a triple play in a 7-0 loss to South Carolina in the NCAA Regional Tournament at Columbia.

#### **Nine Inning Complete Game Shutout**

South Carolina: 5/15/10 - Sam Dyson pitched a nine inning complete game shutout as South Carolina defeated Arkansas 5-0 in Fayetteville, Ark.

Opponent: 4/21/07 - Lance Lynn pitched a nine inning complete game shutout as Ole Miss defeated South Carolina 6-0 in Oxford, Miss.

#### **Extra Inning Complete Game Shutout**

South Carolina – 4/25/04 – Matt Campbell pitched a 10 inning complete game shutout, allowing three hits, as South Carolina defeated Alabama 1-0 at Columbia.

Opponent -- NA

#### No Hit Game

South Carolina: 3/26/75 — Ray Lavigne pitched a no hit game, defeating George Mason 8-0 at Columbia. (Note: The previous day, 3/25/75, Tim Lewis pitched a no hit game, defeating Old

Dominion 10-0 at Columbia).

Opponent: -- 2/24/90 - Brad Meyers pitched a no hit game as Northwestern defeated South Carolina 4-0 at Columbia.

### Hit For the Cycle

South Carolina: 2/14/04 - Brendan Winn had a single, double, triple and a home run as South Carolina defeated Charleston Southern 38-0 at Columbia.

Opponent: 4/5/03 – Aaron Hill had two singles, a double, triple and a home run as Louisiana State lost to South Carolina 8-5 at Baton Rouge.





## **SOUTH CAROLINA LINEUPS BY POSITION**

GAME (No./time)	С	1B	2B	SS	3B	LF	CF	RF	DH
2-17 VMI (1/1)	Greiner	Walker	Vergason	Pankake	Dantzler	English	Marzilli	Matthews	Martin
2-18 VMI (2/1)	Rosenberg	Walker	Costen	Pankake	Dantzler	English	Marzilli	Matthews	Greiner
2-18 VMI (3/1)	Greiner	Martin	Bright	Pankake	Dantzler	English	Marzilli	Matthews	Walker
2-24 Elon (1/2)	Greiner	Walker	Vergason	Pankake	Dantzler	English	Marzilli	Matthews	Martin
2-25 Elon (4/1)	Rosenberg	Walker	Bright	Pankake	Dantzler	English	Marzilli	Matthews	Greiner
2-26 Elon (5/1)	Greiner	Walker	Bright	Pankake	Dantzler	Costen	Marzilli	English	S. Sullivan
2-28 PC (6/1)	Greiner	Celek	Costen	Pankake	Dantzler	English	Marzilli	Matthews	Payne
3-2 CU (7/1)	Greiner	Walker	Vergason	Pankake	Dantzler	English	Marzilli	Matthews	S.Sullivan
3-3 CU (8/1)	Rosenberg	Walker Walker	Vergason	Pankake	Dantzler	English	Marzilli	Matthews	Martin
3-4 CU (9/1) 3-7 UNC-A(10/1)	Greiner Rosenberg	Walker	Vergason Vergason	Pankake Bright	Dantzler Dantzler	English English	Marzilli Marzilli	Matthews Matthews	Costen Greiner
3-9 PRI (11/1)	Greiner	Walker	Payne	Bright	Dantzler	English	Marzilli	Matthews	Martin
3-10 PRI (12/1)	Rosenberg	Walker	Payne	Bright	Dantzler	English	Marzilli	Matthews	Martin
3-11 PRI (13/1)	Greiner	Walker	Payne	Bright	Dantzler	English	Marzilli	S. Sullivan	Martin
3-13 CSU (12/2)	Rosenberg	Walker	Payne	Bright	Dantzler	English	Marzilli	Matthews	Martin
3-14 ASU (13/2)	Greiner	Walker	Payne	Bright	Dantzler	English	Marzilli	Matthews	Martin
3-16 UK (13/3)	Greiner	Walker	Payne	Bright	Dantzler	English	Marzilli	Matthews	Martin
3-17 UK (14/1)	Rosenberg	Walker	Payne	Pankake	Dantzler	English	Marzilli	S. Sullivan	Greiner
3-18 UK (15/1)	Greiner	Walker	Payne	Pankake	Dantzler	Costen	Marzilli	English	Matthews
3-20 FUR (16/1)	Greiner	Walker	Payne	Pankake	Dantzler	Costen	Marzilli	English	Roth
3-21 WOF (17/1)	Rosenberg	Martin	Payne	Pankake	Dantzler	English	Marzilli	Matthews	Walker
3-22 UF (18/1)	Greiner	Walker Walker	Payne	Pankake Pankake	Dantzler Dantzler	English English	Marzilli Marzilli	Matthews Matthews	Roth Celek
3-23 UF (19/1) 3-24 UF (13/2)	Rosenberg Greiner	Walker	Payne Payne	Pankake Pankake	Dantzler	English	Marzilli	Matthews	Martin
3-27 CIT (20/1)	Greiner	Walker	Payne	Pankake	Dantzler	English	Marzilli	Matthews	Celek
3-30 VU (20/2)	Greiner	Walker	Payne	Pankake	Dantzler	English	Marzilli	Matthews	Celek
3-31 VU (20/3)	Greiner	Walker	Payne	Pankake	Dantzler	English	Marzilli	Matthews	Celek
4-1 VU (19/2)	Rosenberg	Walker	Payne	Pankake	Dantzler	English	Marzilli	Matthews	Celek
4-4 COFC (21/1)	Greiner	Walker	Vergason	Pankake	Dantzler	English	Marzilli	Matthews	Celek
4-6 UT (21/2)	Greiner	Walker	Vergason	Pankake	Dantzler	English	Marzilli	Matthews	Celek
4-7 UT (22/1)	Greiner	Walker	Payne	Pankake	Dantzler	Costen	Marzilli	Matthews	Celek
4-8 UT (8/2)	Rosenberg	Walker	Vergason	Pankake	Dantzler	English	Marzilli	Matthews	Martin
4-10 CIT (20/4)	Greiner	Walker	Payne	Pankake	Dantzler	English	Marzilli	Matthews	Celek
4-11 FMU (20/5)	Greiner Greiner	Walker Walker	Payne	Pankake Pankake	Dantzler Dantzler	English English	Marzilli Marzilli	Matthews Matthews	Celek Martin
4-13 MSU (1/2) 4-14 MSU (7/2)	Greiner	Walker	Vergason Vergason	Pankake	Dantzler	English	Marzilli	Matthews	S. Sullivan
4-15 MSU (23/1)	Rosenberg	Walker	Vergason	Pankake	Dantzler	English	Marzilli	Matthews	Celek
4-17 COFC (24/1)	Greiner	Walker	Vergason	Pankake	Dantzler	English	Marzilli	Matthews	Bright
4-20 AU (24/2)	Greiner	Walker	Vergason	Pankake	Dantzler	English	Marzilli	Matthews	Bright
4-21 AU (24/3)	Greiner	Walker	Vergason	Pankake	Dantzler	English	Marzilli	Matthews	Bright
4-22 AU (25/1)	Greiner	Walker	Vergason	Pankake	Dantzler	English	Marzilli	Matthews	Payne
4-27 ALA (24/4)	Greiner	Walker	Vergason	Pankake	Dantzler	English	Marzilli	Matthews	Bright
4-27 ALA (25/2)	Greiner	Walker	Vergason	Pankake	Dantzler	English	Marzilli	Matthews	Payne
4-28 ALA (26/1)	Rosenberg	Walker	Payne	Pankake	Dantzler	Costen	Marzilli	English	Greiner
5-2 DAV (27/1)	Greiner	Martin	Vergason	Pankake	Dantzler	Costen	Marzilli	English	Matthews
5-4 ARK (24/5)	Greiner	Walker	Vergason	Pankake	Dantzler	English	Marzilli	Matthews	Bright
5-5 ARK (27/2) 5-6 ARK (24/6)	Greiner Greiner	Walker Walker	Vergason Vergason	Pankake Pankake	Dantzler Dantzler	Costen English	Marzilli Marzilli	English Matthews	Matthews Bright
5-9 FUR (28/1)	Rosenberg	Martin	Vergason	Pankake	Dantzler	English	Marzilli	Matthews	Greiner
5-11 GA (25/3)	Greiner	Walker	Vergason	Pankake	Dantzler	English	Marzilli	Matthews	Payne
5-12 GA (1/3)	Greiner	Walker	Vergason	Pankake	Dantzler	English	Marzilli	Matthews	Martin
5-18 LSU (24/7)	Greiner	Walker	Vergason	Pankake	Dantzler	English	Marzilli	Matthews	Bright
5-18 LSU (24/8)	Greiner	Walker	Vergason	Pankake	Dantzler	English	Marzilli	Matthews	Bright
5-19 LSU (24/9)	Greiner	Walker	Vergason	Pankake	Dantzler	English	Marzilli	Matthews	Bright
5-23 VU (29/1)	Greiner	Walker	Vergason	Pankake	Dantzler	English	Marzilli	Matthews	Holmes
5-24 AU (25/4)	Greiner	Walker	Vergason	Pankake	Dantzler	English	Marzilli	Matthews	Payne
5-25 UF (25/5)	Greiner	Walker	Vergason	Pankake	Dantzler	English	Marzilli	Matthews	Payne
6/1 MAN (8/3)	Rosenberg	Walker	Vergason	Pankake	Dantzler	English	Marzilli	Matthews	Martin
6/2 CU (30/1) 6/3 CU (28/2)	Rosenberg Rosenberg	Walker Walker	Vergason Vergason	Pankake Pankake	Dantzler Dantzler	English English	Marzilli Marzilli	Matthews Matthews	S. Sullivan Bright
TOTALS	Greiner - 42 Rosenberg - 18	Walker - 55 Martin - 4 Celek - 1	Vergason - 34 Payne - 21 Bright - 3 Costen - 2	Pankake - 53 Bright - 7	Dantzler - 60	English - 53 Costen - 7	Marzilli - 60	Matthews - 52 English - 6 S. Sullivan - 2	Martin - 14 Celek - 11 Bright - 10 Greiner - 6 Payne - 6 S. Sullivan - 4 Matthews - 3 Roth - 2 Walker - 2 Costen - 1
									Holmes - 1





## SOUTH CAROLINA LINEUPS BY BATTING ORDER

0.4.4.5 (4)			oo 111 o/1110	·	-	î î î î î î î î î î î î	-		•
GAME (No.)	1	2	3	4	5	6	7	8	9
2-17 VMI (1/1)	Marzilli	Matthews	Walker	Dantzler	Greiner	Pankake	Martin	English	Vergason
2-18 VMI (2/1)	Marzilli	English	Walker	Greiner	Dantzler	Costen	Matthews	Pankake	Rosenberg
2-19 VMI (3/1)	Marzilli	English	Walker	Dantzler	Greiner	Martin	Pankake	Matthews	Bright
2-24 Elon (4/1)	Marzilli	English	Walker	Dantzler	Greiner	Martin	Matthews	Pankake	Vergason
2-25 Elon (5/1)	Marzilli	English	Walker	Greiner	Dantzler	Pankake	Bright	Rosenberg	Matthews
2-26 Elon (6/1)	Marzilli	English	Walker	Dantzler	Greiner	S. Sullivan	Pankake	Costen	Bright
2-28 PC (7/1)	Marzilli	English	Greiner	Celek	Dantzler	Pankake	Matthews	Payne	Costen
3-2 CU (8/1)	Marzilli	English	Walker	Dantzler	Greiner	Pankake	S. Sullivan	Vergason	Matthews
3-3 CU (9/1)	Marzilli	English	Walker	Dantzler	Martin	Pankake	Matthews	Rosenberg	Vergason
3-4 CU (10/1)	Marzilli	English	Walker	Dantzler	Costen	Pankake	Matthews	Greiner	Vergason
3-7 UNC-A (11/1)	Marzilli	English	Walker	Dantzler	Greiner	Matthews	Bright	Rosenberg	Vergason
3-9 PRI (12/1)	Marzilli	English	Walker	Dantzler	Greiner	Matthews	Martin	Payne	Bright
3-10 PRI (13/1)	Marzilli	English	Walker	Dantzler	Matthews	Martin	Bright	Rosenberg	Payne
3-11 PRI (14/1)	Marzilli	English	Walker	Dantzler	Martin	S. Sullivan	Greiner	Payne	Bright
3-13 CSU (15/1)	Marzilli	Matthews	Walker	Martin	Dantzler	Payne	Rosenberg	Bright	English
3-14 ASU (16/1)	Marzilli	Matthews	Walker	Greiner	Martin	Payne	Bright	Dantzler	English
3-16 UK (17/1)	Marzilli	Matthews	Walker	Martin	Greiner	Payne	Dantzler	English	Bright
3-17 UK (18/1)	Marzilli	English	Walker	Greiner	Dantzler	Payne	Pankake	S. Sullivan	Rosenberg
3-18 UK (19/1)	Marzilli	Pankake	Walker	Greiner	Payne	Dantzler	Costen	Matthews	English
3-20 FUR (20/1)	Marzilli	Pankake	Walker	Dantzler	Greiner	Payne	Roth	Costen	English
3-21 W0F (21/1)	Marzilli	Pankake	Walker	Dantzler	Martin	Payne	Matthews	English	Rosenberg
3-22 UF (22/1)	Marzilli	Pankake	Walker	Dantzler	Greiner	Roth	Payne	English	Matthews
3-23 UF (23/1)	Marzilli	Pankake	Walker	Celek	Dantzler	Payne	Matthews	English	Rosenberg
3-24 UF (24/1)	Marzilli	Pankake	Walker	Martin	Greiner	Payne	Dantzler	Matthews	English
3-27 CIT (25/1)	Marzilli	Pankake	Walker	Celek	Dantzler	Payne	Matthews	Greiner	English
3-30 VU (26/1)	Marzilli	Pankake	Walker	Celek	Payne	Greiner	Dantzler	English	Matthews
3-31 VU (26/2)	Marzilli	Pankake	Walker	Celek	Payne	Greiner	Dantzler	English	Matthews
4-1 VU (27/1)	Marzilli	Pankake	Walker	Celek	Dantzler	Matthews	Payne	English	Rosenberg
4-4 COFC (28/1)	Marzilli	Pankake	Walker	Celek	Dantzler	Greiner	Matthews	Vergason	English
4-6 UT (28/2)	Marzilli	Pankake	Walker	Celek	Dantzler	Greiner	Matthews	Vergason	English
4-7 UT (29/1)	Marzilli	Matthews	Walker	Pankake	Celek	Greiner	Payne	Dantzler	Costen
4-8 UT (30/1)	Marzilli	Matthews	Walker	Martin	Pankake	Dantzler	Rosenberg	Vergason	English
4-10 CIT (31/1)	Marzilli	Matthews	Walker	Pankake	Celek	Greiner	Payne	Dantzler	English
4-11 FMU (32/1)	Marzilli	Matthews	Walker	Pankake	Celek	Payne	Dantzler	English	Rosenberg
4-13 MSU (33/1)	Pankake	Marzilli	Walker	Dantzler	Greiner	Matthews	Martin	Vergason	English
4-14 MSU (34/1)	Pankake	Marzilli	Walker	Dantzler	Greiner	Matthews	S. Sullivan	Vergason	English
4-15 MSU (35/1)	Pankake	Marzilli	Walker	Dantzler	Celek	Matthews	Rosenberg	Vergason	English
4-17 COFC (36/1)	Pankake	Marzilli	Walker	Dantzler	Matthews	Bright	Greiner	Vergason	English
4-20 AU (37/1)	Pankake	Marzilli	Walker	Dantzler	Greiner	Matthews	Bright	English	Vergason
4-21 AU (38/1)	Pankake	Marzilli	Walker	Dantzler	Greiner	Bright	Matthews	English	Vergason
4-22 AU (39/1)	Pankake	Marzilli	Walker	Greiner	Dantzler	Payne	Matthews	English	Vergason
4-27 ALA (38/2)	Pankake	Marzilli	Walker	Dantzler	Greiner	Bright	Matthews	English	Vergason
4-27 ALA (40/1)	Pankake	Marzilli	Walker	Greiner	Payne	Dantzler	Matthews	English	Vergason
4-28 ALA (41/1)	Costen	Marzilli	Walker	Greiner	Pankake	Dantzler	Payne	English	Rosenberg
5-2 DAV (42/1)	Costen	Marzilli	Greiner	Dantzler	Pankake	Matthews	Martin	English	Vergason
5-4 ARK (43/1)	Pankake	Marzilli	Walker	Dantzler	Greiner	Bright	English	Matthews	Vergason
5-5 ARK (44/1)	Pankake	Marzilli	Greiner	Walker	Dantzler	Costen	English	Matthews	Vergason
5-6 ARK (38/3)	Pankake	Marzilli	Walker	Dantzler	Greiner	Bright	Matthews	English	Vergason
( ' '	Pankake			Dantzler		Matthews			•
5-9 FUR (45/1)		Marzilli	Greiner		Martin		English	Vergason	Rosenberg
5-11 GA (40/2)	Pankake	Marzilli	Walker	Greiner	Payne	Dantzler Martin	Matthews	English	Vergason
5-12 GA (46/1)	Pankake	Marzilli	Walker Walker	Dantzler Dantzler	Greiner	Martin Pankake	Matthews	English	Vergason Matthews
5-18 LSU (47/1)	Marzilli	English			Greiner		Bright	Vergason	
5-18 LSU (48/1)	Marzilli Marzilli	Matthews	Walker Walker	Dantzler Dantzler	Greiner	Pankake Pankake	Bright Bright	Vergason	English English
5-19 LSU (48/2)	Marzilli	Matthews			Greiner		Bright	Vergason	English
5-23 VU (49/1)	Marzilli	Matthews	Walker	Dantzler	Pankake	Greiner	Holmes	Vergason	English
5-24 AU (50/1)	Pankake	Marzilli	Walker	Dantzler	Greiner	Matthews	Payne	English	Vergason
5-25 UF (51/1)	Pankake	Marzilli	Walker	Matthews	Greiner	Dantzler	Payne	English	Vergason
6-1 MAN (45/2)	Pankake	Marzilli	Walker	Dantzler	Martin	Matthews	English	Vergason	Rosenberg
6-2 CU (52/1)	Pankake	Marzilli	Walker	Dantzler	Matthews	S. Sullivan	English	Vergason	Rosenberg
6-3 CU (53/1)	Pankake	Marzilli	Walker	Dantzler	Matthews	Bright	English	Vergason	Rosenberg
T07410			50	D 11 04	0 : 04	11 III 44		F 11 1 00	1/ 10
TOTALS	Marzilli - 38	Marzilli - 22	Walker - 56	Dantzler - 34	Greiner - 24	Matthews - 11	Matthews - 17	English - 20	Vergason - 18
	Pankake - 20	English - 15	Greiner - 4	Greiner - 9	Dantzler - 12	Payne - 11	Bright - 8	Vergason - 17	English - 17
	Costen - 2	Pankake - 12		Celek - 8	Martin - 6	Pankake - 9	Payne - 7	Matthews - 5	Rosenberg - 11
		Matthews - 11		Martin - 4	Payne - 5	Greiner - 7	English - 6	Rosenberg - 4	Matthews - 6
				Pankake - 3	Celek - 4	Bright - 6	Dantzler - 5	Dantzler - 3	Bright - 5
				Matthews - 1	Matthews - 4	Dantzler - 6	Martin - 4	Payne - 3	Costen - 2
				Walker - 1	Pankake - 4	Martin - 4	Pankake - 3	Costen - 2	Payne - 1
					Costen - 1	S. Sulivan - 3	Rosenberg - 3	Greiner - 2	
						Costen - 2	Greiner - 2	Pankake - 2	
						Roth - 1	S. Sullivan - 2	Bright - 1	
							Costen - 1	S. Sullivan - 1	
							Holmes - 1		
							Roth - 1		





#14 Evan Beal - Fr. RHP BELCHER																_				
2012 SE	ASON										1	<b>Opponent</b> Princeton	GS	<b>IP</b> 0.2	<b>H</b> 2	<b>R</b> 1	ER 1	<b>BB</b> 0	<b>SO</b> 2	<b>W-L SV</b> 1-0 2
Date	Opponent	GS	IP	Н	R	ER	ВВ	SO	W-L	sv		Charleston Souther	rn	0.1	1	0	0	0	1	1-0 2
2-18-12	VMI		1.0	0	0	0	0	1	0-0	0	1	at Kentucky		0.1	1	1	1	0	0	1- <b>1</b> 2
2-26-12	Elon		1.0	0	0	0	0	2	0-0	0	1	Nofford Florida		1.0 4.2	1 4	0	0 1	3 2	2 1	1-1 2 1-1 2
3-3-12 3-9-12	Clemson Princeton		4.0 0.1	3 0	2	2	1	5 1	<b>1</b> -0	0 <b>1</b>		at Coll. of Charlest	on	1.0	0	0	0	0	2	1-1 2
3-11-12	Princeton		1.0	0	0	0	0	2	1-0	2	1	The Citadel	*	5.2	3	0	0	1	7	<b>2</b> -1 2
3-14-12	Appalachian State		0.2	0	0	0	0	0	1-0	3	1	Mississippi State		0.1	0	0	0	0	0	2-1 2
3-16-12	at Kentucky		1.1	1	2	2	0	3	1- <b>1</b>	3	1	Coll. of Charleston	*	2.2	4	4	4	0	5	2- <b>2</b> 2
3-20-12	at Furman		1.0	0	0	0	0	3	1-1	4	1	Alabama Alabama		0.1 3.1	0 1	0	0	0 2	0 4	<b>3</b> -2 2 <b>4</b> -2 2
3-21-12 3-27-12	Wofford at The Citadel		2.0 2.1	1 2	1	1	3 1	2	1- <b>2</b> 1-2	4 4	1	-urman		2.0	1	0	0	2	3	4-2 2
3-31-12	at Vanderbilt	*	3.1	4	4	4	3	4	1-3	4	5-19-12 L	_SU		0.1	1	0	0	1	0	4-2 2
4-8-12	Tennessee		2.0	0	0	0	2	2	1-3	5	5-25-12 v	/s. Florida		2.1	1	0	0	1	4	4-2 2
4-11-12	Francis Marion		0.1	1	1	1	2	1	1-3	5					_	_				
4-13-12	Mississippi State		0.1	0	0	0	0	0	<b>2</b> -3	5		#3	2 Et	han (	Carte	er - H	r. R	HP		
4-14-12 4-17-12	Mississippi State Coll. of Charleston	n	0.0 4.0	0 1	0	0	1	0 3	2-3 2-3	5 5	2010 SEASO	n N								
4-17-12	at Auburn	11	3.0	4	2	2	1	3	2-3	5			GS	ΙP	Н	R	ER	ВВ	SO	W-L SV
4-27-12	Alabama		3.2	3	1	1	2	4	2-3	5		Duguesne	uo	1.0	1	0	0	0	1	0-0 0
5-2-12	Davidson		2.0	1	0	0	0	1	2-3	5	3-3-10 F	Presbyterian		1.0	0	0	0	1	0	0-0 0
5-4-12	at Arkansas		3.0	1	0	0	2	1	<b>3</b> -3	5		/alparaiso		1.1	0	0	0	1	3	0-0 0
5-5-12 5-12-12	at Arkansas		0.1	1 5	0 1	0	0 1	0 4	3-3 3-3	5 5		Brown		2.0	2	2	1	0	0	0-0 0
5-12-12	at Georgia LSU		4.0 0.0	0	0	0	2	0	3-3	5 5		Davidson Tennessee		1.1 1.1	0	0	0	0	2	0-0 0 <b>1</b> -0 0
5-19-12	LSU		2.2	0	2	2	2	1	3- <b>4</b>	5		at Ga. Southern		0.2	0	0	0	0	0	1-0 0
5-25-12	vs. Florida		2.1	4	3	3	2	3	3-4	5	3-26-10 a	at Auburn		1.1	1	0	0	0	2	1-0 0
6-2-12	Clemson		1.1	0	0	0	0	2	<b>4</b> -4	5	I	The Citadel		1.0	0	0	0	0	1	1-0 0
											1	Mississippi State		1.0	0 1	0	0	0	1	1-0 0 1-0 0
	#1	5 No	ılan B	Belch	ıer -	Jr. L	.HP				I	at Vanderbilt at The Citadel		0.2 1.1	0	0	0	0	0 2	1-0 0 1-0 0
2000 65	ACON											Ole Miss		2.1	2	0	0	1	2	1-0 <b>1</b>
2009 SE Date	Opponent	GS	IP	Н	R	ER	ВВ	SO	W-L	sv		JSC Upstate		1.0	1	0	0	0	2	1-0 <b>2</b>
2-22-09	Duguesne	*	4.0	2	1	1	4	4	0-0	0		at Georgia		2.0	2	0	0	1	3	<b>2</b> -0 2
2-28-09	at Clemson		0.0	0	0	0	3	0	0-0	0	1	Alabama		2.0	2 5	2	2	1	1	2-0 2 2-0 2
3-7-09	Long Beach State	*	3.2	5	4	4	2	4	0-0	0		Alabama at Kentucky		2.0 1.0	3	2	2	0	4 1	2-0 2 2-0 2
3-11-09	Wofford	±	0.0	2	2	2 4	1	0	0- <b>1</b>	0		at Kentucky		0.1	1	3	3	1	0	2-0 2
3-14-09 3-22-09	at Mississippi Sta LSU	.te *	5.2 4.2	7 4	3	3	1 1	6 4	0-1 0-1	0		at Arkansas		0.1	0	0	0	1	0	2-0 2
3-28-09	at Kentucky	*	5.2	4	1	1	3	4	0-1	0	I	urman		0.2	1	3	3	1	1	2-0 2
4-4-09	Arkansas	*	8.1	4	1	1	3	9	<b>1</b> -1	0		vs. Ole Miss at Coastal Carolina		1.0 1.1	0 2	0	0 1	0 1	0 1	2-0 2 <b>3</b> -0 2
4-11-09	at Ole Miss	*	9.0	9	1	1	3	8	<b>2</b> -1	0	1	is. Oklahoma	l	0.0	1	1	1	0	0	3-0 2
4-18-09 4-25-09	Auburn at Florida	*	7.2 5.1	7	6 4	6	2 4	6 4	2- <b>2</b> 2- <b>3</b>	0	0 = 1.0	or omarroma		0.0		·		Ü	Ü	00 2
5-2-09	Vanderbilt	*	7.1	6	5	2 5	3	5	<b>3</b> -3	0	2012 SEASO									
5-9-09	at Tennessee	*	2.2	7	9	9	4	1	3-3	0		• •	GS	IP	H	R	ER	BB	SO.	W-L SV
5-15-09	Georgia	*	6.1	3	1	0	3	11	<b>4</b> -3	0	1 '	/MI Elon		4.0 2.0	2	0	0	0	6 1	<b>1</b> -0 0 1-0 0
5-22-09	vs. LSU	*	6.0	5	2	2	1	4	4- <b>4</b>	0	1	Presbyterian		2.0	0	0	0	1	2	1-0 0
5-31-09	vs. East Carolina	*	6.1	9	8	8	3	6	4- <b>5</b>	0		s. Clemson		0.1	0	0	0	0	1	1-0 0
2010 SE	ASON										3-4-12 a	at Clemson		1.1	1	0	0	1	0	1-0 0
Date	Opponent	GS	IP	Н	R	ER	BB	<b>SO</b>	W-L	SV			99 L	line -	Fier.			חו		
2-19-10	Duquesne		2.0	1	0	0	0	4	0-0	0	1	#2	23 V	ince	FIOR	I - F	r. LH	IP		
2-26-10 3-3-10	at East Carolina Presbyterian	*	0.0 5.0	0 1	0	0	1	0 7	0-0 <b>1</b> -0	0	2012 SEASO	)N								
3-3-10	Brown	*	1.2	1	3	1	2	4	1-0	0	1		GS	ΙP	Н	R	ER	BB	SO	W-L SV
3-16-10	at Furman	*	6.0	4	0	0	1	6	<b>2</b> -0	0	2-26-12 E	Elon		0.1	0	0	0	0	0	0-0 0
3-23-10	at Ga. Southern	*	3.2	6	2	2	2	2	2-0	0	3-7-12 L	JNC Asheville		0.1	1	1	1	2	0	0-0 0
4-3-10	Mississippi State		0.2	1	1	1	2	0	2-0	0	1									
4-10-10	at Vanderbilt	*	0.2	2	2	2	1	1	2-0	0		#44	l Co	lby H	lolm	es -	Jr. R	HP		
5-11-10 5-18-10	Wofford Furman	-	5.0 2.0	0	0	0	4 2	4 1	<b>3</b> -0 3-0	0	0040 0540									
5-26-10	vs. Ole Miss	*	3.0	2	2	2	2	3	3- <b>1</b>	0	2010 SEASO		GS	ΙP	Н	R	ER	ВВ	SO	W-L SV
				_	_	_	-	,	- •	,	1	<b>Opponent</b> Duguesne	uo	1.0	<b>п</b> 0	<b>n</b>	0	0	<b>3</b> 0	0-0 0
2012 SE		00	15		_			00		011	1	Presbyterian		1.0	0	0	0	0	0	0-0 0
<b>Date</b> 2-24-12	<b>Opponent</b> Elon	GS	<b>IP</b> 1.0	<b>H</b> 0	<b>R</b> 0	<b>ER</b> 0	<b>BB</b>	<b>SO</b>	<b>W-L</b> 0-0	<b>SV</b> 0	1	Clemson		0.1	3	5	5	2	0	0-0 0
2-24-12			2.1	1	0	0	0	3	1-0	0	1 -	Brown Davidson	*	0.2 4.0	1 3	0 2	0	0 2	0 6	0-0 0
	Presnyterian						0	U	. 0	U	* S=1/=111				۲.	/				
3-2-12	Presbyterian vs. Clemson		0.1	0	0	0	0	0	1-0	1	1	The Citadel	*	5.0	5	1	1	1	4	0-0 0 <b>1</b> -0 0





					•	JUU	''''	UAII	ULII	VA.	ILIIO DI TIIL NOMDENO		
HOI MES	CONTINUED										2012 SEASON		
Date		GS	IP	Н	R	ER	ВВ	SO	W-L	сv	Date Opponent GS IP H R ER	BB SO	W-L SV
4-7-10							3	<b>30</b> 4	<b>2</b> -0	0			
	Coll. of Charleston	*	5.0	4	2	2						0 1	
4-14-10	at The Citadel		3.1	5	2	2	1	4	2-0	0	2-25-12 Elon 0.1 1 0 0	0 1	0-0 <b>2</b>
4-20-10	USC Upstate	*	3.0	4	2	2	1	1	2-0	0	3-2-12 vs. Clemson 2.2 2 1 0	1 2	<b>1</b> -0 2
5-5-10	Winthrop	*	3.0	4	3	3	2	4	2-0	0	3-4-12 at Clemson 1.1 3 3 3	1 1	1- <b>1</b> 2
5-12-10	Charleston Souther	rn	0.2	0	1	1	4	1	2-0	0	3-10-12 Princeton 1.1 1 0 0	0 1	1-1 <b>3</b>
											3-11-12 Princeton 0.1 0 0	0 1	1-1 3
2011 SEA	SON										3-13-12 Charleston Southern 2.1 0 0 0	0 4	1-1 3
Date	Opponent	GS	ΙP	Н	R	ER	BB	SO	W-L	SV	3-14-12 Appalachian State 0.2 1 0 0	0 0	1-1 3
2-25-11	Southern Illinois		0.2	5	3	3	0	2	0-0	0	3-16-12 at Kentucky 0.0 0 0	1 0	1-1 3
3-1-11	Furman		3.0	2	1	0	0	3	0-0	0	3-17-12 at Kentucky 1.1 0 0 0	1 1	1-1 3
3-16-11	Wofford		5.1	1	2	2	3	4	<b>1</b> -0	0	3-20-12 at Furman 1.2 1 0 0	2 3	1-1 3
		*		5	3			6				5 3	
3-22-11	Coll. of Charleston		6.0			3	2		<b>2</b> -0	0	3-23-12   Hollua   1.0 4 0 0		
3-27-11	at Florida		3.0	1	0	0	3	2	2-0	0	3-31-12 at Vanderbilt 0.0 3 3 3	0 0	1-2 3
4-2-11	Kentucky	*	5.0	7	2	2	0	4	2-0	0	5-2-12 Davidson 1.0 0 0 0	0 1	<b>2</b> -2 3
4-8-11	at Tennessee	*	7.0	3	0	0	0	7	<b>3</b> -0	0	5-6-12 at Arkansas * 5.1 5 0 0	2 4	2-2 3
4-16-11	Vanderbilt	*	4.1	7	6	6	1	4	3- <b>1</b>	0	5-18-12 LSU * 4.1 5 3 1	2 4	2-2 3
4-23-11	at Mississippi St.	*	5.0	5	3	2	0	6	3-1	0	5-25-12 vs. Florida 1.1 1 0 0	1 1	2-2 3
4-30-11	Auburn	*	7.1	4	2	2	3	7	<b>4</b> -1	0			
5-7-11	at Ole Miss	*	1.1	4	3	3	1	2	4- <b>2</b>	0	#34 Jordan Montgomery - F	rIHD	
5-11-11	Ch. Southern		1.2	0	0	0	0	1	4-2	0	πο4 συταπ Montgomery - 1	I. LIII	
5-15-11	Arkansas	*	8.2	6	1	1	1	7	<b>5</b> -2	0	0040 054001		
5-21-11	at Alabama	*	6.2	4	1	i	4	5	<b>6</b> -2	0	2012 SEASON	DD 00	
		*									Date Opponent GS IP H R ER	BB SO	W-L SV
5-27-11	vs. Georgia		5.0	6	4	3	1	5	6-3	0	2-18-12 VMI 1.0 1 0 0	0 1	0-0 0
6-4-11	Stetson		6.2	7	4	4	1	3	<b>7</b> -3	0	2-28-12 Presbyterian * 4.0 4 1 1	0 1	0-0 0
6-12-11	Connecticut	*	4.1	5	2	2	0	2	7-3	0	3-14-12 Appalachian State * 4.2 4 4 4	0 3	0-0 0
6-21-11	vs. Virginia	*	4.1	4	1	1	1	7	7-3	0	3-20-12 Furman * 4.2 5 2 2	1 8	0-0 0
											3-27-12 at The Citadel * 5.2 3 1 1	0 4	<b>1</b> -0 0
2012 SEA	SON										4-1-12 at Vanderbilt 2.0 2 0 0	1 3	<b>2</b> -0 0
Date	Opponent	GS	ΙP	Н	R	ER	BB	SO	W-L	SV	4-7-12 Tennessee * 8.0 3 1 1	0 7	2-0 0
2-18-12	VMI	*	5.0	1	0	0	0	6	<b>1</b> -0	0		2 4	<b>3</b> -0 0
2-26-12	Elon	*	5.2	3	0	0	3	6	<b>2</b> -0	0			
3-4-12	at Clemson	*	3.2	7	3	2	3	4	2-0	0	4-21-12 at Aubuiii 5.1 0 2 2	1 1	<b>4</b> -0 0
3-11-12		*	5.0	4	0	0	1	6	<b>3</b> -0	0	4-21-12 Alabania 5.0 11 10 0	1 3	4-0 0
	Princeton	*									5-5-12 at Arkansas * 5.1 9 5 5	0 2	4- <b>1</b> 0
3-18-12	at Kentucky	*	4.2	4	3	3	2	3	3-0	0	5-12-12 at Georgia * 3.0 6 4 4	0 3	4-1 0
3-24-12	Florida		3.0	5	3	3	0	2	3-0	0	5-23-12 vs. Vanderbilt * 5.0 2 1 1	2 5	4-1 0
4-1-12	at Vanderbilt	*	4.2	3	3	2	1	1	3-0	0	6-3-12 Clemson * 6.2 5 2 2	1 6	<b>5</b> -1 0
4-8-12	Tennessee	*	7.0	4	1	1	0	6	<b>4</b> -0	0			
4-15-12	Mississippi State	*	8.1	8	4	4	0	3	<b>5</b> -0	0	#35 Logan Munson - Sr.	I UD	
4-22-12	at Auburn	*	5.0	9	4	4	2	7	<b>6</b> -0	0	#33 Luyan Munsun - 31.	LIIIF	
5-19-12	LSU	*	6.2	4	1	0	0	3	6-0	0			
5-25-12	vs. Florida	*	2.1	5	4	4	1	2	6- <b>1</b>	0	2011 SEASON		
6-1-12	Manhattan	*	8.0	1	0	0	0	9	<b>7</b> -1	0	Date Opponent GS IP H R ER	BB SO	W-L SV
0 1 12	iviamiattan		0.0	'	U	U	U	J	•	U	2-20-11 Santa Clara 0.2 0 0 0	0 1	0-0 0
	"07	F	14	,		0 -	DIID				2-25-11 Southern Illinois 0.2 1 1 1	0 1	0-0 0
	#27	Fori	rest K	oum	as -	<b>S</b> 0.	KHP	'			3-12-11 CSU Bakersfield 0.1 0 0	0 0	0-0 0
											3-13-11 CSU Bakersfield 0.2 2 1 1	0 0	0-0 0
2011 SEA											3-16-11 Wofford 0.1 0 0 0	0 0	0-0 0
Date	Opponent	GS	ΙP	Н	R	ER	BB	SO	W-L	SV	3-18-11 Georgia 0.0 1 0 0	0 0	0-0 0
2-20-11	Santa Clara		2.0	0	0	0	1	3	0-0	0	3-23-11 Rhode Island 1.0 1 2 1	1 2	0-0 0
2-27-11	Southern Illinois		1.0	0	0	0	0	1	0-0	0	4-5-11 USC Upstate 2.0 2 0 0	0 1	0-0 0
3-1-11	Furman		1.0	0	0	0	0	1	0-0	0	· '		
3-8-11	vs. Clemson		2.1	3	3	3	1	3	<b>1</b> -0	0			
3-13-11	CSU Bakersfield		3.1	5	3	2	i	3	1-0	0	4-22-11 at Mississippi State 0.0 1 0 0	0 0	0-0 0
3-13-11					0	0	1	1	1-0		5-7-11 at Ole Miss 1.1 4 3 3	0 0	0-0 0
	Wofford		0.1	1						0			
3-20-11	Georgia		3.1	2	1	1	3	6	<b>2</b> -0	0			
3-26-11	at Florida	*	6.0	2	1	0	2	5	2-0	0	2012 SEASON		
4-3-11	Kentucky	*	6.1	2	0	0	1	3	<b>3</b> -0	0	Date Opponent GS IP H R ER	BB SO	W-L SV
4-9-11	at Tennessee	*	7.1	3	1	1	2	7	<b>4</b> -0	0	3-7-12 UNC Asheville 1.1 0 0 0	1 2	0-0 0
4-17-11	Vanderbilt	*	5.1	5	3	3	1	3	4-0	0	3-13-12 Charleston Southern 0.1 2 1 1	0 1	0-0 0
4-24-11	at Mississippi St.	*	2.2	6	3	3	0	1	4-0	0	3-18-12 at Kentucky 0.2 2 0 0	0 0	0-0 0
5-1-11	Auburn	*	5.0	4	2	2	2	3	<b>5</b> -0	0	3-23-12 Florida 1.1 1 1	1 2	0-0 0
5-8-11	at Ole Miss	*	2.2	4	3	2	3	2	5-0	0			
5-14-11	Arkansas	*	5.1	7	2	2	4	6	5-0	0		0 1	0-0 0
5-20-11	Alabama	*	5.0	5	1	1	0	5	<b>6</b> -0	0	4-11-12 Francis Marion 0.1 0 0 0	0 0	0-0 0
		*									5-9-12 Furman 0.2 1 0 0	0 1	0-0 0
5-26-11	vs. Vanderbilt	*	4.1	4	3	2	4	3	6- <b>1</b>	0	5-12-12 at Georgia 1.0 0 0	0 0	0-0 0
6-5-11	Stetson	*	4.0	3	1	1	2	3	6-1	0	5-18-12 LSU 0.1 0 0 0	0 0	0-0 0
6-27-11	vs. Florida	*	5.2	3	1	1	1	4	6-1	0	5-19-12 LSU 0.1 0 0 0	0 1	0-0 0
											5-25-12 vs. Florida 0.2 0 0 0	0 0	0-0 0





	#22 Matt Price - Jr. RHP													
2009 SEA	ASON													
Date	Opponent G		Н	R	ER	BB	SO	W-L SV						
2-23-09	Duquesne	1.0	0	0	0	1	1	0-0 0						
3-7-09	Long Beach State	2.2	2	1	1	2	3	<b>1</b> -0 0						
3-10-09	Old Dominion at Mississippi State	3.0 1.2	3 4	0 4	0 4	1	1	1-0 0						
3-14-09 3-17-09	Davidson	2.0	1	0	0	ა 0	3	1-0 0 1-0 0						
3-17-09	Georgia Southern	7.0	3	0	0	1	4	1-0 0						
3-31-09		* 2.2	3	4	4	2	2	1-0 0 1- <b>1</b> 0						
2010 SEA	ASON													
Date	Opponent G		Н	R	ER	BB	<b>SO</b>	W-L SV						
2-19-10	Duquesne	1.0	2	1	1	1	2	0-0 0						
3-3-10	Presbyterian	1.0	0	0	0	0	1	0-0 0						
3-6-10	vs. Clemson	1.0	2	1	1	0	2	<b>1</b> -0 0						
3-10-10	Valparaiso	4.0	1	0	0	1	8	<b>2</b> -0 0						
3-13-10	Brown	1.0	0	0	0	0	2	2-0 0						
3-14-10	Brown	1.0	3	1	1	0	0	2-0 0						
3-21-10	Tennessee	2.0	0	0	0	0	3	2-0 <b>1</b>						
3-27-10	at Auburn	1.1	0	0	0	0	2	2-0 <b>2</b>						
3-30-10	The Citadel	1.0	0	0	0	0	2	2-0 2 2-0 2						
4-3-10 4-4-10	Mississippi State Mississippi State	1.0 5.0	2	0	0	0	3	<b>3</b> -0 2						
4-4-10	at Vanderbilt	0.2	0	0	0	0	ა 1	3-0 2 3-0 <b>3</b>						
4-9-10	at Vanderbilt	2.0	0	0	0	0	3	3-0 <b>3</b> 3-0 <b>4</b>						
4-11-10	Ole Miss	0.1	2	0	0	1	3 1	3-0 4						
4-17-10	Ole Miss	1.1	0	0	0	0	3	3-0 4						
4-10-10	at Georgia	3.0	3	4	4	1	3	3-0 4						
4-30-10	Alabama	0.1	2	1	1	0	0	3-0 4						
5-2-10	Alabama	2.2	4	3	3	2	4	3-0 4						
4-30-10	Alabama	0.1	2	1	1	0	0	3-0 4						
5-2-10	Alabama	2.2	4	3	3	2	4	3-0 4						
5-7-10	at Kentucky	1.1	1	0	0	2	3	3-0 <b>5</b>						
5-9-10	at Kentucky	1.2	0	1	0	1	2	3-0 5						
5-14-10	at Arkansas	1.1	0	0	0	i	2	3-0 <b>6</b>						
5-16-10	at Arkansas	1.1	0	0	0	0	1	3-0 <b>7</b>						
5-22-10	Florida	2.2	3	į.	1	2	3	3-0 7						
5-27-10	vs. Auburn	3.1	3	2	1	2	5	3- <b>1</b> 7						
6-5-10	The Citadel	1.2	1	0	0	0	2	3-1 <b>8</b>						
6-12-10	at Coastal Carolina	2.0	1	0	0	1	3	3-1 <b>9</b>						
6-13-10	at Coastal Carolina	1.0	0	0	0	0	1	3-1 <b>10</b>						
6-22-10	vs. Arizona State	1.2	3	0	0	0	4	3-1 10						
6-24-10	vs. Oklahoma	3.0	0	0	0	0	5	3-1 10						
6-26-10	vs. Clemson	2.1	3	1	1	0	3	<b>4</b> -1 10						
6-29-10	vs. UCLA	2.2	1	0	0	1	3	<b>5</b> -1 10						
2011 SEA														
Date	Opponent G		Н	R	ER	BB	SO	W-L SV						
2-19-11	Santa Clara	1.1	0	0	0	0	0	0-0 <b>1</b>						
2-25-11	Southern Illinois	0.2	0	0	0	0	1	0-0 <b>2</b>						
3-1-11	Furman	1.0	1	0	0	0	1	0-0 2						
3-4-11	Clemson	1.2	0	0	0	0	3	0-0 3						
3-6-11	at Clemson	0.2	4	6	6	2	0	0-1 3						
3-8-11	vs. Clemson	1.0	1	0	0	0	1	0-1 <b>4</b>						
3-12-11	CSU Bakersfield	0.2	0 1	0	0	0	1	0-1 4						
3-16-11	Wofford	1.0 1.0	2	0	0	0	1 2	0-1 4 <b>1</b> -1 4						
3-19-11 3-20-11	Georgia	2.0	1	0	0	0	4	1-1 4						
3-20-11	Georgia at Florida	2.0	1	1	1	2	3	1-1 <b>3</b> 1- <b>2</b> 5						
3-20-11	at Florida	2.0	1	0	0	0	ა 1	<b>2</b> -2 5						
	The Citadel	1.0	0	0	0	0	2	2-2 5 2-2 <b>6</b>						
3-30-11 4-1-11	Kentucky	1.0	0	0	0	0	0	2-2 <b>0</b> 2-2 <b>7</b>						
4-1-11	Kentucky	2.0	0	0	0	0	2	<b>3</b> -2 7						
4-2-11	at Tennessee	1.1	1	0	0	1	1	3-2 <i>1</i> 3-2 <b>8</b>						
4-7-11	at Tennessee	0.1	0	0	0	0	1	3-2 <b>0</b> 3-2 <b>9</b>						
4-0-11	at Tennessee	1.1	2	0	0	1	2	3-2 <b>9</b> 3-2 <b>10</b>						
4-9-11	Vanderbilt	1.1	0	0	0	0	4	3-2 <b>10</b> 3-2 <b>11</b>						
4-13-11	Vanderbilt	3.0	2	0	0	0	7	<b>4</b> -2 11						
4-24-11	at Mississippi State	2.1	2	0	0	1	4	4-2 11						
4-26-11	Liberty	1.0	0	0	0	0	2	4-2 <b>12</b>						
. 20 11	,	1.0	0	U	0	0	_							

Date         Opponent           5-1-11         Auburn           5-8-11         at Ole Miss           5-14-11         Arkansas           5-20-11         at Alabama           5-21-11         at Alabama           5-27-11         vs. Georgia           6-3-11         Stetson           6-5-11         Stetson           6-12-11         Connecticut           6-19-11         vs. Texas A&M           6-21-11         vs. Virginia           6-24-11         vs. Florida           6-28-11         vs. Florida		2.0 3.0 2.1 3.0 1.1 2.0 1.2 2.2 2.0 0.2 0.1 5.2 1.0	H 1 2 5 0 2 0 2 0 7 1 0	R 0 1 2 2 0 0 0 0 0 0 0 0 0 0	0 1 2 2 0 0 0 0 0 0 0 0	2 2 2 0 0 1 0 0 1 0 0 5 0 0 0	2 1 4 4 2 2 3 2 4 1 0 5 1	<b>W-L</b> 4-2 4-3 5-3 5-3 5-3 5-3 5-3 5-3 6-3 6-3 7-3 7-3	SV 13 13 14 15 15 16 18 18 19 20
2012 SEASON Date Opponent 2-18-12 VMI	GS *	<b>IP</b> 5.0	<b>H</b> 0	<b>R</b> 2	<b>ER</b> 2	<b>BB</b> 3	<b>SO</b> 7	<b>W-L</b> 0-0	<b>SV</b> 0
2-25-12 Elon	*	5.0	1	0	0	1	8	<b>1</b> -0	0
3-3-12 Clemson	*	4.1	5	4	4	2	6	1-0	0
3-10-12 Princeton	*	6.0	4 7	1	1	1	6	<b>2</b> -0	0
3-17-12 at Kentucky 3-22-12 Florida		6.1 2.1	0	4	4	3	5 3	2- <b>1</b> <b>3</b> -1	0
3-24-12 Florida		2.1	1	2	2	ა 1	2	3-1 3- <b>2</b>	0
3-30-12 at Vanderbilt		3.0	0	0	0	1	5	3-2	1
4-1-12 at Vanderbilt		6.0	1	1	1	4	7	3-2	1
4-6-12 Tennessee		2.2	4	2	1	2	2	3- <b>3</b>	1
4-13-12 Mississippi State		1.0	0	0	0	0	0	3-3	2
4-14-12 Mississippi State	9	2.0	2	0	0	0	2	3-3	3
4-21-12 at Auburn 4-22-12 at Auburn		2.0 0.2	1 1	1	1	0 1	2	3-3 3-3	<b>4</b> 4
4-27-12 at Aubum 4-27-12 Alabama		1.0	0	0	0	0	1	3-3	5
5-2-12 Davidson		1.1	0	0	0	1	2	3-3	6
5-4-12 at Arkansas		1.0	0	0	0	0	0	3-3	7
5-6-12 at Arkansas		3.2	10	7	7	2	0	<b>4</b> -3	7
5-11-12 at Georgia		1.0	1	0	0	0	2	4-3	8
5-12-12 at Georgia		1.1	2	1	1	1	1	4- <b>4</b>	8
5-18-12 LSU		3.0	3	1	1	0	7	4-4	9
5-24-12 vs. Auburn 6-2-12 Clemson		2.2 3.1	2	1	1	0	4	4-4 4-4	<b>10</b>
U-Z-1Z ORINSUN		J. I	۷	ı	ı	۷	4	4-4	10
#3	6 Hu	nter	Prive	tte -	Jr. I	RHP			

2012 SEASON Data Oppopul CS ID II D ED DD SO WILLSY														
Date	Opponent GS	ΙP	Н	R	ER	BB	S0	W-L	SV					
2-18-12	VMI	1.0	1	0	0	0	3	0-0	0					
3-7-12	UNC Asheville	0.1	0	0	0	0	0	0-0	0					
3-11-12	Princeton	0.2	0	0	0	0	2	0-0	0					
3-13-12	Charleston Southern	0.0	1	0	0	0	0	0-0	0					
3-14-12	Appalachian State	1.1	0	0	0	0	3	0-0	0					
3-18-12	at Kentucky	0.1	0	0	0	0	0	0-0	0					
3-20-12	at Furman	1.0	0	0	0	1	0	<b>1</b> -0	0					
3-21-12	Wofford	0.0	1	1	1	0	0	1-0	0					
3-31-12	at Vanderbilt	1.0	1	0	0	0	0	1-0	0					
4-10-12	The Citadel	1.1	2	0	0	0	2	1-0	0					
4-11-12	Francis Marion	1.0	1	0	0	0	2	1-0	0					
4-15-12	Mississippi State	0.0	0	0	0	1	0	1-0	0					
4-28-12	Alabama	1.2	0	0	0	0	2	1-0	0					
5-5-12	at Arkansas	0.0	2	1	1	0	0	1-0	0					
5-19-12	LSU	0.0	0	0	0	0	0	1-0	0					





					8	30U	TH (	CAR	OLIN	IAI
	#29	M	ichae	l Ro	th -	Sr. L	HP			
2009 SEA	SON									
Date		GS	IP	Н	R	ER	BB	SO	W-L	SV
3-4-09	Charleston Souther	n	1.0	2	1	1	0	1	0-0	0
3-9-09 3-11-09	Presbyterian Wofford		3.0 1.2	0 2	0 2	0 2	1	1	<b>1</b> -0	0
3-11-09	LSU		1.0	0	0	0	0	2	1-0	0
3-25-09	Georgia Southern	*	2.0	3	1	1	1	3	1-0	0
4-1-09	Furman		1.0	0	0	0	0	1	1-0	0
4-3-09	Arkansas		2.2	0	0	0	3	3	1-0	0
4-7-09	Clemson		3.0	1	1	0	4	3	1-0	0
4-14-09	Coll. of Charleston	*	4.1	9	6	5	1	2	1-0	0
4-18-09 4-21-09	Auburn at USC Upstate		1.1 1.1	1 0	0	0	0	2	1-0 1-0	0
4-21-09	Clemson		0.2	2	0	0	0	1	1-0	0
4-25-09	at Florida		1.0	1	1	1	1	0	1-0	0
4-26-09	at Florida		4.0	2	0	0	0	2	1-0	0
5-10-09	at Tennessee		2.0	6	5	5	1	3	1-0	0
5-21-09	vs. Vanderbilt		2.0	2	1	0	1	1	1- <b>1</b>	0
2010 SEA			ı.		_					
<b>Date</b> 2-20-10	- 1-1	GS	<b>IP</b> 0.1	<b>H</b> 0	<b>R</b> 0	<b>ER</b> 0	<b>BB</b>	<b>SO</b>	<b>W-L</b> 0-0	<b>SV</b> 0
2-20-10	Duquesne Duquesne		0.1	0	0	0	0	0	0-0	0
2-26-10	at East Carolina		0.1	0	0	0	1	2	0-0	0
2-27-10	at East Carolina		1.2	1	1	1	1	2	0-0	0
3-5-10	at Clemson		1.0	1	1	1	2	1	0- <b>1</b>	0
3-6-10	vs. Clemson		0.1	0	0	0	0	0	0-1	1
3-13-10	Brown		0.1	0	0	0	0	0	0-1	2
3-14-10	Brown Davidson		0.1 1.0	2 1	1	1	0	1 2	0-1	2
3-17-10 3-19-10	Tennessee		0.2	0	0	0	0	2	0-1 0-1	2
3-19-10	Tennessee		0.2	2	1	0	0	0	0-1	2
3-21-10	Tennessee		0.1	0	0	0	0	1	0-1	2
3-23-10	at Ga. Southern		0.1	1	0	0	1	0	0-1	2
3-27-10	at Auburn		0.2	1	0	0	0	0	0-1	2
4-7-10	Coll. of Charleston		1.2	0	0	0	0	0	0-1	3
4-9-10	at Vanderbilt		0.1	0	0	0	0	0	0-1	3
4-11-10 4-20-10	at Vanderbilt USC Upstate		0.2 0.1	0	0	0	0	0 1	0-1 0-1	3
4-20-10	Alabama		0.1	0	0	0	0	0	0-1	3
5-1-10	Alabama		1.0	1	1	0	1	1	0-1	3
5-2-10	Alabama		0.1	0	0	0	0	0	0-1	3
5-7-10	at Kentucky		1.0	1	0	0	0	0	0-1	3
5-9-10	at Kentucky		0.1	1	0	0	0	0	0-1	3
5-14-10	at Arkansas		0.1	0	0	0	0	1	0-1	3
5-16-10 5-20-10	at Arkansas Florida		0.1 1.0	0	0	0	0	1 1	0-1 0-1	3
5-21-10	Florida		0.2	0	1	0	0	1	0-1	3
5-26-10	vs. Ole Miss		1.1	2	0	0	0	2	0-1	3
5-27-10	vs. Auburn		0.1	0	0	0	0	0	0-1	3
6-4-10	Bucknell		3.1	0	0	0	0	5	<b>1</b> -1	3
6-12-10	at Coastal Carolina		0.0	0	0	0	1	0	1-1	3
6-13-10	at Coastal Carolina		1.0	2	1	1	0	0	1-1	3
6-20-10	vs. Oklahoma		1.0	0	0	0	0	1	1-1	3
6-24-10 6-25-10	vs. Oklahoma vs. Clemson	*	1.1 9.0	0 3	0 1	0 1	0 1	1 4	1-1 <b>2</b> -1	3
6-29-10	vs. UCLA	*	5.0	6	1	1	2	3	2-1	3
2011 SEA	SON									
Date		GS	IP	Н	R	ER	BB	SO	W-L	SV
2-18-11	Santa Clara	*	5.2	4	2	2	1	6	<b>1</b> -0	0
2-25-11	Southern Illinois	*	6.2	4	2	1	2	9	<b>2</b> -0	0
3-4-11	Clemson	*	7.0	3	3	0	3	6 0	<b>3</b> -0	0
≺_×_ I I	AS LIBITION		11 [1]	1	- 11	- 11	- 13	- 11	2 (1)	- 11

\* 8.0 5 1 0 1 9

0 6

6 3 10 2

3

2

1

0 1 4

2 8

1 6

\* 6.1

\* 8.1

\* 8.0

\* 7.2 \* 7.2

ILIIO D	I IIIL NOM	DLI	IU							
	SON CONTINUED		ın			<b>-</b>	D.D.	00		01/
Date	Opponent	GS	IP C 1	Н	<b>R</b> 2	ER 1	<b>BB</b> 3	SO <sub>4</sub>	W-L 9-1	SV
4-22-11 4-29-11	at Mississippi St.	*	6.1 8.0	3 7	1	1	3 1	4 6	9-1 9-1	0
	Auburn	*				1	1			
5-6-11	at Ole Miss	*	8.0 5.1	6 10	1	2	1	6 5	<b>10</b> -1	0
5-13-11 5-19-11	Arkansas at Alabama	*	5.1	6	3	0	4	5 4	10- <b>2</b>	0
5-19-11	vs. Auburn	*	9.0	6	3	0	2	2	10-3 11-3	0
6-3-11	Ga. Southern	*	7.0	2	ა 1	0	2	4	<b>11-</b> 3	0
6-11-11		*	8.1	6	1	0	3	2	<b>12</b> -3	
6-19-11	Connecticut vs. Texas A&M	*	7.1	0 4	4	0	5 5	8	13-3 13-3	0
6-24-11		*	7.1	4	1	1	2	3	13-3	0
6-28-11	vs. Virginia vs. Florida	*	7.0	4 5	2	2	2	3 6	<b>14</b> -3	0
0-20-11	VS. FIUITUA		1.2	3	2	2	2	0	14-3	U
2012 SEAS	SON									
Date	Opponent	GS	ΙP	Н	R	ER	BB	SO	W-L	SV
2-17-12	VMI	*	6.0	4	1	1	0	6	0-0	0
2-24-12	Elon	*	7.0	0	0	0	3	7	<b>1</b> -0	0
3-2-12	vs. Clemson	*	7.1	4	1	1	2	7	1-0	0
3-9-12	Princeton	*	8.2	6	1	1	0	10	<b>2</b> -0	0
3-16-12	at Kentucky	*	6.2	5	2	2	2	6	2-0	0
3-22-12	Florida	*	6.2	4	2	1	3	5	2-0	0
3-30-12	at Vanderbilt	*	6.0	5	3	3	1	3	<b>3</b> -0	0
4-6-12	Tennessee	*	6.1	6	3	3	0	3	3-0	0
4-13-12	Mississippi State	*	5.1	5	5	5	3	2	3-0	0
4-20-12	at Auburn	*	6.2	8	4	4	2	8	<b>4</b> -0	0
4-27-12	Alabama	*	7.0	4	0	0	2	3	4-0	0
5-4-12	at Arkansas	*	6.0	6	6	4	4	0	4-0	0
5-11-12	at Georgia	*	7.0	3	0	0	5	6	<b>5</b> -0	0
5-18-12	LSU	*	8.0	10	3	3	4	4	5- <b>1</b>	0
5-24-12	vs. Auburn	*	6.1	7	2	1	0	5	<b>6</b> -1	0
6-2-12	Clemson	*	6.1	6	3	3	4	1	6-1	0
	#	6 Jo	el Se	eddoi	1 - F	r. Rh	ΙP			
2012 SEAS	SON									
Date	Opponent	GS	ΙP	Н	R	ER	BB	<b>SO</b>	W-L	SV
2-18-12	VMI		0.1	0	0	0	0	0	0-0	0
3-7-12	UNC Asheville	*	5.0	2	0	0	2	3	<b>1</b> -0	0
3-13-12	Charleston Southe	rn	0.1	0	0	0	0	1	1-0	1

Date	Opponent	GS	ΙP	Н	R	ER	BB	SO	W-L	SV
2-18-12	VMI		0.1	0	0	0	0	0	0-0	0
3-7-12	UNC Asheville	*	5.0	2	0	0	2	3	<b>1</b> -0	0
3-13-12	Charleston South	ern	0.1	0	0	0	0	1	1-0	1
3-18-12	at Kentucky		0.0	0	0	0	1	0	1-0	1
3-20-12	at Furman		0.0	1	2	2	0	0	1-0	1
3-21-12	Wofford		0.2	0	0	0	0	0	1-0	1
3-31-12	at Vanderbilt		1.0	1	1	1	0	1	1-0	1
5-2-12	Davidson	*	4.0	3	1	1	2	4	1-0	1
5-9-12	Furman	*	5.0	2	0	0	1	4	2-0	0



3-8-11

3-11-11

3-18-11

3-25-11

4-1-11

4-7-11

4-15-11

vs. Clemson

Georgia

at Florida

Kentucky

Vanderbilt

at Tennessee

CSU Bakersfield



**4**-0 0

4-**1** 0

**6**-1 0

**7**-1 0 8 **8**-1 0

**5**-1

	#39 Pa	trick	Sulli	van -	- Jr.	RHP				2011 SE/ Date	ASON Opponent GS	IP	Н	R	ER	ВВ	SO	W-L	sv
2010 SEA Date 2-20-10 3-7-10 3-16-10 5-5-10 5-9-10 5-12-10 5-18-10	Opponent GS Duquesne Clemson Furman Winthrop at Kentucky Charleston Southern Furman	1.0 1.0 1.0 1.0 0.2 1.0 0.1	<b>H</b> 0 3 0 1 1 1	<b>R</b> 0 2 0 0 1 1 0	ER 0 0 0 0 0 0 1 0 0 CER	<b>BB</b> 0 0 2 0 1 0 1	\$0 2 1 1 1 0 2 0	W-L 0-0 0-0 0-0 0-0 0-0 0-0 0-0 0-0 0-0	0 0 0 0 0 0	2-19-11 2-26-11 3-6-11 3-13-11 3-23-11 4-16-11 4-17-11 4-19-11 4-23-11 4-26-11 4-29-11 5-1-11	Santa Clara * Southern Illinois * at Clemson * CSU Bakersfield * Rhode Island Vanderbilt Vanderbilt at College of Charleston * at Mississippi State Liberty Auburn Auburn	6.0 7.1 3.0 2.1 1.0 0.0 0.2 1.0 1.1 0.1 1.2 0.1	3 4 6 3 0 0 1 4 0 0	1 0 2 4 0 0 0 3 0 0	0 0 2 2 0 0 0 0 3 0 0	2 1 2 4 0 1 0 0 0 0	4 7 0 2 3 0 1 0 1 0 2	1-0 2-0 2-0 2-1 2-1 2-1 2-1 2-1 2-1 2-1 2-1	0 0 0 0 0 0 0 0 0 0 0 0 0 0 0 0 0 0 0 0
Date 2-18-11 2-27-11 3-22-11 4-5-11 4-19-11 4-26-11 5-7-11 5-17-11 5-17-11 5-26-11	Opponent Santa Clara Southern Illinois Coll. of Charleston USC Upstate * at College of Charlest Liberty at Ole Miss Ch. Southern * UNC Asheville vs. Vanderbilt	0.1 1.0 3.0 5.0	<b>H</b> 0 0 1 2 0 2 1 6 1	R 0 0 1 1 0 2 0 1 0 0	0 0 0 1 0 1 0 1 0	0 1 1 2 3 1 0 1 2 0	\$0 1 0 3 6 1 0 1 6 3 1	0-0 0-0 0-0 1-0 1-0 1-0 1-0 2-0 2-0 2-0	0 0 1 1 1 1 1 1 1 1	5-7-11 5-10-11 5-15-11 5-17-11 5-21-11 5-26-11 6-4-11 6-5-11 6-12-11 6-27-11	at Ole Miss Presbyterian Arkansas UNC Asheville at Alabama vs. Vanderbilt Stetson Stetson Connecticut vs. Florida	3.2 1.0 0.0 2.0 0.1 0.2 0.1 0.2 0.0 2.1	3 0 1 2 0 2 0 0	3 0 0 3 0 2 0 0 0	2 0 0 0 0 2 0 0 0	2 0 1 0 0 0 0 1 0 2	1 2 0 3 0 0 0 0 2 0	2-1 2-1 2-1 3-1 3-1 3-1 3-1 3-1 3-1	0 0 0 0 0 0 0
2012 SEA Date 2-24-12 3-18-12 3-21-12 3-27-12 3-31-12 4-11-12 4-20-12 4-28-12 5-9-12 5-18-12 6-1-12	SON Opponent GS Elon at Kentucky Wofford Florida at The Citadel at Vanderbilt Francis Marion Coll. of Charleston at Auburn Alabama Furman LSU Manhattan	1.0 1.0 2.1 2.0 0.1 1.2 3.2 1.2 2.1	H 1 2 1 2 0 5 2 2 3 4 0 2 1	R 1 0 1 0 0 2 1 0 1 1 0 2 0	ER 1 0 1 0 0 2 1 0 1 1 0 2 0	BB 0 0 1 2 0 1 2 0 1 4 0 0 0 0	\$0 0 2 3 0 0 1 4 2 2 0 0 0 0 2	W-L 0-0 0-0 0-0 0-0 0-0 0-0 0-0 0-0 0-0 0	SV 0 0 0 0 0 0 0 0 0 0 0 0 0 0 0 0 0 0 0	2012 SE/Date 2-17-12 2-25-12 2-28-12 3-2-12 3-3-12 3-10-12 3-11-12 3-14-12 3-16-12 3-17-12 3-18-12 3-20-12 3-24-12	Opponent VMI Elon Presbyterian vs. Clemson Clemson at Clemson Princeton Princeton Appalachian State at Kentucky at Kentucky at Furman Florida	1P 2.1 3.2 0.1 0.1 0.1 2.0 1.2 1.1 1.2 0.1 0.1 0.2 0.2 3.2	H 1 1 0 0 0 1 1 1 0 0 2	R 0 2 0 0 0 0 0 0 0 0 1 1 0 0	ER 0 0 0 0 0 0 0 0 0 0 0 1 1 0 0 0 0	BB 0 0 0 0 0 0 0 0 0 0 0 0 1 1 1	\$0 4 7 0 0 0 0 2 2 2 0 0 0 2 1 2	W-L 1-0 1-0 1-0 1-0 1-0 1-0 1-0 2-0 2-0 2-0 2-0 2-0 2-0	SV 0 0 1 1 1 1 1 1 1 1 1 1 1 1 1 1 1 1 1
0040 054	#10 Dra	ake T	homa	son	- Fr.	RHP	1			4-1-12 4-4-12 4-7-12	at Vanderbilt at Coll. of Charleston Tennessee	0.1 2.2 1.0	1 2 0	0 0 0	0 0 0	0 1 0	0 3 1	2-0 2-0 <b>3</b> -0	1 1 1
<b>2012 SEA Date</b> 2-18-12 3-18-12	Opponent GS VMI at Kentucky	0.2 0.1	<b>H</b> 1 0	<b>R</b> 1 0	<b>ER</b> 1 0	<b>BB</b> 1 0	<b>SO</b> 1 0			4-10-12 4-13-12 4-14-12 4-15-12	The Citadel Mississippi State Mississippi State Mississippi State	2.0 2.1 0.1 0.2	0 2 2 0	0 1 2 0	0 1 2 0	0 0 0 0	2 2 0 0	3-0 3-0 3-0 3-0	1 1 1 <b>2</b>
	#38	Tyler	Web	b - J	r. LH	IP				4-21-12 4-22-12	at Auburn at Auburn	1.2 0.1	2 2	0 1	0 1	1 0	3 1	3-0 3-0	2 2
2010 SEA Date 2-21-10 2-28-10 3-7-10 3-14-10 3-21-10 3-28-10 4-3-10 4-14-10 4-23-10 5-9-10 5-12-10 5-16-10 5-26-10 6-20-10 6-24-10 6-29-10	Duquesne at East Carolina Clemson Brown Tennessee at Auburn Mississippi State at The Citadel at Georgia Alabama at Kentucky Char. Southern at Arkansas vs. Ole Miss vs. Oklahoma vs. UCLA		H 5 2 1 4 1 4 0 0 0 2 0 3 3 5 2 0 0 0 0	R 0 0 4 2 0 4 1 0 0 0 3 3 0 0 0 0 0 0 0 0	ER 0 0 4 2 0 3 1 0 0 0 3 0 0 0 0 0 0 0 0	BB 1 0 4 1 3 1 1 0 0 0 1 1 0 0 0 0 0 0 0 0 0 0	\$0 6 3 1 7 6 0 1 1 0 3 0 4 2 0 1 1 1 0	W-L 0-0 0-0 0-1 0-1 1-1 1-2 1-2 1-2 2-2 2-2 2-2 2-2 2-2 3-2 3-2	SV 0 0 0 0 0 0 0 0 0 0 0 0 0 0 0 0 0 0 0	4-27-12 5-2-12 5-5-12 5-11-12 5-12-12 5-18-12 5-19-12 5-23-12 6-2-12 6-3-12	Alabama Davidson at Arkansas at Georgia at Georgia LSU LSU vs. Vanderbilt Clemson Clemson	1.0 0.2 2.1 1.0 0.0 1.2 0.0 4.0 1.0 6.2	0 1 5 1 1 3 2 3 0 5	0 0 1 0 0 0 0 2 0 2	0 0 1 0 0 0 0 2 0 2	0 1 0 0 0 1 0 1 1 1	0 1 0 1 0 1 0 3 2 6	4-0 4-0 4-0 4-0 5-0 5-0 5-1 5-1	2 2 2 2 2 2 2 2 2 3





## #25 Adam Westmoreland - Jr. LHP

2009 SEA	SON									
Date	Opponent	GS	ΙP	Н	R	ER	BB	SO	W-L	SV
2-21-09	Duquesne		3.0	0	0	0	1	4	0-0	0
3-3-09	Georgia State		6.0	4	0	0	2	8	<b>1</b> -0	0
3-10-09	Old Dominion	*	4.0	3	3	3	4	3	<b>2</b> -0	0
3-15-09	at Mississippi State	* ;	3.0	2	3	3	7	4	2-0	0
3-21-09	LSU	*	5.0	6	7	6	2	3	2- <b>1</b>	0
3-28-09	at Kentucky		2.0	2	2	2	5	2	2-1	0
4-1-09	Furman		1.1	2	0	0	1	2	2-1	0
4-8-09	at Clemson	*	2.0	3	2	2	2	1	2-1	0
4-14-09	Coll. of Charleston		4.2	3	0	0	0	4	<b>3</b> -1	0
4-22-09	Clemson	*	5.2	2	5	1	2	6	3- <b>2</b>	0
4-26-09	at Florida		3.0	5	3	3	3	1	3-2	0
5-12-09	USC Upstate	*	5.1	7	2	2	1	7	<b>4</b> -2	0
5-22-09	vs. LSU		1.2	1	2	0	2	1	4-2	0
2011 SEA	SON									
Date	Opponent	GS	ΙP	Н	R	ER	BB	SO	W-L	SV
2-19-11	Santa Clara	*	5.2	3	0	0	1	5	0-0	0
2-27-11	Southern Illinois	*	4.1	4	4	4	2	4	0-0	0
3-8-11	vs. Clemson	*	5.1	4	1	1	2	1	0-0	0
3-15-11	at Furman	*	2.0	4	2	2	2	0	0- <b>1</b>	0
3-20-11	Georgia	*	1.0	1	2	2	1	2	0-1	0
3-23-11	Rhode Island	*	1.0	3	3	2	2	1	0-1	0
3-30-11	The Citadel	*	3.0	6	4	4	1	1	0-1	0
4-5-11	USC Upstate		1.0	3	1	1	0	0	0-1	0
4-26-11	Liberty	*	4.1	6	2	2	1	7	0-1	0
5-4-11	at Wofford	*	5.1	6	2	2	4	5	<b>1</b> -1	0
5-8-11	at Ole Miss		1.1	1	2	2	2	0	1-1	0
2012 SEA	SON									
Date	Opponent	GS	ΙP	Н	R	ER	BB	<b>SO</b>	W-L	SV
3-7-12	UNC Asheville		2.0	1	0	0	0	3	0-0	0
3-13-12	Charleston Souther		5.2	4	1	1	1	4	<b>1</b> -0	0
3-21-12	Wofford	*	5.0	5	2	2	2	2	1-0	0
3-27-12	at The Citadel		0.2	2	1	1	0	1	1-0	0
4-4-12	at Coll. of Charlest		5.1	2	0	0	1	3	<b>2</b> -0	0
4-11-12	Francis Marion	*	2.2	5	3	3	0	1	2- <b>1</b>	0
4-17-12	Coll. of Charleston		0.2	1	0	0	0	0	2-1	0





## **CAREER RECORD BREAKDOWN FOR PITCHERS (WINS-LOSSES)**

Name	Career Rec.	Home Rec.	Road Rec.	Neutral Rec.	SEC Rec.	Non-Conf Rec.
Evan Beal	4-4	3-2	1-2	0-0	2-3	2-1
Nolan Belcher	11-8	9-3	2-3	0-2	6-3	5-5
Ethan Carter	4-0	2-0	2-0	0-0	2-0	2-0
Colby Holmes	16-4	13-1	3-1	0-2	7-2	9-2
Forrest Koumas	8-3	4-1	2-1	2-1	5-1	3-2
Jordan Montgomery	5-1	2-0	3-1	0-0	3-1	2-0
Matt Price	17-9	10-2	2-6	5-1	8-6	9-3
Hunter Privette	1-0	0-0	1-0	0-0	0-0	1-0
Michael Roth	23-6	12-3	7-3	4-0	9-4	14-2
Joel Seddon	2-0	2-0	0-0	0-0	0-0	2-0
Patrick Sullivan	2-0	2-0	0-0	0-0	0-0	2-0
Tyler Webb	11-4	10-2	0-1	1-1	5-1	6-3
Adam Westmoreland	7-4	5-2	2-2	0-0	0-1	7-3
TOTALS	111-43 (.721)	76-16 (.826)	23-20 (.535)	12-7 (.632)	45-22 (.672)	66-21 (.759)

#### **PLEASE NOTE**

SEC RECORD DENOTES CONFERENCE GAMES ONLY ... POSTSEASON CONTESTS INCLUDING SEC TOURNAMENT AND NCAA TOURNAMENT ARE CALCULATED IN NON-CONFERENCE RECORD





#### #14 EVAN BEAL RHP - Fr. - 6-3, 185 (Fairfax Station, Va.)

**2012 –** 1.1 scoreless innings of relief with two strikeouts to pick up a win in 4-3 victory over Clemson (4/2) ... Allowed two runs on two hits in 2.2 innings with two walks and one strikeout in 3-2 loss vs. LSU (5/19) ... Tied a season-high with four innings pitched and allowed one run on five hits with one walk and four strikeouts in 6-5 loss at Georgia (5/12) ... Earned win in relief in 8-6 win at Arkansas with three scoreless innings of relief, allowed one hit and two walks while striking out a batter (5/4) ... Two scoreless innings of relief with just one hit allowed in 2-1 win over Davidson (5/2) ... Allowed one run on three hits in 3.2 innings of work with two walks and four strikeouts in 12-11 win over Alabama (4/27) ... Allowed two runs on four hits in three innings of relief with one walk and three strikeouts in 11-7 win over Auburn (4/22) ... Tied season-high with four innings of work; did not allow a run and yielded just one hit and one walk while striking out three batters in 4-3 loss to College of Charleston (4/17) ... First SEC win in 7-6 win over Mississippi State (4/13); retired lone batter he faced ... Two scoreless innings of relief with no hits allowed and just two walks while striking out two batters for fifth save of the year in 6-1 win over Tennessee (4/8) ... Allowed one run on two hits in 2.1 innings with one walk and four strikeouts in 7-3 win at The Citadel (3/27) ... Recorded fourth save of the season with perfect ninth inning striking out the side in 8-5 win at Furman (3/20) ... Suffered first loss in 4-3 loss at Kentucky; allowed two runs on one hit in 1.1 innings with three strikeouts and no walks (3/16) ... Earned third save with 0.2 perfect innings in 6-4 win over Appalachian State (3/14) ... One perfect inning of relief with two strikeouts for his second save of the year in 3-1 win over Princeton (3/11) ... Struck out lone batter he faced to pick up first career save in 2-1 win over Princeton (3/9) ... Posted first career win in the 9-6 victory over Clemson (3/3); worked four innings and allowed just two runs on three hits with five strikeouts and one walk; opened the outing retiring nine batters in a row ... One perfect inning of relief with two strikeouts in 6-0 win over Elon (2/26) ... Made his first appearance for the Garnet and Black vs. VMI, throwing one scoreless inning without allowing a hit and striking out one Keydet (2/18).

#### HIGH SCHOOL – 2011 MLB Draft Selection (8th round/Kansas City Royals)

... Rated No. 2 best high school prospect in state of Virginia by *Baseball America* ... Rated No. 393 best high school prospect in the nation and No. 10 best high school prospect in state of Virginia by Perfect Game USA ... First-team All-Met selection by the *Washington Post* ... Went 8-0 his senior season with a 2.41 ERA and 89 strikeouts in 65 innings ... Played with Hurricane Baseball AAU team.

# BEAL'S SOUTH CAROLINA PITCHING STATISTICS W L ERA G GS CG SV IP H R ER BB SO 2012 4 4 3.83 26 1 0 5 47.0 32 20 20 27 52

#### **BEAL'S SOUTH CAROLINA SINGLE GAME HIGHS**

Category	Career High
Innings Pitched	4.0, three times, last at Georgia (5/12/12)
Strikeouts	5, vs. Clemson (3/3/12)

#### #15 NOLAN BELCHER LHP - Jr. - 5-8, 155 (Augusta, Ga.)

**2012** – 2.1 scoreless innings of relief with one hit allowed, one walk and four strikeouts in 7-2 loss to Florida at SEC Tournament (5/25) ... 3.1 scoreless innings of relief with just one hit allowed and four strikeouts to pick up the win in 9-1 victory over Alabama (4/28) ... Recorded one out and earned a win in relief in 12-11 win over Alabama (4/27) ... Retired lone batter he faced in 5-3 win over Mississippi State (4/14) ... First start of the year in 8-0 win over The Citadel (4/10); picked up the win with 5.2 scoreless innigns of work allowing just three hits and one walk while striking out a season-high seven batters ... Perfect inning of relief with two strikeouts in 7-0 win at College of Charleston (4/4) ... 4.2 innings of relief in 8-2 loss to Florida (3/23); allowed one run on four hits with two walks and one strikeout (3/23) ... One scoreless inning of relief with two strikeouts and three walks in 5-4 loss to Wofford (3/21) ... 0.1 scoreless with

a strikeout in 5-2 win over Charleston Southern (3/13) ... Retired lone batter he faced for a save in the 9-6 win vs. Clemson (3/3) ... Retired lone batter he faced to earn first career save in 3-2 win vs. Clemson in Charleston (3/2) ... Picked up first win of the season with 2.1 scoreless innings of relief in 2-1 win over Presbyterian (2/28); allowed just one hit while striking out three batters ... One scoreless inning of relief in 8-1 win over Elon (2/26).

2011 – Medical redshirt after undergoing Tommy John surgery ... Named to SEC Academic Honor Roll.

**2010** — Appeared in 11 games with six starts, compiled a 3-1 record with a 2.43 ERA in 29.2 innings with 32 strikeouts and 18 walks ... Two scoreless innings of relief in 11-6 win over Furman (5/18) ... Picked up a win with five no-hit innings in 17-4 win over Wofford (5/11) ... No-decision at Georgia Southern, went 3.2 innings and allowed two runs on six hits with two strikeouts and two walks in 8-5 win (3/23) ... Pitched six scoreless innings and won second game of the season allowing just four hits and striking out six batters in 15-0 win at Furman (3/16) ... Earned first win of the season hurling five scoreless innings of work allowing just one infield hit while striking out seven in 15-0 win vs. Presbyterian (3/3) ... Pitched two scoreless innings of relief and allowed just one hit while striking out four in 10-3 win over Duquesne (2/19) ... **Named to SEC Academic Honor Roll**.

**2009 – Named to SEC All-Freshman Team** ... Appeared in 16 games with 13 starts, finished the year with a 4-5 record with a 5.33 ERA in 82.2 innings pitched with 76 strikeouts to 41 walks ... Quality start in loss vs. LSU at SEC Tournament, allowed just two runs on five hits in six innings of work (5/22) ... Earned win vs. Georgia hurling 6.1 innings and allowing one run, unearned, on three hits with a career-high 11 strikeouts in 7-4 victory (5/15) ... Picked up win vs. Vanderbilt, allowed five runs on six hits in 7.1 innings of work with five strikeouts and three walks (5/2) ... Hurled first career complete game in 8-1 win at 0le Miss, allowed just one run on eight hits, struck out eight batters (4/11) ... Hurled 8.1 innings, allowed just one run on four hits in 9-1 victory over Arkansas (4/4), struck out career-high 9 batters ... Had 5.2 innings of work at Kentucky (3/28), limited Wildcats to one run on four hits ... 5.2 innings of relief allowing four runs on seven hits with six strikeouts in 10-3 loss to Mississippi State (3/14) ... Started against Duquesne (2/22) and went four-plus innings allowing one run on two hits with four strikeouts and four walks in 8-4 victory ... **Named to 2009 SEC Freshmen Academic Honor Roll**.

			RFI	HFI	2'S F	ITCI	HING	STA	ТРІТ	ICS.			
	W	L		G			SV			R	ER	ВВ	so
2009	4	5	5.33	16	13	1	0	82.2	81	52	49	41	76
2010	3	1	2.43	11	6	0	0	29.2	18	10	8	18	32
2012	4	2	2.17	18	2	0	2	29.0	21	7	7	13	34
Totals	11	8	4.08	45	21	1	2	141.1	120	69	64	72	142

#### **BELCHER'S SINGLE GAME HIGHS**

Category	Career High	Season High
	9.0, at Ole Miss (4/11/09)	
Strikeouts	11, vs. Georgia (5/15/09)	7, vs. The Citadel (4/10)





#### #4 CONNOR BRIGHT INF - Fr. - 5-9, 165 (Mt. Pleasant, S.C.)

**2012** – RBI double, his first extra base hit of the season, in the 4-3 win over Clemson (6/2) ... Career day going 3-for-4 with two runs and three RBI in 12-5 win over Auburn (4/20) ... 2-for-4 with a run scored in 4-3 loss to College of Charleston (4/17) ... 1-for-2 and scored game-winning run in 2-1 win vs. Tennessee (4/7) ... 1-for-1 with a run scored in 8-5 win at Furman (3/20) ...1-for-4 with a run scored in 4-3 loss at Kentucky (3/16) ... 1-for-3 with a RBI in the 2-1 win over Princeton (3/9) ... First start at shortstop, went 1-for-3 with two RBI in 8-1 win over UNC Asheville (3/7) ... Key RBI single in the top of the 11th inning in 3-2 win vs. Clemson in Charleston (3/2) ... Made first career start in game two of doubleheader against VMI and went 1-for-4 with a RBI and a run scored (2/18).

**HIGH SCHOOL** – 2010 & 2011 South Carolina AAAA All-State ... 2011 SC/NC Select All-Star Game ... 2011 *Charleston Post & Courier* Lowcountry Player of the Year ... Rated No. 4 shortstop in the state of South Carolina and No. 22 best high school prospect by *Diamond Prospects* ... Hit .485 his senior season in 2011 with seven HR as well as 10 doubles ... Hit .495 his junior season in 2010 with four HR and 31 RBI at Wando HS ... Played on Diamond Devils AAU team.

			BR	IGH	T'S F	IITTI	NG :	STAT	IST	CS				
2012	<b>G</b> 30	<b>AB</b> 72						<b>RBI</b> 9		<b>AVG</b> .236		<b>A</b> 21	_	<b>FLD</b> .969
			BR	IGH1	r's s	INGI	E G	AME	HIG	HS				
At-Bats	Category         Career High           At-Bats         5, vs. Princeton (3/10/12)													
Runs Hits Double										3, at	Aubu	rn (4	1/20/	/12)
Triples . Home F														N/A
Runs B														

#### #32 ETHAN CARTER RHP - Jr. - 6-4, 225 (Newport News, Va.)

**2012** – Hurled 1.1 scoreless innings of relief with just one hit allowed in 6-5 loss vs. Clemson (3/4) ... Struck out one batter in 0.1 scoreless innings of work in 3-2 win over Clemson in Charleston (3/2) ... Hurled 2.1 hitless innings of relief with two strikeouts and just one walk in 2-1 victory over Presbyterian (2/28) ... Two perfect innings of relief with one strikeout in 6-0 win over Elon (2/26) ... Hurled four scoreless innings of relief and earned first win of the season vs. VMI allowing only two hits and striking out six for the afternoon in the 3-2 win over the Keydets (2/18).

**JUNIOR COLLEGE** – Attended Louisburg College in 2011 and compiled a 9-3 record with a 1.75 ERA in 77 innings pitched ... Struck out 78 batters and walked only nine with also just 59 hits allowed.

**2010** — Picked up a win in the NCAA Super Regional vs. Coastal Carolina (6/13), allowed one run on two hits in 1.1 innings with a strikeout and a walk in the 10-9 victory ... One perfect inning of relief in 3-0 loss to Ole Miss at SEC Tournament (5/26) ... Struck out career-high four batters and allowed four runs on five hits in two innings in a 20-15 win over Alabama (5/2) ... Picked up win with two scoreless innings of relief and three strikeouts in 8-7 win at Georgia (4/25) ... Hurled one scoreless inning of relief with a pair of strikeouts to earn second save of the season in 4-2 win over USC Upstate (4/21) ... Career high 2.1 scoreless innings of relief with a pair of strikeouts in 9-5 win vs. Ole Miss (4/17) ... Hurled 1.1 perfect innings of relief with a pair of strikeouts in 10-4 win at The Citadel (4/14) ... Pitched 0.2 scoreless innings of relief in 3-2 win at Vanderbilt (4/9) ... One perfect inning of relief with a strikeout in 14-2 win over Mississippi State (4/4) ... One perfect inning of relief with a strikeout in 10-1 win over The Citadel (3/30) ... Pitched 1.1 scoreless innings with a pair of strikeouts

in 11-5 win at Auburn (3/26) ... Pitched 0.2 scoreless innings in 8-5 win at Georgia Southern (3/23) ... Earned first career win with 1.1 perfect innings of relief with two strikeouts in 4-2 win over Tennessee (3/19) ... Hurled 1.1 scoreless innings of relief with three strikeouts in 8-3 win over Davidson (3/17) ... Pitched two innings of relief and allowed two runs, one earned, on two hits in 8-4 win over Brown (3/13) ... Hurled 1.1 scoreless innings of relief with three strikeouts in 12-4 win over Valparaiso (3/9) ... Hurled one scoreless inning of relief in 15-0 win vs. Presbyterian (3/3) ... Pitched one scoreless inning of relief with a strikeout in 13-3 win over Duquesne (2/20).

	CART	ER	'S SO	UTH	I CAI	ROLI	NA F	PITCH	IING	STA	TIST	ICS	
	W	L	ERA	G	GS	CG	SV	IP	Н	R	ER	ВВ	SO
2010	3		5.46					28.0	25	18	17		30
2012	1	0	0.00	5	0	0	0	10.0	3	0	0	2	10
Totals	4	0	4.03	29	0	0	2	38.0	28	18	17	11	40
	CAR	ΓEF	l'S S(	OUT	H CA	ROL	INA	SING	LE G	AME	HIG	HS	

#### #24 BRISON CELEK 1B/OF - SO. - 6-0, 225 (Charleston, S.C.)

**2012** – Key double in eighth inning of 7-6 win over Mississippi State (4/13) ... 2-for-4 with a double and a run scored in 7-0 win at College of Charleston (4/4) ... 2-for-5 with a RBI single in 6-4 win over Vanderbilt (4/1) ... Two-run double with bases loaded in 8-3 win over Vanderbilt (3/30) ... 1-for-3 with a RBI double and run scored in 7-3 win at The Citadel (3/27) ... 2-for-4 with a RBI double in 8-2 loss to Florida as starting designated hitter (3/23) ... 1-for-2 in 6-1 win over Princeton (3/10) ... First start of the season at first base in 2-1 win vs. Presbyterian (2/28) ... Pinch-hit single, his first career hit, in 13-1 win over VMI (2/18).

2011 - Redshirt season.

**2010** – Played in nine games with one start ... Eight official at-bats with two runs scored ... Made first career start in opener vs. Duquesne at designated hitter, scored a run in the 10-3 win (2/19).

			CE	LEK	'S H	ITTII	NG S	TATI	STI	CS				
	G A	В	R	Н	2B	3B	HR	RBI	SB	AVG	P0	Α	Ε	FLD
			2			0		0	0	.000		0	0	.000
2012 2	8 5	57	3	13	5	0	0	8	0	.228	0	0	0	.000
Totals 3	7 6	5	5	13	5	0	0	8	0	.200	0	0	0	.000
At-Bats Runs 1, Hits Doubles1, Triples Home Run	five tir 2, tw four tir	nes, las vice, las nes, las	t at C t at C t at C	College College College	of Cha of Cha of Cha	rleston rleston rleston	(4/4/1 (4/4/1 (4/4/1	2) . 1, th 2) 12) /A	nree time 2, twic 1, five ti	es, last at C ce, last at C mes, last v	College of College of S. Missis	Char Char Sippi	lestor lestor State	(4/4) (4/4) (4/13) N/A





## #8 TJ COSTEN INF - Fr. - 5-9, 170 (Virginia Beach, Va.)

**2012** — Scored game-tying run in 5-4 win over Clemson (6/2) ... 1-for-3 with a run scored in 7-6 loss at Arkansas (5/5) ... 1-for-3 as leadoff hitter in 9-1 win over Alabama (4/28) ... 1-for-1 with double and scored game-winning run in ninth inning of 12-11 win over Alabama (4/27) ... 2-for-3 with a double in 2-1 win vs. Tennessee (4/7) ... 2-for-5 with a run scored in 8-5 win at Furman (3/20) ... 1-for-3 in 6-3 loss at Kentucky (3/18) ... 1-for-3 with a double and a walk in the 6-5 loss at Clemson (3/4) ... First career triple and scored a run in the 2-1 win over Presbyterian (2/28) ... First career start in left field in 6-0 win over Elon, went 1-for-3 with a run scored (2/26) ... Two-run homer in 13-1 win over VMI (2/18) ... Made first career start at second base in 3-2 win over VMI (2/18).

HIGH SCHOOL – 2011 MLB Draft Selection (22nd round/Texas Rangers) ... Rated No. 62 best high school prospect in the nation and No. 2 best high school prospect in state of Virginia by *Perfect Game USA* ... Rated No. 3 best high school prospect in state of Virginia by *Baseball America* ... Rated No. 12 best overall second baseman prospect for 2011 MLB Draft by DiamondScape Scouting ... Hit .468 his senior season at First Colonial HS; also stole 14 bases ... Hit .389 his junior season at First Colonial HS ... Clocked at 6.62 in 60-yard dash ... 2011 Mid Atlantic All-Region Team by the National High School Baseball Coaches Association ... 2010 *Perfect Game USA* Preseason Underclassmen All-America team ... Named one of the Top 15 standouts at 2010 East Coast Professional Showcase by *Baseball America* ... Played on Richmond Braves AAU team ... Also played on Diamond Devils AAU team that won 2010 WWBA 17U National Championship.

G AB         R H         2B         3B HR         RBI         SB AVG         PO A E           2012         34         50         12         14         4         1         1         2         1         .280         9         3         1    Category	
Category         Career H           At-Bats         5, at Furman (3/20/ Runs           Runs         2, vs. VMI (2/18/ Hits           List         2, twice, last vs. Tennessee (4/7/	<b>FLD</b> .923
At-Bats       5, at Furman (3/20/Runs         Runs       2, vs. VMI (2/18/Hits         Hits       2, twice, last vs. Tennessee (4/7/Runs)	
Hits	igh
Hits	12) 12)
Doubles 1 four times lost at Arkenses (E/A)	12)
Doubles	12)
Triples	
Home Runs	12)

#### #20 LB DANTZLER INF - Fr. - 5-11, 205 (Winter Haven, Fla.)

**2012 – NCAA Regional All-Tournament Team ...** Walk-off RBI single in 5-4 win over Clemson in NCAA Regional (6/2) ... 2-for-4 with a run scored in 5-3 win over Auburn at SEC Tournament (5/24) ... 2-for-5 in 3-2 loss to Vanderbilt at SEC Tournament (5/23) ... Two-run double in 6-5 loss at Georgia (5/12) ... Solo home run in 3-0 win at Georgia (5/11) ... 2-for-4 with a double, two runs scored and a RBI in the 8-6 win at Arkansas (5/4) ... Solo home run and a sacrifice fly in the 9-1 win over Alabama (4/28) ... 2-for-4 with two doubles in the 12-11 win over Alabama (4/27) ... 5-for-13 in Auburn series with a pair of homers and five RBI ... 3-for-5 with a homer, three runs and a pair of RBI in 11-7 win at Auburn (4/22) ... Two-run homer in 5-3 win at Auburn (4/21) ... 2-for-5 with a RBI double in 4-3 loss to College of Charleston (4/17) ... 2-for-3 with two RBI in 5-3 win over Mississippi State (4/14) ... Two-run single in 7-6 win over Mississippi State (4/13) ... Game-winning RBI single in 2-1 win vs. Tennessee (4/7) ... Drove in two runs in the 7-0 win at College of Charleston (4/4) ... 2-for-6 with three RBI including a solo home run in 6-4 win over Vanderbilt (4/1) ... Solo home run in 5-4 loss to Florida (3/24) ... 2-for-4 with a RBI double in 6-3 loss at Kentucky (3/18) ... 1-for-2 with a run scored in 4-3 loss at Kentucky (3/16) ... 2-for-4 with three runs scored in 6-4 win over Appalachian State (3/14) ... 2-for-4 with a RBI and a run scored in 5-2 win over Charleston Southern (3/13) ... 3-for-5 with two runs scored and two RBI in 8-1 win over UNC Asheville (3/7), season-highs for at bats, runs and

hits ... 2-for-5 with his team-leading third homer in the 9-6 win vs. Clemson (3/3) ... Three-run homer in first inning of 6-0 win over Elon (2/26) ... 4-for-11 in VMI series with a double, homer, and five RBI ... Three-run homer and a sacrifice fly in 13-1 win over VMI (2/18) ... Game-winning RBI single in the bottom of the eighth inning in the 2-1 win over VMI (2/17).

**JUNIOR COLLEGE** – 2011 New England Collegiate Baseball League All-Star; starting second baseman for the East Division representing his summer team, the Laconia Muskrats ... 2011 NJCAA honorable mention All-American ... 2011 FCSAA All-State first-team honors ... 2011 Suncoast Conference Player of the Year ... Was the third best hitter in the FCSAA in 2011 with a .415 batting average (88-for-212) with 50 RBI ... 2010 MVP of the Florida Collegiate Summer League with the Winter Park Diamond Dogs ... Helped lead SCF to 2010 FCSAA state championship and the 2010 NJCAA World Series.

#### DANTZLER'S HITTING STATISTICS

 G
 AB
 R
 H
 2B
 3B
 HR
 RBI
 SB
 AVG
 PO
 A
 E
 FLD

 2012
 60
 231
 32
 60
 12
 0
 9
 44
 0
 .260
 45 114
 4
 .975

#### **DANTZLER'S SINGLE GAME HIGHS**

Category	
At-Bats	
Runs	
Hits	
Doubles	
Triples	N/A 1, nine times, last at Georgia (5/11/12)
Home Runs	
Runs Batted In	





**#3 TANNER ENGLISH** 

**#23 VINCE FIORI** LHP - 5-11, 170 (Ramsey, N.J.)

OF - Fr. - 5-7, 160 (Murrells Inlet, S.C.)

2012 - Leads the Gamecocks in multi-hit games with 21 on the year ... SEC All-Freshman Team ... 2-for-4 with a double and a run scored in the 4-3 win over Clemson in the NCAA Regional (6/3) ... 1-for-4 with a triple and two RBI in the 7-0 win over Manhattan in the NCAA Regional (6/1) ... 2-for-4 with a two-run single in 3-2 loss to Vanderbilt at SEC Tournament (5/23) ... 1-for-3 with a run scored in 5-4 win over LSU (5/18), also had an assist from the outfield ... Tied season-high in hits with 4-for-5 day with two runs scored in 6-5 loss at Georgia (5/12) ... 2-for-3 with career-high three RBI in the 10-7 win at Arkansas (5/6) ... 2-for-3 with a run scored and two stolen bases in the 2-1 win over Davidson (5/2) ... Scored two runs and stole a base in the 9-1 win over Alabama (4/28) ... 2-for-4 with a triple and two runs scored in the 12-11 win over Alabama (4/27) ... Season-high four hits with a 4-for-5 day at the plate in 11-7 win at Auburn, scored one run, drove in one run and stole two bases (4/22) ... Two-run single in 4-3 loss to College of Charleston (4/17) ... 1-for-3 with a run scored in 6-4 win over Mississippi State (4/15) ... 3-for-4 with a triple, two runs scored and a RBI in 5-3 win over Mississippi State (4/14) ... 3-for-3 with a run scored in 8-0 win over The Citadel (4/10) ... 2-for-4 with a RBI in 12-4 loss at Vanderbilt (3/31) ... 2-for-5 with a run scored in 8-3 win at Vanderbilt (3/30) ... 2-for-3 with two runs scored and a double in the 7-3 win over The Citadel (3/27) ... 2-for-4 with a run scored in the 9-3 win vs. Florida (3/22) ... 2-for-4 in 5-4 loss vs. Wofford (3/21) ... 2-for-5 with a run scored in 8-5 win at Furman (3/20) ... 2-for-4 with a run scored in 6-3 loss at Kentucky (3/18) ... Season-high three hits and one also one run scored in 5-2 win over Charleston Southern (3/13) ... 2-for-4 with two runs scored in 8-1 win over UNC Asheville (3/7) ... 2-for-4 with a stolen base, run scored and a RBI in the 9-6 win over Clemson (3/3) ... 4-for-10 in the Elon series ... Two-run triple and a run scored in 6-0 win over Elon (2/26) ... Factored in all three wins in the VMI series as starting left fielder ... Scored two runs and drove in another in 13-1 win over VMI (2/18) ... RBI single in 3-2 win over VMI (2/18) ... 2-for-3 in 2-1 win over VMI on Opening Day (2/17).

HIGH SCHOOL - 2011 MLB Draft Selection (13th round/Tampa Bay Rays) ... 2011 South Carolina AAA All-State ... 2011 SC/NC Select All-Star Game ... Helped lead St. James HS to Class AAA state championship ... Rated No. 50 best high school prospect in the nation and No. 3 best high school prospect in state of South Carolina by Perfect Game USA ... Rated No. 3 best high school prospect in the state of South Carolina by Baseball America ... Rated No. 1 outfielder in state of South Carolina and No. 5 best high school prospect in state of South Carolina by *Diamond Prospects* ... Hit .412 his senior season with seven HR and 23 RBI; also stole 28 bases.

### ENGLISH'S HITTING STATISTICS 3B HR RBI SB AVG PO A E FLD

#### G AB 2012 60 215 21 .307 110 5 1 .991 66 4 4 0 9

**ENGLISH'S SINGLE GAME HIGHS** 

Category	Career High
At-Bats	
Runs	
Hits	4, twice, last at Georgia (5/12/12)
Doubles	
Triples	
Home Runs	N/A
	3. at Arkansas (5/6/12)

**2012** – Retired lone batter he faced in 6-0 win vs. Elon (2/26).

HIGH SCHOOL - 2011 Rawlings Northeast Region Honorable Mention ... 2010 Rawlings Underclass Honorable Mention All-American.

#### FIORI'S SOUTH CAROLINA PITCHING STATISTICS L ERA G GS CG SV ΙP R ER ВВ SO 2012 0 13.50 0 0 0 0.2 FIORI'S SOUTH CAROLINA SINGLE GAME HIGHS

**#21 GRAYSON GREINER** C - Fr. - 6-5, 210 (Columbia, S.C.)

2012 - Named to 2012 USA Baseball Collegiate National Team ... SEC All-Freshman Team ... 2-for-5 with two runs scored and a double in 5-3 win over Auburn at SEC Tournament (5/24) ... 1-for-4 with run scored in 5-4 win over LSU (5/18) ... First triple of the year and a run scored in 3-0 win at Gerogia (5/12) ... Strong series at Arkansas, caught all 28 innings and threw out five runners over the course of the weekend trying to steal ... Two-run single in 10-7 win at Arkansas (5/6) ... Drove in four runs in the 8-6 win at Arkansas with a two-run homer, sac fly and a RBI single (5/4) ... 2-for-5 with a double, two runs scored and a RBI in 9-1 win over Alabama (4/28) ... Tied season-high in hits and RBI with 3-for-5 day at the plate with two runs scored, a double, a homer and four RBI in the 12-11 win over Alabama (4/27) ... 1-for-4 with two runs and a RBI in 11-7 win at Auburn (4/22) ... 3-for-3 with two runs scored and two RBI in 12-5 win at Auburn (4/20) ... Named SEC Freshman of the Week after a a key solo home run that jumpstarted a four-run rally in the bottom of the eighth as the Gamecocks came from behind to defeat MSU 7-6 ... Greiner collected three hits over the weekend with a pair of doubles and the home run ... He also scored two runs ... 1-for-1 with a double and run scored in 6-4 win over Mississippi State (4/15) ... 2-for-4 with a double and a solo home run in 7-6 win over Mississippi State (4/13) ... **Grand slam home run in 8-0 win over The** Citadel (4/10) ... 2-for-4 with two doubles in 5-4 loss to Tennessee (4/6) ... Two-out RBI single in 6-3 loss at Kentucky (3/18) ... Pinch-hit two-run single in the 5-2 win over Charleston Southern (3/13) ... Sacrifice fly RBI in 3-1 win vs. Princeton (3/11) ... 2-for-3 with a pair of homers, a couple runs scored and career-high four RBI in the 6-5 loss at Clemson (3/4) ... 2-for-4 with a RBI in 8-1 win over Elon (2/24) ... Hit .400 (4-for-10) in VMI series with a double and a run scored ... One of three players to post two multi-hit games for the VMI series...Threw out the only runner that tried to steal a base on him for the weekend in his two starts behind the plate.

**HIGH SCHOOL** – Rated No. 112 best high school prospect in the nation and No. 5 best high school prospect in state of South Carolina by Perfect Game USA ... Rated No. 5 best high school prospect in state of South Carolina by Baseball America ... Rated No. 1 catcher in the state of South Carolina No. 6 best high school prospect in state of South Carolina by Diamond Prospects ... 2009, 2010 & 2011 South Carolina AAAA All-State ... 4A Player of the Year by *The State Newspaper* ... 2011 SC/NC Select All-Star Game ... Hit .442 (38-for-86) his junior season in 2010 with nine HR and 39 RBI; also hit .420 as a sophomore in 2009.





#### **GREINER'S HITTING STATISTICS**

 G
 AB
 R
 H
 2B
 3B
 HR
 RBI
 SB
 AVG
 PO
 A
 E
 FLD

 2012
 55
 174
 25
 41
 12
 1
 6
 31
 0
 .236
 336
 31
 1
 .997

#### **GREINER'S SINGLE GAME HIGHS**

Category	
Λι-υαιδ	
Hits	3, twice, last vs. Alabama (4/28/12)
Doubles	2, vs. Tennessee (4/6/12)
Triples	
Home Runs	2, at Clemson (3/4/12)
Runs Batted In	4, four times, last at Arkansas (5/4/12)

## #5 PATRICK HARRINGTON OF/C - Fr. - 5-9, 195 (Virginia Beach, Va.)

**2012** – Pinch-runner in first appearance of the season and scored one run in the 3-2 victory vs. Clemson in Charleston (3/2).

**2011** – Made three appearances with one start, suffered through injury and received medical redshirt ... First career start in 4-1 win over Kentucky; drew a walk in the contest (4/3) ... Tallied a walk in 17-8 win over Rhode Island (3/23) ... Made first career appearance in 24-4 win over College of Charleston (3/22) ... Named to SEC First-Year Academic Honor Roll.

## HARRINGTON'S HITTING STATISTICS

	G	AB	R	Н	2B	3B	HR	RBI	SB	AVG	P0	Α	Ε	FLD
2011	3	3	0	0	0	0	0	0	0	.000	0	0	0	.000
2012	2	0	1	0	0	0	0	0	0	.000	0	0	0	.000
Totals	5	3	1	0	0	0	0	0	0	.000	0	0	0	.000

### HARRINGTON'S SINGLE GAME HIGHS

Category	Career High
At-Bats	2, vs. Kentucky (4/3/11)
Runs	1, vs. Clemson (3/2/12)
Hits	N/A
Doubles	N/A
Triples	N/A
Home Runs	N/A
Runs Batted In	N/A

#### #44 COLBY HOLMES RHP - Jr. - 5-11, 200 (Conway, S.C.)

**2012 – NCAA Regional All-Tournament Team ...** Carried a no-hitter into the 8th inning and finished with eight scoreless innings with just one hit allowed and careerhigh nine strikeouts to earn victory in 7-0 win over Manhattan (6/1) ... Quality start despite no-decision in 3-2 loss to LSU (5/19); worked 6.2 innings and allowed one run, unearned, on four hits with no walks and three strikeouts ... Improved to 6-0 with victory in 11-7 win at Auburn (4/22); allowed four runs on nine hits in five innings with two walks and matched career-high with seven strikeouts ... Season-high 8.1 innings and allowed four runs on eight hits with no walks and three strikeouts to pick up win in 6-4 victory over Mississippi State (4/15) ... Seveninnings pitched and tied season-high with six strikeouts to improve to 4-0 on the year in 6-1 win vs. Tennessee (4/8); allowed jut one run on four hits and did not walk a batter ... Worked 4.2 innings and allowed three runs, two earned on three hits with one walk and one strikeout in 6-4 win over Vanderbilt (4/1) ... Earned third win of the season with five scoreless innings allowing just four hits and striking out six in 3-1 win vs. Princeton (3/11) ... Improved to 2-0 with 5.2 scoreless innings with just three hits allowed and three walks while striking out

six in 6-0 win over Elon ... Won first start of the season hurling five scoreless frames of one-hit ball and striking out six in 13-1 win over VMI (2/18).

2011 - Compiled a 7-3 record with a 3.69 ERA in 18 games with 13 starts; struck out 77 batters with 21 walks in 85.1 innings pitched ... Key start in 7-1 win over Virginia in College World Series as he allowed just one run on four hits in 4.1 innings with seven strikeouts, to tie a career-high and just one walk allowed (6/21) ... Won seventh game of the season with solid 6.2 innings of work allowing four runs on seven hits with three strikeouts and a walk in 11-5 win over Stetson (6/4) ... Won sixth game of the season with 6.2 innings of work allowing just one run on four hits with five strikeouts in 3-2 win at Alabama that clinched SEC championship (5/21) ... Named SEC Pitcher of the Week for second time this year after going 8.2 innings and allowing one run on six hits with seven strikeouts in 7-1 win over Arkansas to clinch series ... 1.2 perfect innings with a strikeout in 11-1 win over Charleston Southern (5/11) ... Worked 7.1 innings to earn the win in 10-2 victory over Auburn (4/30): allowed just two runs on four hits with seven strikeouts ... No-decision in 5-3 loss at Mississippi State (4/23); allowed three runs, two earned on five hits with six strikeouts ... Earned SEC Pitcher of the Week after seven-plus innings, scoreless, allowed just three hits and struck out seven batters to pick up win in 2-0 win over Tennessee (4/8) ... First SEC start in 4-3 win over Kentucky (4/2); no-decision with five-plus innings, allowed two runs on seven hits with four strikeouts ... Key relief outing in 4-3 win at Florida (3/27); three scoreless innings with just one hit allowed and two strikeouts ... Six-plus innings with six strikeouts as he earned win in 24-4 victory over College of Charleston (3/22); allowed three runs on five hits with two walks ... Worked 5.1 innings, allowed two runs on one hit with four strikeouts and three walks to earn victory in 8-4 win over Wofford (3/16) ... Worked three relief innings in 14-1 win over Furman (3/1); allowed one run, unearned, on two hits with three strikeouts.

**2010** — Appeared in 11 games with six starts, compiled a 2-0 record with a 5.33 ERA ... Hurled 27 innings, struck out 27 batters with 16 walks allowed ... Improved to 2-0 with five-plus inning effort in 6-3 win over Coll. of Charleston, allowed two runs on four hits with four strikeouts and three walks (4/7) ... Earned first career win with five innings of work, allowed just one run on five hits with four strikeouts and a walk in 10-1 victory over The Citadel (3/30) ... First career start in 8-3 win over Davidson, allowed two runs, both unearned, on three hits with six strikeouts and two walks (3/17) ... 0.2 scoreless innings of relief in 6-5 win over Brown (3/14) ... One perfect inning of relief in 15-0 win over Presbyterian (3/3) ... One perfect inning of relief with three strikeouts in 10-3 win over Duquesne (2/19).

## HOLMES' PITCHING STATISTICS

	W	L	ERA	G	GS	CG	SV	ΙP	Η	R	ER	ВВ	SO
2010	2	0	5.33	11	6	0	0	27.0	29	18	16	16	27
2011	7	3	3.69	18	13	0	0	85.1	76	38	35	21	77
2012	7	1	3.00	13	13	0	0	69.0	58	26	23	13	58
Totals	16	4	3.67	42	32	0	0	181.1	163	82	74	50	162

#### **HOLMES' SINGLE GAME HIGHS**

Category	Career High	Season High
• ,	8.2, vs. Arkansas (5/15/11) 8.1, vs.	•
Strikeouts	9, vs. Manhattan (6/1/12)	9, vs. Manhattan (6/1)



#### #27 FORREST KOUMAS RHP - So. - 5-10, 210 (Lugoff, S.C.)

RHP - So. - 5-10, 210 (Lugoff, S.C.)

2012 – No-decision in start vs. LSU, a 5-4 win over the Tigers (5/18); allowed three runs, one earned, on five hits in 4.1 innings with two walks and four strikeouts ...

Season-high 5.1 innings in second start of the year in 10-7 win at Arkansas (5/6):

runs, one earned, on five hits in 4.1 innings with two walks and four strikeouts ... Season-high 5.1 innings in second start of the year in 10-7 win at Arkansas (5/6); did not allow a run and limited Razorbacks to five hits and two walks while striking out four batters ... One hitless inning of relief with a strikeout to earn the win in 2-1 victory over Davidson (5/2) ... 1.2 scoreless innings in 8-5 win at Furman (3/20) ... 1.1 scoreless and hitless innings of relief with one strikeout and one walk in 4-3 loss at Kentucky (3/17) ... 0.2 scoreless innings of relief in the 6-4 win over Appalachian State (3/14) ... 2.1 perfect innings with season-high four strikeouts in 5-2 win over Charleston Southern (3/13) ... Struck out lone batter he faced in 3-1 win vs. Princeton (3/11) ... 1.1 scoreless innings with one strikeout to pick up third save of the year in 6-1 win over Princeton (3/10) ... Worked 2.2 innings and did not allow an earned run to pick up his first win of the year in the 3-2 victory over Clemson (3/2) ... Collected second save of the season recording final out of the 3-2 win over Elon with a strikeout (2/25) ... Notched his first career save with 0.2 scoreless innings on Opening Day in 2-1 win over VMI (2/17).

**2011 – Named to SEC All-Freshman Team** ... Finished the year 6-1 with a 2.96 ERA in 19 games with 12 starts; 73 innings pitched and 63 strikeouts to just 29 walks, opponents hit just .230 against him ... Had a good start in College World Series vs. Florida in game one of the Championship Series; allowed just one run on three hits in 5.2 innings with four strikeouts and one walk in 2-1 win over Florida (6/27) ... Allowed just one run on three hits in four innings before rain delay in 8-2 win over Stetson (6/5) ... Improved to 6-0 with win in 6-3 victory at Alabama (5/20); allowed one run on five hits with five strikeouts and no walks ... Solid start despite no-decision in 6-5 win over Arkansas (5/14); allowed two runs on seven hits in 5.1 innings with six strikeouts and four walks ... Improved to 5-0 with a win vs. Auburn in 7-3 victory (5/1); allowed two runs on four hits in five innings with three strikeouts ... No-decision in 5-3 win vs. Vanderbilt; allowed three runs on five hits in 5.1 innings ... Career-high 7.1 innings and career-high seven strikeouts to pick up win in 2-1 victory at Tennessee; allowed one run on three hits (4/9) ... SEC Co-Freshman of the Week after hurling 6.1 scoreless innings and earning victory in 4-1 win over Kentucky; allowed just two hits and one walk, struck out three batters (4/3) ... Made first career start and had no-decision in 2-1 loss at Florida (3/26); Worked six innings, allowed one run, unearned, on two hits with five strikeouts and two walks ... 3.1 innings of relief and earned win as he struck out six batters and allowed just one run on two hits in 8-3 victory over Georgia (3/20) ... Worked 3.1 innings in 8-3 loss vs. CSU Bakersfield (3/13); allowed three runs, two earned, on five hits with three strikeouts and a walk ... Earned first career win with 2.1 innings of work in 5-4 victory over Clemson (3/8); allowed three runs on three hits with three strikeouts and a walk ... One perfect inning of relief with a strikeout in 14-1 win vs. Furman (3/1) ... One scoreless inning of relief with a strikeout in 9-4 win over Southern Illinois (2/27) ... Hurled two scoreless innings of relief with three strikeouts in 6-0 win over Santa Clara (2/20).

KOUMAS' PITCHING STATISTICS													
	W	L	ERA	G	GS	CG	SV	IP	Н	R	ER	ВВ	SO
2011	6	1	2.96	19	12	0	0	73.0	59	28	24	29	63
2012	2	2	4.56	17	3	0	3	25.2	27	16	13	16	28
Totals	8	3	3.37	36	15	0	3	98.2	86	44	37	45	91

#### **KOUMAS' SINGLE GAME HIGHS**

Category	Career High	Season High
	7.1, at Tennessee (4/9/11)	
Strikeouts	7, at Tennessee (4/9/11)4, th	ree times, last vs. LSU (5/18)

## #19 TANNER LOVICK INF - Jr. - 6-0, 175 (Winterville, N.C.)

**2012** – First career appearance as defensive replacement at second base in ninth inning of 8-1 win over UNC Asheville (3/7).

**JUNIOR COLLEGE** – Hit. 306 (44-for-144) as a sophomore at Pitt CC with a pair of homers and 31 RBI ... Hit .397 (62-for-156) as a freshman at Pitt CC with seven HR, 47 RBI to go along with a .489 on-base percentage ... Helped lead Pitt CC to NJCAA World Series in 2010 as well as an Eastern District championship and a Region X Tournament championship ... Helped lead Pitt CC to 2011 Region X Tournament championship.

	G	AB	R	Н	2B	3B	HR	RBI	SB	AVG	PO	Α	E	FL
2012	1	0	0		0				0	.000	1		_	1.00
			LO	VICK	'S S	INGL	E G	AME	HIG	HS				
Hits														
Hits														N/A
Hits Doubles	 3													
Runs Hits Doubles Triples . Home R	 3													N/A

#### #33 KYLE MARTIN 1B - Fr. - 6-1, 215 (Greenville, S.C.)

**2012** — Key leadoff pinch-hit single in ninth inning of 5-4 win over Clemson in NCAA Regional (6/2) ... 1-for-2 with a run scored in 3-2 loss to Vanderbilt at SEC Tournament (5/24) ... Pinch-hit RBI single in 7-6 loss at Arkansas (5/5) ... Pinch-hit RBI sacrifice fly in 8-6 win at Arkansas (5/4) ... RBI double in 2-1 win over Davidson (5/2) ... Pinch-hit double in 12-4 loss at Vanderbilt (3/31) ... Key pinch-hit two-run single in 9-3 win over Florida (3/22) ... 2-for-3 with a double and run scored in 3-1 win over Princeton (3/11) ... 3-for-4 with a solo home run in 2-1 win over Princeton (3/9) ... 2-for-4 with two runs scored in the 9-6 win vs. Clemson (3/3) ... Pinch-hit single kept alive 11th inning that led to 3-2 victory vs. Clemson in Charleston (3/2) ... 3-for-5 with a double, RBI and two runs scored in 13-1 win over VMI (2/18).

**HIGH SCHOOL** – Played for Southeast that won 2011 Big League World Series championship, 3-for-4 in championship game and winning pitcher in 9-7 win over Latin America, 8-for-21 in entire series with four homers ... 2011 South Carolina AAA All-State ... 2011 SC/NC Select All-Star Game ... Rated No. 472 best high school prospect in the nation and No. 13 best high school prospect in state of South Carolina by *Perfect Game USA* ... Rated No. 2 first baseman in the state of South Carolina and No. 17 best high school prospect in state of South Carolina by *Diamond Prospects*.

#### 

Category	Career High
At-Bats	5, VS. VIVII (2/18/12)
Runs	
Hits	
Doubles	
Triples	N/A
Home Runs	
Runs Batted In	2, vs. Florida (3/22/12)





#31 EVAN MARZILLI OF - Jr. - 5-11, 180 (Cranston, R.I.)

2012 - 2012 MLB Draft Selection (8th round/Arizona Diamondbacks) ... SEC All-Defensive Team ... Tied for South Carolina single-season record for sacrifice flies with eight on the year ... 1-for-4 with a sacrifice fly in 4-3 win over Clemson in the NCAA Regional (6/3) ... 3-for-6 with a run scored in the 5-4 win over Clemson in the NCAA Regional (6/2) ... 1-for-4 with a double and a run scored in 7-2 loss to Florida at SEC Tournament (5/25) ... 2-for-5 with a double, a triple and two runs scored in 3-2 loss to LSU (5/19) ... 1-for-3 with two runs scored in 5-4 win over LSU (5/18) ... 2-for-4 with a RBI single in 3-0 win at Georgia (5/10) ... Three-run homer and four RBI in 7-0 win at Furman (5/7) ... 2-for-4 with game-winning RBI double and two runs scored in 8-6 win over Arkansas in 10 innings (5/4) ... Double and a sac fly in the 2-1 win over Davidson (5/2) ... A sac fly, a stolen base and a run scored in the 9-1 win over Alabama (4/28) ... Sac fly and a run scored in the 12-11 win over Alabama (4/27) ... 2-for-3 with two runs scored and a RBI in 12-5 win at Auburn (4/20) ... 3-for-4 with a triple and two runs scored and a stolen base in 6-4 win over Mississippi State (4/15) ... Sacrifice fly to drive in a run in 6-1 win vs. Tennessee (4/8) ... Reached base in first 31 games this year ... RBI double and a run scored in the 7-0 win at College of Charleston (4/4) ... 2-for-5 with two runs scored in 7-3 win at The Citadel (3/27) ... 3-for-4 with a run scored in the 9-3 win over Florida (3/22) ... 4-for-5 with a three-run homer and four runs scored in 8-5 win at Furman (3/20) ... 2-for-4 with a three-run double and career-high four RBI in 6-4 win over Appalachian State (3/14) ... 1-for-3 with two runs scored in the 6-1 win over Princeton (3/10) ... 3-for-4 with three doubles, tying a single-game record at South Carolina in 2-1 win over Princeton (3/9) ... 2-for-4 with a double and two runs scored in the 8-1 win over UNC Asheville (3/7) ... Diving catch in center field was the final out of the game in the 3-2 win vs. Clemson in Charleston; also threw out a runner trying to score at home plate in the victory and tallied eight putouts ... 2-for-4 with a RBI and a stolen base in the 2-1 win over Presbyterian (2/28) ... Scored two runs in the 8-1 win over Elon (2/24) ... Hit .500 (6-for-12) in the VMI series including a triple, a stolen base, two RBI, and a team-leading three runs scored ... 2-for-4 with at triple, run scored and two RBI In the 13-1 win vs. VMI (2/18) ... 3-for-4 with gamewinning run scored in 2-1 win over VMI (2/17).

**2011 –** Hit .291 (64-for-220) in 65 games with 59 starts, 14 doubles, two triples, three homers and 31 RBI along with 39 runs scored ... Team's second best hitter in conference games with a .349 batting average (29-for-83) in 28 league games ... Named to NCAA Regional All-Tournament Team ... Led off with a solo home run and added a RBI sacrifice fly in 8-2 win over Stetson (6/5) ... 2-for-5 with a double and two runs scored in 11-5 win over Stetson (6/4) ... 2-for-4 with two RBI in 4-2 loss to Georgia (5/27) ... Tied a school record with nine consecutive hits in three games (5/20, **5/21, 5/25)** ... 2-for-2 with two runs scored and two RBI in 7-3 vs. Auburn (5/25) ... Career-high in hits with 4-for-4 day at Alabama with a pair of doubles in 3-2 win vs. Crimson Tide (5/21) ... 3-for-4 with a double, three runs scored and two RBI in 6-3 win vs. Alabama (5/20) ... 1-for-2 with a run scored in 7-1 win over Arkansas (5/15) ... 1-for-3 with two runs scored and two RBI in 11-1 win over Charleston Southern (5/11) ... 2-for-4 with a double and a run scored in 6-1 win at Ole Miss (5/6) ... 3-for-3 with a double, triple and two runs scored in 9-3 win over Wofford (5/4) ... A pair of hits and two RBI in 10-2 win vs. Auburn (4/30) ... 2-for-4 with two runs scored and a two-run homer in 8-2 win at Mississippi State (4/22) ... Two hits and a RBI in 6-4 loss to Vanderbilt (4/16) ... Two hits and a run scored in 3-1 win vs. Vanderbilt (4/15) ... Solo home run and key defensive catch for a double play in 4-0 win at Tennessee (4/7) ... 2-for-5 with a RBI and a run scored in 18-2 win over USC Upstate (4/5) ... Key RBI single in 4-1 win over Kentucky (4/3) ... 2-for-5 with a RBI and a run scored in 17-8 win over Rhode Island (3/23) ... 1-for-2 with a double, two runs scored and two RBI in 24-4 win over College of Charleston (3/22) ... Two-out two-run double in eighth inning of 8-3 win over Georgia (3/20) ... Key RBI single in 5-2 win over CSU Bakersfield (3/12) ... 2-for-5 with a run scored in 6-3 win vs. Clemson (3/4) ... 1-for-1 with a sacrifice fly and two RBI in 6-0 win over Santa Clara (2/20) ... Named to SEC Academic Honor Roll.

**2010** – Played in 65 games with 19 starts and hit .385 (35-for-91) with 30 runs scored, eight doubles, three homers and 12 RBI as well as eight stolen bases ... **Named to** 

College World Series All-Tournament Team ... 2-for-5 in 2-1 win over UCLA in national championship series victory (6/29) ... 2-for-4 with a RBI in 7-1 win over UCLA in national championship series (6/28) ... 1-for-3 with two runs scored in 4-3 win over Clemson at the College World Series (6/26) ... 1-for-2 with a double and two runs scored in 5-1 win over Clemson at the College World Series (6/25) ... 2-for-6 with a double and a run scored in 3-2 win over Oklahoma at the College World Series (6/24) ... 2-for-4 with two runs scored in 11-4 win over Arizona State at College World Series (6/22) ... 1-for-2 with a double and a run scored in 10-9 win over Coastal Carolina in NCAA Super Regional (6/13) ... Named to NCAA Regional All-Tournament Team ... Named to SEC All-Freshman Team ... Career-high three hits with a RBI and two runs scored in 10-2 win over Virginia Tech in NCAA Regional (6/6) ... Pinch-hit two-run single in 9-4 win over The Citadel in NCAA Regional (6/5) ... 2-for-3 with a two-run homer in 9-5 win over Bucknell in NCAA Regional (6/4) ... 1-for-2 in 3-1 loss to Auburn at SEC Tournament (5/27) ... 1-for-1 with a stolen base in 3-0 loss to Ole Miss at SEC Tournament (5/26) ... Hit a solo home run in 2-1 loss at Kentucky (5/7) ... Hit first career home run and tallied two RBI in 20-15 win over Alabama (5/2) ... 2-for-3 with a RBI single in 8-7 win over Georgia (4/25) ... 1-for-2 with a double and a run scored in 10-4 win at The Citadel (4/14) ... 2-for-3 with a double, a RBI and three runs scored in 15-0 win at Furman (3/16) ... 1-for-2 with double and scored game-winning run in 6-5 victory over Brown (3/14) ... 1-for-1 with two runs scored in 7-3 win over Valparaiso (3/10) ... 1-for-1 in 19-6 loss vs. Clemson (3/7) ... 1-for-4 with a run scored in first career start, a 13-3 win over Duguesne (2/20) ... Named to 2010 SEC Freshman Academic Honor Roll.

	MARZILLI'S HITTING STATISTICS													
	G	AB	R	Н	2B	3B	HR	RBI	SB	AVG	P0	Α	Ε	FLD
2010	63	91	30	35	8	0	3	12	8	.385	41	0	3	.932
2011	65	220	39	64	14	2	3	31	6	.291	115	6	3	.976
2012	60	236	50	68	12	3	2	30	12	.288	154	4	1	.994
Totals	Totals 188 547 119 167 34 5 8 73 26 .305 310 10 7 .979													
	MARZILLI'S SINGLE GAME HIGHS													

Category	Career High	Season High
At-Bats	. 6, three times, last vs. Clemson (6/2/12)	6, twice, last vs. Clemson (6/2)
Runs	4, at Furman (3/20/12)	4, at Furman (3/20)
Hits	4, twice, last at Furman (3/20/12)	4, at Furman (3/20)
Doubles	3, vs. Princeton (3/9/12)	
Triples		three times, last vs. LSU (5/19)
Home Runs.	1, eight times, last vs. Furman (5/9/12)	1, twice, last vs. Furman (5/9)
Runs Batted	In4, twice, last vs. Furman (5/9/12)	4, twice, last vs. Furman (5/9)





#26 ADAM MATTHEWS OF - Sr. 6-1, 195 (Lexington, S.C.)

2012 - Captain ... NCAA Regional MVP and All-Tournament Team after hitting .385 with a homer, four runs scored and six RBI in Columbia Regional ... RBI single and a run scored in the 4-3 win over Clemson in the NCAA Regional (6/3) ... 2-for-5 with a two-run homer in the 5-4 win over Clemson in the NCAA Regional (6/2) ... 2-for-4 with two runs scored and three RBI in 7-0 win over Manhattan in the NCAA Regional (6/1) ... 3-for-4 with a run scored and two RBI in 5-3 win over Auburn at SEC Tournament (5/24) ... 2-for-4 with a RBI in 3-2 loss to LSU (5/19) ... 3-for-4 with a RBI double and two stolen bases in 5-4 win over LSU (5/18) ... Threw out two runners at home plate trying to score, had a RBI single and a sacrifice in the 10-7 win at Arkansas (5/6) ... Solo home run in 12-11 win over Alabama (4/27) ... Game-winning solo home run in 1-0 win over Alabama (4/27) ... 2-for-4 with a RBI in 6-4 win over Mississippi State (4/15) ... 2-for-4 with a RBI single in 6-1 win over Tennessee (4/8) ... 1-for-3 with a RBI in 2-1 win over Tennessee (4/7) ... 1-for-3 with a run scored in the 8-3 win at Vanderbilt (3/30) ... 3-for-4 with a two-run homer and two runs scored in the 9-3 win over Florida (3/22) ... 2-for-4 in 6-3 loss at Kentucky (3/18) ... **5-for-12** (.417) for the Clemson series to earn the Tom Price Award as MVP for the Gamecocks ... 2-for-4 with a run scored in the 6-5 loss at Clemson (3/4) ... 2-for-4 with a three-run homer in the 9-6 win over Clemson (3/3)1-for-4 with a run scored in the 3-2 win over Clemson in Charleston (3/2) 2-for-3 with a double and a run scored in 13-1 win over VMI (2/18).

**2011 – 2011 MLB Draft Selection (23rd round/Baltimore Orioles)** ... Played in 34 games with 29 starts; hit .264 (29-for-110) with four doubles, two triples, two homers, 14 RBI and 26 runs scored ... Scored winning run in 3-2 win over Virginia in 13 innings at College World Series (6/24) ... Hampered second half of the season by hamstring injury ... A pair of hits and a RBI in 3-1 win vs. Vanderbilt (4/15) ... 2-for-4 with two doubles and two runs scored in 4-3 win over Florida (3/27) ... 3-for-6 with three runs scored, a pair of homer and career-high eight RBI in the 24-4 win over College of Charleston (3/22) ... 3-for-3 with two runs scored and a RBI in 8-3 win over Georgia (3/20) ... 2-for-4 with a triple and a run scored in the 2-1 win over Georgia (3/19) ... 2-for-3 in 8-4 win over Wofford (3/16) ... 2-for-4 with a stolen base and two runs scored in 4-0 win over Southern Illinois (2/26) ... 4-for-10 in the Santa Clara series with a team-high five runs scored, also had an assist from the outfield ... 2-for-4 with two runs scored in 6-0 win over Santa Clara (2/20) ... 1-for-2 and tied career-high with three runs scored in 12-5 win over Santa Clara (2/18) ... **Named to SEC Academic Honor Roll.** 

2010 - 2-for-5 with two RBI and a run scored in 10-9 win over Coastal Carolina in NCAA Super Regional (6/13) ... 2-for-3 with two runs scored in 9-5 win over Bucknell in NCAA Regional (6/4) ... Seven hits including a pair of homers in the Florida series ... 3-for-5 with a solo home run, two runs scored, two RBI in 11-6 win over Florida (5/22) ... 3-for-4 with a homer, two runs scored in 5-2 loss to Florida (5/21) ... 3-for-5 with a homer, RBI and two runs scored in 10-2 win over Charleston Southern (5/12) ... 2-for-3 with a double and a run scored in 13-9 win at Kentucky (5/7) ... 2-for-3 with a double, run scored and two RBI in 20-15 win over Alabama (5/2) ... Homered and drove in two runs in 11-4 win over Georgia (4/23) ... Hit a solo home run in 5-4 loss to Ole Miss (4/18) ... 2-for-4 in 9-5 win over Ole Miss (4/17) ... 2-for-3 with a double in 3-2 win at Vanderbilt (4/9) ... 3-for-3 with a run scored and a three-run homer in 11-5 win at Auburn (3/26) ... 2-for-3 with a double and two runs scored in 8-5 win at Georgia Southern (3/23) ... 2-for-3 with a double in 6-5 win over Brown (3/14) ... 2-for-3 with a double, RBI and a run scored in 10-7 win over Brown (3/13) ... 1-for-4 with a double and two RBI in 8-4 win over Brown (3/13) ... 1-for-4 with a two-run triple in 4-3 loss at East Carolina (2/27) ... 2-for-5 in 6-2 win at East Carolina (2/26) ... Key solo home run and two RBI in 5-3 win over Duquesne (2/21) ... 1-for-4 with a run scored and a RBI in 10-3 win over Duguesne (2/19).

**2009** – 4-for-5 with a pair of homers, two RBI and three runs scored in 12-2 win over East Carolina in NCAA Regional (5/30) ... Three-run homer in 9-5 win over Alabama at SEC Tournament (5/20) ... 2-for-4 with three runs scored and a homer in 20-6 win over College of Charleston (4/14) ... Key pinch-hit single to start up rally in ninth inning of 7-6 win over Clemson (4/7) ... 2-for-2 with a run scored, two RBI and an inside the park

home run in 9-1 win over Arkansas (4/4) ... Pinch-hit double in 15-0 win at Furman (3/18) ... Doubled, had one run scored and one RBI in 6-0 win vs. Davidson (3/17) ... First career triple in 15-8 win over Long Beach State (3/6) ... First career start vs. Charleston Southern (3/4), went 1-for-3 with a run scored ... Made first appearance in season opener vs. Duquesne (2/21), walked in only plate appearance.

			MA	TTHE	WS'	HITT	ΓING	STA	TIS	TICS				
	G	AB	R	Н	2B	3B	HR	RBI	SB	AVG	P0	Α	Ε	FLD
2009	36	69	19	20	3	1	5	17	4	.290	18	0	0	1.000
2010	64	189	30	58	12	2	7	31	7	.307	56	0	3	.949
2011	34	110	26	29	4		2		4	.264	31	1	2	.941
2012	57	195	26	47	5	0	5	25	7	.241	102	4	3	.972
Totals	191	553	101	154	24	5	19	87	22	.278	207	5	8	.964
MATTHEWS' SINGLE GAME HIGHS														
Catego	CategorySeason High													
At-Bats														

Runs ..... 3, four times, last vs. College of Charleston (3/22/11) 2, three times, last vs. Manhattan (6/1)

#34 JORDAN MONTGOMERY LHP - Fr. - 6-3, 215 (Sumter, S.C.)

2012 - NCAA Regional All-Tournament Team ... Earned win after 6.2 innings of work alloing two runs on five hits with one walk and six strikeouts in 4-3 win over Clemson in NCAA Regional (6/3) ... Quality start despite no-decision in 3-2 loss vs. Vanderbilt at SEC Tournament; allowed one run on two hits with two walks and five strikeouts in five innings of work (5/23) ... Improved to 4-0 with win in 5-3 victory at Auburn (4/21); allowed two runs on six hits in 5.1 innings with one walk and one strikeout ... Improved to 3-0 with win in 5-3 victory over Mississippi State (4/14); allowed one run on five hits in 6.1 innings with two walks and four strikeouts ... SEC Freshman of the Week after hurling career-high eight innings in first SEC start and allowing just one run on three hits while walking none and striking out seven in 2-1 win over Tennessee (4/7) ... Improved to 2-0 with two scoreless innings of relief with just two hits allowed, one walk and three strikeouts in 6-4 win over Vanderbilt in 13 innings (4/1) ... First career win in 7-3 victory at The Citadel (3/27); allowed one run on three hits in season-high 5.2 innings with no walks and four strikeouts ... Career-high eight strikeouts in 4.2 innings with just two runs allowed on five hits in 8-5 win over Furman (3/20) ... 4.2 innings in second start and allowed four runs on four hits in 6-4 win over Appalachian State (3/14); recovered from tough first inning, to retire 10 in a row before giving way to the bullpen ... First career start in 2-1 win over Presbyterian (2/28); no-decision after going four innings and allowing one run on four hits with a strikeout ... Threw one scoreless inning allowing one hit and striking out one in the Gamecocks 13-1 victory over VMI (2/18).

HIGH SCHOOL – 2011 All-USA baseball squad by *USA Today* ... 2011 Gatorade Player of the Year in the state of South Carolina ... Helped lead Sumter HS to 2011 AAAA state championship; was 11-0 on the year with 114 strikeouts in 74.1 innings and a 0.38 ERA ... Pitched seven-inning complete game shutout in state title game; did now allow a run in four victories in state tournament ... 2011 Southeast All-Region Team by the National High School Baseball Coaches Association ... 2010 & 2011 South Carolina AAAA All-State ... 2011 SC/NC Select All-Star Game ... Compiled an 8-2 record his junior season with a 1.20 ERA in 58.1 innings. Finished with 93 strikeouts to just 21 walks. ... Rated No. 2 left-handed pitcher in the state of South Carolina and No. 8 best high school prospect in state of South Carolina by *Diamond Prospects*.





#### MONTGOMERY'S SOUTH CAROLINA PITCHING STATISTICS

W L ERA G GS CG SV IP H R ER BB SO 2012 4.05 14 0 0 66.2 66 34 30

#### MONTGOMERY'S SOUTH CAROLINA SINGLE GAME HIGHS

Category	Career High
Innings Pitched	
Strikeouts	

#### **#35 LOGAN MUNSON** LHP - Sr. - 6-0, 225 (Columbia, S.C.)

**2012** – 0.2 scoreless innings of relief in 7-2 loss to Florida at SEC Tournament (5/25) ... Came on to strike out a batter with the bases loaded in 3-2 loss vs. LSU (5/19) ... Retired Ione batter he faced in 5-2 loss to LSU (5/18) ... One perfect inning of relief in 6-5 loss at Georgia (5/11) ... Retired lone batter he faced in 5-4 loss at Francis Marion (4/11) ... 0.2 scoreless innings in 6-3 loss at Kentucky (3/18) ... 1.1 scoreless innings with two strikeouts in 8-1 win over UNC Asheville (3/7).

**2011** – 11 relief appearances with seven innings pitched and five strikeouts ... Seasonhigh two scoreless innings with a strikeout in 18-2 win over USC Upstate (4/5) ... One inning of relief with two runs allowed, one earned, on one hit with two strikeouts and a walk in 17-8 win over Rhode Island (3/23) ... Retired lone batter he faced in 8-4 win over Wofford (3/16) ... Went 0.2 innings and allowed one run on two hits in 8-3 loss to CSU Bakersfield (3/13) ... Retired lone batter he faced in 5-2 win over CSU Bakersfield (3/12) ... 0.2 perfect innings of relief with a strikeout in 6-0 win over Santa Clara (2/20).

			MUN	ISOI	N'S F	PITCI	HING	STA	ГІЅТ	ICS		
	W	L	ERA	G	GS	CG	SV	IP	Н	R	ER	Е
2011	0	0	7.71	11	0	0	0	7.0	12	7	6	

ВВ SO 2 5 2012 0 4.50 0 0 0 80 8 4 2 8 11 **Totals** 0 6.00 22 15.0 20 10 13

#### MUNSON'S SINGLE GAME HIGHS

Category	Career High	Season High
٠,	2.0, vs. USC Upstate (4/5/11)1.1, twice, la	•
Strikeouts 2, thi	ree times, last vs. Florida (3/23/12)2, twice, la	st vs. Florida (3/23)

#### **#9 JOEY PANKAKE** INF - Fr. - 6-0, 195 (Easley, S.C.)

2012 - NCAA Regional All-Tournament Team ... SEC All-Freshman Team ... 1-for-4 with a double and run scored in 4-3 win over Clemson in NCAA Regional (6/3) ... 2-for-6 with a RBI and run scored in 5-4 win over Clemson in NCAA Regional (6/2) ... 1-for-3 with a double and a run scored in 7-0 win over Manhattan (6/1) ... Game-winning RBI triple in 5-4 win over LSU (5/19) ... 2-for-4 with two RBI in 5-2 loss to LSU (5/18) ... 1-for-3 with a double, run scored and a RBI in 6-5 loss at Georgia (5/12) ... 2-for-4 with arun scored and a RBI in the 8-6 win at Arkansas (5/4) ... 2-for-4 with a double and two RBI in the 9-1 win over Alabama (4/28) ... Two-run single in 12-5 win at Auburn (4/20) ... Key two-run single in 6-4 win over Mississippi State (4/15) ... 2-for-5 with a RBI and a run scored in 5-3 win over Mississippi State (4/14) ... 3-for-5 with two doubles, a homer, three runs scored and a RBI in the 7-0 win at College of Charleston (4/4) ... 2-for-7 with two doubles and a run scored in the 6-4 win over Vanderbilt in 13 innings (4/1) ... 1-for-3 with a run scored and a sacrifice in the 8-3 win over Vanderbilt (3/30) ... 2-for-3 with a double, run scored and two RBI In the 7-3 win at The Citadel (3/27) ... 2-for-3 with a run scored and a RBI in the 5-4 loss to Florida (3/24) ... 5-for-6 with a run scored and two RBI in 8-5 win at Furman (3/20) ... 2-for-2 in 4-3 loss at Kentucky (3/17) ... 1-for-4 with two runs scored and a RBI in the 9-6 win over Clemson (3/3) ... First career home run and RBI in 2-1 win

over Presbyterian (2/28) ... 2-for-4 with a triple and three runs scored in the 8-1 win over Elon (2/24) ... 2-for-4 with a run scored in 3-2 win over VMI (2/18).

HIGH SCHOOL - 2011 MLB Draft Selection (42nd round/Texas Rangers) ... 2011 SC/NC Select All-Star Game ... 2010 & 2011 South Carolina AAAA All-State ... Rated No. 1 shortstop in the state of South Carolina and No. 3 best high school prospect in state of South Carolina by Diamond Prospects ... Rated No. 4 best high school prospect in state of South Carolina by Baseball America ... Rated No. 250 best high school prospect in the nation and No. 9 best high school prospect in state of South Carolina by Perfect Game USA ... Played on Diamond Devils AAU team that won 2010 WWBA 17U National Championship.

#### PANKAKE'S HITTING STATISTICS

G AB 3B HR RBI SB AVG PO A E FLD Н 2R 2012 57 203 58 15 3 2 25 3 .286 78 142 16 .932

#### PANKAKE'S SINGLE GAME HIGHS

Category	
At-Bats	7, at Vanderbilt (4/1/12)
Runs	3, twice, last at College of Charleston (4/4/12)
Hits	5, at Furman (3/20/12)
Doubles	2, at Vanderbilt (4/1/12)
Triples	1, vs. Elon (2/24/12)
Home Runs	1, twice, last at College of Charleston (4/4/12)
Runs Batted In	2, six times, last vs. LSU (5/18/12)





#### #30 ERIK PAYNE INF/C - So. - 6-0, 180 (Richmond, Va.)

**2012** – 1-for-3 with a double and a RBI in 5-3 win over Auburn at SEC Tournament (5/24) ... 1-for-2 with a double in the 9-1 win over Alabama (4/28) ... Three-run homer and career-high four RBI in 11-7 win at Auburn (4/22) ... Sacrifice fly in 8-3 win over Vanderbilt (3/30) ... Two-run triple in 7-3 win at The Citadel (3/27) ... Two-run double in the 9-3 win over Florida (3/22) ... Stellar weekend at the plate despite the series loss at Kentucky as he went 6-for-11 (.545) at the plate against the Wildcats ... 2-for-4 with a run scored in 6-3 loss at Kentucky (3/18) ... 2-for-3 with a RBI and a run scored in 4-3 loss at Kentucky (3/17) ... 2-for-4 with a solo home run in 4-3 loss at Kentucky (3/16) ... 2-for-3 with a RBI triple in 5-2 win over Charleston Southern (3/13) ... 2-for-3 with a solo home run and RBI double in 3-1 win over Princeton (3/11) ... 2-for-3 in 6-1 win over Princeton (3/10) ... First start of the season at designated hitter in 2-1 win over Presbyterian (2/28).

**2011** — Nine games played with two starts, hit .250 (2-for-8) with two runs scored and a double ... Pinch running appearance, scored a run in 5-3 win vs. Vanderbilt (4/17) ... First career start in 2-0 loss at The Citadel; finished 1-for-2 ... First career hit and a run scored in 18-2 win over USC Upstate (4/5) ... One at-bat in 17-8 win over Rhode Island ((3/23) ... First career at-bat in 24-4 win over College of Charleston (3/22) ... Made first career appearance in 14-1 win over Furman (3/1) ... **Named to 2011 SEC First-Year Academic Honor Roll**.

PAYNE'S HITTING STATISTICS														
	G	AB	R	Н	2B	3B	HR	RBI	SB	AVG	P0	Α	Ε	FLD
2011	9	8	2		1		0	0	0		0	1	0	1.000
2012	34	87	7	23	4	2	3	16	2	.264	35	46	2	.976
Totals	43	95	9	25	5	2	3	16	2	.263	35	47	2	.976
PAYNE'S SINGLE GAME HIGHS														
Catego														
At-Bats.														
Runs1, seven times, last at Auburn (4/22/12)														
Hits2, six times, last at Kentucky (3/18/12)														
Doubles	S						1, tl	ree tir	nes, I	ast vs. A	Alabai	na (4	4/28	3/12)
Triples														

#22 MATT PRICE RHP - Jr. - 6-2, 215 (Sumter, S.C.)

2012 - Captain ... 2012 MLB Draft Selection (7th round/Toronto Blue Jays) ... Golden Spikes Award Watch List ... Earned second-team All-SEC honors ... Holds South Carolina career school records in saves (40) and appearances (97) ... No-decision in 5-4 win over Clemson in NCAA Regional (6/2); allowed one run on two hits in 3.1 innings with two walks and four strikeouts ... Earned 10th save of the year allowing one run on two hits in 2.2 innings with no walks and four strikeouts in 5-3 win over Auburn at SEC Tournament (5/24) ... Worked three innings to earn a save and allowed just one runon three hits while striking out seven batters in 5-4 win over LSU (5/18) ... One scoreless inning of relief and struck out two batters for eighth save of the year in 3-0 win at Georgia (5/11) ... Picked up win with 3.2 innings of relief in the 10-7 win at Arkansas (5/6) ... One perfect inning of relief to earn a save in the 8-6 win at Arkansas (5/4) ... 1.1 scoreless innings of relief with a pair of strikeouts to earn a save in the 2-1 win over Davidson (5/2) ... Set appearance record with one perfect inning of relief and a save in 1-0 win over Alabama (4/27) ... Closed out 11-7 win at Auburn with 0.2 scoreless innings with two strikeouts (4/22) ... Earned fourth save of the year with two innings of work in 5-3 win at Auburn (4/21): allowed one run on one hit with two strikeouts ... Two scoreless innings with two strikeouts and just two hits allowed to earn save in 5-3 win over Mississippi State (4/14) ... Perfect inning of relief to earn a save in 7-6 win over Mississippi State (4/13) ... **Impressive** relief outing to keep the Gamecocks in the game in 6-4 win over Vanderbilt in

13 innings; hurled six innings of relief, allowed one run on one hit with four walks and seven strikeouts, pitched scoreless frames from 7th-11th ... First save of the season as he set career record at South Carolina with 31 career saves in 8-3 win over Vanderbilt; three scoreless innings with no hits and just one walk while striking out five batters ... Returned to bullpen and earned win in relief in 9-3 victory over Florida (3/22); allowed one run, unearned, on no hits with three walks and three strikeouts ... Won second game of the season allowing just one run on four hits in six innings of work with six strikeouts in 6-1 victory over Princeton (3/10) ... No-decision in 9-6 win vs. Clemson (3/3) ... worked 4.1 innings and allowed four runs on five hits with six strikeouts and two walks ... Five scorless innings with just one hit allowed to earn first win of the year in 3-2 win over Elon (2/25); tied career-high with eight strikeouts as well ... In first start since 2009, hurled five-plus innings of no-hit ball, allowed two runs on three walks and three hit by pitches while striking out six batters in 3-2 win over VMI (2/18).

2011 - 2011 MLB Draft Selection (6th round/Arizona Diamondbacks) ...

Earned All-America honors from Baseball America, CollegeBaseballInsider. com, NCBWA and PerfectGame ... Finalist for 2011 NCBWA Stopper of the Year award ... First-team All-SEC honors as a relief pitcher ... College World Series All-Tournament Team ... One of the nation's top closers as he finished with a 7-3 record and a 1.83 ERA along with 20 saves in 59.0 innings pitched; opponents hit just .213 against him, he also compiled 75 strikeouts ... Did not allow a run in 31 of 36 relief appearances ... 2-0 with two saves in five CWS appearances; hurled nine scoreless innings with eight strikeouts ... 20th save of the season came in 5-2 win over Florida to clinch national championship; 1.1 perfect innings with a strikeout (6/28) ... Earned 19th save of the season with one scoreless inning and a strikeout in 2-1 win in 11 innings vs. Florida in game one of Championship Series at CWS (6/27) ... Earned win with 5.2 scoreless relief innings in 3-2 win over Virginia at CWS; struck out five batters (6/24) ... 0.2 perfect innings to earn win in 5-4 win over Texas A&M at College World Series (6/19) ... Two scoreless innings of relief to earn 18th save of the year with four strikeouts in 8-2 win over Connecticut in NCAA Super Regional (6/12) ...... Save with 2.2 scoreless innings of relief with a pair of strikeouts in 8-2 win over Stetson to clinch NCAA Regional (6/5) ... 1.2 perfect innings of relief with three strikeouts in 2-1 win over Georgia Southern in NCAA Regional (6/3) ... Two scoreless innings of relief with just two hits allowed, two strikeouts and a walk in 4-2 loss to Georgia (5/27) ... Earned 15th save of the year with 1.1 hitless innings of relief with two strikeouts in 3-2 win at Alabama (5/21) ... Earned 14th save of the year with three innings of work in 6-3 win at Alabama (5/20); allowed two runs on five hits with four strikeouts ... Picked up win with 2.1 innings of work allowing two runs on two hits with four strikeouts in 6-5 win over Arkansas (5/14) ... Two scoreless innings of relief with two strikeouts to earn 13th save of the year in 7-3 win over Auburn (5/1) ... One perfect inning of relief with two strikeouts to earn a save in 9-6 win vs. Liberty (4/26) ... 2.1 scoreless innings of relief in 13-4 win over Mississippi State, allowed just two hits and struck out four batters ... Two appearances in two wins vs. No. 1 Vanderbilt with a win and a save; 11 of 13 outs recorded were via strikeout ... Season-high three scoreless innings with just two hits allowed and a season-high seven strikeouts to pick up the win in 5-3 victory vs. Vanderbilt (4/17) ... Struck out all four batters he faced to pick up save in 3-1 win vs. Vanderbilt (4/15) ... 1.1 scoreless innings with two strikeouts to pick up a save in 2-1 win at Tennessee (4/9) ... Struck out lone batter he faced to pick up a save in 2-0 win at Tennessee (4/8) ... 1.1 scoreless innings with just one hit allowed and a strikeout in 4-0 win at Tennessee to pick up a save (4/7) ... Earned victory with two perfect innings of relief and a pair of strikeouts in 4-3 win over Kentucky in 10 innings (4/2) ... Earned seventh save of the year with one scoreless inning of relief in 3-1 win over Kentucky (4/1) ... Picked up sixth save of the year with one perfect inning of relief with a pair of strikeouts in 6-4 win over The Citadel (3/30) ... Picked up second win of the year with 2.1 scoreless innings out of the pen and just one hit allowed with one strikeout in 4-3 win over Florida (3/27) ... Earned fifth save of the year with two scoreless innings with four strikeouts in 8-3 win over Georgia (3/20) ... Picked up first victory of the year with one scoreless inning of relief with two strikeouts in 2-1 win over Georgia (3/19) ... Pitched one scoreless inning of relief with a strikeout in 8-4 win over Wofford (3/16) ... Worked 0.2 perfect innings with a strikeout in 5-2 win over CSU Bakersfield (3/12) ... Earned fourth save with one scoreless inning of relief with a strikeout in 5-4 win over Clemson (3/8) ... Picked up third save of the year with 1.2 perfect innings of relief in 6-3 win vs. Clemson, struck out the side in the top





of the ninth as well (3/4) ... One scoreless inning of relief with a strikeout in 14-1 win over Furman (3/1) ... Earned second save of the year with 0.2 perfect innings with one strikeout in 10-6 win over Southern Illinois (2/25) ... Picked up first save of the season with 1.1 hitless innings of relief in 2-1 win over Santa Clara (2/19).

2010 - Freshman All-America selection by Baseball America and Collegiate Baseball ... Earned second-team All-SEC honors and named to SEC All-**Freshman Team** ... Picked up win 2-1 victory over UCLA that clinched the national championship; hurled 2.2 scoreless innings of relief with just one hit and one walk allowed and struck out three batters (6/29) ... Earned victory in 4-3 win over Clemson at College World Series that sent Gamecocks to national championship series (6/26); allowed one run on three hits in 2.1 innings with three strikeouts ... Three no-hit innings of relief in 3-2 win over Oklahoma at the College World Series with five strikeouts (6/24) ... Hurled 1.2 scoreless innings of relief with four strikeouts in 11-4 win over Arizona State at College World Series (6/22) ... One perfect inning of relief to earn a save with a strikeout in 10-9 win over Coastal Carolina in NCAA Super Regional (6/13) ... Two scoreless innings of relief to earn a save in 4-3 win over Coastal Carolina in NCAA Super Regional (6/12) ... Earned a save with 1.2 scoreless innings of relief and two strikeouts in 9-4 win over The Citadel in NCAA Regional (6/5) ... Quality outing out of bullpen despite a loss in 3-1 defeat vs. Auburn at SEC Tournament (5/27): allowed two runs, one earned, on three hits in 3.1 innings with five strikeouts ... Closed out 11-6 win vs. Florida with 2.2 innings of work allowing one run on three hits with three strikeouts and two walks (5/22) ... Earned a save with a perfect 1.1 innings of relief in 5-3 win at Arkansas (5/16) ... Earned a save with 1.1 scoreless innings of relief with a pair of strikeouts in 3-2 win at Arkansas (5/14) ... Picked up a save with 1.1 scoreless innings of relief with three strikeouts in 13-9 win at Kentucky (5/7) ... Key relief performance in 20-15 win over Alabama (5/2); allowed three runs on four hits with four strikeouts in 2.2 innings of work ... 1.1 perfect innings of relief with three strikeouts in 5-4 loss to Ole MIss (4/18) ... 0.1 scoreless inning of relief with a walk and a strikeout in 9-5 win over Ole Miss (4/18) ... Pitched two perfect innings of relief with three strikeouts in 2-0 win at Vanderbilt (4/11) ... Pitched 0.2 perfect innings of relief with a strikeout in 3-2 win at Vanderbilt (4/9) ... Strong relief performance to earn win vs. Mississippi State (4/4); pitched five scoreless innings and allowed just two hits while striking out six batters in 14-2 victory (4/4) ... Hurled a perfect inning of relief and struck out the side in 10-1 win over The Citadel (3/30) ... Pitched 1.1 perfect innings of relief with a pair of strikeouts in 2-0 win at Auburn to earn save (3/27) ... Pitched two perfect innings of relief with three strikeouts and earned first career save in 4-0 win vs. Tennessee (3/21) ... One scoreless inning of relief with two strikeouts in 8-4 win over Brown (3/13) ... Picked up second win of the season with four scoreless innings of relief with just one hit and one walk allowed and a career-high eight strikeouts in 7-3 victory over Valparaiso (3/10) ... Earned win with one inning of relief with two strikeouts and one run allowed on two hits in 7-5 victory over Clemson (3/6) ... Pitched one scoreless inning of relief in 15-0 win over Presbyterian (3/3) .... Hurled one inning of relief and allowed one run on two hits with two strikeouts and a walk in 10-3 win over Duquesne (2/19).

**2009** — Received a medical redshirt after sustaining a fractured right wrist at The Citadel on a fielding play that resulted in missing the rest of the season (3/31) ... Career-high seven scoreless innings of relief with four strikeouts in 2-1 win over Georgia Southern (3/25) ... Two scoreless innings of relief with three strikeouts in 6-0 win vs. Davidson (3/17) ... Three scoreless innings of relief allowing just three hits in 13-3 win vs. Old Dominion (3/10) ... Earned first career win after 2.2 innings of relief, allowed just one run on two hits with three strikeouts in 7-5 victory over Long Beach State (3/7) ... Pitched one inning of scoreless relief with one strikeout in 6-0 win vs. Duquesne (2/23) ... **Named to 2009 SEC Freshman Academic Honor Roll**.

	PRICE'S PITCHING STATISTICS												
	W	L	ERA	G	GS	CG	SV	IP	Н	R	ER	ВВ	SO
2009	1	1	4.05	7	1	0	0	20.0	16	9	9	10	15
2010	5	1	2.26	31	0	0	10	55.2	37	16	14	19	83
2011	7	3	1.83	36	0	0	20	59.0	44	12	12	20	75
2012	4	4	3.63	23	5	0	10	67.0	47	29	27	28	78
Totals	17	9	2.77	97	6	0	40	201.2	144	66	62	77	251

#### PRICE'S SINGLE GAME HIGHS

Category	Career High	Season High
Innings Pitched7.0, vs.	Georgia Southern (3/25/09)6.0, twi	ce, last at Vanderbilt (4/1)
Strikeouts	8, vs. Valparaiso (3/10/10)	

#### #18 DANTE ROSENBERG C - Jr. - 5-11, 185 (Coral Springs, Fla.)

**2012** — Caught all three games of NCAA Regional ... 1-for-4 with a run scored in 9-1 win over Alabama (4/28) ... RBI single in 5-4 loss at Francis Marion (4/11) ... 2-for-3 with a RBI double in 6-1 win over Tennessee (4/8) ... Pinch-hit single in 12-4 loss to Vanderbilt (3/31) ... 2-for-3 with a RBI and a run scored in the 6-1 win over Princeton (3/10) ... 1-for-3 with run scored in the 8-1 win over UNC Asheville (3/7) ... 1-for-4 with a RBI in the 9-6 win vs. Clemson (3/3) ... 2-for-4 with two doubles including game-winning RBI double in sixth inning in 3-2 win over VMI (2/18).

**2011** – First career hit was a RBI single in 2–1 win over Santa Clara (2/19) ... Suffered back injury and received medical redshirt.

#### ROSENBERG'S HITTING STATISTICS G AB Н 2B 3B HR RBI SB AVG PO A E FLD 2011 2 0 0 0 0 0 .500 6 1 0 1.000 2012 27 14 .237 158 18 2 59 3 0 .989 Totals 29 0 0 .294 164 19 2 .989 51 7 15 3

#### **ROSENBERG'S SINGLE GAME HIGHS**

Category	Career High
At-Bats	
Runs	2, vs. Furman (5/9/12)
Hits	
Doubles	2, vs. VMI (2/18/12)
Triples	
Home Runs	N/A
Runs Batted In	





#### #36 HUNTER PRIVETTE RHP - Jr. - 6-2, 180 (Hartsville, S.C.)

**2012** – Season-high 1.2 perfect innings of relief with two strikeouts to close out 9-1 victory over Alabama (4/28) ... One scoreless inning of relief with two strikeouts in 5-4 loss at Francis Marion (4/11) ... 1.1 scoreless innings of relief in 8-0 win over The Citadel (4/10); allowed just two hits and no walks while striking out two batters ... One scoreless inning of relief with one hit allowed in 12-4 loss to Vanderbilt (3/31) ... First career win with one scoreless inning of relief in 8-5 win over Furman (3/20) ... Retired lone batter he faced in 6-3 loss at Kentucky (3/18) ... 1.1 perfect innings of relief with three strikeouts in 6-4 win over Appalachian State (3/14) ... Struck out both batters he faced in 3-1 win over Princeton (3/11) ... Retired lone batter he faced in 8-1 win over UNC Asheville (3/7) ... One scoreless inning of relief with three strikeouts in 13-1 win over VMI (2/18).

**JUNIOR COLLEGE** – Compiled an 8-2 record in 2011 at Florence Darlington Tech in 58.1 innings with a 3.55 ERA as well as 64 strikeouts ... Privette's eight wins tied for the most by a pitcher at the junior college level in the state of South Carolina.

#### PRIVETTE'S SOUTH CAROLINA PITCHING STATISTICS

 W
 L
 ERA
 G
 GS
 CG
 SV
 IP
 H
 R
 ER
 BB
 SO

 2012
 1
 0
 1.86
 15
 0
 0
 0
 9.2
 9
 2
 2
 2
 14

#### PRIVETTE'S SOUTH CAROLINA SINGLE GAME HIGHS

Category	Career High
Innings Pitched	
Strikeouts	3, twice, last vs. Appalachian State (3/14/12)

#29 MICHAEL ROTH LHP/1B - Sr. - 6-1, 210 (Greer, S.C.)

2012 - Captain ... Winner of the President's Award, most prestigious honor given to a South Carolina student-athlete ... Winner of the 2012 SEC's Boyd McWhorter Male Scholar-Athlete of the Year award as well as 2012 SEC Baseball Scholar-Athlete of the Year.... Golden Spikes Award Watch List ... One of 10 finalists for Lowe's Senior CLASS Award ... 2012 Capital One Academic All-District First Team ... No-decision in 5-4 win over Clemson in NCAA Regional (6/2); allowed three runs on six hits in 6.1 innings with four walks and one strikeout ... Improved to 6-1 on the year with a win in 5-3 victory over Auburn at SEC Tournament (5/24); allowed two runs, one earned, on seven hits with no walks and five strikeouts in 6.1 innings ... Worked eight innings and allowed three runs on 10 hits with four walks and four strikeouts in 5-2 loss to LSU (5/18) ... Seven scoreless innings with just three hits allowed and six strikeouts to pick up the win in 3-0 victory at Georgia (5/11) ... Two-run double in 10-7 win at Arkansas (5/6) ... No-decision in 8-6 win at Arkansas (5/4); allowed six runs, four earned, on six hits in six innings ... Quality start despite a no-decision in 1-0 win over Alabama; hurled seven scoreless innings with just four hits allowed (4/26-27) ... Improved to 4-0 with win at Auburn in 12-5 victory (4/20); allowed four runs on eight hits in 6.2 innings with two walks and eight strikeouts ... No-decision in 7-6 win over Mississippi State (4/13); allowed five runs on five hits with three walks in two strikeouts in 5.1 innings of work ... No-decision in 5-4 loss to Tennessee (4/6); allowed three runs on six hits in 6.1 innings with no walks and three strikeouts ... Improved to 3-0 with win in 8-3 victory at Vanderbilt (3/30); allowed three runs on five hits in six-plus innings with one walk and three strikeouts ... Quality start despite no-decision in 9-3 win vs. Florida (3/22); allowed two runs, one earned, on four hits with three walks and five strikeouts in 6.2 innings of work ... Pinch-hit double in first plate appearance of the season in 4-3 loss at Kentucky (3/17) ... Quality start despite no-decision in 4-3 loss at Kentucky (3/16); allowed two runs on five hits with six strikeouts and two walks in 6.2 innings of work ... Improved to 2-0 with win vs. Princeton in 2-1 victory; season-high 8.2 innings and career-high 10 strikeouts, allowed just one run on six hits (3/9) ... Quality start despite no-decision in 3-2 win over Clemson in Charleston (3/2); allowed just one run on four hits in 7.1 innings with seven strikeouts and two walks ... SEC Co-Pitcher of the Week after

seven no-hit innings of work in 8-1 win over Elon (2/24); struck out seven in his first victory of the year ... No-decision in Opening Day start; allowed just one run on four hits in six innings of work as Gamecocks defeated VMI 2-1, struck out six batters (2/17).

2011 - Captain ... National Player of the Year by CollegeBaseballInsider. com ... Consensus All-America honors from ABCA, Baseball America, CollegeBaseballInsider.com, Collegiate Baseball, NCBWA, Perfect Game USA ... Earned first-team CoSIDA Academic All-America honors ... Semifinalist for Golden Spikes Award presented by USA Baseball ... Earned first-team All-SEC honors ... Quarterfinalist for National Pitcher of the Year by the College Baseball Hall of Fame ... Named to Academic All-District Team ... 2011 MLB Draft Selection (31st round/Cleveland Indians) ... College World Series All-Tournament Team ... Earned NCAA Elite 88 Award with highest grade point average of all student-athletes from eight schools at College World Series ... Impressive season with a 14-3 record and a 1.06 ERA in 21 games with 112 strikeouts in 145 innings pitched ... Won 14th game of the season with 7.2 innings and just two runs allowed in five hits as Gamecocks clinched second straight national championship in 5-2 win over Florida at College World Series ... Quality start and no-decision in 3-2 win over Virginia at College World Series (6/24); allowed just on run on four hits with three strikeouts in seven innings ... Quality start in 5-4 win over Texas A&M at College World Series (6/19); did not allow an earned run in 7.1 innings and struck out eight batters ... Allowed one unearned run on six hits in 8.1 innings to pick up 13th win of the season in the 5-1 win over Connecticut in the NCAA Super Regional (6/11) ... NCAA Regional All-Tournament Team ... Allowed one unearned run in seven innings of work and picked up 12th win of the year in 2-1 win over Georgia Southern in NCAA Regional (6/3) ... Named to SEC All-Tournament Team after pitching first complete game of the season and second of his career in 7-3 win over Auburn; allowed three runs, all unearned, on six hits with two strikeouts and two walks ... Posted 10th win of the season in 6-1 win at Ole Miss (5/6); allowed one run on six hits with six strikeouts and a walk ... No-decision in 2-1 win vs. Auburn (4/29); allowed one run on seven hits in eight innings with six strikeouts and one walk ... Two-run pinch-hit single in 9-6 win vs. Liberty (4/26) ... Earned ninth win of the year with 6.1 innings allowing two runs, one earned, on three hits with four strikeouts and three walks in 8-2 win at Mississippi State (4/22) ... SEC Pitcher of the Week as he improved to 8-1 with win vs. Vanderbilt in 3-1 victory (4/15); allowed one run on three hits with eight strikeouts and two walks ... Won seventh game of the year in 4-0 win at Tennessee (4/7); 7.2 scoreless innings with just six hits allowed and four strikeouts ... Improved to 6-1 on the year with eight innings of work against Kentucky; allowed just one run on three hits with six strikeouts and one walk (4/1) ... Strong start to earn win in 9-2 victory at Florida (3/25); worked season-high 8.1 innings and allowed two runs on 10 hits with six strikeouts and two walks (3/25) ... 1-for-2 with a double, run scored and a RBI in 24-4 win over College of Charleston (3/22) ... Quality start despite a loss in 4-2 defeat to Georgia (3/18); allowed three runs, two earned, on six hits with eight strikeouts and two walks in 6.1 innings of work ... Earned fourth win of the season in eight innings allowing just one run, unearned, on five hits and with nine strikeouts as Carolina defeated CSU Bakersfield 5-1 (3/11) ... Pinch hit RBI groundout in 10-5 loss at Clemson (3/6) ... Earned third win of the year in 6-3 victory vs. Clemson (3/4); allowed three runs, all unearned, on seven hits in seven innings with six strikeouts and three walks ... Improved to 2-0 with win vs. Southern Illinois in 10-6 victory (2/25); worked 6.2 innings and struck out nine batters, allowed just two runs on four hits ... Starting designated hitter in 6-0 win vs. Santa Clara; recorded first hit of the season (2/20) ... Opening Day starter on the mound, struck out six batters in 5.2 innings of work and earned victory in 12-5 win over Santa Clara (2/18) ... Named to SEC Academic Honor Roll.

**2010** – Quality start in 2-1 victory over UCLA in national championship series victory (6/29); allowed one run on six hits with three strikeouts and two walks ... In first start of the season, pitched a complete game and limited Clemson to just one run on three hits with four strikeouts and a walk in 5-1 victory at College World Series (6/25) ... Picked up first win of the season and retired all 10 batters he faced with 3.1 perfect innings and five strikeouts in 9-5 win over Bucknell in NCAA Regional (6/4) ... Retired lone batter he faced in 3-1 loss to Auburn at SEC Tournament (5/27) ... 1.1 scoreless innings of relief with two strikeouts in 3-0 loss to Ole Miss at SEC Tournament (5/26) ... One scoreless inning of relief with a strikeout in 5-2 loss to Florida (5/21) ... One



G AB

13 13

7

11 15

15 17

2009

2010

2011

2012

Totals 45 52

perfect inning of relief with a strikeout in 3-2 loss to Florida (5/21) ... Struck out lone batter he faced in 5-3 win at Arkansas (5/16) ... Struck out lone batter he faced in 3-2 win at Arkansas (5/14) ... One scoreless inning of relief in 13-9 win at Kentucky (5/7) ... Retired Ione batter he faced in 20-15 win over Alabama (5/2) ... Retired Ione batter he faced in 9-7 win over Alabama (4/30) ... Struck out the lone batter he faced in 4-2 win over USC Upstate (4/20) ... 0.2 scoreless inning of relief in 2-0 win at Vanderbilt (4/11) ... 0.1 scoreless inning of relief in 3-2 win at Vanderbilt (4/9) ... Picked up save with a perfect 1.2 innings of relief in 6-3 win over College of Charleston (4/7) ... Made first start at designated hitter and hit a solo home run in 10-1 win over The Citadel (3/30) ... 0.2 scoreless innings of relief in 2-0 win at Auburn (3/27) ... 0.1 scoreless inning of relief in 8-5 win at Georgia Southern (3/23) ... 0.1 inning of relief with a strikeout in 4-0 win over Tennessee (3/21) ... 0.2 perfect innings of relief with a pair of strikeouts in 4-2 win over Tennessee (3/19) ... Pitched one scoreless inning of relief with a pair of strikeouts in 8-3 win over Davidson (3/17) ... Tallied save recording final out in 10-7 win over Brown (3/13) ... Earned first career save recording final out in 7-5 win vs. Clemson (3/6) ... Pitched 1.2 innings of relief allowing one run on hit in 4-3 loss at East Carolina (2/27) ... 0.2 scoreless innings of relief in 6-2 win at East Carolina (2/26) ... 0.1 perfect inning of relief in 5-3 win over Duguesne (2/21), also scored a run in one plate appearance. ... 0.1 perfect inning of relief with a strikeout in 13-3 win over Duguesne (2/20) ... Named to SEC Academic Honor Roll.

**2009** – Pitched two innings of relief at SEC Tournament vs. Vanderbilt; allowed one run, unearned, on two hits with a strikeout and a walk ... Four scoreless innings of relief with just two hits allowed in 9-5 loss to Florida (4/26) ... 0.2 scoreless innings of relief with one strikeout in 12-2 loss to Clemson (4/22) ... 1.1 scoreless innings of relief in 14-6 win at USC Upstate (4/21) ... 1.1 scoreless innings of relief with two strikeouts in 6-4 loss to Auburn (4/18) ... Second career start vs. College of Charleston (4/14), allowed six runs, five earned, on nine hits in 4.1 innings of work ... 3.0 innings of relief, allowed just one run, unearned, on one hit with three strikeouts and four walks in 7-6 win over Clemson (4/7) ... 2.2 scoreless innings of relief with three strikeouts in 6-4 loss to Arkansas (4/3) ... One scoreless inning of relief with a strikeout in 10-0 win vs. Furman (4/1) ... First career start vs. Georgia Southern, allowed one run on three hits in two innings with three strikeouts (3/25) ... One perfect inning of relief with two strikeouts in 11-3 loss to LSU (3/22) ... Three no-hit innings of relief to pick up first win in 6-5 victory over Presbyterian (3/9) ... Pinch-hit RBI double in 15-8 win over Long Beach State (3/6) ... First career appearance on the mound vs. Charleston Southern (3/4), pitched one inning and allowed one run on two hits ... Pinch-hit single and a RBI in first career at-bat in 13-0 win over Duquesne (2/21) ... Named to SEC Freshmen Academic Honor Roll.

	ROTH'S PITCHING STATISTICS														
	W	L	ERA	G	GS	CG	SV	IP	Н	R	ER	ВВ	SO		
2009	1	1	4.22	16	2	0	0	32.0	31	18	15	13	28		
2010	2	1	1.34	37	2	1	3	40.1	27	8	6	10	35		
2011	14	3	1.06	21	20	0	0	145.0	108	36	17	41	112		
2012	6	1	2.68	16	16	0	0	107.1	83	36	32	35	76		
Totals	23	6	1.94	90	40	1	3	324.2	249	98	70	100	251		

#### **ROTH'S SINGLE GAME HIGHS**

CategoryCareer	High	Season High
Innings Pitched 9.0, twice, last vs. Auburn (5/2		
Strikeouts	/9/12)10, vs.	Princeton (3/9)

	R	OTH	'S HI	TTIN	IG S	TATI	STIC	CS				
1	R	Н	2B	3B	HR	RBI	SB	AVG	P0	Α	Ε	FLD
	1	2	1	0	0	2	0	.154	6	9	0	1.000
	2	1	0	0	1	1	0	.143	3	0	0	1.000
	3	3	1	0	0	4	0	.200	7	20	1	.964
	Λ	1	2	Λ	Λ	2	Λ	225	44	21	4	070

.192

27 50 2

#### **ROTH'S SINGLE GAME HIGHS**

10

Category	Career High	Season High
Runs	1, six times, last vs. Liberty (4/26/11)	N/A
Hits	1, 10 times, last at Arkansas (5/6/12) 1, four t	imes, last at Arkansas (5/6)
Doubles	1, four times, last at Arkansas (5/6/12) 1, t	wice, last at Arkansas (5/6)
Triples	N/A	N/A
Home Runs		N/A
Runs Batted I	n	2, at Arkansas (5/6)

#### #6 JOEL SEDDON RHP - Fr. - 6-0, 165 (St. Clair, Mich.)

**2012 -** Earned win with five innings of work in 7-0 victory vs. Furman (5/9) ... Went four innings in second start of the year and allowed one run on three hits with two walks and four strikeouts in 2-1 victory over Davidson (5/2) ... 0.2 scoreless innings in 5-4 loss to Wofford (3/21) ... First career save with strikeout against lone batter he faced in 5-2 win over Charleston Southern (3/13) ... Won first career start with five scoreless innings allowing just two hits and striking out three batters with two walks in 8-1 win over UNC Asheville (3/7) ... Retired lone batter he faced in 13-1 win over VMI (2/18).

HIGH SCHOOL – 2011 MLB Draft Selection (20th round/Toronto Blue Jays) ... 2011 Gatorade & *MaxPreps* Player of the Year in the state of Michigan ... Helped lead St. Clair HS to 2011 Michigan Division 2 state championship, first overall state title at HS since 1963 ... Rated No. 96 best high school prospect in the nation by *MaxPreps* ... Rated No. 1 best high school prospect in the state of Michigan by *Baseball America* ... Rated No. 245 best high school prospect in the nation and No. 2 best high school prospect in state of Michigan by *Perfect Game USA* ... Named to 2010 Michigan High School Baseball Coaches Association Division 2 All-State team ... Compiled a 10-0 record as a senior; struck out 11 in state semifinals, a 6-1 win ... Compiled a 10-1 record as a junior with a 0.77 ERA. Struck out 109 batters in 72.2 innings. ... His brother Brad lettered in baseball at Michigan and his sister Kari lettered in softball at

#### SEDDON'S SOUTH CAROLINA PITCHING STATISTICS

	W	L	ERA	G	GS	CG	SV	ΙP	Η	R	ER	ВВ	SO
2012	2	0	2.76	9	3	0	0	16.1	9	5	5	6	13

#### SEDDON'S SOUTH CAROLINA SINGLE GAME HIGHS

Category	Career High
Innings Pitched	5.0, twice, last vs. Furman (5/9)
Strikeouts	4, twice, last vs. Furman (5/9)





Central Michigan.

#### #39 PATRICK SULLIVAN RHP - Jr. - 6-2, 200 (Columbia, S.C.)

**2012 -** One scoreless inning of relief in 7-0 win over Manhattan in NCAA Regional (6/1) ... First start of the season in 9-1 win vs. Alabama (4/28); Hurled four-plus innings and allowed one run on four hits and four walks ... Closed out 12-5 win over Auburn (4/20) with 2.1 innings of relief, allowed one run on three hits with one walk and two strikeouts ... 1.2 scoreless innings with just two hits allowed and two strikeouts in 4-3 loss to College of Charleston (4/17) ... Season-high 3.2 innings in 5-4 loss to Francis Marion (4/11); allowed one run on two hits with two walks and four strikeouts ... Retired lone batter he faced in 7-3 win at The Citadel (3/27) ... Two scoreless innings of relief in 8-2 loss to Florida (3/23) ... 2.1 innings of relief in 5-4 loss to Wofford (3/21); allowed one run on one hit with three strikeouts and a walk ... One scoreless inning of relief with two strikeouts in 6-3 loss at Kentucky (3/18) ... One inning of work with one hit and one run allowed in 8-1 win over Elon (2/24).

**2011** – 10 appearances with two starts, compiled a 2-0 record with a 1.35 ERA in 20 innings with 21 strikeouts and opponents hitting just .203 against him ... One scoreless inning of relief in 9-5 win over UNC Asheville (5/17) .. Career-high six innings in second career start to earn win in 11-1 victory over Charleston Southern (5/11) ... One scoreless inning of relief in 10-2 loss at Ole Miss (5/6) ... 1.1 scoreless innings with a strikeout in 8-3 win at College of Charleston (4/19) ... First career win in first career start in 18-2 win over USC Upstate (4/5); went five innings and allowed just one run on two hits with six strikeouts and two walks ... Earned first career save with three quality innings of relief; allowed one run, unearned, on one hit with three strikeouts and a walk in 24-4 win over College of Charleston (3/22) ... One scoreless inning of relief in 9-4 win over Southern Illinois (2/27) ... 0.1 perfect inning of relief with a strikeout in 12-5 win over Santa Clara (2/20) ... **Named to SEC Academic Honor Roll**.

	P. SULLIVAN'S PITCHING STATISTICS														
	W	L	ERA	G	GS	CG	SV	ΙP	Η	R	ER	ВВ	SO		
2010	0	0	1.50	7	0	0	0	6.0	7	4	1	4	7		
2011	2	0	1.35	10	2	0	1	20.0	14	5	3	9	21		
2012	0	0	3.52	13	0	0	0	23.0	25	9	9	11	16		
Totals	2	0	2.39	30	2	0	1	49.0	46	18	13	24	44		

Category	Career High	Season High
Innings Pitched 6.0, vs. Cha	narleston Southern (5/11/11)	4.0, vs. Alabama (4/28)
Strikeouts 6 twice last vs Cha	parleston Southern (5/11/11) 4	vs Francis Marion (4/11)

#### #11 SEAN SULLIVAN OF - Jr. - 6-3, 195 (Columbia, S.C.)

2012 - Pinch-hit RBI sacrifice squeeze in 3-0 win at Georgia (5/11) ... Pinch-hit RBI single that led the game-winning run in 12-11 win over Alabama (4/27) ... Pinch-hit two-run two-out triple and scored winning run on wild pitch in 7-6 win over Mississippi State (4/13) ... Pinch-hit single in 8-2 loss to Florida (3/23) ... Two key sacrifice bunts and a key catch in the outfield in a 3-1 win over Princeton (3/11) ... RBI single scored the go-ahead run in the 11th inning of the 3-2 win vs. Clemson in Charleston (3/2) ... First career start at Carolina as a designated hitter in 6-0 win over Elon (2/26) ... 1-for-2 with a run scored in 13-1 win over VMI (2/18).

**COLLEGE** – Transfer from Winthrop ... Hit .288 in 2010, his sophomore season (67-for-233) with six HR and 34 RBI as well as 13 doubles and 48 runs scored ... Hit .327 in 2009, his freshman season (71-for-217) with three homers, 44 RBI as well as 11 doubles and 41 runs scored.

#### S. SULLIVAN'S HITTING STATISTICS G H 2B 3B HR RBI SB AVG PO A E FLD 2012 18 31 0 .161 4 0 0 1.000 S. SULLIVAN'S SINGLE GAME HIGHS Category......Career High Triples.....

#### #10 DRAKE THOMASON RHP - Fr. - 6-1, 205 (Greenville, S.C.)

**2012** -Retired lone batter he faced in 6-3 loss at Kentucky (3/18) ... First career appearance vs. VMI; allowed one run on one hit in 0.2 innings with a strikeout (2/18).

2011 - Missed season due to elbow injury and took medical redshirt.

T H	HOM/	480	N'S S	OU	TH C	ARO	LINA	PITO	HIN	G S	TATIS	STIC	S
	W	_	ERA					ΙP				BB	SO
2012	0	0	9.00	2	0	0	0	1.0	1	1	1	1	1
ТІ	ном	ASC	ON'S S	sou	TH (	:ARO	I INA	SIN	GIF	GAI	/IF H	IGHS	3
Catego	ry										C	areer	High
Inninas	Pitched	1								. 0.2.	vs. VIV	II (2/18	3/12)





#16 CHASE VERGASON INF - Jr. - 6-0, 180 (Orlando, Fla.)

**2012 - NCAA Regional All-Tournament Team ...** 2-for-4 with a RBI in the 4-3 win over Clemson in the NCAA Regional (6/3) ... 1-for-2 with a double and a RBI in 7-0 win over Manhattan in the NCAA Regional (6/1) ... **Season-high in hits and RBI as he went 3-for-4 with a double, two runs scored and two RBI in the 10-7 win at Arkansas (5/6) ... Hit .444 (4-for-9) at SEC Tournament ... 2-for-3 in 7-2 loss to Florida at SEC Tournament (5/25) ... 2-for-4 in 5-3 win over Auburn at SEC Tournament (5/24) ... First home run of the season in 7-6 loss at Arkansas (5/5) ... 1-for-2 with a run scored in 5-3 win at Auburn (4/21) ... 1-for-3 with two runs scored and a double in 12-5 win at Auburn (4/20) ... 2-for-3 with a double and a run scored in 6-4 win over Mississippi State (4/15) ... 1-for-2 with a run scored in 5-4 loss to Tennessee (4/6) ... 2-for-3 with a run scored and a sacrifice fly RBI in the 7-0 win at College of Charleston (4/4) ... 2-for-4 in the 6-5 loss at Clemson (3/4) ... Opening Day starter at second base, scored a run in 2-1 victory over VMI (2/17).** 

**JUNIOR COLLEGE** – Played in the Coastal Plain League in the summer for the Columbia Blowfish and was named to the All-Star team ... Played his sophomore year in 2011 at Brevard CC and finished with a .294 batting average (40-for-136) with six doubles, five triples as well as 18 runs scored and 18 RBI ... Earned second-team All-Southern Conference honors in 2011 ... Played his freshman year in 2010 at Florida Atlantic and finished with a .293 batting average (24-for-82) and 22 runs scored ... Lettered at Bishop Moore Catholic HS where he earned first-team All-Central Florida honors and was team MVP his senior season.

VEDCACONIC	HITTING	CTATICTICS
VERGASON'S	HILLING	9141191109

 G
 AB
 R
 H
 2B
 3B
 HR
 RBI
 SB
 AVG
 PO
 A
 E
 FLD

 2012
 45
 104
 14
 26
 7
 0
 1
 7
 0
 .250
 66
 86
 4
 .974

#### **VERGASON'S SINGLE GAME HIGHS**

Category	Career High
At-Bats	
Runs	2, at Arkansas (5/6/12)
Hits	
Doubles	1, seven times, last vs. Manhattan (6/1/12)
Triples	N/A
Home Runs	1, at Arkansas (5/5/12)
Runs Batted In	





#13 CHRISTIAN WALKER 1B/3B - Jr. - 6-0, 220 (Limerick, Pa.)

2012 - 2012 MLB Draft Selection (4th round/Baltimore Orioles) ... Golden Spikes Award Watch List ... Earned first-team All-SEC honors ... RBI double in 5-4 win over Clemson in NCAA Regional (6/2) ... 1-for-3 with a RBI and two runs scored in 7-0 win over Manhattan in NCAA Regional (6/1) ... RBI single in 7-2 loss to Florida at SEC Tournament (5/25) ...RBI sacrifice fly and a triple in 5-3 win over Auburn at SEC Tournament (5/24) ... Key three-run homer in 5-4 win over LSU (5/18) ... 1-for-3 with two walks and two runs scored in 10-7 win at Arkansas (5/6) ... 3-for-4 with a homer, a run scored and two RBI in the 7-6 loss at Arkansas (5/5) ... 2-for-3 with four runs scored, a homer and two RBI in 12-11 win over Alabama (4/27) ... 3-for-4 with a double and a triple as well as two RBI in the 5-3 win at Auburn (4/21) ... Drove in three runs and scored a run in Mississippi State series ... 3-for-4 with a run scored, a homer and two RBI in 5-4 loss to Francis Marion (4/11) ... 3-for-4 with a double, two runs scored and a RBI in the 8-0 win over The Citadel (4/10) ... 1-for-3 with a RBI and a run scored in 6-1 win over Tennessee (4/8) ... 1-for-5 with a two-run single in 5-4 loss to Tennessee (4/6) ... 2-for-4 with a RBI single in the 7-0 win at College of Charleston (4/4) ... 3-for-5 with game-winning two-run homer in 6-4 win over Vanderbilt in 13 innings (4/1) ... First career two-homer game with three RBI and three runs scored in 8-3 win over Vanderbilt (3/30) ... 1-for-3 with a solo home run and two runs scored in the 8-2 loss to Florida (3/23) ... Walked season-high three times and scored two runs in 9-3 win over Florida (3/22) ... Two-run homer in 5-4 loss to Wofford (3/21) ... 3-for-4 with two doubles and a run scored in 4-3 loss at Kentucky (3/17) ... 3-for-4 with a RBI in the 6-4 win over Appalachian State (3/14) ... 3-for-4 with a double, run scored and two RBI in 6-1 win over Princeton (3/10) ... Went 3-for-4 with a run scored and three RBI in the 8-1 win over UNC Asheville (3/7) ... RBI double and a run scored in the 9-6 win vs. Clemson (3/3) ... RBI and a run scored in the 3-2 win vs. Clemson (3/2) ... 2-for-2 with three-run homer and tied career-high with five RBI in 8-1 win over Elon (2/24) ... Collected four hits, a run, and two RBI in the opening series vs. VMI ... Two hits including a two-run single in 13-1 win over VMI (2/18).

2011 - Named to USA Baseball's Collegiate National Team, could not participate due to broken hamate bone ... Earned third-team All-America honors from Baseball America ... Earned second-team All-SEC honors at first base and also named to SEC All-Defensive Team ... College World Series All-**Tournament Team ...** Played entire CWS Championship Series with a broken hamate bone in left wrist ... 2-for-4 in 5-2 win over Florida as Gamecocks clinched national championship at College World Series (6/28) ... 2-for-5 and scored winning run in 2-1 win over Florida in game one of championship series at College World Series (6/27) ... 2-for-5 with two RBI in 7-1 win over Virginia at College World Series (6/21) ... Team's leading hitter, started all 69 games with a .358 batting average (97-for-271), 21 doubles, a triple, 10 homers and 62 RBI; had a .554 slugging percentage ... Key solo home run in eighth inning to break 2-2 tie as South Carolina defeated Connecticut 8-2 in NCAA Super Regional (6/12) ... Named to NCAA Regional All-Tournament Team ... 3-for4- with a run scored in 8-2 win over Stetson in NCAA Regional (6/5) ... 2-for-4 with a RBI and a run scored in 11-5 win over Stetson in NCAA Regional (6/4) ... 3-for-4 with a run scored in 7-2 loss to Vanderbilt (5/26) ... 1-for-3 with run scored and RBI in 3-2 win at Alabama (5/21) ... 1-for-4 with three RBI in 6-3 win at Alabama (5/20) ... Two-run single in 11-1 win over Charleston Southern (5/11) ... 4-for-5 with a RBI and two runs scored in 9-3 win at Wofford (5/4) ... 2-for-5 with a RBI in 7-3 win over Auburn (5/1) ... 2-for-4 with a solo home run and two runs scored in 9-6 win over Liberty (4/26) ... SEC Player of the Week after going 10-for-11 (.909) with four RBI and six runs scored in series at Mississippi State ... 4-for-4 with a two-run homer, four RBI and three runs scored in 13-4 win at Mississippi State (4/24) ... 2-for-2 in 5-3 loss at Mississippi State (4/23) ... 4-for-5 with two runs scored in 8-2 win at Mississippi State (4/22) ... Game-winning RBI single in 2-1 win at Tennessee (4/9) ... Game-winning two-run homer in 2-0 win at Tennessee (4/8) ... Career-high five hits, was 5-for-6 with career-high four runs, five RBI and a grand slam in 18-2 win over USC Upstate (4/5) ...1-for-4 with two RBI in 4-1 win over Kentucky (4/3) ... 2-for-4 with a homer, double and four RBI in the 6-4 win over The Citadel (3/30) ... 1-for-4 with two RBI in the 9-2 win at Florida (3/25) ... 2-for-4 and tied career-high with three runs scored in 17-8 win over Rhode Island (3/23) ...

Game-tying RBI double in the eighth inning of the 2-1 win over Georgia (3/19) ...

2-for-4 with two doubles and two runs scored in 8-3 loss to CSU Bakersfield (3/13) ... Key RBI single in 5-4 win over Clemson (3/8) ... 2-for-4 with a solo home run in 10-5 loss at Clemson (3/6) ... 2-for-3 with a two-run homer and two runs scored in 6-3 win over Clemson (3/4) ... 2-for-3 with a homer, three runs scored and four RBI in 14-1 win over Furman (3/1) ... Continued hot start with a good series vs. Southern Illinois hitting .545 (6-for-11) with four runs scored and a pair of RBI ... 3-for-4 with two runs scored and two RBI and two doubles in 9-4 win over Southern Illinois (2/27) ... 2-for-4 with two runs scored in 10-6 win over Southern Illinois (2/25) ... Strong series vs. Santa Clara batting .500 (6-for-12) with a homer and a team-high six RBI ... 2-for-4 with a double and three RBI in 6-0 win over Santa Clara (2/20) ... Homered and went 2-for-4 with three RBI in 12-5 win over Santa Clara (2/18).

2010 - Freshman All-America selection by Baseball America ... Named to College World Series All-Tournament Team ... Named to SEC All-Freshman **Team** ... 2-for-4 in 2-1 win over UCLA in national championship series victory at College World Series (6/29) ... 2-for-5 with a run scored in 2-1 win over UCLA in national championship series at the College World Series (6/28) ... 2-for-4 with a home run and two RBI in 4-3 win over Clemson at the College World Series (6/26) ... 3-for-5 with a RBI in 3-2 win over Oklahoma at the College World Series (6/24) ... 2-for-3 with a RBI and a run scored in 4-3 loss to Oklahoma at the College World Series (6/20) ... Game-winning three-run homer in 10-9 win over Coastal Carolina in NCAA **Super Regional (6/13)** ... 2-for-5 with a two-run single in 4-3 win over Coastal Carolina in NCAA Super Regional (6/12) ... 3-for-5 with a RBI and a run scored in 10-2 win over Virginia Tech in NCAA Regional (6/6) ... 2-for-4 in 3-0 loss to Ole Miss at SEC Tournament (5/26) ... 2-for-5 with a triple in 11-6 win over Florida (5/22) ... 2-for-3 with a solo homer in 10-2 win over Charleston Southern (5/12) ... 4-for-6 with three runs scored, four RBI and tied school single-game record with three doubles in 13-9 win at Kentucky (5/7) ... 3-for-4 with a homer, two runs scored and three RBI in 14-6 win over Winthrop (5/5) ... 2-for-5 with a double and three runs scored in 20-15 win over Alabama (5/2) ... Hit a two-run homer and was 3-for-4 with two runs scored in 6-4 loss to Alabama (5/1) ... 3-for-5 with a RBI and two runs scored in 8-7 win over Georgia (4/25) ... Hit a grand slam homer in 9-5 win over Ole Miss (4/17) ... Game-winning two-run triple in the seventh inning of the 10-7 win over Tennessee (3/20) ... 1-for-4 with two RBI in 15-0 win at Furman (3/16) ... 2-for-2 after coming off the bench in 6-5 win over Brown (3/14) ... 2-for-5 with a double, run scored and two RBI in 15-0 win over Presbyterian (3/3) .... 8-for-14 (.571) in Duquesne series with a double, two homers, five runs scored and seven RBI ... 2-for-4 with a run scored and a RBI in 5-3 win over Duquesne (2/21) ... 4-for-5 with a double, home run, three runs scored and five RBI in 13-3 win over Duquesne (2/20) ... 2-for-5 with a homer in 10-3 win over Duquesne (2/19).

WALKER'S HITTING STATISTICS														
	G	AB	R	Н	2B	3B	HR	RBI	SB	AVG	P0	Α	Ε	FLD
2010	61	226	35	74	12	2	9	51	2	.327	353	30	9	.977
2011	69	271	64	97	21	1	10	62	4	.358	629	25	9	.986
2012	58	210	44	67	11	2	11	53	2	.319	470	22	5	.990
Totals	188	707	143	238	44	5	30	166	8	.337	1452	77	23	.985
	2011 2012	2010 61 2011 69 2012 58	2011 69 271 2012 58 210	G         AB         R           2010         61         226         35           2011         69         271         64           2012         58         210         44	G         AB         R         H           2010         61         226         35         74           2011         69         271         64         97           2012         58         210         44         67	G         AB         R         H         2B           2010         61         226         35         74         12           2011         69         271         64         97         21           2012         58         210         44         67         11	G         AB         R         H         2B         3B           2010         61         226         35         74         12         2           2011         69         271         64         97         21         1           2012         58         210         44         67         11         2	G         AB         R         H         2B         3B         HR           2010         61         226         35         74         12         2         9           2011         69         271         64         97         21         1         10           2012         58         210         44         67         11         2         11	G         AB         R         H         2B         3B         HR         RBI           2010         61         226         35         74         12         2         9         51           2011         69         271         64         97         21         1         10         62           2012         58         210         44         67         11         2         11         53	G         AB         R         H         2B         3B         HR         RBI         SB           2010         61         226         35         74         12         2         9         51         2           2011         69         271         64         97         21         1         10         62         4           2012         58         210         44         67         11         2         11         53         2	G         AB         R         H         2B         3B         HR         RBI         SB         AVG           2010         61         226         35         74         12         2         9         51         2         .327           2011         69         271         64         97         21         1         10         62         4         .358           2012         58         210         44         67         11         2         11         53         2         .319	G         AB         R         H         2B         3B         HR         RBI         SB         AVG         PO           2010         61         226         35         74         12         2         9         51         2         .327         353           2011         69         271         64         97         21         1         10         62         4         .358         629           2012         58         210         44         67         11         2         11         53         2         .319         470	G         AB         R         H         2B         3B         HR         RBI         SB         AVG         PO         A           2010         61         226         35         74         12         2         9         51         2         .327         353         30           2011         69         271         64         97         21         1         10         62         4         .358         629         25           2012         58         210         44         67         11         2         11         53         2         .319         470         22	G AB R H 2B 3B HR RBI SB AVG PO A E

#### **WALKER'S SINGLE GAME HIGHS**

Category	Career High	Season High
	6, three times, last vs. Clemson (6/2/12)	
Runs	4, twice, last vs. Alabama (4/27/12)	4, vs. Alabama (4/27)
Hits		ght times, last at Arkansas (5/5)
Doubles	3, at Kentucky (5/7/10)	
Triples	1, five times, last vs. Auburn (5/24/12)1,	twice, last vs. Auburn (5/24)
Home Runs	2, at Vanderbilt (3/30/12)	2, at Vanderbilt (3/30)
Runs Batted In	5, three times, last vs. Elon (2/25/12)	5, vs. Elon (2/25)





#### #38 TYLER WEBB LHP - Jr. - 6-6, 225 (Nassawadox, Va.)

**2012 -** Allowed one run on two hits in 2.1 innings with no walks and four strikeouts to pick up a save in 4-3 win over Clemson in NCAA Regional (6/3) ... Pitched a season-high four innings and allowed two runs on three hits with one walk and three strikeouts in 3-2 loss to Vanderbilt at SEC Tournament (5/23) ... Picked up a win with 1.2 scoreless innings of relief in 5-4 win over LSU (5/18) ... One scoreless inning of relief in 3-0 win at Georgia (5/11) ... Allowed one run on five hits in 2.1 innings in 7-6 loss at Arkansas (5/5) ... One perfect inning of relief to pick up a win in 1-0 win over Alabama (4/27) ... 1.2 scoreless innings with three strikeouts in 5-3 win at Auburn (4/21) ... Retired both batters he faced to pick up save in 6-4 win over Mississippi State (4/15) ... Two perfect innings of relief with two strikeouts in 8-0 win over The Citadel (4/10) ... One perfect inning of relief to pick up the win in 2-1 victory over Tennessee (4/8) ... 2.2 scoreless innings of relief with just two hits allowed, one walk and three strikeouts in the 7-0 win at College of Charleston (4/4) ... Tied season-high with 3.2 innings pitched, did not allow a run and limited Gators to just two hits while walking one and striking out two in 5-4 loss to Florida (3/24) ... 0.1 scoreless innings in 4-3 loss at Kentucky (3/16) ... Won second game of the season with 1.2 perfect innings of relief with a pair of strikeouts in 6-4 victory over Appalachian State (3/14) ... 1.1 perfect innings of relief with two strikeouts in 3-1 win over Princeton (3/11) ... 1.2 scoreless innings of relief with two strikeouts in 6-1 win over Princeton (3/10) ... Two scoreless innings of relief with only one hit allowed in 6-5 loss at Clemson (3/4) ... 0.1 scoreless innings with no hits allowed in 9-6 win vs. Clemson (3/3) ... Retired lone batter he faced in 3-2 win vs. Clemson in Charleston (3/2) ... First career save as he retired lone batter he faced in 2-1 win over Presbyterian (2/28) ... Tied career-high with seven strikeouts in 3.2 innings of relief in 3-2 win oer Elon (2/25) ... Earned a win in his first appearance for Carolina, throwing 2.1 innings of scoreless, one-hit ball and striking out four VMI batters in 2-1 win on Opening Day (2/17).

**2011 — 2011 MLB Draft Selection (48th round/Cincinnati Reds) ...** 3-1 with a 3.00 ERA in 22 games with five starts ... Hurled 36 innings and struck out 28 batters ... Key relief appearance in 2-1 win over Florida in game one of championship series at College World Series (6/27); did not allow a run in 2.1 innings of work ... 0.2 scoreless innings with two strikeouts in 8-2 win over Stetson in NCAA Regional (6/5) ... Retired lone batter he faced in 3-2 win at Alabama (5/21) ... Earned third win of the year in 9-5 victory vs. UNC Asheville (5/17) ... One perfect inning with a pair of strikeouts in 6-1 win over Presbyterian (5/10) ... 1.2 scoreless innings with two strikeouts in 10-2 win over Auburn (4/30) ... Retired lone batter he faced in 9-6 win vs. Liberty (4/26) ... 1.1 perfect innings of relief with a strikeout in 5-3 loss at Mississippi State (4/23) ... One perfect inning of relief with three strikeouts in 17-8 win over Rhode Island (3/23) ... Career-high 7.1 innings and tied career-high seven strikeouts while allowing just four hits to pick up the victory in 4-0 win over Southern Illinois (2/26) ... Did not allow an earned run in first start of the year and hurled career-high six innings to pick up the win in 2-1 win over Santa Clara; struck out four (2/19).

**2010** – Made 17 appearances with seven starts, compiled a 3-2 record with a 3.96 ERA in 36.1 innings pitched ... 0.1 scoreless innings in 2-1 win over UCLA in national championship series victory at College World Series (6/29) ... Earned victory with one perfect inning of relief in 3-2 win over Oklahoma at the College World Series (6/24) ... 0.2 scoreless innings in 3-0 loss to Ole Miss at SEC Tournament (5/26) ... Four scoreless innings in start in 10-2 win over Charleston Southern with four strikeouts (5/12) ... Retired lone batter he faced in 9-3 loss at Kentucky (5/9) ... Picked up a win with 1.2 innings of relief with three strikeouts and one walk in 20-15 win over Alabama (5/2) ... 0.2 scoreless innings of relief in 11-4 win at Georgia (4/23) ... One perfect inning of relief with a strikeout in 10-4 win at The Citadel (4/14) ... Earned SEC Freshman of the Week honors after hurling 5.2 scoreless innings with six strikeouts and just one hit allowed in 4-0 win over Tennessee (3/21) ... Quality start in 6-5 win over Brown; allowed two runs on four hits with career-high seven strikeouts and a walk (3/14) ... Hurled 4.1 scoreless innings of relief and allowed just two hits while striking out three batters in 4-2 loss at East Carolina (2/28) ... First career start vs. Duquesne, pitched 4.1 scoreless innings and allowed five hits and a walk while striking out six batters in 5-3 win (2/21).

WEBB'S PITCHING STATISTICS													
	W	L	ERA	G	GS	CG	SV	ΙP	Н	R	ER	ВВ	S0
2010	3	2	3.96	17	7	0	0	36.1	29	17	16	13	36
2011	3	1	3.00	22	5		0	36.0	34	19	12	17	28
2012	5	1	2.01	33	0	0	3	44.2	39	12	10	11	46
Totals	11	4	2.92	72	12	0	3	117.0	102	48	38	41	110
			WI	EBB	'S SI	NGL	E GA	ME H	IIGH	S			
Categor Innings F Strikeout	Pitched	7	.1, vs.	South	ern IIIi	nois (2	2/26/1	1)3.	2, twic	e, last	vs. Flo	orida (	3/24)

#### #25 ADAM WESTMORELAND LHP - Jr. - 6-5, 270 (Cayce, S.C.)

**2012 -** 0.2 scoreless innings in 4-3 loss to College of Charleston (4/17) ... 5.1 scoreless innings to pick up second win of the year in 7-0 win at College of Charleston (4/4); allowed just two hits and one walk while striking out three batters ... No-decision in 5-4 loss vs. Wofford (3/21); allowed two runs on five hits in five-plus innings with two strikeouts and two walks ... Won first game in first start of the season with 5.2 innings of work allowing one run on four hits with four strikeouts and one walk in 5-2 win over Charleston Southern (3/13) ... Two scoreless innings in first appearance of the season with three strikeouts and just one walk allowed in the 8-1 win over UNC Asheville (3/7).

**2011** – 1-1 with a 5.77 ERA in 11 games with 34.1 innings pitched and 26 strikeouts ... Picked up first win of the season allowing just two runs on six hits in 5.1 innings of work in a 9-3 win at Wofford (5/4) ... No-decision in 9-6 win over Liberty (4/24); allowed two runs on six hits in 4.1 innings with season-high seven strikeouts ... No-decision in 5-4 win over Clemson (3/8); allowed one run on four hits with a strikeout and two walks ... No-decision in 9-4 win over Southern Illinois (2/27); allowed four runs on four hits in 4.1 innings with four strikeouts and two walks ... In first start and appearance since 2009, hurled 5.2 scoreless innings with only three hits and one walk allowed and five strikeouts in 6-0 win over Santa Clara (2/20).

2010 - Sat out 2010 season with medical redshirt after Tommy John surgery.

**2009** – Earned win with 5.1 innings of work vs. USC Upstate (5/12), allowed two runs on seven hits with seven strikeouts and one walk (5/12) ... Was perfect through five innings vs. Clemson (4/22), ended up working 5.2 innings, allowed two hits, five runs, one earned with six strikeouts and two walks ... Pitched 4.2 scoreless innings of relief to earn victory in 20-6 win over College of Charleston (4/14), allowed just three hits ... Pitched 1.1 scoreless innings of relief in 10-0 win vs. Furman (4/1) ... In predetermined split, earned second win with four innings of work in 13-3 win over Old Dominion (3/1), first career start as well ... Hurled six shutout innings of relief with eight strikeouts to earn victory in 2-0 win over Georgia State (3/3) ... Pitched three hitless innings of relief with four strikeouts and one walk allowed in 13-0 victory over Duquesne (2/21).

	W		ERA	G	GS	CG .	SV	HING <i>IP</i>	H	R	ER	BB	so
2009		2	4 24	-	6		0				22	32	46
2003	1	_			9	_	0		41			18	26
			2.86				•				7		14
Totals	7	4	4.46		19		0	103.0	102	59	51	54	86
WESTMORELAND'S SINGLE GAME HIGHS													
		WE	STM	ORE	LANI	D'S S	SING	LE G	AME	HIG	HS		





48 www.GamecocksOnline.com



# Head Coach Ray Tanner

A three-time National Coach of the Year and Southeastern Conference Coach of the Year, Ray Tanner is in his 16th season as head coach at the University of South Carolina. Tanner has established one of the premier programs in all of college baseball with milestones and accomplishments piling up each season.

Tanner's 15th season with the Garnet & Black culminated in Omaha, Neb., where the Gamecocks won the 2011 National Championship becoming only the ninth repeat champion in MCWS history. Carolina was the first team to go 10-0 in NCAA Tournament play (3-0 in Regional, 2-0 in Super Regional, 5-0 in MCWS) in one season. The Gamecocks, who entered the tournament as the number four national seed, established NCAA records with 16 consecutive postseason wins and 11 consecutive wins in the College World Series. While in Omaha, South Carolina defeated Texas A&M, number one seed Virginia twice, and number two seed Florida twice without a loss.

The 2011 national championship adds to a list of achievements that ranks as strong as any school in the country. Under Tanner, the Gamecocks reached Omaha for the fifth time in 10 years, only one school in the nation has made more College World Series appearances over the last decade.

In the previous year, South Carolina closed out Rosenblatt Stadium winning the 2010 National Championship as the Gamecocks became the first team in MCWS history to win six consecutive games in Omaha on the way to a national title, the first men's national championship at the University of South Carolina. Tanner is one of five active coaches in NCAA Division I Baseball to have won multiple national titles.

Under Tanner's leadership, South Carolina owns the longest current streak of NCAA Regional appearances among the 12 SEC schools with 12 straight trips to the tournament dating back to the 2000 season. In that span, Carolina has nine NCAA Super Regional appearances (2000, 2001, 2002, 2003, 2004, 2006, 2007, 2010, 2011). South Carolina is one of only four schools in the nation to make at least nine NCAA Super Regionals in the last 12 years and one of only eight schools in the country to have reached the NCAA Regionals every season from 2000 to the present. The program's 12-year record of 577-231 is the third-highest win total among NCAA Division I schools. South Carolina has 12 consecutive seasons of 40 or more wins.

Carolina's 2011 SEC regular-season championship was the third in school history as the Gamecocks also collected championships in the Southeastern Conference with regular-season

titles in 2000 and 2002 along with a SEC Tournament crown in 2004. Tanner's last 12 teams have featured 23 All-America performers.

The upcoming 2012 season will be Tanner's 25th year as a collegiate head coach. At South Carolina, Tanner owns a 689-296 record at South Carolina with a .699 winning percentage, second highest all-time among SEC coaches. His career record is 1,084-469-3 for a winning percentage of .698. In 2010, Tanner also reached a career milestone, recording his 1,000th career victory, as he became the fourth-fastest active coach to reach that total.

Tanner guided South Carolina's 2011 squad to one of the most impressive seasons in school history with a share of the SEC championship and the number one seed at the SEC Tournament on the way to the school's second-consecutive national title. Carolina won nine of 10 league series in the regular season en route to a 22-8 conference record. The team featured All-America and All-SEC pitcher Michael Roth, who went 14-3 on the year, including a win in the national championship clincher over Florida. Roth's 14 wins tied for the national lead and his ERA was best among all starting pitchers in college baseball. Roth ranks on South Carolina's single-season charts in ERA (2nd, 1.06), starts (T1st, 20), innings (3rd, 145) and wins (T5th, 14). Roth also showcased his talents off the field as an Academic All-America first-team selection and as winner of the Elite 88 Award for the NCAA Division I Baseball Championship, given to the student-athlete with the top GPA at the College World Series. Right-handed reliever Matt Price also earned All-America and All-SEC accolades as he posted seven wins and 20 saves out of the bullpen in 59.0 innings. First baseman Christian Walker earned All-America and All-SEC honors as well as he led the way for the Gamecocks at the plate as the team's Triple Crown winner with a .358 batting average, 10 HR and 62 RBI. Second baseman Scott Wingo was a first-team All-SEC honoree as well as the College World Series Most Outstanding Player. Wingo hit .333 over five games in the series with four RBI, including three in the finals, and also made several stellar defensive plays throughout the MCWS. He finished his career having appeared in 254 career games, one shy of South Carolina's school record (255 Michael Campbell, (2003-06). Right-hander Forrest Koumas earned SEC All-Freshman team honors with Walker, Wingo and junior outfielder Jackie Bradley Jr. named to the All-SEC Defensive team. The 2011 MLB Draft concluded with 11 South Carolina players selected, one behind the SEC record of 12 set this past year by Vanderbilt.

Tanner gained valuable experience at an international level in his association with USA Baseball. He has served five stints with Red, White and Blue, including in 2003 as head coach for the USA National Baseball Team. At the helm of some of the top freshmen and sophomores in the country, Tanner's club finished with a 27-2 record, the best record for a U.S. National Team (.931 winning percentage) and won a silver medal at the 2003 Pan American Games. He was named the U.S. National Coach of the Year for his work that season. Prior to his head coaching stint, Tanner served as an auxiliary coach under Tommy Lasorda for the 2000 Olympic Team that won a gold medal at the XXVII Olympiad in Sydney, Australia. He was also an assistant under former LSU coach Skip Bertman with the 1995 and 1996 USA teams that culminated in a bronze medal win at the 1996 Olympics in Atlanta, Ga. Tanner also served alongside current Mississispip State coach Ron Polk on Bertman's staff. Tanner's first stint with USA Baseball came as an assistant coach to the national team in the summer of 1993. Tanner was named the South Carolina head coach June 14, 1996, after nine successful seasons at North Carolina State.

Vacu	Cohool	W		т	Det	DOCTOFACON
Year	School	W	L 10	I	Pct.	POSTSEASON
1988	NC State	45	16	0	.738	NCAA East Regional
1989	NC State	35	21	2	.621	ACC Tournament
1990	NC State	48	20	0	.706	NCAA Atlantic Regional
1991	NC State	48	20	0	.706	NCAA East Regional
1992	NC State	46	18	0	.715	NCAA Atlantic Regional
1993	NC State	49	17	0	.742	NCAA Midwest Regional
1994	NC State	46	18	1	.715	NCAA Mideast Regional
1995	NC State	36	24	0	.600	ACC Tournament
1996	NC State	42	19	0	.689	NCAA Atlantic Regional
1997	South Carolina	33	24	0	.579	SEC Tournament
1998	South Carolina	44	18	0	.710	NCAA Atlantic Regional
1999	South Carolina	35	23	0	.603	SEC Tournament
2000	South Carolina	56	10	0	.848	NCAA Super Regional
2001	South Carolina	49	20	0	.710	NCAA Super Regional
2002	South Carolina	57	18	0	.760	NCAA College World Series
2003	South Carolina	45	22	0	.672	NCAA College World Series
2004	South Carolina	53	17	0	.757	NCAA College World Series
2005	South Carolina	41	23	0	.640	NCAA Regional
2006	South Carolina	41	25	0	.621	NCAA Super Regional
2007	South Carolina	46	20	0	.697	NCAA Super Regional
2008	South Carolina	40	23	0	.635	NCAA Regional
2009	South Carolina	40	23	0	.635	NCAA Regional
2010	South Carolina	54	16	0	.771	NATIONAL CHAMPIONS
2011	South Carolina	55	14	Õ	.797	NATIONAL CHAMPIONS
2012	South Carolina	43	17	Õ	.717	
TOTAL	<b></b>	1,127	486	3	.699	OVERALL (24 seasons)
		732	313	Õ	.700	SOUTH CAROLINA (15 years)





#### TANNER AT SOUTH CAROLINA VS. ALL OPPONENTS

#### TANNER AT SOUTH CAROLINA VS. ALL OPPONENTS

Ipponentlabama		
ppalachian State		
rizona State	1-0	1.0
rkansas		
uburn		
rown		
ucknell		
utler		
al State Bakersfield		
al State Fullerton		
ampbell		
harlotte		
ollege of Charleston		
onnecticut		
harleston Southern		
he Citadel		
llemson		
leveland State		
oastal Carolina		
avidson		
elaware State		
uke		
uquesne		
ast Carolinaast Tennessee State		
ast rennessee Stateastern Michigan		
astern Michiganlon		
vansvillelorida		
loridalorida International		
rancis Marion		
urman		
ardner Webb		
eorge Mason		
eorge Washington		
eorgia		
eorgia Southern		
eorgia State		
eorgia Tech		
ames Madison		
ent State		
entucky		
iberty		
ong Beach State		
ongwood		
ouisiana Lafayette		
SU		
Manhattan		
Marshall		
liami (Fla.)		
lichigan	2-0	1.0
1innesota	1-0	1.0
lississippi		
lississippi State	27-22	5
ebraska		
ew Orleans	1-0	1.0
iagara	3-0	1.0
orth Carolina	8-4	6
orth Carolina Asheville	8-0	1.0
orth Carolina State	0-2	0
orth Carolina Wilmington	4-0	1.0
klahoma		
ld Dominion	4-2	6
epperdine	0-1	0
resbyterian		
rinceton	4-0	1.0
uinnipiac		
ırdue		
adford	13-2	8
node Island		
chmond		
anta Clara		
eton Hall		
outhern Illinois		
tanford		
tetson		
ennessee		
exas		
PXAS AXIVI	1-11	
exas A&Mexas Tech		

Opponent	Record	Pct.
UCLA		
USC Upstate	6-0	1.000
Vanderbilt	37-18	
Virginia		
Virginia Commonwealth	3-0	1.000
Virginia Military	7-0	1.000
Virginia Tech	1-0	1.000
Wake Forest	2-0	1.000
West Virginia	2-1	
Western Carolina	5-0	1.000
Western Kentucky	1-0	1.000
William & Mary	2-0	1.000
Winthrop	2-0	1.000
Wofford	29-3	
Yale	4-1	
TOTALS	732-313	
Vs. Southeastern Conference	314-222	586
Vs. Non-Conference	418-91	

TANNER CAREER MILESTONES											
Career Victorie	s										
Victory	Opponent	Result									
No. 1	vs. Western Carolina (1988)	7-1									
No. 50	vs. Rutgers (1989)	6-2									
No. 100	vs. New York Tech (1990)	3-2									
No. 150	vs. VCU (1991)	12-3									
No. 200	vs. East Carolina (1992)	6-2									
No. 250	at Duke (1993)	2-1									
No. 300	vs. Georgia Tech (1994)	8-7									
No. 350	at East Carolina (1995)	10-1									
No. 400	vs. East Tennessee State (2/15/1997)	11-2									
No. 450	vs. Georgia State (3/24/1998)	12-6									
No. 500	vs. Furman (4/20/1999)	4-2									
No. 550	vs. Georgia (4/28/2000)	9-5									
No. 600	vs. Kentucky (5/4/2001)	11-0									
No. 650	vs. Tennessee (5/10/2002)	10-6									
No. 700	vs. Kentucky (5/3/2003)	7-2									
No. 750	at The Citadel (5/12/2004)	6-1 (10)									
No. 800	vs. Wofford (5/10/2005)	12-0									
No. 850	vs. Oklahoma (2/9/2007)	13-2									
No. 900	at Clemson (3/2/2008)	5-1									
No. 950	at College of Charleston (3/25/2009)										
No. 1000	at Vanderbilt (4/11/2010)	2-0									
No. 1050	vs. Kentucky (4/2/2011)	4-3 (10)									
No. 1100	at Furman (3/20/2012)	8-5									
bold denotes ga	ames coached at South Carolina										
regular denotes ga	ames coached at NC State										
1	ANNER MILESTONE VICTORIES										
	AT SOUTH CAROLINA										
South Carolina	Victories										
Victory	Opponent	Result									
No. 1	vs. College of Charleston (2/7/1997)	9-8									
No. 50	vs. Tennessee (3/15/1998)	4-3									
No. 100	vs. The Citadel (4/7/1999)	5-4 (10)									
No. 150	vs. Clemson (4/19/2000)	9-8 (12)									
No. 200	at Clemson (4/25/2001)	2-1									
No. 250	at Kentucky (4/28/2002)	6-4									
No. 300	vs. UNC Asheville (4/22/2003)	5-1									
No. 350	vs. Ole Miss (4/30/2004)	7-3									
No. 400	at LSU (4/10/2005)	7-5									
No. 450	vs. Kentucky (5/24/2006)	4-2									
No. 500	at North Carolina (6/10/2007)	8-6									
No. 550	vs. Old Dominion (3/10/2009)	3-3									
No. 600	vs. The Citadel (3/30/2010)	10-1									

vs. Rhode Island (3/23/2011) vs. Princeton (3/2/2012)





17-8 2-1

No. 650 No. 700

	SOUTH CAROLI	NA SUPERLATIVES	<b>S UNDER</b>	R RAY TANNER
Runs Sco		Strikeo	uts by Pitchir	ng Staff
1. 3. 4. 5. 7. 3. 9.	38 vs. Clemson (4/23/97) 38 vs. Charleston Southern (2/14/04) 30 vs. Western Carolina (3/19/97) 29 vs. Wofford (3/19/03) 25 vs. College of Charleston (2/9/97) 25 vs. West Virginia (3/2/97) 24 vs. College of Charleston (3/22/11) 23 at Wofford (4/30/03) 22 vs. Davidson (2/12/97) 22 vs. College of Charleston (3/17/98) 22 vs. East Carolina (2/23/08)	1. 6. 7.	18 vs. Woffc 18 vs. Clem 18 vs. Aubu 18 vs. Valpa 17 vs. Charl 16 vs. Ole N 16 vs. Woffc 16 vs. Clem	n Hall (3/10/02) ord (3/20/02) son (3/6/04) son (3/17/06) araiso (3/10/10) leston Southern (2/14/04) Miss (3/12/99) ord (3/22/00) son (4/19/00) sesne (2/19/10) (2/26/12)
2. 3.	30 vs. Clemson (4/23/97) 28 vs. Western Carolina (3/19/97)			
4. 5.	26 at Wofford (4/30/03) 25 at Mississippi State (3/23/07)		ı	LARGEST MARGIN OF VICTORIES
0.	25 at Kentucky (3/28/09)			
8 10.	25 vs. Alabama (5/2/10) 24 at Georgia Southern (2/27/97) 24 vs. Wofford (3/19/03) 23 vs. Radford (2/18/05)	1.	38 runs:	38-0 vs. Charleston Southern (2/14/04)
Singles		2.	25 runs:	25-0 vs. West Virginia (3/2/97)
1. 2. 3.	19 at Georgia Southern (2/27/97) 18 vs. LSU (6/21/04) 17 at Mississippi State (3/23/07)			
4.	16 vs. Charleston Southern (2/14/04)		25 runs:	29-4 vs. Wofford (3/19/03) (7 inn.)
6.	16 vs. Mississippi State (4/30/06) 15 vs. Clemson (4/23/97) 15 vs. Arkansas (5/15/99) 15 at Kentucky (4/23/00)	4.	22 runs:	38-16 vs. Clemson (4/23/97)
	15 vs. Alabama (3/29/02) 15 at Wofford (4/30/03)	5.	21 runs:	22-1 vs. Davidson (2/12/97)
Triples				
1.	4 vs. Campbell (2/22/00)		21 runs:	23-2 at Wofford (4/30/03)
<b>Doubles</b> 1.	11 vs. Charleston Southern (2/14/04)			
2. 3. 4.	10 vs. Radford (2/18/05) 9 vs. Davidson (2/14/99) 8 vs. Tennessee (5/25/05)	7.	20 runs:	20-0 vs. Radford (2/18/05)
7.	8 at Furman (3/18/09) 8 vs. Presbyterian (3/3/10) 7 vs. Auburn (3/7/97)		20 runs:	24-4 vs. College of Charleston (3/22/11)
	7 vs. Western Carolina (3/19/97) 7 vs. Clemson (4/23/97) 7 vs. College of Charleston (3/17/98)	9.	19 runs:	vs. Delaware State (2/18/00)
	7 at Vanderbilt (4/13/02) 7 at Vanderbilt (4/14/02) 7 vs. Wofford (3/19/03)	10.	18 runs:	30-12 vs. Western Carolina (3/19/97)
	7 vs. UNC Wilmington (2/21/04) 7 at Arkansas (3/28/04) 7 vs. Georgia (5/19/07) 7 vs. Alabama (5/2/10)		18 runs:	19-1 vs. Charleston Southern (2/9/02)
	7 at Kentucky (5/7/10) 7 vs. College of Charleston (3/22/11)		18 runs:	20-2 vs. Duquesne (2/28/04)
Home Ru				
1. 2.	8 at Georgia (6/10/06) 7 vs. Clemson (4/23/97) 7 vs. Charleston Southern (2/14/04) 7 vs. Wigtheon (5/5/10)		18 runs:	19-1 vs. Niagara (2/26/05)
5.	7 vs. Winthrop (5/5/10) 6 vs. Ole Miss (3/16/97)			



6 vs. Alabama (3/22/98) 6 vs. Vanderbilt (4/24/98) 6 vs. Vanderbilt (3/27/99) 6 at Kentucky (4/22/00) 6 at Clemson (3/3/01) 6 vs. Niagara (2/26/05) 6 at Kentucky (3/28/09)



## **2012 ROSTER**

No.	Name	Pos.	В-Т	Ht.	Wt.	CIExp.	Hometown	Previous School
3	Tanner English	OF	R-R	5-7	160	FrHS	Murrells Inlet, S.C.	St. James HS
4	Connor Bright	INF	R-R	5-9	165	FrHS	Mt. Pleasant, S.C.	Wando HS
5	Patrick Harrington	OF/C	R-R	5-9	195	FrRS	Virginia Beach, Va.	. Kellam HS
6	Joel Seddon	RHP	R-R	6-0	165	FrHS	St. Clair, Mich.	St. Clair HS
8	TJ Costen	INF/OF	R-R	5-9	170	FrHS	Virginia Beach, Va.	First Colonial HS
9	Joey Pankake	INF	R-R	6-0	195	FrHS	Easley, S.C.	Easley HS
10	Drake Thomason	RHP	R-R	6-1	205	FrRS	Greenville, S.C.	Eastside HS
11	Sean Sullivan	OF	R-R	6-3	195	JrTR	Columbia, S.C.	Winthrop University
13	Christian Walker	1B/3B	R-R	6-0	220	Jr2L	Limerick, Pa.	Kennedy-Kenrick HS
14	Evan Beal	RHP	R-R	6-3	185	FrHS	Fairfax Station, Va.	South County HS
15	Nolan Belcher	LHP	L-L	5-8	155	Jr2L	Augusta, Ga.	Greenbrier HS
16	Chase Vergason	INF	L-R	6-0	180	JrJC	Orlando, Fla.	Brevard CC
17	Seth Constable	OF	R-R	5-9	180	FrHS	Lewisville, N.C.	Forsyth Country Day HS
18	Dante Rosenberg	С	R-R	5-11	185	JrRS	Coral Springs, Fla.	Palm Beach CC
19	Tanner Lovick	INF	L-R	6-0	175	JrJC	Winterville, N.C.	Pitt CC
20	LB Dantzler	INF	L-R	5-11	205	JrJC	Winter Haven, Fla.	State College of Florida (Manatee-Sarasota)
21	Grayson Greiner	С	R-R	6-5	215	FrHS	Columbia, S.C.	Blythewood HS
22	Matt Price	RHP	R-R	6-2	215	Jr2L	Sumter, S.C.	Sumter HS
23	Vince Fiori	LHP	L-L	5-11	170	Fr. HS	Ramsey, N.J.	Ramsey HS
24	Brison Celek	1B	R-R	6-0	225	So1L	Charleston, S.C.	Bishop England HS
25	Adam Westmoreland	LHP	L-L	6-5	270	Jr2L	Cayce, S.C.	Brookland-Cayce HS
26	Adam Matthews	OF	R-R	6-1	195	Sr3L	Lexington, S.C.	White Knoll HS
27	Forrest Koumas	RHP	R-R	5-10	210	So1L	Lugoff, S.C.	Lugoff-Elgin HS
29	Michael Roth	LHP/1B	L-L	6-1	210	Sr3L	Greer, S.C.	Riverside HS
30	Erik Payne	INF/C	R-R	6-0	180	So1L	Richmond, Va.	Mills Godwin HS
31	Evan Marzilli	0F	L-L	5-11	180	Jr2L	Cranston, R.I.	Bishop Hendricken HS
32	Ethan Carter	RHP	R-R	6-4	225	JrJC	Newport News, Va.	
33	Kyle Martin	1B	L-L	6-1	215	FrHS	Greenville, S.C.	Wade Hampton HS
34	Jordan Montgomery	LHP	L-L	6-3	215	FrHS	Sumter, S.C.	Sumter HS
35	Logan Munson	LHP	L-L	6-0	225	Sr1L	Columbia, S.C.	University of North Carolina
36	Hunter Privette	RHP	R-R	6-2	180	JrJC	Hartsville, S.C.	Florence Darlington Tech
38	Tyler Webb	LHP	L-L	6-6	225	Jr2L	Nassawadox, Va.	Northampton HS
39	Patrick Sullivan	RHP	R-R	6-2	200	Jr2L	Columbia, S.C.	A.C. Flora HS
44	Colby Holmes	RHP	R-R	5-11	200	Jr2L	Conway, S.C.	Conway HS

## **Coaching Staff**

**HEAD COACH:** 

**ASSOCIATE HEAD COACH ASSISTANT HEAD COACH: ASSISTANT COACH:** 

STUDENT ASSISTANT COACH: STRENGTH & CONDITIONING COACH: ASSOCIATE ATHLETIC TRAINER:

**DIRECTOR OF OPERATIONS: STUDENT MANAGERS:** 

**GRADUATE ASSISTANT ATHLETIC TRAINER:** 

**STUDENT ATHLETIC TRAINERS:** 

Ray Tanner (16th season) (NC State, 1980)

Chad Holbrook (4th season) (North Carolina, 1994) 12 Jerry Meyers (10th season) (Iowa State, 1987)

41 Sammy Esposito (5th season) (NC State, 2005)

55 Drew Meyer (1st season)

Billy Anderson **Brainard Cooper** Kyle Lipsey

Rob Kish, Carter Scheetz

Kristen Sutton

Morgan Blankenship, Alex Hall, Kayla Price

#### **Pronunciations**

Brison CELEK Selleck T.J. COSTEN Cahs-ten Forrest KOUMAS Coo-mehs Joel SEDDON Said-en Drake THOMASON Tom-uh-sen





#### 2012 South Carolina Baseball Overall Statistics for South Carolina (as of Jun 03, 2012) (All games Sorted by Batting avg)

Record: 43-17 Home: 30-7 Away: 11-8 Neutral: 2-2 SEC: 18-11

Player	avg	gp-gs	ab	r	h	2b	3b	hr	rbi	tb	slg%	bb	hp	so	gdp	ob%	sf	sh	sb-att	ро	а	е	fld%
13 Christian Walker	.319	58-57	210	44	67	11	2	11	53	115	.548	43	8	21	6	.447	3	0	2-3	470	22	5	.990
3 Tanner English	.307	60-59	215	39	66	4	4	0	21	78	.363	13	3	59	1	.352	2	8	9-12	110	5	1	.991
31 Evan Marzilli	.288	60-60	236	50	68	12	3	2	30	92	.390	27	9	48	0	.371	8	5	12-16	154	4	1	.994
9 Joey Pankake	.286	57-53	203	40	58	15	3	2	25	85	.419	28	4	35	4	.380	2	8	3-7	78	142	16	.932
20 LB Dantzler	.260	60-60	231	32	60	12	0	9	44	99	.429	25	2	32	3	.333	3	3	0-2	45	114	4	.975
16 Chase Vergason	.250	45-34	104	14	26	7	0	1	7	36	.346	20	8	15	2	.403	2	6	0-0	66	86	4	.974
26 Adam Matthews	.241	57-55	195	26	47	5	0	5	25	67	.344	18	3	40	2	.311	3	9	7-9	102	4	3	.972
21 Grayson Greiner	.236	55-48	174	25	41	12	1	6	31	73	.420	28	4	43	4	.349	3	1	0-1	336	32	1	.997
33 Kyle Martin	.323	35-18	65	10	21	5	0	1	11	29	.446	8	0	14	0	.382	3	1	0-0	37	1	0	1.000
8 TJ Costen	.280	34-10	50	12	14	4	1	1	2	23	.460	8	1	18	0	.390	0	0	1-4	9	3	1	.923
30 Erik Payne	.264	34-27	87	7	23	4	2	3	16	40	.460	2	4	27	0	.299	4	4	2-2	35	46	2	.976
18 Dante Rosenberg	.237	27-18	59	7	14	3	0	0	7	17	.288	5	1	10	3	.308	0	5	0-0	158	18	2	.989
4 Connor Bright	.236	30-20	72	8	17	1	0	0	9	18	.250	6	1	18	1	.304	0	2	1-2	10	21	1	.969
29 Michael Roth	.235	15-3	17	0	4	2	0	0	2	6	.353	3	0	7	0	.350	0	1	0-0	11	21	1	.970
24 Brison Celek	.228	28-12	57	3	13	5	0	0	8	18	.316	8	0	12	1	.318	1	0	0-1	4	0	0	1.000
11 Sean Sullivan	.161	18-6	31	3	5	0	1	0	5	7	.226	2	0	9	1	.212	0	4	0-0	4	0	0	1.000
44 Colby Holmes	.000	1-1	0	0	0	0	0	0	0	0	.000	0	0	0	0	.000	0	0	0-0	3	12	1	.938
6 Joel Seddon	.000	2-0	0	1	0	0	0	0	0	0	.000	0	0	0	0	.000	0	0	0-0	1	1	0	1.000
5 Patrick Harrington	.000	2-0	0	1	0	0	0	0	0	0	.000	0	0	0	0	.000	0	0	0-0	0	0	0	.000
19 Tanner Lovick	.000	1-0	0	0	0	0	0	0	0	0	.000	0	0	0	0	.000	0	0	0-0	1	0	0	1.000
Totals	.271	60	2006	322	544	102	17	41	296	803	.400	244	48	408	28	.358	34	57	37-59	1641	586	46	.980
Opponents	.224	60	2002	209	449	61	5	36	201	628	.314	182	41	499	30	.301	11	43	34-55	1578	568	77	.965

LOB - Team (490), Opp (429). DPs turned - Team (43), Opp (34). CI - Team (0), Opp (1). IBB - Team (15), Walker 9, Dantzler 2, Greiner 2, Celek 1, English 1, Opp (10). Picked off - English 2, Costen 2, Matthews 2, Marzilli 1.

## (All games Sorted by Earned run avg)

D.	l					ı						ı	-			ا م					
Player	era	w-I	app gs	cg	sho	sv	ip	<u>h</u>	r	er	bb	so	2b	3b		b/avg		np	DK S		
29 Michael Roth	2.68	6-1	16 16	0	0/2	0	107.1	83	36	32	35	76	11	2	5	.215	5	7	0	3	12
44 Colby Holmes	3.00	7-1	13 13	0	0/2	0	69.0	58	26	23	13	58	8	0	7	.226	3	6	0	3	1
22 Matt Price	3.63	4-4	23 5	0	0/2	10	67.0	47	29	27	28	78	10	1	2	.197	3	10	0	2	4
34 Jordan Montgomery	4.05	5-1	14 12	0	0/0	0	66.2	66	34	30	9	51	11	1	4	.259	2	1	0	1	8
32 Ethan Carter	0.00	1-0	5 0	0	0/1	0	10.0	3	0	0	2	10	0	0	0	.088	0	0	0	0	0
36 Hunter Privette	1.86	1-0	15 0	0	0/1	0	9.2	9	2	2	2	14	0	1	1	.243	1	3	0	0	0
38 Tyler Webb	2.01	5-1	33 0	0	0/4	3	44.2	39	12	10	11	46	8	0	0	.234	2	3	0	1	4
15 Nolan Belcher	2.17	4-2	18 2	0	0/3	2	29.0	21	7	7	13	34	2	0	5	.206	1	1	0	0	2
6 Joel Seddon	2.76	2-0	9 3	0	0/1	1	16.1	9	5	5	6	13	2	0	2	.164	2	2	0	0	0
25 Adam Westmoreland	2.86	2-1	7 4	0	0/1	0	22.0	20	7	7	4	14	2	0	1	.238	1	2	1	0	0
39 Patrick Sullivan	3.52	0-0	13 1	0	0/2	0	23.0	25	9	9	11	16	1	0	2	.284	2	0	0	0	0
14 Evan Beal	3.83	4-4	26 1	0	0/1	5	47.0	32	20	20	27	52	2	0	3	.201	5	2	0	1	9
35 Logan Munson	4.50	0-0	11 0	0	0/1	0	8.0	8	4	4	2	8	2	0	1	.250	0	0	0	0	0
27 Forrest Koumas	4.56	2-2	17 3	0	0/0	3	25.2	27	16	13	16	28	1	0	3	.270	0	4	1	0	3
10 Drake Thomason	9.00	0-0	2 0	0	0/0	0	1.0	1	1	1	1	1	1	0	0	.250	0	0	0	0	0
23 Vince Fiori	13.50	0-0	2 0	0	0/1	0	0.2	1	1	1	2	0	0	0	0	.333	0	0	0	0	0
Totals	3.14	43-17	60 60	0	7/7	24	547.0	449	209	191	182	499	61	5	36	.224	27	41	2	11	43
Opponents	4.50	17-43	60 60	3	0/0	9	526.0	544	322	263	244	408	102	17	41	.271	41	48	6	34	57

PB - Team (2), Greiner 2, Opp (10). Pickoffs - Team (3), Roth 2, Koumas 1, Opp (7). SBA/ATT - Greiner (22-39), Rosenberg (12-16), Price (11-12), Roth (6-10), Beal (7-9), Montgomery (4-5), Belcher (2-4), Webb (0-3), Holmes (1-3), Koumas (0-3), Sullivan, P. (1-2), Seddon (0-2), Privette (1-1), Westmoreland (1-1).

## 2012 South Carolina Baseball Overall Statistics for South Carolina (as of Jun 03, 2012) (All games Sorted by Fielding pct)

Player	c	ро	а	е	fld%	dp	sba	csb	sba%	pb	ci
33 Kyle Martin	38	37	1	0	1.000	5	0	0		0	0
34 Jordan Montgomery	19	0	19	0	1.000	0	4	1	.800	0	0
14 Evan Beal	12	3	9	0	1.000	0	7	2	.778	0	0
11 Sean Sullivan	4	4	0	0	1.000	0	0	0		0	0
24 Brison Celek	4	4	0	0	1.000	1	0	0		0	0
32 Ethan Carter	3	0	3	0	1.000	0	0	0		0	0
15 Nolan Belcher	2	1	1	0	1.000	0	2	2	.500	0	0
6 Joel Seddon	2	1	1	0	1.000	0	0	2	.000	0	0
19 Tanner Lovick	1	1	0	0	1.000	0	0	0		0	0
25 Adam Westmoreland	1	0	1	0	1.000	0	1	0	1.000	0	0
39 Patrick Sullivan	1	0	1	0	1.000	0	1	1	.500	0	0
36 Hunter Privette	1	0	1	0	1.000	0	1	0	1.000	0	0
21 Grayson Greiner	369	336	32	1	.997	3	22	17	.564	2	0
31 Evan Marzilli	159	154	4	1	.994	3	0	0		0	0
3 Tanner English	116	110	5	1	.991	2	0	0		0	0
13 Christian Walker	497	470	22	5	.990	31	0	0		0	0
18 Dante Rosenberg	178	158	18	2	.989	0	12	4	.750	0	0
30 Erik Payne	83	35	46	2	.976	10	0	0		0	0
20 LB Dantzler	163	45	114	4	.975	9	0	0		0	0
16 Chase Vergason	156	66	86	4	.974	18	0	0		0	0
26 Adam Matthews	109	102	4	3	.972	2	0	0		0	0
29 Michael Roth	33	11	21	1	.970	0	6	4	.600	0	0
4 Connor Bright	32	10	21	1	.969	2	0	0		0	0
44 Colby Holmes	16	3	12	1	.938	2	1	2	.333	0	0
9 Joey Pankake	236	78	142	16	.932	25	0	0		0	0
8 TJ Costen	13	9	3	1	.923	1	0	0		0	0
22 Matt Price	10	3	6	1	.900	0	11	1	.917	0	0
38 Tyler Webb	9	0	8	1	.889	1	0	3	.000	0	0
27 Forrest Koumas	6	0	5	1	.833	0	0	3	.000	0	0
5 Patrick Harrington	0	0	0	0	.000	0	0	0		0	0
23 Vince Fiori	0	0	0	0	.000	0	0	0		0	0
35 Logan Munson	0	0	0	0	.000	0	0	0		0	0
10 Drake Thomason	0	0	0	0	.000	0	0	0		0	0
Totals	2273	1641	586	46	.980	43	34	21	.618	2	0
Opponents	2223	1578	568	77	.965	34	37	22	.627	10	1

Hitting minimums - 1 Games 1 AB 2.0 TPA/Game Pitching minimums - 66 IP

# 2012 South Carolina Baseball Game Results for South Carolina (as of Jun 03, 2012) (All games)

Date	Opponent		Score	Inns	Overall	SEC	Pitcher of record	Attend	Time
Feb 17, 2012	VMI	W	2-1	9	1-0-0	0-0-0	Webb (W 1-0)	8242	2:04
Feb 18, 2012	VMI-1	W	3-2	9	2-0-0	0-0-0	Carter (W 1-0)	7675	2:12
Feb 18, 2012	VMI-2	W	13-1	9	3-0-0	0-0-0	Holmes (W 1-0)	7336	2:22
Feb 24, 2012	ELON	W	8-1	9	4-0-0	0-0-0	Roth (W 1-0)	6618	2:24
Feb 25, 2012	ELON	W	3-2	9	5-0-0	0-0-0	Price (W 1-0)	7606	2:22
Feb 26, 2012	ELON	W	6-0	9	6-0-0	0-0-0	Holmes (W 2-0)	7304	2:04
Feb 28, 2012	PRESBYTERIAN	W	2-1	9	7-0-0	0-0-0	Belcher (W 1-0)	6521	2:06
Mar 02, 2012	vs #15 Clemson	W	3-2	(11)	8-0-0	0-0-0	Koumas (W 1-0)	5851	3:26
Mar 03, 2012	#15 CLEMSON	W	9-6	9	9-0-0	0-0-0	Beal (W 1-0)	8242	3:08
Mar 04, 2012	at #15 Clemson	L	5-6	9	9-1-0	0-0-0	Koumas (L 1-1)	6039	2:52
Mar 07, 2012	UNC ASHEVILLE	W	8-1	9	10-1-0	0-0-0	Seddon (W 1-0)	6403	2:32
Mar 09, 2012	PRINCETON	W	2-1	9	11-1-0	0-0-0	Roth (W 2-0)	6813	2:21
Mar 10, 2012	PRINCETON	W	6-1	9	12-1-0	0-0-0	Price (W 2-0)	7426	2:28
Mar 11, 2012	PRINCETON	W	3-1	9	13-1-0	0-0-0	Holmes (W 3-0)	7122	2:10
Mar 13, 2012	CHARLESTON SOUTHERN	W	5-2	9	14-1-0	0-0-0	Westmoreland (W 1-0)	6836	2:16
Mar 14, 2012	APPALACHIAN STATE	W	6-4	9	15-1-0	0-0-0	Webb (W 2-0)	7278	2:40
* Mar 16, 2012	at #16 Kentucky	L	3-4	9	15-2-0	0-1-0	Beal (L 1-1)	2032	3:06
* Mar 17, 2012	at #16 Kentucky	L	3-4	9	15-3-0	0-2-0	Price (L 2-1)	1950	2:40
* Mar 18, 2012	at #16 Kentucky	L	3-6	9	15-4-0	0-3-0	Belcher (L 1-1)	2571	3:14
Mar 20, 2012	at Furman	W	8-5	9	16-4-0	0-3-0	Privette (W 1-0)	5965	3:31
Mar 21, 2012	WOFFORD	L	4-5	(11)	16-5-0	0-3-0	Beal (L 1-2)	6923	3:41
* Mar 22, 2012	#1 FLORIDA	W	9-3	Ì9	17-5-0	1-3-0	Price (W 3-1)	8242	3:03
* Mar 23, 2012	#1 FLORIDA	L	2-8	9	17-6-0	1-4-0	Koumas (L 1-2)	8242	2:46
* Mar 24, 2012	#1 FLORIDA	L	4-5	9	17-7-0	1-5-0	Price (L 3-2)	8242	2:27
Mar 27, 2012	at The Citadel	W	7-3	9	18-7-0	1-5-0	Montgomery (W 1-0)	4417	2:35
* Mar 30, 2012	at Vanderbilt	W	8-3	9	19-7-0	2-5-0	Roth (W 3-0)	2525	2:43
* Mar 31, 2012	at Vanderbilt	L	4-12	9	19-8-0	2-6-0	Beal (L 1-3)	3113	2:31
* Apr 01, 2012	at Vanderbilt	W	6-4	(13)	20-8-0	3-6-0	Montgomery (W 2-0)	2851	3:48
Apr 04, 2012	at Coll. of Charleston	W	7-0	9	21-8-0	3-6-0	Westmoreland (W 2-0)	1767	2:25
* Apr 06, 2012	TENNESSEE	L	4-5	9	21-9-0	3-7-0	Price (L 3-3)	8242	2:58
* Apr 07, 2012	TENNESSEE	W	2-1	9	22-9-0	4-7-0	Webb (W 3-0)	7448	2:52
* Apr 08, 2012	TENNESSEE	W	6-1	9	23-9-0	5-7-0	Holmes (W 4-0)	6981	2:18
Apr 10, 2012	THE CITADEL	W	8-0	9	24-9-0	5-7-0	Belcher (W 2-1)	7129	2:48
Apr 11, 2012	at Francis Marion	L	4-5	9	24-10-0	5-7-0	Westmoreland (L 2-1)	1755	2:22
* Apr 13, 2012	MISSISSIPPI STATE	W	7-6	9	25-10-0	6-7-0	Beal (W 2-3)	8105	2:20
* Apr 14, 2012	MISSISSIPPI STATE	W	5-3	9	26-10-0	7-7-0	Montgomery (W 3-0)	8242	2:32
* Apr 15, 2012	MISSISSIPPI STATE	W	6-4	9	27-10-0	8-7-0	Holmes (W 5-0)	7011	2:30
Apr 17, 2012	COLL. OF CHARLESTON	L	3-4	9	27-11-0	8-7-0	Belcher (L 2-2)	6913	2:52
* Apr 20, 2012	at Auburn	W	12-5	9	28-11-0	9-7-0	Roth (W 4-0)	2949	2:53
* Apr 21, 2012	at Auburn	W	5-3	9	29-11-0	10-7-0	Montgomery (W 4-0)	3701	2:37
* Apr 22, 2012	at Auburn	W	11-7	9	30-11-0	11-7-0	Holmes (W 6-0)	2747	2:54
* Apr 27, 2012	ALABAMA	W	1-0	9	31-11-0	12-7-0	Webb (W 4-0)	7403	1:59
* Apr 27, 2012	ALABAMA	W	12-11	9	32-11-0	13-7-0	Belcher (W 3-2)	8242	2:47
* Apr 28, 2012	ALABAMA	W	9-1	9	33-11-0	14-7-0	Belcher (W 4-2)	8242	2:15
May 02, 2012	DAVIDSON	W	2-1	9	34-11-0	14-7-0	Koumas (W 2-2)	7177	2:33
* May 04, 2012	at #13 Arkansas	W	8-6	(10)	35-11-0	15-7-0	Beal (W 3-3)	8982	3:33
* May 05, 2012	at #13 Arkansas	L	6-7	9	35-12-0	15-8-0	Montgomery (L 4-1)	8774	3:02
* May 06, 2012	at #13 Arkansas	W	10-7	9	36-12-0	16-8-0	Price (W 4-3)	8461	2:54
May 09, 2012	FURMAN	W	7-0	9	37-12-0	16-8-0	Seddon (W 2-0)	6774	2:36
* May 11, 2012	at Georgia	W	3-0	9	38-12-0	17-8-0	Roth (W 5-0)	2744	2:19
* May 12, 2012	at Georgia	L	5-6	(10)	38-13-0	17-9-0	Price (L 4-4)	2686	3:09
* May 18, 2012	#9 LSU-1	L	2-5	9	38-14-0	17-10-0	Roth (L 5-1)	7914	2:19
* May 18, 2012	#9 LSU-2	W	5-4	9	39-14-0	18-10-0	Webb (W 5-0)	8242	3:00
* May 19, 2012	#9 LSU	L	2-3	(10)	39-15-0	18-11-0	Beal (L 3-4)	8242	3:08
!May 23, 2012	vs Vanderbilt	L	2-3	9	39-16-0		Webb (L 5-1)	6860	2:33
! May 24, 2012	vs Auburn	W	5-3	9	40-16-0	18-11-0	Roth (W 6-1)	0	2:33
! May 25, 2012	vs Florida	L	2-7	9	40-17-0	18-11-0	Holmes (L 6-1)	9067	2:30
@ Jun 01, 2012	MANHATTAN	W	7-0	9	41-17-0	18-11-0	Holmes (W 7-1)	7043	2:18
@ Jun 02, 2012	CLEMSON	W	5-4	(12)	42-17-0	18-11-0	Beal (W 4-4)	8242	4:06
@ Jun 03, 2012	CLEMSON	W	4-3	9	43-17-0	18-11-0	Montgomery (W 5-1)	8242	2:39
							<del>-</del>		

<sup>\* =</sup> Conference game
() extra inning game

## 2012 South Carolina Baseball Games Summary for South Carolina (as of Jun 03, 2012) (All games)

Score by in South Card Opponents	olina		1 33 29	2 19 14	<b>3</b> 39 19	<b>4</b> 45 17	5 44 27	<b>6</b> 38 28	<b>7</b> 36 25	<b>8</b> 41 16	<b>9</b> 19 29	<b>EX</b> 8 5		<b>Total</b> 322 209
		Non F #	ord when Over Conferer -Conferer Iome gam Away gam Neutral s Day gam Night gam Slight store	rall ice ice ies ies ite ies ies ies ies	43-17 18-11 25-6 30-7 11-8 2-2 19-9 24-8 12-7						 After 7  After 8	leadin trailin tie leadin trailin teadin trailin	g d g d g	32-4 3-9 8-4 34-4 3-10 6-3 37-1 2-11 4-5
		1 2 5-	Right star -Run gam -Run gam •Run gam Extra innir	ies ies ies	31-10 14-12 8-0 14-3 4-3	<u>.</u> 					1 h	me run ome ru me run	n	18-10 19-5 6-2
		Scor	Shuto ing 0-2 ru 3-5 ru	uts ins	7-0 6-5 12-11	) ;			(	Opponer 	1 h	me run ome ru 2+ HR	n	30-6 10-5 3-6
			6-9 ru 10+ ru	ins ins	20-1 5-0	)						0 error . 1 erro !+ error	or	20-10 16-5 7-2
			ent 0-2 ru 3-5 ru 6-9 ru 10+ ru	ins Ins	23-0 14-10 5-6 1-1	)						0 error . 1 erro !+ error	or	13-4 12-9 18-4
		Opp. s	in 1st inni scored in Scores f scores f	1st rst	18-0 6-8 32-5 11-12						nit by o	pponer pponer are tie	nt	34-4 8-11 1-2
Record wl Runs W-L	nen team 0 0-0	scores: 1 1-0	2 5-5	3 5-4	4 1-5	)	5 6-2	6 6-	l	7 5-0	{ 6-		9 3-0	10+ 5-0
Record wl Runs W-L	nen oppoi 0 7-0	nent scor 1 12-0	es: 2 4-0	3 7-2	4 5-3	3	5 2-5	6 3-3		7 2-2	} 0-		9 0-0	10+ 1-1
Record wi Inn. W-L	nen leadir 1 17-0	ng after: 2 17-2	3 25-4	4 30-4	5 33-		6 32-4	7 34-		8 37-1				
Record wl Inn. W-L	nen trailin 1 6-8	<b>g after:</b> 2 8-8	3 6-11	4 3-12	5 4-8		6 3-9	7 3-1		8 2-11				
Record wl Inn. W-L	nen tied a 1 20-9	fter: 2 18-7	3 12-2	4 10-1	5 6-4		6 8-4	7 6-3		8 4-5				
Current wii	nnina strez	ak: 3												

Current winning streak: 3 Longest winning streak: 9 Longest losing streak: 3

Home attendance : 278905 ( 37 dates avg = 7537 ) Away attendance : 97807 ( 23 dates avg = 4252 ) Total attendance: 376712 ( 60 dates avg = 6278 )

## 2012 South Carolina Baseball Team Game-by-Game for South Carolina (as of Jun 03, 2012) Batting (All games)

Feb 18	Date	Opponent	ab	r	h	rbi	2b	3b	hr	bb	ibb	sb	cs	hbp	sac	sf	gdp	k	ро	a	е	avg
Feb 18 WMI 38 13 16 13 3 1 2 4 0 0 0 0 1 1 2 0 6 6 27 9 0 347 Feb 24 ELON 29 8 8 8 1 1 1 4 4 0 1 2 1 2 1 2 2 0 6 6 27 9 0 347 Feb 25 ELON 30 3 7 2 0 0 0 0 3 0 0 1 0 0 0 0 1 5 27 8 1 331 Feb 25 ELON 30 3 7 2 2 0 0 0 0 3 0 0 1 0 0 0 0 0 1 5 27 8 1 331 Feb 25 ELON 30 6 6 6 0 1 1 2 0 0 0 0 0 0 0 0 0 1 5 27 8 1 331 Feb 25 ELON 30 6 6 6 0 0 1 1 2 0 0 0 0 0 0 0 0 0 0 0 0 0 0 0	Feb 17	VMI	30	2	9	1	0	0	0	1	0	0	2	1	1	0	1	3	27	10	1	.300
Feb 25 ELON 99 8 8 8 1 1 1 4 0 1 2 1 2 2 0 7 77 17 12 1 331 Feb 26 ELON 99 8 7 2 0 0 0 3 0 0 1 0 0 0 1 5 27 10 2 12 1 331 Feb 26 ELON 30 37 2 0 0 0 3 0 0 1 0 0 0 0 0 5 27 10 0 292 Feb 26 ELON 13 3 2 6 6 6 6 0 1 1 2 0 0 1 0 0 0 0 0 0 5 27 10 0 292 Feb 26 ELON 13 3 2 6 6 6 6 0 1 1 2 0 0 1 0 0 0 0 0 0 0 5 27 10 0 292 Feb 28 PERSYFERIAN 27 2 4 2 0 1 1 3 3 0 1 0 0 1 3 0 0 0 1 3 27 9 0 292 Feb 28 PERSYFERIAN 27 2 4 2 0 1 1 1 3 0 1 0 0 1 1 0 0 5 27 10 0 294 Man 20 VS Clamson 33 8 3 8 3 8 3 0 0 0 3 0 0 1 0 0 1 3 0 0 0 1 3 23 38 5 Man 20 1 1 1 1 1 1 1 1 1 1 1 1 1 1 1 1 1 1	Feb 18	VMI						0	0	3	0	1	0	0	0		2	3		8	1	
Feb 25 ELON 30 3 7 2 0 0 0 3 0 0 1 0 0 0 0 1 5 27 8 1 312 Feb 26 ELON 30 3 7 2 0 0 0 0 0 0 0 0 0 0 1 5 27 10 0 224 Feb 28 PERSBYTERIAN 32 6 6 6 0 1 1 2 0 0 0 0 0 0 0 0 8 27 9 0 292 Feb 28 PERSBYTERIAN 32 2 0 1 1 3 0 1 0 1 1 0 0 5 27 10 0 224 Mar 03 CLEMSON 38 3 8 3 0 0 0 3 0 1 0 0 1 1 0 0 1 3 37 9 3 265 Mar 03 CLEMSON 38 3 8 3 0 0 0 3 0 1 0 0 1 0 0 1 1 0 0 5 27 1 0 0 224 Mar 03 CLEMSON 38 5 9 11 8 2 0 2 4 0 0 0 0 0 0 0 0 0 1 1 0 25 6 3 267 Mar 03 CLEMSON 37 9 5 1 1 8 2 0 2 4 0 0 0 0 0 0 0 0 1 1 0 25 6 3 267 Mar 04 Mar 04 BLOCK SHEVILLE 37 5 9 5 1 0 2 4 0 0 0 0 0 0 0 0 1 1 0 25 7 6 0 326 Mar 04 Mar 04 BLOCK SHEVILLE 37 5 9 5 1 0 2 4 0 0 0 0 0 0 0 0 1 1 0 25 7 6 0 326 Mar 04 Mar 04 BLOCK SHEVILLE 37 5 9 5 1 0 2 4 0 0 0 0 0 0 0 0 1 1 0 25 7 6 0 326 Mar 04 Mar 04 BLOCK SHEVILLE 37 5 9 5 1 0 2 4 0 0 0 0 0 0 0 0 1 1 0 25 7 6 0 326 Mar 04 Mar 10 BLOCK SHEVILLE 37 5 9 5 1 0 2 4 0 0 0 0 0 0 0 0 1 1 0 2 5 7 6 0 326 Mar 10 BLOCK SHEVILLE 37 5 9 5 1 0 2 4 0 0 0 0 0 0 1 0 2 1 1 1 1 1 1 1 1 1 1 1	Feb 18			13	16	13	3	1	2	4	0	0	0	0	1	2	0	6			0	
Feb 26	Feb 24	ELON	29	8	8	8	1	1	1	4	0	1	2	1	2	2	0	7	27	12	1	
Feb 28	Feb 25			3	7	2	0	0	0	3	0	0	1	0	0	0	1	5		8	1	
Mar O2 vs Clemson 38 3 8 8 3 0 0 0 3 3 0 1 0 1 3 0 0 18 33 3 9 3 255 Mar O3 1 CLEMSON 35 9 11 8 2 0 2 4 0 0 1 0 3 1 0 0 8 27 8 2 271 Mar O4 al Clemson 37 5 9 9 5 1 0 2 4 0 1 0 0 1 0 1 1 3 0 0 18 27 8 2 271 Mar O4 al Clemson 37 5 9 9 5 1 0 2 4 0 1 0 0 1 0 1 1 1 1 0 25 6 3 265 Mar O4 1 1 1 1 1 1 1 1 1 1 1 1 1 1 1 1 1 1	Feb 26	ELON	32	6	6	6	0	1	1	2	0	0	0	0	0	0	0	8	27	9	0	.292
Mar Od ALCIEMSON 35 9 11 8 2 0 2 4 0 0 1 0 3 1 0 0 8 27 8 2 271 Mar Od ALCIEMSON 37 5 9 5 1 0 2 4 0 0 1 0 3 1 0 0 0 8 27 8 2 275 Mar Od UNC ASHEVILLE 30 8 11 8 2 0 0 6 0 0 1 1 2 1 1 1 1 3 27 7 0 276 Mar Od UNC ASHEVILLE 30 8 1 11 8 2 0 0 6 0 0 1 2 1 1 1 1 3 27 7 6 0 278 Mar Od PRINCETON 33 2 10 2 3 0 1 5 0 1 0 0 1 0 0 1 0 0 10 2 7 6 0 278 Mar Od PRINCETON 35 6 1 2 3 1 0 0 7 0 1 1 0 0 1 0 0 10 2 7 0 0 283 Mar Od PRINCETON 35 6 1 2 3 1 0 0 7 0 1 1 0 0 1 0 0 10 2 7 0 1 283 Mar Od PRINCETON 36 6 12 3 1 0 0 0 7 0 1 1 0 0 1 0 0 0 2 7 0 1 283 Mar Od PRINCETON 36 6 12 3 1 0 0 0 0 0 0 1 1 0 0 0 0 2 7 0 1 2 2 0 1 0 0 2 83 Mar Od PRINCETON 36 6 12 3 1 0 0 0 0 0 0 0 1 1 0 0 0 0 0 2 7 0 1 2 2 0 1 0 0 0 0 0 0 1 3 27 9 0 281 Mar Od PRINCETON 37 3 3 1 0 3 0 0 1 0 2 0 0 1 0 0 0 0 0 1 3 27 9 0 281 Mar Od PRINCETON 38 3 3 10 3 0 0 1 2 0 0 1 1 0 0 0 0 0 1 3 27 9 0 281 Mar Od PRINCETON 38 3 3 10 2 4 0 0 0 1 3 0 0 0 1 1 1 3 0 1 1 3 2 7 9 0 281 Mar Od PRINCETON 38 4 8 4 1 0 0 1 2 0 0 1 1 1 3 0 1 1 3 8 25 11 1 2 82 0 1 1 2 2 0 0 0 0 0 1 0 0 0 0 0 1 3 2 7 7 0 285 Mar Od PRINCETON 38 4 8 4 1 0 0 1 2 0 0 1 1 1 3 0 0 1 3 8 25 11 1 2 82 0 1 0 0 0 0 0 0 0 0 0 0 0 0 0 0 0 0 0	Feb 28	PRESBYTERIAN	27	2	4	2	0	1	1	3	0	1	0	1	1	0	0	5	27	10	0	.274
Mar Od ALCIEMSON 35 9 11 8 2 0 2 4 0 0 1 0 3 1 0 0 8 27 8 2 271 Mar Od ALCIEMSON 37 5 9 5 1 0 2 4 0 0 1 0 3 1 0 0 0 8 27 8 2 275 Mar Od UNC ASHEVILLE 30 8 11 8 2 0 0 6 0 0 1 1 2 1 1 1 1 3 27 7 0 276 Mar Od UNC ASHEVILLE 30 8 1 11 8 2 0 0 6 0 0 1 2 1 1 1 1 3 27 7 6 0 278 Mar Od PRINCETON 33 2 10 2 3 0 1 5 0 1 0 0 1 0 0 1 0 0 10 2 7 6 0 278 Mar Od PRINCETON 35 6 1 2 3 1 0 0 7 0 1 1 0 0 1 0 0 10 2 7 0 0 283 Mar Od PRINCETON 35 6 1 2 3 1 0 0 7 0 1 1 0 0 1 0 0 10 2 7 0 1 283 Mar Od PRINCETON 36 6 12 3 1 0 0 0 7 0 1 1 0 0 1 0 0 0 2 7 0 1 283 Mar Od PRINCETON 36 6 12 3 1 0 0 0 0 0 0 1 1 0 0 0 0 2 7 0 1 2 2 0 1 0 0 2 83 Mar Od PRINCETON 36 6 12 3 1 0 0 0 0 0 0 0 1 1 0 0 0 0 0 2 7 0 1 2 2 0 1 0 0 0 0 0 0 1 3 27 9 0 281 Mar Od PRINCETON 37 3 3 1 0 3 0 0 1 0 2 0 0 1 0 0 0 0 0 1 3 27 9 0 281 Mar Od PRINCETON 38 3 3 10 3 0 0 1 2 0 0 1 1 0 0 0 0 0 1 3 27 9 0 281 Mar Od PRINCETON 38 3 3 10 2 4 0 0 0 1 3 0 0 0 1 1 1 3 0 1 1 3 2 7 9 0 281 Mar Od PRINCETON 38 4 8 4 1 0 0 1 2 0 0 1 1 1 3 0 1 1 3 8 25 11 1 2 82 0 1 1 2 2 0 0 0 0 0 1 0 0 0 0 0 1 3 2 7 7 0 285 Mar Od PRINCETON 38 4 8 4 1 0 0 1 2 0 0 1 1 1 3 0 0 1 3 8 25 11 1 2 82 0 1 0 0 0 0 0 0 0 0 0 0 0 0 0 0 0 0 0	Mar 02	vs Clemson	38	3	8	3	0	0	0	3	0	1	0	1	3	0	0	13		9	3	
Mar Of UNIC ASHEVILLE 30 8 11 8 2 0 0 6 0 0 1 2 1 1 1 10 25 6 3 227 Mar Of OPERINCETON 33 2 10 2 3 0 1 5 0 1 0 0 1 0 1 0 10 27 6 0 288 Mar I1 PRINCETON 35 6 12 3 1 0 0 7 0 1 1 0 0 1 0 0 1 0 2 7 6 0 288 Mar I1 PRINCETON 35 6 12 3 1 0 0 7 0 1 1 0 0 1 0 0 1 0 2 7 6 0 288 Mar I1 PRINCETON 35 6 12 3 1 0 0 7 0 1 1 0 0 0 0 2 1 0 2 27 0 1 288 Mar I1 PRINCETON 35 6 12 3 1 0 0 7 0 1 1 0 0 0 0 2 1 0 2 27 0 1 278 Mar OF	Mar 03				11		2	0		4	0	1	0	3	1	0	0			8		
Mar OP   MINC ASHEVILLE   30 8 11 18 2 0 0 6 6 0 0 1 2 2 1 1 1 3 27 7 0 276   Mar OP   PRINCETON   33 2 10 2 3 0 1 5 5 0 1 0 0 1 0 0 10 2 7 6 0 278   Mar I				5	9			0		4	0	0	0		0	0	1	10				
Mar 10 PRINCETON 33 2 10 2 3 0 1 5 0 1 0 0 1 0 0 10 27 6 0 278 Mar 11 PRINCETON 35 6 12 3 1 0 0 7 0 1 1 0 0 0 1 0 0 10 27 6 0 283 Mar 11 PRINCETON 35 6 12 3 1 0 0 7 0 1 1 0 0 0 0 2 1 0 0 2 27 0 1 278 Mar 11 PRINCETON SOUTH 34 5 11 5 3 1 0 2 0 1 4 0 0 0 0 0 2 1 0 0 2 27 0 1 278 Mar 14 APPALACHIAN STATE 34 6 9 5 3 0 0 10 2 0 0 0 1 1 0 0 0 3 27 5 0 280 Mar 14 APPALACHIAN STATE 34 6 9 5 3 0 0 10 2 0 0 0 1 1 0 0 0 3 27 5 0 280 Mar 14 APPALACHIAN STATE 34 6 9 5 3 0 0 10 2 0 0 0 1 1 0 0 0 3 27 5 0 280 Mar 14 APPALACHIAN STATE 34 6 9 5 3 0 0 10 2 0 0 0 1 1 0 0 0 3 27 5 0 280 Mar 14 APPALACHIAN STATE 34 6 9 5 3 0 0 10 2 0 0 0 1 1 0 0 0 3 27 5 0 280 Mar 17 1 280 Mar 18 Acenucky 36 3 11 3 10 0 2 4 0 0 4 0 0 1 0 2 1 3 0 1 8 25 11 1 282 Mar 17 1 281 ACENUCKY 36 3 11 3 10 0 2 4 0 0 4 0 0 1 0 2 1 3 8 24 9 0 284 Mar 18 Acenucky 36 3 11 3 1 0 0 2 0 0 0 2 1 0 0 0 2 1 0 1 6 2 4 7 0 285 Mar 20 00 FFORD 38 4 8 4 8 4 1 0 1 5 0 0 1 0 0 0 1 1 0 2 6 27 7 1 292 Mar 21 WOFFORD 38 4 8 4 8 4 1 0 1 5 0 0 0 0 0 0 1 1 0 1 0 1 0 1 0 1					11		2			6							1					
Mar 10 PRINCETON									1			1			i		Ò					
Mart 11 PRINCETON SOUTH 34 6 9 5 3 10 0 1 4 0 0 0 0 2 1 0 2 27 0 1 278 Mart 14 APPALACHIAN STATE 34 6 9 5 3 1 0 0 10 2 0 0 0 1 3 0 1 8 27 9 0 281 Mart 14 APPALACHIAN STATE 34 6 9 5 3 0 0 10 2 0 0 0 1 1 0 0 0 3 27 5 0 280 Mart 16 14 Kentucky 33 3 10 3 10 2 4 0 0 0 1 1 0 0 0 1 1 0 0 3 27 7 5 0 280 Mart 17 1 280 Mart 17 2 1 1 1 1 1 1 1 1 1 1 1 1 1 1 1 1 1									Ò	7		i			i							
Mar 13 CHARLESTON SOUTH 34 5 11 5 3 1 0 2 2 0 1 0 0 0 0 1 3 27 9 0 281 Mar 14 A APPALACHIBAN STATE 34 6 9 5 3 0 0 10 2 0 0 0 1 1 0 0 3 27 5 0 280 Mar 16 at Kentucky 31 3 10 3 0 0 1 3 0 0 1 1 1 3 0 1 8 25 11 1 282 Mar 17 at Kentucky 31 3 10 2 4 0 0 0 4 0 0 1 0 2 1 3 8 24 9 0 284 Mar 18 at Kentucky 36 3 11 3 1 0 0 2 2 0 0 0 0 2 1 0 1 6 24 7 0 285 Mar 20 at Eruman 40 8 16 6 1 0 1 6 0 1 0 0 0 1 1 0 1 6 24 7 0 285 Mar 21 WOFFORD 38 4 8 4 1 0 1 6 0 0 0 0 0 1 1 0 1 6 24 7 0 285 Mar 22 ELORIDA 34 9 12 8 1 0 1 6 0 0 0 0 0 1 1 0 1 1 33 13 13 1288 Mar 23 FLORIDA 34 9 12 8 1 0 1 6 0 0 0 0 0 1 1 0 1 1 33 13 13 1288 Mar 24 1 WOFFORD 38 4 8 4 1 0 0 1 5 0 1 1 0 0 0 1 1 0 1 1 33 13 1 288 Mar 27 at The Clitadel 35 7 9 7 3 1 0 1 2 0 0 0 0 0 0 0 0 1 0 0 1 2 7 7 0 285 Mar 27 at The Clitadel 35 7 9 7 3 1 0 3 0 1 1 0 1 1 1 1 0 0 0 6 27 8 0 280 Mar 31 at Vanderbilt 36 8 9 9 2 2 2 0 0 0 2 2 1 1 1 0 1 0 0 0 1 0 0 1 0 2 2 1 2 2 280 Mar 31 at Vanderbilt 49 6 12 6 2 0 2 7 2 1 1 1 0 2 0 1 0 0 1 0 2 2 1 1 3 2 2 2 2 2 2 2 2 2 2 2 2 2 2 2							•			4					2							
Mar 14									•	-		- 1				-						
Mar 16																		-				
Mar 17							-							1	-			-				
Mar 21														'n								
Mar 20 al Furmari 40 8 16 6 1 1 0 1 6 0 1 0 0 0 1 1 2 6 27 7 1 292  Mar 21 WOFFORD 38 4 8 4 1 1 0 1 5 0 1 1 0 0 0 0 1 1 2 1 0 1 1 33 13 1288  TMar 22 FLORIDA 34 9 12 8 1 0 0 1 6 0 0 0 0 0 2 2 0 0 13 27 8 2 2 91  Mar 23 FLORIDA 33 2 6 2 1 1 0 1 2 0 0 0 0 0 0 2 2 0 0 13 27 8 2 2 91  Mar 24 FLORIDA 30 4 5 4 1 0 1 2 0 0 0 0 0 0 0 0 0 6 27 9 0 286  TMar 24 FLORIDA 30 4 5 4 1 0 0 1 3 1 0 1 1 1 1 0 7 27 7 0 281  Mar 27 al The Citadel 35 7 9 7 3 1 0 3 0 1 0 0 0 1 1 1 0 0 7 27 7 0 281  Mar 27 al The Citadel 35 7 9 7 3 1 0 3 0 1 0 0 0 0 1 1 1 0 0 7 27 7 0 281  Mar 30 at Vanderbilt 34 8 9 8 1 1 0 2 8 8 1 0 0 2 8 1 1 0 0 0 0 1 1 1 0 0 9 27 12 2 280  Mar 31 at Vanderbilt 36 4 9 9 2 2 0 0 2 7 2 1 1 1 0 0 0 0 1 1 2 4 13 0 279  Mar 31 at Coll of Charleston 37 7 13 6 5 0 1 1 3 0 0 1 1 0 0 0 0 1 0 2 4 13 0 279  Apr 04 at Coll of Charleston 37 7 13 6 5 0 1 1 3 0 0 1 1 0 0 0 0 1 0 2 2 7 11 1 2 20  Apr 07 TENNESSEE 34 4 8 3 3 0 0 4 0 0 1 1 1 0 0 0 1 3 2 7 16 2 278  Apr 07 TENNESSEE 28 2 5 2 2 0 0 9 9 1 0 0 3 3 3 1 0 8 27 11 0 276  Apr 10 THE CITADEL 33 8 11 8 3 0 1 6 0 0 1 1 2 0 0 0 0 1 6 2 7 9 0 274  Apr 10 THE CITADEL 33 8 11 8 3 0 1 6 0 0 1 1 2 0 0 0 0 1 6 27 9 9 0 274  Apr 11 Aff 27 2 2 3 2 3 3 1 2 3 2 3 3 1 2 3 3 3 1 2 3 3 3 1 2 3 3 3 1 2 3 3 3 1 2 3 3 3 1 2 3 3 3 1 2 3 3 1 2 3 3 3 1 2 3 3 3 1 2 3 3 3 1 2 3 3 3 1 2 3 3 3 1 2 3 3 3 1 2 3 3 3 1 2 3 3 3 1 2 3 3 3 1 2 3 3 3 1 2 3 3 3 1 2 3 3 3 3							1			-					1	•						
Mar 21   WOFFORD		,					1		1			1			0							
Mar 22							1		1			1				-						
Mar 23							1		1			0										
Mar 27				-			1		1													
Mar 27   at The Citadel   35   7   9   7   3   1   0   3   0   1   0   0   0   0   1   6   27   8   0   280				1					1			-		1								
Mar 31				7			•		0				•	0		-						
"Mar 31         at Vanderbilt         36         4         9         2         2         0         0         2         0         0         1         0         0         10         24         13         0         277           Apr 04         at Coll. of Charleston         37         7         13         6         5         0         1         3         0         0         1         0         0         1         0         4         27         11         1         220           "Apr 06         TENNESSEE         34         4         8         3         3         0         0         0         1         1         0         0         1         1         0         0         4         27         11         1         220           "Apr 08         TENNESSEE         28         2         5         2         2         0         0         9         1         0         0         1         1         2         0         1         0         0         0         1         1         2         0         0         0         0         2         1         1         1         2         0					-																	
Apr 01   at Vanderbilt							•							1		•						
Apr 04         at Coll. of Charleston         37         7         13         6         5         0         1         3         0         0         1         0         0         1         0         4         2         71         1         1         2278           "Apr 06         TENNESSEE         28         2         5         2         2         0         0         9         1         0         0         3         3         1         0         8         27         11         0         2.78           "Apr 08         TENNESSEE         27         6         6         6         1         0         0         4         0         1         1         2         2         1         0         7         27         9         0         2.74           Apr 11         at Francis Marion         32         4         7         4         0         0         0         0         0         1         6         2         1         2.76           "Apr 13         MISSISSIPPI STATE         34         7         11         6         3         1         1         2         0         0         0         0 </td <td></td> <td></td> <td></td> <td></td> <td></td> <td></td> <td></td> <td></td> <td></td> <td>7</td> <td></td> <td>1</td> <td></td> <td>0</td> <td></td> <td></td> <td></td> <td></td> <td></td> <td></td> <td></td> <td></td>										7		1		0								
*Apr 06         TENNESSEE         34         4         8         3         3         0         0         4         0         0         1         1         1         0         0         13         27         16         2         278           "Apr 08         TENNESSEE         28         2         5         2         2         0         0         9         1         0         0         3         3         1         0         8         27         11         0         2.74           Apr 10         THE CITADEL         33         8         11         8         3         0         1         6         0         1         1         2         0         1         1         3         2.77         3         1         2.76           Apr 13         MISSISSIPPI STATE         34         7         11         6         3         1         1         2         0         0         0         0         0         1         1         2         27         8         0         2.76           "Apr 13         MISSISSIPPI STATE         32         5         9         5         0         1         0										,		ı	•					•				
'Apr 07         TENNESSEE         28         2         5         2         2         0         0         9         1         0         0         3         3         1         0         8         27         11         0         276           Apr 10         THE CITADEL         33         8         11         8         3         0         1         6         0         1         1         2         0         1         1         3         27         3         1         276           Apr 11         at Francis Marion         32         4         7         4         0         0         1         1         2         0         1         1         6         24         7         0         274           Apr 11         at Francis Marion         32         4         7         4         0         0         0         0         0         1         6         24         7         0         274           Apr 13         MISSISSIPPI STATE         32         5         9         5         0         1         0         4         0         1         1         0         0         276         4														1	1							
*Apr 08 TENNESSEE 27 6 6 6 6 1 0 0 0 4 0 1 1 2 2 2 1 0 7 27 9 0 274 Apr 10 THE CITADEL 33 8 11 8 3 0 1 6 0 1 1 1 2 2 0 1 1 3 27 3 1 274 Apr 11 at Francis Marion 32 4 7 4 0 0 0 1 4 0 0 0 0 0 0 0 1 6 24 7 0 274 'Apr 13 MISSISSIPPI STATE 34 7 11 6 3 1 1 1 2 0 0 0 0 0 0 0 1 1 2 27 13 1 276 'Apr 14 MISSISSIPPI STATE 32 5 9 5 0 1 0 4 0 2 1 1 1 1 0 0 8 27 8 0 276 'Apr 15 MISSISSIPPI STATE 33 6 11 6 2 1 0 4 0 1 0 0 1 1 0 0 8 27 8 0 276 'Apr 17 COLL. OF CHARLESTO 35 3 8 3 2 0 0 3 0 0 0 5 0 0 0 1 0 0 0 1 0 27 7 0 276 'Apr 17 COLL. OF CHARLESTO 35 1 8 3 2 0 0 3 0 0 0 5 0 0 0 0 0 0 0 1 2 7 7 0 276 'Apr 21 at Auburn 35 12 13 10 1 0 0 0 7 0 0 1 3 1 2 1 3 2 7 4 0 279 'Apr 22 at Auburn 38 11 11 9 2 0 2 2 4 0 2 0 1 1 3 1 2 0 0 4 2 7 9 0 276 'Apr 22 at Auburn 38 11 11 9 2 0 0 2 4 0 2 0 1 1 2 2 0 3 27 11 0 276 'Apr 27 ALABAMA 35 12 13 10 5 5 1 3 4 1 0 0 0 1 1 2 0 0 2 6 27 11 0 272 'Apr 27 ALABAMA 35 12 13 10 5 5 1 3 4 1 0 0 0 1 1 2 0 0 2 6 27 11 0 272 'Apr 28 ALABAMA 31 9 9 9 9 3 0 1 4 1 2 0 2 0 3 0 2 2 7 13 1 275 'May 05 at Arkansas 39 8 13 8 3 0 1 6 6 0 0 0 2 2 1 1 1 1 0 0 2 2 0 1 2 2 0 1 2 2 0 2 2 0 2 2 0 2 2 0 2 2 0 2 2 0 1 1 2 2 0 0 8 27 11 0 276 'May 06 at Arkansas 39 8 13 8 3 0 1 6 6 0 0 0 2 2 1 1 0 1 0 0 2 2 7 9 1 276 'May 10 at Arkansas 35 10 10 10 3 0 0 3 2 1 1 1 1 0 1 1 2 0 0 8 27 1 1 276 'May 07 EURMAN 33 1 2 5 5 2 0 0 0 4 0 2 0 1 1 1 2 0 1 8 24 19 1 276 'May 10 at Arkansas 35 10 10 10 10 3 0 0 3 2 1 1 1 1 0 0 0 6 2 7 1 1 0 276 'May 11 at Georgia 31 3 9 3 0 1 1 1 0 0 0 0 0 0 0 0 0 0 0 0 0 0 0										-				1	1							
Apr 10         THE CITADEL         33         8         11         8         3         0         1         6         0         1         1         2         0         1         1         3         27         3         1         2.76           Apr 13         MISSISSIPPI STATE         34         7         11         6         3         1         1         2         0         0         0         0         1         6         24         7         0         2.74           "Apr 14         MISSISSIPPI STATE         32         5         9         5         0         1         0         4         0         2         1         1         0         0         8         27         8         0         2.76           "Apr 15         MISSISSIPPI STATE         33         6         11         6         2         1         0         4         0         1         1         0         6         27         9         1         2.77           Apr 20         at Auburn         38         12         13         10         1         0         0         1         1         2         0         3         0 </td <td></td> <td></td> <td></td> <td></td> <td></td> <td></td> <td></td> <td>-</td> <td></td> <td></td> <td></td> <td>1</td> <td></td> <td></td> <td>-</td> <td>1</td> <td></td> <td></td> <td></td> <td></td> <td></td> <td></td>								-				1			-	1						
Apr 11         at Francis Marion         32         4         7         4         0         0         1         4         0         0         0         0         0         1         6         24         7         0         2.74           "Apr 13         MISSISSIPPI STATE         32         5         9         5         0         1         0         0         0         0         0         0         1         12         7         13         1         2.76           "Apr 15         MISSISSIPPI STATE         33         6         11         6         2         1         0         4         0         1         1         0         6         27         9         1         2.77           "Apr 17         COLL. OF CHARLESTO         35         3         8         3         2         0         0         0         5         0         0         10         2.77         0         2.76           "Apr 21         at Auburn         31         5         5         4         1         1         1         0         0         0         1         2         0         4         2.79         9         0												1	1			1		•			0	
*Apr 13 MISSISSIPPI STATE 34 7 11 6 3 1 1 2 0 0 0 0 0 0 0 1 12 27 13 1 276 *Apr 14 MISSISSIPPI STATE 32 5 9 5 0 1 0 4 0 2 1 1 1 0 0 8 27 8 0 276 *Apr 15 MISSISSIPPI STATE 33 6 11 6 2 1 0 4 0 1 1 0 0 0 1 1 1 0 0 6 27 9 1 277 *Apr 17 COLL. OF CHARLESTO 35 3 8 3 2 0 0 0 3 0 0 0 0 5 0 0 0 10 27 7 0 2.76 *Apr 20 at Auburn 31 5 5 4 1 1 1 3 0 1 0 0 7 0 1 3 1 2 1 3 27 4 0 2.76 *Apr 22 at Auburn 31 5 5 4 1 1 1 3 0 1 0 1 0 0 7 0 0 1 3 1 2 1 3 27 4 0 2.76 *Apr 27 ALABAMA 23 1 1 1 0 0 1 4 0 0 0 1 0 1 2 0 0 4 27 9 0 2.76 *Apr 28 ALABAMA 35 12 13 10 5 0 1 4 0 0 0 1 0 0 2 2 6 27 11 0 2.72 *Apr 28 ALABAMA 31 9 9 9 9 3 0 1 4 1 2 0 2 0 3 0 2 2 7 13 1 2.75 *May 02 DAVIDSON 27 2 6 2 2 0 0 4 0 2 0 1 2 1 0 2 2 7 9 1 2.74 *May 05 at Arkansas 39 8 13 8 3 0 1 6 0 0 2 7 1 0 1 2 0 0 2 2 7 9 1 2.74 *May 06 at Arkansas 35 10 10 10 10 3 0 0 3 2 1 0 1 1 2 0 0 8 27 16 *May 07 FURMAN 33 7 9 7 0 0 1 4 0 0 0 0 2 1 0 1 2 0 0 8 27 16 *May 11 at Georgia 31 3 9 5 9 4 3 0 1 1 0 0 0 0 0 0 0 0 0 0 0 0 0 0 0 0									1	-		I	I					-			I	
*Apr 14         MISSISSIPPI STATE         32         5         9         5         0         1         0         4         0         2         1         1         1         0         0         8         27         8         0         276           *Apr 17         MISSISSIPPI STATE         33         6         11         6         2         1         0         1         1         0         6         27         9         1         276           *Apr 20         at Auburn         35         12         13         10         1         0         0         7         0         0         1         3         27         4         0         2.79           *Apr 21         at Auburn         31         5         5         4         1         1         1         0         0         7         0         0         1         2         0         4         2.79         9         0         2.76           *Apr 27         ALABAMA         23         1         1         1         0         0         1         4         0         0         0         2         2.7         11         0         2.2								- 1	1												0	
*Apr 15 MISSISSIPPI STATE 33 6 11 6 2 1 0 4 0 1 0 0 1 1 1 0 6 27 9 1 .277 Apr 17 COLL OF CHARLESTO 35 3 8 3 2 0 0 0 3 0 0 0 5 0 0 0 10 27 7 0 .276 *Apr 20 at Auburn 35 12 13 10 1 0 0 0 7 0 0 1 1 3 1 2 1 3 27 4 0 .279  *Apr 21 at Auburn 31 5 5 4 1 1 1 1 3 0 1 0 1 2 0 0 4 27 9 0 .276 *Apr 22 at Auburn 38 11 11 9 2 0 0 2 4 0 2 0 1 1 2 0 3 27 11 0 .276 *Apr 27 ALABAMA 23 1 1 1 0 0 1 4 0 0 0 0 1 0 0 2 6 27 11 0 .276 *Apr 28 ALABAMA 35 12 13 10 5 1 3 4 1 0 0 0 1 1 2 0 6 27 11 4 .275 *Apr 28 ALABAMA 31 9 9 9 3 0 1 4 1 2 0 2 0 3 0 2 2 7 13 1 .275 *May 02 DAVIDSON 27 2 6 2 2 0 0 4 0 2 0 1 2 1 0 2 2 7 9 1 .276 *May 04 at Arkansas 39 8 13 8 3 0 1 6 0 0 0 2 1 2 1 0 2 2 7 9 1 .276 *May 05 at Arkansas 32 6 9 6 0 0 0 2 7 1 0 1 1 2 0 1 8 24 19 1 .276 *May 06 at Arkansas 35 10 10 10 3 0 0 3 2 1 0 1 2 0 0 8 27 16 0 .276 *May 07 FURMAN 33 7 9 7 0 0 1 4 0 1 1 1 0 0 1 2 0 0 8 27 16 0 .276 *May 11 at Georgia 31 3 9 3 0 1 1 0 1 2 0 0 0 2 0 1 2 1 0 0 2 26 *May 11 at Georgia 31 3 9 3 0 0 1 1 1 1 1 1 1 1 1 1 1 1 1 1 1 1 1									ı					0	0						I	
Apr 17         COLL OF CHARLESTO         35         3         8         3         2         0         0         3         0         0         0         5         0         0         10         27         7         0         .276           "Apr 20         at Auburn         31         5         5         4         1         1         1         0         0         7         0         0         1         3         1         2         1         3         2         0         2         4         0         2         0         1         1         2         0         0         4         27         9         0         276           "Apr 27         ALABAMA         23         1         1         1         0         0         1         4         0         0         0         1         1         0         27         2         6         2         1         1         0         0         1         4         2.75         1         1         0         0         1         4         2.75         1         0         2         2         6         2         2         0         0         1					-			•		•			•	I	1							
*Apr 20 at Auburn 35 12 13 10 1 0 0 7 0 0 1 3 1 2 1 3 27 4 0 .279  *Apr 21 at Auburn 31 5 5 4 1 1 1 1 3 0 1 0 1 0 1 2 0 0 4 27 9 0 .276  *Apr 22 at Auburn 38 11 11 9 2 0 2 4 0 2 0 1 1 2 0 3 27 11 0 .276  *Apr 27 ALABAMA 23 1 1 1 0 0 1 4 0 0 0 1 1 0 0 2 6 27 11 0 .272  *Apr 28 ALABAMA 35 12 13 10 5 1 3 4 1 0 0 0 1 1 2 0 6 27 11 4 .275  *Apr 28 ALABAMA 31 9 9 9 3 0 1 4 1 2 0 2 0 2 0 3 0 2 27 13 1 .275  *May 02 DAVIDSON 27 2 6 2 2 0 0 4 0 2 0 1 2 1 0 2 27 9 1 .274  *May 04 at Arkansas 39 8 13 8 3 0 1 6 0 0 0 2 1 3 0 11 30 18 1 .276  *May 05 at Arkansas 32 6 9 6 0 0 2 7 1 0 1 1 2 0 1 8 24 19 1 .276  *May 06 at Arkansas 35 10 10 10 10 3 0 0 3 2 1 0 1 2 0 0 8 27 16 0 .276  *May 09 FURMAN 33 7 9 7 0 0 1 4 0 1 1 1 0 1 0 4 27 12 0 .276  *May 11 at Georgia 31 3 9 3 0 1 1 0 0 0 0 0 0 0 0 0 0 0 0 0 0 0 0															I							
*Apr 21 at Auburn 31 5 5 4 1 1 1 1 3 0 1 0 1 2 0 0 4 27 9 0 .276 *Apr 22 at Auburn 38 11 11 9 2 0 2 0 2 4 0 2 0 1 1 2 0 3 27 11 0 .276 *Apr 27 ALABAMA 23 1 1 1 1 0 0 1 4 0 0 0 1 1 0 0 2 6 27 11 0 .272 *Apr 27 ALABAMA 35 12 13 10 5 1 3 4 1 0 0 0 1 1 2 0 6 27 11 0 .272 *Apr 28 ALABAMA 31 9 9 9 9 3 0 1 4 1 2 0 2 0 3 0 2 27 13 1 .275 *May 02 DAVIDSON 27 2 6 2 2 0 0 4 0 2 0 1 2 1 0 2 27 9 1 .274 *May 04 at Arkansas 39 8 13 8 3 0 1 6 0 0 2 1 3 0 11 3 0 18 1 .276 *May 05 at Arkansas 32 6 9 6 0 0 2 7 1 0 0 1 2 0 1 8 24 19 1 .276 *May 06 at Arkansas 35 10 10 10 10 3 0 0 3 2 1 0 1 1 2 0 0 8 27 16 0 .276 *May 09 FURMAN 33 7 9 7 0 0 1 4 0 1 1 1 0 1 0 4 27 12 0 .276 *May 11 at Georgia 31 3 9 3 0 1 1 0 0 0 0 0 0 0 2 0 1 0 2 0 1 0 28 9 0 .275 *May 18 LSU 31 2 5 2 0 0 0 4 1 2 0 0 0 0 0 0 0 0 0 0 0 0 0 0 0 0 0 0										3												
*Apr 22 at Auburn 38 11 11 9 2 0 2 4 0 2 0 1 1 2 0 3 27 11 0 .276 *Apr 27 ALABAMA 23 1 1 1 1 0 0 0 1 4 0 0 0 0 1 0 0 2 6 27 11 0 .272 *Apr 27 ALABAMA 35 12 13 10 5 1 3 4 1 0 0 1 1 2 0 6 27 11 4 .275 *May 28 ALABAMA 31 9 9 9 9 3 0 1 4 1 2 0 2 0 3 0 2 27 13 1 .275 *May 02 DAVIDSON 27 2 6 2 2 0 0 4 0 2 0 1 2 1 0 2 27 9 1 .274 *May 04 at Arkansas 39 8 13 8 3 0 1 6 0 0 0 2 1 3 0 11 30 18 1 .276 *May 05 at Arkansas 32 6 9 6 0 0 2 7 1 0 1 1 2 0 1 8 24 19 1 .276 *May 06 at Arkansas 35 10 10 10 3 0 0 3 2 1 0 1 2 0 0 8 27 16 0 .276 *May 09 FURMAN 33 7 9 7 0 0 1 4 0 1 1 1 0 0 1 0 4 27 12 0 .276 *May 11 at Georgia 31 3 9 3 0 1 1 0 0 0 0 0 0 2 0 1 6 27 9 0 .276 *May 12 at Georgia 39 5 9 4 3 0 0 4 1 2 0 1 0 0 0 0 0 1 28 9 0 .275 *May 18 LSU 31 2 5 8 5 1 1 1 1 2 1 2 0 1 0 0 6 27 13 0 .273 *May 19 LSU 36 2 9 2 3 1 0 2 0 2 0 1 0 2 1 1 0 0 0 0 0 0 2 1 1 1 0 0 0 0									0	/		0	•	3								
*Apr 27 ALABAMA 23 1 1 1 1 0 0 0 1 4 0 0 0 1 1 0 0 2 6 27 11 0 .272 *Apr 27 ALABAMA 35 12 13 10 5 1 3 4 1 0 0 0 1 1 1 2 0 6 27 11 4 .275 *Apr 28 ALABAMA 31 9 9 9 3 0 1 4 1 2 0 2 0 3 0 2 27 13 1 .275 *May 02 DAVIDSON 27 2 6 2 2 0 0 4 0 2 0 1 2 1 0 2 27 9 1 .274 *May 04 at Arkansas 39 8 13 8 3 0 1 6 0 0 0 2 1 3 0 11 30 18 1 .276 *May 05 at Arkansas 32 6 9 6 0 0 2 7 1 0 1 1 2 0 1 8 24 19 1 .276 *May 06 at Arkansas 35 10 10 10 3 0 0 3 2 1 0 1 2 0 0 8 27 16 0 .276 *May 09 FURMAN 33 7 9 7 0 0 1 4 0 0 1 1 1 0 1 0 4 27 12 0 .276 *May 11 at Georgia 31 3 9 3 0 1 1 0 0 0 0 0 0 2 0 1 6 27 13 0 .276 *May 12 at Georgia 39 5 9 4 3 0 0 4 1 2 0 1 0 0 0 0 10 28 9 0 .275 *May 18 LSU 31 2 5 2 0 0 0 2 0 1 0 1 1 0 0 0 0 0 0 1 27 5 1 .273 *May 19 LSU 36 2 9 2 3 1 0 2 2 0 1 0 1 0 0 0 0 0 0 0 0 0 0 0 0								•	I			I		1	2							
*Apr 27														1	1			-				
*Apr 28								- 1		•				1	0						-	
May 02         DAVIDSON         27         2         6         2         2         0         0         4         0         2         0         1         2         1         0         2         27         9         1         .274           *May 04         at Arkansas         39         8         13         8         3         0         1         6         0         0         0         2         1         3         0         11         30         18         1         .276           *May 05         at Arkansas         32         6         9         6         0         0         2         7         1         0         1         1         2         0         1         8         24         19         1         .276           *May 06         at Arkansas         35         10         10         10         3         0         0         3         2         1         0         1         2         0         0         8         27         16         0         .276           *May 11         at Georgia         31         3         9         3         0         1         1									3					1	1							
*May 04 at Arkansas 39 8 13 8 3 0 1 6 0 0 0 2 1 3 0 11 30 18 1 .276 *May 05 at Arkansas 32 6 9 6 0 0 2 7 1 0 1 1 2 0 1 8 24 19 1 .276 *May 06 at Arkansas 35 10 10 10 10 3 0 0 3 2 1 0 1 2 0 0 8 27 16 0 .276 May 09 FURMAN 33 7 9 7 0 0 1 4 0 1 1 1 1 0 1 0 4 27 12 0 .276 *May 11 at Georgia 31 3 9 3 0 1 1 0 0 0 0 0 0 2 0 1 6 27 9 0 .276 *May 12 at Georgia 39 5 9 4 3 0 0 4 1 2 0 1 0 0 0 0 10 28 9 0 .275 *May 18 LSU 31 2 5 2 0 0 0 0 2 0 1 0 1 0 0 0 0 12 28 9 0 .275 *May 18 LSU 31 2 5 2 0 0 0 0 2 0 1 0 1 0 0 0 0 11 27 5 1 .273 *May 19 LSU 36 2 9 2 3 1 0 1 2 1 3 0 0 0 0 0 1 1 2 2 7 1 1 1 1 2 2 1 1 1 1 1 1 1 1 1									1					2							1	
*May 05 at Arkansas 32 6 9 6 0 0 2 7 1 0 1 1 2 0 1 8 24 19 1 .276 *May 06 at Arkansas 35 10 10 10 10 3 0 0 3 2 1 0 1 2 0 0 8 27 16 0 .276 May 09 FURMAN 33 7 9 7 0 0 1 4 0 1 1 1 1 0 1 0 4 27 12 0 .276 *May 11 at Georgia 31 3 9 3 0 1 1 0 0 0 0 0 0 0 2 0 1 6 27 9 0 .276 *May 12 at Georgia 39 5 9 4 3 0 0 4 1 2 0 1 0 0 0 0 10 28 9 0 .275 *May 18 LSU 31 2 5 2 0 0 0 0 2 0 1 0 1 0 0 0 0 10 28 9 0 .275 *May 18 LSU 31 2 5 2 0 0 0 0 2 0 1 0 1 0 0 0 0 11 27 5 1 .273 *May 18 LSU 32 5 8 5 1 1 1 1 2 1 3 0 0 0 0 0 1 1 27 5 1 .273 *May 19 LSU 36 2 9 2 3 1 0 2 0 2 0 1 0 2 1 10 30 10 0 .272 May 23 vs Vanderbilt 33 2 6 2 1 1 0 0 6 0 0 0 1 0 2 1 10 30 10 0 .272 May 24 vs Auburn 35 5 13 5 4 1 0 4 1 1 1 1 0 2 1 0 6 27 10 1 .273 May 25 vs Florida 31 2 5 1 1 0 0 0 0 0 0 0 0 0 0 1 1 5 27 8 1 .271 Jun 01 MANHATTAN 28 7 7 7 2 1 1 8 0 2 1 1 1 1 0 1 4 27 8 1 .270 Jun 02 CLEMSON 44 5 12 5 2 0 1 4 0 0 0 0 0 1 1 0 0 11 36 16 2 .271										- :				1	2						1	
*May 06 at Arkansas 35 10 10 10 10 3 0 0 3 2 1 0 1 2 0 0 8 27 16 0 .276 May 09 FURMAN 33 7 9 7 0 0 1 4 0 1 1 1 1 0 1 0 4 27 12 0 .276 May 11 at Georgia 31 3 9 3 0 1 1 0 0 0 0 0 0 0 2 0 1 6 27 9 0 .276 May 12 at Georgia 39 5 9 4 3 0 0 4 1 2 0 1 0 0 0 0 10 28 9 0 .275 May 18 LSU 31 2 5 2 0 0 0 0 2 0 1 0 1 0 0 0 0 10 28 9 0 .275 May 18 LSU 32 5 8 5 1 1 1 1 2 1 3 0 0 0 0 0 11 27 5 1 .273 May 18 LSU 32 5 8 5 1 1 1 1 2 1 3 0 0 0 0 0 11 27 5 1 .273 May 23 vs Vanderbilt 33 2 6 2 9 2 3 1 0 2 0 2 0 1 0 2 1 10 30 10 0 .272 May 23 vs Vanderbilt 33 2 6 2 1 0 0 0 6 0 0 0 1 0 0 0 7 27 14 1 .271 May 24 vs Auburn 35 5 13 5 4 1 0 4 1 1 1 0 0 2 1 0 6 27 10 1 .273 May 25 vs Florida 31 2 5 1 1 0 0 0 0 0 0 0 0 0 0 0 1 5 27 8 1 .271 Jun 01 MANHATTAN 28 7 7 7 2 1 1 8 0 2 1 1 1 0 1 4 27 8 1 .270 Jun 02 CLEMSON 44 5 12 5 2 0 1 4 0 0 0 0 0 0 1 0 0 11 36 16 2 .271										6				2	1		0				1	
May 09         FURMAN         33         7         9         7         0         0         1         4         0         1         1         0         1         0         4         27         12         0         .276           *May 11         at Georgia         31         3         9         3         0         1         1         0         0         0         0         0         2         0         1         6         27         9         0         .276           *May 12         at Georgia         39         5         9         4         3         0         0         4         1         2         0         1         0         0         0         0         0         0         0         0         0         0         0         0         0         2.775           *May 18         LSU         32         5         8         5         1         1         1         2         1         3         0         0         0         0         0         11         27         5         1         .273           *May 19         LSU         36         2         9         2										/		0	•	1			1				1	
*May 11 at Georgia 31 3 9 3 0 1 1 0 0 0 0 0 2 0 1 6 27 9 0 276 May 12 at Georgia 39 5 9 4 3 0 0 4 1 2 0 1 0 0 0 0 10 28 9 0 275 May 18 LSU 31 2 5 2 0 0 0 0 2 0 1 0 1 1 0 0 6 27 13 0 273 May 18 LSU 32 5 8 5 1 1 1 2 1 3 0 0 0 0 0 11 27 5 1 273 May 19 LSU 36 2 9 2 3 1 0 2 0 2 0 1 0 2 1 10 30 10 0 272 May 23 vs Vanderbilt 33 2 6 2 1 0 0 6 0 0 0 1 0 0 0 7 27 14 1 277 May 24 vs Auburn 35 5 13 5 4 1 0 4 1 1 1 0 2 1 0 6 27 10 6 27 10 1 273 May 25 vs Florida 31 2 5 1 1 0 0 0 0 0 0 0 0 0 0 0 1 5 27 8 1 271 Jun 01 MANHATTAN 28 7 7 7 2 1 1 8 0 2 1 1 1 0 0 1 4 27 8 1 270 Jun 02 CLEMSON 44 5 12 5 2 0 1 4 0 0 0 0 0 1 0 0 11 36 16 2 271				10	10	10	-		0	3		1	0	1	_	0		8				
*May 12 at Georgia 39 5 9 4 3 0 0 4 1 2 0 1 0 0 0 10 28 9 0 .275  *May 18 LSU 31 2 5 2 0 0 0 0 2 0 1 0 1 1 0 0 6 27 13 0 .273  *May 18 LSU 32 5 8 5 1 1 1 1 2 1 3 0 0 0 0 0 11 27 5 1 .273  *May 19 LSU 36 2 9 2 3 1 0 2 0 2 0 1 0 2 1 10 30 10 0 .272  May 23 vs Vanderbilt 33 2 6 2 1 0 0 6 0 0 0 1 0 0 0 7 27 14 1 .271  May 24 vs Auburn 35 5 13 5 4 1 0 4 1 1 1 0 2 1 0 6 27 10 1 .273  May 25 vs Florida 31 2 5 1 1 0 0 0 0 0 0 0 0 0 0 1 5 27 8 1 .271  Jun 01 MANHATTAN 28 7 7 7 2 1 1 8 0 2 1 1 1 0 1 4 27 8 1 .270  Jun 02 CLEMSON 44 5 12 5 2 0 1 4 0 0 0 0 0 1 0 0 11 36 16 2 .271	May 09		33	/	9	/			1	4		1	1	1		1		4	2/			.276
*May 18 LSU 31 2 5 2 0 0 0 2 0 1 0 1 1 0 0 6 27 13 0 .273 *May 18 LSU 32 5 8 5 1 1 1 1 2 1 3 0 0 0 0 0 11 27 5 1 .273 *May 19 LSU 36 2 9 2 3 1 0 2 0 2 0 1 0 2 1 10 30 10 0 .272 May 23 vs Vanderbilt 33 2 6 2 1 0 0 6 0 0 0 1 0 0 0 7 27 14 1 .271 May 24 vs Auburn 35 5 13 5 4 1 0 4 1 1 1 0 2 1 0 6 27 10 1 .273 May 25 vs Florida 31 2 5 1 1 0 0 0 0 0 0 0 0 0 0 1 5 27 8 1 .271 Jun 01 MANHATTAN 28 7 7 7 2 1 1 8 0 2 1 1 0 0 1 5 27 8 1 .271 Jun 02 CLEMSON 44 5 12 5 2 0 1 4 0 0 0 0 0 1 0 0 11 36 16 2 .271			31	3					1													.276
*May 18 LSU 32 5 8 5 1 1 1 2 1 3 0 0 0 0 0 11 27 5 1 .273  *May 19 LSU 36 2 9 2 3 1 0 2 0 2 0 1 0 2 1 10 30 10 0 .272  May 23 vs Vanderbilt 33 2 6 2 1 0 0 6 0 0 0 1 0 0 0 7 27 14 1 .271  May 24 vs Auburn 35 5 13 5 4 1 0 4 1 1 1 0 2 1 0 6 27 10 1 .273  May 25 vs Florida 31 2 5 1 1 0 0 0 0 0 0 0 0 0 0 1 5 27 8 1 .271  Jun 01 MANHATTAN 28 7 7 7 2 1 1 8 0 2 1 1 1 0 1 4 27 8 1 .270  Jun 02 CLEMSON 44 5 12 5 2 0 1 4 0 0 0 0 0 1 0 0 11 36 16 2 .271	*May 12		39											1								.275
*May 19 LSU 36 2 9 2 3 1 0 2 0 2 0 1 0 2 1 10 30 10 0 .272 May 23 vs Vanderbilt 33 2 6 2 1 0 0 6 0 0 0 1 0 0 0 7 27 14 1 .271 May 24 vs Auburn 35 5 13 5 4 1 0 4 1 1 1 0 2 1 0 6 27 10 1 .273 May 25 vs Florida 31 2 5 1 1 0 0 0 0 0 0 0 0 0 0 1 5 27 8 1 .271 Jun 01 MANHATTAN 28 7 7 7 2 1 1 8 0 2 1 1 1 0 1 4 27 8 1 .270 Jun 02 CLEMSON 44 5 12 5 2 0 1 4 0 0 0 0 0 1 0 0 11 36 16 2 .271			31											1	-							.273
May 23       vs Vanderbilt       33       2       6       2       1       0       0       6       0       0       0       1       0       0       7       27       14       1       .271         May 24       vs Auburn       35       5       13       5       4       1       0       4       1       1       1       0       2       1       0       6       27       10       1       .273         May 25       vs Florida       31       2       5       1       1       0 <t< td=""><td></td><td></td><td></td><td></td><td></td><td></td><td></td><td></td><td></td><td></td><td></td><td></td><td></td><td>0</td><td></td><td></td><td></td><td></td><td></td><td></td><td></td><td>.273</td></t<>														0								.273
May 24       vs Auburn       35       5       13       5       4       1       0       4       1       1       1       0       2       1       0       6       27       10       1       .273         May 25       vs Florida       31       2       5       1       1       0       0       0       0       0       0       0       0       1       5       27       8       1       .271         Jun 01       MANHATTAN       28       7       7       7       2       1       1       8       0       2       1       1       1       0       1       4       27       8       1       .270         Jun 02       CLEMSON       44       5       12       5       2       0       1       4       0       0       0       0       0       11       36       16       2       .271								-						1								.272
May 25       vs Florida       31       2       5       1       1       0	May 23		33											1								.271
Jun 01     MANHATTAN     28     7     7     7     2     1     1     8     0     2     1     1     1     0     1     4     27     8     1     .270       Jun 02     CLEMSON     44     5     12     5     2     0     1     4     0     0     0     0     0     1     36     16     2     .271																					1	
Jun 02 CLEMSON 44 5 12 5 2 0 1 4 0 0 0 0 1 0 0 11 36 16 2 .271	May 25								0					0								
					7				1					1								.270
	Jun 02																0					
	Jun 03	CLEMSON	32		10		2		0	3			1		2		1		27		0	.271
Totals 2006 322 544 296 102 17 41 244 15 37 22 48 57 34 28 408 1641 586 46 .271	Totals		2006	322	544	296	102	17	41	244	15	37	22	48	57	34	28	408	1641	586	46	.271

#### 2012 South Carolina Baseball Team Game-by-Game for South Carolina (as of Jun 03, 2012) Pitching (All games)

Feb 18 VMI 9.0 2 2 2 3 3 13 0 0 0 0 3 3 0 0 3.2 2-0 1 1.50 Feb 18 VMI 9.0 4 1 1 1 12 1 0 0 0 0 0 3 1 0 3.2 2-0 1 1.50 Feb 24 ELON 9.0 1 1 1 4 7 0 0 1 1 0 0 0 0 1 1 3.1 3.0 1 1.33 Feb 24 ELON 9.0 1 1 1 4 7 0 0 1 1 0 0 0 1 1 0 8.1 4-0 1 1.25 Feb 26 ELON 9.0 1 3 2 0 1 1 6 0 0 0 0 0 1 0 0 0 1 0 8.1 4-0 1 1.25 Feb 26 ELON 9.0 3 2 0 0 3 9 1 0 0 0 0 0 1 0 0 0 0 1 0 0 0 0 0 0 0	Date	Opponent	ip	h	r	er	bb	S0	2b	3b	hr	wp	bk	hbp	dp	ibb	score	w-l	sv	era
Feb 18 VMI	Feb 17	VMI	9.0	5	1	1	0	11	0	0	0	0	0	0	0	0	2-1	1-0	1	1.00
Feb 25 ELON 9.0 1 1 1 4 7 0 0 1 1 0 0 0 1 1 0 8-1 4-0 1 125 Feb 25 ELON 9.0 3 2 0 1 16 0 0 0 0 1 0 0 3-2 5-5 2 10.0 Feb 26 ELON 9.0 3 2 0 0 3 9 1 0 0 0 0 1 1 0 0 6-0 6-0 2 0.83 Feb 26 ELON 9.0 3 2 0 0 3 9 1 0 0 0 0 1 1 0 0 6-0 6-0 2 0.83 Feb 26 ELON 9.0 3 2 0 0 3 9 1 0 0 0 0 1 1 0 0 6-0 6-0 2 0.83 Feb 26 ELON 9.0 3 0 0 3 9 1 0 0 0 0 1 1 0 0 6-0 6-0 2 0.83 Feb 26 ELON 9.0 5 1 1 1 6 0 0 0 0 0 1 1 0 0 0 2-1 7-0 3 0.86 Mar 02 vs. Clemson 11.0 6 2 1 3 10 1 0 0 1 0 1 0 1 0 0 2-1 7-0 3 0.86 Mar 03 CLEMSON 9.0 8 6 6 3 11 2 0 1 2 0 1 0 0 0 0 0 9-6 9-0 5 1 1 1 1 1 1 1 1 1 1 1 1 1 1 1 1 1 1	Feb 18			2	2	2			0				0		0				1	
Feb 25 ELON 9.0 3 2 0 1 16 0 0 0 0 0 1 1 0 0 3.2 5.0 2 1.00 Feb 26 ELON 9.0 3 0 0 3 9 1 0 0 0 0 1 1 0 0 3.2 5.0 2 1.00 Feb 26 RESPITEIAN 9.0 5 1 1 1 1 6 0 0 0 0 0 1 1 1 0 2.2 1 7.0 3 0.86 Mar 02 vs Clemson 11.0 6 2 1 3 10 1 0 0 1 0 1 0 0 3.2 8.0 4 0.85 Mar 03 CLEMSON 9.0 8 6 6 3 11 2 0 1 2 0 1 0 0 0 3.2 8.0 4 0.85 Mar 03 CLEMSON 9.0 8 6 6 6 3 11 2 0 0 1 2 0 1 0 0 0 3.2 8.0 4 0.85 Mar 04 at Clemson 8.1 12 6 5 7 5 0 0 2 1 0 0 0 0 5 56 9-1 5 1.77 Mar 07 UNC ASHEVILLE 9.0 4 1 1 5 8 8 1 0 0 0 0 0 0 0 0 8.1 10-1 5 1.70 Mar 07 UNC ASHEVILLE 9.0 4 1 1 5 8 8 1 0 0 0 0 0 0 0 0 8.1 10-1 5 1.70 Mar 09 PRINCETON 9.0 6 1 1 1 2 9 2 0 0 0 0 0 0 0 0 8.1 10-1 5 1.70 Mar 10 PRINCETON 9.0 6 1 1 1 2 9 2 0 0 0 0 0 0 0 0 0 3.1 13.1 8 1.58 Mar 14 APPALACHIAN STATE 9.0 5 1 1 15 1 1 0 1 1 1 0 0 1 0 0 0 0 0 0		VMI	9.0	4	1	1	1	12	1	0	0	0	0	2	1	0	13-1		1	
Feb 26 ELON				1	1	1	4		0	0	1	0	0	0	1	0			1	
Feb 28 PRESEYTERIAN 9.0 5 1 1 1 1 6 0 0 0 0 0 0 1 1 0 2-1 7-0 3 0.86 Mar 02 vs Clemson 11.0 6 2 1 3 10 1 0 0 1 0 1 0 0 3-2 8-0 4 0.85 Mar 03 CLEMSON 9.0 8 6 6 3 11 2 0 1 2 0 1 0 0 0 9-6 9-0 5 1.41 Mar 04 at Clemson 8.1 12 6 5 7 5 0 0 2 1 0 0 0 0 0 5-6 9-1 5 1.41 Mar 04 at Clemson 8.1 12 6 5 7 5 5 0 0 2 1 0 0 0 0 0 5-6 9-1 5 1.41 Mar 04 at Clemson 9.0 6 1 1 1 5 8 8 1 0 0 0 0 0 0 0 0 0 8-1 10-1 5 1.75 Mar 07 UNC ASHEVILLE 9.0 4 1 1 5 8 8 1 0 0 0 0 0 0 0 0 0 8-1 10-1 1 5 1.65 Mar 10 PRINCETON 9.0 6 1 1 1 2 9 2 0 0 0 0 0 0 0 0 0 0 0 0 0 1 1 1 1 1 1	Feb 25	ELON	9.0	3	2	0	1	16	0	0	0	0	0	1	0	0	3-2	5-0	2	1.00
Mar 22 vs. Clemson	Feb 26	ELON	9.0	3	0	0	3	9	1	0	0	0	0	1	0	0	6-0	6-0	2	0.83
Mar 03 CLEMSON 9.0 8 6 6 3 11 2 0 1 2 0 1 0 0 9-6 9-0 5 1.47 Mar 04 al Clemson 8.1 12 6 5 7 5 5 0 0 2 1 0 0 0 0 0.5 6 9-1 5 1.77 Mar 07 UNC ASHEVILLE 9.0 4 1 1 5 8 1 0 0 0 0 0 0 0 0 0 8-1 10-1 5 1.70 Mar 07 PRINCETON 9.0 6 1 1 1 2 9 2 0 0 0 0 0 0 0 0 8-1 11-1 6 1.70 Mar 10 PRINCETON 9.0 6 1 1 1 2 9 2 0 0 0 0 0 0 0 0 0 0 0 1 1 1-1 1-1 6 1.70 Mar 11 PRINCETON 9.0 6 1 1 1 2 9 2 0 0 0 0 0 0 0 0 0 0 0 1 1 1-1 1-1 6 1.70 Mar 13 CHARLESTON SOUTH 9.0 8 2 2 1 11 3 3 0 0 0 0 0 0 0 0 5-2 14-1 9 1.58 Mar 14 APPALACHAN STATE 9.0 5 4 4 0 8 0 0 2 0 0 0 1 0 0 0 5-2 14-1 9 1.58 Mar 15 CHARLESTON SOUTH 9.0 8 2 2 1 11 3 3 0 0 0 0 0 0 0 0 0 0 0 0 0 0 0	Feb 28	PRESBYTERIAN	9.0	5	1	1	1	6	0	0	0	0	0	1	1	0	2-1	7-0	3	0.86
Mar   Mar	Mar 02	vs Clemson	11.0	6	2	1	3	10	1	0	0	1	0	1	0	0	3-2	8-0	4	0.85
Mar OV   MINCASHEVILLE	Mar 03	CLEMSON	9.0	8	6	6	3	11	2	0	1	2	0	1	0	0	9-6	9-0	5	1.41
Mar OV   MINCASHEVILLE	Mar 04	at Clemson	8.1	12	6	5	7	5	0	0	2	1	0	0	0	0	5-6	9-1	5	1.77
Mar 10 PRINCETON 90 6 1 1 0 0 11 1 0 0 0 1 0 0 1 1 0 2-1 11-1 6 1.65 Mar 11 PRINCETON 90 6 1 1 2 9 2 0 0 0 0 0 0 0 0 0 3-1 13-1 8 1.55 Mar 13 PRINCETON 90 6 1 1 1 1 15 1 0 0 1 1 0 0 0 0 0 0 3-1 13-1 8 1.55 Mar 13 PRINCETON 90 8 2 2 1 1 11 3 0 0 1 1 0 0 0 0 0 0 3-1 13-1 8 1.55 Mar 14 APPALACHIAN STATE 90 5 4 4 0 0 8 0 0 2 0 0 0 0 1 0 0 0 0 1 1 0 0 0 0 0 0					1	1			1	0		0	0		0	0		10-1	5	
Mar 10 PRINCETON 90 6 1 1 2 9 9 2 0 0 0 0 0 0 0 0 6-1 12-1 7 1.60 Mar 11 PRINCETON 90 6 1 1 1 1 15 1 0 1 1 1 0 0 0 0 3 3-1 13-1 8 1.55 Mar 13 CHARLESTON SOUTH 90 8 2 2 1 11 1 3 0 0 0 0 0 0 0 2 0 5-2 14-1 9 15-8 Mar 14 A PAPALACHIAN STATE 90 5 4 4 0 8 8 0 0 2 0 0 0 1 0 6-4 15-1 10 1.73 "Mar 16 at Kentucky 8.1 7 4 4 3 9 1 0 1 1 1 0 2 0 0 3-4 15-2 10 18-7 "Mar 17 at Kentucky 8.0 8 4 4 4 4 6 8 0 0 2 0 0 0 0 3 2 1 3-4 15-2 10 18-7 "Mar 17 at Kentucky 8.0 8 4 4 4 4 6 6 2 0 0 0 0 0 3 2 1 3-4 15-2 10 18-7 "Mar 17 at Kentucky 8.0 11 6 6 3 7 1 0 1 1 1 0 0 0 0 0 3-6 15-4 10 2.00 "Mar 18 at Kentucky 8.0 11 6 6 3 7 1 0 1 1 1 0 0 0 0 0 3-6 15-4 10 2.00 "Mar 20 at Euroman 9.0 7 5 5 5 5 15 1 0 2 1 0 3 0 0 8-5 16-4 11 2.37 "Mar 21 WOFFORD 11.0 9 5 5 5 9 19 0 0 2 2 0 0 0 1 2 1 4-5 16-5 11 2.47 "Mar 22 FLORIDA 9.0 11 8 8 10 6 1 1 0 4 0 1 0 1 1 1 2-8 17-6 11 2.47 "Mar 23 FLORIDA 9.0 11 8 8 10 6 1 1 0 4 0 1 0 1 1 1 2-8 17-6 11 2.47 "Mar 23 FLORIDA 9.0 18 5 5 2 6 6 1 1 2 0 0 1 0 0 0 0 0 3-3 17-5 11 2.47 "Mar 24 TLORIDA 9.0 18 5 5 2 6 6 1 1 1 2 0 0 1 0 0 0 0 0 7-3 18-7 11 2.47 Mar 24 TLORIDA 9.0 18 5 5 2 2 6 1 1 1 2 0 0 1 0 0 0 0 0 7-3 18-7 11 2.47 Mar 24 TLORIDA 9.0 18 5 5 2 2 6 1 1 1 2 0 0 1 0 0 0 0 0 7-3 18-7 11 2.47 Mar 24 TLORIDA 9.0 18 5 5 2 2 6 1 1 1 2 0 0 0 1 0 0 0 0 0 0 0 7-3 18-7 11 2.47 Mar 24 TLORIDA 9.0 18 5 5 2 2 6 1 1 1 2 0 0 0 1 0 0 0 0 0 0 0 0 0 0 0 0					1	1				-										
Mar 11 PRINCETON 90 6 1 1 1 1 15 1 0 0 1 1 0 0 0 0 3.1 13.1 8 1.55 Mar 14 APPALACHIAN STATE 90 5 4 4 0 8 0 0 2 0 0 0 0 1 0 6.4 15.1 10 1.73 Mar 14 APPALACHIAN STATE 9.0 5 4 4 0 8 0 0 2 0 0 0 0 1 0 6.4 15.1 10 1.73 Mar 16 1 4 Rentucky 8.0 8 4 4 4 4 6 2 0 0 0 0 0 3 2 1 3.4 15.3 10 2.00 Mar 17 18 Rentucky 8.0 8 4 4 4 6 2 0 0 0 0 0 3 2 1 3.4 15.3 10 2.00 Mar 18 18 Entucky 8.0 11 6 6 3 7 1 0 1 1 0 0 0 0 3 2 1 3.4 15.3 10 2.00 Mar 18 18 Entucky 8.0 11 6 6 3 7 1 0 1 1 0 0 0 0 3 2 1 3.4 15.3 10 2.00 Mar 18 18 Entucky 8.0 11 6 6 3 7 1 0 1 1 0 0 0 0 3 2 1 3.4 15.3 10 2.00 Mar 18 18 Entucky 8.0 11 6 6 3 7 1 0 1 1 0 0 0 0 0 3.4 15.2 10 1.87 Mar 12 1 WOFFORD 11.0 9 5 5 9 9 0 0 0 2 0 0 0 1 2 1 4.5 16.5 11 2.47 Mar 22 WOFFORD 11.0 9 5 5 9 9 0 0 0 2 0 0 1 2 1 4.5 16.5 11 2.47 Mar 23 FLORIDA 9.0 11 8 8 10 6 1 1 0 4 0 1 1 0 1 1 2 8 17.5 11 2.40 Mar 23 FLORIDA 9.0 11 8 8 10 6 1 1 0 4 0 1 1 0 1 1 2 8 17.5 11 2.40 Mar 23 FLORIDA 9.0 11 8 8 10 6 1 1 0 4 0 1 1 0 1 1 2 8 17.5 11 2.75 Mar 31 al Yanderbill 9.0 5 3 3 2 8 1 0 0 0 1 1 0 0 0 0 7.3 18.7 11 2.75 Mar 31 al Yanderbill 9.0 5 3 3 2 8 1 0 0 0 1 1 0 0 0 0 7.3 18.7 11 2.75 Mar 31 al Yanderbill 9.0 5 3 3 2 8 1 0 0 0 1 1 0 0 0 0 7.3 18.7 11 2.75 Mar 31 al Yanderbill 13.0 7 4 3 6 11 2 0 0 1 1 1 2 0 4 412 19.8 12 312 49.4 Mar 24 FLORIDA 9.0 11 1 2 12 4 7 7 1 0 1 1 1 0 0 2 0 4.12 19.8 12 312 49.4 Mar 24 FLORIDA 9.0 13 1 1 0 8 0 1 1 0 0 1 1 2 0 4 412 19.8 12 312 49.4 Mar 24 FLORIDA 9.0 13 1 1 0 8 0 1 1 0 0 0 0 0 0 0 0 0 0 0 0 0					i	1						Ò			Ò					
Mar 13 CHARLESTON SOUTH 9.0 8 2 2 1 1 11 3 0 0 0 0 0 0 2 0 5-2 14-1 9 158 Mar 14 A APPALACHIAN STATE 9.0 5 4 4 0 8 0 0 2 0 0 0 1 0 6-4 15-1 10 1.73 'Mar 16 at Kentucky 8.0 8 4 4 4 6 2 0 0 0 0 0 3 2 0 3-4 15-2 10 187 'Mar 17 at Kentucky 8.0 8 4 4 4 6 2 0 0 0 0 0 3 2 1 3-4 15-3 10 2.00 'Mar 18 at Kentucky 8.0 11 6 6 3 7 1 0 1 1 0 0 0 0 3 2 1 3-4 15-3 10 2.00 'Mar 18 at Kentucky 8.0 11 6 6 3 7 1 0 1 1 0 0 0 0 3 2 1 3-4 15-3 10 2.00 'Mar 18 at Kentucky 8.0 11 6 6 3 7 1 0 1 1 0 0 0 0 0 3-6 15-4 10 2.23 Mar 20 at Furman 9.0 7 5 5 5 15 1 0 2 1 0 3 0 0 8-5 16-4 11 2.37 Mar 21 WOFFORD 11.0 9 5 5 9 9 9 0 0 2 2 0 0 1 2 1 4-5 16-5 11 2.47 'Mar 22 FLORIDA 9.0 11 8 8 10 6 1 0 4 0 1 1 0 1 1 2.8 17-6 11 2.64 'Mar 23 FLORIDA 9.0 11 8 8 8 10 6 1 1 0 4 0 1 1 0 1 1 2.8 17-6 11 2.64 'Mar 24 FLORIDA 9.0 8 5 5 2 6 1 1 2 0 0 1 0 0 1 0 0 4-5 17-7 11 2.74 Mar 27 at The Citadel 9.0 7 3 3 3 1 9 2 0 1 1 0 0 0 0 0 7.3 18-7 11 2.75 'Mar 30 at Vanderbilt 9.0 5 3 3 2 8 1 0 0 0 0 0 0 0 7.3 18-7 12 2.76 'Mar 31 at Vanderbilt 8.0 16 12 12 4 7 7 1 0 1 1 0 0 2 0 4-12 19-8 12 312 'Apr 01 at Vanderbilt 13.0 7 4 3 6 11 2 0 0 1 1 0 1 1 2 2 1 4-5 2 19-8 12 312 'Apr 01 at Collo Charleston 9.0 4 0 0 2 8 8 1 0 0 1 1 0 0 1 1 2 0 8-3 19-7 12 2.76 'Mar 31 at Vanderbilt 13.0 7 4 3 6 11 2 0 0 1 1 0 1 1 2 2 1 4-5 2 19-1 2 2.9 12 2.9 12 2.9 12 2.9 13 'Apr 02 TENNESSEE 9.0 1 1 1 2 8 0 1 1 0 0 0 0 0 0 0 2 2 0 4-12 19-8 12 312 'Apr 03 TENNESSEE 9.0 1 1 1 2 8 0 0 1 1 0 0 1 1 0 0 4-5 12-7 10 1 2-9 12 2.9 13 2.87 'Apr 10 THE CITADEL 9.0 7 7 6 6 3 3 4 2 1 1 0 0 1 1 0 0 0 0 0 0 0 1 2 2 1 2-9 13 2.9 13 2.78 'Apr 10 THE CITADEL 9.0 7 7 6 6 6 3 4 8 0 1 1 0 0 0 0 0 0 0 0 1 0 0 0 0 0 0 0						1														
Mar 14   APPALACHIAN STATE						2					-									
Mar   16																				
Mar 17					-					-					-					
Mar 18   at Kentucky												•				1				
Mar 20 at Furmarí 9,0 7 5 5 5 15 1 0 2 1 1 0 3 0 0 8-5 16-4 11 2.37 Mar 21 WOFFORD 11.0 9 5 5 9 9 0 0 2 0 0 1 0 1 2 1 4-5 16-5 11 2.47 Mar 22 FLORIDA 9.0 4 3 1 6 8 0 0 0 0 0 0 0 0 0 0 9.3 17-5 11 2.40 Mar 23 FLORIDA 9.0 11 8 8 10 6 1 0 4 0 1 0 1 1 2.8 17-6 11 2.64 Mar 24 FLORIDA 9.0 18 5 5 2 6 1 1 1 2 0 0 1 1 0 0 4-5 17-7 11 2.74 Mar 27 at The Cladel 9.0 7 3 3 3 1 9 2 0 1 0 0 0 0 0 0 7-3 18-7 11 2.74 Mar 27 at The Cladel 9.0 7 3 3 3 1 9 2 0 1 0 0 0 0 0 0 7-3 18-7 11 2.74 Mar 30 at Vanderbilt 8.0 16 12 12 4 7 1 0 1 1 0 0 2 0 4-12 19-8 19-7 12 2.76 Mar 31 at Vanderbilt 8.0 16 12 12 4 7 1 0 1 1 0 0 2 0 4-12 19-8 12 3.12 Apr 04 at Coll of Charleston 9.0 4 0 0 2 8 1 0 0 0 1 1 1 2 1 0 7-0 21-8 12 2.99 "Apr 05 TENNESSEE 9.0 10 5 4 2 5 3 0 1 1 0 2 0 1 1 0 6 2 2.9 12 2.99 "Apr 07 TENNESSEE 9.0 3 1 1 0 8 0 1 1 0 2 1 1 0 6-1 2.2 9 12 2.99 "Apr 07 TENNESSEE 9.0 4 1 1 2 8 0 0 1 1 0 1 1 0 6 1 2.3 9 1 2.87 Apr 10 THE CITADEL 9.0 5 0 0 1 1 11 0 0 0 0 0 0 0 0 2 1 22-9 12 2.99 "Apr 07 TENNESSEE 9.0 4 1 1 2 8 0 0 1 1 0 1 1 0 6 1 2.3 9 1 3 2.87 Apr 10 THE CITADEL 9.0 5 0 0 1 1 11 0 0 0 0 0 0 0 0 0 0 2 1 22-9 12 2.99 "Apr 08 TENNESSEE 9.0 4 1 1 2 8 0 0 1 1 0 1 1 0 0 1 0 4-5 24-10 13 2.87 Apr 11 at Francis Marion 8.0 9 5 5 0 5 4 8 0 1 0 1 0 1 0 0 0 0 0 0 0 0 2 2 2-9 12 2.93 "Apr 13 at Francis Marion 8.0 9 5 5 5 4 8 8 0 1 0 0 1 0 1 0 0 0 0 0 0 0 0 2 2 2-9 12 2.93 "Apr 14 MISSISSIPPI STATE 9.0 9 3 3 3 2 6 0 0 0 1 1 0 0 0 0 0 0 0 0 0 0 0 0 0 0																'n				
Mar 21										-		1								
Mar 22				-								'n		1		1				
Mar 23														'n		0				
Mar 24																1				
Mar 27										1				1		0				
Mar 30						2				0				0						
**Mar 31 at Vanderbilt							-													
*Apr 01         at Vanderbill         13.0         7         4         3         6         11         2         0         0         1         0         1         1         1         2         6-4         20-8         12         3.06           Apr 06         TENNESSEE         9.0         10         5         4         2         5         3         0         1         0         2         1         4-5         21-9         12         2.96           Apr 07         TENNESSEE         9.0         3         1         1         0         8         0         1         0         0         0         0         2-1         1         4-5         21-9         12         2.96           Apr 10         TENNESSEE         9.0         4         1         1         2         8         0         0         1         1         0         0         0         1         1         0         0         0         1         1         0         0         0         0         1         1         0         0         0         2-19         13         2.87           Apr 11         Afrancis Marion         8.0 <t< td=""><td></td><td></td><td></td><td></td><td></td><td></td><td></td><td></td><td></td><td></td><td></td><td></td><td></td><td></td><td></td><td></td><td></td><td></td><td></td><td></td></t<>																				
Apr 04         al Coll. of Charleston         9.0         4         0         0         2         8         1         0         0         1         1         2         1         0         7-0         21-8         12         2.96           "Apr 07         TENNESSEE         9.0         3         1         1         0         8         0         1         1         0         2         1         1         4-5         21-9         12         2.99           "Apr 08         TENNESSEE         9.0         4         1         1         2         8         0         1         1         0         6-1         23-9         13         2.87           Apr 10         TENNESSEE         9.0         4         1         1         2         8         0         1         1         0         6-1         0         3         2.87           Apr 11         at Francis Marion         8.0         9         5         5         4         8         0         1         0         0         0         4-2-9         13         2.86           "Apr 13         MISSISSIPPI STATE         9.0         9         3         3 <th< td=""><td></td><td></td><td></td><td></td><td></td><td></td><td>-</td><td>•</td><td></td><td></td><td></td><td>1</td><td></td><td></td><td></td><td></td><td></td><td></td><td></td><td></td></th<>							-	•				1								
*Apr 06         TENNESSEE         9.0         10         5         4         2         5         3         0         1         1         0         2         1         1         4-5         21-9         12         2.99           "Apr 08         TENNESSEE         9.0         4         1         1         2         8         0         1         0         1         1         0         6-1         23-9         12         2.99           Apr 10         THE CITADEL         9.0         5         0         0         1         11         0         0         0         0         1         0         8.0         24-9         13         2.78           Apr 13         MISSISSIPPI STATE         9.0         7         6         6         3         4         2         1         2         1         0         1         1         0         7-6         25-10         14         2.95           "Apr 14         MISSISSIPPI STATE         9.0         7         6         6         3         4         2         1         2         1         0         1         0         -4         27-10         16         2.98 <t< td=""><td></td><td></td><td></td><td></td><td></td><td></td><td></td><td></td><td></td><td>-</td><td></td><td>1</td><td></td><td></td><td>-</td><td></td><td></td><td></td><td></td><td></td></t<>										-		1			-					
*Apr 07 TENNESSEE 9.0 3 1 1 0 8 0 1 0 0 0 0 0 0 2.1 22-9 12 2.93 *Apr 08 TENNESSEE 9.0 4 1 1 2 8 0 0 1 1 0 0 1 1 0 6-1 23-9 13 2.87 Apr 10 THE CITADEL 9.0 5 0 0 1 11 0 0 0 0 0 0 0 0 1 0 8-0 24-9 13 2.87 Apr 11 al Francis Marion 8.0 9 5 5 4 8 0 1 0 1 0 1 0 0 0 0 0 4-5 24-10 13 2.86 *Apr 13 MISSISSIPPI STATE 9.0 7 6 6 6 3 4 2 1 2 1 0 1 1 0 7-6 25-10 14 2.95 *Apr 14 MISSISSIPPI STATE 9.0 9 3 3 3 6 1 0 1 3 0 1 1 0 5-3 26-10 15 2.95 *Apr 15 MISSISSIPPI STATE 9.0 8 4 4 1 1 3 2 0 0 0 0 0 0 0 1 0 6-4 27-10 16 2.98 Apr 17 COLL. OF CHARLESTO 9.0 8 4 4 1 1 10 1 0 3 0 0 1 0 0 3-4 27-11 16 3.00 *Apr 20 al Auburn 9.0 11 5 5 5 3 10 2 1 1 0 0 1 2 0 12-5 28-11 16 3.05 *Apr 21 al Auburn 9.0 16 7 7 4 13 2 0 1 2 0 1 2 0 11-7 30-11 17 3.05 *Apr 27 ALABAMA 9.0 4 0 0 2 4 0 0 0 0 0 0 0 0 0 1-10 31-11 18 3.10 *Apr 27 ALABAMA 9.0 5 1 1 5 6 0 0 0 1 0 0 0 0 0 0 1 1 0 2-1 34-11 18 3.16 *Apr 28 ALABAMA 9.0 5 1 1 5 9 1 0 0 1 0 0 2 0 1 2-1 34-11 19 3.07 *May 02 DAVIDSON 9.0 5 1 1 5 9 1 0 0 1 0 1 0 0 2 0 8-6 35-11 20 3.08 *May 05 al Arkansas 10.0 7 6 4 6 1 0 0 0 0 0 0 0 0 0 0 0 0 0 1 2-1 34-11 19 3.07 *May 04 al Arkansas 9.0 15 7 7 4 4 1 0 0 0 1 0 0 2 0 8-6 35-11 20 3.08 *May 07 FURMAN 9.0 4 0 0 2 4 0 0 0 0 0 0 0 0 0 0 0 0 0 0	Αρι 04 *Apr 04											1				1				
*Apr 08 TENNESSEE 9.0 4 1 1 2 8 8 0 0 1 1 1 0 1 1 0 6-1 23-9 13 2.87 Apr 10 THE CITADEL 9.0 5 0 0 1 11 0 0 0 0 0 0 1 0 8-0 24-9 13 2.78 Apr 11 at Francis Marion 8.0 9 5 5 4 8 0 1 0 1 0 1 0 0 0 0 0 4-5 24-10 13 2.86 'Apr 13 MISSISSIPPI STATE 9.0 7 6 6 3 4 2 1 2 1 2 1 0 1 1 0 7-6 25-10 14 2.95 'Apr 14 MISSISSIPPI STATE 9.0 9 3 3 3 6 1 0 1 3 0 1 1 0 5-3 26-10 15 2.95 'Apr 15 MISSISSIPPI STATE 9.0 8 4 4 1 10 1 0 1 0 3 0 1 1 0 5-3 26-10 15 2.95 'Apr 17 COLL. OF CHARLESTO 9.0 8 4 4 1 10 1 0 1 0 3 0 0 1 0 6-4 27-10 16 2.98 'Apr 17 COLL. OF CHARLESTO 9.0 8 4 4 1 10 1 0 1 0 3 0 0 1 0 0 3-4 27-11 16 3.00 'Apr 21 at Auburn 9.0 11 5 5 3 10 2 1 1 0 0 1 1 2 0 12-5 28-11 16 3.05 'Apr 22 at Auburn 9.0 16 7 7 4 13 2 0 1 2 0 1 2 0 1 1-7 30-11 17 3.05 'Apr 27 ALABAMA 9.0 4 0 0 2 2 4 0 0 0 0 0 0 0 0 1 0 5-3 29-11 18 3.05 'Apr 28 ALABAMA 9.0 14 11 7 3 7 2 0 0 1 0 0 0 0 1 1-17 30-11 18 3.16 'Apr 28 ALABAMA 9.0 5 1 1 6 6 0 0 0 0 0 0 0 0 1 1 0 2-11 32-11 18 3.16 'Apr 28 ALABAMA 9.0 5 1 1 6 6 0 0 0 0 0 0 0 0 0 1 1 0 2-11 32-11 18 3.16 'Apr 29 DAVIDSON 9.0 5 1 1 6 6 0 0 0 0 0 0 0 0 0 0 1 3-11 32-11 18 3.12 'May 04 at Arkansas 10.0 7 6 4 6 6 1 0 0 0 0 1 0 1 0 0 2 0 8-6 35-11 20 3.08 'May 09 FURMAN 9.0 4 0 0 2 2 3 0 0 1 0 0 0 0 1 5-4 39-11 20 3.18 'May 11 at Georgia 9.0 15 7 7 4 4 1 0 0 1 0 2 2 3 0 10-7 36-12 20 3.18 'May 18 LSU 9.0 12 5 5 4 4 0 0 0 2 0 0 0 0 0 0 0 2-5 38-14 21 3.21 'May 18 LSU 9.0 12 5 5 4 4 0 0 0 2 0 0 0 0 0 0 0 2-3 39-16 22 3.16 May 24 vs Auburn 9.0 11 7 7 5 5 10 1 0 0 0 0 0 0 0 0 0 5-3 40-16 23 3.14 May 25 vs Florida 9.0 11 7 7 7 5 10 1 0 0 0 0 0 0 0 0 0 5-3 40-16 23 3.14 May 25 vs Florida 9.0 11 7 7 7 5 10 1 0 0 0 0 0 0 0 0 5-3 40-16 23 3.14 May 25 vs Florida 9.0 11 7 7 7 5 10 1 0 0 0 0 0 0 0 0 0 5-3 40-16 23 3.14						4				1	-	1				1				
Apr 10         THE CITADEL         9.0         5         0         0         1         11         0         0         0         0         1         0         8.0         24-9         13         2.78           Apr 11         at Francis Marion         8.0         9         5         5         4         8         0         1         0         0         0         4-5         24-10         13         2.86           Apr 13         MISSISSIPPI STATE         9.0         7         6         6         3         4         2         1         2         1         0         1         1         0         7-6         25-10         14         2.95           'Apr 14         MISSISSIPPI STATE         9.0         8         4         4         1         3         2         0         0         0         0         6         4         2.71         16         2.95           'Apr 15         MISSISSIPPI STATE         9.0         8         4         4         1         10         1         0         0         1         0         0         3.4         2.71         16         2.00           Apr 26         at Auburn						1				1										
Apr 11         at Francis Marion         8.0         9         5         5         4         8         0         1         0         1         0         0         0         4-5         24-10         13         2.86           "Apr 13         MISSISSIPPI STATE         9.0         7         6         6         3         4         2         1         0         1         1         0         7-6         25-10         14         2.95           "Apr 15         MISSISSIPPI STATE         9.0         8         4         4         1         3         2         0         0         0         1         0         6-4         27-10         16         2.98           Apr 17         COLL. OF CHARLESTO         9.0         8         4         4         1         10         1         0         0         3.4         27-11         16         2.98           Apr 20         at Auburn         9.0         11         5         5         3         10         2         1         1         0         0         3.24         27-11         16         3.05           "Apr 21         at Auburn         9.0         16         7 <th< td=""><td></td><td></td><td></td><td></td><td></td><td>1</td><td></td><td></td><td></td><td></td><td></td><td></td><td></td><td></td><td></td><td></td><td></td><td></td><td></td><td></td></th<>						1														
*Apr 13 MISSISSIPPI STATE 9.0 7 6 6 6 3 4 2 1 2 1 0 1 1 1 0 7-6 25-10 14 2.95 *Apr 14 MISSISSIPPI STATE 9.0 9 3 3 3 3 6 1 0 1 3 0 1 1 0 5-3 26-10 15 2.95 *Apr 15 MISSISSIPPI STATE 9.0 8 4 4 1 1 0 1 0 3 0 0 0 1 0 6-4 27-10 16 2.98 Apr 17 COLL. OF CHARLESTO 9.0 8 4 4 1 1 10 1 0 3 0 0 1 0 0 3.4 27-11 16 3.00 *Apr 20 at Auburn 9.0 11 5 5 3 10 2 1 1 0 0 1 2 0 12-5 28-11 16 3.05 *Apr 21 at Auburn 9.0 16 7 7 4 13 2 0 1 0 0 0 0 1 0 5-3 29-11 17 3.05 *Apr 22 at Auburn 9.0 16 7 7 4 13 2 0 1 2 0 1 2 0 11-7 30-11 17 3.05 *Apr 27 ALABAMA 9.0 4 0 0 2 4 0 0 0 0 0 0 0 0 0 1 0 5-3 29-11 17 3.05 *Apr 28 ALABAMA 9.0 14 11 7 3 7 2 0 0 1 0 0 0 0 1 1 0 31-11 18 3.07 *Apr 28 ALABAMA 9.0 5 1 1 6 6 0 0 0 0 0 0 0 0 0 0 12-11 32-11 18 3.12 May 02 DAVIDSON 9.0 5 1 1 6 6 0 0 0 0 0 0 0 0 0 0 0 1 1 0 2-1 33-11 18 3.12 May 04 at Arkansas 10.0 7 6 4 6 1 0 0 0 1 0 0 2 0 8-6 35-11 20 3.08 *May 05 at Arkansas 8.0 17 7 7 7 0 2 3 0 0 1 0 0 2 2 3 0 10-7 36-12 20 3.15 *May 06 at Arkansas 9.0 15 7 7 4 4 4 1 0 0 0 1 0 0 2 2 3 0 10-7 36-12 20 3.25 May 09 FURMAN 9.0 4 0 0 3 8 0 0 0 0 0 0 0 0 0 0 0 0 3-3 38-12 21 3.18 *May 12 at Georgia 9.0 5 0 0 5 9 1 0 0 0 0 0 0 0 0 0 0 0 0 0 0 0 0 0 0	Apr 10						•			1										
*Apr 14 MISSISSIPPI STATE 9.0 9 3 3 3 6 1 0 1 3 0 1 1 0 5-3 26-10 15 2.95 Apr 15 MISSISSIPPI STATE 9.0 8 4 4 1 3 2 0 0 0 0 0 0 1 0 6-4 27-10 16 2.98 Apr 15 COLL. OF CHARLESTO 9.0 8 4 4 1 10 1 0 3 0 0 1 0 0 3-4 27-11 16 3.00 1*Apr 20 at Auburn 9.0 11 5 5 3 10 2 1 1 0 0 1 2 0 12-5 28-11 16 3.05 Apr 21 at Auburn 9.0 11 5 5 3 10 2 1 1 0 0 1 2 0 12-5 28-11 17 3.05 Apr 22 at Auburn 9.0 16 7 7 4 13 2 0 1 2 0 1 2 0 11-7 30-11 17 3.05 Apr 22 at Auburn 9.0 16 7 7 4 13 2 0 1 2 0 1 2 0 11-7 30-11 17 3.05 Apr 27 ALABAMA 9.0 14 11 7 3 3 7 2 0 0 0 0 0 0 0 0 1-0 31-11 32-11 18 3.05 Apr 28 ALABAMA 9.0 14 11 7 3 3 7 2 0 0 1 0 0 0 0 12-11 32-11 18 3.16 Apr 28 ALABAMA 9.0 5 1 1 6 6 0 0 0 0 0 0 0 0 0 12-11 32-11 18 3.12 May 02 DAVIDSON 9.0 5 1 1 5 9 1 0 0 1 0 1 0 1 0 2 3 0 1-1 33-11 18 3.12 May 05 at Arkansas 10.0 7 6 4 6 1 0 0 0 1 0 1 0 1 0 2 3 0 10-7 36-12 03.08 May 05 at Arkansas 9.0 15 7 7 4 4 1 0 0 1 0 2 3 0 10-7 36-12 03.25 May 07 FURMAN 9.0 4 0 0 3 8 0 0 0 0 0 0 1 0 0 0 0 0 0 0 0 0 0 0 0										1										
*Apr 15 MISSISSIPPI STATE 9.0 8 4 4 1 1 3 2 0 0 0 0 0 0 1 0 6-4 27-10 16 2.98 Apr 17 COLL. OF CHARLESTO 9.0 8 4 4 1 1 10 1 0 3 0 0 1 0 0 3.4 27-11 16 3.00 *Apr 20 at Auburn 9.0 11 5 5 3 10 2 1 1 0 0 1 2 0 12-5 28-11 16 3.05 *Apr 21 at Auburn 9.0 9 9 3 3 2 6 0 0 0 1 0 0 0 1 2 0 12-5 28-11 17 3.05 *Apr 22 at Auburn 9.0 16 7 7 4 13 2 0 1 2 0 1 2 0 11-7 30-11 17 3.05 *Apr 22 at Auburn 9.0 16 7 7 4 13 2 0 1 2 0 1 2 0 11-7 30-11 17 3.15 *Apr 27 ALABAMA 9.0 4 0 0 2 4 0 0 0 0 0 0 0 0 0 1 10 31-11 18 3.07 *Apr 28 ALABAMA 9.0 14 11 7 3 7 2 0 0 1 0 0 0 0 1 2-11 32-11 18 3.12 May 02 DAVIDSON 9.0 5 1 1 6 6 0 0 0 0 0 0 0 0 0 0 3 0 9-1 33-11 18 3.12 May 04 at Arkansas 10.0 7 6 4 6 1 0 0 0 1 0 1 0 1 1 0 2-1 34-11 19 3.07 *May 05 at Arkansas 8.0 17 7 7 0 2 3 0 0 1 0 1 0 1 2 0 8-6 35-11 20 3.08 *May 09 FURMAN 9.0 4 0 0 3 8 0 0 0 0 0 0 0 1 0 1 0 2 3 0 10-7 36-12 20 3.18 *May 11 at Georgia 9.0 5 0 0 5 9 1 0 0 0 0 0 0 0 0 0 0 3-1 5-6 38-13 21 3.18 *May 11 at Georgia 9.0 5 0 0 5 9 1 0 0 0 0 0 0 0 0 0 0 0 0 0 0 0 0 0 0	Apr 14									ı					•					
Apr 17         COLL. OF CHARLESTO         9.0         8         4         4         1         10         1         0         3         0         0         1         0         3-4         27-11         16         3.00           "Apr 20         at Auburn         9.0         9         3         3         2         6         0         0         1         2         0         12-5         28-11         16         3.05           "Apr 21         at Auburn         9.0         16         7         7         4         13         2         0         1         2         0         1-5-3         29-11         17         3.05           "Apr 22         at Auburn         9.0         16         7         7         4         13         2         0         1         2         0         11-7         30-11         17         3.15           "Apr 27         ALABAMA         9.0         4         11         7         3         7         2         0         0         0         0         12-11         18         3.16           "Apr 28         ALABAMA         9.0         5         1         1         5         9 </td <td>Apr 14</td> <td></td> <td></td> <td></td> <td></td> <td></td> <td>3</td> <td></td>	Apr 14						3													
*Apr 20 at Auburn 9.0 11 5 5 3 10 2 1 1 1 0 0 1 1 2 0 12-5 28-11 16 3.05   *Apr 21 at Auburn 9.0 9 3 3 2 6 0 0 1 0 0 0 1 0 5-3 29-11 17 3.05   *Apr 22 at Auburn 9.0 16 7 7 4 13 2 0 1 2 0 11-7 30-11 17 3.15   *Apr 27 ALABAMA 9.0 4 0 0 2 4 0 0 0 0 0 0 0 0 0 1-0 31-11 18 3.07   *Apr 27 ALABAMA 9.0 14 11 7 3 7 2 0 0 1 0 0 0 0 12-11 32-11 18 3.16   *Apr 28 ALABAMA 9.0 5 1 1 6 6 0 0 0 0 0 0 0 0 0 12-11 32-11 18 3.16   *Apr 28 ALABAMA 9.0 5 1 1 6 6 0 0 0 0 0 0 0 0 0 2-1 33-11 18 3.12   May 02 DAVIDSON 9.0 5 1 1 5 9 1 0 0 1 0 1 1 0 2-1 34-11 19 3.07   *May 04 at Arkansas 10.0 7 6 4 6 1 0 0 0 1 0 1 0 1 1 0 2-1 34-11 19 3.07   *May 05 at Arkansas 8.0 17 7 7 0 2 3 3 0 0 1 0 1 2 0 6-7 35-12 20 3.08   *May 09 FURMAN 9.0 4 0 0 3 8 0 0 0 1 0 1 0 1 2 0 6-7 35-12 20 3.18   *May 09 FURMAN 9.0 4 0 0 3 8 0 0 0 0 0 0 0 0 1 0 7-0 37-12 20 3.18   *May 11 at Georgia 9.0 5 0 0 5 9 1 0 0 0 0 0 0 0 0 0 1 5-4 39-14 22 3.19   *May 18 LSU 9.0 11 4 2 5 12 1 0 0 0 0 0 0 0 0 0 2-5 38-14 21 3.12   *May 18 LSU 9.0 11 4 2 5 12 1 0 0 0 0 0 0 0 0 0 0 0 0 0 0 0 0 0	Apr 15						1													
*Apr 21 at Auburn 9.0 9 3 3 2 6 0 0 1 0 0 0 1 0 5-3 29-11 17 3.05 *Apr 22 at Auburn 9.0 16 7 7 4 13 2 0 1 2 0 1 2 0 11-7 30-11 17 3.15 *Apr 27 ALABAMA 9.0 4 0 0 2 4 0 0 0 0 0 0 0 0 0 1-0 31-11 18 3.07 *Apr 27 ALABAMA 9.0 14 11 7 3 7 2 0 0 1 0 0 0 0 12-11 32-11 18 3.16 *Apr 28 ALABAMA 9.0 5 1 1 6 6 0 0 0 0 0 0 0 0 0 12-11 32-11 18 3.16 May 02 DAVIDSON 9.0 5 1 1 5 9 1 0 0 1 0 1 0 0 2 0 8-6 35-11 20 3.08 *May 04 at Arkansas 10.0 7 6 4 6 1 0 0 0 1 0 1 0 0 2 0 8-6 35-11 20 3.08 *May 05 at Arkansas 8.0 17 7 7 7 0 2 3 3 0 0 1 1 0 1 2 0 6-7 35-12 20 3.17 *May 06 at Arkansas 9.0 15 7 7 4 4 1 0 0 1 0 1 2 0 6-7 35-12 20 3.17 *May 09 FURMAN 9.0 4 0 0 3 8 0 0 0 0 0 0 1 0 2 3 0 10-7 36-12 20 3.25 May 11 at Georgia 9.0 5 0 0 5 9 1 0 0 0 0 0 0 1 5-6 38-13 21 3.18 *May 12 at Georgia 9.1 14 6 6 2 8 1 0 0 0 0 0 0 0 0 0 0 2-5 38-14 21 3.21 *May 18 LSU 9.0 11 4 2 5 12 1 0 0 0 0 0 0 0 0 0 2-3 39-15 22 3.16 May 23 vs Vanderbilt 9.0 5 3 3 3 3 8 2 0 0 0 0 0 0 0 0 0 0 0 2-3 39-15 22 3.16 May 24 vs Auburn 9.0 9 3 2 0 9 2 0 0 0 0 0 0 0 0 0 5-3 40-16 23 3.14 May 25 vs Florida 9.0 11 7 7 7 5 10 1 0 1 0 1 0 0 1 0 1 2-7 40-17 23 3.20										0				1						
*Apr 22 at Auburn 9.0 16 7 7 4 13 2 0 1 2 0 1 2 0 11-7 30-11 17 3.15 *Apr 27 ALABAMA 9.0 4 0 0 2 4 0 0 0 0 0 0 0 0 0 0 1-0 31-11 18 3.07 *Apr 27 ALABAMA 9.0 14 11 7 3 7 2 0 0 1 0 0 0 0 12-11 32-11 18 3.16 *Apr 28 ALABAMA 9.0 5 1 1 6 6 0 0 0 0 0 0 0 0 3 0 9-1 33-11 18 3.16 *Apr 28 ALABAMA 9.0 5 1 1 6 6 0 0 0 0 0 0 0 0 2 1 33-11 18 3.16 *May 02 DAVIDSON 9.0 5 1 1 5 9 1 0 0 1 0 1 1 0 0 2 0 8-6 35-11 20 3.08 *May 05 at Arkansas 10.0 7 6 4 6 1 0 0 0 1 0 1 0 1 2 0 6-7 35-12 20 3.17 *May 06 at Arkansas 9.0 15 7 7 7 4 4 1 0 0 1 0 1 2 0 6-7 35-12 20 3.17 *May 06 at Arkansas 9.0 15 7 7 4 4 1 0 0 1 0 1 2 0 6-7 35-12 20 3.25 May 09 FURMAN 9.0 4 0 0 3 8 0 0 0 0 0 0 1 0 0 7-0 37-12 20 3.18 *May 11 at Georgia 9.0 5 0 0 5 9 1 0 0 0 0 0 0 1 0 3-0 38-12 21 3.12 *May 12 at Georgia 9.1 14 6 6 2 8 1 0 0 0 0 0 0 0 1 5-6 38-13 21 3.18 *May 18 LSU 9.0 11 4 2 5 12 1 0 0 0 0 0 0 0 0 2-5 38-14 21 3.19 *May 18 LSU 9.0 11 4 2 5 12 1 0 0 0 0 0 0 0 0 0 0 2-5 38-14 21 3.19 *May 18 LSU 9.0 11 4 2 5 12 1 0 0 0 0 0 0 0 0 0 0 0 0 0 0 0 0 0										I				I						
*Apr 27 ALABAMA 9.0 4 0 0 2 4 0 0 0 0 0 0 0 0 0 1-0 31-11 18 3.07 *Apr 27 ALABAMA 9.0 14 11 7 3 7 2 0 0 1 1 0 0 0 0 12-11 32-11 18 3.16 *Apr 28 ALABAMA 9.0 5 1 1 6 6 0 0 0 0 0 0 0 0 3 0 9-1 33-11 18 3.12 May 02 DAVIDSON 9.0 5 1 1 5 9 1 0 0 1 0 1 1 0 2-1 34-11 19 3.07 *May 04 at Arkansas 10.0 7 6 4 6 1 0 0 0 1 0 1 0 1 1 0 2-1 34-11 19 3.07 *May 05 at Arkansas 8.0 17 7 7 0 2 3 0 0 1 0 1 2 0 6-7 35-12 20 3.17 *May 06 at Arkansas 9.0 15 7 7 4 4 1 0 0 1 1 0 2 3 0 10-7 36-12 20 3.25 May 09 FURMAN 9.0 4 0 0 3 8 0 0 0 0 0 0 1 0 2 3 0 10-7 36-12 20 3.25 May 09 FURMAN 9.0 4 0 0 3 8 0 0 0 0 0 0 1 0 0 7-0 37-12 20 3.18 *May 11 at Georgia 9.0 5 0 0 5 9 1 0 0 0 0 0 0 0 0 1 5-6 38-13 21 3.18 *May 12 at Georgia 9.1 14 6 6 2 8 1 0 0 0 0 0 0 0 0 1 5-6 38-13 21 3.18 *May 18 LSU 9.0 11 4 2 5 12 1 0 0 0 0 0 0 0 0 1 5-4 39-14 22 3.19 *May 18 LSU 9.0 11 4 2 5 12 1 0 0 0 0 0 0 0 0 0 0 0 0 0 0 0 0 0																				
*Apr 27	"Apr 22				-									•						
*Apr 28																				
May 02         DAVIDSON         9.0         5         1         1         5         9         1         0         0         1         1         0         2-1         34-11         19         3.07           *May 04         at Arkansas         10.0         7         6         4         6         1         0         0         1         0         0         2         0         8-6         35-11         20         3.08           *May 05         at Arkansas         8.0         17         7         7         0         2         3         0         0         1         0         1         2         0         6-7         35-12         20         3.17           *May 06         at Arkansas         9.0         15         7         7         4         4         1         0         0         1         0         2         3         0         10-7         36-12         20         3.25           May 09         FURMAN         9.0         4         0         0         3         8         0         0         0         0         10-7         36-12         20         3.18           *May 11         a						/						•								
*May 04 at Arkansas						1								0						
*May 05 at Arkansas 8.0 17 7 7 0 2 3 0 0 1 0 1 2 0 6-7 35-12 20 3.17 1 2 0 4 4 1 0 0 0 1 0 2 3 0 10-7 36-12 20 3.25 1 2 0 0 0 0 0 0 0 0 0 0 0 0 0 0 0 0 0 0						_ !		9	•					I						
*May 06 at Arkansas 9.0 15 7 7 4 4 1 0 0 1 0 2 3 0 10-7 36-12 20 3.25 May 09 FURMAN 9.0 4 0 0 3 8 0 0 0 0 0 1 0 0 7-0 37-12 20 3.18 *May 11 at Georgia 9.0 5 0 0 5 9 1 0 0 0 0 0 1 0 3-0 38-12 21 3.12 *May 12 at Georgia 9.1 14 6 6 2 8 1 0 0 0 0 0 0 1 5-6 38-13 21 3.18 *May 18 LSU 9.0 12 5 5 4 4 0 0 2 0 0 0 0 0 2-5 38-14 21 3.21 *May 18 LSU 9.0 11 4 2 5 12 1 0 0 0 0 0 0 2 5-5 38-14 21 3.21 *May 19 LSU 9.0 11 4 2 5 12 1 0 0 0 0 0 1 5-5 39-14 22 3.19 *May 19 LSU 10.0 7 3 2 3 5 2 0 0 0 0 0 2 0 1 2-3 39-15 22 3.16 May 23 vs Vanderbilt 9.0 5 3 3 3 8 2 0 0 0 0 0 0 2 2 3 39-16 22 3.16 May 24 vs Auburn 9.0 9 3 2 0 9 2 0 0 0 0 0 0 0 2-3 39-16 22 3.16 May 25 vs Florida 9.0 11 7 7 5 10 1 0 1 0 1 0 1 2-7 40-17 23 3.20								I				1								
May 09         FURMAN         9.0         4         0         0         3         8         0         0         0         0         1         0         0         7-0         37-12         20         3.18           *May 11         at Georgia         9.0         5         0         0         5         9         1         0         0         0         0         1         0         38-12         21         3.12           *May 12         at Georgia         9.1         14         6         6         2         8         1         0         0         0         0         0         1         5-6         38-13         21         3.18           *May 18         LSU         9.0         12         5         5         4         4         0         0         2         0         0         0         0         2-5         38-14         21         3.21           *May 18         LSU         9.0         11         4         2         5         12         1         0         0         0         0         0         2-5         38-14         21         3.21           *May 19         LSU         <					-	-			-			•								
*May 11 at Georgia 9.0 5 0 0 5 9 1 0 0 0 0 0 1 0 3-0 38-12 21 3.12 *May 12 at Georgia 9.1 14 6 6 2 8 1 0 0 0 0 0 0 1 5-6 38-13 21 3.18 *May 18 LSU 9.0 12 5 5 4 4 0 0 2 0 0 0 0 0 2-5 38-14 21 3.21 *May 18 LSU 9.0 11 4 2 5 12 1 0 0 0 0 0 0 1 0 5-4 39-14 22 3.19 *May 19 LSU 10.0 7 3 2 3 5 2 0 0 0 0 0 2 0 1 2-3 39-15 22 3.16 May 23 vs Vanderbilt 9.0 5 3 3 3 8 2 0 0 0 0 0 0 0 2-3 39-16 22 3.16 May 24 vs Auburn 9.0 9 3 2 0 9 2 0 0 0 0 0 0 0 2-3 39-16 22 3.14 May 25 vs Florida 9.0 11 7 7 5 10 1 0 1 0 1 0 1 2-7 40-17 23 3.20					-						-	•	-	2		-				
*May 12 at Georgia 9.1 14 6 6 2 8 1 0 0 0 0 0 0 1 5-6 38-13 21 3.18 *May 18 LSU 9.0 12 5 5 4 4 0 0 2 0 0 0 0 0 0 2-5 38-14 21 3.21 *May 18 LSU 9.0 11 4 2 5 12 1 0 0 0 0 0 1 0 5-4 39-14 22 3.19 *May 19 LSU 10.0 7 3 2 3 5 2 0 0 0 0 0 2 0 1 2-3 39-15 22 3.16 May 23 vs Vanderbilt 9.0 5 3 3 3 8 2 0 0 0 0 0 0 0 2 0 1 2-3 39-16 22 3.16 May 24 vs Auburn 9.0 9 3 2 0 9 2 0 0 0 0 0 0 0 5-3 40-16 23 3.14 May 25 vs Florida 9.0 11 7 7 5 10 1 0 1 0 1 0 0 1 0 1 2-7 40-17 23 3.20	May 09	FURMAN	9.0											1						
*May 18 LSU 9.0 12 5 5 4 4 0 0 2 0 0 0 0 0 2-5 38-14 21 3.21 *May 18 LSU 9.0 11 4 2 5 12 1 0 0 0 0 0 1 0 5-4 39-14 22 3.19 *May 19 LSU 10.0 7 3 2 3 5 2 0 0 0 0 0 2 0 1 2-3 39-15 22 3.16 May 23 vs Vanderbilt 9.0 5 3 3 3 8 2 0 0 0 0 0 0 0 2 0 1 2-3 39-16 22 3.16 May 24 vs Auburn 9.0 9 3 2 0 9 2 0 0 0 0 0 0 0 5-3 40-16 23 3.14 May 25 vs Florida 9.0 11 7 7 5 10 1 0 1 0 0 1 0 1 2-7 40-17 23 3.20	^May 11	at Georgia	9.0						•											3.12
*May 19 LSU 10.0 7 3 2 3 5 2 0 0 0 0 2 0 1 2-3 39-15 22 3.16 May 23 vs Vanderbilt 9.0 5 3 3 3 8 2 0 0 0 0 0 0 0 2-3 39-16 22 3.16 May 24 vs Auburn 9.0 9 3 2 0 9 2 0 0 0 0 0 0 0 5-3 40-16 23 3.14 May 25 vs Florida 9.0 11 7 7 5 10 1 0 1 0 0 1 0 1 2-7 40-17 23 3.20	*May 12					6														
*May 19 LSU 10.0 7 3 2 3 5 2 0 0 0 0 2 0 1 2-3 39-15 22 3.16 May 23 vs Vanderbilt 9.0 5 3 3 3 8 2 0 0 0 0 0 0 0 2-3 39-16 22 3.16 May 24 vs Auburn 9.0 9 3 2 0 9 2 0 0 0 0 0 0 0 5-3 40-16 23 3.14 May 25 vs Florida 9.0 11 7 7 5 10 1 0 1 0 0 1 0 1 2-7 40-17 23 3.20						5														3.21
May 23       vs Vanderbilt       9.0       5       3       3       8       2       0       0       0       0       0       2-3       39-16       22       3.16         May 24       vs Auburn       9.0       9       3       2       0       9       2       0       0       0       0       0       5-3       40-16       23       3.14         May 25       vs Florida       9.0       11       7       7       5       10       1       0       0       0       0       0       1       2-7       40-17       23       3.20	*May 18					2										0				
May 24 vs Auburn 9.0 9 3 2 0 9 2 0 0 0 0 0 0 5-3 40-16 23 3.14 May 25 vs Florida 9.0 11 7 7 5 10 1 0 1 0 0 1 0 1 2-7 40-17 23 3.20						2										1				
						3														
	May 24					2														3.14
Jun 01 MANHATTAN 9.0 2 0 0 0 11 0 0 0 1 0 1 0 0 7-0 41-17 23 3.15												0		1						
	Jun 01	MANHATTAN	9.0	2	0	0	0	11	0	0	0	1	0	1	0	0	7-0	41-17	23	3.15
Jun 02 CLEMSON 12.0 8 4 4 7 9 2 0 1 0 0 0 1 1 5-4 42-17 23 3.14				8			7													
Jun 03 CLEMSON 9.0 7 3 3 1 10 2 0 0 0 0 0 0 0 4-3 43-17 24 3.14		CLEMSON		7			1_			0							4-3			3.14
Totals 547.0 449 209 191 182 499 61 5 36 27 2 41 43 10 322-209 43-17 24 3.14	Totals		547.0	449	209	191	182	499	61	5	36	27	2	41	43	10	322-209	43-17	24	3.14

## 2012 South Carolina Baseball Miscellaneous Stats for South Carolina (as of Jun 03, 2012) (All games)

Multiple Hit Games	2	3	4	5+	Total	Multiple RBI Games	2	3	4	5+	Total
3 Tanner English	16	3	2	-	21	13 Christian Walker	9	3	-	1	13
31 Evan Marzilli	11	6	1	-	18	20 LB Dantzler	9	2	1	-	12
20 LB Dantzler	16	2	-	-	18	21 Grayson Greiner	3	-	4	-	7
9 Joey Pankake	13	1	-	1	15	9 Joey Pankake	6	-	-	-	6
13 Christian Walker	7	8	-	-	15	26 Adam Matthews	3	2	-	-	5
26 Adam Matthews	10	3	-	-	13	3 Tanner English	4	1	-	-	5
21 Grayson Greiner	9	2	-	-	11	31 Evan Marzilli	2	1	2	-	5
16 Chase Vergason	6	1	-	-	7	30 Erik Payne	3	-	1	-	4
30 Erik Payne	6	-	-	-	6	4 Connor Bright	1	1	-	-	2
33 Kyle Martin	2	2	-	-	4	29 Michael Roth	1	-	-	-	1
18 Dante Rosenberg	3	-	-	-	3	8 TJ Costen	1	-	-	-	1
24 Brison Celek	3	-	-	-	3	24 Brison Celek	1	-	-	-	1
8 TJ Costen	2	-	-	-	2	33 Kyle Martin	1	-	-	-	1
4 Connor Bright	1	1	-	-	2	16 Chase Vergason	1	-	-	-	1
TEAM	105	29	3	1	138	11 Sean Sullivan	1	-	-	-	1
						TEAM	46	10	8	1	65

Hitting Streaks	Longest	Current	Reached Base Streaks	Longest	Current
31 Evan Marzilli	9	5	31 Evan Marzilli	31	5
9 Joey Pankake	9	3	13 Christian Walker	21	17
30 Erik Payne	7	-	9 Joey Pankake	16	3
13 Christian Walker	7	-	20 LB Dantzler	13	3
16 Chase Vergason	5	1	21 Grayson Greiner	12	-
24 Brison Celek	5	-	3 Tanner English	10	1
3 Tanner English	5	1	26 Adam Matthews	8	3
21 Grayson Greiner	4	-	30 Erik Payne	8	-
4 Connor Bright	4	2	4 Connor Bright	7	2
20 LB Dantzler	4	2	16 Chase Vergason	7	7
8 TJ Costen	4	-	33 Kyle Martin	5	1
26 Adam Matthews	4	3	24 Brison Celek	5	-
18 Dante Rosenberg	3	-	8 TJ Costen	5	-
29 Michael Roth	3	-	18 Dante Rosenberg	3	-
33 Kyle Martin	2	1	29 Michael Roth	3	-
11 Sean Sullivan	1	-	11 Sean Sullivan	3	-

### 2012 South Carolina Baseball Miscellaneous Stats for South Carolina (as of Jun 03, 2012) (All games)

Starting Lineup By Position	Starting Lineup By
(Team W-L record when starter)	(Team W-L record v

Starting Lineup By Position (Team W-L record when starter)			Starting Lineup By Lineup Spot (Team W-L record when starter)		
PITCHER: 29 Michael Roth 44 Colby Holmes 34 Jordan Montgomery	16 13 12	(13-3) (8-5) (9-3)	LEADOFF: 31 Evan Marzilli 9 Joey Pankake 8 TJ Costen	38 20 2	(25-13) (16-4) (2-0)
22 Matt Price 25 Adam Westmoreland 6 Joel Seddon 27 Forrest Koumas 15 Nolan Belcher	5 4 3 3 2	(4-1) (2-2) (3-0) (2-1) (1-1)	2ND SPOT: 31 Evan Marzilli 3 Tanner English 9 Joey Pankake 26 Adam Matthews	22 15 12 11	(18-4) (12-3) (6-6) (7-4)
14 Evan Beal 39 Patrick Sullivan CATCHER:	1	(0-1) (1-0)	3RD SPOT: 13 Christian Walker 21 Grayson Greiner	56 4	(40-16) (3-1)
21 Grayson Greiner 18 Dante Rosenberg FIRST BASE:	42 18	(29-13) (14-4)	CLEANUP: 20 LB Dantzler 21 Grayson Greiner	34 9	(27-7) (7-2)
13 Christian Walker 33 Kyle Martin 24 Brison Celek SECOND BASE: 16 Chase Vergason	55 4 1	(39-16) (3-1) (1-0) (25-9)	24 Brison Celek 33 Kyle Martin 9 Joey Pankake 26 Adam Matthews 13 Christian Walker	8 4 3 1 1	(5-3) (2-2) (2-1) (0-1) (0-1)
30 Erik Payne 4 Connor Bright 8 TJ Costen THIRD BASE: 20 LB Dantzler	21 3 2 60	(13-8) (3-0) (2-0) (43-17)	5TH SPOT: 21 Grayson Greiner 20 LB Dantzler 33 Kyle Martin 30 Erik Payne	24 12 6 5	(18-6) (8-4) (5-1) (3-2)
SHORTSTOP: 9 Joey Pankake 4 Connor Bright LEFT FIELD: 3 Tanner English	53 7 53	(37-16) (6-1) (38-15)	9 Joey Pankake 26 Adam Matthews 24 Brison Celek 8 TJ Costen 6TH SPOT:	4 4 4 1	(3-1) (3-1) (3-1) (0-1)
8 TJ Costen CENTER FIELD: 31 Evan Marzilli RIGHT FIELD:	7 60	(5-2) (43-17)	30 Erik Payne 26 Adam Matthews 9 Joey Pankake 21 Grayson Greiner	11 11 9 7	(5-6) (11-0) (6-3) (4-3)
26 Adam Matthews 3 Tanner English 11 Sean Sullivan DESIGNATED HITTER: 33 Kyle Martin	52 6 2	(38-14) (4-2) (1-1) (11-3)	20 LB Dantzler 4 Connor Bright 33 Kyle Martin 11 Sean Sullivan 8 TJ Costen	6 6 4 3 2	(4-2) (5-1) (3-1) (3-0) (1-1)
24 Brison Celek 4 Connor Bright 21 Grayson Greiner	11 10 6	(7-4) (7-3) (5-1)	29 Michael Roth 7TH SPOT: 26 Adam Matthews	1 17	(1-0)
30 Erik Payne 11 Sean Sullivan 26 Adam Matthews 13 Christian Walker	6 4 3 2	(5-1) (4-0) (1-2) (1-1)	4 Connor Bright 30 Erik Payne 3 Tanner English 20 LB Dantzler	8 7 6 5	(6-2) (6-1) (5-1) (1-4)
29 Michael Roth 44 Colby Holmes 8 TJ Costen	2 1 1	(2-0) (0-1) (0-1)	33 Kyle Martin 9 Joey Pankake 18 Dante Rosenberg 21 Grayson Greiner 11 Sean Sullivan 29 Michael Roth 44 Colby Holmes 8 TJ Costen	4 3 2 2 1 1 1	(4-0) (2-1) (3-0) (1-1) (2-0) (1-0) (0-1) (0-1)
			8TH SPOT: 3 Tanner English 16 Chase Vergason 26 Adam Matthews 18 Dante Rosenberg 20 LB Dantzler 30 Erik Payne 8 TJ Costen	20 17 5 4 3 3	(13-7) (12-5) (2-3) (4-0) (3-0) (3-0) (2-0)
			21 Grayson Greiner 9 Joey Pankake 4 Coppor Bright	2 2 2 1	(1-1) (2-0) (1-0)

## 2012 South Carolina Baseball Miscellaneous Stats for South Carolina (as of Jun 03, 2012) (All games)

## STARTERS SUMMARY

	- 1					Po	sition									Batti	ing Ord	ler			
Player	GS	р	С	1b	2b	3b	SS	lf	cf	rf	of	dh	1st	2nd	3rd	4th	5th	6th	7th	8th	9th
20 LB Dantzler	60					60										34	12	6	5	3	
31 Evan Marzilli	60								60				38	22							
3 Tanner English	59							53		6				15					6	20	18
13 Christian Walker	57			55								2			56	1					
26 Adam Matthews	55									52		3		11		1	4	11	17	5	6
9 Joey Pankake	53						53						20	12		3	4	9	3	2	
21 Grayson Greiner	48		42									6			4	9	24	7	2	2	
16 Chase Vergason	34				34															17	17
30 Erik Payne	27				21							6					5	11	7	3	1
4 Connor Bright	20				3		7					10						6	8	1	5
33 Kyle Martin	18			4								14				4	6	4	4		
18 Dante Rosenberg	18		18																3	4	11
29 Michael Roth	17	16										2						1	1		
44 Colby Holmes	14	13										1							1		
34 Jordan Montgomery	12	12																			
24 Brison Celek	12			1								11				8	4				
8 TJ Costen	10				2			7				1	2				1	2	1	2	2
11 Sean Sullivan	6									2		4						3	2	1	
22 Matt Price	5	5																			
25 Adam Westmoreland	4	4																			
6 Joel Seddon	3	3																			
27 Forrest Koumas	3	3																			
15 Nolan Belcher	2	2																			
39 Patrick Sullivan	1	1																			
14 Evan Beal	1	1																			

### 2012 South Carolina Baseball Overall Statistics for South Carolina (as of Jun 03, 2012) (2012 Regional Sorted by Batting avg)

Record: 3-0 Home: 3-0 Away: 0-0 SEC: 0-0

Player	avg	gp-gs	ab	r	h	2b	3b	hr	rbi	tb	slg%	bb	hp	so	gdp	ob%	sf	sh	sb-att	ро	а	e fld%
20 LB Dantzler	.400	3-3	10	2	4	0	0	0	1	4	.400	4	0	1	0	.571	0	0	0-0	3	8	1 .917
26 Adam Matthews	.385	3-3	13	4	5	1	0	1	6	9	.692	0	0	1	1	.385	0	0	1-1	7	0	1 .875
31 Evan Marzilli	.357	3-3	14	2	5	0	0	0	1	5	.357	0	1	2	0	.375	1	0	1-1	7	0	0 1.000
16 Chase Vergason	.333	3-3	9	0	3	1	0	0	2	4	.444	4	0	1	0	.538	0	0	0-0	4	11	1 .938
9 Joey Pankake	.308	3-3	13	3	4	1	1	0	1	7	.538	3	0	3	0	.438	0	0	0-1	4	8	0 1.000
3 Tanner English	.273	3-3	11	1	3	1	1	0	2	6	.545	0	0	4	0	.273	0	0	0-1	4	0	0 1.000
13 Christian Walker	.167	3-3	12	3	2	1	0	1	2	6	.500	2	0	1	0	.286	0	0	0-0	31	1	0 1.000
18 Dante Rosenberg	.125	3-3	8	0	1	0	0	0	0	1	.125	2	0	2	1	.300	0	3	0-0	27	3	0 1.000
33 Kyle Martin	.333	2-1	3	0	1	0	0	0	0	1	.333	0	0	0	0	.333	0	0	0-0	0	0	0 .000
4 Connor Bright	.250	2-1	4	0	1	1	0	0	1	2	.500	0	0	2	0	.250	0	1	0-0	0	0	0 .000
11 Sean Sullivan	.000	1-1	5	0	0	0	0	0	0	0	.000	0	0	1	0	.000	0	0	0-0	0	0	0 .000
29 Michael Roth	.000	1-0	1	0	0	0	0	0	0	0	.000	0	0	1	0	.000	0	0	0-0	1	2	0 1.000
8 TJ Costen	.000	1-0	1	1	0	0	0	0	0	0	.000	0	0	0	0	.000	0	0	0-0	1	0	0 1.000
Totals	.279	3	104	16	29	6	2	2	16	45	.433	15	1	19	2	.372	1	4	2-4	90	37	3 .977
Opponents	.159	3	107	7	17	4	0	1	7	24	.224	8	1	30	1	.224	0	1	1-1	85	29	2 .983

LOB - Team (24), Opp (20). DPs turned - Team (1), Opp (2). IBB - Team (0), Opp (1).

#### (2012 Regional Sorted by Earned run avg)

Player	era	w-I	app gs	сg	sho	sv	ip	h	r	er	bb	so	2b	3b	hr I	b/avg	wp	hp	bk s	fa s	<u>ha</u>
44 Colby Holmes	0.00	1-0	1 1	0	0/1	0	8.0	1	0	0	0	9	0	0	0	.040	0	1	0	0	0
14 Evan Beal	0.00	1-0	1 0	0	0/0	О	1.1	0	0	0	0	2	0	0	0	.000	0	0	0	0	0
39 Patrick Sullivan	0.00	0-0	1 0	0	0/1	0	1.0	1	0	0	0	2	0	0	0	.250	1	0	0	0	0
34 Jordan Montgomery	2.70	1-0	1 1	0	0/0	0	6.2	5	2	2	1	6	2	0	0	.200	0	0	0	0	0
22 Matt Price	2.70	0-0	1 0	0	0/0	0	3.1	2	1	1	2	4	1	0	1	.167	0	0	0	0	0
38 Tyler Webb	2.70	0-0	2 0	0	0/0	1	3.1	2	1	1	1	6	0	0	0	.167	0	0	0	0	1
29 Michael Roth	4.26	0-0	1 1	0	0/0	0	6.1	6	3	3	4	1	1	0	0	.240	0	0	0	0	0
Totals	2.10	3-0	3 3	0	1/1	1	30.0	17	7	7	8	30	4	0	1	.159	1	1	0	0	1
Opponents	5.08	0-3	3 3	0	0/0	О	28.1	29	16	16	15	19	6	2	2	.279	0	1	0	1	4

SBA/ATT - Rosenberg (1-1), Price (1-1).

### 2012 South Carolina Baseball Overall Statistics for South Carolina (as of Jun 03, 2012) (2012 Regional Sorted by Fielding pct)

Player	c	ро	а	е	fld%	dp	sba	csb	sba%	pb	ci
13 Christian Walker	32	31	1	0	1.000	1	0	0		0	0
18 Dante Rosenberg	30	27	3	0	1.000	0	1	0	1.000	0	0
9 Joey Pankake	12	4	8	0	1.000	1	0	0		0	0
31 Evan Marzilli	7	7	0	0	1.000	0	0	0		0	0
3 Tanner English	4	4	0	0	1.000	0	0	0		0	0
29 Michael Roth	3	1	2	0	1.000	0	0	0		0	0
34 Jordan Montgomery	3	0	3	0	1.000	0	0	0		0	0
44 Colby Holmes	2	1	1	0	1.000	0	0	0		0	0
8 TJ Costen	1	1	0	0	1.000	0	0	0		0	0
16 Chase Vergason	16	4	11	1	.938	1	0	0		0	0
20 LB Dantzler	12	3	8	1	.917	0	0	0		0	0
26 Adam Matthews	8	7	0	1	.875	0	0	0		0	0
4 Connor Bright	0	0	0	0	.000	0	0	0		0	0
14 Evan Beal	0	0	0	0	.000	0	0	0		0	0
38 Tyler Webb	0	0	0	0	.000	0	0	0		0	0
22 Matt Price	0	0	0	0	.000	0	1	0	1.000	0	0
11 Sean Sullivan	0	0	0	0	.000	0	0	0		0	0
39 Patrick Sullivan	0	0	0	0	.000	0	0	0		0	0
33 Kyle Martin	0	0	0	0	.000	0	0	0		0	0
Totals	130	90	37	3	.977	1	1	0	1.000	0	0
Opponents	116	85	29	2	.983	2	2	2	.500	0	0

Hitting minimums - 1 Games 1 AB 2.0 TPA/Game Pitching minimums - 66 IP

## #14 Evan Beal - 11 games (All games)

Date	Opponent	Pos	AB	R	H	RBI	2B	3B	HR	BB	SB	CS	HBP :	SAC	SF	GDP	K	PO	Α	E	Avg
Mar 03	CLEMSON	р	0	0	0	U	0	0	0	0	0	Ü	0	U	0	0	U	1	0	0	.000
Mar 21	WOFFORD	p	0	0	0	0	0	0	0	0	0	0	0	0	0	0	0	1	0	0	.000
Mar 27	at The Citadel	þ	0	0	0	0	0	0	0	0	0	0	0	0	0	0	0	0	1	0	.000
Apr 08	TENNESSEE	p	0	0	0	0	0	0	0	0	0	0	0	0	0	0	0	0	1	0	.000
Apr 17	COLL. OF CHARLEST	þ	0	0	0	0	0	0	0	0	0	0	0	0	0	0	0	0	1	0	.000
Apr 22	at Auburn	p	0	0	0	0	0	0	0	0	0	0	0	0	0	0	0	1	0	0	.000
Apr 27	ALABAMA	þ	0	0	0	0	0	0	0	0	0	0	0	0	0	0	0	0	2	0	.000
May 02	DAVIDSON	p	0	0	0	0	0	0	0	0	0	0	0	0	0	0	0	0	1	0	.000
May 04	at Arkansas	þ	0	0	0	0	0	0	0	0	0	0	0	0	0	0	0	0	1	0	.000
May 12	at Georgia	p	0	0	0	0	0	0	0	0	0	0	0	0	0	0	0	0	1	0	.000
<u>Maý 19</u>	LSU	þ	0	0	0	0	0	0	0	0	0	0	0	0	0	0	0	0	1	0	.000
Totals		0gs	0	0	0	0	0	0	0	0	0	0	0	0	0	0	0	3	9	0	.000

On base pct. .000 • Slugging pct. .000

## #14 Evan Beal - 26 appearances (All games)

Data	Onnanant	GS	ID		ь	ГD	DD	20	2D	2D	HR	WD	DИ	HDD	IDD	Coore	\A/ I	C.,	ΕDΛ	ND
Date Feb 18	Opponent VMI-2	GS	IP 1.0	H 0	<b>R</b> 0	ER ()	BB	S0 1	2B 0	3B ()	пк	WP ()	ВK ()	HBP ()	IBB	Score 13-1	W-L 0-0	Sv O	ERA 0.00	NP 13
Feb 26	ELON		1.0	n	n	0	0	2	Ô	n	n	n	0	0	0	6-0	0-0	0	0.00	11
Mar 03	CLEMSON		4.0	3	2	2	1	5	ñ	ñ	1	1	n	0	n	9-6	1-0	0	3.00	72
Mar 09	PRINCETON		0.1	n	ń	ń	'n	1	ñ	ñ	'n	'n	n	0	n	2-1	1-0	1	2.84	5
Mar 11	PRINCETON		1.0	ñ	ñ	0	ñ	2	Õ	ñ	ñ	ñ	ñ	Ő	ñ	3-1	1-0	2	2.45	17
Mar 14	APPALACHIAN STATE		0.2	n	Ő	n	ñ	Ō	Ö	ñ	ñ	ñ	0	0	n	6-4	1-0	3	2.25	11
Mar 16	at Kentucky		1 1	1	2	2	ñ	3	ň	ñ	1	1	ñ	1	ñ	3-4	1-1	3	3.86	27
Mar 20	at Furman		1.0	Ó	ń	ń	Ô	3	Ö	0	Ó	'n	0	Ó	n	8-5	1-1	Δ Δ	3.48	14
Mar 21	WOFFORD		2.0	1	1	1	3	2	ŏ	ñ	ñ	ñ	ñ	1	1	4-5	1-2	Δ	3.65	44
Mar 27	at The Citadel		2.1	2	1	1	1	Δ	ň	ñ	1	ň	Ŏ	Ó	Ó	7-3	1-2	Δ	3.68	44
Mar 31	at Vanderbilt	*	3.1	Δ	ά	ά	ż	Δ	1	ñ	'n	ň	ñ	ŏ	ñ	4-12	1-3	Δ	5.00	72
Apr 08	TENNESSEE		2.0	Ò	Ö	Ö	2	2	Ó	Õ	Ô	ŏ	Ô	Ŏ	ñ	6-1	1-3	5	4.50	30
Apr 11	at Francis Marion		0.1	1	1	1	5	1	ŏ	Õ	Õ	ŏ	Õ	ŏ	ñ	4-5	1-3	5	4.87	15
Apr 13	MISSISSIPPI STATE		0.1	Ó	Ö	Ó	Ō	Ö	Ŏ	Õ	ŏ	ŏ	Ŏ	Ŏ	ñ	7-6	2-3	5	4.79	4
Apr 14	MISSISSIPPI STATE		0.0	ñ	ñ	ñ	ĭ	ŏ	ŏ	ŏ	ŏ	2	ñ	ŏ	ñ	5-3	2-3	5	4.79	6
Apr 17	COLL. OF CHARLEST		4.0	1	Ŏ	Õ	1	3	Ŏ	Ŏ	ŏ	Ō	Ŏ	Ŏ	ñ	3-4	2-3	5	4.01	52
Apr 22	at Auburn		3.0	4	ž	ž	i	ž	ĭ	ŏ	ŏ	ĭ	ñ	ŏ	ñ	11-7	2-3	5	4.23	50
Apr 27	ALABAMA		3.2	3	1	1	ż	4	Ò	Õ	ŏ	Ó	Õ	Ŏ	ñ	12-11	2-3	5	4.02	59
May 02	DAVIDSON		2.0	1	Ò	Ò	1	1	ŏ	ŏ	Õ	ŏ	Õ	ŏ	Õ	2-1	2-3	5	3.78	27
May 04	at Arkansas		3.0	1	Ŏ	Õ	ż	i	Ŏ	Ŏ	Ŏ	Ŏ	Õ	Ŏ	Õ	8-6	3-3	5	3.47	38
May 05	at Arkansas		0.1	i	ŏ	ŏ	ō	Ò	ŏ	ŏ	ŏ	ŏ	ŏ	Ŏ	ŏ	6-7	3-3	5	3.44	5
May 12	at Georgia		4.0	5	Ĭ.	Ĭ	Ĭ	4	Ŏ	Õ	Ŏ	Ŏ	Ŏ	Ŏ	Õ	5-6	3-3	5	3.32	56
May 18	LSU-2		0.0	Õ	Ò	Ò	į	Ò	Ŏ	Ŏ	Ŏ	Ŏ	Ŏ	Ŏ	Ŏ	5-4	3-3	5	3.32	10
May 19	LSU		2.2	Õ	ž	ž	2	Ĭ	Ŏ	Ŏ	Ŏ	Ŏ	Ŏ	Ŏ	Ĭ	2-3	3-4	5	3.53	36
May 25	vs Florida		2.1	4	3	3	2	3	Ŏ	Ŏ	Ŏ	Ŏ	Ŏ	Õ	1	2-7	3-4	5	3.94	59
Jun 02	CLEMSON		1.1	Ö	Ŏ	Ŏ	Ō	2	Ŏ	Ŏ	Ŏ	Ŏ	Ŏ	Ŏ	Ó	5-4	4-4	5	3.83	19
Totals		1	47.0	32	20	20	27	52	2	Ō	3	5	0	2	3	148-117	4-4	5	3.83	

## #15 Nolan Belcher - 2 games (All games)

Date	Opponent	Pos	AB	R	Н	RBI	2B	3B	HR	BB	SB	CS	HBP	SAC	SF	GDP	Κ	PO	Α	Ε	Avg
Mar 23	FLORIDA	р	0	0	0	0	0	0	0	0	0	0	0	0	0	0	0	1	0	0	.00Ŏ
Apr 14	MISSISSIPPI STATE	þ	0	0	0	0	0	0	0	0	0	0	0	0	0	0	0	0	1	0	.000
Totals		0ġs	0	0	0	0	0	0	0	0	0	0	0	0	0	0	0	1	1	0	.000

On base pct. .000 • Slugging pct. .000

## #15 Nolan Belcher - 18 appearances (All games)

Date Feb 24	Opponent ELON	GS	IP 1.0	H ()	<b>R</b> ()	ER ()	BB 1	so 0	2B ()	3B ()	HR ()	WP ()	BK ()	HBP ()	IBB ()	Score 8-1	W-L 0-0	Sv O	ERA 0.00	NP 22
Feb 28	PRESBYTERIAN		2.1	Ĭ	Ŏ	Ŏ	Ö	3	Ŏ	Ŏ	Ŏ	Ŏ	Ŏ	Ŏ	Ŏ	2-1	1-0	Ŏ	0.00	34
Mar 02	vs Clemson		0.1	0	0	0	0	0	0	0	0	0	0	0	0	3-2	1-0	1	0.00	5
Mar 03	CLEMSON		0.1	0	0	0	0	0	0	0	0	0	0	0	0	9-6	1-0	2	0.00	2
Mar 11	PRINCETON		0.2	2	1	1	0	2	0	0	1	1	0	0	0	3-1	1-0	2	1.93	13
Mar 13	CHARLESTON SOUT		0.1	1	0	0	0	1	0	0	0	0	0	0	0	5-2	1-0	2	1.80	8
Mar 18	at Kentucky		0.1	1	1	1	0	0	0	0	0	0	0	0	0	3-6	1-1	2	3.38	10
Mar 21	WOFFORD		1.0	1	Q	0	3	2	0	0	0	0	0	0	0	4-5	1-1	2	2.84	33
Mar 23	FLORIDA		4.2	4	1	1	2	1	0	0	1	0	0	0	0	2-8	1-1	2	2.45	62
Apr 04	at Coll. of Charleston		1.0	0	0	0	0	2	0	0	0	0	0	0	0	7-0	1-1	2	2.25	13
Apr 10	THE CITADEL	*	5.2	3	0	0	1	7	0	0	0	0	0	0	0	8-0	2-1	2	1.53	86
Apr 14	MISSISSIPPI STATE		0.1	0	0	0	0	0	0	0	0	0	0	0	0	5-3	2-1	2	1.50	6
Apr 17	COLL. OF CHARLEST	*	2.2	4	4	4	0	5	1	0	3	0	0	1	0	3-4	2-2	2	3.05	54
Apr 27	ALABAMA		0.1	0	0	0	0	0	0	0	0	0	0	0	0	12-11	3-2	2	3.00	1
Apr 28	ALABAMA		3.1	1	0	0	2	4	0	0	0	0	0	0	0	9-1	4-2	2	2.59	48
May 09	FURMAN		2.0	1	0	0	2	3	0	0	0	0	0	0	0	7-0	4-2	2	2.39	39
May 19	LSU		0.1	1	0	0	1	0	1	0	0	0	0	0	0	2-3	4-2	2	2.36	15
May 25	vs Florida		2.1	1	0	0	1	4	0	0	0	0	0	0	0	2-7	4-2	2	2.17	33
Totals		2	29.0	21	7	7	13	34	2	0	5	1	0	1	0	94-61	4-2	2	2.17	-

## #4 Connor Bright - 30 games (All games)

Date Feb 18 Feb 25 Feb 26 Mar 02 Mar 07 Mar 09 Mar 10 Mar 11 Mar 13 Mar 14 Mar 16 Mar 17 Mar 20 Mar 21 Mar 27 Apr 08 Apr 17 Apr 08 Apr 17 Apr 20 Apr 21 Apr 27 May 04 May 04 May 04 May 04 May 18 May 18 May 18 May 19	Opponent VMI-2 ELON ELON VS Clemson UNC ASHEVILLE PRINCETON PRINCETON PRINCETON CHARLESTON SOUT APPALACHIAN STATE at Kentucky at Kentucky at Furman WOFFORD at The Citadel TENNESSEE TENNESSEE TENNESSEE COLL. OF CHARLEST at Auburn at Auburn ALABAMA at Arkansas at Arkansas at Arkansas at Georgia LSU-1 LSU-2 LSU MANIHATTAN	Pos *2b/ss *2b *2b 2b *ss *ss *ss *ss *ss *ss *ss/2b pr/ss pr/dh ph ph/ss pr/dh ph *dh *dh *dh *dh *dh *dh *dh *dh *dh *d	AB 3213353434010121443310204430	R 1 0 1 0 0 0 0 0 0 0 0 0 0 0 0 0 0 0 0	H 1 1 1 1 1 1 1 1 1 1 1 1 1 1 1 1 1 1 1	RBI 1 0 0 0 1 1 2 2 1 1 0 0 0 0 0 0 0 0 0 0	2B 0 0 0 0 0 0 0 0 0 0 0 0 0 0 0 0 0 0 0	3B 0 0 0 0 0 0 0 0 0 0 0 0 0 0 0 0 0 0 0	HR 0 0 0 0 0 0 0 0 0 0 0 0 0 0 0 0 0 0 0	BB 1 0 1 1 0 0 0 0 0 0 0 0 0 0 0 0 0 0 0	SB 0 0 0 0 0 0 0 0 0 0 0 0 0 0 0 0 0 0 0	CS 0 0 0 0 0 0 0 0 0 0 0 0 0 0 0 0 0 0 0	HBP 0 0 0 0 0 0 0 0 0 0 0 0 0 0 0 0 0 0 0	SAC 0 0 0 0 0 0 0 0 0 0 0 0 0 0 0 0 0 0 0	SF 0 0 0 0 0 0 0 0 0 0 0 0 0 0 0 0 0 0 0	GDP 0 0 0 0 0 0 0 0 0 0 0 0 0 0 0 0 0 0 0	K 2 0 0 0 0 2 1 3 0 0 0 0 1 1 0 0 0 0 0 1 1 0 0 0 0 1 1 0 0 0 0 0 1 1 0 0 0 0 0 1 1 0 0 0 0 0 0 1 0 0 0 0 0 0 1 0 0 0 0 0 0 0 1 0	PO 2 0 0 0 0 0 0 0 0 0 0 0 0 0 0 0 0 0 0	A 1 1 3 0 2 3 3 3 0 2 1 3 0 0 0 0 0 0 0 0 0 0 0 0 0 0 0 0 0 0	E 0 1 0 0 0 0 0 0 0 0 0 0 0 0 0 0 0 0 0	Avg .250 .286 .222 .300 .308 .312 .286 .250 .214 .194 .200 .200 .222 .216 .231 .255 .250 .292 .275 .255 .255 .246 .246 .246 .231 .235 .246 .246
May 18		*dh	4 3 0 4 72	0 0 0 0	0 1 0 1 17	0 0 0 1 9	0 0 0 1	0 0 0 0	0 0 0 0	0 0 0 0 0	0 0 0 0	0 0 0 0	0 0 0 0	0 0 1 0	0 0 0 0	0 0 0 0	0 1 0 2 18	0 0 0 0	0 0 0 0 21	0 0 0 0	.231

On base pct. .304 • Slugging pct. .250

## #32 Ethan Carter - 3 games (All games)

Date	Opponent	Pos	AB	R	Н	RBI	2B	3B	HR	BB	SB	CS	HBP	SAC	SF	GDP	Κ	PO	Α	Ε	Avg
Feb 18	VMI-1	р	0	0	0	0	0	0	0	0	0	0	0	0	0	0	0	0	1	0	.00Ŏ
Feb 28	PRESBYTERIAN	þ	0	0	0	0	0	0	0	0	0	0	0	0	0	0	0	0	1	0	.000
Mar 04	at Clemson	þ	0	0	0	0	0	0	0	0	0	0	0	0	0	0	0	0	1	0	.000
Totals		0gs	0	0	0	0	0	0	0	0	0	0	0	0	0	0	0	0	3	0	.000

On base pct. .000 • Slugging pct. .000

## #32 Ethan Carter - 5 appearances (All games)

Date	Opponent	GS	IP	Н	R	ER	BB	SO	2B	3B	HR	WP	ВК	HBP	IBB	Score	W-L	Sv	ERA	NP
Feb 18	VMI-1		4.0	2	0	0	0	6	0	0	0	0	0	0	0	3-2	1-0	0	0.00	42
Feb 26	ELON		2.0	0	0	0	0	1	0	0	0	0	0	0	0	6-0	1-0	0	0.00	14
Feb 28	PRESBYTERIAN		2.1	0	0	0	1	2	0	0	0	0	0	0	0	2-1	1-0	0	0.00	31
	vs Clemson		0.1	0	0	0	0	1	0	0	0	0	0	0	0	3-2	1-0	0	0.00	11
Mar 04	at Clemson		1.1	1	0	0	1	0	0	0	0	0	0	0	0	5-6	1-0	0	0.00	23
Totals		0	10.0	3	0	0	2	10	0	0	0	0	0	0	0	19-11	1-0	0	0.00	-

## #24 Brison Celek - 28 games (All games)

Date	Opponent	Pos	AB	R	Н	RBI	2B	3B	HR	ВВ	SB	CS I	HBP S	SAC	SF (	GDP	Κ	РО	Α	Е	Avg
Feb 18	VMI-2	ph/dh	1	Ö	ï	0	0	0	0	0	0	0	0	0	0	0	Ö	Ö	0	Ō	1.000
Feb 26	ELON	ph/dh	1	0	0	0	0	0	0	0	0	0	0	0	0	0	0	0	0	0	.500
Feb 28	PRESBYTERIAN	*1b	1	0	0	0	0	0	0	1	0	0	0	0	0	0	0	4	0	0	.333
Mar 10	PRINCETON	ph/dh	2	0	1	0	0	0	0	0	0	0	0	0	0	0	0	0	0	0	.400
Mar 11	PRINCETON	þh	0	0	0	0	0	0	0	1	0	0	0	0	0	0	0	0	0	0	.400
Mar 14	APPALACHIAN STATE	рḥ	1	0	0	0	0	0	0	0	0	0	0	0	0	0	0	0	0	0	.333
Mar 17	at Kentucky	рḥ	1	0	0	0	0	0	0	0	0	0	0	0	0	0	1	0	0	0	.286
Mar 18	at Kentucky	рḥ	1	0	0	Q	0	0	0	0	0	0	0	0	0	0	0	0	0	0	.250
Mar 22	FLORIDA	ph	1	0	1	1	0	0	0	0	0	0	0	0	0	0	0	0	0	0	.333
Mar 23	FLORIDA	*ˈdḥ	4	Ŭ	2	1	Ţ	Ŭ	Ŭ	0	0	Ũ	0	0	0	0	1	0	0	0	.385
Mar 24	FLORIDA	ph	Ţ	0	0	0	0	Ü	Ü	0	0	Ü	Ü	0	0	0	0	0	0	Ü	.357
Mar 27	at The Citadel	*ˈdh	3	1	1	l	1	Ü	Ü	1	Ü	Ü	0	Ü	Ü	0	1	Ü	Ü	Ü	.353
Mar 30	at Vanderbilt	*dh	4	I	1	2	I	Ü	Ü	I	0	Ü	Ü	Ü	Ü	Ü	1	Ü	0	Ü	.333
Mar 31	at Vanderbilt	*dh	4	0	١	0	Ü	Ü	Ü	Ü	Ü	Ü	0	Ü	Ü	0	I	Ü	Ü	0	.320
Apr 01	at Vanderbilt	*dh	5	0	2	ı	0	Ü	U	1	U	0	Ü	Ü	Ü	I	U	Ü	0	Ü	.333
Apr 04	at Coll. of Charleston	*dh	4	ı	2	Ü	I	Ü	0	ı	0	ı	Ü	0	Ŏ	0	1	Ü	0	0	.353
Apr 06	TENNESSEE TENNESSEE	*dh *dh	) 1	0	0	0	0	0	0	0	0	0	0	0	0	0	ı	0	0	0	.308
Apr 07 Apr 10	THE CITADEL	*dh	1	0	0	0	0	0	0	1	0	0	0	0	0	0	0	0	0	0	.300 .286
Apr 10	at Francis Marion	*dh	7	0	0	0	0	0	0	0	0	0	0	0	0	0	1	0	0	0	.261
Apr 13	MISSISSIPPI STATE	ph/dh	2	0	1	0	1	0	0	0	0	0	0	0	0	n	1	0	0	0	.271
Apr 15	MISSISSIPPI STATE	*dh	3	0	'n	1	'n	n	n	n	n	n	n	n	1	n	- 1	0	n	ñ	.255
Apr 17	COLL. OF CHARLEST	ph	1	ñ	ñ	Ó	ñ	ñ	ñ	ñ	ñ	ñ	ñ	ñ	'n	ñ	'n	ñ	ñ	Õ	.250
Apr 27	ALABAMA	ph	i 1	Ô	Ŏ	Õ	Õ	ñ	Õ	ñ	ñ	ñ	ñ	ñ	Ô	ő	1	Ô	Ŏ	Õ	.245
May 05	at Arkansas	ph	i	Õ	ŏ	ĭ	ŏ	ŏ	ŏ	ñ	ñ	ŏ	ŏ	ñ	ŏ	Õ	Ò	ŏ	Õ	ŏ	.241
May 12	at Georgia	ph	1	Õ	Ŏ	Ò	Õ	Ŏ	Ŏ	Ŏ	Ŏ	Ŏ	Ŏ	Õ	Ŏ	Ŏ	ĭ	Ŏ	Õ	Ŏ	.236
May 18	LSU-1	ph	i	Ŏ	Ŏ	Ŏ	Ŏ	ŏ	Ŏ	Õ	Õ	Ŏ	Ŏ	ŏ	Õ	Ŏ	Ò	Ŏ	Ŏ	Ŏ	.232
May 19	LSU	ph	1	Ŏ	Ŏ	Ŏ	Ŏ	Ŏ	Ŏ	Ŏ	Ŏ	Ŏ	Ŏ	Õ	Ŏ	Ŏ	Ĭ	Ŏ	Ŏ	Ŏ	.228
Totals		12gs	57	3	13	8	5	0	0	8	0	1	0	0	1	1	12	4	0	0	.228

On base pct. .318 • Slugging pct. .316

## #8 TJ Costen - 34 games (All games)

Date Feb 18 Feb 24 Feb 25 Feb 26 Feb 28 Mar 02 Mar 04 Mar 14 Mar 18 Mar 20	Opponent VMI-1 VMI-2 ELON ELON ELON PRESBYTERIAN vs Clemson at Clemson APPALACHIAN STATE at Kentucky at Furman	Pos *2b 2b/of pr of *of *2b pr *dh ph *of *of	AB 3 1 0 0 3 1 0 3 1 3 5	R 0 2 0 0 1 1 0 0 0 0	H 0 1 0 0 1 1 0 1 0 1 2	RBI 0 2 0 0 0 0 0 0 0 0 0 0 0 0 0 0 0 0 0	2B 0 0 0 0 0 0 0 0 0	3B 0 0 0 0 0 1 0 0 0	HR 0 1 0 0 0 0 0 0 0 0 0 0 0 0 0 0 0 0 0	BB 0 1 0 0 0 0 0 1 0	SB 0 0 0 0 0 0 0	0 0 1 0 0 0 0 0	0 0 0 0 0 0 0	SAC 0 0 0 0 0 0 0 0	0 0 0 0 0 0 0 0 0 0 0 0 0 0 0 0 0 0 0 0	GDP 0 0 0 0 0 0 0	K 1 0 0 0 0 0 0 2 1 1	PO 0 0 0 0 1 3 0 0 0 1	A 2 0 0 0 0 1 0 0 0	E 1 0 0 0 0 0 0 0	Avg .000 .250 .250 .250 .286 .375 .375 .364 .333 .333
Mar 21 Mar 23 Mar 24 Mar 27 Apr 01 Apr 06 Apr 07 Apr 10 Apr 11 Apr 13 Apr 17 Apr 27 Apr 27 Apr 27 Apr 28 May 02 May 04 May 05 May 06 May 09 May 12 May 12 May 12 May 12 Totals	WOFFORD FLORIDA at The Citadel at Vanderbilt TENNESSEE TENNESSEE THE CITADEL at Francis Marion MISSISSIPPI STATE COLL. OF CHARLEST at Auburn ALABAMA ALABAMA DAVIDSON at Arkansas at Arkansas at Arkansas at Arkansas FURMAN at Georgia LSU-1 vs Vanderbilt CLEMSON	pr/of ph ph ph pr/dh of *of pr/dh pr of pr of pr/dh *of pr ph/dh *of pr of ph/dh *of pr of ph/dh of pr pr/of	1 1 1 1 2 2 3 0 0 0 1 0 1 3 2 4 3 0 0 1 3 0 0 1 1 3 0 0 0 1 0 0 1 0 0 0 0	0 0 0 0 0 0 0 1 1 0 0 1 1 0 0 0 0 1 1 0 0 0 0 0 0 0 1 1 0	0 0 0 0 1 0 2 0 0 0 0 0 1 1 1 0 0 0 0 0		0 0 0 0 0 0 0 0 0 0 0 0 0 0 0 0 0 0 0			0 0 0 0 0 0 0 0 0 0 0 0 0 0 0 0 0 0 0		000000000000000000000000000000000000000	0 0 0 0 0 0 0 0 0 0 0 0 0 0 0 0 0 0 0				1 0 0 0 0 2 1 0 0 0 0 1 0 0 0 0 1 0 0 0 0	0 0 0 0 0 1 0 0 0 1 0 0 0 0 0 0 0 0 0 0	000000000000000000000000000000000000000	0 0 0 0 0 0 0 0 0 0 0 0 0 0 0 0 0 0 0	.333 .318 .304 .292 .308 .286 .323 .323 .323 .312 .312 .333 .316 .310 .311 .311 .304 .286 .286 .286

On base pct. .390 • Slugging pct. .460

#20 LB Dantzler - 60 games (All games)

				0		- a		, , g.,		V 5	,	-,								
Date	Opponent	Pos	AB	R	Н	RBI	2B	3B	HR	BB	SB	CS HB	P SAC	SF	GDP	Κ	PO	Α	Ε	Avg
Feb 17	VMI	*3b	4	Ö	ï	1	0	0	0	0	Ō		0 0	0	0	Ö	0	2	Ō	.250
Feb 18	VMI-1	*3b	4	Ŏ	2	Ó	ĭ	Ŏ	Ŏ	Ŏ	Ŏ		Ŏ Ŏ	Ŏ	Ŏ	ĭ	Ŏ	ī	Ŏ	.375
Feb 18	VMI-2	*3b	3	ĭ	1	4	Ò	Ŏ	ĭ	Ŏ	Ŏ		Ŏ Ŏ	ĭ	Ŏ	Ò	Ŏ	i	Ŏ	.364
Feb 24	ELON	*3b	3	Ö	Ó	i	Ŏ	ŏ	Ö	Ŏ	ŏ		0 0	1	Ŏ	Ŏ	Ŏ	i	Ŏ	.286
Feb 25	ELON	*3b	ž	ŏ	ŏ	Ó	ŏ	ŏ	ŏ	ĭ	ŏ		Ö Ö	Ò	ŏ	2	2	Ò	ŏ	.235
Feb 26	ELON	*3b	Ĭ	1	ĭ	ž	Ŏ	ŏ	1	Ö	ŏ		0 0	Ŏ	Ŏ	1	1	ĭ	Ŏ	.238
Feb 28	PRESBYTERIAN	*3b	i	Ò	Ó	ŏ	ŏ	ŏ	Ò	ŏ	ŏ	-	Ö Ö	ŏ	ŏ	1	Ó	2	ŏ	.200
Mar 02	vs Clemson	*3b	3	Ŏ	1	Ŏ	Ŏ	ŏ	Ŏ	ĭ	ŏ		0 1	ŏ	Ŏ	1	2	2	ĭ	.214
Mar 03	CLEMSON	*3b	5	ĭ	2	ĭ	ŏ	ŏ	1	Ó	ŏ		Ŏ Ö	ŏ	ŏ	1	2	2	Ò	.242
Mar 04	at Clemson	*3b	4	1	Ō	Ó	Ŏ	ŏ	Ó	ĭ	ŏ		0 0	ŏ	Ŏ	1	1	2	ĭ	.216
Mar 07	UNC ASHEVILLE	*3b	5	2	3	2	1	ŏ	ŏ	Ó	ŏ	-	ŏ ŏ	ŏ	ŏ	ò	i	1	Ó	.262
Mar 09	PRINCETON	*3b	3	Ō	Ŏ	Ō	Ö	ŏ	ŏ	ĭ	ŏ		0 0	Ŏ	Ŏ	ĭ	i	i	Ŏ	.244
Mar 10	PRINCETON	*3b	4	Ŏ	Ĭ	Ŏ	Ŏ	Ŏ	Ŏ	1	Ŏ		Ŏ Ŏ	Ŏ	Ŏ	Ò	1	1	Ŏ	.245
Mar 11	PRINCETON	*3b	3	Ŏ	Ö	Ŏ	Õ	Ŏ	Ŏ	1	Ŏ		Ŏ Ŏ	Ŏ	Ŏ	Ŏ	2	Ö	Ŏ	.231
Mar 13	CHARLESTON SOUT	*3b	4	ĭ	ž	ĭ	Ŏ	Ŏ	Ŏ	Ò	Ŏ	-	Ŏ Ŏ	Ŏ	ĭ	Ŏ	Ō	ž	Ŏ	.250
Mar 14	APPALACHIAN STATE	*3b	4	3	2	Ó	Õ	Ŏ	Ŏ	ĭ	Ŏ		Ŏ Ŏ	Ŏ	Ö	Ŏ	2	ī	Ŏ	.267
Mar 16	at Kentucky	*3b	ż	1	1	ŏ	ŏ	ŏ	ŏ	1	ŏ	ŏ	1 0	ŏ	ŏ	ŏ	1	2	ŏ	.274
Mar 17	at Kentucky	*3b	3	Ò	Ö	Ŏ	Ŏ	Ŏ	Ŏ	1	Ŏ		o ŏ	Ŏ	Ŏ	ĭ	i	3	Ŏ	.262
Mar 18	at Kentucky	*3b	4	Ŏ	ž	ĭ	ĭ	Ŏ	Ŏ	Ò	Ŏ		Ŏ Ŏ	Ŏ	Ŏ	Ò	i	3	Ŏ	.275
Mar 20	at Furman	*3b	5	Ŏ	1	Ó	Ö	Ŏ	Ŏ	Ŏ	Ŏ		Ŏ Ŏ	Ŏ	Ŏ	ĭ	i	2	Ŏ	.270
Mar 21	WOFFORD	*3b	5	Ŏ	Ò	Ŏ	Ŏ	Ŏ	Ŏ	Ŏ	Ŏ	-	Ŏ Ŏ	Ŏ	Ŏ	i	Ò	5	Ŏ	.253
Mar 22	FLORIDA	*3b	3	Ĭ	Ŏ	Ŏ	Ŏ	Ŏ	Ŏ	2	Ŏ		Ŏ Ŏ	Ŏ	Ŏ	1	Ŏ	Ŏ	Ŏ	.244
Mar 23	FLORIDA	*3b	3	Ò	Ŏ	Ŏ	Ŏ	Ŏ	Ŏ	Ō	Ŏ	-	Ŏ Ŏ	Ŏ	Ŏ	Ò	ž	Ŏ	Ŏ	.235
Mar 24	FLORIDA	*3b	4	Ĭ	Ĭ	Ĭ	Ŏ	Ŏ	Ĭ	Ŏ	Ŏ		Ŏ Ŏ	Ŏ	Ŏ	Ĭ	Ō	2	Ŏ	.236
Mar 27	at The Citadel	*3b	4	Ò	Ò	i	Ŏ	Ŏ	Ó	Ŏ	Ŏ	-	Ŏ Ŏ	Ŏ	Ŏ	1	Ŏ	2	Ŏ	.226
Mar 30	at Vanderbilt	*3b	5	Ŏ	Ĭ	1	Ŏ	Ŏ	Ŏ	Ŏ	Ŏ		Ŏ Ŏ	Ŏ	Ŏ	2	Ŏ	Ō	Ŏ	.224
Mar 31	at Vanderbilt	*3b	3	Ŏ	Ò	i	Ŏ	Ŏ	Ŏ	Ŏ	Ŏ	-	Ŏ Ŏ	Ŏ	Ŏ	1	ž	3	Ŏ	.218
Apr 01	at Vanderbilt	*3b	6	1	2	3	Ö	Ō	1	Ō	Ō	Ō	0 0	Ō	Ō	1	0	2	Ō	.224
Apr 04	at Coll. of Charleston	*3b	5	1	1	2	Ö	Ō	Ò	Ō	Õ		0 0	Ō	Ō	Ó	Ž	4	Ō	.223
Apr 06	TENNESSEE	*3b	4	Ó	1	1	1	Ō	Ō	Ō	Ō	Ō	0 0	Ō	Ō	3	1	1	Ō	.224
Abr 07	TENNESSEE	*3b	2	1	1	1	0	0	0	2	0	0	1 0	0	Ó	0	1	3	0	.229
Apr 08	TENNESSEE	*3b	3	1	0	0	0	0	0	0	0	0	0 1	0	0	1	0	1	0	.223
Apr 10	THE CITADEL	*3b	4	1	1	0	1	0	0	0	0	0	0 0	0	0	0	1	1	0	.224
Apr 11	at Francis Marion	*3b	3	1	1	0	0	0	0	1	0	0	0 0	0	1	0	0	3	0	.227
Apr 13	MISSISSIPPI STATE	*3b	4	0	1	2	0	0	0	0	0	0	0 0	0	0	0	0	4	0	.227
Apr 14	MISSISSIPPI STATE	*3b	3	0	2	2	0	0	0	1	0	0	0 0	0	0	1	0	2 5	0	.237
Apr 15	MISSISSIPPI STATE	*3b	3	0	0	1	0	0	0	1	0	0	0 0	0	0	0	0	5	0	.232
Apr 17	COLL. OF CHARLEST	*3b	5	0	2	1	1	0	0	0	0	0	0 0	0	0	1	0	2	0	.238
Apr 20	at Auburn	*3b	4	1	1	0	0	0	0	0	0	0	0 1	0	0	0	1	1	0	.238
Apr 21	at Auburn	*3b	4	1	1	2	0	0	1	0	0	0	0 0	0	0	0	1	1	0	.238
Apr 22	at Auburn	*3b	5	3	3	2	1	0	1	0	0	0	0 0	0	0	0	1	1	0	.250
Apr 27	ALABAMA	*3b	2	0	0	0	0	0	0	1	0	-	0 0	0	1	0	1	1	0	.247
Apr 27	ALABAMA	*3b	4	0	2	0	2	0	0	1	0		0 0	0	0	0	1	2	0	.253
Apr 28	ALABAMA	*3b	3	1	1	2	0	0	1	0	0		0 0	1	0	0	0	1	0	.255
May 02	DAVIDSON	*3b	4	0	0	0	0	0	0	0	0		0 0	0	0	0	2	3	1	.249
May 04	at Arkansas	*3b	4	2	2	1	1	0	0	2	0		0 0	0	0	1	2	3	0	.254
May 05	at Arkansas	*3b	5	0	1	0	0	0	0	0	0		0 0	0	0	0	0	0	0	.253
May 06	at Arkansas	*3b	5	0	0	0	0	0	0	0	0		0 0	0	0	2	0	3	0	.246
May 09	FURMAŅ	*3b	4	0	2	2	0	0	0	0	0		0 0	0	0	0	0	3	0	.251
May 11	at Georgia	*3b	4 5	1	2	1	0	0	1	0	0		0 0	0	0	0	0	0	0	.257
May 12	at Georgia	*3b		0	1	2	Ţ	0	0	0	0		0 0	0	0	0	0	2	0	.255
May 18	LSU-1	*3b	4	Ţ	Ţ	0	0	0	0	0	0		0 0	0	0	0	2	5	0	.255
May 18	LSU-2	*3b	4	0	0	0	0	0	0	0	0		0 0	0	0	2	0	0	0	.250
May 19	LSU	*3b	5 5	0	I	0	Ī	0	0	0	0		0 0	0	0	0	2	3	0	.249
May 23	vs Vanderbilt	*3b		0	2	0	0	0	0	0	0		0 0	0	0	0	Ü	3	0	.252
May 24	vs Auburn	*3b	4		2	0	0	0	0	I	0		0 0	0	0	0	0	2	0	.257
May 25	vs Florida	*3b	<u>ქ</u>	0	0	0	0	0	0	0	0		0 0	0	0	1	2	2	0	.253
Jun 01	MANHATTAN	*3b	2 5	1	0	0	0	0	0	2	0		0 0	0	0	0	0	3 2	0	.251
Jun 02	CLEMSON CLEMSON	*3b *3b	5	I	2	I O	0	0	0	1 1	0		0 0	0	0	ı	2	2	1	.254
<u>Jun 03</u> Totals	CLEIVISUN	60gs	231	32	60	<u>0</u> 44	12	0	<u>0</u> 9	25	0		0 <u>0</u> 2 3	<u>0</u> 3	<u>0</u> 3	32	45	<u> </u>	<u>0</u> 4	.260 .260
i ulais		oogs	231	JΖ	UU	44	IΖ	U	7	20	U	۷ .	د S	ა	ა	JZ	40	114	4	.200

On base pct. .333 • Slugging pct. .429

## #3 Tanner English - 60 games (All games)

						3					3	,									
Date	Opponent	Pos	AB	R	Н	RBI	2B	3B	HR	BB	SB	CS	HBP SA	10	SF (	GDP	Κ	PO	Α	Ε	Avg
Feb 17	VMI	*of	3	Ô	2	0	0	0	0	0	0	1	0	Ö	0	0	Ö	0	Ô	Ō	.667
Feb 18	VMI-1	*of	1	0	1	1			0	0	0		0	0		0	0		1	0	.429
			4			1	0	0				0		-	0			3	•	-	.273
Feb 18	VMI-2	*of/of	4	2	0	- 1	0	0	0	0	0	0	0	0	1	0	0	ı	0	0	
Feb 24	ELON	*of	3	1	I	Ţ	0	0	0	0	0	0	0	1	Ĭ	0	I	2	0	0	.286
Feb 25	ELON	*of/of	4	1	2	0	0	0	0	0	0	0	0	0	0	0	0	Į.	0	0	.333
Feb 26	ELON	*of	3	- 1	1	2	0	1	0	1	0	0	0	0	0	0	2	4	0	0	.333
Feb 28	PRESBYTERIAN	*of	3	0	0	0	0	0	0	0	0	0	0	1	0	0	1	2	0	0	.292
Mar 02	vs Clemson	*of	4	0	0	0	0	0	0	0	0	0	0	1	0	0	3	1	0	0	.250
Mar 03	CLEMSON	*of	4	1	2	1	0	0	0	0	1	0	1	0	0	0	1	1	0	0	.281
Mar 04	at Clemson	*of	5	0	1	0	0	0	0	0	0	0	0	0	0	0	1	3	0	0	.270
Mar 07	UNC ASHEVILLE	*of	4	2	2	Ö	Ō	Ō	Ō	Ž	Õ	Ō	Ö	Ō	Ō	Ō	1	4	Ō	Õ	.293
Mar 09	PRINCETON	*of	5	Ō	Ō	Ŏ	Ŏ	Ŏ	Ŏ	Ò	Ŏ	Ŏ	Ŏ	Ŏ	Ŏ	Ŏ	3	3	Ŏ	Ŏ	.261
Mar 10	PRINCETON	*of	Š	ĭ	ĭ	Ŏ	Ŏ	Ŏ	Ŏ	ŏ	Ŏ	Ŏ	Ŏ	Ŏ	Ŏ	Ŏ	ĭ	3	Ŏ	Ŏ	.255
Mar 11	PRINCETON	*of	3	Ó	Ö	Ŏ	Ŏ	ŏ	Ŏ	ĭ	Ŏ	Ŏ	Ŏ	Ŏ	Ŏ	Ŏ	1	2	Ŏ	Ŏ	.241
Mar 13	CHARLESTON SOUT	*of	1	1	3	Õ	1	0	Õ	Ó	Ŏ	ő	ŏ	Ŏ	Õ	Ő	Ó	1	1	ő	.276
Mar 14	APPALACHIAN STATE	*of	2	1	1	0	Ó	0	0	2	0	0	0	0	0	0	0	- 1	Ó	0	.279
		*of	S S	Ó	1	0	0	0	0	0	0	0	0	1	0	1	0	2	0	0	.279
Mar 16	at Kentucky		S 2		ı	-	-			- 1			=	1	=	1				-	
Mar 17	at Kentucký	*0f	3	0	0	0	0	0	0	1	0	0	0	0	0	0	0	3	0	0	.269
Mar 18	at Kentucky	*of/of	4	1	2	0	0	0	0	0	0	0	0	0	0	0	0	4	0	0	.282
Mar 20	at Furman	*of	5	I	2	0	0	0	0	0	0	0	0	0	0	0	2	2	0	0	.289
Mar 21	WOFFORD	*of/of	4	0	2	0	0	0	0	0	0	0	0	0	0	0	_ [	3	0	0	.300
Mar 22	FLORIDA	*of	4	Ţ	2	0	0	0	0	0	0	0	0	0	0	0	1	3	0	0	.310
Mar 23	FLORIDA	*of	4	0	0	0	0	0	0	0	0	0	0	0	0	0	1	1	0	0	.295
Mar 24	FLORIDA	*of	3	1	1	0	1	0	0	0	0	0	0	0	0	0	0	1	0	0	.297
Mar 27	at The Citadel	*of	3	2	2	0	1	0	0	1	0	0	0	0	0	0	0	1	0	0	.309
Mar 30	at Vanderbilt	*of	5	1	2	0	0	0	0	0	0	0	0	0	0	0	1	2	0	0	.313
Mar 31	at Vanderbilt	*of	4	0	2	1	0	0	0	0	0	0	0	0	0	0	0	0	0	0	.320
Apr 01	at Vanderbilt	*of	6	0	0	0	0	0	0	0	0	0	0	0	0	0	3	3	0	1	.303
Apr 04	at Coll. of Charleston	*of	3	0	0	0	0	0	0	1	0	0	0	0	0	0	1	4	0	0	.295
Apr 06	TENNESSEE	*of	0	0	0	0	0	0	0	0	0	0	0	0	0	0	0	0	0	0	.295
Apr 07	TENNESSEE	of	1	0	0	0	0	0	0	0	0	0	0	0	0	0	0	0	0	0	.292
Apr 08	TENNESSEE	*of	3	1	Ō	1	Ō	Ō	Ō	1	Ō	Ō	Ō	Ō	Ō	Ō	Ō	2	Ō	Ō	.284
Apr 10	THE CITADEL	*of	3	1	3	Ò	Ŏ	Ŏ	Ŏ	1	Ŏ	ĭ	Ŏ	Ŏ	Ŏ	Ŏ	Ŏ	2	Ŏ	Ŏ	.303
Apr 11	at Francis Marion	*of	ž	Ó	Ŏ	Ŏ	Ŏ	Ŏ	Ŏ	Ò	Ŏ	Ó	Ŏ	Ŏ	Ŏ	Ŏ	2	4	Ŏ	Ŏ	.295
Apr 13	MISSISSIPPI STATE	*of	ĭ	ĭ	ĭ	ŏ	ŏ	ŏ	ŏ	ŏ	ŏ	ŏ	Ŏ	ŏ	ŏ	ŏ	3	1	ŏ	ŏ	.294
Apr 14	MISSISSIPPI STATE	*of	1	2	3	1	Ŏ	1	Õ	Ŏ	1	Ŏ	Ŏ	Ŏ	Ŏ	Ŏ	1	2	Ŏ	ő	.308
Apr 15	MISSISSIPPI STATE	*of	2	1	1	Ó	ŏ	Ó	Õ	Ő	Ó	ő	ŏ	1	Õ	Ő	1	1	Õ	ő	.308
Apr 17	COLL. OF CHARLEST	*of/of	1	Ó	1	2	0	0	0	0	0	0	0	0	0	0	1	1	0	0	.307
Apr 20	at Auburn	*0f	4	2	1	1	Ő	0	0	0	0	Ő	1	0	0	Ő	- 1	1	0	0	.305
Apr 21	at Auburn	*of	4	Ō	Ó	Ó	0	0	0	0	0	0	Ó	0	0	0	2	3	1	0	.297
Apr 22	at Auburn	*of	5	1	4	1	0	0	0	0	2	0	0	0	0	Ö	0	ე 1	Ó	0	.313
Apr 27	ALABAMA	*of	2	Ó	0	Ó	0	0	0	0	0	0	0	0	0	0	1	- 1	0	0	.307
Apr 27	ALABAMA	*of	3 1	2	2	0	0	1	0	0	0	0	0	0	0	0	1	2	0	0	.312
Apr 28	ALABAMA	*of	2	2	0	0	0	)	0	1	1	0	0	0	0	0	1	3	0	0	.306
May 02		*of	S 2		2	0		0		1	2			-	0		ı	ა 1		0	.313
	DAVIDSON		3	1		-	0	0	0	ı		0	0	0	-	0	0	1	0	-	.313
May 04	at Arkansas	*of	4	1	0	0	0	0	0	0	0	0	1	0	0	0	ı	0	0	0	.305
May 05	at Arkansas	*of	3	ı	0	0	0	0	0	I	0	0	0	1	0	0	3	ı	0	0	.300
May 06	at Arkansas	*of	3	0	2	3	0	0	0	0	1	0	0	I	0	0	1	2	0	0	.306
May 09	FURMAN	*of	3	0	0	0	0	0	0	0	0	0	0	0	0	0	I	2	0	0	.301
May 11	at Georgia	*of	3	0	ļ	0	0	0	0	0	0	0	0	0	0	0	0	1	0	0	.302 .315
May 12	at Georgia	*of	5		4	1	0	0	0	0	1	0	0	0	0	0	1	2	0	0	.315
May 18	LSU-1	*of	2	0	0	0	0	0	0	0	0	0	0	1	0	0	1	2	0	0	.312
May 18	LSU-2	*of	3	1	1	0	0	0	0	0	0	0	0	0	0	0	2	3	1	0	.312
May 19	LSU	*of	4	0	1	0	0	0	0	0	0	0	0	0	0	0	1 2 2 1	1	0	0	.311 .315
May 23	vs Vanderbilt	*of	4	0	2	2	0	0	0	0	0	0	0	0	0	0		1	0	0	.315
May 24	vs Auburn	*of	4	0	0	0	0	0	0	0	0	0	0	0	0	0	2	3	0	0	.308
May 25	vs Florida	*of	3	1	1	0	0	0	0	0	0	0	0	0	0	0	1	2	1	0	.309
Jun 01	MANHATTAN	*of	4	0	1	2	0	1	0	0	0	0	0	0	0	0	1	1	0	0	.308
Jun 02	CLEMSON	*of	3	0	0	0	0	0	0	0	0	0	0	0	0	0	3	1	0	0	.303
Jun 03	CLEMSON	*of	4	1_	2	0	1	0	0	0	0	1_	0	0	0	0	0	2	0	0	.307 .307
Totals		59gs	215	39	66	21	4	4	0	13	9	3	3	8	2	1	59	110	5	1	.307

On base pct. .352 • Slugging pct. .363

## #23 Vince Fiori - 2 appearances (All games)

Date	Opponent	GS	ΙP	Н	R	ER	BB	SO	2B	3B	HR	WP	BK	HBP	IBB	Score	W-L	Sv	ERA	NP
Feb 26	EĽON		0.1	0	0	0	0	0	0	0	0	0	0	0	0	6-0	0-0	0	0.00	5
Mar 07	UNC ASHEVILLE		0.1	1	1	1	2	0	0	0	0	0	0	0	0	8-1	0-0	0	13.50	16
Totals		0	0.2	1	1	1	2	0	0	0	0	0	0	0	0	14-1	0-0	0	13.50	_

## #21 Grayson Greiner - 55 games (All games)

Date	Opponent	Pos	AB	R	Н	RBI	2B	3B	HR	BB	SB	CS I	upp (	SAC	SF (	מחב	Κ	PO	Α	Е	Avg
Feb 17	VMI	*C	3	Ô	2	0	0	0	0	0	0	0	1 1	) ()	0	0	Ô	11	1	Ō	.667
Feb 18	VMI-1	*dh	3	Õ	0	Ŏ	Ŏ	ő	Ő	1	Ŏ	Ő	Ó	Ő	Õ	0	Ŏ	0	Ö	Õ	.333
Feb 18	VMI-2	*C	4	ĭ	2	ŏ	1	ŏ	ŏ	i	ŏ	ŏ	ŏ	ŏ	ŏ	ŏ	ŏ	12	ĭ	ŏ	.400
Feb 24	ELON	*C	4	Ò	2	Ĭ	1	Ŏ	Ŏ	Ó	Ŏ	Ŏ	Ŏ	Ŏ	Ŏ	Ŏ	Ĭ	7	Ó	Ŏ	.429
Feb 25	ELON	*ďh	4	Ŏ	ī	1	Ò	Ŏ	Ŏ	Ŏ	Ŏ	Ĭ	Ŏ	Ŏ	Ŏ	Ŏ	1	Ó	Ŏ	Ŏ	.389
Feb 26	ELON	*C	3	Ō	Ó	Ó	Ō	Ō	Ō	Ō	Ō	Ó	Ō	Ō	Ö	Ō	Ó	7	1	Ō	.333
Feb 28	PRESBYTERIAN	*C	3	Ö	Õ	Ō	Ō	Ō	Ō	1	Ō	Ö	Ō	Ō	Ö	Ō	1	6	2	Ō	.292
Mar 02	vs Clemson	*C	4	0	0	0	0	0	0	0	0	0	0	0	0	0	3	9	1	0	.250
Mar 04	at Clemson	*C	3	2	2	4	0	0	2	1	0	0	0	0	0	0	0	5	0	0	.290
Mar 07	UNC ASHEVILLE	*dh	3	0	0	0	0	0	0	1	0	0	0	0	0	0	0	0	0	0	.265
Mar 09	PRINCETON	*C	3	0	1	0	0	0	0	1	0	0	0	0	0	0	2	11	0	0	.270
Mar 10	PRINCETON	С	0	0	0	0	0	0	0	0	0	0	0	0	0	0	0	1	0	0	.270
Mar 11	PRINCETON	*C	1	0	0	1	0	0	0	1	0	0	0	0	1	0	1	15	0	0	.263
Mar 13	CHARLESTON SOUT	ph	1	0	1	2	0	0	0	0	0	0	0	0	0	0	0	0	0	0	.282
Mar 14	APPALACHIAN STATE	*C	3	0	0	0	0	0	0	2	0	0	0	0	0	0	1	9	0	0	.262
Mar 16	at Kentucky	*C	3	0	1	0	0	0	0	1	0	0	0	0	0	0	0	7	1	0	.267
Mar 17	at Kentucky	*dh	3	1	1	1	1	0	0	1	0	0	0	0	0	1	0	0	0	0	.271
Mar 18	at Kentucky	*C	4	0	1	1	0	0	0	0	0	0	1	0	0	0	1	7	0	0	.269
Mar 20	at Furman	*C	3	0	0	0	0	0	0	1	0	0	0	0	0	1	1	8	0	1	.255
Mar 21	WOFFORD	ph *C	1	0	0	0	0	0	0	0	0	0	0	0	0	0	0	Ō	0	0	.250
Mar 22	FLORIDA		3	0	0	0	0	0	0	0	0	0	0	0	0	0	3	6	1	0	.237
Mar 23	FLORIDA	<sup>*</sup> C	0	0	0	0	0	0	0	0	0	0	0	0	0	0	0	2	0	0	.237
Mar 24	FLORIDA	*C	4	Õ	1	1	0	0	0	0	0	0	0	0	0	0	2	6	0	0	.238
Mar 27	at The Citadel	*C	3	0	0	0	0	0	0	0	0	0	0	0	0	0	1	8	0	0	.227
Mar 30	at Vanderbilt	*C	2	0	0	0	0	0	0	3	0	0	0	0	0	0	0	8	0	0	.221
Mar 31	at Vanderbilt	*C	3	0	1	0	1	0	0	0	0	0	0	0	0	0	1	7	1	0	.225
Apr 01	at Vanderbilt	ph/c	2	0	0	0	0	0	0	I	0	0	0	0	0	0	0	6	1	0	.219
Apr 04	at Coll. of Charleston	*C	4	0	1	0	0	0	0	0	0	0	0	0	0	0	0	6	1	0	.221
Apr 06	TENNESSEE TENNESSEE	*C *C	4	0	0	0	2	0	0	0	0	0	0	0 1	0	0	1	5 8	3	0	.235 .229
Apr 07 Apr 10	THE CITADEL	*C	5	1	1	4	0	0	1	0	0	0	0	Ó	0	1	1	11	0	0	.229
Apr 10	at Francis Marion	C	0	1	0	0	0	0	0	1	0	0	0	0	0	0	0	2	0	0	.227
Apr 13	MISSISSIPPI STATE	*C	1	1	2	1	1	0	1	Ó	0	0	0	0	0	0	2	4	0	0	.239
Apr 13	MISSISSIPPI STATE	*C	2	Ó	0	Ó	Ó	0	0	1	0	0	0	0	0	0	1	7	0	0	.232
Apr 15	MISSISSIPPI STATE	C	1	1	1	0	1	0	0	Ó	0	0	0	0	0	0	Ó	2	0	0	.240
Apr 17	COLL. OF CHARLEST	*C	Δ	1	Ó	Ő	Ó	Ő	0	1	0	Ő	0	Ő	0	0	2	9	1	0	.230
Apr 20	at Auburn	*C	3	2	3	2	ŏ	ŏ	ŏ	1	ŏ	ŏ	ŏ	ŏ	1	ŏ	Ō	1Ó	Ó	ŏ	.252
Apr 21	at Auburn	*C	4	Ō	Ö	Ō	Ŏ	Ŏ	Õ	Ö	Õ	Ŏ	Õ	Ŏ	Ó	Ő	ŏ	6	Õ	Õ	.243
Apr 22	at Auburn	*C	4	2	ĭ	ĭ	Ŏ	ŏ	Ŏ	ĭ	Ŏ	Ŏ	Ŏ	Ŏ	Ŏ	Ŏ	Ŏ	13	Ŏ	Ŏ	.243
Apr 27	ALABAMA	*C	1	Ō	Ö	Ò	Ŏ	Ŏ	Ŏ	1	Ŏ	Ŏ	Ĭ	Ŏ	Ŏ	Ŏ	Ŏ	3	Ĭ	Ŏ	.241
Apr 27	ALABAMA	*C	5	2	3	4	1	Ō	Ž	Ó	Ō	Ō	Ó	Ō	Ō	Ō	Ō	9	1	Ō	.256
Apr 28	ALABAMA	*dh	5	2	2	1	1	0	0	0	0	0	0	0	0	0	0	0	0	0	.262
May 02	DAVIDSON	*C	3	0	1	0	0	0	0	0	0	0	1	0	0	0	0	9	1	0	.264
May 04	at Arkansas	*C	4	1	2	4	0	0	1	1	0	0	0	0	1	0	1	1	2	0	.271
May 05	at Arkansas	*C	5	0	0	0	0	0	0	0	0	0	0	0	0	1	2	3	1	0	.261
May 06	at Arkansas	*C	4	2	1	2	0	0	0	1	0	0	0	0	0	0	1	5	4	0	.261
May 09	FURMAN	*dh	4	0	0	0	0	0	0	1	0	0	0	0	0	0	2	0	0	0	.254
May 11	at Georgia	*C	4	1	1	0	0	1	0	0	0	0	0	0	0	0	1	9	0	0	.253
May 12	at Georgia	*C	4	0	0	0	0	0	0	0	0	0	0	0	0	0	0	8	0	0	.247
May 18	LSU-1	*C	3	0	0	0	0	0	0	1	0	0	0	0	0	0	2	5	1	0	.242
May 18	LSU-2	*C	4	1	1	0	0	0	0	0	0	0	0	0	0	0	2	13	0	0	.242
May 19	LSU	*C	5	0	0	0	0	0	0	0	0	0	0	0	0	0	2	5	I	0	.235
May 23	vs Vanderbilt	*C	4	1	1	0	1	0	0	0	0	0	0	0	0	0	0	8	2	0	.235
May 24	vs Auburn	*C *C	5	2	2	0	1	0	0	0	0	0	0	0	0	0	1	9 8	1	0	.240
May 25 Totals	vs Florida	48as	<u> </u>	<u>0</u> 25	<u>/</u> 11	21	<u>0</u> 12	1	<u> </u>	20	0	0	0	<u>0</u> 1	0	4	43	336	32	1	.236
10(4)2		4095	1/4	23	4 I	JΙ	12	ı	U	20	U	ı	4	ı	3	4	43	JJ0	32		.230

On base pct. .349 • Slugging pct. .420

# #5 Patrick Harrington - 2 games (All games)

Date Mar 02	Opponent vs Clemson	Pos pr	<b>AB</b> 0	<b>R</b> 1	H 0	RBI 0	2B 0	3B 0	HR 0	BB 0	SB 0	cs 0	HBP 0	SAC 0	SF 0	GDP 0	<b>K</b> 0	PO 0	<b>A</b> 0	E 0	Avg .000
Apr 11	at Francis Marion	pr	0	0	0	0	0	0	0	0	0	0	0	0	0	0	0	0	0	0	.000
Totals		Ugs	0	1	Ü	0	U	0	Ü	Ü	0	U	U	0	0	0	U	0	0	0	.000

On base pct. .000 • Slugging pct. .000

#### #44 Colby Holmes - 11 games (All games)

Date	Opponent	Pos	AB	R	Н	RBI	2B	3B	HR	BB	SB	CS	HBP :	SAC	SF	GDP	Κ	PO	Α	Ε	Avg
Feb 18	VMI-2	*p	0	0	0	0	0	0	0	0	0	0	0	0	0	0	0	1	1	0	.00Ŏ
Feb 26	ELON	*p	0	0	0	0	0	0	0	0	0	0	0	0	0	0	0	0	2	0	.000
Mar 04	at Clemson	*ˈp	0	0	0	0	0	0	0	0	0	0	0	0	0	0	0	0	0	1	.000
Mar 11	PRINCETON	* <b>p</b>	0	0	0	0	0	0	0	0	0	0	0	0	0	0	0	1	0	0	.000
Mar 18	at Kentucky	*p	0	0	0	0	0	0	0	0	0	0	0	0	0	0	0	0	1	0	.000
Apr 08	TENNESSÉE	* <b>p</b>	0	0	0	0	0	0	0	0	0	0	0	0	0	0	0	0	2	0	.000
Apr 15	MISSISSIPPI STATE	*p	0	0	0	0	0	0	0	0	0	0	0	0	0	0	0	0	2	0	.000
Apr 22	at Auburn	*p	0	0	0	0	0	0	0	0	0	0	0	0	0	0	0	0	1	0	.000
May 19	LSU	*p	0	0	0	0	0	0	0	0	0	0	0	0	0	0	0	0	2	0	.000
May 23	vs Vanderbilt	*dh	0	0	0	0	0	0	0	0	0	0	0	0	0	0	0	0	0	0	.000
<u>Juń 01</u>	MANHATTAN	*p	0	0	0	0	0	0	0	0	0	0	0	0	0	0	0	1_	1_	0	.000
Totals		11gs	0	0	0	0	0	0	0	0	0	0	0	0	0	0	0	3	12	1	.000

On base pct. .000 • Slugging pct. .000

#### #44 Colby Holmes - 13 appearances (All games)

Date Feb 18	Opponent VMI-2	GŞ *	IP 5.0	H 1	R O	ER 0	BB ()	so 6	2B ()	3B ()	HR ()	WP O	BK ()	HBP 1	IBB ()	Score 13-1	W-L 1-0	Sv O	ERA 0.00	NP 62
Feb 26	ELON	*	5.2	3	Ŏ	Ŏ	3	6	Ĭ	Ŏ	Ŏ	Ŏ	Ŏ	1	Ő	6-0	2-0	Ő	0.00	88
Mar 04	at Clemson	*	3.2	7	3	2	3	4	0	0	1	1	0	0	0	5-6	2-0	0	1.26	81
Mar 11	PRINCETON	*	5.0	4	0	0	1	6	1	0	0	0	0	0	0	3-1	3-0	0	0.93	83
Mar 18	at Kentucky	*	4.2	4	3	3	2	3	1	0	1	0	0	0	0	3-6	3-0	0	1.88	96
Mar 24	FLORIDA	*	3.0	5	3	3	0	2	0	0	2	0	0	0	0	4-5	3-0	0	2.67	60
Apr 01	at Vanderbilt	*	4.2	3	3	2	1	1	0	0	0	0	0	0	0	6-4	3-0	0	2.84	67
Apr 08	TENNESSEE	*	7.0	4	1	1	0	6	0	0	1	1	0	1	0	6-1	4-0	0	2.56	90
Apr 15	MISSISSIPPI STATE	*	8.1	8	4	4	0	3	2	0	0	0	0	0	0	6-4	5-0	0	2.87	112
Apr 22	at Auburn	*	5.0	9	4	4	2	7	1	0	1	1	0	1	0	11-7	6-0	0	3.29	96
May 19	LSU	*	6.2	4	1	0	0	3	1	0	0	0	0	1	0	2-3	6-0	0	2.91	91
May 25	vs Florida	*	2.1	5	4	4	1	2	1	0	1	0	0	0	0	2-7	6-1	0	3.39	38
<u>Jun 01</u>	MANHATTAN	*	8.0	1	0	0	0	9	0	0	0	0	0	1_	0	7-0	7-1	0	3.00	90
Totals		13	69.0	58	26	23	13	58	8	0	7	3	0	6	0	74-45	7-1	0	3.00	-

### #27 Forrest Koumas - 4 games (All games)

Date	Opponent	Pos	AB	R	Н	RBI	2B	3B	HR	BB	SB	CS	HBP	SAC	SF	GDP	Κ	PO	Α	Ε	Avg
Mar 04	at Clemson	р	0	0	0	0	0	0	0	0	0	0	0	0	0	0	0	0	1	0	.00Ŏ
May 06	at Arkansas	* <b>p</b>	0	0	0	0	0	0	0	0	0	0	0	0	0	0	0	0	1	0	.000
May 18	LSU-2	*p	0	0	0	0	0	0	0	0	0	0	0	0	0	0	0	0	2	0	.000
May 25	vs Florida	þ	0	0	0	0	0	0	0	0	0	0	0	0	0	0	0	0	1	1	.000
Totals		2gs	0	0	0	0	0	0	0	0	0	0	0	0	0	0	0	0	5	1	.000

On base pct. .000 • Slugging pct. .000

#### #27 Forrest Koumas - 17 appearances (All games)

Date Feb 17	Opponent VMI	GS	IP 0.2	Н 0	<b>R</b> 0	ER 0	<b>BB</b> 0	so 1	2B 0	3B 0	HR 0	WP 0	вк 0	HBP 0	IBB 0	Score 2-1	W-L 0-0	Sv 1	ERA 0.00	NP 7
Feb 25	ELON		0.1	1	0	0	0	1	0	0	0	0	0	0	0	3-2	0-0	2	0.00	12
Mar 02	vs Clemson		2.2	2	1	0	1	2	1	0	0	0	0	0	0	3-2	1-0	2	0.00	47
Mar 04	at Clemson		1.1	3	3	3	1	1	0	0	1	0	0	0	0	5-6	1-1	2	5.40	29
Mar 10	PRINCETON		1.1	1	0	0	0	1	0	0	0	0	0	0	0	6-1	1-1	3	4.26	18
Mar 11	PRINCETON		0.1	0	0	0	0	1	0	0	0	0	0	0	0	3-1	1-1	3	4.05	4
Mar 13	CHARLESTON SOUT		2.1	0	0	0	0	4	0	0	0	0	0	0	0	5-2	1-1	3	3.00	31
Mar 14	APPALACHIAN STATE		0.2	1	0	0	0	0	0	0	0	0	0	0	0	6-4	1-1	3	2.79	12
Mar 16	at Kentucky		0.0	0	0	0	1	0	0	0	0	0	0	0	0	3-4	1-1	3	2.79	5
Mar 17	at Kentucký		1.1	0	0	0	1	1	0	0	0	0	0	0	0	3-4	1-1	3	2.45	21
Mar 20	at Furman		1.2	1	0	0	2	3	0	0	0	0	0	0	0	8-5	1-1	3	2.13	39
Mar 23	FLORIDA	*	1.0	4	6	6	5	3	0	0	2	0	1	0	0	2-8	1-2	3	5.93	49
Mar 31	at Vanderbilt		0.0	3	3	3	0	0	0	0	0	0	0	0	0	4-12	1-2	3	7.90	10
May 02	DAVIDSON		1.0	0	0	0	0	1	0	0	0	0	0	1	0	2-1	2-2	3	7.36	21
May 06	at Arkansas	*	5.1	5	0	0	2	4	0	0	0	0	0	2	0	10-7	2-2	3	5.40	69
May 18	LSU-2	*	4.1	5	3	1	2	4	0	0	0	0	0	0	0	5-4	2-2	3	4.81	87
<u>May 25</u>	vs Florida		1.1	1	0	0	1_	1	0	0	0	0	0	1	0	2-7	2-2	3	4.56	27
Totals		3	25.2	27	16	13	16	28	1	0	3	0	1	4	0	72-71	2-2	3	4.56	-

#19 Tanner Lovick - 1 game (All games)

Date	Opponent	Pos	AB	R	Н	RBI	2B	3B	HR	BB	SB	CS	HBP	SAC	SF	GDP	Κ	PO	Α	Ε	Avg
Mar 07	UNC ASHEVILLE	2b	0	0	0	0	0	0	0	0	0	0	0	0	0	0	0	1	0	0	.00ď
Totals		0gs	0	0	0	0	0	0	0	0	0	0	0	0	0	0	0	1	0	0	.000

On base pct. .000 • Slugging pct. .000

# #33 Kyle Martin - 35 games (All games)

Mar 17         at Kentucký         ph         1         0	Mar 17         at Kentucký         ph         1         0	Date Feb 17 Feb 18 Feb 24 Mar 02 Mar 03 Mar 04 Mar 07 Mar 09 Mar 10 Mar 11 Mar 11 Mar 13 Mar 14 Mar 16	Opponent VMI VMI-2 ELON vs Clemson CLEMSON at Clemson UNC ASHEVILLE PRINCETON PRINCETON PRINCETON CHARLESTON SOUT APPALACHIAN STATE at Kentucky	Pos *dh *1b *dh ph *1b *dh *dh *dh *dh *dh *dh *dh *dh *dh	AB 3 5 3 1 4 1 0 4 2 3 3 2 5	R 0 2 0 0 2 0 0 1 0 1 0	H 1 3 0 1 2 0 0 3 0 2 1 0	RBI 0 1 0 0 0 0 0 1 0 0 0 0 0 0 0 0 0 0 0	2B 0 1 0 0 1 0 0 0 0 1 0 0	3B 0 0 0 0 0 0 0 0	HR 0 0 0 0 0 0 0 0 0 0 0 0 0 0 0 0 0 0 0	BB 0 0 1 0 1 0 0 0 0 0	SB 0 0 0 0 0 0 0 0 0	CS 0 0 0 0 0 0 0 0 0 0 0 0 0 0 0 0 0 0 0	HBP 0 0 0 0 0 0 0 0	SAC 0 0 0 0 0 0 0 0 0	SF 0 0 0 0 0 0 0 0 0 0 0 0 0 0 0 0 0 0 0	GDP 0 0 0 0 0 0 0 0	K 0 2 1 0 2 0 0 0 0 0 1 1	PO 0 8 0 0 0 0 0 0 0 0 0 0 0 0 0 0 0 0 0	A 0 1 0 0 0 0 0 0 0 0	E 0 0 0 0 0 0 0 0	Avg .333 .500 .364 .417 .438 .412 .476 .435 .448 .419 .389
Mar 17         at Kentucký         ph         1         0	Mar 17         at Kentucký         ph         1         0	Mar 11 Mar 13	PRINCETON CHARLESTON SOUT	*dh *dh *dh	3 3 2	1	2	0	1	0	0	0	0	0	0	0	0	0	Ō	0	0	0	.462 .448 .419
Mar 23         FLORIDA         ph         0         <	Mar 23         FLORIDA         ph         0         <	Mar 17 Mar 21	at Kentucký WOFFORD	ph *1b	5 1 3		1 0 1	Ŏ	0	0	0 0	0	0	0	0	0	0	0	-	0	0		.378 .375
Apr 08         TENNESSEE         *dh         3         0	Apr 08         TENNESSEE         *dh         3         0	Mar 23 Mar 24	FLÓRIDA FLORIDA	ph *dh	0 1 1	-	-	Ŏ	Ō	0	0	0	0	0	0	0 1	0	0	0 1	0	Ō	0	.390 .381
Apr 13       MISSISSIPPI STATE       *dh       2       0 </td <td>Apr 13         MISSISSIPPI STATE         *dh         2         0<td>Apr 08 Apr 10</td><td>TENNESSEE THE CITADEL</td><td>*dh pṛ/1b</td><td>3 0 1</td><td>Ō</td><td>0</td><td>Ŏ</td><td>0</td><td>0</td><td>0 0</td><td>0</td><td>0</td><td>0</td><td>0</td><td>Ō</td><td>0</td><td>0</td><td>1 0</td><td>Ō</td><td>Ō</td><td>Ō</td><td>.370 .370</td></td>	Apr 13         MISSISSIPPI STATE         *dh         2         0 <td>Apr 08 Apr 10</td> <td>TENNESSEE THE CITADEL</td> <td>*dh pṛ/1b</td> <td>3 0 1</td> <td>Ō</td> <td>0</td> <td>Ŏ</td> <td>0</td> <td>0</td> <td>0 0</td> <td>0</td> <td>0</td> <td>0</td> <td>0</td> <td>Ō</td> <td>0</td> <td>0</td> <td>1 0</td> <td>Ō</td> <td>Ō</td> <td>Ō</td> <td>.370 .370</td>	Apr 08 Apr 10	TENNESSEE THE CITADEL	*dh pṛ/1b	3 0 1	Ō	0	Ŏ	0	0	0 0	0	0	0	0	Ō	0	0	1 0	Ō	Ō	Ō	.370 .370
May 04 at Arkansas       ph/dh       0       0       1       0 <td>May 04       at Arkansas       ph/dh       0</td> <td>Apr 13 Apr 21 Apr 27</td> <td>MISSISSIPPI STATE at Auburn ALABAMA</td> <td>*dh ph ph</td> <td>0 0</td> <td>Ŏ</td> <td>0 0 0</td> <td>Ŏ</td> <td>0 0 0</td> <td>Ō</td> <td>Ō</td> <td>0 1 1</td> <td>0</td> <td>0</td> <td>0</td> <td>0</td> <td>Ŏ</td> <td>0 0 0</td> <td>2 0 0</td> <td>Ŏ</td> <td>0</td> <td>0</td> <td>.347 .347 .347</td>	May 04       at Arkansas       ph/dh       0	Apr 13 Apr 21 Apr 27	MISSISSIPPI STATE at Auburn ALABAMA	*dh ph ph	0 0	Ŏ	0 0 0	Ŏ	0 0 0	Ō	Ō	0 1 1	0	0	0	0	Ŏ	0 0 0	2 0 0	Ŏ	0	0	.347 .347 .347
Maý 09 FURMAN *1b 2 0 0 1 0 0 0 1 0 0 0 1 0 0 11 0 0 .333 May 12 at Georgia *dh 2 0 0 0 0 0 0 0 0 0 0 0 0 0 0 .322	May 09       FURMAN       *1b       2       0       0       1       0       <	May 02 May 04	DAVIDSON at Arkansas	ph/dh	1 4 0	Ō	1	1 1 1	1	0	0 0	0	0	0	0	0	1	0	0	8	0	0	.333 .333
	Maý 23 vs Vanderbilt	May 09 May 12	FURMAN at Georgia	*1b *dh	2 2 1	0	0	•	0	0	0	1	0	0	0	0	1	0	0	11	0	0	.333 .322

On base pct. .382 • Slugging pct. .446

# #31 Evan Marzilli - 60 games (All games)

Date	Opponent	Pos	AB	R	H	RBI	2B	3B	HR	BB	SB		HBP SA		SF G		K	PO	Α	Ē	Avg
Feb 17	VMI	^ot	4	1	3	0	0	0	0	0	0	1		Ŏ.	0	0	0	0	0	0	.750
Feb 18	VMI-1	*of	4	1	1	0	0	0	0	0	1	0		0	0	0	0	0	0	0	.500
Feb 18	VMI-2	*of	4	I	2	2	0	I	0	1	0	0		0	0	0	1	I	0	0	.500
Feb 24	ELON	*of	4	2	0	0	0	0	0	I	1	0		0	0	0	2	2	0	0	.375
Feb 25	ELON	*of	4	I	1	0	0	0	0	0	0	0		0	0	0	0	1	0	0	.350
Feb 26	ELON	*of	4	0	1	1	0	0	0	0	0	0		0	0	0	1	2	0	0	.333
Feb 28	PRESBYTERIAN	*of	4	0	2	ı	0	0	0	0	1	0		0	0	0	0	6	0	0	.357
Mar 02	vs Clemson	*of	4	0	0	0	0	0	0	1	I	0		0	0	0	2	8	1	0	.312
Mar 03 Mar 04	CLEMSON at Clamson	*of *of	4	0	0	0	-	0	0	ı	0	0		0	0	0		2	0	0	.278 .268
Mar 07	at Clemson UNC ASHEVILLE	*of	3	0	2	0	0	0	0	0	0	0 1		0	0	0	2	4	0	0	.289
Mar 09	PRINCETON	*0f	4	0	3	0	3		0	1	1	0		0	0	0	0	1	0	0	.327
Mar 10	PRINCETON	*of	7	2	ა 1	0	0	0	0	2	1	0		0	0	0	0	2	0	0	.327
Mar 11	PRINCETON	*of	J 1	0	1	0	0	0	0	0	Ó	0		0	0	0	0	1	0	1	.321
Mar 13	CHARLESTON SOUT	*of	4	1	1	0	1	0	0	0	0	0		0	0	0	0	2	0	Ó	.321
Mar 14	APPALACHIAN STATE	*of	5	1	2	4	2	0	0	0	0	Ő		Ö	Ö	0	Ő	2	1	0	.323
Mar 16	at Kentucky	*of	1	Ó	2	1	Ō	0	Ő	0	ő	1	ŏ	1	Õ	ő	Ő	2	Ó	Õ	.333
Mar 17	at Kentucky	*of	5	Ŏ	1	Ó	Ŏ	Ŏ	Ŏ	Ŏ	Ŏ	Ö		Ó	Ŏ	Ŏ	2	Ō	Ŏ	Õ	.324
Mar 18	at Kentucky	*of	2	ŏ	Ó	ŏ	ŏ	ŏ	ŏ	1	ŏ	ŏ	ŏ	1	ŏ	ŏ	2	2	ŏ	ŏ	.316
Mar 20	at Furman	*of	5	4	4	3	ŏ	ŏ	ĭ	1	Ŏ	Ŏ		Ó	Ŏ	Ŏ	Ō	2	Ŏ	Õ	.346
Mar 21	WOFFORD	*of	4	Ó	1	Ŏ	Ŏ	Ŏ	Ò	i	Ŏ	Ŏ	Ξ.	Ŏ	Ŏ	Ŏ	ž	4	Ŏ	Ŏ	.341
Mar 22	FLORIDA	*of	4	Ĭ	3	Ŏ	Ŏ	Ŏ	Ŏ	Ó	Ŏ	Ŏ	Ŏ	ĭ	Ŏ	Ŏ	Ō	3	Ŏ	Ŏ	.360
Mar 23	FLORIDA	*of	3	Ò	Ō	Ō	Ō	Ō	Ō	Ž	Õ	Ö		Ò	Ō	Ō	Õ	4	Õ	Ō	.348
Mar 24	FLORIDA	*of	3	0	0	0	0	0	0	0	0	1	1	0	0	0	1	4	0	0	.337
Mar 27	at The Citadel	*of	5	2	2	0	0	0	0	0	0	0	0	0	0	0	1	5	0	0	.340
Mar 30	at Vanderbilt	*of	5	1	1	1	0	0	0	0	0	0	0	0	0	0	1	2	0	0	.333
Mar 31	at Vanderbilt	*of	2	0	0	0	0	0	0	2	0	0	1	0	0	0	1	1	0	0	.327
Apr 01	at Vanderbilt	*of	6	2	1	0	0	0	0	1	0	0	0	0	0	0	2	5	0	0	.319
Apr 04	at Coll. of Charleston	*of	5	1	1	1	1	0	0	0	0	0	0	0	0	0		3	0	0	.314
Apr 06	TENNESSEE	*of	5	2	2	0	0	0	0	0	0	0		0	0	0	1	4	0	0	.317
Apr 07	TENNESSEE	*of	4	0	0	0	0	0	0	0	0	0	-	0	0	0	0	3	0	0	.307
Apr 08	TENNESSEE	*of	3	0	0	1	0	0	0	0	0	0		0	1	0	2	3	0	0	.300
Apr 10	THE CITADEL	*of	4	0	1	ı l	0	0	0	0	0	0		0	I	0	0	3	0	0	.299
Apr 11	at Francis Marion	*of	4	1	1	0	0	0	0	0	0	0		0	0	0	1	ļ	0	0	.297
Apr 13	MISSISSIPPI STATE	*of	3	1	1	0	0	0	0	I	0	0		0	0	0	0	4	0	0	.298
Apr 14	MISSISSIPPI STATE MISSISSIPPI STATE	*of	D A	1	1	0	0	0	0	0	0	0		0	0	0	0	3	0	0	.295
Apr 15		*of *of	4	2	3	0	0	ı	0	ا د		0		0	0	0	0	4	0	0	.307 .301
Apr 17 Apr 20	COLL. OF CHARLEST at Auburn	*of	S 2	2	0	1	0	0	0	2	0	0		0	0	0	1	3	0	0	.308
Apr 21	at Auburn	*of	3	1	0	Ó	0	0	0	1	0	0		0	0	0	Ó	2	0	0	.302
Apr 22	at Auburn	*of	3	1	Ő	1	0	0	0	1	0	0		Ŏ	1	0	1	1	0	0	.296
Apr 27	ALABAMA	*of	3	Ó	ŏ	Ó	Ŏ	Ŏ	Ŏ	Ó	Ŏ	Ŏ		Ŏ	Ó	Ŏ	2	4	Ŏ	Õ	.291
Apr 27	ALABAMA	*of	3	ĭ	ŏ	ĭ	ŏ	ŏ	ŏ	ŏ	ŏ	ŏ		ŏ	ĭ	ŏ	1	1	ŏ	ŏ	.286
Apr 28	ALABAMA	*of	4	i	Ŏ	ż	Ŏ	Ŏ	Ŏ	Ŏ	Ĭ	Ŏ		Ŏ	1	Ŏ	Ö	3	ĭ	Ŏ	.279
May 02	DAVIDSON	*of	2	Ó	Ž	1	1	Ō	Ō	Õ	Ó	Ö	Ō	Ĭ	1	Ō	Õ	3	Ó	Ō	.282
May 04	at Arkansas	*of	4	2	2	1	1	Ō	Ō	1	Ō	Ō	1	0	Ó	Ō	2	2	Ō	Ō	.287
May 05	at Arkansas	*of	4	0	0	1	0	0	0	1	0	0	0	0	0	0	1	2	1	0	.280
May 06	at Arkansas	*of	4	1	0	0	0	0	0	0	0	0	1	0	0	0	1	3	0	0	.274
May 09	FURMAN	*of	5	2	3	4	0	0	1	0	1	0		0	0	0	0	3	0	0	.283
May 11	at Georgia	*of	4	0	2	1	0	0	0	Q	0	0		0	0	0	1	2	0	0	.287
May 12	at Georgia	*of	3	1	1	0	0	0	0	1	1	0		0	0	0	1		0	0	.283 .287 .288
May 18	LSU-1	*of	3	0	1	0	0	0	0	1	0	0		0	0	0	2	1	0	0	.289
May 18	LSU-2	*of	3	2	1	0	0	0	0	1	1	0		Ŏ.	0	0	1	1	0	0	.289
May 19	LSU	*of	þ	2	2	0	1	1	0	0	0	0		0	0	0	2	6	0	0	.292
May 23	vs Vanderbilt	*of	5	0	0	0	0	0	0	0	0	0		0	0	0	3	2	0	0	.285
May 24	vs Auburn	*of	4	0	1	0	0	0	0	0	0	0	0	1	0	0	0	2	0	0	.284
May 25	vs Florida	*of	4	1	1	0	1	0	0	0	0	0		0	0	0	0	3	0	0	.284
Jun 01	MANHATTAN	*of	4	1	1	0	0	0	0	0	I	0		0	0	0	1	1	0	0	.283
Jun 02	CLEMSON CLEMSON	*of *of	6	0	3	0	0	0	0	0	0	0		0	0	0	I	6	0	0	.289
<u>Jun 03</u> Totals	CLLIVISUIV	60gs	236	50	68	30	<u>0</u> 12	3	2	<u>0</u> 27	12	4	9	<u>0</u> 5	8	0	48	154	<u>0</u> 4	1	.288 .288
iviais		oogs	230	50	UU	JU	12	J	۷	۷.	۱Z	4	7	J	U	U	40	104	4	ı	.200

On base pct. .371 • Slugging pct. .390

# #26 Adam Matthews - 57 games (All games)

		_		_															_	_	
Date	Opponent	Pos *of	AB	R	Н	RBI	2B	3B	HR	BB	SB	CS I		AC 1	SF (		K	PO	Α	E	Avg
Feb 17	VMI	*of	3	0	0	0	0	0	0	0	0	0	0	I	0	0	2	4	0	0	.000
Feb 18	VMI-1	*of	3	0	0	0	0	0	0	I	0	0	0	0	0	0	I	Ĭ	0	0	.000
Feb 18	VMI-2	*of	3	_ [	2	0	I	0	0	0	0	0	0	0	0	0	0	0	0	0	.222
Feb 24	ELON	*of	3	]	0	0	0	0	0	1	0	1	0	0	0	0	0	Ţ	0	0	.167
Feb 25	ELON	*of	3	1	1	0	0	0	0	0	0	0	0	0	0	0	0	0	0	0	.200
Feb 26	ELON	ph	1	0	0	0	0	0	0	0	0	0	0	0	0	0	1	0	0	0	.188
Feb 28	PRESBYTERIAN	*of	3	0	0	0	0	0	0	0	0	0	0	0	0	0	1	2	0	0	.158
Mar 02	vs Clemson	*of	4	1	1	0	0	0	0	0	0	0	0	1	0	0	0	1	0	0	.174
Mar 03	CLEMSON	*of	4	2	2	3	0	0	1	0	0	0	0	1	0	0	0	1	0	0	.222
Mar 04	at Clemson	*of	4	1	2	1	0	0	0	0	0	0	0	0	0	0	1	3	0	0	.258
Mar 07	UNC ASHEVILLE	*of	2	0	0	1	0	0	0	0	0	0	1	0	1	0	0	3	0	0	.242
Mar 09	PRINCETON	*of	4	1	1	0	0	0	0	0	0	0	0	0	0	0	1	2	0	0	.243
Mar 10	PRINCETON	*of	4	0	0	0	0	0	0	1	0	0	0	0	0	0	0	1	0	0	.220
Mar 13	CHARLESTON SOUT	*of	3	1	0	0	0	0	0	1	0	0	0	0	0	0	1	2	1	0	.205
Mar 14	APPALACHIAN STATE	*of	3	0	0	0	0	0	0	2	0	0	0	0	0	0	0	6	0	0	.191
Mar 16	at Kentucky	*of	4	0	0	0	0	0	0	0	0	0	0	1	0	0	4	1	0	0	.176
Mar 17	at Kentucky	of	0	0	0	Ó	0	0	0	0	0	Ó	0	0	0	0	0	0	0	0	.176
Mar 18	at Kentucky	*dh/of	4	Ō	2	Ō	Ō	Ō	Ō	Ō	Ō	Ö	Ō	Ō	Ō	1	Ō	Ō	Ō	Ō	.200
Mar 21	WOFFORD	*of	2	2	1	Ō	Ō	Ō	Ō	2	Ō	Ö	Ō	Ō	Ō	Ó	ĺ	Ž	Ō	Ō	.211
Mar 22	FLORIDA	*of	$\overline{4}$	2	3	2	Ŏ	Ŏ	Ž	Ō	Ŏ	Ŏ	Ŏ	Ŏ	Ŏ	Ŏ	1	1	Ŏ	Ŏ	.246
Mar 23	FLORIDA	*of	4	Ō	ĭ	Ō	Ŏ	Ŏ	Ò	Ŏ	Ŏ	Ŏ	Ŏ	Ŏ	Ŏ	Ŏ	1	3	Ŏ	Ŏ	.246
Mar 24	FLORIDA	*of	3	Ŏ	Ó	Ŏ	Ŏ	Ŏ	Ŏ	Ĭ	Ŏ	Ŏ	Ŏ	Ŏ	Ŏ	Ŏ	1	4	Ŏ	Ŏ	.235
Mar 27	at The Citadel	*of	4	Ŏ	Ŏ	Ŏ	Ŏ	Ŏ	Ŏ	Ò	Ŏ	Ŏ	Ŏ	Ŏ	Ŏ	Ŏ	Ò	3	Ŏ	Ŏ	.222
Mar 30	at Vanderbilt	*of	3	Ĭ	ĭ	Ŏ	Ŏ	Ŏ	Ŏ	ĭ	Ŏ	Ŏ	Ŏ	Ŏ	Ŏ	Ŏ	ĭ	2	Ŏ	Ŏ	.227
Mar 31	at Vanderbilt	*of	4	1	i	Ŏ	Ŏ	Ŏ	Ŏ	Ò	ŏ	Ŏ	Ŏ	Ŏ	Ŏ	Ŏ	Ò	2	Ŏ	Ŏ	.228
Apr 01	at Vanderbilt	*of	4	Ó	Ó	Ŏ	Ŏ	Ŏ	ŏ	2	Ŏ	Ŏ	Ŏ	Ö	Ŏ	Ŏ	Ŏ	2	ŏ	1	.217
Apr 04	at Coll. of Charleston	*of	Δ	ŏ	1	ŏ	ŏ	ŏ	ŏ	ō	ŏ	ŏ	Ŏ	Ŏ	ŏ	ŏ	1	2	ŏ	Ó	.218
Apr 06	TENNESSEE	*of	2	Ŏ	i	Ŏ	ŏ	Ŏ	Õ	1	Ŏ	Ŏ	1	0	Ŏ	Ő	i	1	Ŏ	Õ	.225
Apr 07	TENNESSEE	*of	3	ŏ	i	1	1	ŏ	ŏ	Ò	ŏ	ŏ	Ö	1	1	ŏ	2	2	ŏ	ŏ	.228
Apr 08	TENNESSEE	*of	4	Ŏ	2	i	Ö	Ŏ	Õ	ŏ	1	Ŏ	Ŏ	Ó	Ó	Ŏ	Ō	3	Ŏ	Õ	.240
Apr 10	THE CITADEL	*of	5	1	ō	i	ŏ	ŏ	ŏ	ŏ	i	ŏ	Ŏ	Ŏ	ŏ	ŏ	1	3	ŏ	ŏ	.228
Apr 11	at Francis Marion	*of	3	Ó	Ŏ	Ó	ŏ	Ŏ	Õ	1	Ó	Ŏ	Ŏ	0	Ŏ	Ŏ	Ö	1	Ŏ	Õ	.221
Apr 13	MISSISSIPPI STATE	*of	1	1	1	ŏ	ő	0	ő	Ó	Ő	ŏ	0	Ö	Ő	ő	2	i	Ő	Õ	.222
Apr 14	MISSISSIPPI STATE	*of	7	Ó	Ó	Ő	Ő	0	0	Ő	0	1	0	0	Ő	0	Ō	2	0	0	.214
Apr 15	MISSISSIPPI STATE	*of	1	Ő	2	1	Ö	0	Ö	0	0	Ó	0	0	0	Ő	2	3	0	0	.224
Apr 17	COLL. OF CHARLEST	*of	2	0	0	Ó	0	0	0	0	0	0	1	0	0	0	1	1	0	0	.220
Apr 20	at Auburn	*of	7	Ő	0	1	Ö	0	Ö	1	0	Ő	Ó	0	0	Ő	1	5	Ő	0	.213
Apr 21	at Auburn	*of	3	0	0	Ó	0	0	0	Ó	0	0	0	1	0	0	Ó	4	0	0	.208
Apr 22	at Auburn	*of	1	Ő	0	Ő	Ö	0	0	1	0	Ő	0	Ó	0	Ő	1	0	Ő	0	.202
Apr 27	ALABAMA	*of	3	1	1	1	0	0	1	Ó	0	0	0	0	0	0	Ó	2	0	0	.205
Apr 27	ALABAMA	*of	3	1	1	1	Ö	0	1	0	0	Ő	0	0	0	Ő	1	1	1	1	.207
May 02	DAVIDSON	*dh	3	Ó	1	Ó	0	0	Ó	0	0	0	0	1	0	0	1	Ó	Ó	Ó	.210
May 04	at Arkansas	*of	5	Ő	2	Ő	Ö	0	Ö	0	0	Ő	0	Ó	0	Ő	3	2	Ő	0	.217
May 05	at Arkansas	*dh	1	0	0	0	0	0	0	0	0	0	0	1	0	0	0	0	0	0	.215
May 05	at Arkansas	*of	2	1	1	1	0	0	0	0	0	0	0	1	0	0	0	2	2	0	.218
May 09	FURMAN	*of	4	Ó	1	0	0	0	0	0	0	0	0	0	0	0	1	0	0	0	.219
May 11	at Georgia	*of	2	0	0	0	0	0	0	0	0	0	0	0	0	0	1	3	0	0	.214
May 12	at Georgia	*of	5	1	1	0	1	0	0	0	0	0	0	0	0	0	1	2	0	0	.214
	LSU-1	*of	3	Ó	0	0	Ó	0	0	0	0	0	0	0	0	0	Ó		0	0	.214
May 18 May 18	LSU-2	*of	3 4	0		1	1	0	0	0	2	0	0	0	0	0	1	2	0	0	.223
May 19	LSU-2 LSU	*of	4	0	3 2 0	1	Ó	0	0	0	1	0	0	0	1	0	0	ე 1	0	0	.223
May 23	vs Vanderbilt	*of	4	0	2	0	0	0	0	1	0	0	0	0	0	0	1	0	0	0	.224
May 23	vs Auburn	*of	4	1	3	2	0	0	0	1	1	0	0	0	0	0	Ó	2	0	0	.236
May 25	vs Florida	*of	4	0		0	0	0	0	0	0	0	0	0	0	0	0	1	0	0	.230
Jun 01	MANHATTAN	*of	4	2	2	3	0	0	0	0	1	0	0	0		0	0	2		1	.237
Jun 02	CLEMSON	*of	5	۷ 1	0 2 2	2	1	0	1	0	0		0	0	0	0	1	3	0	0	.237
Jun 02 Jun 03	CLEMSON	*of	0	1	1	1	0	0	0	0		0		0		1	0	ე 1	0	0	241
Totals	CLEWISON	55gs	195	26	47	25	5	0	5	18	0	<u>0</u> 2	3	9	<u>0</u> 3	2	40	102	4	3	.241 .241
TULAIS		Jugs	170	20	4/	25	5	U	5	10	1	2	J	7	J		40	102	4	J	.241

On base pct. .311 • Slugging pct. .344

#### #34 Jordan Montgomery - 8 games (All games)

Date Feb 28	Opponent PRESBYTERIAN	Pos *D	<b>AB</b> 0	<b>R</b> 0	H 0	RBI ()	2B 0	3B ()	HR 0	BB 0	SB 0	cs 0	HBP ()	SAC ()	SF ()	GDP ()	<b>K</b> 0	PO ()	<b>A</b> 1	E 0	Avg .000
Apr 07	TENNESSEE	*p	Ō	Ō	Ō	Ō	Ō	Ō	Ō	Ō	Ō	Ō	Ō	Ō	Ō	Ō	Ō	Ō	4	Ō	.000
Apr 14	MISSISSIPPI STATE	*p	0	0	0	0	0	0	0	0	0	0	0	0	0	0	0	0	1	0	.000
Apr 21	at Auburn	*p	0	0	0	0	0	0	0	0	0	0	0	0	0	0	0	0	3	0	.000
May 05	at Arkansas	*p	0	0	0	0	0	0	0	0	0	0	0	0	0	0	0	0	4	0	.000
May 12	at Georgia	*p	0	0	0	0	0	0	0	0	0	0	0	0	0	0	0	0	1	0	.000
May 23	vs Vanderbilt	*p	0	0	0	0	0	0	0	0	0	0	0	0	0	0	0	0	2	0	.000
<u>Jun 03</u>	CLEMSON	*p	0	0	0	0	0	0	0	0	0	0	0	0	0	0	0	0	3	0	.000
Totals		8gs	0	0	0	0	0	0	0	0	0	0	0	0	0	0	0	0	19	0	.000

On base pct. .000 • Slugging pct. .000

#### #34 Jordan Montgomery - 14 appearances (All games)

Date	Opponent	GS	IP	H	R	ER	BB	SO <sub>1</sub>	2B	3B	HR	WP	BK	HBP	IBB	Score	W-L	Sv	ERA	NP
Feb 18	VMI-2		1.0	ļ.	Ų	Ų	Ū	. !	Ū	Ū	Ū	Ū	Ū	Ų	Ū	13-1	0-0	Ū	0.00	10
Feb 28	PRESBYTERIAN	*	4.0	4	1	1	0	1	0	0	0	0	0	1	0	2-1	0-0	0	1.80	46
Mar 14	APPALACHIAN STATE	*	4.2	4	4	4	0	3	0	0	2	0	0	0	0	6-4	0-0	0	4.66	58
Mar 20	at Furman	*	4.2	5	2	2	1	8	1	0	1	0	0	0	0	8-5	0-0	0	4.40	73
Mar 27	at The Citadel	*	5.2	3	1	1	0	4	1	0	0	0	0	0	0	7-3	1-0	0	3.60	68
Apr 01	at Vanderbilt		2.0	2	0	0	1	3	1	0	0	0	0	0	1	6-4	2-0	0	3.27	30
Apr 07	TENNESSEE	*	8.0	3	1	1	0	7	0	1	0	0	0	0	0	2-1	2-0	0	2.70	99
Apr 14	MISSISSIPPI STATE	*	6.1	5	1	1	2	4	0	0	1	1	0	0	0	5-3	3-0	0	2.48	90
Apr 21	at Auburn	*	5.1	6	2	2	1	1	0	0	0	0	0	0	0	5-3	4-0	0	2.59	76
Apr 27	ALABAMA	*	5.0	11	10	6	1	3	2	0	0	1	0	0	0	12-11	4-0	0	3.47	80
May 05	at Arkansas	*	5.1	9	5	5	0	2	2	0	0	0	0	0	0	6-7	4-1	0	3.98	68
May 12	at Georgia	*	3.0	6	4	4	0	3	1	0	0	0	0	0	0	5-6	4-1	0	4.42	55
May 23	vs Vanderbilt	*	5.0	2	1	1	2	5	1	0	0	0	0	0	0	2-3	4-1	0	4.20	83
Jun 03	CLEMSON	*	6.2	5	2	2	1	6	2	0	0	0	0	0	0	4-3	5-1	0	4.05	93
Totals		12	66.2	66	34	30	9	51	11	1	4	2	0	1	1	83-55	5-1	0	4.05	-

# #35 Logan Munson - 11 appearances (All games)

Date Mar 07	Opponent UNC ASHEVILLE	GS	IP 1.1	Н 0	<b>R</b> 0	ER 0	вв 1	<b>SO</b> 2	2B 0	3B 0	HR 0	WP 0	вк 0	<b>НВР</b> 0	IBB 0	Score 8-1	<b>W-L</b> 0-0	Sv 0	ERA 0.00	NP 21
Mar 13	CHARLESTON SOUT		0.1	2	1	1	0	1	2	0	0	0	0	0	0	5-2	0-0	0	5.40	11
Mar 18	at Kentucky		0.2	2	0	0	0	0	0	0	0	0	0	0	0	3-6	0-0	0	3.86	17
Mar 23	FLORIDA <sup>*</sup>		1.1	1	1	1	1	2	0	0	1	0	0	0	0	2-8	0-0	0	4.91	26
Mar 31	at Vanderbilt		1.0	2	2	2	0	1	0	0	0	0	0	0	0	4-12	0-0	0	7.71	18
Apr 11	at Francis Marion		0.1	0	0	0	0	0	0	0	0	0	0	0	0	4-5	0-0	0	7.20	5
May 09	FURMAN		0.2	1	0	0	0	1	0	0	0	0	0	0	0	7-0	0-0	0	6.35	11
May 12	at Georgia		1.0	0	0	0	0	0	0	0	0	0	0	0	0	5-6	0-0	0	5.40	18
May 18	LSU-1		0.1	0	0	0	0	0	0	0	0	0	0	0	0	2-5	0-0	0	5.14	2
May 19	LSU		0.1	0	0	0	0	1	0	0	0	0	0	0	0	2-3	0-0	0	4.91	5
May 25	vs Florida		0.2	0	0	0	0	0	0	0	0	0	0	0	0	2-7	0-0	0	4.50	11
Totals		0	8.0	8	4	4	2	8	2	0	1	0	0	0	0	44-55	0-0	0	4.50	-

#9 Joey Pankake - 57 games (All games)

					_			_				-									
Date	Opponent	Pos	AB	R	Н	RBI	2B	3B	HR	BB	SB	CS	HBP SA	С	SF (	GDP	Κ	PO	Α	Ε	Avg
Feb 17	VMI	*SS	3	0	0	0	0	0	0	1	0	0	0	0	0	1	1	0	3	1	.00Ŏ
Feb 18	VMI-1	*SS	4	1	2	0	0	0	0	0	0	0	0	0	0	1	0	1	1	0	.286
Feb 18	VMI-2	*SS	2	Ò	ō	Ŏ	Ŏ	Ŏ	Ŏ	Ŏ	Ŏ	Ŏ	Ŏ	ĭ	Ŏ	Ò	ĭ	Ò	2	Ŏ	.222
Feb 24	ELON	*SS	7	3	2	Ŏ	ŏ	1	ŏ	Ŏ	ŏ	ŏ		Ó	Ŏ	Ŏ	i	2	5	1	.308
Feb 25	ELON	*SS	2	0	Ō	0	0	Ó	0	2	0	0		0	0	0	Ó	1	2	Ó	.267
				1	1	-	-		-				-	-	=	-		1	2	-	.207
Feb 26	ELON	*SS	4	1	1	0	0	0	0	0	0	0		0	0	0	0	2	2	0	.263
Feb 28	PRESBYTERIAN	*SS	2	Ĭ	I	I	0	0	I	0	0	0	-	0	0	0	0	Į	3	0	.273
Mar 02	vs Clemson	*SS	þ	0	2	0	0	0	0	0	0	0		0	0	0	1	0	2	Ţ	.296
Mar 03	CLEMSON	*SS	4	2	1	1	0	0	0	1	0	0	-	0	0	0	1	1		2	.290
Mar 04	at Clemson	*SS	3	1	0	0	0	0	0	1	0	0	0	0	0	0	1	1	0	1	.265
Mar 10	PRINCETON	pr	0	1	0	0	0	0	0	0	0	0	0	0	0	0	0	0	0	0	.265
Mar 11	PRINCETÓN	pr	0	1	0	0	0	0	0	0	0	0	0	0	0	0	0	0	0	0	.265
Mar 14	APPALACHIAN STATE	SS	Ĭ.	Ó	Ō	Ō	Ō	Ō	Ō	Ō	Ō	Ō		Ō	Ō	Õ	Ō	Õ	2	Õ	.257
Mar 16	at Kentucky	SS	'n	ŏ	Ŏ	Ŏ	ŏ	Ŏ	ŏ	Ŏ	ŏ	ŏ	-	Ŏ	Ŏ	Ŏ	ŏ	Ŏ	Ō	Ŏ	.257
Mar 17	at Kentucky	*SS	2	Ő	2	Õ	Ő	ő	Õ	1	Ő	1		Õ	Õ	Ő	ŏ	3	1	Õ	.297
		*SS		1	1	0	0		0	0	0	Ó	-	0	=	0	0		- 1	0	.286
Mar 18	at Kentucky		2	1	-	Ú	1	0							0	1		2	1		.200
Mar 20	at Furman	*SS	6	1	5	2	1	0	0	0	0	0	-	0	0	I	0	ı	2	0	.354
Mar 21	WOFFORD	*SS	4	_	_ [	ļ	I	0	0	0	0	0		0	Ì	0	2	3	3	ļ	.346
Mar 22	FLORIDA	*SS	3	- 1	1	0	0	0	0	1	0	0	0	1	0	0	- 1	- 1	2	1	.345
Mar 23	FLORIDA	*SS	4	0	0	0	0	0	0	0	0	0	0	0	0	0	1	1	4	0	.322
Mar 24	FLORIDA	*SS	3	1	2	1	0	0	0	1	0	0	0	0	0	0	0	2	1	0	.339
Mar 27	at The Citadel	*SS	3	1	2	2	1	0	0	0	1	0	0	0	0	0	0	0	2	0	.354
Mar 30	at Vanderbilt	*SS	3	1	1	Ō	Ó	Ō	Ō	Ĭ.	Ó	Ō	Ō	Ĩ.	Ō	Õ	Ō	2	6	Ž	.353
Mar 31	at Vanderbilt	*SS	Š	Ö	Ö	Ŏ	Ŏ	Ŏ	Ŏ	Ò	Ŏ	Ŏ	-	Ó	Ŏ	Ŏ	2	1	3	Ó	.329
Apr 01	at Vanderbilt	*SS	7	1	2	ŏ	2	ŏ	ŏ	ŏ	ŏ	ŏ		Ŏ	ŏ	ŏ	ō	2	2	ŏ	.325
Apr 04	at Coll. of Charleston	*SS	,	3	3	1	2	0	1	0	0	0	-	0	0	0	0	0		1	.341
Apr 04	TEMMESCEE		5			ı				1				1					2 7	ľ	220
Apr 06	TENNESSEE	*SS	2	0	0	0	0	0	0	I	0	0	0	1	0	0	0	0		0	.330
Apr 07	TENNESSEE	*SS	5	0	0	0	0	0	0	0	0	0		0	0	0	2	0	3	0	.312
Apr 08	TENNESSEE	*SS	2	2	1	Ţ	0	0	0	Ţ	0	1	-	0	0	0	1	2	1	0	.316
Apr 10	THE CITADEL	*SS	3	1	1	1	1	0	0	2	0	0		0	0	0	0	2	2	1	.316
Apr 11	at Francis Marion	*SS	4	0	0	0	0	0	0	0	0	0	0	0	0	0	1	2	1	0	.304
Apr 13	MISSISSIPPI STATE	*SS	4	0	1	0	1	0	0	0	0	0	0	0	0	0	1	3	3	1	.302
Apr 14	MISSISSIPPI STATE	*SS	5	1	2	1	0	0	0	0	1	0	0	0	0	0	1	2	2	0	.306
Apr 15	MISSISSIPPI STATE	*SS	5	0	2	2	Ō	Ō	Ō	Ō	Ó	Ō	Ō	Ō	Ō	Ō	Ó	2	0	1	.310
Apr 17	COLL. OF CHARLEST	*SS	ĭ	Ŏ	1	ō	ĭ	Ŏ	Ŏ	Ŏ	ŏ	Ŏ		Ŏ	Ŏ	Ŏ	3	1	2	Ò	.308
Apr 20	at Auburn	*SS	5	Ŏ	1	2	Ö	ŏ	Ŏ	Ŏ	Ŏ	1	-	Ö	Ŏ	Ŏ	ŏ	4	1	Ŏ	.304
Apr 21	at Auburn	*SS	1	ő	Ó	Ō	Ő	ő	Õ	ő	Ő	Ó	Ó	1	Õ	Ő	2	2	2	Õ	.295
		*SS	4		1	0	1		0	1	0	0	0	1	=	0	0			0	.293
Apr 22	at Auburn		4	2	ı		ı	0		1				ľ	0		1	2	4		.293
Apr 27	ALABAMA	*SS	2	0	0	0	0	0	0	I	0	0		0	0	0	1	2	4	0	.287
Apr 27	ALABAMA	*SS	5	Ĭ	I	0	0	0	0	0	0	0		0	0	0	I	Ĭ	4	3	.284
Apr 28	ALABAMA	*SS	4	0	2	2	Ĭ	0	0	0	0	0	-	0	0	0	0	3	5	0	.290
May 02	DAVIDSON	*SS	3	1	0	0	0	0	0	1	0	0		0	0	0	0	3	1	0	.284
May 04	at Arkansas	*SS	4	1	2	1	0	0	0	1	0	0	-	0	1	0	1	1	3	0	.289
May 05	at Arkansas	*SS	2	1	1	0	0	0	0	2	0	0	1	0	0	0	0	0	9	0	.292
May 06	at Arkansas	*SS	5	1	1	0	0	0	0	0	0	0	0	0	0	0	1	3	3	0	.289
May 09	FURMAN	*SS	4	2	1	Ō	Ō	Ō	Ō	1	Ō	Ō	Ō	Ō	Ō	Ō	Ó	2	5	Ö	.288
May 11	at Georgia	*SS	3	ō	1	Ŏ	Ŏ	Ŏ	Ŏ	Ò	Ŏ	Ŏ	Ŏ	ĺ	Ŏ	Ŏ	ĭ	2	2	Ŏ	.289
May 12	at Georgia	*SS	ž	1	1	1	1	Õ	Õ	2	Õ	Õ		Ó	Õ	Õ	Ó	1	3	Õ	.290
May 12	LSU-1	*SS	4	Ó	2	2	Ó	Ő	Ö	Ō	Ő	0	•	0	Ö	Ő	Ő	Ó	4	Ő	205
May 18 May 18	LSU-2	*SS	4			1		1													.295 .294
May 10	LOU-Z	22	4	0	1		0		0	0	0	0		0	0	0	2	0	2	0	.294
May 19	LSU	*SS	4	0	I	0	0	0	0	0	I	0		0	0	0	1	0	2	0	.293
May 23	vs Vanderbilt	*SS	3	0	0	0	0	0	0	Ţ	0	0		0	0	0	Ţ	Ţ	3	0	.288
May 24	vs <u>A</u> uburn	*SS	2	1	1	1	1	0	0	2	0	0	0	I	0	0	0	1	2	0	.290
May 25	vs Florida_	*SS	4	0	0	0	0	0	0	0	0	0		0	0	1	0	5	1	0	.284
Jun 01	MANHATTAN	*SS	3	1	1	0	1	0	0	2	0	1	-	0	0	0	1	2	1	0	.285
Jun 02	CLEMSON	*SS	6	1	2	1	0	0	0	0	0	0	0	0	0	0	1	1	4	0	.286
Jun 03	CLEMSON	*SS	4	1	1	0	0	1	0	1	0	0	0	0	0	0	1	1	3	0	.286
Totals		53gs	203	40	58	25	15	3	2	28	3	4	4	8	2	4	35	78	142	16	.286 .286
		J																			

On base pct. .380 • Slugging pct. .419

# #30 Erik Payne - 34 games (All games)

Date	Opponent	Pos	AB	R	Н	RBI	2B	3B	HR	BB	SB			SAC		GDP	K	PO	A	E	Avg
Feb 18	VMI-2	ph/3b	I	0	0	0	0	0	0	0	0	0	0	0	0	0	0	0	1	0	.000
Feb 28	PRESBYTERIAN	*dh	3	0	0	0	0	0	0	0	0	0	0	0	0	0	Ţ	0	0	0	.000
Mar 07	UNC ASHEVILLE	3b	Ü	0	0	0	0	0	0	0	0	0	0	0	0	0	0	Ü	Q	0	.000
Mar 09	PRINCETON	*2b	3	0	0	0	0	0	0	0	0	0	0	1	0	0	2	2	1	0	.000
Mar 10	PRINCETON	*2b	3	0	2	0	0	0	0	0	0	0	0	1	0	0	1	0	6	0	.200
Mar 11	PRINCETON	*2b	3	1	2	2	1	0	1	0	0	0	0	0	0	0	0	1	0	0	.308
Mar 13	CHARLESTON SOUT	*2b	3	0	2	1	0	1	0	1	1	0	0	0	0	0	0	2	1	0	.375
Mar 14	APPALACHIAN STATE	*2b	4	1	1	0	0	0	0	0	0	0	0	1	0	0	0	1	0	0	.350
Mar 16	at Kentucky	*2b	4	1	2	1	0	0	1	0	0	0	0	0	0	0	1	2	2	1	.375
Mar 17	at Kentucký	*2b/3b	3	1	2	1	0	0	0	0	0	0	0	0	1	0	1	3	3	0	.407
Mar 18	at Kentucky	*2b	4	1	2	0	0	0	0	0	0	Ó	1	0	0	0	1	2	2	0	.419
Mar 20	at Furman	*2b	3	Ò	0	Ō	Ō	Ō	Ō	1	Ō	Ō	Ó	Ō	Ō	Ō	1	0	0	Ō	.382
Mar 21	WOFFORD	*2b	3	Õ	Ŏ	Ŏ	Ŏ	Ŏ	Ŏ	Ò	Ŏ	Ŏ	Õ	Õ	Ŏ	Ŏ	Ò	ž	3	Ŏ	.351
Mar 22	FLORIDA	*2b	4	Ŏ	Ĭ	2	Ĭ	Ŏ	Õ	Ŏ	Ŏ	Ŏ	Ŏ	Ŏ	Ŏ	Ŏ	ž	2	Ĭ	Ť	.341
Mar 23	FLORIDA	*2b	4	Ŏ	i	ō	Ò	ŏ	ŏ	Ŏ	ŏ	ŏ	Ŏ	Ŏ	Õ	Ŏ	1	2	3	Ó	.333
Mar 24	FLORIDA	*2b	3	Ŏ	Ö	ĭ	Õ	Ŏ	Õ	Ŏ	Ŏ	Ŏ	Ŏ	Ŏ	Ĭ	Ŏ	Ò	1	3	Ŏ	.312
Mar 27	at The Citadel	*2b	4	Ŏ	ĭ	ż	Ŏ	ĭ	ŏ	Ŏ	ŏ	ŏ	Ŏ	Ŏ	Ò	Ŏ	ĭ	1	ž	Ŏ	.308
Mar 30	at Vanderbilt	*2Ď	į	Õ	Ö	1	Ŏ	Ò	Õ	Ŏ	Ŏ	Ŏ	Ŏ	Ŏ	Ĭ	Ŏ	3	ż	4	Ŏ	.286
Mar 31	at Vanderbilt	*2b	3	ĭ	ĭ	Ò	Ŏ	ŏ	ŏ	Ŏ	ŏ	Õ	Ŏ	Ŏ	Ò	Ŏ	ž	4	4	Ŏ	.288
Apr 01	at Vanderbilt	*2b	3	Ò	1	Ŏ	Ŏ	Õ	Õ	Ŏ	ĭ	Ŏ	Ŏ	Ŏ	Õ	Ŏ	1	3	3	ŏ	.290
Apr 07	TENNESSEE	*2b	2	ŏ	Ò	ŏ	ŏ	ŏ	Õ	ŏ	Ò	ŏ	Õ	ĭ	ñ	Õ	Ò	Õ	Õ	ŏ	.281
Apr 10	THE CITADEL	*2b	2	Õ	ĭ	Ŏ	Ŏ	Õ	Õ	Ŏ	ŏ	ŏ	1	Ö	Ŏ	ŏ	ĭ	Õ	Õ	Õ	.288
Apr 11	at Francis Marion	*2b	วั	ŏ	i	ň	ŏ	ň	ñ	ŏ	ŏ	ŏ	Ò	ŏ	ŏ	ŏ	Ò	ň	3	Õ	.290
Apr 13	MISSISSIPPI STATE	2b	ň	Ŏ	Ö	Ŏ	Ŏ	ŏ	Ŏ	Ŏ	ŏ	ŏ	Ŏ	Ŏ	Ŏ	Ŏ	ŏ	Ŏ	2	Õ	.290
Apr 17	COLL. OF CHARLEST	pr/2b	ň	ŏ	ŏ	ŏ	ŏ	ñ	ñ	ŏ	ŏ	ŏ	ŏ	ŏ	ŏ	ŏ	ŏ	Õ	Ō	ŏ	.290
Apr 22	at Auburn	*dh	ž	1	1	ĭ	ŏ	Ŏ	1	Ŏ	Ŏ	ŏ	1	Ŏ	1	Ŏ	1	ñ	Ŏ	Õ	.292
Apr 27	ALABAMA	*dh	ž	Ó	Ó	Ö	ŏ	ñ	'n	ŏ	ŏ	ŏ	Ó	Õ	Ó	ŏ	i	ň	ŏ	ŏ	.280
Apr 28	ALABAMA	*2b	2	Ö	1	Ő	1	ñ	ñ	Ő	0	Ő	1	ñ	Ő	Ő	1	1	2	0	.286
May 05	at Arkansas	2b	ń	Ő	Ó	Õ	Ó	ñ	ñ	ő	Ő	Õ	Ó	ñ	0	ŏ	Ó	2	ń	Ŏ	.286
May 11	at Georgia	*dh	3	0	0	0	0	n	0	0	0	ñ	0	0	0	0	2	n	0	0	.275
May 12	at Georgia	2b	0	0	0	Ŏ	0	0	0	0	0	ň	0	0	0	0	0	1	0	Ŏ	.275
May 23	vs Vanderbilt	ph/dh	2	0	0	0	0	0	0	0	0	ñ	0	0	0	0	1	1	0	0	.268
May 24	vs Auburn	*dh	2	0	1	1	1	0	0	0	0	0	Ŏ	0	0	0	1	ή.	Ŏ	0	.271
May 25	vs Florida	*dh	ა ე	0	0	n	0	0	0	0	0	0	0	0	0	0	1	0	0	0	.264
Totals	vs i iuliua		<u>87</u>	7	23	16	4	2	3	2	2	0	1	1	1	0	27	35	46	2	.264
101015		27gs	07	,	ZJ	10	4	_	J	Z	_	U	4	4	4	U	21	30	40	Z	.204

On base pct. .299 • Slugging pct. .460

### #22 Matt Price - 5 games (All games)

Date	Opponent	Pos	AB	R	Н	RBI	2B	3B	HR	BB	SB	CS	HBP	SAC	SF	GDP	Κ	PO	Α	Ε	Avg
Feb 18	VMI-1	*p	0	0	0	0	0	0	0	0	0	0	0	0	0	0	0	1	1	0	.00Ŏ
Feb 25	ELON	*ˈp	0	0	0	0	0	0	0	0	0	0	0	0	0	0	0	1	1	0	.000
Apr 01	at Vanderbilt	þ	0	0	0	0	0	0	0	0	0	0	0	0	0	0	0	0	2	0	.000
Apr 06	TENNESSEE	p	0	0	0	0	0	0	0	0	0	0	0	0	0	0	0	1	1	1	.000
<u>May 06</u>	at Arkansas	p	0	0	0	0	0	0	0	0	0	0	0	0	0	0	0	0	1	0	.000
Totals		2gs	0	0	0	0	0	0	0	0	0	0	0	0	0	0	0	3	6	1	.000

On base pct. .000 • Slugging pct. .000

#### #22 Matt Price - 23 appearances (All games)

Date Feb 18	Opponent VMI-1	GS *	IP 5.0	H	R 2	ER 2	BB 3	S0 7	2B 0	3B	HR 0	WP 0	BK 0	HBP	IBB ()	Score 3-2	W-L 0-0	Sv 0	ERA 3.60	NP 89
Feb 25	ELON	*	5.0	1	Ō	Ō	1	8	Õ	Ő	Õ	ŏ	Õ	Õ	Õ	3-2	1-0	ő	1.80	81
Mar 03	CLEMSON	*	4.1	5	4	4	ż	6	2	Ŏ	Ŏ	Ĭ	Ŏ	Ĭ	Ŏ	9-6	1-0	Ŏ	3.77	101
Mar 10	PRINCETON	*	6.0	4	1	1	1	6	2	0	0	0	0	0	0	6-1	2-0	0	3.10	106
Mar 17	at Kentucky	*	6.1	7	4	4	3	5	1	0	0	0	0	3	1	3-4	2-1	0	3.71	110
Mar 22	FLORIDA		2.1	0	1	0	3	3	0	0	0	0	0	0	0	9-3	3-1	0	3.41	44
Mar 24	FLORIDA		2.1	1	2	2	1	2	0	1	0	0	0	1	0	4-5	3-2	0	3.73	47
Mar 30	at Vanderbilt		3.0	0	0	0	1	5	0	0	0	0	0	0	0	8-3	3-2	1	3.41	36
Apr 01	at Vanderbilt_		6.0	1	1	1	4	7	0	0	0	1	0	1	1	6-4	3-2	1	3.12	85
Apr 06	TENNESSEE		2.2	4	2	1	2	2	1	0	0	0	0	0	1	4-5	3-3	1	3.14	50
Apr 13	MISSISSIPPI STATE		1.0	0	0	0	0	0	0	0	0	0	0	0	0	7-6	3-3	2	3.07	13
Apr 14	MISSISSIPPI STATE		2.0	2	0	0	0	2	0	0	0	0	0	1	0	5-3	3-3	3	2.93	27
Apr 21	at Auburn		2.0	1	Ţ	1	0	2	Ü	0	1	Ü	0	0	0	5-3	3-3	4	3.00	26
Apr 22	at Auburn		0.2	Ţ	Ü	0	Ī	2	Ŭ	0	0	Ü	0	0	0	11-7	3-3	4	2.96	21
Apr 27	ALABAMA		1.0	0	Ü	0	0	ı	0	Ü	Ü	0	Ü	0	Ü	1-0	3-3	5	2.90	17
May 02	DAVIDSON		1.1	Ü	Ü	0	I	2	Ü	0	Ü	Ü	Ü	0	Ü	2-1	3-3	6	2.82	22
May 04	at Arkansas		1.0	10	Ų	0	0	0	0	0	0	0	0	0	0	8-6	3-3	/	2.77	16
May 06	at Arkansas		3.2	10	/	/	2	Ü	I	U	U	I	U	0	0	10-7	4-3	/	3.72	71
May 11	at Georgia		1.0	1	1	1	1	2	0	0	0	Ü	0	0	1	3-0	4-3	8	3.65	22
May 12				2	1	1	ı	7	1	0	0	Ü	0	Ŭ	ı		1 1			
May 24				ა ე	1	1	0	/	1	0	0	0	0	0	0					
			2.2	2	1	1	2	4	1	0	1	0	0	0	0				3.00	
	CLLIVISOIN	5	67 N	17	20	27	28	78	10	1	2	3	0	10	1				3.63	- 00
May 12 May 18 May 24 Jun 02 Totals	at Georgia LSU-2 vs Auburn CLEMSON	5	1.1 3.0 2.2 3.1 67.0	2 3 2 2 47	1 1 1 1 29	1 1 1 1 27	1 0 0 2 28	1 7 4 4 78	0 1 1 1 10	0 0 0 0	0 0 0 1 2	0 0 0 0	0 0 0 0	0 0 0 0 10	1 0 0 0 4	5-6 5-4 5-3 5-4 127-85	4-4 4-4 4-4 4-4	8 9 10 10 10	3.72 3.69 3.68 3.63 3.63	26 45 41 68

#### #36 Hunter Privette - 1 game (All games)

Date	Opponent	Pos	AB	R	Н	RBI	2B	3B	HR	BB	SB	CS	HBP :	SAC	SF	GDP	Κ	PO	Α	Ε	Avg
Apr 28	ALABAMA	р	0	0	0	0	0	0	0	0	0	0	0	0	0	0	0	0	1	0	.00Ŏ
Totals		0gs	0	0	0	0	0	0	0	0	0	0	0	0	0	0	0	0	1	0	.000

On base pct. .000 • Slugging pct. .000

#### #36 Hunter Privette - 15 appearances (All games)

Date Feb 18	Opponent VMI-2	GS	IP 1.0	H 1	<b>R</b> 0	er 0	<b>ВВ</b> 0	<b>so</b> 3	2B 0	3B 0	HR 0	WP 0	вк 0	HBP 1	IBB 0	Score 13-1	<b>W-L</b> 0-0	Sv 0	ERA 0.00	NP 16
Mar 07	UNC ASHEVILLE		0.1	0	0	0	0	0	0	0	0	0	0	0	0	8-1	0-0	0	0.00	3
Mar 11	PRINCETON		0.2	0	0	0	0	2	0	0	0	0	0	0	0	3-1	0-0	0	0.00	10
Mar 13	CHARLESTON SOUT		0.0	1	0	0	0	0	0	0	0	0	0	0	0	5-2	0-0	0	0.00	2
Mar 14	APPALACHIAN STATE		1.1	0	0	0	0	3	0	0	0	0	0	0	0	6-4	0-0	0	0.00	19
Mar 18	at Kentucky		0.1	0	0	0	0	0	0	0	0	0	0	0	0	3-6	0-0	0	0.00	5
Mar 20	at Furman *		1.0	0	0	0	1	0	0	0	0	0	0	1	0	8-5	1-0	0	0.00	13
Mar 21	WOFFORD		0.0	1	1	1	0	0	0	0	1	0	0	0	0	4-5	1-0	0	1.93	4
Mar 31	at Vanderbilt		1.0	1	0	0	0	0	0	0	0	1	0	0	0	4-12	1-0	0	1.59	14
Apr 10	THE CITADEL		1.1	2	0	0	0	2	0	0	0	0	0	0	0	8-0	1-0	0	1.29	29
Apr 11	at Francis Marion		1.0	1	0	0	0	2	0	1	0	0	0	0	0	4-5	1-0	0	1.12	15
Apr 15	MISSISSIPPI STATE		0.0	0	0	0	1	0	0	0	0	0	0	0	0	6-4	1-0	0	1.12	5
Apr 28	ALABAMA		1.2	0	0	0	0	2	0	0	0	0	0	0	0	9-1	1-0	0	0.93	19
May 05	at Arkansas		0.0	2	1	1	0	0	0	0	0	0	0	0	0	6-7	1-0	0	1.86	4
<u>May 19</u>	LSU		0.0	0	0	0	0	0	0	0	0	0	0	1_	0	2-3	1-0	0	1.86	1
Totals		0	9.2	9	2	2	2	14	0	1	1	1	0	3	0	89-57	1-0	0	1.86	-

# #18 Dante Rosenberg - 27 games (All games)

Date Feb 18	Opponent VMI-1	Pos *C	AB 4	R 1	H 2	RBI 1	2B 2	3B ()	HR ()	BB ()	SB 0	cs 0	HBP ()	SAC ()	SF ()	GDP ()	<b>K</b> 0	PO 14	<b>A</b> 1	E 0	<b>Avg</b> .500
Feb 25	ELON	*C	3	Ö	Ō	Ó	0	Ŏ	Ŏ	Ŏ	Ŏ	Ŏ	Ŏ	Ŏ	Ŏ	Ŏ	Ŏ	14	3	Ŏ	.286
Feb 26	ELON	ph/c	Ö	Ō	Ō	Ō	Ō	Ō	Ō	Ō	Ō	Ō	Ō	Ō	Ō	Ō	Ō	2	Ō	Ō	.286
Mar 02	vs Clemson	Ċ	0	0	0	0	0	0	0	0	0	0	0	0	0	0	0	1	0	0	.286
Mar 03	CLEMSON	*C	4	0	1	1	0	0	0	0	0	0	0	0	0	0	1	10	1	0	.273
Mar 07	UNC ASHEVILLE	*C	3	1	1	0	0	0	0	1	0	0	0	0	0	1	0	7	1	0	.286
Mar 10	PRINCETON	*C	3	1	2	1	0	0	0	1	0	0	0	0	0	0	1	9	0	0	.353
Mar 13	CHARLESTON SOUT	*C	4	0	0	0	0	0	0	0	0	0	0	0	0	0	0	10	1	0	.286
Mar 17	at Kentucky	*C	3	0	0	0	0	0	0	0	0	0	0	1	0	1	1	6	0	0	.250
Mar 20	at Furman	, C	1	0	0	0	0	0	0	0	0	0	0	0	0	0	0	5	2	0	.240
Mar 21	WOFFORD	*C	4	0	1	1	0	0	0	0	0	0	0	0	0	0	1	9	1	0	.241
Mar 22	FLORIDA	<sup>*</sup> C	1	0	0	1	Ŭ	Ŭ	Ŏ.	0	Ŏ.	Ŭ	0	0	Ŏ.	Ŭ	Ŏ.	2	0	0	.233
Mar 23	FLORIDA	^C	2	Ŭ.	Ŭ	Ũ	Ŭ	Ŏ.	Ŏ.	Ŭ	Ŏ	Ŭ	Ŭ.	Ŭ	Ŏ	Ŭ	Ŏ	5	1	Ŏ	.219
Mar 27	at The Citadel	C	0	0	0	0	0	0	0	0	0	0	0	0	0	0	0	Ţ	0	0	.219
Mar 31	at Vanderbilt	,ph	Ţ	I	I	Ŭ	Ü	0	Ü	Ü	Ü	Ü	0	Ü	Ü	Ü	Ũ	Ü	0	0	.242
Apr 01	at Vanderbilt	*C	3	Ü	Ü	Ŭ	Ü	0	Ü	Ü	Ü	Ü	0	0	Ü	Ü	2	3	1	I	.222
Apr 04 Apr 08	at Coll. of Charleston	C	Ü	Ü	Ú	0	0	0	0	Ü	Ü	Ü	0	0	Ü	Ü	Ü	2	I	Ü	.222
Apr 08	TENNESSEE	*C	3	Ü	2	1	I	Ü	Ü	Ü	Ü	Ü	Ü	I	Ü	Ü	Ü	8	Ü	0	.256
Apr 11	at Francis Marion	*C	2	Ü	I	ı	U	U	U	U	U	U	U	0	U	U	U	0	U	0	.268
Apr 15	MISSISSIPPI STATE	*C *C	3	1	1	U	U	0	Ü	Ü	0	U	U	Ü	0	Ü	2	2	0	1	.250
Apr 28	ALABAMA		4	1	1	Ü	0	0	0	1	0	0	1	0	0	0	0	0	0	ı	.250
May 09	FURMAN at Coordia	*C	2	2	ı	0	0	0	0	ı	0	0	) I	0	0	0	0	1	2	0	.260 .255
May 12 May 25	at Georgia vs Florida	C	ľ	0	0	0	0	0	0	0	0	0	0	0	0	0	0	1	0	0	.255
Jun 01	MANHATTAN	*C	2	0	0	0	0	0	0	1	0	0	0	0	0	1	0	10	1	0	.233
Jun 02	CLEMSON	*C	2	0	1	ñ	0	0	0	1	0	0	0	1	0	Ó	1	Q	1	Ŏ	.246
Jun 03	CLEMSON	*C	2	0	0	0	0	0	0	0	0	0	0	2	0	0	1	9	1	0	.237
Totals	CLLIVISON	18gs	59	7	14	7	3	0	0	5	0	0	1	5	0	3	10	158	18	2	.237
· otalo		. 595	٥,	•		•	U	0	U	U	U	U	•	0	U	0	. 0		. 0	_	3,

On base pct. .308 • Slugging pct. .288

#### #29 Michael Roth - 28 games (All games)

Date	Opponent	Pos	AB	R	Н	RBI	2B	3B	HR	BB	SB			SAC		GDP	K	PO	A	E	Avg
Feb 17 Feb 24	VMI	p *n	Ü	0	0	0	0	0	0	0	0	0	0	0	0	0	0	1	2	0	.00ď
	ELON	p *n	Ü	Ü	0	Ü	U	Ü	U	Ü	Ü	Ü	U	Ü	Ü	U	U	I	1	Ü	.000
Mar 02	vs Clemson	p *¤	Ü	Ü	U	Ü	U	Ü	U	U	U	U	U	U	Ü	U	U	0	1	Ü	.000
Mar 09	PRINCETON at Kantucky	p *n	Ü	Ü	U	Ü	U	Ü	U	Ü	Ü	Ü	U	Ü	Ü	U	U	1	1	Ü	.000
Mar 16	at Kentucky	b	0	Ü	0	Ü	0	Ü	Ü	Ü	Ü	Ü	Ü	Ü	Ü	Ü	Ü	I	I	Ü	.000
Mar 17	at Kentucky	ph * all h	l	Ü	I	Ü	I	Ü	Ü	0	Ü	Ü	Ü	Ü	Ü	Ü	Ü	Ü	0	Ü	1.000
Mar 20	at Furman	*ˈdh	3	Ũ	Ü	Ŭ	Ü	Ü	Ü	I	Ü	Ü	Ü	Ü	Ü	0	Ü	Ü	Ü	Ü	.250
Mar 21	WOFFORD	ၞpḥ	ļ	Ũ	0	Ü	Ŭ	Ũ	Ü	0	0	Ũ	0	Ũ	Ü	0	Ü	Ū	Ü	Ũ	.200
Mar 22	FLORIDA	*p/dh	4	Ũ	Ũ	Ü	Ũ	Ũ	Ŏ	Ũ	Ũ	Ũ	Ũ	Ũ	Ü	Ŏ	3	Ţ	3	Ŏ	.111
Mar 24	FLORIDA	_ph	1	Ũ	0	0	0	Ü	Ú.	Ü	Ü	Ü	Ũ	Ü	0	0	1	Ü	0	Ũ	.100
Mar 30	at Vanderbilt	^р	0	Ü	0	0	Ü	0	Ü	Ü	Ü	Ü	Ü	Ü	0	0	0	1	0	1	.100
Apr 01	at Vanderbilt	ph	0	0	0	0	0	0	0	0	0	0	0	1	0	0	0	0	0	0	.100
Apr 06	TENNESSEE	*p <sub>.</sub>	0	0	Q	0	0	0	0	Q	Q	0	0	0	0	0	0	0	2	0	.100
Apr 10	THE CITADEL	ph	0	0	0	0	0	0	0	1	0	0	0	0	0	0	0	0	0	0	.100
Apr 11	at Francis Marion	ph	0	0	0	0	0	0	0	1	0	0	0	0	0	0	0	0	0	0	.100
Apr 13	MISSISSIPPI STATE	*p	0	0	0	0	0	0	0	0	0	0	0	0	0	0	0	1	1	0	.100
Apr 17	COLL. OF CHARLEST	þh	1	0	1	0	0	0	0	0	0	0	0	0	0	0	0	0	0	0	.182
Apr 27	ALABAMA	*p	0	0	0	0	0	0	0	0	0	0	0	0	0	0	0	1	3	0	.182
Apr 27	ALABAMA	þh	0	0	0	0	0	0	0	0	0	0	0	0	0	0	0	0	0	0	.182
May 04	at Arkansas	*p	0	0	0	0	0	0	0	0	0	0	0	0	0	0	0	2	0	0	.182
Maý 05	at Arkansas	þh	1	0	1	0	0	0	0	0	0	0	0	0	0	0	0	0	0	0	.250
May 06	at Arkansas	ph/dh	2	0	1	2	1	0	0	0	0	0	0	0	0	0	1	0	0	0	.286
May 11	at Georgia	*p	0	0	0	0	0	0	0	0	0	0	0	0	0	0	0	1	0	0	.286
May 12	at Georğia	þh	1	0	0	0	0	0	0	0	0	0	0	0	0	0	0	0	0	0	.267
May 18	LSU-1	*b	0	0	0	0	0	0	0	0	0	0	0	0	0	0	0	0	3	0	.267
May 24	vs Auburn	*ˈp/dh	1	0	0	0	0	0	0	0	0	0	0	0	0	0	1	0	1	0	.250
Jun 01	MANHATTAN	ph	1	0	0	0	0	0	0	0	0	0	0	0	0	0	1	0	0	0	.235
Jun 02	CLEMSON	*b	0	0	0	0	0	0	0	0	0	0	0	0	0	0	0	1	2	0	.235
Totals		16gs	17	0	4	2	2	0	0	3	0	0	0	1	0	0	7	11	21	1	.2 <u>35</u> .235

On base pct. .350 • Slugging pct. .353

#### #29 Michael Roth - 16 appearances (All games)

Date Feb 17	Opponent VMI	GŞ	IP 4 0	H	R	ER 1	BB	SO 4	2B	3B	HR	WP	BK	HBP	IBB	Score 2-1	W-L 0-0	Sv	ERA 1.50	NP 89
Feb 17	ELON	*	6.0 7.0	4 0	1	N	3	0 7	0	0	0	0	0	0	0	8-1	1-0	0	0.69	99
Mar 02		*	7.0	4	1	1	J J	4	0	0	0	1	0	1	0			0		
Mar 02	vs Clemson		7.1	4	_ [	_ [	2	1	U	Ū	Ū	_	Ū	I	Ū	3-2	1-0	Ū	0.89	102
Mar 09	PRINCETON	^	8.2	6	- 1	- 1	0	10	1	0	U	- 1	0	0	0	2-1	2-0	0	0.93	113
Mar 16	at Kentucky	*	6.2	5	2	2	2	6	1	0	0	0	0	1	0	3-4	2-0	0	1.26	111
Mar 22	FLORIDA	*	6.2	4	2	1	3	5	0	0	0	0	0	0	0	9-3	2-0	0	1.28	113
Mar 30	at Vanderbilt	*	6.0	5	3	3	1	3	1	0	0	0	0	1	0	8-3	3-0	0	1.68	100
Apr 06	TENNESSEE	*	6.1	6	3	3	0	3	2	0	1	1	0	2	0	4-5	3-0	0	1.98	96
Apr 13	MISSISSIPPI STATE	*	5.1	5	5	5	3	2	1	1	2	1	0	1	0	7-6	3-0	0	2.55	83
Apr 20	at Auburn	*	6.2	8	4	4	2	8	2	1	1	0	0	1	0	12-5	4-0	0	2.84	137
Apr 27	ALABAMA	*	7.0	4	0	0	2	3	0	0	0	0	0	0	0	1-0	4-0	0	2.57	97
May 04	at Arkansas	*	6.0	6	6	4	4	0	0	0	0	1	0	0	0	8-6	4-0	0	2.82	102
May 11	at Georgia	*	7.0	3	0	0	5	6	1	0	0	0	0	0	0	3-0	5-0	0	2.60	113
May 18	LSU-1	*	8.0	10	3	3	4	4	0	0	1	0	0	0	0	2-5	5-1	0	2.66	131
May 24	vs Auburn	*	6.1	7	2	1	0	5	1	0	0	0	0	0	0	5-3	6-1	0	2.58	92
Jun 02	CLEMSON	*	6.1	6	3	3	4	1	1	0	0	0	0	0	0	5-4	6-1	0	2.68	111
Totals		16	107.1	83	36	32	35	76	11	2	5	5	0	7	0	82-49	6-1	0	2.68	

### #6 Joel Seddon - 2 games (All games)

Date	Opponent	Pos	AB	Ŗ	H	RBI	2B	3B	HŖ	BB	SB	CS I	HBP SAC	SF	GDP	Ķ	PO	Ą	Ē	Avg
Mar 17	at Kentucky	2b	0	0	0	0	0	0	0	0	0	0	0 0	0	0	0	1	1	0	.00Ŏ
May 05	at Arkansas	pr	0	1	0	0	0	0	0	0	0	0	0 0	0	0	0	0	0	0	.000
Totals		0gs	0	1	0	0	0	0	0	0	0	0	0 0	0	0	0	1	1	0	.000

On base pct. .000 • Slugging pct. .000

#### #6 Joel Seddon - 9 appearances (All games)

Date	Opponent	GS	IP	Н	R	ER	BB	SO	2B	3B	HR	WP	BK	HBP	IBB	Score	W-L	Sv	ERA	NP
Feb 18	VMI-2		0.1	0	0	0	0	0	0	0	0	0	0	0	0	13-1	0-0	0	0.00	3
Mar 07	UNC ASHEVILLE	*	5.0	2	0	0	2	3	1	0	0	0	0	0	0	8-1	1-0	0	0.00	63
Mar 13	CHARLESTON SOUT		0.1	0	0	0	0	1	0	0	0	0	0	0	0	5-2	1-0	1	0.00	4
Mar 18	at Kentucky		0.0	0	1	1	1	0	0	0	0	0	0	0	0	3-6	1-0	1	1.59	6
Mar 20	at Furman		0.0	1	2	2	0	0	0	0	1	1	0	1	0	8-5	1-0	1	4.76	7
Mar 21	WOFFORD		0.2	0	0	0	0	0	0	0	0	0	0	0	0	4-5	1-0	1	4.26	8
Mar 31	at Vanderbilt		1.0	1	1	1	0	1	0	0	1	0	0	0	0	4-12	1-0	1	4.91	9
May 02	DAVIDSON	*	4.0	3	1	1	2	4	1	0	0	1	0	0	0	2-1	1-0	1	3.97	65
<u>May 09</u>	FURMAN	*	5.0	2	0	0	1	4	0	0	0	0	0	1_	0	7-0	2-0	11	2.76	64
Totals		3	16.1	9	5	5	6	13	2	0	2	2	0	2	0	54-33	2-0	1	2.76	-

#### #39 Patrick Sullivan - 1 game (All games)

Date	Opponent	Pos	AB	R	Н	RBI	2B	3B	HR	BB	SB	CS	HBP S	AC	SF	GDP	Κ	PO	Α	Ε	Avg
Mar 21	WÖFFORD	р	0	0	0	0	0	0	0	0	0	0	0	0	0	0	0	0	1	0	.00Ŏ
Totals		0gs	0	0	0	0	0	0	0	0	0	0	0	0	0	0	0	0	1	0	.000

On base pct. .000 • Slugging pct. .000

#### #39 Patrick Sullivan - 13 appearances (All games)

Date Feb 24	Opponent ELON	GS	IP 1.0	H 1	R 1	ER 1	BB 0	SO O	2B ()	3B	HR 1	WP O	BK ()	HBP ∩	IBB 0	Score 8-1	W-L 0-0	Sv 0	ERA 9.00	NP 10
Mar 18	at Kentucky		1.0	2	Ó	Ó	Õ	2	Õ	Ő	Ó	ő	ő	Ő	0	3-6	0-0	ŏ	4.50	16
Mar 21	WOFFORD		2.1	1	1	Ž	1	3	Ō	Ō	Ō	Ö	Ō	Ō	Ō	4-5	0-0	Ö	4.15	29
Mar 23	FLORIDA		2.0	2	0	0	2	0	1	0	0	0	0	0	1	2-8	0-0	0	2.84	37
Mar 27	at The Citadel		0.1	0	0	0	0	0	0	0	0	0	0	0	0	7-3	0-0	0	2.70	4
Mar 31	at Vanderbilt		1.2	5	2	2	1	1	0	0	0	0	0	0	0	4-12	0-0	0	4.32	24
Apr 11	at Francis Marion		3.2	2	1	1	2	4	0	0	0	1	0	0	0	4-5	0-0	0	3.75	61
Apr 17	COLL. OF CHARLEST		1.2	2	0	0	0	2	0	0	0	0	0	0	0	3-4	0-0	0	3.29	22
Apr 20 Apr 28	at Auburn		2.1	3	1	1	1	2	0	0	0	0	0	0	0	12-5	0-0	0	3.38	44
Apr 28	ALABAMA	*	4.0	4	1	1	4	0	0	0	0	0	0	0	0	9-1	0-0	0	3.15	61
May 09	FURMAN		1.1	0	0	0	0	0	0	0	0	0	0	0	0	7-0	0-0	0	2.95	11
May 18	LSU-1		0.2	2	2	2	0	0	0	0	1	0	0	0	0	2-5	0-0	0	3.68	14
<u>Jun 01</u>	MANHATTAN		1.0	1	0	0	0	2	0	0	0	1	0	0	0	7-0	0-0	0	3.52	<u> 15</u>
Totals		1	23.0	25	9	9	11	16	1	0	2	2	0	0	1	72-55	0-0	0	3.52	-

# #11 Sean Sullivan - 18 games (All games)

Date Feb 18 Feb 26 Mar 02 Mar 07 Mar 10 Mar 11 Mar 17 Mar 23 Mar 31 Apr 06 Apr 11 Apr 13 Apr 14 Apr 27 May 11	Opponent VMI-2 ELON vs Clemson UNC ASHEVILLE PRINCETON PRINCETON at Kentucky FLORIDA at Vanderbilt TENNESSEE at Francis Marion MISSISSIPPI STATE MISSISSIPPI STATE ALABAMA at Arkansas	Pos of *dh *dh ph dh *of ph ph ph/of ph ph *dh of	AB 2 3 5 1 0 2 2 1 1 2 1 1 3 1 0 0	R 1 0 0 0 0 0 0 0 0 0 0 0	H 1 0 1 0 0 0 0 1 0 0 0 1 0 0 0 0 0 0 0	RBI 0 0 1 0 0 0 0 0 0 0 0 0 1 0 0 1 0 0 1	2B 0 0 0 0 0 0 0 0 0 0 0 0 0 0 0 0 0 0 0	3B 0 0 0 0 0 0 0 0 0 0	HR 0 0 0 0 0 0 0 0 0 0 0 0 0 0 0 0 0 0 0	BB 0 0 0 0 1 0 0 0 0 0 0 0 0 0 0 0 0 0 0	SB 0 0 0 0 0 0 0 0 0 0 0 0 0 0 0 0 0 0 0	CS   0	HBP S	0 0 0 0 0 0 0 0 0 0 0 0 0 0 0 0 0 0 0	SF 0 0 0 0 0 0 0 0 0 0 0 0 0 0 0 0 0 0 0	GDP 0 0 0 0 0 0 0 0 0 0 0 0	K 0 1 2 0 0 0 1 0 1 1 0 0 0 2 0 0 0	PO 1 0 0 0 0 0 0 0 0 0 0 0 0 0 0 0 0 0 0	A 0 0 0 0 0 0 0 0 0 0 0 0	E 0 0 0 0 0 0 0 0 0 0 0 0 0 0 0 0 0 0 0	Avg .500 .200 .200 .182 .182 .154 .133 .188 .176 .158 .150 .190 .167 .200
May 05	at Arkansas	pŗ	1	0	1	1	0	0	0	0	Ō	0	0	0	0	0	0	0	0	0	.200
May 11 May 25 <u>Jun 02</u> Totals	at Georgia vs Florida CLEMSON	ph ph *dh 6gs	1 5 31	0 0 3	0 0 0 5	0 0 5	0 0	0 0 0	0 0	0 0 2	0 0 0	0 0	0 0	0 0	0 0	0 0 0	0 0 1 9	0 0 0 4	0 0	0 0	.200 .192 <u>.161</u> .161

On base pct. .212 • Slugging pct. .226

### #10 Drake Thomason - 2 appearances (All games)

Date	Opponent	GS	IΡ	Н	R	ER	BB	SO.	2B	3B	HR	WP	BK	HBP	IBB	Score	W-L	Sv	ERA	NP
Feb 18	VMI-2		0.2	1	1	1	1	1	1	0	0	0	0	0	0	13-1	0-0	0	13.50	13
<u>Mar 18</u>	at Kentucky		0.1	0	0	0	0	0	0	0	0	0	0	0	0	3-6	0-0	0	9.00	3
Totals	•	0	1.0	1	1	1	1	1	1	0	0	0	0	0	0	16-7	0-0	0	9.00	

### #16 Chase Vergason - 45 games (All games)

Date	Opponent	Pos	AB	R	Н	RBI	2B	3B	HR	ВВ	SB	CS	HBP :	SAC	SF	GDP	K	PO	Α	Е	Avg
Feb 17	VMI	*2b	3	î	0	0	0	0	0	0	0	Õ	0	0	0	0	Ô	1	2	Ō	.000
Feb 18	VMI-1	ph/2b	1	0	0	0	0	0	0	0	0	0	0	0	0	0	0	0	0	0	.000
Feb 18	VMI-2	2b	0	0	0	0	0	0	0	0	0	0	0	0	0	0	0	1	1	0	.000
Feb 24	ELON	*2b	3	0	1	0	0	0	0	0	0	0	0	1	0	0	1	0	4	0	.143
Feb 28	PRESBYTERIAN	2b	2	0	0	0	0	0	0	0	0	0	0	0	0	0	0	0	0	0	.111
Mar 02	vs Clemson	*2b	3	0	0	0	0	0	0	0	0	0	1	0	0	0	1	2	2	0	.083
Mar 03	CLEMSON	*2b	2	Ō	Õ	Ö	Ō	Õ	Ō	Ž	Ō	Ō	1	Õ	Ō	Ō	Ó	2	2	Õ	.071
Mar 04	at Clemson	*2b	$\bar{4}$	Ŏ	2	Ŏ	Ŏ	Ŏ	Ŏ	Ó	Ŏ	Ŏ	Ò	Ŏ	Ŏ	Ĭ	Ĭ	ī	1	Ŏ	.167
Mar 07	UNC ASHEVILLE	*2b	1	Ŏ	Ō	Ŏ	Ŏ	Ŏ	Ŏ	ĭ	Ŏ	Ŏ	Ŏ	ĭ	Ŏ	Ó	Ó	Ò	ż	Ŏ	.158
Mar 20	at Furman	2Ď	i	Õ	Ŏ	Ŏ	Ŏ	Ŏ	Ŏ	Ö	Ŏ	Ŏ	Õ	Ò	Ŏ	Ŏ	Ŏ	Ŏ	ī	Õ	.150
Mar 21	WOFFORD	2b	i	ŏ	ŏ	ŏ	ŏ	ŏ	ŏ	ĭ	ŏ	ŏ	ŏ	ŏ	ŏ	ŏ	ĭ	ŏ	Ò	ŏ	.143
Mar 31	at Vanderbilt	2b	i	Ŏ	Ŏ	Ŏ	ŏ	Ŏ	ŏ	Ö	Ŏ	Ŏ	Ŏ	Ŏ	ŏ	Ŏ	Ö	Ŏ	Ŏ	Ŏ	.136
Apr 01	at Vanderbilt	2b	Ó	ŏ	ŏ	ŏ	ŏ	ŏ	ŏ	1	ŏ	ŏ	ŏ	1	ŏ	ŏ	ŏ	1	3	ŏ	.136
Apr 04	at Coll. of Charleston	*2b	3	1	2	1	1	Õ	Ő	Ö	Ŏ	Ŏ	Ŏ	Ó	1	Ŏ	Ő	2	2	ő	.200
Apr 04	TENNESSEE	*2b	2	i	1	Ó	Ó	ŏ	Õ	2	ŏ	ŏ	ŏ	ŏ	Ò	ŏ	1	3	2	1	.222
Apr 07	TENNESSEE	2b	1	Ó	Ó	Ő	0	0	0	Ō	0	Ő	1	0	Ő	0	Ó	0	1	Ó	.214
Apr 08	TENNESSEE	*2b	2	1	ő	ő	Ő	Õ	ŏ	2	Ő	ŏ	Ó	ő	ŏ	Ő	2	1	4	ő	.200
Apr 10	THE CITADEL	2b	1	Ó	0	Ő	0	0	0	Ō	0	Ő	0	0	Ő	0	Ō	1	Ō	0	.194
Apr 11	at Francis Marion	2b	ή.	0	0	0	0	0	0	0	0	Õ	0	0	0	0	0	Ó	0	Õ	.194
Apr 13	MISSISSIPPI STATE	*2b	3	1	1	0	0	0	0	0	0	0	0	0	0	0	0	1	3	0	.206
Apr 14	MISSISSIPPI STATE	*2b	3	Ó	Ó	0	0	0	0	0	0	Õ	0	1	0	0	2	2	2	Õ	.189
Apr 15	MISSISSIPPI STATE	*2b	3	1	2	0	1	0	0	1	0	0	0	0	0	0	0	1	2	0	.225
Apr 17	COLL. OF CHARLEST	*2b	J 1	Ó	0	0	Ó	0	0	Ó	0	0	2	0	0	0	0	3	1	0	.220
Apr 20	at Auburn	*2b	3	2	1	0	1	0	0	2	0	0	0	0	0	0	0	0	2	0	.227
Apr 21	at Auburn	*2b	2	1	1	0	Ó	0	0	1	0	0	1	0	0	0	0	2	2	0	.239
Apr 22	at Auburn	*2b	5	Ó	1	0	0	0	0	Ó	0	0	0	0	0	0	0	1	3	0	.235
Apr 27	ALABAMA	*2b	2	0	0	0	0	0	0	0	0	0	0	0	0	0	1	1	J J	0	.233
Apr 27	ALABAMA	*2b	J J	0	0	1	0	0	0	0	0	0	0	1	1	0	Ó	1	1	0	.222
Apr 28	ALABAMA	2b 2b	1	0	0	Ó	0	0	0	0	0	0	0	0	0	0	0	1	2	0	.214
May 02	DAVIDSON	*2b	2	0	0	0	0	0	0	0	0	0	0	0	0	0	0	1	3	0	.200
May 02	at Arkansas	*2b	3 1	0	1	0	0	0	0	0	0	0	0	1	0	0	0	7	8	1	.200
May 05	at Arkansas	*2b	2	1	1	1	0	0	1	1	0	0	0	0	0	0	1	3	1	0	.203
	at Arkansas	*2b	7	2	3	2	2	0	0	Ó	0	0	0	0	0	0	1	4	2	0	.212
May 06	FURMAN	*2b	4		ა 1	0	0		0	0			-	-	0		1			0	.243
May 09		*2b	4	1	1	0	0	0	-		0	0	0	0		0	0	2	2	0	.243
May 11	at Georgia	*2b	3	1	ı	-	-	0	0	0	-	-	0	0	0	-	0	2	5	•	
May 12	at Georgia	*2b	2	0	0	0	0	0	0	0	0	0	0	0	0	0	I	0	ı	0	.241
May 18	LSU-1	2D *2b	ა ე	0	0	0	0	0	0	0	0	0	0	0	0	0	0	2	0	0	.232
May 18	LSU-2	*2b	3	0	0	0	0	0	0	0	0	0	0	0	0	0	0	3	0	0	.224
May 19	LSU	*2b	ı	0	0	0	0	0	0	2	0	0	1	0	0	ı	0	4	1	0	.221
May 23	vs Vanderbilt	*2b	2	0	0	0	0	0	0	1	0	0	1	0	0	0	0	2	1	0	.216
May 24	vs Auburn	*2b	4	0	2	0	I	0	0	0	0	0	0	0	0	0	0	0	4	I	.228
May 25	vs Florida	*2b	3	0	2	0	0	0	0	0	0	0	0	0	0	0	I	1	0	0	.242
Jun 01	MANHATTAN	*2b	2	0	I	I	I	0	0	2	0	0	0	0	0	0	0	0	2	0	.247
Jun 02	CLEMSON	*2b	3	0	0	0	0	0	0	2	0	0	0	0	0	0	I	2	0	I	.240
Jun 03	CLEMSON	*2b	104	0	2/	<u> </u>	0	<u>U</u>	<u>U</u>	0	0	0	0	0	0	0	10		<u>3</u>	0	.250 .250
Totals		34gs	104	14	26	1	1	U	ı	20	0	0	8	0	2	2	15	66	86	4	.250

On base pct. .403 • Slugging pct. .346

# #13 Christian Walker - 58 games (All games)

									•	-	•	-								
Date	Opponent	Pos	AB	R	Н	RBI	2B	3B	HR	BB	SB	CS F	HBP SAG	: SF	GDF	K	PO	Α	Ε	Avg
Feb 17	VMI	*1b	4	Ö	Ö	0	0	0	0	0	0	0	0 (				11	0	Ō	.000
Feb 18	VMI-1	*1b	3	0		Ő	Ő	Ő	Ő	1	Ő	Ö	ŏ (				ż	Ő	0	.286
Feb 18	VMI-2	*dh	7.	1	2		0									-	ó	0	0	.364
			4	1	2	2	-	0	0	0	0	0	7 7	_					_	
Feb 24	ELON	*1b	2	I	2	5	0	0	I	I	0	0	1 (				12	1	0	.462
Feb 25	ELON	*1b	4	0	1	1	0	0	0	0	0	0	0 (	_		2	7	1	0	.412
Feb 26	ELON	*1b	4	1	1	0	0	0	0	0	0	0	0 (	) (	) (	) 2	8	0	0	.381
Feb 28	PRESBYTERIAN	1b	0	0	0	0	0	0	0	1	0	0	1 (	) (	) (		3	0	0	.381
Mar 02	vs Clemson	*1b	4	1	1	1	0	0	0	1	0	0	0 (	) (	) (	0	9	0	1	.360
Mar 03	CLEMSON	*1Ď	i	i	1	i	ĭ	ŏ	Ŏ	Ò	Ŏ	Ŏ	ĭ				Ź	ĭ	Ò	.345
Mar 04	at Clemson	*1b	5	Ó	Ó	Ó	Ó	Ő	0	Ő	Ő	Ö	o d				7	1	0	.294
		*1b	1	1	2												0	1	-	214
Mar 07	UNC ASHEVILLE		4	ı		3	0	0	0	0	0	0	1 (	_		-	8		0	.316
Mar 09	PRINCETON	*1b	4	0	1	0	0	0	0	ļ	0	0	0 (				5	0	0	.310
Mar 10	PRINCETON	*1b	4	1	3	2	1	0	0	1	0	0	0 (	) (		-	10	0	0	.348
Mar 11	PRINCETON	*1b	4	0	0	0	0	0	0	0	0	0	0 (	) (	) (	0	2	0	0	.320
Mar 13	CHARLESTON SOUT	*1b	4	1	1	0	1	0	0	0	0	0	0 (	) (	) (	) 1	8	0	0	.315
Mar 14	APPALACHIAN STATE	*1b	4	Ó	3	1	1	Ō	Ō	1	Ō	Ō	0 (			0	6	Ō	Ō	.345
Mar 16	at Kentucky	*ĺĎ	i	Ŏ	ĭ	i	Ò	ŏ	Ŏ	i	Ŏ	Ŏ	ŏ				7	ž	Ŏ	.339
Mar 17		*1b	7	1	3	Ó	2	Ő	0	Ó	Ő	Ö	ŏ (			-	6	1	0	.364
	at Kentucky		4	0		1			-									-	-	220
Mar 18	at Kentucky	*1b	5	0	0	!	0	0	0	0	0	0	0 (				6	0	0	.338
Mar 20	at Furman	*1b	2	0	1	I	0	0	0	2	0	0	0 (				7	0	0	.342
Mar 21	WOFFORD	*dh/1b	5	1	1	2	0	0	1	0	0	0	0 (	) (			4	0	0	.333
Mar 22	FLORIDA	*1b	2	2	0	0	0	0	0	3	0	0	0 (	) (	) (	) 1	8	1	0	.325
Mar 23	FLORIDA	*1b	3	2	1	1	0	0	1	1	0	0	0 (	) (	) (	0	6	1	0	.325
Mar 24	FLORIDA	*1b	3	1	0	0	0	0	0	1	0	0	0 (	) (	) (	0	9	0	0	.314
Mar 27	at The Citadel	*ĺĎ	ĭ	i	ĭ	ĭ	ŏ	ŏ	Ŏ	Ò	Ŏ	Ŏ	ŏ			Ŏ	é	Ŏ	Ŏ	.311
Mar 30	at Vanderbilt	*1b	3	3	2	3	Ŏ	Ŏ	2	2	Ŏ	Ŏ	ŏ				8	2	Õ	.323
Mar 31		*1b	1	Ő	1	Ő	0	0	0	0	0	0	0 (				7	2	0	.320
	at Vanderbilt		4				-		1			-					1/		-	.320
Apr 01	at Vanderbilt	*1b	5	2	3	2	0	0	ı	2	0	0	0 (				14	0	2	.333
Apr 04	at Coll. of Charleston	*1b	4	0	2	I	0	0	0	Ţ	0	0	0 (	_		-	.7	1	0	.340
Apr 06	TENNESSEE	*1b	5	1	1	2	0	0	0	0	0	1	0 (				12	0	0	.333
Apr 07	TENNESSEE	*1b	2	0	0	0	0	0	0	3	0	0	0 (	) (	) (	) 1	12	0	0	.327
Apr 08	TENNESSEE	*1b	3	1	1	1	0	0	0	0	0	0	1 (	) (	) (	0	8	0	0	.328
Apr 10	THE CITADEL	*1b	4	2	3	1	1	0	0	0	0	0	1 (	) (	) (	0	4	0	0	.342
Apr 11	at Francis Marion	*1b	4	1	3	2	0	0	1	0	0	0	0 (	) (	) (	) 1	8	0	0	.355
Apr 13	MISSISSIPPI STATE	*1b	3	Ó	1	1	Ō	Õ	Ò	Ĭ.	Ō	Ö	0 (			1	12	Ö	Ō	.354
Apr 14	MISSISSIPPI STATE	*1Ď	2	Ŏ	1	i	Ŏ	Ŏ	Ŏ	i	Ŏ	Ŏ	Ĭ (			) 0	9	Õ	Ŏ	.357
Apr 15	MISSISSIPPI STATE	*1b	4	1	Ò	i	ŏ	ŏ	ŏ	i	ŏ	ŏ	Ó Ò				12	ŏ	ŏ	.346
Apr 17	COLL. OF CHARLEST	*1b	5	Ó	1	Ó	Ő	Ő	0	Ó	Ő	Ö	ŏ (				8	0	0	.341
Apr 20		*1b	5	1	1	0	0	0	0	1	0	0	0 (			, j	3	0	0	.336
Apr 20	at Auburn	*1b	3	1	1		-	1		1		-							-	.330
Apr 21	at Auburn		4	1	3	2	1	ı	0	0	1	0	0 (				7	0	0	.347
Apr 22	at Auburn	*1b	b	I	0	0	0	0	0	0	0	0	0 (	_		-	7	2	0	.336
Apr 27	ALABAMA	*1b	2	0	0	0	0	0	0	I	0	0	0 (				12	0	0	.331
Apr 27	ALABAMA	*1b	3	4	2	2	1	0	1	2	0	0	0 (	_		-	8	0	0	.338
Apr 28	ALABAMA	*1b	1	1	1	1	0	0	0	2	0	0	0 (				5	1	0	.342
May 04	at Arkansas	*1b	5	1	1	0	0	0	0	1	0	0	0 (	) (	) (	) 0	13	1	0	.337
May 05	at Arkansas	*1b	4	1	3	2	0	0	1	1	0	0	0 (	) (	) (	0	13	0	1	.347
May 06	at Arkansas	*1b	3	2	1	0	0	0	0	2	0	0	0 (	) (	) (	0	8	0	0	.347
May 11	at Georgia	*1b	4	0	1	0	0	0	0	0	0	0	0 (	) (	) 1	0	7	1	0	.345
May 12	at Georgia	*ĺĎ	4	Ŏ	1	Ŏ	Ŏ	Ŏ	Ŏ	ĭ	Ŏ	Ŏ	Ŏ Ó	Ò		-	10	Ò	Ŏ	3/13
May 18	LSU-1	*1b	3	1	Ö	Ŏ	Ŏ	ŏ	Ŏ	Ö	1	Ŏ	1 (				13	Ŏ	Ŏ	337
May 18	LSU-2	*1b	3	i 1	1	3	Ő	ŏ	1	1	Ó	Ŏ	o d				4	ŏ	1	227
May 10	LSU	*1b		0	1	1	1													.337
May 19	LOU us Vandarbilt	1D *1b	4	0	ı	ı	ı	0	0	0	0	0	0 (				11	0	0	.333
May 23	vs Vanderbilt	*1b	2	0	0	0	0	0	0	3	0	0	0 (				12	0	0	.337 .337 .335 .332 .330
May 24	vs Auburn	*1b	4	0	1	1	0	Ĭ	0	0	0	0	0 (				10	0	0	.330
May 25	vs Florida_	*1b	4	0	1	Ţ	0	0	0	0	0	0	0 (				4	I	0	.328
Jun 01	MANHATTAN	*1b	3	2	1	1	0	0	1	1	0	0	0 (				9	0	0	.328
Jun 02	CLEMSON	*1b	6	0	1	1	1	0	0	0	0	0	0 (				11	1	0	.324
<u>Jun 03</u>	CLEMSON	*1b	3_	1	0	0	0	0	0	1_	0	0	0 (	) (	) (	0	11	0	0	.319 .319
Totals		57gs	210	44	67	53	11	2	11	43	2	1	8 (	) 3	3 6	21	470	22	5	.319
		-																		

On base pct. .447 • Slugging pct. .548

#### #38 Tyler Webb - 4 games (All games)

Date	Opponent	Pos	AB	R	Н	RBI	2B	3B	HR	BB	SB	CS	HBP	SAC	SF	GDP	Κ	PO	Α	Ε	Avg
Mar 24	FLORIDA	g	0	0	0	0	0	0	0	0	0	0	0	0	0	0	0	0	1	0	.00Ŏ
May 05	at Arkansas	g	0	0	0	0	0	0	0	0	0	0	0	0	0	0	0	0	3	0	.000
May 11	at Georgia	g	0	0	0	0	0	0	0	0	0	0	0	0	0	0	0	0	1	0	.000
May 23	vs Vanderbilt	þ	0	0	0	0	0	0	0	0	0	0	0	0	0	0	0	0	3	1	.000
Totals		0ġs	0	0	0	0	0	0	0	0	0	0	0	0	0	0	0	0	8	1	.000

On base pct. .000 • Slugging pct. .000

#### #38 Tyler Webb - 33 appearances (All games)

					-						_									
Date	Opponent	GS	_ IP	H	R	EŖ	BB	SO	2B	3B	HŖ	WP	BK	HBP	IBB	Score	W-L	Sy	ERA	NP
Feb 17	<u>VMI</u>		2.1	1	0	0	0	4	0	0	0	0	0	0	0	2-1	1-0	0	0.00	36
Feb 25	ELON		3.2	1	2	0	0	/	0	0	0	0	0	1	0	3-2	1-0	0	0.00	55
Feb 28	PRESBYTERIAN		0.1	0	0	0	0	0	0	0	0	0	0	0	0	2-1	1-0	1	0.00	2
Mar 02	vs Clemson		0.1	0	0	0	0	0	0	0	0	0	0	0	0	3-2	1-0	1	0.00	6
Mar 03	CLEMSON		0.1	0	0	0	0	0	0	0	0	0	0	0	0	9-6	1-0	1	0.00	6
Mar 04	at Clemson		2.0	1	0	0	2	0	0	0	0	0	0	0	0	5-6	1-0	1	0.00	45
Mar 10	PRINCETON		1.2	1	0	0	1	2	0	0	0	0	0	0	0	6-1	1-0	1	0.00	26
Mar 11	PRINCETON		1.1	0	0	0	0	2	0	0	0	0	0	0	0	3-1	1-0	1	0.00	14
Mar 14	APPALACHIAN STATE		1.2	0	0	0	0	2	0	0	0	0	0	0	0	6-4	2-0	1	0.00	21
Mar 16	at Kentucky		0.1	1	0	0	0	0	0	0	0	0	0	0	0	3-4	2-0	1	0.00	11
Mar 17	at Kentucky		0.1	1	0	0	0	0	1	0	0	0	0	0	0	3-4	2-0	1	0.00	5
Mar 18	at Kentucký		0.2	2	1	1	0	2	0	0	0	1	0	0	0	3-6	2-0	1	0.60	15
Mar 20	at Furman		0.2	0	1	1	1	1	0	0	0	0	0	1	0	8-5	2-0	1	1.15	29
Mar 24	FLORIDA		3.2	2	0	0	1	2	1	0	0	0	0	0	0	4-5	2-0	1	0.93	51
Apr 01	at Vanderbilt		0.1	1	0	0	0	0	1	0	0	0	0	0	0	6-4	2-0	1	0.92	7
Apr 04	at Coll. of Charleston		2.2	2	0	0	1	3	1	0	0	0	0	0	0	7-0	2-0	1	0.81	58
Apr 07	TENNESSEE		1.0	0	0	0	0	1	0	0	0	0	0	0	0	2-1	3-0	1	0.77	15
Apr 10	THE CITADEL		2.0	0	0	0	0	2	0	0	0	0	0	0	0	8-0	3-0	1	0.71	21
Apr 13	MISSISSIPPI STATE		2.1	2	1	1	0	2	1	0	0	0	0	0	0	7-6	3-0	1	0.98	37
Apr 14	MISSISSIPPI STATE		0.1	2	2	2	0	0	1	0	0	0	0	0	0	5-3	3-0	1	1.61	7
Apr 15	MISSISSIPPI STATE		0.2	0	0	0	0	0	0	0	0	0	0	0	0	6-4	3-0	2	1.57	6
Apr 21	at Auburn		1.2	2	0	0	1	3	0	0	0	0	0	0	0	5-3	3-0	2	1.48	33
Apr 22	at Auburn		0.1	2	1	1	0	1	0	0	0	0	0	0	0	11-7	3-0	2	1.76	6
Apr 27	ALABAMA		1.0	0	0	0	0	0	0	0	0	0	0	0	0	1-0	4-0	2	1.71	13
May 02	DAVIDSON		0.2	1	0	0	1	1	0	0	0	0	0	0	0	2-1	4-0	2	1.67	17
May 05	at Arkansas		2.1	5	1	1	0	0	1	0	0	1	0	1	0	6-7	4-0	2	1.82	36
May 11	at Georgia		1.0	1	0	0	0	1	0	0	0	0	0	0	0	3-0	4-0	2	1.77	13
May 12	at Georgia		0.0	1	0	0	0	0	0	0	0	0	0	0	0	5-6	4-0	2	1.77	12
May 18	LSU-2		1.2	3	0	0	1	1	0	0	0	0	0	0	0	5-4	5-0	2	1.69	38
May 19	LSU		0.0	2	0	0	0	0	0	0	0	0	0	0	0	2-3	5-0	2	1.69	9
May 23	vs Vanderbilt		4.0	3	2	2	1	3	1	0	0	0	0	0	0	2-3	5-1	2	1.96	54
Jun 02	CLEMSON		1.0	0	0	0	1	2	0	0	0	0	0	0	1	5-4	5-1	2	1.91	22
<u>Jun 03</u>	CLEMSON		2.1	2	1	1_	0	4	0	0	0	0	0	0	0	4-3	5-1	3	2.01	34
Totals		0	44.2	39	12	10	11	46	8	0	0	2	0	3	1	152-107	5-1	3	2.01	-

#### #25 Adam Westmoreland - 1 game (All games)

Date	Opponent	Pos	AB	R	Н	RBI	2B	3B	HR	BB	SB	CS	HBP S	SAC	SF	GDP	Κ	PO	Α	Ε	Avg
Mar 13	CHARLESTON SOUT	*p	0	0	0	0	0	0	0	0	0	0	0	0	0	0	0	0	1	0	.00Ŏ
Totals		1gs	0	0	0	0	0	0	0	0	0	0	0	0	0	0	0	0	1	0	.000

On base pct. .000 • Slugging pct. .000

#### #25 Adam Westmoreland - 7 appearances (All games)

Date Mar 07	Opponent UNC ASHEVILLE	GS	IP 2.0	H 1	<b>R</b> ()	ER ()	BB ()	<b>SO</b>	2B ()	3B ()	HR ()	WP ()	BK ()	HBP ()	IBB ()	Score 8-1	W-L 0-0	Sv ()	ERA 0.00	NP 38
Mar 13	CHARLESTON SOUT	*	5.2	4	Ĭ	Ĭ	Ĭ	4	Ĭ	Ŏ	Ŏ	Ŏ	Ŏ	Ŏ	Ŏ	5-2	1-0	Ŏ	1.17	73
Mar 21	WOFFORD	*	5.0	5	2	2	2	2	0	0	1	0	0	0	0	4-5	1-0	0	2.13	85
Mar 27	at The Citadel		0.2	2	1	1	0	1	1	0	0	0	0	0	0	7-3	1-0	0	2.70	14
Apr 04	at Coll. of Charleston	*	5.1	2	0	0	1	3	0	0	0	1	1	2	0	7-0	2-0	0	1.93	63
Apr 11	at Francis Marion	*	2.2	5	3	3	0	1	0	0	0	0	0	0	0	4-5	2-1	0	2.95	31
<u> Apr 17</u>	COLL. OF CHARLEST		0.2	1	0	0	0	0	0	0	0	0	0	0	0	3-4	2-1	0	2.86	11
Totals		4	22.0	20	7	7	4	14	2	0	1	1	1	2	0	38-20	2-1	0	2.86	-



Tuesday, Jun 5, 2012

Posted on Sun, Jun. 03, 2012

# Super Men: Gamecocks take Tigers again

# USC will host Super Regional against App State or Oklahoma

By CHRIS DEARING Special to The State

The cast of characters might have changed, but South Carolina finds itself in familiar territory.

The Gamecocks started fast and rode the pitching of freshman Jordan Montgomery and reliever Tyler Webb to a 4-3 victory against rival Clemson, winning the Columbia Regional in front of another sellout crowd Sunday afternoon.

It's the 19th straight postseason win for South Carolina and the sixth straight NCAA tournament victory against the Tigers. The Gamecocks won four of five games against Clemson this season, the past two being one-run victories in the regional.

"It was another one of those great baseball games that we tend to have when we play Clemson," USC coach Ray Tanner said. "It was a game where we scored early and Jordan (Montgomery) was outstanding. Tyler Webb was outstanding. We played good defense. We scored enough to hold up. We knew they would come back at us, which was to be expected. We just had a great game today. It was about as good we could play."

The two-time defending national champions advance to a Super Regional for the third consecutive year and for the 10th time in the past 13 years. South Carolina will play host to the winner of the Charlottesville Regional next weekend. Appalachian State and Oklahoma play in that regional's final on Monday, with the Mountaineers in the driver's seat.

Montgomery, a freshman from Sumter, allowed two runs on five hits with six strike outs and a walk. Webb pitched the final 2 1/3 innings to earn the save. The Tigers scored one run in the ninth and had the tying run on first, but Webb got Brad Felder to fly out to right field to end it.

Montgomery was pulled from the weekend rotation after suffering three straight bad starts, but he pitched well in the SEC tournament to regain the confidence of the coaching staff. He retired 12 in a row after allowing a one-out double in the second inning, giving the Tigers runners at second and third. He then got Spencer Kieboom to pop out to third and struck out Felder looking.

"I got comfortable and wasn't as nervous being in front of the big crowd," Montgomery said. "With that lead, I knew I had to pound the zone and use my defense.

It helped that South Carolina (43-17) jumped early on Clemson starter David Haselden. Joey Pankake tripled on the second pitch of the game and scored on an Evan Marzilli sacrifice fly. Pankake barely was able to slide under the tag after Jay Baum made a good throw to the plate.

Christian Walker walked and moved to third on what was a potential inning-ending double play ball. Jon McGibbon fielded LB Dantzler's ball at first and stepped on the bag for an out, but his throw to second hit Walker in the shoulder and bounced into left field, allowing Walker to move up.

Adam Matthews, the tournament MVP, then singled to left. Connor Bright followed with a double to score Matthews to end's Haselden's day.

"(Haselden) had some tough things happen in the first inning," Clemson coach Jack Leggett said. "He had that close play at the plate that I thought could have gone the other way. Then he got a double play ball that could have gotten us out of the inning, but the ball hit the kid. They swung the bats pretty well, but I think we could have gotten out of it with one run or none."

Said Tanner: "The scouting report was he was going to throw a lot of strikes early. When (USC assistant) coach

(Chad) Holbrook went over the offensive report, he said 'Let's take some hacks early, he's going to pound the ball in zone early.' We got a few early."

That early cushion helped Montgomery get settled.

"It's always good to go out there with the lead," he said. "We had the lead the whole game so it's good to know you have a little cushion."

Tanner English opened the top of the sixth inning with a double, and he advanced to third when Baum's throw back to second ended up along the first base line. Chase Vergason singled to right to push the lead to 4-0.

Clemson (35-28) finally reached Montgomery in the sixth. Thomas Brittle doubled with one out to score Steve Wilkerson before he came around to score on a RBI groundout by Phil Pohl.

But Montgomery struck out Baum to end the threat.

The Tigers had not faced Montgomery in the previous four games.

"I thought he threw well today," Pohl said. "He was hitting his spots. My first two at-bats, he was really working the outside half, and he gave me some trouble with that. He got some ground balls and fly balls, and they played great defense behind him."

Jonathan Meyer pitched the final 81/3 innings for Clemson and scattered seven hits to give the Tigers a chance, but it wasn't enough.

Kieboom's RBI single in the ninth made it a one-run game, but Webb induced a fly out from Felder to end the game.

"We probably can't play any better," Tanner said. "We put a complete game on the field today with defense and great pitching and enough runs to hold up."

BOX SCORE: USC vs. Clemson

-----

Full NCAA Tournament bracket

© 2012 The State Media Co. and wire service sources. All Rights Reserved. gogamecocks.com

#### The Post and Courier

- Home
- >
- postandcourier.com
- >
- Sports

#### Holmes almost throws USC's seventh ever no-hitter

- BY TRAVIS SAWCHIK AND DARRYL SLATER tsawchik@postandcourier.com and dslater@postandcourier.com
- Posted: Saturday, June 2, 2012 12:24 a.m.
- Text size: A A A
- •
- <u>Tweet</u>
- •
- Email
- Print

COLUMBIA — In South Carolina's 7-0 win over Manhattan on Friday, starting pitcher Colby Holmes almost accomplished something that no USC pitcher had done since 1975 — a no-hitter. He allowed his first hit with two outs in the eighth inning.

"I've never thrown one, but I wasn't really thinking about it," Holmes said.

USC still hasn't had a no-hitter since 1975, when the Gamecocks had no-hitters on back-to-back days — Tim Lewis against Old Dominion on March 25 and Ray Lavigne against George Mason on March 26. USC also had a no-hitter in 1967, 1949, 1932 and 1914.

Earlier this season, the Gamecocks came within one out of their first ever combined no-hitter. On Feb. 24 against Elon, Patrick Sullivan allowed a solo home run two outs in the ninth inning. USC won 8-1.

#### Waiting game

Clemson coach Jack Leggett said he had not made a decision on which pitcher he will start in today's second game, following his team's 11-3 win over Coastal Carolina on Friday.

Leggett said the decision would be match-up dependent choice between either Dominic Leone or freshman Daniel Gossett, both are right-handed pitchers. Leggett said Leone's poor start earlier this year in Columbia, when Leone allowed six runs in 21/3 innings, will be factored into the decision.

#### Shaffer's other talent

Some analysts have questioned whether Richie Shaffer will be able to stick at third base at the pro level. Shaffer did his best to quiet those doubts Friday, just days before the beginning of the Major League Baseball draft on Monday.

The junior made three excellent defense plays where he ranged to both his left and right and completed the plays with strong, accurate throws across the infield. After struggling with the conversation from first base to third base this season, Shaffer has made steady strides defensively.

Mostly due to Shaffer's powerful bat, Baseball America projects him to go 19th overall to the St. Louis Cardinals in the draft. Shaffer is the only player in the Columbia Regional expected to be taken the first round.

#### He said it

Coastal Carolina coach Gary Gilmore again lamented the loss of ace Josh Conway after the game. Conway sustained a torn elbow ligament last month. Prior to the injury he projected as an early-round pick. Since that time Gilmore has had to cobble together a pitching staff. "We probably have the worst starting pitching of the 64 teams in the (NCAA) field," Gilmore said.

# There Are Comments. Add Yours.



Monday, Jun 4, 2012

Posted on Sat, Jun. 02, 2012

# A little extra drama: Gamecocks topple Tigers in 12

#### **USC** rallies twice to defeat rival Clemson

By CHRIS DEARING Special to The State

In a game that featured so many momentum swings that participants from both sides had trouble putting it into words, South Carolina's LB Dantzler delivered the final dagger.

Dantzler drilled a one-out single to deep right in the 12th inning to give the top-seeded Gamecocks a 5-4 victory against No. 2 seed Clemson on Saturday evening at Carolina Stadium. The win keeps USC undefeated and in control of the Columbia regional.

"There was just so much that happened in that game," USC coach Ray Tanner said. "It was just a tremendous college baseball game between two teams that didn't want to give in or give up. It was a battle all day long."

The victory extends the Gamecocks' postseason winning streak to 18 games and home winning streak in regional or Super Regional play to 24 games. It's also the fifth straight USC victory over Clemson in postseason play, dating back to the 2002 College World Series.

South Carolina (42-17) is in the driver's seat, and Clemson will have to beat USC twice on its home field to advance to next weekend's Super Regional. The Tigers eliminated Coastal Carolina 5-3 on Sunday.

If the Gamecocks lose today, there will be a winner-take-all game Monday night.

Joey Pankake started the winning rally with a single off Clemson reliever Kevin Brady. After Evan Marzilli failed to get his first bunt attempt down, Tanner took the bunt off and called for a hit-and-run. Marzilli executed it perfectly with a single to center that put runners on the corners with no outs.

After a fly out to short right that wasn't deep enough to score Pankake, Dantzler ripped a shot to the warning track, over the head of Clemson right fielder Brad Felder.

"When (Brady) struck me out earlier in the tenth inning, he threw me all fastballs. So I knew he was going to come after me with fastballs, so that is what I was looking for," Dantzler said. "He threw one up, and I was able to put a good swing on it. Rounding first base, it was just an unbelievable feeling."

Both teams had opportunities to seize control before extra innings, but great defensive efforts held the game in check.

The Gamecocks trailed by two runs entering the bottom of the eighth before rallying and having a chance to win in the ninth. Clemson pushed three runs across against USC starter Michael Roth in the seventh inning, erasing a 2-0 South Carolina lead that the Gamecocks had held since Adam Matthews' two-run home run in the fourth off Clemson starter Daniel Gossett.

The Matthews home run was the only mistake the freshman made. Gossett pitched seven strong innings, holding USC to two runs on four hits with three walks and eight strikeouts.

"I felt like my stuff was working, so I was just trying to pitch the way I know how to," Gossett said.

The Tigers (34-27) solved Roth in the seventh.

Two singles led off the inning before Roth got the lead runner at third on a sacrifice bunt attempt. Steve Wilkerson doubled to left to trim the lead to 2-1. Thomas Brittle followed with a RBI single to left to tie the score with one out.

South Carolina had a chance to get out of the frame without more damage when Phil Pohl grounded to Vergason at second. He got the force out at second, but Pankake's relay to first for the double play was high and pulled Christian

Walker off the bag. That allowed Wilkerson to score the go-ahead run.

Felder saved a USC run in the bottom half of the seventh when he made a running, falling down catch of a Pankake drive to the warning track.

The senior then hit a monster home run off of Matt Price in the eighth inning to stake the Tigers to the two-run lead. Price left a slider up and over the plate that Felder hit out of the stadium and over the buses that lined Williams Street.

USC scratched back with one in the eighth on Walker's double that scored Marzilli.

In the ninth, USC had the bottom of the order due up. Kyle Martin started the rally with a pinch-hit single, and Chase Vergason walked. Dante Rosenberg advanced the runners with a sacrifice bunt before Pankake singled to center to score pinch-runner TJ Costen. But Thomas Brittle was able to throw Vergason out at the plate. The throw was up the line and Vergason tried to slide around the initial swipe tag of catcher Spencer Kieboom, but he missed the plate. Kieboom scrambled back and tagged Vergason before he could reach home.

"There were a lot of good plays," Clemson coach Jack Leggett said. "We had a lot of big pitches and some opportunities and big hits but that was a big play by Brittle to come hard and get the ball. (Vergason) slid behind and Kieboom had the presence to come back and tag him."

Evan Beal pitched the final 1 1/3 innings to earn the victory. He came in with two outs in the 11th and got a fielder's choice grounder to get out of the frame before working a perfect 12th inning to improve to 4-4. Brady took the loss to fall to 1-3.

BOX SCORE: USC vs. Clemson

© 2012 The State Media Co. and wire service sources. All Rights Reserved. gogamecocks.com



Friday, Jun 1, 2012

Posted on Thu, May. 31, 2012

# Dante's turn: Rosenberg gets chance to shine

By PATRICK OBLEY pobley@thestate.com

The names change, but the USC baseball battle cry remains the same:

#### #WinAnyway

Freshman catcher Grayson Greiner was the latest to espouse the mantra after being felled by a torn lateral meniscus in his left knee. He suffered the injury Wednesday afternoon and underwent successful surgery to shave the damaged cartilage on Thursday.

The shaving option allows Greiner to return from the injury much quicker than an actual repair, but in either case, he likely won't be back behind the plate for the remainder of the postseason.

"If we're fortunate enough to advance, he will probably be activated next weekend," USC coach Ray Tanner said. "Will he be able to catch? Unlikely. His prognosis is rehab (today) and you can go as you can tolerate the pain."

Greiner took to Twitter not long after sustaining the injury:

looks like I'll be watching from the side this weekend, 100% faith in my teammates and coaches #WinAnyway

He returned Thursday morning to state the surgery went better than expected. That's when teammate Colby Holmes picked up the battle cry and added a new one:

#### #indantewetrust

Dante Rosenberg, a junior who started 15 games at catcher after missing most of last season with a back injury, will get the lion's share of playing time behind the plate.

"He is confident in his abilities," Tanner said. "I think we were 11-4 in games he was the starting catcher.

"He didn't have the offensive potential that Grayson had going in, but certainly he's a defensive guy. He's been pretty good back there as well."

Rosenberg also received a thumbs-up from Kyle Forbes, who was his position coach during his two years at Palm Beach Community College.

"He's an outstanding catch-and-throw guy," said Forbes, who took over as head coach at Palm Beach in 2010. "What he improved on the most while he was here was hitting. ... He didn't have big numbers, but he got the knocks when you needed it. He got hits with two outs and guys on second."

Forbes said Rosenberg's biggest asset was his willingness to do the one thing many catchers abhor.

"Blocking balls in the dirt is a thankless job, but it's important," Forbes said.

Rosenberg routinely reminded Forbes when it was time to perform blocking drills, a rarity.

"He'd always say, 'Forbesy, we've gotta block balls, let's go,' "Forbes said with a laugh. "Getting hit by a baseball is not a fun activity, but he ate it up."

It is a good thing he enjoys the work, for the Gamecocks are now thin at the position for the remainder of the postseason. Second baseman Erik Payne could be the last line of defense if Rosenberg goes down.

1 of 2 6/1/12 11:02 AM

Greiner, while he could be capable of returning in some form of pinch-hitter or designated hitter capacity, likely is finished as a catcher for the rest of the Gamecocks' playoff run.

Dr. David Geier, director of sports medicine at the Medical University of South Carolina, said if Greiner's surgery involved shaving the damaged cartilage rather than stitching it back together, the recovery time is shortened, but not enough to allow a rapid return to the deep knee-bending activity required of catchers.

"In general after a surgery, you have to wait to get the motion back after swelling goes down and the strength comes back," Geier said. "You can rehab like crazy, but there's only so fast you can go. The deep knee bending of catching is really difficult. Regardless of surgery, it would be difficult."

Geier said, while not knowing the specific details of Greiner's injury, the general rule is that it takes a minimum of three to four weeks before being able to squat or bat without significant pain. He pointed to Chipper Jones' meniscus tear, which took nearly a month of recovery .

"And," Geier added, "he struggled when he came back."

The type of tear Greiner sustained is known as a "bucket handle tear," which often is repairable via stitches. Most other kinds of meniscus tears are not repairable and shaving is the only option.

If the tear could have been repaired instead of shaved, Greiner likely would have been unavailable in any capacity for the remainder of the postseason. But a repair would have offered a longer-term solution and would have saved all the cartilage. Shaving removes cartilage that might be needed in time as wear gradually grinds it away.

"That was surprising," Geier said. "Usually (bucket handle) tears are repairable, so it was a freak injury."

In any case, it also is in the past. As his Twitter account attests, Greiner has moved on:

surgery went better than expected! resting up and ready to get to work soon #determination

© 2012 The State Media Co. and wire service sources. All Rights Reserved. gogamecocks.com

2 of 2 6/1/12 11:02 AM

Scout.com: Print This Story 6/4/12 9:46 AM

#### **Scout.com** > South Carolina



# Carolina tops Manhattan 7-0

Story URL: http://southcarolina.scout.com/2/1191366.html

David Porter Jun 1, 2012

GamecockAnthem.com

Taylor Sewitt and Colby Holmes each put on a pitching clinic Friday evening in the first round game of the Columbia Regional. In the end Holmes was the better pitcher and Carolina was the better team as they took a 7-0 victory against Manhattan. The win sets up a rivalry meeting with Clemson Saturday afternoon.

The feel-good story coming into the Columbia Regional was Taylor Sewitt's performance in the MAAC Tournament, leading his Manhattan team to the MAAC Championship and an NCAA Tournament berth. Despite throwing over 250 pitches in the tournament, first year Jaspers coach Jim Duffy decided to ride the horse that got them there in the first game of the Columbia Regional against South Carolina.

The decision nearly paid off.

"Taylor came out and did a good job and threw strikes," Duffy said. "He kept the South Carolina batters at bay and off-balance. The problem is their guy, (Colby) Holmes, matched him. I think if we got Taylor a couple of runs early, the game could've been different."

Sewitt was phenomenal with a fastball that topped out at 82 MPH and change-up that came in as low as 61 MPH, but he had Carolina hitters off-balance all evening. Sewitt carried a no-hitter into the sixth before a Joey Pankake double to the gap in left-center broke it up.

"It was on my mind," Sewitt said of the no-hit attempt. "I knew about it, but I wasn't focusing on throwing a no-hitter. I just tried to put up zeroes as long as I could and keep my team in the game."

Unfortunately for Sewitt and the Jaspers, South Carolina starter Colby Holmes was even better. Holmes nearly pitched the first no-hitter since 1975 for South Carolina, giving up a two-out hit to Joe Rock in the eighth inning to break it up. The Gamecock offense exploded for seven runs in the late innings to give it a 7-0 win to advance to the winner's bracket game. Carolina improved to 41-17 and extended its record NCAA win streak to 17 games. Manhattan falls to 33-26.

"What happened out there tonight was exactly what I anticipated," Carolina head coach Ray Tanner said. "We had some time to get some practices in and we kept trying to make them understand what Sewitt was all about. He was as good as advertised. We finally got some runners on there and then he got two outs and it didn't look good. Adam came through with a big hit for us. Colby Holmes was fantastic as well and we needed him to be that good."

In that sixth inning that the Gamecocks finally got to Sewitt, Pankake's double was followed by an Evan Marzilli single. Christian Walker walked to load the bases with no outs, but Sewitt appeared to look like he was going to get out of it. He got LB Dantzler to pop up to the catcher, pinch-hitter Michael Roth went down looking, but Adam Matthews would not let the inning slip away. Matthews sent a 3-1 fastball through the hole on the left side of the infield, scoring Pankake and Marzilli. Tanner English followed that with a triple off the glove of right fielder Joe Rock, giving Carolina a 4-0 lead after six. Sewitt would leave after the inning, replaced by Mike Giordano.

"I figured he was going to come at me," Matthews said. "He threw me a 2-0 fastball right down the middle and then threw a slider away for ball three. I knew he was going to come at me."

Carolina would strike for three more in the eighth. Walker led off the inning with a homerun to left and Matthews would drive in his third run of the game for the 6-0 lead. Vergason followed with an RBI double for the final margin.

Scout.com: Print This Story 6/4/12 9:46 AM

Even with the late breakout of runs for Carolina and Sewitt's performance, the story of the day was Holmes. The only thing that could stop Holmes was the weather delay of that halted the game for 1:24 in the bottom of the eighth.

"I knew Manhattan was a good team," Holmes said. "I had my slider and fastball working. I was getting ahead with my fastball and getting them out with the slider. Everything was feeling great tonight."

Holmes finished the night going eight innings, giving up just the one hit, no walks, one hit batter, and had a career-high nine strikeouts to improve to 7-1 on the year. That followed a dismal performance in last week's SEC Tournament against Florida.

"It was great to come out the gate and be effective and be on top of my game," Holmes said. "The outing in Hoover (SEC Tournament) was disappointing, but coming out and doing what I did put the confidence back in me."

Matthews led the Gamecock offense, going 2-for-4 with three RBI, English was 1-for-4 with two RBI, and Walker and Vergason each drove in one run. Nick Camastro was 1-for-4 and Rock was 1-for-3 for Manhattan. Sewitt lost for just the second time this season, falling to 11-2.

With the win, Carolina moves on to face Clemson at 4:00 Saturday afternoon. Clemson defeated Coastal 11-3 in the Friday's first game.

"Every baseball fan in the state of South Carolina is going to get what they want," Walker said. "They're a good team and want to win and take us down."

While the atmosphere will be electric, the teams will have to try and settle down and play the game.

"You have to approach it that they won the first game and we won our first game, let's go play," Tanner said. "But who are we kidding? It's big. It's a rivalry situation. It's more than just the second of the NCAA. It's Clemson. We're playing Clemson. It is what it is, but I think it's great. Coach Leggett and I talked a little last night. We like this. Whether I get beat or he gets beat, if you said we can play a seven-game set, we would enjoy that. Now we wouldn't enjoy all of this (media attention), but we would enjoy that. There's been a time or two along the way when emotions got in the way, but at the end of the day it's been a great rivalry, one of the best in college baseball."

Michael Roth will get the start for the Gamecocks, but Clemson coach Jack Leggett didn't name a starter following their victory.

"You feel like you give it your best shot. That's the thing. I have confidence in a lot of guys, but certainly what Michael's done in his career here, if you can line them up, that's as good as it gets. Win, lose or draw, we're sending our guy with the best mentality, the best toughness and poise. That's all you can ask."

Copyright © 2012 Scout.com and GamecockAnthem.com

Boards •

John Whittle

TheBigSpur


# **English living up to expectations**

John Whittle 6 days ago

Comments: 3

Add a comment

Expectations were high for Tanner English. A 13th round draft pick with early-round tools, the speed merchant enrolled at South Carolina in the summer and stayed in school spurning the Tampa Bay Rays.



Freshman Tanner English is second on the team with a .309 batting average and has played in every game this year

English was ranked as the No. 50 player in the country coming out of high school and was far too talented to take a backseat, even though the Gamecocks were set to return three starters in the outfield. Head coach Ray Tanner said early in the fall that English would play and play a lot.

It was much easier to keep English on the field every game this season after the departure of Jake Williams, but the freshman has earned every start by performing at a high level every game out.

Expectations were high for English and, in a lot of ways, he's exceeded them.

"Playing in the SEC is tough to play in and be successful," English said. "I definitely have a lot of things to work on, but from a freshman year standpoint, I think I've helped the team out here and there. That's what I wanted to do and I'm kind of proud about that."

He should be.

English was named to the Freshman All-SEC team by the league coaches on Tuesday and for good reason. The Murrells Inlet native enters the NCAA Tournament with a .309 batting average, which is good for second on the team. He has five outfield assists and has played in every game starting 56 of the 57.

There are, however, areas for English to improve. Tanner said during fall practice that English would likely see some time in centerfield while giving junior Evan Marzilli a few reps in left.

That plan hasn't transpired as Marzilli has just been far too good as a defensive centerfielder. English should be taking notes as it is highly likely that he's next year's starter at center with mighty big shoes to

"Evan is awesome and I've learned so much from him," English said. "The way he approaches the game, mentally, physically and behind the scenes, he's always prepared to play. He's a good role model to look up to."

Where Tanner wants to see his freshman improve is where Marzilli excels - the mental side of the game. Tanner raves about Marzilli's consistency in his day-to-day routine, be it in the weight room or on the practice field.

Tanner wants his freshman to have that consistent approach and stay even-keeled when it comes to the game.

1 of 3 6/5/12 4:22 PM



John Whittle

Inbox | My Boards ▼

My Account

respecting it and staying the same all the time."

English, still a bit sheepish talking about his game, knows he needs to mature in the way that Tanner described. The 16-year head coach with the Gamecocks talks to him almost daily about his approach to the game.

"Baseball is an emotional game. I don't want to say you want to go out there and start bawling on the field or throwing stuff," English said. "I'm just emotionally attached to the game and the team. That's fine, but you need to keep it under control. I put a lot of pressure on myself, which I probably shouldn't do. It's just a work in progress. Going out there having fun is the biggest thing."

While Tanner is talking to English about his mental approach, assistant coach **Chad Holbrook** is trying to iron out a few things with his hitting approach.

English, while hitting .309 this season, has too many swings and misses for a player of his skill set. An elite athlete in terms of his speed, English doesn't showcase that tool as often as anyone would like. He has a team-high 55 strikeouts this season compared to only 13 walks.



English earned Freshman All-SEC honors, along with two of his classmates, Grayson Greiner and Joey Pankake

While it isn't uncommon for a freshman to have a strikeout-to-walk ratio skewed in the wrong direction, 55-to-13 is far from the mark anyone wants to see.

"I think English has been really special at times," Tanner said. "When he's hitting the ball well and running the bases, making plays in the outfield, it doesn't get any better than that. That's above average - it's All-American-type status. Then he has those days where he's inconsistent and strikes out a little too much."

Through repetition and practice, consistency can be achieved.

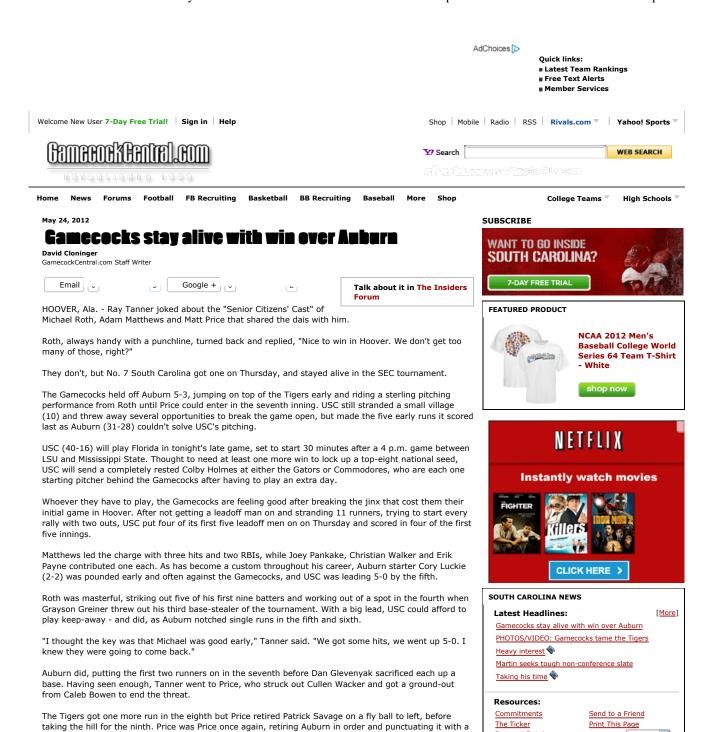
English knows that and he's off to a great start in his South Carolina career. A 5-foot-7, 160-pounder, English leads the team in multi-hit games this season with 15 and he's also 9-for-11 in stolen bases.

He'll look to continue to grow - both between the lines and between the ears - this summer with the Harwich Mariners of the Cape Cod League. He still has business in Columbia and potentially Omaha, Neb. before heading to the northeast.

"He wants to be an All-American, not a Freshman All-American - he wants to be one of the best," Tanner said. "There are days he looked like he was. Other times, there are the issues with striking out too much and he's being hard on himself. Sometimes that's part of the process. He'll grow emotionally. The ability is not an issue."

The ability is not the issue. The numbers show it and so does the play.

2 of 3 6/5/12 4:22 PM



Problems solved, for at least one day. The Gamecocks prepared to watch the rest of the Thursday evening game at their hotel before diving into another scouting report on the winner.

"I was just getting my foot down," said Matthews, who seems to have broken out of a season-long slump. "I don't want to jinx myself but I hope to keep doing that."

"I felt like I was really hitting my spots pretty well," Roth said. "I had good fastball command, and that's crucial for me."

Roth won the win-win situation, saving the Gamecocks from going 0-2 in Hoover (since he couldn't pitch them into the semifinals), and set up a good situation. USC has a rested bullpen, although if Price or Game 1 stalwart Tyler Webb are required, it would likely be for a short stint. Holmes is also ready to go, with a completely rested Forrest Koumas behind him for another game.

Another game that USC feels that it will be around to play in.

swinging strikeout of Blake Austin.

1 of 2 5/25/12 10:39 AM

Prospect Database

Font Size: 8 pt

+

Boards •



John Whittle



# Matthews peaking at the right time

John Whittle 13 days ago

Comments: 5

Add a comment

Entering the 2012 season, outfielder Adam Matthews could point to his former teammate, Scott Wingo as a senior year success story. Players with aspirations of professional baseball typically leave after their junior season to maximize their signing bonus and start the process of moving up the ranks in the minor leagues a year younger.



Senior Adam Matthews is hitting .229 this season with four doubles and four home runs

Matthews, however, chose the Wingo path of coming back for his senior year for various reasons - to earn his degree, better himself as a player, try to win another championship, and potentially improve his draft stock.

Wingo accomplished all four of those objectives. So far this season, Matthews hasn't had quite the success on the field as he had planned. It has been a season of ups and downs, but seemingly far more downs.

After a big weekend against LSU to conclude the regular season, Matthews may be primed for a big postseason. It'd be a welcome stretch of big games Matthews has been unable to put together each of the last two years.

"He seems to feel good and a little more excited," South Carolina head coach Ray Tanner said. "I think he's a little bit excited to be playing like he's playing right now. One thing I told Adam when he scuffled was he's a veteran player. He's been in this program a long time, his teammate voted him captain, and I'm going to hang with you."

Tanner has always leaned on his veterans. Even through struggles this year, Matthews has stayed in the lineup. He's kept a positive outlook throughout and has been a leader and captain even when not performing at his peak level.

"Baseball is a grind. You can find yourself struggling a little bit," Matthews said. "I've had a rough year. I've also had some times where I hit the ball hard and it is at people. That's the game of baseball."

Through all of his struggles, Matthews has tried to stay positive and let things roll off his back. He doesn't get too wrapped up in what happens each at-bat when things don't go his way.

He's not taking the game too seriously. When you start to press in baseball, struggles get worse, not better. He's kept a light-hearted approach, which has been beneficial. Tanner joked with him in prior to game two of the LSU series he wasn't putting Matthews in the two-hole of the batting order because of hit average, his success, or lack thereof, but because of the approach he has at the plate.

Seventh out of eight regulars in batting average for the season, Matthews had his best weekend at the plate so far this season against LSU. After going 0-fer in game one, like a lot of Gamecocks did, he exploded in game two and contributed in game three.

Matthews, remaining light-hearted over his struggles, joked that would accept the double after being

1 of 5 6/5/12 4:23 PM

John Whittle | Inbox | My Boards ▼ | My Account

"The coaches just continue to point out little things in my swing, whatever that might be," Matthews said. "Get your foot down early, get your hands through, don't drop your back shoulder, use the whole field, and things like that. They've been really good about keeping me positive, I guess you could say. It's helped a lot."

The coaches have remained positive with Matthews, who is hitting .229 with 17 RBIs, this season. Not everyone has been quite as supportive of the senior, who has heard the criticism of his play, not only this year but during his South Carolina.

"It gives me more drive. It gives me drive to continue to work," Matthews said. "People say you're not doing what you're capable of doing or playing SEC-caliber baseball. You have go out there, continue to play your game, and stay positive and have fun with it. At the end of the day, that's what it is - it's a game."

During the first three years of his career, Matthews started 101 games and played in an additional 23. Entering the season, he had a career batting average of .291 and knocked 19 doubles, five triples, and 14 home runs.

"I know a bunch of people would say I haven't lived up to what I'm capable of doing here and I understand that. I agree with it as much as anybody else. I have to continue to play my game and try to get better."



Matthews has started only two out of 13 games that South Carolina has played in the College World Series but this year, he's primed for a strong postseason

After hitting .290 as a part-time starter his freshman year, he hit .307 as a sophomore in 56 starts. Matthews, however, struggled down the stretch of season and was saw his playing time diminish as then-freshman **Evan Marzilli** began to emerge.

Last year, Matthews didn't play much during the stretch run of the season. A hamstring sidelined him for the bulk of SEC play and the Gamecocks went on a run with a patchwork outfield of Marzilli, Jake Williams, and Steven Neff. When future first-round draft pick Jackie Bradley Jr. was healthy, he was put back into the lineup during the College World Series.

That moved Matthews down another peg on outfield roster and it was two straight national championship runs that saw the White Knoll High School product play an integral role in getting the team there, but not so much in Omaha, Neb.

"I know what type of player I am and what I'm capable of doing. In my time here, I haven't been able to show it as much as I've wanted to," he said. "It's been frustrating, but I can't dwell on that too much. We've had a great team - two national championships doesn't get much better - but I just have to stay positive about myself and keep grinding it out."

South Carolina has played 13 games in the College World Series the past two seasons but Matthews has only started two.

This season, though, Matthews may be primed for a postseason run. Matthews was 5-for-8 in the final two games of the series against LSU with a pair of RBIs. He is moving up in the batting order instead of down. This year, as the Gamecocks enter the postseason, he's thriving and not fading.

"I don't want to say I'm geared up for a big postseason because I don't want to jinx myself," Matthews said. "I was fortunate this past weekend to have a good series and hopefully I can continue that going into

2 of 5 6/5/12 4:23 PM





Matthews' season hasn't quite gone the Wingo way thus far. Wingo thrived from the day he stepped on the field for his senior season and continued to have a big postseason.

There are still a lot of baseball games left for Matthews, though, who may be peaking just when his team needs him the most. He can finish his career the same way that Wingo did and it would only be fitting for a player who has been a model student-athlete at South Carolina.

"He's had some good days for us recently," Tanner said. "It would be nice for him to finish with a flurry here."

3 of 5 6/5/12 4:23 PM

#### **Ouick links:**

- Latest Team Rankings
- Free Text Alerts
- Member Services

Welcome New User **7-Day Free Trial!** Sign in Help

Shop Mobile Radio RSS Rivals.com ▼

Yahoo! Sports

Y? Search

WEB SEARCH

meeoek@entre

Forums Football FB Recruiting

Basketball

BB Recruiting Baseball

College Teams 7

High Schools

May 20, 2012

# latthews returns against LSU

**David Cloninger** 

GamecockCentral.com Staff Writer

Email

Google +

He's been there all season, but hasn't really been there.

He picked a great time to show up.

Basketball Recruiting Front Page

Commitment List

Recruit Search & Database

Rankings

Videos

2011 Rivals150

2012 Rivals150

Visit Dates

Offers

"I'm just happy I got three hits and contributed," senior right fielder Adam Matthews said after South Carolina's Game 2 win over LSU. "Glad I had a good game to help us out."

The Gamecocks are as well. Heading into the postseason, they need every contribution possible from every man on the roster. Matthews, one of the team's three captains, was never going to be benched because of how Ray Tanner cherishes his upperclassmen and their experience (and there wasn't a great solution on someone to take his place), but there were a lot of times this season where Matthews was an afterthought.

Disturbing and sad, really, to see a player that had always been there struggle so much. Matthews turned down a decent draft selection to come back to school, and after a hamstring injury cost him the second half of a very productive year last season, it was thought that Matthews was 100 percent healthy. A natural athlete, Matthews is the kind of player that does everything well, and his leadership couldn't be discounted.

But Matthews never got in the groove, from Day 1. Hovering around a .200 batting average all year and still looking gimpy from the pulled hamstring, Matthews' misses were holding a lot more focus than his

Maybe it was that Matthews thrust himself more into the public eye on Friday, when he was "horsing around" in the locker room and broke his nose. Maybe it was that Tanner wanted to shake up his lineup after LSU flummoxed the Gamecocks in Game 1.

Either way, Tanner approached the senior and told him he needed him to be productive, and he was going to get a chance to be.

Matthews, never one to back down from a challenge, accepted.

The senior had five hits, two RBIs and three stolen bases in the final two games of the series, also helping keep the Gamecocks afloat in the first inning of Game 2. With one run already in and the bases full of

Tigers, Forrest Koumas grooved a two-out slider that Grant Dozar teed off on. The ball, looking more and more like a grand slam, lined toward right but Matthews had taken off as soon as he had heard the crack.

He stuck his glove up just before the bullpen fence and snared the liner for a troublesome, but still counted, out. Then he helped win a game that the Gamecocks had to have with an insurance run, although he may have been gypped out of two insurance runs.

Matthews seemed to have hit a two-run homer in Game 2, one that hit the railing and came back in. Replays (which can't be used in college baseball to reverse a call) showed the ball hitting and coming back in, but the umpires never wavered from their decision and awarded Matthews an RBI double.

"The double, I hit it well, I really didn't see it kick off the wall or kick off the pole, whichever it was," Matthews said, taking the high road. "But he ruled it a double, so that's what we'll go with. We still got that run, it was the winning run. The way I'm playing this year, I'll take a double."

Butterfly bandage across the bridge of his nose, Matthews didn't mind that much. At least he got an RBI hit, and perhaps is reversing the trend of his first three years - as the season progressed, a strong Matthews got progressively weaker.

This season, after fighting to return to form all year, Matthews seems to be getting stronger. His average has risen to .223 and it's a good bet that he'll continue to hit second in the order during USC's stay at the SEC tournament.

SUBSCRIBE



**FEATURED PRODUCT South Carolina Gamecocks Ladies** Study Hall Long Sleeve Cardigan - Ash shop now

AdChoices



SOUTH CAROLINA NEWS

[More]

The Good, The Bad and the Ugly: LSU

Matthews returns against LSU

SEC tournament pairings

Diamond Extra: Work to do in Hoover

USC falls to LSU, still wins SEC East

Resources:

**Schedule** Roster Scores

Send to a Friend Print This Page

IIT kald bisa bagasa kha asaan Massisa bigkina in kha kasa bala III Tanasa anid IIIMassisa ak bigkina khasa

I told him before the game, four emitting in the two-noie, framer said. Four emot mitting there because of your veteran-ness, and I need a guy to be a leader up at the top to make some things happen and we're going to try to run a little bit if we can.'

"He had fun with it, he really did a nice job. He helped us win that game."

\* Gamecock Central has provided the most in-depth coverage of Gamecock sports and recruiting since 1998! Give our service a try with our special 7-Day FREE TRIAL!

Follow @GamecockCentral on Twitter, become a fan on Facebook Like 12k

Rivals.com is your source for: College Football | Football Recruiting | College Basketball | Basketball Recruiting | College Baseball | High School | College Merchandise |
Site-specific editorial/photos ©2012 GamecockCentral.com. All rights reserved. This website is an officially and independently operated source of news and information not affiliated with any school or team.

About | Advertise with Us | Contact | Privacy Policy | About our Ads | Terms of Service | Copyright/IP policy | Yahoo! News Network

Statistical information ?2007 STATS LLC All Rights Reserved.

High Schools 5

AdChoices

#### **Ouick links:**

- Latest Team Rankings
- Free Text Alerts
- Member Services

Welcome New User 7-Day Free Trial! Sign in Help

Shop Mobile Radio RSS Rivals.com

Yahoo! Sports

WEB SEARCH

B 3 T A 3 L 1 3 H B D 1 2 2 3

May 17, 2012

News

### **Beal rises into setup role**

#### David Cloninger

GamecockCentral.com Staff Writer



Talk about it in The Insiders Forum

One factor that has kept South Carolina in position for big winning over the past three years has been its consistency. There are certain ways and certain approaches for the season, and the Gamecocks have tried to repeat or mimic what has worked as closely as possible.

Forums Football FB Recruiting Basketball BB Recruiting Baseball More Shop

Part of that has been finding the most effective reliever to bridge the gap between starter and closer. There are several options, but as the season has progressed, the Gamecocks have settled on one setup man before Matt Price can enter the game, just as they leaned so heavily on sidearm specialist John Taylor last season.

It's only coincidence that this one happens to also wear No. 14.

"I don't really feel any pressure for that, if anybody takes note of it," freshman Evan Beal said. "I don't think any other fans are focusing on it too hard."

But many are focusing on his arm, which has gotten stronger and more effective throughout the year, and just may be the biggest piece to success as the Gamecocks prepare for another postseason.

Brought to USC as a live arm who could challenge for a starting role right away, the former eighth-round draft pick initially struggled in limited appearances and never settled into a starting, one-out relief or long relief role. A re-concentration on "dry throws" - working on his mound mechanics without releasing the ball - helped him refine his arsenal and quickly improve.

Beal's appearances suddenly went from an out here or there to three or four innings at a time. Five of his last seven outings have been for at least three innings, culminating in a four-inning stint at Georgia last week, and while Beal has given up his share of hits, only four runners in those last seven outings have crossed the plate.

In a season where USC has dealt with injuries to starters and short appearances from the stop-gaps, Beal has come on as one of the most reliable pitchers to get the Gamecocks through the middle innings until they can arrive at their most comfortable spot - Price jogging in from the bullpen. With a slider made

stronger by the teachings of pitching coach Jerry Meyers, a curveball that he can use as a third-strike pitch and three other pitches, Beal has quietly constructed a 1.80 ERA over his last seven appearances with 16 strikeouts and one win.

"The way things have panned out, I get the feeling that coach trusts my stuff and it's good enough coming out of the pen, like the bite I'm getting on my breaking stuff," Beal said. "As of now, yeah, I expect (the long-relief call), because of where my stuff is at this point of the season."

It didn't come easy. Like every pitcher who has ever toed the rubber, Beal wants to start. Even the great closers have wanted to be on the hill at the beginning of the game and not the end, and the tall freshman was no exception.

Like all of the newcomers this year, Beal knew that spots were limited. USC was returning three weekend pitchers and shuttling Price to the starting rotation, leaving the midweek spots open, but with veterans already bidding for those. Beal started one game, at Vanderbilt on March 31 due to an emergency, but was otherwise stuck in neutral in the bullpen.

"It is a little frustrating, but you've got to be ready for the spot you're given, because there are guys on the bench that aren't getting a shot to throw as a starter or out of the pen," Beal said. "I've got to take my time when I get it and make the most of it."

It was either pout and not take part, or try and make it so that he couldn't be ignored. Beal chose the

#### **SUBSCRIBE**



College Teams <sup>™</sup>



AdChoices



second option and went to discuss what he could do with Meyers.

Meyers, a believer in the slider, worked with Beal to perfect it and the two went through several dry sessions on the mound, concentrating strictly on windup, grip and release point. The slider and curve began dipping more, mixing well with Beal's changeup and two fastballs, and Beal began to remember those sessions when he was called during a game.

"I was just working too fast, or too slow," he said. "I try to maintain the same routine."

The pitches began biting, the outs began mounting and Beal's stock began rising. He kept delivering as the Gamecocks kept calling, and the fun was back in the game.

"Pitchers kind of act like pitchers - I really don't know how to explain it," said his roommate, Joey Pankake. "He's got a little more pep in his step. He's been a little more bouncy, and he moves around a little bit anyways. He's always had a little energy, but I guess now there's a little more."

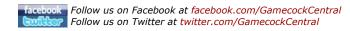
Beal is likely to be in action tonight as No. 9 LSU visits with the SEC regular-season championship and probably a top-eight national seed on the line. While a freshman, Beal is no stranger to lengthy postseasons, helping pitch his team to a state runner-up finish in July of last year (Virginia high-school seasons start much later than South Carolina's due to weather).

That mood and mentality has already seeped through the clubhouse. USC has been lights-out in the postseason the past two years, and even with several new faces in place and contributing, feels no need that that should change.

Beal knows what's expected and plans to keep doing it.

"It's pretty cool, actually, that coach trusts me to do that," Beal said. "I feel confident in the spot they're pitching me in. Everybody's kind of really relaxed at this point because they've been here before."

Give GamecockCentral.com a try with our 7-Day FREE Trial: http://sub.gamecockcentral.com



Rivals.com is your source for: College Football | Football Recruiting | College Basketball | Basketball Recruiting | College Basketball | High School | College Merchandise |
Site-specific editorial/photos ©2012 GamecockCentral.com. All rights reserved. This website is an officially and independently operated source of news and information not affiliated with any school or team.

About | Advertise with Us | Contact | Privacy Policy | About our Ads | Terms of Service | Copyright/IP policy | Yahoo! News Network

Statistical information ?2007 STATS LLC All Rights Reserved.



Friday, May 11, 2012

Posted on Thu, May. 10, 2012

# Webb works his way into important role

### Junior left-hander has become an indispensable member of bullpen

By NEIL WHITE <a href="mailto:nwhite@thestate.com">nwhite@thestate.com</a>

Tyler Webb gave a sneak preview of what he would mean to the South Carolina baseball team this season with his one appearance in the 2011 College World Series.

By throwing 2 1/3 scoreless innings of relief against Florida in Game 1 of the championship series, he helped the Gamecocks stay close until they could pull out a 2-1 win in 11 innings.

The junior left-hander has spent nearly all of this season doing the same thing. Tied for second in the SEC with 26 relief appearances, Webb has a 4-0 record with a 1.82 ERA and two saves. The one-time starting pitcher credits the performance in Omaha against the Gators with helping convince him that he could be effective coming out of the bullpen.

"It was a great atmosphere and a great opportunity, and I just wanted to make the most of it," Webb said. "Once I had a good outing on that big stage against a team as good as Florida, it gave me a lot of confidence coming back this year. It showed me that I could handle the situations coming out of the bullpen."

Along with junior right-hander Matt Price, who is back in the bullpen as the team's closer, Webb gives USC a couple of prime-time arms late in games. USC coach Ray Tanner said he feels comfortable going to either side of his one-two punch when the game's on the line.

"He's got some experience and he has improved a lot. Although he doesn't get nearly the attention of a Matt Price, he figures into what we think are games with situations to be decided," Tanner said. "We treat him a lot like we treat Matt. We try to have Tyler ready to go as well as Matt. That gives us the left-hander and the right-hander."

In 34 2/3 innings, the 6-foot-6 Webb has allowed 27 hits and eight walks while striking out 35. Opponents are batting .206 against him.

"He's around the strike zone. He comes right at you," Tanner said. "He's very composed and poised when he goes out there. If he's able to locate, he's usually very effective."

Although Webb began his first two seasons in the starting rotation — he started seven games as a freshman and five as sophomore — his inconsistency got him moved to the bullpen both years. This season, he has made the adjustment to being a full-time reliever.

"It wasn't really that tough from a physical standpoint. It was more of a mental thing in getting prepared," Webb said. "I wasn't saying, 'All right, I've got to go out there and throw five innings so let me pace myself.' Out of the bullpen, it's more like, 'All right, this is all I've got and I'm going to throw as long as I can with it. Once I'm done, they can go to the next guy.'"

But he still had to make concessions in taking care of his arm on a daily basis. He pitched all three games of the weekend series against Clemson, Kentucky and Mississippi State.

"As a starter, the day after (you pitch) you get to flush (your start)," he said. "As a reliever, after the game is over, you get your cardio (work) in and get your arm as fresh as it can be for the next day. It makes for a longer night, but it's necessary to be 100 percent for the next day."

Webb said he likes starting, but he's content to help the team where the need is greater. The soft-spoken Webb, who is from Nassawadox, Va., hit a rough patch last season when he struggled with arm soreness and also had to deal with being called "soft" by Clemson's Will Lamb.

But he found a way to set aside the criticism and kept working to get better, even if it meant pitching out of the bullpen.

"I definitely cared. I knew the guy pretty well. Once things were said and the series was over, there was really no need to keep thinking about it or let it bother me or make it out to be a big deal," Webb said. "We won the series and that was great. I put it behind me. If I ever needed a little extra motivation, that (comment) was always in the back of my mind."

Webb could have left the program as a draft-eligible sophomore last summer when he was drafted in the 48th round by the Cincinnati Reds. But it made more sense to come back and build on his collegiate career.

"Everybody's goal is to get drafted and see how far a professional career can take you. I just came into this year trying to contribute as much as I can to the team and to the (pitching) staff," he said. "If I have a good year, it sets me up pretty well for the draft and that will pretty much take care of itself."

With the Gamecocks (37-12, 16-8 SEC) ranked fourth in the nation and in first place in the SEC, Webb has hopes of another title run. He came in with the same class as Christian Walker and Evan Marzilli and would love to see their success continue after winning the CWS at both Rosenblatt Stadium and TD Ameritrade Park.

"It's almost like a dream," Webb said. "You can't really believe we did that. It's a great memory and a great group of guys to do that with. This year, we're going to try our best to make it to the postseason and see what happens."

© 2012 The State Media Co. and wire service sources. All Rights Reserved. gogamecocks.com



Wednesday, May 9, 2012

Posted on Tue, May. 08, 2012

# Freshmen, veterans have meshed into elite unit

By NEIL WHITE <a href="mailto:nwhite@thestate.com">nwhite@thestate.com</a>

South Carolina's two-time defending national champions have won 13 of their past 14 SEC games, and have done so while starting three freshmen in their regular lineup and one more in the weekend rotation.

As the season has progressed, the freshmen, led by catcher Grayson Greiner, left-fielder Tanner English, shortstop Joey Pankake and left-hander Jordan Montgomery, not only haveadjusted to the rigors of playing at the highest level of college baseball, they've excelled at times.

Forty-eight games into the season — and with 36 wins and a 16-8 first place conference record under their belts — the freshmen no longer look like newcomers.

"We've played so many games and had to adjust to the SEC level of play and the speed of play. At this point, we can't be considered freshmen any more. We're just players now," Greiner said. "We're trying to have fun out here. We came in all together and tried to mesh with the older guys and have the most successful team that we can. We've stepped into some key positions and held our own."

Greiner, for instance, caught all 28 innings in fourth-ranked USC's weekend series victory at Arkansas, throwing out five runners attempting to steal. He also drilled a two-run homer in Friday night's comeback victory. On the season, he's hitting .261 — including a team-high .301 mark in SEC play — with six homers and 31 RBIs, a pair of figures that rank third overall on the team.

"I feel like I've made steps each day to get a little bit better. I started off pretty slow, and I was pretty frustrated," Greiner said. "The game was getting to me a little bit, but now I feel much more comfortable every day. I'm just out here trying to do the best I can."

English agrees. The speedy outfielder is hitting .306, the second-best average among starters, with 34 runs scored and a team-best eight stolen bases. Although he has struck out a team-high 44 times, he has done a solid job defensively tracking down fly balls and making strong throws.

"It always feels good to play good," English said. "Baseball is a really humbling sport, and you're going to have games where you look like you don't know how to play ball. Then you're going to have games where you look like a big leaguer out there."

USC's freshmen are having fewer moments during which their inexperience shows.

"We've all been playing together for long enough now that we're really a unit," English said. "You might have felt like an outcast when you first walked in because they won two national championships before, and you know everyone is good. Now it doesn't feel like we're freshmen. It feels like we're a team."

Pankake has batted .289 with 19 RBIs, although he has struggled at times defensively with 16 errors. Montgomery has posted a 4-1 mark with a 3.98 ERA over 52 innings. Reliever Evan Beal, who has a 3-3 mark with a 3.44 ERA and five saves, and designated hitter Kyle Martin, who's hitting .345 while starting 15 games, also have played valuable roles, while other freshmen — infielder Connor Bright, outfielder T.J. Costen and pitcher Joel Seddon — have contributed in spot duty.

"They've grown, and they've matured," USC coach Ray Tanner said. "We still occasionally will make a freshman mistake, but they've never backed off of playing hard. They've always played hard, but sometimes the inexperience has gotten the best of them. They've overcome that to an extent, though, and gotten a lot more comfortable right now."

Because so many talented veterans, including second baseman Scott Wingo, third baseman Adrian Morales, catcher

Brady Thomas and pitcher John Taylor, departed after last year, the freshmen have had to not only fill significant spots in the lineup but also figure out how to blend into a team that returned a number of players with two national title rings.

"These freshmen have had to contribute, and these older guys have helped them in so many ways," Tanner said. "I see our older guys taking time with them because they want to win. They've helped the freshmen develop over the course of the season."

Those lessons are ongoing. All-American senior left-hander Michael Roth scuffled in the dugout with Beal after tempers flared during Sunday's game, a situation that Tanner called over and done with by the time the game ended.

English said the freshmen have focused on continuing USC's success rather than on individual achievements.

"I try not to think about that," English said. "Everyone is out here every day just trying hard every day to be the best that they can to help the team. That's really the No. 1 thing."

© 2012 The State Media Co. and wire service sources. All Rights Reserved. gogamecocks.com



Monday, May 7, 2012

Posted on Sun, May. 06, 2012

### Wild finish: Gamecocks frustrate Razorbacks

### USC held scoreless for six innings then erupts for 10 runs in 7th and 8th

By Logan Wilson Special to The State

After six innings of scoreless baseball, fifth-ranked South Carolina took the lead in the seventh and avoided a scare to win its sixth consecutive weekend series by defeating No. 18 Arkansas 10-7 Sunday at Baum Stadium.

The Razorbacks threatened to score in the bottom of the sixth when they loaded the bases with one out for Derrick Bleeker. Bleeker flied out to right field and Jacob Mahan tagged from third, but Adam Matthews threw out Mahan at the plate to turn a double play.

As rain started to fall in the seventh inning, Arkansas starter DJ Baxendale began to struggle after he carried a no-hitter through five innings and maintained a shutout through six.

"I thought he was outstanding for five innings," Arkansas coach Dave Van Horn said of Baxendale. "He gave up a double in the sixth, but he got out of it."

To follow gunning down a would-be go-ahead runner, Matthews hit a RBI single to score Christian Walker for the first run of the game. Later in the inning, Chase Vergason and Tanner English hit a pair of singles that scored three more runs to increase USC's lead to 4-0.

Arkansas (34-15, 12-12 SEC) made an attempt to rally in the home half of the inning and scored three runs to cut the lead to one, but when the Razorbacks sent Jake Wise home on a one-out RBI single by Mahan, USC's senior right fielder gunned down the potential game-tying run at the plate. Wise tossed his helmet in frustration and was ejected.

"We spent probably 30 or 40 minutes working on do-or-die situations in the outfield on Tuesday and it came up today and he had two plays at the plate today where he threw strikes," USC coach Ray Tanner said in reference to Matthews' throws on two sacrifice fly attempts. "They were huge plays."

Matthews has a batting average of .218 this season after hitting .264 a season ago, but he said "it felt good" to pitch into Sunday's victory with big plays.

"It has been a frustrating year at times for me, but you just have to keep grinding it out," the senior captain said. "I'm thankful that I had the opportunity today to contribute to this team in a big way."

USC (36-12, 16-8 SEC) extended its lead to 10-3 in the eighth with two-run hits from Grayson Greiner and Michael Roth, as well as another pair of one-run singles by Vergason and English.

Arkansas scored a pair of runs in the final two innings to cut the lead to 10-7, but could not get any closer to overcoming the deficit.

Forrest Koumas was effective in his second start on the mound this season for USC, but got a no-decision. He tossed 5 1/3 scoreless innings before turning the game over to closer Matt Price.

"When you look at the rest of the game, (Koumas' performance) kind of gets lost, but it didn't for me," Tanner said. "That was an impressive outing. I hoped he would be good for about 75 pitches and he was very efficient."

Despite allowing seven runs on 10 hits to the Razorbacks, Price earned his fourth win of the season.

1 of 2 5/7/12 10:07 AM

"I was missing my spots with both my fastball and slider," the junior right-hander said. "I was trying to get it over the plate and once I fell behind a couple of times, they put a good swing on it and hits led to more runs."

"I owe [Matthews and Evan Marzilli] a steak dinner for those two throws by Adam and a couple of diving catches by Evan," Price said. "It was just unreal defense out there."

USC's series victory over Arkansas is its second at Baum Stadium.

"I have tremendous respect for coach Van Horn and Arkansas. I think they're an elite team," Tanner said. "I've said before that they are a team that could end up in the World Series and win it.

"We were very fortunate this weekend. We had the crazy game where we were down 6-0 and battled back and then today, it looked like Baxendale was going to no-hit us and it ends up 10-7. I have tremendous respect for how good they are. I'm proud of our guys for going on the road and fighting to win this series. It was a big series for us."

USC will host Furman for a midweek game Wednesday and then travel to Athens, Ga., on Friday for a weekend series with the Bulldogs with the opportunity to extend their weekend series win streak to seven.

Full box score for USC-Arkansas, Game 3.

-----

### **SEC standings**

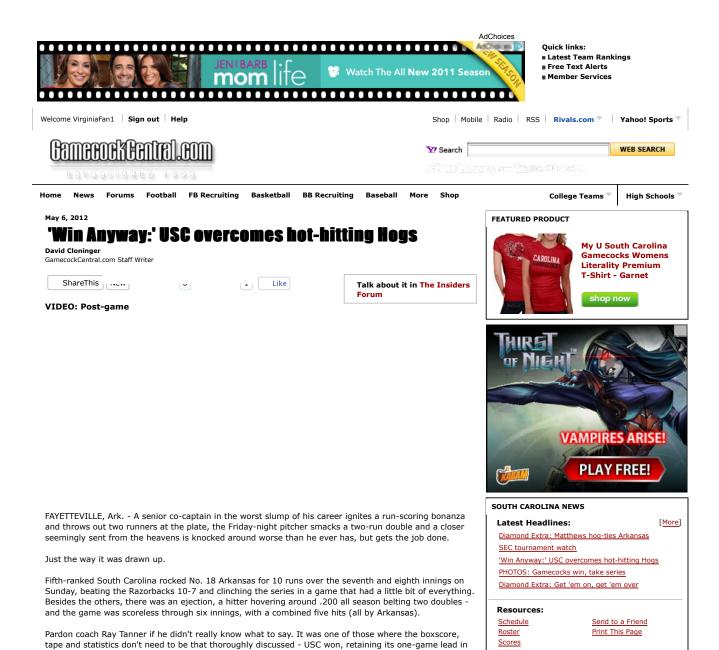
<b>Eastern Division</b>	SEC	OVERALL
South Carolina	16-8	36-12
Kentucky	15-9	37-11
Florida	14-10	35-13
Georgia	12-12	28-20
Vanderbilt	11-13	23-24
Tennessee	8-16	23-24

### Western Division SEC OVERALL

LSU	16-8	38-11
Arkansas	12-11	34-14
Miss. State	12-12	29-18
Mississippi	11-13	31-18
Auburn	10-14	25-22
Alabama	7-17	18-30

© 2012 The State Media Co. and wire service sources. All Rights Reserved. gogamecocks.com

2 of 2 5/7/12 10:07 AM



"This game never ceases to amaze me," Tanner said, staring at the Baum Stadium turf and shaking his head as if there was maybe one more runner coming to the plate. "That's a crazy thing, isn't it?"

the SEC East and tie for the overall SEC lead with LSU, and that's all that mattered

That's one word for it.

Shackled through five one-hit innings by Arkansas starter D.J. Baxendale, who was throwing his curveball and slider in his best impression of a major-leaguer, USC (36-12, 16-8 SEC) was matching it thanks to Forrest Koumas. Despite pitching for just the second time since March 31, Koumas was masterful, holding the Razorbacks (34-15, 12-12) to three hits and two walks in five innings while striking out four.

With the score still deadlocked at zero, though, USC squandered a sixth-inning leadoff double (from the light-hitting Chase Vergason, who broke up Baxendale's no-hitter) and Arkansas started solving Koumas. Jacob Mahan singled with one out and moved to third on Dominic Ficociello's single. Matt Reynolds walked to load the bags with one out and Tanner didn't hesitate, doing what he said he would do.

Closer Matt Price, no stranger to throwing long relief stints, had told Tanner that he felt good for five innings before the game. Getting an unexpected gift from Koumas, Price relieved and prepared to do what he has always done - shut 'em down.

Derrick Bleeker hit a fly ball to shallow right that looked to get a run home, but Adam Matthews, backing up on the ball, was prepared. He caught, stepped and threw in one motion - Mahan seemed to hesitate on

1 of 2 5/7/12 10:30 AM

the tag before running full-speed, the throw bounced in two steps up the line and Grayson Greiner received and tagged in one swoop.

"It's been a frustrating year for me, but you've got to keep grinding it out," Matthews said. "I just tried to keep the ball low."

The Hogs' rally squelched, USC went to work in the seventh. Christian Walker singled to start it but LB Dantzler struck out. Greiner was intentionally walked but pinch-hitter Michael Roth struck out.

With two outs and two on, Matthews stepped in. Struggling to hit all year, Matthews tried to keep his swing short and not go for the home-run cut. It paid off when he slapped a single through short to score Walker and finally dent the scoreboard.

Vergason followed with another RBI single and Tanner English punched a single over second base to plate two more. Baxendale, superhuman through six, was suddenly touchable and trailing 4-0 - with veteran fireman Price on the mound, the game was over.

Nobody told the Razorbacks that.

Price, for seemingly the first time in his career, didn't have it. Arkansas teed off on the All-American for five hits and three runs in the seventh, something that would have been worse if Matthews hadn't incredibly loaded up and thrown out Jake Wise at the plate, a play that got Wise ejected after he frustratedly slammed his helmet into the ground beside plate umpire Jeff Head.

Still, USC escaped with a 4-3 lead, and then began hammering Arkansas' relief crew. The Gamecocks batted around in the eighth, scoring six runs, keyed by a two-run single from Greiner, a two-run double from Roth and Vergason again with an RBI single. Ahead 10-3, Price again got the ball for the eighth and ninth and managed to hold on despite Arkansas scoring four more runs.

It was the most runs Price (4-3) has ever given up. He didn't walk anybody, but didn't strike out anybody and gave up seven runs on 10 hits. Tanner had Tyler Webb warming in the ninth, but stuck with Price - two diving catches from Evan Marzilli in center, combined with Matthews' heroics, helped Price get the job done, all the way up to Joey Pankake's game-ending leaping stab of Brian Anderson's line drive.

"I owe them a steak dinner," Price said of Matthews and Marzilli. "I was missing my spots with both my fastball and slider. Once I fell behind a couple of times, I had to get it over the plate and they put a good swing on it."

"I'm not sure if I've thrown two guys out at all," Matthews said. "Thank God I made some good throws."

"We spent Tuesday working on do-or-die plays from the outfield and sacrifice flies," Tanner said. "It came up today, and he has two plays at the plate."

Price got it done, USC earned its sixth straight series win and escaped from Arkansas with a one-game lead in the SEC East. The Gamecocks are right in position with six games to play, but they all said they were only going to concentrate on the next one - the same approach they've used ever since a 12-4 loss to Vanderbilt on March 31 dropped them to 2-6 in the league.

"I haven't spent much time looking at that whole deal," Tanner said. "I'm really proud of my guys for fighting out of that hole we had at the beginning of the year. It's a great feeling, and we'll try to keep the battle going."

#### Box score

Give GamecockCentral.com a try with our 7-Day FREE Trial: http://sub.gamecockcentral.com

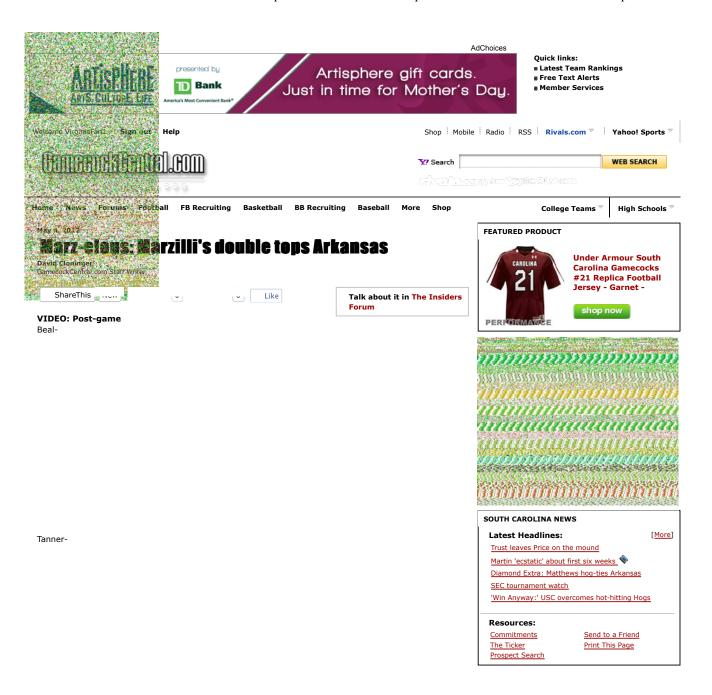


Rivals.com is your source for: College Football | Football Recruiting | College Basketball | Basketball Recruiting | College Baseball | High School | College Merchandise |
Site-specific editorial/photos ©2012 GamecockCentral.com. All rights reserved. This website is an officially and independently operated source of news and information not affiliated with any school or team

About | Advertise with Us | Contact | Privacy Policy | About our Ads | Terms of Service | Copyright/IP policy | Yahoo! News Network

Statistical information ?2007 STATS LLC All Rights Reserved.

2 of 2 5/7/12 10:30 AM



 $\label{eq:fayetteville} \textit{FAYETTEVILLE, Ark. - No one's more happy to see May than Evan Marzilli.}$ 

After a seemingly 0-for-April where Marzilli couldn't wreck a gnat's flight pattern with his swing, much less a baseball, South Carolina's junior center fielder finally saw the calendar page turn. He embraced it with a double against Davidson on Wednesday to break a five-game hitless slump, then really wrapped his arms around May on Friday.

Marzilli's 10th-inning double scored Joey Pankake and put the No. 5 Gamecocks ahead to stay in a wild 8-6 win over No. 18 Arkansas, completing a stirring rally that kept USC soaring ever higher. After Florida beat Kentucky on Friday to clinch the series, the Gamecocks were all alone in first place in the SEC East, 1 1-2 games above the Gators and Wildcats while LSU remained tied with USC for the overall SEC lead.

Be it a suddenly discovered cohesiveness among the bats, or that USC is channeling the refuse-to-lose mentality that has served it so well over the past two seasons, the Gamecocks are streaking. Friday was USC's 12th straight SEC win, a continuation of the second-longest streak in school history, and came after

1 of 3 5/7/12 10:24 AM

the Gamecocks were staring at a 6-0 deficit after the third inning.

"I was praying that April would end, hopefully get things going at the end of the season," said Marzilli, who also scored the final run of the game. "We were pretty calm (after the 6-0 deficit). Everybody's learned what Carolina baseball is about."

That's winning, battling, fighting, everything that coach Ray Tanner stresses every day. Trailing six with their ace pitcher getting knocked around worse than he has in three years, USC could have packed it in.

No way

"I'm really proud of the effort we put forth tonight," Tanner said. "It didn't look too good for us. We just kept fighting."

Michael Roth was battered for six runs in three innings, every hit finding a hole and the senior All-American giving up the most runs he has since he was a freshman. Roth, who also was graduated from USC on Friday, could only shake his head and keep trying to compete.

He found his stuff, just as Arkansas starter Ryne Stanek was losing his. After striking out four of the first six batters, Stanek started to lose steam, and USC was waiting.

The Gamecocks (35-11, 15-7 SEC) trailed 6-0 but jumped on Stanek in the fourth. Marzilli bunted his way on for a leadoff single and was followed by Christian Walker and LB Dantzler with back-to-back hits, the last which scored Marzilli. Grayson Greiner and Kyle Martin drove in runs with sacrifice flies and the Razorbacks' lead was cut in half

Roth battled through three more frames, helped by Greiner throwing out a base-stealer in the fifth and Pankake helping start a double play in the sixth. Dantzler helped get Roth off the hook by starting the top of the sixth with a single, and Greiner further helped by belting a two-run home run into the left-field seats, the first long ball Stanek has given up all year.

USC tied it up against the Hogs' bullpen when Pankake drove in a run on a sacrifice fly. From there, USC and Arkansas traded outs as the Razorbacks' Cade Lynch, Colby Suggs and Barrett Astin fought against Gamecocks freshman Evan Beal.

Beal, the rookie from Virginia, worked two scoreless innings before facing the Hogs in the ninth. USC had stranded 10 runners over four frames and the score stood 6-6, as Arkansas led off with a walk, sacrificed him to second and moved him to third on a ground-out.

Beal knew that Tanner had trusted him to keep pitching when Matt Price and Tyler Webb were ready to go. "You've just got to stay ready," Beal said. "I knew we had an open base, and a walk is better than giving up a hit there and losing the game. I was just trying to situational-pitch the best I could."

Greiner helped Beal out by saving a couple of pitches in the dirt, then Tim Carver tapped to Pankake at short. The freshman loaded up and gunned Carver out at first, sending the game to extras.

Pankake beat out a one-out single in the 10th and moved to second when Carver threw wildly to first. Marzilli wasted no time, smoking a pitch into the gap that easily scored Pankake and left the junior on second base, excitedly clapping his hands.

"I saw him throw a lot of sliders up there, so that's what I was looking for," Marzilli said. "I got a good-enough piece of it to split the gap."

Dantzler followed with a two-out walk and Greiner singled through the box, beating the throw to first as Marzilli motored around third. The relay throw was in time and Marzilli was ruled out at the plate - a sprinting protest from Tanner, who leaped in front of Marzilli, argued that catcher Jake Wise had dropped the hall

"He got blocked off, I saw the ball on the ground," Tanner said. "The great thing about that, third-base umpire Jeff Head saw it and he took over. I really didn't have to do anything except make mention."

Armed with a two-run lead, Tanner needed no script. He summoned Price from the bullpen, and USC's veteran fireman shut Arkansas down 1-2-3 in the 10th for his seventh save.

USC scored eight unanswered runs. Arkansas, after teeing off on Roth early, got two hits in the final seven innings. The Razorbacks (33-14, 11-11), fighting for their own division title, slipped four games behind LSU with eight to play.

The Gamecocks kept on winning.

"I'm not thinking about that, that's for sure," Tanner said. "We made a run, dug ourselves out. There's a lot of baseball left."

Box score

Give GamecockCentral.com a try with our 7-Day FREE Trial: http://sub.gamecockcentral.com

facebook Follow us on Facebook at facebook.com/GamecockCentral Follow us on Twitter at twitter.com/GamecockCentral

2 of 3 5/7/12 10:24 AM

Boards •



John Whittle

Inbox | My Boards ▼ | My Account

TheBigSpur

# Pankake shows some promise at short

John Whittle 34 days ago

Comments: 1

Add a comment

It was a rough beginning to the season for freshman Joey Pankake, who committed six errors his the first 10 games in a South Carolina uniform. Pressure got to him early in the season but, aside from a hiccup on Friday against Alabama, Pankake has become more comfortable in the field.



Freshman Joey Pankake has made 16 errors this season. including three on Friday night against Alabama, but the coaching staff still has confidence in him.

An Easley High School product, Pankake came to South Carolina with big shoes to fill. The players before him - Peter Mooney and Bobby Haney - were wizards with the glove. They made plays that college shortstops around the country could only field in their dreams and both left South Carolina with a championship ring on their finger.

South Carolina head coach Ray Tanner has won in recent years on pitching and defense and the gloves on his team have been especially strong up the middle of the field.

Pankake signed with the Gamecocks known more for his bat than his glove, but Tanner said following fall practice that he was very comfortable with the defense entering the 2012 season.

When play opened against VMI in mid-February, Pankake was written into the starting shortstop position, which was the first time Tanner put a freshman there to open the season since Reese Havens in 2006.

Pankake had some help this season as former South Carolina great Drew Meyer entered the dugout for his first season as an assistant coach. Meyer, who spurned the professional ranks out of high school, started 65 of 66 games at shortstop his freshman season in 2000.

Meyer knows the pressure that Pankake is under. He followed in the footsteps of Major Leaguers Adam Everett and Brian Roberts, who had a remarkable three-year run. Meyer, however, didn't have one added element that Pankake has to deal with.

"The biggest thing for him is slowing down the game," Meyer said. "When you come in here as a freshman, it's a packed house, you have a couple of championship banners to look at, and it's a lot of pressure. You speed yourself up and think you have to do more than you can."

Pankake won the competition to become the starting shortstop early in the fall. A handful of scholarship middle infielders and a smattering of walk-ons were on the roster trying to replace Mooney and second baseman Scott Wingo.

While the battle at second base is still ongoing, Pankake won the job in October and has kept it, for the most part, throughout the season. He was given a few games off just before the start of SEC play but took back the starting job in game two in the opening series against Kentucky.

Despite the fact that he gave way to freshman Connor Bright for a handful of games, the confidence of

1 of 4 6/5/12 4:25 PM

John Whittle

Inbox

My Boards ▼

My Account

"I haven't questioned whether Joey could handle the position and coach Tanner didn't either," Meyer said. "We know he's very capable. We saw it in the fall, the way he's been working out every day, we knew it was in there. It's a matter of overcoming anxiety. I didn't doubt him. He's a great player and has a good head on his shoulders."

Meyer probably has some sympathy for Pankake as the freshman year of the future first-round draft pick didn't go as well defensively as he would have liked. Meyer, who was drafted by the Texas Rangers with the No. 16 pick in 2002, committed 24 errors his first season on campus.

Meyer flashed back to the Auburn series his freshman season in which be botched two inning-ending double play balls that went right through his legs. His team was able to overcome the miscues, but Meyer said you "have to learn from it and not another ground ball got through my legs after that."



Pankake is hitting .290 this season at the plate and has a team-high 12 doubles.

Where Pankake needs to learn is in making his throws. As Meyer points out, the major of the errors at short this season, at least prior to the Alabama series, have come on throws and not in fielding the ball.

"His biggest thing has been throwing. He hasn't made too many errors with the glove," Meyer said. "He has a great arm. You see him keep throwing balls in the dirt, it's eventually like, 'Hey, let one go into the stands.' I felt like I needed to put warning signs up in the stands when I threw."

Pankake has had several low throws this season, including one on Saturday that first baseman **Christian Walker** was able to scoop to save another error. Walker, however, injured his hamstring on the play and is doubtful for tonight's game against Davidson.

"He's been somewhat inconsistent defensively," Tanner said. "I know he would tell you that I have a few too many errors, which he probably does. We're accustomed to not having a whole lot of errors in our infield, but if you look across the country, it's normal for college shortstops."

Meyer said that Pankake is "getting there" and he's done better throughout the season as he's played more innings.

Improvement has been gradual at the position but Pankake had a very forgettable game on Friday night against Alabama. He made three errors, to bring his total to 16 on the season, and two of those errors came on the exchange between his glove and hand.

Where Pankake has made improvements is, as Meyer said, is in the mental side of the game. Meyer said that there were times early in the season in which Pankake would have a bad at-bat and lose focus in the field. As Pankake has become more mature, that's happening less often.

Part of the reason it may be happening less often is because Pankake is swinging the bat so well. His batting average, which climbed above .300 for a few games, is now at .290 after 44 games.

Pankake leads the team with 12 doubles and has chipped in 18 RBIs hitting primarily in the leadoff spot over the last month. The right-handed hitter has 15 walks and 25 strikeouts this season.

"I'm happy with Joey Pankake," Tanner said. "He's a pretty good offensive player, he's been put into a tough situation, and I think he's responded well."

Meyer, who played in a much more pro-hitter era, hit .320 his freshman season with eight doubles, 11

2 of 4 6/5/12 4:25 PM





With the errors, there has been talk of moving Pankake to one of the corner infield positions next year with the arrival of a pair of highly-rated freshmen with a shortstop pedigree.

It's too early for that talk, at least for Meyer.

"I think he's capable of staying at short," Meyer said. "Anytime you bring in new guys to push guys who are here is always good. Competition is always good in camp. You never want a player to get too complacent. You want to bring in high-caliber players to help on the team and make each other better. It's good for the program."

Pankake is at short and the likelihood of that changing this season is slim. His coaches, especially one that has had to fill the same shoes as Pankake without the glow of championship trophies, believe in him. He's still trying to win over everyone else outside of the dugout.

3 of 4 6/5/12 4:25 PM

### The Post and Courier

- Home
- >
- postandcourier.com
- >
- Sports

### Little no more, South Carolina third baseman LB Dantzler enjoys big stage success

- BY DARRYL SLATER dslater@postandcourier.com
- 8 hours ago
- Text size: A A A

•

• Tweet

•

- Email
- Print



Photo by file/mct Heading into Wednesday's game, South Carolina's LB Dantzler shared the team lead with eight homers and is second with 37 RBIs.

COLUMBIA — Back when Little Brad Dantzler actually was little, he stood in the outfield at a baseball park in Winter Haven, Fla., and shagged Jim Thome's fly balls during batting practice. He roamed the outfield with Ellis Burks. He met Ken Griffey Jr. He even played catch with Bob Feller, though at the time, Dantzler just knew him as a nice old man in a Cleveland Indians shirt.

Starting when he was 11 years old, Dantzler spent three spring trainings as an Indians bat boy. He got out of school two hours early and zipped across town to the park, where major leaguers transformed from two-dimensional images on his television screen and baseball cards to guys who he ate lunch alongside in their clubhouse.

"It helped to make his psyche to where he's never been nervous, he's never been overwhelmed, never felt like he doesn't belong," said his father, who is also named Brad.

Ten years later, Dantzler found his psyche tested this spring. After spending two seasons at a junior college, he debuted as South Carolina's third baseman. He wrestled with trying to stay positive early in the season, when he ripped a maddening number of balls right at fielders. He told himself things would eventually turn in his favor — and they have.

In the previous seven games before Wednesday's home contest against Davidson, he was hitting .370 with four doubles, three home runs and seven runs batted-in — a big part of USC's current 11-game Southeastern Conference winning streak. Those seven games raised his batting average from .232 to .255. He now shares the team lead with eight homers and is second with 37 RBIs.

"It took a lot longer than I would have hoped," he said. "But now I'm getting a few hits and it's starting to feel better."

Dantzler is familiar with the ebbs and flows of hitting. A lifelong baseball player, he used to attend games with his father at Florida, where Brad was an all-Southeastern Conference first baseman in the mid-1980s. Dantzler envisioned himself playing for the Gators one day, too.

Brad and his wife, Susan, decided before their son was born in 1991 that they would call him LB, for Little Brad, to avoid confusion. Throughout his youth, he was a small, but successful, player. Then, his experience with the Indians "just cemented the fire in him for baseball," Brad said.

It wouldn't have happened if fate hadn't brought the Indians to Winter Haven in 1993, after Hurricane Andrew destroyed their new spring training park down in Homestead. Winter Haven had a vacant park because the Red Sox just bolted for Fort Myers. Years later, Brad was at a local Chamber of Commerce party and met Jerry Crabb, who oversaw the Indians' spring training. Brad asked Crabb if they had bat boy openings, and within a month, his son got one.

Still, even by high school, Dantzler's smallish physique — slighter than his current 5-11 and 205 pounds — resulted in him getting none of the SEC scholarship offers he wanted. Brad attended junior college for two years before playing at Florida, and he tried to encourage his son as he headed off for the State College of Florida (Manatee-Sarasota) — an elite junior college program.

"I knew that if he wanted to play in the SEC, he wasn't ready coming in as a freshman," Brad said. "I know because I played it. I knew this was the best thing for him. I kept saying, 'Look, what is it you really want to do? You've got to go somewhere and mature. This is what it takes to get to the next level."

Dantzler said he went to junior college thinking "I had a good chance" at earning an SEC offer, because "I always felt if you just keep working hard for something, things will work out in the end."

They did. A strong freshman season brought a USC offer. Florida expressed interest, but wanted him to play outfield, Brad said. Dantzler wanted at least a shot at playing third base.

Before Dantzler came to USC, his dad told him to always remember to "look around" and take in every moment. Brad relishes vivid memories of his college career — like being on the bottom of a pile-up during a brawl with North Carolina. Occasionally, he still slips on his 1984 SEC championship ring.

Dantzler must have listened, because he is enjoying the buzz surrounding his pet betta fish, Reptar, which he brought to Auburn late last month when his neighbor was unavailable to watch the fish. As word of the strange traveling partner hit Twitter, Dantzler smacked two homers in the series and decided to continue

keeping the fish in the dugout or bullpen at games.

He even brought Reptar — which he named after a character from the cartoon TV show "Rugrats" — into a postgame press conference during last weekend's series against Alabama. By then, "Fear the Fish" T-shirts were being sold, with a garnet betta fish at the center of the USC's black "C" logo rather than a Gamecock. Brad bought 15 of them and gave them to friends and relatives.

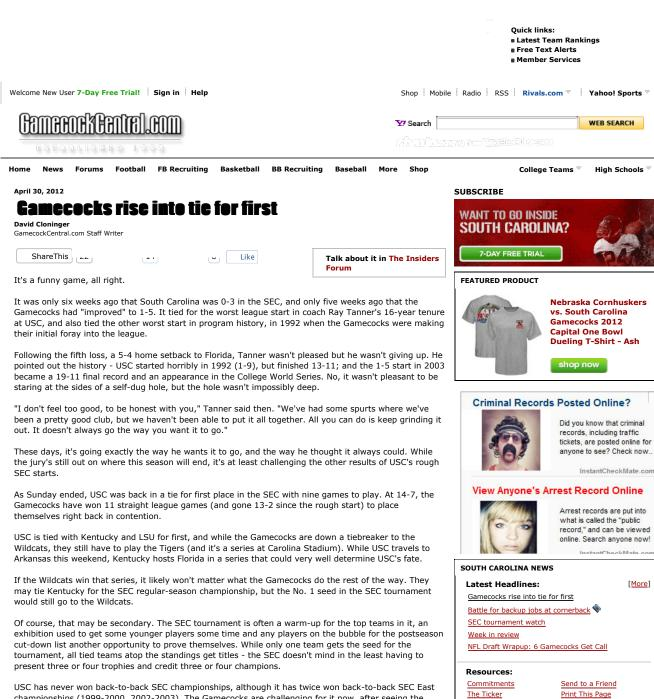
He feels proud to tell everyone that Little Brad became not only a trendsetter, but a fine player.

"The most surreal thing for me was to see how good he's become," Brad said. "He is so much better than I was. He's a big man now. He's grown up."

# There Are Comments. Add Yours.

Prospect Database

Font Size: 8 pt



championships (1999-2000, 2002-2003). The Gamecocks are challenging for it now, after seeing the Gators slip two games back and the Wildcats lose two games to former East cellar-dweller Vanderbilt.

The Gamecocks travel to Arkansas and Georgia, while LSU comes to Columbia. There may be a bit of scoreboard-watching as well as playing over the next three weeks, especially as school is ending and it's baseball-only for the duration.

The other teams bidding for the title may be scoreboard-watching, as well. They're probably wondering, after 11 straight wins, when USC is going to lose again.

If ever.

SEC tournament watch

Give GamecockCentral.com a try with our 7-Day FREE Trial: http://sub.gamecockcentral.com

Follow us on Facebook at facebook.com/GamecockCentral

1 of 2 4/30/12 1:50 PM



Monday, Apr 30, 2012

Posted on Sat, Apr. 28, 2012

# Tide swept as USC's surge rises

### Walker exits game, but Gamecocks win their 11th straight in SEC play

By CHRIS DEARING Special to The State

Even without its No. 3 starter and missing its best hitter for half the game, South Carolina continued to roll in SEC play.

The Gamecocks ran their winning streak to 11 games in the conference with a 9-1 victory against Alabama on Saturday at sold-out Carolina Stadium. It was the third consecutive conference series sweep for South Carolina (33-11, 14-7) and it has them back in the thick of the league race.

USC is a half-game back of Kentucky, which lost to Vanderbilt on Saturday. It's a far cry from the 1-5 start to the SEC season.

"We started out with a tough situation with those three games at Kentucky and then two losses immediately to Florida," USC coach Ray Tanner said. "We've just battled our way back. You're going to take some punches and you have to give some. Good things have happened for us."

The 11-game SEC win streak is the second longest in school history, behind the 17-game streak in 2000.

Slugger Christian Walker — who left the game in the fourth inning with a strained left hamstring that was termed a "precautionary" measure by a USC spokesperson — said he believes a team that has relied on a number of freshman coming off back-to-back national championships is rounding into form.

"We are playing well. We feel good and we're playing loose," Walker said. "We're having fun. The coaches have been stressing to just have a good time. We've been playing this game our whole lives and we are here for a reason. There's no point in being stressed out and playing uptight. It's a good feeling."

Colby Holmes, a consistent No. 3 starter all season, missed his scheduled start with a strained muscle in his throwing arm. Junior Patrick Sullivan made his first start this season — the third of his career and first in SEC play — and scuffled a bit with control but got solid backing from a defense that turned two double plays in the first two innings.

Nolan Belcher and Hunter Privette combined with Sullivan on the five-hitter against the Tide (17-28, 6-15), with Belcher picking up his second win of the series with 31/3 innings of one-hit relief to improve to 4-2 on the season.

"They tell the whole staff to be ready whenever we're called on," Belcher, a junior from Augusta, said. "If you have to do a start like Pat Sullivan did or get one batter, you have to do your role."

Tanner gave senior right fielder Adam Matthews a day off and inserted freshman TJ Costen in the lineup in left field with Tanner English moving to right. Erik Payne started at second base and Dante Rosenberg behind the plate to tweak the lineup.

Even with new guys in the lineup, the USC offense didn't seem to miss a beat.

Joey Pankake and LB Dantzler each drove in two runs, and Pankake and Grayson Greiner each had two hits in the nine-hit attack. Every starter had at least a hit, scored a run or drove in a run in the balanced attack.

The Gamecocks scored in each of the first five innings. Greiner and Pankake delivered RBI doubles in the first inning.

1 of 2 4/30/12 1:55 PM

Dantzler hit his eighth home run — tying him with Walker for the team lead — into the USC bullpen in the third. The Gamecocks put it away with a three-run fourth inning that included RBIs from Walker, Pankake and Dantzler.

"The beginning of the year really wasn't happening for the hitters at all," Dantzler said. "The pitchers have been good all year. A lot of the new guys had to get some innings in, but now it's starting to come together."

USC will play a mid-week home game on Wednesday against Davidson before traveling to Arkansas next weekend.

BOX SCORE: USC-Alabama Game 3

© 2012 The State Media Co. and wire service sources. All Rights Reserved. gogamecocks.com

2 of 2 4/30/12 1:55 PM

# Gear up for a

# Get your sports physical today.



Clear HIGH: 66° LOW: 48°

Charleston, SC | 5 Day Forecast | Hurricane Guide

great season.

Real Estate Shopping lobs Autos

Classifieds

Obituaries

Place an Ad

Subscribe

**Get Connected** Login

Search Articles

WIN A \$150 AMEX CAR



Special Sections Blogs Home Sports Business Multimedia Entertainment Features

Home > Sports

**Customer Care** 

# Gamecocks win 8th straight SEC game

Recommend

Staff report | 4 hours ago

Print Email

Text size: A A A

The Post and Courier's guide to life in the Lowcountry

Knowing. Living. Playing. Experiencing.

**Recent Photos and Videos** 

Galleries Videos



Bark for Your Brew

Charleston Race Week Day 2



**Cloth Diaper Change** 











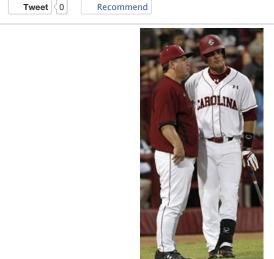


Photo by file/mct Ray Tanner (left), Joey Pankake and the ninth-ranked Gamecocks next host Alabama on Thursday at 7:30 p.m. on ESPNU.

AUBURN, Ala. — South Carolina won its fourth straight Southeastern Conference series as well as its eighth consecutive game against a league foe when the ninth-ranked Gamecocks defeated Auburn, 11-7, on Sunday.

The Gamecocks (30-11, 11-7) swept the three-game series from Auburn (21-19, 7-11) behind an 11-hit attack that featured home runs from LB Dantzler and Erik Payne.



South Carolina resumes play Thursday when the Gamecocks kick off a three-game home series versus Alabama. The first game is at 7:30 p.m. on ESPNU, followed by a Friday game at 7 p.m. and a Saturday matchup at 1:30 p.m.

Junior right-hander Colby Holmes (6-0) picked up the victory Sunday, allowing four runs on nine hits while tying a career high with seven strikeouts in five innings of work.

USC's big day of offense included a 4- for-5 effort from freshman outfielder Tanner English. Dantzler was 3 for 5 with three runs scored and a pair of RBIs. Payne drove in a career-high four RBIs as well.

For the second time in the series, the Gamecocks broke ahead 4-0 in the top of the first inning,

using two Auburn errors to their advantage.

With two outs, Payne came through as he launched a three-run homer to right field, his third of the season.

USC pushed its lead to 8-1 in the fifth inning, and a solo home run by Dantzler, his seventh of the season, gave the Gamecocks a five-run cushion in the top of the seventh.

The homer tied Dantzler with Christian Walker for the team lead in home runs.

Two more runs in the eighth inning increased USC's lead to seven.

There Are Comments. Add Yours.







Golf Club at Wescott Plantation 5000 Wescott Club Dr Summerville, SC (843) 871-2135



Northside Christian School 7800 Northside Dr North Charleston, SC (843) 797-2690



Roper St Francis Goose Creek Medical Center 149 Saint James Ave Goose Creek, SC (843) 553-5050

Restaurants · Entertainment · Health · Real Estate · Home & Garden · Coupons

### **P&C Most Popular**

### **Emailed** Shared

- 1. Infant boy killed when mauled by family dog in Ridgeville as father slept
- 2. Frank Martin, always a fighter, embraces the challenge of USC basketball
- 3. Charleston County Sheriff's Office prescription drop-off event April 28
- 4. Charleston County School District plans historic public exhibit on equalization schools at new Charleston Progressive Academy
- 5. HICKS COLUMN: Give Folly cop a medal, not grief
- 6. Double Up 4 Vision tandem bike relay pairs blind with volunteers for 24-hour event
- 7. Summerville man dies in wreck
- 8. Man killed, woman wounded during shooting at Dorchester County home
- 9. Police looking for help on man who exposed himself on Daniel Island
- 10. MOONEYHAM COLUMN: Old School Wrestling takes it outdoors for 'Showdown at The Saloon'

Entertainment

# Gear up for a great season.

Sports

# Get your sports physical today.



Bloas

Editorial

64°

Overcast

Login

Index

Charleston, SC | 5 Day Forecast

Shopping lobs Autos

Business

Real Estate

Multimedia

Classifieds

Features

Obituaries

Place an Ad

Subscribe **Get Connected** 

Search Articles All +

INSORRED ROPER STFRANCIS HEALTHCARE

Home

**Customer Care** 

### Home > Sports Pitcher Jordan Montgomery off to a hot start for South Carolina

BY DARRYL SLATER dslater@postandcourier.com

Friday, April 20, 2012

Text size: A A A

Special Sections

Tweet | {0|

Recommend

Print Email



South Carolina starting pitcher Jordan Montgomery is 3-0 with a 2.48 ERA this season.

COLUMBIA — Within the first two weeks of freshman pitcher Jordan Montgomery arriving at South Carolina last fall, he already had a nickname: Gumby. It came courtesy of teammate Logan Munson, whose locker is next to Montgomery's.

"He said I resembled him, like in body type — long arms and long legs, just kind of flopping around, I guess," Montgomery said.



Montgomery, a 6-3 left-hander, didn't mind the nickname. He shrugged it off, just like he has shrugged off the pressure of being USC's new Saturday starter, and the teasing his two older brothers give him for his baby face, which makes him look much younger

"They just tell me I'm not very intimidating because I look like a 12year-old, but it doesn't matter to me," he said.

From the time Montgomery got to Columbia, he has impressed USC coach Ray Tanner with his poise and steadiness, which Tanner said is "a little bit surprising in a true freshman, and not all of our freshmen have exhibited those traits throughout the year."



#### **Recent Photos and Videos**

Videos Galleries



Charleston Track & Field Meet



Gibbes on the Street



Dick Clark remembered











This weekend at Auburn, Montgomery will make his third Southeastern Conference start. For the season, he is 3–0 in eight appearances (six starts), with a 2.48 ERA, 31 strikeouts and four walks in 361/3 innings. The past two weekends against Tennessee and Mississippi State, he threw 141/3 innings combined, allowing eight hits and two runs. He struck out 11 batters and walked two.

Tanner has already given Montgomery high praise by comparing his freshman year to that of Kip Bouknight in 1998. Bouknight ended up winning 45 games in his career, still a school record.

"Is it fair to ask (Montgomery) to keep the pace?" Tanner said. "I don't know. I hope he does. But he's done a good job. He deserves to be where he is right now."

This all started between Montgomery's eighth– and ninth–grade years in Sumter, when he sprouted from 5-11 to 6-2.

"I came back to school and no one recognized me because I used to be kind of fat and chubby," he said.

From the time he started pitching at age 11, he was a soft thrower who maybe could hit 81 mph. By his senior year, he was consistently throwing 85. Once he got to USC and started lifting weights, his velocity jumped to 88 in the fall.

USC pitching coach Jerry Meyers tweaked Montgomery's motion to add some velocity.

Montgomery, the state's 2011 high school player of the year, wasn't drafted and received little attention from major league teams. He thinks it was due to his lack of velocity, which he believes isn't done increasing. USC's team doctor told Montgomery he's not done growing, either, and Montgomery can envision himself being 6–7 and throwing 90 mph consistently — numbers that pro scouts love.

He isn't bothered by the expectations of his fast start, as people wonder just how good he could become. The singular responsibility of pitching is what made him love it in the first place.

"It's up to you how the game goes," he said. "I can take the pressure."

There Are Comments. Add Yours.







Northside Christian School 7800 Northside Dr North Charleston, SC (843) 797-2690



Northside Christian School 7800 Northside Dr North Charleston, SC (843) 797-2690



Infinger Furniture 217 Goose Creek Blvd Goose Creek, SC (843) 553-4663

Restaurants Entertainment Health Real Estate Home & Garden Coupons

### P&C Most Popular

#### **Emailed** Shared

- 1. Video of Folly Beach arrest draws mixed reaction
- 2. The good, the bad and the uncertain at conclusion of USC spring football
- 3. 228,000 S.C. Medicaid records improperly accessed
- **4.** Body found near Walmart in West Ashley is not Gayle McCaffrey
- 5. College of Charleston student who died after falling was leaving rooftop stargazing session, police say
- 6. Charleston community rallies behind Tony the Peanut man after fire claiming his cooking equipment
- 7. Charleston Water System working to clear up algae causing earthy taste in water supply for 400,000 people
- 8. Charleston police report: Handgun found near man's body in West Ashley woods
- 9. Charleston cruise-ship opponents seize opportunity to battle new passenger terminal
- 10. Attorneys say Berkeley School Board violated Freedom of Information Act by voting in executive session

Boards •

John Whittle | Inbox | My Boards ▼ | My Account

TheBigSpur

# Four-run eighth propels USC to win

John Whittle 53 days ago

Comments: 0

Add a comment

South Carolina had its backs against the wall down three runs with only four outs to play with but a four-run outburst keyed the Gamecocks to a 7-6 series-opening victory over Mississippi State. With two outs, South Carolina touched up the top two pitchers on the Bulldogs' roster to steal the victory at Carolina Stadium.



Junior Sean Sullivan delivered the game-tying triple and scored the game-winning run in the eighth inning in South Carolina's 7-6 victory over Mississippi State

The Gamecocks have had a difficult time finding a clutch hit this season but then sent five hitters to the plate after Mississippi State starter Chris Stratton retired the first two hitters of the inning.

Freshman **Grayson Greiner** gave the Gamecocks some life with his fourth home run of the season, a solo shot, to give the dugout some life.

"Baseball is a contagious game. If you put together a quality at-bat, guys around you feed off of that," Greiner said. "I was just trying to get things going. He had my number all night. I was looking for a fastball and got one up in the air."

Senior **Adam Matthews** singled to end Stratton's day. He gave way to closer Caleb Reed, who was a perfect 7-for-7 in save opportunities this season. After a double by **Brison Celek**, pinch hitter **Sean Sullivan**, who made the last out against Francis Marion on Wednesday night, dropped a slicing triple to right to tie the ball game.

"I don't get that opportunity if not for them," Sullivan said, referencing Greiner, Matthews, and Celek. "I was able to find a hole, we were able to win it, and that's all that matters."

Sullivan touched home plate for the eventual game-winning run when freshman **Tanner English** reached first base on a dropped third strike, which slipped past MSU catcher Mitch Slauter.

The run, scored in a very unconventional fashion, gave South Carolina its third Friday night victory in five chances in Southeastern Conference play.

Stratton entered the game with a 7-0 record and has dominated the competition with his low to mid-90s fastball. He wasn't at his best early as the Gamecocks were able to get good contact on him, which finally added up to some runs in the third inning.

The Gamecocks loaded the bases with one down with three singles in four hitters. Junior **Christian Walker**, the team leader in all Triple Crown categories, took a four-pitch walk to score the first run. Cleanup hitter **LB Dantzler** bounced an 0-2 single through the right side to put the Gamecocks up 3-0 through three innings.

"Stratton is very good," Tanner said. "You're not going to get a whole lot against him. The key is trying to

1 of 2 6/5/12 4:29 PM

Inbox

John Whittle

My Boards ▼

I My Account

were two outs, that's where we ended up being. We had some good at-bats and good fortune."

Entering the game, Stratton had only surrendered eight earned runs in SEC play but when it looked like South Carolina would be able to rough him up, the right-hander found his groove. Stratton worked around a leadoff double in both the fifth and sixth inning.

While keeping the Gamecocks off the scoreboard, Stratton gave his team an opportunity to mount a comeback off South Carolina starter **Michael Roth**. Over the course of his starting career, Roth has always gotten stronger as the game has gone on.

Against the Bulldogs, however, that was not the case. The visitors began to tee off in the top of the fifth when C.T. Bradford launched a home run, a solo shot, over the right field wall. The major damage was done in the sixth.

Mississippi State scored four runs in the top of the sixth inning, all of which were credited to Roth. After retiring the first hitter of the inning, Roth allowed a home run, double, and triple and also hit a batter before being lifted from the game. When all was said and done, he allowed five earned runs on five hits, three walks, and two strikeouts.



Junior Matt Price picked up his second save of the season working a perfect ninth inning.

"It's on me," Roth said. "Do I know what's going on? No. I have no clue. I've watched video and been looking at some stuff. I haven't had a good changeup in four weeks and not spotting the fastball. The slider was non-existent today. I'm not discrediting their hitters at all. I haven't put together a good outing in a while. I have no clue what's going on."

Junior **Tyler Webb** stopped the bleeding and pitched 2.1 innings allowing one earned run on two hits and two strikeouts. Freshman **Evan Beal** retired the only batter he faced to set the stage for the bottom of the eighth.

"You always hope, so we're always hoping something good could happen," Roth said.

South Carolina finished the game with 11 hits but did strike out 12 times in the game and only worked two walks. Junior **Matt Price** came in to pick up his second save of the season pitching a perfect ninth registering two ground ball outs and a pop up.

The Gamecocks will send freshman **Jordan Montgomery** to the mound on Saturday. First pitch is set for 4 p.m. at Carolina Stadium.

### **Box score**

2 of 2 6/5/12 4:29 PM

Entertainment Features

62°

Subscribe

Clear HIGH: 68° LOW: 46°

Login

Index

Charleston, SC | 5 Day Forecast | Hurricane Guide

Get Connected

Search Articles

All

Sponsored NOPER STFRANCIS HEALTHCARE

by Roll Et Strict Litolo

Home

## Nolan Belcher leads No. 10 South Carolina to 8-0 win over The Citadel

BY DARRYL SLATER | Wednesd dslater@postandcourier.com

| Wednesday, April 11, 2012

Multimedia

Text size: A A A

Blogs

Special Sections

0


News

Tweet 0

Sports

Business

Print Email



South Carolina's Grayson Greiner celebrates with teammates after his grand slam in the seventh inning against The Citadel. (C. Aluka Berry/The State/MCT)

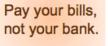
COLUMBIA — As a high school pitcher in Augusta, Ga., Nolan Belcher was virtually unhittable. He finished his career with a 47-2 record and 516 strikeouts in 282 innings, and a nickname to match: The Little Unit, a play on the nickname of another dominant left-hander, Randy Johnson.

But what made Belcher so impressive is that he was, and is, indeed little, and not just in comparison to the 6-10 Johnson. Belcher — all 5-8 and 155 pounds of him — rolled into Columbia in 2009 and grabbed the Saturday starting position in South Carolina's rotation.



He was not unhittable by any means, with a 4–5 record and a 5.33 ERA, but he did have 11 strikeouts in 61/3 innings at Georgia. As a sophomore, he sputtered and lost the starting role. Then, in a preseason practice before his junior season, he felt a pop in his elbow after throwing a slider. He tried to ignore it and threw two more pitches. "The pain was just unbearable," he said. "It felt like somebody was sticking a knife in my elbow."

A little more than a year later — and nearly two years after his last start, in May 2010 — Belcher on Tuesday put his once-reliable left arm to its sternest test since Tommy John ligament replacement surgery ended his 2011 season before it began.



Editorial



### Want Convenience?



Manage your account anytime, anywhere with Online and Mobile Banking!

Get started >>

#### **Recent Photos and Videos**

Galleries Videos



James Island Elementary angler



Family Circle Cup Tennis



Bluegrass Festival Saturday

Follow Post and Courier







LowCountryMarketplace.com



Newton Farms Catering Freshfields Village 130 Gardeners Circle Johns Island, SC (843) 243-3276

Nakato Japanese Steak House and Sushi bar 1734 Sam Rittenberg Blvd Charleston, SC He passed the test brilliantly, leading No. 10 South Carolina (24–9) to an 8–0 win over The Citadel by throwing 52/3 innings, allowing three hits, striking out seven batters and walking one.

Grayson Greiner's grand slam highlighted a six-run seventh inning to allow the Gamecocks to pull away. Tanner English and Christian Walker had three hits apiece.

Mason Davis had two of five hits for The Citadel (13-20).

From the get-go, Belcher looked like that high school kid from Augusta again, as six of his first 13 outs came via strikeout.

Belcher had thrown 12 innings in 10 relief appearances this season, with a 2.25 ERA entering Tuesday, but only twice had he pitched more than one inning — 21/3 against Presbyterian and 42/3 against Florida. Pitching coach Jerry Meyers wanted Belcher to throw 75 pitches on Tuesday, and Meyers let him go even beyond that, to 86.

"Each time I get back out there I feel better and better," Belcher said. "I feel like my arm is getting stronger. I think each time I'm getting more and more confident."

Baseball people like to say Tommy John surgery is like "getting a new elbow." But a pitcher must pay mightily for it, with hours upon hours of brutal rehabilitation.

"Twelve months of hell, basically," Belcher said.

Because your arm is essentially stuck in an "L" position after the surgery, rehab includes having bands tied to your arm and trainers stretching it mercilessly to increase flexibility.

"The pain is just as bad as when you first hurt it," Belcher said.

Throughout this season's first half, he began to feel so good that he decided to volunteer himself to bring the Gamecocks some much-needed energy. He mentioned his idea to teammates, and sure enough, in the pregame huddle late last month at Vanderbilt, he did a back flip. He originally learned a back handspring as a 5-year-old, during gymnastics lessons. He later tried back-flipping on a trampoline and off a diving board.

"When I got stupid enough, I tried it off the ground," he said. "I've been able to do it for a long time."

But he didn't want to take any risks Tuesday, so he passed the pregame back-flip duties on to left fielder English, who might have to get used to doing it before midweek games. USC needs a midweek starter now that Jordan Montgomery has taken the Saturday spot, replacing Matt Price, who is closing again. Or maybe coach Ray Tanner might work Belcher in to the weekend middle relief rotation with lefty Tyler Webb.

"We'll use him on the weekend in conference play if he's not starting," Tanner said. "That's for sure. I think Nolan gives you a chance to go long if you don't get any distance out of your starters."

There Are Comments, Add Yours.



(843) 769-7475



Wholesale Appliance Center LLC 209 Saint James Ave Goose Creek, SC (843) 572-9388

Restaurants · Entertainment · Health · Real Estate · Home & Garden · Coupons

### P&C Most Popular

#### Emailed Shared

- 1. For C of C pitcher, new treatment worked
- 2. Teen pleads guilty to shooting woman at North Charleston ATM
- 3. North Charleston planning panel sides with Trailwood on zoning change
- **4.** Realtor Chip Reeves takes leadership role as MLS president
- 5. Motorcyclist killed, driver arrested after wreck in North Charleston
- 6. USC on basketball recruiting trail
- 7. Trashed Charleston-area tidal creeks prompt worry
- 8. Mount Pleasant man charged with possessing explosive device
- 9. Charleston panel OKs dome design for \$150 million airport makeover
- 10. Owner finds Josie the cat 17 days after she disappeared

About P&C	Follow P&C	Services	Your Account
About	Email Newsletters	Subscribe	Login
Staff	RSS	Place an Ad	Register
Contact	Facebook	Advertising Rates	Manage Your Subscription
Mobile Site	Twitter	Access Advertising Account	
Mobile Apps			

Nolan Belcher starts anew 4/11/12 9:05 AM



Wednesday, Apr 11, 2012

Posted on Tue, Apr. 10, 2012

### Nolan Belcher starts anew

# Junior dominates Bulldogs in his first start in nearly two years for Gamecocks

By CHRIS DEARING Special to The State

Nolan Belcher has waited for this moment since May 26, 2010. That was the last time the left-hander from Augusta, Ga., made a start for the South Carolina baseball team.

The junior missed the entire 2011 season after having Tommy John surgery and had made 10 relief appearances in 2012.

But he got the starting nod against The Citadel on Tuesday night, and he worked 52/3 scoreless innings as the Gamecocks defeated the Bulldogs, 8-0, in front of 7,129 fans at Carolina Stadium.

"(Belcher) has had some good innings for us," USC coach Ray Tanner. "He hasn't had as many opportunities as we wanted to give him. His (bullpen sessions) have been good, and (pitching) coach (Jerry) Myers made the suggestions that we get him the mound for this start and get him 75 pitches. He looked really good to me."

The Bulldogs had four base runners against Belcher. He had one perfect inning — the first — but he never allowed the Bulldogs more than one base runner in an inning. He allowed the leadoff hitter to reach safely in the second, third and fourth inning, but only one of those base runners reached second base.

"I was excited about getting back out there in a starting role," Belcher said. "I was trying to get ahead early in the count and get some ground balls and let my defense work for me."

Belcher (2-1) left after 86 pitches — his longest outing since going six innings against Furman on March 6, 2010. He struck out seven and allowed three hits and one walk. It was Belcher's first victory since Feb. 28 against Presbyterian.

Belcher said getting back to this point after the year-long rehab included months of frustration, but he could gradually see the improvements.

"It wasn't one defining moment where I felt better," Belcher said. "Anytime I got back out there, I felt better. I feel like my arm is getting stronger and building my confidence. Each time I get more and more comfortable."

Tyler Webb and Hunter Privette finished the shutout for South Carolina. The Bulldogs (13-20) got two runners on in the ninth, but Privette induced a line drive to Chase Vergason at second to end the game.

The Gamecocks (24-9) scored all the runs they would need in the third inning after the Bulldogs went to the bullpen. TJ Clarkson was greeted by consecutive singles by Tanner English and Evan Marzilli to start the inning, and they moved to second and third after a balk.

Adam Matthews had a RBI groundout to short to score English as Marzilli moved to third. Christian Walker grounded to Drew DeKerlegand at third base, and he gunned down Marzilli at the plate for the second out.

Walker moved to second on a wild pitch and scored when Joey Pankake ripped a double into the right-field corner.

USC broke the game open with a six-run seventh inning. Walker had a RBI double, and Grayson Greiner followed that up with a grand slam. It was the Blythewood freshman's third home run and first since he belted two against Clemson on March 4th. It was the Gamecocks first grand slam.

"All year, we've struggled with men on base, and I had a 2-1 count and the bases were loaded, so he didn't have anywhere to put me. So I was looking for a ball up in the zone that I could drive," Greiner said.

Nolan Belcher starts anew 4/11/12 9:05 AM

Marzilli drove in the Gamecocks final run with a sacrifice fly.

Walker and English led the way with three hits apiece for USC. English now leads the Gamecocks with 13 multi-hit games on the year.

South Carolina will travel to Florence to take on Francis Marion tonight to open the Patriots new ballpark. First pitch is scheduled for 7 pm with Adam Westmoreland on the mound for USC.

### The Citadel USC

ab	r	h bi	ab	r	h	bi		
Orvin cf	4	0 0	0	Marzilli cf	4	0	1	1
Davis 2b	4	0 2	0	Mtthws rf	5	1	0	1
Mackert If	4	0 1	0	Walker 1b	4	2	3	1
Jacksn 1b	4	0 1	0	Martin 1b	0	0	0	0
Thmpsn dh	3	0 0	0	Pnkake ss	3	1	1	1
Rush ph	1	0 0	0	Celek dh	2	0	0	0
DeKInd 3b	2	0 0	0	Roth ph	0	0	0	0
Richrds c	1	0 0	0	Csten dh	0	1	0	0
Griffin ph	1	0 0	0	Greiner c	5	1	1	4
Orth1b/3b	2	0 0	0	Payne 2b	2	0	1	0
Stokes ss	3	0 1	0	Vrgson 2b	1	0	0	0
Arstrng rf	2	0 0	0	Dntzler 3b	4	1	1	0
Hrdwck ph	1	0 0	0	English If	3	1	3	0
Hendry rf	0	0 0	0					
Totals32	0	5 0	Totals33	8	11	8		

The Citadel 000 000 000 — 0 USC 002 000 60X — 8

E—Jackson (5); Orth (3); Pankake (11). DP—CIT 1; S. Carolina 1. LOB—CIT 6; S. Carolina 10. 2B—Walker (7); Pankake (8); Dantzler (5). HR—Greiner (3). HBP—Walker; Payne. SF—Marzilli (2). SB—Jackson (2); Matthews (2). CS—English (2).

```
The Citadel
                 HRERBBSO
             2
                 2 0 0
                        0
Connell
                           0
Clarkson L,1-3 3
                 4 2 2
White
             1
                 2 2 1
                        0
Sherrill
             1/3 3 4 3
                        2
                           0
Walsh
             12/3 0 0 0 1
USC
            IP HRERBBSO
Belcher W.2-1 52/3 3 0 0
Webb
             2
                 0 0 0
Privette
            11/3 2 0 0 0
                           2
```

White faced 2 batters in the 7th.

WP—Clarkson 2 (8). HBP—by Clarkson (Payne); by Walsh (Walker). BK—Clarkson (3). PB—Jackson 2 (7). Umpires—HP: David Brown 1B: Joe Marion 3B: Jamie Roebuck. T—2:48. A—7,129.

<sup>© 2012</sup> The State Media Co. and wire service sources. All Rights Reserved. gogamecocks.com

Dantzler's single in 9th saves day 4/9/12 9:06 AM



Monday, Apr 9, 2012

Posted on Sat, Apr. 07, 2012

# Dantzler's single in 9th saves day

### Montgomery shines as USC evens series

By CHRIS DEARING Special to The State

LB Dantzler ended a night of offensive frustration for South Carolina with one swing of the bat. With one out in the ninth inning, he laced a single to the warning track in centerfield to score Connor Bright from third and give the Gamecocks a 2-1 walk-off victory against Tennessee on Saturday night at Carolina Stadium.

Bright singled to lead off the ninth inning and advanced to second on Grayson Greiner's sacrifice bunt. Bright moved to third on a wild pitch before Chase Vergason was hit by a pitch. Dantzler then drilled the first pitch he saw to the warning track to even the series at one game apiece.

South Carolina (22-9, 4-7 SEC) was 0-for-12 with runners in scoring position until that point and had stranded 15 base runners.

"I was looking for a pitch I could get up," Dantzler said. "Coach Tanner told me to just try and hit a sac fly. He threw me a changeup and left it up a little bit, and I was able to square it up to the middle of the field. It's not a secret, I haven't been swinging it my best. You have to keep swinging and, eventually, it's going to end."

Dantzler — who has been moved up and down the batting order — has been mired in a slump, and Ray Tanner hopes the game-winning hit will be a sign of things to come in the second half of the season.

"I hope and pray that is the situation," Tanner said when asked if something like this could jump-start Dantzler. "Nobody works as hard as LB does, he's just had a difficult time."

The victory didn't waste the effort of South Carolina starter Jordan Montgomery. The freshman from Sumter was making his fifth start — but first in an SEC game — and he was dominant for eight innings. The effort might have solidified Montgomery as the third weekend starter the Gamecocks have been searching for since moving Matt Price back to the bullpen two weeks ago.

Montgomery retired 12 in a row after allowing Tennessee (20-11, 6-5) to take a 1-0 lead after the first two batters. Lead-off batter Will Maddox tripled into the leftfield corner and scored on Zach Luther's RBI groundout to short. T.J. Costen — who started in pace of the injured Tanner English — made a diving attempt on a ball that was tailing away from him but came up empty. His throw to third was in time to get Maddox, but the ball skipped over Dantzler's glove.

"I missed my spot on that fastball there," Montgomery said. "I settled down after that and started throwing my changeup. They were swinging through it so I kept throwing that and mixing in all my other off-speed."

The only other base runners Montgomery allowed were a leadoff single in the fifth inning and an infield single with one out in the sixth.

"The bright spot was what Jordan Montgomery was able to do," Tanner said. "It's very rare in this conference you see a freshman go out there and throw eight innings like he did. That was very special."

The eight innings was the longest of the left-hander's short career. He struck out seven and didn't walk a batter. He gave way to Tyler Webb to start the ninth inning after throwing 99 pitches. Webb pitched a perfect ninth to earn the win and improve to 3-0.

Montgomery felt his relief outing a week ago against Vanderbilt gave him the confidence in making his first SEC start.

"Vanderbilt kind of helped me out," Montgomery said. "I didn't really think I was ready but I figured out I could pitch

Dantzler's single in 9th saves day 4/9/12 9:06 AM

against them and do good. I had a little bit more pressure after we lost (on Friday) for the series, so I knew I had to come out and try my hardest."

South Carolina finally tied it in the fourth inning with a little help from the Vols defense. With one out, Dantzler walked, Costen singled and Evan Marzilli reached on an error by Tennessee first baseman Luther. Adam Matthews lifted a fly ball to center field that was deep enough to score Dantzler from third.

The Gamecocks' inability to get a key hit was evident in the first five innings when they stranded 12 base runners — including in the fifth when they loaded the bases with no outs and couldn't score.

Dantzler popped out to short, Costen struck out and Marzilli grounded out to short. USC also left the base loaded in the fourth after leaving two on base in each of the first three innings. Until Dantzler won it late, the Gamecocks did not make the Volunteer pitching pay for the nine walks and three hit batters.

In 11 SEC games, the Gamecocks have stranded 103 runners.

"It's really frustrating," Dantzler said. "We haven't been getting runners in like we need to. The pitching has really been picking us up all year. We feel a little pressure to get guys in and do a better job of that."

Tanner, for one, was glad to finally see something fall after leaving 24 runners on in the first two games of the series.

"I know our guys are trying hard, but its obvious we're pressing a little as well," Tanner said. "We left 15 on but it felt more like 27 to me."

The two teams will play the rubber match today at 1:30 p.m. Colby Holmes (3-0, 2.84 ERA) will take the hill for the Gamecocks. Tennessee will counter with sophomore right-hander Nick Williams (2-2, 2.32)

USC-Tennesse box score, Game 2

© 2012 The State Media Co. and wire service sources. All Rights Reserved. gogamecocks.com

#### The Post and Courier

• Home

# South Carolina Gamecocks turn to freshman pitcher Jordan Montomgery as its third No. 2 starter in three weeks

- BY DARRYL SLATER dslater@postandcourier.com
- Friday, April 6, 2012
- Text size: A A A
- •
- <u>Tweet</u>
- •
- Email
- Print



Photo by FILE/MCT Jordan Montgomery has 20 strikeouts and two walks in just 22 innings for the Gamecocks this season.

COLUMBIA — In the two weeks since South Carolina baseball coach Ray Tanner moved Matt Price from starter to closer, the role he occupied last season, the Gamecocks have felt the ripple effects of Price's absence from the second spot in their starting rotation.

The uncertainty started with sophomore Forrest Koumas lasting just one inning and allowing six runs in an 8-2 loss to Florida, the night after Price jogged out of the bullpen to the roars of 8,200-plus at Carolina Stadium.

It continued in last weekend's series at Vanderbilt, as freshman Evan Beal took over the No. 2 starting spot.

Beal wasn't nearly as ineffective as Koumas, though he did allow four runs in 31/3 innings and the Gamecocks fell 12-4.

Neither had previously started a game this season. Now, as USC prepares to host Tennessee this weekend, Tanner is turning to someone who has: freshman left-hander Jordan Montgomery, who has four midweek starts and two relief appearances. In 22 innings pitched, Montgomery's earned-run average is 3.27, and he has 20 strikeouts and two walks.

USC (21-8, 3-6 Southeastern Conference) enters its fourth league series of the season still trying to dig out of a 1-5 start — a process that started by winning two of three at struggling Vanderbilt. The Gamecocks are 7-0 when tonight's starter, ace lefty Michael Roth, pitches. But since Price vacated the No. 2 spot, USC has lost both games by a combined 14 runs.

Montgomery hadn't been tested against a challenging opponent until Sunday's series finale at Vanderbilt, which USC won 6-4 in 13 innings — a potentially pivotal victory for the Gamecocks going forward. Montgomery replaced Price to start the 12th inning, with the game tied at four, after Price allowed just one hit and one run in six innings.

"Just relax," Price recalled telling Montgomery before he went in.

Montgomery, a baby-faced kid who was South Carolina's high school player of the year in 2011, finished the game with a mature performance: two hits, no runs, three strikeouts and a walk.

"We felt like from Day 1 in the fall, Jordan brought a very good presence and poise for a true freshman," Tanner said. "He threw a lot of strikes. He's been a guy that makes you earn what you get. He can hold runners. His fastball has continued to climb. He's been in the upper 80s, around 90 now a little bit. He didn't start that way at the beginning of the fall. We feel good about where he is right now."

Saturday's game will prove if Montgomery can translate the two innings against Vanderbilt — his first work against an SEC team — into a quality start against Tennessee (19-10, 5-4).

s for Price, he is back in the bullpen for good. Or at least that's the plan. He talked to Tanner before the Vanderbilt series and said he only wants to be a reliever if he is going to throw in situations with the game on the line. Tanner agreed with him. The rationale with keeping Price in the bullpen — which was due in part to inconsistent late relief — is that he likely will help the Gamecocks more by throwing twice in a three-game series rather than once.

"I feel like our team, when I come into a game, feels different about the situation, even if they're behind a couple runs," Price said. "I feel like we get a little spark whenever I come into the game."

Price prepared physically in the offseason to become a college starter for the first time, by strengthening his legs and increasing his endurance — things that he believes will still help him now, and make the midseason transition from starter to closer easier than the opposite would be.

"Just from my workout plans, I think it's made going back to the bullpen a little bit easier," he said. "Being more in shape and having a stronger core has really helped me out in the pen."

## There Are Comments. Add Yours.

Walker delivers series victory 4/2/12 10:35 AM



Monday, Apr 2, 2012

Posted on Sun, Apr. 01, 2012

# Walker delivers series victory

### Gamecocks slugger's 13th-inning homer helps USC stop weekend skid

By GREG SULLIVAN Special to the State

NASHVILLE, Tenn. South Carolina slugger Christian Walker seemed to feel some of the weight falling off his shoulders.

It took the junior first baseman one swing to end a day's worth — and maybe a half-season's worth — of frustration.

"Thank God, I was getting tired and this ... 13 innings, whatever it was, it's a lot of baseball," said Walker, whose towering home run in the top of the 13th lifted the No. 11 Gamecocks past Vanderbilt for a 6-4 win on Sunday at Hawkins Field and gave USC its first SEC series win of the season.

Walker's homer was hit hard off Vanderbilt reliever Philip Pfeifer (0-1) but still barely cleared Vanderbilt's 35-foothigh fence in left field.

"Yeah, but it was one of those you kind of just knew. I've hit that ball a couple times," Walker said. "I felt it off the bat and kind of knew I had enough, but it was pretty suspenseful watching it try to get over that white line."

The Gamecocks (20-8, 3-6 SEC) led 4-0 early but gave up three runs in the fifth and one in the sixth to allow the Commodores to tie the game.

Jordan Montgomery (2-0) picked up the win for South Carolina in two innings of relief, following a gutsy, six-inning relief outing from Matt Price.

"Montgomery comes in and pitches pretty well," Gamecocks coach Ray Tanner said with a laugh. "That's impressive for a guy that thought that Vanderbilt was in North Carolina.

"We hit the Tennessee border the other day, and he wanted to know where we were going. He thought Vandy was located in North Carolina. Sometimes, it's better not to know, isn't it?"

USC had a season-high five errors in an exciting but sloppy game. Vanderbilt (11-17, 3-6) finished with three errors. The Commodores had the winning run on third base in the 11th and 12th innings, but Price and Montgomery stranded the runners.

Gamecocks starter Colby Holmes carried a no-hitter into the fifth inning before giving up consecutive singles to start the frame. Holmes left with a 4-1 lead but was charged with three runs.

LB Dantzler hit a solo home run in the fourth inning off Vanderbilt start Will Clinard and added a two-run single in the fifth to give South Carolina the early 4-0 lead.

But after the Commodores battled back, the Gamecocks, aside from their errors, kept their cool as South Carolina capped the season's first half with a win.

"We came out big. We came out and fought every inning today. It might not show on the scoreboard, five errors, but our goals stayed tough and Walker, of course, stayed big for us," Price said.

"We thought we didn't have the best first half (of the season). We won some close games, and we lost some close ones. We'll just go out there and play the way we've been playing."

Added Tanner: "Neither team really wanted to give in. We both played poorly, at times, defensively, but we were gutting it out, they were gutting it out. It's a great road win in a rubber game for us."

Walker delivers series victory 4/2/12 10:35 AM

"It's only the third (SEC series), I guess, but there's some relief in winning it."

US	С			Vanderbilt							
	ab	r	h	bi		ab	r	h	bi		
Marzilli cf	6	2	1	0	Kemp If	5	0	2	2		
Pankake ss	7	1	2	0	Gomez ss	4	0	0	0		
Walker 1b	5	2	3	2	Yastrzemski rf	5	1	1	0		
Celek dh	5	0	2	1	Gregor 1b	6	0	0	0		
Costen pr/dh	2	0	1	0	Navin c	3	1	1	0		
Dantzler 3b	6	1	2	3	Conde 3b	5	1	1	1		
Matthews rf	4	0	0	0	Harrell cf	6	0	1	0		
Payne 2b	3	0	1	0	Reynolds 2b	4	0	0	1		
Roth ph	0	0	0	0	Norwood ph	1	0	0	0		
Vergason 2b	0	0	0	0	Lupo dh	2	1	1	0		
English If	6	0	0	0	Castellano dh	2	0	0	0		
Rosenberg c	3	0	0	0	Harvey ph	1	0	0	0		
Greiner ph/c	2	0	0	0							
Totals	49	6	12	6	Totals	44	4	7	4		

USC 100 120 000 000 2 — 6

Vanderbilt 000 031 000 000 0 — 4

EDP—S. Carolina 1; VU 1. LOB—S. Carolina 13; VU 10. 2B—Pankake 2 (5); Kemp 2 (6). HR—Walker (6); Dantzler (5). HBP—Navin. SH—Roth (1); Vergason (3); Conde (3). SF—Reynolds (1). SB—Payne (2); Kemp (6); Yastrzemski (4). CS—Costen (2).

USC	ΙP	Н	R	ER	BB	SO
Holmes	4 2/3	3	3	3	1	1
Webb	1/3	1	0	0	0	0
Price	6	1	1	0	4	7
Montgomery W,2-0	2	2	0	0	1	3

 Vanderbilt
 IP
 H R ER BB SO

 Clinard
 4 2/3 6 4 4 3 4

 Pecoraro
 2 2 0 0 1 2

 Miller
 1/3 0 0 0 0 0 0

 VerHagen
 4 2/3 1 0 0 2 3

 Pfeifer L,0-1 1 1/3 3 2 2 1 0

WP—Price (2); VerHagen (4). HBP—by Price (Navin). PB—Navin (6). Umpires—HP: Morris Hodges 1B: Randolph Harvey 3B: Scott Kennedy. T—3:48. A—2,851.

© 2012 The State Media Co. and wire service sources. All Rights Reserved. gogamecocks.com



Wednesday, Mar 28, 2012

Posted on Tue, Mar. 27, 2012

# Gamecocks bounce back, beat The Citadel

### Jordan Montgomery earns first career win

By NEIL WHITE nwhite@thestate.com

Two pitches into Tuesday night's game at Riley Park, the South Carolina baseball team had already scored more runs than it did in last season's shutout loss to The Citadel.

Leadoff hitter Evan Marzilli's leadoff bunt single and Joey Pankake's RBI double on those first two pitches by Citadel starter Brett Tompkins gave the Gamecocks a lead they would not relinquish on the way to a 7-3 victory.

It was a stark contrast to the 2011 game played here, which The Citadel won 2-0.

The No. 11 Gamecocks (18-7) bounced back from two straight losses to top-ranked Florida with a solid offensive showing against the Bulldogs (9-15). USC travels to Nashville this weekend for an SEC series against Vanderbilt.

"We've got a little momentum, and scoring seven runs is a big deal," USC coach Ray Tanner said. "You hate to make too much out of it, but we usually score three or four. I told the guys tonight to do a little bit more for our pitching staff. And we did. You score six or seven runs and you have a good chance to win in this day and age of college baseball. It was a good effort by our guys."

With four runs in the fifth inning, the Gamecocks blew open a close game, as Christian Walker's RBI single and Erik Payne's two-run triple highlighted the inning.

USC freshman left-hander Jordan Montgomery put together his best outing of the season to pick up his first career win. He threw 5 2/3 innings and allowed just one run on three hits and no walks while striking out four.

"It feels good every time going out there and getting a good quality start, but this one is definitely a good one getting the W," said Montgomery, who lowered his ERA to 3.60.

In the first inning, Marzilli upped his streak of reaching base to 25 games with the bunt single on the first pitch, and Pankake blasted a double into the right-center gap on the second pitch to score Marzilli, although Pankake was thrown out at third base trying to stretch it into a triple.

"It's good to get a run across in that first inning. We kind of played behind (against Florida) it seemed like all weekend. Getting on them early was great," said Pankake, who left the game in the seventh inning after straining his pectoral muscle during an at-bat.

The injury isn't believed to be serious.

Marzilli, who led USC's nine-hit attack with two hits along with Pankake and Tanner English, also believed the Gamecocks needed to reverse what happened against the Gators.

"Today is one of those days where you want to come out and score some runs and do something you didn't do over the weekend. We were able to do that," Marzilli said. "There are still some things to work on, but today was better. We've just got to keep improving."

USC boosted its lead to 3-0 in the third inning on four hits off Tompkins (0-1) – an infield single by English, a hit-and-run single by Marzilli, an RBI infield single by Pankake, and an RBI double to left field by Brison Celek.

Montgomery didn't give up a hit until Nick Orvin's leadoff single in the fourth inning. Orvin scored on Justin Mackert's RBI double to left to cut the lead to 3-1.

"Knowing I have a little lead, I can just go out there and throw and not have to be as worried about it," Montgomery

said. "I was just to eat up some innings and hand it off to the bullpen."

The Bulldogs added their second run on a pinch-hit solo homer by Tyler Griffin off USC reliever Evan Beal in the eighth. They made it 7-3 in the ninth inning when Bo Thompson drilled an RBI double off Adam Westmoreland. But Patrick Sullivan came to get record the final out, which came as a relief to Tanner, especially after last season's result.

"You have to play well down here against the Citadel, and we had a good game," Tanner said.

© 2012 The State Media Co. and wire service sources. All Rights Reserved. gogamecocks.com

Back on track: USC tops Florida 9-3 3/23/12 10:28 AM



Friday, Mar 23, 2012

Posted on Fri, Mar. 23, 2012

# Back on track: USC tops Florida 9-3

### Gamecocks snap out of funk with big win

By NEIL WHITE nwhite@thestate.com

The top-ranked Florida baseball team had won 18 consecutive games entering Thursday night's series opener against South Carolina.

#### Scroll to end of story for video highlights.

But the Gators still can't find a way to beat the No. 8 Gamecocks, who had lost four of their past five games before pulling away to a 9-3 victory before a sellout crowd of 8,242 at Carolina Stadium.

South Carolina (17-5, 1-3 SEC) defeated Florida (20-2, 3-1 SEC) in four of five meetings last season, including the final two in the College World Series championship finals. And that didn't change in the new calendar year as the Gamecocks scored four seventh-inning runs to break a 2-2 tie on pinch-hitter Kyle Martin's two-run single and Erik Payne's two-run double.

"We were just excited to play a good game tonight. It's our first SEC win so that's huge for us, especially coming off a loss last night and the four out of five games," USC left-hander Michael Roth said. "I don't think we were trying to make a statement to Florida or anybody. I think we were trying to make a statement to ourselves to prove we can still play and get out of that funk we were in."

USC right-hander Matt Price (3-1), who was tonight's scheduled starter, picked up the win in relief of Roth with 2 1/3 solid innings. It was Price's return to the closer's role, where he earned All-America status last season, after moving into the starting rotation for five games this season.

But after last weekend's sweep by Kentucky, USC coach Ray Tanner knew his team might be better served with Price finishing games again instead of starting them.

"We made a decision earlier in the week that if this game presented itself in at least a tie situation by the seventh, we were going to try to make it happen," Tanner said. "That's sort of how the scenario played out, and he was pretty special when he got there. Will it be permanent? Possibly. We'll see how it unfolds."

Price looked like the guy who saved 30 games over the past two championship seasons.

"I've always felt that (adrenaline rush) coming from the bullpen so it was good to feel that again," he said.

Florida coach Kevin O'Sullivan thought it looked like the Price of old.

"He dialed it up. He's a competitor," O'Sullivan said. "I'm sure he was wanting to be in that situation again."

The Gamecocks tacked on three runs in the eighth. Adam Matthews led the 12-hit attack with three hits, including a two-run homer in the fourth inning. He had gone through a slump earlier in the season and sat out a few games along the way.

"Adam Matthews was a big story for me. He looked comfortable. He really looked comfortable to me," Tanner said. "He took some good swings up there."

The senior captain was pleased that he could contribute in a big way against the nation's No. 1 team.

"It's big for us going forward, and to do against a good team like Florida means a lot," Matthews said. "Each of our guys is excited about what's ahead, but we've got a lot of work to do. We've got room to make improvement."

Florida reliever Steven Rodriguez (3-1) took the loss after allowing a leadoff single to Evan Marzilli to start the seventh

inning in front of the hits by Martin and Payne.

The pitchers' duel between Roth and Florida right-hander Hudson Randall ended with neither factoring into the decision. Roth threw 6 2/3 innings and allowed two runs, one earned, on four hits and three walks with five strikeouts. Randall tossed 5 2/3 innings and gave up two runs on seven hits and one walk while striking out a career-high 11.

Florida got RBI singles from Preston Tucker in the third and Austin Maddox in the sixth to forge a 2-2 tie heading into the seventh.

The teams meet in the second game of the series at 7 tonight with USC right-hander Forrest Koumas facing Florida left-hander Brian Johnson.

Even with his starting rotation unsettled, Tanner was happy to get the win after a tough week. He noted that he tried to stay less vocal and less edgy in order to relax his team.

"I thought our maturity was pretty good for a team that had been scuffling," he said. "Our guys were a little more relaxed in there."

Team	1	2	3	4	5	6	7	8	9	R	Н	Ε
Florida	0	0	1	0	0	1	0	0	1	2	4	2
South Carolina	0	0	0	2	0	0	4	3	Χ	9	12	2

Florida	ab	r	h	rbi	bb	so	ро	а	lob
Nolan Fontana ss	3	0	0	0	2	0	1	1	0
Daniel Pigott cf/lf	4	1	2	0	0	1	0	1	1
Vickash Ramjit ph	0	0	0	1	0	0	0	0	0
Preston Tucker rf	5	0	1	1	0	0	2	0	2
Mike Zunino c	3	0	0	0	1	1	14	1	2
Taylor Gushue 1b	2	0	0	0	2	2	5	1	0
Austin Maddox dh/p	3	0	1	1	0	0	0	0	0
Jeff Moyer ph	1	0	0	0	0	1	0	0	1
Justin Shafer If	2	0	0	0	0	1	0	0	1
Cody Dent cf	1	1	0	0	1	1	0	0	2
Casey Turgeon 2b	4	1	0	0	0	0	1	1	0
Josh Tobias 3b	4	0	0	0	0	1	0	1	0
Hudson Randall p	0	0	0	0	0	0	1	1	0
Steven Rodriguez p	0	0	0	0	0	0	0	0	0
Ryan Harris p	0	0	0	0	0	0	0	0	0
Corey Stump p	0	0	0	0	0	0	0	0	0
Totals	32	3	4	3	6	8	24	7	9

USC	ab	r	n	rbi	pp	so	ро	а	lot
Evan Marzilli cf	4	1	3	0	0	0	3	0	1
Joey Pankake ss	3	1	1	0	1	1	1	1	1
Christian Walker 1b	2	2	0	0	3	1	8	1	0
LB Dantzler 3b	3	1	0	0	2	1	0	0	0
Grayson Greiner c	3	0	0	0	0	3	6	1	1
Kyle Martin ph	1	1	1	2	0	0	0	0	0
Dante Rosenberg c	1	0	0	1	0	0	2	0	0
Michael Roth p/dh	4	0	0	0	0	3	1	3	3
Brison Celek ph	1	0	1	1	0	0	0	0	0

Back on track: USC tops Florida 9-3 3/23/12 10:28 AM

```
Erik Payne 2b 4 0 1 2 0 2 2 1 0

Tanner English If 4 1 2 0 0 1 3 0 1

Adam Matthews rf 4 2 3 2 0 1 1 0 1

Matt Price p 0 0 0 0 0 0 0 0 0

Totals 34 9 12 8 6 13 27 7 9
```

E - Gushue(1); Shafer(2); Pankake(8); Payne(2). LOB - UF 9; S. Carolina 9. 2B - Payne(2). HR - Matthews(2). SH - Marzilli(3); Pankake(2). SF - Ramjit(1). SB - Fontana(6).

Florida	ip	h	r	er	bb	so	wp	bk	hbp	ibb	ab	bf	fo	go	np
Hudson Randall	5.2	7	2	2	1	11	1	0	0	0	25	26	3	3	97
Steven Rodriguez L,3-1	0.1	1	1	1	0	1	0	1	0	0	2	2	0	0	14
Austin Maddox	0.2	2	3	3	2	0	0	0	0	0	3	6	1	1	25
Ryan Harris	0.2	1	3	3	2	1	0	0	0	0	2	5	0	0	19
Corey Stump	0.2	1	0	0	1	0	1	0	0	0	2	3	0	1	9

### South Carolina ip h r er bb so wp bk hbp ibb ab bf fo go np

Michael Roth 6.2 4 2 1 3 5 0 0 0 0 25 28 8 7 113 Matt Price W,3-1 2.1 0 1 0 3 3 0 0 0 7 11 4 0 44

Win - Price (3-1). Loss - Rodriguez (3-1). Save - None. WP - Randall(2); Stump(1). BK - Rodriguez(2). Pitches/strikes: Randall 97/69; Rodriguez 14/10; Maddox 25/13; Harris 19/10; Stump 9/4; Roth 113/65; Price 44/21.

Umpires - HP: Tony Maners 1B: Mark Chapman 3B: Jeff Head

Start: 7:31 pm Time: 3:03

Attendance: 8,242

Rodriguez faced 1 batter in the 7th.

Video highlights

© 2012 The State Media Co. and wire service sources. All Rights Reserved. gogamecocks.com



Thursday, Mar 15, 2012

Posted on Wed, Mar. 14, 2012

# Marzilli saves the day with his bat, glove

### Junior center fielder has career high 4 RBIs

By NEIL WHITE nwhite@thestate.com

Appalachian State came into Carolina Stadium ready to slay another giant. South Carolina's Evan Marzilli threw back the Mountaineers' rock.

The junior center fielder drilled a bases-loaded double in the seventh inning that scored the decisive runs and made an incredible leaping catch at the wall to start a game-ending double play as the third-ranked Gamecocks rallied to defeat ASU 6-4 Wednesday night.

The comeback win upped USC's record to 15-1, while the Mountaineers, who defeated No. 13 LSU two-of-three on the road earlier in the season, had their 12-game winning streak snapped to fall to 14-3.

USC coach Ray Tanner appreciates his experienced players such as Marzilli, who has served a key role on two national championship teams.

"You want to see your veteran guys up there and give it your best shot," Tanner said. "It doesn't matter if he's 0-for-4. It doesn't matter if he's 2-for-4. He plays every day. He gives you the same thing every single day. His approach is great. That's all you can ask."

Marzilli's defense also saved one of the Clemson wins on that game's final play, and his sprint and leaping grab on a deep drive to the center-field wall in the ninth off the bat of Daniel Kassouf was equally sparkling. It would have tied the game if it left the park, but ASU baserunner Tyler Zupcic was doubled off second on the play instead.

"Off the bat I thought it was a home run or something I had to jump for, but it stayed in the ballpark and ended up where I could get to it. I was lucky to come up with it," Marzilli said.

The Cranston, R.I., native also came up big at the plate. He ripped a ball into the right-center field gap in the seventh off ASU reliever Chad Farmer (1-1) for three runs to turn a 4-3 deficit into USC's first lead of the game.

"I was looking for a ball I could get extended on and he left it over the plate. I got a pitch I could get the bat on," said Marzilli, whose four RBIs tied his single-game career high. He also extended his streak of reaching base to 16 games.

Junior left-hander Tyler Webb pitched 1 2/3 perfect innings to get his second win. Freshman right-hander Evan Beal came on to get the final two outs to record his third save.

The Mountaineers jumped on USC freshman left-hander Jordan Montgomery for four runs in the first inning thanks to the long ball. After Montgomery allowed singles to Hector Crespo and Zupcic, Will Callaway blasted a three-run shot into the ASU bullpen for a quick 3-0 lead. Callaway, a junior shortstop from Greenville, was a former walk-on in the USC program coming out of high school in 2008 but did not make the team before going to Young Harris JC and then ASU.

One out later, Tyler Tewell ripped a home run over the right-field fence to give the Mountaineers a 4-0 lead. But from that point, Montgomery and three relievers combined to retire 23 consecutive batters through the eighth inning.

1 of 3 3/15/12 9:08 AM

"The biggest thing was the bullpen coming out and shutting (them) down like that after the first inning. That's what won us the game tonight," Marzilli said.

Junior first baseman Christian Walker, who had three hits, including an RBI single in the fourth inning to cut the ASU lead to 4-3, cited USC's resilience as a big factor in fighting back.

"That's the good thing about this team. We never hit the panic button," Walker said. "No matter how much we're down or how much we're up, we still play the same, maybe a little bit more energy in the dugout if anything. We're always comfortable. It's a great quality to have as a team, and it's going to win you a lot of games."

USC, which stranded 15 in the game, got one run back in the second off ASU freshman left-hander Jeffrey Springs when LB Dantzler singled with one out and scored on Marzilli's two-out double that dumped into center field. That began the Gamecocks' uphill climb to the win, something that impressed Tanner.

"We fought and we battled, and it was a great game for us to win after getting in that position," Tanner said.

South Carolina travels to Kentucky (18-0) this weekend for its first SEC series of the season.

#### 123456789-RHE

App State	ab	r	h	rbi	bb	so	ро	а	lob
Hector Crespo 2b	4	1	1	0	0	1	3	0	0
Tyler Zupcic cf	4	1	2	0	0	1	2	0	0
Will Callaway ss	4	1	1	3	0	1	3	2	0
Daniel Kassouf dh	4	0	0	0	0	1	0	0	0
Tyler Tewell rf	3	1	1	1	0	0	6	0	0
Jeremy Dowdy c	3	0	0	0	0	0	3	1	0
Noah Holmes 3b	3	0	0	0	0	2	1	0	0
Preston Troutman If	3	0	0	0	0	1	1	0	0
Trey Holmes 1b	3	0	0	0	0	1	5	0	0
Jeffrey Springs p	0	0	0	0	0	0	0	0	0
Tyler Moore p	0	0	0	0	0	0	0	0	0
Will Helms p	0	0	0	0	0	0	0	0	0
Chad Farmer p	0	0	0	0	0	0	0	0	0
Josh Wilson p	0	0	0	0	0	0	0	0	0
Zach Joyce p	0	0	0	0	0	0	0	0	0
Jordan Jessup p	0	0	0	0	0	0	0	0	0
Totals	31	4	5	4	0	8	24	3	0

USC	ab	r	h	rbi	bb	so	ро	а	lob
Evan Marzilli cf	5	1	2	4	0	0	2	1	0
Adam Matthews rf	3	0	0	0	2	0	6	0	1
Christian Walker 1b	4	0	3	1	1	0	6	0	0
Grayson Greiner c	3	0	0	0	2	1	9	0	2
Kyle Martin dh	2	0	0	0	2	1	0	0	3
Brison Celek ph	1	0	0	0	0	0	0	0	3

2 of 3 3/15/12 9:08 AM

Erik Payne 2b	4	1 1	0	0	0	1	0 4
Connor Bright ss	3	0 0	0	0	0	0	10
TJ Costen ph	1	0 0	0	0	1	0	0 0
Joey Pankake ss	1	0 0	0	0	0	0	20
LB Dantzler 3b	4	3 2	0	1	0	2	11
Tanner English If	3	1 1	0	2	0	1	0 1
Jordan Montgomery p	0	0 0	0	0	0	0	0 0
Hunter Privette p	0	0 0	0	0	0	0	0 0
Tyler Webb p	0	0 0	0	0	0	0	0 0
Forrest Koumas p	0	0 0	0	0	0	0	0 0
Evan Beal p	0	0 0	0	0	0	0	0 0
Totals	34	6 9	5	10	3	27	5 15

E - Crespo(2); Callaway 2(9). DP - S. Carolina 1. LOB - S. Carolina 15. 2B - Marzilli 2(7); Walker(4). HR - Callaway(1); Tewell(2). SH - Payne(3). SB - Crespo(12).

#### Appalachian State ip h r er bb so wp bk hbp ibb ab bf fo go np

Jeffrey Springs	3.2 4 3 3	5	1	0	0	0	0	15	20	7	3	74
Tyler Moore	1.0 1 0 0	1	1	0	0	0	0	3	5	0	2	22
Will Helms	1.1 1 0 0	2	0	0	0	0	1	5	7	3	1	17
Chad Farmer L,1-	1 0.1 2 3 2	1	1	0	0	0	1	4	5	0	0	19
Josh Wilson	0.1 0 0 0	1	0	0	0	0	0	2	3	1	0	14
Zach Joyce	1.0 1 0 0	0	0	0	0	0	0	4	4	2	1	13
Jordan Jessup	0.1 0 0 0	0	0	1	0	0	0	1	1	1	0	4

### South Carolina ip h r er bb so wp bk hbp ibb ab bf fo go np

Jordan Montgomery	4.2 4 4 4	0	3	0	0	0	0	18	18	8	3	58
Hunter Privette	1.1 0 0 0	0	3	0	0	0	0	4	4	1	0	19
Tyler Webb W,2-0	1.2 0 0 0	0	2	0	0	0	0	5	5	3	0	21
Forrest Koumas	0.2 1 0 0	0	0	0	0	0	0	3	3	0	2	12
Evan Beal S,3	0.2 0 0 0	0	0	0	0	0	0	1	1	1	0	1

Win - Webb (2-0). Loss - Farmer (1-1). Save - Beal (3). WP - Jessup(1). Pitches/strikes: Springs 74/37; Moore 22/11; Helms 17/8; Farmer 19/9; Wilson 14/7; Joyce 13/8; Jessup 4/2; Montgomery 58/40; Privette 19/13; Webb 21/14; Koumas 12/7; Beal 1/1.

Umpires - HP: Joe Marion 1B: Clint Lawson 3B: Jamie Roebuck

Start: 6:59 pm Time: 2:40

Attendance: 7,278

© 2012 The State Media Co. and wire service sources. All Rights Reserved. gogamecocks.com

3 of 3

Customer Care Subscriber Rewards | Report News | Mobile | Social Media | Facebook | News by E-mail | Twitter | RSS | Media Kit | E-Edition | Contact Us |

Go SPORSOFED ROPER STFRANCIS HEALTHCARE

Charleston Savvy Shopper Cars Classifieds Evening Post Books Jobs Marketplace Lowcountry Paws Obituaries Place an Ad Real Estate Restaurants Subscribe

Monday, March 12, 2012 Good Morning!

High:

Low:

Welcome Guest! | Login With Facebook

#### Weather



Partly Cloudy, 57° 5 day forecast | More HURRICANE GUIDE

# Want to Quit Smoking? Volunteer for Our Research Study. Call 856-3784 or apply online.

## Payne lifts USC over Princeton

Recommend

BY DARRYL SLATER dslater@postandcourier.com Monday, March 12, 2012

Tweet 3

Story Index Census Civil War 150 Your Lowcountry AP Nation/World Offbeat Boeing Lottery Traffic Cam Obituaries

Home

**Local News** 

**News Archive** Bridge Run Politics Columnists Special Reports Report News **Text Alerts** 

#### Watchdog

**Restaurant Inspections Parking Violations** Sex Offender Locator **Busted or Sued** State Salaries Report Fraud/Abuse Child Care Facility **Review and Complaint** info

#### **Sports**

Local Sports High School College Clemson Carolina Battery Family Circle Cup Riverdogs Stingrays National Sports Sports Columnists Life in the Minors

#### **Business**

**Local Business Business Review** Real Estate Automotive Columnists

Multimedia

COLUMBIA -- Erik Payne felt surprised when South Carolina baseball coach Ray Tanner approached him Thursday and asked him to take some ground balls at second

Yes, the position remained unclaimed. But Payne, a sophomore, had played only third base and left field since coming to USC, and hadn't played second since his sophomore year of high school in Richmond. Va. He hadn't played much at USC. period -- just nine games and two starts last year, and three games and one start this

Yet, you couldn't have pegged him as an inexperienced second baseman this weekend, as the Gamecocks swept a three-game series against Princeton and improved to 13-1 with Sunday's 3-1 victory.

Payne on Sunday went 2 for 3 with a run-scoring double and a solo home run, the first of his career. For the weekend, he was 4 for 9 with three put-outs and seven assists, including a 6-4-3 double play Friday with freshman shortstop Connor Bright, a Wando High graduate who, like Payne, started all three games this weekend.

With two non-conference games this week, against Charleston Southern and Appalachian State, before Southeastern Conference play begins Friday at Kentucky, Tanner is still searching for consistency from his middle infield.

Shortstop Joey Pankake has been spotty, and Tanner has yet to find an everyday second baseman among Chase Vergason, TJ Costen and Bright. Tanner offered no guarantees Sunday that Bright or Payne has nailed down either job, but, he said, "I'll probably continue to give them an opportunity to play."

That's all Payne wants. He certainly wasn't going to get it last year at third base, because the fiery Adrian Morales held that spot, or this year there, because LB Dantzler has seamlessly taken over for Morales. And while second base feels different to Payne, he said, "It's a lot better feeling than being behind LB."

When Tanner had Payne take ground balls at second this week, he thought Payne actually looked more comfortable than he looked at third base. But that wasn't the main reason Tanner decided to give Payne a shot this weekend. More than anything, Tanner admired Payne's resilience.

"Quite honestly, there were a couple points last year where it was really difficult for him," Tanner said. "He got frustrated a little bit. But he keeps grinding it out. Guys that do that sometimes surface. He never went away. He had some tough days at practice last year and, really, I thought was immature a little bit as a freshman, which happens

"But he's much more physical now. He has a different body than he did a year ago. I kind of threw him in there because I thought he was the right kind of person."

I didn't know that he would have a pretty good weekend for us, but I did it because of the person that he is and I thought he deserved a chance."

#### **Latest Galleries** »







Experience Hendrix

**Hawk Rawk** Benefit

Washington visit





#### LowCountryMarketplace.com



**Wholesale Appliance Center** LLC 209 Saint James Ave Goose Creek, SC



**GDC Home** 420 Freshfields Dr Johns Island, SC (843) 768-4246

(843) 572-9388



**Wholesale Appliance Center** LLC 209 Saint James Ave

Goose Creek, SC (843) 572-9388

Restaurants Entertainment Health Real Estate Home & Garden Coupons

MOST POPULAR

Shared

Video Audio **Photo Galleries Evening Post Books** eBooks Kindle Edition New! iPhone App Android App Man On The Street In The News Share Photos

#### Entertainment

CharlestonScene **Events** Restaurants Movies TV Listings Music Columnists Games Comics

#### **Features**

Savvy Shopper New! Moxie Your Health Family Life Arts/Travel Home/Garden Food People Faith/Values Your Faith Asking Around Columnists Weddings

#### Supplements

Spoleto Today New! Wine + Food **SEWE** North Charleston Magazine My Charleston Lowcountry Parent Tideline Magazine Lowcountry Paws Attorney Directory Real Estate Guide All Supplements

#### **Blogs**

State Politics **Battery** RiverDogs Stingrays Carolina The Citadel Clemson College of Charleston Prep Sports Lowcountry Links Running Family Life Parenting Lowcountry Roots

#### **Editorial**

**Editorials** Letters to the Editor Submit a Letter Commentary Cartoons

#### **Customer Care**

Contact Us About Us Subscribe Place An Ad Payne also showed this weekend that he could give USC the offense it had been lacking at second base - something Tanner figured might happened based on how well Payne hit in practice, when Payne looked much less tentative than he appeared last

"Morales is a tough cookie to hang around with when you're young," Tanner said. "I think he was a little hard on (Payne), and being new, I'm not sure that Payne understood it on a daily basis. The game was more difficult for him than it ever had been, like it is for most freshmen.

"I've seen it many, many times in my career, where a guy just sticks with it, and at first you're thinking (he's) probably not going to be an every-day guy. But then when he came back this fall, I said, 'He looks a little bit different to me.' He had a little more confidence. The ball was coming off his bat. He'll get some other cracks (at playing time). He may or may not be the guy down the stretch, but I'm happy for what he's done and he deserves to be there.'

Share this story: ⋈ E-mail this story ☐ Printer-friendly version

Copy and paste the link: http://www.postandco



#### Comments

Use the comment form below to begin a discussion about this content.

#### Notice about comments:

Postandcourier.com is pleased to offer readers the enhanced ability to comment on stories. We expect our readers to engage in lively, yet civil discourse. Postandcourier.com does not edit user submitted statements and we cannot promise that readers will not occasionally find offensive or inaccurate comments posted in the comments area. Responsibility for the statements posted lies with the person submitting the comment, not postandcourier.com. If you find a comment that is objectionable, please click "report abuse" and we will review it for possible removal. Please be reminded, however, that in accordance with our Terms of Use and federal law, we are under no obligation to remove any third party comments posted on our website. Read our full Terms and Conditions.

Users can now build user-to-user connections, follow friends' recent posts, add an avatar that fits their personality, and more. If you have posted here before you'll need to sign up again, or if you've never posted before, start now by signing up!

f Login with Facebook To leave a comment,





- Carolina 🔛 (87)
- 2. Wando High teacher fired for showing Rrated movie in class | Charleston, South Carolina 🖵 (56)
- 3. Jenny Sanford questions dog-gone fines | Charleston, South Carolina 🗩 (54)
- 4. HICKS COLUMN: Suppressing voter drives goal of bill | Charleston, South Carolina 💭
- 5. Finishing the Mark Clark: Winners and Losers | Charleston, South Carolina 🖵 (39)
- 6. Family of man killed in fiery crash sues Husk restaurant | Charleston, South Carolina 🦃
- 7. Poston's lawyer cites possible reason for showing movie clip | Charleston, South Carolina 🖵 (33)
- 8. 'Cash-flow issues' plague I-526 | Charleston, South Carolina 🗩 (31)
- 9. BREAKING: Lt. Gov. Ard resigns from office amid ethics scandal | Charleston, South Carolina 💬 (32)
- 10. Police major charged with DUI | Charleston, South Carolina 🗩 (26)



# featured homes

View All Featured Home Ads





CLICK HERE TO SEE ALL

A-1 HANDYMAN I do almost everything. Licensed, bonded, insured. Call Rob 843-795....



Monday, Mar 12, 2012

Posted on Fri, Mar. 09, 2012

# Sean Sullivan: The Gamecocks' comeback kid

# USC outfielder and DH happy to be playing baseball again after severe elbow injury

By NEIL WHITE <a href="mailto:nwhite@thestate.com">nwhite@thestate.com</a>

In the fifth game of the 2011 baseball season, Winthrop center fielder Sean Sullivan lined up a fly ball to make a throw home with a Kent State runner on third base tagging up in an attempt to score.

Sullivan caught the baseball and unleashed his throw, but it never reached home plate.

"As soon as I got to the release point, I heard three pops and the ball ended up going toward the third-base line into left field," he said. "I just looked down, and my arm was already throbbing and starting to bruise. I knew something was really wrong."

Not only had Sullivan torn the ulnar collateral ligament in his elbow, he also had torn his flexor mass muscle away from his elbow. In an instant, he had gone from a promising baseball career to the prospect of never playing the game again because of the severity of the two injuries.

Fast-forward to today, and Sullivan is back on a baseball field, this time in a South Carolina uniform, after a complicated surgery and an arduous rehabilitation period. He has an opportunity to revive his career where his brother, Patrick, plays and his father John once did.

John, who played at USC from 1981-84 and coached under June Raines from 1985-95, can't quite believe how things have worked out for Sean. Chris Mazoue, an orthopedic surgeon affiliated with the USC Sports Medicine Center, told the family after the 5 ½-hour surgery that Sean might not be able to throw a ball more than 45 feet.

So when John watched Sean drive in the go-ahead run in the 11th inning of last week's 3-2 win against Clemson, he said it was a contemplative moment for the entire family.

"The other night I was more appreciative that he didn't have to end it that day at Winthrop. He still has the opportunity at least to play a little bit, and he can end up on a positive note," John said. "That's all I was thinking. He had that opportunity, and it worked out. There's no way I would have thought that was going to happen."

Sean came to USC after graduating over the summer from Winthrop with a degree in sport management. Because he was able to play only two seasons in Rock Hill because of season-ending injuries in two of his four seasons, he retains two seasons of eligibility with the Gamecocks after being granted a hardship appeal. In his two seasons as a starting outfielder for the Eagles, he hit .307 with nine home runs and 78 RBIs.

Now working on his master's degree, Sean didn't know if he'd be able to make USC coach Ray Tanner's 35-man roster unless his elbow was sufficiently healed. He was prepared to step away from the game.

"I'm going to play as long as I can," Sullivan said.

Tanner was more than willing to let Sean rehab in fall camp. He loved the 6-foot-3, 195-pound outfielder's bloodlines, which included his mother Sue's time as a volleyball player at USC in 1983-84, and Sean's successful stint at Winthrop.

"You're talking about a true baseball family. His dad coached, his dad played, his mom was an athlete. I've got great respect for Patrick," Tanner said. "They've been around athletics. They understand it, they get it. Normally, those kids have a little bit of an edge. They have that savvy. They learn it growing up, and it gives coaches a little more comfort having guys like that."

Patrick redshirted as a freshman but has been a part of the two national championship teams as a right-handed pitcher. Both he and his brother played together on a state championship team at A.C. Flora High as well as for the Columbia Blowfish summer collegiate team. The two fought like typical brothers as youngsters but are happy to be reunited.

"I was glad he made the decision to come here. He's always been a Carolina guy," Patrick said. "I know he's always kind of wanted that experience. It's good for him to get that chance."

The two push each other to get better and are candid about the other's performances. Their parents also love that they can go to one place and watch their sons play instead of having to split up. The sons like that as well, especially given the support they've received over the years from John and Sue.

And Sean, despite being 18 months older, appreciates Patrick's status in the program.

"He's one of the veteran guys. I'm one of the new guys just trying to fit in. It's been good," Sean said.

Tanner called Sean's leadership skills an important part of what he has brought to this team, which has its share of freshman starters.

"He has a makeup that's pretty good for our team, as evidenced by a pretty big hit last Friday night. And he's probably going to find himself in some critical situations as we move forward," Tanner said. "We needed him on this team. He brings a lot of those intangibles that are important to a team. His presence is important to me. He can produce on the field as well."

Sean, who is 2-for-11 in four games, will likely serve primarily as a designated hitter — although he did play a few innings in right field in the opening series — with his arm not yet back to 100 percent. He's willing to fill whatever role Tanner needs filled, something that John attributes to his son visualizing the end of his baseball days last year.

"It has really changed his outlook, to be honest. I can see it in the way he approaches things," John said. "Now he's much more relaxed. He's appreciating it a lot more. He doesn't take it for granted any more."

The three Sullivan men each appreciate the other's accomplishments, although there is some mocking debate over who's the best player in the bunch. Patrick, who has a 2-0 record and 1.38 ERA over 17 appearances the past two seasons, would love to face his dad and his brother.

"I think I could personally strike both of them out all the time, every time," Patrick said. "And I'm sure they both think they could hit a home run off me every time."

Both sons have heard the stories from their father, who batted .279 — including .341 in 1982 — with 16 homers, 100 RBIs and 28 stolen bases in his four-year career. John played on two CWS teams (1981-82) and hit a grand slam against Oklahoma State at Rosenblatt Stadium in 1982.

"My dad thinks he is (the best player of the three)," Sean said. "We don't have to discuss that. I could have told you that he'd say that."

Of course, John says the young guys don't appreciate his era.

"They're of the opinion that anything that happens now is a thousand times better than when I was playing out there," he said.

Now that all three are wearing garnet at Carolina Stadium, everybody is happy.

"It would mean I could actually be a part of the family," Sean said. "I've never even been to a regional in four years, and my brother has two national title rings and my dad has two College World Series rings. I just sit at the table and talk about my state championship ring, and that's about it."

© 2012 The State Media Co. and wire service sources. All Rights Reserved. gogamecocks.com



Monday, Mar 12, 2012

Posted on Sat, Mar. 03, 2012

# Gamecocks' old, new leave Tigers blue

### Veterans, rookies propel South Carolina 9-6

BY NEIL WHITE nwhite@thestate.com

With wins on consecutive days against Clemson, the South Carolina baseball team clinched this season's series against its top rival. And for the second day in a row, the Gamecocks did it with key contributions from veterans and newcomers.

In the 9-6 victory Saturday afternoon before a sold-out Carolina Stadium crowd, senior outfielder Adam Matthews and freshman pitcher Evan Beal gave the fans a mix of the old and the new.

Matthews collected a pair of hits, including a three-run homer in the third inning that provided the eventual margin of victory, while Beal tossed four effective innings in relief to keep the Tigers from mounting a comeback.

Beal, a right-hander from Fairfax Station, Va., and eighth-round draft pick of the Kansas City Royals, liked being able to step in and show what he could do in a big situation. After allowing three hits and striking out five, he picked up his first career win.

"You get the adrenaline pumping and you feel good about yourself," Beal said. "Whether you're a senior or a freshman on this club, it doesn't really matter. We're all contributing to a common goal to win a game."

The teams play the final game of the series at 2 p.m. today at Doug Kingsmore Stadium in Clemson. USC right-hander Colby Holmes will face Clemson right-hander Kevin Pohle.

The third-ranked Gamecocks improved to 9-0 on the season — and extended to 19 a winning streak that dates to last season — while the No. 15 Tigers fell to 4-4. USC has won 16 of the past 22 games between the two dating to the start of the 2007 season.

Matthews, who turned down a pro offer from the Baltimore Orioles last summer, hit his blast in the third inning to give USC a 6-2 lead that knocked Clemson starter Dominic Leone (2-1) out of the game. Matthews' first homer of the season, which sailed over the center-field fence, followed a walk to Kyle Martin and infield single by Joey Pankake. After starting the season with a .174 average in the first eight games, Matthews was thrilled to come up big.

"It's finally coming together," he said. "I just continued to stay positive. This is a humbling game, so you've got to take the good with the bad and the bad with the good. It's just showing up every day, trying to get better and making small adjustments."

That the payoff came against Clemson meant even more.

"I've been a part of this rivalry for four years," he added. "It's intense, it's a great atmosphere and it's great college baseball."

More important, he's excited how the team is blending together, especially with so many newcomers contributing.

"Those guys have really come around," Matthews said. "They've gained some experience, especially this Clemson series. They get to see what it's like to play in front of a bunch of fans and experience something they might not have done before."

Third baseman LB Dantzler, a junior college transfer, hit his team-leading third home run, a solo shot in the second for USC's first run. Freshman designated hitter Kyle Martin banged out a pair of hits. Freshman outfielder Tanner English had a pair of hits and an RBI.

But the veterans did their part, too. First baseman Christian Walker doubled in a run, and left-hander Nolan Belcher

recorded the final out of the game for his second consecutive save. But it all boiled down to Beal making his pitches — using a fastball, slider and curve — to keep Clemson from mounting a serious charge.

"We expected him to make an impact for us as a freshman, but it would be a little bit tough for me to say I expected him to do what he did today against a team as good as Clemson," USC coach Ray Tanner said. "He went out there in a very difficult situation and got eight or nine in a row. He gave us a chance to keep the game where it was, and that was impressive. He had pretty good poise out there."

USC starter Matt Price couldn't make it out of the fifth inning, which made Beal's emergence more important.

Clemson coach Jack Leggett saluted Beal's breaking pitches, but he believed his team's shaky pitching proved the difference in allowing six early runs.

"We just didn't pitch very well in the second and third innings and let the game slide away from us," Leggett said.

Clemson third baseman Richie Shaffer had an RBI double in the fifth and a two-run homer in the ninth, but it wasn't enough to get the Tigers back in the game. Senior shortstop Jason Stolz, who had a two-run single in the second inning, also cited Clemson's failure to get enough key hits.

"The key thing in these series is they're so emotional and so intense that you've got to take advantage of every time you get runners on base," Stolz said "The team that comes out on top is the one with the guys who get hits in clutch situations. Unfortunately, we couldn't get enough of those today. We got behind and weren't able to claw back in."

Stolz hopes his team can get enough hits to salvage a win in today's finale to avoid a sweep. Beal, meanwhile, hopes the USC pitching can keep doing what it has done for the past two days.

"They've got good hitters, and we know it," Beal said. "But if we fill up the zone and play our game, we know we can win."

### 123456789-R H E

Clemson 0 2 0 0 2 0 0 0 2 - 6 8 1 South Carolina 0 3 3 0 1 0 0 2 X - 9 11 2

CLEMSON	ab	r	h	rbi	bb	so	ро	а	lob
Thomas Brittle cf	2	1	0	0	2	1	4	0	0
Steve Wilkerson 2b	5	1	0	0	0	1	3	1	3
Richie Shaffer 3b	5	2	2	3	0	1	0	2	0
Phil Pohl c	4	1	1	1	1	1	8	0	0
Brad Felder rf	5	1	1	0	0	1	1	0	1
Garrett Boulware If	4	0	1	0	0	1	0	0	0
Dominic Attanasio dh	2	0	0	0	0	1	0	0	0
Jay Baum ph	1	0	0	0	0	1	0	0	2
Joe Costigan ph	1	0	1	0	0	0	0	0	0
Jason Stolz ss	4	0	1	2	0	2	0	3	1
Jon McGibbon 1b	4	0	1	0	0	1	8	0	1
Dominic Leone p	0	0	0	0	0	0	0	1	0
Jonathan Meyer p	0	0	0	0	0	0	0	1	0
Patrick Andrews p	0	0	0	0	0	0	0	1	0
Mike Kent p	0	0	0	0	0	0	0	0	0
Totals	37	6	8	6	3	11	24	9	8

USC	ab	r	h	rbi	bb	so	ро	а	lob
Evan Marzilli cf	4	0	0	0	1	1	2	0	1
Tanner English If	4	1	2	1	0	1	1	0	2

Christian Walker 1b	<del>\$</del>	1 2	1	9	1	<u> </u>	2	ð
Kyle Martin dh	4	2 2	0	1	2	0	0	1
Joey Pankake ss	4	2 1	1	1	1	1	2	0
Adam Matthews rf	4	2 2	3	0	0	1	0	3
Dante Rosenberg c	4	0 1	1	0	1	10	1	0
Chase Vergason 2b	2	0 0	0	1	0	2	2	0
Matt Price p	0	0 0	0	0	0	0	0	0
Tyler Webb p	0	0 0	0	0	0	0	0	0
Evan Beal p	0	0 0	0	0	0	1	0	0
Nolan Belcher p	0	0 0	0	0	0	0	0	0
Totals	35	9 11	8	4	8	27	8	10

E - WILKERSON(2); Pankake 2(5). LOB - CU 8; S. Carolina 10. 2B - SHAFFER(4); FELDER(1); Walker(1); Martin(2). HR - SHAFFER(3); Dantzler(3); Matthews(1). HBP - BRITTLE; English; Walker; Vergason. SH - Matthews(3). SB - English(1).

Clemson	ip	h	r	er	bb	so	wp	bk	hbp	ibb	ab	bf	fo	go	np
Dominic Leone L,2-1	2.1	4	6	6	3	2	0	0	2	0	10	16	3	2	59
Jonathan Meyer	3.0	4	1	0	1	4	0	0	1	0	14	16	2	3	62
Patrick Andrews	2.1	3	2	2	0	2	0	0	0	0	10	10	1	4	29
Mike Kent	0.1	0	0	0	0	0	0	0	0	0	1	1	0	1	3

South Carolina	ip	h	r	er	bb	so	wp	bk	hbp	ibb	ab	bf	fo	go	np
Matt Price	4.1	5	4	4	2	6	1	0	1	0	19	22	6	1	101
Tyler Webb	0.1	0	0	0	0	0	0	0	0	0	2	2	1	0	6
Evan Beal W,1-0	4.0	3	2	2	1	5	1	0	0	0	15	16	2	5	72
Nolan Belcher S.2	0.1	0	0	0	0	0	0	0	0	0	1	1	0	1	2

Win - Beal (1-0). Loss - LEONE (2-1). Save - Belcher (2). WP - Price(1); Beal(1). HBP - by LEONE (Vergason); by LEONE (English); by Price (BRITTLE); by MEYER (Walker). Pitches/strikes: LEONE 59/32; MEYER 62/43; ANDREWS 29/21; KENT 3/3; Price 101/67; Webb 6/5; Beal 72/46; Belcher 2/2.

Umpires - HP: Tony Walsh 1B: Randy Harvey 2B: Jack Cox 3B: A.J. Lostaglio

Start: 2:48 pm Time: 3:08

Attendance: 8,242

© 2012 The State Media Co. and wire service sources. All Rights Reserved. gogamecocks.com



Wednesday, Feb 29, 2012

Posted on Tue, Feb. 28, 2012

# Pankake makes the most of special day

## Freshman hits his first home run

By NEIL WHITE nwhite@thestate.com

The South Carolina baseball team found a fitting way to celebrate National Pancake Day.

Freshman shortstop Joey Pankake hit a solo homer in the fourth inning to provide the margin of victory in a 2-1 victory against Presbyterian on Tuesday afternoon at Carolina Stadium. He drilled the ball over the fence in left-center field for the first homer and RBI of his young career to give the No. 3 Gamecocks their first lead of the day, which four USC pitchers made stand up.

Pankake admitted that his special day ended as well as it started.

"I got to go get me some free pancakes today at IHOP so that was pretty fun," he said. "I always do that back home in Easley. I have for the past few years. It started the day off nice."

USC coach Ray Tanner continues to see steady progress from Pankake, who was drafted out of Easley High by the Texas Rangers last summer, on the offensive and defensive end.

"He's just gotten more comfortable. He's a guy that we recruited because we thought he was really good, and he is," Tanner said. "The ability is there. He's got a good arm, he's got some power, and he can run pretty good. He does seem to be playing a little more relaxed, which is a good thing. You feel like when a ball is hit his way that he's going to make a play."

The Gamecocks upped their record to 7-0 with their first mid-week win of the season, while the Blue Hose dropped to 0-8. But baseball is unlike other sports, where a good opposing pitcher on the mound can neutralize any team. PC freshman left-hander Beau Dees, who was making his first start, handcuffed the Gamecocks, allowing two runs on four hits with one walk and five strikeouts over 7 1/3 innings.

"Beau Dees was impressive. I told the young man after the game that if you pitch that well, you deserve to win. He did everything he could to keep Presbyterian with a chance to win the game," Tanner said. "I've been in this game a long time, and this riddle has never been solved. Those lefties just continue to do that. They've been carving up people for a long, long time."

But Pankake solved him in one at-bat.

"He was keeping us off-balance," Pankake said. "I was trying to get the bat to the ball and put something in play to get something started. It just happened to go out."

USC left-hander Jordan Montgomery, who also was making his first start, pitched four solid innings, although he gave up a first-inning run, and three relievers pitched shutout baseball the rest of the way.

Junior left-hander Nolan Belcher pitched 2 1/3 scoreless innings of relief to pick up his first win since beating Wofford in May of 2010. He missed the 2011 season because of Tommy John surgery.

"It feels good to get back out there and get an opportunity," Belcher said. "It's fun pitching, so I'm glad to be back. I was trying to come out of the bullpen in a tight game and throw strikes and get ahead and let my defense work for me."

Junior right-hander Ethan Carter also pitched 2 1/3 scoreless innings, while junior left-hander Tyler Webb got the final out for his first save.

"Once again, the pitching staff did a heck of a job for us to keep us in a position to win," Tanner said. "We needed for

those guys to be good. There was no cushion today."

The Blue Hose took a 1-0 lead in the first when Gabe Grammer, who led off with a single, scored on Tony Micklon's one-out bloop single. The Gamecocks tied the game in the third on a leadoff triple to second baseman T.J. Costen, who scored on Evan Marzilli's RBI groundout.

USC plays No. 15 Clemson (4-2), this weekend in a three-game series, but Belcher said the Gamecocks weren't overlooking the Blue Hose.

"We definitely weren't looking ahead at all," he said. "We knew PC was going to come in here and give us a good game. They've played us tight ever since I've been here."

#### 123456789-RHE

Presbyterian 1 0 0 0 0 0 0 0 0 - 1 5 0 South Carolina 0 0 1 1 0 0 0 0 X - 2 4 0

PC	ab	r	h	rbi	bb	so	ро	а	lob
GRAMMER, Gabe cf	4	1	1	0	0	1	4	0	0
WILLIAMS, Andrew 2b	3	0	1	0	0	0	1	1	0
LIZANICH, Jay 3b	3	0	0	0	0	0	2	2	1
MICKLON, Tony If	4	0	2	1	0	2	1	0	1
BRYANT, Kenny 1b	4	0	0	0	0	1	6	1	1
PEDEN, Matt dh	3	0	0	0	0	0	0	0	0
SWAB, Robby c	2	0	0	0	1	1	5	0	0
PAUL, Brandon rf	3	0	0	0	0	1	1	0	1
PRESTON, Aaron rf	0	0	0	0	0	0	1	0	0
MOTRONI, Billy ss	3	0	1	0	0	0	2	0	0
DEES, Beau p	0	0	0	0	0	0	1	2	0
MORRIS, Ryan p	0	0	0	0	0	0	0	0	0
RICCHI, Michael p	0	0	0	0	0	0	0	0	0
Totals	29	1	5	1	1	6	24	6	4

USC	ab	r	h	rbi	bb	so	ро	а	lob
Evan Marzilli cf	4	0	2	1	0	0	6	0	0
Tanner English If	3	0	0	0	0	1	2	0	0
Grayson Greiner c	3	0	0	0	1	1	6	2	0
Brison Celek 1b	1	0	0	0	1	0	4	0	0
Christian Walker 1b	0	0	0	0	1	0	3	0	0
LB Dantzler 3b	4	0	0	0	0	1	0	2	6
Joey Pankake ss	3	1	1	1	0	0	1	3	0
Adam Matthews rf	3	0	0	0	0	1	2	0	0
Erik Payne dh	3	0	0	0	0	1	0	0	0
TJ Costen 2b	1	1	1	0	0	0	3	1	0
Chase Vergason 2b	2	0	0	0	0	0	0	0	0
Jordan Montgomery p	0	0	0	0	0	0	0	1	0
Nolan Belcher p	0	0	0	0	0	0	0	0	0
Ethan Carter p	0	0	0	0	0	0	0	1	0
Tyler Webb p	0	0	0	0	0	0	0	0	0
Totals	27	2	4	2	3	5	27	10	6

DP - S. Carolina 1. LOB - PC 4; S. Carolina 6. 3B - Costen(1). HR - Pankake(1). HBP - WILLIAMS, A.; Walker. SH - LIZANICH, J.(1); English(2). SB - Marzilli(3). CS - BRYANT, K.(1).

**Presbyterian** ip h r er bb so wp bk hbp ibb ab bf fo go np DEES, Beau L,0-1 7.1 4 2 2 1 5 1 0 1 0 25 28 10 7 100 0.1 0 0 0 2 0 0 0 0 0 1 3 1 0 MORRIS, Ryan 12 RICCHI, Michael 0.1 0 0 0 0 0 0 0 0 1 1 1 0 5

**South Carolina** ip h r er bb so wp bk hbp ibb ab bf fo go np Jordan Montgomery 4.0 4 1 1 0 1 0 0 1 0 13 15 4 5 46 Nolan Belcher W,1-0 2.1 1 0 0 0 3 0 0 8 8 3 1 34 **Ethan Carter** 2.1 0 0 0 1 2 0 0 0 8 3 2 31 0 Tyler Webb S,1 0.1 0 0 0 0 0 0 0 0 1 1 1 0 2

Win - Belcher (1-0). Loss - DEES, B. (0-1). Save - Webb (1). WP - DEES, B.(1). HBP - by Montgomery (WILLIAMS, A.); by DEES, B. (Walker). Pitches/strikes: DEES, B. 100/63; MORRIS, R. 12/3; RICCHI, M. 5/3; Montgomery 46/29; Belcher 34/20; Carter 31/21; Webb 2/1.

Umpires - HP: Clint Lawson 1B: Barry Chambers 3B: Ben Sass

Start: 4:00 pm Time: 2:06

Attendance: 6,521

© 2012 The State Media Co. and wire service sources. All Rights Reserved. <u>aggamecocks.com</u>

Monday, 27 February 2012 00:02

# Pitching pushes Gamecocks to sweep over Phoenix Featured

By Isabelle Khurshudyan, *Sports Editor* ikhurshudyan@dailygamecock.com

Share this article	:		
font size	Print	E-mail	Be the first to comment!
Rate this item			(0 votes)

#### USC tops Elon after allowing just seven hits in the series



For most of the weekend series against Elon, the South Carolina dugout was quieter than usual.

With a no-hitter going through 8.2 innings in Game 1, and then another no-hitter going until the fifth in Game 2, none of the players could talk about the no-hitters so as to not jinx them.

"You think about it, but at the same time, you want to try to get it out of your head as soon as possible," said first baseman Christian Walker. "You don't want to sit there and blame yourself for it (not happening) just because you were thinking about it."

Though the Gamecocks would ultimately get through the weekend without their first no-hitter since 1975, they would sweep the Phoenix by scores of 8-1, 3-2 and 6-0, respectively, behind dominating starting pitching.

Though USC coach Ray Tanner said he wasn't engrossed in getting a no-hitter in the fourth and fifth games of the season, he was happy with his pitching after USC had 32 strikeouts and allowed just seven hits over the series.

"I think it's the reason we've had a chance to win our games," Tanner said. "We've played pretty good defense, but we haven't been a potent team offensively. We scored some runs and we won, but we've been able to win our games because of our pitching staff."

All three starting pitchers were on a restricted pitch count, just as they were for the opening series against Virginia Military Institute. Though Tanner said he left Friday starter Michael Roth in an inning longer than he wanted to, he pulled Saturday starter Matt Price after he threw 81 pitches through five innings.

Price, who said his arm tired toward the end of his first outing against VMI, allowed just one hit and struck out a career-high eight batters. He and reliever Tyler Webb combined for 16 strikeouts.

In his first outing, Price struggled with his command, hitting three batters and walking another three, though he didn't allow a hit and had seven strikeouts. Against Elon, Price issued just one walk.

"You're only as good as your last start," Price said. "I just wanted to go out there and prove everybody wrong."

While the Phoenix was able to avoid the shutout in the first two games of the series with late-game rallies, USC got its shutout in Game 3 behind Colby Holmes' start. He pitched 5.2 innings, striking out six, walking three and allowing just three hits.



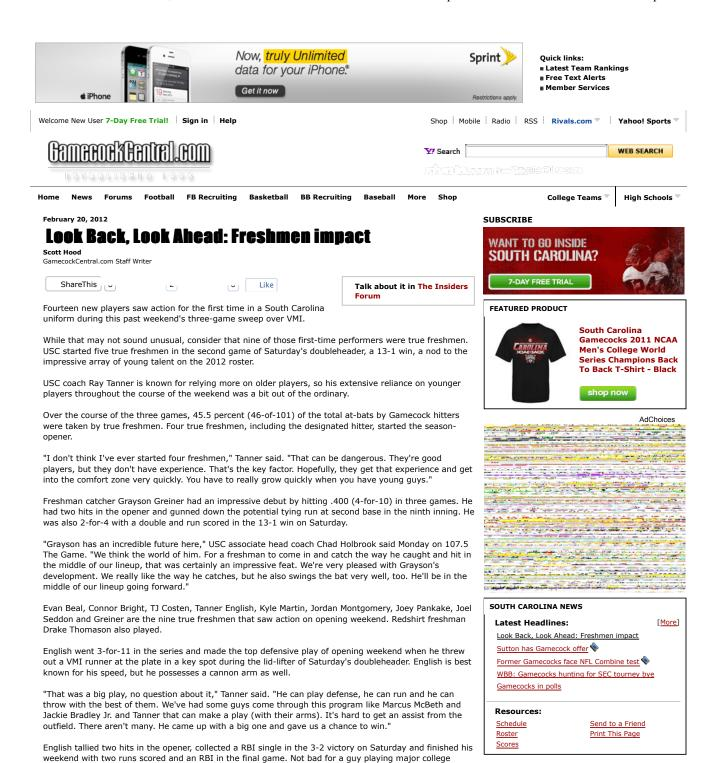
Who is your favorite Gamecock baseball player?

- Michael Roth
- Matt Price
- Evan Marzilli
- Adam Matthews
- O Christian Walker
- Other

Vote

View details

2 of 3 2/27/12 9:11 AM



1 of 3 2/21/12 9:48 AM

baseball for the first time in front of a combined weekend total of 25,000 fans.



Freshman Joey Pankake started all three games this past weekend at shortstop.

Tanner English played a lot this weekend and got into a lot of situations," Tanner said. "He beat out a double-play ball (Saturday). This was valuable for him. We've been practicing since the fall, but it's not the same as cranking it up this weekend.'

Costen belted his first career homer, a two-run shot in the eighth inning, and scored two runs in the second game on Saturday.

Chris Gillespie In the series finale, Martin started at first base and went 3-for-5 with a double, RBI and two runs scored in

the 13-1 victory. Martin is stuck behind Christian Walker at first, so his playing time might be limited in 2012. Starting next season, though, he should be USC's starting first baseman.

"The more at-bats we give Kyle Martin, the more he's going to be comfortable," Tanner said.

PLAYER OF THE WEEK: Evan Marzilli; LAST WEEK'S RECORD: 3-0: OVERALL RECORD: 3-0 (0-0 SEC);

POLLS: No. 3 in Baseball America; No. 2 in Collegiate Baseball; No. 2 in NCBWA poll.

#### LAST WEEK'S RESULTS:

Fri. 2/17 - v. VMI, W 2-1

Sat. 2/18 - v. VMI, W 3-2 (Game 1)

Sat. 2/18 - v. VMI, W 13-1 (Game 2)

CARTER COUNTRY: Junior right-hander Ethan Carter returned to the mound for USC for the first time since the 2010 College World Series, in relief of Matt Price on Saturday, and was credited with the victory in the 3-2 win.

After taking the mound with the bases loaded and no outs in the top of the sixth, Carter hurled a career-high four innings for USC. He gave up a run on a single but got a huge boost when English threw out the potential go-ahead run at the plate.

Carter, who pitched last year at Louisburg (N.C.) College, fanned six of the 13 VMI batters he faced. With his patented slider working flawlessly, 32 of the 42 pitches Carter threw were strikes, an impressive strike percentage of 76.2 percent.

"My job was to go in there and pound the strike zone," Carter said. "I felt pretty good with all my stuff. It was nice being back out there. I told the guys (Friday) in the locker room that it felt good to put the uniform back on again."

ELON COMES CALLING: USC will return to action at 3 p.m. on Friday in the opener of a three-game series against Elon, whose program has risen in the Division I ranks in recent years. The Phoenix finished last season 36-21 overall, 23-7 in the Southern Conference.

Elon hosted a four-team tournament this past weekend and won all three games, beating Akron on Friday in the season-opener before sweeping George Mason on Saturday.

Game times for the Elon series are 3 p.m. Friday and 1:30 p.m. on Saturday and Sunday.

- \* It might be a new season, but one thing remains the same for USC great pitching. In the three wins over Elon, 11 pitchers saw action and combined for 36 strikeouts and just four walks in 27 innings. They compiled a 1.33 ERA while VMI hitters batted just .121 for the weekend with only one extra-base hit and 11 total hits.
- \* Junior left-hander Tyler Webb won his seventh career game in the 2-1 win over VMI in the opener. Webb's last win came on May 17, 2011, in a 9-5 win over UNC Asheville. Webb relieved starter Michael Roth and worked 2 1-3 scoreless innings with just one hit and struck out four.
- st USC is ranked second in the nation in college baseball attendance after opening weekend averaged 7,751 fans per game.
- \* Junior Evan Marzilli was USC's leadoff hitter in all three games this past weekend and hit .500 (6-for-12) with a .538 on-base percentage. Marzilli enjoyed a 3-for-4 day at the plate and scored the game-winning run in the opener. He went 3-for-4 with a triple, a run scored and two RBIs in Saturday's 13-1 win.
- \* In addition to Beal, Bright, Costen, English, Greiner, Martin, Montgomery, Pankake and Seddon, other players debuting for USC this past weekend were third baseman LB Dantzler, right-hander Hunter Privette, outfielder Sean Sullivan, Thomason and second baseman Chase Vergason.
- \* USC's 16-hit total in the 13-1 win over VMI on Saturday represents the most hits by a Gamecock team since April 24, 2011, when the Gamecocks tallied 18 hits in a 13-4 win over Mississippi State. It is also

2 of 3 2/21/12 9:48 AM



Monday, Feb 20, 2012

Posted on Fri, Feb. 17, 2012

# Back to business: Gamecocks win opener

### Dantzler introduces himself with timely hitting

By NEIL WHITE nwhite@thestate.com

The South Carolina baseball team honored many of its heroes from last season's national championship team before Friday's game, but a new hero emerged by the time the 2012 season opener ended.

LB Dantzler, a junior third baseman from the State College of Florida, laced a two-out single into center field in the eighth inning to give the two-time defending champs a 2-1 win over VMI before a sellout crowd of 8,242 at Carolina Stadium.

His first hit could not have come at a better time in a game that settled quickly into a pitchers' duel — a scene reminiscent of last season when the Gamecocks won so many close games late with timely hits and strong pitching.

"It's pretty special," Dantzler said. "I'm just glad I could help the team win. That's always the most important thing, getting the win. I'll definitely remember it for probably the rest of my life."

Inserted into the cleanup spot, Dantzler impressed coach Ray Tanner, who began his 16th season at the helm and watched his team win an opener for the 14th straight season. Tanner liked how his newcomer handled the pressure, especially the way he took a 0-2 pitch from VMI reliever Alan Watts and lined it sharply.

"He's a new player, but he's comfortable with the bat in his hand," Tanner said. "We threw him in the middle of the order right away. He had a good preseason. But it was a big swing for us after being down in the count. It's great to see."

The hit drove in leadoff man Evan Marzilli, who began the rally with a bunt single for his third hit of the day and moved to second on Adam Matthews' sacrifice bunt.

"I wanted to see where the infielders were going to play. If they were playing me back, I was going to do that," Marzilli said. "That was my original intention. The key thing was just getting on base and getting that run across."

The junior center fielder also likes the look of his new teammate.

"He's a great hitter," Marzilli said. "Hopefully, he'll keep on delivering and get some key base hits like that."

Junior left-hander Tyler Webb picked up the win with 21/3 innings of scoreless relief. Sophomore right-hander Forrest Koumas, the team's new closer, got the final two outs for his first save. In a tight game, Tanner had to go with veteran arms to finish things.

"The mission today was to put the guys out there that have a little bit of experience," he said. "They did a nice job for us."

USC senior left-hander Michael Roth left after 89 pitches over six innings. He gave up one run on four hits while walking none and striking out six. VMI right-hander Coby Cowgill matched Roth with seven solid innings. The only run he allowed was unearned, as he gave up seven hits and walked one.

With those two pitchers starting, Tanner expected a low-scoring game.

"I've been anticipating all week Cowgill was going to be difficult. He's a veteran guy and had some good games last year. He was very efficient," Tanner said.

But the coach also knows that's the way of the world in college baseball with lower-scoring games the result of new bats introduced last season.

"Runs are hard to come by. The ball stays in the park. Not too many swings are going to leave the yard any more," Tanner said. "You've got to play defense and score when you have an opportunity. We're delighted we were able to win a game late today."

VMI took a 1-0 lead in the second inning when Cameron Walker drilled a one-out single and scored on a bloop single by Drew Bryan into left field.

The Gamecocks got the run back in the third. Junior second baseman Chase Vergason hit into a fielder's choice. With two outs, Marzilli singled to center to put runners on first and second before a wild pitch and a passed ball scored Vergason.

With six new players starting, it took the No. 3 Gamecocks some time to relax, especially in front of the big crowd. Dantzler admitted to some butterflies.

"Everybody's a little nervous. About the fourth inning, after we made a few plays, we started getting settled in,"

Dantzler said. "After the first inning or two, I kind of settled in and it just kind of became baseball after the first at-bat."

He noted the former players have been helpful in the transition.

"Scott Wingo has been real good talking to me about what to expect. All of them have just been kind of hanging around and helping you get ready," Dantzler said.

The second game of the series is at noon Saturday. The starting time was pushed up due to potential inclement weather later in the day. Junior right-hander Matt Price will draw the start for USC.

### **123456789-RHE** VMI 010000000-151 USC 00100001X-291

VMI	ab	r	h	rbi
TARSOVICH, Jordan If	4	0	1	0
MORLEY, Jacob rf	4	0	1	0
PICCIRILLI, George 1b	4	0	1	0
ANGUS, Brandon pr	0	0	0	0
DICKINSON, Rob cf	4	0	0	0
WALTER, Cameron dh	4	1	1	0
WORTHINGTON, Chase 3b	3	0	0	0
BRYAN, Drew ss	3	0	1	1
WINN, Matt c	3	0	0	0
DWYER, Nick 2b	3	0	0	0
COWGILL, Coby p	0	0	0	0
WATTS, Alan p	0	0	0	0
Totals	32	1	5	1

USC	ab	r	h	rbi
Evan Marzilli cf	4	1	3	0
Adam Matthews rf	3	0	0	0
Christian Walker 1b	4	0	0	0
LB Dantzler 3b	4	0	1	1
Grayson Greiner c	3	0	2	0
Joey Pankake ss	3	0	0	0
Kyle Martin dh	3	0	1	0
Tanner English If	3	0	2	0

Chase Vergason 2b 3 1 0 0

Michael Roth p 0 0 0 0

Tyler Webb p 0 0 0 0

Forrest Koumas p 0 0 0 0

Totals 30 2 9 1

E - BRYAN, D.; Pankake. DP - VMI 1. LOB - VMI 4; S. Carolina 7. HBP - Greiner. SH - Matthews. CS - ANGUS, B.; Marzilli; English.

VMI ip h r er bb so wp bk hbp ibb ab bf fo go np COWGILL, Coby 7.0 7 1 0 1 2 1 0 0 0 26 27 9 7 92 WATTS, Alan L,0-1 1.0 2 1 1 0 1 0 0 1 0 4 6 1 1 18

 South Carolina
 ip
 h
 r
 er
 bb
 so
 wp
 bk
 hbp
 ibb
 ab
 bf
 go
 np

 Michael Roth
 6.0
 4
 1
 1
 0
 6
 0
 0
 0
 0
 23
 23
 4
 8
 89

 Tyler Webb W,1-0
 2.1
 1
 0
 0
 4
 0
 0
 0
 0
 8
 8
 1
 2
 36

 Forrest Koumas S,1
 0.2
 0
 0
 0
 0
 0
 0
 0
 0
 7

WP - COWGILL, C., HBP - by WATTS, A. (Greiner). PB - WINN, M., Pitches/strikes: COWGILL, C. 92/54; WATTS, A. 18/11; Roth 89/63; Webb 36/23; Koumas 7/4.

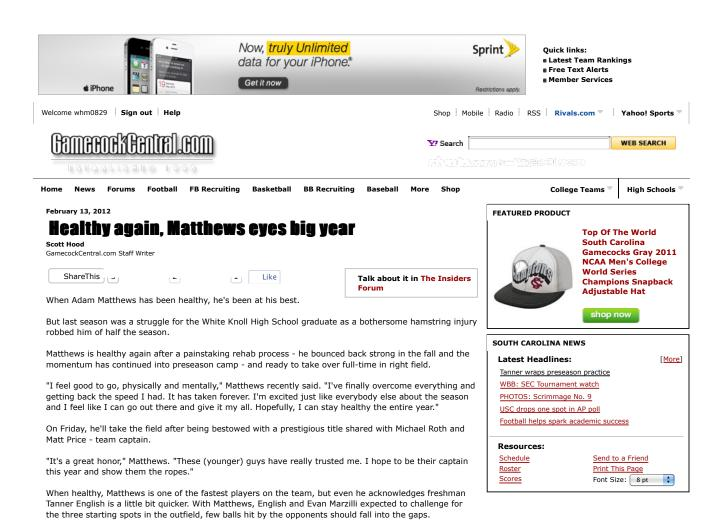
Strikeouts - TARSOVICH, J; PICCIRILLI; DICKINSON, R 2; WALTER, C. 2; BRYAN, D.; WINN, M. 2; DWYER, N. 2; Matthews 2; Pankake. Walks - Pankake.

Umpires - HP: Randy Hoback 1B: Barry Chambers 2B: Mike Guerry 3B: Richie Tallent

Start: 3:02 pm Time: 2:04

Attendance: 8.242

© 2012 The State Media Co. and wire service sources. All Rights Reserved. gogamecocks.com



running around. The ground we can cover (is amazing). Not many balls will drop."


"That kid can run", Matthews said. "Back when I first got here, I could give him a run for his money. We have a good group of athletic, fast guys. We have a great all-around athletic club. It's fun out there

English, a freshman from Murrels Inlet (St. James High), has impressed Matthews with his physical skills in the field.

"He's a great defensive outfielder," Matthews said. "And he's made a lot of strides at the plate as well. With his speed, he just needs to continue putting the ball on the ground and running. He has made a lot of progress since the fall. He's going to have a great career here. The freshmen have really come in and showed what they have to offer and showed their athleticism."

Hobbled by the strained hamstring, Matthews was limited to 34 games last season as USC won its second straight national title, compiling a .264 batting average with two homers and 14 RBIs in 110 at-bats.

Even though he couldn't play, Matthews sought to turn a negative into a positive.



Paul Collins

"It was extremely frustrating," Matthews said. "I had to sit back, which is something no one likes to do and something I wasn't very familiar with. But I learned to work through it. I got some coaching experience being on the bench. When I saw someone doing something that had to be tweaked, I could help them a little bit. Hopefully, I helped a couple of guys out. It was frustrating, but I got over it."

But Matthews was healthy enough to score one of the most dramatic runs of the year for the Gamecocks. With a spot in the national championship series on the line, Matthews pinch-ran for Brady Thomas in the bottom of the 13th inning against Virginia in Omaha, Neb., on June 24.

Matthews moved to second on a throwing error by the Virginia pitcher before crossing the plate moments later on another throwing error by the same pitcher, when his throw to third base in an attempt to force Matthews sailed wide of the bag.

1 of 2 2/14/12 9:31 AM

Adam Matthews scored one of the Matthews easily raced home to give USC a thrilling 3-2 victory that most dramatic runs of the 2011 season against Virginia in Omaha. rival Florida.

When Matthews stayed injury-free in 2010 as a sophomore, he batted .307 with seven homers and 31 RBIs in 64 games (56 starts). Despite missing a large chunk of the season in 2011, Matthews was selected by Baltimore in the 23rd round of the Major League Baseball draft, but chose to return to school.

USC opens its quest for a three-peat at 3 p.m. on Friday when it hosts VMI in the first of a three-game series at Carolina Stadium.

Even though the Gamecocks will feature several new players in 2012, Matthews insisted the expectations won't diminish. Ray Tanner is well known for his "one day at a time" approach, but the goal for USC remains the same - get to Omaha.

"This is a great program and we want our expectations to be high," Matthews said. "We know what we're capable of doing. To have that pressure on us and for the crowd to want us to succeed at the highest level, that's completely fine with us. We embrace that and want to run with it.'

Being a local product from Lexington, Matthews was given the rock-star treatment when he visited his former high school last week for the first time in four years and talked with some of the teachers and students.

His most popular possession? The national championship rings, of course.

"It was kind of surreal. It was a great experience going back and talking to some of the young students and telling them about how I've overcome some adversity," Matthews said. "God has really blessed me since I've been here. It's been a lot of fun."

If you have any questions about this feature or wish to discuss it, visit The Insiders Forum: http://southcarolina.rivals.com/forum.asp?fid=1824



Follow us on Facebook at facebook.com/GamecockCentral Follow us on Twitter at twitter.com/GamecockCentral

D. McCallum

Rivals.com is your source for: College Football | Football Recruiting | College Basketball | Basketball Recruiting | College Baseball | High School | College Merchandise

Site-specific editorial/photos ©2012 GamecockCentral.com. All rights reserved. This website is an officially and independently operated source of news and information not affiliated with any

About | Advertise with Us | Contact | Privacy Policy | About our Ads | Terms of Service | Copyright/IP policy | Yahoo! News Network

Statistical information ?2007 STATS LLC All Rights Reserved.

2 of 2 2/14/12 9:31 AM Quiet confidence of Colby Holmes 2/13/12 9:12 AM



Monday, Feb 13, 2012

Posted on Fri, Feb. 10, 2012

# **Quiet confidence of Colby Holmes**

### Holmes happy to toil in the shadows of his All-American pitching cohorts

By NEIL WHITE <a href="mailto:nwhite@thestate.com">nwhite@thestate.com</a>

Pitching in a rotation that features standouts like Michael Roth and Matt Price might unnerve some pitchers. Not Colby Holmes.

South Carolina's junior right-hander enjoys being one step out of the spotlight.

"Being the low guy in the rotation is a good feeling," he said. "It's great being behind those two All-Americans."

USC coach Ray Tanner says there would never be any reason for Holmes to feel underappreciated.

"He might be overshadowed by a lot of the fans and the attention the program got, but not by the coaching staff or his teammates," Tanner said. "We know what he contributed, and we hope he does a little bit more this year."

After beginning last season in the bullpen, Holmes moved into the weekend rotation in the third SEC series and pitched well enough to stay there. He earned conference pitcher of the week honors for strong performances against Tennessee and Arkansas. He picked up the win with a solid outing against Alabama in the final series of the regular season to help the Gamecocks clinch the SEC championship along with Florida and Vanderbilt.

After a good start against Virginia in the College World Series, Holmes finished the season with a 7-3 record, 3.69 ERA and 77 strikeouts in 851/3 innings.

"Last year was a great experience for me," Holmes said. "It taught me a lot of things that, hopefully, I can carry into this year."

He looks forward to the prospect even if that means pitching the third game of a weekend behind Roth, a senior left-hander who won 14 games last season, and Price, a dominating closer the past two seasons now in the rotation.

"Those guys are going to be showing out in front of me," Holmes said. "I'm like, 'Why can't I show out, too?'"

The 5-foot-11, 200-pounder effectively throws a variety of pitches. He credited learning a changeup during summer collegiate play in Florence after his freshman season as a key for making him a better pitcher.

"I wouldn't say I'm a fireballer, but I throw somewhat hard," he said. "I have four pitches I can throw for strikes, and that was a big key for me last year. It made me real confident."

Holmes, a 47th-round draft pick of the Atlanta Braves coming out of Conway High in 2009, didn't end his freshman season brimming with confidence. After earning the mid-week starting role, he stumbled down the stretch, finished with a 5.33 ERA and was left off the 2010 postseason roster.

He was determined not to let that happen again.

"After not making the postseason roster, that kind of got me down a little bit," he said. "But it just made me want to work even harder so I could get back into that spot. It paid off, and midway through last year, I was starting again. So I just kept working hard. Hopefully, it pans out this year as it did last year."

Tanner said he likes how Holmes has picked up where he left off last season and projects him to be in the conversation with Roth and Price by having a 10-win season.

"He was really good last weekend. He pitched on a weekend when it seemed the bats were jumping a little bit," Tanner said. "His sinker was working. His velocity seems to be a little bit better, and his changeup is good to left-handers. I'd like to see him get into that double-digit win category. He's got a chance. He's a pretty good one."

Quiet confidence of Colby Holmes 2/13/12 9:12 AM

Holmes shares the confidence of his coach in his own quiet way.

"I could be that guy," he said.

© 2012 The State Media Co. and wire service sources. All Rights Reserved. gogamecocks.com

on the App Store

Download a Free Issue Back issues

Click here

MY ACCOUNT

**SUBSCRIBE** 

FREE ISSUE







# **Roth Star: A Day In The Life Of South Carolina's Improbable Ace**

By Aaron Fitt February 3, 2012

FOLLOW AARON FITT ON TWITTER





3 Like

116 people like this.

COLUMBIA, S.C.-Michael Roth can't sit still.

To be certain, Roth does a great many things exceedingly well. Entering his senior year, South Carolina's ace lefthander is the most accomplished pitcher in college baseball, the reigning national ERA champion and a driving force behind back-to-back College World Series titles.

He is an International Business and Marketing double major, with a minor in Spanish, and he boasts a 3.83 grade-point average. He is a dynamo in the weight room, a leader in the clubhouse, and a giver in the community. He has an easy charisma and a natural comedic sense.

But Roth is a fidgeter, a twiddler, an irrespressible bundle of energy. Anyone who has watched South Carolina in the College World Series over the last two years surely recalls image after image of



Michael Roth (Photo by Tom Priddy)

Roth goofing around in the dugout on days he wasn't pitching—and after his outings were completed. He is the rally cap ringleader, the organizer of coordinated cheers and handshakes, the man who lightens the mood when it needs lightening.

"This game's supposed to be fun, especially for us pitchers—we're not doing anything,

we've got to find a way to keep us in the game, too," Roth says.

On a Friday in January, Roth takes a seat in the back row of his Marketing 457 class—personal selling. Sporting a day's worth of dark stubble on his chin and dressed in blue jeans, gray Nikes, a white Under Armour Gamecocks polo with black stripes and a lightweight gray national champions jacket, Roth looks like just another South Carolina student bursting with pride about the recent accomplishments of his school's baseball team.

A guest speaker shares his experiences in sales and offers advice; Roth is fully engaged. He takes copious notes—with his right hand, which is the first to shoot up during the ensuing question and answer session.

But his green, plastic chair squeals when he gently swivels in it—frequently—and he occasionally clicks the top of his ball-point pen, or tucks the clip of the pen into his lip.

Later, after a full day of workouts, he lounges casually in South Carolina's media room with a brown towel draped around his neck, talking about his approach to pitching and his upbringing and a dozen other topics that spring up organically during a session with a reporter. It doesn't take long for him to start fiddling with the towel—twirling it idly with one hand, wringing it with both.

Even Roth's workout regimen is tailored to keep his active mind stimulated; he bounces from one exercise to the next, never dwelling too long at any one station. On this day, he starts his workout by running into strength coach Billy Anderson's office and setting a dance song called Super Bass by Nicki Minaj to blare over the speakers in the weight room ("Can't you hear that boom, badoom-boom, boom, badoom-boom bass?").

"If you listened to one of Roth's workout CDs, you'd think a girl's team made it," Anderson says, shaking his head.

Roth's older brother Adam is a personal trainer and has helped him make some adjustments to his training routines. He loves to work out using a broad, heavy "battle rope," even though South Carolina pitching coach Jerry Meyers worries the workout puts too much strain on his shoulders.

Soon he makes his way to an incline bench and lifts 30-pound dumbells in each hand, from his sides up over his head. After a break, he goes to 60-pounds in each hand.

"That's about as much as I'm comfortable with him doing on this one," Anderson says.

Roth then adds 10 more pounds to each dumbell and does another set.

Anderson shrugs. "I said that's what I was comfortable with. That doesn't mean that's what he's going to do."

On any given day, Roth alternates his cardio workouts between jumping rope, elliptical machines and running.

"I have to mix it up because I get real bored running," he says. "Like, really bored."

"Michael is just . . . curious," South Carolina media relations maven Andrew Kitick says later, grasping for the right words to describe Roth's personality. "He will engage you in a way that is unusual. He has real awareness."

That combination of personality traits has helped make Roth a darling of South Carolina's oversized media contingent and rabid fan base, and a favorite of his coaches and his teammates. But his emergence as college baseball's figurative and literal poster

boy owes even more to his improbable, overnight rags-to-riches transformation and his repeated dazzling performances on the sport's biggest stage. As everyone knows, America loves a triumphant underdog—especially if he has a big personality.

#### **Plenty Of Fans**

After meeting at 10:30 a.m. on the spacious concourse at Carolina Stadium—the palatial House that Ray Tanner Built—Roth leads the way to his Honda Accord (call it garnet-colored, with black interior). He turns on the engine, and a hip-hop/electro/dance/pop blend begins blaring through the speakers.

"Sorry—jammin'," Roth says, turning down the volume.

As he drives over some railroad tracks near the stadium, Roth tells the story of his car accident last spring, on his way to South Carolina's game against Clemson, which he started on the mound.

"It's not a bad railroad track, but people in the South can't drive," he explains. So when the SUV in front of him slammed on its brakes going over the tracks, Roth was reaching down to get his parking pass, and he plowed his car up underneath the SUV, resulting in \$2,500 of damage to his Accord.

"The police officer gave me a ticket, then shook my hand and said, 'It was a pleasure to meet you,' " Roth recalls with a wry smile.

Strangers are always delighted to meet Roth around Gamecock-crazed Columbia. After eating lunch at a sub shop near the stadium, Roth makes his way to the exit, and a man calls out from a corner booth: "Michael, Michael! Congratulations, Michael."

"Going around town, many people know who he is," says Adam Matthews, Roth's roommate for each of the last four years. "He'll speak to them, and he's really good about taking pictures, signing. He's an easygoing guy, and he's willing to do that stuff."

Later, Roth poses for photos in the baseball office with South Carolina's two national championship trophies, cradling one in each arm. As he's mugging for the camera, South Carolina administrative assistant Kristi Davis calls out from her office, "You're the only one?"

"The only one," Roth answers. "I pretty much won them by myself. No big deal."

He pauses a beat, then turns and explains, "I get plenty of ribbing around here."



Michael Roth and Kristi Davis (Photo by Tom Priddy)

The barbs reached a crescendo in Omaha last year, when CWS billboards adorned with a giant action photo of Roth were plastered all around town—and on the side of TD Ameritrade Park.

"I got Tweeted at and somebody told me about it, and I was like, 'Uh-oh,' " Roth says. "The first practice, sure enough—bam!—there it was. And I was like, 'Oh, that's bad.' Then we got up to the stadium and I was on the big one on the side of the stadium, and I was like, 'Ho-oly crap.' So I got plenty of crap."

Roth's path to celebrity makes for a captivating tale. He grew up in Clemson territory—he went to Riverside High in Greer, S.C., outside Greenville—and while he

denies that he was ever a fan of the Gamecocks' in-state rival, he admits that because his sister went to Clemson and many of his friends rooted for Clemson, he would cheer for the Tigers when he was young.

"Now I would never root for Clemson. Ever," he says emphatically.

His father, David (a former college baseball player at Binghamton), used to throw him Wiffle balls over and over again in the back yard, and when it got dark they would turn on their flood lights and keep going. David carefully monitored his son's development as a pitcher, prohibiting him from throwing breaking balls until he was almost 13, at which point he could only throw them in his pitching lessons. Roth thinks that helped him develop his killer changeup, but also might explain why his breaking stuff has not progressed as quickly.

Roth's father and his mother—Deborah, who moved to the U.S. from England when she was 13—drilled the importance of academics into their children's heads. Roth says straight A's were simply expected of him.

"My sister was third in her class in high school, and they always said I was smarter than her," Roth says. "But I would be like, 'But I'm cooler than her, Mom!' My sister would always study a lot, and not that I don't study, but I'm the type of guy that can just sit in class and remember most of what was said. I can look it over once or twice and go take a quiz or test. I was blessed with having a very intelligent mind; I got that from my parents."

Over the course of the day, Roth interrupts himself a few times to correct his grammar. That's an imprint of his mother's influence.

"My mom, being English, the typical thing you think of is prim and proper," Roth says. "Well, she would always get on me about the grammar. My mom is amazingly intelligent. I'll admit it: I'm a mama's boy. I talk to my mom on a daily basis . . . We don't talk a whole lot of baseball; she's always been like, if it's a good game, she'll say, 'You played great.' If it was a bad game, she'll be like, 'Wow, you sucked out there.' She's just very honest and up-front, and that's where I think I get a lot of my personality from."

Roth initially wanted to go somewhere far from home for college—traveling is one of his great ambitions, in keeping with his curious mind—but eventually decided to go to South Carolina, primarily as a power-hitting first baseman. Adjusting to college baseball was not easy for him.

"My freshman process was a lot harder than anybody knows," he says. "I went home for fall break not knowing if I wanted to come back. That was because coach Tanner was messing with my swing so much, and I just didn't like it anymore. I'm the type of person that if I don't like it, why am I doing it? I've never been a quitter—ever—so I didn't quit and stuck with it, and I'm glad I did, obviously."

That spring, Roth went just 2-for-13 at the plate. He made more of an impact on the mound, going 1-1, 4.22 in 32 innings, including two starts. But he still remembers getting booed at Carolina Stadium early in his freshman year against Clemson, when he entered a game with two men aboard and walked in a run on eight straight balls.

"So I've been booed here, and I've been cheered here," Roth says. "That process you go through as a freshman—you either learn how to take things in stride, or you can't be successful here."

After spending that summer in the New England Collegiate League, Roth returned to campus still hoping to win the DH job and expecting to pitch as well. One day in fall

practice, after Roth finished some defensive work at first base, then-pitching coach Mark Calvi asked him if he'd ever considered dropping to a lower arm slot on the mound.

"I was like, 'No. Why?' I thought he was insane," Roth says. "And he was like, 'Well, just try it.' I wasn't resistant, I was just skeptical, like, 'I don't want to do this. I don't want to do it.' I wasn't excited to be a sidearm thrower. That first couple weeks my arm wasn't feeling right, because it's a different position. There's more stress because you're down like that. I think my body got used to dropping down, but I still wasn't happy. We always joked about the sidearmers: You know when you get dropped down you're only going in for about an out or two. So I was like, 'I really screwed myself back in the fall when I said I'd be OK dropping down.' "

Roth continued to work from his normal high three-quarters slot in bullpens, but South Carolina used him almost exclusively as a sidearming, left-on-left specialist for the bulk of 2010. He made 23 appearances prior to the College World Series, working less than an inning in 21 of them.

"That's probably the most bitter he's ever been," says Tanner, the Gamecocks'
16th-year head coach. "Sometimes he'd get two hitters, or an inning, and he's gone.
And I'd try not to make eye contact, because that wasn't enough for him. But that was a tremendous contribution from him."

Using a low-to-mid-80s fastball from his low slot and a sweeping slider, Roth excelled in the lefty specialist role, carrying a 1.37 ERA into Omaha. But he showed what he could do in an extended outing against Bucknell in regionals, working 31/3 perfect innings of relief. He got to use his higher slot against righties.

The Gamecocks lost their CWS opener, and climbing through the loser's bracket taxed their pitching staff heavily. So Tanner turned to Roth to start the first of back-to-back elimination games against Clemson, just expecting the lefty to keep the game close for two or three innings. Instead, he allowed just one run in a complete-game three-hitter, and just like that he was part of College World Series lore.

Roth came back on three days' rest to start Game Two of the CWS Finals against UCLA, limiting the Bruins to a run over five innings in a no-decision, and the Gamecocks won in walk-off fashion in the 11th to capture their first national title.

South Carolina lost its entire weekend rotation after that season, so Roth entered his junior year as the presumptive staff ace, though he had yet to prove he could thrive in a starting role over a full season. But that's just what he did, going 14-3 (tied for most wins in the country) and leading the nation with a 1.06 ERA, to go along with 112 strikeouts and 41 walks in 145 innings.

For the second straight year, he started South Carolina's final game of the season on three days' rest—Game Two of the Finals, this time against Florida. This time, he earned the victory, allowing two runs over 72/3 innings.

His contribution four days earlier might have been even more vital—and not just because he held Virginia's potent offense to one run over seven innings of work in the bracket championship game. Roth's counterpart, No. 2 overall pick Danny Hultzen, was dominant for three innings, recording eight of the first nine outs via strikeout.

"It was like Hultzen was pitching from 22 feet," Tanner recalls. "We had no chance—we couldn't put a ball in play. I think in the third inning he had struck out like six in a row, then somebody fouled one back and our dugout erupted. I'm like, 'What happened? What's Roth doing down there?' Roth got the whole team cheering a foul ball. In the College World Series, he got them cheering a foul ball."

Hultzen wound up exiting after three innings because he was ill, and South Carolina went on to a thrilling 3-2 win in 13 innings. Roth didn't factor in the decision, of course, but he settled the Gamecocks down early on, keeping the dugout from getting dejected.

"I've been around college baseball for a long time, coaching 20-something years. I haven't seen a guy that's been able to work as hard, compete as hard as he does and have as much fun at the same time," Meyers says. "The fun isn't in any kind of negative way. It's always brought something positive to what's going on. It's helping us stay loose when other teams are tightening up, it's helping us compete when things are going good."

#### **Welcome Back**

The day after South Carolina's championship parade through Columbia and victory rally in Colonial Life Arena, Roth threw all his clothes in a bag and drove home to Greer. He got a call that day from Brad Tyler, the Indians area scout who had drafted him in the 31st round.

"He said, 'Hey man, how you doing? So, I heard you're going to Spain,' " Roth says. "I said, 'Yeah, I'll be back Aug. 8, so we'll have about a week to negotiate. Talk to you later!"

He left for Spain the next day. International Business majors at South Carolina are required to spend time studying abroad, so Roth decided he would take the summer off from pitching—he had just thrown 145 innings, after all—to take three classes in Spain, including a course in windsurfing. Roth relished the low-pressure academic workload and slower pace of life in Spain. He spent the bulk of his days relaxing on the beach, reading or listening to music.

When Roth learned via Twitter that Matthews had decided to return for his senior year, keeping his close-knit group of housemates intact, Roth was elated.

"I was like, 'Yes! Hell yeah! Well, I guess I'm going back,' " Roth says. "One thing I was afraid of when I came home from Spain was having to make a decision of staying in school and having one more year of college baseball, or pursuing a dream of professional baseball. Because I didn't know, maybe they didn't sign their second- or third-round guy, and they came up with an extra \$500,000. In which case, you look at yourself in the mirror and say, how do you not sign for that? So I was almost scared to come back. In college, I'm still not in the real world."

So Roth returned for one more year in the bubble of Columbia, where he is a beloved folk hero. It's a world where he is free to explore his academic interests, satisfying the appetites of his voracious mind. He places a great value on his relationships with teammates, coaches and friends, and spending another year with them matters to him, just as getting his degree and securing his future after baseball matters.

Meyers and Tanner are convinced Roth has the feel for pitching, determination and moxie to succeed as a big leaguer, despite his underwhelming fastball velocity.

But pro ball can wait.

"He'll tell you, 'I play baseball, but it's not my life,' " Tanner says. "I have a great deal of respect for people like that. Sometimes we get wrapped up with what we're doing, and it possesses us, but he's not like that."

Roth's Twitter profile says only this: "Baseball is something I do, not who I am."

"I want people to see that I'm actually a person too, I'm not just a baseball player who's

a robot, like Albert—'I am not machine,' " he says, referencing a "This Is SportsCenter" commercial featuring Albert Pujols. "When I see people out, they always want to talk baseball, and I would almost rather not talk baseball, I'd rather talk about something else—anything. I think it's good for the fans to see that we have personalities."

Ultimately, Roth's magnetic personality will be as much a part of his enduring legacy as his Omaha heroics.

And that should put even his mind at ease.

✓ indicates Premium Content I Copyright © 1999-2012 Baseball America Inc. This material may not be published, broadcast, rewritten or redistributed. All rights reserved. I **Site Map I FAQs/Site Troubleshooting I BA Careers I Privacy Notice I Return/Refund Policy**.

Baseball America, 4319 South Alston Avenue, Suite 103, Durham, NC 27713. I Follow us on: