



CAREER HIGHS



21 vs. Vanderbilt (2/28/07)

FIELD GOALS

9 vs. Southern California (11/17/07)

FIELD GOAL ATTEMPTS

14, vs. LSU (1/14/09)

3-POINT FIELD GOALS

3, five times, last vs. Georgia (2/7/09)

3-POINT FIELD GOAL ATTEMPTS

6 vs. Kentucky (1/26/08)

FREE THROWS

7, three times, last vs. UC Irvine (12/28/07)

FREE THROW ATTEMPTS

12 vs. Florida (2/3/09)

REBOUNDS

12 vs. Tennessee (1/17/09)

ASSISTS

4 vs. Tennessee (2/17/07)

BLOCKS

4, twice, last vs. Kentucky (2/25/09)

STEALS

5 vs. Auburn (1/31/07)

MINUTES PLAYED

42 vs. Vanderbilt (2/28/07)

DOMINIQUE ARCHIE

SENIOR - FORWARD

6-7 · 216 · 3 LETTERS · AUGUSTA, GA. — TW JOSEY

2008-09

Second Team All-SEC (Coaches) - Honorable Mention All-SEC (AP) - SEC All-Defensive Team (Coaches)

Named Second Team All-SEC and to the SEC All-Defensive Team (coaches) ... Also named Honorable Mention All-SEC (AP) ... Started all 31 games ... Has started all 93 games of his career ... Averaged 10.9 points, 6.4 rebounds, 1.5 steals and 1.2 blocks in 29.4 minutes per game ... In SEC play, contributed 11.1 points, 6.1 rebounds and 1.0 steals per game ... In SEC statistics (all games), finished the season 14th in rebounds, tied for ninth in steals and tied for 10th in blocked shots ... Tied for team lead with 37 blocks on the year ... Ranks tied for 10th in the Gamecock career record book with 86 career blocks ... Tallied three double-doubles on the year ... Led team in rebounds nine times ... Scored in double figures 19 times, including season-high 19 twice, versus Presbyterian (12/23) and Tennessee (1/17) ... Collected at least two steals 13 times ... Posted first double-double of the season in 12-point, 10-rebound effort in win over Winthrop (11/16) ... Contributed 12 points and seven rebounds in overtime loss to College of Charleston (11/28) ... Began string of six consecutive games with double-digit points with 10 points in win over Furman (12/5) ... Tallied 10 points in upset victory over No. 19/20 Baylor on the road ... Collected back-to-back double-doubles, first against LSU (1/14) with 17 points and 11 rebounds ... Followed with 19 points and a careerhigh 12 rebounds versus Tennessee ... Posted 17 points and two blocks to help lead squad to league win over Vanderbilt (1/28) ... One rebound shy of fourth double-double of the year with 12 points and nine rebounds in win over Georgia (2/7) ... Tallied 15 points and three rebounds in victory over Alabama (2/14) ... Matched career high with four blocks in win over Kentucky (2/25) to sweep season series against the Wildcats ... Added 12 points in win over UK ... Tallied 16 points, eight rebounds and three steals in SEC Tournament loss to eventual tournament winner Mississippi State (3/13).

2007-08

Averaged 10.6 points, 5.7 rebounds, 1.3 assists, 1.1 steals and 0.8 blocks per game in 31.5 minutes per contest ... In SEC play, averaged 10.2 points, 5.1 rebounds and 1.1 steals in 32.6 minutes per contest ... Started all 32 games ... Tied for team lead in rebounds (182), was second in blocks (26) and third in points (339) ... Scored double figures 19 times, including a season-high 20 points vs. Southern California and at Ole Miss ... Tallied 28 games with at least four rebounds, including career-high 11 vs. Florida ... Posted second career double-double vs. Radford (13 points, 10 rebounds) and added a third vs. Florida (14 points, 11 rebounds) ... Was 7-of-8 from the free throw line in win over Providence ... Scored 15 points with eight rebounds, including 5-of-6 from the free throw line and knocked down four blocks vs. College of Charleston ... Scored double figures in fifth-straight game (13 points) with nine rebounds in win over Georgia ... Tallied 20 points, with three rebounds and two blocks in 39 minutes in win at Ole Miss ... 3-pointer with :08 to play in win against the Rebels was ESPN's Top Play of the Day ... Scored 15 points with six rebounds in SEC Tournament win vs. LSU, tying season best with three assists, one steal and one block ... Scored 11 points with six rebounds in SEC quarterfinal loss to No. 4. Tennessee.

2006-07

Freshman All-SEC Team

Averaged 8.8 points, 5.0 rebounds, 0.9 assists, 0.8 blocks and 0.7 steals in 29.6 minutes per game ... Scored in double figures in nine SEC games ... Won the Buck Freeman Sportsmanship Award at the post-season banquet ... Tallied 19 games with at least four rebounds, including 10 vs. Lipscomb ... Joined Brandon Wallace as only two Gamecocks to start every game ... Scored 21 points in OT loss to Vanderbilt, collecting three rebounds and an assist in 42 minutes ... Was a perfect 7-of-7 from the floor in loss to Auburn, collecting four rebounds and career-high five steals in 35 minutes ... First freshman since Rolando Howell to score 20 points (8-of-9), adding career-high 10 rebounds in win over Lipscomb ... First freshman to post double-double since 2003 ... Played in the Dominican Republic in the Summer of 2006 on the SCORE International team with Zam Fredrick where he led the team in scoring once.

2005-06

Redshirted his freshman year.

HIGH SCHOOL

Chose South Carolina over Cincinnati, Virginia Tech and Georgia ... Played under Emmet Rouse for Josey High School ... Averaged 21 points, 12 rebounds and five assists per game his senior season ... All-American his senior year ... Region Player of the Year his senior season, where his team was 25-0 during the regular season and lost in the third round of the playoffs.


PERSONAL

Son of Susan Archie ... Has a son, Jalen ... Major is African-American history.





Š	36 17 36	28)33	F.				5 9	100	61		A E				-4	9		11/2	7	
	2008-09 Opponent	Date	GS	Min	FG-FGA	Pct 3	FG-FGA	Pct	FT-FTA	Pct	Off	Def	Tot	Avg	PF F	O A	то в	k Stl P	ts Avg	0
	JACKSONVILLE St.	11/14/08	*	28	4-8	.500	0-2	.000	5-8	.625	3	6	9	9.0	2 () 2	0 2	2 1	13.0	0
	WINTHROP USC UPSTATE	11/16/08 11/22/08	*	31 24	5-11 2-9	.455	0-3	.000	2-3 0-1	.667	2	6	10	9.5 8.3	2 (4 2		12 12.5	
	GARDNER-WEBB	11/25/08		26	4-7	.571	1-1	1.000	0-0	.000	4	3	7	8.0	5		2 2		9 9.5	
	at C. of Charleston	11/28/08		30	5-7	.714	1-2	.500	1-2	.500	2	5	7	7.8	3 (-	4 2		12 10.0	
	at Princeton FURMAN	12/02/08		27 29	4-6 4-8	.667	0-1 0-0	.000	0-1 2-5	.000	3	5 7	8	7.8 8.0	3 (0 0	0 1		8 9.7 10 9.7	
	NC CENTRAL	12/16/08	*	23	3-8	.375	1-3	.333	4-4	1.000	3	3	6	7.8	2 (2	0 2	1 1	11 9.9	9
	THE CITADEL PRESBYTERIAN	12/20/08 12/23/08		32 32	4-5 8-9	.800 .889	1-1 1-2	1.000	4-6 2-3	.667 .667	1 2	7	9	7.2 7.4	3 (2 0		13 10.2 19 11.1	
	CLEMSON	12/30/08	*	19	2-5	.400	1-2	.500	5-6	.833	2	4	6	7.3	5		0 1		0 11.0	
	at Baylor	01/02/09	1	16	4-8	.500	1-2 0-1	.500	1-2	.500	1	2	3	6.9	5		1 (0 10.9	
	WOFFORD AUBURN	01/05/09 01/10/09		29 30	4-9 4-8	.444	0-0	.000	1-2	.500	2	1	3	6.6 6.7	2 (-	2 (9 10.8 9 10.6	
	at LSU	01/14/09	*	32	7-14	.500	0-2	.000	3-6	.500	7	4	11	7.0	2 () 1	0 0	0 1	7 11.1	1
	at Tennessee	01/17/09 1/21/09		37	6-10	.600	2-2	1.000	5-6	.833	6	6	12	7.3	5	1 1	1 0		19 11.6 4 11.1	
	FLORIDA MISSISSIPPI	1/24/08		33 22	2-4 4-7	.500 .571	0-1 1-2	.000	0-0 3-6	.000	0	4	5	7.1 7.0	3 (1	3 1		4 11.1 12 11.2	
	VANDERBILT	1/28/09	*	32	4-7	.571	3-4	.750	6-8	.750	1	3	4	6.8	2 (2 2		7 11.5	
	at Kentucky at Florida	01/31/09 2/3/09		24 35	3-9 5-10	.333	0-3	.000	1-2 6-12	.500	2	1	8	6.7 6.7	4 (, ,	4 0		7 11.3 16 11.5	
	GEORGIA	2/7/09	*	30	4-8	.500	3-4	.750	1-2	.500	6	3	9	6.8	2		3 (12 11.5	
	at Alabama	02/14/08		35	6-10	.600	1-4	.250	2-2	1.000	3	0	3	6.7	3 (2 (5 11.7	
	at Mississippi State ARKANSAS	02-18-09 2/21/09		36 35	5-8 3-6	.625 .500	1-3 0-3	.333	0-0 2-2	.000	4	5	9	6.8	3 (1	2 1	٠.	11 11.6 8 11.5	
	KENTUCKY	2/25/09	*	27	5-7	.714	2-3	.667	0-0	.000	0	4	4	6.6	4 () 1	1 4	-1-1	12 11.5	5
	at Vanderbilt TENNESSEE	02/28/09 03/05/09		35 31	3-7 3-9	.429	1-4 0-2	.250	0-0 3-4	.000 .750	1	2	6	6.6 6.5	2 (2 2		7 11.3 9 11.3	
	at Georgia	03/07/09	*	26	1-6	.167	0-2	.000	0-0	.000	1	2	3	6.3) 1	1 0		2 10.9	-
	vs Mississippi State	03/13/09	*	34	6-13	.462	0-2	.000	4-4	1.000	5	3	8	6.4	0 (1	1 1	3 1	6 11.1	1
	DAVIDSON Totals	03/17/09	31	32 912	1-3 125-246	.333 .508	0-0 21-65	.000 .323	2-4 66-104	.500 .635	2 79	4 119	6 198	6.4 6.4	85	1	4 2 59 3		4 10.9 37 10. 9	
			JI	V12	120-240	.000	21-00	.020	UU-1U4	.000	13	.13	130	J.4	JU 1	. 41	JJ 3	. 41 J	J. 102	•
	2007-08 Oppopent	Date	GS	Min	FG-FGA	Det 3	BFG-FGA	Pct	FT-FTA	Pct	Off	Def	Tot	Avg	PF F	0 A	TO R	k Stl P	ts Avç	
	Opponent SCSU	11/9/07	*	23	3-5	.600	2-2	1.000	0-0	.000	0	1	1	1.0	2 (_	2 (8 8.0	
	THE CITADEL	11/12/07	*	24	5-6	.833	1-1	1.000	1-2	.500	2	5	7	4.0	1 (-	3 (2 10.0	
	SO. CALIFORNIA vs. Penn State	11/17/07 11/22/07		23	9-13 2-7	.692	1-3 1-2	.333	1-3 2-4	.333	3	3	7	5.0 4.8	4 (0 2		20 13.3 7 11.8	
	vs. NC State	11/23/07	*	36	3-10	.300	1-3	.333	1-3	.333	4	5	9	5.6	4 (2 1		8 11.0	
	vs. George Mason CAMPBELL	11/25/07 11/28/07		24 22	4-7 3-8	.571 .375	0-0 0-2	.000	0-0.	.000	3	2	5	5.5 5.4	5 2	1 1	2 1		8 10.5 6 9.9	
	at Clemson	12/1/07	*	24	3-8 1-4	.250	0-2	.000	2-2	1.000	2	3	5	5.4	5		0 0		6 9.8 4 9.1	
	vs. Providence	12/6/07	*	38	1-5	.200	0-1	.000	7-8	.875	-1	6	7	5.6		2	2 1		9 9.1	
	BAYLOR C.OF CHARLESTON	12/19/07		35 35	5-7 6-11	.714 .545	0-1 0-1	.000	5-6 0-0	.833	3	5	5	5.8 5.7	_	2	0 1		5 9.7 2 9.9	
	UC IRVINE	12/28/07	*	31	5-8	.625	1-2	.500	7-9	.778	2	5	7	5.8	1 (1 2		8 10.6	
	RADFORD	1/2/08	1	32	4-10	.400	0-1	.000	5-6.	.883	6	4	10	6.2	1 (1 1	1 2		3 10.8	
	UNC-ASHVILLE at Vanderbilt	1/5/08 1/9/08		36 34	4-9 1-5	.444	2-3 0-3	.667	0-0	.000	3	5 4	8	6.3 6.1	4 (3 (0 10.7	
	TENNESSEE	1/12/08	*	27	4-9	.444	1-2	.500	2-5	.400	3	3	6	6.1	3 (4 (0 1	11 10.2	
	at Arkansas FLORIDA	1/16/08 1/23/08	1	31 39	3-5 5-7	.600	1-3 2-3	.333	3-4 2-2	.750 1.000	5 4	7	5 11	6.1	3 (1 1	0 0		0 10.2 4 10.4	_
	at Kentucky	1/26/08	*	26	5-12	.417	2-6	.333	0-0	.000	2	3	5	6.3	4 (2 2		2 10.5	
	GEORGIA	1/30/08	*	36	6-10	.600	0-1	.000	1-5	.200	3	6	9	6.4	2 (0 1		3 10.6	
	at Mississippi VANDERBILT	2/2/08 2/9/08		39 36	8-12 2-7	.667	3-5 0-2	.600	1-1	1.000	1	5	5	6.2	3 (1 2		20 11.0 5 10.8	_
	at Georgia	2/13/08	*	36	4-8	.500	0-1	.000	1-2	.500	4	1	5	6.1	3 (2 (1 !	9 10.7	
	ALABAMA at Florida	2/16/08		39 34	6-12	.500	1-3 0-2	.333	4-6 0-0	.667	3	1	4 5	6.0	1 (1 1	1 (7 11.0	
	MISS STATE	2/20/08 2/23/08	*	18	6-10 0-2	.000	0-2	.000	0-0	.000	0	3	1	5.8	5	1 1	0 0		0 10.6	
	LSU	2/27/08	*	32	5-12	.417	0-4	.000	3-3	1.000	2	2	4	5.7	1 (0	0 0		3 10.7	7
	at Aubum KENTUCKY	3/1/08		35 29	6-9 0-8	.667	1-1 0-2	1.000	0-1 3-4	.750	1	5	6	5.8 5.7	3 (3 (13 10.8 3 10.5	
	at Tennessee	3/9/08	*	31	3-8	.375	3-4	.750	0-0	.000	4	2	6	5.7	1 (2 (9 10.4	
	vs. LSU	3/13/08	*	33	7-12	.583	1-4	.250	0-0	.000	3	3	6	5.7	5	1 1	0 1		5 10.6	
	vs. Tennessee Totals	3/14/08	32	37 1009	5-8 131-266	.625 . 492	0-0 24-70	.000 .343	1-2 53-79	.500 .671	3 79	3 103	6 182	5.7 5.7	94 !		3 (9 48 2			
	2006-07 Opponent	Date	GS	Min	FG-FGA	Pct 3	FG-FGA	Pct	FT-FTA	Pct	Off	Def	Tot	Ava	PF F	O A	то в	k Stl P	ts Avo	0
	SCSU	11/10/06	*	17	0-3	.000	0-1	.000	1-2	.500	1	1	2	2.0	3 (0 0	2 (0	1 1.0	0
	at UC Irvine at USC	11/14/06 1/16/06	*	33	2-3 1-4	.667 .250	0-0	.000	0-0	.000	2	0	8	5.0 4.0	3 (1 0		4 2.5 2 2.3	
	LIPSCOMB	11/19/06	*	39	8-9	.889	0-0	.000	4-4	1.000	9	1	10	5.5	0 (2 3		20 6.8	
	at The Citadel	11/27/06	*	27	8-11	.727	0-0	.000	0-0	.000	4	4	8	6.0	0 (2 (6 8.6	
	CLEMSON COL OF CHLSTN	12/2//06 12/5/06		30 22	2-8 0-2	.250	0-1 0-0	.000	3-4 0-0	.750 .000	4	3	7	6.2 5.7	2 (3 (7 8.3 0 7.1	
	at Baylor	12-09-06	*	29	1-8	.125	0-1	.000	7-8	.875	3	3	6	5.8	1	1 1	2 (9 7.4	
	PRINCETON	12/20/06	*	34	3-4	.750	0-0	.000	0-0	.000	0	1	1	5.2	3 (0 1		6 7.2	
	JACKSONVILLE	12/28/06 12/29/06	*	25 33	7-8 4-5	.875	1-1 0-0	1.000	1-2 4-5	.500	1	7	3	5.5 5.3	0 (1 1		6 8.1	
	W. CAROLINA	1/3/07	*	26	4-6	.667	0-1	.000	3-4	.750	2	3	5	5.3	4 (3 1		11 8.7	7
	KANSAS at Georgia	1/7/07 01/10/07		31 25	3-6 4-9	.500	0-2 0-1	.000	2-6 2-3	.333	3	1	8	5.2 5.4	4 (1	2 1		8 8.6	
	FLORIDA	1/13/07	*	31	2-4	.500	2-3	.667	0-0	.000	0	1	1	5.1	2		2 (6 8.5	
	KENTUCKY	1/16/07	*	23	1-5	.200	0-1	.000	0-2	.000	-1	0	1	4.8	2 (2 (1 2	2 8.1	1
	at Tennessee ARKANSAS	01/20/07 1/24/07	*	18 34	6-7 5-9	.857 .556	0-1 2-2	.000	0-0 1-3	.000	3	0	4	4.8 4.8	4 () 1	3 (2 8.4 3 8.6	
	at Mississippi State	01-27-07	*	39	3-9	.333	0-4	.000	5-6	.833	2	2	4	4.8	4 (0 (1 1	1 1	11 8.7	7
	AUBURN at Alabama	1/31/07	*	35		1.000	0-0	.000	0-0	.000	1	3	7	4.8	3 (0 0		4 9.0	
	at Alabama at Kentucky	02/03/07 02/07/07	*	30 22	1-6 2-6	.167	0-2 0-1	.000	0-0 2-3	.000	2	5	3	4.9	2 (0 0		2 8.7 6 8.5	
	GEORGIA	2/10/07	*	26	1-5	.200	0-1	.000	1-2	.500	3	4	7	4.9	2 (0 0	3 3	0 :	3 8.3	3
	at Vanderbilt TENNESSEE	2/14/07 2/17/07		35 33	5-8 4-5	.625	1-2 1-1	.500 1.000	4-6 2-4	.667	6	5	8	5.0 5.0	3 (2	0 0		5 8.6 11 8.7	
	at Florida	02/21/07	*	32	3-6	.500	0-0	.000	0-2	.000	2	6	8	5.2	3 (0 0	1 1	0 (6 8.6	6
	OLE MISS	2/24/07	*	35		1.000	0-0	.000	0-0	.000	2	5	7	5.2	4 (3 1		2 8.7	
	VANDERBILT at LSU	2/28/07 03/03/07	*	42 36	7-8 4-13	.875 .308	3-3 1-3	1.000	4-4 0-0	1.000	3	1	5	5.1 5.1	5	0 0	2 (21 9.1 9 9.1	
	vs Arkansas	03/07/07	*	13 887	0-1 104-191	.000	0-0 11-32	.000	0-0 46-70	.000	0	2	2	5.0	0 (0 0	2 1	0 (8.8	В
	Totals										73	78		5.0	73 :		51 2		65 8.8	4









									C	ARE	ER S	STAT	ISTI	CS										
Season	GP-GS	Min	Avg	FG	FGA	Pct	3FG	3FGA	Pct	FT	FTA	Pct	Off	Def	Tot	Avg	PF	FO	Ast	TO	Blk	Stl	Pts	Avg
2006-07	30-30	887	29.6	104	191	.544	11	32	.344	46	70	.657	73	78	151	5.0	73	2	28	51	23	21	265	8.8
2007-08	32-32	1009	31.5	131	266	.492	24	70	.343	53	79	.671	79	103	182	5.7	94	5	40	49	26	35	339	10.6
2008-09	31-31	912	29.4	125	246	.508	21	65	.323	66	104	.635	79	119	198	6.4	85	4	27	59	37	47	337	10.9
Total	93-93	2808	30.2	360	703	.512	56	167	.335	165	253	.652	231	300	531	5.7	252	11	95	159	86	103	941	10.1

									CAR	खाः	SE	c st	ATIS	TIC	5									
Season	GP-GS	Min	Avg	FG	FGA	Pct	3FG	3FGA	Pct	FT	FTA	Pct	Off	Def	Tot	Avg	PF	FO	Ast	TO	Blk	StI	Pts	Avg
2006-07	16-16	496	31.0	61	113	.540	10	25	.400	21	35	.600	38	44	82	5.1	43	1	20	26	10	13	153	9.6
2007-08	16-16	522	32.6	64	136	.471	14	43	.326	21	34	.618	35	47	82	5.1	44	1	18	26	9	21	163	10.2
2008-09	16-16	500	31.3	65	130	.500	14	41	.341	33	53	.623	41	57	98	6.1	44	1	14	34	18	17	177	11.1
Total	48-48	1518	31.6	190	379	.501	38	109	.348	75	122	.614	114	148	262	5.5	131	3	52	86	37	51	493	10.3

THE SCOOP ON ARCHIE



MY MOST MEMORABLE BASKETBALL MOMENT AT CAROLINA

Being Co-Champs of the SEC East last season

MY FAVORITE ATHLETE TO WATCH IN ANOTHER SPORT

Tiger Woods

MY FAVORITE PLACE ON THE SOUTH CAROLINA CAMPUS

The basketball locker room

THE TV SHOW I WATCH THE MOST

"Law and Order SVU"

MY FAVORITE FOOD

Macaroni and cheese

MY TEAMMATES SAY I AM

A good person





CAREER HIGHS



21 vs. Auburn (1/31/07)

FIELD GOALS

8 vs. Auburn (1/31/07)

FIELD GOAL ATTEMPTS

12 vs. Auburn (1/31/07)

3-POINT FIELD GOALS

6 vs. Florida (2/20/08)

3-POINT FIELD GOAL ATTEMPTS

9 vs. LSU (3/13/08)

FREE THROWS

6 vs. College of Charleston (12/5/06)

FREE THROW ATTEMPTS

8 vs. College of Charleston (12/5/06)

REBOUNDS

9 vs. Winthrop (11/16/08)

ASSISTS

4 vs. Georgia (2/13/08)

BLOCKS

2 vs. Gardner-Webb (11/25/08)

STEALS

4 vs. LSU (1/14/09)

MINUTES PLAYED

41 vs. Mississippi State (2/23/08)

EVALDAS BANIULIS

SENIOR - FORWARD

6-7 - 215 - 3 LETTERS - VILNIUS, LITHUANIA - FLORIDA AIR ACADEMY

2008-09

Saw action in all 31 games, starting two ... Averaged 6.4 points, 2.6 rebounds and 0.8 steals in 18.3 minutes per game ... In SEC games, contributed 5.2 points and 2.5 rebounds per contest ... Led squad with 48.0 3-point field goal percentage (48-100) ... Currently ranks second in the Carolina record book in 3-point field goal percentage (.430, 112-260) ... Posted double-digit points nine times, including season-high 15 points in win over Princeton (12/2) ... Was one point and one rebound shy of first career double-double with nine points and career-high nine rebounds in victory over Winthrop (11/16) ... Began string of three consecutive contests with double-digit points with 14 in loss at College of Charleston (11/28) ... Tallied 10 points in first start of the season in victory over The Citadel (12/20) ... Contributed 12 points and six rebounds, adding two assists and one steal in upset victory over No. 24 Florida (1/21) ... Posted 14 points and seven rebounds in overtime victory over Arkansas (2/21) ... Added 11 points in loss to Tennessee (3/5).

2007-08

Averaged 5.4 points, 2.2 rebounds and 0.8 assists in 19.1 minutes per game ... In SEC play, averaged 6.9 points and 2.7 rebounds in 24.0 minutes per contest, starting 10 SEC games ... 42-of-52 made field goals were from 3-point range ... Started and hit four 3-pointers in loss at Kentucky, collecting seven rebounds ... Tallied nine points, two assists and one steal in 39 minutes in win at Ole Miss ... Perfect 5-of-5 from beyond the arc with season-high 19 points in loss to No. 20 Vanderbilt ... Scored seven points, adding two rebounds and career-high four assists in 27 minutes in loss at Georgia ... Added 18 points, including a career-best 6-of-8 from beyond the arc, in loss at Florida; also added six rebounds, one assist and one steal in 32 minutes ... In loss to Mississippi State, played career-high 41 minutes ... Scored 16 points (4-of-9 from three-point range), playing 34 minutes in opening-round win over LSU at SEC Championship tournament.

2006-07

Played in The European Championship for Lithuania's U-20 team ... Championship was held in Slovenia and Italy with his team finishing 11th Averaged 4.0 points, 0.6 assists and 2.3 rebounds in 16.3 minutes per game ... Named to SEC Freshman Academic Honor Roll ... Scored career-best 21 points vs. Auburn (career best 5-of-8 from three-point range), collecting five rebounds in 35 minutes ... Earned first-career start in win over Western Carolina ... Scored four points with five rebounds.

HIGH SCHOOL

Chose South Carolina over Marquette and Gonzaga ... At Florida Air Academy under Coach Aubin Goporo, scored 22 points, seven rebounds and three assists per game during his senior year... Lead Air Academy to a Florida State Championship with a 32-0 season ... Prior to Florida Air Academy, he attended Fabijoniskiu VID in Lithuania for one year.


PERSONAL

Son of Remigijus and Renata Baniulis ... Majoring in economics.

FUALDAS BANIULIS



																				т	
2008-09 Oppoport	Date	GS	Min	FG-FGA	Dot 1	3FG-FGA	Pct	FT-FTA	Pct	Off	Def	Tot	Ave	DE	EO	^	TO I	DIL (Stl Pt	o Av	
Opponent JACKSONVILLE ST.	11/14/08	uo	26	4-6	.667	3-5	.600	0-1	.000	1	6	Tot 7	7.0	2	0	3	0		0 11		
WINTHROP	11/16/08		23	3-6	.500	1-3	.333	2-4	.500	5	4	9	8.0	3	0	1	1	0	1 9	10.0	0
USC UPSTATE	11/22/08		21	5-8	.625	3-6	.500	0-0	.000	1	3	4	6.7	0	0	1	3	_	1 13		
GARDNER-WEBB at C. of Charleston	11/25/08 11/28/08		17 17	2-3 5-7	.667 .714	2-3 4-4	.667 1.000	0-0	.000	0	5 1	5	6.3 5.6	4	0	1	0		0 6		
at Princeton	12/02/08		23	6-7	.857	1-2	.500	2-2	1.000	0	4	4	5.3	4	0	1	1		2 15		
FURMAN	12/05/08		26	4-8	.500	3-5	.600	1-2	.500	0	2	2	4.9	3	0	2	0	0	2 12	2 11.4	4
NC CENTRAL	12/16/08		19	2-6	.333	2-5	.400	0-0	.000	0	2	2	4.5	3	0	1	2		0 6		
CITADEL	12/20/08	į.	24	3-6	.500	2-4	.500	2-2	1.000	0	1	1	4.1	2	0	1	1		1 10		
PRESBYTERIAN CLEMSON	12/23/08 12/30/08		27 7	0-3 0-1	.000	0-2	.000	0-0	.000	0	0	0	3.7	0	0	1	2		0 0		
at Baylor	01/02/09		18	3-4	.750	2-3	.667	0-0	.000	1	1	2	3.3	2	0	0	2		1 8		
WOFFORD	01/05/09		17	2-3	.667	2-3	.667	0-0	.000	0	1	1	3.2	1	0	0	0		0 6		
AUBURN	01/10/09		10	1-1	1.000	0-0	.000	0-0	.000	0	1	1	3.0	0	0	1	2		0 2		
at LSU at Tennessee	01/14/09 01/17/09		30 18	2-5 1-3	.400	2-3 1-3	.667	0-1 0-0	.000	0	5 0	5	3.1	1	0	0	3		4 6 0 3		
FLORIDA	1/21/09		26	4-7	.571	4-7	.571	0-0	.000	2	4	6	3.2	2	0	2	- 1		1 12		
MISSISSIPPI	1/24/08		20	2-4	.500	2-4	.500	2-3	.667	0	0	0	3.0	3	0	0	0	0	0 8	7.8	В
VANDERBILT	1/28/09		17	1-4	.250	1-4	.250	2-2	1.000	0	0	0	2.8	2	0	0	1		1 5		
at Kentucky at Florida	01/31/09 2/3/09		8 19	0-1 2-8	.000	0-1 1-4	.000	0-0	.000	0	1	5	2.8	4	0	0	0		0 0 0		
GEORGIA	2/7/09		17	2-4	.500	2-2	1.000	2-2	1.000	0	1	1	2.8	0	0	1	0		2 8		
at Alabama	02/14/08		12	1-5	.200	0-3	.000	0-2	.000	0	1	1	2.7	1	0	1	0		0 2		
at Mississippi State	02-18-09		17	0-0	.000	0-0	.000	0-0	.000	0	1	1	2.6	4	0	0	1		0 0		
ARKANSAS	2/21/09		27	4-7	.571	4-7	.571	2-2	1.000	1	6	7	2.8	1	0	2	4	7	1 14		
KENTUCKY at Vanderbilt	2/25/09 02/28/09		19 9	1-5 0-3	.200	1-4 0-2	.250	1-2 0-0	.500	0	1	1	2.7	0	0	0	0		0 4	6.9	
TENNESSEE	03/05/09		11	1-2	.500	1-2	.500	0-0	.000	0	2	2	2.6	1	0	0	0		0 3		
at Georgia	03/07/09		21	4-6	.667	3-5	.600	0-0	.000	-1	6	7	2.8	-1	0	2	1	0	0 11	6.	7
vs Mississippi State	03/13/09		11	1-4	.250	0-2	.000	0-0	.000	0	0	0	2.7	2	0	0	0		0 2		
DAVIDSON Totals	03/17/09	2	10 567	1-4 67-141	.250 .475	1-2 48-100	.500 .480	0-0 16-25	.000 . 640	0 18	64	82	2.6 2.6	1 49	0	0 24	0 31		0 3 18 19		
rottio		-	JUI	07-141	13	-10-100	00	10-20	.040	10	04	UZ	2.0	40	J	4	J1	J	10 13	J 0.	~
2007-08 Oppopent	Date	GS	Min	FG-FGA	Det 1	3FG-FGA	Pct	FT-FTA	Pct	Off	Def	Tet	Avg	PF	ΕO	A	TO '	Blr ,	Stl Pt	o A	
Opponent SCSU	11/9/07	uo	13	2-5	.400	2-5	.400	0-0	.000	0	0	Tot 0	0.0	2	0	0 0	0		1 6		
THE CITADEL	11/12/07		13	3-5	.600	2-4	.500	0-0	.000	0	1	1	0.5	1	0	0	0	0	0 8	7.0	0
SO. CALIFORNIA	11/17/07		10	0-0	.000	0-0	.000	0-0	.000	0	1	1	0.7	0	0	0			0 0		
vs. NC State	11/23/07		5	1-2 0-0	.500	1-1 0-0	1.000	0-0	.000	0	0	0	0.5	0	0	0			0 3		
vs. George Mason CAMPBELL	11/28/07		17	3-4	.750	2-3	.667	0-0	.000	1	3	4	1.0	0	0	1			0 8		
at Clemson	12/1/07		9	0-1	.000	0-1	.000	0-0	.000	0	1	1	1.0	0	0	1	0		0 0		
C. OF CHARLESTON			9	1-2	.500	0-0	.000	0-0	.000	0	1	1	1.0	1	0	1	0	0	0 2	3.4	4
UC IRVINE	12/28/07		6	0-0	.000	0-0	.000	0-0	.000	0	2	2	1.1	0	0	0	1		0 0		
RADFORD UNC-ASHEVILLE	1/2/08	1	26 9	2-5 0-1	.400	1-3 0-1	.333	0-0	.000	3	2	5	1.5	1	0	2	3	7	1 5		
TENNESSEE	1/12/08		22	1-4	.250	1-4	.250	0-0	.000	0	2	2	1.5	2	0	1			1 3		
at Arkansas	1/16/08	+	26	2-7	.286	2-7	.286	0-0	.000	0	1	1	1.5	5	1	1	1		0 6	3.2	2
FLORIDA et Kontrolov	1/23/08		13	1-3	.333	1-2	.500	0-0	.000	0	2	2	1.5	3	0	0	0		0 3		
at Kentucky GEORGIA	1/26/08	1	36 33	4-9 3-9	.333	4-7 1-4	.571	0-0	.000	1	6 5	7 5	1.9	4	0	0			0 12		
at Mississippi	2/2/08	*	29	3-5	.600	3-5	.600	0-0	.000	0	2	2	2.1	3	0	2			1 9		
VANDERBILT	2/9/08	*	29	7-8	.875	5-5	1.000	0-0	.000	0	2	2	2.1	3	0	1	0	0	0 19	5.	1
at Georgia	2/13/08	1	27	3-8	.375	1-6	.167	0-0	.000	0	2	2	2.1	0	0	4		_	1 7		
ALABAMA at Florida	2/16/08 2/20/08	1	22 32	0-3 6-9	.000 .667	0-1 6-8	.000	0-0	.000	1	2 5	3	2.1	0	0				0 0		y
MISS STATE	2/23/08		41	1-7	.143	1-7	.143		.500	-		0		2	U	0					5
LSU								1-2			0	1	2.2	2	0	1	1	0	1 18		
	2/27/08	*	10	1-3	.333	1-2	.500	0-0	.000	0	0	0	2.2 2.1	2	0	1 1 0	1 2 1	0 0 0	1 18 0 4 0 3	5.5 5.3	5
at Aubum	3/1/08	1	14	1-2	.500	1-2	.500 .500	0-0 0-0	.000	0	0	0	2.2 2.1 2.0	2 3 2	0 0 0	1 0 2	1 2 1 1	0 0 0 0	1 18 0 4 0 3 0 3	5.0 5.0 5.0	5 3 3
at Aubum KENTUCKY	3/1/08 3/5/08		14 3	1-2 0-0	.500 .000	1-2 0-0	.500 .500 .000	0-0 0-0 0-0	.000 .000	0 0	0 0	0 0 0	2.2 2.1 2.0 2.0	2 3 2 0	0 0 0	1 1 0 2 0	1 2 1 1 1	0 0 0 0 0	1 18 0 4 0 3 0 3 0 0	5.5 5.0 5.0	5 3 3
at Aubum KENTUCKY at Tennessee	3/1/08 3/5/08 3/9/08		14 3 23	1-2 0-0 3-6	.500 .000 .500	1-2 0-0 3-6	.500 .500 .000 .500	0-0 0-0 0-0 0-0	.000 .000 .000	0 0 0 2	0 0 0 5	0 0 0 7	2.2 2.1 2.0 2.0 2.2	2 3 2 0 1	0 0 0 0 0	1 1 0 2 0 1	1 2 1 1 1 1	0 0 0 0 0 0	1 18 0 4 0 3 0 3 0 0 0 6	5.0 5.0 5.0 5.0	5 3 3 0 2
at Aubum KENTUCKY	3/1/08 3/5/08		14 3	1-2 0-0	.500 .000	1-2 0-0	.500 .500 .000	0-0 0-0 0-0	.000 .000	0 0	0 0	0 0 0	2.2 2.1 2.0 2.0	2 3 2 0	0 0 0	1 1 0 2 0	1 2 1 1 1 1	0 0 0 0 0	1 18 0 4 0 3 0 3 0 0	5.0 5.0 5.0 5.0 5.0 5.0	5 3 3 0 2 6
at Aubum KENTUCKY at Tennessee vs. LSU	3/1/08 3/5/08 3/9/08 3/13/08	13	14 3 23 34	1-2 0-0 3-6 4-9	.500 .000 .500 .444	1-2 0-0 3-6 4-9	.500 .500 .000 .500 .444	0-0 0-0 0-0 0-0 4-5	.000 .000 .000 .000	0 0 0 2 0	0 0 0 5 2	0 0 0 7 2	2.2 2.1 2.0 2.0 2.2 2.1	2 3 2 0 1 2	0 0 0 0 0 0	1 0 2 0 1	1 2 1 1 1 1 1 1	0 0 0 0 0 0	1 18 0 4 0 3 0 3 0 0 0 6 0 16	5.0 5.0 5.0 5.0 5.0 5.0 5.0 5.0 5.0	5 3 3 0 2 6 4
at Aubum KENTUCKY at Tennessee vs. LSU vs. Tennessee	3/1/08 3/5/08 3/9/08 3/13/08	13	14 3 23 34 21	1-2 0-0 3-6 4-9 0-2	.500 .000 .500 .444 .000	1-2 0-0 3-6 4-9 0-2	.500 .500 .000 .500 .444 .000	0-0 0-0 0-0 0-0 4-5 0-0	.000 .000 .000 .000 .800	0 0 0 2 0	0 0 0 5 2	0 0 0 7 2	2.2 2.1 2.0 2.0 2.2 2.1 2.2	2 3 2 0 1 2	0 0 0 0 0 0	1 0 2 0 1 1	1 2 1 1 1 1 1 1	0 0 0 0 0 0	1 18 0 4 0 3 0 3 0 0 0 6 0 16 1 0	5.0 5.0 5.0 5.0 5.0 5.0 5.0 5.0 5.0	5 3 3 0 2 6 4
at Auburn KENTUCKY at Tennessee vs. LSU vs. Tennessee Totals 2006-07 Opponent	3/1/08 3/5/08 3/9/08 3/13/08 3/14/08	13 GS	14 3 23 34 21 534 Min	1-2 0-0 3-6 4-9 0-2 52-119	.500 .000 .500 .444 .000 .437	1-2 0-0 3-6 4-9 0-2 42-95	.500 .500 .000 .500 .444 .000 .442	0-0 0-0 0-0 0-0 4-5 0-0 5-7	.000 .000 .000 .000 .800 .000 .714	0 0 0 2 0 0 10	0 0 5 2 3 51	0 0 7 2 3 61	2.2 2.1 2.0 2.2 2.1 2.2 2.2 Avg	2 3 2 0 1 2 1 39	0 0 0 0 0 0 0	1 1 0 2 0 1 1 0 23	1 2 1 1 1 1 1 1 21	0 0 0 0 0 0 0 0 1 2	1 18 0 4 0 3 0 3 0 0 0 6 0 16 1 0 8 15	5.6 5.0 5.0 5.0 5.0 5.0 5.0 5.0 5.0 5.0 5.0	5 33 33 00 22 66 44 44
at Auburn KENTUCKY at Tennessee vs. LSU vs. Tennessee Totals 2006-07 Opponent SCSU	3/1/08 3/5/08 3/9/08 3/13/08 3/14/08 Date		14 3 23 34 21 534 Min	1-2 0-0 3-6 4-9 0-2 52-119 FG-FGA 2-3	.500 .000 .500 .444 .000 .437 Pct :	1-2 0-0 3-6 4-9 0-2 42-95 3FG-FGA	.500 .500 .500 .500 .444 .000 .442 Pct	0-0 0-0 0-0 0-0 4-5 0-0 5-7	.000 .000 .000 .000 .800 .000 .714	0 0 0 2 0 0 10	0 0 0 5 2 3 51 Def	0 0 7 2 3 61 Tot	2.2 2.1 2.0 2.2 2.1 2.2 2.2 Avg	2 3 2 0 1 2 1 39 PF	0 0 0 0 0 0 0 1	1 1 0 2 0 1 1 0 23	1 2 1 1 1 1 1 1 21 TO I	0 0 0 0 0 0 0 0 1 2	1 18 0 4 0 3 0 3 0 0 0 6 0 16 1 0 8 15	5.6 5.6 5.6 5.6 5.6 5.6 5.6 5.6 4.0 8 Avg	5 3 3 3 0 2 6 4 4 4 4
at Auburn KENTUCKY at Tennessee vs. LSU vs. Tennessee Totals 2006-07 Opponent	3/1/08 3/5/08 3/9/08 3/13/08 3/14/08		14 3 23 34 21 534 Min	1-2 0-0 3-6 4-9 0-2 52-119	.500 .000 .500 .444 .000 .437	1-2 0-0 3-6 4-9 0-2 42-95	.500 .500 .000 .500 .444 .000 .442	0-0 0-0 0-0 0-0 4-5 0-0 5-7	.000 .000 .000 .000 .800 .000 .714	0 0 0 2 0 0 10	0 0 5 2 3 51	0 0 7 2 3 61	2.2 2.1 2.0 2.2 2.1 2.2 2.2 Avg	2 3 2 0 1 2 1 39	0 0 0 0 0 0 0	1 1 0 2 0 1 1 0 23	1 2 1 1 1 1 1 1 1 21 TO I 0	0 0 0 0 0 0 0 0 1 2	1 18 0 4 0 3 0 3 0 0 0 6 0 16 1 0 8 15	5.6 5.6 5.6 5.6 5.6 5.6 5.4 1 5.4 2.0	5 3 3 3 0 0 2 2 6 6 4 4 4
at Auburn KENTUCKY at Tennessee vs. LSU vs. Tennessee Totals 2006-07 Opponent SCSU at UC Ivine LIPSCOMB at The Citadel	3/1/08 3/5/08 3/9/08 3/13/08 3/14/08 Date 11/10/06 11/14/06 11/19/06		14 3 23 34 21 534 Min 16 15 0	1-2 0-0 3-6 4-9 0-2 52-119 FG-FGA 2-3 0-2 0-0 0-0	.500 .000 .500 .444 .000 .437 Pct : .667 .000 .000	1-2 0-0 3-6 4-9 0-2 42-95 3FG-FGA 0-1 0-2 0-0 0-0	.500 .500 .500 .444 .000 .442 Pct .000 .000	0-0 0-0 0-0 0-0 4-5 0-0 5-7 FT-FTA 0-0 0-0 0-0	.000 .000 .000 .000 .800 .000 .714 Pct .000 .000	0 0 0 2 0 0 10	0 0 0 5 2 3 51 Def 0 0	0 0 0 7 2 3 61 Tot 0 0 0	2.2 2.1 2.0 2.2 2.1 2.2 2.2 2.2 0.0 0.0 0.0 0.0 0.3	2 3 2 0 1 2 1 39 PF 0 0 0 0	0 0 0 0 0 0 0 1 1 FO	1 1 0 2 0 1 1 0 23 A 1 1 0 0	1 2 1 1 1 1 1 1 2 1 TO I 1 0 0 1 1	0 0 0 0 0 0 0 1 2 Blk \$	1 18 0 4 0 3 0 3 0 0 0 6 0 16 1 0 8 15 Stl Pt 0 4 0 0 0 0	5.5.5.5.5.5.5.5.5.5.5.5.5.5.5.5.5.5.5.	5 3 3 3 0 0 2 6 6 4 4 4 4
at Aubum KENTUCKY at Tennessee vs. LSU vs. Tennessee Totals 2006-07 Opponent SCSU at UC Ivine LIPSCOMB at The Citadel CLEMSON	3/1/08 3/5/08 3/9/08 3/13/08 3/14/08 Date 11/10/06 11/14/06 11/27/06 12/2//06		14 3 23 34 21 534 Min 16 15 0 1 6	1-2 0-0 3-6 4-9 0-2 52-119 FG-FGA 2-3 0-2 0-0 0-0 0-0	.500 .000 .500 .444 .000 .437 Pct : .667 .000 .000	1-2 0-0 3-6 4-9 0-2 42-95 3FG-FGA 0-1 0-2 0-0 0-0	.500 .500 .500 .444 .000 .442 Pct .000 .000 .000	0-0 0-0 0-0 0-0 4-5 0-0 5-7 FT-FTA 0-0 0-0 0-0 0-0	.000 .000 .000 .000 .800 .000 .714 Pct .000 .000 .000	0 0 0 2 0 0 10	0 0 0 5 2 3 51 Def 0 0 0	0 0 7 2 3 61 Tot 0 0 0 1	2.2 2.1 2.0 2.2 2.1 2.2 2.2 2.2 0.0 0.0 0.0 0.3 0.2	2 3 2 0 1 2 1 39 PF 0 0 0 0 0 0	0 0 0 0 0 0 0 0 1	1 1 0 2 0 1 1 0 23 A 1 1 0 0 0 0 0 0 0 0 0 0 0 0 0 0 0	1 2 1 1 1 1 1 1 1 1 2 1 1 0 0 0 1 1 0 0	0 0 0 0 0 0 0 1 2 1 0 0 0 0 0	1 18 0 4 0 3 0 3 0 0 0 0 6 0 16 1 0 8 15 Stl Pt	5.8.5.6.5.6.5.6.5.6.5.6.5.6.5.6.5.6.5.6.	5 3 3 3 0 2 2 6 6 4 4 4 4 9 0 0 0 0 0 0 0 0 0 0 0 0 0 0 0
at Aubum KENTUCKY at Tennessee vs. LSU vs. Tennessee Totals 2006-07 Opponent SCSU at UC Ivine LIPSCOMB at The Cladel CLEMSON	3/1/08 3/5/08 3/9/08 3/13/08 3/14/08 Date 11/10/06 11/14/06 11/27/06 12/2//06 12/5/06	GS	14 3 23 34 21 534 Min 16 15 0 1 6	1-2 0-0 3-6 4-9 0-2 52-119 FG-FGA 2-3 0-2 0-0 0-0 0-0 0-3	.500 .000 .500 .444 .000 .437 Pct :	1-2 0-0 3-6 4-9 0-2 42-95 3FG-FGA 0-1 0-2 0-0 0-0 0-0 0-3	.500 .500 .000 .500 .444 .000 .442 Pct .000 .000 .000 .000	0-0 0-0 0-0 0-0 4-5 0-0 5-7 FT-FTA 0-0 0-0 0-0 0-0 6-8	.000 .000 .000 .000 .800 .000 .714 Pct .000 .000 .000 .000	0 0 0 2 0 0 10 0 0 0 0 0 0 0 0 0 0 0 0 0	0 0 0 5 2 3 51 Def	0 0 7 2 3 61 Tot 0 0 0 1 0 4	2.2 2.1 2.0 2.2 2.1 2.2 2.2 2.2 0.0 0.0 0.0 0.3 0.2 0.8	2 3 2 0 1 2 1 39 PF 0 0 0 0 0 1	0 0 0 0 0 0 0 0 1 1 FO 0 0 0 0 0	1 1 0 2 0 1 1 0 23 A 1 1 0 0 0 0 0 0 0 0 0 0 0 0 0 0 0 0	1 2 1 1 1 1 1 1 1 1 2 1 1 0 0 1 1 0 0 3	0 0 0 0 0 0 0 0 1 2 1 0 0 0 0 0	1 18 0 4 0 3 0 3 0 0 0 0 6 0 16 1 0 8 1 1 0 8 15 0 0 0 0 0 0 0 0 0 0 0 0 0 0 0 0 0 0 0	5.0 5.0 5.0 5.0 5.0 5.0 5.0 5.0	5 3 3 3 0 2 6 6 4 4 4 4 4 7
at Aubum KENTUCKY at Tennessee vs. LSU vs. Tennessee Totals 2006-07 Opponent SCSU at UC Irvine LIPSCOMB at The Citadel CLEMSON COL OF CHLSTN at Baylor	3/1/08 3/5/08 3/9/08 3/13/08 3/14/08 Date 11/10/06 11/12/06 11/27/06 12/2//06 12/5/06 12-09-06	GS	14 3 23 34 21 534 Min 16 15 0 1 6 14 4	1-2 0-0 3-6 4-9 0-2 52-119 FG-FGA 2-3 0-2 0-0 0-0 0-0 0-3 1-2	.500 .000 .500 .444 .000 .437 Pct : .667 .000 .000 .000	1-2 0-0 3-6 4-9 0-2 42-95 3FG-FGA 0-1 0-2 0-0 0-0 0-0 0-3 0-0	.500 .500 .500 .500 .500 .444 .000 .442 Pct .000 .000 .000 .000 .000	0-0 0-0 0-0 0-0 4-5 0-0 5-7 FT-FTA 0-0 0-0 0-0 0-0 6-8 0-1	.000 .000 .000 .000 .800 .000 .714 Pct .000 .000 .000 .000 .750 .000	0 0 0 2 0 0 10 0 0 0 0 0 0 0 0 0 0 0 0 0	0 0 0 5 2 3 51 Def 0 0 0 1 0 2 0	0 0 7 2 3 61 Tot 0 0 0 1 0 4 1	2.2 2.1 2.0 2.2 2.1 2.2 2.2 0.0 0.0 0.0 0.3 0.2 0.8 0.9	2 3 2 0 1 2 1 39 PF 0 0 0 0 0 0 1 0	0 0 0 0 0 0 0 0 1 1 FO 0 0 0 0 0 0 0 0 0 0 0 0 0 0 0 0 0 0	1 1 0 2 0 1 1 1 0 23 A 1 1 0 0 0 0 0 0 0 0 0 0 0 0 0 0 0 0 0	1 2 1 1 1 1 1 1 2 1 TO I 1 0 0 1 1 0 3 1 1	0 0 0 0 0 0 0 0 1 2 2 Blk \$	1 18 0 4 0 3 0 3 0 0 0 0 6 0 16 1 0 8 15 0 4 0 0 0 0 0 0 0 0 0 6 0	5.5 5.6 5.6 5.6 5.6 5.6 5.6 5.6 5.6 5.6	5 3 3 3 3 0 2 6 6 4 4 4 4 9 0 0 0 0 0 0 0 0 0 0 0 0 0 0 0
at Aubum KENTUCKY at Tennessee vs. LSU vs. Tennessee Totals 2006-07 Opponent SCSU at UC Ivine LIPSCOMB at The Cladel CLEMSON COL OF CHLSTN	3/1/08 3/5/08 3/9/08 3/13/08 3/14/08 Date 11/10/06 11/14/06 11/27/06 12/2//06 12/5/06	GS	14 3 23 34 21 534 Min 16 15 0 1 6	1-2 0-0 3-6 4-9 0-2 52-119 FG-FGA 2-3 0-2 0-0 0-0 0-0 0-3	.500 .000 .500 .444 .000 .437 Pct :	1-2 0-0 3-6 4-9 0-2 42-95 3FG-FGA 0-1 0-2 0-0 0-0 0-0 0-3	.500 .500 .000 .500 .444 .000 .442 Pct .000 .000 .000 .000	0-0 0-0 0-0 0-0 4-5 0-0 5-7 FT-FTA 0-0 0-0 0-0 0-0 6-8	.000 .000 .000 .000 .800 .000 .714 Pct .000 .000 .000 .000	0 0 0 2 0 0 10 0 0 0 0 0 0 0 0 0 0 0 0 0	0 0 0 5 2 3 51 Def	0 0 7 2 3 61 Tot 0 0 0 1 0 4	2.2 2.1 2.0 2.2 2.1 2.2 2.2 2.2 0.0 0.0 0.0 0.3 0.2 0.8	2 3 2 0 1 2 1 39 PF 0 0 0 0 0 1	0 0 0 0 0 0 0 0 1 1 FO 0 0 0 0 0	1 1 0 2 0 1 1 0 23 A 1 1 0 0 0 0 0 0 0 0 0 0 0 0 0 0 0 0	1 2 1 1 1 1 1 1 2 1 TO I 1 0 0 1 1 0 3 1 1	0 0 0 0 0 0 0 0 1 2 2 8 8 8 8 9 9 9 9 9 9 9 9 9 9 9 9 9 9	1 18 0 4 0 3 0 3 0 0 0 0 6 0 16 1 0 8 1 1 0 8 15 0 0 0 0 0 0 0 0 0 0 0 0 0 0 0 0 0 0 0	5.0 5.0 5.0 5.0 5.0 5.0 5.0 5.0 5.0 5.0	5 3 3 3 3 0 2 2 6 6 4 4 4 4 7 7 7 7 5
at AbJourn KENTUCKY At Tennessee vs. LSU vs. Tennessee Totals 2006-07 Opponent SCSU at UC Irvine LIPSCOMB at The Citadel CLEMSON COL OF CHLSTN at Baylor PRINCETON UNC-ASTEVILLE JACKSONVILLE	3/1/08 3/5/08 3/9/08 3/13/08 3/13/08 3/14/08 Date 11/14/06 11/12/06 12/2/06 12/2/06 12/2/06 12/28/06 12/28/06 12/28/06 12/28/06	GS	14 3 23 34 21 534 Min 16 15 0 1 6 14 4 17 18 8	1-2 0-0 3-6 4-9 0-2 52-119 FG-FGA 2-3 0-2 0-0 0-0 0-0 0-3 1-2 0-1 1-7 1-2	.500 .000 .500 .444 .000 .437 Pct : .667 .000 .000 .000 .500 .000 .500 .000	1-2 0-0 3-6 4-9 0-2 42-95 3FG-FGA 0-1 0-2 0-0 0-0 0-0 0-3 0-0 1-6 1-2	.500 .500 .500 .500 .444 .000 .442 .000 .000 .000 .000 .0	0-0 0-0 0-0 0-0 4-5 0-0 5-7 FT-FTA 0-0 0-0 0-0 0-0 0-0 0-0 0-0 0-0 0-0 0-	.000 .000 .000 .000 .000 .000 .714 .000 .000 .000 .000 .000 .000 .000 .0	0 0 0 0 2 0 0 10 0 0 0 0 0 0 0 0 0 0 0 0	0 0 0 5 2 3 51 0 0 0 1 0 2 0 1 1	0 0 0 7 2 3 61 Tot 0 0 0 1 0 4 1 2 2 1	2.2 2.1 2.0 2.2 2.1 2.2 2.2 2.2 0.0 0.0 0.0 0.3 0.2 0.8 0.9 1.0 1.1	2 3 2 0 1 2 1 39 PF 0 0 0 0 0 1 1 1 1 1 1 1 1 1 1 1 1 1 1	0 0 0 0 0 0 0 0 1 1 FO 0 0 0 0 0 0 0 0 0 0 0 0 0 0 0 0 0 0	1 1 0 2 0 1 1 0 23 A 1 1 0 0 0 0 0 0 0 1 1 1 1 1 1 1 1 1 1	1 2 1 1 1 1 1 1 2 1 1 0 0 1 1 0 3 1 1 1 2 1 1	0 0 0 0 0 0 0 1 2 2 8 8 8 8 9 9 9 9 9 9 9 9 9 9 9 9 9 9	1 18 0 4 0 3 0 3 0 0 0 0 6 0 16 1 0 8 8 15 Stl Pt 0	5.8 5.6 5.6 5.6 5.4 5.0 5.4 1.1 5.4 1.1 1.1 1.1 1.1 1.1 1.1 1.1 1.1 1.1 1	5 33 33 30 02 26 66 44 44 44 99 00 00 33 00 88 77 77 88
at Aubum KENTUCKY at Tennessee vs. LSU vs. Tennessee Totals 2006-07 Opponent SCSU at UC Invine LIPSCOMB at The Cladel CLEMSON COL OF CHLSTN at Baylor UNC-ASHEVILLE JACKSONVILLE W. CAPOLINA	3/1/08 3/5/08 3/9/08 3/13/08 3/13/08 3/14/08 11/10/06 11/14/06 11/19/06 11/27/06 12/20/06 12/20/06 12/29/06 12/29/06 1/2/20/06 1/2/29/06 1/2/29/06	GS	14 3 23 34 21 534 Min 16 15 0 1 6 14 4 4 17 18 8 28	1-2 0-0 3-6 4-9 0-2 52-119 FG-FGA 2-3 0-2 0-0 0-0 0-0 0-3 1-2 0-1 1-7 1-2 2-7	.500 .000 .500 .444 .000 .437 Pct : .667 .000 .000 .000 .000 .000 .000 .000	1-2 0-0 3-6 4-9 0-2 42-95 3FG-FGA 0-1 0-2 0-0 0-0 0-0 0-3 0-0 1-6 1-2 0-3	.500 .500 .500 .500 .444 .000 .442 .000 .000 .000 .000 .0	0-0 0-0 0-0 0-0 4-5 5-7 FT-FTA 0-0 0-0 0-0 0-0 0-0 0-0 0-0 0-0 0-0 0-	.000 .000 .000 .000 .000 .000 .714 .000 .000 .000 .000 .000 .000 .000 .0	0 0 0 0 0 0 0 0 0 0 1 1 1 1 0 0 1	0 0 0 5 2 3 51 0 0 0 1 0 2 0 1 1 1 4	0 0 7 2 3 61 Tot 0 0 0 1 0 4 1 2 2 1 5	2.2 2.0 2.0 2.2 2.1 2.2 2.2 2.2 0.0 0.0 0.0 0.3 0.2 0.8 0.9 1.0 1.1 1.1 1.5	2 3 2 0 1 2 1 39 PF 0 0 0 0 0 1 1 1 1 1 1 1 0 1 1 1 0 1	0 0 0 0 0 0 0 0 1 1 FO 0 0 0 0 0 0 0 0 0 0 0 0 0 0 0 0 0 0	1 1 0 2 0 1 1 1 0 23 A 1 1 0 0 0 0 0 1 1 1 1 1 1 1 1 1 1 1 1	1 2 1 1 1 1 1 1 1 2 1 1 0 0 0 1 0 3 1 1 1 2 1 2 1 2	0 0 0 0 0 0 0 0 1 2 2 8 8 8 8 9 9 9 9 9 9 9 9 9 9 9 9 9 9	1 18 0 4 0 3 0 3 0 0 0 0 6 0 16 1 0 8 8 15 Stl Pt 0	5.0 5.0 5.0 5.0 5.0 5.0 5.0 5.0 5.0 5.0	5 33 33 30 02 26 66 44 44 44 99 00 00 33 00 88 77 77 77 88 90
at Aubum KENTUCKY at Tennessee vs. LSU vs. Tennessee Totals 2006-07 Opponent SCSU at UC Invine LIPSCOMB at The Cladel CLEMSON COL OF CHLSTN at Baylor PRINCETON UNC-ASHEVILLE JACKSONVILLE W. CAROLINA KANSAS	3/1/08 3/5/08 3/9/08 3/13/08 3/13/08 3/14/08 Date 11/10/06 11/14/06 11/27/06 12/25/06 12/20/06 12/28/06 12/29/06 12/29/06 12/29/06 12/29/06 12/29/07	GS	14 3 23 34 21 534 Min 16 15 0 1 6 14 4 17 18 8 28 15	1-2 0-0 3-6 4-9 0-2 52-119 FG-FGA 2-3 0-2 0-0 0-0 0-3 1-2 0-1 1-7 1-2 2-7 2-4	.500 .000 .500 .444 .000 .437 Pct : .667 .000 .000 .000 .000 .000 .500 .000 .143 .500 .286 .500	1-2 0-0 3-6 4-9 0-2 42-95 3FG-FGA 0-1 0-2 0-0 0-0 0-0 0-0 0-1 1-6 1-2 0-3 2-3	.500 .500 .000 .500 .444 .000 .442 .000 .000 .000 .000 .0	0-0 0-0 0-0 0-0 0-0 4-5 0-0 5-7 FT-FTA 0-0 0-0 0-0 0-0 0-0 0-0 0-0 0-0 0-0 0-	.000 .000 .000 .000 .000 .000 .714 .000 .000 .000 .000 .000 .000 .000 .0	0 0 0 0 2 0 0 0 10 0 0 0 0 0 0 0 0 0 0 0	0 0 0 5 2 3 51 0 0 0 1 0 2 0 1 1 1 4 3	0 0 7 2 3 61 Tot 0 0 0 1 0 4 1 2 2 1 5 3	2.2 2.0 2.0 2.2 2.1 2.2 2.2 2.2 0.0 0.0 0.0 0.3 0.2 0.8 0.9 1.0 1.1 1.5 1.6	2 3 2 0 1 2 1 39 PF 0 0 0 0 0 0 1 1 1 1 1 0 0 1 1 0 0 0 1 0	0 0 0 0 0 0 0 0 0 0 0 0 0 0 0 0 0 0 0	1 1 0 2 0 1 1 1 0 0 0 0 0 1 1 1 1 0 0 0 0	1 2 1 1 1 1 1 1 2 1 0 0 1 1 0 3 3 1 1 1 2 1 2 1	0 0 0 0 0 0 0 0 1 2 2 8 8 8 8 8 9 9 9 9 9 9 9 9 9 9 9 9 9	1 18 0 44 0 33 0 0 0 0 6 0 16 1 0 8 15 Stl Pt 0 4 0 0 0 0 0 0 0 0 0 0 0 0 0 0 0 0 0 0	5.5 5.3 5.3 5.3 5.4 5.3 5.4 5.4 1.5 4.0 1.1 1.1 1.1 1.1 1.1 1.1 1.1 1	5 33 33 00 22 66 44 44 44 99 00 00 33 00 88 77 77 55 77 88 00 44
at Auburn KENTUCKY KENTUCKY At Tennessee vs. LSU vs. Tennessee Totals 2006-07 Opponent SCSU 41 UC Invine LIPSCOMB at The Citadel CLEMSON OOL OF CHLSTN at Baylor PRINCETON UNC-ASHEVILLE JACKISONVILLE W. CAROLINA KANSAS at Georgia	3/1/08 3/5/08 3/9/08 3/13/08 3/13/08 3/14/08 11/14/06 11/14/06 11/27/06 12/2/06 12/20/06 12/28/06 12/28/06 12/29/06 12/29/06 12/29/06 12/29/06 12/29/06 12/29/06 12/29/06	GS	14 3 23 34 21 534 Min 16 15 0 1 6 14 4 17 18 8 28 15 20	1-2 0-0 3-6 4-9 0-2 52-119 FG-FGA 2-3 0-2 0-0 0-0 0-0 1-2 0-1 1-7 1-2 2-7 2-4 2-4	.500 .000 .500 .444 .000 .437 Pct : .667 .000 .000 .000 .000 .500 .000 .143 .500 .286 .500 .500	1-2 0-0 3-6 4-9 0-2 42-95 3FG-FGA 0-1 0-2 0-0 0-0 0-0 0-3 0-0 0-1 1-6 1-2 0-3 2-3 1-3	.500 .500 .000 .500 .444 .000 .442 .000 .000 .000 .000 .0	0-0 0-0 0-0 0-0 0-0 4-5 0-0 0-0 0-0 0-0 0-0 0-0 0-0 0-0 0-0 0	.000 .000 .000 .000 .000 .000 .714 Pct .000 .000 .000 .000 .000 .000 .000 .0	0 0 0 0 2 0 0 0 10 0 0 0 0 0 0 0 0 0 0 0	0 0 0 5 2 3 51 0 0 0 1 1 0 2 0 1 1 1 4 3 3 3	0 0 0 7 2 3 61 0 0 0 1 0 4 1 1 2 2 1 5 3 5 5	2.2 2.1 2.2 2.2 2.2 2.2 2.2 2.1 0.0 0.0 0.3 0.2 0.8 0.9 1.0 1.1 1.5 1.6 1.8	2 3 2 0 1 2 1 39 PF 0 0 0 0 0 1 1 1 1 1 0 1 1 1 1 0 0 1	0 0 0 0 0 0 0 0 0 0 0 0 0 0 0 0 0 0 0	1 1 0 2 0 1 1 1 0 0 0 0 0 1 1 1 1 0 2	1 2 1 1 1 1 1 1 2 1 0 0 1 1 0 3 1 1 1 2 1 1 1 1 1 1 1 1 1 1 1 1 1 1 1	0 0 0 0 0 0 0 0 1 2 2 8 8 8 8 8 8 9 0 0 0 0 0 0 0 0 0 0 0 0 0	1 18 0 44 0 33 0 0 0 0 6 0 16 1 0 8 15 8 15 9 0	5.5 5.6 5.6 5.6 5.6 5.6 5.6 5.6 5.6 5.6	5 33 33 00 22 66 44 44 44 99 00 00 33 00 88 77 77 55 77 88 80 00 44 48 88 88 88 88 88 88 88 88 88 88 88
at Aubum KENTUCKY at Tennessee vs. LSU vs. Tennessee Totals 2006-07 Opponent SCSU at UC Invine LIPSCOMB at The Cladel CLEMSON COL OF CHLSTN at Baylor PRINCETON UNC-ASHEVILLE JACKSONVILLE W.CSONVILLE W.CSONVILLE KANSAS	3/1/08 3/5/08 3/9/08 3/13/08 3/13/08 3/14/08 Date 11/10/06 11/14/06 11/27/06 12/25/06 12/20/06 12/28/06 12/29/06 12/29/06 12/29/06 12/29/06 12/29/07	GS	14 3 23 34 21 534 Min 16 15 0 1 6 14 4 17 18 8 28 15	1-2 0-0 3-6 4-9 0-2 52-119 FG-FGA 2-3 0-2 0-0 0-0 0-3 1-2 0-1 1-7 1-2 2-7 2-4	.500 .000 .500 .444 .000 .437 Pct : .667 .000 .000 .000 .000 .000 .500 .000 .143 .500 .286 .500	1-2 0-0 3-6 4-9 0-2 42-95 3FG-FGA 0-1 0-2 0-0 0-0 0-0 0-0 0-1 1-6 1-2 0-3 2-3	.500 .500 .000 .500 .444 .000 .442 .000 .000 .000 .000 .0	0-0 0-0 0-0 0-0 0-0 4-5 0-0 5-7 FT-FTA 0-0 0-0 0-0 0-0 0-0 0-0 0-0 0-0 0-0 0-	.000 .000 .000 .000 .000 .000 .714 .000 .000 .000 .000 .000 .000 .000 .0	0 0 0 0 2 0 0 0 10 0 0 0 0 0 0 0 0 0 0 0	0 0 0 5 2 3 51 0 0 0 1 0 2 0 1 1 1 4 3	0 0 7 2 3 61 Tot 0 0 0 1 0 4 1 2 2 1 5 3	2.2 2.0 2.0 2.2 2.1 2.2 2.2 2.2 0.0 0.0 0.0 0.3 0.2 0.8 0.9 1.0 1.1 1.5 1.6	2 3 2 0 1 2 1 39 PF 0 0 0 0 0 0 1 1 1 1 1 0 0 1 1 0 0 0 1 0	0 0 0 0 0 0 0 0 0 0 0 0 0 0 0 0 0 0 0	1 1 0 2 0 1 1 1 0 0 0 0 0 1 1 1 1 0 0 0 0	1 2 1 1 1 1 1 1 1 2 1 1 2 1 1 2 1 1 1 0 0 0 1 1 0 0 0 0	0 0 0 0 0 0 0 0 1 2 2 Blk 5 0 0 0 0 0 0 0 0 0 0 0 0 0 0 0 0 0 0 0	1 18 0 44 0 33 0 0 0 0 6 0 16 1 0 8 15 8 15 9 0	5.5 5.6 5.6 5.6 5.4 5.6 5.4 1.1 5.4 4.0 0.8 1.1 1.1 1.1 1.1 1.1 1.1 1.1 1.1 1.1 1	5 33 33 00 22 66 44 44 99 00 00 33 00 88 7 7 7 7 8 8 10 10 10 10 10 10 10 10 10 10 10 10 10
at Aubum KENTUCKY 4 at Tennessee vs. LSU vs. Tennessee Totals 2006-07 Opponent SCSU 4 UC Invine LIPSCOMB at The Citadel CLEMSON COL OF CHLSTN at Baylor PRINCETON UNC.ASHEVILLE W. CAROLINA KANSAS at Georgia FLORIDA KENTUCKY at Tennessee	3/1/08 3/5/08 3/5/08 3/13/08 3/13/08 3/14/08 3/14/08 11/17/06 11/14/06 11/27/06 12/29/06 12/29/06 12/29/06 12/29/06 12/29/06 1/3/07 1/17/07 01/10/07 1/13/07 1/15/07 01/20/07	GS	14 3 23 34 21 534 Min 16 15 0 1 6 14 4 4 17 18 8 28 15 20 33 34 34 36	1-2 0-0 3-6 4-9 0-2 52-119 2-3 0-2 0-0 0-0 0-0 0-3 1-2 1-7 1-7 1-2 2-7 2-4 4 1-3 3-8 4-11	.500 .000 .500 .444 .000 .437 Pct : .667 .667 .000 .000 .000 .000 .000 .143 .500 .500 .500 .500 .333 .375 .364	1-2 0-0 3-6 4-9 0-2 42-95 0-1 0-2 0-0 0-0 0-0 0-1 1-6 1-2 2-3 1-3 1-3 1-3 2-7 2-6	.500 .500 .500 .500 .444 .000 .000 .000	0-0 0-0 0-0 0-0 0-0 0-0 0-0 0-0 0-0 0-0	.000 .000 .000 .000 .000 .714 Pct .000 .000 .000 .000 .000 .000 .000 .0	0 0 0 0 0 0 0 0 0 0 0 1 0 1 1 1 1 0 0 2 2 1 1 2	0 0 0 5 2 3 51 0 0 0 1 1 0 2 0 1 1 1 4 3 3 3 5 2 2 1	0 0 0 7 2 3 61 0 0 0 1 0 4 1 2 2 1 5 3 3 5 5 6 4	2.2 2.1 2.0 2.2 2.1 2.2 2.2 2.2 0.0 0.0 0.0 0.3 0.2 0.8 0.9 1.1 1.1 1.5 1.6 1.8 2.1 2.3 2.4	2 3 2 0 1 2 1 39 PF 0 0 0 0 0 1 1 1 0 1 1 1 0 1 1 1 1 1 1	0 0 0 0 0 0 0 0 0 0 0 0 0 0 0 0 0 0 0	1 1 1 0 2 0 1 1 1 0 0 0 0 0 1 1 1 1 0 0 0 0	1 2 1 1 1 1 1 1 2 1 2 1 1 1 0 2 1 1	0 0 0 0 0 0 0 0 1 2 2 Blk 5 1 0 0 0 0 0 0 0 0 0 0 0 0 0 0 0 0 0 0	1 18 0 4 0 3 0 3 0 0 0 0 6 0 16 1 0 8 8 15 0 4 0 0 0 0 0 0 0 0 0 0 0 0 0 0 0 0 0 0	5.5 5.6 5.6 5.6 5.6 5.6 5.6 5.6 5.6 5.6	5 33 33 30 22 66 44 44 90 00 03 03 03 03 04 05 05 07 07 07 07 07 07 07 07 07 07
at Aubum KENTUCKY At Tonnessee vs. LSU vs. Ternessee Totals 2006-07 Opponent SCSU at UC Invine LIPSCOMB at The Citadel CLEMSON COL OF CHLSTN at Baylor PRINCETON UNC-ASHEVILLE JACKSONVILLE W. CAROLINA KANSAS at Georgia FILORIDA KENTUCKY at Tennessee ARKANSAS	3/1/08 3/5/08 3/5/08 3/9/08 3/13/08 3/14/08 3/14/08 3/14/08 11/19/06 11/27/06 12/29/06 12/29/06 12/29/06 12/29/06 12/29/06 12/29/06 1/2/29/07 1/7/07 1/7/07 1/16/07 1/16/07 1/18/07 1/24/07	GS	14 3 23 34 21 534 Min 16 15 0 1 6 14 4 4 17 18 8 28 15 20 33 34 36 32	1-2 0-0 3-6 4-9 0-2 52-119 FG-FGA 2-3 0-2 0-0 0-0 0-0 0-3 1-2 2-7 1-7 1-7 1-2 2-7 2-4 4-4 1-3 3-8 4-4 1-4 9-4 1-9-	.500 .000 .500 .444 .000 .437 Pct : .667 .000 .000 .000 .000 .500 .000 .286 .500 .333 .375 .364	1-2 0-0 3-6 4-9 0-2 42-95 0-1 0-2 0-0 0-0 0-0 0-0 0-0 1-6 1-2 0-3 2-3 1-3 1-3 2-7 2-6 2-2	.500 .500 .500 .500 .444 .000 .000 .000	0-0 0-0 0-0 0-0 4-5 0-0 0-0 0-0 0-0 0-0 0-0 0-0 0-0 0-0 0	.000 .000 .000 .000 .000 .714 Pct .000 .000 .000 .000 .000 .000 .000 .0	0 0 0 0 0 0 0 0 0 0 0 0 1 1 1 1 0 0 1 0 0 1 2 2 1 1 2 0 0 0 0	0 0 0 5 2 3 51 0 0 0 1 1 0 2 0 1 1 1 4 3 3 3 5 2 6	0 0 7 2 3 61 0 0 0 1 0 4 1 2 2 1 5 5 6 6 4 6	2.2 2.1 2.0 2.2 2.1 2.2 2.2 2.2 2.2 0.0 0.0 0.0 0.3 0.2 0.8 0.9 1.0 1.1 1.1 1.5 1.6 1.8 2.1 2.3 2.4 2.6	2 3 2 0 1 2 1 39 PF 0 0 0 0 0 1 1 1 1 1 1 0 1 1 1 1 1 1 1	0 0 0 0 0 0 0 0 0 0 0 0 0 0 0 0 0 0 0	1 1 1 0 2 0 1 1 1 0 0 0 0 0 1 1 1 0 0 0 0	1 2 1 1 1 1 1 1 2 1 2 1 1 0 0 2 1 1 1	0 0 0 0 0 0 0 1 2 2 Blk 5 1 0 0 0 0 0 0 0 0 0 0 0 0 0 0 0 0 0 0	1 18 0 4 0 3 0 3 0 0 0 0 0 0 6 0 16 1 0 8 8 15 0 4 0 0 0 0 0 0 0 0 0 0 0 0 0 0 0 0 0 0	5.5 5.3 5.4 5.4 5.4 5.4 1.5 5.4 1.5 1.5 1.5 1.5 1.5 1.5 1.5 1.5 1.5 1.5	5 3 3 3 3 0 2 6 6 4 4 4 9 9 7 7 7 7 7 8 8 9 9 9 9 9 9 9 9 9 9 9 9 9
at AbJourn KENTUCKY at Tennessee vs. LSU vs. Tennessee vs. LSU vs. Tennessee Totals 2006-07 Opponent SCSU at UC Invine LIPSCOMB at The Citadel CLEMSON COL OF CHLSTN at Baylor PRINCETON UNC-ASTEVILLE JACK'SONVILLE W. CAROLINA KANSAS at Georgia FLORIDA KENTUCKY at Tennessee AFIKANSAS at Mississippi State	3/1/08 3/5/08 3/1/308 3/1/308 3/1/4/08 5/1/4/08 5/1/4/08 5/1/4/06 11/1/4/06 12/2/06 12/2/06 12/2/06 12/2/06 12/2/06 12/2/06 12/2/06 12/2/06 12/2/06 12/2/06 13/2/07 1/1/07 1/1/3/07 1/1/3/07 1/1/3/07 1/1/3/07 1/1/3/07 1/1/4/07 0/1/2/07 0/1/2/07	GS	14 3 34 21 534 21 534 Min 16 15 0 1 6 14 4 17 18 8 8 15 20 33 34 34 21 33 34 21 34 34 34 34 34 34 34 34 34 34 34 34 34	1-2 0-0 3-6 4-9 0-2 52-119 FG-FGA 2-3 0-2 0-0 0-0 0-3 1-2 0-1 1-7 1-2 2-7 2-4 2-4 2-4 2-4 2-4 2-4 2-4 2-4 2-4 2-4	.500 .000 .500 .444 .000 .437 Pet : .667 .000 .000 .000 .000 .000 .500 .500 .50	1-2 0-0 3-6 4-9 0-2 42-95 0-1 0-2 0-0 0-0 0-0 0-0 0-1 1-6 1-2 0-3 2-3 1-3 1-3 2-7 2-6 2-2 2-9 0-0 0-0	.500 .500 .500 .500 .444 .000 .000 .000	0-0 0-0 0-0 0-0 4-5 0-0 5-7 FT-FTA 0-0 0-0 0-0 0-0 0-0 0-0 1-3 3-5 3-4 0-0 0-0 0-0 0-0 0-0 0-0 0-0 0-0 0-0 0	.000 .000 .000 .000 .000 .000 .714 .000 .000 .000 .000 .000 .000 .000 .0	0 0 0 0 0 0 0 0 0 0 0 0 0 0 0 0 0 0 0	0 0 0 5 2 3 51 0 0 0 1 1 1 4 3 3 3 5 2 6 6 6 6 6 7 6 7 7 8 7 8 7 8 7 8 7 8 7 8	0 0 7 2 3 61 0 0 0 1 0 4 1 2 2 1 5 3 5 6 6 4 6 6 4 6 6 6 6 7	2.2 2.1 2.0 2.2 2.1 2.2 2.2 2.2 2.2 2.2 2.2 2.3 0.0 0.0 0.0 0.3 0.2 0.8 0.9 1.0 1.1 1.5 1.6 1.8 2.1 2.2 2.2 2.2 2.2 2.2 2.2 2.2 2.2 2.2	2 3 2 0 1 2 1 39 PF 0 0 0 0 0 1 1 1 1 1 1 1 1 1 1 1 1 1 1	0 0 0 0 0 0 0 0 0 0 0 0 0 0 0 0 0 0 0	1 1 0 2 0 1 1 1 0 0 0 0 0 1 1 1 1 0 2 3 1 1 0 1	1 2 1 1 1 1 1 1 1 2 1 1 2 1 1 1 0 2 1 1 1 1	0 0 0 0 0 0 0 1 2 2 1 0 0 0 0 0 0 0 0 0	1 18 10 4 4 0 3 3 0 0 0 0 0 0 0 0 0 0 0 0 0 0	5.5 5.6 5.6 5.6 5.6 5.6 5.6 5.6 5.6 5.6	5 3 3 3 3 0 2 6 6 4 4 4 9 9 9
at Aubum KENTUCKY 4 at Tennessee vs. LSU vs. Tennessee Totals 2006-07 Opponent SCSU 4 UC Invine LIPSCOMB at The Citadel CLEMSON COL OF CHLSTN at Baylor PRINCETON UNC-ASHEVILLE JACKSOMVILLE W. CAROLINA KANSAS at Georgia FLORIDA KENTUCKY at Tennessee ARKANSAS at Mississippi State AUBURN	3/1/08 3/5/08 3/5/08 3/1/3/08 3/1/3/08 3/1/4/08 5/1/4/006 11/1/4/06 11/2/06 12/2/06 13/07 11/3	GS	14 3 34 21 534 21 534 Min 16 15 0 1 6 14 4 17 18 8 28 15 20 33 34 34 21 33 34 34 34 34 34 34 34 34 34 34 34 34	1-2 0-0 3-6 4-9 0-2 52-119 FG-FGA 2-3 0-2 0-0 0-0 0-0 0-3 1-2 2-7 1-7 1-7 1-2 2-7 2-4 2-4 1-3 3-8 4-11 4-9 0-2 8-12	.500 .000 .500 .444 .000 .437 Pct : .667 .000 .000 .000 .000 .000 .500 .500 .50	1-2 0-0 0-2 42-95 3FG-FGA 0-1 0-2 0-0 0-0 0-0 0-1 1-6 1-2 2-3 1-3 1-3 1-3 1-3 2-7 2-6 2-2 2-0 0-0 0-0 0-5 8-7 8-7 8-7 8-7 8-7 8-7 8-7 8-7 8-7 8-7	.500 .500 .500 .500 .600 .444 .000 .000 .000 .000 .000 .0	0-0 0-0 0-0 0-0 4-5 0-0 0-0 0-0 0-0 0-0 0-0 0-0 0-0 1-3 3-5 3-4 0-0 0-0 0-0 0-0 0-0 0-0 0-0 0-0 0-0 0	.000 .000 .000 .000 .000 .000 .714 .000 .000 .000 .000 .000 .000 .000 .0	0 0 0 2 0 0 10 0 0 0 0 0 0 0 0 0 0 0 0 0	0 0 0 5 2 3 51 0 0 0 0 1 1 1 4 3 3 3 5 5 2 0 1 1 1 1 4 4 3 5 5 2 6 6 6 7 1 1 1 1 1 1 1 1 1 1 1 1 1 1 1 1	0 0 7 2 3 61 0 0 0 1 0 4 1 2 2 1 5 5 6 6 4 6 6 4 6 6 6 7 7 7 8 7 8 7 8 7 8 7 8 7 8 7 8 7	2.2 2.1 2.2 2.2 2.2 2.2 2.2 2.2 2.1 1.1 1	2 3 2 0 1 2 1 39 0 0 0 0 0 0 1 1 1 0 0 1 1 1 1 1 1 1 1	0 0 0 0 0 0 0 0 0 0 0 0 0 0 0 0 0 0 0	1 1 0 2 0 1 1 1 0 0 0 0 0 1 1 1 1 0 2 3 1 1 0 1 0	1 2 1 1 1 1 1 1 1 2 1 1 0 0 1 1 0 2 1 1 1 0 0 0 1 1 0 0 0 0	0 0 0 0 0 0 0 0 1 2 2 1 0 0 0 0 0 0 0 0	1 188 15 Pt: Pt: 0 44 0 0 0 0 0 0 0 0 0 0 0 0 0 0 0 0 0	5.5 5.6 5.6 5.6 5.6 5.6 5.6 5.6 5.6 5.6	5 33 33 30 22 66 44 44 99 88 11 44 88 88 12 14 14 18 18 18 18 18 18 18 18 18 18
at AbJourn KENTUCKY at Tennessee vs. LSU vs. Tennessee vs. LSU vs. Tennessee Totals 2006-07 Opponent SCSU at UC Invine LIPSCOMB at The Citadel CLEMSON COL OF CHLSTN at Baylor PRINCETON UNC-ASTEVILLE JACK'SONVILLE W. CAROLINA KANSAS at Georgia FLORIDA KENTUCKY at Tennessee AFIKANSAS at Mississippi State	3/1/08 3/5/08 3/1/308 3/1/308 3/1/4/08 5/1/4/08 5/1/4/08 5/1/4/06 11/1/4/06 12/2/06 12/2/06 12/2/06 12/2/06 12/2/06 12/2/06 12/2/06 12/2/06 12/2/06 12/2/06 13/2/07 1/1/07 1/1/3/07 1/1/3/07 1/1/3/07 1/1/3/07 1/1/3/07 1/1/4/07 0/1/2/07 0/1/2/07	GS	14 3 34 21 534 21 534 Min 16 15 0 1 6 14 4 17 18 8 8 15 20 33 34 34 21 33 34 21 34 34 34 34 34 34 34 34 34 34 34 34 34	1-2 0-0 3-6 4-9 0-2 52-119 FG-FGA 2-3 0-2 0-0 0-0 0-3 1-2 0-1 1-7 1-2 2-7 2-4 2-4 2-4 2-4 2-4 2-4 2-4 2-4 2-4 2-4	.500 .000 .500 .444 .000 .437 Pet : .667 .000 .000 .000 .000 .000 .500 .500 .50	1-2 0-0 3-6 4-9 0-2 42-95 0-1 0-2 0-0 0-0 0-0 0-0 0-1 1-6 1-2 0-3 2-3 1-3 1-3 2-7 2-6 2-2 2-9 0-0 0-0	.500 .500 .500 .500 .444 .000 .000 .000	0-0 0-0 0-0 0-0 4-5 0-0 5-7 FT-FTA 0-0 0-0 0-0 0-0 0-0 0-0 1-3 3-5 3-4 0-0 0-0 0-0 0-0 0-0 0-0 0-0 0-0 0-0 0	.000 .000 .000 .000 .000 .000 .714 .000 .000 .000 .000 .000 .000 .000 .0	0 0 0 0 0 0 0 0 0 0 0 0 0 0 0 0 0 0 0	0 0 0 5 2 3 51 0 0 0 1 1 1 4 3 3 3 5 2 6 6 6 6 6 7 6 7 7 8 7 8 7 8 7 8 7 8 7 8	0 0 7 2 3 61 0 0 0 1 0 4 1 2 2 1 5 3 5 6 6 4 6 6 4 6 6 6 6 7	2.2 2.1 2.0 2.2 2.1 2.2 2.2 2.2 2.2 2.2 2.2 2.3 0.0 0.0 0.0 0.3 0.2 0.8 0.9 1.0 1.1 1.5 1.6 1.8 2.1 2.2 2.2 2.2 2.2 2.2 2.2 2.2 2.2 2.2	2 3 2 0 1 2 1 39 PF 0 0 0 0 0 1 1 1 1 1 1 1 1 1 1 1 1 1 1	0 0 0 0 0 0 0 0 0 0 0 0 0 0 0 0 0 0 0	1 1 0 2 0 1 1 1 0 0 0 0 0 1 1 1 1 0 2 3 1 1 0 1	1 2 1 1 1 1 1 1 1 1 1 1 1 1 1 1 1 1 1 1	0 0 0 0 0 0 0 0 1 2 2 3 1 0 0 0 0 0 0 0 0 0 0 0 0 0 0 0 0 0 0	1 18 10 4 4 0 3 3 0 0 0 0 0 0 0 0 0 0 0 0 0 0	5.5.5 5.6 5.6 5.6 5.6 5.6 5.6 5.6 5.6 5.	5 33 33 30 22 66 44 44 99 88 66
at Aubum KENTUCKY 4 at Tennessee vs. LSU vs. Tennessee Totals 2006-07 Opponent SCSU 4 UC Ivine LIPSCOMB 4 The Ciadel CLEMSON COL OF CHLSTN 4 Baylor PRINICETON UNC-ASHEVILLE W. CAROLINA KANSAS 4 at Georgia FLORIDA KENTUCKY 4 at Tennessee ARKANSAS at Mississippi State AUBURN 4 Albuma 4 Kentucky 6 GEORGIA	3/1/08 3/5/08 3/5/08 3/13/08 3/13/08 3/13/08 3/14/08 5	GS	14 3 23 34 21 534 16 15 0 1 6 14 4 17 18 8 28 15 20 33 34 36 32 29 35 6 18 25	1-2 0-0 3-6 4-9 0-2 52-119 FG-FGA 2-3 0-2 0-0 0-0 0-0 0-3 1-2 2-7 2-4 4-4 1-3 8-8 8-11 4-9 0-2 8-12 0-2 0-2 0-2 0-3 1-7 1-7 1-7 1-7 1-7 1-7 1-7 1-7 1-7 1-7	.500 .000 .500 .444 .437 .667 .000 .000 .000 .000 .000 .500 .500 .50	1-2 0-0 0-0 0-1 0-2 0-3 3FG-FGA 0-1 0-2 0-0 0-0 0-1 1-6 1-2 0-3 1-3 1-3 1-3 2-7 2-6 2-2 0-0 0-5 8 0-0 0-2 0-3 6-6 0-2 0-5 8-6 0-2 0-5 6-6 0-2 0-6 0-6 0-6 0-6 0-6 0-6 0-6 0-6 0-6 0-6	.500 .500 .500 .500 .500 .625 .333 .1.000 .625 .500 .000 .500 .625 .000 .600 .500 .000 .600 .600 .600 .60	0-0 0-0 0-0 0-0 0-0 0-0 0-0 0-0 0-0 0-0	.000 .000 .000 .000 .800 .000 .000 .000	0 0 0 0 10 10 1 1 0 0 1 1 1 1 1 1 1 1 1	0 0 0 0 5 2 3 3 51 Def 0 0 0 1 1 0 2 0 1 1 1 4 4 3 3 3 3 5 5 2 6 6 4 4 4 0 0 3 3 3	0 0 0 7 2 3 61 Tot 0 0 0 1 0 4 1 1 2 2 1 5 3 5 5 6 6 4 6 6 4 5 5 0 4 4 4	2.2 2.1 2.0 2.0 2.2 2.1 2.2 2.2 2.2 2.2 2.2 2.2 2.2 2.2	2 3 2 0 1 2 1 39 PFF 0 0 0 0 0 0 1 1 1 1 1 1 2 1 1 4 1 1 1 1 1 1 1 1 1 1	0 0 0 0 0 0 0 0 0 0 0 0 0 0 0 0 0 0 0	1 1 0 2 0 1 1 1 0 0 0 0 0 0 1 1 1 1 1 0 0 0 1 1 1	1 2 1 1 1 1 1 1 1 1 1 2 1 1 1 0 0 1 1 0 2 1 1 1 1	0 0 0 0 0 0 0 0 1 2 2 8 8 8 8 8 9 9 9 9 9 9 9 9 9 9 9 9 9	1 188 0 4 4 0 0 0 0 0 0 0 0 0 0 0 0 0 0 0 0	5.5 5.6 5.4 5.6 5.4 5.6 5.6 5.4 5.6 5.6 5.4 5.6 5.6 5.4 5.6 5.4 5.6 5.6 5.4 5.6 5.6 5.4 5.6 5.6 5.6 5.4 5.6 5.6 5.6 5.6 5.4 5.6 5.6 5.6 5.6 5.6 5.6 5.6 5.6 5.6 5.6	53 33 30 02 26 66 44 44 90 00 33 00 88 77 77 55 77 88 88 11 44 88 88 11 44 88 88 88 88 88 88 88 88 88 88 88 88
at Aubum KENTUCKY at Tennessee vs. LSU vs. Tennessee Totals 2006-07 Opponent SCSU at UC Invine LIPSCOMB at The Citadel CLEMSON COL OF CHLSTN at Baylor PRINCETON UNC-ASHEVILLE JACKSONVILLE W. CAROLINA KANSAS at Georgia FLORIDA FLO	3/1/08 3/508 3/508 3/508 3/508 3/508 3/508 3/508 3/14/08 3/14/08 5/508 5	GS	14 3 23 34 21 534 Min 16 15 0 1 6 14 4 4 17 18 8 28 15 20 33 34 36 32 29 35 6 18 6 6 6 6 7 6 7 7 8 8 8 8 8 8 8 8 8 8 8	1-2 000 3-6 4-9 0-2 52-119 FG-FGA 2-3 0-2 0-0 0-0 0-0 0-0 0-0 1-7 1-2 2-7 2-4 2-4 2-4 2-4 2-4 2-4 2-4 2-4 2-4 2-4	.500 .000 .500 .444 .000 .437 Pct : .667 .667 .600 .000 .000 .000 .500 .000 .500 .333 .375 .500 .336 .444 .000 .667 .000 .000 .000 .000 .000 .000	1-2 0-0 3-6 4-9 0-2 42-95 10-1 0-2 0-0 0-0 0-0 0-1 1-6 1-2 0-3 2-3 1-3 1-3 2-7 2-2 0-0 0-0 0-3 1-3 1-3 2-7 1-3 1-3 2-7 1-3 1-3 1-3 1-3 1-3 1-3 1-3 1-3 1-3 1-3	.500 .500 .000 .444 .000 .442 .000 .000 .000 .0	0-0 0-0 0-0 0-0 0-0 0-0 0-0 0-0 0-0 0-0	.000 .000 .000 .000 .800 .000 .000 .000	0 0 0 0 0 0 0 0 0 0 0 0 0 0 0 0 0 0 0	0 0 0 0 5 2 3 3 51 Def 0 0 0 1 1 0 2 0 1 1 1 4 4 3 3 3 3 5 5 2 6 6 4 4 4 0 0 3 3 3 0 0	0 0 0 7 2 3 61 Tot 0 0 0 1 0 4 1 1 2 2 1 1 5 3 5 5 6 6 4 4 6 5 0 0 4 4 4 0 0	2.2 2.1 2.0 2.0 2.2 2.1 2.2 2.2 2.2 2.2 2.2 2.2 2.2 2.2	2 3 2 0 1 2 1 39 0 0 0 0 0 1 1 1 1 1 1 1 2 1 1 4 1 1 1 1 1 1 1 1 1	FO 0 0 0 0 0 0 0 0 0 0 0 0 0 0 0 0 0 0 0	1 1 0 2 0 1 1 1 0 0 0 0 0 0 1 1 1 1 1 0 2 3 1 1 0 0 0 1 1 1 0 0 1 1 1 1 0 0 1 1 1 1 1 0 0 1 1 1 1 1 1 0 0 1 1 1 1 1 1 0 0 1 1 1 1 1 0 0 1 1 1 1 1 0 0 1 1 1 1 1 1 1 0 0 1	1 2 1 1 1 1 1 1 1 2 1 1 0 0 0 1 1 0 0 2 1 1 1 1	0 0 0 0 0 0 0 0 1 2 2 8 8 8 8 9 9 9 9 9 9 9 9 9 9 9 9 9 9	1 188 15 Ptc 0 44 0 0 0 0 0 0 0 0 0 0 0 0 0 0 0 0 0	5.5 5.3 5.3 5.0 5.4 5.4 5.4 5.4 5.4 5.4 5.4 5.4 5.4 5.4	533330022664444499988866008866
at Äuburn KENTUCKY KENTUCKY KENTUCKY AT Tennessee Totals 2006-07 Opponent SCSU 2006-07 Opponent SCSU 2006-07 Opponent SCSU 4 The Citadel CLEMSON COL OF CHLSTN at Baylor PRINCETON UNC-ASHEVILLE JACKSONVILLE W. CAROLINA KANSAS at Georgia FLORIDA KENTUCKY at Tennessee ARKANSAS at Mississippi State AUBURN at Mississippi State AUBURN at Alabama at Kentucky GEORGIA at Vanderbilt TENNESSEE	3/1/08 3/5/08 3/5/08 3/13/08 3/13/08 3/14/08 5	GS	14 3 23 34 21 534 Min 16 15 0 1 6 14 4 17 18 8 8 28 15 20 33 34 36 32 29 35 6 18 6 6 6 7 8 8 8 8 8 8 8 8 8 8 8 8 8 8 8	1-2 000 3-6 4-9 0-2 52-1119 1-2 0-2 0-0 0-0 0-1 1-7 1-2 2-4 1-3 8-4-11 4-9 0-2 8-12 0-1 1-7 0-2 0-1 0-1 0-2 0-2 0-1 1-7 0-2 0-1 1-7 0-2 0-2 0-1 1-7 0-2 1-7 1-7 1-7 1-7 1-7 1-7 1-7 1-7 1-7 1-7	.500 .000 .500 .444 .000 .000 .000 .000	1-2 0.0 0.0 0.1 0.2 42-95 0.1 0.2 0.0 0.0 0.1 1.6 1.2 0.3 1.3 1.3 1.3 1.3 1.3 1.3 1.3 1.3 1.3 1	.500 .500 .000 .444 .000 .442 .000 .000 .000 .0	0-0 0-0 0-0 0-0 0-0 5-7 5-7 5-7 5-7 5-7 5-7 5-7 5-7 5-7 5-7	.000 .000 .000 .000 .800 .000 .000 .000	0 0 0 0 0 0 0 0 0 0 0 0 0 0 0 0 0 0 0	0 0 0 0 5 2 3 3 51	0 0 0 7 2 3 61 0 0 0 1 0 4 1 1 2 2 1 5 3 5 5 6 6 4 6 6 4 4 5 0 0 4 4 4 0 0 1	2.2 2.1 2.0 2.0 2.2 2.1 2.2 2.2 2.2 2.2 2.1 2.2 2.2 2.2	2 3 2 0 1 2 1 39 PF 0 0 0 0 0 0 1 1 1 1 1 1 1 1 1 1 1 1 1	FO 0 0 0 0 0 0 0 0 0 0 0 0 0 0 0 0 0 0 0	1 1 0 2 0 1 1 1 0 0 2 3 1 1 0 1 0 0 1 1 0 1 0 1	1 2 1 1 1 1 1 1 1 1 2 1 1 0 0 0 1 1 0 0 2 1 1 1 1	0 0 0 0 0 0 0 0 1 2 1 0 0 0 0 0 0 0 0 0	1 188 0 44 0 0 0 0 0 0 0 0 0 0 0 0 0 0 0 0	5.5.5.5.5.5.5.5.5.5.5.5.5.5.5.5.5.5.5.	53 33 30 22 66 44 44 90 00 00 03 33 00 88 77 77 77 77 77 77 77 77 77 77 77 77
at Åubum KENTUCKY at Tennessee vs. LSU vs. Tennessee Totals 2006-07 Opponent SCSU at UC Ivine LIPSCOMB at The Citadel CLEMSON COLOF CHLSTN at Baylor UNIC-ASHEVILLE JACKSONVILLE JACKSONVI	3/1/08 3/5/08 3/5/08 3/13/08 3/13/08 3/13/08 3/13/08 3/14/08 5	GS	14 3 23 34 21 534 16 15 0 1 1 6 14 4 4 17 18 8 28 15 20 33 34 36 32 29 35 6 6 18 5 5 6 6 7 7 8 7 8 8 7 8 8 7 8 7 8 8 7 8 8 8 8	1-2 00 3-6 4-9 0-2 52-119 FG-FGA 2-3 0-2 0-0 0-0 0-1 1-7 1-2 2-7 2-4 4-1-3 3-8 8-12 0-1 4-7 0-2 0-1 0-1 0-1 0-1 0-1 0-1 0-1 0-1 0-1 0-1	.500 .000 .500 .444 .000 .437 .6667 .000 .000 .000 .500 .500 .500 .286 .500 .500 .333 .375 .364 .444 .000 .571 .000 .571 .000 .000 .000	1-2 0-0 0-1 0-1 0-1 0-1 0-1 0-1 0-1 0-1 0-1	.500 .500 .000 .444 .000 .442 .000 .000 .000 .0	0-0 0-0 0-0 0-0 0-0 5-7 5-7 5-7 7-7-7 0-0 0-0 0-0 0-0 0-0 0-0 0-0 0-0	.000 .000 .000 .000 .800 .000 .000 .000	0 0 0 0 0 0 0 0 0 0 0 0 0 0 0 0 0 0 0	0 0 0 0 5 2 3 3 51	0 0 0 7 2 3 3 61 0 0 0 1 0 4 1 1 2 2 1 1 5 3 5 5 6 6 4 4 6 6 4 4 5 0 0 1 0 0 0 1 0 0 0 1 0 0 0 1 0 0 1 0 0 1 0 0 1 0 0 1 0 0 1 0 0 1 0 0 1 0 0 1 0 0 1 0 0 1 0 0 0 1 0 0 0 1 0 0 0 1 0 0 0 1 0 0 0 1 0 0 0 0 1 0 0 0 0 1 0	2.2 2.1 2.0 2.0 2.2 2.1 2.2 2.2 2.2 2.2 2.2 2.2 2.2 2.2	2 3 2 0 1 2 1 39 0 0 0 0 0 0 1 1 1 1 1 1 1 2 1 1 1 1 1 1	FO 0 0 0 0 0 0 0 0 0 0 0 0 0 0 0 0 0 0 0	1 1 0 2 0 1 1 1 0 2 2 3 1 1 0 1 0 0 1 1 0 1 0 1 0 1 0 1 0 1 0	1 2 1 1 1 1 1 1 1 1 1 2 1 1 1 0 0 1 1 0 0 2 1 1 1 0 0 0 0	0 0 0 0 0 0 0 0 1 2 1 0 0 0 0 0 0 0 0 0	1 188 0 44 0 0 0 0 0 0 0 0 0 0 0 0 0 0 0 0	5.5 5.5 5.5 5.5 5.5 5.6 5.6 5.6 5.6 5.6	53 33 30 02 26 64 44 41 99 80 60 90 80 80 80 80 80 80 80 80 80 80 80 80 80
at Äuburn KENTUCKY KENTUCKY KENTUCKY AT Tennessee Totals 2006-07 Opponent SCSU 2006-07 Opponent SCSU 2006-07 Opponent SCSU 4 The Citadel CLEMSON COL OF CHLSTN at Baylor PRINCETON UNC-ASHEVILLE JACKSONVILLE W. CAROLINA KANSAS at Georgia FLORIDA KENTUCKY at Tennessee ARKANSAS at Mississippi State AUBURN at Mississippi State AUBURN at Alabama at Kentucky GEORGIA at Vanderbilt TENNESSEE	3/1/08 3/5/08 3/5/08 3/13/08 3/13/08 3/14/08 5	GS	14 3 23 34 21 534 Min 16 15 0 1 6 14 4 17 18 8 8 28 15 20 33 34 36 32 29 35 6 18 6 6 6 7 8 8 8 8 8 8 8 8 8 8 8 8 8 8 8	1-2 000 3-6 4-9 0-2 52-1119 1-2 0-2 0-0 0-0 0-1 1-7 1-2 2-4 1-3 8-4-11 4-9 0-2 8-12 0-1 1-7 0-2 0-1 0-1 0-2 0-2 0-1 1-7 0-2 0-1 1-7 0-2 0-2 0-1 1-7 0-2 1-7 1-7 1-7 1-7 1-7 1-7 1-7 1-7 1-7 1-7	.500 .000 .500 .444 .000 .000 .000 .000	1-2 0.0 0.0 0.1 0.2 42-95 0.1 0.2 0.0 0.0 0.1 1.6 1.2 0.3 1.3 1.3 1.3 1.3 1.3 1.3 1.3 1.3 1.3 1	.500 .500 .000 .444 .000 .442 .000 .000 .000 .0	0-0 0-0 0-0 0-0 0-0 5-7 5-7 5-7 5-7 5-7 5-7 5-7 5-7 5-7 5-7	.000 .000 .000 .000 .800 .000 .000 .000	0 0 0 0 0 0 0 0 0 0 0 0 0 0 0 0 0 0 0	0 0 0 0 5 2 3 3 51	0 0 0 7 2 3 61 0 0 0 1 0 4 1 1 2 2 1 5 3 5 5 6 6 4 6 6 4 4 5 0 0 4 4 4 0 0 1	2.2 2.1 2.0 2.0 2.2 2.1 2.2 2.2 2.2 2.2 2.1 2.2 2.2 2.2	2 3 2 0 1 2 1 39 PF 0 0 0 0 0 0 1 1 1 1 1 1 1 1 1 1 1 1 1	FO 0 0 0 0 0 0 0 0 0 0 0 0 0 0 0 0 0 0 0	1 1 0 2 0 1 1 1 0 0 2 3 1 1 0 1 0 0 1 1 0 1 0 1	1 2 1 1 1 1 1 1 1 1 2 1 2 1 1 1 0 0 2 1 1 1 0 0 0 0	0 0 0 0 0 0 0 0 1 2 2 Blk 5 1 0 0 0 0 1 0 0 0 1 0 0 0 1 0 0 0 0 1 0	1 188 0 44 0 0 0 0 0 0 0 0 0 0 0 0 0 0 0 0	5.8 5.3 5.3 5.3 5.3 5.3 5.3 5.3 5.3 5.3 5.3	53 33 30 22 66 44 41 99 80 60 99 88 66 99 88 66 99 88 66 90 90 90 90 90 90 90 90 90 90 90 90 90
at Åubum KENTUCKY at Tennessee vs. LSU vs. Ternessee Totals 2006-07 Opponent SCSU at UC Invine LIPSCOMB at The Citadel CLEMSON COL OF CHLSTN at Baylor PRINCETON UNC-ASHEVILLE JACKSONVILLE VG. CAROLINA KANSAS at Georgia at Georgia at Tennessee ARKANSAS at Mississpip State AUBURN at Alabama at Kentucky de GEORGIA at Vanderbilt TENNESSEE at Florida	3/1/08 3/5/08 3/5/08 3/13/08 3/13/08 3/14/08 Date 11/1/10/06 11/1/10/06 11/1/10/07 11/12/06 11/19/06 11/19/06 11/19/06 11/19/06 11/19/06 11/19/07 1	GS	14 3 23 34 21 534 16 15 0 1 6 14 4 4 7 7 18 8 28 15 20 33 34 36 29 35 6 6 18 6 6 7 8 7 8 7 8 8 7 8 7 8 8 7 8 8 7 8 8 7 8	1-2 000 3-6 4-9 0-2 52-119 7-2 1-2 1-2 1-7 2-7 2-4 4-13 3-8 4-11 4-7 0-2 0-1 0-1 0-1 0-1 0-1 0-1 0-1 0-1 0-1 0-1	.500 .000 .444 .000 .437 .667 .000 .000 .000 .000 .000 .500 .500 .50	1-2 0-0 0-0 0-2 0-1 1-6 0-1 0-1 0-1 0-1 0-1 0-1 0-1 0-1 0-1 0-1	.500 .500 .500 .444 .000 .000 .000 .000	0-0 0-0 0-0 0-0 0-0 0-0 0-0 0-0 0-0 0-0	.000 .000 .000 .000 .000 .000 .000 .00	O 0 0 0 0 0 0 0 0 0 0 0 0 0 0 0 0 0 0 0	0 0 0 0 5 2 3 3 51	0 0 0 7 2 3 61 Tot 0 0 0 1 1 5 3 5 5 6 4 4 6 6 4 4 5 5 0 0 4 4 4 0 0 1 0 0 0 0 2	2.2 2.1 2.2 2.2 2.1 2.2 2.2 2.1 2.2 2.2	2 3 2 0 1 1 2 1 3 3 9 PF 0 0 0 0 0 1 1 1 1 1 1 1 1 1 1 1 1 1 1	0 0 0 0 0 0 0 0 0 0 0 0 0 0 0 0 0 0 0	1 1 0 2 0 1 1 1 0 0 0 0 0 0 1 1 1 1 0 0 0 0	1 2 1 1 1 1 1 1 1 1 2 1 1 0 0 1 1 0 0 0 0	0 0 0 0 0 0 0 0 0 1 0 0 0 0 1 0 0 0 0 0	1 18 18 15 Pt 0 4 4 0 0 0 16 1 1 1 8 1 5 1 1 8 1 1 1 8 1 1 1 1 8 1 1 1 1	5.8 5.3 5.6 5.6 5.6 5.6 5.6 5.6 5.6 5.6 5.6 5.6	5333300226644 44 9 000330088777557788004488114488229988660088664422009900
at Aubum KENTUCKY at Tennessee vs. LSU vs. Tennessee Totals 2006-07 Opponent SCSU at UC Invine LIPSCOMB at The Citadel CLEMSON COLOF CHLSTN at Baylor PRINCETON UNC-ASHEVILLE JACKSONVILLE W. CAROLINA KANSAS at Georgia FLORIDA KENTUCKY at Tennessee ARKANSAS at Messisspio State AUBURN at Massisspio State AUBURN at Massisspio State AUBURN at Kentucky GEORGIA at Vanderbiit TENNESSEE at Florida OLE MISS at ISSU	3/1/08 3/5/08 3/5/08 3/13/08 3/13/08 3/14/08 5	GS	14 3 23 4 21 534 534 Min 16 15 0 1 6 14 4 17 18 8 28 29 33 34 32 29 35 6 6 5 6 6 7 6 7 6 7 8 7 8 8 8 8 8 8 8 8 8 8 8	1-2 000 3-6 4-9 0-2 52-119 7-2 1-2 1-2 1-7 2-7 2-4 4-13 3-8 4-11 4-7 0-2 0-1 0-1 0-1 0-1 0-1 0-1 0-1 0-1 0-1 0-1	.500 .500 .500 .500 .444 .000 .437 .667 .000 .000 .000 .500 .500 .500 .333 .375 .364 .400 .667 .000 .000 .000 .000 .000 .000 .0	1-2 0-0 0-0 0-2 42-95 0-2 0-2 0-0 0-0 0-1 1-6 0-2 0-0 0-1 1-6 0-2 0-0 0-0 0-1 1-6 0-2 0-0 0-0 0-1 1-6 0-0 0-0 0-0 0-1 1-0 0-0 0-0 0-0 0-0 0-0	.500 .500 .500 .444 .000 .442 .000 .000 .000 .000 .0	0-0 0-0 0-0 0-0 0-0 0-0 0-0 0-0 0-0 0-0	.000 .000 .000 .000 .000 .000 .714 .000 .000 .000 .000 .000 .000 .000 .0	Off 0 0 0 0 0 2 1 1 1 0 0 1 1 0 0 0 0 0 0 0	0 0 0 0 5 2 3 5 1 0 0 0 0 1 1 1 4 3 3 3 3 5 2 2 6 4 4 4 0 0 3 3 3 0 0 0 0 0 0 0 0 0 0	0 0 0 7 2 3 61 0 0 0 1 0 4 1 2 2 1 5 5 5 6 6 4 4 6 6 4 5 0 4 4 4 0 0 1 0 0 0 0 0	2.2 2.1 2.2 2.2 2.1 2.2 2.2 2.1 2.2 2.2	2 3 2 0 1 2 1 39 PFF 0 0 0 0 0 0 1 1 1 1 1 1 1 2 1 1 1 1 1 1	0 0 0 0 0 0 0 0 0 0 0 0 0 0 0 0 0 0 0	1 1 0 2 0 1 1 1 0 0 0 0 0 0 1 1 1 1 0 0 0 0	1 2 1 1 1 1 1 1 1 1 2 1 1 0 0 1 1 0 0 0 0	0 0 0 0 0 0 0 0 0 1 0 0 0 0 1 0 0 0 0 0	1 188 15 Pt	5.8 5.3 5.6 5.6 5.6 5.6 5.6 5.6 5.6 5.6 5.6 5.6	5333300226644 44 9 000330088777557788004488114488229988660088664422009900









							-		C	ARE	ER S	STAT	ISTI	CS								=		
Season	GP-GS	Min	Avg	FG	FGA	Pct	3FG	3FGA	Pct	FT	FTA	Pct	Off	Def	Tot	Avg	PF	FO	Ast	TO	Blk	Stl	Pts	Avg
2006-07	28-9	456	16.3	37	103	.359	22	65	.338	15	26	.577	18	47	65	2.3	23	0	17	22	7	3	111	4.0
2007-08	28-13	534	19.1	52	119	.437	42	95	.442	5	7	.714	10	51	61	2.2	39	1	23	21	2	8	151	5.4
2008-09	31-2	567	18.3	67	141	.475	48	100	.480	16	25	.640	18	64	82	2.6	49	0	24	31	3	18	198	6.4
Total	87-24	1557	17.9	156	363	.429	112	260	.430	36	58	.620	46	162	208	2.4	111	1	64	74	12	29	460	5.3

									CAR	EER	SE	C ST	ATIS	TICS	3									
Season	GP-GS	Min	Avg	FG	FGA	Pct	3FG	3FGA	Pct	FT	FTA	Pct	Off	Def	Tot	Avg	PF	FO	Ast	TO	Blk	StI	Pts	Avg
2006-07	15-8	286	19.1	26	62	.419	16	39	.410	8	14	.571	11	33	44	2.9	16	0	11	9	4	2	76	5.1
2007-08	15-10	360	24.0	36	83	.434	30	66	.455	1	2	.500	6	34	40	2.7	31	1	16	15	0	5	103	6.9
2008-09	16-0	281	17.6	26	65	.400	22	51	.431	9	14	.643	8	32	40	2.5	21	0	- 11	14	1	10	83	5.2
Total	46-18	927	20.2	88	210	.419	68	156	.436	18	30	.600	25	99	124	2.7	68	1	38	38	5	17	262	5.7

THE SCOOP ON BANIULIS



MY FAVORITE NBA PLAYER

Manu Ginobili

MY MOST MEMORABLE BASKETBALL MOMENT AT CAROLINA

Winning the SEC East Co-Championship

MY FAVORITE ATHLETE TO WATCH IN ANOTHER SPORT

Roger Federer

MY FAVORITE PLACE ON THE SOUTH CAROLINA CAMPUS

The Russell House

THE TV SHOW I WATCH THE MOST

"Entourage"

MY FAVORITE FOOD

Chicken





CAREER HIGHS



37 vs. Clemson (12/30/08)

FIELD GOALS

14 vs. Clemson (12/30/08)

FIELD GOAL ATTEMPTS

27 vs. Vanderbilt (2/28/09)

3-POINT FIELD GOALS

7 vs. Florida (2/3/09)

3-POINT FIELD GOAL ATTEMPTS

10, three times, last vs. Vanderbilt (2/28/09)

FREE THROWS

10, twice times, last vs. Furman (12/5/08)

FREE THROW ATTEMPTS

12 vs. Clemson (12/30/08)

REBOUNDS

9 vs. The Citadel (11/12/07)

ASSISTS

11, twice times, last vs. LSU (3/13/08)

BLOCKS

1, 10 times, last vs. Florida (1/21/09)

STEALS

7, four times, last vs. NC Central (12/16/08)

MINUTES PLAYED

43 vs. Mississippi State (2/23/08)

DEVAN DOWNEY

SENIOR - GUARD

5-9 - 170 - 3 LETTERS - CHESTER, S.C. - CHESTER/CINCINNATI

2008-09

Honorable Mention All-American (AP) - First-Team All-SEC (Coaches/AP) - SEC All-Defensive Team (Coaches) - USBWA All-District III - NABC First Team All-District 21 - CollegeInsider.com SEC Player of the Year

Named an Honorable Mention All-American by the AP ... Also a First Team All-SEC selection (coaches/AP), a USBWA All-District III honoree and a NABC First Team All-District 21 selection ... SEC Player of the Week (Feb. 2) ... Started all 31 games ... Led the team with 19.8 points, 2.9 steals and 4.5 steals, while adding 2.8 rebounds in a team-best 32.9 minutes per game ... Collected 1,000th career point (including one-year total from Cincinnati) and 1,000th career point as a Gamecock during the season ... In SEC statistics (all games), ranked third in scoring, third in assists and led the league in steals for the secondconsecutive season ... Finished the season ranked sixth in NCAA statistics with 2.9 steals per game ... In the Gamecock career record book, currently ranks third in minutes played per game (35.2), fifth in scoring average (19.1), second in assists average (4.95), fourth in steals (192) and first in steal average (3.04) ... 614 points scored during season was sixth-highest single-season point total in Carolina history ... Led the team in scoring 24 times ... Scored double figures in 30 games, including 15 20-point and two 30-point efforts ... Set Colonial Life Arena scoring record with 37 points against Clemson (12/30) ... Tallied at least three steals 17 times, including seven twice, against Princeton (12/2) and NC Central (12/16) ... Dished at least five asissts 15 times, including season-high eight three times ... Posted 25 points and three assists in win over Gardner-Webb (11/25) ... Posted five steals against Clemson (12/30) ... In upset win over No. 19/20 Baylor (1/2), tallied 23 points, eight assists and three steals ... Scored 20 points, while adding four assists and four steals in upset of No. 24 Florida (1/21) ... Hit gamewinning shot with seconds remaining in upset of No. 24 Kentucky (1/31) at Rupp Arena, posting 23 points, four assists and four steals ... In loss at Florida, tallied 33 points, including a steallar 7-of-9 from beyond the arc ... Tallied three 3's in the final 57 seconds of the game and added a layup for a total of 11 points in the final minute of play against the Gators to earn SEC Player of the Week honors ... Posted 25 points, adding four steals in overtime victory over Arkansas (2/21) ... Followed with 21 points, five assists and five steals in win over Kentucky (2/25) to sweep season series over the Wildcats ... Posted 23 points in regular-season finale over Georgia (3/7) ... Scored a team-best 18 points in NIT contest against Davidson (3/17).

2007-08

Cousy Award Finalist - First-Team All-SEC (Coaches/AP)

Named to the Coaches All-SEC First Team, the AP All-SEC First Team and the Rivals.com All-SEC First Team ... SEC Player of the Week (Dec. 10) ... Led the team with 18.4 points, 3.2 steals, 5.4 assists in 37.4 minutes per game with 32 starts ... In SEC play, scored 18.1 points with 5.1 assists, 3.1 steals and 2.3 rebounds ... Scored at least 20 points 15 times, including reaching the mark in 9-of-16 SEC games ... Finished the season ranked second in NCAA statistics with 3.2 steals per game ... Set the Carolina single-season record with 103 steals and 3.22 steals per game ... Had 21 games with at least three steals, breaking Chuck Eidson's single-season steals record with his 94th steal vs. Tennessee on March 9 (Eidson had 93 in 2000) ... Broke the SEC record for steals in a season against Tennessee in the SEC Tournament ... Tallied 30 points vs. Penn State ... Tallied 24 games with at least four assists, including a career-high 11 twice (The Citadel, LSU) and finished third in South Carolina season records with 172 assists ... One rebound from a triple double vs. The Citadel when he scored 11 points with 11 assists and nine rebounds ... Scored game-high 24 points vs. Tennessee ... Scored 28 points, including 9-of-11 from the free throw line, adding six steals and four assists in 40 minutes of play in win at Arkansas ... Collected 24 points (10-of-19) vs. Florida ... Tallied 29 points, tying career-high with seven steals in win over Alabama ... Collected third career double-double in SEC Tournament win over LSU, scoring 12 points with 11 assists and three steals ... Scored 26 points with five assists and five steals in SEC Tournament loss to No. 4 Tennessee.

2006-07

Sat out the year after transferring from Cincinnati. When transferring, he also considered Florida, Wake Forest, Kansas State and Ole Miss.

2005-06 (AT CINCINNATI)

Big East All-Rookie Team

Team's third-leading scorer (12.3) and leader in assists (4.1) and steals (2.0) ... Dished out a career-high 11 assists vs. N.C. A&T, and with 13 points, recorded his first career double-double ... Scored 16 points and dished out 10 assists, one shy of his career high, in win over No. 16 West Virginia, his second-career double-double ... Tallied 13 points and had four assists and two steals vs. No. 2 Villanova ... Had 16 points, three assists and four steals in the win over Providence, sinking a pair of free throws with 3.4 seconds remaining to provide the winning points in the 66-64 victory, earning Big East Rookie of the Week honors ... Keyed win over Syracuse with 16 points and seven assists ... Scored 22 points vs. Xavier, hitting four 3-pointers, including a triple with 30 seconds left in regulation that helped rally Cincinnati from a 6-point deficit and send the game into overtime.



MEN MOUNTAIN

HIGH SCHOOL


South Carolina Mr. Basketball 2005

Named S.C. Class AAA Player of the Year and Mr. Basketball as a senior at Chester High ... Averaged 36.9 points, 6.1 assists, 4.3 rebounds and 4.7 steals his senior year under coach De'Andre Scott ... Showed long-distance scoring ability by averaging three 3-pointers per game ... Had a single-game scoring high of 67 points, a modern-day state record, and once made 32 free throws in a game ... Scored 2,738 career points ... As an All-American and all-conference recipient also logged 28 points, three rebounds, six assists per game his junior year and 25 points, three rebounds, and eight assists per contest his sophomore year... Chester was the three-time region champions ... Four-time Conference Player of the Year ... Three-time first team all-state selection ... S.C. Gatorade Player of the Year and finalist for national Gatorade Player of the Year honors ... Selected for the Michael Jordan All-Star Classic, the N.C.-S.C. Classic and the Commonwealth Classic ... Consensus pick by the recruiting organizations as a Top 50 prospect.

PERSONAL

Majoring in African-American studies.

Opponent	Date	GS	Min	FG-FGA	Pct	3FG-FGA	Pct	FT-FTA	Pct	Off	Def	Tot	Avg	PF	FO	Α	то	Blk	Stl	Pts	Avg
JACKSONVILLE ST.	11/14/08	*	27	4-11	.364	1-2	.500	3-4	.750	0	3	3	3.0	4	0	6	4	0	4	12	12.0
WINTHROP	11/16/08		32	9-16	.563	3-4	.750	0-0	.000	-1	2	3	3.0	0	0	5	2	0	2	21	16.5
USC UPSTATE	11/22/08	*	31	6-14	.429	2-6	.333	2-2	1.000	0	2	2	2.7	1	0	6	1	0	4	16	16.3
GARDNER-WEBB	11/25/08	*	30	10-18	.556	0-1	.000	5-7	.714	-1	2	3	2.8	2	0	3	4	0	0	25	18.5
at C. of Charleston	11/28/08	*	41	10-20	.500	1-2	.500	1-3	.333	-1	4	5	3.2	4	0	4	3	1	2	22	19.2
at Princeton	12/02/08	*	32	7-15	.467	0-2	.000	8-8	1.000	0	3	3	3.2	-1	0	6	4	0	7	22	19.7
FURMAN	12/05/08	1	30	4-10	.400	1-3	.333	10-11	.909	-1	4	5	3.4	1	0	2	2	0	2	19	19.6
NC CENTRAL	12/16/08	Ī	24	8-11	.727	2-4	.500	5-5	1.000	0	1	1	3.1	2	0	6	5	0	7	23	20.0
CITADEL	12/20/08	1	33	5-15	.333	2-4	.500	5-6	.833	0	3	3	3.1	2	0	4	3	0	3	17	19.7
PRESBYTERIAN CLEMSON	12/23/08	1	24 36	6-9	.667	1-1	1.000	0-1 8-12	.000	0	1	3	2.9	3	0	3	2	1	1	13 37	19.0
at Baylor	01/02/09		36	14-21 10-19	.667 .526	1-3	.250	2-4	.500	0	0	0	2.9	1	0	8	1	1	5	23	20.6 20.8
WOFFORD	01/02/09		35	8-16	.500	1-3	.333	0-0	.000	2	1	3	2.7	3	0	5	1	0	0	17	20.5
AUBURN	01/10/09		34	4-14	.286	0-5	.000	1-3	.333	2	3	5	2.9	2	0	2	5	0	3	9	19.7
at LSU	01/14/09	*	32	7-19	.368	3-5	.600	1-3	.333	1	0	1	2.7	4	0	3	8	0	1	18	19.6
at Tennessee	01/17/09	*	37	9-20	.450	1-6	.167	0-0	.000	1	0	1	2.6	2	0	6	1	0	4	19	19.6
FLORIDA	1/21/09	*	33	5-17	.294	2-7	.286	8-8	1.000	1	3	4	2.7	2	0	4	4	1	3	20	19.6
MISSISSIPPI	1/24/08	*	26	9-20	.450	3-8	.375	1-2	.500	0	3	3	2.7	1	0	5	1	0	3	22	19.7
VANDERBILT	1/28/09	*	31	6-14	.429	0-5	.000	6-6	1.000	0	1	1	2.6	1	0	4	3	0	3	18	19.6
at Kentucky	01/31/09	*	35	10-21	.476	3-5	.600	0-1	.000	1	1	2	2.6	1	0	4	3	0	4	23	19.8
at Florida	2/3/09	*	32	13-24	.542	7-9	.778	0-2	.000	1	3	4	2.7	4	0	3	5	0	0	33	20.4
GEORGIA	2/7/09	*	29	4-16	.250	2-8	.250	0-0	.000	1	0	1	2.6	3	0	8	7	0	2	10	20.0
at Alabama	02/14/08	1	37	6-20	.300	1-6	.167	5-6	.833	1	4	5	2.7	1	0	5	4	0	6	18	19.9
at Mississippi State	02-18-09	Ţ	35	7-21	.333	2-7	.286	3-7	.429	1	6	7	2.9	0	0	4	5	0	2	19	19.8
ARKANSAS	2/21/09		40	8-15	.533	4-7	.571	5-7	.714	0	0	0	2.8	4	0	2	3	0	4	25	20.0
KENTUCKY at Vanderbilt	2/25/09 02/28/09		34 37	8-18 9-27	.333	2-5 1-10	.400	3-5 5-5	.600	0	1	1	2.7	3	0	6	2	0	5	21	20.1
at vanderbiit TENNESSEE	03/05/09		37	6-15	.400	2-5	.100	2-4	.500	2	1	3	2.7	2	0	6	4	0	1	16	20.2
at Georgia	03/07/09		34	9-17	.529	2-4	.500	3-4	.750	0	4	4	2.8	1	0	8	5	0	2	23	20.1
vs Mississippi State	03/13/09		34	5-20	.250	1-7	.143	0-0	000	1	Ţ	2	2.8	2	0	3	1	0	2	11	199
DAVIDSON	03/17/09		31	5-14	.357	0-2	.000	8-8	1.000	0	4	4	2.8	3	0	4	6	0	0	18	19.8
Totals		31	1019	231-527	.438	52-150	.347	100-134	.746	19	68	87	2.8	65	0	140		4	89	614	19.8
2007-08					1.						1.								_	_	
Opponent	Date	GS	_	FG-FGA		3FG-FGA	Pct	FT-FTA	Pct	Off	Def	Tot	Avg	PF	_		_			Pts	Avg
Opponent SCSU	11/9/07	GS	31	10-19	.526	3-5	.600	3-5	.600	0	3	3	3.0	1	0	7	1	0	3	24	24.0
Opponent SCSU THE CITADEL	11/9/07 11/12/07	GS	31 28	10-19 5-11	.526 .455	3-5 0-2	.600	3-5 1-3	.600 .333	0	3 9	3 9	3.0 6.0	1	0	7 11	1 2	0	3 6	24 11	24.0 17.5
Opponent SCSU THE CITADEL SO. CALIFORNIA	11/9/07 11/12/07 11/17/07	GS	31 28 40	10-19 5-11 5-18	.526 .455 .278	3-5 0-2 1-3	.600 .000 .333	3-5 1-3 4-4	.600 .333 1.000	0 0 1	3 9 1	3 9 2	3.0 6.0 4.7	1 3 4	0 0	7 11 4	1 2 2	0 0	3 6 2	24 11 15	24.0 17.5 16.7
Opponent SCSU THE CITADEL SO. CALIFORNIA vs. Penn State	11/9/07 11/12/07 11/17/07 11/22/07	GS *	31 28 40 37	10-19 5-11 5-18 8-17	.526 .455 .278 .471	3-5 0-2 1-3 4-7	.600 .000 .333 .571	3-5 1-3 4-4 10-11	.600 .333 1.000 .909	0 0 1 0	3 9 1 2	3 9 2 2	3.0 6.0 4.7 4.0	1 3 4 2	0 0 0 0	7 11 4 2	1 2 2 5	0 0 0 0	3 6 2 4	24 11 15 30	24.0 17.5 16.7 20.0
Opponent SCSU THE CITADEL SO. CALIFORNIA vs. Penn State vs. NC State	11/9/07 11/12/07 11/17/07	GS	31 28 40	10-19 5-11 5-18	.526 .455 .278	3-5 0-2 1-3	.600 .000 .333	3-5 1-3 4-4	.600 .333 1.000	0 0 1	3 9 1	3 9 2	3.0 6.0 4.7	1 3 4	0 0	7 11 4	1 2 2	0 0	3 6 2	24 11 15	24.0 17.5 16.7
Opponent SCSU THE CITADEL SO. CALIFORNIA vs. Penn State vs. NC State vs. George Mason	11/9/07 11/12/07 11/17/07 11/22/07 11/23/07	GS * * * * * * * * * * * * * * * * * * *	31 28 40 37 37	10-19 5-11 5-18 8-17 5-17	.526 .455 .278 .471 .294	3-5 0-2 1-3 4-7 2-4	.600 .000 .333 .571 .500 .333	3-5 1-3 4-4 10-11 0-0	.600 .333 1.000 .909 .000 1.000	0 0 1 0 4	3 9 1 2	3 9 2 2 5 4	3.0 6.0 4.7 4.0 4.2	1 3 4 2 4	0 0 0 0	7 11 4 2 2	1 2 2 5 3	0 0 0 0	3 6 2 4 2	24 11 15 30 12	24.0 17.5 16.7 20.0 18.4
Opponent SCSU THE CITADEL SO. CALIFORNIA vs. Penn State vs. NC State	11/9/07 11/12/07 11/17/07 11/22/07 11/23/07 11/25/07	GS * * * * * * * * * * * * * * * * * * *	31 28 40 37 37 35	10-19 5-11 5-18 8-17 5-17 5-18	.526 .455 .278 .471 .294 .278	3-5 0-2 1-3 4-7 2-4 1-3	.600 .000 .333 .571 .500	3-5 1-3 4-4 10-11 0-0 3-3	.600 .333 1.000 .909 .000	0 0 1 0 4 1	3 9 1 2 1 3	3 9 2 2 5	3.0 6.0 4.7 4.0 4.2 4.2	1 3 4 2 4 2	0 0 0 0 0	7 11 4 2 2 5	1 2 5 3	0 0 0 0 0	3 6 2 4 2 2	24 11 15 30 12 14	24.0 17.5 16.7 20.0 18.4 17.7
Opponent SCSU THE CITADEL SO. CALIFORNIA vs. Penn State vs. NC State vs. George Mason CAMPBELL	11/9/07 11/12/07 11/17/07 11/22/07 11/23/07 11/25/07 11/28/07	GS * * * * * * * * * * * * * * * * * * *	31 28 40 37 37 35 28	10-19 5-11 5-18 8-17 5-17 5-18 7-16	.526 .455 .278 .471 .294 .278 .438	3-5 0-2 1-3 4-7 2-4 1-3 4-8	.600 .000 .333 .571 .500 .333	3-5 1-3 4-4 10-11 0-0 3-3 2-2	.600 .333 1.000 .909 .000 1.000	0 0 1 0 4 1 1	3 9 1 2 1 3 4	3 9 2 2 5 4 5	3.0 6.0 4.7 4.0 4.2 4.2 4.3	1 3 4 2 4 2 0	0 0 0 0 0 0	7 11 4 2 2 5 3	1 2 5 3 3	0 0 0 0 0 1	3 6 2 4 2 2 4	24 11 15 30 12 14 20	24.0 17.5 16.7 20.0 18.4 17.7 18.0
Opponent SCSU THE CITADEL SO. CALIFORNIA vs. Penn State vs. NC State vs. George Mason CAMPBELL at Clemson	11/9/07 11/12/07 11/17/07 11/22/07 11/23/07 11/25/07 11/28/07 12/1/07	GS * * * * * * * * * * * * * * * * * * *	31 28 40 37 37 35 28 38	10-19 5-11 5-18 8-17 5-17 5-18 7-16 8-22	.526 .455 .278 .471 .294 .278 .438 .364	3-5 0-2 1-3 4-7 2-4 1-3 4-8 1-4	.600 .000 .333 .571 .500 .333 .500 .250	3-5 1-3 4-4 10-11 0-0 3-3 2-2 2-3	.600 .333 1.000 .909 .000 1.000 1.000	0 0 1 0 4 1 1	3 9 1 2 1 3 4 3	3 9 2 2 5 4 5 4	3.0 6.0 4.7 4.0 4.2 4.2 4.3 4.3	1 3 4 2 4 2 0 3	0 0 0 0 0 0	7 11 4 2 2 5 3 4 5 9	1 2 2 5 3 3 4 2 5	0 0 0 0 0 1 0	3 6 2 4 2 2 4 3	24 11 15 30 12 14 20 19	24.0 17.5 16.7 20.0 18.4 17.7 18.0 18.1
Opponent SCSU THE CITADEL SO. CALIFORNIA vs. Penn State vs. NC State vs. George Mason CAMPBELL at Clemson vs. Providence BAYLOR C.OF CHARLESTO	11/9/07 11/12/07 11/17/07 11/22/07 11/22/07 11/25/07 11/28/07 12/1/07 12/6/07 12/19/07 N12/22/07	GS * * * * * * * * * * * * * * * * * * *	31 28 40 37 37 35 28 38 40 39 37	10-19 5-11 5-18 8-17 5-17 5-18 7-16 8-22 8-17 7-15 7-17	.526 .455 .278 .471 .294 .278 .438 .364 .471 .467 .412	3-5 0-2 1-3 4-7 2-4 1-3 4-8 1-4 1-6 1-4 0-2	.600 .000 .333 .571 .500 .333 .500 .250 .167 .250	3-5 1-3 4-4 10-11 0-0 3-3 2-2 2-3 4-7 3-3 4-5	.600 .333 1.000 .909 .000 1.000 1.000 .667 .571 1.000 .800	0 0 1 0 4 1 1 1 0 1 2	3 9 1 2 1 3 4 3 0 2 4	3 9 2 2 5 4 5 4 0 3 6	3.0 6.0 4.7 4.0 4.2 4.3 4.3 3.8 3.7 3.9	1 3 4 2 4 2 0 3 2 4 4	0 0 0 0 0 0 0 0	7 11 4 2 2 5 3 4 5 9 7	1 2 5 3 3 4 2 5 2	0 0 0 0 0 1 0 0 0	3 6 2 4 2 2 4 3 5 1 3	24 11 15 30 12 14 20 19 21 18 18	24.0 17.5 16.7 20.0 18.4 17.7 18.0 18.1 18.4 18.4
Opponent SCSU THE CITADEL SO. CALIFORNIA vs. Penn State vs. No State vs. George Mason CAMPBELL at Clemson vs. Providence BAYLOR UC IRVINE	11/9/07 11/12/07 11/17/07 11/12/07 11/22/07 11/25/07 11/25/07 12/1/07 12/6/07 12/19/07 N12/22/07 12/28/07	GS * * * * * * * * * * * * * * * * * * *	31 28 40 37 37 35 28 38 40 39 37 36	10-19 5-11 5-18 8-17 5-18 7-16 8-22 8-17 7-15 7-17 5-14	.526 .455 .278 .471 .294 .278 .438 .364 .471 .467 .412 .357	3-5 0-2 1-3 4-7 2-4 1-3 4-8 1-4 1-6 1-4 0-2 1-3	.600 .000 .333 .571 .500 .333 .500 .250 .167 .250 .000 .333	3-5 1-3 4-4 10-11 0-0 3-3 2-2 2-3 4-7 3-3 4-5 6-7	.600 .333 1.000 .909 .000 1.000 .667 .571 1.000 .800	0 0 1 0 4 1 1 1 0 1 2	3 9 1 2 1 3 4 3 0 2 4 3	3 9 2 2 5 4 5 4 0 3 6 3	3.0 6.0 4.7 4.0 4.2 4.3 4.3 3.8 3.7 3.9 3.8	1 3 4 2 4 2 0 3 2 4 4 0	0 0 0 0 0 0 0 0 0	7 11 4 2 2 5 3 4 5 9 7 5	1 2 2 5 3 3 4 2 5 2 5	0 0 0 0 0 1 0 0 0	3 6 2 4 2 2 4 3 5 1	24 11 15 30 12 14 20 19 21 18 18 17	24.0 17.5 16.7 20.0 18.4 17.7 18.0 18.1 18.4 18.4 18.4 18.4
Opponent SCSU THE CITADEL SO. CALIFORNIA vs. Penn State vs. NC State vs. George Mason CAMPBELL at Clemson vs. Providence BAYLOR C.OF CHARLESTO UC IRVINE RADFORD	11/9/07 11/12/07 11/17/07 11/12/07 11/22/07 11/25/07 11/25/07 12/1/07 12/6/07 12/19/07 12/22/07 12/28/07 12/28/07	* * * * * * * * * * * * * * * * * * *	31 28 40 37 37 35 28 38 40 39 37 36 38	10-19 5-11 5-18 8-17 5-18 7-16 8-22 8-17 7-15 7-17 5-14	.526 .455 .278 .471 .294 .278 .438 .364 .471 .467 .412 .357 .571	3-5 0-2 1-3 4-7 2-4 1-3 4-8 1-4 1-6 1-4 0-2 1-3 2-4	.600 .000 .333 .571 .500 .333 .500 .250 .167 .250 .000 .333 .500	3-5 1-3 4-4 10-11 0-0 3-3 2-2 2-3 4-7 3-3 4-5 6-7 5-5	.600 .333 1.000 .909 .000 1.000 1.000 .667 .571 1.000 .857 1.000	0 0 1 0 4 1 1 1 0 1 2 0	3 9 1 2 1 3 4 3 0 2 4 3 2	3 9 2 2 5 4 5 4 0 3 6 3 3	3.0 6.0 4.7 4.0 4.2 4.3 3.8 3.7 3.9 3.8 3.8	1 3 4 2 4 2 0 3 2 4 4 0 1	0 0 0 0 0 0 0 0 0 0	7 11 4 2 2 5 3 4 5 9 7 5 5	1 2 2 5 3 3 4 2 5 2 5 3	0 0 0 0 0 1 0 0 0 1 0 0	3 6 2 4 2 2 4 3 5 1 3 1 7	24 11 15 30 12 14 20 19 21 18 18 17 23	24.0 17.5 16.7 20.0 18.4 17.7 18.0 18.1 18.4 18.4 18.4 18.3 18.6
Opponent SCSU THE CITADEL SO. CALIFORNIA vs. Penn State vs. NC State vs. NC State vs. George Mason CAMPBELL at Clemson vs. Providence BAYLOR C.OF CHARLESTO UC IRVINE RADFORD UNC-ASHEVILLE	11/9/07 11/12/07 11/17/07 11/12/07 11/22/07 11/25/07 11/25/07 12/1/07 12/19/07 N12/22/07 12/28/07 1/2/08 1/5/08	GS * * * * * * * * * * * * * * * * * * *	31 28 40 37 37 35 28 38 40 39 37 36 38 40	10-19 5-11 5-18 8-17 5-18 7-16 8-22 8-17 7-15 7-17 5-14 8-14 8-19	.526 .455 .278 .471 .294 .278 .438 .364 .471 .467 .412 .357 .571 .421	3-5 0-2 1-3 4-7 2-4 1-3 4-8 1-4 1-6 1-4 0-2 1-3 2-4 2-8	.600 .000 .333 .571 .500 .333 .500 .250 .167 .250 .000 .333 .500 .250	3-5 1-3 4-4 10-11 0-0 3-3 2-2 2-3 4-7 3-3 4-5 6-7 5-5 0-0	.600 .333 1.000 .909 .000 1.000 1.000 .667 .571 1.000 .857 1.000	0 0 1 0 4 1 1 1 1 0 1 2 0 0	3 9 1 2 1 3 4 3 0 2 4 3 2 4 3 2	3 9 2 2 5 4 5 4 0 3 6 3 5	3.0 6.0 4.7 4.0 4.2 4.3 4.3 3.8 3.7 3.9 3.8 3.8 3.9	1 3 4 2 4 2 0 3 2 4 4 0 1 3	0 0 0 0 0 0 0 0 0 0 0	7 11 4 2 2 5 3 4 5 9 7 5 5 6	1 2 2 5 3 3 4 2 5 2 5 3 4 4 2 5 4	0 0 0 0 0 1 0 0 0 0 0	3 6 2 4 2 2 4 3 5 1 7 3	24 11 15 30 12 14 20 19 21 18 18 17 23 18	24.0 17.5 16.7 20.0 18.4 17.7 18.0 18.1 18.4 18.4 18.4 18.3 18.6 18.6
Opponent SCSU THE CITADEL SO. CALIFORNIA vs. Penn State vs. George Mason CAMPBELL at Clemson vs. Providence BAYLOR C.OF CHARLESTO LIC IRVINE RADPORD LIVIC-ASHEVILLE at Vanderbilt	11/9/07 11/12/07 11/12/07 11/12/07 11/22/07 11/23/07 11/25/07 12/1/07 12/19/07 N12/22/07 12/28/07 1/2/08 1/5/08 1/9/08	GS * * * * * * * * * * * * * * * * * * *	31 28 40 37 35 28 38 40 39 37 36 38 40 37	10-19 5-11 5-18 8-17 5-17 5-18 7-16 8-22 8-17 7-15 7-17 5-14 8-14 8-19 8-23	.526 .455 .278 .471 .294 .278 .438 .364 .471 .467 .412 .357 .571 .421 .348	3-5 0-2 1-3 4-7 2-4 1-3 4-8 1-4 1-6 1-4 0-2 1-3 2-4 2-8 2-10	.600 .000 .333 .571 .500 .333 .500 .250 .000 .333 .500 .250 .250 .250 .250	3-5 1-3 4-4 10-11 0-0 3-3 2-2 2-3 4-7 3-3 4-5 6-7 5-5 0-0 4-4	.600 .333 1.000 .909 .000 1.000 .667 .571 1.000 .857 1.000 .000	0 0 1 0 4 1 1 1 1 0 1 2 0 0 1 1	3 9 1 2 1 3 4 3 0 2 4 3 2 4 3 2 4 3 2 4 3	3 9 2 2 5 4 5 4 0 3 6 3 5 4	3.0 6.0 4.7 4.0 4.2 4.3 3.8 3.7 3.9 3.8 3.9 3.9 3.9	1 3 4 2 4 2 0 3 2 4 4 0 1 3 2	0 0 0 0 0 0 0 0 0 0 0 0	7 11 4 2 2 5 3 4 5 9 7 5 6 7	1 2 5 3 3 4 2 5 2 5 3 4 2 5 3 4 2 5	0 0 0 0 0 1 0 0 0 0 0 0 0 0 0	3 6 2 4 2 2 4 3 5 1 7 3 5	24 11 15 30 12 14 20 19 21 18 18 17 23 18 22	24.0 17.5 16.7 20.0 18.4 17.7 18.0 18.1 18.4 18.4 18.4 18.3 18.6 18.6
Opponent SCSU THE CITADEL SO. CALIFORNIA vs. Penn State vs. George Mason CAMPBELL at Clemson vs. Providence BAYLOR C.OF-CHARLESTO UC IRVINE RADFORD UNC-ASHEVILLE at Vanderbill TENNESSEE	11/9/07 11/12/07 11/12/07 11/12/07 11/22/07 11/25/07 11/25/07 12/1/07 12/6/07 12/19/07 N12/22/07 12/28/07 12/08 1/5/08 1/9/08	GS * * * * * * * * * * * * * * * * * * *	31 28 40 37 37 35 28 38 40 39 37 36 38 40 37 36 38	10-19 5-11 5-18 8-17 5-17 5-18 7-16 8-22 8-17 7-15 7-17 5-14 8-19 8-23 9-17	.526 .455 .278 .471 .294 .278 .438 .364 .471 .467 .412 .357 .571 .421 .348 .529	3-5 0-2 1-3 4-7 2-4 1-3 4-8 1-4 1-6 1-4 0-2 1-3 2-4 2-8 2-10 2-5	.600 .000 .333 .571 .500 .333 .500 .250 .000 .333 .500 .250 .250 .250 .250 .250 .250 .250	3-5 1-3 4-4 10-11 0-0 3-3 2-2 2-3 4-7 3-3 4-5 6-7 5-5 0-0 4-4 4-7	.600 .333 1.000 .909 .000 1.000 .667 .571 1.000 .800 .857 1.000 .000 1.000	0 0 1 0 4 1 1 1 1 0 1 2 0 1 1 1	3 9 1 2 1 3 4 3 0 2 4 3 2 4 3 2 4 3 2 4 3 2 2 4 3 2 4 3 2 4 3 2 4 3 2 4 4 3 2 4 4 3 2 4 4 3 2 4 4 3 2 4 4 3 2 4 4 4 3 2 4 4 3 2 4 4 3 2 4 4 3 2 4 4 3 2 3 2	3 9 2 2 5 4 5 4 0 3 6 3 5 4 2	3.0 6.0 4.7 4.0 4.2 4.3 4.3 3.8 3.7 3.9 3.8 3.9 3.9 3.8	1 3 4 2 4 2 0 3 2 4 4 0 1 3 2 2 2	0 0 0 0 0 0 0 0 0 0 0 0 0	7 11 4 2 2 5 3 4 5 9 7 5 6 7	1 2 5 3 3 4 2 5 2 5 3 4 2 5 4 2 5 4 2 4 4 4 4 4 4 4 4 4 4 4 4	0 0 0 0 0 1 0 0 0 0 0 0 0 0 0 0	3 6 2 4 2 2 4 3 5 1 7 3 5 2	24 11 15 30 12 14 20 19 21 18 17 23 18 22 24	24.0 17.5 16.7 20.0 18.4 17.7 18.0 18.1 18.4 18.4 18.4 18.3 18.6 18.6 18.8
Opponent SCSU THE CITADEL SO. CALIFORNIA vs. Penn State vs. NC State vs. George Mason CAMPBELL at Clemson vs. Providence BAYLOR C.OF CHARLESTO UC IRVINE RADFORD UNC-ASHEVILLE at Vanderbilt TENNESSEE at Afkansas	11/9/07 11/12/07 11/12/07 11/12/07 11/22/07 11/25/07 11/25/07 12/1/07 12/6/07 12/19/07 12/22/07 12/28/07 1/5/08 1/9/08 1/16/08	GS * * * * * * * * * * * * * * * * * * *	31 28 40 37 37 35 28 38 40 39 37 36 38 40 37 38 40	10-19 5-11 5-18 8-17 5-17 5-18 7-16 8-22 8-17 7-15 7-17 5-14 8-19 8-23 9-17 9-18	.526 .455 .278 .471 .294 .438 .364 .471 .467 .571 .348 .529 .500	3-5 0-2 1-3 4-7 2-4 1-3 4-8 1-4 1-6 1-4 0-2 1-3 2-4 2-8 2-10 2-5 1-2	.600 .000 .333 .571 .500 .250 .167 .250 .000 .333 .500 .250 .250 .250 .250 .250 .250 .250	3-5 1-3 4-4 10-11 0-0 3-3 2-2 2-3 4-7 3-3 4-5 6-7 5-5 0-0 4-4 4-7 9-11	.600 .333 1.000 .909 .000 1.000 .667 .571 1.000 .857 1.000 .000 1.000 5.571 .818	0 0 1 0 4 1 1 1 0 1 2 0 1 1 1 1 0 0	3 9 1 2 1 3 4 3 0 2 4 3 2 4 3 2 2 4 3 2 2 2 2 2 2 2 2 2 2	3 9 2 2 5 4 5 4 0 3 6 3 5 4 2 2	3.0 6.0 4.7 4.0 4.2 4.3 4.3 3.8 3.7 3.9 3.8 3.9 3.9 3.9 3.8 3.6	1 3 4 2 4 2 0 3 2 4 4 0 1 3 2 2 1	0 0 0 0 0 0 0 0 0 0 0 0 0	7 11 4 2 2 5 3 4 5 9 7 5 6 7 1 4	1 2 2 5 3 3 4 2 5 2 5 3 4 2 5 4 4 4 4 4 4 4 4 4 4 4 4 4 4 4 4 4	0 0 0 0 0 1 0 0 0 0 0 0 0 0 0 0 0 0 0 0	3 6 2 4 2 2 4 3 5 1 7 3 5 2 6	24 11 15 30 12 14 20 19 21 18 18 17 23 18 22 24 28	24.0 17.5 16.7 20.0 18.4 17.7 18.0 18.1 18.4 18.4 18.3 18.6 18.8 19.1 19.6
Opponent SCSU THE CITADEL SO. CALIFORNIA vs. Penn State vs. George Mason CAMPBELL at Clemson vs. Providence BAYLOR C.OF CHARLESTO UC IRVINE RADFORD UNC-ASHEVILLE at Vanderbilt TENNESSEE at Arkansas FLORIDA	11/9/07 11/12/07 11/12/07 11/12/07 11/22/07 11/23/07 11/25/07 12/1/07 12/1/07 12/19/07 N12/22/07 12/28/07 1/2/08 1/5/08 1/16/08 1/16/08 1/16/08	GS * * * * * * * * * * * * * * * * * * *	31 28 40 37 37 35 28 38 40 39 37 36 38 40 37 38 40 37 38 40 37 37 35 38 40 39 37 37 37 37 37 37 37 37 37 37 37 37 37	10-19 5-11 5-18 8-17 5-17 5-18 7-16 8-22 8-17 7-15 7-17 5-14 8-19 8-23 9-17 9-18 10-19	.526 .455 .278 .471 .294 .278 .438 .364 .471 .467 .412 .357 .571 .421 .348 .529 .500 .526	3-5 0-2 1-3 4-7 2-4 1-3 4-8 1-4 1-6 1-4 0-2 1-3 2-4 2-8 2-10 2-5 1-2 2-5	.600 .000 .333 .571 .500 .333 .500 .250 .000 .333 .500 .250 .250 .400 .400	3-5 1-3 4-4 10-11 0-0 3-3 2-2 2-3 4-7 3-3 4-5 6-7 5-5 0-0 4-4 4-7 9-11 2-6	.600 .333 1.000 .909 .000 1.000 1.000 .667 .571 1.000 .800 .857 1.000 .000 1.000 .571 8.818 .333	0 0 1 0 4 1 1 1 0 1 2 0 1 1 1 1 0 0 1	3 9 1 2 1 3 4 3 0 2 4 3 2 4 3 2 0 2 0	3 9 2 2 5 4 5 4 0 3 6 3 5 4 2 2 1	3.0 6.0 4.7 4.0 4.2 4.3 4.3 3.8 3.7 3.9 3.8 3.9 3.9 3.8 3.6 3.5	1 3 4 2 4 2 0 3 2 4 4 0 1 3 2 2 1 2 2 1 2 2 1 2 2 1 2 2 2 2 2 1 2	0 0 0 0 0 0 0 0 0 0 0 0 0	7 11 4 2 2 5 3 4 5 9 7 5 5 6 7 1 4 3	1 2 2 5 3 3 4 2 5 2 5 3 4 2 5 3 4 2 4 2 4 4 2 4 4 4 4 2 4 4 4 4 4 4 4	0 0 0 0 0 1 0 0 0 0 0 0 0 0 0 0 0 0 0 0	3 6 2 4 2 2 4 3 5 1 7 3 5 2 6 4 4 7 4 7 6 7 8 7 8 7 8 7 8 7 8 7 8 7 8 7 8 7 8	24 11 15 30 12 14 20 19 21 18 18 17 23 18 22 24 28 24	24.0 17.5 16.7 20.0 18.4 17.7 18.0 18.1 18.4 18.4 18.4 18.6 18.6 18.6 19.1 19.6
Opponent SCSU THE CITADEL SO. CALIFORNIA vs. Penn State vs. George Mason CAMPBELL at Clemson vs. Providence BAYLOR C.OF CHARLESTO UC IRVINE RADFORD UNC-ASHEVILLE at Vanderbilt TENNESSEE at Afransas FLORIDA at Kentucky	11/9/07 11/12/07 11/12/07 11/12/07 11/22/07 11/25/07 11/28/07 12/1/07 12/6/07 12/19/07 12/28/07 1/2/08 1/5/08 1/12/08 1/12/08 1/12/08 1/12/08 1/12/08 1/12/08 1/12/08 1/12/08	GS * * * * * * * * * * * * * * * * * * *	31 28 40 37 37 35 28 38 40 39 37 36 38 40 37 38 40 37 38 40 37 36 38 40 39 40 40 40 40 40 40 40 40 40 40 40 40 40	10-19 5-11 5-18 8-17 5-18 7-16 8-22 8-17 7-15 7-17 5-14 8-14 8-19 8-23 9-17 9-18 10-19	.526 .455 .278 .471 .294 .438 .364 .471 .467 .412 .357 .571 .421 .348 .529 .500 .526	3-5 0-2 1-3 4-7 2-4 1-3 4-8 1-4 1-6 1-4 0-2 1-3 2-4 2-8 2-10 2-5 1-2 2-5 2-4	.600 .000 .333 .571 .500 .333 .500 .250 .000 .250 .200 .400 .500 .500	3-5 1-3 4-4 10-11 0-0 3-3 2-2 2-3 4-7 3-3 4-5 6-7 5-5 0-0 4-4 4-7 9-11 2-6 2-3	.600 .333 1.000 .909 .000 1.000 1.000 .667 .571 1.000 .857 1.000 .000 1.000 .571 .818 .333 .667	0 0 1 0 4 1 1 1 1 0 1 2 0 1 1 1 1 0 0 1	3 9 1 2 1 3 4 3 0 2 4 3 2 4 3 2 2 4 3 2 2 2 2 2 2 2 2 2 2	3 9 2 2 5 4 5 4 0 3 6 3 5 4 2 2 1 1	3.0 6.0 4.7 4.0 4.2 4.3 3.8 3.7 3.9 3.8 3.9 3.9 3.9 3.8 3.6 3.5 3.4	1 3 4 2 4 2 0 3 2 4 4 0 1 3 2 2 1 2 2 4 4 4 0 1 1 2 1 2 1 2 1 2 1 2 1 2 1 2 1 2 1 2	0 0 0 0 0 0 0 0 0 0 0 0 0 0 0 0 0 0 0	7 11 4 2 2 5 3 4 5 9 7 5 6 7 1 4 3 7	1 2 2 5 3 3 4 2 5 2 5 3 4 2 5 4 4 4 4 4 4 4 4 4 4 4 4 4 4 4 4 4	0 0 0 0 0 1 0 0 0 0 0 0 0 0 0 0 0 0 0 0	3 6 2 4 2 2 4 3 5 1 7 3 5 2 6	24 11 15 30 12 14 20 19 21 18 17 23 18 22 24 28 24 24	24.0 17.5 16.7 20.0 18.4 17.7 18.0 18.1 18.4 18.4 18.4 18.6 18.6 18.6 19.1 19.6 19.9 20.1
Opponent SCSU THE CITADEL SO. CALIFORNIA vs. Penn State vs. NC State vs. George Mason CAMPBELL at Clemson vs. Providence BAYLOR C.OF CHARLESTO UNC-ASHEVILLE at Vanderbilt TENNESSEE at Arkansas FLORIDIA at Kentudy GEORGIA	11/9/07 11/12/07 11/12/07 11/12/07 11/22/07 11/23/07 11/25/07 12/1/07 12/1/07 12/19/07 N12/22/07 12/28/07 1/2/08 1/5/08 1/16/08 1/16/08 1/16/08	GS * * * * * * * * * * * * * * * * * * *	31 28 40 37 37 35 28 38 40 39 37 36 38 40 37 38 40 37 38 40 37 37 35 38 40 39 37 37 37 37 37 37 37 37 37 37 37 37 37	10-19 5-11 5-18 8-17 5-17 5-18 7-16 8-22 8-17 7-15 7-17 5-14 8-19 8-23 9-17 9-18 10-19	.526 .455 .278 .471 .294 .278 .438 .364 .471 .467 .412 .357 .571 .421 .348 .529 .500 .526	3-5 0-2 1-3 4-7 2-4 1-3 4-8 1-4 1-6 1-4 0-2 1-3 2-4 2-8 2-10 2-5 1-2 2-5	.600 .000 .333 .571 .500 .333 .500 .250 .000 .333 .500 .250 .250 .400 .400	3-5 1-3 4-4 10-11 0-0 3-3 2-2 2-3 4-7 3-3 4-5 6-7 5-5 0-0 4-4 4-7 9-11 2-6	.600 .333 1.000 .909 .000 1.000 1.000 .667 .571 1.000 .800 .857 1.000 .000 1.000 .571 8.818 .333	0 0 1 0 4 1 1 1 0 1 2 0 1 1 1 1 0 0 1	3 9 1 2 1 3 4 3 0 2 4 3 2 4 3 2 4 3 2 1 1 1 1 1 1 1 1 1 1 1 1 1 1 1 1 1 1	3 9 2 2 5 4 5 4 0 3 6 3 5 4 2 2 1	3.0 6.0 4.7 4.0 4.2 4.3 4.3 3.8 3.7 3.9 3.8 3.9 3.9 3.8 3.6 3.5	1 3 4 2 4 2 0 3 2 4 4 0 1 3 2 2 1 2 2 1 2 2 1 2 2 1 2 2 2 2 2 1 2	0 0 0 0 0 0 0 0 0 0 0 0 0	7 11 4 2 2 5 3 4 5 9 7 5 5 6 7 1 4 3	1 2 2 5 3 3 4 2 5 2 5 3 4 2 5 3 4 2 4 2 4 2 4 2 4 2 4 2 4 4 2 2 4 4 2 4 4 2 4 2 4 4 2 4 4 2 4 4 4 2 4 4 4 4 2 4 4 4 4 2 4 4 4 4 2 4 4 4 4 2 4 4 4 4 4 4 2 4 4 4 4 2 4 4 4 4 4 4 4 2 4	0 0 0 0 0 1 0 0 0 0 0 0 0 0 0 0 0 0 0 0	3 6 2 4 2 2 4 3 5 1 7 3 5 2 6 4 3 5 4 3 5 6 6 7 8 7 8 7 8 7 8 7 8 7 8 7 8 7 8 7 8	24 11 15 30 12 14 20 19 21 18 18 17 23 18 22 24 28 24	24.0 17.5 16.7 20.0 18.4 17.7 18.0 18.1 18.4 18.4 18.4 18.6 18.6 18.6 19.1 19.6
Opponent SCSU THE CITADEL SO. CALIFORNIA vs. Penn State vs. George Mason CAMPBELL at Clemson vs. Providence BAYLOR C.OF CHARLESTO UC IRVINE RADFORD UNC-ASHEVILLE at Vanderbilt TENNESSEE at Afransas FLORIDA at Kentucky	11/9/07 11/12/07 11/12/07 11/12/07 11/22/07 11/25/07 11/28/07 12/1/07 12/1/07 12/1/07 12/1/08 1/5/08 1/12/08 1/12/08 1/12/08 1/12/08 1/12/08 1/12/08 1/12/08 1/12/08 1/12/08 1/12/08 1/12/08 1/12/08 1/12/08 1/12/08 1/12/08	GS * * * * * * * * * * * * * * * * * * *	31 28 40 37 35 28 38 40 39 37 36 38 40 37 38 40 37 37 38 40 37 37 37 37 37 37 37 37 37 37 37 37 37	10-19 5-11 5-18 8-17 5-17 5-18 7-16 8-22 8-17 7-15 7-17 5-14 8-14 8-19 8-23 9-17 9-18 10-19 10-20 3-10	.526 .455 .278 .471 .294 .278 .438 .364 .471 .467 .571 .421 .348 .529 .500 .526 .500 .300	3-5 0-2 1-3 4-7 2-4 1-3 4-8 1-4 1-6 1-4 0-2 1-3 2-4 2-8 2-10 2-5 1-2 2-5 2-4 0-1	.600 .000 .333 .571 .500 .333 .500 .250 .000 .333 .500 .250 .400 .500 .400 .500 .000	3-5 1-3 4-4 10-11 0-0 3-3 2-2 2-3 4-7 5-5 6-7 5-5 0-0 4-4 4-7 9-11 2-6 2-3 3-4	.600 .333 1.000 .909 .000 1.000 1.000 .667 .571 1.000 .857 1.000 .571 .818 .333 .667 .750	0 0 1 0 4 1 1 1 1 0 0 1 1 1 1 0 0 1 1 0 0 0 0	3 9 1 2 1 3 4 3 0 2 4 3 2 4 3 2 4 3 2 1 1 1 1 1 1 1 1 1 1 1 1 1 1 1 1 1 1	3 9 2 2 5 4 5 4 0 3 6 3 5 4 2 2 1 1 1	3.0 6.0 4.7 4.0 4.2 4.3 3.8 3.7 3.9 3.8 3.9 3.9 3.8 3.9 3.9 3.8 3.6 3.5 3.4 3.3	1 3 4 2 4 2 0 3 2 4 4 0 1 3 2 2 1 2 2 1 2 1 2 1 2 1 2 1 2 1 2 1	0 0 0 0 0 0 0 0 0 0 0 0 0 0 0 0 0 0 0	7 11 4 2 2 5 3 4 5 9 7 5 5 6 7 1 4 3 7 5	1 2 2 5 3 3 4 2 5 2 5 3 4 2 5 2 4 4 2 4 4 4 2 4 4 4 4 4 4 4 4 4	0 0 0 0 0 1 0 0 0 0 0 0 0 0 0 0 0 0 0 0	3 6 2 4 2 2 4 3 5 1 7 3 5 2 6 4 3 1	24 11 15 30 12 14 20 19 21 18 18 17 23 18 22 24 28 24 29 9	24.0 17.5 16.7 20.0 18.4 17.7 18.0 18.1 18.4 18.4 18.3 18.6 18.6 19.1 19.6 19.9 20.1 19.6
Opponent SCSU THE CITADEL SO. CALIFORNIA vs. Penn State vs. George Mason CAMPBELL at Clemson vs. Providence BAYLOR C.OF CHARLESTO UC IRVINE RADFORD UNC-ASHEVILLE at Vanderbilt TENNESSEE at Arkansas FLORIDA at Kentudy Kentudy Kentudy At Mississippi	11/9/07 11/12/07 11/12/07 11/12/07 11/22/07 11/25/07 11/25/07 12/107 12/6/07 12/19/07 N12/22/07 12/28/07 12/28/07 1/2/08 1/5/08 1/16/08 1/23/08 1/26/08 1/30/08 2/2/08	GS * * * * * * * * * * * * * * * * * * *	31 28 40 37 37 35 28 38 40 39 37 36 38 40 37 38 40 35 40 37 38	10-19 5-11 5-18 8-17 5-18 7-16 8-22 8-17 7-15 7-17 5-14 8-19 8-23 9-17 9-18 10-19 10-20 3-10 9-16	.526 .455 .278 .471 .294 .278 .438 .364 .471 .467 .571 .421 .348 .529 .500 .526 .500 .300 .563	3-5 0-2 1-3 4-7 2-4 1-3 4-8 1-4 1-6 1-4 0-2 1-3 2-4 2-8 2-10 2-5 1-2 2-5 2-4 0-1 2-6	.600 .000 .333 .571 .500 .250 .250 .000 .333 .500 .250 .250 .200 .400 .500 .000 .333	3-5 1-3 4-4 10-11 0-0 3-3 2-2 2-3 4-7 5-5 0-0 4-4 4-7 9-11 2-6 2-3 3-4 5-8	.600 .333 1.000 .909 .000 1.000 667 .571 1.000 .800 1.000 .800 1.0	0 0 1 0 4 1 1 1 1 0 1 1 2 0 0 1 1 1 1 0 0 0 1 1 0 0 0 1 1 0 0 0 1	3 9 1 2 1 3 4 3 0 2 4 3 2 4 3 2 2 0 1 1 1 1 5 0 1 1 1 5 0 1 1 1 1 5 1 1 1 1	3 9 2 2 5 4 5 4 0 3 6 3 5 4 2 2 1 1 1 1 6	3.0 6.0 4.7 4.0 4.2 4.3 3.8 3.7 3.9 3.8 3.9 3.9 3.8 3.9 3.9 3.8 3.6 3.5 3.4 3.3	1 3 4 2 4 2 0 3 2 4 4 0 1 3 2 2 1 2 2 1 2 2 1 2 2 1 2 2 2 2 2 1 2	0 0 0 0 0 0 0 0 0 0 0 0 0 0 0 0 0 0 0	7 11 4 2 2 5 3 4 5 9 7 5 5 6 7 1 4 3 7 5 7	1 2 2 5 3 3 4 2 5 2 5 3 4 2 4 2 4 4 2 2 1 5 3 4 4 2 2 5 3 4 4 2 2 5 3 4 4 4 2 5 3 4 4 2 5 3 4 5 4 5 3 4 5 4 5 3 4 5 4 5 5 3 5 3	0 0 0 0 0 0 1 0 0 0 0 0 0 0 0 0 0 0 0 0	3 6 2 4 2 2 4 3 5 1 7 3 5 2 6 4 3 1 5 2 6 6 7 8 7 8 7 8 7 8 7 8 7 8 7 8 7 8 7 8	24 11 15 30 12 14 20 19 21 18 18 17 23 18 22 24 28 24 29 25	24.0 17.5 16.7 20.0 18.4 17.7 18.0 18.1 18.4 18.4 18.6 18.6 19.1 19.6 19.9 20.1 19.6 19.8
Opponent SCSU THE CITADEL SO. CALIFORNIA vs. Penn State vs. George Mason CAMPBELL at Clemson vs. Providence BAYLOR C.OF CHARLESTO UC IRVINE RADFORD UNC-ASHEVILLE at Vanderbilt TENNESSEE at Arkansas FLORID at Kentucky GEORGIA at Mississippi VANDERBILT	11/9/07 11/12/07 11/12/07 11/12/07 11/22/07 11/23/07 11/25/07 12/1/07 12/9/07 12/9/07 12/9/07 12/9/07 12/28/07 12/28/07 1/2/08 1/5/08 1/26/08 1/26/08 1/20/08 2/2/08 2/9/08	GS * * * * * * * * * * * * * * * * * * *	31 28 40 37 37 35 28 38 40 39 37 36 38 40 37 38 40 35 40 37 38 40 37 38 40 37 38 40 38 38 40 38 40 38 38 40 38 38 38 38 38 38 38 38 38 38 38 38 38	10-19 5-11 5-18 8-17 5-18 7-16 8-22 8-17 7-15 7-17 5-14 8-14 8-19 8-23 9-17 9-18 10-19 10-20 3-10 9-16 4-13	526 455 278 471 294 278 438 364 471 467 412 357 571 421 348 529 500 526 500 300 563 308	3-5 0-2 1-3 4-7 2-4 1-3 4-8 1-4 1-6 1-4 0-2 2-5 1-3 2-4 2-5 1-2 2-5 1-2 2-5 1-2 2-4 0-1 2-6 0-5	.600 .000 .333 .571 .500 .250 .250 .000 .333 .500 .250 .250 .200 .400 .500 .000 .333 .000	3-5 1-3 4-4 10-11 0-0 3-3 3-2 2-2-3 4-7 3-3 4-5 5-5 6-7 9-11 2-6 4-4 4-7 9-11 2-6 2-3 3-4 5-8 2-2	.600 .333 1.000 .909 .000 1.000 1.000 .667 .571 1.000 .800 .857 1.000 1.	0 0 1 0 4 1 1 1 1 0 0 1 1 1 0 0 0 1 1 0 0 0 0	3 9 1 2 1 3 4 3 0 2 4 3 2 2 4 3 2 2 0 1 1 1 1 5 2 2 0 1 1 1 1 5 2 2 0 1 1 1 1 1 5 2 2 0 1 1 1 1 1 2 2 2 2 2 2 2 2 2 2 2 2	3 9 2 2 5 4 5 4 0 3 6 3 3 5 4 2 2 1 1 1 1 6 2 1 1 1 1 1 1 1 1 1 1 1 1	3.0 4.7 4.0 4.2 4.3 4.3 3.8 3.7 3.9 3.8 3.9 3.8 3.6 3.5 3.4 3.3 3.4 3.3	1 3 4 2 4 2 0 3 2 4 4 0 1 3 2 2 1 2 1 2 1 2 1 1 2 1 1 2 1 1 2 1 1 2 1 1 2 1 1 2 1 1 2 1 1 1 2 1 1 1 2 1 1 1 2 1	0 0 0 0 0 0 0 0 0 0 0 0 0 0 0 0 0 0 0	7 11 4 2 2 5 3 4 5 9 7 5 6 7 1 4 3 7 7 5 7 7 5 7 7 7 7 7 7 7 7 7 7 7 7 7	1 2 2 5 3 3 4 2 5 2 5 3 4 2 4 4 2 2 1 5 0 0 0 0 0 0 0 0 0 0 0 0 0 0 0 0 0 0	0 0 0 0 0 0 0 0 0 0 0 0 0 0 0 0 0 0 0	3 6 2 4 2 2 4 3 5 1 7 3 5 2 6 4 3 1 7 5 0 0 0 0 0 0 0 0 0 0 0 0 0 0 0 0 0 0	24 11 15 30 12 14 20 19 21 18 17 23 18 22 24 28 24 24 29 25 10	24.0 17.5 16.7 20.0 18.4 17.7 18.0 18.1 18.4 18.4 18.3 18.6 18.6 19.9 20.1 19.6 19.8 19.4
Opponent SCSU THE CITADEL SO. CALIFORNIA vs. Penn State vs. George Mason CAMPBELL at Clemson vs. Providence BAYLOR C.OF CHARLESTO UC IRVINE RADFORD UNC-ASHEVILLE at Vanderbit TENNESSEE at Arkansas FLORID At Kentucky GEORGIA at Mississippi VANDERBILT at Georgia ALABAMA at Florida	11/9/07 11/12/07 11/2/07 11/23/07 11/23/07 11/23/07 11/26/07 12/107 12/107 12/107 12/107 12/107 12/107 12/107 12/108 1/5/08 1/5/08 1/26/08 1/26/08 2/2/08 2/2/08 2/2/08 2/2/08 2/2/08 2/2/08 2/2/08 2/2/08 2/2/08 2/2/08 2/2/08	GS * * * * * * * * * * * * * * * * * * *	31 28 40 37 35 28 38 40 39 37 36 38 40 37 38 40 35 40 37 38 40 37 38 40 37 38 40 38 40 38 40 38 40 38 40 40 40 40 40 40 40 40 40 40 40 40 40	10-19 5-11 5-18 8-17 5-18 7-16 8-22 8-17 7-15 7-17 8-14 8-19 8-23 9-18 10-19 10-20 9-16 4-13 8-14 11-21 7-18	526 455 278 471 294 278 438 364 471 467 412 357 571 421 348 529 500 526 500 300 563 308 571 524 389	3-5 0-2 1-3 4-7 2-4 1-3 4-8 1-4 0-2 1-3 2-4 2-10 2-5 1-2 2-5 1-2 2-5 1-2 2-4 0-1 2-6 0-5 4-7 6-10 2-4	.600 .000 .333 .571 .500 .250 .000 .333 .500 .250 .200 .400 .500 .500 .000 .333 .000 .500 .500 .5	3-5 1-3 4-4 10-11 0-0 3-3 2-2 2-3 4-7 3-3 4-5 5-5 0-0 4-4 4-7 9-11 2-6 2-3 3-4 5-8 2-2 0-0 1-1 2-3	.600 .333 1.000 .909 .000 1.000 .667 .571 1.000 .800 .857 1.000 .571 .818 .333 .667 .750 .625 .000 .000 .000	0 0 1 0 4 1 1 1 1 0 0 1 1 1 0 0 0 1 0 0 0 0	3 9 1 2 1 3 4 3 0 2 4 3 2 2 4 3 2 2 1 1 1 5 2 1 1 1 5 2 2 1 1 1 5 2 2 1 1 1 1	3 9 2 5 4 5 4 0 3 6 3 5 4 2 2 1 1 1 6 2 1 1 1 1 1 1 1 1 1 1 1 1 1	3.0 6.0 4.7 4.0 4.2 4.3 3.8 3.7 3.9 3.8 3.9 3.9 3.8 3.6 3.5 3.4 3.3 3.3 3.4 3.3 3.3 3.3 3.3 3.3 3.3	1 3 4 2 4 2 0 3 2 4 4 0 1 3 2 2 1 2 4 0 2 1 1 2 1 1 1 1 1 1 1 1 1 1 1 1 1 1 1		7 11 4 2 2 5 3 4 5 9 7 5 5 6 7 1 4 3 7 7 5 7 7 7 7 7 7 7 7 7 7 7 7 7 7 7 7	1 2 2 5 3 3 4 2 5 2 5 3 4 2 4 4 2 1 5 0 2 2 3 3 3 4 2 2 3 3 4 4 2 2 3 3 3 4 4 3 2 3 3 3 4 3 3 3 3	0 0 0 0 0 0 0 0 0 0 0 0 0 0 0 0 1 0	3 6 2 4 2 2 4 3 5 1 7 3 5 2 6 4 3 1 5 0 0 3 7 1 1 5 0 0 3 7 1 1 5 0 0 3 7 1 1 1 1 1 5 0 0 3 7 1 1 1 1 1 1 1 1 1 1 1 1 1 1 1 1 1 1	24 11 15 30 12 14 20 19 21 18 18 17 23 18 22 24 28 24 29 25 10 20 29 18	24.0 17.5 16.7 20.0 18.4 17.7 18.0 18.1 18.4 18.4 18.6 18.6 19.1 19.6 19.9 20.1 19.6 19.8 19.4 19.4 19.4 19.8
Opponent SCSU THE CITADEL SO. CALIFORNIA vs. Penn State vs. George Mason CAMPBELL at Clemson vs. Providence BAYLOR COF CHARLESTO UCIRVINE RADFORD UNC-ASHEVILLE at Vanderbilt at Vanderbilt at Vanderbilt Arkansas FLORIDA at Kentudy GEORGIA at Mississippi VANDERBILT at Georgia ALABAMA at Florida MISS STATE	11/907 11/12/07 11/12/07 11/23/07 11/25/07 11/25/07 11/25/07 12/107 12/107 12/107 12/107 12/107 12/107 12/200 11/208 11/208 11/208 11/208 11/208 11/208 11/208 12/208 29/08 21/308 21/308 22/308 22/308	GS * * * * * * * * * * * * * * * * * * *	31 28 40 37 35 28 38 40 37 36 38 40 37 38 40 35 40 37 38 40 37 38 40 37 38 40 37 38 40 38 40 38 40 38 40 38 40 38 40 40 40 40 40 40 40 40 40 40 40 40 40	10.19 5-11 5-18 8-17 5-17 5-18 8-22 8-17 7-15 5-14 8-14 8-14 9-17 9-18 9-10 9-16 10-20 3-10 9-16 11-21 8-14 11-21 8-14 11-21 8-14 11-21 8-14 11-21 8-14 8-15	.526 .455 .278 .471 .294 .438 .364 .471 .467 .571 .421 .357 .571 .421 .348 .529 .500 .526 .500 .300 .563 .308 .571 .524 .333	3-5 0-2 1-3 4-7 2-4 1-3 4-8 1-4 1-6 1-4 0-2 2-5 2-4 0-1 2-5 2-4 0-5 4-7 6-10 3-9	.600 .000 .333 .571 .500 .250 .000 .333 .500 .250 .200 .400 .500 .500 .500 .500 .500 .500 .5	3-5 1-3 4-4 10-11 0-0 3-3 2-2 2-3 3-4 4-5 6-7 5-5 0-0 4-4 4-7 9-11 2-6 2-3 3-4 5-8 2-2 0-0 1-1 1-1 2-3 4-6	.600 .333 1.000 .909 .000 1.000 .667 .571 1.000 .8857 1.000 1.000 1.000 1.000 1.000 6.625 1.000 6.625 1.000 6.625 1.000 6.626 1.0000 6.626 1.000 6.626 1.0000 6.626 1.0000 6.626 1.0000 6.626 1.0000 6.626 1.0000	0 0 1 0 4 1 1 1 1 0 1 1 2 0 0 1 1 1 0 0 0 0 0 0 0	3 9 1 2 1 3 4 3 0 2 4 3 2 2 4 3 2 2 1 1 5 2 2 1 1 1 5 2 2 2 1 1 1 3 2 2 2 2 1 1 1 1 3 2 2 2 2	3 9 2 5 4 5 4 0 3 6 3 5 4 2 2 1 1 1 6 2 1 1 1 1 1 1 1 1 1 1 1 1 1	3.0 6.0 4.7 4.0 4.2 4.3 4.3 3.8 3.7 3.9 3.8 3.9 3.9 3.8 3.5 3.4 3.3 3.4 3.3 3.3 3.3 3.3 3.3 3.3 3.3	1 3 4 2 4 2 0 3 2 4 4 0 1 3 2 2 1 2 4 0 2 1 1 2 1 1 2 1 1 2 1 1 2 1 1 1 2 1 1 2 1 1 1 2 1 1 2 1 1 2 1 1 2 1 1 2 1 1 2 1 2 1 1 2 2 1 2 1 2 2 1 2 1 2 1 2 2 1 2 1 2 2 2 2 1 2 1 2		7 11 4 2 2 5 3 4 5 9 7 5 5 6 7 1 4 3 7 7 5 7 7 7 7 7 7 7 7 7 7 7 7 7 7 7 7	1 2 2 5 3 3 4 2 5 2 5 3 4 2 4 4 2 2 1 5 0 2 2 1 5 0 2 2 1 5 0 2 2 1 5 0 2 2 1 5 0 2 2 3 1 1 5 0 2 2 3 1 5 0 2 2 3 1 1 5 1 5 1 5 1 2 2 3 1 1 5 1 2 2 3 1 1 2 1 2 3 1 1 2 3 1 1 2 3 1 2 3 1 3 1	0 0 0 0 0 0 0 0 0 0 0 0 0 0 0 0 1 0	3 6 2 4 2 2 4 3 5 1 7 3 5 2 6 4 3 1 5 0 3 7 1 3 7 7 1 3 7 7 1 3 7 1 3 7 1 3 7 7 1 7 1	24 11 15 30 12 14 20 19 21 18 18 22 24 28 24 24 29 25 10 20 29 18 19	24.0 17.5 16.7 20.0 18.4 17.7 18.0 18.1 18.4 18.4 18.6 18.6 19.9 20.1 19.6 19.8 19.4 19.4 19.8 19.7 19.7
Opponent SCSU THE CITADEL SO. CALIFORNIA vs. Penn State vs. George Mason CAMPBELL at Clemson vs. Providence BAYLOR C.OF CHARLESTO UC IRVINE RADFORD UNC-ASHEVILLE at Vanderbilt TEINNESSEE at Arkarsas FLORIDA at Kentudy GEORGIA at Mississippi VANDERBILT at Georgia ALABAMA at Florida MISS STATE LSU	11/9/07 11/2/07 11/2/207 11/2/207 11/2/207 11/2/207 11/2/207 12/107 12/107 12/107 12/107 12/107 12/107 12/2/207	GS * * * * * * * * * * * * * * * * * * *	31 28 40 37 37 35 28 38 40 37 36 38 40 37 38 40 35 40 37 38 40 35 40 37 38 40 37 38 40 38 40 38 40 38 40 40 40 40 40 40 40 40 40 40 40 40 40	10.19 5-11 5-18 8-17 5-17 5-18 8-17 7-15 8-22 8-17 7-15 5-14 8-14 8-19 9-17 9-18 10-20 3-10 9-16 4-13 4-13 4-13 4-14 11-21 7-18 8-19	.526 .455 .278 .471 .294 .438 .364 .471 .467 .571 .421 .357 .571 .421 .348 .529 .500 .526 .500 .300 .563 .308 .571 .524 .389 .333 .222	3-5 0-2 1-3 4-7 2-4 1-3 4-8 1-4 1-6 1-4 0-2 2-10 2-5 2-4 0-1 2-5 2-4 0-1 2-6 0-5 4-7 6-10 2-4 3-9 0-3	.600 .000 .333 .571 .500 .333 .500 .250 .000 .333 .500 .250 .400 .500 .400 .500 .333 .333 .500 .500 .500 .500 .5	3-5 1-3 4-4 10-11 0-0 3-3 3-2 2-2 3-3 3-4 4-7 3-3 4-5 6-7 5-5 5-0 0-0 4-4 4-7 9-11 2-6 2-3 3-4 5-8 8-2 9-0 1-1 1-1 2-6 2-6 1-1 1-1 1-1 1-1 1-1 1-1 1-1 1-1 1-1 1	.600 .333 1.000 .909 .000 1.000 1.000 .667 .571 1.000 .000 1.000 .571 818 .667 .750 .625 1.000 .000 1.000 .667	0 0 1 0 4 1 1 1 1 0 1 2 0 1 1 1 1 0 0 1 1 0 0 0 0	3 9 1 2 1 3 4 3 0 2 4 3 2 4 3 2 2 0 1 1 5 2 2 1 1 1 5 2 2 2 1 1 1 2 2 2 2 2	3 9 2 2 5 4 5 4 0 3 6 3 5 4 2 2 1 1 1 6 2 1 1 1 1 6 2 1 1 1 1 1 1 1	3.0 6.0 4.7 4.0 4.2 4.3 3.8 3.7 3.9 3.8 3.9 3.9 3.8 3.5 3.4 3.3 3.4 3.3 3.3 3.4 3.3 3.3 3.3 3.3	1 3 4 2 4 2 0 3 2 4 4 4 0 1 3 2 2 1 2 4 0 2 1 1 1 1 1 1 1 1 1 1 1 1 1 1 1 1 1 1		7 11 4 2 2 5 3 4 5 9 7 5 5 6 7 1 4 3 7 7 5 7 7 7 7 7 7 7 7 7 7 7 7 7 7 7 7	1 2 2 5 3 3 4 2 5 2 5 3 4 2 4 4 2 2 1 5 0 2 2 1 1 1 1 1 1 1 1 1 1 1 1 1 1 1 1 1	0 0 0 0 0 0 1 0 0 0 0 0 0 0 1 0 0 0 0 0	3 6 2 4 2 2 4 3 5 1 7 3 5 2 6 4 3 7 1 5 0 0 3 7 1 7 1 7 1 7 1 7 1 7 1 7 1 7 1 7 1 7	24 11 15 30 12 14 20 19 21 18 18 22 24 28 24 24 29 25 10 20 20 18 19 20 20 20 20 20 20 20 20 20 20 20 20 20	24.0 17.5 16.7 20.0 18.4 17.7 18.0 18.1 18.4 18.4 18.6 18.6 19.1 19.6 19.8 19.4 19.4 19.4 19.7 19.7
Opponent SCSU THE CITADEL SO. CALIFORNIA vs. Penn State vs. George Mason CAMPBELL at Clemson vs. Providence BAYLOR C.OF CHARLESTO UC IRVINE RADFORD UNC-ASHEVILLE at Vanderbilt TENNESSEE at Arkarasas FLORIDA at Kentudy GEORGIA at Mississippi VANDERBILT at Georgia ALABAMA at Florida MISS STATE LSU at Auburn	11/907 11/207 11/207 11/2307 11/2507 11/2507 11/2507 12/10	GS * * * * * * * * * * * * * * * * * * *	31 28 40 37 37 35 28 38 40 39 37 36 38 40 37 38 40 37 39 38 40 37 38 40 40 37 40 40 40 40 40 40 40 40 40 40 40 40 40	10.19 5-11 5-18 8-17 5-18 8-17 5-17 5-18 8-22 8-17 7-15 7-17 5-14 8-19 8-23 9-17 10-20 3-10 4-13 8-14 11-21 7-18 6-18	.526 .455 .278 .471 .294 .438 .364 .471 .467 .571 .421 .357 .502 .500 .500 .503 .308 .571 .524 .389 .333 .222 .571	3-5 0-2 1-3 4-7 2-4 1-3 4-8 1-4 1-6 1-4 1-3 2-4 2-8 2-10 2-5 1-2 2-5 1-2 2-5 4-7 6-10 2-4 3-9 3-9 1-2 1-2 1-2 1-3 1-3 1-3 1-3 1-3 1-3 1-3 1-3 1-3 1-3	.600 .000 .333 .571 .500 .250 .250 .250 .250 .250 .250 .400 .500 .000 .333 .000 .571 .571 .571 .500 .333 .000 .500	3-5 1-3 4-4 10-11 0-0 3-3 3-2 2-2 3-3 4-5 6-7 5-5 5-5 0-0 4-4 4-7 9-11 5-8 2-2 0-0 1-1 2-3 4-6 4-6 4-6 4-6 4-6 4-6 4-6 4-6 4-6 4-6	.600 .333 1.000 .909 1.000 1.000 1.000 .667 .571 1.000 .857 1.000 .857 1.000 .857 1.000 .000 1.000 .610 .620 .620 .620 .620 .620 .620 .620 .62	0 0 1 0 4 1 1 1 1 0 1 1 2 0 0 1 1 1 0 0 0 1 0 0 0 0	3 9 1 2 1 3 4 3 0 2 4 3 2 4 3 2 2 1 1 5 2 2 1 1 1 5 2 2 2 1 1 1 1 5 2 2 2 2	3 9 2 2 5 4 0 3 6 3 3 5 4 2 2 1 1 1 6 2 2 1 1 1 1 6 2 1 1 1 1 1 1	3.0 6.0 4.7 4.0 4.2 4.3 3.8 3.7 3.9 3.8 3.9 3.9 3.8 3.5 3.3 3.3 3.3 3.3 3.3 3.3 3.3 3.3 3.3	1 3 4 2 4 2 0 3 2 4 4 0 1 3 2 2 1 2 4 0 2 1 1 1 1 1 1 1 2 1 1 1 2 1 1 1 2 1 1 2 1 1 1 2 1 1 2 1 1 2 1 1 2 1 1 2 1 1 2 1 1 2 1 1 2 2 1 2 1 2 1 2 1 2 1 2 2 1 2 1 2 2 1 2 1 2 1 2 2 1 2 1 2 1 2 1 2 1 2 1 2 2 1 2 2 1 2 2 1 2 2 1 2 2 1 2 2 1 2 1 2 2 1 2 2 1 2 1 2 1 2 1 2 1 2 2 1 2 2 1 2 2 1 2 2 1 2 2 1 2 2 1 2 2 1 2 2 1 2 2 1 2 2 1 2 2 1 2 2 1 2 2 2 1 2 2 1 2 2 1 2 2 1 2 2 1 2 2 2 2 2 1 2		7 11 4 2 2 5 3 4 5 9 7 5 5 6 7 1 4 3 7 7 5 7 7 7 7 7 7 7 7 7 7 7 7 7 7 7 7	1 2 2 5 3 3 4 2 5 2 5 3 4 2 4 4 2 2 1 5 0 2 2 3 1 3 1 3 1 3 1 3 1 3 1 3 1 3 1 3 1	0 0 0 0 0 1 0 0 0 0 0 0 0 1 0 0 0 0 1 0 0 0 0 1 1 0	3 6 2 4 2 2 4 3 5 1 3 1 7 3 5 2 6 4 3 1 5 0 3 7 1 3 0 5	24 11 15 30 12 14 20 19 21 18 18 17 23 18 22 24 24 28 24 29 10 20 29 18 19 20 21 21 21 21 21 21 21 21 21 21 21 21 21	24.0 17.5 16.7 20.0 18.4 17.7 18.0 18.1 18.4 18.4 18.6 18.6 19.1 19.6 19.8 19.4 19.4 19.4 19.7 19.7 19.2 19.3
Opponent SCSU THE CITADEL SO. CALIFORNIA vs. Penn State vs. George Mason CAMPBELL at Clemson vs. Providence BAYLOR C.OF-CHARLESTO UC IRVINE RADFORD UNC-ASHEVILLE at Vanderbilt TENNESSEE at Afrarsas FLORIDA at Kentucky GEORGIA at Missispipi VANDERBILT at Georgia ALABAMA At Florida MISS STATE LSU MISS STATE LSU KONTANIA KENTUCKY	11/907 11/12/07 11/22/07 11/23/07 11/23/07 11/23/07 11/23/07 11/25/07 11/25/07 11/25/07 11/25/07 12/10	GS	31 28 40 37 37 35 28 38 40 39 37 36 38 40 37 38 40 37 39 38 40 37 39 38 40 37 37 38 40 37 38 40 39 40 40 40 40 40 40 40 40 40 40 40 40 40	10.19 5-11 5-18 8-17 5-17 5-18 8-22 8-17 7-15 5-14 8-14 8-19 8-23 9-17 9-18 8-19 10-20 3-10 10-20 3-10 11-21 8-14 11-21 11-21 8-14 11-21 11-21 8-14 11-21 11	.526 .455 .278 .471 .294 .278 .364 .471 .412 .357 .571 .421 .348 .529 .500 .526 .500 .308 .573 .308 .571 .348 .357 .308 .573 .308 .573 .308 .573 .308 .574 .308 .308 .574 .308 .308 .308 .308 .308 .308 .308 .308	3-5 0-2 1-3 4-7 2-4 1-3 4-8 1-4 1-6 1-0 2-1 1-3 2-4 2-1 2-5 2-4 0-1 2-5 4-7 6-10 0-3 1-2 1-2 1-2 1-3 1-2 1-3 1-2 1-3 1-2 1-2 1-3 1-2 1-2 1-3 1-3 1-3 1-3 1-3 1-3 1-3 1-3 1-3 1-3	.600 .000 .333 .571 .500 .250 .000 .333 .500 .250 .250 .200 .400 .500 .000 .333 .000 .571 .600 .500 .500 .500 .500 .500 .500 .500	3-5 1-3 4-4 10-11 0-0 3-3 2-2 3-3 4-7 3-3 4-5 5-5 0-0 4-4 7 9-11 2-6 2-3 3-4 5-8 2-2 0-0 1-1 1-2 3-3 4-6 2-2 4-6 2-3 4-6 2-2 4-6 2-6 4-6 4-6 4-6 4-6 4-6 4-6 4-6 4-6 4-6 4	.600 .333 1.000 .909 .000 1.000 1.000 .667 .571 1.000 .857 1.000 .857 1.000 .857 1.000 .000 1.000 .667 .667 .667 .667 .667	0 0 1 0 4 1 1 1 1 0 0 1 1 1 0 0 1 1 0 0 0 0	3 9 1 2 1 3 4 3 0 2 4 3 2 2 4 3 2 2 1 1 5 2 2 1 1 1 5 2 2 1 1 1 1 5 2 2 2 1 1 1 1	3 9 2 2 5 4 5 4 0 3 6 3 3 5 4 2 2 1 1 1 6 2 1 1 1 1 6 2 1 1 1 1 1 1 1	3.0 6.0 4.7 4.0 4.2 4.3 3.8 3.7 3.9 3.8 3.9 3.8 3.6 3.5 3.4 3.3 3.3 3.3 3.3 3.3 3.3 3.3 3.3 3.3	1 3 4 2 4 2 0 3 2 4 4 0 1 3 2 2 4 0 2 1 1 2 1 1 2 1 1 2 1 1 2 1 1 2 1 2 1	0 0 0 0 0 0 0 0 0 0 0 0 0 0 0 0 0 0 0	7 11 4 2 2 5 3 4 5 9 7 5 5 6 7 1 4 3 7 7 5 7 7 7 7 7 7 7 7 7 7 7 7 7 7 7 7	1 2 2 5 3 3 4 2 5 2 5 2 5 3 4 2 4 4 2 2 1 5 0 2 2 3 1 5 0 2 2 3 1 3 4 4 4 3 4 3 4 3 4 3 4 3 4 3 4 3 4	0 0 0 0 0 1 0 0 0 0 0 0 0 1 0 0 0 0 0 1 0 0 0 0 0 1 0	3 6 2 4 2 2 4 3 5 1 3 1 7 3 5 2 6 4 3 1 5 0 3 7 1 3 0 5 1	24 11 15 30 12 14 20 19 21 18 18 17 23 18 22 24 28 24 29 25 10 20 29 18 19 20 20 20 20 20 20 20 20 20 20 20 20 20	24.0 17.5 16.7 20.0 18.4 17.7 18.0 18.1 18.4 18.4 18.6 18.6 19.9 20.1 19.6 19.8 19.4 19.4 19.4 19.7 19.7 19.7 19.7 19.2 19.3 18.9
Opponent SCSU THE CITADEL SO. CALIFORNIA vs. Penn State vs. George Mason CAMPBELL at Clemson vs. Providence BAYLOR C.OF CHARLESTO UC IRVINE RADFORD UNC ASHEVILLE at Vanderbilt TEINNESSEE at Arkarsas FLORIDA at Kentudy GEORGIA at Mississippi VANDERBILT at Georgia ALABAMA at Florida MISS STATE LSU at Alabum KENTUCKY at Tennessee	11/907 11/207 11/207 11/2207 11/2307 11/2307 11/2307 12/10	GS	31 28 40 37 37 35 28 38 40 39 37 36 38 40 37 38 40 35 40 37 38 40 37 38 40 37 38 40 37 38 40 37 40 37 40 40 40 40 40 40 40 40 40 40 40 40 40	10-19 5-11 5-18 8-17 5-18 8-17 5-18 8-22 8-17 7-15 5-14 8-19 8-23 9-17 9-18 10-19 9-16 4-13 9-16 4-13 11-21 7-18 8-14 4-13 9-18 11-21 11-2	.526 .455 .278 .471 .294 .278 .364 .471 .421 .357 .571 .421 .348 .529 .500 .526 .500 .308 .573 .308 .571 .524 .333 .333 .222 .571 .333 .311	3-5 0-2 1-3 4-7 2-4 1-3 4-8 1-4 1-6 1-4 1-6 1-3 2-4 2-10 2-5 1-2 2-5 2-2 4 0-1 2-5 4-7 6-10 2-4 3-9 0-3 1-2 1-2 0-3	.600 .000 .333 .571 .500 .333 .500 .250 .000 .333 .500 .250 .200 .400 .500 .400 .500 .500 .571 .600 .500 .500 .500 .500 .500 .500 .500	3-5 1-3 4-4 10-11 0-0 3-3 2-2 2-3 3-4 4-7 3-3 4-7 9-11 2-6 2-3 3-4 4-7 2-6 2-3 4-6 2-2 4-6 2-2 4-6 2-2 4-6 2-2 4-6 2-2 4-6 2-2 3-4 4-6 2-2 4-6 2-2 4-6 2-2 4-6 2-2 4-6 2-2 4-6 2-2 4-6 2-2 4-6 4-6 4-6 4-6 4-6 4-6 4-6 4-6 4-6 4-6	.600 .333 1.000 1.000 1.000 1.000 .667 .571 1.000 .800 .857 1.000 .571 .818 .333 .750 .625 1.000 .667 .667 1.000 .667 .667 1.000	0 0 1 0 4 1 1 1 1 0 0 1 1 1 0 0 0 1 1 0 0 0 0	3 9 1 2 1 3 4 3 0 2 4 3 2 2 4 3 2 2 1 1 5 2 2 1 1 1 5 2 2 1 1 1 1 1 1 2 2 2 1 1 1 1	3 9 2 2 5 4 5 4 0 3 6 3 3 5 4 2 2 1 1 1 6 2 2 1 1 1 4 3 3 4 4 2 1 1 1 1 1 4 4 3 4 3 4 4 1 1 1 1 4 4 3 4 4 4 3 4 4 4 4	3.0 6.0 4.7 4.0 4.2 4.3 3.8 3.7 3.9 3.8 3.6 3.5 3.4 3.3 3.3 3.3 3.4 3.3 3.3 3.1 3.1 3.1 3.1 3.0	1 3 4 2 4 2 0 3 2 4 4 0 1 3 2 2 1 2 4 0 2 1 1 1 2 1 1 2 1 1 2 1 1 1 2 1 1 1 2 1 1 1 2 1 1 1 2 1 1 1 1 1 2 1	0 0 0 0 0 0 0 0 0 0 0 0 0 0 0 0 0 0 0	7 11 4 2 2 5 3 4 5 9 7 5 5 6 7 1 4 3 7 5 7 7 5 7 7 7 7 7 7 7 7 7 7 7 7 7 7	1 2 2 5 3 3 3 4 2 5 2 5 3 4 2 4 4 2 2 1 5 0 2 2 3 1 1 3 4 3 4 3 4 3 4 3 4 3 4 3 4 3 4 3	0 0 0 0 0 0 1 0 0 0 0 0 0 0 0 1 0 0 0 0	3 6 2 4 2 2 4 3 5 1 3 1 7 3 5 2 6 4 3 1 5 0 3 7 1 3 0 5 1 3	24 11 15 30 12 14 20 19 21 18 18 17 23 18 22 24 28 24 29 10 20 29 18 19 25 10 20 29 20 20 20 20 20 20 20 20 20 20 20 20 20	24.0 17.5 16.7 20.0 18.4 17.7 18.0 18.1 18.4 18.4 18.6 18.6 19.9 20.1 19.6 19.8 19.4 19.4 19.7 19.7 19.7 19.7 19.3 18.9 18.3
Opponent SCSU THE CITADEL SO. CALIFORNIA vs. Penn State vs. NC State vs. George Mason CAMPBELL at Clemson vs. Providence BAYLOR C.OF CHARLESTO UC IRVINE RADFORD UNC-ASHEVILLE at Vanderbilt TENNESSEE at Afvansas FLORIDA at Kentudy GEORGIA at Mississippi VANDERBILT at Georgia ALABAMA at Florida MISS STATE LSU att Auburn KENTUCKY at Tennessee vs. LSU	11/9.07 11/12/07 11/22/07 11/22/07 11/23/07 11/23/07 11/28/07 12/10/07 12/1	GS	31 28 40 37 37 35 28 38 40 39 37 36 38 40 37 38 40 35 40 37 38 40 37 38 40 37 38 40 37 38 40 37 38 40 40 40 40 40 40 40 40 40 40 40 40 40	10-19 5-11 8-17 5-17 5-17 7-16 8-22 7-15 7-15 7-15 7-15 8-14 8-19 9-17 9-18 8-14 8-19 10-20 3-10 11-21 11-21 3-10 11-21	.526 .455 .278 .471 .294 .278 .438 .347 .467 .412 .357 .571 .421 .348 .529 .500 .563 .308 .571 .524 .389 .333 .222 .571 .333 .111 .308	3-5 0-2 1-3 4-7 2-4 1-3 4-8 1-4 1-6 1-2 1-3 2-10 2-5 2-4 2-10 2-5 2-4 2-6 0-5 2-4 3-9 3-1-2 1-2 1-2 1-3 3-1-2 1-2 1-3 1-1-2 1-3 1-1-2 1-3 1-1-2 1-3 1-1-2 1-3 1-3 1-3 1-3 1-3 1-3 1-3 1-3 1-3 1-3	.600 .000 .333 .571 .500 .250 .167 .250 .000 .333 .500 .250 .200 .400 .500 .500 .500 .501 .600 .501 .500 .500 .501 .600 .500 .500 .500 .500 .500 .500 .500	3-5 1-3 4-4 10-11 0-0 3-3 3-2 2-2 2-3 4-7 3-3 4-5 6-7 5-5 0-0 4-4 4-7 9-11 2-6 3-3 3-4 6-7 9-11 2-3 3-4 6-7 9-11 2-3 3-4 6-7 9-11 2-3 3-4 4-6 6-7 9-11 2-3 3-4 4-6 9-11 2-3 3-6 9-11 2-3 1-3 1-3 1-3 1-3 1-3 1-3 1-3 1-3 1-3 1	.600 .333 1.000 .909 .000 1.000 1.000 .667 .571 1.000 .857 1.000 .571 .818 .333 .333 .667 .750 .625 1.000 .667 .667 1.000 .667 .667 .667 .667 .600 .667	0 0 1 0 4 1 1 1 1 0 0 1 1 1 0 0 0 1 1 0 0 0 0	3 9 1 2 1 3 4 3 0 2 4 3 2 2 4 3 2 2 1 1 1 5 2 1 1 1 5 2 2 1 1 1 1 1 2 2 2 1 1 1 1	3 9 2 2 5 4 0 3 6 3 3 5 4 2 2 1 1 1 6 2 2 1 1 1 4 3 4 7 7 7 7 7 7 7 7 7 7 7 7 7 7 7 7 7	3.0 6.0 4.7 4.0 4.2 4.3 3.8 3.7 3.9 3.8 3.6 3.5 3.4 3.3 3.3 3.3 3.3 3.3 3.3 3.3 3.3 3.3	1 3 4 2 4 2 0 3 2 4 4 0 1 3 2 2 1 2 4 0 2 1 1 2 1 1 2 1 1 2 1 1 2 1 1 1 1 2 1 1 1 1 1 2 1	0 0 0 0 0 0 0 0 0 0 0 0 0 0 0 0 0 0 0	7 11 4 2 2 5 3 4 5 9 7 5 5 6 7 1 4 3 7 5 7 7 5 7 7 7 7 7 7 7 7 7 7 7 7 7 7	1 2 2 5 3 3 3 4 2 5 2 5 3 4 2 4 4 2 2 1 5 0 2 2 3 1 1 3 4 3 1 3 4 3 2 3 1 3 4 3 1 3 4 3 4 3 2 3 4 3 4 3 3 4 3 4 3 4 3 4 3	0 0 0 0 0 0 1 0 0 0 0 0 0 0 0 0 0 0 0 0	3 6 2 4 2 2 4 3 5 1 3 1 7 3 5 2 6 4 3 1 5 0 3 7 1 3 0 5 1 3 3	24 11 15 30 12 14 20 19 21 18 17 23 18 22 24 24 29 25 10 20 29 18 19 6 21 9 21 19 21 21 21 21 21 21 21 21 21 21 21 21 21	24.0 17.5 16.7 20.0 18.4 17.7 18.0 18.1 18.4 18.4 18.4 18.6 18.6 19.1 19.6 19.8 19.4 19.4 19.4 19.8 19.7 19.7 19.7 19.7 19.7 19.3 18.9 18.3 18.9 18.9 19.1 19.1 19.1 19.1 19.1 19.1
Opponent SCSU THE CITADEL SO. CALIFORNIA vs. Penn State vs. George Mason CAMPBELL at Clemson vs. Providence BAYLOR C.OF CHARLESTO UC IRVINE RADFORD UNC ASHEVILLE at Vanderbilt TEINNESSEE at Arkarsas FLORIDA at Kentudy GEORGIA at Mississippi VANDERBILT at Georgia ALABAMA at Florida MISS STATE LSU at Alabum KENTUCKY at Tennessee	11/907 11/207 11/207 11/2207 11/2307 11/2307 11/2307 12/10	GS	31 28 40 37 37 35 28 38 40 39 37 36 38 40 37 38 40 37 39 38 40 37 39 38 40 37 39 40 39 40 40 40 40 40 40 40 40 40 40 40 40 40	10-19 5-11 8-17 5-17 5-17 5-17 7-16 8-22 8-17 7-15 7-17 5-14 8-19 8-23 8-14 9-16 9-16 9-16 10-20 3-10 9-16 11-21 1	.526 .455 .278 .471 .294 .278 .364 .471 .421 .357 .571 .421 .348 .529 .500 .526 .500 .308 .573 .308 .571 .524 .333 .333 .222 .571 .333 .311	3-5 0-2 1-3 4-7 2-4 1-3 4-8 1-4 1-6 1-4 1-6 1-3 2-4 2-10 2-5 1-2 2-5 2-2 4 0-1 2-5 4-7 6-10 2-4 3-9 0-3 1-2 1-2 0-3	.600 .000 .333 .571 .500 .333 .500 .250 .000 .333 .500 .250 .200 .400 .500 .400 .500 .500 .571 .600 .500 .500 .500 .500 .500 .500 .500	3-5 1-3 4-4 10-11 0-0 3-3 2-2 2-3 3-4 4-7 3-3 4-7 9-11 2-6 2-3 3-4 4-7 2-6 2-3 4-6 2-2 4-6 2-2 4-6 2-2 4-6 2-2 4-6 2-2 4-6 2-2 3-4 4-6 2-2 4-6 2-2 4-6 2-2 4-6 2-2 4-6 2-2 4-6 2-2 4-6 2-2 4-6 4-6 4-6 4-6 4-6 4-6 4-6 4-6 4-6 4-6	.600 .333 1.000 1.000 1.000 1.000 .667 .571 1.000 .800 .857 1.000 .571 .818 .333 .750 .625 1.000 .667 .667 1.000 .667 .667 1.000	0 0 1 0 4 1 1 1 1 0 0 1 1 1 0 0 0 1 1 0 0 0 0	3 9 1 2 1 3 4 3 0 2 4 3 2 2 4 3 2 2 1 1 5 2 2 1 1 1 5 2 2 1 1 1 1 1 1 2 2 2 1 1 1 1	3 9 2 2 5 4 5 4 0 3 6 3 3 5 4 2 2 1 1 1 6 2 2 1 1 1 4 3 3 4 4 2 1 1 1 1 1 4 4 3 4 3 4 4 1 1 1 1 4 4 3 4 4 4 3 4 4 4 4	3.0 6.0 4.7 4.0 4.2 4.3 4.3 3.8 3.9 3.8 3.9 3.8 3.6 3.5 3.3 3.3 3.3 3.3 3.3 3.3 3.1 3.1 3.1 3.1	1 3 4 2 4 2 0 3 2 4 4 0 1 3 2 2 1 2 4 0 2 1 1 1 2 1 1 2 1 1 2 1 1 1 2 1 1 1 2 1 1 1 2 1 1 1 2 1 1 1 1 1 2 1	0 0 0 0 0 0 0 0 0 0 0 0 0 0 0 0 0 0 0	7 11 4 2 2 5 3 4 5 9 7 5 5 6 7 1 4 3 7 5 7 7 5 7 7 7 7 7 7 7 7 7 7 7 7 7 7	1 2 2 5 3 3 4 2 5 2 5 3 4 2 4 4 2 2 1 5 0 2 2 3 1 1 3 4 3 4 3 2 2 3 1 3 4 3 4 3 4 3 4 3 4 3 4 3 4 3 4 3 4	0 0 0 0 0 0 1 0 0 0 0 0 0 0 0 1 0 0 0 0	3 6 2 4 2 2 4 3 5 1 3 1 7 3 5 2 6 4 3 1 5 0 3 7 1 3 0 5 1 3 3 5	24 11 15 30 12 14 20 19 21 18 17 23 18 22 24 24 29 25 10 20 29 18 19 6 21 9 21 19 21 21 21 21 21 21 21 21 21 21 21 21 21	24.0 17.5 16.7 20.0 18.4 17.7 18.0 18.1 18.4 18.4 18.6 18.6 19.9 20.1 19.6 19.8 19.4 19.4 19.7 19.7 19.7 19.7 19.3 18.9 18.3









									C	ARE	ER S	STAT	ISTI	CS										
Season	GP-GS	Min	Avg	FG	FGA	Pct	3FG	3FGA	Pct	FT	FTA	Pct	Off	Def	Tot	Avg	PF	FO	Ast	TO	Blk	Stl	Pts	Avg
2005-06	34-31	1051	30.9	147	369	.398	19	67	.284	90	117	.769	20	73	93	2.7	74	0	147	78	7	65	403	11.9
2006-07 (Sat Out -	NCAA 7	Transfer	r Rules	()																			
2007-08	32-32	1197	37.4	218	515	.423	53	151	.351	99	135	.733	20	83	103	3.2	65	1	172	87	6	103	588	18.4
2008-09	31-31	1019	32.9	231	527	.438	52	150	.347	100	134	.746	19	68	87	2.8	65	0	140	108	4	89	614	19.8
Total	97-94	3267	33.7	596	1411	.422	124	368	.337	289	386	.749	59	224	283	2.9	204	1	459	273	17	257	1605	16.5

									CAR	खाः	SE	C ST	ATIS	TICS	3									
Season	GP-GS	Min	Avg	FG	FGA	Pct	3FG	3FGA	Pct	FT	FTA	Pct	Off	Def	Tot	Avg	PF	FO	Ast	TO	Blk	Stl	Pts	Avg
2007-08	16-16	613	38.3	108	248	.435	28	78	.359	44	66	.667	6	31	37	2.3	30	1	81	39	4	49	290	18.1
2008-09	16-16	543	33.9	120	298	.403	35	102	.343	43	63	.683	12	34	46	2.9	32	0	75	61	1	47	318	19.9
Total	32-32	1156	36.1	228	546	.417	63	180	.350	87	129	.674	18	65	83	2.6	62	1	156	100	5	96	608	19.0

THE SCOOP ON DOWNEY



MY FAVORITE NBA PLAYER

Allen Iverson

MY MOST MEMORABLE BASKETBALL MOMENT AT CAROLINA

Last year's Florida game at Colonial Life Arena

MY FAVORITE ATHLETE TO WATCH IN ANOTHER SPORT

Florida football skill players

MY FAVORITE PLACE ON THE SOUTH CAROLINA CAMPUS

Colonial Life Arena


THE TV SHOW I WATCH THE MOST IS

"Sportscenter"

MY FAVORITE FOOD IS

Candied yams





CAREER HIGHS



19 vs. Presbyterian (12/23/08)

FIELD GOALS

9 vs. Presbyterian (12/23/08)

FIELD GOAL ATTEMPTS

15 vs. Kentucky (3/5/08)

3-POINT FIELD GOALS

1, twice, last vs. Vanderbilt (2/28/09)

3-POINT FIELD GOAL ATTEMPTS

1, four times, last vs. Vanderbilt (2/28/09)

FREE THROWS

7 vs. Tennessee (3/14/08)

FREE THROW ATTEMPTS

10 vs. Winthrop (11/16/08)

REBOUNDS 16 vs. NC State (11/23/07)

ASSISTS

3 vs. South Carolina State (11/9/07)

BLOCKS 4, four times, last vs. Mississippi State (3/13/09)

STEALS

4 vs. LSU (2/27/08)

MINUTES PLAYED

37 vs. Clemson (12/30/08)

MIKE HOLMES

JUNIOR - FORWARD

6-7 - 230 - 2 LETTERS - BISHOPVILLE, S.C. - LEE CENTRAL

2008-09

Saw action in all 31 contests, starting 29 ... Averaged 10.8 points, a team-best 7.7 rebounds, 1.3 steals and 1.2 blocks in 27.5 minutes per game ... In SEC action, contributed 9.5 points and a team-high 6.9 rebounds ... Collected six double-doubles, a career high and ninth-most among SEC competitors ... In final SEC statistics (all games), ranked sixth in rebounds, fourth in offensive rebounds (3.0/game), ninth in defensive rebounds (4.7/game) and tied for 10th in blocks (1.2/game) ... Scored double figures 22 times and collected double-digit rebounds seven times ... Led team in rebounds 13 times ... Posted first double-double of the season in 14-point, 13-rebound effort in victory over Winthrop (11/16) ... Followed two games later with double-double in overtime loss at College of Charleston (11/28), posting 14 points and 12 rebounds ... Posted 14 points and 11 rebounds in win over The Citadel (12/20) ... Tallied career-high 19 points in win over Presbyterian (12/23) ... Posted 13 points and 11 rebounds against No. 20/16 Clemson (12/30) ... Contributed 11 points and seven rebounds in upset of No. 19/20 Baylor (1/2) ... Earned assist on game-winning basket scored by Zam Fredrick to defeat the Bears ... Scored nine points, while adding three steals and two assists, in upset win over No. 24 Florida ... Collected assist on game-winning basket, again scored by Zam Fredrick, with just seconds on the clock to defeat the Gators ... Tallied 15 points, along with eight rebounds in upset victory over No. 24 Kentucky (1/31) at Rupp Arena ... Posted fifth double-double of the season in victory against Alabama (2/14), scoring 12 points, including game-winning shot with seconds to spare, and 10 rebounds ... Posted 10 points and 11 rebounds in regular-season finale against Georgia (3/7) ... Scored 12 points, while collecting eight rebounds in NIT contest against Davidson (3/17).

2007-08

SEC All-Freshman Team (Coaches)

Was named to the Coaches All-SEC Freshman Team - the seventh Gamecock all time to be selected to the squad ... Saw action in 30 games with 12 starts ... Averaged 8.5 points, 5.7 rebounds, 0.8 steals and 0.6 blocks per game in 20.5 minutes per game ... Tied Archie for rebounding leader (5.7) and fourth (8.5) in scoring ... In SEC play, averaged 6.9 points, 5.1 rebounds, 0.6 blocks and 0.8 steals in 17.3 minutes per game with five starts ... Tallied 15 games with at least six rebounds ... Collected four double-doubles (at Florida, vs. Mississippi State, vs. Kentucky and vs. Tennessee) ... Had a career-high 16 rebounds vs. NC State including eight offensive and eight defensive ... Followed up the next game with 10 rebounds vs. George Mason ... Had break-out game on the road at Florida, picking up first-career double-double (first true South Carolina freshman since 2003 to do so) with 16 points and 11 rebounds off the bench ... Second straight double-double with 13 rebounds and 12 points in OT loss to Mississippi State ... Only freshman since Carolina joined the SEC to collect two straight double-doubles ... Scored 18 points with seven rebounds and three blocks in win at Auburn ... Third double-double of the year vs. Kentucky, posting 16 points with 10 rebounds and one block ... Scored 16 points with four rebounds and two assists in SEC Tournament win over LSU and finished the season with a double-double (15 points, 11 rebounds) in tournament loss to No. 4 Tenneesee.

HIGH SCHOOL

South Carolina Mr. Basketball 2007

Chose South Carolina over Alabama, Wake Forest and Clemson ... Averaged 17 points, 12 rebounds, and four blocks per game as a junior playing for Coach Laverne Knox at Lee Central ... Ranked in the top 150 prospects nationally by Rivals.com... Played in state title game all four years in high school, losing to Carolina teammate Zam Fredrick's team (Calhoun County) his freshman year and then led Lee Central to back-to-back state titles his junior and senior years ... Scored 22 points in victory over Southside in the South Carolina State Championship game his senior year where he earned MVP honors ... Was also MVP his junior year ... All-Conference three years ... Attended the Nike All-American Camp ... Played for the Ravens in AAU ball under coach Dion Bethea for two years.

PERSONAL

Son of Perry and Cynthia Damon ... Has a son, Michael Holmes Jr., and a daughter, Mykeriah Holmes ... Majoring in African-American history.







2008-09																					
Opponent	Date	GS	Min	FG-FGA	Pct	3FG-FGA	Pct	FT-FTA	Pct	Off	Def	Tot	Avg	PF	FO	Α	TO	Blk	Stl	Pts	Avg
JACKSONVILLE ST.	11/14/08	*	29	8-14	.571	0-0	.000	1-2	.500	4	3	7	7.0	1	0	1	2	4	2	17	17.0
WINTHROP	11/16/08		29	4-10	.400	0-0	.000	6-10	.600	7	6	13	10.0	3	0	0	3	0	1	14	15.5
USC UPSTATE	11/22/08		33	2-15	.133	0-0	.000	0-2	.000	7	5	12	10.7	2	0	1	1	1	2	4	11.7
GARDNER-WEBB	11/25/08	*	27	5-14	.357	0-1	.000	3-4	.750	6	3	9	10.3	2	0	0	3	1	0	13	12.0
at C. of Charleston	11/28/08	*	35	7-11	.636	0-0	.000	0-2	.000	2	10	12	10.6	2	0	0	3	1	0	14	12.4
at Princeton	12/02/08	*	28	6-12	.500	0-0	.000	1-4	.250	2	3	5	9.7	3	0	0	1	1	2	13	12.5
FURMAN	12/05/08	*	25	3-8	.375	0-0	.000	2-4	.500	4	3	7	9.3	3	0	0	5	1	0	8	11.9
NC CENTRAL	12/16/08	*	19	7-9	.778	0-0	.000	0-3	.000	3	1	4	8.6	0	0	0	2	1	1	14	12.1
CITADEL	12/20/08		28	4-7	.571	0-0	.000	6-7	.857	4	7	11	8.9	2	0	0	1	4	2	14	12.3
PRESBYTERIAN	12/23/08	*	31	9-11	.818	1-1	1.000	0-0	.000	1	7	8	8.8	2	0	0	1	1	0	19	13.0
CLEMSON	12/30/08	*	37	5-13	.385	0-0	.000	3-3	1.000	4	7	11	9.0	0	0	0	1	0	3	13	13.0
at Baylor	01/02/09	*	36	5-8	.625	0-0	.000	1-6	.167	2	5	7	8.8	3	0	1	1	3	2	11	12.8
WOFFORD	01/05/09	*	28	4-10	.400	0-0	.000	2-5	.400	4	3	7	8.7	1	0	1	1	3	1	10	12.6
AUBURN	01/10/09		21	1-3	.333	0-0	.000	2-4	.500	0	5	5	8.4	2	0	0	0	0	2	4	12.0
at LSU	01/14/09	*	18	2-6	.333	0-0	.000	0-1	.000	0	4	4	8.1	5	1	0	1	0	0	4	11.5
at Tennessee	01/17/09	*	21	5-11	.455	0-0	.000	0-1	.000	3	4	7	8.1	4	0	0	1	0	2	10	11.4
FLORIDA	1/21/09	*	29	4-8	.500	0-0	.000	1-3	.333	- 1	7	8	8.1	1	0	2	0	0	3	9	11.2
MISSISSIPPI	1/24/08	*	28	4-9	.444	0-0	.000	1-7	.143	3	7	10	8.2	4	0	2	1	1	2	9	11.1
VANDERBILT	1/28/09	*	26	3-6	.500	0-0	.000	3-7	.429	3	4	7	8.1	3	0	0	0	0	0	9	11.0
at Kentucky	01/31/09		32	6-8	.750	0-0	.000	3-5	.600	3	5	8	8.1	3	0	0	0	0	1	15	11.2
at Florida	2/3/09		21	4-7	.571	0-0	.000	2-3	.667	- 1	1	2	7.8	4	0	0	2	1	1	10	11.1
GEORGIA	2/7/09		27	6-9	.667	0-0	.000	1-1	1.000	0	6	6	7.7	1	0	1	2	4	2	13	11.2
at Alabama	02/14/08		31	5-12	.417	0-0	.000	2-6	.333	4	6	10	7.8	3	0	1	0	0	1	12	11.3
at Mississippi State	02-18-09		22	3-9	.333	0-0	.000	4-8	.500	-1	6	7	7.8	4	0	0	2	0	2	10	11.2
ARKANSAS	2/21/09		32	3-9	.333	0-0	.000	5-8	.625	5	3	8	7.8	2	0	0	0	3	3	11	11.2
KENTUCKY	2/25/09		24	2-5	.400	0-0	.000	0-0	.000	2	5	7	7.8	5	1	1	4	3	1	4	10.9
at Vanderbilt	02/28/09		23	59	.556	- 11	1.000	14	.250	5	2	7	7.7	4	0	0	2	0	0	12	11.0
TENNESSEE	03/05/09		27	513	.385	00	.000	00	.000	2	1	3	7.6	2	0	0	1	0	1	10	10.9
at Georgia	03/07/09		29	510	.500	00	.000	00	.000	4	7	11	7.7	4	0	1	2	0	1	10	10.9
vs Mississippi State	03/13/09		30	412	.333	00	.000	03	.000	4	5	9	7.7	3	0	0	0	4	1	8	10.8
DAVIDSON	03/17/09		27	46	.667	00	.000	45	.800	4	4	8	7.7	3	0	0	0	0	1	12	10.8
Totals		29	853	140-294	.476	2-3	.667	54-118	.458	95	145	240	7.7	81	2	12	43	37	40	336	10.8

Component Date Component Date Component Date Component Compone	8 8.0 14 11.0 6 9.3 13 10.3 9 10.0 9 9.8 8 9.6 8 9.4 12 9.7 4 9.1 10 9.2
THE CITADEL 11/12/07 * 21 3-10 300 0-0 .000 6-6 1.000 2 0 0 2 4.5 2 0 0 1 1 0 1 5 O. SO. CALIFORNIA 11/17/07 * 21 3-10 300 0-0 .000 0-0 .000 3 1 4 4 4.3 3 0 0 1 1 1 0 1 5 O. S. Pann State 11/22/07 31 5-8 6.25 0-0 .000 3-7 4.49 3 6 6 9 5.5 1 0 0 0 1 1 0 0 2 0 0 0 0 0 0 0 0 0 0 0	14 11.0 6 9.3 13 10.3 9 10.0 9 9.8 8 9.6 8 9.4 12 9.7 4 9.1 10 9.2
SOLAIFORNIA 11/17/07 2 21 3-10 300 0-0 .000 0-0 .000 3 1 4 4 3 3 0 0 1 1 0 0 0 0 0 0	6 9.3 13 10.3 9 10.0 9 9.8 8 9.6 8 9.4 12 9.7 4 9.1 10 9.2
vs. Penn State 11/22/07 31 5-8 6.25 0-0 .000 3-7 4.29 3 6 9 5.5 1 0 0 1 1 0 0 vs. NC State 11/23/07 31 4-12 333 0-0 .000 1-6 1.67 8 8 16 7.6 3 0 0 0 0 2 0 0 0 0 0 0 0 0 0 0 0 0 0 0	13 10.3 9 10.0 9 9.8 8 9.6 8 9.4 12 9.7 4 9.1 10 9.2
vs. NC State 11/2307 31 4-12 3.33 0-0 .000 1-6 1.67 8 8 8 16 7.6 3 0 0 0 0 2 2 0 vs. George Mason 11/2507 22 3-8 3.75 0-0 .000 3-5 .600 4 6 10 8.0 0 0 0 0 1 1 2 2 0 0 1 2 0 0 0 0 0 0 0	9 10.0 9 9.8 8 9.6 8 9.4 12 9.7 4 9.1 10 9.2
vs. George Mason 11/25/07	9 9.8 8 9.6 8 9.4 12 9.7 4 9.1 10 9.2
CAMPBELL 11/28/07 19 3.3 1.000 0-0 .000 2-5 .400 2 1 0.3 7.3 3.0 1 1 2 2 0 1 at Clemson 12/107 28 4-7 5.71 0-0 .000 0-2 .000 2 5 7 7 7.3 4 0 1 2 0 0 1 2 SAMONION 12/19/07 33 4-8 .500 0-0 .000 2-2 1.000 0 2 5 7 7 7.3 4 0 1 1 2 0 1 1 SAMONION 12/19/07 14 1-4 .250 0-0 .000 2-2 1.000 0 2 2 0 6.8 1 0 0 1 0 1 0 1 0 1 SAMONION 12/19/07 14 1-4 .250 0-0 .000 2-2 1.000 0 2 2 0 6.8 1 0 0 1 0 1 0 1 0 1 COF CHARLESTON 12/22/07 18 4-10 400 0-0 .000 0-0 .000 0 0 1 0 1 0 1 6 6.1 1 0 0 0 1 0 0 1 0 1 0 1 0 1 0 1 0 1 0	8 9.6 8 9.4 12 9.7 4 9.1 10 9.2
at Clemson 12/1,07 28 4.7 5.71 0.0 0.00 0.2 0.00 2 5 7 7.3 4 0 1 2 0 1 1 vs. Providence 12/2007 3 34 4.8 5.00 0-0 0.000 4-4 1.000 3 3 6 7.1 3 0 0 1 0 0 0 1 0 1 0 1 0 1 0 1 0 1 0	8 9.4 12 9.7 4 9.1 10 9.2
vs. Providence 12607 * 33 4-8 500 0-0 .000 4-4 1,000 3 3 6 7.1 3 0 0 0 2 2 BAYLOR 121907 14 1-4 250 0-0 .000 2-2 1,000 0 2 2 6.6 1 0 0 0 2 LOC IRVINE 122807 * 17 5-7 .714 0-0 .000 0-0 .000 0 1 1 6.6 5 1 0 0 1 1 1 6.6 5 1 0 0 0 .000 0 1 1 6.6 5 0 0 0 .000 0 .000 0 .000 0	12 9.7 4 9.1 10 9.2
BAYLOR 12/1907 14 1-4 250 0-0 .000 2-2 1.000 0 2 2 6.6 1 0 0 0 1 0 1 0 1 0 1 COF CHARLESTON 12/22/07 18 4 4-10 4000 0-0 .000 2-2 1.000 4 2 6 6.5 1 0 2 1 0 1 0 1 UC IRVINE 12/2807 17 57 .714 0-0 .000 0-0 .000 0-0 .000 0 2 4 6 6.1 1 0 0 0 1 0 1 0 1 0 1 0 NON-ASHEVILLE 1/5/08 27 4-10 400 0-0 .000 0-0 .	4 9.1 10 9.2
COF CHARLESTON 122207 * 18 4-10 400 0-0 .000 2-2 1.000 4 2 0 6 6.5 1 0 2 1 0 0 1 UC IRVINE 122807 * 17 5-7 .714 0-0 .000 0-0 .000 0-0 .000 0 1 1 6 6 6.5 1 0 0 2 1 0 0 1 0 1 UC IRVINE 122807 * 17 5-7 .714 0-0 .000 0-0 .000 0-0 .000 0 1 1 6 6 6.1 1 0 0 0 0 0 0 1 1 0 1 0 1 0 1 0 1 0 1	10 9.2
UCIRVINE 122807 * 17 5-7 .714 0-0 .000 0-0 .000 0 0 1 1 6.1 2 0 0 0 0 0 1 UNC-ASHEVILLE 1508 27 4-10 400 0-0 .000 0-0 .000 0 2 4 6 6 6.1 1 0 0 0 0 1 1 1 1 1 1 1 1 TENNESSEE 1/1208 * 10 0-2 .000 0-0 .000 0-0 .000 0 5 3 8 6 2 5 1 1 0 1 0 1 1 1 1 1 1 TENNESSEE 1/1208 * 10 0-2 .000 0-0 .000 0-0 .000 0 0 0 0 0 5 8 1 0 0 0 0 0 0 1 1 1 1 1 1 1 1 TENNESSEE 1/1208 * 10 0-2 .000 0-0 .000 0-0 .000 0-1 0 1 0 1 5.5 0 0 0 0 0 1 1 1 1 1 1 1 1 1 1 1 1 1 1	
UNC-ASHEVILLE 1/5/08 27 4-10 4/00 0-0 .000 0-0 .000 2 4 6 6.1 1 0 0 0 1 0 at Vanderbilt 1/9/08 21 3-7 4/29 0-0 .000 0-0 .000 5 3 8 6.2 5 1 1 1 1 1 1 1 TENNESSEE 1/12/08 10 0-2 .000 0-0 .000 1-2 .500 0 0 0 5.8 1 0 0 0 0 1 1 1 TENNESSEE 1/12/08 10 0-2 .000 0-0 .000 1-2 .500 0 0 0 5.8 1 0 0 0 0 1 1 1 TENNESSEE 1/12/08 14 0-1 .000 0-0 .000 0-0 .000 0 1 0 1 5.5 0 0 0 0 1 1 TENDED 1/12/08 11/12/08 5 0-0 .000 0-0 .000 0-0 .000 0 0 0 0 5.2 0 0 0 1 0 1 5.5 0 0 0 0 1 1 TENDED 1/12/08 11/12/08 5 0-0 .000 0-0 .000 0-0 .000 0 0 0 0 5.2 0 0 0 1 0 0 1 0 0 0 0 0 0 0 0 0 0 0 0	
at Vanderbilt 1/9/08 * 21 3.7 4.29 0.0 .000 0.0 .000 5 3 8 6.2 5 1 1 1 1 1 1 TENNESSEE 1/12/08 * 10 0-2 .000 0-0 .000 1-2 .500 0 0 0 5.8 1 0 0 0 0 0 1 1 4 Arkansas 1/16/08 4 0 1 .000 0-0 .000 1-2 .500 0 0 0 5.2 0 0 0 0 0 0 0 0 1 1 1 1 1 1 1 1 1 1 1	10 9.3
TENNESSEE 1/12/08 * 10 0-2 .000 0-0 .000 1-2 .500 0 0 0 5.8 1 0 0 0 0 0 1 1 at Afriansas 1/16/08 4 0-1 .000 0-0 .000 0-0 .000 0-0 .000 1 0 1 5.8 1 0 0 0 0 0 1 1 c 1 Afriansas 1/16/08 5 0-0 .000 0-0 .000 0-0 .000 0 0 0 0 5.2 0 0 0 1 1 0 1 5.5 1 0 0 0 0 1 0 1 0 1 5.5 1 0 0 0 0 1 0 1 0 1 0 1 0 1 0 1 0 1 0	8 9.2
at Arkansas 1/1608 4 0-1 0.00 0-0 0.00 0-0 0.00 1 0 1 5.5 0 0 0 0 1 1 1 1 1 1 1 1 1 1 1 1 1 1 1	6 8.9
FLORIDA 1/23/08 5 0-0 0.00 0-0 0.00 0-0 0.00 0 0 0 0 5.2 0 0 0 1 0 0 0 1 4 0 0 1 1 0 0 1 1 0 0 1 1 0 0 1 1 0 0 1 1 0 0 1 1 0 0 1 1 0 0 1 1 0 0 1 1 0 0 1 1 0 0 1 1 0 0 1 1 0 0 1 1 0 0 1 1 0 0 1 1 0 0 1 1 0 0 1 1 1 0 0 1 1 1 0 0 1 1 1 0 0 1 1 1 0 0 1	1 8.4
at Kentucky 1/26/08 4 0-1 0.00 0-0 0.00 0-0 0.00 0 0 0 0 4.9 0 0 0 0 0 0 0 0 0 0 1 4.9 0 0 0 0 0 0 0 0 0 0 0 0 0 0 0 0 0 0 0	0 7.9
at Mississippi 2/2/08 2 0-0 .000 0-0 .000 0-0 .000 0 0 0 4-6 0 0 0 0 0 0 0 0 0 0 0 0 0 0 0 0 0 0 0	0 7.4
VANDERIBILT 29108 11 3-4 .750 0-0 .000 0-0 .000 1 2 3 4.6 2 0 0 0 0 0 at Georgia 2/13/08 5 0-0 .000 0-0 .000 0-0 .000 0 0 0 0 4.3 3 0 0 0 0 0 0	0 7.0
at Georgia 2/13/08 5 0-0 .000 0-0 .000 0-0 .000 0 0 0 4.3 3 0 0 0 0 0	0 6.6
	6 6.6
ALABAMA 2/16/08 20 5-7 .714 0-0 .000 0-0 .000 2 6 8 4.5 3 0 0 1 0 1	0 6.3
	10 6.5
at Florida 2/20/08 29 8-14 .571 0-1 .000 0-0 .000 6 5 11 4.8 1 0 0 1 0 1	16 6.9
MISS STATE 2/23/08 29 6-12 .500 0-0 .000 0-0 .000 6 7 13 5.1 2 0 0 2 1 0	12 7.1
LSU 2/27/08 26 2-9 222 0-0 .000 0-0 .000 3 3 6 5.2 2 0 1 0 1 4	4 7.0
at Aubum 3/1/08 * 29 8-10 .800 0-0 .000 2-4 .500 1 6 7 5.2 5 1 0 1 3 1	18 7.4
KENTUCKY 3/5/08 * 34 7-15 .467 0-0 .000 2-2 1.000 5 5 10 5.4 2 0 0 0 1 0	16 7.7
at Tennessee 3/9/08 * 31 6-14 .429 0-0 .000 3-5 .600 4 5 9 5.5 3 0 0 1 1 2	15 8.0
vs. LSU 3/13/08 * 35 8-13 .615 0-0 .000 0-0 .000 1 3 4 5.5 2 0 2 0 0 1	16 8.2
vs. Tennessee 3/14/08 * 28 4-7 .571 0-0 .000 7-9 .778 5 6 11 5.7 2 0 1 0 0 2	15 8.5
Totals 12 615 108-216 .500 0-1 .000 38-61 .623 76 94 170 5.7 59 2 12 18 17 25	254 8.5









									C	ARE	ER S	STAT	ISTI	CS										
Season	GP-GS	Min	Avg	FG	FGA	Pct	3FG	3FGA	Pct	FT	FTA	Pct	Off	Def	Tot	Avg	PF	FO	Ast	TO	Blk	Stl	Pts	Avg
2007-08	30-12	615	20.5	108	216	.500	0	1	.000	38	61	.623	76	94	170	5.7	59	2	12	18	17	25	254	8.5
2008-09	31-29	853	27.5	140	294	.476	2	3	.667	54	118	.458	95	145	240	7.7	81	2	12	43	37	40	336	10.8
Total	61-41	1468	24.1	248	510	.486	2	4	.500	92	179	.514	171	239	410	6.7	140	4	24	61	54	65	590	9.7

									CAR	EEI	SE	c st	ATIS	TIC	5									
Season	GP-GS	Min	Avg	FG	FGA	Pct	3FG	3FGA	Pct	FT	FTA	Pct	Off	Def	Tot	Avg	PF	FO	Ast	TO	Blk	Stl	Pts	Avg
2007-08	15-5	260	17.3	48	96	.500	0	1	.000	8	13	.615	34	42	76	5.1	29	2	2	8	9	12	104	6.9
2008-09	16-15	411	25.7	63	134	.470	1	1	1.000	25	58	.431	37	73	110	6.9	51	2	8	18	12	22	152	9.5
Total	31-20	671	21.6	111	230	.482	1	2	.500	33	71	.464	71	115	186	6.0	80	4	10	26	21	34	256	8.3

THE SCOOP ON HOLMES

MY FAVORITE NBA TEAM

The Lakers

MY MOST MEMORABLE BASKETBALL MOMENT AT CAROLINA

Last year's Florida game at home

MY FAVORITE PLACE ON THE SOUTH CAROLINA CAMPUS

The Russell House

THE TV SHOW I WATCH THE MOST


"Fresh Prince of Bel-Air"


WHO I'D LIKE TO MEET

Kobe Bryant

MY FAVORITE FOOD

Fried chicken





CAREER HIGHS



18 vs. Georgia (2/7/09)

FIELD GOALS

7 vs. Georgia (2/7/09)

FIELD GOAL ATTEMPTS

9, twice, last vs. Georgia (2/7/09)

3-POINT FIELD GOALS

NA

3-POINT FIELD GOAL ATTEMPTS

NA

FREE THROWS

4, three times, last vs. Georgia (2/7/09)

FREE THROW ATTEMPTS

6, three times, last vs. Georgia (2/7/09)

REBOUNDS

12 vs. Kentucky (1/31/09)

ASSISTS

2, twice, last vs. George Mason (11/25/07)

BLOCKS

7 vs. Kentucky (2/25/09)

STEALS

2, three times, last vs. Auburn (1/10/09)

MINUTES PLAYED

33, twice, last vs. Kentucky (2/25/09)

SAM MULDROW

JUNIOR - CENTER

6-9 - 220 - 2 LETTERS - FLORENCE, S.C. - WILSON

2008-09

Saw action in 18 games with 15 starts ... Missed entire non-conference portion of the schedule due to academic issues ... Averaged 5.6 points, 5.3 rebounds, 0.5 steals and a team-best 1.8 blocks in 20.2 minutes per game ... In SEC play, averaged 5.8 points, 5.3 rebounds and 2.0 blocks ... Collected double-digit rebounds twice, including career-high 12 in upset victory over No. 24 Kentucky at Rupp Arena (1/31) ... Posted career-high 18 points, while collecting seven rebounds in victory over Georgia (2/7) ... Helped South Carolina break the team single-game block record with career-high seven blocks in win over Kentucky (2/25) to help sweep the season series against the Wildcats ... Also added eight points and 10 rebounds against UK ... Posted four blocks against Tennessee (3/5) and at Georgia (3/7) ... Scored five points, while collecting six rebounds in NIT contest against Davidson (3/17).

2007-08

Averaged 3.1 points, 3.5 rebounds and 1.4 blocks in 13.9 minutes per game ... In SEC play, averaged 2.4 points with 2.7 rebounds and 1.2 blocks in 12.0 minutes per contest ... Played in 31 games, starting 10 ... Tallied at least four blocks in four games, including six vs. Tennessee ... Scored 12 points vs. Baylor, adding one block and two rebounds ... Tallied eight points and collected six rebounds at Vanderbilt ... Started and played 24 minutes in loss to Florida, collecting six points with six rebounds ... Played 11 minutes with four points, two blocks and two rebounds vs. LSU ... In 10 minutes of work at Auburn, pulled down three rebounds and hit two key free throws to help seal the win in the last minute ... Played 18 minutes, scoring six points with six rebounds in loss to Kentucky ... Blocked two shots in 10 minutes, scoring two points with one rebound in loss at Tennessee.

HIGH SCHOOL

Cousin of former Gamecock and All-SEC player Carlos Powell ... Had perfect attendance at Wilson High School and was on the Honor Roll ... Averaged 19 points, 13 rebounds, four blocks and three assists per game as a senior under head coach Bob Wilson ... Ranked as one of the top 150 players in the nation by both Rivals.com and Scout. com ... Florence Morning News Player of the Year ... All-State ... Statewide Player of the Year ... Was named his team's MVP and won the Coaches Award ... Runner-up for Gatorade Player of the Year Award in the state ... Averaged 23 points, 15 rebounds, 6.5 blocks and two assists as a junior ... Played for the US National Team in the Albert Schweitzer Games in Germany and he averaged double figures ... Was on the Beach Ball Select team, playing under head coach Tommy Johnson for three years.


PERSONAL


Son of Lisa Backus ... Has a brother, Brandon Jones ... Major is sociology.




2008-09																					
Opponent	Date	GS	Min	FG-FGA	Pct	3FG-FGA	Pct	FT-FTA	Pct	Off	Def	Tot	Avg	PF	FO	Α	TO	Blk	Stl	Pts	Avg
AUBURN	01/10/09		10	0-1	.000	0-0	.000	0-0	.000	0	1	1	1.0	3	0	0	0	0	2	0	0.0
at LSU	01/14/09		15	1-2	.500	0-0	.000	0-0	.000	- 1	1	2	1.5	5	1	0	0	2	1	2	1.0
at Tennessee	01/17/09		14	0-0	.000	0-0	.000	3-4	.750	0	2	2	1.7	2	0	1	0	2	0	3	1.7
FLORIDA	1/21/09	*	18	2-4	.500	0-0	.000	4-6	.667	2	4	6	2.8	2	0	0	0	3	1	8	3.3
MISSISSIPPI	1/24/08	*	17	4-4	1.000	0-0	.000	1-3	.333	2	1	3	2.8	-1	0	0	1	0	0	9	4.4
VANDERBILT	1/28/09	*	20	3-4	.750	0-0	.000	2-6	.333	3	4	7	3.5	4	0	0	1	2	0	8	5.0
at Kentucky	01/31/09	*	26	3-9	.333	0-0	.000	0-2	.000	8	4	12	4.7	3	0	0	1	1	0	6	5.1
at Florida	2/3/09	*	20	3-4	.750	0-0	.000	0-2	.000	3	5	8	5.1	4	0	0	0	2	0	6	5.3
GEORGIA	2/7/09	*	27	7-9	.778	0-0	.000	4-6	.667	5	2	7	5.3	2	0	0	2	0	0	18	6.7
at Alabama	02/14/08	*	22	1-2	.500	0-0	.000	1-2	.500	3	2	5	5.3	2	0	1	1	1	0	3	6.3
at Mississippi State	02-18-09	*	20	3-6	.500	0-0	.000	0-2	.000	4	4	8	5.5	4	0	0	1	2	0	6	6.3
ARKANSAS	2/21/09	*	23	2-3	.667	0-0	.000	3-3	1.000	1	2	3	5.3	5	1	0	0	2	1	7	6.3
KENTUCKY	2/25/09	*	33	4-5	.800	0-0	.000	0-0	.000	4	6	10	5.7	3	0	0	0	7	0	8	6.5
at Vanderbilt	02/28/09	*	13	0-0	.000	0-0	.000	0-0	.000	0	1	1	5.4	5	1	0	1	0	0	0	6.0
TENNESSEE	03/05/09	*	25	2-3	.667	0-0	.000	2-2	1.000	1	3	4	5.3	4	0	0	1	4	1	6	6.0
at Georgia	03/07/09	*	23	1-7	.143	0-0	.000	0-0	.000	1	4	5	5.3	4	0	0	0	4	1	2	5.8
vs Mississippi State	03/13/09	*	20	2-5	.400	0-0	.000	0-0	.000	3	2	5	5.2	2	0	0	0	0	1	4	5.6
DAVIDSON	03/17/09	*	18	1-1	1.000	0-0	.000	3-6	.500	0	6	6	5.3	3	0	0	1	1	1	5	5.6
Totals		15	364	39-69	.565	0-0	.000	23-44	.523	41	54	95	5.3	58	3	2	10	33	9	101	5.6

2007-08																					
Opponent	Date	GS	Min	FG-FGA		3FG-FGA	Pct	FT-FTA	Pct	Off	Def	_	Avg		_	_	TO	_			Avg
SCSU	11/9/07		20	2-3	.667	0-0	.000	1-1	1.0	3	6	9	9.0	2	0	2	1	4	2	5	5.0
THE CITADEL	11/12/07	*	20	2-5	.400	0-0	.000	4-4	1.0	3	4	7	8.0	-1	0	0	0	1	1	8	6.5
SO. CALIFORNIA	11/17/07		17	0-4	.000	0-0	.000	2-2	1.0	2	5	7	7.7	-1	0	1	0	2	0	2	5.0
vs. Penn State	11/22/07		8	0-0	.000	0-0	.000	0-0	.000	0	3	3	6.5	3	0	0	1	0	0	0	3.8
vs. NC State	11/23/07	*	13	2-3	.667	0-0	.000	0-0	.000	2	3	5	6.2	3	0	0	0	0	0	4	3.8
vs. George Mason	11/25/07	*	33	4-7	.571	0-0	.000	0-0	.000	3	4	7	6.3	2	0	2	2	1	0	8	4.5
CAMPBELL	11/28/07	*	21	0-1	.000	0-0	.000	0-0	.000	-1	3	4	6.0	-1	0	0	0	5	1	0	3.9
at Clemson	12/1/07	*	28	1-3	.333	0-0	.000	2-3	.667	0	7	7	6.1	-1	0	1	0	4	0	4	3.9
vs. Providence	12/6/07		8	0-1	.000	0-0	.000	2-2	1.000	-1	1	2	5.7	-1	0	0	2	0	0	2	3.7
BAYLOR	12/19/07	*	15	5-6	.833	0-0	.000	2-2	1.000	0	2	2	5.3	2	0	0	0	1	0	12	4.5
C.OF CHARLESTO	N 12/22/07		6	1-2	.500	0-0	.000	0-0	.000	0	1	1	4.9	0	0	0	0	2	0	2	4.3
UC IRVINE	12/28/07		15	2-3	.667	0-0	.000	0-0	.000	-1	4	5	4.9	4	0	0	0	1	0	4	4.3
RADFORD	1/2/08	*	16	2-2	1.000	0-0	.000	0-0	.000	0	2	2	4.7	2	0	0	2	1	0	4	4.2
UNC-ASHEVILLE	1/5/08	*	17	2-6	.333	0-0	.000	0-0	.000	2	3	5	4.7	1	0	0	0	1	0	4	4.2
at Vanderbilt	1/9/08		19	4-5	.800	0-0	.000	0-0	.000	4	2	6	4.8	1	0	0	1	1	0	8	4.5
TENNESSEE	1/12/08		22	1-2	.500	0-0	.000	0-0	.000	0	4	4	4.8	1	0	0	1	6	2	2	4.3
at Arkansas	1/16/08		18	1-3	.333	0-0	.000	0-0	.000	2	2	4	4.7	4	0	1	1	2	1	2	4.2
FLORIDA	1/23/08	*	24	3-5	.600	0-0	.000	0-1	.000	2	4	6	4.8	0	0	1	0	1	1	6	4.3
at Kentucky	1/26/08		15	1-1	1.000	0-0	.000	0-0	.000	1	2	3	4.7	4	0	0	1	2	1	2	4.2
GEORGIA	1/30/08		10	1-2	.500	0-0	.000	0-0	.000	1	0	1	4.5	1	0	0	1	1	0	2	4.1
at Mississippi	2/2/08		11	0-3	.000	0-0	.000	0-0	.000	1	3	4	4.5	2	0	0	2	0	0	0	3.9
VANDERBILT	2/9/08		5	0-1	.000	0-0	.000	0-0	.000	0	1	1	4.3	2	0	0	0	0	0	0	3.7
at Georgia	2/13/08		5	0-1	.000	0-0	.000	0-0	.000	0	0	0	4.1	0	0	0	0	0	0	0	3.5
ALABAMA	2/16/08		1	0-0	.000	0-0	.000	0-0	.000	0	0	0	4.0	0	0	0	0	0	0	0	3.4
at Florida	2/20/08		1	0-0	.000	0-0	.000	0-0	.000	0	0	0	3.8	2	0	0	0	0	0	0	3.2
LSU	2/27/08		11	2-5	.400	0-0	.000	0-0	.000	0	2	2	3.7	2	0	0	1	2	0	4	3.3
at Aubum	3/1/08		10	0-0	.000	0-0	.000	2-2	1.000	1	2	3	3.7	1	0	0	2	0	0	2	3.2
KENTUCKY	3/5/08		18	3-5	.600	0-0	.000	0-0	.000	2	4	6	3.8	3	0	0	0	1	0	6	3.3
at Tennessee	3/9/08		10	1-3	.333	0-0	.000	0-2	.000	1	0	1	3.7	0	0	0	0	2	0	2	3.3
vs. LSU	3/13/08		7	0-0	.000	0-0	.000	0-0	.000	1	1	2	3.6	0	0	0	0	1	0	0	3.2
vs. Tennessee	3/14/08		7	1-3	.333	0-0	.000	0-0	.000	0	1	1	3.5	1	0	0	0	0	0	2	3.1
Totals	Jr 1-1700	10	431	41-85	.482	0-0	.000	15-19	.789	34	76	110	3.5	48	0	8	18	42	9	97	3.1
iouio		.0	-01	71-00	102	00	.000	10-13		37	, 0	.10	0.0	-70	,	,	.0	-12	9	٠,	J. I









									C	ARE	ER S	STAT	ISTI	CS										
Season	GP-GS	Min	Avg	FG	FGA	Pct	3FG	3FGA	Pct	FT	FTA	Pct	Off	Def	Tot	Avg	PF	FO	Ast	TO	Blk	Stl	Pts	Avg
2007-08	31-10	431	13.9	41	85	.482	0	0	.000	15	19	.789	34	76	110	3.5	48	0	8	18	42	9	97	3.1
2008-09	18-15	364	20.2	39	69	.565	0	0	.000	23	44	.523	41	54	95	5.3	58	3	2	10	33	9	101	5.6
Total	49-25	795	16.2	80	154	.519	0	0	.000	38	63	.603	75	130	205	4.2	106	3	10	28	75	18	198	4.0

									CAR	EER	SE	C ST	ATIS	TIC	5									
Season	GP-GS	Min	Avg	FG	FGA	Pct	3FG	3FGA	Pct	FT	FTA	Pct	Off	Def	Tot	Avg	PF	FO	Ast	TO	Blk	Stl	Pts	Avg
2007-08	15-1	180	12.0	17	36	.472	0	0	.000	2	5	.400	15	26	41	2.7	23	0	2	10	18	5	36	2.4
2008-09	16-13	326	20.4	36	63	.571	0	0	.000	20	38	.526	38	46	84	5.3	53	3	2	9	32	7	92	5.8
Total	31-14	506	16.3	53	99	.535	0	0	.000	22	43	.512	53	72	125	4.0	76	3	4	19	50	12	128	4.1

THE SCOOP ON MULDROW

MY FAVORITE NBA PLAYER

Kevin Garnett

MY MOST MEMORABLE BASKETBALL MOMENT AT CAROLINA

Our trip to Europe before last season

MY FAVORITE ATHLETE TO WATCH IN ANOTHER SPORT

Tiger Woods

MY FAVORITE PLACE ON THE SOUTH CAROLINA CAMPUS

The locker room

THE TV SHOW I WATCH THE MOST

"The Game"


WHO I'D LIKE TO MEET

Beyonce

MY FAVORITE FOOD

Shrimp





CAREER HIGHS



20 vs. Campbell (11/28/07)

FIELD GOALS

7 vs. Campbell (11/28/07)

FIELD GOAL ATTEMPTS

17 vs. Campbell (11/28/07)

3-POINT FIELD GOALS

6 vs. Campbell (11/28/07)

3-POINT FIELD GOAL ATTEMPTS

8, twice, last vs. Vanderbilt (2/28/09)

FREE THROWS

6 vs. Lipscomb (11/19/06)

FREE THROW ATTEMPTS

8 vs. Lipscomb (11/19/06)

REBOUNDS

9 vs. Southern California (11/16/06)

ASSISTS

6 vs. Presbyterian (12/23/08)

BLOCKS

1, 11 times, last vs. Mississippi (1/24/09)

STEALS

3 vs. South Carolina State (11/10/06)

MINUTES PLAYED

38 vs. Baylor (1/2/09)

BRANDIS RALEY-ROSS

SENIOR - GUARD

6-2 · 194 · 3 LETTERS · GASTONIA, N.C. · GASTON DAY SCHOOL

2008-09

SEC Sixth Man of the Year

Saw action in 24 contests, with seven starts ... Missed six games with injury to left knee ... Averaged 7.0 points, 2.6 rebounds, 1.6 assists and 0.6 steals in 24.6 minutes per game ... In SEC play, contributed 6.9 points and 1.9 rebounds per game ... Scored double figures eight times, including season-high 15 points in loss at Vanderbilt (2/28) ... Injured in season opener versus Jacksonville State (11/14) ... Dished career-high six asissts in win over Presbyterian (12/23) ... Posted 10 points, while adding seven rebounds in upset win over No. 19/20 Baylor (1/2) on the road ... Followed with 14 points in final non-conference matchup against Wofford (1/5) ... Posted 12 points and two asissts in win over Vanderbilt (1/28) ... Tallied double digits in consecutive games, first in a 13-point effort in victory at Alabama (2/14), followed by an 11-point performance in loss at Mississippi State (2/18) ... Tallied 10 points against Tennessee (3/5) ... Scored five points, while collecting three rebounds and one assist in NIT contest against Davidson.

2007-08

Averaged 6.0 points, 2.0 rebounds, 0.9 assists in 18.6 minutes per game in 30 games ... Hit 6-of-7 3's vs. Campbell, scoring career-high 20 points ... Played 11 minutes, scoring four points with two rebounds and one steal in win at Arkansas ... Scored 10 points with three rebounds vs. Mississippi State ... Scored eight points in loss to Kentucky ... Scored nine points (4-of-4 from the field) in SEC Tourney loss to No. 4 Tennessee.

2006-07

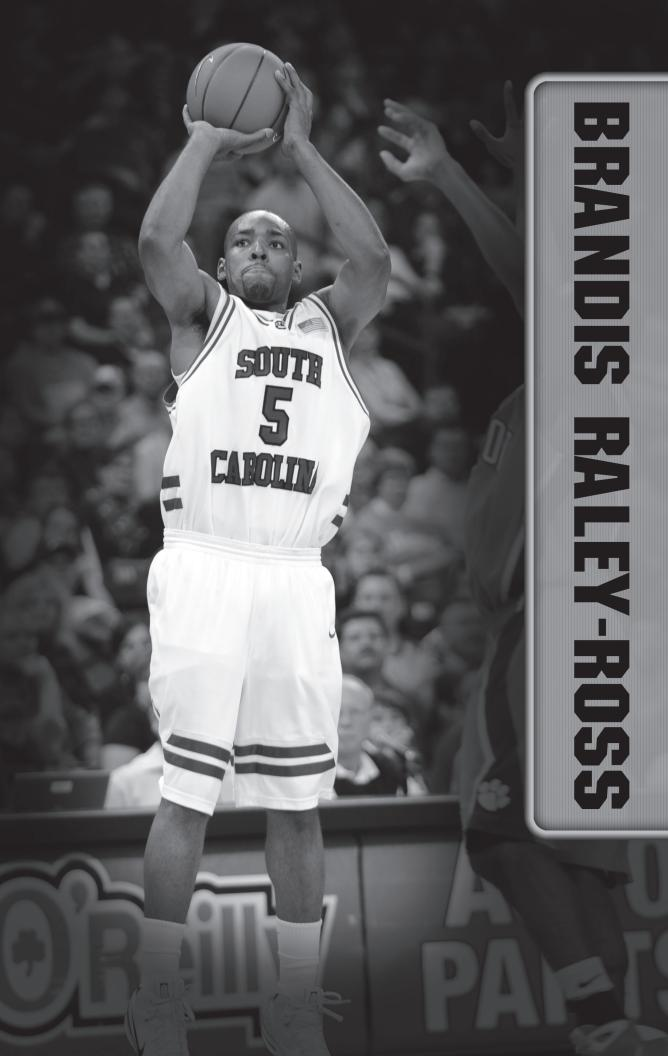
Averaged 5.9 points, 2.9 rebounds, 1.0 assist and 0.6 steals in 22.9 minutes per game ... Named SEC Freshman of the Week twice (Nov. 18 and Dec. 11) ... Started 13 games ... Scored nine points in 32 minutes in OT loss to Vanderbilt ... Grabbed eight rebounds in win over Ole Miss ... Scored all 11 points in first half to aid USC at Baylor (3-of-6 from 3-point range), adding four rebounds and two assists in 32 minutes ... Scored nine points with four rebounds, two assists, and one steal in win over College of Charleston ... Started vs. Clemson, scoring 10 points with five rebounds and one steal in 32 minutes ... Shined in win over Lipscomb, scoring 17 points in second straight game (4-of-7, including 3-of-5 from 3-point range), was 6-of-8 from charity stripe, adding three rebounds and two assists in 34 minutes.

HIGH SCHOOL

Chose South Carolina over Notre Dame, West Virginia and Boston College ... A four-year letterman, averaged 29 points, seven rebounds and six assists per game his senior season... 28 points, four rebounds and three assists per game his junior year and 19 points, eight rebounds, four assists per contest his sophomore year... Named the Gastonia County Player of the Year twice ... Athletic awards include being named all-state twice and all-conference three times ... Was also a McDonald's All-American nominee... Team won the Basil Bahamas Tournament in 2005.

PERSONAL

Son of Barbara Raley and Robert Ross ... Major is sociology.



2008-09																						
Opponent	Date	GS	Min	FG-FGA	Pct	3FG-FGA	Pct	FT-FTA	Pct	Off	Def	Tot	Avg	PF	FO	Α	TO	Blk	Stl	Pts	Avg	
JACKSONVILLE ST.	11/14/08	*	13	2-6	.333	1-2	.500	0-0	.000	0	2	2	2.0	0	0	2	0	0	1	5	5.0	Τ
NC CENTRAL	12/16/08		13	1-5	.200	0-2	.000	0-0	.000	0	2	2	2.0	3	0	1	1	0	0	2	3.5	
THE CITADEL	12/20/08		28	4-7	.571	0-1	.000	4-4	1.000	3	2	5	3.0	2	0	4	2	0	2	12	6.3	
PRESBYTERIAN	12/23/08		29	4-9	.444	0-2	.000	0-0	.000	4	4	8	4.3	1	0	6	2	0	1	8	6.8	
CLEMSON	12/30/08	1	36	1-4	.250	0-1	.000	1-3	.333	- 1	2	3	4.0	5	1	0	2	0	0	3	6.0	
at Baylor	01/02/09	*	38	3-6	.500	2-3	.667	2-4	.500	2	5	7	4.5	1	0	2	2	0	1	10	6.7	
WOFFORD	01/05/09		29	4-6	.667	2-3	.667	4-4	1.000	-1	-1	2	4.1	3	0	1	-1	0	0	14	7.7	
AUBURN	01/10/09		32	4-6	.667	0-2	.000	0-0	.000	0	4	4	4.1	3	0	1	6	1	2	8	7.8	
at LSU	01/14/09		24	1-3	.333	0-1	.000	0-1	.000	0	0	0	3.7	1	0	1	2	0	0	2	7.1	
at Tennessee	01/17/09	*	31	1-7	.143	1-4	.250	0-0	.000	1	0	1	3.4	2	0	2	2	0	0	3	6.7	
FLORIDA	1/21/09		16	1-4	.250	0-2	.000	0-0	.000	1	0	1	3.2	2	0	1	1	0	0	2	6.3	
MISSISSIPPI	1/24/08		27	3-7	.429	1-4	.250	0-1	.000	3	1	4	3.3	3	0	2	1	1	0	7	6.3	
VANDERBILT	1/28/09		20	2-4	.500	2-3	.667	6-8	.750	0	1	1	3.1	2	0	2	0	1	2	12	6.8	
at Kentucky	01/31/09		26	0-6	.000	0-3	.000	1-2	.500	0	1	1	2.9	2	0	2	0	0	2	1	6.4	
at Florida	2/3/09		26	2-5	.400	0-2	.000	0-0	.000	-1	1	2	2.9	4	0	3	-1	0	0	4	6.2	
GEORGIA	2/7/09		18	1-3	.333	0-1	.000	1-2	.500	0	3	3	2.9	3	0	2	2	0	0	3	6.0	
at Alabama	02/14/08		21	5-8	.625	2-4	.500	1-1	1.000	-1	-1	2	2.8	-1	0	0	-1	0	0	13	6.4	
at Mississippi State	02-18-09		22	3-6	.500	1-4	.250	4-4	1.000	0	3	3	2.8	-1	0	0	0	0	0	11	6.7	
ARKANSAS	2/21/09		24	2-5	.400	1-4	.250	0-0	.000	0	0	0	2.7	1	0	2	3	0	0	5	6.6	
KENTUCKY	2/25/09		23	3-6	.500	2-5	.400	0-2	.000	0	1	1	2.6	1	0	1	3	0	2	8	6.7	
at Vanderbilt	02/28/09		27	6-13	.462	3-8	.375	0-0	.000	2	1	3	2.6	3	0	1	-1	0	0	15	7.0	
TENNESSEE	03/05/09		26	4-7	.571	2-3	.667	0-0	.000	0	3	3	2.6	0	0	1	1	0	0	10	7.2	
vs Mississippi State	03/13/09		20	2-5	.400	1-3	.333	0-0	.000	0	1	1	2.6	4	0	0	1	0	1	5	7.1	
DAVIDSON	03/17/09		21	2-8	.250	1-3	.333	0-2	.000	0	3	3	2.6	4	0	1	0	0	0	5	7.0	
Totals		7	590	61-146	.418	22-70	.314	24-38	.632	20	42	62	2.6	52	1	38	35	3	14	168	7.0	

2007-08																						
Opponent	Date	GS	Min	FG-FGA		3FG-FGA	Pct	FT-FTA	Pct	Off	Def	Tot	Avg		F0	Α	TO	Blk	Stl	Pts	Avg	
SCSU	11/9/07	*	22	3-7	.429	0-2	.000	1-2	.500	1	4	5	5.0	3	0	2	1	0	0	7	7.0	•
THE CITADEL	11/12/07	*	21	5-8	.625	2-3	.667	1-2	.500	- 1	3	4	4.5	2	0	0	1	0	2	13	10.0	
SO. CALIFORNIA	11/17/07		28	5-6	.833	4-5	.800	4-5	.800	0	4	4	4.3	2	0	2	0	1	0	18	12.7	
vs. Penn State	11/22/07	*	17	1-2	.500	1-1	1.000	0-0	.000	0	0	0	3.3	4	0	1	1	0	0	3	10.3	
vs. NC State	11/23/07	*	30	3-8	.375	2-4	.500	0-0	.000	2	2	4	3.4	0	0	2	0	0	0	8	9.8	
vs. George Mason	11/25/07	*	23	1-4	.250	1-1	1.000	0-0	.000	-1	-1-	2	3.2	-1	0	1	2	0	1	3	8.7	
CAMPBELL	11/28/07		18	7-8	.875	6-7	.857	0-0	.000	-1	1_	2	3.0	2	0	2	1	0	0	20	10.3	
at Clemson	12/1/07		28	4-7	.571	3-5	.600	0-0	.000	2	2	4	3.1	2	0	0	2	1	0	11	10.4	
vs. Providence	12/6/07		28	3-4	.750	3-3	1.000	1-2	.500	0	1	1	2.9	1	0	2	1	0	0	10	10.3	
BAYLOR	12/19/07	*	34	5-10	.500	4-7	.571	4-4	1.000	0	3	3	2.9	4	0	0	3	0	0	18	11.1	
C.OF CHARLESTO	N12/22/07	*	37	6-10	.600	46	.667	0-0	.000	- 1	4	5	3.1	0	0	0	1	1	0	16	11.5	
UC IRVINE	12/28/07	*	31	0-4	.000	02	.000	0-2	.000	0	4	4	3.2	0	0	3	2	1	1	0	10.6	
at Vanderbilt	1/9/08		9	0-1	.000	0-0	.000	0-0	.000	-1	1	2	3.1	0	0	0	1	0	0	0	9.8	
TENNESSEE	1/12/08		17	0-4	.000	0-2	.000	0-0	.000	-1	0	1	2.9	-1	0	0	-1	0	1	0	9.1	
at Arkansas	1/16/08		11	2-3	.667	0-0	.000	0-0	.000	-1	1	2	2.9	1	0	1	0	0	1	4	8.7	
FLORIDA	1/23/08		15	0-1	.000	0-1	.000	0-0	.000	0	1	1	2.8	2	0	0	0	0	0	0	8.2	
at Kentucky	1/26/08		8	0-1	.000	0-0	.000	0-0	.000	1	0	1	2.6	0	0	0	0	0	0	0	7.7	
GEORGIA	1/30/08		13	0-1	.000	0-1	.000	0-0	.000	0	1	1	2.6	2	0	1	0	0	0	0	7.3	
at Mississippi	2/2/08		13	3-4	.750	2-2	1.000	0-1	.000	0	0	0	2.4	1	0	1	0	0	1	8	7.3	
VANDERBILT	2/9/08		8	1-2	.500	0-1	.000	0-0	.000	- 1	1	2	2.4	0	0	1	2	0	0	2	7.1	
at Georgia	2/13/08		19	2-5	.400	0-3	.0000	1-1	1.000	0	2	2	2.4	2	0	2	0	1	0	5	7.0	
ALABAMA	2/16/08		28	2-5	.400	1-3	.333	0-0	.000	0	1	1	2.3	1	0	1	0	0	2	5	6.9	
at Florida	2/20/08		8	0-1	.000	0-0	.000	0-0	.000	0	0	0	2.2	-1	0	2	-1	0	0	0	6.6	
MISS STATE	2/23/08		21	3-6	.500	2-5	.400	2-3	.667	-1	1	3	2.3	0	0	1	0	0	0	10	6.7	
LSU	2/27/08	*	18	0-4	.000	0-1	.000	0-0	.000	0	2	2	2.2	0	0	0	1	0	0	0	6.4	
at Aubum	3/1/08		7	0-2	.000	0-2	.000	2-2	1.000	0	1	1	2.2	0	0	0	0	0	0	2	6.3	
KENTUCKY	3/5/08		21	3-7	.429	1-4	.250	1-2	.500	0	0	0	2.1	1	0	0	0	0	0	8	6.3	
at Tennessee	3/9/08		6	0-0	.000	0-0	.000	0-2	.000	0	0	0	2.0	2	0	0	0	0	0	0	6.1	
vs. LSU	3/13/08		0	0-0	.000	0-0	.000	0-0	.000	1	0	1	2.0	0	0	0	1	0	0	0	5.9	
vs. Tennessee	3/14/08		19	4-4	1.000	1-1	1.000	0-1	.000	0	1	1	2.0	4	0	2	1	0	0	9	6.0	
Totals		10	558	63-129	.488	37-72	.514	17-27	.630	16	43	59	2.0	39	0	27	23	5	9	180	6.0	

2006-07		-												-		-	-	-	-	-	
Opponent	Date	GS		FG-FGA		3FG-FGA	Pct	FT-FTA	Pct	Off	Def		Avg							Pts	Avg
SCSU	11/10/06		22	1-6	.167	0-1	.000	5-7	.714	4	3	7	7.0	2	0	0	2	0	3	7	7.0
at UC Irvine	11/14/06		28	5-11	.455	0-1	.000	4-5	.800	2	2	4	5.5	5	1	1	1	0	1	14	10.5
at USC	11/16/06		36	5-17	.294	3-8	.375	4-4	1.000	1	8	9	6.7	4	0	2	1	0	0	17	12.7
LIPSCOMB	11/19/06		34	4-7	.571	3-5	.600	6-8	.750	1	2	3	5.8	3	0	2	1	0	0	17	13.8
at The Citadel	11/27/06	*	30	3-5	.600	2-3	.667	0-0	.000	- 1	0	1	4.8	2	0	2	1	0	0	8	12.6
CLEMSON	12/2//06	*	32	4-10	.400	0-3	.000	2-2	1.000	-1	4	5	4.8	2	0	1	-1	0	1	10	12.2
C.OF CHARLESTO		*	32	4-10	.400	1-2	.500	0-0	.000	2	2	4	4.7	2	0	2	1	0	1	9	11.7
at Baylor	12-09-06	*	32	4-8	.500	3-6	.500	0-1	.000	_1	3	4	4.6	2	0	2	1	0	0	11	11.6
PRINCETON	12/20/06		10	0-0	.000	0-0	.000	0-0	.000	1	1	2	4.3	1	0	1	0	0	0	0	10.3
UNCA	12/28/06		28	1-4	.250	1-4	.250	0-0	.000	2	3	5	4.4	2	0	0	2	1	1	3	9.6
JACKSONVILLE	12/29/06		28	3-5	.600	0-1	.000	0-0	.000	0	1	1	4.1	4	0	0	1	0	2	6	9.3
W. CAROLINA	1/3/07		29	5-8	.625	4-6	.667	4-7	.571	0	3	3	4.0	1	0	1	4	0	0	18	10.0
KANSAS	1/7/07		8	0-1	.000	0-1	.000	0-0	.000	0	0	0	3.7	0	0	0	2	0	0	0	9.2
at Georgia	01/10/07		17	1-2	.500	0-0	.000	3-4	.750	0	0	0	3.4	-1	0	1	1	0	0	5	8.9
FLORIDA	1/13/07	*	7	0-2	.000	0-0	.000	0-0	.000	0	0	0	3.2	-1	0	0	0	0	0	0	8.3
KENTUCKY	1/16/07	*	32	1-7	.143	1-5	.200	1-2	.500	0	1	1	3.1	-1	0	2	0	1	0	4	8.1
at Tennessee	01/20/07		31	0-4	.000	0-2	.000	0-0	.000	1	2	3	3.1	5	1	3	2	1	0	0	7.6
ARKANSAS	1/24/07		8	0-1	.000	0-1	.000	0-0	.000	0	0	0	2.9	2	0	0	0	0	0	0	7.2
at Mississippi State	01-27-07		2	0-1	.000	0-0	.000	0-0	.000	0	0	0	2.7	0	0	0	0	0	0	0	6.8
AUBURN	1/31/07		0	0-1	.000	0-1	.000	0-0	.000	0	0	0	2.6	0	0	0	0	0	0	0	6.5
at Alabama	02/03/07		21	1-2	.500	1-2	.500	0-0	.000	0	1	1	2.5	3	0	2	2	0	0	3	6.3
at Kentucky	02/07/07		14	1-3	.333	0-1	.000	0-0	.000	0	0	0	2.4	3	0	0	0	0	2	2	6.1
GEORGIA	2/10/07		19	0-7	.000	0-3	.000	0-0	.000	2	2	4	2.5	-1	0	1	1	0	1	0	5.8
at Vanderbilt	2/14/07	*	26	1-11	.091	1-6	.167	0-0	.000	0	3	3	2.5	2	0	2	2	0	0	3	5.7
TENNESSEE	2/17/07	*	27	5-8	.625	2-3	.667	0-0	.000	- 1	6	7	2.7	0	0	0	1	0	1	12	6.0
at Florida	02/21/07	*	25	2-7	.286	0-1	.000	3-3	1.000	0	0	0	2.6	Ó	0	0	0	1	0	7	6.0
OLE MISS	2/24/07	*	27	1-6	.167	0-3	.000	0-0	.000	1	7	8	2.8	2	0	1	1	0	2	2	5.9
VANDERBILT	2/28/07	*	32	3-6	.500	3-6	.500	0-0	.000	1	5	6	2.9	3	0	1	2	0	0	9	6.0
at LSU	03/03/07	*	32	3-8	.375	1-4	.250	0-0	.000	1	2	3	2.9	5	1	2	0	0	2	7	6.0
vs Arkansas	03/07/07	*	19	0-5	.000	0-4	.000	2-2	1.000	1	1	2	2.9	1	0	0	1	0	0	2	5.9
Totals	22.31701	13	688	58-173	.335	26-83	.313	34-45	.756	24	62	86	2.9	60	3	29	31	-	-	176	5.9
						00			50		Ţ	50		30	1		Ξ.	1	-1		









									C	ARE	ER S	STAT	ISTI	CS										
Season	GP-GS	Min	Avg	FG	FGA	Pct	3FG	3FGA	Pct	FT	FTA	Pct	Off	Def	Tot	Avg	PF	FO	Ast	TO	Blk	StI	Pts	Avg
2006-07	30-13	688	22.9	58	173	.335	26	83	.313	34	45	.756	24	62	86	2.9	60	3	29	31	4	17	176	5.9
2007-08	30-10	558	18.6	63	129	.488	37	72	.514	17	27	.630	16	43	59	2.0	39	0	27	23	5	9	180	6.0
2008-09	24-7	590	24.6	61	146	.418	22	70	.314	24	38	.632	20	42	62	2.6	52	1	38	35	3	14	168	7.0
Total	84-30	1836	21.9	182	448	.406	85	225	.377	75	110	.682	60	147	207	2.5	151	4	94	89	12	40	524	6.2

									CAR	खाः	SE	c st	ATIS	TICS	3									
Season	GP-GS	Min	Avg	FG	FGA	Pct	3FG	3FGA	Pct	FT	FTA	Pct	Off	Def	Tot	Avg	PF	FO	Ast	TO	Blk	StI	Pts	Avg
2006-07	16-8	320	20.0	19	76	.250	9	38	.237	7	9	.778	7	29	36	2.3	29	2	15	12	3	8	54	3.4
2007-08	16-1	222	13.9	16	47	.340	6	25	.240	6	11	.545	6	13	19	1.2	14	0	10	6	1	5	44	2.8
2008-09	15-3	363	24.2	38	90	.422	15	50	.300	13	21	.619	9	20	29	1.9	29	0	21	24	3	8	104	6.9
Total	47-12	905	19.3	73	213	.343	30	113	.265	26	41	.634	22	62	84	1.8	72	2	46	42	7	21	202	4.3

THE SCOOP ON RALEY-ROSS



MY FAVORITE NBA PLAYER

Michael Jordan and Kobe Bryant

MY MOST MEMORABLE BASKETBALL MOMENT AT CAROLINA

My game-winning block against Baylor last season

MY FAVORITE ATHLETE TO WATCH IN ANOTHER SPORT

Adrian Peterson of the Minnesota Vikings

THE TV SHOW I WATCH THE MOST

"SportsCenter"


WHO I'D LIKE TO MEET

Martin Luther King Jr.

MY FAVORITE FOOD

Fried fish





CAREER HIGHS

POINTS

10, twice, last vs. Wofford (1/5/09)

FIELD GOALS

5 vs. Jacksonville State (11/14/08)

FIELD GOAL ATTEMPTS

6 vs. Winthrop (11/16/08)

3-POINT FIELD GOALS

NA

3-POINT FIELD GOAL ATTEMPTS

NA

FREE THROWS

4, twice, last vs. Wofford (1/5/09)

FREE THROW ATTEMPTS

7 vs. Gardner-Webb (11/25/08)

REBOUNDS

12 vs. NC Central (12/16/08)

ASSISTS

3 vs. NC Central (12/16/08)

BLOCKS

3, twice, last vs. Mississippi State (3/13/09)

STEALS

3 vs. Vanderbilt (1/28/09)

MINUTES PLAYED

26 vs. NC Central (12/16/08)

AUSTIN STEED

JUNIOR - FORWARD

6-8 - 235 - 2 LETTERS - HEPHZIBAH, GA. - BUTLER

2008-09

Saw action in all 31 games, including two starts ... Averaged 3.9 points, 3.6 rebounds and 1.0 blocks in 14.5 minutes per game ... Tallied career-high 10 points twice, first in season opener against Jacksonville State (11/14) and in win against Wofford (1/5) ... Collected a career-high 12 rebounds and played career-high 26 minutes in win over NC Central (12/16) ... Made first career start against The Citadel (12/20) ... Also started in win over Auburn (1/10), contributing an SEC-season high nine points, while collecting five rebounds.

2007-08

Averaged 2.0 points, 2.0 rebounds and 0.3 steals in 4.8 minutes per game, playing in six games ... Career-high four points vs. South Carolina State and The Citadel ... Had at least two rebounds in each of the four games he played ... Played a career-high 10 minutes in win over The Citadel ... Scored two points with two rebounds, an assist and a steal in loss to Tennessee.

PREP SCHOOL

Chose South Carolina over offers from Georgia and Tennessee ... Came to Carolina after attending Fork Union Military Academy for a year where he played for Fletcher Arritt and scored 12 points and added 7.5 rebounds per game during the year.


HIGH SCHOOL

Played for the South Carolina Hoopsters AAU team in Columbia, S.C., for two years under Zach Norris ... Averaged 19 points, seven rebounds and five assists as a senior at Butler High School in Augusta, Ga. ... Was named all-state, all-region and all-conference as well as the GACA player of the year... Averaged 12 points, five rebounds and three assists per game as a junior, and 12 points, five rebounds, and two assists per contest as a sophomore... Team MVP as a senior and a sophomore.


PERSONAL

Son of Marily and Donnie Shavers ... Major is retail.


AUSTIN STEED




2008-09																						
Opponent	Date	GS	Min	FG-FGA	Pct	3FG-FGA	Pct	FT-FTA	Pct	Off	Def	Tot	Avq	PF	FO	Α	TO	Blk	Stl	Pts	Avg	
JACKSONVILLE ST.	11/14/08		16	5-5	1.000	0-0	.000	0-0	.000	1	1	2	2.0	4	0	0	-1	2	1	10	10.0	Ī
WINTHROP	11/16/08		16	4-6	.667	0-0	.000	0-0	.000	- 1	2	3	2.5	3	0	0	-1	0	0	8	9.0	
USC UPSTATE	11/22/08		15	3-4	.750	0-0	.000	1-2	.500	2	0	2	2.3	3	0	1	0	0	1	7	8.3	
GARDNER-WEBB	11/25/08		23	1-4	.250	0-0	.000	3-7	.429	2	9	11	4.5	1	0	0	-1	1	1	5	7.5	
at C. of Charleston	11/28/08		18	0-4	.000	0-0	.000	0-0	.000	0	2	2	4.0	3	0	0	2	2	0	0	6.0	
at Princeton	12/02/08		15	2-5	.400	0-0	.000	0-1	.000	1	3	4	4.0	0	0	0	0	1	0	4	5.7	
FURMAN	12/05/08		19	2-5	.400	0-0	.000	4-6	.667	3	1	4	4.0	1	0	0	2	2	1	8	6.0	
NC CENTRAL	12/16/08		26	0-7	.000	0-0	.000	3-4	.750	6	6	12	5.0	1	0	3	0	0	0	3	5.6	
THE CITADEL	12/20/08	*	14	0-0	.000	0-0	.000	0-0	.000	0	2	2	4.7	2	0	0	0	1	0	0	5.0	
PRESBYTERIAN	12/23/08		7	0-1	.000	0-0	.000	2-2	1.000	0	0	0	4.2	2	0	0	0	0	2	2	4.7	
CLEMSON	12/30/08		18	2-2	1.000	0-0	.000	1-2	.500	1	0	1	3.9	0	0	0	2	0	0	5	4.7	
at Baylor	01/02/09		15	2-3	.667	0-0	.000	0-0	.000	2	1	3	3.8	4	0	1	1	1	0	4	4.7	
WOFFORD	01/05/09		18	3-4	.750	0-0	.000	4-5	.800	1	4	5	3.9	1	0	0	0	3	0	10	5.1	
AUBURN	01/10/09	*	21	3-5	.600	0-0	.000	3-3	1.000	4	1	5	4.0	2	0	0	3	0	1	9	5.4	
at LSU	01/14/09		9	0-0	.000	0-0	.000	1-2	.500	1	2	3	3.9	4	0	0	1	0	1	1	5.1	
at Tennessee	01/17/09		11	1-5	.200	0-0	.000	2-2	1.000	3	0	3	3.9	1	0	0	1	0	0	4	5.0	
FLORIDA	1/21/09		8	0-0	.000	0-0	.000	0-0	.000	0	3	3	3.8	3	0	0	0	0	1	0	4.7	
MISSISSIPPI	1/24/08		15	2-5	.400	0-0	.000	2-2	1.000	5	0	5	3.9	1	0	0	1	0	0	6	4.8	
VANDERBILT	1/28/09		18	2-2	1.000		.000	1-2	.500	2	5	7	4.1	4	0	0	2	0	3	5	4.8	
at Kentucky	01/31/09		13	1-2	.500	0-0	.000	0-0	.000	2	1	3	4.0	3	0	0	0	1	1	2	4.7	
at Florida	2/3/09		13	1-2	.500	0-0	.000	0-0	.000	2	1	3	4.0	3	0	0	1	1	1	2	4.5	
GEORGIA	2/7/09		12	0-2	.000	0-0	.000	2-2	1.000	2	2	4	4.0	2	0	0	0	1	1	2	4.4	
at Alabama	02/14/08		10	1-1	1.000		.000	1-2	.500	0	4	4	4.0	ī	0	0	1	1	0	3	4.3	
at Mississippi State	02-18-09		16	1-2	.500	0-0	.000	0-0	.000	1	4	5	4.0	÷	0	0	2	2	2	2	4.3	
ARKANSAS	2/21/09		4	0-1	.000	0-0	.000	0-0	.000	0	i	1	3.9	÷	0	0	0	2	0	0	4.1	
KENTUCKY	2/25/09		10	2-3	.667	0-0	.000	1-1	1.000	2	2	4	3.9	5	1	0	0	1	0	5	4.1	
at Vanderbilt	02/28/09		19	2-3	.667	0-0	.000	0-0	.000	2	1	3	3.9	2	0	0	0	1	0	4	4.1	
TENNESSEE	03/05/09		10	0-0	.000	0-0	.000	0-0	.000	0	-	1	3.8	Ī	0	0	0	3	0	0	4.0	
at Georgia	03/07/09		18	2-3	.667	0-0	.000	1-1	1.000	0	2	2	3.7	4	0	0	2	0	1	5	4.0	
vs Mississippi State	03/13/09		12	0-1	.000	0-0	.000	2-2	1.000	1	2	3	3.7	0	0	0	0	3	0	2	3.9	
DAVIDSON	03/17/09		10	2-2	1.000		.000	0-0	.000	2	1	3	3.6	1	0	0	0	2	0	4	3.9	
Totals	00/1//03	2	449	44-89	.494	0-0	.000	34-48	.708	49	64	113	3.6	64	1	5	24		-	122	3.9	
iouas		Ī	113	11 00	.101	00	.000	01 10	.,,,,	-10	01	110	0.0	01	İ	Ĭ	-7	0.	10		0.0	
2007-08																						
Opponent	Date	GS	Min	FG-FGA		3FG-FGA	Pct	FT-FTA	Pct	Off	Def	Tot	Avg	PF	FO	Α	TO	Blk	Stl	Pts	Avg	L
SCSU	11/9/07	Ŧ	6	2-3	.667	0-0	.000	0-2	.000	-1	1	2	2.0	1	0	0	2	0	0	4	4.0	Ĩ
THE CITADEL	11/12/07		10	2-3	.667	0-0	.000	0-0	.000	-1	2	3	2.5	0	0	0	0	0	0	4	4.0	
CAMPBELL	11/28/07		4	1-2	.500	0-0	.000	0-0	.000	0	2	2	2.3	0	0	0	-1	0	1	2	3.3	
RADFORD	1/2/08		5	0-0	.000	0-0	.000	0-0	.000	0	3	3	2.5	0	0	0	0	0	0	0	2.5	
at Georgia	2/13/08		1	0-1	.000	0-0	.000	0-0	.000	0	0	0	2.0	0	0	0	0	1	0	0	2.0	
at Tennessee	3/9/08		3	1-3	.333	0-0	.000	0-0	.000	1	1	2	2.0	0	0	1	0	0	1	2	2.0	
													- 1		- 1	- 3	_			- 1	1 .	









									C	ARE	ER S	STAT	ISTI	CS										
Season	GP-GS	Min	Avg	FG	FGA	Pct	3FG	3FGA	Pct	FT	FTA	Pct	Off	Def	Tot	Avg	PF	FO	Ast	TO	Blk	Stl	Pts	Avg
2007-08	6-0	29	4.8	6	12	.500	0	0	.000	0	2	.000	3	9	12	2.0	1	0	1	3	1	2	12	2.0
2008-09	31-2	449	14.5	44	89	.494	0	0	.000	34	48	.708	49	64	113	3.6	64	1	5	24	31	18	122	3.9
Total	37-2	478	12.9	50	101	.495	0	0	.000	34	50	.680	52	73	125	3.4	65	1	6	27	32	20	134	3.6

									CAR	EEI	SEC	C ST	ATIS	TICS										
Season	GP-GS	Min	Avg	FG	FGA	Pct	3FG	3FGA	Pct	FT	FTA	Pct	Off	Def	Tot	Avg	PF	FO	Ast	TO	Blk	StI	Pts	Avg
2007-08	2-0	4	2.0	1	4	.250	0	0	.000	0	0	.000	1	1	2	1.0	0	0	1	0	1	1	2	1.0
2008-09	16-1	207	12.9	18	36	.500	0	0	.000	14	17	.824	26	30	56	3.5	38	1	0	14	13	12	50	3.1
Total	18-1	211	11.7	19	40	.475	0	0	.000	14	17	.824	27	31	58	3.2	38	1	1	14	14	13	52	2.9

THE SCOOP ON STEED

1

MY FAVORITE NBA PLAYER

Amar'e Stoudemire

MY MOST MEMORABLE BASKETBALL MOMENT AT CAROLINA

Our trip to Europe last year

MY FAVORITE PLACE ON THE SOUTH CAROLINA CAMPUS

Basketball locker room

THE TV SHOW I WATCH THE MOST


"The First 48"


WHO I'D LIKE TO MEET

President Barack Obama

MY FAVORITE FOOD

Steak





CAREER HIGHS

POINTS

3, twice, last vs. Wofford (1/5/09)

FIELD GOALS

1, twice, last vs. Wofford (1/5/09)

FIELD GOAL ATTEMPTS

1, seven times, last vs. Wofford (1/5/09)

3-POINT FIELD GOALS

1, twice, last vs. Wofford (1/5/09)

3-POINT FIELD GOAL ATTEMPTS

1, three times, last vs. Wofford (1/5/09)

FREE THROWS

2 vs. NC Central (12/16)

FREE THROW ATTEMPTS

2, twice, last vs. NC Central (12/16)

REBOUNDS

2 vs. Winthrop (11/16/08)

ASSISTS

2 vs. Wofford (1/5/09)

BLOCKS

NA

STEALS

1, four times, last vs. Wofford (1/5/09)

MINUTES PLAYED

14 vs. Princeton (12/2/08)

ROBERT WILDER

SENIOR - GUARD

6-1 - 188 - 2 LETTERS - CHAPIN, S.C. - CHAPIN

2008-09

Saw action in 29 games, including 14 SEC contests ... Averaged 0.2 points, 0.2 rebounds and 4.9 minutes per game ... Added two points in win over NC Central (12/16) ... Also tallied three points against Wofford (1/5) and one against Vanderbilt (1/28) ... Named to the SEC Winter Academic Honor Roll.

2007-08

Former walk-on who was awarded a scholarship during the summer of 2008 ... Saw action in six games, including in three SEC contests ... Averaged 0.5 points, 0.3 rebounds and 2.3 minutes per game ... Tallied lone points of the season on made 3-point shot against Campbell ... Attempted one shot against Tennessee.

HIGH SCHOOL

Four-year letterwinner for coach Bob Miller at Chapin High School ... Named to all-area, all-region and all-state squads during junior season ... Averaged 17 points, seven assists and five rebounds per game during junior campaign ... Named to the *Sports Report* All-State squad during junior and senior campaign ... During senior season, named all-area and all-region player of the year ... All-state honoree ... Helped lead senior squad to a 21-3 record, and a region championship ... Averaged 21 points, eight assists and eight rebounds per game during senior season ... Team captain during junior and senior seasons.


PERSONAL

Son of Eddie and Renee Wilder ... Majoring in real estate.



ROBERT WILDER

2008-09																					
Opponent	Date	GS Min	FG-FGA	Pct	3FG-FGA	Pct	FT-FTA	Pct	Off	Def	Tot	Avg	PF	FO	Α	TO	Blk	Stl	Pts	Avg	
JACKSONVILLE ST.	11/14/08	9	0-1	.000	0-0	.000	0-2	.000	0	0	0	0.0	3	0	0	3	0	1	0	0.0	
WINTHROP	11/16/08	12	0-1	.000	0-1	.000	0-0	.000	1	1	2	1.0	1	0	0	0	0	0	0	0.0	
USC UPSTATE	11/22/08	4	0-0	.000	0-0	.000	0-0	.000	0	0	0	0.7	1	0	0	0	0	0	0	0.0	
GARDNER-WEBB	11/25/08	10	0-0	.000	0-0	.000	0-0	.000	0	0	0	0.5	1	0	0	1	0	1	0	0.0	
at C. of Charleston	11/28/08	1	0-0	.000	0-0	.000	0-0	.000	0	0	0	0.4	0	0	0	0	0	0	0	0.0	
at Princeton	12/02/08	14	0-0	.000	0-0	.000	0-0	.000	0	0	0	0.3	0	0	0	2	0	0	0	0.0	
FURMAN	12/05/08	10	0-1	.000	0-0	.000	0-0	.000	0	0	0	0.3	3	0	1	0	0	0	0	0.0	
NC CENTRAL	12/16/08	8	0-0	.000	0-0	.000	2-2	1.000	0	1	1	0.4	0	0	1	0	0	0	2	0.3	
THE CITADEL	12/20/08	13	0-0	.000	0-0	.000	0-0	.000	0	0	0	0.3	2	0	1	0	0	0	0	0.2	
PRESBYTERIAN	12/23/08	10	0-0	.000	0-0	.000	0-0	.000	0	0	0	0.3	0	0	1	1	0	0	0	0.2	
CLEMSON	12/30/08	6	0-0	.000	0-0	.000	0-0	.000	0	0	0	0.3	1	0	0	0	0	0	0	0.2	
at Baylor	01/02/09	5	0-0	.000	0-0	.000	0-0	.000	0	1	1	0.3	1	0	0	0	0	0	0	0.2	
WOFFORD	01/05/09	9	1-1	1.000	1-1	1.000	0-0	.000	0	0	0	0.3	1	0	2	0	0	1	3	0.4	
AUBURN	01/10/09	5	0-0	.000	0-0	.000	0-0	.000	0	0	0	0.3	0	0	0	0	0	0	0	0.4	
at LSU	01/14/09	7	0-0	.000	0-0	.000	0-1	.000	0	0	0	0.3	1	0	0	0	0	0	0	0.3	
at Tennessee	01/17/09	0	0-0	.000	0-0	.000	0-0	.000	0	0	0	0.3	0	0	0	1	0	0	0	0.3	
FLORIDA	1/21/09	1	0-0	.000	0-0	.000	0-0	.000	0	0	0	0.2	0	0	0	0	0	0	0	0.3	
MISSISSIPPI	1/24/08	8	0-0	.000	0-0	.000	0-0	.000	1	0	1	0.3	0	0	0	0	0	0	0	0.3	
VANDERBILT	1/28/09	3	0-0	.000	0-0	.000	1-2	.500	0	0	0	0.3	1	0	0	0	0	0	1	0.3	
at Kentucky	01/31/09	0	0-0	.000	0-0	.000	0-0	.000	0	0	0	0.3	0	0	0	0	0	0	0	0.3	
at Florida	2/3/09	1	0-0	.000	0-0	.000	0-0	.000	0	0	0	0.2	1	0	0	0	0	0	0	0.3	
GEORGIA	2/7/09	2	0-0	.000	0-0	.000	0-0	.000	0	0	0	0.2	0	0	0	0	0	0	0	0.3	
at Mississippi State	02-18-09	1	0-0	.000	0-0	.000	0-0	.000	0	0	0	0.2	0	0	0	0	0	0	0	0.3	
KENTUCKY	2/25/09	1	0-0	.000	0-0	.000	0-0	.000	0	0	0	0.2	0	0	0	0	0	0	0	0.3	
at Vanderbilt	02/28/09	0	0-0	.000	0-0	.000	0-0	.000	0	0	0	0.2	0	0	0	0	0	0	0	0.2	
TENNESSEE	03/05/09	1	0-0	.000	0-0	.000	0-0	.000	0	0	0	0.2	-1	0	0	0	0	0	0	0.2	
at Georgia	03/07/09	1	0-0	.000	0-0	.000	0-0	.000	0	0	0	0.2	0	0	0	0	0	0	0	0.2	
vs Mississippi State	03/13/09	0	0-0	.000	0-0	.000	0-0	.000	0	0	0	0.2	0	0	0	0	0	0	0	0.2	
DAVIDSON	03/17/09	1	0-0	.000	0-0	.000	0-0	.000	0	0	0	0.2	0	0	0	0	0	0	0	0.2	
Totals		143	1-4	.250	1-2	.500	3-7	.429	2	3	5	0.2	18	0	6	8	0	3	6	0.2	
2007-08																					
Opponent	Date	GS Min	FG-FGA	Pct	3FG-FGA	Pct	FT-FTA	Pct	Off	Def	Tot	Avg	PF	FO	Α	TO	Blk	Stl	Pts	Avg	
SCSU	11/9/07	2	0-1	.000	0-0	.000	0-0	.000	0	0	0	0.0	0	0	0	0	0	0	0	0.0	Ī
THE CITADEL	11/12/07	4	0-0	.000	0-0	.000	0-0	.000	0	1	1	0.5	0	0	1	-1	0	1	0	0.0	
CAMPBELL	11/28/07	3	1-1	1.000	1-1	1.000	0-0	.000	0	0	0	0.3	0	0	0	0	0	0	3	1.0	
RADFORD	1/2/08	2	0-0	.000	0-0	.000	0-0	.000	0	0	0	0.3	0	0	0	0	0	0	0	0.8	
at Georgia	2/13/08	0	0-0	.000	0-0	.000	0-0	.000	0	0	0	0.2	0	0	0	0	0	0	0	0.6	
at Tennessee	3/9/08	3	0-1	.000	0-1	.000	0-0	.000	0	1	1	0.3	1	0	0	0	0	0	0	0.5	
Totals		14	1-3	.333	1-2	.500	0-0	.000	0	2	2	0.3	1	0	1	1	0	1	3	0.5	









									C	ARE	ER S	STAT	ISTI	CS										
Season	GP-GS	Min	Avg	FG	FGA	Pct	3FG	3FGA	Pct	FT	FTA	Pct	Off	Def	Tot	Avg	PF	FO	Ast	TO	Blk	Stl	Pts	Avg
2007-08	6-0	14	2.3	1	3	.333	1	2	.500	0	0	.000	0	2	2	0.3	1	0	1	1	0	1	3	0.5
2008-09	29-0	143	4.9	1	4	.250	1	2	.500	3	7	.429	2	3	5	0.2	18	0	6	8	0	3	6	0.2
Total	35-0	157	4.5	2	7	.285	2	4	.500	3	7	.429	2	5	7	0.2	19	0	7	9	0	4	9	0.2

	CAREER SEC STATISTICS																							
Season	GP-GS	Min	Avg	FG	FGA	Pct	3FG	3FGA	Pct	FT	FTA	Pct	Off	Def	Tot	Avg	PF	FO	Ast	TO	Blk	Stl	Pts	Avg
2007-08	2-0	3	1.5	0	1	.000	0	1	.000	0	0	.000	0	1	1	0.5	1	0	0	0	0	0	0	0.0
2008-09	14-0	31	2.2	0	0	.000	0	0	.000	1	3	.333	1	0	1	0.1	4	0	0	1	0	0	1	0.1
Total	16-0	34	2.1	0	1	.000	0	0	.000	1	3	.333	1	1	2	0.1	5	0	0	1	0	0	1	0.1

THE SCOOP ON WILDER

MY FAVORITE NBA PLAYER

Michael Jordan and Kobe Bryant

MY MOST MEMORABLE BASKETBALL MOMENT AT CAROLINA

Winning the SEC East Co-Championship last season

MY FAVORITE ATHLETE TO WATCH IN ANOTHER SPORT

Derek Jeter

MY FAVORITE PLACE ON THE SOUTH CAROLINA CAMPUS

Colonial Life Arena

THE TV SHOW I WATCH THE MOST

"Entourage"

WHO I'D LIKE TO MEET

Chad Ochocinco

MY FAVORITE FOOD

Anything my mom cooks





MALIK COOKE

JUNIOR - FORWARD

6-6 - 210 - 2 LETTERS - CHARLOTTE, N.C. - CHRIST SCHOOL/NEVADA

• Will not be eligible for the 2009-10 season due to NCAA transfer rules

2008-09 (AT NEVADA)

Started all 34 games ... Averaged 9.6 points, 6.2 rebounds, 0.6 blocks and 1.8 steals in 27.5 minutes per game ... Posted double figures in 19 games ... Posted at least two blocks six times ... Collected 10 rebounds vs. UNLV (12/6) ... Scored eight points and collected career-high 12 rebounds vs. Idaho (1/31) ... Matched career high with 17 points vs. San Jose State (2/12) ... Swiped career-best six steals vs. UNLV and again vs. Utah State (3/14) ... Helped lead squad to WAC Tournament final, posting 16 points in semi-final matchup vs. San Jose State (3/12) ... Posted 10 points, while collecting eight rebounds in College Basketball Invitational contest vs. UTEP (3/17).

2007-08 (AT NEVADA)

Saw action in all 33 games with one start ... Averaged 2.4 points and 2.9 rebounds in 11.4 minutes per game ... Led the team in rebounds twice ... Led the team with eight rebounds at Louisiana Tech (1/26) ... Collected 10 rebounds against San Jose State (2/7) ... Added eight points and pulled down seven rebounds at Southern Illinois (2/23) ... Scored 10 points on 3-of-6 shooting from the field and 4-of-4 from the free throw line in March 18 CBI game vs. Houston.

HIGH SCHOOL

Played for coach David Gaines at Christ School in Arden, N.C.... Earned all-state and all-conference honors in each of his last two seasons ... Two-time team captain ... Named Western North Carolina Basketball Player of the Year by the *Asheville Citizen Times* in 2007 and was an All-WNC selection in 2006 ... finished his career as his school's all-time leading scoring with 1,375 points ... Led Christ School to 3A state championships in 2005 and 2007 ... Aver-

aged 19.5 points and 6.1 rebounds as a senior ... Two-time team MVP ... Averaged 19 points and 9.5 rebounds as a junior ... Won his team's Triple Threat weightlifting award in each of his last three seasons ... Was named the MVP of three tournaments, including the Westminster Holiday Classic in 2005 and 2006 and the Cannon Classic in 2006 ... Lettered three times in both basketball and track and field.

ae Bryant

MY FAVORITE NBA PLAYER

THE SCOOP ON COOKE

Kobe Bryant

MY FAVORITE ATHLETE TO WATCH IN ANOTHER SPORT

Floyd Mayweather

THE TV SHOW I WATCH THE MOST

"Family Guy"

WHO I'D LIKE TO MEET


Bill Gates

MY FAVORITE FOOD

Chicken and macaroni and cheese

PERSONAL

Son of Sam Cooke and Richard and Phillisa Jones Father, Sam, played college basketball at West Virginia State.



JOHNDRE JEFFERSON

JUNIOR - FORWARD

6-9 - 210 - JC - SANTEE, S.C. - LAKE MARION/NW FLORIDA STATE COL.

PRE-SOUTH CAROLINA

Three-year letterwinner for head coach Roy Brown at Lake Marion High School... Named the male athlete of the year during prep career... Also garnered all-region and all-state accolades... Averaged 16.0 points, 9.0 rebounds, and 3.2 blocks during senior season... Averaged 9.2 points, 9.5 rebounds and 3.7 blocks during 2008-09 campaign at Northwest Florida State College... Top effort of the 2008-09 season came in 16-point, 12-rebound, eight-block performance against Cape Fear Academy ... Chose South Carolina over the likes of Missouri, UAB and Auburn.

PERSONAL

Son of Catherine Jefferson ... A sociology major.

#32

THE SCOOP ON JEFFERSON



MY FAVORITE NBA PLAYER

Lebron James

MY FAVORITE ATHLETE TO WATCH IN ANOTHER SPORT

Adrian Peterson

MY FAVORITE PLACE ON THE SOUTH CAROLINA CAMPUS

Basketball locker room

THE TV SHOW I WATCH THE MOST

"Pardon The Interruption"

WHO I'D LIKE TO MEET

Michael Jordan

MY FAVORITE FOOD

Fried pork chops



RAMON GALLOWAY

FRESHMAN - GUARD

6-1 - 170 - PALM BEACH GARDENS, FLA. - WILLIAM T. DWYER

PRE-SOUTH CAROLINA

Posted 17.7 points, 7.0 rebounds and 4.5 assists per game during senior season at William T. Dwyer under head coach Fred Ross ... Averaged 17 points, eight rebounds and six assists as a junior ... Led 2007-08 squad to 21-4 record ... Played in FHSAA Class 5A regional final ... Named first-team all-area and first-team all-conference as a junior ... Ranked No. 29 point guard by *Scout.com* ... Ranked as a *Rivals.com* Top 150 prospect, and No. 24 ranked point guard ... Played AAU ball for head coach Matt Ramker of the Florida Rams ... Chose South Carolina over Virginia, NC State, Marquette, Pittsburgh and South Florida.

PERSONAL

Son of Karen Davis and Gerald Galloway ... Siblings include Gerald Galloway III, Gerald K. Galloway, Keyshawn, Quadir, Wakeem, Kadar, Aaliyah, Nydira and Kashay ... Major is undeclared.

#12

THE SCOOP ON GALLOWAY



MY FAVORITE NBA PLAYER

Lebron James

MY FAVORITE ATHLETE TO WATCH IN ANOTHER SPORT

Michael Vick in his prime

THE TV SHOW I WATCH THE MOST


"World's Best Dance Crew"

WHO I'D LIKE TO MEET

President Barack Obama

MY FAVORITE FOOD

Soul food



LAKEEM JACKSON

FRESHMAN - FORWARD

6-5 - 225 - CHARLOTTE, N.C. - CHRIST SCHOOL

PRE-SOUTH CAROLINA

Averaged 15.2 points, 5.6 rebounds and 3.4 assists during senior season at Christ School under head coach David Gaines ... Earned All-State NCISAA 3A accolades and helped lead squad to third-consecutive NCISAA (North Carolina Independent School Athletic Association) State Championship during senior season in 2008-09 ... Averaged 15.8 points and 6.5 rebounds as a junior ... Led squad to a 34-2 overall record and the NCISAA State Championship in 2007-08 ... Garnered All-State NCISAA 3A accolades in 2007-08 ... Also named Carolina Athletic Association All-Conference and All-Western North Carolina ... Ranked in the Top 100 prospects by *Scout.com* ... Ranked as the No. 15 small forward by *Scout.com* ... Ranked as a *Rivals.com* Top 150 prospect, and No. 24 ranked small forward ... Chose South Carolina over Clemson and Marquette.

PERSONAL

Son of Teresa Jackson ... Siblings include Elrico, Lavonte and Donovan ... Major is undeclared.

#30

THE SCOOP ON JACKSON



MY FAVORITE NBA PLAYER

Kobe Bryant

MY FAVORITE ATHLETE TO WATCH IN ANOTHER SPORT

Chad Ochocinco

MY FAVORITE PLACE ON THE SOUTH CAROLINA CAMPUS

My dorm room

THE TV SHOW I WATCH THE MOST

"The Game"

WHO I'D LIKE TO MEET

Phil Jackson

MY FAVORITE FOOD

Chicken tenders



STEPHEN SPINELLA

FRESHMAN - GUARD

6-4 - 190 - COLTS NECK, N.J. - APEX ACADEMY

PRE-SOUTH CAROLINA

Played for head coach Lou Picola at Colts Neck High School ... Averaged 23.0 points, 7.0 rebounds and 4.0 assists during senior season to lead conference in scoring ... Finished prep career with 978 points, while averaging 14.0 points, 4.5 rebounds, 1.3 assists and 1.4 steals per game ... Named team MVP during prep career ... Played AAU basketball for Shore Shots and head coach Joe Stein ... Spent 2008-09 school year at Apex Academy Prep School in New Jersey ... Averaged 32.0 points and had a single-game high of 51 points during season at Apex Academy ... Chose South Carolina over the likes of Penn State, Seton Hall and Arizona State.

PERSONAL

Son of Gail and Carmine Spinella ... Has two sisters, Jackie and Amanda ... Major is undeclared.

#1

THE SCOOP ON SPINELLA



MY FAVORITE NBA PLAYER

Larry Bird

MY FAVORITE ATHLETE TO WATCH IN ANOTHER SPORT

Usain Bolt

MY FAVORITE PLACE ON THE SOUTH CAROLINA CAMPUS

Basketball locker room

THE TV SHOW I WATCH THE MOST

"Entourage"

WHO I'D LIKE TO MEET

Donald Trump

MY FAVORITE FOOD

Sushi