

# SOUTHE

soc. Media Relations Director: Diana Koval | Office: 803.777.7977 | Cell: 314.369.6050 | Email: dkoval@mailbox.sc.edu | Twitter: @DianaKovalSID Website: www.GamecocksOnline.com | Twitter: @GamecockWBB | Instagram: @GamecockWBB | Facebook: @GamecockWBB

#### Game 18

Jan. 21, 2016 • 7 p.m. • Auburn, Ala. • Auburn Arena (9,121)

#### **South Carolina Gamecocks** 17-0, 5-0 SEC

Ranking: 2/2 (AP/Coaches) Head Coach: Dawn Staley

Dec. 16

Record at South Carolina: 172-74 (8th)

Career Record: 344-154 (16th) Top Scorer: A'ja Wilson (17.0) Top Rebounder: Alaina Coates (9.5)





Auburn **Tigers** 12-6, 2-3 SEC

Ranking: -/-

Head Coach: Terri Williams-Flournoy

Record at AU: 63-54 (3rd) Career Record: 348-190 (17th)

**Top Scorer:** Brandy Montgomery (17.1)

**Top Rebounder:** Tra'Cee Tanner (8.4)

#### Schedule/Results

Nov. 13	#6/10 Ohio State (SECN+)	W, 88-80
Nov. 15	UNCG (SECN+)	W, 92-44
Nov. 18	at Clemson (ESPN3)	W, 67-41
Nov. 22	at UCLA (Pac-12 Network)	W, 68-65
	Waikiki Beach Marriott	
	Rainbow Wahine Showdown	
Nov. 27	vs. #16/18 Arizona State	W, 60-58
Nov. 28	vs. CSU Bakersfield	W, 90-71
Nov. 29	at Hawaii	W, 67-51
Dec. 6	#14/13 Duke (ESPN2)	W, 66-55
Dec. 13	Winthrop (SECN)	W. 86-37

CresCon	n Bank Carolinas College Wome	en's Challenge
Dec. 20	vs. East Carolina<	W, 88-57

W, 86-48

TBA

TBA

TBA

TBA

TBA

Hampton (SECN+)

Dec. 22	Elon (SECN+)	W, 78-63
Jan. 3	Arkansas* (ESPNU)	W, 85-32
Jan. 7	at Vanderbilt* (SECN^)	W, 71-61
Jan. 10	#20/- Missouri* (SECN)	W, 83-58
Jan. 14	at #9/9 Kentucky* (SECN)	W, 73-62
Jan. 17	#15/11 Texas A&M* (ESPN2)	W, 59-58
Jan. 21	at Auburn* (SECN+)	7 p.m.
Jan. 24	at Mississippi State* (ESPN2)	5 p.m.
Jan. 28	Ole Miss* (SECN+)	7 p.m.
Jan. 31	at Texas A&M* (ESPNU)	6 p.m.
Feb. 4	Kentucky* (SECN)	7 p.m.
Feb. 8	Connecticut (ESPN2)	7 p.m.
Feb. 11	Florida* (SECN+)	7 p.m.
Feb. 15	at Tennessee* (ESPN2)	7 p.m.
Feb. 18	Georgia* (SECN+).	7 p.m.
Feb. 22	at Alabama* (SECN)	7 p.m.
Feb. 25	at Ole Miss* (SECN^)	9 p.m.
Feb. 28	LSU* (ESPN/2/U)	TBA
	SEC Tournament (Jacksonville, Fla.	)

Mar. 5 Semifinals Mar. 6 Final

All Times Listed as Eastern and are subject to change < indicates game played in Myrtle Beach, S.C.

First Round

Second Round

Quarterfinals

\* indicates SEC Game

Mar. 2

Mar. 3

Mar. 4

#### **Game Information**

Tickets: \$8 Reserved, \$6 General Admission Radio: 1320 AM/107.5 The Game in progress (Brad Muller)

Current Streak ......Won 3

Broadcast: SEC Network+ (Rod Bramlett, pxp; Joe Ciampi, analyst)

W, 65-49

Columbia

#### **Series History** Last Five Meetings: **In Auburn** ...... 6-12 Date Result Location In Columbia 11-7 1/2/15 W, 77-58 Columbia 1/12/14 W, 72-66 At Neutral Site.....1-2 Auburn **Staley Era**......6-3 2/3/13 W, 59-51 Columbia First Meeting......SC 77-50, 1/12/80 1/19/12 L, 49-53 Auburn

#### **Game Notables**

2/20/11

- · South Carolina is 6-3 against Auburn in the Dawn Staley era (beginning 2008-09), including wins in the last three meetings. Six of the nine games were decided by single digits, including the two at Auburn, which came by a combined nine points.
- Senior guard Tiffany Mitchell has thrived against Auburn in her career, especially on the defensive end, swiping 3.3 steals per game against the Tigers.
- In the six games this season that were within 10 points in the final five minutes, the Gamecocks have shot 64.3 percent in the last five minutes. South Carolina's frontcourt of junior Alaina Coates and sophomore A'ja Wilson has dominated the waning moments of those games, scoring 43 of the 73 points and shooting a combined 18-of-23 (.783).
- South Carolina ranks among the nation's top 15 in both field goal percentage (13th, .464) and field goal percentage defense (14th, .337).
- South Carolina's four, four-year seniors Asia Dozier, Tiffany Mitchell, Tina Roy and Khadijah Sessions average a combined 35.2 points per SEC game, which is up from their 28.5 points per non-conference game.
- Sophomore forward A'ja Wilson was named espnW National Player of the Week and SEC Player of the Week for her back-to-back 26-point, eight-block outings in a pair of comeback wins over ranked opponents last week.
- Junior center Alaina Coates has grabbed double-digit rebounds in eight of her last nine games to average 10.8 rebounds in SEC play.
- With four steals against Texas A&M (Jan. 17), Tiffany Mitchell became just the third Gamecock in history to record at least 1,600 points, 300 assists and 200 steals in her career.
- Senior guard Khadijah Sessions has been rock solid in SEC play, averaging 8.4 points on 56.0 percent shooting, including 55.6 percent from 3-point range, while also averaging 2.0 assists and 2.2 steals.

#### **Stat Comparison** SC 2-3 ...... Conference Record ........... 5-0 3-4 ...... Away Record ...... 5-0 3-1 ...... Neutral Record ........... 3-0 60.1......Opp. Points Per Game......55.4 .383.....Opp. Field Goal %age............337 .278...... Opp. 3-Pt. Field Goal %age ........... 286 14.2......Assists Per Game.......14.5 +3.1.....+1.9 +2.7.....Rebounding Margin .....+8.5 11.8....Steals Per Game......8.6 3.2.....Blocked Shots Per Game......5.9

## 2015-16 South Carolina Media Roster

	Bianca Cuevas	LAST GAME: 9 pts, 2 assts vs. Texas A&M	Career Highs
4	5-6 • So. • Guard • Bronx, N.Y.	<b>NOTABLE:</b> Lightning-quick guard who finishes well in traffic scored in double	<b>Pts:</b> 21 at Ole Miss, 2/1/15 <b>Reb:</b> 4, 6x, vs. Duke, 12/6/15
	kway-VAAS	figures 6x ≥ 3 steals 4x this season clutch plays vs. Texas A&M (Jan. 17)	<b>Ast:</b> 6 vs. CSUB, 11/28/15 <b>Stl:</b> 5 vs. Missouri, 1/10/16
	<b>8.0 2 1.8 2 1.6 2 .385 2 .756</b>	2014 McDonald's All-America.	<b>30:</b> ) vs. iviissouri, 1/10/10
	Doniyah Cliney	NOTABLE: 5 mins at Kentucky NOTABLE: Good size and athleticism on	Career Highs Pts: 5 vs. Missouri, 1/10/16
	6-0 • R-Fr. • Guard • Newark, N.J.	perimeter, good court vision no game	<b>Reb:</b> 1 vs. Missouri, 1/10/16
4	dawn-YAY CLY-nee	action since high school, so adjusting to pace of play, etc played in 3 games since (right)	<b>Ast:</b> — <b>Stl:</b> 1 vs. Missouri, 1/10/16
	<b>2.3 2.3 2</b> 0.3 <b>2</b> 0.0 <b>2</b> .333 <b>2</b> 1.00	hand injury won two HS state titles.	<b>31.</b> 1 vs. iviissouri, 1/10/10
	<u>Khadijah Sessions</u>	<b>LAST GAME:</b> 8 pts, 2 assts, 4 stls vs. TAMU <b>NOTABLE:</b> Team captain best FG %age of	Career Highs Pts: 19 vs. Auburn, 2/3/13
5	5-8 • Sr. • Guard • Myrtle Beach, S.C. kuh-DEE-zhuh SESH-uns	career in SEC play, 8.4 ppg on 56.0% FG,	<b>Reb:</b> 6 vs. Clemson, 11/20/14
		including clutch shots in last 3 comebacks handed out ≥4 assists 6x and scored ≥10 pts	<b>Ast:</b> 8 vs. NC Central, 12/1/14 <b>Stl:</b> 4, 14x, vs. TAMU 1/17/16
	월 6.2 <mark>월 2.5 월 2.6 </mark> 월.500 <mark>월</mark> .634		
	A'ja Wilson	<b>LAST GM:</b> 26 pts, 8 rebs, 8 blks vs. TAMU <b>NOTABLE:</b> Growing offense and defense	Career Highs Pts: 28 vs. Duke, 12/6/15
<b>22</b>	6-5 • So. • Forward • Hopkins, S.C.  A-zhuh	SEC-best 9 dbl-dbls, 3.5 bpg (5th in nation) SEC top 5 in ppg, rpg, FG% 4x SEC Plyr	<b>Reb:</b> 19 at Kentucky, 3/1/15 <b>Blks:</b> 8, 2x, vs. TAMU, 1/17/16
	물 17.0 물 9.3 물 3.5 출 .547 를 .643		<b>Stl:</b> 3, 4x, vs. C. Mich., 12/20/14
		Watch Lists 1st SC fr. to earn All-America.  LAST GM: 2 rebs, 1 asst vs. Texas A&M	Career Highs
	Tina Roy 5-11 • Sr. • Guard • Kaplan, La.	NOTABLE: Team captain in SEC play	Pts: 21 vs. Arkansas, 1/3/16
23	y-11 of. Guard Rapian, La.	- 9.8 ppg, .457 3FG %age (16-of-35) overall, ranks 3rd in SEC (91st in nation) in	<b>Reb:</b> 8 at Miss. St., 2/6/14 <b>Ast:</b> 10 vs. Sav. St., 12/14/14
	물 6.2 <mark>물</mark> 1.6 물 2.4 <b>를</b> .330 <b>를</b> .200	3FG% (.374), 6th in 3s/gm (2.0) 2nd on team in assists vs. SEC teams (2.2).	<b>Stl:</b> 3 vs. Southern Cal, 11/15/14
	Sarah Imovbioh	LAST GM: 1 reb, 3 mins vs. Texas A&M	Career Highs
	5-6 • So. • Guard • Bronx, N.Y.	<b>NOTABLE:</b> Great energy, still learning SC system ≥10 rebs 3 times, one double-	Pts: 19 vs. Hampton, 12/16/15 Reb: 12 vs. ECU, 12/20/15
24	ih-MOE-vee-o	double 2nd on team in FG %age avg.	<b>Ast:</b> 2, 2x, vs. Missouri, 1/10/16
	<b>E</b> 5.1 <b>E</b> 5.4 <b>E</b> 0.3 <b>E</b> 600 <b>E</b> 488	dbl-dbl in 2014-15, 10.8 rpg (19th in nation, 1st in ACC) and 12.6 ppg playing at UVa.	<b>Stl:</b> 2, 2x, at Clemson, 11/18/15
	Tiffany Mitchell	LAST GM: 11 pts, 2 assts, 4 stls vs. TAMU	Career Highs
25	5-9 • Sr. • Guard • Charlotte, N.C.	<b>NOTABLE:</b> Team captain great allaround stats in SEC play – 17.3 ppg, 44.9	<b>Pts:</b> 25 vs. Georgia, 2/27/14 <b>Reb:</b> 11, 5x, at Arkansas, 1/2/14
25		FG%, 3.3 apg, 2.0 spg 9th in SEC in ppg overall Naismith, Wooden and Drysdale	<b>Ast:</b> 9 at SDSU, 11/23/13
	<b>2.4 6 .414 .785 2.4 6 .414</b> .785	Watch Lists 2x SEC POY, All-America.	<b>Stl:</b> 7 vs. NC Central, 12/1/14
	<u> Asia Dozier</u>	<b>LAST GAME:</b> 1 reb, 1 asst, 1 stl vs. TAMU <b>NOTABLE:</b> Two-time team captain	Career Highs Pts: 16, 2x, at SDSU, 11/23/13
	6-0 • Sr. • Guard/For. • Columbia, S.C.	cerebral player, nurturing leader has	<b>Reb:</b> 10 vs. Elon, 11/9/12
		started seven games always seems to deliver timely points or defensive play	<b>Ast:</b> 6, 3x, vs. UNCG, 11/15/15 <b>Stl:</b> 2, 9x, vs. Hampton, 12/16/15
	<b>2</b> 3.6 <b>2</b> 1.1 <b>2</b> 1.9 <b>3</b> .370 <b>2</b> .875	č	
	Jatarie White	<b>LAST GAME:</b> 1 blk, 5 mins vs. Texas A&M <b>NOTABLE:</b> Solid play not always in the box	Career Highs Pts: 14 vs. ECU, 12/20/15
40	6-4 • So. • Forward • Charlotte, N.C. juh-TAR-ee	score grabbed at least 5 rebs 5 times this season ≥10 points two times this season	<b>Reb:</b> 9 vs. Winthrop, 12/13/15 <b>Blk:</b> 4 vs. Winthrop, 12/13/15
	<b>2</b> 3.4 <b>2</b> 3.9 <b>2</b> 0.6 <b>6</b> .328 <b>2</b> .645	and a support of the part of the support	<b>Stl:</b> 2 vs. Syracuse, 3/22/15
	Alaina Coates	LAST GM: 5 pts, 11 rebs, 3 assts vs. TAMU	Career Highs
	6-4 • Jr. • Center • Irmo, S.C.	NOTABLE: Has 8 double-doubles (1 triple) - 6 in last 9 games 2nd in SEC in rpg both	Pts: 29 vs. Winthrop, 12/13/15 Reb: 17 vs. Kentucky, 1/9/14
41	uh-LAY-nuh COATS	overall and SEC play, 16th in scoring overall	<b>Blk:</b> 10 vs. Winthrop, 12/13/15
	<b>2</b> 12.2 <b>2</b> 9.5 <b>2</b> 1.5 <b>5</b> .686 <b>2</b> .560	shooting 73.9% in SEC play (17-of-23) Naismith Watch List 2x All-SEC.	<b>Min:</b> 32 at UCLA, 11/22/15
	india Farmer	LAST GAME: 1 reb in 3 mins vs. Arkansas	Career Highs
	6-0 • Jr. • Forward • N. Myrtle Beach, S.C.	<b>NOTABLE:</b> Played in 4 games this season after seeing action in 16 in 2014-15,	<b>Pts:</b> 3, 2x, vs. Alabama, 1/19/14 <b>Reb:</b> 3 vs. NC Central, 12/2/13
44		including five SEC and three postseason	<b>Blk:</b> 2 vs. UNCG, 11/15/15
	일 0.0 일 14.0 일 0.0 월 .000	great team player works hard with good attitude.	<b>Stl:</b> 1 at Florida, 1/19/15
	<del></del>		

#### Gamecocks' Five-Second Count

South Carolina is enjoying its most successful period in program history. The 2015 Senior Class set a four-year record with 113 wins and a .813 winning percentage. The 2016 Senior Class has a chance top that number, currently holding a record of 105-16, winning 86.8 percent of its contests. Winning consecutive SEC regular-season titles in the last two seasons, South Carolina has not finished outside the SEC's top four in four campaigns. Nationally, 65 straight AP Poll appearances is the new program record.

In the last two seasons, three Gamecocks have earned All-America honors. Seven Gamecocks have earned All-SEC selection in the last two seasons, including three members of the 2015-16 squad.

#### **Quick Facts**

#### The University

Location: Columbia, S.C.

Founded: 1801 Enrollment: 32,972

Colors: Garnet (PMS 202C) and Black

Nickname: Gamecocks Conference: Southeastern President: Dr. Harris Pastides Athletics Director: Ray Tanner Facility: Colonial Life Arena (18,000)

#### Coaching Staff

Head Coach: Dawn Staley

Alma Mater: Virginia, 1992

Overall Record: 344-154 (16th season)

School Record: 172-74 (8th season)

Assoc. Head Coach (Alma Mater):

Lisa Boyer (Ithaca, 1979)

#### Assistant Coaches (Alma Mater):

Nikki McCray-Penson (Tennessee, 1995) Fred Chmiel (Excelsior, 2001)

#### Team Information

**2014-15 Record:** 34-3

Home: 16-0 Away: 9-2 Neutral: 9-1

SEC Record (Finish): 15-1 (T-1st)

Home: 8-0 Away: 7-1

Letterwinners Returning/Lost: 11/3

Starters Returning/Lost: 3/2

#### **Program History**

First Year of Women's Basketball: 1974-75

All-Time Record: 752-503 (42nd season)

All-Time SEC Record: 136-200 (23rd season)

NCAA Appearances (Last): 12 (2015)

NCAA Tournament Record: 17-12

2015 NCAA Result: Final Four; L, 65-66, Notre

Dame; Tampa, Fla.

WNIT Appearances (Last): 4 (2011)

WNIT Record: 3-4

#### **Media Relations**

Women's Basketball Contact: Diana Koval

Office: 803.777.7977

Cell: 314.369.6050

Email: dkoval@mailbox.sc.edu

Press Row Phone: 803.777.6182

Athletics Department on the Web

Website: GamecocksOnline.com Twitter: @GamecocksOnline

Instagram: @GamecocksOnline

Facebook: Facebook.com/GamecocksOnline

YouTube: YouTube.com/GamecocksOnline

Women's Basketball on Twitter

Team: @GamecockWBB

Head Coach: @DawnStaley

#### By the Numbers

5 13 8.4

- Gamecocks named to the Wooden Midseason Top 20, making South Carolina one of three programs with multiple entries
- Stats in which sophomore forward A'ja Wilson ranks among the nation's top 50 - blocks (5th), double-doubles (19th), field goal percentage (32nd)
- Consecutive games of double-digit rebounds by junior center Alaina Coates, who has 10 on the season, including four against ranked opponents
- Games of 20 or more points scored by sophomore forward A'ja Wilson, including four against ranked a opponent
- League-play stats in which senior guard Tiffany Mitchell ranks among the SEC's top 10 - scoring (5th), field goal percentage (5th), assists (9th), steals (3rd), 3-pointers made (8th), assist-toturnover ratio (8th)
- Of the highest attended women's basketball games in the nation this season that were played at Colonial Life Arena, including three of the top five
- Points per game by senior Khadijah Sessions in SEC play this season after averaging 4.9 last season
- Different Gamecocks who have led the team in scoring for at least one quarter this season
- Games in which junior center Alaina Coates has shot over 70.0 percent from the field
- Times South Carolina has shot over 50.0 percent in the fourth quarter this season, including four of five SEC games
- Quarters in which the Gamecocks have held an opponent to single digits, including five in SEC
- 47.4 Percent of South Carolina's points in SEC play scored by its four-year seniors Asia Dozier, Tiffany Mitchell, Tina Roy and Khadijah Sessions
- 51.1 Percent shooting by the Gamecocks in the fourth quarter this season, their most efficient quarter

#### **Current Streaks** Home Road Total Neut. Overall W3 W17 SEC W21 W2. W5 Non-Conference W12 W24 W3 W3 Ranked Teams W6 W9 W1

#### **Auburn Series Notes**

The Tigers leads the series 21-18, but the Gamecocks are 6-3 against them in the Dawn Staley era, including wins in the last three meetings. Most of those nine games have been close, though, with six of them decided by single digits. South Carolina has particularly struggled on the road against the Tigers, going just 2-2 with the wins coming by a combined nine points.

In their last trip to Auburn Arena, the then-No. 10/11 Gamecocks needed 68.8 percent second-half shooting to overcome a halftime tie for a 72-66 win on Jan. 12, 2014. Then-sophomore guard Tiffany Mitchell scored 10 of her 18 points in the second half on 4-of-6 field goal shooting and added six steals to the game's defensive effort.

In the most recent meeting between the teams, South Carolina posted a 77-58 victory at Colonial Life Arena on Jan. 2, 2015, as five Gamecocks scored in double figures to offset 26 points from Hasina Muhammad. First-half defense set the tone as the Tigers scored just 17 points in the period.

South Carolina's results vs. Auburn since the arrival of head coach Dawn Staley:

				Rank	
Date	W/L	Score	Site	(SC/AU)	
1/2/15	W	77-58	Н	1/-	
1/12/14	W	72-66	A	10/-	
2/3/13	W	59-51	Н	15/-	
1/19/12	L	49-53	A	-/-	
2/20/11	W	65-49	Н	-/-	
1/30/11	L	47-54	A	-/-	
2/4/10	W	61-58	A	-/-	
1/17/10	W	63-49	Н	-/-	
1/8/09	L	76-80	Н	-/-	

#### Gamecocks in the Rankings

(thru games of 1/19)

Team	SEC	NCAA	Actual
Scoring Offense	3	22	76.9
Scoring Defense	5	30	55.4
Scoring Margin	2	5	+21.5
Field Goal Percentage	2	13	.464
Field Goal %age Def.	3	14	.337
3-Point FG %age	4	123	.323
3-Point FG %age Def.	7	93	.286
3-Point FG Made/Gm.	7	178	5.5
Free Throw Percentage	11	268	.651
Rebounding Offense	5		42.4
Rebounding Defense	3		33.8
Rebounding Margin	3	24	+8.5
Assists	8	87	14.5
Steals	10	126	8.6
Turnover Margin	11	100	+1.9
Turnovers	_	30	13.6
Assist-to-Turnover Ratio	4	49	1.1
Blocked Shots	1	12	5.9
Home Attendance Avg.	1	1	14,533

Alaina Coates	SEC	NCAA	Actual
Scoring	16		12.2
Rebounding	2	44	9.5
Blocks	4	118	1.5
Double-Doubles	2	27	8
Tiffany Mitchell	SEC	NCAA	Actual
Scoring	9	189	14.7
FT Percentage	6	143	.785
Steals	12		1.8
3FG Made/Game	9		1.8
Tina Roy	SEC	NCAA	Actual
3FG Percentage	3	91	.374
3FG Made/Game	6	170	2.0
Khadijah Sessions	SEC	NCAA	Actual
Steals	10		
	10	156	2.0
A'ja Wilson	SEC	156 NCAA	2.0 Actual
A'ja Wilson Scoring			
	SEC	NCAA	Actual
Scoring	SEC 5	NCAA 86	Actual 17.0
Scoring Rebounding	<b>SEC</b> 5 4	NCAA 86 54	Actual 17.0 9.3
Scoring Rebounding FG Percentage	<b>SEC</b> 5 4 2	NCAA 86 54	Actual 17.0 9.3 .547
Scoring Rebounding FG Percentage FT Percentage	SEC 5 4 2 14	NCAA 86 54 32	Actual 17.0 9.3 .547 .643
Scoring Rebounding FG Percentage FT Percentage Blocks	SEC 5 4 2 14 1	NCAA 86 54 32	Actual 17.0 9.3 .547 .643 3.5

3

#### 2015-16 Double-Doubles

Alaina (	Coates (8)	
11/13	Ohio State	17 pts/13 rebs
11/22	at UCLA	12 pts/12 rebs
12/13	Winthrop	29 pts/16 rebs/10 blks
12/16	Hampton	22 pts/12 rebs
12/20	vs. East Carolina	
1/3	Arkansas	11 pts/10 rebs
1/7	at Vanderbilt	11 pts/10 rebs
1/10	Missouri	13 pts/12 rebs
		•
Sarah In	novbioh (1)	
11/15	UNCG	14 pts/11 rebs
A'ja Wil	son (9)	
11/13	Ohio State	20 pts/14 rebs
11/15	UNCG	19 pts/10 rebs
11/22	at UCLA	11 pts/10 rebs
11/27	vs. Arizona State	18 pts/11 rebs
12/6	Duke	28 pts/11 rebs
12/20	vs. East Carolina	15 pts/10 rebs
1/3	Arkansas	11 pts/10 rebs
1/10	Missouri	11 pts/11 rebs
1/14	at Kentucky	26 pts/13 rebs

#### **Road Warriors**

Overall, South Carolina is 219-243 (.474) in road games, including a 50-34 (.595) record during the Dawn Staley era. After a difficult start as the Gamecocks' mentor, Staley has guided her team to three of the program's top five road records in program history, including 2013-14's school-record winning percentage of .833 (10-2). Last season's .818 winning percentage (9-2) was second-best, while the 2012-13 team's .733 (11-4) mark is fifth in program history.

This season, South Carolina is 5-0 in road games.

#### **Ranked Readings**

The Gamecocks have played six games against ranked teams this season and have six more on the schedule, all coming in the next eight outings.

This season against ranked teams, South Carolina averaged 71.5 points on 42.5 percent field goal shooting while holding its opponent to 61.8 points per game on 34.6 percent shooting. Sophomore forward A'ja Wilson leads the offense with 21.5 points per game to go with her 11.3 rebounds per outing. Junior center Alaina Coates also averages a double-double against ranked teams this season – 11.0 points, 10.2 rebounds.

After posting a 20-8 record against ranked opponents since the start of the 2013-14 season, head coach Dawn Staley has a 31-42 mark vs. the nation's best teams during her South Carolina tenure, highlighted by a 19-8 mark when the Gamecocks carry a better ranking than their opponent into the contest.

South Carolina's 10 wins against ranked foes in 2014-15 set a program record, topping the eight wins of the 1979-80 squad. Of last season's 10 wins, five came against a top-10 foe.

#### SEC Story

Head coach Dawn Staley has steadily lifted the Gamecocks' national profile by building the Gamecocks into a consistent SEC contender with back-to-back regular-season titles, shirking decades of difficulty in the

nation's best women's basketball conference.

In her eighth season at the helm, Staley boasts a 72-43 (.626) SEC regular-season record and has finished outside the league's top five just twice – an unprecedented achievement for a program that had finished INSIDE the top five only two times in the previous 17 seasons. Staley's 72 wins include four seasons of double-digit league victories – 10-6 in 2012, 11-5 in 2013, an SECbest 14-2 in 2014 and 15-1 in 2015.

Staley's SEC regular-season record includes a 41-18 (.695) mark at home and a 31-25 (.554) slate on the road.

#### **Fast Start**

South Carolina is looking to start a season 18-0 for just the second time in program history but the second time in as many seasons. The Gamecocks rocketed through the 2014-15 season with 22 straight victories. Prior to that, a 10-0 start was the program's best and was accomplished by the 1981-82, 2012-13 and 2013-14 teams.

#### **Poll Position**

South Carolina remains at No. 2 in the nation in both polls this week, marking the 29th-straight time the Gamecocks have been ranked among the nation's top three teams. South Carolina has held a top-10 position in the Associated Press poll for 40 straight weeks and been ranked in the AP top 25 for 65 consecutive weeks (beginning Dec. 10, 2012), breaking the school record of 62 from Feb. 27, 1979 through Jan. 9, 1983.

#### **Strength in Numbers**

Based on cumulative opponent winning percentage, South Carolina currently has the 21st toughest schedule in the nation. The 26 teams the Gamecocks will face this season have a current winning percentage of .635. The SEC and Pac-12 dominate the top 25 schedules with seven entries each.

With eight games away from Columbia so far this season, the Gamecocks are 4th in the RPI – best in the SEC ahead of Kentucky (7th) and Tennessee (13th) with Mississippi State (25th) also among the top 30. Four others – Texas A&M (31st), Florida (38th), Georgia (34th) and Missouri (43rd) – are in the top 50.

#### **Be Aggressive**

Led by arguably among the best frontcourts in the nation, South Carolina ranks 11th in the country in free throw attempts at 404. The Gamecocks average 23.8 free throw attempts per game, second among teams ranked in the AP Top 25, trailing Florida's 24.0 attempts per game. South Carolina's 263 made free throws is 26th in the nation

#### **Diversified Assets**

Head coach Dawn Staley has compiled an arsenal of offensive weapons that keeps growing throughout the season with no one Gamecock dominating the stat line, especially on offense. While nine different Gamecocks have been the team's top scorer in at least one quarter this season, no Gamecock has led the team in scoring for all four quarters of a game. A single player has topped the team in three quarters just seven times — Alaina Coates (Winthrop), Tiffany Mitchell (at Clemson, at Vandy) and A'ja Wilson (vs. CSUB, Duke, at Kentucky, Texas A&M).

#### A Little Help From My Friends

Playing under one of the best point guards in U.S.

#### 2015-16 Awards

#### **Alaina Coates**

Naismith Early Season Watch List Wooden Award Watch List Preseason All-SEC First Team (Media, Coaches)

#### Bianca Cuevas

Rainbow Wahine Showdown All-Tournament

#### Tiffany Mitchell

Wooden Award Midseason Top 20 Naismith Early Season Watch List USBWA Ann Meyers Drysdale Award Watch List Preseason All-America (AP, Lindy's, Athlon, SI, ESPN) Preseason All-SEC First Team (Media, Coaches) Preseason SEC Player of the Year (Media, Coaches)

#### A'ja Wilson

Wooden Award Midseason Top 20
2015 USA Basketball Female Athlete of the Year
Naismith Early Season Watch List
USBWA Ann Meyers Drysdale Award Watch List
Rainbow Wahine Showdown Tournament MVP
Preseason All-America 2nd Team (Lindy's, SI, ESPN)
Preseason All-America Honorable Mention (AP)
Preseason All-SEC First Team (Media, Coaches)
SEC Player of the Week (Nov. 13-16; Nov. 24-30;
Dec. 1-7; Jan. 12-18)
ESPN National Player of the Week (Jan. 12-18)

women's basketball history, South Carolina has always been committed to finding the teammate with the best shot. Early this season, the Gamecocks were not as proficient in that area as they had been, assisting on 45.9 percent of their field goals (158 of 344) in nonconference action. So far in league play, South Carolina has rediscovered its roots, handing out assists on 68 of 131 made field goals (51.9 percent). In fact, the second-highest scoring Gamecock in league play, Tiffany Mitchell (17.3 ppg) also leads the team in assists (3.0 apg).

#### **Getting Back Where We Belong**

The Gamecocks have steadily marched up the national standings in field goal percentage and field goal percentage defense, ranking 13th and 14th in the nation, respectively. South Carolina has long been among the nation's best defensive teams, adding offensive efficiency in recent seasons. The Gamecocks finished last season ranked fourth in the nation in field goal percentage (.484) and 10th in field goal percentage defense (.349).

South Carolina is currently shooting 46.4 percent from the field and holding opponents to 33.7 percent. Only three teams have shot at least 40.0 percent against the Gamecocks this season with none hitting 45.0 percent. South Carolina is 22nd in the nation in points per game (76.9) and 30th in scoring defense, allowing opponents just 55.4 points per game. Only two opponents this season have scored 65 points against the Gamecocks.

#### **Two Grand**

Junior center Alaina Coates joined senior guard Tiffany Mitchell in the Gamecocks' 1,000-point club against Missouri (Jan. 10), making it the second-straight season a Gamecock team has had multiple 1,000-point

#### **Gamecocks in 2015-16 National Polls**

Poll	Pre	11/16	11/23	11/30	12/7	12/14	12/21	12/28	1/4	1/11	1/18	1/25	2/1	2/8	2/15	2/22	3/1	3/8	3/16	Final
Associated Press	2	2	2	2	2	2	2	2	2	2	2									
Coaches	2	2	2	2	2	2	2	2	2	2	2									

scorers. Before Mitchell and then-senior Aleighsa Welch teammed up on the 2014-15 squad, the last team to boast more than one 1,000-point scorer as 2001-02 when Shaunzinski Gortman and Jocelyn Penn both joined the club. In program history there have been 10 seasons that featured multiple 1,000-point scorers, including three seasons that saw three Gamecocks who surpassed the benchmark.

#### Offensive Operation

Head coach Dawn Staley is often thought of as a defensive coach, but she has steadily built an efficient offensive team over the last few seasons, culminating in the 2014-15 squad's 75.9 points per game (fourth-best in program history and the first new entry in the top five since 1993-94) on 48.4 percent shooting. That group ranked 18th in the nation in scoring and fourth in field goal percentage.

Here's a look at the offense's growth over the last five

Season	PPG (rank)	FG%age (rank)
2015-16	76.9 (22nd)	.464 (13th)
2014-15	75.9 (18th)	.484 (4th)
2013-14	72.9 (63rd)	.474 (6th)
2012-13	61.3 (183rd)	.390 (155th)
2011-12	61.2 (180th)	.398 (121st)
2010-11	58.7 (253rd)	.380 (223rd)

#### **Crunch Time**

This season six games have been in the balance late with the teams within single digits in the last five minutes – #6/10 Ohio State, at UCLA, vs. #16/18 Arizona State, #14/13 Duke, at Vanderbilt, #15/11 Texas A&M – including three in which South Carolina trailed at halftime. The Gamecocks have won all six of those outings behind offensive efficiency and defensive rebounding.

In the last five minutes of those six games, the Gamecocks shot 64.3 percent while allowing just 34.6 percent to their opponent, and South Carolina outrebounded its opponents 35-20 in that segment of the game, including a 24-10 edge in defensive boards.

#### **Quarter Breakdown**

Through 68 quarters this season, South Carolina has out-scored its opponent 49 times with the Gamecocks topping their foe by double digits 16 times, including a season-high differential of 26 (35-9) in the second quarter against Arkansas (Jan. 3). This season's best first-quarter advantage is 19 (26-7) against Winthrop (Dec. 13), third-quarter margin is 22 (29-7) against Arkanas (Jan. 3) and fourth-quarter edge is 17 (27-10) vs. Hampton (Dec. 16). South Carolina has shot at least 50.0 percent in 31 quarters this season with a high of 80.0 percent (8-of-10) in the third quarter against Hampton.

South Carolina's offensive efficiency builds steadily throughout the game as opponents begin to feel the effects of the Gamecocks' formidable frontcourt with 21 of the 31 quarters in which South Carolina has shot at least 50 percent coming in the second half. The Gamecocks shoot a game-high 51.1 percent in the

#### **Team Specialty Stats**

South Carolina-Opponent

	Pts.	Pts.	2nd	Fast
	in	Off	Chance	Break
	Paint	TOs	Pts	Pts
11/13 OSU	52-20	20-14	21-8	16-9
11/15 UNCG	52-18	29-4	16-10	13-8
11/18 at Clem.	24-16	21-2	22-11	8-0
11/20 at UCLA	30-20	8-17	10-9	4-6
11/27 vs. ASU	42-16	18-20	8-9	2-0
11/28 vs. CSUB	48-20	16-7	7-7	2-0
11/29 at Hawaii	36-18	23-5	12-11	6-0
12/6 Duke	42-24	15-6	18-9	15-6
12/13 Winthrop	50-18	20-9	14-10	19-6
12/16 Hampton	ı 42-22	7-18	17-1	2-10
12/20 vs. ECU	46-18	16-6	17-11	2-0
12/22 Elon	40-32	21-17	14-10	9-8
1/3 Ark.	44-10	28-8	20-5	16-2
1/7 at VU	30-30	12-12	6-9	10-6
1/10 Mizzou	34-22	17-9	10-7	14-4
1/14 at UK	38-34	16-9	15-12	0-12
1/17 TAMU	42-22	24-19	8-9	10-10
1/21 at Aub.				
1/24 at MSU				
1/28 Miss.				
1/31 at TAMU	J			
2/4 UK				
2/8 UConn				
2/11 Fla.				
2/15 at Tenn.				
2/18 Ga.				
2/22 at Ala.				
2/25 at Miss.				
2/28 LSU				
Season Avg.	40.7-21.2	18.3-10.7	13.8-8.7	8.7-5.0
SEC Avg.	37.6-23.6	19.4-11.4	11.8-8.4	10.0-6.4

fourth quarter with the third quarter just behind at 49.4 percent this season.

Defensively, of the 10 lowest shooting percentage quarters for opposing teams six have been in the second half, including three of the five lowest.

A more detailed look at the quarter-by-quarter production for the Gamecocks and their opponents.

	SC/Opp	SC/Opp	SC/Opp
Qtr.	Avg. Pts	Avg. Rebs	FG%
1	17.9/13.5	11.4/9.8	.394/.327
2	18.4/13.1	10.0/7.9	.478/.358
3	20.8/14.5	11.1/9.0	.494/.338
4	19.9/14.1	10.6/8.1	.511/.318

Individually, sophomore forward A'ja Wilson has turned in four of the seven double-digit scoring quarters this season, but senior guard Tina Roy owns the top spot with 15 points in the third quarter against Arkansas (Jan. 3). Senior guard Tiffany Mitchell has the highest first-quarter scoring total with nine against both CSUB (Nov. 28) and Winthrop (Dec. 13). Wilson owns the best mark in the other two quarters, turning in 11 in the second quarter against UNCG (Nov. 15) and 12 in the

#### Starters vs. Bench Points

		SC	Opp.	SC	Opp.
		Starters	Starters	Bench	Bench
11/13		58	70	30	10
	UNCG	52	33	40	11
	at Clem.	38	33	29	8
11/22	at UCLA	. 57	55	11	10
11/27	vs. ASU	39	38	21	20
11/28	vs. CSUI	3 56	47	34	24
11/29	at Hawai	i 46	36	21	15
12/6	Duke	64	45	2	10
12/13	Winthrop	p 55	30	31	7
12/16	Hampton	n 69	35	17	15
12/20	vs. ECU	58	47	30	10
12/22	Elon	59	52	19	11
1/3	Ark.	65	24	20	8
1/7	at VU	50	35	21	26
1/10	Mizzou	54	38	29	20
1/14	at UK	59	51	14	11
1/17	TAMU	50	53	9	5
1/21	at Aub.				
1/24	at MSU				
1/28	Miss.				
1/31	at TAMU	J			
2/4	UK				
2/8	UConn				
2/11	Fla.				
2/15	at Tenn.				
2/18	Ga.				
2/22	at Ala.				
2/25	at Miss.				
2/28	LSU				
Season	Avg.	54.7	42.4	22.2	13.0
SEC A	vę.	55.6	40.2	18.6	14.0
	-				

fourth quarter against Ohio State (Nov. 13).

#### **SEC Active Leaders**

Among the SEC's active leaders in seven statistical categories five different Gamecocks are among the top 10 in at least one. Senior Tiffany Mitchell's league-high six entries is not a surprise given the breadth of her resume, but the appearance of sophomore A'ja Wilson at No. 3 on the active blocked shots list (117), which junior Alaina Coates leads, may catch some observers off guard.

Mitchell headlines the South Carolina entries ranking second in scoring (1,614), steals (201) and field goals made (540); third in 3-pointers made (149); fourth in assists (308) and eighth in rebounding (526). She is the highest-ranking guard on the rebounding list, which includes just two other true perimeter players.

Coates is the league's active leader in blocks (152), sits third in rebounds (732) and is 10th in scoring (1,024). She also has a current SEC-high 30 career double-doubles, including eight this season.

Senior Khadijah Sessions holds sixth in steals (151) and eighth in assists (262). Senior Tina Roy is on the 3-pointers made list, coming in at fourth (132).

#### **Great Gamecock Fans**

The state of South Carolina has rallied around head coach Dawn Staley's program in unprecedented numbers. Average attendance has grown steadily over the last three seasons, culminating in this season's sellout of the season-ticket allotment – over 11,000. Only single-game, general admission tickets remain available for purchase.

South Carolina leads the nation in average attendance at 14,533 and is the only program averaging at least 10,000 fans this season. In fact, seven of the top 10 attended games in the Division I women's basketball this season were played at Colonial Life Arena.

#### **Gamecocks Coming Soon!**

Head coach Dawn Staley signed two Gamecocks in the early period, adding espnW Top 100 recruits Araion Bradshaw (Hyde Park, Mass./Tabor Academy) and Mikiah "Kiki" Harrigan (Pembroke Pines, Fla./Flanagan) to the South Carolina's 2016-17 roster.

Bradshaw is ranked No. 32 overall in the class and is the No. 10 guard in the group. An athletic, explosive athlete, she averaged nearly 12.0 points as a junior and was just as disruptive on the defensive end. The 5-foot-6 point guard helped Tabor Academy to the finals of the New England Prep School Athletic Council Class A Tournament and earned a spot on the All-New England Team.

Harrigan is the 12th-ranked forward in the nation and comes in at No. 74 overall in the espnW rankings. The 6-foot-2 forward averaged 15.7 points and 9.1 rebounds as a junior to earn Florida Association of Basketball Coaches Class 8A All-State first-team honors.

Delving more deeply into the numbers, South Carolina's Colonial Life Arena's capacity of 18,000 makes it the seventh-largest women's basketball venue in the nation. South Carolina is the only one of those selling over 50 percent of their capacity as Gamecocks fans are filling Colonial Life Arena at 80.74 percent capacity, the highest of any facility seating at least 10,000 and fifth overall.

Prior to 2015-16, the Gamecocks led the nation in average attendance increase in each of the previous two seasons and paced the country in average attendance in 2014-15 at 12,293. South Carolina played in front of over 10,000 fans 15 times that season with 13 of those coming at Colonial Life Arena. The 17,156 fans that turned out for the Jan. 11 game against Kentucky were just shy of the women's basketball record of 17,712 (vs. Clemson, 11/22/02) at the facility.

#### U-S-A, U-S-A

USA Basketball honored two Gamecocks for their contributions to the Americans' medal count in 2015. Head coach Dawn Staley became the first person to earn Athlete of the Year and Coach of the Year honors from USA Basketball, sharing the 2015 coaching award with

N' and the second Charles							
	Miscellaneous Stats						
Triple-Doubles	2015-16	Career	Record				
Alaina Coates	1	1	1-0				
Double-Doubles	2015-16	Career	Record				
A'ja Wilson	9	14	13-1				
Alaina Coates	8	30	29-1				
Sarah Imovbioh	1	1	1-0				
Tiffany Mitchell	0	4	4-0				
20+ Points	2015-16	Career	Record				
A'ja Wilson	5	10	9-1				
Alaina Coates	2	10	9-1				
Tiffany Mitchell	1	14	14-0				
Bianca Cuevas	1	2	2-0				
Tina Roy	1	1	1-0				
10 P.	2015 16		D 1				
10+ Points	2015-16	Career	Record				
Tiffany Mitchell	17	91	82-9				
Alaina Coates	12	59	56-3				
A'ja Wilson	13	42	39-3				
Bianca Cuevas	6	14	14-0				
Tina Roy	4	16	14-2				
Khadijah Sessions	3	23	22-1				
Jatarie White	2	4	4-0				
Sarah Imovbioh	2	2	2-0				
Asia Dozier	1	14	13-1				
10+ Rebounds	2015-16	Career	Record				
Alaina Coates	9	34	33-1				
A'ja Wilson	9	14	13-1				
Sarah Imovbioh	3	3	3-0				
Tiffany Mitchell	0	7	6-1				
Asia Dozier	0	1	1-0				
5+ Assists	2015-16	Career	Record				
Tiffany Mitchell	2	13	13-0				
Khadijah Sessions	2	12	12-0				
Asia Dozier	2	10	10-0				
Bianca Cuevas	1	6	6-0				
Tina Roy	0	5	5-0				
5+ Steals	2015-16	Career	Record				
Bianca Cuevas	1	1	1-0				
Tiffany Mitchell	0	8	8-0				
5+ Blocks	2015-16	Career	Record				
A'ja Wilson	3	4	3-1				
Alaina Coates	1	4	4-0				
Luma Coates	1	1	1-0				

Sean Miller. Sophomore forward A'ja Wilson earned USA Basketball Female Athlete of the Year honors for her MVP effort at the FIBA U19 Women's World Championship.

Two other Gamecocks also represented USA Basketball last summer. Senior Tiffany Mitchell and junior Alaina Coates on the U.S. Pan Am Games silver medal team.

#### **Highest Honors**

Experts have their eye on three Gamecocks in the running for national player of the year honors – senior guard Tiffany Mitchell, junior center Alaina Coates and sophomore forward A'ja Wilson. South Carolina is in elite company with that many players in the running.

The Wooden Award got the streak going, announcing its 30-player watch list, which featured all the Gamecocks. South Carolina joined UConn as the only schools with three players selected. The organization released its Midseason Top 20 on Jan. 15, tapping Mitchell and Wilson.

The trio also appeared on the Naismith Early Season Watch List, which included the 50 best players in the nation. South Carolina was one of three teams with three entries.

The USBWA announced its 20-member watch list for the Ann Meyers Drysdale Award, which included Mitchell and Wilson, putting South Carolina among just three programs with multiple players recognized.

#### **Legacy of Leadership**

South Carolina has thrived under excellent leadership from its team-selected captains the last few seasons. While some thought that area would be a question mark heading into this season, the Gamecocks selected their four returning seniors — Asia Dozier, Tiffany Mitchell, Tina Roy and Khadijah Sessions — as their captains. All but Roy have served in that capacity at least once prior to this season.

#### Mitchell's March

Senior guard Tiffany Mitchell has worked her way into the annual national player of the year conversations over the last two seasons, and expectations are the same this season for the two-time All-American and reigning

back-to-back SEC Player of the Year. Ranking among the SEC's best in numerous categories over the last three seasons, Mitchell is steadily moving up various Gamecocks' career charts as well.

Here are a few of the career benchmarks she has a chance to catch:

chance to can	U11.		
Category	Current	Chasing	To Go
Points	1,614 (9th)	1,620 (8th)	6
3FG Made	149 (7th)	152 (6th)	3
FT Made	385 (5th)	411 (4th)	26
FT Att.	505 (7th)	513 (6th)	8
Steals	201	212 (10th)	11
Minutes	3,616 (9th)	3,685 (8th)	69
Games	121	125 (10th)	4

#### Games Led Team In...

(Tied for team lead in each category included)

Scoring	2015-16	Career	Record
A'ja Wilson	8	23	21-2
Tiffany Mitchell	6	43	41-2
Alaina Coates	2	14	13-1
Tina Roy	2	4	4-0
Bianca Cuevas	1	3	3-0
Khadijah Sessions	0	3	2-1
Asia Dozier	0	2	2-0

15-16	Career	Record
10	44	42-2
8	17	16-1
2	2	2-0
1	1	1-0
0	10	9-1
	8	10 44 8 17 2 2 1 1

Assists	2015-16	Career	Record
Khadijah Sessions	6	28	26-2
Tina Roy	5	15	15-0
Tiffany Mitchell	4	33	31-2
Asia Dozier	3	16	16-0
Bianca Cuevas	1	9	8-1
Alaina Coates	1	2	2-0
Sarah Imovbioh	1	1	1-0

#### 2015-16 Scoring Differentials

 Largest lead in a win
 by 52 (84-32), 4th-3:11, vs. Winthrop, 12/13

 Largest deficit overcome to win
 by 11 (19-30), 2nd-3:43 at Kentucky, 1/14

#### 2015-16 Roster

No.	Name	Pos.	Ht.	Yr.	Hometown/Last School
1	Bianca Cuevas	G	5-6	So.	Bronx, N.Y./Nazareth Regional
4	Doniyah Cliney	G	6-0	R-Fr.	Newark, N.J./Malcolm X Shabazz
5	Khadijah Sessions	G	5-8	Sr.	Myrtle Beach, S.C./Myrtle Beach
10	Allisha Gray*	G	6-0	Jr.	Sandersville, Ga./North Carolina
15	Tiffany Davis	G	5-7	Jr. Jr.	Houston Texas/Westbury Christian
22	A'ja Wilson	F	6-5	So.	Hopkins, S.C./Heathwood Hall
23	Tina Roy	G	5-11	Sr.	Kaplan, La./Kaplan
24	Sarah Imovbioh	F	6-2	Sr.	Abuja, Nigera/Virginia
25	Tiffany Mitchell	G	5-9	Sr.	Charlotte, N.C./Providence Day
31	Asia Dozier	G/F	6-0	Sr.	Columbia, S.C./Spring Valley
	Kaela Davis*	G	6-2		, ,
35				Jr.	Suwanee, Ga./Georgia Tech
40	Jatarie White	F	6-4	So.	Charlotte, N.C./Providence Day
41	Alaina Coates	С	6-4	Jr.	Irmo, S.C./Dutch Fork
44	India Farmer	F	6-0	Jr.	North Myrtle Beach, S.C./North Myrtle Beach
* indi	cates will sit out 2015	16 due to	NCAA t	ransfer rul	es

inaicutes with sit out 2019-10 due to 14 6.711 transfer ri

Head Coach: Dawn Staley

Assoc. Head Coach: Lisa Boyer

Assistant Coaches: Nikki McCray-Penson, Fred Chmiel

#### **Double-Double Trouble**

The most recent addition to the Gamecocks' 1,000-point club, junior center Alaina Coates has the size and skill to take over games against any opponent and continues to grow more comfortable in that role. With eight double-doubles this season, she is among the SEC top 20 in both scoring (16th, 12.2 ppg) and rebounding (2nd, 9.5 rpg).

Coates became the 31st member of the 1,000-point club in the first 30 seconds of the win over No. 20/-Missouri (Jan. 10) but just the 13th member to also amass 700 career rebounds - a number she reached against the Tigers as well.

With 30 career double-doubles, during which the Gamecocks are 29-1, she is sixth in program history in that category, just two shy of reaching the all-time top five, which has not changed since Marsha Williams moved into the No. 2 spot in 1992-93 with 44. (The school record of 70 belongs to Sheila Foster, 1979-82.) With three straight double-doubles to open league play, Coates matched and then broke Williams' school record for double-doubles in SEC action, previously 11 now 13.

The SEC's active leader with 152 career blocks, Coates is third in South Carolina history in the category. She is just 25 shy of Lakesha Tolliver's (2004-07) career record of 177.

#### **Hometown Hero**

Sophomore forward A'ja Wilson has lived up to her billing, both this season being selected to the watch lists for the Wooden, Naismith and the USBWA Drysdale awards and last season as the SEC Freshman of the Year, First-Team All-SEC selection and the first Gamecock freshman to earn All-America honors.

This season, Wilson has been the Gamecocks' top scorer eight times and top rebounder in eight games. She leads the SEC in blocks per game (3.5) and doubledoubles (9), categories in which she ranks fifth and 19th in the nation, respectively. Wilson is also among the SEC's top five in scoring (5th, 17.0), rebounding (4th, 9.3) and field goal percentage (2nd, .547).

Named SEC Player of the Week three times in the first four weeks of the season, Wilson added a fourth honor after leading the Gamecocks to comeback wins at #9/9 Kentucky and over #15/11 Texas A&M.

The sophomore's numbers have not just come in volume but in importance - 12 of her 20 points against #6/10 Ohio State (Nov. 13) came in the fourth quarter, including six of the team's 10 in the final 2:35; scoring and rebounding late at UCLA (Nov. 22) put Gamecocks on top in final 3:00 of tight game; three rebounds in final 18 seconds of tie game vs. #16/18 Arizona State (Nov. 27) led to game-winning free throws with 0.6 seconds to play; 10 points in fourth quarter vs. CSU Bakersfield (Nov. 28) broke open seven-point game heading into the period; 20 second-half points against Duke included 12 of the team's 16 in the third quarter and six in the final 1:45 of the game; and nine points of 15-2 fourth-quarter run to break open a 56-56 tie at #9/9 Kentucky (Jan. 14).

#### **Zone Buster**

Senior guard Tina Roy opened her fifth and final season with the Gamecocks in the starting lineup after great offseason and preseason work. The Kaplan, La., native struggled to get her shot on track early, though, and ceded her starting role after nine games. Roy returned from the holiday break with a renewed sense of urgency around practice, and the change has shown in games.

Roy kicked off 2016 by tying the school record for made 3s in an SEC game, burying seven against Arkansas (Jan. 3) and followed that with four at Vanderbilt (Jan. 7) and again at #9/9 Kentucky (Jan. 14). Entering the season hitting 29.5 percent from 3-point range in her career, Roy is hitting 37.4 percent from behind the arc this season to rank third in the league, including 45.7 percent so far in conference play to rank second. Her early scoring burst in conference play has her ranked 27th in the league with 9.8 points per SEC game, which includes a league-leading 3.2 3-pointers made per game.

#### The Senior Sessions

Named a team captain for the second time in three seasons, senior Khadijah Sessions has had a vice-like grip on the starting point guard spot for the Gamecocks over the last three seasons. After leading the team to backto-back SEC regular-season championships and the program's first NCAA Final Four during that stretch, the Myrtle Beach, S.C., native took the challenge of expanding her offensive game to force opposing defenses to honor her as a scoring threat, especially in the half-

Sessions has delivered so far, shooting a career-best 50.0 percent from the field this season, including 56.0 percent in SEC play, during which she is 5-of-9 (.556) from 3-point range as well. She has scored at least five points 13 times through 17 games, including three double-digit outings. Through five conference games, Sessions averages 8.4 points, while still averaging 2.0 assists per game and 2.2 steals.

#### Around the SEC

	SEC Games			Overall		
	$\mathbf{W}$	L	Pct.	$\mathbf{W}$	L	Pct.
South Carolina	5	0	1.000	17	0	1.000
Mississippi St.	4	1	.800	17	2	.894
Texas A&M	3	2	.600	13	5	.722
Arkansas	3	2	.600	8	10	.444
Florida	3	2	.600	15	3	.833
Kentucky	3	2	.600	14	2	.875
Tennessee	2	2	.500	11	6	.647
Vanderbilt	2	2	.500	13	4	.764
Alabama	2	3	.400	13	5	.722
Auburn	2	3	.400	12	6	.667
Missouri	2	3	.400	15	3	.833
Georgia	1	4	.200	13	5	.722
LSU	1	4	.200	7	11	.389
Ole Miss	1	4	.200	9	9	.500

#### **Today's Games**

#### January 21

Alabama at #22/23 Florida, 7 p.m. (SECN+) Arkansas at LSU, 8 p.m. (SECN+) #10/10 Mississippi State at Georgia, 7 p.m. (SECN+) #9/9 Kentucky at Ole Miss, 9 p.m. (SECN) #23/- Missouri at #13/12 Texas A&M, 8 p.m. (SECN+) Vanderbilt at #18/22 Tennessee, 7 p.m. (SECN)

> Rankings are listed as AP/ESPN Poll All Times Eastern; TV Network in ()

#### AP Top 25 (Week of Jan. 18)

	(Week of Juli 10)	
1.	Connecticut	16-0
2.	South Carolina	17-0
3.	Notre Dame	16-1
4.	Baylor	18-1
2. 3. 4. 5. 6. 7.	Maryland	16-2
6.	Texas	16-1
7.	Ohio State	13-4
8.	Arizona State	15-3
9.		14-2
10.	Mississippi State	16-2
11.	Oregon State	14-3
12.	Stanford	14-4
13.	Texas A&M	13-5
14.	Florida State	14-4
15.	South Florida	12-4
16.	Miami (FL)	17-2
17.	Louisville	14-5
18.	Tennessee	11-5
19.	Oklahoma	12-4
	UCLA	12-5
21.	Michigan State	13-4
22.	Florida	15-3
23.	Missouri	15-3
	DePaul	14-6
25.	West Virginia	15-4

#### **USA Today Coaches Top 25**

1.	(Week of Jan. 18) Connecticut	16-0
<u>2.</u>	South Carolina	17-0
3. <u>4.</u> <u>5.</u> 6.	Notre Dame	16-1
4.	Baylor	18-1
<u>5.</u>	Maryland	16-2
6.	Texas	16-1
<u>7.</u>	Ohio State	13-4
8.	Oregon State	14-3
<u>9.</u>	Kentucky	14-2
<u> 10.</u>	Mississippi State	16-2
<i>11.</i>	Arizona State	15-3
<i>12.</i>	Texas A&M	13-5
13.	Florida State	14-4
14.	Stanford	14-4
<u>15.</u>	South Florida	12-4
16.	Miami (FL)	17-2
<u>17.</u>	Louisville	14-5
18.	Michigan State	13-4
19.	Oklahoma	12-4
20.	Northwestern	13-5
21.	DePaul	14-6
22.	Tennessee	11-5
23.	Florida	15-3
24.	Syracuse	14-4
25.	UCLA	12-5

#### South Carolina's Record When...

	SEC	All
Record	5-0	17-0
Playing a ranked opponent	3-0	6-0
Playing at home	3-0	9-0
Playing on the road		
Playing at neutral site		
Leading at half	2-0	12-0
Trailing at half	2-0	4-0
Tied at half	1-0	1-0
Playing an overtime game	0-0	0-0
0 players score in double figures	0-0	0-0
1 player scores in double figures	0-0	0-0
2 players score in double figures	1-0	3-0
3 players score in double figures		
4 players score in double figures		
5 players score in double figures		
More than 5 players in double figures		
Stantons out occus annon and a stantons	4.0	15.0
Starters out-score opponent's starters  Opponent's starters score equal/more		
Bench out-scores opponent's bench		
Opponent's bench scores equal/more	1-0	2-0
SC Starters out-score SC Bench	5-0	17-0
SC Bench out-scores/ties SC Starters		
oo belleli out scores ites oo starters	0 0	
Shooting 50% or better	2-0	5-0
Shooting between 40-49%	2-0	10-0
Shooting between 30-39%		
Shooting less than 30%		
Opponent shoots 50% or better	0-0	0-0
Opponent shoots between 40-49%		
Opponent shoots between 30-39%		
Opponent shoots less than 30%	1-0	4-0
Shooting better than opponent	5-0	17-0
Shooting worse than/equal to opponent		
	4.0	15.0
Having more FTs made than opponent		
Having equal/less FTs made than opponent	1-0	2-0
Out-rebounding opponent	4-0	15-0
Having equal/less rebounds than opponent		
III . TO I	1.0	5.0
Having more TOs than opponent		
Having equal or less TOs than opponent	4-0	12-0
Attempting more FT than 3FG	4-0	12-0
Attempting equal/less FT than 3FG		
Making 5 or more 3FGs		
Making less than 5 3FGs		
Making no 3 FGs	0-0	0-0
Attempting 15 or more 3FGs		
Attempting less than 15 3FGs	2-0	7-0

	SEC	All
No South Carolina players foul out	5-0	16-0
One or more SC players foul out	0-0	1-0
Having 20 or more assists	0-0	2-0
Having less than 20 assists	5-0	15-0
Scoring more pts. in paint than opponent	4-0	16-0
Scoring equal/less pts. in paint than opp	1-0	1-0
Scoring more pts. off TOs than opponent	4-0	13-0
Scoring equal/less pts. off TOs than opp	1-0	4-0
Scoring more 2nd-chance pts.		
Scoring equal/less 2nd-chance pts	2-0	4-0
Scoring more fast break pts		
Scoring equal/less fast break pts	2-0	4-0
Wearing white uniforms		
Wearing black uniforms		
Wearing pink uniforms	0-0	0-0
Playing in tournaments/classics		4-0
Playing on live television	5-0	15-0
Playing in November		7-0
Playing in December		5-0
Playing in January	5-0	5-0
Playing in February	0-0	0-0
Playing in March		
Playing during the day		
Playing at night	2-0	7-0
Playing on Sunday		
Playing on Monday	0-0	0-0
Playing on Tuesday	0-0	1-0
Playing on Wednesday		
Playing on Thursday		
Playing on Friday		
Playing on Saturday		
Margin is less than 5 pts	1-0	3-0
Margin is between 5-9		
Margin is between 10-19		
Margin is 20 pts. or more		
Having a 20-pt. scorer	4-0	9-0
Having a 30-pt. scorer		
Scoring 49 points or less	0-0	0-0
Scoring 50-59 points		
Scoring 60-69 points		
Scoring 70-79 points		
Scoring 80-89 points		
Scoring 90-99 points		
Scoring 100 points or more		

#### 2015-16 Team High/Low

South Carolina Highs	South Carolina Lows	Category	Opponent Lows	Opponent Highs
92 vs. UNCG, 11/15	59 vs. Texas A&M, 1/17	Points in Game	32, Arkansas, 1/3	80, Ohio State, 11/13
85 vs. Arkansas, 1/3	59 vs. Texas A&M, 1/17	(SEC)	32, Arkansas, 1/3	62, at Kentucky, 1/14
56 (2nd) vs. Hampton, 12/16	26 (1st) vs. Texas A&M, 1/17	Points in a Half	13 (1st), Winthrop, 12/13	47 (1st), Ohio State, 11/13
45 (2nd) at Kentucky, 1/14	26 (1st) vs. Texas A&M, 1/17	(SEC)	14 (2nd), Arkansas, 1/3	41 (2nd), Missouri, 1/10
35 (2nd) vs. Arkansas, 1/3	8 (1st) at Kentucky, 1/14	Points in a Quarter	5 (1st), Missouri, 1/10	26 (1st), Ohio State, 11/13
35 (2nd) vs. Arkansas, 1/3	8 (1st) at Kentucky, 1/14	(SEC)	5 (1st), Missouri, 1/10	24 (4th), Missouri, 1/10
35 vs. CSUB, 11/28	23 vs. Texas A&M, 1/17	Field Goals Made	13, Arkansas, 1/3	26, Ohio State, 11/13
35 vs. UNCG, 11/15	23 at Clemson, 11/18			
33 vs. Arkansas, 1/3	24 vs. Missouri, 1/10	(SEC)	13, Arkansas, 1/3	25, Texas A&M, 1/17
69 vs. Ohio State, 11/13	50 at Vanderbilt, 1/7	Field Goal Attempts	43, at Clemson, 11/18	80, Ohio State, 11/13
63 vs. Kentucky, 1/14	50 at Vanderbilt, 1/7	(SEC)	53, at Vanderbilt, 1/7	68, Texas A&M, 1/17
63 vs. Arkansas, 1/13	, , , , , , , , , , , , , , , , , , , ,	(3.3.2)		, , ,
.548 (34-62) vs. Winthrop, 12/13	.365 (23-63) at Clemson, 11/18	FG Percentage	.241 (13-54), Arkansas, 1/3	.442 (23-52), Elon, 12/22
.524 (33-63) vs. Arkansas, 1/13	.412 (26-63) at Kentucky, 1/14	(SEC)	.241 (13-54), Arkansas, 1/3	.415 (22-53), at Vanderbilt, 1/7
11 vs. Arkansas, 1/3	1 vs. Arizona State, 11/17	3-Point FG Made	1, Arkansas, 1/3	10, Ohio State, 11/13
11 vs. / ((Raiisas, 1/5)	1 vs. mizona state, 11/1/	5-1 ome 1 G Made	1, Winthrop, 12/13	10, Olilo State, 11/13
11 vs. Arkansas, 1/3	2 vs. Texas A&M, 1/17	(SEC)	1, Arkansas, 1/3	4, Missouri, 1/10
11 Vs. Arkunsus, 175	2 vs. 1exus AOW, 1/1/	(SEC)	1, Arkunsus, 115	4, at Vanderbilt, 1/7
25 at Clemson, 11/18	10 Dl 12/6	2 D-1-4 EC A+++	7 T A 9 r M 1/17	
2) at Clemson, 11/18	10 vs. Duke, 12/6	3-Point FG Attempts	7, Texas A&M, 1/17	23, vs. ECU, 12/20
22 41 1/2	10 T 4234 1/17	(SEC)	7, at Clemson, 11/18	23, Ohio State, 11/13
23 vs. Arkansas, 1/3	12 vs. Texas A&M, 1/17	(SEC)	7, Texas A&M, 1/17	21, Missouri, 1/10
32 vs. Missouri, 1/10	8 vs. Arkansas, 1/3	Free Throws Made	4, Winthrop, 12/13	18, Missouri, 1/10
				18, Ohio State, 11/13
32 vs. Missouri, 1/10	8 vs. Arkansas, 1/3	(SEC)	5, Texas A&M, 1/17	18, Missouri, 1/10
-			5, Arkansas, 1/3	
43 vs. Missouri, 1/10	12 vs. Winthrop, 12/13	Free Throw Attempts	8, Texas A&M, 1/17	25, at UCLA, 11/22
			8, Hampton, 12/16	
43 vs. Missouri, 1/10	13 vs. Arkansas, 1/3	(SEC)	8, Texas A&M, 1/17	21, Missouri, 1/10
.875 (14-16) at UCLA, 11/22	.478 (11-23) at Vanderbilt 1/7	FT Percentage	.267 (4-15), Winthrop, 12/13	.929 (13-14), vs. ECU, 12/20
.744 (32-43) vs. Missouri, 1/10	.478 (11-23) at Vanderbilt, 1/7	(SEC)	.500 (5-10), Arkansas, 1/3	.867 (13-15), at Vanderbilt, 1/7
54 vs. ECU, 12/20	30 at Vanderbilt, 1/7	Rebounds	19, Hampton, 12/16	43, Texas A&M, 1/17
	30 at Hawaii, 11/29			43, at Kentucky, 1/14
48 vs. Arkansas, 1/3	30 at Vanderbilt, 1/7	(SEC)	26, Arkansas, 1/3	43, Texas A&M, 1/17
				43, at Kentucky, 1/14
25 vs. UNCG, 11/15	6 vs. Arizona State, 11/27	Assists	3, Ohio State, 11/13	16, vs. CSUB, 11/28
25 vs. Winthrop, 12/13				
18 vs. Arkansas, 1/3	10 vs. Missouri, 1/10	(SEC)	7, at Kentucky, 1/14	12, Texas A&M, 1/17
			,	12, at Vanderbilt, 1/7
15 vs. UNCG, 11/15	3 at Kentucky, 1/14	Steals	0, at Clemson, 11/18	13, at UCLA, 11/22
	3 vs. Hampton, 12/16			13, Ohio State, 11/13
14 vs. Missouri, 1/10	3 at Kentucky, 1/14	(SEC)	3, at Kentucky, 1/14	10, Texas A&M, 1/17
16 vs. Winthrop, 12/13	0 at Vanderbilt, 1/7	Blocked Shots	0, at Clemson, 11/18	10, Ohio State, 11/13
10 at Kentucky, 1/14	0 at Vanderbilt, 1/7	(SEC)	1, at Vanderbilt, 1/7	7, Texas A&M, 1/17
	2	(225)	1, Arkansas, 1/3	. ,
21 vs. Arizona State, 11/27	5 vs. CSUB, 11/28	Turnovers	9, Hampton, 12/16	21, UNCG, 11/15
21 at UCLA, 11/22	5 at Clemson, 11/18	Turnovers	9, at UCLA, 11/22	21, 51100, 11/1)
16 vs. Texas A&M, 1/17	11 at Kentucky, 1/14	(SEC)	13, at Kentucky, 1/14	20, Missouri, 1/10
10 vs. 18xus AO W, 1/1/	11 at Kentucky, 1/14 11 at Vanderbilt, 1/7	(SEC)	13, at Vanderbilt, 1/7	20, 1/11/30/01/1, 1/10
22 vs. Missouri, 1/10	11 vs. Arkansas, 1/3	Fouls	17, Arkansas, 1/3	34, Missouri, 1/10
,	11 VS. AIKAIISAS, 1/3	rouis	1/, AIKalisas, 1/3	J-1, IVIISSOUII, 1/10
22 at Hawaii, 11/29	11 m Aubania 1/2	(SEC)	17 Aubanaga 1/2	22 Minorui 1/10
22 vs. Missouri, 1/10	11 vs. Arkansas, 1/3	(SEC)	17, Arkansas, 1/3	32, Missouri, 1/10

#### **2015-16 Individual Superlatives**

Category	South Carolina	Opponent
Points in Game	29 by Alaina Coates vs. Winthrop, 12/13	36 by Kelsey Mitchell, Ohio State, 11/13
(SEC)	26 by A'ja Wilson vs. Texas A&M, 1/17	17 by Jordan Jones, Texas A&M, 1/17
	26 by A'ja Wilson at Kentucky, 1/14	
Points in a Half	20 (2nd) by A'ja Wilson vs. Duke, 12/6	21 (2nd) by Kelsey Mitchell, Ohio State, 11/13
	15 (2nd) by A'ja Wilson at Kentucky, 1/14	12 (2nd) by Jordan Jones, Texas A&M, 1/17
	15 (2nd) by Tiffany Mitchell at Vanderbilt, 1/7	
	15 (2nd) by Tina Roy vs. Arkansas, 1/3	
Points in a Quarter	15 (3rd) by Tina Roy vs. Arkansas, 1/3	13 (4th) by Kelsey Mitchell, Ohio State, 11/13
(SEC)	15 (3rd) by Tina Roy vs. Arkansas, 1/3	9 (2nd) by Rebekah Dahlman, at Vanderbilt, 1/7
Field Goals Made	13 by Alaina Coates vs. Winthrop, 12/13	10 by Kelsey Mitchell, Ohio State, 11/13
(SEC)	11 by A'ja Wilson vs. Texas A&M, 1/17	7 by Chelsea Jennings, Texas A&M, 1/17
	11 by A'ja Wilson at Kentucky, 1/14	7 by Courtney Walker, Texas A&M, 1/17
		7 by Janee Thompson, at Kentucky, 1/14
Field Goal Attempts	19 by A'ja Wilson vs. Texas A&M, 1/17	24 by Kelsey Mitchell, Ohio State, 11/13
	19 by A'ja Wilson vs. Duke, 12/6	
(SEC)	19 by A'ja Wilson vs. Texas A&M, 1/17	18 by Courtney Walker, Texas A&M, 1/17
FG Percentage	1.00 (3-3) by Alaina Coates vs. Missouri, 1/10	.750 (3-4) by Kendall Shaw, at Vanderbilt, 1/7
	1.00 (3-3) by Tina Roy vs. Elon, 12/22	
	1.00 (3-3) by Shay Colley vs. CSU Bakersfield, 11/28	
(SEC)	1.00 (3-3) by Alaina Coates vs. Missouri, 1/10	.750 (3-4) by Kendall Shaw, at Vanderbilt, 1/7
3-Point FG Made	7 by Tina Roy vs. Arkansas, 1/3	4 by Katie Hempen, vs. Arizona State, 11/27
		4 by Ameryst Alston, Ohio State, 11/13
		4 by Kelsey Mitchell, Ohio State, 11/13
(SEC)	7 by Tina Roy vs. Arkansas, 1/3	3 by Jordan Jones, Texas A&M, 1/17
3-Point FG Attempts	12 by Tina Roy vs. Arkansas, 1/3	9 by Kelsey Mitchell, Ohio State, 11/13
(SEC)	12 by Tina Roy vs. Arkansas, 1/3	7 by Rebekah Dahlman, at Vanderbilt, 1/7
3-Point FG Percentage	1.00 (3-3) by Tina Roy vs. Elon, 12/22	.800 (4-5) by Ameryst Alston, Ohio State, 11/13
(SEC)	.667 (4-6) by Tina Roy at Vanderbilt, 1/7	.600 (3-5) by Jordan Jones, Texas A&M, 1/17
Free Throws Made	8 by Tiffany Mitchell vs. Missouri, 1/10	12 by Kelsey Mitchell, Ohio State, 11/13
(07.0)	8 by A'ja Wilson vs. Duke, 12/6	
(SEC)	8 by Tiffany Mitchell vs. Missouri, 1/10	7 by Jordan Frericks, Missouri, 1/10
Free Throw Attempts	12 by Alaina Coates vs. Missouri, 1/10	13 by Kelsey Mitchell, Ohio State, 11/13
(SEC)	12 by Alaina Coates vs. Missouri, 1/10	8 by Jordan Frericks, Missouri, 1/10
ET Dancomtono	1.00 (6-6) by Alaina Coates vs. Elon, 12/22	8 by Cierra Porter, Missouri, 1/10 1.00 (6-6) by Jada Payne, East Carolina, 12/20
FT Percentage	1.00 (6-6) by Tiffany Mitchell at UCLA, 11/22	1.00 (0-0) by Jada Payne, East Caronna, 12/20
(SEC)	1.000 (5-5) by Tiffany Mitchell at Kentucky, 1/14	1.000 (4-4) by Alexis Jennings, at Kentucky, 1/14
Rebounds	16 by Alaina Coates vs. Winthrop, 12/13/15	15 by Shayla Cooper, Ohio State, 11/13
(SEC)	13 by Aja Wilson at Kentucky, 1/14	10 by Batouly Camara, at Kentucky, 1/14
Assists	6 by Khadijah Sessions vs. Winthrop, 12/13	8 by Shay Burnett, Elon, 12/22
71331313	6 by Bianca Cuevas vs. CSU Bakersfield, 11/28	o by only burnett, Elon, 12/22
	6 by Asia Dozier vs. UNCG, 11/15	
	6 by Tina Roy vs. UNCG, 11/15	
(SEC)	5 by Tiffany Mitchell at Vanderbilt, 1/7	5 by Courtney Walker, Texas A&M, 1/17
Steals	5 by Bianca Cuevas vs. Missouri, 1/10	6 by Jordin Canada, at UCLA, 11/22
(SEC)	5 by Bianca Cuevas vs. Missouri, 1/10	2 by Jordan Jones, Texas A&M, 1/17
` ′		2 by Courtney Walker, Texas A&M, 1/17
		2 by Courtney Williams, Texas A&M, 1/17
		2 by Evelyn Akhator, at Kentucky, 1/14
		2 by Rebekah Dahlman, at Vanderbilt, 1/7
		2 by Jasmine Jenkins, at Vanderbilt, 1/7
		2 by Melissa Wolff, Arkansas, 1/3
Blocked Shots	10 by Alaina Coates vs. Winthrop, 12/13	4 by Kaylah Lupoe, Hampton, 12/16
(SEC)	8 by A'ja Wilson vs. Texas A&M, 1/17	1 by 8 players
	8 by A'ja Wilson at Kentucky, 1/14	
Turnovers	8 by Tiffany Mitchell vs. Ohio State, 11/13	8 by Shayla Cooper, Ohio State, 11/13
(SEC)	4 by A'ja Wilson vs. Texas A&M, 1/17	5 by Jordan Jones, Texas A&M, 1/17
	• •	5 by Janee Thompson, at Kentucky, 1/14

#### **Gamecock Career Highs**

#### Alaina Coates

29 vs. Winthrop, 12/13/15 Pts FG 13 vs. Winthrop, 12/13/15 **FGA** 16 vs. Vanderbilt, 1/5/14 FG% 1.000 (7-7) vs. SC St, 12/22/13 FT 11 at San Diego St., 11/23/13 15 at San Diego St., 11/23/13 FTA FT% 1.000 (10-10) vs. North Carolina, 3/27/15 17 vs. Kentucky, 1/9/14 Reb

Off Reb 7 vs. Kentucky, 1/9/14

Def Reb 13 vs. CSU Northridge, 3/23/14

Blk 10 vs. Winthrop, 12/13/15

Stl 3, 3x, last vs. UNCG, 11/15/15

Asst 3, 4x, last vs. Texas A&M, 1/17/16

Min 34 vs. Texas A&M, 1/17/16

#### Bianca Cuevas

21 at Ole Miss, 2/1/15 Pts FG 8 vs. CSUB, 11/28/15 **FGA** 14 at Georgia, 2/5/15 .833 (5-6) at Hampton, 12/17/14 FG% 2, 5x, last vs. CSUB, 11/28/15 3FG 3FGA 6 vs. Clemson, 11/20/14 .667 (2-3) at Hampton, 12/17/14 3FG % FT 9 at Ole Miss, 2/1/15 FTA 11 at Ole Miss, 2/1/15 1.000 (5-5) vs. Syracuse, 3/22/15 FT % 4, 6x, last vs. Duke, 12/6/15 Reb Off Reb 3 vs. Alabama, 1/29/15 Blk 2 vs. NC Central, 12/1/14 Stl 5 Missouri, 1/10/16 6 vs. CSUB, 11/28/15 Asst Min 29 at Hawaii, 11/29/15

#### Asia Dozier

Pts 16, 2x, at San Diego St., 11/23/13 FG 6, 2x, last at Alabama, 1/8/15 **FGA** 13 at San Diego St., 11/23/13 FG % 1.00 (4-4) at Kentucky, 2/14/13 3FG 4, 2x, last vs. Syracuse, 3/22/15 3FGA 10 at San Diego St., 11/23/13 3FG % 1.000 (2-2), 3x, last vs. East Carolina, FT 4, 3x, last vs. Florida State, 3/29/15 7 vs. Elon, 11/9/12 FTA 1.000 (4-4), 2x, last vs. Florida State, 3/29/15 FT % 10 vs. Elon, 11/9/12 Reb Off Reb 4 vs. Elon, 11/9/12 Blk 3 at Kentucky, 3/1/15 Stl 2, 9x, last vs. Hampton, 12/16/15 6, 3x, last vs. UNCG, 11/15/15 Asst Min 40 at Arkansas, 1/2/14

#### India Farmer

3, 2x, last vs. Alabama, 1/19/14 Pts **FGA** 3 vs. NC Central, 12/2/13 2 vs. NC Central, 12/2/13 3FGA FT 2 at Florida, 1/19/15 FTA 2, 2x, last, at Florida, 1/19/15 FT % 1.000 (2-2) at Florida, 1/19/15 Reb 3 vs. NC Central, 12/2/13 Blk 2 vs. UNCG, 11/15/15 11 vs. NC Central, 12/2/13 Min

#### Sarah Imovbioh

Pts 19 vs. Hampton, 12/16/15 FG 6 vs. Hampton, 12/16/15 **FGA** 8 vs. Hampton, 12/16/15 FG% 1.00 (3-3) vs. Winthrop, 12/13/15 FΤ 7 vs. Hampton, 12/16/15 9 vs. Hampton, 12/16/15 FTA FT % .777 (7-9) vs. Hampton, 12/16/15 Reb 12 vs. East Carolina, 12/20/15 Off Reb 5, 2x, last vs. Hampton, 12/16/15 Def Reb 8 vs. East Carolina, 12/20/15 Stl 2, 2x, last at Clemson, 11/18/15 Asst 2, 2x, last vs. Missouri, 1/10/16 Min 24 vs. Hampton, 12/16/15

#### **Tiffany Mitchell**

Pts 25 vs. Georgia, 2/27/14 FG 8, 7x, last at Vanderbilt, 1/7/16 **FGA** 17 vs. Tennessee, 1/3/13 FG% .857 (6-7) vs. Savannah State, 12/14/14 3FG 6, 2x, last at Hampton, 12/17/14 3FGA 8, 2x, last at Hampton, 12/17/14 3FG % 1.000 (6-6) vs. San Diego State, 11/23/14 13 vs. CSU Northridge, 3/23/14 FT FTA 17 vs. CSU Northridge, 3/23/14 FT% 1.000 (10-10) vs. Georgia, 2/27/14 Reb 11, 5x, last at Arkansas, 1/2/14 Off Reb 6 at Florida, 1/20/13 Blk 3 at Arkansas, 2/19/15 Stl 7 vs. NC Central, 12/1/14 Asst 9 at San Diego State, 11/23/13 40, 3x, last vs. Texas A&M, 1/17/16 Min

#### Tina Roy

Pts

FG 7 vs. Arkansas, 1/3/16 **FGA** 14 at UCLA, 11/22/15 FG% 1.000 (4-4) at Alabama, 1/8/15 7 vs. Arkansas, 1/3/16 3FG 3FGA 12 vs. Arkansas, 1/3/16 3FG % 1.000 (3-3), 2x, last vs. Elon, 12/22/15 FT 4 at Southern Cal, 11/25/13 FTA 4, 4x, last vs. Georgia, 2/27/14 FT % 1.000 (4-4) at Southern Cal, 11/25/13 8 at Mississippi State, 2/6/14 Reh Off Reb 3, 2x, last vs. CSU Northridge, 3/23/14 Blk 2 vs. Mississippi State, 2/6/14 Stl 3 vs. Southern Cal, 11/15/14 10 vs. Savannah State, 12/14/14 Asst Min 37 at UCLA, 11/22/15

21 vs. Arkansas, 1/3/16

#### Khadijah Sessions

19 vs. Auburn, 2/3/13 Pts FG 6, 2x, last vs. Seton Hall, 11/17/13 **FGA** 15 at Missouri, 2/28/13 FG% .833 (5-6) vs. LSU, 2/12/15 3FG 3, 4x, last vs. LSU, 3/7/15 3FGA 6, 3x, last vs. Kentucky, 1/11/15 3FG % 1.00 (3-3) at Kentucky, 2/20/14 FT 8 vs. Auburn, 2/3/13 FTA 12 vs. Missouri, 2/2/14 FT% 1.00 (5-5) at Kentucky, 2/20/14 Reb 6 vs Clemson, 11/20/14 **Off Reb** 3, 3x, last at Vanderbilt, 1/7/16 Stl 4, 14x, last vs. Texas A&M, 1/17/16 Asst 8 vs. NC Central, 12/1/14 37, 2x, last vs. Duke, 12/6/15 Min

#### **Jatarie White**

14 vs. East Carolina, 12/20/15 Pts FG 5, 2x, last vs. East Carolina, 12/20/15 **FGA** 12 vs. Clemson, 11/20/14 FG% .626 (5-8) vs. East Carolina, 12/20/15 FΤ 5 vs. Missouri, 1/10/16 FTA 6, 2x, last vs. Missouri, 1/10/16 FT% 1.000 (2-2), 2x, last vs. Hampton, 12/16/15 9 vs. Winthrop, 12/13/15 Reb Off Reb 4 at Clemson, 11/18/15 Def Reb 8 vs. Winthrop, 12/13/15 Blk 4 vs. Winthrop, 12/13/15 Stl 2 vs. Syracuse, 3/22/15 2, 4x, last at Clemson, 11/18/15 Asst

22 vs. San Diego St., 11/23/14

#### A'ja Wilson

Min

28 vs. Duke, 12/6/15 Pts FG 11, 2x, last vs. Texas A&M, 1/17/16 **FGA** 19, 2x, last vs. Texas A&M, 1/17/16 .800 (8-10) vs. Savannah State, 12/14/14 FG% FT 11 vs. LSU, 2/12/15 FTA 15 vs. LSU, 2/12/15 FT % 1.00 (5-5) vs. Miss. St., 2/26/15 Reh 19 at Kentucky, 3/1/15 Off Reb 6, 3x, last at Kentucky, 1/14/16 Def Reb 14 at Kentucky, 3/1/15 8, 2x, last vs. Texas A&M, 1/17/16 Stl 3, 4x, last vs. Central Michigan, 12/20/14 4 vs. CSUB, 11/28/15 Asst Min 38 vs. Texas A&M, 1/17/16

#### The Last Time...

Individual Team

	Individual	
Scored 50 Points		Scored 100 Points
South Carolina	51, Jocelyn Penn vs. Stetson, 1/4/03	South Carolina
Opponent	Never	Opponent
Scored 40 Points		Won by 30 or More
South Carolina	51, Jocelyn Penn vs. Stetson, 1/4/03	South Carolina
Opponent	46, Cornelia Gayden, LSU, 1/14/95	Opponent
Scored 30 Points		Shot 65% or Better
South Carolina	30, Ieasia Walker vs. Clemson, 11/18/10	South Carolina
Opponent	36, Kelsey Mitchell, Ohio State, 11/13/15	Opponent
Grabbed 20 Rebo		Shot 60% or Better
South Carolina	25, Kelsey Bone vs. Boston University, 12/28/09	South Carolina
Opponent	24, Courtney Paris, Oklahoma, 12/30/07	Opponent
Grabbed 15 Rebo	ounds	Shot 50% or Better
South Carolina	15, Alaina Coates vs. East Carolina, 12/20/15	South Carolina
Opponent	15, Shayla Cooper, Ohio State, 11/13/15	Opponent
Two Players with	20 or More Points	No Players in Doub
South Carolina	A'ja Wilson 26/Bianca Cuevas 20 vs. CSU Bakersfield, 11/28/15	South Carolina
Opponent	Kelsey Mitchell 36/Ameryst Alston 23, Ohio State, 11/13/15	Opponent
	10 or More Rebounds	Five Players in Dou
South Carolina	A'ja Wilson 13/Alaina Coates 11 at Kentucky, 1/14/16	South Carolina
Opponent	Shela Boykin 12/Danielle Ballard 12, LSU, 2/12/15	Opponent
Had 10 Assists		More Than Five Pla
South Carolina	10, Tina Roy vs. Savannah State, 12/14/14	South Carolina
Opponent	11, Marneshia Richard, Mississippi State, 1/21/07	Opponent
Had Five Steals		Faced AP Top-25 O
South Carolina	5, Bianca Cuevas vs. Missouri, 1/10/16	Win
Opponent	6, Jordin Canada, at UCLA, 11/22/15	Loss
Had Five Blocked	Shots	Faced AP Top-10 O
South Carolina	8, A'ja Wilson vs. Texas A&M, 1/17/16	Win
Opponent	5, Breanna Stewart, at UConn, 2/9/15	Loss
Had a Double-Do		Faced AP Top-5 Op
South Carolina	A'ja Wilson (26 pts/13 rebs) at Kentucky, 1/14/16	Win
Opponent	Marina Laramie (13 pts/10 rebs) vs. East Carolina, 12/20/15	Loss
Two Players had a	a Double-Double	Faced AP No. 1 Tea
South Carolina	Alaina Coates (13 pts/12 rebs)/ A'ja Wilson (11 pts/11 rebs) vs.	Win
_	Missouri, 1/10/16	Loss
Opponent	Sheila Boykin (12 pts/12 rebs)/Danielle Ballard (16 pts/12 rebs), LSU, 2/12/15	Overtime Game
		Win
	l a Double-Double	Loss
South Carolina	Ashley Bruner (16 pts/12 rebs)/Aleighsa Welch (16 pts/ 11 rebs)/	Darkla O at a
O	Elem Ibiam (12 pts/10 rebs) vs. Kansas, 3/25/13  Marlakia Janes (26 pts/10 rebs)/Takikya Davia (10 pts/13 rebs)/	Double-Overtime O
Opponent	Merlakia Jones (26 pts/10 rebs)/Takilya Davis (19 pts/13 rebs)/ DeLisha Milton (14 pts/15 rebs), at Florida, 2/20/94	Win Loss
	Delimina minori (11 post 17 1008), at Horita, 2/20174	2033

Alaina Coates (29 pts/16 rebs/10 blks) vs. Winthrop, 12/13/15

South Carolina	102 at Alabama, 1/8/15
Opponent	103, Clemson, 11/21/03
**	
Won by 30 or Mo	re Points
South Carolina	85-32 (53) vs. Arkansas, 1/3/16
Opponent	66-34 (32), Georgia, 3/4/11
Орронен	00-51 (52), Georgia, 5/ 1/11
Shot 65% or Bette	on from the Etald
South Carolina	.652 (45-69) vs. East Tennessee State, 12/19/00
_	
Opponent	Never
CI (00/ P	6 1 7:11
Shot 60% or Bette	
South Carolina	.612 (30-49) vs. Florida State, 3/29/15
Opponent	.604 (29-48), Vanderbilt, 1/18/01
Shot 50% or Bette	
South Carolina	.524 (33-63) vs. Arkansas, 1/3/16
Opponent	.554 (31-56), at UConn, 2/9/15
No Players in Dou	ıble-Figure Points
South Carolina	at Auburn, 1/19/12
Opponent	Arkansas, 1/3/16
Five Players in Do	ouble-Figure Points
South Carolina	vs. Arkansas, 1/3/16
Opponent	Arkansas, 2/14/10
**	
More Than Five P	layers in Double-Figure Points
South Carolina	6 vs. Syracuse, 3/22/15
Opponent	6 at Georgia, 2/13/03
орронени	o ac Georgia, 2/15/05
Faced AP Top-25	Opponent
Win	59-58 vs. No. 15 Texas A&M, 1/17/16
Loss	56-67 at No. 13 Kentucky, 3/1/15
2000	90 07 de 1101 13 Helicaelly, 97 17 19
Faced AP Top-10	Opponent
Win	73-62 at No. 9 Kentucky, 1/14/16
Loss	87-62 at No. 2 UConn, 2/9/15
LUSS	6/-02 at 100. 2 O Collin, 2///1/
Faced AP Top-5 C	Innonent
Win	62-46 vs. No. 5 Tennessee, 3/8/15
Loss	87-62 at No. 2 UConn, 2/9/15
LUSS	67-02 at No. 2 O'Collii, 2/7/17
Faced AP No. 1 To	
Win	Never
Loss	49-53 vs. No. 1 Stanford, 12/19/12
LUSS	4 <i>)-)3</i> vs. No. 1 Staniold, 12/19/12
O	
Overtime Game	50 55 D 11/20/12
Win	58-55 vs. Drexel, 11/28/12
Loss	65-57 at Texas A&M, 1/16/14
D 11 0 3	
Double-Overtime	
Win	92-91 at Florida State, 2/4/91
Loss	92-94 at Clemson, 11/19/09
0 10 "	7 D 1 1/4DD 10
	Vas Ranked (AP Poll)
No. 1	2/9/15
Top 10	No. 2, 1/18/16
Top 25	No. 2, 1/18/16

102 at Alabama, 1/8/15

Had a Triple-Double
South Carolina Al

Never

Opponent

## Staley Era Team Records Italics indicates set in 2015-16

Scoring			Lowest Percentage (Min. 40 FGA)	FGM-A	Pct	Rebounding	
Most		Points	1. at Stanford, 11/26/10	12-55	.218	Total	Reb
1. vs. Savannah State, 12/14/14		111	2. vs. Georgia, 3/4/11	12-52	.231	1. vs. College of Charleston, 11/14/13	62
2. at Alabama, 1/8/15		102	3. at Florida, 1/20/13	15-64	.234	2. at Florida, 1/20/13	59
3. vs. Clemson, 11/20/14		99	4. at Kentucky, 2/5/09	13-55	.236	3. vs. Hampton, 11/22/12	57
vs. Ole Miss, 1/30/14		99	5. at Georgia, 1/2/11	13-54	.241	4. vs. Savannah State, 12/14/14	50
vs. Charleston Southern, 11/8/13		99				5. vs. Kentucky, 1/11/15	55
			Lowest Percentage Allowed	FGM-A	Pct		
Fewest		Points	1. vs. South Carolina State, 12/14/1		.125	Margin	Rebs Margin
1. at Stanford, 11/26/10		32	2. vs. NC Central, 12/2/13	8-50	.160	1. vs. Savannah State, 12/14/14	56-21 +35
2. vs. Georgia, 3/4/11		34	3. vs. Charleston Southern, 11/8/13	10-54	.185	2. vs. Hampton, 12/16/15	52-19 +33
3. vs. Mississippi State, 3/5/09		39	4. vs. Arkansas, 3/6/15	11-57	.193	3. at Alabama, 2/7/13	53-24 +29
4. at Georgia, 1/13/13		40	vs. Hampton, 11/22/12	11-57	.193	4. vs. Hampton, 12/17/14	48-21 +27
5. at Mississippi State, 2/26/09		41				5. vs. SC State, 12/22/13	47-21 +26
			Highest Percentage Allowed	FGM-A	Pct	vs. Florida Gulf Coast, 11/23/12	46-20 +26
Fewest Allowed		Points	1. vs. Connecticut, 12/28/08	35-62	.565		
1. vs. South Carolina State, 12/14/11		21	vs. Florida, 1/9/11	26-46	.565		
2. vs. Presbyterian, 11/27/11		24	3. vs. Xavier, 11/12/10	34-61	.557	Assists	
3. vs. NC Central, 12/1/14		26	4. at Connecticut, 2/9/15	31-56	.554	Game	Assists
vs. SC State, 12/22/13		26	5. at Kentucky, 1/13/11	30-55	.545	1. vs. NC Central, 12/1/14	26
5. vs. NC Central, 12/2/13		27				2. vs. Winthrop, 12/13/15	25
						vs. UNCG, 11/15/15	25
Most Allowed		Points	3-Point Field Goals			vs. San Diego State, 11/23/14	25
1. at Clemson, 11/19/09		94	Made		3FGM	vs. Clemson, 11/20/14	25
2. vs. North Carolina, 12/20/09		93	1. vs. Arkansas, 1/3/16		11	vs. Alabama, 1/19/14	25
3. at Connecticut, 2/9/15		87	at Alabama, 1/8/15		11	vs. Charleston Southern, 11/8/13	25
4. vs. Xavier, 11/12/10		84	3. at Vanderbilt, 1/7/16		10		
5. at Tennessee, 2/17/11		82	4. vs. Winthrop, 12/13/15		9		
at Florida, 2/22/09		82	10 other times		9	Steals	
						Game	Steals
			Attempts		3FGA	1. vs. NC Central, 12/1/14	21
Margin of Outcome			1. vs. Penn State, 11/20/11		29	vs. Furman, 12/11/11	21
Victory	Score	Margin	2. vs. College of Charleston, 11/14/1	13	28	3. vs. San Diego State, 11/23/14	18
1. vs. Charleston Southern, 11/8/13	99-29	+70	vs. North Carolina, 12/19/10		28	4. vs. Charleston Southern, 11/8/13	17
2. vs. NC Central, 12/1/14	90-26	+64	4. vs. Syracuse, 11/28/14		26	5. vs. NC State, 12/12/10	16
3. vs. Savannah State, 12/14/14	111-49	+62	5. at Clemson, 11/18/15		25	vs. USC Upstate, 12/16/08	16
4. vs. Clemson, 11/20/14	99-41	+58	vs. Savannah State, 11/15/12		25		
5. vs. Arkansas	85-32	+53	at Ole Miss, 1/16/11		25		
			·			Blocked Shots	
Defeat	Score	Margin	Percentage (Min. 5 3FGA)	3FGM-A	Pct	Game	Blocks
1. at Stanford, 11/26/10	32-70	-38	1. vs. Oregon State, 3/25/14	4-6	.667	1. vs. Winthrop, 12/13/15	16
2. vs. Georgia, 3/4/11	34-66	-32	vs. Ole Miss, 1/30/14	4-6	.667	2. vs. Arkansas, 3/6/15	15
3. vs. Stanford, 12/19/08	47-78	-31	vs. Savannah State, 12/28/13	4-6	.667	3. at Mississippi State, 2/6/14	14
4. at Penn State, 11/21/10	48-78	-30	vs. Western Carolina, 12/29/12	6-9	.667	vs. Kentucky, 1/9/14	14
5. vs. Connecticut, 12/28/08	48-77	-29	at Alabama, 1/10/10	8-12	.667	5. at Kentucky, 3/1/15	12
			vs. Charlotte, 12/21/08	8-12	.667	vs. Charleston Southern, 11/14/13	12
Field Goals							
Made		FGM	Free Throws			Turnovers	
1. vs. Charleston Southern, 11/8/13		39	Made		FTM	Fewest	TOs
2. vs. Savannah State, 12/14/14		38	1. vs. Savannah State, 12/14/14		34	1. at Tennessee, 2/2/12	4
vs. Clemson, 11/20/14		38	vs. Oregon State, 3/25/14		34	2. vs. CSU Bakersfield, 11/28/15	5
4. at Alabama, 1/8/15		37	3. vs. Missouri, 1/10/16		32	at Clemson, 11/18/15	5
vs. Central Michigan, 12/20/14		37	vs. Ole Miss, 1/30/14		32	vs. Tennessee, 2/23/15	5
			at Mississippi State, 1/6/13		32	vs. Syracuse, 11/28/14	5
Attempts		FGA				at Missouri, 2/28/13	5
1. vs. Penn State, 11/20/11		76	Attempts		FTA	vs. Georgia, 3/2/12	5
2. at Clemson, 11/19/09		74	1. at Mississippi State, 1/6/13		50	vs. Ole Miss, 3/3/11	5
3. vs. Tennessee, 1/20/11		73	2. vs. Savannah State, 12/28/13		48		
4. vs. Central Michigan, 12/20/14		72	3. vs. Savannah State, 12/14/14		47	Most	TOs
vs. Clemson, 11/20/14		72	4. vs. Missouri, 2/2/14		46	1. at Wake Forest, 12/3/08	32
vs. Kansas, 3/25/13		72	5. vs. Seton Hall, 11/17/13		44	2. vs. Hampton, 11/22/12	29
			vs. SC State, 12/21/12		44	vs. Kentucky, 1/15/12	29
Highest Percentage (Min. 40 FGA)	FGM-A	Pct				4. at Kentucky, 1/13/11	28
1. vs. Savannah State, 3/20/15	34-53	.642	Percentage (Min. 10 FTA)	FTM-A	Pct	5. vs. Jacksonville, 12/30/08	26
2. at Alabama, 1/8/15	37-58	.638	1. vs. Alabama, 1/19/14	10-11	.909		
3. vs. Florida State, 3/29/15	30-49	.612	2. vs. Auburn, 1/2/09	23-26	.885		
4. vs. Charleston Southern, 11/8/13	39-64	.609	3. at UCLA, 11/22/15	14-16	.875		
5. vs. Ole Miss, 1/30/14	31-51	.608	vs. San Diego State, 11/28/09	14-16	.875		
			5. at Mississippi State, 2/6/14	20-23	.870		
			11				



Head Coach 8th Season at South Carolina Virginia, 1992

When three-time Olympic gold medalist Dawn Staley took the reins of the University of South Carolina women's basketball program on May 10, 2008, the Gamecocks' stature immediately rose not just in the Southeastern Conference but on the national stage as well. Building on a foundation of hard work, defensive effort and a "team first" mentality, South Carolina began to realize those expectations in 2011-12, and the program has continued to thrive. The Gamecocks boast four straight 25-win seasons, which include two SEC regular-season championships (2014, 2015), an SEC Tournament title (2015), an NCAA Final Four appearance (2015) and two other Sweet 16 seasons (2012, 2014), the program's first ever No. 1 national ranking and a school-record 34 wins in 2014-15. Staley's success has united every demographic in the state of South Carolina as the Gamecocks' fan based has tripled over the last three seasons, leading the nation in home attendance in 2014-15 at 12,293 fans per game and pacing the country in attendance increase in 2013-14 and 2014-15

While her coaching career is blossoming, Staley is still recognized for her body of work as a one of the most decorated participants in United States women's basketball history. The Naismith Memorial Basketball Hall of Fame solidified her legacy with her enshrinement into the Hall as part of the Class of 2013. The Phoenix Club of Philadelphia established the Dawn Staley Award recognizing the nation's top guard in women's Division I basketball in 2013 as well. Staley was inducted into the Women's Basketball Hall of Fame as part of the Class of 2012 and was one of the final nominees for induction to the U.S. Olympic Hall of Fame the same year. In the summer of 2011, the WNBA recognized her as one of the league's "Top 15," honoring the most influential players in the league's history.

In her 16th season as a head coach, Staley has led her teams to six 25-win seasons, a total of 12 postseason appearances (two WNIT) and 34 weeks in the Associated Press top 10, including 12 in the No. 1 spot.

At the helm of the Gamecocks over the last seven seasons, Staley has been named National Coach of the Year (2014, Basketball Times), a Naismith National Coach of the Year Finalist (2014, 2015), SEC Coach of the Year (2014, Coaches and AP; 2015, Coaches) and BCA Female Coach of the Year (2012). She has coached two All-Americans, 16 All-SEC selections, six SEC All-Freshman team selections, two SEC Player of the Year choices, an SEC Sixth Player of the Year, an SEC Defensive Player of the Year and three SEC Freshman of the Year winners. South Carolina has turned in historic seasons each of the last four, especially standing out among the program's 24 seasons in the SEC, posting 25 wins in 2011-12 and 2012-13, 29 wins in 2013-14 and a school-record 34 victories in 2014-15. The Gamecocks have won more SEC games than the season before in each of Staley's last six seasons, and her 67 SEC victories are more than any other Gamecock coach, accounting for 51.1 percent of the program's total 131 league wins. She has helped the Gamecocks to four of the program's five top-four finishes in the SEC, including the first regular-season championship in 2013-14 and a share of the same title in 2014-15. Her 113 overall wins in the last four seasons mark the most successful four-year stretch in program history. Off the court, Staley's Gamecocks have been active in the community and thriving in the classroom. Every student-athlete who completed her eligibility under Staley at South Carolina has graduated or is on track to graduate, and the team GPA has been over 3.0 for the last six semesters. During the historic 2014-15 season, eight Gamecocks posted at least a 3.0 GPA for the year.

Year	School	Record	Conf. Rec.	Conf. Finish	Postseason
2000-01	Temple	19-11	11-5	2nd East	WNIT
2001-02	Temple	20-11	12-4	2nd East	A-10 Tourn. Champ./NCAA 1st Round
2002-03	Temple	14-15	9-7	2nd East	_
2003-04	Temple	21-10	14-2	1st East	A-10 Tourn. Champ./NCAA 1st Round
2004-05	Temple	28-4	16-0	1st East*	A-10 Tourn. Champ./NCAA 2nd Round
2005-06	Temple	24-8	12-4	3rd	A-10 Tourn. Champ./NCAA 1st Round
2006-07	Temple	25-8	13-1	2nd	NCAA 2nd Round
2007-08	Temple	21-13	12-2	T-1st	NCAA 1st Round
2008-09	South Carolina	10-18	2-12	11th	
2009-10	South Carolina	14-15	7-9	T-7th	
2010-11	South Carolina	18-15	8-8	T-5th	WNIT 2nd Round
2011-12	South Carolina	25-10	10-6	T-4th	NCAA Sweet 16
2012-13	South Carolina	25-8	11-5	T-4th	NCAA 2nd Round
2013-14	South Carolina	29-5	14-2	1st	NCAA Sweet 16
2014-15	South Carolina	34-3	15-1	T-1st	SEC Tourn. Champ./NCAA Final Four
2015-16	South Carolina	17-0	5-0		
Career	16th season	344-154	171-68		
At SC	8th season	172-74	72-43		



#### **Coaching Highlights**

#### College

- 10 NCAA Tournament Appearances (4 at South Carolina)
- 10 20-Win Seasons (4 at South Carolina)
- 3 Regular-Season Conference Titles (SEC 2014, 2015; A-10 2008)
- 5 Conference Tournament Titles (SEC 2015; A-10 2002, 2004, 2005, 2006)
- 2-time Naismith National Coach of the Year Finalist (2014, 2015)
- Basketball Times National Coach of the Year (2014)
- 3-time WBCA Region Coach of the Year (Region 3 2014, 2015; Region 1 2005)
- Four-time Conference Coach of the Year (SEC 2014, 2015; A-10 2004, 2005)

#### USA Basketball

- Senior National Team Asst. Coach (2006-08, 2014-16) – FIBA World Championship gold medal (2014), Beijing Olympics gold medal (2008), FIBA Americas Championship gold medal (2007), FIBA World Championship bronze medal (2006)
- U19 National Team Head Coach FIBA U19 World Championship gold medal (2015)
  - > 2015 USA Basketball co-National Coach of the Year
- U18 National Team Head Coach FIBA U18 Americas Championship gold medal (2014)
- Pan Am Games Head Coach Gold medal (2007)

#### **Playing Highlights**

U.S. Professional – 11 seasons

- Five-time WNBA All-Star (2001-03, 2005-06)
- Two-time ABL All-Star (1997, 1998)
- WNBA All-Decade Team

#### USA Basketball

- Olympic gold medalist (1996, 2000, 2004)
- Flag bearer for U.S. in Olympic Games Opening Ceremony (2004)
- Two-time USA Basketball Female Athlete of the Year (1994, 2004)

#### College – Virginia (1989-92)

- Kodak All-America (1990, 1991, 1992)
- Honda-Broderick Cup Award for Collegiate Female Athlete of the Year (1991)
- Two-time ACC Player of the Year (1991, 1992)
- NCAA Tournament MOP (1991)

#### Other Notables

- Naismith Memorial Basketball Hall of Fame, Class of 2013
- Women's Basketball Hall of Fame, Class of 2012



# DONIYAH CLINEY

6-0 • R-Fr. • G • Newark, N.J. • Shabazz Major: Sociology



#### 2015-16

- Has played in three games following hand injury
- Was having great preseason before surgery on her right hand in early November ... had cast removed Dec. 17 and was fully cleared for practice in January
- Added five points to win over No. 20/- Missouri (Jan. 10), finding her way in pace of play on both sides of the ball after not seeing game action since high school (2013-14)
- Made her South Carolina debut at Vanderbilt (Jan. 7), tallying two points in five minutes of action

Miscellaneous			
	Season	Career	
10+ Points	0	0	
5+ Assists	0	0	
Tm-High Points	0	0	
Tm-High Assists	0	0	

Career Highs	

SEC Career Highs	
Pts 5 v	s. Missouri, 1/10/16
Rebs 1 v	s. Missouri, 1/10/16
Blks	
<b>Stls</b>	s. Missouri, 1/10/16
Assts	
Min	s. Missouri, 1/10/16

	_											
2015-16	Gam	e-b	y-Ga	ame								
Opponent	Date	GS	MIN	FG-A	3FG-A	FT-A	Reb	Α΄	ТО	В	S	TP
Ohio State	11/13				_	- DNP -						
UNCG	11/15				_	- DNP -						
at Clemson	11/18				_	- DNP -						
at UCLA	11/22				_	- DNP -						
vs. Arizona State	11/27				_	- DNP -						
vs. CSUB	11/28				_	- DNP -						
vs. Hawaii	11/29				_	- DNP -						
Duke	12/6				_	- DNP -						
Winthrop	12/13				_	- DNP -						
Hampton	12/16				_	- DNP -						
vs. East Carolina	12/20				_	- DNP -						
Elon	12/22				_	- DNP -						
Arkansas	1/3				_	- DNP -	_					
at Vanderbilt	1/7		5	1-2	0-0	0-0	0-0-0	0	0	0	0	2
Missouri	1/10		14	2-5	0-0	1-1	1-0-1	0	0	0	1	5
at Kentucky	1/14		5	0-2	0-0	0-0	0-0-0	0	0	0	0	0
Texas A&M	1/17				_	- DNP -	_					

Career S	tats a	t So	uth C	aroli	na																	
Year	GP	GS	Min	Avg	FG F	GA Pct	3FG I	FGA	Pct	FT F	TA Pct	Off	Def	Tot	Avg	PF	FO	A TO	Blk	Stl	Pts	Avg
2014-15			_	— Did	Not Play	· ——																
2015-16	3	0	24	8.0	3	9 .333	0	0		1	1 1.000	1	0	1	0.3	6	0	0	0 0	1	7	2.3
Career	3	0	24	8.0	3	9 .333	0	0		1	1 1.000	1	0	1	0.3	6	0	0	0 0	1	7	2.3



# ALAINA COATES

6-4 • Jr. • C • Irmo, S.C. • Dutch Fork **Major: Social Work** 



#### **Career Highlights**

Naismith Early Season Watch List (2015-16) Wooden Award Watch List (2015-16) Preseason All-SEC First Team (Coaches, Media) 2015 SEC All-Defensive Team All-SEC 2nd Team (Coaches - 2014, 2015; AP - 2015) 2015 NCAA Greensboro Region MOP 2015 SEC All-Tournament Team

2015 Naismith Trophy Top 50 Watch List 2014 SEC Co-6th Player of the Year (Coaches) 2014 SEC Freshman of the Year (Coaches, AP) 2014 Freshman All-America First Team (Full Court) 2014 SEC All-Freshman Team 5-time SEC Freshman of the Week (2013-14)

#### 2015-16

- Ranks second in SEC in rebounding and double-doubles, fourth in blocks (1.5) and 16th in scoring
- Holds third place in school history with 152 career blocks, just 25 away from the school record
- Became the 31st player in program history to net 1,000 career points and the 13th to do it with 700 rebounds
- Has tallied eight double-doubles (six in her last nine games), including one triple-double
- Led team in rebounds 10 times at Clemson, at UCLA, Winthrop, Hampton, vs. East Carolina, Elon, Arkansas, at Vanderbilt, Missouri, Texas A&M
- Hit both 1,000 career points and 700 career rebounds in opening minute against #20/- Missouri (Jan. 10), finishing with third-straight double-double
- Matched a career best with three assists against #15/11 Texas A&M (Jan. 17) after playing a career high 34
- Completed her school-record 12th career double-double in SEC play with key putback in late 11-3 run that sealed win at Vanderbilt (Jan. 7)
- Posted third-straight double-double against East Carolina (Dec. 20), grabbing 10 of her 15 rebounds in just 11 minutes of second-half action
- Recorded double-double against Hampton (Dec. 16) with 10 of 22 points coming during a 12-4 second-half run
- Played an historic career game against Winthrop (Dec. 13), recording South Carolina's first triple-double since Dec. 20, 2006, and the first ever with blocked shots as she swatted away a school-record 10 to go with her careerhigh 29 points and 16 rebounds
- Connected on 7-of-9 field goals against #14/13 Duke (Dec. 6) and tallied six crucial points down the stretch to help South Carolina pull away
- Scored the game-tying putback with 56 seconds left against #16/18 Arizona State (Nov. 27)

3FG-A

0-0

0-0

0-0

0-0

0-0

0-0

0-0

0-0

0-0

0-0

0-0

0-0

0-0

0 - 0

0-0

FT-A

0-3

2-4

0-0

0 - 1

0-2

2-4

3-5

6-9

3-3

1-4

7-12

3-4

Double-double at UCLA (Nov. 22) kept Gamecocks within reach and made key steal during 8-2 run over final 90

Reb

4-9-13

2-5-7

5-1-6

4-8-12

3-4-7

1-3-4

0 - 1 - 1

2-5-7

6-10-16

2-10-12

4-11-15

5-3-8

0-10-10

3-7-10

3-9-12 0 2 0 1 13

2-9-11

1-10-11

A TO

0

10

0 0 11

0

12

10

12

16

11

U				
seconds to	secure	the	win	

with her 24th career double-double (17 points, 13 rebounds)

seconds to secure the will
• Dominated the glass
late against #6/10
Ohio State (Nov. 13),
especially in 10-2 run
over final 2:35 that
decided the game, and
finished the contest

8	-	
16		
		100
		( ) ( )
	1	
Miscellaneous		
Miscellaneous	Season	Career
Miscellaneous  Triple-Double	Season 1	Career 1

#### **Career Highs**

Tm-High Rebs.

20+ Points

10+ Points

5+ Blocks **Tm-High Points** 

10+ Rebounds

Pts	29 vs. Winthrop, 12/13/15
Blks	10 vs. Winthrop, 12/13/15
Stls	3, 3x, last vs. UNCG, 11/15/15
Assts	3, 4x, last vs. Texas A&M, 1/17/16
Min	

12

10

2

10

59

35

14

44

#### 2015-16 Highs

Pts	29 vs. Winthrop, 12/13
	16 vs. Winthrop, 12/13
Blks	10 vs. Winthrop, 12/13
	3 vs. UNCG, 11/15
Assts	3 vs. Texas A&M, 1/17
Min	34 vs. Texas A&M, 1/17

#### **SEC Career Highs**

Pts	24, 2x, last vs. Ole Miss, 1/30/14
Rebs	17 vs. Kentucky, 1/9/14
Blks	
Stls	
Assts	3, 2x, last vs. Texas A&M, 1/17/16
Min	34 vs. Texas A&M, 1/17/16

#### **Career Stats at South Carolina**

2015-16 Game-by-Game

11/13

11/15

11/18

11/22

11/27

11/28

11/29

12/6

12/13

12/16

12/22

1/3

1/7

1/10

1/14

Date GS MIN FG-A

28 6-9

13 6-7

22

32 6-7

23 3-6

22 3-10

25 7-9

30

26 8-11

21 4-8

24 5-6

26 4-5

29 5-6

19 3-3

28 3-4

4-7

1-3

13-15

Opponent

Ohio State

at Clemson

vs. Arizona State

vs. East Carolina 12/20

at UCLA

vs. CSUB

vs. Hawaii

Winthrop

Hampton

Arkansas

Missouri

at Vanderbilt

at Kentucky

Texas A&M

Duke

UNCG

1																										
	Year	GP	GS	Min	Avg	FG	<b>FGA</b>	Pct	3FG	FGA	Pct	FT	FTA	Pct	Off	Def	Tot	Avg	PF	FO	Α	TO	Blk	Stl	Pts	Avg
	2013-14	34	1	668	19.6	148	242	.612	0	0		121	185	.654	82	203	285	8.4	83	1	11	57	73	17	417	12.3
	2014-15	36	5	760	21.1	141	251	.562	0	0		117	168	.696	99	186	285	7.9	62	0	28	50	53	19	399	11.1
	2015-16	17	16	422	24.8	83	121	.686	0	0		42	75	.560	47	115	162	9.5	41	0	11	24	26	15	208	12.2
	Career	87	22	1850	21.3	372	614	.606	0	0		280	428	.654	228	504	732	8.4	186	1	50	131	152	51	1024	11.8



# BIANCA CUEVAS

5-6 • So. • G • Bronx, N.Y. • Nazareth Regional Major: Criminal Justics



#### Career Highlights

2015 Rainbow Wahine Showdown All-Tournament McDonald's All-America (2013-14)

New York Class AA co-Player of the Year (2013-14)

#### 2015-16

- · Has appeared in every game
- Ranks 11th in SEC in steals per game (2.0) in league play
- Led team in scoring once vs. Arizona State
- Handed out team-high assists once vs. CSUB
- Scored seven of her nine points against #15/11 Texas A&M (Jan. 17) during 12-7 fourth-quarter run that gave Gamecocks five-point lead with 3:55 to play
- Played lock-down defense against #20/- Missouri (Jan. 10), recording a career-best five steals
- Snatched a game-high three steals in the SEC opener against Arkansas (Jan. 3)
- Matched a career high with four rebounds against #14/13 Duke (Dec. 6)
- Named to the Rainbow Wahine Showdown All-Tournament team, finishing second on the team in scoring at the
  event with 17.0 points per game on 54.1 percent shooting, averaging 3.3 rebounds and swiping seven steals over
  the three-game event
- Scored in double figures for the third-straight game with 13 at Hawaii (Nov. 29), including nine in the second half
  to help Gamecocks pull away from a seven-point halftime lead
- Fell one point shy of her career high with 20 against CSU Bakersfield with four of her nine fourth-quarter points coming on back-to-back plays to launch a 14-2 run that put the game out of Roadrunners' reach
- Went on a personal 11-7 second-half run against #16/18 Arizona State (Nov. 27) as part of her team-high tying 18 points
- Gave UNCG (Nov. 15) trouble with her speed en route to 11 points, including 6-of-8 from the free throw line

#### Miscellaneous

	Season	Career
20+ Points	1	2
10+ Points	6	14
5+ Assists	1	6
Tm-High Points	1	3
Tm-High Assists	1	9

#### **Career Highs**

Pts	21 at Ole Miss, 2/1/15
Rebs	
Blks	
Stls	5 vs. Missouri, 1/10/16
Assts	6 vs. CSU Bakersfield, 11/28/15
Min	

#### 2015-16 Highs

Pts	20 vs. CSU Bakersfield, 11/28
	4, 3x, last vs. Duke, 12/6
Blks	
Stls	5 vs. Missouri, 1/10
Assts	6 vs. CSU Bakersfield, 11/28
Min	29 vs. Hawaii, 11/29

#### **SEC Career Highs**

Pts	21 vs. Ole Miss, 2/1/15
Rebs	4, 3x, last at Georgia, 2/5/15
Blks	1, 2x, last at Kentucky, 3/1/15
Stls	5 vs. Missouri, 1/10/16
Assts	5, 2x, last vs. Vanderbilt, 2/15/15
Min	24, 2x, last vs. Arkansas, 1/3/16

#### 2015-16 Game-by-Game

Opponent	Date	GS	MIN	FG-A	3FG-A	FT-A	Reb	Α΄	го	В	S	TP	
Ohio State	11/13		8	1-5	0-1	3-4	0-0-0	1	1	0	0	5	
UNCG	11/15		19	2-4	1-3	6-8	0-2-2	1	3	0	2	11	
at Clemson	11/18		17	2-7	0-3	0-0	0-1-1	2	0	0	2	4	
at UCLA	11/22		13	2-4	0-0	3-3	0-2-2	2	2	0	0	7	
vs. Arizona State	11/27		18	7-13	0-2	4-7	0-2-2	0	2	0	2	18	
vs. CSUB	11/28		26	8-12	2-5	2-2	1-3-4	6	2	0	3	20	
vs. Hawaii	11/29		29	5-12	1-3	2-4	1-3-4	0	2	0	2	13	
Duke	12/6		13	1-4	0-1	0-2	0-4-4	2	1	0	0	2	
Winthrop	12/13		22	4-11	1-2	4-4	0-2-2	1	2	0	1	13	
Hampton	12/16		17	2-6	1-3	1-1	0-1-1	1	2	0	0	6	
vs. East Carolina	12/20		17	1-7	0-3	2-2	0-1-1	1	0	0	3	4	
Elon	12/22		15	1-4	0-3	0-0	0-1-1	2	3	0	0	2	
Arkansas	1/3		24	4-8	1-5	1-2	1-1-2	3	3	0	3	10	
at Vanderbilt	1/7		12	2-6	0-3	0-0	0-1-1	2	2	0	1	4	
Missouri	1/10		17	2-6	0-1	2-2	0-0-0	1	3	0	5	6	
at Kentucky	1/14		15	0-7	0-1	2-2	0-0-0	1	0	0	0	2	
Texas A&M	1/17		20	3-6	1-1	2-2	1-2-3	2	2	0	1	9	

Year	GP	GS	Min	Avg	FG	<b>FGA</b>	Pct	3FG	FGA	Pct	FT	FTA	Pct	Off	Def	Tot	Avg	PF	FO	A	TO	Blk	Stl	Pts	Avg
2014-15	37	0	536	14.5	74	200	.370	16	72	.222	45	58	.776	13	35	48	1.3	44	1	64	60	5	42	209	5.6
2015-16	17	0	302	17.8	47	122	.385	8	40	.200	34	45	.756	4	26	30	1.8	17	0	28	30	0	25	136	8.0
Career	54	0	838	15.5	121	322	.376	24	112	.214	79	103	.767	17	61	<b>78</b>	1.4	63	1	92	90	5	66	345	6.4



# ASIA DOZIER

6-0 • Sr. • G/F • Columbia, S.C. • Spring Valley Major: Accounting



#### **Career Highlights**

Three-time SEC Academic Honor Roll

#### 2015-16

- Team captain
- Has played in 16 games with seven starts
- Has recorded at least five assists two times
- Handed out team-high assists three times UNCG, Duke, Hampton
- Reached double figures for the first time this season against East Carolina (Dec. 20), scoring five of her 10 points in the first quarter
- Returned to starting lineup against Hampton (Dec. 16), matching a career high with two steals in the opening 10
- Connected on a game-high three 3-pointers on the way to a season-best nine points against Winthrop (Dec. 13)
- Was solid, steadying force on defense against #14/13 Duke (Dec. 6)
- Started the second half at Clemson (Nov. 18) and hit back-to-back 3s as part of 19-5 run that broke open the game
- Tied career high with six assists against UNCG (Nov. 15)
- Started the second half against #6/10 Ohio State (Nov. 13), providing calming influence after Gamecocks trailed at the break

Miscellaneous			
	Season	Career	
10+ Points	1	14	
10+ Rebounds	0	1	
5+ Assists	2	10	
Tm-High Points	0	2	
Tm-High Assists	3	16	

#### **Career Highs**

Pts	16, 2x, at San Diego State, 11/23/13
	10 vs. Elon, 11/9/12
Blks	3 at Kentucky, 3/1/15
Stls	2, 9x, last vs. Hampton, 12/16/15
Assts	
Min	

#### 2015-16 Highs

Pts	. 10 vs. East Carolina, 12/20
Rebs	3 vs. Missouri, 1/10
Blks	
Stls	2 vs. Hampton, 12/16
Assts	6 vs. UNCG, 11/15
Min	26 vs. UNCG, 11/15

#### **SEC Career Highs**

Pts	15 at Alabama, 1/8/15
Rebs	6 vs. Florida, 2/23/14
Blks	3 at Kentucky, 3/1/15
Stls	2 at Alabama, 1/8/15
Assts	6 vs. Ole Miss, 1/30/14
Min	

2015-16	Gam	e-k	y-G	ame								
Opponent	Date	GS	MIN	FG-A	3FG-A	FT-A	Reb	Α΄	то	В	S	TP
Ohio State	11/13		12	1-2	0-0	2-2	0-0-0	1	2	0	0	4
UNCG	11/15		26	1-4	1-4	0-0	0-2-2	6	0	0	0	3
at Clemson	11/18		21	3-9	2-7	0-0	0-1-1	0	1	0	0	8
at UCLA	11/22		3	0-1	0-1	0-0	0-0-0	0	1	0	0	0
vs. Arizona State	11/27		5	0-0	0-0	0-0	0-1-1	0	1	0	1	2
vs. CSUB	11/28		3	0-1	0-1	0-0	0-0-0	0	0	0	0	0
vs. Hawaii	11/29		25	0-2	0-2	3-4	0-0-0	3	1	0	1	3
Duke	12/6		20	0-2	0-1	0-0	0-2-2	3	1	0	0	0
Winthrop	12/13		18	3-4	3-4	0-0	0-2-2	3	2	0	1	9
Hampton	12/16	*	22	2-6	0-2	2-2	1-1-2	5	1	0	2	6
vs. East Carolina	12/20	*	19	4-5	2-2	0-0	0-1-1	0	1	0	0	10
Elon	12/22	*	22	3-5	1-3	0-0	1-0-1	3	1	0	0	7
Arkansas	1/3				_	- DNP -	_					
at Vanderbilt	1/7	*	23	1-5	1-4	0-0	0-1-1	4	2	0	0	3
Missouri	1/10	*	18	1-3	0-0	0-0	1-2-3	1	1	0	0	2
at Kentucky	1/14	*	5	0-2	0-1	0-0	0-1-1	0	1	0	0	0
Texas A&M	1/17	*	13	0-1	0-1	0-0	1-0-1	1	2	0	1	0

Year	GP	GS	Min	Avg	FG	<b>FGA</b>	Pct	3FG	<b>FGA</b>	Pct	FT 1	FTA	Pct	Off	Def	Tot	Avg	PF	FO	A	TO	Blk	Stl	Pts	Avg
2012-13	31	0	398	12.8	28	134	.209	16	91	.176	11	24	.458	19	42	61	2.0	35	1	25	20	4	8	83	2.7
2013-14	34	32	911	26.8	72	211	.341	33	103	.320	28	44	.636	18	77	95	2.8	63	0	92	68	7	21	205	6.0
2014-15	37	30	615	16.6	55	133	.414	29	87	.333	10	13	.769	2	36	38	1.0	27	0	67	33	7	20	149	4.0
2015-16	16	7	255	15.9	20	54	.370	10	33	.303	7	8	.875	4	14	18	1.1	11	0	30	18	0	6	57	3.6
Career	118	69	2179	18.5	175	532	.329	88	314	.280	56	89	.629	43	169	212	1.8	136	1	214	139	18	55	494	4.2



# 44 FARMER

6-0 • Jr. • F • N. Myrtle Beach, S.C. • North Myrtle Beach Major: Criminal Justice



#### **Career Highlights**

Two-time SEC Academic Honor Roll

#### 2015-16

- Has seen time in four contests, including SEC opener against Arkansas (Jan. 3)
- Recorded a pair of blocked shots against UNCG (Nov. 15)

#### **Career Highs**

	2x, last vs. Alabama, 1/19/14
	3 vs. NC Central, 12/2/13
Min	11 vs. NC Central, 12/2/13

#### 2015-16 Highs

Pts	
Rebs	
Blks	2 vs. UNCG, 11/15
Stls	
Assts	
Min	5, 2x, last vs. East Carolina, 12/20

#### **SEC Career Highs**

Pts	3, 2x, last vs. Alabama, 1/19/14
Rebs	1, 2x, last vs. Arkansas, 1/3/16
Blks	
Stls	1 at Florida, 1/19/15
Assts	
Min	4, 2x, last at Florida, 1/19/15

#### 2015-16 Game-by-Game

Opponent	Date G	S MIN	FG-A	3FG-A	FT-A	Reb	Α΄	TO	В	S	TP
Ohio State	11/13			_	- DNP -						
UNCG	11/15	5	0-1	0-1	0-0	0-1-1	0	0	2	0	0
at Clemson	11/18			_	- DNP -	_					
at UCLA	11/22			_	- DNP -	_					
vs. Arizona State	11/27			_	- DNP -	_					
vs. CSUB	11/28			_	- DNP -	_					
vs. Hawaii	11/29			_	- DNP -	_					
Duke	12/6			_	- DNP -	_					
Winthrop	12/13	3	0-2	0-1	0-0	1-0-1	0	0	0	0	0
Hampton	12/16			_	- DNP -	_					
vs. East Carolina	12/20	5	0-1	0-1	0-0	0-1-1	0	0	0	0	0
Elon	12/22			_	- DNP -	_					
Arkansas	1/3	3	0-0	0-0	0-0	0-1-1	0	0	0	0	0
at Vanderbilt	1/7			_	- DNP -	_					
Missouri	1/10		— DNP —								
at Kentucky	1/14		— DNP —								
Texas A&M	1/17			_	- DNP -	_					

Year	GP	GS	Min	Avg	FG	FGA	Pct	3FG	FGA	Pct	FT	FTA	Pct	Off	Def	Tot	Avg	PF	FO	A	TO	Blk	Stl	Pts	Avg
2013-14	18	0	48	2.7	2	7	.286	2	4	.500	0	0		2	4	6	0.3	4	0	0	1	1	0	6	0.3
2014-15	16	0	37	2.3	0	4	.000	0	2	.000	4	6	.667	5	3	8	0.5	1	0	0	1	0	1	4	0.3
2015-16	4	0	16	4.0	0	4	.000	0	3	.000	0	0		1	3	4	1.0	2	0	0	0	2	0	0	0.0
Career	38	0	101	2.7	2	15	.133	2	9	.222	4	6	.667	8	10	18	0.5	7	0	0	2	3	1	10	0.3



# SARAH 24 IMOVBIOH

6-2 • Sr. • F • Abuja, Nigeria • Virginia Major: Criminal Justice (graduate program)



#### **Career Highlights**

2011 Parade All-America (HS)

#### 2015-16

- Has played in every game, starting three
- Led the team in rebounding twice UNCG, at Clemson
- · Was effective in her SEC debut against Arkansas (Jan. 3) with seven rebounds and nine points in just 17 minutes
- Grabbed seven of her 12 rebounds against East Carolina (Dec. 20) in the first half
- Great offensive work against Hampton (Dec. 16), finishing with career bests in points (19), field goals (6) and free throws (7) after playing a career-high 24 minutes
- Was second on team in rebounding at Rainbow Wahine Showdown (Nov. 27-29) with 5.7 per game, including 2.3 offensive per outing
- Grabbed six of eight total rebounds against #16/18 Arizona State (Nov. 27) in the first half, including all three
  offensive boards to help Gamecocks stay within one possession at halftime
- Started the second half at Clemson (Nov. 18), providing great energy on the glass and adding four points to the game-changing 19-5 third-quarter surge
- Posted first double-double of Gamecock career with 14 points and team-high 11 boards against UNCG (Nov. 15)
- Had great fourth quarter against #6/10 Ohio State, scoring the six of the first eight points in the period, including to putbacks, to hold off the charging Buckeyes

Miscellaneous			
	Season	Career	
Double-Double	1	1	
10+ Points	2	2	
10+ Rebounds	3	3	
Tm-High Points	0	0	
Tm-High Rebs	2	2	

#### **Career Highs**

Pts	19 vs. Hampton, 12/16/15
Blks	
Stls	
Assts	2, 2x, last vs. Missouri, 1/10/16
Min	24 vs. Hampton, 12/16/15

#### **SEC Career Highs**

Pts	
Rebs	7 vs. Arkansas, 1/3/16
Blks	1, 2x, last at Kentucky, 1/14/16
Stls	
Assts	
Min	17, 2x, last vs. Missouri, 1/10/16

2015-16	Gam	e-b	y-Ga	ame								,
Opponent	Date	GS	MIN	FG-A	3FG-A	FT-A	Reb	Α΄	то	В	S	TP
Ohio State	11/13	*	16	4-5	0-0	0-2	3-7-10	0	1	0	0	8
UNCG	11/15		21	5-7	0-0	4-6	5-6-11	0	0	0	2	14
at Clemson	11/18		19	3-4	0-0	3-8	4-2-6	0	0	0	2	9
at UCLA	11/22		8	0-0	0-0	0-0	3-1-4	0	0	0	1	0
vs. Arizona State	11/27		16	0-1	0-0	1-2	3-5-8	0	2	0	0	1
vs. CSUB	11/28		15	3-5	0-0	0-5	3-2-5	0	0	0	0	6
vs. Hawaii	11/29		13	1-2	0-0	1-1	1-3-4	0	1	0	0	3
Duke	12/6		3	0-0	0-0	0-0	0-0-0	0	1	0	0	0
Winthrop	12/13	*	22	3-3	0-0	1-1	1-3-4	1	1	1	0	7
Hampton	12/16	*	24	6-8	0-0	7-9	5-2-7	0	0	0	0	19
vs. East Carolina	12/20		18	1-5	0-0	2-3	4-8-12	2	0	0	0	4
Elon	12/22		16	1-2	0-0	0-0	2-1-3	0	1	0	1	2
Arkansas	1/3		17	4-7	0-0	1-2	4-3-7	0	3	0	0	9
at Vanderbilt	1/7		5	0-0	0-0	0-0	0-2-2	0	1	0	0	0
Missouri	1/10		17	2-2	0-0	0-0	0-2-2	2	2	1	0	4
at Kentucky	1/14		13	0-2	0-0	0-2	2-3-5	0	0	1	0	0
Texas A&M	1/17		3	0-2	0-0	0-0	1-0-1	0	1	0	0	0

Caroor	Ctate at	South	Carolina
Caleei	arara ar	JUULII	Laivilla

Year	GP	GS	Min	Avg	FG	FGA	Pct	3FG	FGA	Pct	FT 1	FTA	Pct	Off	Def	Tot	Avg	PF	FO	<b>A</b> 7	Ю	Blk	Stl	Pts	Avg
2015-16																									



# 25 MITCHELL

5-9 • Sr. • G • Charlotte, N.C. • Providence Day Major: Retail Management



#### **Career Highlights**

Wooden Award Midseason Top 20 (2015-16) Naismith Early Season Watch List (2015-16) USBWA Ann Meyers Drysdale Award Watch List (2015-16)

Senior CLASS Award Top 30 Candidate Preseason All-America (AP, Lindy's, Athlon, SI, ESPN) Preseason SEC Player of the Year (Coaches, Media) 2x SEC Player of the Year (Coaches – 2014, 2015; AP - 2015)

2x All-SEC First Team (Coaches – 2014, 2015; AP – 2014, 2015)

2x WBCA All-America, All-Region 3 (2014, 2015)

2015 All-America First Team (ESPN, AP, USBWA) 2015 Dawn Staley Award and Naismith Finalist; Wade Watch List

2015 Wooden Award All-America Team/Finalist 2015 Capital One Academic All-District 4 2015 NCAA Greensboro Region All-Tournament Team 2015 FIBA 3x3 World Championship Gold (USA) 2014 All-America Third Team (AP, Full Court) 2014 Wooden Award Final Ballot, Wade and Dawn Staley Award Watch Lists

2014 SEC All-Defensive Team 2013 SEC All-Freshman Team

#### 2015-16

Selected team captain for second-straight season

Causay Chala at Cauth Caualina

- In SEC play, ranks among league's top 10 in five categories, including sixth in scoring (16.0 ppg)
- · Ranks ninth in the SEC in scoring overall, sixth in free throw percentage and ninth in 3-pointers made per game
- Has been team's top scorer six times at Clemson, at UCLA, vs. East Carolina, Elon, at Vanderbilt, Missouri
- Handed out team-high assists four times Ohio State, Arkansas, at Vanderbilt, Missouri
- Tallied nine second-half points at #9/9 Kentucky (Jan. 14), converting a key three-point play late in the third quarter to give South Carolina its first lead of the game
- Scored eight points of 10-2 third-quarter run after #20/- Missouri (Jan. 10) opened the period on a 12-4 surge en route to game-high 19 points
- Powered team to win at Vanderbilt (Jan. 7) with seven of her season-high 22 points during 10-3 third-quarter run
  that put Gamecocks ahead for good, adding seven of fourth quarter's first eight points to hold off Commodores
- Hit a pair of 3s during a 20-2 run that opened the second quarter against Arkansas (Jan. 3)
- Had most efficient scoring game of the season vs. East Carolina (Dec. 20), hitting 5-of-9 from the field and 7-of-8 from the free throw line on her way to a game-high 18 points
- Sparked South Carolina's offense in the second half against Hampton (Dec. 16), tallying nine points over the first four minutes of the half and finishing 4-of-4 from the field in the final 20 minutes
- Sank free throws that started a 15-5 run over the final 5:03 to overcome one-point deficit to #14/13 Duke (Dec. 6)

2015-16	Gam	e-k	)y-Ga	ame								
Opponent	Date	GS	MIN	FG-A	3FG-A	FT-A	Reb	Α΄	ТО	В	S	TI
Ohio State	11/13	*	32	6-12	2-4	1-2	1-2-3	3	8	1	4	15
UNCG	11/15	*	23	3-11	2-7	2-2	0-2-2	5	1	0	2	10
at Clemson	11/18	*	25	6-12	4-7	2-4	3-2-5	0	1	0	4	18
at UCLA	11/22	*	34	5-12	1-5	6-6	2-3-5	2	6	0	1	17
vs. Arizona State	11/27	*	36	2-7	0-3	2-2	0-1-1	1	2	0	2	(
vs. CSUB	11/28	*	32	3-9	0-2	7-8	0-1-1	1	1	0	0	13
vs. Hawaii	11/29	*	29	5-10	2-5	2-2	1-1-2	2	3	0	0	14
Duke	12/6	*	35	3-13	1-5	5-6	2-2-4	2	3	1	0	12
Winthrop	12/13	*	22	4-8	3-6	1-2	1-4-5	3	4	0	1	12
Hampton	12/16	*	29	4-11	3-6	6-8	4-2-6	2	0	0	1	17
vs. East Carolina	12/20	*	24	5-9	1-3	7-8	0-1-1	3	1	0	2	18
Elon	12/22	*	34	7-15	3-6	1-1	2-2-4	2	1	1	1	18
Arkansas	1/3	*	26	4-9	2-5	2-3	0-3-3	4	3	0	2	12
at Vanderbilt	1/7	*	34	8-15	3-6	3-6	1-1-2	5	2	0	2	22
Missouri	1/10	*	31	5-12	1-5	8-9	0-2-2	2	2	0	3	19
at Kentucky	1/14	*	31	5-13	1-5	5-5	1-1-2	2	2	0	1	10
Texas A&M	1/17	*	40	4-13	1-5	2-5	2-2-4	2	3	0	4	1

- Scored 10 of her 14
   points at Hawaii (Nov.
   28) in the first half on
   4-of-7 shooting (.571),
   including the first five
   points of the second
   quarter
- Netted four of her 17 points at UCLA (Nov. 22) during 10-4 run
- over final 4:05 to deliver the win
- Looked sharp in win at Clemson (Nov. 18), shooting 50.0 percent from the field with a team-high 18 points, including four 3-pointers, and swiped four steals for second time in three games
- Scored 10 points in the first half against #6/10 Ohio State (Nov. 13)

Miscellaneous		
_	Season	Career
Double-Double	0	4
20+ Points	1	14
10+ Points	16	91
10+ Rebounds	0	7
5+ Assists	2	13
5+ Steals	0	8
Tm-High Points	6	43
Tm-High Rebs.	0	10
Tm-High Assists	4	33

Career Hi	gns
Pts	25 vs. Georgia, 2/27/14
	11, 5x, last at Arkansas, 1/2/14
Blks	
Stls	
Assts	
Min	40 3x last vs Texas A&M 1/17/16

2015-16 Highs	
Pts	
Rebs	6 vs. Hampton, 12/16
Blks	
Stls	4, 3x, last vs. Texas A&M, 1/17
Assts	5, 2x, last at Vanderbilt, 1/7
Min	40 vs. Texas A&M, 1/17

SEC Career Hi	ighs
Pts	25 vs. Georgia, 2/27/14
Rebs	11, 2x, last at Arkansas, 1/2/14
Blks	3 at Arkansas, 2/19/15
Stls	6 at Auburn, 1/12/14
Assts	8, 2x, last vs. Ole Miss, 1/30/14
Min	40 vs. Texas A&M, 1/17/16

Career St	ats a	<b>30</b> 36	outn (	.aroii	na																				1
Year	GP	GS	Min	Avg	FG	<b>FGA</b>	Pct	3FG	<b>FGA</b>	Pct	FT	FTA	Pct	Off	Def	Tot	Avg	PF	FO	A T	0	Blk	Stl	Pts	Avg
2012-13	33	30	927	28.1	107	282	.379	22	60	.367	68	111	.613	60	109	169	5.1	64	1	43	82	4	44	304	9.2
2013-14	34	34	1066	31.4	165	335	.493	40	74	.541	157	198	.793	41	149	190	5.6	63	0	118	97	8	62	527	15.5
2014-15	37	37	1106	29.9	189	378	.500	57	137	.416	98	117	.838	28	87	115	3.1	64	1	106	82	11	65	533	14.4
2015-16	17	17	517	30.4	79	191	.414	30	85	.353	62	79	.785	20	32	52	3.1	29	0	41	43	3	30	250	14.7
Career	121	118	3616	29.9	540	1186	.455	149	356	.419	385	505	.762	149	377	526	4.4	220	2 3	308 3	04	26	201	1614	13.3



5-11 • Sr. • G • Kaplan, La. • Kaplan **Major: Retail Management** 

#### **Career Highlights**

Two-time SEC Academic Honor Roll

#### 2015-16

- Selected team captain
- Has played in every game, starting 10
- Leads the SEC in 3-pointers per game (3.2) in league play, is second in 3-point percentage (.457) and 27th in
- Ranks third in SEC in 3-point percentage overall and sixth in 3s made per game (2.0)
- Has led the team in scoring twice at UCLA, vs. Arkansas
- Dished out a team-high assists five times UNCG, at UCLA, vs. Arizona State, Missouri, at Kentucky
- Knocked down two of her four 3-pointers in a span of 97 seconds late in the third quarter at #9/9 Kentucky (Jan. 14) to help the Gamecocks stay within three of the lead
- Hit three of her four 3-pointers at Vanderbilt (Jan. 7) in the second half, including one at the end of the third quarter to put Gamecocks in front going into the fourth and another late in the fourth after Commodores pulled within three
- Buried back-to-back 3s as part of 20-2 run to open the second quarter against Arkansas (Jan. 3), finishing with career-best seven 3-pointers to tie the South Carolina record against an SEC opponent
- Went 3-of-3 from the behind the arc against Elon (Dec. 22), netting at least three 3s for the third time this season
- Matched her career high with five 3s at UCLA (Nov. 22), including one to open the fourth quarter to launch the Gamecocks' 23-17 final period to overcome a three-point deficit
- Hit a clutch 3 in the third quarter against #6/10 Ohio State (Nov. 13), tying the game as part of an 8-2 run to close the period

2015-16	Gam	e-b	y-Ga	ame								
Opponent	Date	GS	MIN	FG-A	3FG-A	FT-A	Reb	Α΄	то	В	S	TP
Ohio State	11/13	*	23	1-6	1-6	0-0	0-1-1	1	1	0	0	3
UNCG	11/15	*	19	3-8	3-8	0-0	0-0-0	6	0	0	0	9
at Clemson	11/18	*	22	1-6	1-6	0-0	0-1-1	1	0	0	1	3
at UCLA	11/22	*	37	6-14	5-11	0-0	0-3-3	4	2	0	0	17
vs. Arizona State	11/27	*	22	1-7	1-3	0-0	0-2-2	3	2	1	0	3
vs. CSUB	11/28	*	21	1-4	1-4	0-0	1-4-5	3	0	0	0	3
vs. Hawaii	11/29	*	9	0-1	0-1	0-0	0-0-0	2	0	0	1	0
Duke	12/6	*	16	1-3	1-2	0-0	0-1-1	2	1	0	1	3
Winthrop	12/13	*	11	1-6	1-6	0-0	0-0-0	3	0	0	0	3
Hampton	12/16		24	0-3	0-2	0-0	0-3-3	3	1	0	0	0
vs. East Carolina	12/20		12	1-5	1-4	0-0	1-2-3	0	2	0	0	3
Elon	12/22		11	3-3	3-3	0-0	0-0-0	1	0	0	0	9
Arkansas	1/3	*	29	7-13	7-12	0-0	0-1-1	3	0	0	1	21
at Vanderbilt	1/7		20	4-8	4-6	1-2	0-1-1	1	2	0	1	13
Missouri	1/10		16	1-5	1-5	0-3	0-2-2	2	2	0	0	3
at Kentucky	1/14		35	4-11	4-9	0-0	1-2-3	4	2	0	1	12
Texas A&M	1/17		13	0-3	0-3	0-0	0-2-2	1	0	0	0	0



#### Miscellaneous

	Season	Career
10+ Points	4	16
5+ Assists	0	5
Tm-High Points	2	4
Tm-High Assists	5	15

#### **Career Highs**

Pts	
Rebs	8 at Mississippi State, 2/6/14
Blks	2 at Mississippi State, 2/6/14
Stls	3 vs. Southern Cal, 11/15/14
Assts	10 vs. Savannah State, 12/14/14
Min	37 at UCLA, 11/22/15

#### 2015-16 Highs

Pts	21 vs. Arkansas, 1/3
Rebs	5 vs. CSU Bakersfield, 11/28
Blks	1 vs. Arizona State, 11/27
Stls	
Assts	6 vs. UNCG, 11/15
Min	37 at UCLA, 11/22

#### **SEC Career Highs**

Pts	21 vs. Arkansas, 1/3/16
Rebs	8 at Mississippi State, 2/6/14
Blks	2 at Mississippi State, 2/6/14
Stls	1, 10x, last at Kentucky, 1/14/16
Assts	4, 4x, last at Kentucky, 1/14/16
Min	35 at Kentucky, 1/14/16

Career St	er Stats at South Carolina																								
Year	GP	GS	Min	Avg	FG	FGA	Pct	3FG	<b>FGA</b>	Pct	FT 1	FTA	Pct	Off	Def	Tot	Avg	PF	FO	A	TO	Blk	Stl	Pts	Avg
2011-12	34	0	383	11.3	53	181	.293	32	127	.252	10	22	.455	20	29	49	1.4	20	0	10	15	1	9	148	4.4
2012-13	— Did Not Play —																								
2013-14	34	1	553	16.3	44	146	.301	20	86	.233	14	23	.609	13	56	69	2.0	19	0	48	23	9	6	122	3.6
2014-15	36	0	568	15.8	59	152	.388	46	119	.387	2	5	.400	8	59	67	1.9	19	0	78	34	5	7	166	4.6
2015-16	17	10	340	20.0	35	106	.330	34	91	.374	1	5	.200	3	25	28	1.7	8	0	40	15	1	6	105	6.2
Career	121	11	1844	15.2	191	585	.326	132	423	.312	<b>2</b> 7	55	.491	44	169	213	1.8	66	0	176	<b>8</b> 7	16	28	541	4.5



# KHADIJAH SESSIONS

5-8 • Sr. • G • Myrtle Beach, S.C. • Myrtle Beach Major: Hotel, Restaurant, Tourism Management



Career Highlights	
Three-time SEC Academic Honor Roll 2012 Parade All-America (HS)	2012 SCBA Class 4A Player of the Year

#### 2015-16

- Selected team captain
- · Has started every game
- Ranks ninth in the SEC in steals (2.0)
- Has led the team in assists six times Ohio State, at Clemson, at Hawaii, Winthrop, Elon, Arkansas and handed
  out five or more assists twice this season
- Shooting 56.0 percent from the field in SEC play, including 5-of-9 from 3-point range, to average 8.4 points
- Bounced back from early thigh contusion against #15/11 Texas A&M (Jan. 17) to swipe two of her four steals in the final 5:12 then sink the game-winning free throw with less than a second to play
- Scored five of her eight points against #9/9 Kentucky (Jan. 14) in the fourth quarter, scoring four points of a 6-0
  run that brought Gamecocks within one late in the third quarter then knocking down a fourth-quarter 3-pointer
  as part of the 15-2 run that won the game
- Great ball pressure against #20/- Missouri (Jan. 10) helped harass Tigers into 20 turnovers
- Hit a pair of clutch fourth-quarter 3-pointers at Vanderbilt (Jan. 7), the first coming in a one-point game with 4:00 to play and the second after 'Dores drew within three inside 2:00 remaining
- Was critical to 20-2 run that opened second quarter against Arkansas (Jan. 3), making two key defensive plays and handing out assists on two of the three 3-pointers that launched the surge
- Served as a catalyst for the South Carolina offense against Winthrop (Dec. 13), dishing out six assists
- Matched career highs in steals (4) and minutes played (37) against #14/13 Duke (Dec. 6), picking up last two
  steals in final 5:03 to spark 15-5 run that turned one-point deficit into victory
- · At Rainbow Wahine Showdown, averaged 8.3 points on 56.3 percent shooting (9-of-16) to go with eight steals
- Scored in double figures for second time this season with 11 at Hawaii (Nov. 29) all in the second half, including nine during a 17-6 run to close the third quarter after UH had closed within five points
- Grabbed three offensive rebounds against #16/18 Arizona State (Nov. 27)
- Handed out five assists at Clemson (Nov. 18)
- Swiped four steals against #6/10 Ohio State (Nov. 13) and applied pressure to the Buckeyes' defense early with strong drives to the basket

2015-16	Gam	e-b	y-G	ame								
Opponent	Date	GS	MIN	FG-A	3FG-A	FT-A	Reb	Α΄	го	В	S	TP
Ohio State	11/13	*	36	3-8	0-0	6-8	0-3-3	3	3	0	4	12
UNCG	11/15	*	18	1-2	0-0	0-0	0-1-1	4	0	0	2	2
at Clemson	11/18	*	19	0-1	0-1	0-0	0-2-2	5	1	0	1	0
at UCLA	11/22	*	23	0-1	0-1	0-0	1-4-5	1	4	0	0	0
vs. Arizona State	11/27	*	30	2-7	0-2	2-2	3-0-3	0	1	0	2	6
vs. CSUB	11/28	*	26	3-4	0-0	2-3	1-0-1	1	0	0	2	8
vs. Hawaii	11/29	*	21	4-5	1-2	2-2	1-3-4	4	1	0	4	11
Duke	12/6	*	37	2-4	0-1	1-6	2-3-5	1	1	0	4	5
Winthrop	12/13	*	15	2-3	0-1	0-0	0-1-1	6	1	0	1	4
Hampton	12/16	*	17	2-3	1-1	0-0	0-4-4	2	3	0	0	5
vs. East Carolina	12/20	*	22	1-5	0-2	3-4	0-2-2	3	2	0	1	5
Elon	12/22	*	24	2-4	1-2	1-2	1-1-2	4	1	0	2	6
Arkansas	1/3	*	25	3-4	1-1	0-0	1-2-3	4	1	1	3	7
at Vanderbilt	1/7	*	30	3-5	2-3	2-3	3-1-4	0	0	0	3	10
Missouri	1/10	*	23	2-6	1-2	4-4	0-0-0	1	0	0	1	9
at Kentucky	1/14	*	29	3-5	1-1	1-3	1-0-1	3	2	0	0	8
Texas A&M	1/17	*	34	3-5	0-2	2-4	0-2-2	2	2	0	4	8

Miscellaneous			
	Season	Career	
10+ Points	3	23	
5+ Assists	2	12	
Tm-High Points	0	3	
Tm-High Assists	6	28	

Career HI	gns
Pts	19 vs. Auburn, 2/3/13
Rebs	6 vs. Clemson, 11/20/14
Blks	
Stls	4, 14x, last vs. Texas A&M, 1/17/16
Assts	
Min	37, 2x, last vs. Duke, 12/6/15

2015-16 Hig	ghs
Pts	12 vs. Ohio State, 11/13
Rebs	5, 2x, last vs. Duke, 12/6
Blks	1 vs. Arkansas, 1/3
Stls	4, 4x, last vs. Texas A&M, 1/17
Assts	6 vs. Winthrop, 12/13
Min	37 vs. Duke, 12/6

SEC Care	er Highs
Pts	19 vs. Auburn, 2/3/13
Rebs	5, 4x, last at Arkansas, 2/19/15
Blks	
Stls	4, 6x, last vs. Texas A&M, 1/17/16
Assts	
Min	35 at Missouri, 2/28/13

Career S	tats a	it So	outh (	Caroli	na																				
Year	GP	GS	Min	Avg	FG	FGA	Pct	3FG	<b>FGA</b>	Pct	FT	FTA	Pct	Off	Def	Tot	Avg	PF	FO	A	TO	Blk	Stl	Pts	Avg
2012-13	33	3	570	17.3	53	151	.351	13	54	.241	72	109	.661	22	24	46	1.4	43	0	36	49	3	21	191	5.8
2013-14	29	26	761	26.2	58	159	.365	18	59	.305	74	109	.679	9	38	47	1.6	60	0	77	45	1	28	208	7.2
2014-15	37	36	814	22.0	59	147	.401	20	64	.313	27	51	.529	26	63	89	2.4	63	0	105	49	4	68	165	4.5
2015-16	17	17	429	25.2	36	72	.500	8	22	.364	26	41	.634	14	29	43	2.5	38	0	44	23	1	34	106	6.2
Career	116	82	2574	22.2	206	529	.389	59	199	.296	199	304	.655	71	154	225	1.9	204	0	262	166	9	151	670	5.8



6-4 • So. • F • Charlotte, N.C. • Providence Day Major: Public Relations/Advertising



2014 McDonald's All-America	Charlotte Observer Player of the Year (2013, 2014)
2014 WBCA All-America	North Carolina Miss Basketball (2013, 2014)

#### 2015-16

- Ranks among the most improved Gamecocks from last season
- Has seen time in every game
- $\bullet \;\;$  Led the team in rebounding once at Clemson
- Reached double figures for the second time this season against #20/- Missouri (Jan. 10), pouring in an SEC career-high 11 points
- · Great offensive game against East Carolina (Dec. 20) with career-high 14 points on 5-of-8 shooting
- Scored all of her eight points against Hampton (Dec. 16) in the second half, shooting 3-of-5 from the field and grabbing five her seven rebounds in the final 20 minutes as well
- Notched career highs in rebounds (9) and blocks (4) in 18 minutes of action against Winthrop (Dec. 13)
- Played 19 minutes against #14/13 Duke (Dec. 6), finishing with five rebounds
- Grabbed five rebounds in just 11 minutes of action against CSU Bakersfield (Nov. 27)
- Started the second half at Clemson (Nov. 18) and was key part of 19-5 third-quarter run that broke open the game
  ... tied for team-high honors with six rebounds
- Great contributions against #6/10 Ohio State (Nov. 13), beyond the four points, three rebounds and two assists in the box score



#### **Miscellaneous**

	Season	Career
10+ Points	2	4
10+ Rebounds	0	0
Tm-High Points	0	0
Tm-High Rebs.	1	1

#### **Career Highs**

Pts	14 vs. East Carolina, 12/20/15
Blks	4 vs. Winthrop, 12/13/15
Stls	2 vs. Syracuse, 3/22/15
Assts	2, 4x, last at Clemson, 11/18/15
Min	22 vs. San Diego St., 11/23/14

#### 2015-16 Highs

Pts	14 vs. East Carolina, 12/20
Rebs	
Blks	4 vs. Winthrop, 12/13
Stls	
Assts	2, 2x, last at Clemson, 11/18
Min	21 vs. Hampton, 12/16

#### **SEC Career Highs**

11 v. Missouri, 1/10/16
7 at Georgia, 2/5/15
2 at Georgia, 2/5/15
k, last vs. Missouri, 1/10/16
2 vs. LSU, 2/12/15
21 at Georgia, 2/5/15

#### 2015-16 Game-by-Game Opponent Date GS MIN FG-A 3FG-A Reb A TO 1-2-3 Ohio State 1-3 UNCG 11/15 13 2-4 0-0 1-2 0-3-3 11/18 4-2-6 at Clemson 18 1-4 0-01-2 at UCLA 11/22 12 0-20 - 02-2 0-2-2 vs. Arizona State 11/27 12 0-2 0-0 0-0 1-1-2 vs. CSUB 11/28 11 1-2 1-4-5 vs. Hawaii 11/29 0-2-2 Duke 12/6 19 0-30-0 0-01-4-5 Winthrop 12/13 18 2-2 0-0 0-01-8-9 Hampton 12/16 21 3-8 0-0 2-2 2-5-7 vs. East Carolina 12/20 19 5-8 0-1 1-3-4 12/22 1-7 0-2-2 1/3 0-5 2-3-5 Arkansas 18 0-0 1-2 at Vanderbilt 1/7 0-0 18 0-0 2-4 0 - 2 - 21/10 Missouri 18 3-5 0 - 15-6 3-1-4 0 0 1 11 at Kentucky 1/14 0-1 0-0 0-0 2-3-5 0 Texas A&M 1/17 0-0-0

Year	GP	GS	Min	Avg	FG	FGA	Pct	3FG	FGA	Pct	FT	FTA	Pct	Off	Def	Tot	Avg	PF	FO	A	TO	Blk	Stl	Pts	Avg
2014-15	20	0	184	9.2	20	49	.408	0	0		9	14	.643	16	28	44	2.2	20	0	7	14	5	7	49	2.5
2015-16	17	0	252	14.8	19	58	.328	0	2	.000	20	31	.645	19	47	66	3.9	34	0	10	13	10	3	58	3.4
Career	37	0	436	11.8	39	107	.364	0	2	.000	29	45	.644	35	75	110	3.0	54	0	17	27	15	10	107	2.9



# A'JA 22 WILSON

6-5 • So. • F • Hopkins, S.C. • Heathwood Hall Major: Broadcasting



#### **Career Highlights**

Wooden Award Midseason Top 20 (2015-16) Naismith Early Season Watch List (2015-16) USBWA Drysdale Award Watch List (2015-16) 2015 USA Basketball Female Athlete of the Year 2015 Rainbow Wahine Showdown Tournament MVP Four-time SEC Player of the Week Preseason All-America Second Team (Lindy's, SI, ESPN) Preseason All-America Honorable Mention (AP) Preseason All-SEC First Team (Media, Coaches) 2015 All-America Third Team (AP)

2015 All-America Honorable Mention (WBCA) 2015 WBCA All-Region 3 2015 SEC Freshman of the Year (Coaches, AP) 2015 All-SEC First Team (Coaches, AP) 2015 SEC All-Freshman Team Five-time SEC Freshman of the Week 2014 National High School Player of the Year (WBCA, Naismith, Parade) 2014 McDonald's and Parade (HS) All-America Three-time SCISA Player of the Year

#### 2015-16

- · Leads team in scoring and is second in rebounding
- · Ranks 19th in the nation in double-doubles and is fifth in blocked shots per game (3.5), leading SEC in both
- Among SEC's top five in field goal percentage (2nd), rebounding (4th) and scoring (5th)
- Has led the team in scoring eight times Ohio State, UNCG, vs. Arizona State, vs. CSUB, at Hawaii, Duke, at Kentucky, Texas A&M
- Team's top rebounder eight times Ohio St., vs. Arizona St., vs. CSUB, at Hawaii, Duke, Elon, Ark., at Ky.
- Delivered second-straight 26-point, eight-block game adding eight rebounds against #15/11 Texas A&M, scoring team's first six points of second half to reclaim the lead and added five during 1:12 span of fourth quarter
- Powered win at #9/9 Kentucky on both sides of the ball with six of her career-high eight blocked shots coming in the second half, along with 15 of her game-high 26 points, including eight points of the 15-2 fourth-quarter run that won the game
- Nearly got her double-double in the first half alone against #20/- Missouri (Jan. 10) to go along with career-high tying six blocks in the game
- Scored five straight points in 8-0 third-quarter run to break 41-41 tie against Elon (Dec. 22)
- Personal 6-0 run in fourth quarter against ECU (Dec. 20) set up sixth double-double of the season
- Scored career-high 28 points against #14/13 Duke (Dec. 6), including 20 in the second half and 12 of the team's 16 in the third quarter
- Named MVP of Rainbow Wahine Showdown, averaging 20.7 points on 65.0 percent shooting (26-of-40), 8.0 rebounds and 2.3 blocks, helping her to SEC co-Player of the Week honors as well (Nov. 24-30)
- Tallied 26 points against CSU Bakersfield (Nov. 28), including 16 in second half to break open eight-point game at halftime

2015-16	Gam	e-k	y-G	ame								
Opponent	Date		MIN	FG-A	3FG-A	FT-A	Reb	A	то	В	S	TP
Ohio State	11/13	*	21	8-18	0-0	4-4	5-9-14	0	0	2	0	20
UNCG	11/15	*	17	9-14	0-0	1-2	6-4-10	1	2	6	2	19
at Clemson	11/18	*	21	3-10	0-0	1-4	1-4-5	0	0	3	0	7
at UCLA	11/22	*	30	4-9	0-0	3-5	2-8-10	3	2	4	1	11
vs. Arizona State	11/27	*	28	8-11	0-0	2-2	2-9-11	1	6	1	2	18
vs. CSUB	11/28	*	31	10-14	0-0	6-9	2-6-8	4	0	4	0	26
vs. Hawaii	11/29	*	27	8-15	0-0	2-2	2-3-5	0	1	2	0	18
Duke	12/6	*	32	10-19	0-0	8-10	6-5-11	2	3	3	1	28
Winthrop					_	- DNP -	_					
Hampton					_	- DNP -	_					
vs. East Carolina	12/20	*	22	7-10	0-0	1-1	3-7-10	0	2	2	1	15
Elon	12/22	*	25	5-12	0-0	2-5	2-6-8	2	1	3	1	12
Arkansas	1/3	*	25	7-12	0-0	0-1	4-6-10	1	2	0	0	14
at Vanderbilt	1/7	*	24	1-3	0-0	2-4	0-6-6	2	1	0	0	4
Missouri	1/10	*	27	3-10	0-0	5-6	2-9-11	1	0	6	2	11
at Kentucky	1/14	*	32	11-16	0-0	4-9	6-7-13	2	2	8	1	26
Texas A&M	1/17	*	38	11-19	0-0	4-6	2-6-8	1	4	8	0	26

 Grabbed three fourth-quarter rebounds in the final seven seconds of a tie game, including

two offensive, getting

fouled on the final one an deliver the win over #16/18 Arizona State (Nov. 27)

- Hit from the left block to launch a 10-4 run that broke a 58-58 tie with 3:50 left to play and put the Gamecocks up for good at UCLA (Nov. 22)
- · Tied her career high with six blocks against UNCG (Nov. 15), while posting her second double-double in as many games (19 pts/10 rebs)
- Scored 12 of her team-high 20 points against #6/10 Ohio State (Nov. 13) in the fourth quarter, including six of the team's 10 points in the final 2:35 to deliver the victory

#### Miscellaneous

	Season	Career
Double-Double	9	14
20+ Points	5	10
10+ Points	13	42
10+ Rebounds	9	14
5+ Blocks	4	5
Tm-High Points	8	23
Tm-High Rebs.	8	17

#### **Career Highs**

Pts	
Rebs	19 at Kentucky, 3/1/15
Blks	8, 2x, last vs. Texas A&M, 1/17/16
Stls	3, 4x, last vs. C. Michigan, 12/20/14
Assts	
Min	

#### 2015-16 Highs

Pts	28 vs. Duke, 12/6
Rebs	14 vs. Ohio State, 11/13
Blks	8, 2x, last vs. Texas A&M, 1/17
Stls	
Assts	4 vs. CSU Bakersfield, 11/28
Min	38 vs. Texas A&M, 1/17

Pts ......26, 2x, last at Kentucky, 1/14/16

Blks ...... 8, 2x, last vs. Texas A&M, 1/17/16

**Stls**......2, 2x, last vs. Missouri, 1/10/16

3 2v last vs. Alabama 1/29/15

#### **SEC Career Highs**

	113313	.J, 2A, 1dst vs. Habailla, 1/2//1/
	Min	38 vs. Texas A&M, 1/17/16
nd	hitting the resulting to	wo free throws with 0.6 seconds to

#### Career Stats at South Carolina Avg GP GS Min FG FGA Pct 3FG FGA Pct FT FTA Pct Off Def Tot Avg PF FO A TO Blk Year 2014-15 734 19.8 177 329 .538 3 .333 131 198 .662 78 165 243 6.6 72 1 37 62 65 2015-16 0 15 15 400 26.7 105 192 .547 0 45 70 .643 45 95 140 9.3 36 1 20 26 52 11 255 17.0 57 Career 52 16 1134 21.8 282 521 .541 1 3 .333 176 268 .657 123 260 383 7.4 108 2 88 117 43 741 14.3



#### Official Basketball Box Score - Game Totals - Final Statistics #6/10 Ohio State vs South Carolina 11/13/15 7 p.m. at Columbia, S.C./Colonial Life Arena



#### #6/10 Ohio Stato 90 a 0-1

<b>π</b> υ	#0/10 Ollo State 60 • 0-1														
			Total	3-Ptr		Rel	ooun	ds							
##	Player		FG-FGA	FG-FGA	FT-FTA	Off	Def	Tot	PF	TP	Α	TO	Blk	Stl	Min
22	Alexa Hart	f	1-5	0-0	0-0	4	1	5	3	2	0	0	2	0	19
32	Shayla Cooper	f	2-17	0-4	0-0	3	12	15	5	4	1	8	0	2	33
03	Kelsey Mitchell	g	10-24	4-9	12-13	0	2	2	4	36	1	3	3	0	38
13	Cait Craft	g	1-3	0-1	3-4	1	0	1	3	5	0	2	1	5	31
14	Ameryst Alston	g	8-19	4-5	3-3	0	3	3	2	23	0	1	1	2	38
12	Kianna Holland		2-4	1-3	0-0	0	0	0	3	5	0	0	0	0	8
20	Asia Doss		1-2	1-1	0-0	0	0	0	1	3	1	1	0	1	5
21	Lisa Blair		1-3	0-0	0-0	5	3	8	4	2	0	2	2	1	12
24	Makayla Waterman		0-3	0-0	0-0	2	1	3	3	0	0	1	1	2	13
34	Theresa Ekhelar		0-0	0-0	0-0	0	0	0	1	0	0	0	0	0	3
	Team					3	2	5							
	Totals		26-80	10-23	18-20	18	24	42	29	80	3	18	10	13	200
1st	- FG %: 8-21 38.1% 2nd: 3FG %: 5-8 62.5% FT %: 5-5 100.0%	8-18 2-3 3-3	44.4% 66.7% 100.0%	3rd: 6-23 1-7 2-2	26.1% 14.3% 100.0%	4th	4-18 2-5 8-18	4	2.2% 0.0% 0.0%	Game	: 26- 10- 18-	-23 4	32.5% \$3.5% 90.0%		Deadball tebounds 1,1

#### South Carolina 88 • 1-0

			Total	3-Ptr		Reb	oun	ds .							
##	Player		FG-FGA	FG-FGA	FT-FTA	Off I	Def	Tot	PF	TP	Α	TO	Blk	Stl	Min
22	WILSON, A'ja	f	8-18	0-0	4-4	5	9	14	0	20	0	0	2	0	21
24	IMOVBIOH, Sarah	f	4-5	0-0	0-2	3	7	10	3	8	0	1	0	0	16
05	SESSIONS, Khadijah	g	3-8	0-0	6-8	0	3	3	4	12	3	3	0	4	36
23	ROY, Tina	g	1-6	1-6	0-0	0	1	1	2	3	1	1	0	0	23
25	MITCHELL, Tiffany	g	6-12	2-4	1-2	1	2	3	4	15	3	8	1	4	32
00	COLLEY, Shay		0-0	0-0	0-0	0	0	0	3	0	0	1	0	0	6
01	CUEVAS, Bianca		1-5	0-1	3-4	0	0	0	2	5	1	1	0	0	8
03	DUCKETT, Kaydra		0-1	0-0	0-0	0	0	0	1	0	0	0	0	0	3
31	DOZIER, Asia		1-2	0-0	2-2	0	0	0	0	4	1	2	0	0	12
40	WHITE, Jatarie		1-3	0-0	2-3	1	2	3	0	4	2	0	0	0	15
41	COATES, Alaina		6-9	0-0	5-10	4	9	13	1	17	0	3	3	1	28
	Team					2	2	4							
	Totals		31-69	3-11	23-35	16	35	51	20	88	11	20	6	9	200
15	t - FG %: 9-19 47.4% 2nd: 3FG %: 1-3 33.3% FT %: 11-14 78.6%	4-12 0-2 7-12	33.3% 0.0% 58.3%	3rd: 6-17 2-4 5-7	35.3% 50.0% 71.4%	4th:	12-2 0-2 0-2		7.1% 0.0% 0.0%	Game	23- 23-	11 :	44.9% 27.3% 55.7%		Deadball ebounds 9,2

Officials: Beverly Roberts, Mark Zentz, Kevin Pethtel Technical fouls: #6/10 Ohio State-None. South Carolina-None. Attendance: 16815

Score by periods	1st	2nd	3rd	4th	Total
#6/10 Ohio State	26	21	15	18	80
South Carolina	30	15	19	24	88

Last FG - OSU 4th-02:35, SC 4th-00:08. Largest lead - OSU by 6 3rd-08:26, SC by 15 1st-03:56. OSU led for 08:14. SC led for 28:41. Game was tied for 03:05.

Points	In Paint	Off T/O	2nd Chance	Fast Break	Bench
OSU	20	14	8	9	10
SC	52	20	21	16	30

Score tied - 6 times. Lead changed - 6 times.



#### Official Basketball Box Score – Game Totals – Final Statistics UNCG vs South Carolina 11/15/15 3 p.m. at Columbia, S.C./Colonial Life Arena



#### INICC 44 - 4 4

			Total	3-Ptr		Reb	oun	ds .							
##	Player		FG-FGA	FG-FGA	FT-FTA	Off I	Def	Tot	PF	TP	Α	TO	Blk	Stl	Min
15	Jade Scaife	f	2-5	0-0	0-1	0	2	2	3	4	0	2	1	1	26
22	India Timpton	f	0-6	0-0	0-0	4	2	6	4	0	0	5	0	1	27
44	Mariah Wilson	c	1-3	0-0	0-1	2	3	5	3	2	0	1	1	2	21
03	Jazmine Missouri	g	2-5	1-2	2-2	1	1	2	0	7	1	3	0	0	21
12	Lucy Mason	g	7-20	1-5	5-6	0	2	2	2	20	1	3	0	2	40
00	Ashley Bearden		0-0	0-0	0-0	0	0	0	1	0	0	0	0	0	6
01	Keli Foster		0-1	0-0	0-0	0	1	1	1	0	0	2	0	0	6
10	Gena Penick		0-1	0-0	0-0	1	0	1	4	0	0	1	0	0	3
14	Bailey Williams		0-1	0-1	1-2	0	0	0	1	1	2	3	0	0	10
21	Medena Bartley		0-0	0-0	0-0	0	0	0	0	0	0	0	0	0	4
23	Jayda Luckie		1-3	0-0	0-0	1	0	1	1	2	0	0	0	0	6
25	Shanese Harris		3-17	1-5	1-2	3	3	6	1	8	0	1	0	0	30
	Team					3	7	10							
	Totals		16-62	3-13	9-14	15	21	36	21	44	4	21	2	6	200
1st	- FG %: 5-12 41.7%	2nd: 4-14	28.6%	3rd: 3-17	17.6%	4th:	4-19		1.1%	Game			25.8%		Deadball
	3FG %: 2-3 66.7% FT %: 4-4 100.0%	0-2 1-3	0.0% 33.3%	1-4 2-4	25.0% 50.0%		0-4 2-3		0.0% 5.7%		3-: 9-:		23.1% 54.3%	R	ebounds 4,2

#### South Carolina 92 • 2-0

			Total	3-Ptr		Reb	oun	ds ,							
##	Player		FG-FGA	FG-FGA	FT-FTA	Off	Def	Tot	PF	TP	Α	TO	Blk	Stl	Min
22	WILSON, A'ja	f	9-14	0-0	1-2	6	4	10	0	19	1	2	6	2	17
41	COATES, Alaina	С	6-7	0-0	0-3	2	5	7	2	12	0	0	0	3	13
05	SESSIONS, Khadijah	g	1-2	0-0	0-0	0	1	1	2	2	4	0	0	2	18
23	ROY, Tina	g	3-8	3-8	0-0	0	0	0	0	9	6	0	0	0	19
25	MITCHELL, Tiffany	g	3-11	2-7	2-2	0	2	2	2	10	5	1	0	2	23
00	COLLEY, Shay		3-5	1-1	0-0	1	1	2	2	7	1	2	0	1	16
01	CUEVAS, Bianca		2-4	1-3	6-8	0	2	2	1	11	1	3	0	2	19
03	DUCKETT, Kaydra		0-0	0-0	0-0	0	1	1	1	0	0	1	1	1	10
24	IMOVBIOH, Sarah		5-7	0-0	4-6	5	6	11	3	14	0	0	0	2	21
31	DOZIER, Asia		1-4	1-4	0-0	0	2	2	2	3	6	0	0	0	26
40	WHITE, Jatarie		2-4	0-0	1-2	0	3	3	0	5	1	0	1	0	13
44	FARMER, India		0-1	0-1	0-0	0	1	1	0	0	0	0	2	0	5
	Team					1	4	5				1			
	Totals		35-67	8-24	14-23	15	32	47	15	92	25	10	10	15	200
1st	- FG %: 11-18 61.1% 2nd:	9-19	47.4%	3rd: 12-19	63.2%	4th:	3-1	1 2	7.3%	Game	: 35-	67 !	52.2%		Deadball
	3FG %: 4-7 57.1%	1-3	33.3%	3-8	37.5%		0-6		0.0%		8-2		33.3%	R	ebounds
	FT %: 1-3 33.3%	7-11	63.6%	0-1	0.0%		6-8		5.0%		14-		50.9%		

Officials: Scott Yarbrough, Troy Winders, Nick Marshall Technical fouls: UNCG-None. South Carolina-None. Attendance: 13607

Score by periods	1st	2nd	3rd	4th	Total
UNCG	16	9	9	10	44
South Carolina	27	26	27	12	92

Last FG - UNCG 4th-00:55, SC 4th-02:39. Largest lead - UNCG None, SC by 51 4th-03:32. UNCG led for 00:00. SC led for 39:22. Game was tied for 00:34. | In Off 2nd Fast | Coints | Paint T/O | Chance Break Bench | INCG 18 4 10 8 11 | IC 52 29 16 13 40 | INCG | INCG

Score tied - 1 time. Lead changed - 0 times.



#### Official Basketball Box Score -- Game Totals -- Final Statistics South Carolina vs Clemson 11/18/15 7:00 PM at Clemson, S.C.

Total 2 Dtr



#### South Carolina 67 • 3-0

			lotai	3-Ptr		. ĸer	oun	ıas .							
##	Player		FG-FGA	FG-FGA	FT-FTA	Off	Def	Tot	PF	TP	Α	TO	Blk	Stl	Min
22	WILSON, A'ja	f	3-10	0-0	1-4	1	4	5	3	7	0	0	3	0	21
41	COATES, Alaina	С	4-7	0-0	2-4	5	1	6	3	10	1	2	2	1	22
05	SESSIONS, Khadijah	g	0-1	0-1	0-0	0	2	2	2	0	5	1	0	1	19
23	ROY, Tina	g	1-6	1-6	0-0	0	1	1	1	3	1	0	0	1	22
25	MITCHELL, Tiffany	g	6-12	4-7	2-4	3	2	5	1	18	0	1	0	4	25
00	COLLEY, Shay		0-3	0-1	5-6	2	1	3	0	5	2	0	0	1	16
01	CUEVAS, Bianca		2-7	0-3	0-0	0	1	1	1	4	2	0	0	2	17
24	IMOVBIOH, Sarah		3-4	0-0	3-8	4	2	6	1	9	0	0	0	2	19
31	DOZIER, Asia		3-9	2-7	0-0	0	1	1	0	8	0	1	0	0	21
40	WHITE, Jatarie		1-4	0-0	1-2	4	2	6	3	3	2	0	1	0	18
	Team					3	2	5							
	Totals		23-63	7-25	14-28	22	19	41	15	67	13	5	6	12	200
1st	- FG %: 6-20 30.0% 2nd: 3FG %: 3-6 50.0% FT %: 5-10 50.0%	4-12 1-7 2-4	33.3% 14.3% 50.0%	3rd: 9-12 3-5 6-11	75.0% 60.0% 54.5%	4th:	4-19 0-7 1-3	, (	1.1% 0.0% 3.3%	Game	23- 7-2 14-	25	36.5% 28.0% 50.0%		Deadball ebounds 7


#### Clemson 41 • 1-2

			Total	J-FU		. Ker	Journ	us .							
##	Player		FG-FGA	FG-FGA	FT-FTA	Off	Def	Tot	PF	TP	Α	TO	Blk	Stl	Min
03	Cardaci, Victoria	g	3-5	3-5	0-0	0	2	2	3	9	1	0	0	0	30
05	Edwards, Danielle	g	1-8	0-1	2-2	2	4	6	3	4	6	4	0	0	38
12	Collier, Aliyah	g	3-8	0-0	1-2	5	2	7	5	7	2	5	0	0	25
11	Lefft,Gadson		0-0	0-0	0-0	0	0	0	1	0	0	0	0	0	4
14	Mosley,Paige	р	0-2	0-1	0-0	1	1	2	3	0	0	4	0	0	16
20	Diarra,Sirah		0-0	0-0	2-2	0	6	6	4	2	1	3	0	0	22
24	Atkism,Ivy		0-2	0-0	0-0	0	1	1	1	0	0	0	0	0	9
32	Roos, Morgan		0-2	0-0	0-0	0	0	0	1	0	0	0	0	0	6
33	Carter, Alexis		1-6	0-0	4-6	0	3	3	0	6	2	2	0	0	23
34	Wright, Justice	р	6-10	0-0	1-2	0	5	5	3	13	0	0	0	0	27
	Team					3	1	4				1			
	Totals		14-43	3-7	10-14	11	25	36	24	41	12	19	0	0	200
1st	- FG %: 4-11 36.4% 2 3FG %: 1-2 50.0% FT %: 0-0 0.0%	nd: 4-9 0-1 3-4	44.4% 0.0% 75.0%	3rd: 3-15 1-1 1-2	20.0% 100.0% 50.0%	4th:	3-8 1-3 6-8	33	7.5% 3.3% 5.0%	Game	2: 14- 3- 10-	7 .	32.6% 42.9% 71.4%	R	Deadball ebounds 3

Officials: Eric Brewton, Metta Roberts, Mark Resch Technical fouls: South Carolina-None. Clemson-None. Attendance: 1030

Score by periods	1st	2nd	3rd	4th	Total
South Carolina	20	11	27	9	67
Clemson	9	11	8	13	41

Last FG - SC 4th-00:48, CU 4th-01:42. Largest lead - SC by 35 4th-06:29, CU by 2 1st-09:18. SC led for 39:06. CU led for 00:12. Game was tied for 00:42.



Score tied - 0 times. Lead changed - 1 time.



#### Official Basketball Box Score -- Game Totals -- Final Statistics South Carolina vs UCLA 11/22/15 1:02 p.m. at Los Angeles, CA (Pauley Pavilion)



#### South Carolina 68 • 4-0

			Total	3-Ptr		Reb	oun	ds							
##	Player		FG-FGA	FG-FGA	FT-FTA	Off	Def	Tot	PF	TP	Α	TO	Blk	StI	Min
22	WILSON, A'ja	f	4-9	0-0	3-5	2	8	10	2	11	3	2	4	1	30
41	COATES, Alaina	С	6-7	0-0	0-0	4	8	12	3	12	0	1	0	2	32
05	SESSIONS, Khadijah	g	0-1	0-1	0-0	1	4	5	4	0	1	4	0	0	23
23	ROY, Tina	g	6-14	5-11	0-0	0	3	3	2	17	4	2	0	0	37
25	MITCHELL, Tiffany	g	5-12	1-5	6-6	2	3	5	2	17	2	6	0	1	34
00	COLLEY, Shay		1-5	0-1	0-0	2	0	2	3	2	0	2	0	1	8
01	CUEVAS, Bianca		2-4	0-0	3-3	0	2	2	1	7	2	2	0	0	13
24	IMOVBIOH, Sarah		0-0	0-0	0-0	3	1	4	0	0	0	0	0	1	8
31	DOZIER, Asia		0-1	0-1	0-0	0	0	0	0	0	0	1	0	0	3
40	WHITE, Jatarie		0-2	0-0	2-2	0	2	2	2	2	0	0	0	0	12
	Team					0	0	0				1			
	Totals		24-55	6-19	14-16	14	31	45	19	68	12	21	4	6	200
1s	t - FG %: 5-16 31.3% 2nd: 3FG %: 2-5 40.0% FT %: 2-2 100.0%	5-11 2-5 6-6	45.5% 40.0% 100.0%	3rd: 5-15 1-7 2-4	33.3% 14.3% 50.0%	4th:	9-1: 1-2 4-4	50	9.2% 0.0% 0.0%	Game	e: 24- 6- 14-	19	43.6% 31.6% 87.5%		Deadball ebounds 1,1

#### UCLA 65 • 2-1

			Total	3-Ptr		Reb	ooun	ds							
##	Player		FG-FGA	FG-FGA	FT-FTA	Off	Def	Tot	PF	TP	Α	TO	Blk	Stl	Min
10	Swain, Kacy	f	2-7	1-1	1-2	3	3	6	4	6	2	0	1	0	28
25	Billings, Monique	f	2-4	0-0	2-5	2	3	5	4	6	1	1	2	3	27
02	Korver, Kari	g	2-7	1-5	0-0	0	1	1	1	5	1	0	0	0	21
03	Canada, Jordin	g	7-17	0-3	7-10	3	1	4	3	21	5	2	0	6	37
21	Fields, Nirra	g	6-16	0-3	5-8	1	1	2	2	17	1	2	0	3	34
04	Hearn, Ashley		0-1	0-0	0-0	1	0	1	0	0	0	1	0	1	8
22	Burke, Kennedy		3-7	2-4	0-0	1	5	6	4	8	0	2	0	0	20
23	Hayes, Kelli		1-4	0-1	0-0	1	0	1	2	2	0	0	0	0	19
24	Hersler, Paulina		0-1	0-1	0-0	0	1	1	1	0	0	1	0	0	6
	Team					2	2	4							
	Totals		23-64	4-18	15-25	14	17	31	21	65	10	9	3	13	200
1st	- FG %: 7-18 38.9% 3FG %: 0-2 0.0% FT %: 2-3 66.7%	2nd: 4-17 2-6 5-8	23.5% 33.3% 62.5%	3rd: 5-12 1-4 6-10	25.0%	4th:	7-17 1-6 2-4	1	1.2% 6.7% 0.0%	Game	23- 4-: 15-	18 2	35.9% 22.2% 50.0%		Deadball ebounds 5,1

3fG %: 0-2 0.0% 2-6 33.3% 1-4 25.0% 1-6 16.7% FT %: 2-3 66.7% 5-8 62.5% 6-10 60.0% 2-4 50.0% Officials: Melissa Barlow, Lisa Jones, Penny Davis Technical fouls: South Carolina-None. UCLA-None. Attendance: 2018

Score by periods	1st	2nd	3rd	4th	Total
South Carolina	14	18	13	23	68
UCLA	16	15	17	17	65

Last FG - SC 4th-00:40, UCLA 4th-00:00. Largest lead - SC by 6 2nd-03:57, UCLA by 4 1st-05:54. SC led for 16:01. UCLA led for 13:31. Game was tied for 10:28. | In Off 2nd Fast | Points Paint T/O Chance Break Bench | SC 30 8 10 4 11 | UCLA 20 17 9 6 10

Score tied - 14 times. Lead changed - 14 times.



## Official Basketball Box Score - Game Totals - Final Statistics #16/18 Arizona State vs South Carolina 11/27/15 2:30pm HT at Honolulu, Oahu



#### #16/18 Arizona State 58 • 1-2

	, /	-													
			Total	3-Ptr		Reb	oun	ds							
##	Player		FG-FGA	FG-FGA	FT-FTA	Off	Def	Tot	PF	TP	Α	TO	Blk	Stl	Min
21	Brunner, Sophie	f	1-6	0-0	4-6	3	7	10	1	6	2	6	0	3	29
24	Moos, Kelsey	f	2-5	0-0	1-2	2	0	2	1	5	0	1	0	0	18
22	Dornstauder, Quinn	С	2-5	0-0	1-2	5	2	7	1	5	0	4	1	2	26
00	Hempen, Katie	g	4-10	4-7	0-0	1	4	5	2	12	2	3	0	3	29
23	Davis, Elisha	g	4-12	2-6	0-0	0	0	0	3	10	5	0	0	1	26
01	Hawkins, Arnecia		3-10	0-1	1-2	1	1	2	2	7	0	0	0	1	21
03	Haines, Sabrina		2-2	2-2	0-0	2	1	3	0	6	0	1	0	0	11
11	Amukamara, Peace		2-4	0-1	1-2	0	4	4	4	5	1	3	0	0	17
33	Johnson-Chapman, Cha		0-0	0-0	0-0	0	0	0	0	0	0	0	0	0	1
42	Ibis, Kianna		0-2	0-1	0-0	0	0	0	0	0	0	0	0	0	4
43	Normen, Eliza		1-5	0-2	0-0	0	2	2	1	2	0	1	0	1	18
	Team					2	2	4							
	Totals		21-61	8-20	8-14	16	23	39	15	58	10	19	1	11	200
1st		15 -5 -8	33.3% 40.0% 50.0%	3rd: 3-13 2-5 1-2	23.1% 40.0% 50.0%	4th:	6-1 2-4 2-2	5	5.3% 0.0% 0.0%	Game	8: 21- 8- 8-	20 4	34.4% 40.0% 57.1%		Deadball ebounds 2

#### South Carolina 60 • 5-0

			Total	3-Ptr		Rel	ooun	ds							
##	Player		FG-FGA	FG-FGA	FT-FTA	Off	Def	Tot	PF	TP	Α	TO	Blk	Stl	Min
22	WILSON, A'ja	f	8-11	0-0	2-2	2	9	11	2	18	1	6	1	2	28
41	COATES, Alaina	С	3-6	0-0	0-1	3	4	7	2	6	1	2	1	1	23
05	SESSIONS, Khadijah	g	2-7	0-2	2-2	3	0	3	1	6	0	1	0	2	30
23	ROY, Tina	g	1-7	1-3	0-0	0	2	2	0	3	3	2	1	0	22
25	MITCHELL, Tiffany	g	2-7	0-3	2-2	0	1	1	2	6	1	2	0	2	36
00	COLLEY, Shay		0-2	0-1	0-0	0	1	1	1	0	0	1	0	0	10
01	CUEVAS, Bianca		7-13	0-2	4-7	0	2	2	2	18	0	2	0	2	18
24	IMOVBIOH, Sarah		0-1	0-0	1-2	3	5	8	3	1	0	2	0	0	16
31	DOZIER, Asia		1-2	0-0	0-0	0	1	1	0	2	0	1	0	1	5
40	WHITE, Jatarie		0-2	0-0	0-0	1	1	2	3	0	0	1	0	0	12
	Team					2	2	4				1			
	Totals		24-58	1-11	11-16	14	28	42	16	60	6	21	3	10	200
1st	- FG %: 5-17 29.4% 2nd: 3FG %: 0-1 0.0% FT %: 4-4 100.0%	7-13 0-3 2-5	53.8% 0.0% 40.0%	3rd: 7-12 0-2 1-2	58.3% 0.0% 50.0%	4th:	5-16 1-5 4-5	2	1.3% 0.0% 0.0%	Game	: 24- 1- 11-	11	41.4% 9.1% 68.8%		Deadball tebounds 2

Officials: Skelly Wingard, Victor Dunomes, Ethan Kahoano Technical fouls: #16/18 Arizona State-None. South Carolina-None. Attendance: 2020

Score by periods	1st	2nd	3rd	4th	Total
#16/18 Arizona State	17	16	9	16	58
South Carolina	14	16	15	15	60

Last FG - ASU 4th-01:20, SC 4th-00:56. Largest lead - ASU by 7 2nd-08:59, SC by 7 4th-07:08. ASU led for 15:11. SC led for 13:08. Game was tied for 11:17.

	In	Off	2nd	Fast	
Points	Paint	T/O	Chance	Break	Bench
ASU	16	20	9	0	20
SC	42	18	8	2	21

Score tied - 10 times. Lead changed - 11 times.

#### Official Basketball Box Score -- Game Totals -- Final Statistics South Carolina vs CSU Bakersfield 11/28/15 1:30 p.m. at Honolulu, HI (Stan Sheriff Center)



#### South Carolina 90 ● 6-0

			Total	3-Ptr		Reb	oun	ds							
##	Player		FG-FGA	FG-FGA	FT-FTA	Off I	Def	Tot	PF	TP	Α	TO	Blk	Stl	Min
22	WILSON, A'ja	f	10-14	0-0	6-9	2	6	8	2	26	4	0	4	0	31
41	COATES, Alaina	С	3-10	0-0	0-2	1	3	4	1	6	0	1	0	0	22
05	SESSIONS, Khadijah	g	3-4	0-0	2-3	1	0	1	1	8	1	0	0	2	26
23	ROY, Tina	g	1-4	1-4	0-0	1	4	5	0	3	3	0	0	0	21
25	MITCHELL, Tiffany	g	3-9	0-2	7-8	0	1	1	0	13	1	1	0	0	32
00	COLLEY, Shay		3-3	0-0	0-0	0	2	2	4	6	2	1	0	0	13
01	CUEVAS, Bianca		8-12	2-5	2-2	1	3	4	1	20	6	2	0	3	26
24	IMOVBIOH, Sarah		3-5	0-0	0-5	3	2	5	2	6	0	0	0	0	15
31	DOZIER, Asia		0-1	0-1	0-0	0	0	0	0	0	0	0	0	0	3
40	WHITE, Jatarie		1-2	0-0	0-2	1	4	5	1	2	1	0	1	0	11
	Team					1	3	4							
	Totals		35-64	3-12	17-31	11	28	39	12	90	18	5	5	5	200
1st	- FG %: 10-19 52.6% 2nd: 3FG %: 0-5 0.0% FT %: 7-8 87.5%	7-14 0-0 4-12	50.0% 0.0% 33.3%	3rd: 9-18 1-3 0-3	50.0% 33.3% 0.0%	4th:	9-13 2-4 6-8	50	9.2% 0.0% 5.0%	Game	35- 3-: 17-	12 :	54.7% 25.0% 54.8%		Deadball ebounds 6

#### CSU Bakersfield 71 • 1-4

			Total	3-Ptr		Reb	oour	ıds							
##	Player		FG-FGA	FG-FGA	FT-FTA	Off	Def	Tot	PF	TP	Α	TO	Blk	Stl	Min
01	Shannon, Alyssa	*	3-7	1-1	4-4	0	0	0	4	11	5	2	0	0	35
10	Kleist, Keri	*	0-2	0-0	0-0	1	1	2	2	0	0	0	0	0	8
12	Gilbert, Alexxus	*	3-7	0-0	1-1	0	1	1	2	7	1	2	0	0	23
15	Williams, Erika	*	3-9	1-3	3-4	0	5	5	5	10	4	1	0	1	33
21	Zempare, Batabe	*	7-11	1-1	4-4	2	6	8	3	19	1	1	0	1	34
00	Fears, Jerice		0-0	0-0	0-0	0	2	2	2	0	0	0	0	0	6
02	Sims, Brittany		3-5	1-1	1-2	0	1	1	4	8	0	0	0	0	15
04	Torres-Rodriguez, H	е	0-0	0-0	0-0	0	0	0	0	0	0	0	0	0	1
11	Walters, Addi		2-6	2-6	0-0	1	0	1	1	6	2	3	0	0	26
13	Vines, Dajy		4-9	2-6	0-0	1	4	5	4	10	3	1	0	0	17
23	Carter, Tylinn		0-2	0-0	0-0	0	2	2	0	0	0	1	0	0	2
	Team					1	2	3							
	Totals		25-58	8-18	13-15	6	24	30	27	71	16	11	0	2	200
15	st - FG %: 5-16 31.3% 2n 3FG %: 2-4 50.0% FT %: 2-2 100.0%	d: 8-15 2-7 5-5	53.3% 28.6% 100.0%	3rd: 7-16 2-3 4-6	43.8% 66.7% 66.7%	4th:	5-1 2-4 2-2	50	5.5% 0.0% 0.0%	Gam	e: 25- 8-: 13-	18 4	43.1% 44.4% 86.7%		Deadball tebounds 1,2

Officials: Jen Zylstra, Victor Dunomes, Tim Tamashiro Technical fouls: South Carolina-None. CSU Bakersfield-None. Attendance: 2152

Score by periods	1st	2nd	3rd	4th	Total
South Carolina	27	18	19	26	90
CSU Bakersfield	14	23	20	14	71

Last FG - SC 4th-00:02, CSUB 4th-03:03. Largest lead - SC by 19 4th-01:01, CSUB None. SC led for 39:49. CSUB led for 00:00. Game was tied for 00:11.

Off 2nd Fast T/O Chance Break Bench 16 7 2 34 7 7 0 24 Points SC CSUB



## Official Basketball Box Score - Game Totals - Final Statistics South Carolina vs Hawaii 11/29/15 5:00 pm HT at Stan Sheriff Center





#### South Carolina 67 • 7-0, 0-0 SEC

			Total	3-PLF		. Kei	Douri	us .							
##	Player		FG-FGA	FG-FGA	FT-FTA	Off	Def	Tot	PF	TP	Α	TO	Blk	Stl	Min
22	WILSON, A'ja	f	8-15	0-0	2-2	2	3	5	5	18	0	1	2	0	27
41	COATES, Alaina	С	1-3	0-0	1-2	0	1	1	4	3	0	2	3	0	20
05	SESSIONS, Khadijah	g	4-5	1-2	2-2	1	3	4	4	11	4	1	0	4	21
23	ROY, Tina	g	0-1	0-1	0-0	0	0	0	0	0	2	0	0	1	9
25	MITCHELL, Tiffany	g	5-10	2-5	2-2	1	1	2	2	14	2	3	0	0	29
00	COLLEY, Shay		1-3	0-1	0-2	1	2	3	1	2	0	1	0	1	12
01	CUEVAS, Bianca		5-12	1-3	2-4	1	3	4	1	13	0	2	0	2	29
03	DUCKETT, Kaydra		0-0	0-0	0-0	0	0	0	0	0	0	0	0	0	1
24	IMOVBIOH, Sarah		1-2	0-0	1-1	1	3	4	0	3	0	1	0	0	13
31	DOZIER, Asia		0-2	0-2	3-4	0	0	0	1	3	3	1	0	1	25
40	WHITE, Jatarie		0-2	0-0	0-0	0	2	2	4	0	1	1	0	0	14
	Team					2	3	5				1			
	Totals		25-55	4-14	13-19	9	21	30	22	67	12	14	5	9	200
1st	- FG %: 7-17 41.2% 2nd: 3FG %: 2-4 50.0% FT %: 1-1 100.0%	5-12 1-2 1-2	41.7% 50.0% 50.0%	3rd: 8-18 1-7 5-6	44.4% 14.3% 83.3%	4th	5-8 0-1 6-1	. 1	2.5% 0.0% 0.0%	Game	e: 25- 4- 13-	14	45.5% 28.6% 68.4%	R	Deadball ebounds 4,3


#### Hawaii 51 • 4-3, 0-0 BWC

			Total	3-Ptr		Reb	oun	ds							
##	Player		FG-FGA	FG-FGA	FT-FTA	Off	Def	Tot	PF	TP	Α	TO	Blk	Stl	Min
05	Toeaina, Sarah	*	2-6	0-3	0-0	1	1	2	3	4	3	3	0	0	28
22	Karaitiana, Ashleigh	* ۱	4-15	2-6	0-0	2	2	4	4	10	3	2	0	1	35
32	Adolpho, Kalei	*	1-4	0-0	3-6	1	6	7	4	5	1	2	1	0	35
33	Morris, Connie	*	1-4	0-0	0-0	0	0	0	1	2	0	2	2	0	16
34	King, Destiny	*	6-9	2-3	1-4	1	6	7	5	15	3	5	0	2	33
03	Wimbley, Marissa		0-0	0-0	0-0	0	0	0	0	0	0	0	0	0	1
04	Harris, Briana		0-4	0-2	0-2	1	4	5	2	0	0	2	0	0	19
12	Salanoa, Leah		1-2	0-1	0-0	1	0	1	0	2	1	2	0	0	7
31	Huff, Megan		4-6	1-3	4-6	2	2	4	1	13	0	2	0	0	26
	Team					3	0	3							
	Totals		19-50	5-18	8-18	12	21	33	20	51	11	20	3	3	200
1st	- FG %: 6-11 54.5% 2 3FG %: 1-1 100.0% FT %: 1-4 25.0%	2nd: 3-14 0-4 2-4	21.4% 0.0% 50.0%	3rd: 4-8 1-2 4-8	50.0% 50.0% 50.0%	4th:	6-17 3-17 1-2	1 2	5.3% 7.3% 0.0%	Game	e: 19- 5- 8-	18	38.0% 27.8% 14.4%		Deadball ebounds 5,2

Officials: Skelly Wingard, Vicftor Dunomes, Mason Souza Technical fouls: South Carolina-None. Hawaii-None. Attendance: 2073

Score by periods	1st	2nd	3rd	4th	Total
South Carolina	17	12	22	16	67
Hawaii	14	8	13	16	51

Last FG - SC 4th-02:27, UH 4th-00:37. Largest lead - SC by 18 4th-00:52, UH by 3 1st-05:45. SC led for 33:18. UH led for 03:11. Game was tied for 03:08.



## Official Basketball Box Score -- Game Totals -- Final Statistics #14/13 Duke vs #2/2 South Carolina 12/06/15 2 p.m. at Columbia, S.C./Colonial Life Arena



#### #14/13 Duke 55 • 7-2

#1	.4/13 Duke 55 ● /-	-2													
			Total	3-Ptr		Reb	oun	ds							
##	Player		FG-FGA	FG-FGA	FT-FTA	Off I	Def	Tot	PF	TP	Α	TO	Blk	Stl	Min
11	Azura Stevens	f	3-11	0-1	5-6	4	5	9	4	11	0	2	3	2	34
22	Oderah Chidom	f	4-9	0-0	2-3	1	7	8	3	10	1	4	1	1	24
03	Angela Salvadores	g	2-11	0-2	0-0	2	1	3	2	4	2	3	0	1	30
15	Kyra Lambert	g	6-9	3-4	1-2	0	1	1	2	16	1	1	0	2	34
23	Rebecca Greenwell	g	2-9	0-2	0-0	2	1	3	2	4	2	3	0	0	34
02	Haley Gorecki		1-3	0-0	2-2	1	0	1	0	4	0	1	0	1	12
13	Crystal Primm		0-0	0-0	0-0	0	0	0	2	0	1	1	0	0	4
21	Kendall Cooper		3-5	0-1	0-0	0	5	5	5	6	2	0	2	1	24
34	Lynee Belton		0-2	0-0	0-0	2	2	4	1	0	0	0	0	0	4
	Team					2	0	2							
	Totals		21-59	3-10	10-13	14	22	36	21	55	9	15	6	8	200
1st	- FG %: 6-18 33.3% 2 3FG %: 2-5 40.0% FT %: 0-0 0.0%	2nd: 6-16 0-2 0-0	37.5% 0.0% 0.0%	3rd: 4-12 0-1 8-10	0.0%	4th:	5-13 1-2 2-3	50	3.5% 0.0% 5.7%	Game:	21- 3- 10-	10 :	35.6% 30.0% 76.9%		Deadball ebounds 0

#### #2/2 South Carolina 66 • 8-0

	,		Total	3-Ptr		Reb	ound	ds							
##	Player			FG-FGA	FT-FTA				PF	TP	Α	то	Blk	StI	Min
22	WILSON, A'ja	f	10-19	0-0	8-10	6	5	11	3	28	2	3	3	1	32
41	COATES, Alaina	С	7-9	0-0	2-4	2	5	7	3	16	0	1	1	1	25
05	SESSIONS, Khadijah	g	2-4	0-1	1-6	2	3	5	1	5	1	1	0	4	37
23	ROY, Tina	g	1-3	1-2	0-0	0	1	1	1	3	2	1	0	1	16
25	MITCHELL, Tiffany	g	3-13	1-5	5-6	2	2	4	3	12	2	3	1	0	35
01	CUEVAS, Bianca		1-4	0-1	0-2	0	4	4	0	2	2	1	0	0	13
24	IMOVBIOH, Sarah		0-0	0-0	0-0	0	0	0	0	0	0	1	0	0	3
31	DOZIER, Asia		0-2	0-1	0-0	0	2	2	3	0	3	1	0	0	20
40	WHITE, Jatarie		0-3	0-0	0-0	1	4	5	2	0	1	2	0	1	19
	Team					3	1	4							
	Totals		24-57	2-10	16-28	16	27	43	16	66	13	14	5	8	200
1st	- FG %: 7-19 36.8% 2nd 3FG %: 0-3 0.0% FT %: 0-1 0.0%	1: 6-10 2-3 2-6	60.0% 66.7% 33.3%	3rd: 4-16 0-3 8-11	25.0% 0.0% 72.7%	4th:	7-12 0-1 6-10	- 0	3.3% 0.0% 0.0%	Game	24- 2-: 16-	10	42.1% 20.0% 57.1%		Deadball ebounds 7

Officials: Lisa Mattingly, Sue Blauch, Felicia Grinter Technical fouls: #14/13 Duke-Angela Salvadores; TEAM. #2/2 South Carolina-None. Attendance: 16429

Score by periods	1st	2nd	3rd	4th	Total
#14/13 Duke	14	12	16	13	55
#2/2 South Carolina	14	16	16	20	66

Last FG - DU 4th-00:10, SC 4th-00:03. Largest lead - DU by 5 3rd-04:02, SC by 12 4th-00:17. DU led for 05:19. SC led for 24:54. Game was tied for 09:33.

In Off	2nd	Fast	
Points Paint T/O	Chance	Break	Bench
DU 24 6	9	6	10
SC 42 15	18	15	2

Score tied - 12 times. Lead changed - 4 times.



#### Official Basketball Box Score – Game Totals – Final Statistics Winthrop vs #2/2 South Carolina 12/13/15 2 p.m. at Columbia, S.C./Colonial Life Arena



#### Winthrop 37 ● 2-7

	-		Total	3-Ptr		Reb	ounc	ls							
##	Player		FG-FGA	FG-FGA	FT-FTA	Off D	Def 1	Γot	PF	TP	Α	то	Blk	StI	Min
14	WHITAKER, Arianne	f	3-13	0-0	1-4	5	3	8	3	7	0	1	4	3	38
44	MBAMALU, Ezinne	f	3-11	0-0	1-4	4	3	7	3	7	0	2	0	1	30
01	KILPATRICK, Aliyah	g	1-11	0-2	0-0	2	3	5	4	2	1	2	0	1	36
02	BANKS, Jimecheia	g	2-5	0-3	0-1	1	0	1	2	4	4	5	0	1	27
33	WILLIAMS, Erica	g	4-18	1-3	1-4	1	3	4	2	10	3	2	0	2	37
05	JACKSON, Nuba		3-6	0-1	1-2	0	2	2	2	7	1	2	0	1	26
15	JACKSON, Naima		0-0	0-0	0-0	0	0	0	0	0	0	0	0	0	6
	Team					4	1	5							
	Totals		16-64	1-9	4-15	17	15	32	16	37	9	14	4	9	200
15	st - FG %: 3-20 15.0% 2nd: 3FG %: 0-4 0.0% FT %: 1-2 50.0%	3-9 0-1 0-0	33.3% 0.0% 0.0%	3rd: 6-18 0-2 2-7	33.3% 0.0% 28.6%	4th:	4-17 1-2 1-6	50	3.5% 0.0% 5.7%	Game	2: 16- 1- 4-	-9	25.0% 11.1% 26.7%		Deadball ebounds 6,1

#### #2/2 South Carolina 86 • 9-0

			Total	3-Ptr		Rel	ooun	ds .							
##	Player		FG-FGA	FG-FGA	FT-FTA	Off	Def	Tot	PF	TP	Α	TO	Blk	Stl	Min
24	IMOVBIOH, Sarah	f	3-3	0-0	1-1	1	3	4	0	7	1	1	1	0	22
41	COATES, Alaina	С	13-15	0-0	3-5	6	10	16	4	29	0	1	10	1	30
05	SESSIONS, Khadijah	g	2-3	0-1	0-0	0	1	1	2	4	6	1	0	1	15
23	ROY, Tina	g	1-6	1-6	0-0	0	0	0	0	3	3	0	0	0	11
25	MITCHELL, Tiffany	g	4-8	3-6	1-2	1	4	5	0	12	3	4	0	1	22
00	COLLEY, Shay		1-4	1-3	0-0	1	3	4	1	3	4	2	1	3	24
01	CUEVAS, Bianca		4-11	1-2	4-4	0	2	2	2	13	1	2	0	1	22
03	DUCKETT, Kaydra		1-4	0-1	0-0	0	2	2	1	2	3	0	0	1	15
31	DOZIER, Asia		3-4	3-4	0-0	0	2	2	0	9	3	2	0	1	18
40	WHITE, Jatarie		2-2	0-0	0-0	1	8	9	3	4	1	0	4	1	18
44	FARMER, India		0-2	0-1	0-0	1	0	1	0	0	0	0	0	0	3
	Team					1	1	2							
	Totals		34-62	9-24	9-12	12	36	48	13	86	25	13	16	10	200
15	t - FG %: 10-14 71.4% 2nd: 3FG %: 4-7 57.1% FT %: 2-3 66.7%	8-14 1-5 4-4	57.1% 20.0% 100.0%	3rd: 7-18 3-9 3-4	38.9% 33.3% 75.0%	4th:	9-10 1-3 0-1	3	6.3% 3.3% 0.0%	Gam	e: 34- 9-2 9-3	24	54.8% 37.5% 75.0%	R	Deadball tebounds 3

Officials: Dee Kantner, Laura Morris, Chaney Muench Technical fouls: Winthrop-None. #2/2 South Carolina-None. Attendance: 13409

Score by periods	1st	2nd	3rd	4th	Total
Winthrop	7	6	14	10	37
#2/2 South Carolina	26	21	20	19	86

Last FG - WU 4th-00:47, SC 4th-00:56. Largest lead - WU None, SC by 52 4th-03:11. WU led for 00:00. SC led for 38:49. Game was tied for 01:11.

#### Official Basketball Box Score – Game Totals – Final Statistics **Hampton vs #2/2 South Carolina** 12/16/15 7 p.m. at Columbia, S.C./Colonial Life Arena



#### Hampton 48 • 1-8

	•		Total	3-Ptr											
##	Player		FG-FGA	FG-FGA	FT-FTA	Off	Def	Tot	PF	TP	Α	ТО	Blk	Stl	Min
31	LUPOE,Kaylah	f	3-6	0-0	1-1	2	6	8	5	7	1	1	4	1	27
00	TATE-DeFREITAS, Malia	g	5-15	1-3	3-5	0	2	2	1	14	5	2	0	3	39
03	GILBEAUX, Georgianna	g	0-1	0-0	0-0	0	0	0	0	0	0	0	0	0	15
15	JORDAN,Ryan	g	4-12	1-3	0-0	1	3	4	5	9	1	3	1	2	24
33	GREEN,Chanel	g	1-7	1-2	0-0	0	0	0	3	3	3	3	0	3	39
01	JAMES,Dejane'		0-2	0-1	0-0	0	0	0	0	0	0	0	0	0	1
05	WILLIAMS, Natalie		0-0	0-0	0-0	0	0	0	0	0	0	0	0	0	1
10	WILLIS,K'lynn		0-2	0-2	0-0	0	0	0	1	0	0	0	0	0	8
13	BOYD,Shaleise		1-1	0-0	0-0	0	0	0	0	2	0	0	0	0	3
21	SAYLE,Mikayla		1-2	0-0	1-2	2	1	3	3	3	0	0	0	0	10
24	DAVIS,Areana		2-5	0-3	0-0	0	0	0	3	4	0	0	0	0	7
30	ROSE,Kristine		2-8	2-7	0-0	0	0	0	4	6	2	0	1	1	26
	Team					1	1	2							
	Totals		19-61	5-21	5-8	6	13	19	25	48	12	9	6	10	200
15	it - FG %: 4-12 33.3% 2nd: 4-		26.7%	3rd: 8-20		4th:			1.4%	Game	e: 19-		31.1%		Deadball
		-4 -0	25.0% 0.0%	2-6 2-2	33.3% 100.0%		1-8 3-6		2.5% 0.0%		5-2 5-		23.8% 52.5%	R	ebounds 2,1

	11 70. 0 0 0.0 70		0 0	0.070		200.070			, ,	2.0 /0				2.5 70		2,1
#2	/2 South Carolin	a 86	• 1	0-0												
				Total	3-Ptr		Re	bour	ıds į							
##	Player			FG-FGA	FG-FGA	FT-FTA	Off	Def	Tot	PF	TP	Α	TO	Blk	Stl	Min
24	IMOVBIOH, Sarah		f	6-8	0-0	7-9	5	2	7	1	19	0	0	0	0	24
31	DOZIER, Asia		f	2-6	0-2	2-2	1	1	2	0	6	5	1	0	2	22
41	COATES, Alaina		С	8-11	0-0	6-9	2	10	12	1	22	2	3	1	0	26
05	SESSIONS, Khadi	jah	g	2-3	1-1	0-0	0	4	4	2	5	2	3	0	0	17
25	MITCHELL, Tiffany	/	g	4-11	3-6	6-8	4	2	6	1	17	2	0	0	1	29
00	COLLEY, Shay			0-0	0-0	0-0	0	2	2	1	0	0	3	0	0	8
01	CUEVAS, Bianca			2-6	1-3	1-1	0	1	1	0	6	1	2	0	0	17
03	DUCKETT, Kaydra			1-2	1-2	0-0	1	1	2	3	3	2	0	0	0	12
23	ROY, Tina			0-3	0-2	0-0	0	3	3	0	0	3	1	0	0	24
40	WHITE, Jatarie			3-8	0-0	2-2	2	5	7	4	8	0	4	1	0	21
	Team						3	3	6							
	Totals			28-58	6-16	24-31	18	34	52	13	86	17	17	2	3	200
1st	- FG %: 4-16 25.0% 3FG %: 0-4 0.0% FT %: 6-7 85.7%	2nd:	6-17 1-4 3-3	35.3% 25.0% 100.0%	3rd: 8-10 3-4 10-16	80.0% 75.0% 62.5%	4th	: 10-1 2-4 5-5	50	5.7% 0.0% 0.0%	Gam	e: 28- 6- 24-	16	18.3% 37.5% 77.4%	R	Deadbal tebound 5,3

Officials: Mark Zentz, Mary Day, Metta Roberts Technical fouls: Hampton-ROSE,Kristine. #2/2 South Carolina-None. Attendance: 12117

Score by periods	1st	2nd	3rd	4th	Total
Hampton	9	9	20	10	48
#2/2 South Carolina	14	16	29	27	86

 Points
 Paint
 T/O
 Chance
 Break
 Bench

 HU
 22
 18
 1
 10
 15

 SC
 42
 7
 17
 2
 17

Last FG - HU 4th-05:19, SC 4th-00:26. Largest lead - HU None, SC by 38 4th-00:26. HU led for 00:00. SC led for 38:33. Game was tied for 01:27. Score tied - 0 times.



Official Basketball Box Score -- Game Totals -- Final Statistics East Carolina vs #2/2 South Carolina 12/20/15 1 p.m..m. at Myrtle Beach (SC) Convention Center



 In Paint
 Off T/O
 2nd Erast Press
 Fast Break
 Bench Break
 <

Score tied - 1 time. Lead changed - 0 times.

#### East Carolina 57 • 6-6

_	ast Carolina 57 • 6-6														
			Total	3-Ptr		Reb	oun	ds							
#	# Player		FG-FGA	FG-FGA	FT-FTA	Off	Def	Tot	PF	TP	Α	TO	Blk	Stl	Min
2	3 PAYNE, Jada	f	3-11	2-6	6-6	3	3	6	1	14	0	2	1	1	39
2	4 TAYLOR, I'Tiana	f	8-18	0-0	0-1	4	3	7	3	16	1	1	1	1	24
5	5 LARAMIE, Marina	С	4-14	3-7	2-2	3	7	10	4	13	0	4	0	0	36
0	2 TOURE, Khadidja	g	1-9	0-4	2-2	0	3	3	3	4	3	3	0	0	26
0-	4 GRAY, DeVaughn	g	0-3	0-3	0-0	0	1	1	2	0	0	0	0	0	14
0	1 FRAZIER, Alex		1-2	0-0	1-1	1	1	2	4	3	2	3	0	0	19
0	3 WOMBLE, Manesha		0-0	0-0	0-0	0	0	0	0	0	0	0	0	0	1
1	3 CSUTORAS, Fanni		2-8	1-3	0-0	0	1	1	4	5	1	0	0	0	28
4	HOLSTON, Gabrielle		0-4	0-0	2-2	0	2	2	5	2	0	0	1	1	13
	Team					1	4	5							
	Totals		19-69	6-23	13-14	12	25	37	26	57	7	13	3	3	200
		15 -5 -3	20.0% 40.0% 100.0%	3rd: 9-21 2-6 2-3	42.9% 33.3% 66.7%	4th:	2-17 1-5 4-4	2	1.8% 0.0% 0.0%	Game:	19- 6-2 13-	23 2	27.5% 26.1% 92.9%		Deadball ebounds 0

#### #2/2 South Carolina 88 • 11-0

			Total	3-Ptr											
##	Player		FG-FGA	FG-FGA	FT-FTA	Off	Def	Tot	PF	TP	Α	TO	Blk	StI	Min
22	WILSON, A'ja	f	7-10	0-0	1-1	3	7	10	2	15	0	2	2	1	22
31	DOZIER, Asia	f	4-5	2-2	0-0	0	1	1	0	10	0	1	0	0	19
41	COATES, Alaina	С	4-8	0-0	2-4	4	11	15	2	10	0	0	2	0	21
05	SESSIONS, Khadijah	g	1-5	0-2	3-4	0	2	2	2	5	3	2	0	1	22
25	MITCHELL, Tiffany	g	5-9	1-3	7-8	0	1	1	2	18	3	1	0	2	24
00	COLLEY, Shay		1-2	1-2	0-0	1	0	1	1	3	4	1	0	0	16
01	CUEVAS, Bianca		1-7	0-3	2-2	0	1	1	1	4	1	0	0	3	17
03	DUCKETT, Kaydra		1-1	0-0	0-0	0	0	0	0	2	0	1	0	0	5
23	ROY, Tina		1-5	1-4	0-0	1	2	3	0	3	0	2	0	0	12
24	IMOVBIOH, Sarah		1-5	0-0	2-3	4	8	12	0	4	2	0	0	0	18
40	WHITE, Jatarie		5-8	0-1	4-6	1	3	4	2	14	0	0	0	0	19
44	FARMER, India		0-1	0-1	0-0	0	1	1	2	0	0	0	0	0	5
	Team					1	2	3				1			
	Totals		31-66	5-18	21-28	15	39	54	14	88	13	11	4	7	200


1st -FG %: 6-18 33.3% 2nd: 9-17 52.9% 3rd: 8-14 57.1% 4th: 8-17 47.1% Game: 31-66 47.0% Deadball 3FG %: 1-6 16.7% 2-4 50.0% 1-1 100.0% 1-7 14.3% 5-18 27.8% Rebounds FT %: 8-11 72.7% 3-5 60.0% 8-10 80.0% 2-2 100.0% 2-28 5.0% 2

Officials: Amy Bonner, Angelica Sufferen, Michael McConnell Technical fouls: East Carolina-TEAM. #2/2 South Carolina-None

Attendance: CAROLINAS CHALLENGE: #2 South Carolina vs. East Carolina

Score by periods	1st	2nd	3rd	4th	Total
ast Carolina	15	11	22	9	57
2/2 South Carolina	21	23	25	19	88
2/2 South Carolina	21	23	25	19	88

Last FG - ECU 4th-02:36, SC 4th-01:04. Largest lead - ECU None, SC by 34 4th-05:09. ECU led for 00:00. SC led for 39:24. Game was tied for 00:36.



Score tied - 0 times. Lead changed - 0 times.



#### Official Basketball Box Score -- Game Totals -- Final Statistics **Elon vs #2/2 South Carolina** 12/22/15 7 p.m. at Columbia, S.C./Colonial Life Arena



#### Elon 63 • 7-3

				Total	3-Ptr		Reb	oun	ds							
##	Player			FG-FGA	FG-FGA	FT-FTA	Off	Def	Tot	PF	TP	Α	TO	Blk	Stl	Min
11	Rhodes, Jenifer		f	8-17	0-0	3-5	1	3	4	2	19	0	1	0	2	34
44	Johnson, Malaya		С	2-6	0-1	0-0	0	2	2	4	4	1	3	1	0	27
02	Baucom, Essence		g	3-5	0-0	2-4	2	3	5	2	8	3	4	0	2	38
05	Burnett, Shay		g	3-10	1-5	8-10	4	3	7	1	15	8	3	0	2	37
33	McCallie, Maddie		g	2-3	2-3	0-0	0	0	0	0	6	0	0	0	0	22
03	Brown,Lauren			3-8	1-4	0-0	0	1	1	3	7	1	1	0	1	16
13	Mbouma,Josepha			0-1	0-0	0-0	0	1	1	1	0	1	0	0	0	7
20	McDonald, Nikki			0-0	0-0	0-0	0	0	0	0	0	0	1	0	0	4
32	Carter, Autumn			2-2	0-0	0-0	1	1	2	4	4	0	4	0	0	15
	Team						2	2	4							
	Totals			23-52	4-13	13-19	10	16	26	17	63	14	17	1	7	200
1st	- FG %: 6-17 35.3%	2nd: 6		50.0%	3rd: 6-10		4th:			8.5%	Game	e: 23-		44.2%		Deadball
	3FG %: 2-7 28.6%		0-1	0.0%	1-3	33.3%		1-2		0.0%		4-		30.8%	R	ebounds

#### #2/2 South Carolina 78 • 12-0

			Total	3-Ptr		Reb	oun	ds .							
##	Player		FG-FGA	FG-FGA	FT-FTA	Off	Def	Tot	PF	TP	Α	TO	Blk	Stl	Min
22	WILSON, A'ja	f	5-12	0-0	2-5	2	6	8	4	12	2	1	3	1	25
31	DOZIER, Asia	f	3-5	1-3	0-0	1	0	1	1	7	3	1	0	0	22
41	COATES, Alaina	С	5-6	0-0	6-6	5	3	8	2	16	0	4	2	1	24
05	SESSIONS, Khadijah	g	2-4	1-2	1-2	1	1	2	3	6	4	1	0	2	24
25	MITCHELL, Tiffany	g	7-15	3-6	1-1	2	2	4	1	18	2	1	1	1	34
00	COLLEY, Shay		1-4	0-2	0-0	0	0	0	1	2	0	2	0	0	13
01	CUEVAS, Bianca		1-4	0-3	0-0	0	1	1	1	2	2	3	0	0	15
03	DUCKETT, Kaydra		1-1	0-0	0-0	0	1	1	0	2	0	0	0	0	2
23	ROY, Tina		3-3	3-3	0-0	0	0	0	0	9	1	0	0	0	11
24	IMOVBIOH, Sarah		1-2	0-0	0-0	2	1	3	2	2	0	1	0	1	16
40	WHITE, Jatarie		1-7	0-0	0-0	0	2	2	2	2	0	0	0	0	14
	Team					2	2	4							
	Totals		30-63	8-19	10-14	15	19	34	17	78	14	14	6	6	200
1:	st - FG %: 5-15 33.3% 2nd: 3 3FG %: 1-4 25.0% FT %: 2-3 66.7%	10-15 2-6 0-0	66.7% 33.3% 0.0%	3rd: 7-18 2-4 5-7	38.9% 50.0% 71.4%	4th:	8-15 3-5 3-4	60	3.3% 0.0% 5.0%	Game	e: 30- 8- 10-	19	47.6% 42.1% 71.4%		Deadball ebounds 4,1

Officials: Denise Brooks, Kelly Johnson, Kylie Galloway Technical fouls: Elon-None. #2/2 South Carolina-None. Attendance: 13670

Score by periods	1st	2nd	3rd	4th	Total
Elon	18	13	16	16	63
#2/2 South Carolina	13	22	21	22	78

Last FG - ELON 4th-03:23, SC 4th-00:59. Largest lead - ELON by 7 2nd-08:58, SC by 17 4th-00:59. ELON led for 12:16. SC led for 25:28. Game was tied for 01:49. 
 Points
 Paint
 T/O
 Chance
 Break
 Bench

 ELON
 32
 17
 10
 8
 11

 SC
 40
 21
 14
 9
 19

Score tied - 3 times. Lead changed - 5 times



#### Official Basketball Box Score - Game Totals -- Final Statistics Arkansas vs #2/2 South Carolina



#### Arkansas 32 • 5-9 (0-1 SEC)

			-,												
			Total	3-Ptr		Reb	oun	ds							
##	Player		FG-FGA	FG-FGA	FT-FTA	Off I	Def	Tot	PF	TP	Α	TO	Blk	Stl	Min
00	JACKSON, Jessica	f	4-12	0-3	1-2	1	3	4	3	9	1	2	0	1	29
35	COOLEY, Alecia	С	0-4	0-0	2-2	2	4	6	3	2	1	4	1	0	29
03	MONK, Malica	g	1-6	0-0	0-0	0	0	0	3	2	0	1	0	0	27
21	COSPER, Devin	g	1-4	0-3	0-0	0	1	1	0	2	4	2	0	1	21
33	WOLFF, Melissa	g	4-10	0-0	1-2	2	5	7	4	9	1	1	0	2	33
04	SWENSON, Keiryn		2-5	0-1	0-0	0	2	2	0	4	0	0	0	0	18
12	FREEMAN, Briunna		0-3	0-0	0-2	1	0	1	1	0	1	2	0	0	12
15	BROOKS, Kelsey		0-3	0-2	0-0	0	0	0	1	0	0	1	0	0	7
22	ZIMMERMAN, Bailey		0-1	0-1	0-0	0	1	1	0	0	0	0	0	1	5
24	DANBERRY, Jordan		1-5	1-2	1-2	1	0	1	1	4	1	4	0	0	14
32	WEST, Khadijah		0-1	0-0	0-0	0	0	0	1	0	0	0	0	0	5
	Team					2	1	3				1			
	Totals		13-54	1-12	5-10	9	17	26	17	32	9	18	1	5	200
15	3FG %: 0-3 0.0%	4-12 1-4 0-0	33.3% 25.0% 0.0%	3rd: 2-14 0-2 3-4	14.3% 0.0% 75.0%	4th:	3-13 0-3 1-4		3.1% 0.0% 5.0%	Game:	13- 1-: 5-:	12	24.1% 8.3% 50.0%		Deadball ebounds 2,1

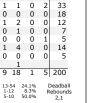
#### #2/2 South Carolina 85 • 13-0 (1-0 SEC)

			Total	3-Ptr		Re	bour	ıds							
##	Player		FG-FGA	FG-FGA	FT-FTA	Off	Def	Tot	PF	TP	Α	TO	Blk	StI	Min
22	WILSON, A'ja	f	7-12	0-0	0-1	4	6	10	2	14	1	2	0	0	25
41	COATES, Alaina	с	4-5	0-0	3-3	0	10	10	3	11	2	0	1	1	26
05	SESSIONS, Khadijah	ı g	3-4	1-1	0-0	1	2	3	0	7	4	1	1	3	25
23	ROY, Tina	g	7-13	7-12	0-0	0	1	1	0	21	3	0	0	1	29
25	MITCHELL, Tiffany	g	4-9	2-5	2-3	0	3	3	0	12	4	3	0	2	26
01	CUEVAS, Bianca		4-8	1-5	1-2	1	1	2	1	10	3	3	0	3	24
03	DUCKETT, Kaydra		0-0	0-0	0-0	0	2	2	2	0	0	2	0	1	7
24	IMOVBIOH, Sarah		4-7	0-0	1-2	4	3	7	2	9	0	3	0	0	17
40	WHITE, Jatarie		0-5	0-0	1-2	2	3	5	1	1	1	1	0	0	18
44	FARMER, India		0-0	0-0	0-0	0	1	1	0	0	0	0	0	0	3
	Team					3	1	4							
	Totals		33-63	11-23	8-13	15	33	48	11	85	18	15	2	11	200
1st	- FG %: 4-18 22.2% 2nd 3FG %: 0-4 0.0% FT %: 1-2 50.0%	d: 14-19 5-7 2-2	73.7% 71.4% 100.0%	3rd: 11-18 6-11 1-3		4th	4-8 0-1 4-6		0.0% 0.0% 6.7%	Gam	e: 33- 11- 8-	23	52.4% 47.8% 61.5%		Deadbal ebound 2,2
Offic	cials: Sue Blauch, Eric Brev	vton, Tr	oy Winde	rs											

Officials: Sue Blauch, Eric Brewton, Troy Winders Technical fouls: Arkansas-None. #2/2 South Carolina-None. Attendance: 13407

Score by periods	1st	2nd	3rd	4th	Total
Arkansas	9	9	7	7	32
#2/2 South Carolina	9	35	29	12	85

Last FG - AR 4th-04:33, SC 4th-03:53. Largest lead - AR by 2 1st-08:53, SC by 53 4th-00:38. AR led for 02:05. SC led for 31:19. Game was tied for 06:36.



### Official Basketball Box Score -- Game Totals -- Final Statistics #2/2 South Carolina vs Vanderbilt



#### #2/2 South Carolina 71 • 14-0, 2-0

			Total	3-Ptr		Reb	oun	ds							
##	Player		FG-FGA	FG-FGA	FT-FTA	Off	Def	Tot	PF	TP	Α	TO	Blk	Stl	Min
22	WILSON, A'ja	f	1-3	0-0	2-4	0	6	6	4	4	2	1	0	0	24
31	DOZIER, Asia	f	1-5	1-4	0-0	0	1	1	2	3	4	2	0	0	23
41	COATES, Alaina	С	5-6	0-0	1-4	3	7	10	2	11	1	1	0	0	29
05	SESSIONS, Khadijah	g	3-5	2-3	2-3	3	1	4	1	10	0	0	0	3	30
25	MITCHELL, Tiffany	g	8-15	3-6	3-6	1	1	2	3	22	5	2	0	2	34
01	CUEVAS, Bianca		2-6	0-3	0-0	0	1	1	2	4	2	2	0	1	12
04	CLINEY, Doniyah		1-2	0-0	0-0	0	0	0	2	2	0	0	0	0	5
23	ROY, Tina		4-8	4-6	1-2	0	1	1	0	13	1	2	0	1	20
24	IMOVBIOH, Sarah		0-0	0-0	0-0	0	2	2	1	0	0	1	0	0	5
40	WHITE, Jatarie		0-0	0-0	2-4	0	2	2	1	2	0	0	0	0	18
	Team					1	0	1							
	Totals		25-50	10-22	11-23	8	22	30	18	71	15	11	0	7	200
15	t - FG %: 6-13 46.2% 2nd: 3FG %: 1-6 16.7% FT %: 2-6 33.3%	5-12 2-6 4-5	41.7% 33.3% 80.0%	3rd: 7-14 3-5 1-2	50.0% 60.0% 50.0%	4th:	7-1: 4-5 4-1	8	3.6% 0.0% 0.0%	Gam	e: 25- 10- 11-	22 .	50.0% 45.5% 47.8%		Deadbal ebound 9,1

#### Vanderbilt 61 • 11-4. 0-2

ige.piif ot ● 11-7	+, U-2													
		Total	3-Ptr		Rel	ooun	ds							
Player		FG-FGA	FG-FGA	FT-FTA	Off	Def	Tot	PF	TP	Α	TO	Blk	Stl	Min
Rayte'a Long	f	1-1	0-0	0-0	3	1	4	2	2	0	1	0	0	11
Rebekah Dahlman	g	5-10	2-7	2-2	2	4	6	3	14	3	1	0	2	33
Rachel Bell	g	3-12	0-4	3-4	1	1	2	0	9	1	1	0	0	28
Minta Spears	g	1-9	0-5	2-2	0	2	2	4	4	4	3	0	0	39
Christa Reed	g	2-6	2-4	0-0	0	3	3	2	6	0	4	0	1	29
Jasmine Jenkins		2-3	0-0	0-0	1	2	3	1	4	2	2	0	2	11
Marqu'es Webb		3-5	0-0	1-1	0	3	3	5	7	0	1	0	0	17
Morgan Batey		2-3	0-0	2-2	0	2	2	1	6	2	0	0	0	20
Kendall Shaw		3-4	0-0	3-4	1	1	2	1	9	0	0	1	0	12
Team					1	1	2							
Totals		22-53	4-20	13-15	9	20	29	19	61	12	13	1	5	200
	2nd: 8-13 1-4 4-4	61.5% 25.0% 100.0%	3rd: 6-16 1-5 2-2	37.5% 20.0% 100.0%	4th:	1-7	14	1.3%	Game	4-	20	20.0%		Deadball ebounds 1
	Player Rayte'a Long Rebekah Dahlman Rachel Bell Minta Spears Christa Reed Jasmine Jenkins Marqu'es Webb Morgan Batey Kendall Shaw Team Totals FG %8: 1.4 2.5 0%	Rayte'a Long f Rebekah Dahlman g Rebekah Dahlman g Rachel Bell g Minta Spears g Christa Reed g Jasmine Jenkins Marqu'es Webb Morgan Batey Kendall Shaw Team Totals F6 %: 1.4 2.50% 2nd: 8-13 F6 %: 1.4 2.50% 2nd: 8-13	Player	Player	Player	Player	Player	Player	Player	Player	Player	Player	Player	Player

Officials: Beverly Roberts, Jesse Dickerson, Douglas Knight Technical fouls: #2/2 South Carolina-None. Vanderbilt-None. Attendance: 2547

Score by periods	1st	2nd	3rd	4th	Total
#2/2 South Carolina	15	16	18	22	71
Vanderbilt	10	21	15	15	61

Last FG - SC 4th-00:55, VANDY 4th-02:22. Largest lead - SC by 10 4th-00:24, VANDY by 6 3rd-07:31. SC led for 25:49. VANDY led for 09:56. Game was tied for 04:08.

Score tied - 8 times. Lead changed - 18 times.



Official Basketball Box Score - Game Totals -- Final Statistics #20/- Missouri vs #2/2 South Carolina 01/10/16 12 p.m. at Columbia, S.C./Colonial Life Arena

Points AR SC



In Off 2nd Fast
Paint T/O Chance Break Bench
10 8 5 2 8
44 28 20 16 20

Score tied - 5 times. Lead changed - 3 times.



Official Basketball Box Score – Game Totals – Final Statistics #2/2 South Carolina vs #9/9 Kentucky 01/14/16 7:01 PM at MEMORIAL COLISEUM, LEXINGTON, KY



#### #20/- Missouri 58 • 14-2 (1-2 SEC)

	Total 3-Ptr Rebounds														
##	Player		FG-FGA	FG-FGA	FT-FTA	Off	Def	Tot	PF	TP	Α	TO	Blk	StI	Min
21	PORTER, Cierra	f	2-7	0-1	6-8	3	4	7	3	10	1	3	0	1	28
22	FRERICKS, Jordan	f	1-4	0-0	7-8	2	2	4	5	9	0	3	0	1	20
03	CUNNINGHAM, Sophie	g	4-13	1-5	0-0	0	2	2	5	9	0	1	0	1	24
11	CUNNINGHAM, Lindsey	g	1-3	1-1	0-0	0	2	2	2	3	1	4	0	0	23
24	MICHAELIS, Sierra	g	3-11	1-5	0-0	1	2	3	4	7	2	1	0	1	19
01	DOTY, Lianna		0-0	0-0	2-2	1	2	3	3	2	1	3	0	1	9
02	STOCK, Morgan		0-4	0-3	2-2	0	3	3	1	2	2	1	1	0	18
04	PORTER, Bri		0-1	0-1	0-0	0	1	1	1	0	0	0	0	0	3
10	STOCK, Maddie		2-3	1-2	0-0	0	0	0	3	5	0	0	0	0	14
12	HUDYN, Michelle		0-2	0-0	0-0	0	0	0	2	0	1	2	1	0	7
15	SHEPHARD, Carrie		0-0	0-0	0-0	1	0	1	1	0	0	0	0	0	3
20	McDOWELL, Kayla		3-5	0-1	1-1	0	4	4	0	7	0	1	0	0	14
23	ROBINSON, Juanita		2-5	0-2	0-0	1	1	2	4	4	3	1	0	1	18
	Team					2	3	5							
	Totals		18-58	4-21	18-21	11	26	37	34	58	11	20	2	6	200
1st	3FG %: 0-3 0.0% 2	-13 7 2	30.8% 28.6% 100.0%	3rd: 6-15 2-6 3-4	40.0% 33.3% 75.0%	4th:	6-1 0-5 12-1		0.0% 0.0% 2.3%	Game	2: 18- 4-2 18-	21 :	31.0% 19.0% 35.7%		Deadball ebounds 2,1

#### #2/2 South Carolina 83 • 15-0 (3-0 SEC)

			Total	3-Ptr		Reb	oun	ds							
##	Player		FG-FGA	FG-FGA	FT-FTA	Off	Def	Tot	PF	TP	Α	TO	Blk	Stl	Min
22	WILSON, A'ja	f	3-10	0-0	5-6	2	9	11	2	11	1	0	6	2	27
41	COATES, Alaina	С	3-3	0-0	7-12	3	9	12	2	13	0	2	0	1	19
05	SESSIONS, Khadijah	g	2-6	1-2	4-4	0	0	0	2	9	1	0	0	1	23
25	MITCHELL, Tiffany	g	5-12	1-5	8-9	0	2	2	2	19	2	2	0	3	31
31	DOZIER, Asia	g	1-3	0-0	0-0	1	2	3	2	2	1	1	0	0	18
01	CUEVAS, Bianca		2-6	0-1	2-2	0	0	0	1	6	1	3	0	5	17
04	CLINEY, Doniyah		2-5	0-0	1-1	1	0	1	3	5	0	0	0	1	14
23	ROY, Tina		1-5	1-5	0-3	0	2	2	0	3	2	2	0	0	16
24	IMOVBIOH, Sarah		2-2	0-0	0-0	0	2	2	4	4	2	2	1	0	17
40	WHITE, Jatarie		3-5	0-1	5-6	3	1	4	4	11	0	1	0	1	18
	Team					0	2	2							
	Totals		24-57	3-14	32-43	10	29	39	22	83	10	13	7	14	200
	t - FG %: 4-13 30.8% 2nd: 3FG %: 0-1 0.0% FT %: 9-13 69.2%	0-3 6-7	35.3% 0.0% 85.7%	3rd: 7-15 2-6 5-10	33.3% 50.0%	4th:	7-11 1-4 12-1	2	8.3% 5.0% 2.3%	Game	24- 3- 32-	14	\$2.1% 21.4% 74.4%	R	Deadball ebounds 7,1

Officials: Scott Yarbrough, Kevin Pethtel, Pualani Spurlock Technical fouls: #20/- Missouri-None. #2/2 South Carolina-None. Attendance: 15934

Score by periods	1st	2nd	3rd	4th	Total
#20/- Missouri	5	12	17	24	58
#2/2 South Carolina	17	18	21	27	83

Last FG - MU 4th-00:30, SC 4th-00:10. Largest lead - MU None, SC by 25 4th-00:03. MU led for 00:00. SC led for 39:00. Game was tied for 00:30.

Off 2nd Fast T/O Chance Break Bench 9 7 2 20 17 10 14 29

Score tied - 0 times. Lead changed - 0 times.



#### #2/2 South Carolina 73 • 16-0, 4-0

			Total	3-Ptr		Reb	our	ıds							
##	Player		FG-FGA	FG-FGA	FT-FTA	Off	Def	Tot	PF	TP	Α	TO	Blk	StI	Min
22	WILSON, A'ja	f	11-16	0-0	4-9	6	7	13	2	26	2	2	8	1	32
31	DOZIER, Asia	f	0-2	0-1	0-0	0	1	1	0	0	0	1	0	0	5
41	COATES, Alaina	С	3-4	0-0	3-4	2	9	11	3	9	1	0	0	0	28
05	SESSIONS, Khadijah	g	3-5	1-1	1-3	1	0	1	4	8	3	2	0	0	29
25	MITCHELL, Tiffany	g	5-13	1-5	5-5	1	1	2	3	16	2	2	0	1	31
01	CUEVAS, Bianca		0-7	0-1	2-2	0	0	0	0	2	1	0	0	0	15
04	CLINEY, Doniyah		0-2	0-0	0-0	0	0	0	1	0	0	0	0	0	5
23	ROY, Tina		4-11	4-9	0-0	1	2	3	1	12	4	2	0	1	35
24	IMOVBIOH, Sarah		0-2	0-0	0-2	2	3	5	1	0	0	0	1	0	13
40	WHITE, Jatarie		0-1	0-0	0-0	2	3	5	1	0	0	2	1	0	7
	Team					1	2	3							
	Totals		26-63	6-17	15-25	16	28	44	16	73	13	11	10	3	200
1st	- FG %: 3-16 18.8% 2nd: 3FG %: 1-6 16.7% FT %: 1-4 25.0%	7-17 2-5 4-6	41.2% 40.0% 66.7%	3rd: 9-13 2-3 3-6	69.2% 66.7% 50.0%	4th:	7-1 1-3 7-9	3	1.2% 3.3% 7.8%	Game	e: 26- 6- 15-	17	41.3% 35.3% 60.0%		eadball ebounds 4

#### #9/9 Kentucky 62 • 13-2, 2-2

,,															
			Total	3-Ptr		Reb	oun	ds .							
##	Player		FG-FGA	FG-FGA	FT-FTA	Off I	Def	Tot	PF	TP	Α	TO	Blk	Stl	Min
35	Jennings, Alexis	f	2-9	0-0	4-4	2	4	6	5	8	0	2	0	0	19
13	Akhator, Evelyn	С	3-6	0-0	0-3	2	5	7	5	6	0	3	0	2	24
03	Thompson, Janee	g	7-15	2-4	0-1	0	4	4	4	16	4	5	0	0	38
04	Morris, Maci	g	2-6	1-2	0-0	0	0	0	0	5	0	0	0	0	25
25	Epps, Makayla	g	6-15	0-3	4-6	1	3	4	1	16	3	0	1	0	39
01	Camara, Batouly		3-7	0-0	1-2	4	6	10	1	7	0	2	0	0	21
24	Murray, Taylor		1-3	0-0	2-2	1	1	2	2	4	0	0	0	1	19
45	Rice, Alyssa		0-3	0-0	0-0	1	3	4	4	0	0	1	1	0	15
	Team					5	1	6							
	Totals		24-64	3-9	11-18	16	27	43	22	62	7	13	2	3	200
1st	- FG %: 6-18 33.3% 3FG %: 1-4 25.0% FT %: 3-4 75.0%	2nd: 7-15 0-1 2-2	46.7% 0.0% 100.0%	3rd: 7-17 1-3 3-6	41.2% 33.3% 50.0%	4th:	4-14 1-1 3-6	100	3.6% 0.0% 0.0%	Game:	24- 3- 11-	9 :	37.5% 33.3% 51.1%		Deadball ebounds 3

Officials: TINA NAPIER, BOB TRAMMELL, ROY GULBEYAN Technical fouls: #2/2 South Carolina-None. #9/9 Kentucky-None. Attendance: 5527

Score by periods	1st	2nd	3rd	4th	Total
#2/2 South Carolina	8	20	23	22	73
#9/9 Kentucky	16	16	18	12	62

Last FG - SC 4th-04:38, UK 4th-00:24. Largest lead - SC by 15 4th-01:51, UK by 11 2nd-03:43. SC led for 09:35. UK led for 28:45. Game was tied for 01:10.

Score tied - 2 times. Lead changed - 5 times.



#### Official Basketball Box Score -- Game Totals -- Final Statistics #15/11 Texas A&M vs #2/2 South Carolina 01/17/16 1:30 p.m. at Columbia, S.C./Colonial Life Arena



#### #15/11 Texas A&M 58 • 13-5 (3-2 SEC)

			Total	3-Ptr		Reb	oun	ds							
##	Player		FG-FGA	FG-FGA	FT-FTA	Off	Def	Tot	PF	TP	Α	TO	Blk	StI	Min
05	Anriel Howard	f	2-5	0-0	0-0	4	5	9	4	4	1	1	0	0	22
00	Khaalia Hillsman	С	1-2	0-0	0-0	2	1	3	3	2	0	1	0	0	21
13	Chelsea Jennings	g	7-14	0-0	0-0	0	7	7	4	14	0	3	0	1	35
24	Jordan Jones	g	6-10	3-5	2-3	0	1	1	5	17	3	5	1	2	32
33	Courtney Walker	g	7-18	0-0	2-2	2	3	5	1	16	5	3	1	2	40
01	Courtney Williams		1-10	0-1	0-0	2	1	3	0	2	1	1	0	2	12
03	Taylor Cooper		0-0	0-0	0-0	0	0	0	0	0	1	0	0	0	1
10	Shlonte Allen		0-0	0-0	0-0	0	0	0	1	0	0	0	0	0	1
11	Curtyce Knox		0-2	0-1	0-0	0	1	1	0	0	0	0	0	0	6
12	Danni Williams		0-0	0-0	0-0	0	0	0	0	0	0	0	0	0	1
21	Jasmine Lumpkin		1-3	0-0	1-3	0	2	2	1	3	1	0	0	0	9
23	Rachel Mitchell		0-4	0-0	0-0	5	3	8	2	0	0	1	5	3	20
	Team					2	2	4							
	Totals		25-68	3-7	5-8	17	26	43	21	58	12	15	7	10	200
1st		2nd: 5-18	27.8%	3rd: 4-16	25.0%	4th:	8-18		1.4%	Gam	e: 25-		36.8%		eadball
	3FG %: 1-1 100.0%	0-1	0.0%	1-2	50.0%		1-3	33	3.3%		3-	7 .	42.9%	R	ehounds

	FT %: 0-1 0.0%	0-0	0.0%	2-3	66.7%		3-4	7	5.0%		5-	8 6	62.5%		1,1
#2	/2 South Carolina 59	• 1	7-0 (5	-0 SEC)											
			Total	3-Ptr		Rel	ooun	ds							
##	Player		FG-FGA	FG-FGA	FT-FTA	Off	Def	Tot	PF	TP	Α	TO	Blk	StI	Min
22	WILSON, A'ja	f	11-19	0-0	4-6	2	6	8	3	26	1	4	8	0	38
31	DOZIER, Asia	f	0-1	0-1	0-0	1	0	1	0	0	1	2	0	1	13
41	COATES, Alaina	с	2-5	0-0	1-2	1	10	11	3	5	3	1	0	2	34
05	SESSIONS, Khadijah	g	3-5	0-2	2-4	0	2	2	3	8	2	2	0	4	34
25	MITCHELL, Tiffany	g	4-13	1-5	2-5	2	2	4	1	11	2	3	0	4	40
01	CUEVAS, Bianca		3-6	1-1	2-2	1	2	3	2	9	2	2	0	1	20
23	ROY, Tina		0-3	0-3	0-0	0	2	2	1	0	1	0	0	0	13
24	IMOVBIOH, Sarah		0-2	0-0	0-0	1	0	1	0	0	0	1	0	0	3 5
40	WHITE, Jatarie		0-0	0-0	0-0	0	0	0	1	0	0	1	1	0	5
	Team					0	1	1							
	Totals		23-54	2-12	11-19	8	25	33	14	59	12	16	9	12	200
	3FG %: 1-1 100.0% FT %: 1-1 100.0%	5-14 0-5 0-0	35.7% 0.0% 0.0%	3rd: 5-14 0-4 0-0	35.7% 0.0% 0.0%	4th	6-1 1-2 10-1	5	4.5% 0.0% 5.6%	Gam	e: 23- 2-: 11-	12	42.6% 16.7% 57.9%		Deadball ebounds 4,3
Offic	cials: Lisa Mattingly, Bryan E	nterli	ne, Brian	Garland											

FT %: 1-1 100.0% 0-0 0.0% 0-0 0.0% 10-18 5 Officials: Lisa Mattingly, Bryan Enterline, Brian Garland Technical fouls: #15/11 Texas A&M-None. #2/2 South Carolina-None. Attendance: 15406

Score by periods	1st	2nd	3rd	4th	Total
#15/11 Texas A&M	17	10	11	20	58
#2/2 South Carolina	16	10	10	23	59

Last FG - TAMU 4th-00:00, SC 4th-01:16. Largest lead - TAMU by 7 1st-06:30, SC by 6 4th-02:34. TAMU led for 17:48. SC led for 21:20. Game was tied for 00:52.

	In	Off	2nd	Fast	
Points	Paint	T/O	Chance	Break	Bench
TAMU	22	19	9	10	5
SC	42	24	8	10	9

Score tied - 4 times. Lead changed - 19 times.



#### 2015-16 South Carolina Basketball #2/2 South Carolina Season Schedule/Results & Leaders (as of Jan 17, 2016) All games



RECORD:	OVERALL	HOME	AWAY	NEUTRAL
ALL GAMES	17-0	9-0	5-0	3-0
CONFERENCE	5-0	3-0	2-0	0-0
NON-CONFERENCE	12-0	6-0	3-0	3-0

Date	Opponent		Score	Att.	High Points	High Rebounds
11/13/15	#6/10 OHIO STATE	W	88-80	16815	(20)WILSON, A'ja	(14)WILSON, A'ja
11/15/15	UNCG	W	92-44	13607	(19)WILSON, A'ja	(11)IMOVBIOH, Sarah
11/18/15	at Clemson	W	67-41	1030	(18)MITCHELL, Tiffany	(6)COATES, Alaina
						(6)IMOVBIOH, Sarah
						(6)WHITE, Jatarie
11/22/15	at UCLA	W	68-65	2018	(17)ROY, Tina	(12)COATES, Alaina
					(17)MITCHELL, Tiffany	
11/27/15	@vs #16/18 Arizona State	W	60-58	2020	(18)CUEVAS, Bianca	(11)WILSON, A'ja
					(18)WILSON, A'ja	
11/28/15	@vs CSU Bakersfield	W	90-71	2152	(26)WILSON, A'ja	(8)WILSON, A'ja
11/29/15	@at Hawaii	W	67-51	2073	(18)WILSON, A'ja	(5)WILSON, A'ja
12/06/15	#14/13 DUKE	W	66-55	16429	(28)WILSON, A'ja	(11)WILSON, A'ja
12/13/15	WINTHROP	W	86-37	13409	(29)COATES, Alaina	(16)COATES, Alaina
12/16/15	HAMPTON	W	86-48	12117	(22)COATES, Alaina	(12)COATES, Alaina
12/20/15	<vs carolina<="" east="" td=""><td>W</td><td>88-57</td><td></td><td>(18)MITCHELL, Tiffany</td><td>(15)COATES, Alaina</td></vs>	W	88-57		(18)MITCHELL, Tiffany	(15)COATES, Alaina
12/22/15	ELON	W	78-63	13670	(18)MITCHELL, Tiffany	(8)WILSON, A'ja
						(8)COATES, Alaina
01/03/16	*ARKANSAS	W	85-32	13407	(21)ROY, Tina	(10)WILSON, A'ja
						(10)COATES, Alaina
01/07/16	*at Vanderbilt	W	71-61	2547	(22)MITCHELL, Tiffany	(10)COATES, Alaina
01/10/16	*#20/- MISSOURI	W	83-58	15934	(19)MITCHELL, Tiffany	(12)COATES, Alaina
01/14/16	*at #9/9 Kentucky	W	73-62	5527	(26)WILSON, A'ja	(13)WILSON, A'ja
01/17/16	*#15/11 TEXAS A&M	W	59-58	15406	(26)WILSON, A'ja	(11)COATES, Alaina

<b>Attendance Summary</b>	Games	Attend	Avg/Game
Home	9	130794	14533
Away	5	13195	2639
Neutral	3	4172	1391
Total	17	148161	8715

<sup>\* =</sup> Conference game @ = Rainbow Wahine Showdown (Honolulu, Hawaii) < = Carolinas Challenge (Myrtle Beach, S.C.)



#### 2015-16 South Carolina Basketball #2/2 South Carolina Points-Rebounds-Assists (as of Jan 17, 2016) All games



				00	01	03	04	05	22	23
Opponent	Date	Score		COLLEY,SHA	CUEVAS,BIA	DUCKETT,KA	CLINEY,DON	SESSIONS,K	WILSON,A'J	ROY,TINA
#6/10 OHIO STATE	11/13/15	88-80	W	0-0-0	5-0-1	0-0-0	DNP	12-3-3	20-14-0	3-1-1
UNCG	11/15/15	92-44	W	7-2-1	11-2-1	0-1-0	DNP	2-1-4	19-10-1	9-0-6
at Clemson	11/18/15	67-41	W	5-3-2	4-1-2	DNP	DNP	0-2-5	7-5-0	3-1-1
at UCLA	11/22/15	68-65	W	2-2-0	7-2-2	DNP	DNP	0-5-1	11-10-3	17-3-4
vs #16/18 Arizona State	11/27/15	60-58	W	0-1-0	18-2-0	DNP	DNP	6-3-0	18-11-1	3-2-3
vs CSU Bakersfield	11/28/15	90-71	W	6-2-2	20-4-6	DNP	DNP	8-1-1	26-8-4	3-5-3
at Hawaii	11/29/15	67-51	W	2-3-0	13-4-0	0-0-0	DNP	11-4-4	18-5-0	0-0-2
#14/13 DUKE	12/06/15	66-55	W	DNP	2-4-2	DNP	DNP	5-5-1	28-11-2	3-1-2
WINTHROP	12/13/15	86-37	W	3-4-4	13-2-1	2-2-3	DNP	4-1-6	DNP	3-0-3
HAMPTON	12/16/15	86-48	W	0-2-0	6-1-1	3-2-2	DNP	5-4-2	DNP	0-3-3
vs East Carolina	12/20/15	88-57	W	3-1-4	4-1-1	2-0-0	DNP	5-2-3	15-10-0	3-3-0
ELON	12/22/15	78-63	W	2-0-0	2-1-2	2-1-0	DNP	6-2-4	12-8-2	9-0-1
ARKANSAS	01/03/16	85-32	W	DNP	10-2-3	0-2-0	DNP	7-3-4	14-10-1	21-1-3
at Vanderbilt	01/07/16	71-61	W	DNP	4-1-2	DNP	2-0-0	10-4-0	4-6-2	13-1-1
#20/- MISSOURI	01/10/16	83-58	W	DNP	6-0-1	DNP	5-1-0	9-0-1	11-11-1	3-2-2
at #9/9 Kentucky	01/14/16	73-62	W	DNP	2-0-1	DNP	0-0-0	8-1-3	26-13-2	12-3-4
#15/11 TEXAS A&M	01/17/16	59-58	W	DNP	9-3-2	DNP	DNP	8-2-2	26-8-1	0-2-1

				24	25	31	40	41	44
Opponent	Date	Score		IMOVBIOH,S	MITCHELL,T	DOZIER,ASI	WHITE,JATA	COATES,ALA	FARMER,IND
#6/10 OHIO STATE	11/13/15	88-80	W	8-10-0	15-3-3	4-0-1	4-3-2	17-13-0	DNP
UNCG	11/15/15	92-44	W	14-11-0	10-2-5	3-2-6	5-3-1	12-7-0	0-1-0
at Clemson	11/18/15	67-41	W	9-6-0	18-5-0	8-1-0	3-6-2	10-6-1	DNP
at UCLA	11/22/15	68-65	W	0-4-0	17-5-2	0-0-0	2-2-0	12-12-0	DNP
vs #16/18 Arizona State	11/27/15	60-58	W	1-8-0	6-1-1	2-1-0	0-2-0	6-7-1	DNP
vs CSU Bakersfield	11/28/15	90-71	W	6-5-0	13-1-1	0-0-0	2-5-1	6-4-0	DNP
at Hawaii	11/29/15	67-51	W	3-4-0	14-2-2	3-0-3	0-2-1	3-1-0	DNP
#14/13 DUKE	12/06/15	66-55	W	0-0-0	12-4-2	0-2-3	0-5-1	16-7-0	DNP
WINTHROP	12/13/15	86-37	W	7-4-1	12-5-3	9-2-3	4-9-1	29-16-0	0-1-0
HAMPTON	12/16/15	86-48	W	19-7-0	17-6-2	6-2-5	8-7-0	22-12-2	DNP
vs East Carolina	12/20/15	88-57	W	4-12-2	18-1-3	10-1-0	14-4-0	10-15-0	0-1-0
ELON	12/22/15	78-63	W	2-3-0	18-4-2	7-1-3	2-2-0	16-8-0	DNP
ARKANSAS	01/03/16	85-32	W	9-7-0	12-3-4	DNP	1-5-1	11-10-2	0-1-0
at Vanderbilt	01/07/16	71-61	W	0-2-0	22-2-5	3-1-4	2-2-0	11-10-1	DNP
#20/- MISSOURI	01/10/16	83-58	W	4-2-2	19-2-2	2-3-1	11-4-0	13-12-0	DNP
at #9/9 Kentucky	01/14/16	73-62	W	0-5-0	16-2-2	0-1-0	0-5-0	9-11-1	DNP
#15/11 TEXAS A&M	01/17/16	59-58	W	0-1-0	11-4-2	0-1-1	0-0-0	5-11-3	DNP



# 2015-16 South Carolina Basketball #2/2 South Carolina Team Game-by-Game Comparison (as of Jan 17, 2016) All games



	#15/11 TEXAS A&M	#9/9 Kentucky	#20/- MISSOURI	Vanderbilt	ARKANSAS	ELON	East Carolina	HAMPTON	WINTHROP	#14/13 DUKE	Hawaii	CSU Bakersfield	#16/18 Arizona State	UCLA	Clemson	UNCG	#6/10 OHIO STATE	Opponent
	26/27 33/31	28/32 45/3	35/17 48/		44/18 41/	35/31 43/32		30/18 56/					30/33 30/	32/31 36/3	31/20 36/	53/25 39/	45/47 43/	1st 2nd
						32 78-63												d Score
	<u>+</u>	<del>+</del> 1	+25	+10	÷53	+15	<u></u>	+38	+49	<del>+</del>	+16	+19	<del>+</del> 2	င္	+26	+48	<del>*</del>	Mar
	23-54/25-68	26-63/24-64	24-57/18-58	25-50/22-53	33-63/13-54	30-63/23-52	31-66/19-69	28-58/19-61	34-62/16-64	24-57/21-59	25-55/19-50	-		24-55/23-64	23-63/14-43	35-67/16-62	31-69/26-80	Total FG
	.426/.368	.413/.375	.421/.310	.500/.415	.524/.241	.476/.442	.470/.275	.483/.311	.548/.250	.421/.356	.455/.380	.547/.431	.414/.344	.436/.359	.365/.326	.522/.258	.449/.325	FG Pct
	2-12/3-7	6-17/3-9	3-14/4-21	10-22/4-20	11-23/1-12	8-19/4-13	5-18/6-23	6-16/5-21	9-24/1-9	2-10/3-10	4-14/5-18	3-12/8-18	1-11/8-20	6-19/4-18	7-25/3-7	8-24/3-13	3-11/10-23	3-Pointers
	.167/.429	.353/.333	.214/.190	.455/.200	.478/.083	.421/.308	.278/.261	.375/.238	.375/.111	.200/.300	.286/.278	.250/.444	.091/.400	.316/.222	.280/.429	.333/.231	.273/.435	3FG Pct
	11-19/5-8	15-25/11-18	32-43/18-21	11-23/13-15	8-13/5-10	10-14/13-19	21-28/13-14	24-31/5-8	9-12/4-15	16-28/10-13	13-19/8-18	17-31/13-15	11-16/8-14	14-16/15-25	14-28/10-14	14-23/9-14	23-35/18-20	Free Throws
	.579/.625	.600/.611	.744/.857	.478/.867	.615/.500	.714/.684	.750/.929	.774/.625	.750/.267	.571/.769	.684/.444	.548/.867	.688/.571	.875/.600	.500/.714	.609/.643	.657/.900	FT Pct
	33/43	44/43	39/37	30/29	48/26	34/26	54/37	52/19	48/32	43/36	30/33	39/30	42/39	45/31	41/36	47/36	51/42	Rebounds
	(10)	<u>+</u>	<del>+</del> 2	<u>+</u>	+22	<del>*</del>	+17	±33	<del>+</del> 16	+7	ω	+9	င္သံ	+14	<u>ჯ</u>	<u>+</u>	+9	unds
	12/12	13/7	10/11	15/12	18/9	14/14	13/7	17/12	25/9	13/9	12/11	18/16	6/10	12/10	13/12	25/4	11/3	Assist
	16/15	11/13	13/20	11/13	15/18	14/17	11/13	17/9	13/14	14/15	14/20	5/11	21/19	21/9	5/19	10/21	20/18	T/Over
	9/7	10/2	7/2	0/1	2/1	6/1	4/3	2/6	16/4	5/6	5/3	5/0	3/1	4/3	6/0	10/2	6/10	Block
	12/10	3/3	14/6	7/5	11/5	6/7	7/3	3/10	10/9	8/8	9/3	5/2	10/11	6/13	12/0	15/6	9/13	Steal
	14/21	16/22	22/34	18/19	11/17	17/17	14/26	13/25	13/16	16/21	22/20	12/27	16/15	19/21	15/24	15/21	20/29	Fouls
ΛDſ	NI IN	ın u	/OM	FN'	e D	N C V	CTO											

Note: Game totals are displayed in the format TEAM/OPPONENT for each category



#### 2015-16 South Carolina Basketball #2/2 South Carolina Combined Team Statistics (as of Jan 17, 2016) **Conference games**



RECORD:	OVERALL	HOME	AWAY	NEUTRAL
ALL GAMES	5-0	3-0	2-0	0-0
CONFERENCE	5-0	3-0	2-0	0-0
NON-CONFERENCE	0-0	0-0	0-0	0-0

					Total		3-Poi	nt	F-Thre	ow		Rebou	nds									
##	Player	gp-gs	min	avg	fg-fga	fg%	3fg-fga	3fg%	ft-fta	ft%	off	def	tot	avg	pf	dq	а	to	blk	stl	pts	avg
22	WILSON, A'ja	5-5	146	29.2	33-60	.550	0-0	.000	15-26	.577	14	34	48	9.6	13	0	7	9	22	3	81	16.2
25	MITCHELL, Tiffany	5-5	162	32.4	26-62	.419	8-26	.308	20-28	.714	4	9	13	2.6	9	0	15	12	0	12	80	16.0
41	COATES, Alaina	5-5	136	27.2	17-23	.739	0-0	.000	15-25	.600	9	45	54	10.8	13	0	7	4	1	4	49	9.8
23	ROY, Tina	5-1	113	22.6	16-40	.400	16-35	.457	1-5	.200	1	8	9	1.8	2	0	11	6	0	3	49	9.8
05	SESSIONS, Khadijah	5-5	141	28.2	14-25	.560	5-9	.556	9-14	.643	5	5	10	2.0	10	0	10	5	1	11	42	8.4
01	CUEVAS, Bianca	5-0	88	17.6	11-33	.333	2-11	.182	7-8	.875	2	4	6	1.2	6	0	9	10	0	10	31	6.2
40	WHITE, Jatarie	5-0	66	13.2	3-11	.273	0-1	.000	8-12	.667	7	9	16	3.2	8	0	1	5	2	1	14	2.8
24	IMOVBIOH, Sarah	5-0	55	11.0	6-13	.462	0-0	.000	1-4	.250	7	10	17	3.4	8	0	2	7	2	0	13	2.6
04	CLINEY, Doniyah	3-0	24	8.0	3-9	.333	0-0	.000	1-1	1.000	1	0	1	0.3	6	0	0	0	0	1	7	2.3
31	DOZIER, Asia	4-4	59	14.8	2-11	.182	1-6	.167	0-0	.000	2	4	6	1.5	4	0	6	6	0	1	5	1.3
03	DUCKETT, Kaydra	1-0	7	7.0	0-0	.000	0-0	.000	0-0	.000	0	2	2	2.0	2	0	0	2	0	1	0	0.0
44	FARMER, India	1-0	3	3.0	0-0	.000	0-0	.000	0-0	.000	0	1	1	1.0	0	0	0	0	0	0	0	0.0
	Team										5	6	11									
	Total	5	1000		131-287	.456	32-88	.364	77-123	.626	57	137	194	38.8	81	0	68	66	28	47	371	74.2
	Opponents	5	1000		102-297	.343	15-69	.217	52-72	.722	62	116	178	35.6	113	6	51	79	13	29	271	54.2

TEAM STATISTICS	SC	OPP
SCORING	371	271
Points per game	74.2	54.2
Scoring margin	+20.0	-
FIELD GOALS-ATT	131-287	102-297
Field goal pct	.456	.343
3 POINT FG-ATT	32-88	15-69
3-point FG pct	.364	.217
3-pt FG made per game	6.4	3.0
FREE THROWS-ATT	77-123	52-72
Free throw pct	.626	.722
F-Throws made per game	15.4	10.4
REBOUNDS	194	178
Rebounds per game	38.8	35.6
Rebounding margin	+3.2	-
ASSISTS	68	51
Assists per game	13.6	10.2
TURNOVERŠ	66	79
Turnovers per game	13.2	15.8
Turnover margin	+2.6	-
Assist/turnover ratio	1.0	0.6
STEALS	47	29
Steals per game	9.4	5.8
BLOCKS	28	13
Blocks per game	5.6	2.6
ATTENDANČE	44747	8074
Home games-Avg/Game	3-14916	2-4037
Neutral site-Avg/Game	-	0-0

Score by Periods	1st	2nd	3rd	4th	Totals
#2/2 South Carolina	65	99	101	106	371
Opponents	57	68	68	78	271

_	Date	Opponent		Score	Att.
*	01/03/16	ARKANSAS	W	85-32	13407
*	01/07/16	at Vanderbilt	W	71-61	2547
*	01/10/16	#20/- MISSOURI	W	83-58	15934
*	01/14/16	at #9/9 Kentucky	W	73-62	5527
*	01/17/16	#15/11 TEXAS A&M	W	59-58	15406

<sup>\* =</sup> Conference game @ = Rainbow Wahine Showdown (Honolulu, Hawaii) < = Carolinas Challenge (Myrtle Beach, S.C.)



#### 2015-16 South Carolina Basketball

#### #2/2 South Carolina Combined Team Statistics (as of Jan 17, 2016) All games



RECORD:	OVERALL	HOME	AWAY	NEUTRAL
ALL GAMES	17-0	9-0	5-0	3-0
CONFERENCE	5-0	3-0	2-0	0-0
NON-CONFERENCE	12-0	6-0	3-0	3-0

					Total		3-Poi	nt	F-Thro	w		Rebou	nds									
##	Player	gp-gs	min	avg	fg-fga	fg%	3fg-fga	3fg%	ft-fta	ft%	off	def	tot	avg	pf	dq	а	to	blk	stl	pts	avg
22	WILSON, A'ja	15-15	400	26.7	105-192	.547	0-0	.000	45-70	.643	45	95	140	9.3	36	1	20	26	52	11	255	17.0
25	MITCHELL, Tiffany	17-17	517	30.4	79-191	.414	30-85	.353	62-79	.785	20	32	52	3.1	29	0	41	43	3	30	250	14.7
41	COATES, Alaina	17-16	422	24.8	83-121	.686	0-0	.000	42-75	.560	47	115	162	9.5	41	0	11	24	26	15	208	12.2
01	CUEVAS, Bianca	17-0	302	17.8	47-122	.385	8-40	.200	34-45	.756	4	26	30	1.8	19	0	28	30	0	25	136	8.0
05	SESSIONS, Khadijah	17-17	429	25.2	36-72	.500	8-22	.364	26-41	.634	14	29	43	2.5	38	0	44	23	1	34	106	6.2
23	ROY, Tina	17-10	340	20.0	35-106	.330	34-91	.374	1-5	.200	3	25	28	1.6	8	0	40	15	1	6	105	6.2
24	IMOVBIOH, Sarah	17-3	246	14.5	33-55	.600	0-0	.000	20-41	.488	41	50	91	5.4	23	0	5	14	3	6	86	5.1
31	DOZIER, Asia	16-7	255	15.9	20-54	.370	10-33	.303	7-8	.875	4	14	18	1.1	11	0	30	18	0	6	57	3.6
40	WHITE, Jatarie	17-0	252	14.8	19-58	.328	0-2	.000	20-31	.645	19	47	66	3.9	34	0	10	13	10	3	58	3.4
00	COLLEY, Shay	11-0	142	12.9	11-31	.355	3-12	.250	5-8	.625	8	12	20	1.8	18	0	13	16	1	7	30	2.7
04	CLINEY, Doniyah	3-0	24	8.0	3-9	.333	0-0	.000	1-1	1.000	1	0	1	0.3	6	0	0	0	0	1	7	2.3
03	DUCKETT, Kaydra	8-0	55	6.9	4-9	.444	1-3	.333	0-0	.000	1	7	8	1.0	8	0	5	4	1	3	9	1.1
44	FARMER, India	4-0	16	4.0	0-4	.000	0-3	.000	0-0	.000	1	3	4	1.0	2	0	0	0	2	0	0	0.0
	Team										26	31	57					5				
	Total	17	3400		475-1024	.464	94-291	.323	263-404	.651	234	486	720	42.4	273	1	247	231	100	147	1307	76.9
	Opponents	17	3400		344-1020	.337	75-262	.286	178-261	.682	213	362	575	33.8	375	14	168	264	52	114	941	55.4

TEAM STATISTICS	SC	OPP
SCORING	1307	941
Points per game	76.9	55.4
Scoring margin	+21.5	_
FIELD GOALS-ATT	475-1024	344-1020
Field goal pct	.464	.337
3 POINT FG-ATT	94-291	75-262
3-point FG pct	.323	.286
3-pt FG made per game	5.5	4.4
FREE THROWS-ATT	263-404	178-261
Free throw pct	.651	.682
F-Throws made per game	15.5	10.5
REBOUNDS	720	575
Rebounds per game	42.4	33.8
Rebounding margin	+8.5	-
ASSISTS	247	168
Assists per game	14.5	9.9
TURNOVERS	231	264
Turnovers per game	13.6	15.5
Turnover margin	+1.9	-
Assist/turnover ratio	1.1	0.6
STEALS	147	114
Steals per game	8.6	6.7
BLOCKS	100	52
Blocks per game	5.9	3.1
ATTENDANCE	130794	17367
Home games-Avg/Game	9-14533	5-2639
Neutral site-Avg/Game	-	3-1391

Score by Periods	1st	2nd	3rd	4th	Totals
#2/2 South Carolina	302	313	354	338	1307
Opponents	232	222	247	240	941

	Date	Opponent		Score	Att.
	11/13/15	#6/10 OHIO STATE	W	88-80	16815
	11/15/15	UNCG	W	92-44	13607
	11/18/15	at Clemson	W	67-41	1030
	11/22/15	at UCLA	W	68-65	2018
@	11/27/15	vs #16/18 Arizona State	W	60-58	2020
@	11/28/15	vs CSU Bakersfield	W	90-71	2152
@	11/29/15	at Hawaii	W	67-51	2073
_	12/06/15	#14/13 DUKE	W	66-55	16429
	12/13/15	WINTHROP	W	86-37	13409
	12/16/15	HAMPTON	W	86-48	12117
<	12/20/15	vs East Carolina	W	88-57	0
	12/22/15	ELON	W	78-63	13670
*	01/03/16	ARKANSAS	W	85-32	13407
*	01/07/16	at Vanderbilt	W	71-61	2547
*	01/10/16	#20/- MISSOURI	W	83-58	15934
*	01/14/16	at #9/9 Kentucky	W	73-62	5527
*	01/17/16	#15/11 TEXAS A&M	W	59-58	15406

<sup>\* =</sup> Conference game @ = Rainbow Wahine Showdown (Honolulu, Hawaii) < = Carolinas Challenge (Myrtle Beach, S.C.)