

SOUTH CAROLINA BASKETBALL

MBB CONTACT: EMILY MILES // EFEENEY@MAILBOX.SC.EDU // 803-777-7743 // @EMILYFEENEYSID

2015-16 SCHEDULE

OVERALL: 18-2 | **SEC**: 5-2

NOVEMBER

8	Allen +	W, 71-43
14	Norfolk State %	W, 84-69
16	Oral Roberts	W, 84-66
20	vs. DePaul!	W, 76-61
21/22	vs. Hofstra!	W, 94-84
23	vs. Tulsa!	W, 83-75
27	Lipscomb	W, 92-76
30	Western Carolina	W, 76-53

DECEMBER

USF	W, 81-63
Drexel	W, 79-54
at Clemson ^	W, 65-59
vs. St. John's &	W, 75-61
Francis Marion	W, 78-56
	Drexel at Clemson ^ vs. St. John's &

IANIIADV

37110	raix i	
2	Memphis	W, 86-76
5	at Auburn*	W, 81-69
9	Vanderbilt*	W, 69-65
13	at Alabama*	L, 73-50
16	Missouri*	W, 81-72
19	at Ole Miss*	W, 77-74 (OT)
23	at Tennessee*	L, 78-69
26	Mississippi State*	W, 84-74
30	Alabama*	6 p.m./ SECN

FEBRUARY

2	at Georgia*	7 p.m./ESPNU
6	at Texas A&M*	4 p.m./ESPNU
10	LSU*	7 p.m./ESPN2
13	Kentucky*	Noon/ESPN/2
16	at Missouri*	7 p.m./ SECN
20	Florida*	Noon/ SECN
24	Tennessee*	9 p.m./ SECN
27	at Mississippi State*	2:30/ SECN

MARCH

3	Georgia*	7 p.m./ESPN/2
5	at Arkansas*	5 p.m./SECN
9-13	SEC Tournament	(Nashville) TBD

All home games in **bold** | All times listed Eastern * indicates SEC contest | + indicates exhibition | SECN+ - SEC Network + | SECN - SEC Network | CBSSN - CBS Sports Network | % - Paradise Jam (Columbia, S.C.) | ! - Paradise Jam (St. Thomas, USVI) | & - Hall of Fame Shootout (Uncasville, Conn.) | ^ - game played at Bon Secours Arena







SOCIAL HUB

@GAMECOCKMBB // #GAMECOCKS FACEBOOK.COM/GAMECOCKMBB

(RV/22) SOUTH CAROLINA (18-2, 5-2 SEC) vs. ALABAMA (11-8, 2-5 SEC)

SAT., JAN. 30 • COLONIAL LIFE ARENA (18,000) • COLUMBIA, S.C. • 6 P.M. ET

(Southern, '88)



GAMECOCKS

Head Coach: Frank Martin (FIU, '93) Record At Carolina: 63-56 (4th season) Career Record: 180-110 (9th season) Record vs. Alabama: 4-3 **Top scorer:** Carrera (13.7) **Top rebounder:** Carrera (7.1) **Top assist maker:** Thornwell (3.7) Media Relations: Emily Miles

Twitter: @GamecockMBB



CRIMSON TIDE

Head Coach: Avery Johnson Record At Alabama: 11-8 (1st season) Career Record: Same

VS.

Record vs. S. Carolina: 1-0 Top scorer: Obasohan (15.2) **Top rebounder:** Ingram (5.9) Top assist maker: Coleman (3.5) Media Relations: Aaron Jordan Twitter: @AlabamaMBB

GAME 21

Broadcast: SEC Network Play-By-Play: Dave Neal Analyst: Jon Sundvold

Radio: Gamecock Radio Network Play-By-Play: Andy Demetra Analyst: Casey Manning Sirius: 93; XM: 190

Watch: WatchESPN Live Stats: GamecocksOnline.com Tickets: GamecocksOnline.com - or - arena box office

Series: Alabama leads 25-15 Last Meeting: 73-50 Alabama win in Tuscaloosa, Jan. 13, 2016 Series in Columbia: SC leads 11-5

PROBABLE STARTERS

SOUTH CAROLINA	HI.	VV I.	YR.	HOMETOWN	PPG	RPG	MPG
G - #15 PJ Dozier	6-6	200	Fr.	Columbia, S.C.	7.4	3.5	19.4
G - #0 Sindarius Thornwell	6-5	215	Jr.	Lancaster, S.C.	11.8	4.6	30.9
F - #25 Mindaugas Kacinas	6-7	229	Sr.	Klaipeda, Lithuania	10.8	5.6	30.2
F - #24 Michael Carrera	6-5	214	Sr.	Anzoátegui, Venezuela	13.7	7.1	25.9
F - #14 Laimonas Chatkevicius	6-11	245	Sr.	Klaipeda, Lithuania	10.4	4.8	22.3
ALABAMA	HT.	WT.	YR.	HOMETOWN	PPG	RPG	MPG
ALABAMA G - #4 Arthur Edwards	HT. 6-6	WT. 217	YR. GS	HOMETOWN Washington, D.C.	PPG 9.9	RPG 4.1	MPG 27.8
G - #4 Arthur Edwards	6-6	217	GS	Washington, D.C.	9.9	4.1	27.8
G - #4 Arthur Edwards G - #32 Retin Obasohan	6-6 6-2	217 210	GS Sr.	Washington, D.C. Antwerp, Belgium	9.9 15.2	4.1 3.5	27.8 32.1
G - #4 Arthur Edwards G - #32 Retin Obasohan F - #1 Riley Norris	6-6 6-2 6-7	217 210 203	GS Sr. So.	Washington, D.C. Antwerp, Belgium Albertville, Ala.	9.9 15.2 7.6	4.1 3.5 4.5	27.8 32.1 25.3

TODAY'S GAME

South Carolina hosts Alabama on Saturday in Columbia, marking the second meeting between the two schools this season. Alabama won on its home court just over two weeks ago to give the Gamecocks their first loss of the season. The game is South Carolina's second at home this week, as the Gamecocks posted an 84-74 win versus Mississippi State on Tuesday at Colonial Life Arena.

SUITS AND SNEAKERS

The week of Jan. 25-31 is the NABC's Coaches vs. Cancer Suits And Sneakers Week, a nationwide event when basketball coaches across the country unite for a common cause - saving lives from cancer! Coaches and their staff are encouraged to wear sneakers with their suits while coaching games to raise awareness about the fight against cancer and to share the importance of nutrition and physical activity in reducing one's risk of the disease, and to promote the American Cancer Society as a place



for people facing cancer to turn for free information, help, and support 24 hours a day, seven days a week. In addition this season, coaches and teams will wear special laces in honor of Lacey Holsworth, an avid basketball fan. The laces can be purchased at Shoe Carnival, and will help in the fight against cancer, and to raise awareness about the disease.

GAME STORYLINES

- South Carolina is in its 108th season of varsity basketball in 2015-16.
- Carolina is led by fourth-year head coach Frank Martin. Alongside him are associate head coach Matt Figger, assistant



SOUTH CAROLINA GAMECOCKS OVERALL: 18-2; SEC: 5-2; HOME: 11-0; AWAY: 3-2; NEUTRAL: 4-0

									P. (2.1. 1. (1.000 t. 11.1110 t. W.)
						-	5 - 215 - Lan		- Became 42nd member of 1,000 point club with 19 points vs. Vandy - Team high 19 points vs. Vandy, also 8 rebounds and 2 assists
U	-	<u>MIN</u>	<u>PTS</u>	<u>RBS</u>	AST	FG%	3FG%	FT%	- Matched season high with team high 22 points, 5 rebs, 4 assists, 3 steals vs. Missouri - After struggling at Tennessee, scored 15 points to go along with two assists and a steal
		30.9	11.8	4.6	3.7	34.7	28.9	74.5	- Last 5 games: 9.2 points, 2.6 rebounds, 3.2 assists per game
		MARC	US STR	OMAN	- So G	- 6-2 - 185	5 - Columbia	a, S.C.	- Top scoring output of the season with 10 points at Auburn, 8-8 from FT line
1	720	MIN	PTS	RBS	AST	FG%	3FG%	FT%	- Sustained a cut on his forehead which required stitches in game at Alabama - Did not play vs. Missouri due to concussion related symptoms
		16.9	2.6	2.0	1.6	27.3	50.0	68.4	- Returned vs. Ole Miss, dishing two assists and collecting two steals
	W STATE OF THE STA								- Dished three assists in the win vs. Mississippi State
		RAYM	OND D	OBY - I	Fr F - 6-0	6 - 233 - C	ahokia, Ill.		- Played his senior season at Montrose Christian School and spent a post-grad year at St. John's Northwestern Military Academy in Wisconsin
ノ	1719	MIN	PTS	<u>RBS</u>	BLK	FG%	<u>3FG%</u>	FT%	- DNP vs. USF due to back spasms
		3.1	1.7	0.7	0.1	50.0	0.0	50.0	- Scored first-career points with eight and four rebounds in win vs. Francis Marion
	4234	LAMA	LLCDE	CODY	Г. О	(2 202	XV/ 1 ·	D.C.	- In seven minutes vs. WCU, scored two points and collected two rebounds
A	aa	MIN	PTS	RBS	AST	FG%	- Washingto 3FG%	FT%	- Season high 14 minutes vs. Francis Marion, scored six points, with 3 assists
 4		6.5	2.5	1.3	0.7	64.3	40.0	55.6	- Saw action at Alabama, scoring eight points with an assists - Season high 18 minutes in win at Ole Miss, 4 points, 4 rebounds, 2 assists
		0.5	2.)	1.5	0.7	04.5	40.0	<i>))</i> .0	- Season riigii 16 minutes iii wiii at Ole Miss, 4 points, 4 rebounds, 2 assists
		TEMA	RCUS E	SLANTO	ON - R-Fr	r G - 6-5 -	2015 - Locus	t Grove, Ga.	- Suffered a hip injury that required surgery during the 2014-15 preseason and missed
5	100	MIN	PTS	RBS	AST	FG%	3FG%	FT%	the entire campaign - Scored first points as a Gamecock with two at the foul line vs. USF
		4.1	1.4	0.7	0.3	28.6	50.0	1.000	- Hit a pair of 3s on back-to-back possessions in final minutes of Drexel contest
	A	DIIAN	F NOTI	CF - Te	G=6-2	218 - W/oo	dbridge, On	tario	- Matchup MVP vs. St. John's, 20 points, 7-of-10 from the field, two steals
10		MIN	PTS	RBS	<u>AST</u>	FG%	3FG%	FT%	- 14 points, matching season high with four 3s, in win at Ole Miss
10	1	24.7	11.7	2.4	2.2	38.0	39.2	79.7	- 14 points, matching a season high five assists at Tennessee - Tallied 13 points, along with 3 assists and 3 steals in win vs. Mississippi State
	-	2/	- **/			50.0	J,. <u>u</u>		- Last 5 games: 10.8 points, 2.8 rebounds and 2.8 assists per game
		LAIMO	NAS CH	ATKEVIO	CIUS - Sr.	-F-6-11-2	245 - Klaipeda	ı, Lithuania	- Third-career double-double with 12 points, game high 10 rebounds at Auburn - 9 points, 4 rebounds, 2 steals in win vs. Vandy
14	1961	MIN	PTS	RBS	BLK	FG%	3FG%	FT%	- 10 points with seven assists and a pair of blocks in win vs. Missouri
	· ·	22.3	10.4	4.8	1.1	54.1	27.8	71.2	- Double-double with 17 points and game high 10 rebounds in win at Ole Miss - Last 5 games: 9.0 points, 5.2 rebounds and 1.0 blocks per game
									- 4 points, 5 assists in 15 minutes at Auburn
15	50		ZIER - I					FT 0/	- 9 points, three rebounds in win vs. Vandy
15		MIN 19.4	<u>PTS</u> 7.4	RBS 3.5	AST 1.9	FG% 39.4	3FG% 24.1	FT% 52.8	- Double figures with 11 points and 7 rebounds in win vs. Missouri - 6 points, 4 rebounds and 3 assists in win at Ole Miss
		19.4	/ .4	3.)	1.9	37.4	24.1)2.0	- Six points and three assists vs. Mississippi State
		JUSTII	N MCKI	E - Jr G	- 6-4 - 19	7 - Colum	bia, S.C.		- Three points and three assists in exhibition vs. Allen
20		MIN	PTS	RBS	<u>AST</u>	FG%	<u>3FG%</u>	<u>FT%</u>	- Solid in win vs. Lipscomb, posting six points, and dishing a career high five assists with one steal in 19 minutes
		7.4	1.3	0.9	0.9	24.2	15.4	60.0	- 16 assists against 4 turnovers this season
		IOHN	RAGIN	E., C	6.2 17	7 Eastava	S.C		- Averaged 13 points during senior season at Cardinal Newman High School
21	(a)	MIN	PTS	RBS	<u>AST</u>	FG%	3FG%	FT%	- Saw action vs. Western Carolina, collecting one rebound
Z I		2.0	0.5	0.3	0.0	33.3	0.0	0.0	- Scored first-career points vs. Francis Marion - Not available vs. Memphis and Auburn due to an abdominal strain
		2.0	0.7	0.5		55.5	0.0	0.0	
		ERIC (COBB -	Fr F - 6	-9 - 296 -	Jacksonvill	e, Fla.		- Starred in exhibition vs. Allen with game best 14 rebounds and 8 points in 23 min. - Four rebounds and a block in win vs. Drexel
23	198	MIN	<u>PTS</u>	<u>RBS</u>	<u>BLK</u>	FG%	<u>3FG%</u>	FT%	- Four points and a block in win vs. Drexei - Four points and five rebounds, playing very well vs. Clemson
		7.1	1.3	2.2	0.1	63.2	0.0	0.0	- Season high seven rebounds in win vs. Francis Marion, also two assists
	1200	MICHA	AEL CA	RRERA	- Sr F - 1	5-5 - 214 -	Anzoátegui, V	/enezuela	- Huge in final minutes of win at Ole Miss, scoring 17 of his 19 points in 2nd half/OT
21	0.0	MIN	PTS	RBS	AST	FG%	3FG%	FT%	- Season high 22 points, along with eight rebounds at Tennessee
24		25.9	13.7	7.4	1.4	50.6	45.9	79.3	- Career day vs. Miss State, career high 34 points, matched career high with 15 rebs Only Gamecock to post 30/10 game since Carolina joined SEC in 1992
			/						- Last 5 games: 19.2 points, 9.4 rebounds per game
		MINDA	AUGAS	KACIN	AS - Sr.	- F - 6-7 - 2	29 - Klaipeda	a, Lithuania	- 13 points, four rebounds in 33 minutes in win vs. Vandy - 14 points, 5 rebounds - all on the offensive glass - in win vs. Missouri
25		MIN	PTS	RBS	AST	FG%	3FG%	FT%	- 10 points, 7 rebounds in win at Ole Miss
		30.2	10.8	5.6	0.9	54.5	24.2	61.9	- 10 rebounds and seven points vs. Mississippi State - Last 5 games: 7.8 points, 6.2 rebounds per game
	27.54								
70	13		SILVA					ET0/	Native of Gabon, but played high school basketball at Roselle Catholic in N.J.5 rebounds in 9 minutes in win vs. Vandy
30	100	MIN 13.3	<u>PTS</u> 5.5	<u>RBS</u>	BLK	FG%	3FG%	FT%	- Posted 9 points with 3 rebounds in win vs. Missouri
		13.3).)	4.5	0.9	45.1	0.0	59.0	- 11 points and five rebounds at Tennessee
		JARRE	ELL HO	LLIMAI	V - R-So.	- F - 6-7 -	200 - Alpha	aretta, Ga.	- Played one year at Elmhurst College
31		MIN	PTS	<u>RBS</u>	AST	FG%	3FG%	FT%	- Also ran track and field during high school career - A music major who one day would like to play in a symphony
		1.7	0.0	0.0	0.0	0.0	0.0	0.0	17 71 7
	The second secon								

INTERVIEW POLICIES

All interview requests must be made in advance to SID Emily Miles in the South Carolina Media Relations Office. Beginning with the start of practice in October, Miles will release a weekly coach and student-athlete availability schedule to media on Mondays.

Post-Game Interview Policy: After each home game, the visiting coach will address the media first, followed by South Carolina student-athletes then South Carolina head coach Frank Martin. (Depending on deadline, this may be altered on a game-by-game basis).

Road Interview Policy: Interviews with Coach Martin and Gamecock student-athletes while on the road will be scheduled according to the home post-game media procedure.

All interviews are to be coordinated through the Media Relations Office. This allows the staff to arrange the interview when it best suits the student-athlete's and the reporter's schedules. Please contact the Media Relations Office in advance to make your interview requests. Media are not permitted to contact student-athletes on their own at any time.

All interviews will take place at the designated media interview site for that day as listed in the weekly availability schedule or in the Media Relations Office.

Dormitory, apartment and cell phone numbers for student-athletes will not be provided to the media. Should you need to conduct a telephone interview with a student-athlete, a call will be placed to you from the student-athlete at a mutually agreeable time.

SOUTH CAROLINA MEDIA RELATIONS

Emily Miles, primary contact

Associate Director cell: 803-727-3284

e-mail: efeeney@mailbox.sc.edu Twitter: @EmilyFeeneySID

Website: www.GamecocksOnline.com

Facebook: www.Facebook.com/GamecockMBB

Twitter: @GamecockMBB Instagram: @GamecockMBB

STAT COMPARISON

	sc	ALABAMA	NCAA Rank
Record	18-2	11-8	2/142
Conference Record	5-2	2-5	-
Current Streak	W1	W1	-
Scoring Avg.	78.2	66.8	70/295
Opponent Scoring Avg.	67.9	66.5	96/58
Scoring Margin	+10.3	+0.4	44/194
Field Goal %	.441	.430	172/226
Opponent Field Goal %	.387	.400	19/44
3-Point Field Goal %	.341	.336	184/213
Opponent 3-Point Field Goal %	.354	.338	232/143
3-Point Field Goal Made PG	5.9	7.6	274/111
3-Point Field Goal Attempts PG	17.2	22.7	287/126%
Free Throw %	.674	.651	246/303
Opponent Free Throw %	.683	.682	-
Rebounding Avg.	42.3	34.7	7/264
Opponent Rebounding Avg.	32.3	37.4	-
Rebounding Margin	+10.0	-2.6	12/266
Turnovers Avg.	14.6	13.9	302/262
Opponent Turnover Avg.	15.6	13.2	-
Assists Avg.	13.6	10.7	165/322
Blocks Avg.	4.5	4.9	72/47
Steals Avg.	7.1	5.9	87/196
04 in diagram total attempts			

% indicates total attempts

NCAA stats games played through Jan. 28

BY THE NUMBERS

34/15

Senior Michael Carrera scored a career high 34 points vs. Miss State, and matched a career high with 15 rebounds. He is the only Gamecock since Carolina joined the SEC to have a 30/10 game.

953

Senior forward Michael Carrera needs just 47 points to reach the 1,000 career point milestone. Carrera leads the Gamecocks, averaging 13.7 points per game this season.

+25

Carolina out-rebounded Mississippi State by 25 on Tuesday night, the biggest margin for the Gamecocks since out-rebounding The Citadel by 24 on Nov. 12, 2007. A span of 271 games.

+10.0

The Gamecocks continue to lead the SEC and rank 12th nationally with a +10.0 rebound margin this season.

A SOUTH CAROLINA WIN WOULD ...

- Be Carolina's 19th of the season, the most since the Gamecocks went 21-10 during the 2008-09 campaign.
- Be the Gamecocks' 12th at home this season, the most since collecting 16 home wins during the 2008-09 campaign.
- Be Carolina's sixth league win, matching last season's total SEC wins.

coaches Perry Clark and Lamont Evans and director of men's hoops operations, Andy Assaley.

- South Carolina is receiving votes in this week's Associated Press Top 25 Poll, while Carolina is No. 22 in the USA Today/Coaches Top 25 Poll. The Gamecocks have been ranked for the past six weeks in the Coaches Poll, rising to as high as 15th, and were ranked for five straight weeks in the AP poll before falling out of the Top 25 this week
- South Carolina responded after just its second loss of the season with a solid performance at home versus Mississippi State on Tuesday. Led by a career night from senior forward Michael Carrera, who tallied a career high 34 points, and matched a career high with 15 rebounds, Carolina earned the 84-74 win. Junior guard Sindarius Thornwell was also in double-figures at 15 points on the night, while junior guard Duane Notice added 13 points, and senior forward Mindaugas Kacinas pulled down 10 rebounds.
- Carrera became the first Carolina player since the Gamecocks joined the SEC to score at least 30 points and collect 10 rebounds in a game.
- South Carolina is 26th in the most recent NCAA RPI (Jan. 29).
- The Gamecocks are in their 25th season of competition in the Southeastern Conference in 2016. Carolina owns a 149-248 (.375) all-time record in SEC play.
- Frank Martin owns a 70-73 (.489) all-time record in conference games. Despite a season high 22 points from senior forward Michael Carrera, the Gamecocks suffered a 78-69 loss on the road at Tennessee on Jan. 23. Carolina dominated the paint, out-scoring the Vols 40-14 in the lane, but UT converted 17 Gamecock turnovers into 24 points to earn the home win. Junior guard Duane Notice (14) and freshman forward Chris Silva (11) also scored in double-figures for Carolina in the loss.
- Carolina clinched its seventh win away from Columbia on Jan. 19, pulling off an overtime, come-back win at Ole Miss. Four Gamecocks were in double figures, led by senior forward Michael Carrera's 19 with 12 of those coming in the second half and five in overtime. Carolina trailed by 11 with 4:13 remaining in regulation, and held the Rebels scoreless the remainder of the way to force overtime.
- Senior forward Laimonas Chatkevicius record-

- ed the fourth double-double of his career at Ole Miss with 17 points and 10 rebounds.
- The Gamecocks left the Alabama game behind them, and got back on the winning track with an 81-72 win versus visiting Missouri On Jan. 16. Junior guard Sindarius Thornwell matched his season high with 22 points in the win, also dishing a team high four assists to go along with a team best three steals. Missouri hit 49.1% (28-57) from the field in the contest, the second-highest mark by a Carolina opponent all season, but the Gamecocks had four reach double-figures in the win, and converted on 22-of-33 attempts at the foul line to clinch the victory.
- Alabama jumped out to an early 10-2 advantage behind the hot shooting hand of sophomore Riley Norris, and the Gamecocks never recovered from the run, falling 73-50, in Tuscaloosa on Tuesday, marking Carolina's first loss of the season. Senior forward Michael Carrera was the lone Gamecock in double figures with 14 points to go along with 10 rebounds for his ninth-career double-double and third of the season.
- For the third game in a row, junior guard Sindarius Thornwell led the Gamecocks in scoring, posting 19 to pace Carolina in a comeback win versus Vanderbilt at Colonial Life Arena last Saturday. En route to his 19, Thornwell tallied the 1,000th point of his career, becoming the 42nd member of the Carolina 1,000-point club. Senior forward Mindaugas Kacinas also tallied double-figures with 13. The star of the game was the Gamecock defense, holding the Commodores to just 32.8 percent from the floor (Vandy came into the matchup averaging 47.7 percent from the field.)
- In the most updated NCAA stats (games through Jan. 29), South Carolina ranks in the top 20 in field goal percentage defense (19th), rebound margin (12th), free throw attempts (5th), free throws made (10th), and total rebounds per game (7th).
- Carolina returns eight letterwinners, including four starters from last season's squad.
- PJ Dozier was named to the 2015 McDonald's All-American squad, earning the start in the contest. Dozier is the fourth McDonald's All-American in Gamecock history, the others include PJ's uncle, Terry Dozier, South Carolina's all-time leading scorer BJ McKie and Rolando Howell.

ASSOCIATED PRESS TOP 25

Jan.	25, 2016		
Rk.	Team	Record	Pts.
1	Oklahoma (36)	16-2	1,592
2	North Carolina (29)	18-2	1,586
3	Iowa	16-3	1,473
4	Kansas	16-3	1,369
5	Texas A&M	17-2	1,332
6	Villanova	17-3	1,261
7	Xavier	17-2	1,186
8	Maryland	17-3	1,111
9	West Virginia	16-3	1,105
10	Providence	17-3	1,005
11	Virginia	15-4	903
12	Michigan State	17-4	869
13	SMU	18-1	838
14	Iowa State	15-4	792
15	Miami (FL)	15-3	753
16	Louisville	16-3	719
17	Baylor	15-4	594
18	Arizona	16-4	502
19	Indiana	17-3	466
20	Kentucky	15-4	403
21	Purdue	17-4	328
22	Wichita St	14-5	151
23	Oregon	16-4	149
24	Duke	15-5	145
25	Notre Dame	14-5	136

Others receiving votes: Dayton 77, **South Carolina** 74, Saint Mary's 42, Pittsburgh 38, USC 27, Butler 26, Clemson 18, VCU 17, Valparaiso 9, Hawaii 9, Connecticut 5, Utah 5, UAB 4, Chattanooga 2, Michigan 1, Colorado 1, Grand Canyon 1, Navy 1

Dropped from rankings: Butler 18, USC 21, South Carolina 24

USA TODAY TOP 25

Jan.	25, 2016		
Rk.	Team	Record	Pts.
1	North Carolina (23)	18-2	791
2	Oklahoma (9)	16-2	766
3	Kansas	16-3	680
4	Iowa	16-3	677
5	Texas A&M	17-2	650
6	Villanova	17-3	591
7	Maryland	17-3	581
8	Xavier	17-2	580
9	West Virginia	16-3	503
10	Providence	17-3	452
11	Michigan State	17-4	445
12	Virginia	15-4	430
13	Miami (FL)	15-3	412
14	Louisville	16-3	384
15	Arizona	16-4	341
16	Iowa State	15-4	312
17	Indiana	17-3	290
18	Baylor	15-4	281
19	Kentucky	15-4	242
20	Duke	15-5	183
21	Purdue	17-4	150
22	South Carolina	17-2	137
23	Pittsburgh	16-3	118
24	Oregon	16-4	90
25	Wichita St	14-5	60

Others receiving votes: Dayton 49, Saint Mary's 31, Clemson 30, Notre Dame 20, Gonzaga 17, Butler 15, USC 14, Connecticut 11, California 10, Michigan 10, Washington 7, LSU 6, VCU 6, Valparaiso 6, Arkansas-Little Rock 5, UAB 4, Utah 4, Texas 3, Monmouth 3, Saint Joseph's 2, Oregon State 1

Dropped from rankings: Butler 24, USC 25



SOUTHEASTERN CONFERENCE STANDINGS

As of Jan. 28

Conference	Overall
7-1	17-3
6-2	16-4
6-2	13-7
5-2	18-2
5-3	13-7
4-4	10-10
4-4	11-7
4-4	12-8
3-5	9-10
3-5	13-7
3-5	10-10
2-5	11-8
1-6	8-11
1-6	8-12
	7-1 6-2 6-2 5-2 5-3 4-4 4-4 4-4 3-5 3-5 3-5 2-5 1-6

COACHES TELECONFERENCE

The weekly SEC men's basketball coaches teleconference will begin Monday, Jan. 4 and continue through March 7. Media representatives wishing to participate in the teleconference should contact the SEC Communications Department for further details. Each coach will appear on the teleconference for seven minutes, according to the following schedule:

ORDER OF APPEARANCE

(All Times Eastern)

(1200 2 PHOTO DIFFERENCE)	
11:00 a.m	Kevin Stallings, Vanderbilt
11:07 a.m	Mike White, Florida
11:14 a.m	Frank Martin, South Carolina
11:21 a.m	Mark Fox, Georgia
11:28 a.m	Johnny Jones, LSU
11:35 a.m	John Calipari, Kentucky
11:42 a.m	Rick Barnes, Tennessee
11:49 a.m	Mike Anderson, Arkansas
11:56 a.m	Avery Johnson, Alabama
12:03 a.m	Bruce Pearl, Auburn
12:10 a.m	Andy Kennedy, Ole Miss
12:17 a.m	Ben Howland, Miss. State
12:24 a.m	Kim Anderson, Missouri
12:31 a.m	Billy Kennedy, Texas A&M

In addition, the SEC men's basketball teams who make it to postseason will be on a teleconference on Monday, March 14 beginning at 10:00 a.m. CT.

All SEC basketball teleconferences can be listened to on the internet at www.secdigitalnetwork.com shortly after the conclsion of the teleconference.

CAROLINA BENCH PRODUCTION

GAME	SC-OPP	DIFF. B	ENCH SCORE
Norfolk State	38-36	+2	Notice, 1
Oral Roberts	26-8	+18	Notice, 1
vs. DePaul	22-32	-10	Notice, 1
vs. Hofstra	16-15	+1	Notice/Silva,
vs. Tulsa	15-22	-8	Notice, 1
Lipscomb	34-33	+1	Notice, 1
Western Carolina	24-17	+7	Silva,
USF	23-25	-2	Notice, 1
Drexel	26-19	+7	Silva,
at Clemson	16-8	+8	Notice, 1
vs. St. John's	26-11	+15	Notice, 2
Francis Marion	48-32	+16	Silva, 1
Memphis	28-30	-2	Notice, 1
at Auburn	24-3	+21	Notice, 1
Vanderbilt	15-23	-8	Notice,
at Alabama	22-28	-6	Gregory,
Missouri	17-31	-14	Silva,
at Ole Miss	20-13	+7	Notice, 1
at Tennessee	29-14	+15	Notice, 1
Mississippi State	18-4	+14	Notice, 1
Alabama			
at Georgia			
at Texas A&M			
LSU			
Kentucky			
at Missouri			
Florida			
Tennessee			
at Mississippi Stat	:e		
Georgia			
at Arkansas			

SPECIALTY STATS

(PP) points in paint; (OT) points off turnovers; (2nd) second chance points; (FB) fast break points

(South Carolina-Opponent)

GAME	PP	OT	2ND	FB
Norfolk State	24-14	19-13	21-13	10-4
Oral Roberts	42-20	12-5	25-6	7-2
vs. DePaul	30-22	11-12	19-11	9-6
vs. Hofstra	44-18	13-15	24-9	8-6
vs. Tulsa	34-32	18-12	4-6	4-8
Lipscomb	54-28	18-13	13-9	16-9
Western Carolina	32-12	18-6	13-9	8-10
USF	38-30	27-8	10-13	23-9
Drexel	34-12	18-2	9-3	10-0
at Clemson	24-24	6-12	11-13	2-0
vs. St. John's	36-20	13-19	14-9	2-2
Francis Marion	34-18	29-7	10-8	12-2
Memphis	28-20	17-10	17-12	2-12
at Auburn	32-24	28-22	9-6	12-4
Vanderbilt	36-22	18-9	12-12	13-2
at Alabama	26-20	8-23	6-12	6-2
Missouri	44-32	20-9	21-5	10-19
at Ole Miss	40-26	11-9	19-13	0-8
at Tennessee	40-14	17-24	14-2	7-7
Mississippi State	36-18	18-22	14-13	4-13
Alabama				
at Georgia				
at Texas A&M				
LSU				
Kentucky				
at Missouri				
Florida				
Tennessee				
at Mississippi State				
Georgia				
at Arkansas				
SEC Tourney				
NCAA Tourney				
SC Total	704	339	285	165
SC Average	35.2	17.0	14.3	8.3
Opp Total	412	228	184	120
Opp Average	20.6	11.4	9.2	6.0

UNIVERSITY INFORMATION

Columbia, S.C.
1801
32,972
Gamecocks
Garnet (PMS 202) and Black
NCAA Division I
Southeastern (SEC)
www.GamecocksOnline.com
www.sc.edu
Dr. Harris Pastides
Dr. Valinda Littlefield
Ray Tanner
ng OfficerKevin OʻConnell

BASKETBALL STAFF/INFORMATION

Head Coach	Frank Martin
Alma Mater	Florida International, '93
Record At South Carolina/Season	s63-56 (.529), 4th season
Overall Record/Seasons	180-110 (.620), 9th season
Assoc. Head Coach/Recruiting Coord.	Matt Figger (Eastern Kentucky, '95)
Assistant Coach	Perry Clark (Gettysburg, '74)
Assistant Coach	Lamont Evans (Kansas State, '09)
Director of Basketball Operations	Andy Assaley (Cincinnati, '96)
Strength & Conditioning Coach Sco	ott Greenawalt (Muskingum College, '98)
Athletic Trainer	Mark Rodger (Buffalo, '01)
Video Coordinator	Patrick Schulte (Kansas State, '13)
Student-Athlete Development	Doug Edwards (Florida State, '07)
Associate Media Relations Director	.Emily Miles (Feeney) (Ball State, '03)
Home Arena	Colonial Life Arena
Capacity	18,000
	Lexi Boone

BASKETBALL HISTORY

First Year of Basketball
All-Time Record
Overall Postseason Record
NCAA Tournament Appearances 8 (1971, 1972, 1973, 1974, 1989, 1997,
1998, 2004)
NCAA Tournament Record
Last NCAA Tournament Appearance2004, L vs. Memphis, 59-43
NIT Appearances
2001, 2002, 2005, 2006, 2009)
NIT Record
Last NIT Appearance
Conference Championships/Titles
SoCon Regular Season (1927, 1933, 1934, 1945); SoCon Tournament
Champion (1933); ACC Regular Season (1970);
ACC Champion (1971); SEC Regular Season (1997); SEC East Divison
Co-Champions (2009)

TEAM INFORMATION

2014-15 Record	17-16
Southeastern Conference Record/Finish6-	-12/t-11th
SEC Tournament Record	2-1
Postseason	N/A
Letterwinners Returning/Lost	8/4
Starters Returning/Lost	
*based on final game starters from 201	
Newcomers	7
Roster Breakdown4 seniors, 3 juniors, 2 sophomores, 7	freshmen

LEGENDS WEEKEND

South Carolina is hosting its annual Legends Weekend this weekend in Columbia. The event begins on Friday with an evening reception at the Frank McGuire Club at Colonial Life Arena, and continues on Saturday morning with a Tip-Off Club brunch, followed by an opportunity for Legends to attend the team's shoot around in advance of that night's matchup versus Alabama. Beginning at 4:30 p.m., legends will be signing autographs on the concourse at the Arena before tip off versus the Crimson Tide at 6 p.m. Some of the Legends scheduled to attend include Alex English, Jamel Bradley, Jimmy Collins, Nate Davis, Chuck Eidson, Zam Frederick, Hank Martin and Bryce Sheldon.

GAMECOCKS IN THE POLLS

South Carolina is receiving votes in this week's Associated Press Top 25 Poll, while Carolina is No. 22 in the USA Today/Coaches Top 25 Poll. The Gamecocks have been ranked for the past six weeks in the Coaches Poll, rising to as high as 15th, and were ranked for five straight weeks in the AP poll before falling out of the Top 25 this week.

SCOUTING ALABAMA

The Crimson Tide are 11-8 on the season and 2-5 in SEC games, with their league wins coming against South Carolina on Jan. 13, and in their most recent contest, a 63-57 comback win versus Tennessee on Tuesday. Just two average double-figures for the Tide, in senior guard Retin Obasohan at 15.2 points per game and junior forward Shannon Hale at 11.0 per outing. In league games, four average double-figures, led again by Obasohan at 18.1 per game. The Crimson Tide used a 16-2 run over the final four minutes of the contest versus Tennessee on Tuesday for the comeback victory. Obasohan led the charge with 22 points, while Hale matched a season high with 20 in the win. Alabama is led by first-year head coach Avery Johnson.

UP NEXT

South Carolina hits the road for two-straight games next week, beginning with a Tuesdaynight matchup at Georgia. The Gamecocks tallied two wins vs. the Bulldogs last season, including at Stegeman Coliseum, but UGA won the final meeting in the SEC Tournament Quarterfinals. Following its contest at Georgia, Carolina travels to face SEC leader No. 5/5 Texas A&M in College Station on Saturday. The Aggies have posted wins in both of their home games versus Carolina since joining the SEC for the 2013 campaign.

GAMECOCK DEFENSE

Gamecock opponents average just 67.9 points per game this season against the Carolina defense, which also forces an average of 15.7 turnovers per game, and collects 7.1 steals per game. Below is a quick look at where the Gamecocks rank in the SEC (overall games) in a selection of defensive categories (through Jan. 27 games):

Scoring Defense: 6th, 67.9 opp. points per game (Texas A&M 1st with 64.2 per game) **FG Percent Defense**: 4th, 38.7 percent (Vanderbilt 1st with 37.9 percent)

Rebounding Defense: 2nd, 32.3 opponent rebounds per game (Kentucky 1st with 32.1 per game)

Steals: 5th, 7.1 per game (Ole Miss 1st with 8.0 per game)

Defensive Rebound Percent: 1st, 72.9 percent (558 defensive rebs., compared to 207 opponent offensive rebs. per game)

GAMECOCK OFFENSE

South Carolina has scored at least 80 points in 10 of 20 games this season, capped by its 92-point effort vs. Lipscomb. Last season, Carolina eclipsed the 80-point mark just four total times. Below is a quick look at where the Gamecocks rank in the SEC (overall games) in a selection of offensive categories (through Jan. 27 games):

Scoring: 3rd, 78.2 points per game (Arkansas 1st with 81.9 per game) **Assists:** t-7th, 13.6 assists per game (Texas A&M 1st with 18.6 per game) **Offensive Rebounds:** 1st, 14.4 per game

BY THE NUMBERS

7th - South Carolina ranks seventh nationally in total rebounds with 598 (42.3 per game) this season

34 - Senior forward Michael Carrera's 34 points against Mississippi State were the most scored by a Gamecock since Brenton Williams tallied 32 in a road contest at Missouri on Jan. 25, 2014.

19.2 - Carrera has led the Gamecocks in scoring in four of the last five games, during that stretch he is averaging a team best 19.2 points and 9.2 rebounds per game.

30-35 - Over the course of the last five games, Carrera has hit 30-of-35 free throw attempts.

18 - Sophomore point guard Marcus Stroman played 18 minutes in the second half vs. Mississippi State, dishing two assists.

- 81.3 In 11 home games this season, the Gamecocks average 81.3 points per game.
- 10 Senior forward Mindaugas Kacinas pulled down 10 rebounds to go along with seven points in the win vs. MSU. It marked Kacinas' 15th career game with double-figure rebounds and his third of the season.
- 18 Rookie guard Jamall Gregory played a season high 18 minutes in Carolina's win at Ole Miss on Jan. 19. Gregory scored four points, including a highlight reel dunk in the second half, while also pulling down five rebounds. He also aided the Gamecock offense with two assists against zero turnovers in the contest.
- 11 South Carolina trailed by as many as 11 points in the matchup at Ole Miss before the comeback win. It was Carolina's first comeback win in a true road game after trailing by double-digits since posting a 58-55 win at Clemson on Dec. 4, 2011. The Gamecocks trailed the Tigers by 10 in that contest.
- 118 Senior forward Mindaugas Kacinas is just three games away from cracking the top 10 in career games played in South Carolina history. Tony Kitchings (1999-2003), Barry Manning (1988-92) and Jamel Bradley (1999-2002) played in 121 games each during their careers.
- 22 Junior guard Sindarius Thornwell matched his season high with 22 points in the Carolina win vs. Missouri. He also hit 22 in the road win to open league play at Auburn.
- **5** In scoring those 22 points at Auburn, Thornwell hit a career high five 3s. It was the most made 3s in a game by a Gamecock since classmate Duane Notice hit his own career high five vs. Clemson last season.
- +10.0 The Gamecocks have out-rebounded 17 of 20 opponents this season by a mark of +10.0 rebounds per game, which leads the SEC and ranks 12th nationally.
- **53**: Carolina's 53 rebounds versus Memphis marked the most for the Gamecocks in a game since pulling down 55 vs. USC Upstate on Nov. 23, 2010.
- 12-12: Junior guard Duane Notice hit 12-of-12 from the free throw line in the Jan. 2 win vs. Memphis. It marked career highs for Notice in both makes and attempts, and the top mark by a Gamecock this season.
- 7 Freshman forward Eric Cobb pulled down a team high seven rebounds in the win vs. Francis Marion, which also marked a season high for him.
- **32** South Carolina ranks 32nd in the most recent ESPN BPI (Jan. 28), which accounts for the final score, pace of play, site, strength of opponent and absence of key players in every Division I men's game.
- **3** Junior guard Duane Notice hit three 3s in the Jan. 19 win at Ole Miss. It marked the 16th time in his career that he has hit at least three from beyond the arc in a game.
- **30** 30 opposing players have fouled out through Carolina's first 20 games, and opponents are averaging 24.8 fouls committed this season. A deep bench has helped the Gamecocks have just three DQs so far this season, with an average of 20.2 fouls per game.
- 36 South Carolina trailed for only 36 seconds in three games at the Paradise Jam, all against Hofstra.
- **48.4%** The Gamecocks shot 48.4 percent from the floor in three games at the Paradise Jam, led by senior forward Mindaugas Kacinas' 65.5 percent (19-29) at the event. **37** South Carolina's 37 made shots vs. Hofstra were the most for the Gamecocks under the direction of Frank Martin and the most since posting 35 makes vs. Elon on Nov. 19, 2010.
- 3.0 In the spring of 2015 the Gamecocks posted their fifth-straight semester of a 3.0 cumulative team GPA or higher.

SERIES VS. ALABAMA

Alabama leads the all-time series with Carolina 26-15, but the Gamecocks own an 11-5 advantage in games played in Columbia. The Gamecocks have won their last three home games vs. the Crimson Tide dating back to the 2012 campaign. Below is a breakdown of the last 10 meetings between the two schools:

ALABAMA (15-26)

		,		
H: 11-5; A:	2-15;	N: 2-6		
M. 3, 2010	Н	70-79		L
M. 11, 2010	N	63-68		L
J. 1, 2011	A	47-57		L
J. 25, 2012	Н	56-54	W	
M. 8, 2012	N	57-63		L
F. 16, 2013	A	58-68		L
F. 15, 2014	Н	67-66	W	
J. 13, 2015	Н	68-66	W	
F. 24, 2015	A	51-59		L
J. 19, 2016	A	73-50		L

CAROLINA TRENDS UNDER MARTIN

Gamecock trends under Frank Martin ...

- South Carolina is 36-27 when posting at least six made 3s in a game.
- South Carolina posted nine made 3s in the season opener vs. Norfolk State and again in the win at Auburn, a mark which matched the 2014-15 season high.
- South Carolina is 50-22 when scoring more points in the paint than its opponent.
- The Gamecocks posted a 2015-16 season high 54 points in the paint vs. Lipscomb.
- South Carolina is 53-26 when holding its opponents to under 45 percent from the field.
- South Carolina has held 17 of 20 opponents under 45 percent from the field this season.
- South Carolina is 50-25 when out-rebounding its opponent.
- The Gamecocks out-rebounded Mississippi State by 25 in the Jan. 26 win vs. the Bulldogs.

MARTIN EARNS MID-SEASON HONOR

South Carolina head men's basketball coach Frank Martin is the recipient of the Jim Phelan Award Mid-Season Honors, as announced by College Insider in January. The Phelan Award is presented annually to the top coach in Division I men's basketball. The award is named in honor of Jim Phelan who coached his entire career at Mount Saint Mary's University. He led the Mountaineers to the 1962 NCAA Men's Division II Basketball Championship.

MISSISSIPPI STATE GAME NOTES

- With the win, South Carolina now has won three straight against Mississippi State, the longest streak since winning three between February 2006 and January 2007.
- Michael Carrera is the first Gamecock to score 30 or more points in a game since Brenton Williams on Jan. 25, 2014. He is also the first player to record 15 rebounds in a game since Lakeem Jackson on Nov. 25, 2012.
- Tonight was Carrera's 10 career double-double, fourth of the season. All four have come in the last 10 games; during that stretch he is averaging 11.5 points and 7.2 rebounds per game.
- The Gamecocks are now 11-0 at home this season, matching the most home wins since 2010-11.

TENNESSEE GAME NOTES

- Tennessee is now 16-1 over the last 17 meetings, dating back to 2008.
- The Gamecocks enjoyed a 40-14 advantage in points in the paint and 29-14 in bench scoring.
- Chris Silva had his best game in SEC play Saturday, finishing with 11 points, five rebounds and a career-high three steals.
- Michael Carrera moved past 900 career points in the loss, and now needs just 81 more points to join Sindarius Thornwell in the 1,000- point club this season.

OLE MISS GAME NOTES

- This was the team's first overtime game since the 2012-13 season, when it played in three. The last overtime win came at LSU almost three years to the day, Jan. 16, 2013
- With the win, South Carolina now matches its win total from all of last season.
- This is South Carolina's second win ever in Oxford, the first since 2008. The Game-cocks have won back-to-back games in the series after allowing the Rebels to win the previous three.
- Laimonas Chatkevicius recorded his second double-double of the season, the fourth of his career, and has scored double figures in back-to-back games for the first time since Nov. 27.
- The team's 40-26 advantage in points in the paint marked the second straight game with 40 or more points in the category so far this season.
- Freshman Jamall Gregory played an important role off the bench, spelling a Carolina backcourt that was run ragged by Moody. He would play a career-high 18 minutes, and the team was plus-25 when he was on the court.
- Ole Miss only turned the ball over 10 times, the lowest total committed by a Game-cock opponent so far this season.

MISSOURI GAME NOTES

- Sindarius Thornwell responded well to a slow night offensively at Alabama, scoring a season-high 22 points. He is averaging 16.3 points per game so far in the SEC season.
- Saturday was just the third time all season that the Gamecocks were outshot in a game, allowing Missouri to finish with a 49-45 advantage in field goal percentage. South Carolina is now 2-1 when being outshot this season.
- The team is now 10-0 at home this season, already matching its win total from all of last season.
- South Carolina is 3-1 to start the conference season for the first time since 2011.
- Thornwell was presented with a ball pregame to commemorate his 1,000th career point. After his 22-point showing Saturday, he passed Jack Gilloon (1,027, 1974-78) in the career scoring list.
- PJ Dozier scored 11 points Saturday, his first double-figure game since Dec. 18 at Clemson. Four Gamecocks in total went for double figures against Missouri, the ninth time it has happened this season.

KACINAS EARNS SEC PLAYER OF THE WEEK

Senior Mindaugas Kacinas was named the SEC Player of the Week on Monday, Nov. 30, his second-career weekly honor, after earning Freshman of the Week honors in 2012. The forward from Klaipeda, Lithuania, averaged 13.0 points and 7.0 rebounds per game the previous week in helping to lead the Gamecocks to two victories vs. Tulsa and Lipscomb, extending their win streak to six games to start the season. Kacinas scored 11 points and pulled down eight rebounds en route to a place on the Paradise Jam All-Tournament Team when the Gamecocks defeated previously unbeaten Tulsa and he provided 15 points, hitting 7-of-10 attempts from the floor, while also pulling down six rebounds in the win vs. Lipscomb.

KACINAS SHINES AT PARADISE JAM

Senior forward Mindaugas Kacinas put together one of the best stretches of his career in the Garnet and Black in three games at the U.S. Virgin Islands Paradise Jam. Kacinas paced the Gamecocks with a career high 23 points in the opening-round win vs. DePaul, hitting career marks with 10 makes on 15 attempts at the free throw line. He followed with an 18-point, 5-rebound effort in the win vs. Hofstra, hitting 9-of-10 from the floor. He concluded tournament action as one of five Gamecocks in double figures with 11 and eight rebounds in the championship win vs. Tulsa. For the event, he averaged a team high 17.3 points per game.

CHATKEVICIUS' CAREER NIGHT

Senior forward Laimonas Chatkevicius was the star of Carolina's 84-66 win vs. Oral Roberts on Nov. 16, posting his first-career 20-point effort en route to a career best 27 points. He hit career marks with nine made field goals on 14 attempts, while also pulling down six rebounds. Chatkevicius has steadily improved his numbers during his time in the Garnet and Black. He averaged 4.4 and 4.8 points, respectively, as a freshman and sophomore, before nearly doubling that mark with 8.6 points and 5.2 rebounds per game last season.

KACINAS NOMINATED FOR NABC GOOD WORKS TEAM

Senior forward Mindaugas Kacinas is one of 257 nominees for the NABC Good Works Team, an award which shines a spotlight on student-athletes who have shown dedication to service in their communities. Kacinas has been involved in numerous community service projects during his time at South Carolina. He has visited Transitions, a shelter in Columbia that helps prepare meals for the homeless, assisted Ronald McDonald House with household chores as well as baking and making care packages for the families. He has participated in several food drives and basketball clinics and been involved with the Special Olympics on numerous occasions, running drills, helping with a basketball tournament and playing games with the Special Olympics athletes. Kacinas has spent time reading to children at local elementary schools, participated in the Make-A-Wish Foundation and joined his teammates for two consecutive years in projects for the "8K in 8 Days" campaign. Most recently, the team contributed to the community following the historic flooding in Columbia, visiting a local Red Cross Shelter to help make care packages for families in need.

THORNWELL NAMED TO PRESEASON SQUAD

The Southeastern Conference unveiled its 12th annual men's basketball coaches preseason All-SEC teams prior to the start of the season, and it was announced that Carolina junior guard Sindarius Thornwell was named to the second team. It marks the second-straight season that Thornwell has garnered second-team preseason honors from the coaches. Thornwell scored 11.1 points per game last season, while he also pulled down a career high 4.9 rebounds and collected 1.3 steals per game.

SEC PRESEASON POLL

The SEC released its preseason poll for the upcoming 2016 league campaign prior to the start of the season. and it was announced that the Gamecocks were predicted to finish seventh by a panel of both SEC and national media members. It was the highest predicted finish for Carolina since the league combined its East and West Divisions into one beginning with the 2012 league season. The media predicted Kentucky to win the SEC in 2016, followed by Vanderbilt, Texas A&M, LSU, Georgia, Florida and the Gamecocks.

SEC TOURNAMENT

The SEC Men's Basketball Tournament returns to Bridgestone Arena in Nashville in 2016. It will be the sixth time that the arena has served as the host of the SEC Tournament, having also hosted in 2001, 2006, 2010, 2013 and 2015. Also the home of the NHL's Nashville Predators, Bridgestone Arena has the distinction of being one of the busiest venues in the Unites States over the past decade and a half, hosting more than 18 million guests during that time. Seating capacity is approximately 19,395 for basketball games. The winner of the 13-game tournament receives the SEC's automatic bid to the NCAA Tournament. The tournament seeds are determined by the 18-game conference schedule during the regular season. Teams are seeded 1-14 based on their regular season conference finish.

NON-CONFERENCE SCHEDULE

The Gamecocks finished the 2015-16 non-conference schedule with an undefeated record at 13-0. Carolina's non-conference slate featured five teams picked in the top half of their respective league preseason polls, including Hofstra, who was picked to win the Colonial Athletic Association. The lineup also featured three teams that had their conference preseason player of the year in Jeff Short (Norfolk State/MEAC), Obi Emgegano (Oral Roberts/Summit League) and Juan'ya Green (Hofstra/CAA). Tulsa, Lipscomb and Western Carolina also had players selected to their conference preseason team of the year.

KEITA SIGNS WITH GAMECOCKS

South Carolina head men's basketball coach Frank Martin announced the signing of **Sedee Keita** (F – 6-9 – 215 – **Philadelphia**, Pa. – 22ft Basketball Academy (Greenville, S.C.)) to a National Letter of Intent during the fall signing period to join the Carolina basketball team. Keita will join the Gamecocks for the 2016-17 campaign and will have four years of eligibility beginning next fall.

Sedee Keita (F – 6-9 – 215 – Philadelphia, Penn. – 22ft Basketball Academy (Greenville, S.C.))

Noted as an athletic power forward who has a strong frame and good mobility and agility for his size ... A four-star recruit according to ESPN.com and rated the 78th player in the ESPN100 ... Also a four-star recruit according to Rivals.com and the No. 82 prospect overall ... Plays at 22ft Basketball Academy for coach Ryan Schmidt in Greenville, S.C. ... Native of Philadelphia.

LAST TIME VS. ALABAMA

ALABAMA 73, CAROLINA 50 JAN. 13, 2016/TUSCALOOSA, ALA.

TUSCALOOSA, Ala. - The No. 19/15 South Carolina men's basketball team suffered its first loss of the season Wednesday night at Alabama, 73-50. The Gamecocks fell behind early and saw their 15-game season-opening win streak come to an end. The Crimson Tide improves to 10-5 and 1-2 in conference action. Michael Carrera led the team with 14 points and 10 rebounds, his second double-double in the last four games.

It would be the Gamecocks (15-1, 2-1 SEC) versus Riley Norris for the first 10 minutes of the game, as Alabama's sophomore forward connected on his first five attempts from 3-point range. The South Carolina offense would not be able to answer the hot start, and Norris' fifth 3 of the half pushed Alabama's early advantage to 19-4 at the 11:39 mark.

The Gamecocks started just 2-of-12 from the field, but a stretch of six baskets in nine attempts gave the offense a brief jolt. The Tide rolled into halftime with a 35-22 lead, Laimonas Chatkevicius and Mindaugas Kacinas led the Gamecocks with six points apiece and combined to shoot 5-of-9. As a team, South Carolina connected on just 8-of-26 shots in the opening frame.

The offense was held without a field goal for the final three minutes of the first half, and that trend carried into the second half. The Gamecocks missed their first 12 attempts out of the break, and went without a point until a three-point play from Duane Notice with 11:51 left to play in regulation. In the time between Carolina's field goals, Alabama extended the lead up to 48-22.

Notice's field goal broke the seal for the Gamecock offense, who scored six straight baskets in a five-minute stretch, but it came too late. Freshman guard Jamall Gregory spurred an 8-0 run with six minutes left, hitting a 3 and converting a three-point play over the span of three possessions, but Alabama's lead would be too much to overcome.



Official Basketball Box Score -- Game Totals -- Final Statistics South Carolina vs Alabama 1/13/16 8:00 p.m. at Tuscaloosa, Ala. (Coleman Coliseum)

South Carolina 50 • 15-1, 2-1

			Total	3-Ptr		Rel	boun	ds							
##	Player		FG-FGA	FG-FGA	FT-FTA	Off	Def	Tot	PF	TP	Α	TO	Blk	Stl	Min
14	CHATKEVICIUS, L.	f	3-7	0-2	0-0	3	0	3	2	6	0	4	0	0	18
24	CARRERA, Michael	f	5-10	2-5	2-2	1	9	10	2	14	1	4	1	1	32
25	KACINAS, Mindaugas	f	2-8	0-2	2-4	4	1	5	1	6	1	1	0	0	31
00	THORNWELL, Sindarius	g	1-6	0-3	0-0	1	1	2	1	2	0	3	1	1	31
15	DOZIER, PJ	g	0-5	0-1	0-0	1	0	1	5	0	0	4	0	0	15
01	STROMAN, Marcus		0-2	0-0	0-0	0	1	1	2	0	0	0	0	1	16
02	DOBY, Raymond		2-2	0-0	0-0	0	0	0	0	4	0	0	0	0	4
04	GREGORY, Jamall		3-3	1-1	1-3	0	0	0	2	8	1	0	0	0	9
10	NOTICE, Duane		2-8	0-4	3-3	0	1	1	1	7	3	0	0	0	22
20	MCKIE, Justin		0-0	0-0	0-0	0	1	1	0	0	3	0	0	0	9
21	RAGIN, John		0-0	0-0	0-0	0	0	0	0	0	0	0	0	1	2
23	COBB, Eric		1-2	0-0	0-0	1	1	2	0	2	0	0	0	0	3
30	SILVA, Chris		0-0	0-0	1-5	1	1	2	3	1	0	1	1	0	8
	Team					3	2	5				1			
	Totals		19-53	3-18	9-17	15	18	33	19	50	9	18	3	4	200

FG % 1st Half: 8-26 30.8% 2nd half: 11-27 40.7% Game: 19-53 35.8% 3FG % 1st Half: 1-10 10.0% 2nd half: 2-8 25.0% Game: 3-18 16.7% FT % 1st Half: 5-10 50.0% 2nd half: 4-7 57.1% Game: 9-17 52.9%

Deadball Rebounds

Alabama 73 • 10-5, 1-2

		Total	3-Ptr		Rel	boun	ds							
##	Player	FG-FGA	FG-FGA	FT-FTA	Off	Def	Tot	PF	TP	Α	TO	Blk	Stl	Min
01	Norris, Riley f	9-16	8-11	1-2	4	3	7	3	27	1	1	0	1	31
03	Kessens, Michael f	3-7	0-0	0-0	3	0	3	3	6	1	1	0	1	23
10	Taylor, Jimmie f	2-3	0-0	1-4	0	3	3	3	5	1	0	1	0	20
04	Edwards, Arthur g	1-5	1-4	0-0	0	5	5	3	3	4	3	0	0	24
32	Obasohan, Retin g	1-5	0-2	2-4	1	5	6	1	4	2	3	1	3	31
02	Schaffer, Lawson	1-1	1-1	0-2	0	0	0	0	3	0	1	0	0	3
05	Coleman, Justin	4-8	1-5	5-5	0	5	5	1	14	6	3	0	1	24
11	Hale, Shannon	2-4	2-4	2-2	1	0	1	1	8	0	1	0	1	24
23	Austin, Brandon	0-1	0-1	0-0	0	0	0	0	0	1	0	0	0	7
24	Clark, Christian	0-0	0-0	0-0	0	0	0	0	0	0	0	0	0	2
35	Hall, Donta	1-1	0-0	1-2	1	2	3	5	3	0	2	1	1	11
	Team				3	2	5				2			
	Totals	24-51	13-28	12-21	13	25	38	20	73	16	17	3	8	200

FG % 1st Half: 13-27 48.1% 2nd half: 12-24 45.8% Game: 24-51 47.1% 3FG % 1st Half: 7-15 46.7% 2nd half: 6-13 46.2% Game: 13-28 46.4% FT % 1st Half: 2-8 25.0% 2nd half: 10-13 76.9% Game: 12-21 57.1%

Deadball Rebounds

Officials: Tony Henderson, Mike Nance, Kipp Kissinger Technical fouls: South Carolina-None. Alabama-None. Attendance: 12443

Score by periods	1st	2nd	Total
South Carolina	22	28	50
Alabama	35	38	73

Last FG - SC 2nd-00:25, UA 2nd-01:14. Largest lead - SC None, UA by 27 2nd-07:46. SC led for 00:00. UA led for 39:19. Game was tied for 00:41.

Score tied - 0 times. Lead changed - 0 times.

ROSTER BREAKDOWN

Returning Starters (4)

Michael Carrera Laimonas Chatkevicius Duane Notice Sindarius Thornwell *based on final game of 2014-15 season

Returning Letterwinners (8)

Michael Carrera
Laimonas Chatkevicius
Mindaugas Kacinas
Justin McKie
Duane Notice
Brian Steele
Marcus Stroman
Sindarius Thornwell

Guards (9)

TeMarcus Blanton
PJ Dozier
Jamall Gregory
Justin McKie
Duane Notice
John Ragin
Brian Steele
Marcus Stroman
Sindarius Thornwell

Forwards (7)

Michael Carrera Laimonas Chatkevicius Eric Cobb Raymond Doby Jarrell Holliman Mindaugas Kacinas Chris Silva

By Height

Jamall Gregory (6-2)
Duane Notice (6-2)
John Ragin (6-2)
Marcus Stroman (6-2)
Justin McKie (6-4)
TeMarcus Blanton (6-5)
Michael Carrera (6-5)
Brian Steele (6-5)
Sindarius Thornwell (6-5)
Raymond Doby (6-6)
PJ Dozier (6-6)
Jarrell Holliman (6-7)
Mindaugas Kacinas (6-7)

Laimonas Chatkevicius (6-11)

Eric Cobb (6-9) Chris Silva (6-9)

2015-16 SOUTH CAROLINA MEN'S BASKETBALL ROSTER

Alphabetical Ro	oster
-----------------	-------

No.	Name	Pos.	Ht.	Wt.	Cl.	Exp.	Hometown/High/Last School
5	TeMarcus Blanton	G	6-5	215	R-FR	HS	Locust Grove, Ga./Luella
24	Michael Carrera	F	6-5	214	SR	3VL	Anzoátegui, Venezuela/Montrose Christian School
14	Laimonas Chatkevicius	F	6-11	245	SR	3VL	Klaipeda, Lithuania/South Kent School
23	Eric Cobb	F	6-9	296	FR	HS	Jacksonville, Fla./St. Francis Academy (Maryland)
2	Raymond Doby	F	6-6	233	FR	HS	Cahokie, Ill./Montrose Christian/St. John's Northwestern Military Acd. (Wisconsin)
15	PJ Dozier	G	6-6	200	FR	HS	Columbia, S.C./Spring Valley
4	Jamall Gregory	G	6-2	202	FR	HS	Washington, D.C./Coolidge/Elev8 Institute (Florida)
31	Jarrell Holliman	F	6-7	200	R-SO	1VL	Alpharetta, Ga./Alpharetta/Elmhurst College
25	Mindaugas Kacinas	F	6-7	229	SR	3VL	Klaipeda, Lithuania/Word of Life Fire Traditional School
20	Justin McKie	G	6-4	197	JR	2VL	Columbia, S.C./Irmo
10	Duane Notice	G	6-2	218	JR	2VL	Woodbridge, Canada/St. Michael's/St. Thomas More (Oakdale, Conn.)
21	John Ragin	G	6-2	177	FR	HS	Eastover, S.C./Cardinal Newman
30	Chris Silva	F	6-9	220	FR	HS	Libreville, Gabon/Roselle (N.J.) Catholic
35	Brian Steele	F	6-5	204	SR	3VL	Greenville, S.C./Wade Hampton School
1	Marcus Stroman	G	6-2	185	SO	1VL	Columbia, S.C./Keenan
0	Sindarius Thornwell	G	6-5	215	JR	2VL	Lancaster, S.C./Oak Hill Academy

Numerical Roster

1 1641	iciicui icostci						
No.	Name	Pos.	Ht.	Wt.	Cl.	Exp.	Hometown/High/Last School
0	Sindarius Thornwell	G	6-5	215	JR	2VL	Lancaster, S.C./Oak Hill Academy
1	Marcus Stroman	G	6-2	185	SO	1VL	Columbia, S.C./Keenan
2	Raymond Doby	F	6-6	233	FR	HS	Cahokie, Ill./Montrose Christian/St. John's Northwestern Military Acd. (Wisconsin)
4	Jamall Gregory	G	6-2	202	FR	HS	Washington, D.C./Coolidge/Elev8 Institute (Florida)
5	TeMarcus Blanton	G	6-5	215	R-FR	HS	Locust Grove, Ga./Luella
10	Duane Notice	G	6-2	218	JR	2VL	Woodbridge, Canada/St. Michael's/St. Thomas More (Oakdale, Conn.)
14	Laimonas Chatkevicius	F	6-11	245	SR	3VL	Klaipeda, Lithuania/South Kent School
15	PJ Dozier	G	6-6	200	FR	HS	Columbia, S.C./Spring Valley
20	Justin McKie	G	6-4	197	JR	2VL	Columbia, S.C./Irmo
21	John Ragin	G	6-2	177	FR	HS	Eastover, S.C./Cardinal Newman
23	Eric Cobb	F	6-9	296	FR	HS	Jacksonville, Fla./St. Francis Academy (Maryland)
24	Michael Carrera	F	6-5	214	SR	3VL	Anzoátegui, Venezuela/Montrose Christian School
25	Mindaugas Kacinas	F	6-7	229	SR	3VL	Klaipeda, Lithuania/Word of Life Fire Traditional School
30	Chris Silva	F	6-9	220	FR	HS	Libreville, Gabon/Roselle (N.J.) Catholic
31	Jarrell Holliman	F	6-7	200	R-SO	1VL	Alpharetta, Ga./Alpharetta/Elmhurst College
35	Brian Steele	F	6-5	204	SR	3VL	Greenville, S.C./Wade Hampton School

Head Coach: Frank Martin (Florida International, '93)

Associate Head Coach/Recruiting Coordinator: Matt Figger (Eastern Kentucky, '95)

Assistant Coach: Perry Clark (Gettysburg, '74)
Assistant Coach: Lamont Evans (Kansas State, '09)

Director of Basketball Operations: Andy Assaley (Cincinnati, '96)

Strength & Conditioning Coach: Scott Greenawalt (Muskingum College, '98)

Athletic Trainer: Mark Rodger (Buffalo, '01)

Video Coordinator: Patrick Schulte (Kansas State, '13)

Student-Athlete Developement: Doug Edwards (Florida State, '07)

Special Assistant to the Head Coach: Jarett Gerald (South Carolina, '11)

Associate Media Relations Director: Emily Miles (Feeney) (Ball State, '03)

TOP RETURNING ...

Scorer	Notice, 11.7 ppg
Rebounder	Carrera, 5.7 rpg
Assist Maker	Stroman, 3.1 apg
FG Shooter *	Kacinas, 56.1%
3-Point FG Shooter \$	Notice, 36.3%
FT Shooter \$	Notice, 79.1%
Shot Blocker	Chatkevicius, 1.3 bpg
Steal Maker	Thornwell, 1.3 spg

^{*} at least 100 attempts \$ at least 50 attempts

PRONUNCIATION GUIDE

Lie-moan-us Ha-kev-a-chus Justin MACK-ee Min-dawg-us Kye-chin-is



HEAD COACH | NINTH SEASON OVERALL | 180-110 (.620) | FOURTH SEASON AT SOUTH CAROLINA | 63-56 (.529)

THE MARTIN FILE

COACHING

Experience

31st year

College Experience

16th season

College Head Coach Experience

Hire Date At Carolina March 27, 2012

PERSONAL

Hometown

Miami, Fla.

Alma Mater

Florida International, 1993 (B.A. Physical Ed.)

Family

Wife, Anya

Children, Brandon, Amalia and Christian

COACHING RESUME

High School
Miami Senior High, 1985-93
Varsity Boys' Assistant Coach
Junior Varsity Boys' Head Coach
North Miami High, Head Coach, 1993-95
Miami Senior High, Head Coach, 1995-98
B.T. Washington High, Head Coach, 1999-2000

College Assistant Coach Northeastern, 2000-04 Cincinnati, 2004-06 Kansas State, 2006-07

College Head Coach Kansas State, 2007-12 South Carolina, 2012-present Frank Martin was named the head men's basketball coach at the University of South Carolina on March 27, 2012, becoming the 32nd head coach in the history of the South Carolina program, which enters its 108th season as a varsity sport in 2015-16. Martin owns a 162-108 (.600) overall record as a head coach, entering his ninth season overall, and fourth season at South Carolina.

During his first season (2012-13) in Columbia, Martin led his squad to a 14-18 record, which included a 4-14 mark in SEC contests. The Garnet and Black captured the Hoops For Hope Classic tournament crown after posting a 4-0 record competing in the event with home victories over Milwaukee and Rider, before defeating Missouri State in overtime, and UALR in Puerto Vallarta, Mexico, over the Thanksgiving holiday. Freshman forward Michael Carrera was honored after the conclusion of the regular season with selection to the 2013 SEC All-Freshman Team, as voted on by the league's head coaches. During the spring of 2013, the Gamecock coaching staff signed seven freshmen, while welcoming Villanova transfer Ty Johnson to the team, a recruiting class which ranked No. 23 in the nation according to ESPN.com.

Martin's second season (2013-14) leading the Gamecocks saw the squad win four of its final six games of the year, including two games in the SEC Tournament, marking the first Tournament wins for the Gamecocks since the 2008 campaign. Martin and his staff put together a non-conference schedule that challenged his team to prepare for the rigors of the SEC campaign. The Gamecocks posted several quality victories, including a win versus Saint Mary's at the Hawaiian Airlines Diamond Head Classic in December, and home victories versus Alabama, Vanderbilt and No. 17 Kentucky to name a few.

Martin tutored his second SEC All-Freshman Team honoree in as many seasons, as rookie guard Sindarius Thornwell led all freshmen in the SEC in league games in points (15.6) and assists (4.0) to earn a spot on the postseason team. Thornwell also gar-

nered three SEC Freshman of the Week awards, and was named the Feb. 18 Wayman Tisdale National Freshman of the Week.

South Carolina put together a 9-3 non-conference record in 2014-15, entering SEC play receiving votes in both the Coaches and AP Top 25 polls for the first time since 2006 and 2009, respectively. Martin led his Gamecocks to a thrilling upset win over No. 9/9 Iowa State at the Barclays Center in Brooklyn, N.Y., on Jan. 3, marking Carolina's first win over a top-10 opponent since the 2009-10 campaign. The Gamecocks ranked as high as fourth in the nation in opponent field goal percentage during the season, and finished the campaign holding opponents to just 38.7 percent from the field, which ranked 13th nationally. Sophomore guards Duane Notice and Sindarius Thornwell each picked up an SEC Player of the Week honor during the campaign, and for the second-straight season, the Gamecocks won four of their final six games and won two contests in the SEC Tournament, advancing to the quarterfinal round.

Carolina posted a final record of 17-16 for the 2014-15 campaign, which marked the first winning season for the squad since the 2008-09 season, while Carolina's six SEC wins marked the highest since 2010 as well. Martin also announced during the summer, that his team had completed its fifth-straight semester with a cumulative team GPA of 3.0 or above in the spring. For its classroom achievements, South Carolina was honored with the NABC's Team Academic Excellence Award, the only SEC team to be named to the list. Individually, three Gamecocks were named to the NABC Honors Court, in juniors Laimonas Chatkevicius and Mindaugas Kacinas, and senior, Austin Constable, who was on his second Honors Court list. South Carolina saw 12 student-athletes named to the SEC Winter Academic, and the SEC First-Year Academic Honor Rolls for the year.

MARTIN YEAR	N'S CAREER	RECORD, YEAR	R-BY-YEAR POSTSEASON
2007-08	21-12	10-6 (3rd)	1-1; NCAA Tournament 2nd Round
2008-09	22-12	9-7 (t4th)	1-1; NIT
2009-10	29-8	11-5 (t2nd)	3-1; NCAA Tournament Elite Eight
2010-11	23-11	10-6 (t3rd)	1-1; NCAA Tournament Third Round
2011-12	22-11	10-8 (5th)	1-1; NCAA Tournament Third Round
2012-13	14-18	4-14 (t12th)	-
2013-14	14-20	5-13 (13th)	-
2014-15	17-16	6-12 (t11th)	-
2015-16	18-2	5-2	
Totals	180-110 (.620)	70-73 (.489)	7-5 (.583)/4 NCAA/1 NIT

GAMECOCKS' RECORD WHEN ...

At home	11-0
On the road	3-2
At neutral sites	4-0
In overtime	1-0
vs. Top 25 team	0-0
vs. Top 10 team	0-0
vs. Top 3 team	0-0
Leading at half	15-0
Trailing at half	2-2
Tied at half	1-0
Shooting 50% or better	5-0
Shooting between 39-49%	12-1
Shooting less than 39%	1-1
Opp. shooting 50% or better	1-0
Opp. shooting between 39-49%	9-2
Opp. shooting less than 39%	8-0
Shooting better than opp.	16-1
Shooting worse then/equal to opp.	2-1
Starters out-score opp. starters	12-0
Opp. starters score/equal more	6-2
Bench out-scores opp. bench	12-1
Opp. bench scores/equals more	6-1
Having more FTs than opp.	15-0
Having equal/less FTs than opp.	3-2
Have more TOs than opp.	6-1
Having equal/less TOs than opp.	12-1
Having more rebounds than opp.	17-0
Having equal/less rebounds than opp.	1-2
Making 6 or more 3FGs	10-0
Having 15 or more assists	5-0
Score more points in paint than opp.	17-2
Scoring equal/less points in paint than opp.	1-0
Scoring more points off TOs than opp.	13-0
Scoring equal/less points off TOs than opp.	5-2
Scoring more 2nd-chance points than opp.	14-1
Scoring equal/less 2nd-chance points than opp.	4-1
Scoring more fast break points than opp.	11-1
Scoring equal/less fast break points than opp.	7-1
Wearing white uniforms	13-0
Wearing Garnet uniforms	4-1
Wearing Black uniforms	1-1
Playing on live TV/live broadcast	18-2
Playing in November	7-0
Playing in December	5-0
Playing in January	6-2
Playing in February	0-0
Playing in March	0-0
Playing a day-game	4-1
	14-1
Playing a night-game	14-1
Playing a night-game Playing on Sunday	1-0
Playing a night-game Playing on Sunday Playing on a Monday	1-0 3-0
Playing a night-game Playing on Sunday Playing on a Monday Playing on a Tuesday	1-0 3-0 5-0
Playing a night-game Playing on Sunday Playing on a Monday Playing on a Tuesday Playing on a Wednesday	1-0 3-0 5-0 1-1
Playing a night-game Playing on Sunday Playing on a Monday Playing on a Tuesday Playing on a Wednesday Playing on a Thursday	1-0 3-0 5-0 1-1 0-0
Playing a night-game Playing on Sunday Playing on a Monday Playing on a Tuesday Playing on a Wednesday Playing on a Thursday Playing on a Friday	1-0 3-0 5-0 1-1 0-0 3-0
Playing a night-game Playing on Sunday Playing on a Monday Playing on a Tuesday Playing on a Wednesday Playing on a Thursday Playing on a Friday Playing on a Saturday	1-0 3-0 5-0 1-1 0-0 3-0 5-1
Playing a night-game Playing on Sunday Playing on a Monday Playing on a Tuesday Playing on a Wednesday Playing on a Thursday Playing on a Friday Playing on a Saturday Scoring margin is 5 points or less	1-0 3-0 5-0 1-1 0-0 3-0 5-1 2-0
Playing a night-game Playing on Sunday Playing on a Monday Playing on a Tuesday Playing on a Wednesday Playing on a Thursday Playing on a Friday Playing on a Saturday Scoring margin is 5 points or less Margin is between 6-10	1-0 3-0 5-0 1-1 0-0 3-0 5-1 2-0 5-1
Playing a night-game Playing on Sunday Playing on a Monday Playing on a Tuesday Playing on a Wednesday Playing on a Thursday Playing on a Friday Playing on a Saturday Scoring margin is 5 points or less Margin is between 6-10 Margin is between 11-20	1-0 3-0 5-0 1-1 0-0 3-0 5-1 2-0 5-1 8-0
Playing a night-game Playing on Sunday Playing on a Monday Playing on a Tuesday Playing on a Wednesday Playing on a Thursday Playing on a Friday Playing on a Saturday Playing on a Saturday Playing on is 5 points or less Margin is between 6-10 Margin is between 11-20 Margin is more than 20	1-0 3-0 5-0 1-1 0-0 3-0 5-1 2-0 5-1 8-0 3-0
Playing a night-game Playing on Sunday Playing on a Monday Playing on a Tuesday Playing on a Wednesday Playing on a Thursday Playing on a Friday Playing on a Saturday Scoring margin is 5 points or less Margin is between 6-10 Margin is between 11-20 Margin is more than 20 Scoring 59 points or less	1-0 3-0 5-0 1-1 0-0 3-0 5-1 2-0 5-1 8-0 3-0 0-1
Playing a night-game Playing on Sunday Playing on a Monday Playing on a Tuesday Playing on a Wednesday Playing on a Thursday Playing on a Friday Playing on a Friday Playing on a Saturday Scoring margin is 5 points or less Margin is between 6-10 Margin is between 11-20 Margin is more than 20 Scoring 59 points or less Scoring 60-69 points	1-0 3-0 5-0 1-1 0-0 3-0 5-1 2-0 5-1 8-0 3-0 0-1 2-1
Playing a night-game Playing on Sunday Playing on a Monday Playing on a Tuesday Playing on a Wednesday Playing on a Thursday Playing on a Friday Playing on a Friday Playing on a Saturday Scoring margin is 5 points or less Margin is between 6-10 Margin is between 11-20 Margin is more than 20 Scoring 59 points or less Scoring 60-69 points Scoring 70-79 points	1-0 3-0 5-0 1-1 0-0 3-0 5-1 2-0 5-1 8-0 3-0 0-1 2-1 6-0
Playing a night-game Playing on Sunday Playing on a Monday Playing on a Tuesday Playing on a Wednesday Playing on a Thursday Playing on a Friday Playing on a Saturday Scoring margin is 5 points or less Margin is between 6-10 Margin is between 11-20 Margin is more than 20 Scoring 59 points or less Scoring 60-69 points Scoring 70-79 points Scoring 80-89 points	1-0 3-0 5-0 1-1 0-0 3-0 5-1 2-0 5-1 8-0 3-0 0-1 2-1 6-0 7-0
Playing a night-game Playing on Sunday Playing on a Monday Playing on a Tuesday Playing on a Wednesday Playing on a Thursday Playing on a Friday Playing on a Friday Playing on a Saturday Scoring margin is 5 points or less Margin is between 6-10 Margin is between 11-20 Margin is more than 20 Scoring 59 points or less Scoring 60-69 points Scoring 70-79 points	1-0 3-0 5-0 1-1 0-0 3-0 5-1 2-0 5-1 8-0 3-0 0-1 2-1 6-0

MISCELLANEOUS

Current streak	W1
Home court streak	W11
Away streak	L1
Neutral court streak	W4

2015-16 SUPERLATIVES

(tied for team lead also included)		
Scoring Leaders	'15-16	Career
Michael Carrera	6	18
Sindarius Thornwell	5	27
Duane Notice	2	14
Laimonas Chatkevicius	3	6
Mindaugas Kacinas	3	6
PJ Dozier	1	1
Chris Silva	1	1
Rebounding Leaders	'15-16	Career
Michael Carrera	8	48
Sindarius Thornwell	4	26
Chris Silva	4	4
Laimonas Chatkevicius	3	17
Mindaugas Kacinas	2	23
PJ Dozier	2	2
Eric Cobb	1	1
Life Cobb		1
Assists Leaders	'15-16	Career
Sindarius Thornwell	10	34
Duane Notice	6	30
PJ Dozier	3	3
Marcus Stroman	2	12
Michael Carrera	2	2
Justin McKie	2	2
Justini McKie	2	2
Blocks Leaders	'15-16	Career
Laimonas Chatkevicius	9	44
Chris Silva	7	7
Mindaugas Kacinas	4	21
Michael Carrera	4	32
PJ Dozier	4	4
2	3	18
Sindarius Thornwell		
Marcus Stroman	1	3
Steals Leaders	'15-16	Career
Steals Leaders Sindarius Thornwell	'15-16	<u>Career</u>
Sindarius Thornwell	7	29
Sindarius Thornwell PJ Dozier	7 6	29 6
Sindarius Thornwell PJ Dozier Duane Notice	7 6 5	29 6 15
Sindarius Thornwell PJ Dozier Duane Notice Marcus Stroman	7 6 5 5	29 6 15 10
Sindarius Thornwell PJ Dozier Duane Notice Marcus Stroman Laimonas Chatkevicius	7 6 5 5 3	29 6 15 10
Sindarius Thornwell PJ Dozier Duane Notice Marcus Stroman Laimonas Chatkevicius Chris Silva	7 6 5 5 3 3	29 6 15 10 10 3
Sindarius Thornwell PJ Dozier Duane Notice Marcus Stroman Laimonas Chatkevicius Chris Silva Michael Carrera	7 6 5 5 3 3 2	29 6 15 10 10 3
Sindarius Thornwell PJ Dozier Duane Notice Marcus Stroman Laimonas Chatkevicius Chris Silva	7 6 5 5 3 3	29 6 15 10 10 3
Sindarius Thornwell PJ Dozier Duane Notice Marcus Stroman Laimonas Chatkevicius Chris Silva Michael Carrera	7 6 5 5 3 3 2	29 6 15 10 10 3
Sindarius Thornwell PJ Dozier Duane Notice Marcus Stroman Laimonas Chatkevicius Chris Silva Michael Carrera Mindaugas Kacinas John Ragin	7 6 5 5 3 3 2 1	29 6 15 10 10 3 17 14
Sindarius Thornwell PJ Dozier Duane Notice Marcus Stroman Laimonas Chatkevicius Chris Silva Michael Carrera Mindaugas Kacinas John Ragin Double-Figure Scoring	7 6 5 5 3 3 2	29 6 15 10 10 3 17 14 1
Sindarius Thornwell PJ Dozier Duane Notice Marcus Stroman Laimonas Chatkevicius Chris Silva Michael Carrera Mindaugas Kacinas John Ragin Double-Figure Scoring Sindarius Thornwell	7 6 5 5 3 3 2 1 1 1 ***************************	29 6 15 10 10 3 17 14 1 Career
Sindarius Thornwell PJ Dozier Duane Notice Marcus Stroman Laimonas Chatkevicius Chris Silva Michael Carrera Mindaugas Kacinas John Ragin Double-Figure Scoring Sindarius Thornwell Duane Notice	7 6 5 5 3 3 2 1 1 1 '15-16	29 6 15 10 10 3 17 14 1 Career 58 47
Sindarius Thornwell PJ Dozier Duane Notice Marcus Stroman Laimonas Chatkevicius Chris Silva Michael Carrera Mindaugas Kacinas John Ragin Double-Figure Scoring Sindarius Thornwell Duane Notice Michael Carrera	7 6 5 5 3 3 2 1 1 **15-16	29 6 15 10 10 3 17 14 1 Career 58 47 39
Sindarius Thornwell PJ Dozier Duane Notice Marcus Stroman Laimonas Chatkevicius Chris Silva Michael Carrera Mindaugas Kacinas John Ragin Double-Figure Scoring Sindarius Thornwell Duane Notice Michael Carrera Mindaugas Kacinas	7 6 5 5 3 3 2 1 1 1 *15-16	29 6 15 10 10 3 17 14 1 Career 58 47 39 25
Sindarius Thornwell PJ Dozier Duane Notice Marcus Stroman Laimonas Chatkevicius Chris Silva Michael Carrera Mindaugas Kacinas John Ragin Double-Figure Scoring Sindarius Thornwell Duane Notice Michael Carrera Mindaugas Kacinas Laimonas Chatkevicius	7 6 5 5 3 3 2 1 1 1 *15-16	29 6 15 10 10 3 17 14 1 Career 58 47 39 25 29
Sindarius Thornwell PJ Dozier Duane Notice Marcus Stroman Laimonas Chatkevicius Chris Silva Michael Carrera Mindaugas Kacinas John Ragin Double-Figure Scoring Sindarius Thornwell Duane Notice Michael Carrera Mindaugas Kacinas Laimonas Chatkevicius PJ Dozier	7 6 5 5 3 3 2 1 1 1 '15-16 14 14 14 14 11 9 6	29 6 15 10 10 3 17 14 1 1 Career 58 47 39 25 29 6
Sindarius Thornwell PJ Dozier Duane Notice Marcus Stroman Laimonas Chatkevicius Chris Silva Michael Carrera Mindaugas Kacinas John Ragin Double-Figure Scoring Sindarius Thornwell Duane Notice Michael Carrera Mindaugas Kacinas Laimonas Chatkevicius PJ Dozier Chris Silva	7 6 5 5 3 3 2 1 1 1 *15-16	29 6 15 10 10 3 17 14 1 1 Career 58 47 39 25 29 6 4
Sindarius Thornwell PJ Dozier Duane Notice Marcus Stroman Laimonas Chatkevicius Chris Silva Michael Carrera Mindaugas Kacinas John Ragin Double-Figure Scoring Sindarius Thornwell Duane Notice Michael Carrera Mindaugas Kacinas Laimonas Chatkevicius PJ Dozier	7 6 5 5 3 3 2 1 1 1 '15-16 14 14 14 14 11 9 6	29 6 15 10 10 3 17 14 1 1 Career 58 47 39 25 29 6
Sindarius Thornwell PJ Dozier Duane Notice Marcus Stroman Laimonas Chatkevicius Chris Silva Michael Carrera Mindaugas Kacinas John Ragin Double-Figure Scoring Sindarius Thornwell Duane Notice Michael Carrera Mindaugas Kacinas Laimonas Chatkevicius PJ Dozier Chris Silva	7 6 5 5 3 3 2 1 1 1 *15-16	29 6 15 10 10 3 17 14 1 1 Career 58 47 39 25 29 6 4
Sindarius Thornwell PJ Dozier Duane Notice Marcus Stroman Laimonas Chatkevicius Chris Silva Michael Carrera Mindaugas Kacinas John Ragin Double-Figure Scoring Sindarius Thornwell Duane Notice Michael Carrera Mindaugas Kacinas Laimonas Chatkevicius PJ Dozier Chris Silva Marcus Stroman	7 6 5 5 3 3 2 1 1 *15-16 14 14 14 11 9 6 4 1	29 6 15 10 10 3 17 14 1 Career 58 47 39 25 29 6 4 3
Sindarius Thornwell PJ Dozier Duane Notice Marcus Stroman Laimonas Chatkevicius Chris Silva Michael Carrera Mindaugas Kacinas John Ragin Double-Figure Scoring Sindarius Thornwell Duane Notice Michael Carrera Mindaugas Kacinas Laimonas Chatkevicius PJ Dozier Chris Silva Marcus Stroman	7 6 5 5 3 3 2 1 1 1 '15-16 14 14 14 11 9 6 4 1	29 6 15 10 10 3 17 14 1 Career 58 47 39 25 29 6 4 3 3
Sindarius Thornwell PJ Dozier Duane Notice Marcus Stroman Laimonas Chatkevicius Chris Silva Michael Carrera Mindaugas Kacinas John Ragin Double-Figure Scoring Sindarius Thornwell Duane Notice Michael Carrera Mindaugas Kacinas Laimonas Chatkevicius PJ Dozier Chris Silva Marcus Stroman 20+ points Sindarius Thornwell Duane Notice	7 6 5 5 3 3 2 1 1 1 *15-16 14 14 14 11 9 6 4 1	29 6 15 10 10 3 17 14 1 1 Career 58 47 39 25 29 6 4 3 Career
Sindarius Thornwell PJ Dozier Duane Notice Marcus Stroman Laimonas Chatkevicius Chris Silva Michael Carrera Mindaugas Kacinas John Ragin Double-Figure Scoring Sindarius Thornwell Duane Notice Michael Carrera Mindaugas Kacinas Laimonas Chatkevicius PJ Dozier Chris Silva Marcus Stroman 20+ points Sindarius Thornwell Duane Notice Mindaugas Kacinas	7 6 5 5 3 3 2 1 1 1 *15-16 14 14 14 11 9 6 4 1	29 6 15 10 10 3 17 14 1 1 Career 58 47 39 25 29 6 4 3 Career
Sindarius Thornwell PJ Dozier Duane Notice Marcus Stroman Laimonas Chatkevicius Chris Silva Michael Carrera Mindaugas Kacinas John Ragin Double-Figure Scoring Sindarius Thornwell Duane Notice Michael Carrera Mindaugas Kacinas Laimonas Chatkevicius PJ Dozier Chris Silva Marcus Stroman 20+ points Sindarius Thornwell Duane Notice	7 6 5 5 3 3 2 1 1 1 *15-16 14 14 14 11 9 6 4 1	29 6 15 10 10 3 17 14 1 1 Career 58 47 39 25 29 6 4 3 Career
Sindarius Thornwell PJ Dozier Duane Notice Marcus Stroman Laimonas Chatkevicius Chris Silva Michael Carrera Mindaugas Kacinas John Ragin Double-Figure Scoring Sindarius Thornwell Duane Notice Michael Carrera Mindaugas Kacinas Laimonas Chatkevicius PJ Dozier Chris Silva Marcus Stroman 20+ points Sindarius Thornwell Duane Notice Mindaugas Kacinas Laimonas Chatkevicius Marcus Stroman	7 6 5 5 3 3 2 1 1 1 *15-16 14 14 14 11 9 6 4 1 1 *15-16	29 6 15 10 10 3 17 14 1 1 Career 58 47 39 25 29 6 4 3 Career 11 5 2 1
Sindarius Thornwell PJ Dozier Duane Notice Marcus Stroman Laimonas Chatkevicius Chris Silva Michael Carrera Mindaugas Kacinas John Ragin Double-Figure Scoring Sindarius Thornwell Duane Notice Michael Carrera Mindaugas Kacinas Laimonas Chatkevicius PJ Dozier Chris Silva Marcus Stroman 20+ points Sindarius Thornwell Duane Notice Mindaugas Kacinas Laimonas Chatkevicius PJ Dozier Chris Silva Marcus Stroman	7 6 5 5 3 3 2 1 1 1 *15-16 14 14 14 11 9 6 4 1 1 *15-16 2 1 2	29 6 15 10 10 3 17 14 1 1 Career 58 47 39 25 29 6 4 3 Career
Sindarius Thornwell PJ Dozier Duane Notice Marcus Stroman Laimonas Chatkevicius Chris Silva Michael Carrera Mindaugas Kacinas John Ragin Double-Figure Scoring Sindarius Thornwell Duane Notice Michael Carrera Mindaugas Kacinas Laimonas Chatkevicius PJ Dozier Chris Silva Marcus Stroman 20+ points Sindarius Thornwell Duane Notice Mindaugas Kacinas Laimonas Chatkevicius Mindaugas Kacinas Laimonas Chatkevicius Mindaugas Kacinas Laimonas Chatkevicius Mindaugas Kacinas Laimonas Chatkevicius Michael Carrera	7 6 5 5 3 3 2 1 1 *15-16 14 14 14 11 9 6 4 1 *15-16 2 1 2 1 2 *15-16 1	29 6 15 10 10 3 17 14 1 Career 58 47 39 25 29 6 4 3 Career 11 5 2 1 3 Career
Sindarius Thornwell PJ Dozier Duane Notice Marcus Stroman Laimonas Chatkevicius Chris Silva Michael Carrera Mindaugas Kacinas John Ragin Double-Figure Scoring Sindarius Thornwell Duane Notice Michael Carrera Mindaugas Kacinas Laimonas Chatkevicius PJ Dozier Chris Silva Marcus Stroman 20+ points Sindarius Thornwell Duane Notice Mindaugas Kacinas Laimonas Chatkevicius Michael Carrera 30+ points Michael Carrera	7 6 5 5 3 3 2 1 1 '15-16 14 14 14 11 9 6 4 1 '15-16 2 1 2 1 2 '15-16 1	29 6 15 10 10 3 17 14 1 Career 58 47 39 25 29 6 4 3 Career 11 5 2 1 3 Career
Sindarius Thornwell PJ Dozier Duane Notice Marcus Stroman Laimonas Chatkevicius Chris Silva Michael Carrera Mindaugas Kacinas John Ragin Double-Figure Scoring Sindarius Thornwell Duane Notice Michael Carrera Mindaugas Kacinas Laimonas Chatkevicius PJ Dozier Chris Silva Marcus Stroman 20+ points Sindarius Thornwell Duane Notice Mindaugas Kacinas Laimonas Chatkevicius Michael Carrera 30+ points Michael Carrera	7 6 5 5 3 3 2 1 1 '15-16 14 14 14 14 11 9 6 4 1 '15-16 2 1 2 '15-16 1 '15-16 1	29 6 15 10 10 3 17 14 1 Career 58 47 39 25 29 6 4 3 Career 11 5 2 1 3 Career 1 Career
Sindarius Thornwell PJ Dozier Duane Notice Marcus Stroman Laimonas Chatkevicius Chris Silva Michael Carrera Mindaugas Kacinas John Ragin Double-Figure Scoring Sindarius Thornwell Duane Notice Michael Carrera Mindaugas Kacinas Laimonas Chatkevicius PJ Dozier Chris Silva Marcus Stroman 20+ points Sindarius Thornwell Duane Notice Mindaugas Kacinas Laimonas Chatkevicius Michael Carrera 30+ points Michael Carrera	7 6 5 5 3 3 2 1 1 '15-16 14 14 14 11 9 6 4 1 '15-16 2 1 2 1 2 '15-16 1	29 6 15 10 10 3 17 14 1 Career 58 47 39 25 29 6 4 3 Career 11 5 2 1 3 Career
Sindarius Thornwell PJ Dozier Duane Notice Marcus Stroman Laimonas Chatkevicius Chris Silva Michael Carrera Mindaugas Kacinas John Ragin Double-Figure Scoring Sindarius Thornwell Duane Notice Michael Carrera Mindaugas Kacinas Laimonas Chatkevicius PJ Dozier Chris Silva Marcus Stroman 20+ points Sindarius Thornwell Duane Notice Mindaugas Kacinas Laimonas Chatkevicius Michael Carrera 30+ points Michael Carrera	7 6 5 5 3 3 2 1 1 '15-16 14 14 14 14 11 9 6 4 1 '15-16 2 1 2 '15-16 1 '15-16 1	29 6 15 10 10 3 17 14 1 Career 58 47 39 25 29 6 4 3 Career 11 5 2 1 3 Career 1 Career
Sindarius Thornwell PJ Dozier Duane Notice Marcus Stroman Laimonas Chatkevicius Chris Silva Michael Carrera Mindaugas Kacinas John Ragin Double-Figure Scoring Sindarius Thornwell Duane Notice Michael Carrera Mindaugas Kacinas Laimonas Chatkevicius PJ Dozier Chris Silva Marcus Stroman 20+ points Sindarius Thornwell Duane Notice Mindaugas Kacinas Laimonas Chatkevicius Marcus Stroman 30+ points Michael Carrera Michael Carrera Double-Figure Rebounding Michael Carrera Mindaugas Kacinas	7 6 5 5 3 3 2 1 1 '15-16 14 14 14 11 9 6 4 1 '15-16 2 1 2 '15-16 1 '15-16 1 '15-16 1 '15-16 1	29 6 15 10 10 10 3 17 14 1 Career 58 47 39 25 29 6 4 3 Career 11 5 2 1 3 Career 1 5 14

3 Letaals	'15-16	Career
3+ steals Sindarius Thornwell	5	12
PJ Dozier	3	3
Duane Notice	2	5
Michael Carrera	1	6
Marcus Stroman	1	2
Chris Silva	1	1
2+ blocks	'15-16	Career
Laimonas Chatkevicius	4	27
Michael Carrera	3	22
Mindaugas Kacinas	3	19
Chris Silva PI Dozier	6 1	6 1
Sindarius Thornwell	1	7
Michael Common	'15-16	Career
Michael Carrera Mindaugas Kacinas	4 2	10 5
Laimonas Chatkevicius	2	4
Sindarius Thornwell	1	4
Charles TI (1 -		
Clutch Free Throws (under 5 1	nin/OT) FT-FTA	FT%
Chris Silva	2-2	1.000
TeMarcus Blanton	4-4	1.000
Duane Notice	11-12	.917
Michael Carrera	32-38	.842
Mindaguas Kacinas	4-5	.800
Marcus Stroman Laimonas Chatkevicius	7-10 11-16	.700 .688
PI Dozier	2-3	.667
Sindarius Thornwell	18-30	.600
Raymond Doby	3-6	.500
Jamall Gregory	3-6	.500
Eric Cobb	0-2	.000
Totals	97-134	.724
Dunks	'15-16	
Chris Silva	11	
Laimonas Chatkevicius	9	
Michael Carrera	7	
PJ Dozier Jamall Gregory	5 4	
Mindaugas Kacinas	3	
Duane Notice	2	
Sindarius Thornwell	1	
Miscellaneous		
Largest Halftime Lead		
SC 31, vs. USF, Dec	. 5, 2015	
Opp 13, Alabama, Jar	ı. 13, 2016	
Smallest Halftime Lead		2015
SC 3, vs. Oral Robe		, 2015
Opp 1, Tennessee, Jan Fewest Points In First Half	1. 25, 2016	
SC 22, vs. Alabama,	Jan. 13, 20	16
Opp 20, Francis Mari	-	
Most Points In First Half		
SC 53, vs. USF, Dec		_
Opp 51, Lipscomb, N	lov. 2/, 201	5
Fewest Points In Second Half SC 24, vs. Clemson,	Dec. 18, 2	015
Opp 25, WCU, Nov.		
Most Points In Second Half		
SC 51, vs. Oral Rob		
Opp 49, Tennessee, Ja	ın. 23, 2016)
Most Points in Overtime SC 11, at Ole Miss,	Ian 19 20	16
Opp 8, Ole Miss, Jan.		
Largest Margin of Victory		
SC 25, vs. Drexel, D		5
Opp 23, Alabama, Jar	1. 13, 2016	
Smallest Margin of Victory SC 3, vs. Ole Miss,	an 10 201	6
SC 3, vs. Ole Miss, J Opp 23, Alabama, Jar		U
rr ===,	, _010	

Career

14

13

2

'15-16

6

2

2

1

Chris Silva

5+ assists

PJ Dozier

Justin McKie

Duane Notice

Sindarius Thornwell

2015-16 GAME BY GAME COMPARISON

	Date	Result	FG-A	Pct	3FG-A	Pct	FT-A	Pct	O-D-Total	PF	Pts	A	TO	Blk	Stl	Min	Half
Norfolk State %			19-56	.339	11-28	.393	20-23	.870	12-23-35	35	69	12	18	3	7	200	34
South Carolina	Nov. 14, 2015	W, 84-69	23-59	.390	9-22	.409	29-42	.690	19-27-46	19	84	15	13	4	9	200	40
Oral Roberts			22-51	.431	4-14	.286	18-23	.783	4-24-28	23	66	7	13	5	3	200	30
South Carolina	Nov. 16, 2015	W, 84-66	29-73	.397	7-21	.333	19-27	.704	19-25-44	22	84	14	6	4	5	200	33
vs. DePaul \$			19-52	.365	3-14	.214	20-31	.645	10-23-33	27	61	9	15	2	4	200	28
South Carolina	Nov. 20, 2015	W, 76-61	24-60	.400	5-13	.385	23-34	.676	16-27-43	27	76	11	12	4	5	200	37
vs. Hofstra \$			28-55	.509	17-34	.500	11-17	.647	6-17-23	21	84	16	14	2	2	200	39
South Carolina	Nov. 22, 2015	W, 94-84	37-68	.544	5-9	.5565	15-23	.652	18-23-41	18	94	16	9	5	4	200	46
vs. Tulsa \$			24-54	.444	5-16	.313	22-31	.710	8-23-31	25	75	9	15	0	4	200	29
South Carolina	Nov. 23, 2015	W, 83-75	27-54	.500	7-14	.500	22-28	.786	6-28-34	25	83	12	13	2	7	200	38
Lipscomb			27-68	.397	13-35	.371	9-14	.643	10-19-29	24	76	18	18	3	8	200	40
South Carolina	Nov. 27, 2015	W, 92-76	34-66	.515	5-19	.263	19-27	.704	12-31-43	19	92	24	17	7	12	200	51
Western Carolina	ı		19-67	.284	11-32	.344	4-4	1.000	12-24-36	17	53	13	20	3	10	200	28
South Carolina	Nov. 30, 2015	W, 76-53	26-63	.413	8-18	.444	16-25	.640	17-34-51	12	76	14	19	7	10	200	37
USF			24-68	.353	2-15	.133	13-22	.591	20-26-46	20	63	9	19	6	8	200	22
South Carolina	Dec. 5, 2015	W, 81-63	29-61	.475	7-21	.333	16-25	.640	6-26-32	15	81	14	12	6	12	200	53
Drexel			19-55	.345	7-17	.412	9-19	.474	6-16-22	28	54	11	13	2	3	200	28
South Carolina	Dec. 15, 2015	W, 79-54	25-46	.543	6-12	.500	23-39	.590	8-33-41	19	79	14	15	9	6	200	32
at Clemson ^			23-63	.365	8-26	.308	5-9	.556	15-19-34	20	59	11	10	8	2	200	25
South Carolina	Dec. 18, 2015	W, 65-59	23-53	.434	8-19	.421	11-14	.786	14-28-42	16	65	12	16	3	3	200	41
vs. St. John's &	,,,,,,,,,,,,,,,,,,,,,,,,,,,,,,,,,,,,,,,	,	22-49	.449	5-20	.250	12-27	.444	6-20-26	19	61	11	14	5	6	200	34
South Carolina	Dec. 22, 2015	W, 75-61	27-57	.474	7-13	.538	14-19	.737	14-29-43	23	75	14	17	1	9	200	40
Francis Marion	,,,,,,,,,,,,,,,,,,,,,,,,,,,,,,,,,,,,,,,		18-60	.300	6-23	.261	14-25	.560	17-25-42	29	56	7	22	4	10	200	20
South Carolina	Dec. 30, 2015	W, 78-56	27-64	.422	8-27	.296	16-30	.533	18-29-47	18	78	16	16	8	13	200	38
Memphis	2 201 0 0, 200 0	.,,,,,,,,,	19-61	.311	8-22	.364	30-36	.833	11-27-38	41	76	8	15	9	7	200	42
South Carolina	Jan. 2, 2016	W, 86-76	18-57	.316	4-17	.235	46-63	.730	18-35-53	27	86	9	13	7	7	200	42
at Auburn*	,	,	24-54	.444	12-30	.400	9-13	.692	8-19-27	19	69	12	21	1	7	200	30
South Carolina	Jan. 5, 2016	W, 81-69	25-50	.500	9-23	.391	22-28	.786	9-25-34	13	81	15	19	0	9	200	43
Vanderbilt*	J 2 /	,	20-61	.328	5-24	.208	20-29	.690	12-24-36	25	65	10	11	7	5	200	38
South Carolina	Jan. 9, 2016	W, 69-65	24-57	.421	3-13	.231	18-29	.621	10-34-44	23	69	11	13	3	3	200	35
at Alabama*	, , ,	,,	24-51	.471	13-28	.464	12-21	.571	13-25-38	20	73	16	17	3	8	200	35
South Carolina	Ian. 13, 2016	L, 73-50	19-53	.358	3-18	.167	9-17	.529	15-18-33	19	50	9	18	3	4	200	22
Missouri*	Jan. 15, 2010	_,,,,,,,	28-57	.491	7-19	.368	9-13	.692	5-21-26	24	72	17	16	3	8	200	34
South Carolina	Jan. 16, 2016	W, 81-72	28-62	.452	3-21	.143	22-33	.667	17-24-41	15	81	12	13	5	7	200	41
at Ole Miss*	J 10, 2010	, 01 /2	24-61	.393	10-33	.303	16-27	.593	12-25-37	25	74	16	10	4	10	225	39
South Carolina	Jan. 19, 2016 V	V. 77-74 (OT)	26-62	.419	4-14	.286	21-31	.677	18-31-49	24	77	16	15	3	4	225	29
at Tennessee*	jani. 17, 2010 V	,,,,-,4(01)	19-46	.413	10921	.476	30-32	.938	11-23-34	21	78	11	18	3	12	200	29
South Carolina	Jan. 23, 2016	L, 78-69	25-60	.417	4-14	.286	15-23	.652	16-18-34	24	69	11	17	2	7	200	28
Mississippi State	, ,	L, / 0-0 <i>)</i>	23-61	.377	11-24	.458	17-23	.739	8-18-26	32	74	11	12	12	10	200	34
* *		W/ 9/ 7/	26-58	.448	5-15		27-41	.659		25	84	13	18	7	6	200	43
South Carolina	Jan. 26, 2016	W, 84-74	20-38	.440)-1)	.333	2/-41	.039	18-33-51	23	04	13	10	/	O	200	43

% - Paradise Jam (Columbia, S.C. | \$ - Paradise Jam (St. Thomas, USVI) | ^ - Game played at Bon Secours Arena (Greenville, S.C.) | & - Hall of Fame Shootout (Mohegan Sun Arena/Uncasville, Conn.) | * - indicates SEC contest



SOUTH CAROLINA GAMECOCKS

OVERALL: 18-2; SEC: 5-2; HOME: 11-0; AWAY: 3-2; NEUTRAL: 4-0

DATE	OPP.	W/L	SCORE	RECORD (SEC	C) POINTS	REBOUNDS	ASSISTS	BLOCKS	STEALS	ATTENDANCE
11/14/15 %	Norfolk State %	W	84-69	1-0 (0-0)	Thornwell/Notice (14	(4) Silva (9)	Dozier/Notice (3)	Silva (2)	Thornwell/Dozier (3)) 10,623 (paid)
11/16/15	Oral Roberts	W	84-66	2-0 (0-0)	Chatkevicius (27)	Kacinas (13)	Thornwell (7)	Dozier (2)	Notice (2)	9,640 (paid)
11/20/15	vs. DePaul \$	W	76-61	3-0 (0-0)	Kacinas (23)	Thornwell (10)	Carrera (4)	Kacinas (2)	Dozier/Thornwell (2)	1,601
11/22/15	vs. Hofstra \$	W	94-84	4-0 (0-0)	Kacinas (18)	Thornwell/Dozier (9)) Thornwell (6)	Chatkevicius (3)	4 with 1	1,715
11/23/15	vs. Tulsa \$	W	83-75	5-0 (0-0)	Chatkevicius (17)	Carrera (9)	Dozier (4)	2 with 1	Thornwell (5)	2,002
11/27/15	Lipscomb	W	92-76	6-0 (0-0)	Chatkevicius (17)	Silva (7)	Thornwell (6)	Silva (2)	Carrera/Notice (3)	8,793 (paid)
11/30/15	Western Carolin	a W	76-53	7-0 (0-0)	Kacinas (20)	Kacinas/Silva (11)	McKie (4)	Silva (2)	Stroman (4)	8,957 (paid)
12/5/15	USF	W	81-63	8-0 (0-0)	Carrera (19)	Carrera (7)	Stroman (3)	Silva (3)	Dozier (4)	10,721 (paid)
12/15/15	Drexel	W	79-54	9-0 (0-0)	Dozier (16)	Silva (7)	Thornwell (5)	Chatkevicius (3)	Silva (2)	8,481 (paid
12/18/15	at Clemson ^	W	65-59	10-0 (0-0)	Carrera (14)	Thornwell (9)	Thornwell (3)	3 with 1	3 with 1	14,446
12/22/15	vs. St. John's &	W	75-61	11-0 (0-0)	Notice (20)	Carrera (12)	Carrera/Thornwell (3	B) Dozier (1)	3 with 2	2,355
12/30/15	Francis Marion	W	78-56	12-0 (0-0)	Silva (13)	Cobb (7)	Thornwell (4)	Silva (3)	Dozier (5)	10,401 (paid)
1/2/16	Memphis	W	86-76	13-0 (0-0)	Thornwell (18)	Carrera (11)	Notice (3)	3 with 2	Thornwell (3)	13,035 (paid)
1/5/16	at Auburn *	W	81-69	14-0 (1-0)	Thornwell (22)	Chatkevicius (10)	Thornwell (7)		Thornwell (3)	7,556
1/9/16	Vanderbilt *	W	69-654	15-0 (2-0)	Thornwell (19) T	hornwell/Carrera (8	Notice (4)	3 with 1	Chatkevicius (2)	15,055 (paid)
1/13/16	at Alabama *	L	73-50	15-1 (2-1)	Carrera (14)	Carrera (10)	Notice/McKie (3)	3 with 1	4 with 1	12,443
1/16/16	Missouri *	W	81-72	16-1 (3-1)	Thornwell (22)Cl	hatkevicius/Dozier ((7) Thornwell (4)Cl	natkevicius/Kacinas	s (2)Thornwell (3)	15,389 (paid)
1/19/16	at Ole Miss *	W	77-74 (OT	17-1 (4-1)	Carrera (19)	Chatkevicius (10)	Thornwell (6)	3 with 1	Stroman (2)	7,427
1/23/16	at Tennessee *	L	78-69	17-2 (4-2)	Carrera (22)	Carrera (8)	Notice (5)	Chatkevicius/Silva (1) Silva (3)	13,928
1/26/16	Miss. State *	W	84-74	18-2 (5-2)	Carrera (34)	Carrera (15)	3 with 3	Carrera (3)	Notice (3)	12,764 (paid)

^{% -} Paradise Jam (Columbia, S.C. | \$ - Paradise Jam (St. Thomas, USVI) | ^ - Game played at Bon Secours Arena (Greenville, S.C.) | & - Hall of Fame Shootout (Mohegan Sun Arena/Uncasville, Conn.) | * indicates SEC contest

OPPONENT, RESULT	GUARD	GUARD	FORWARD	FORWARD	FORWARD
Norfolk State, W	Dozier	Thornwell	Carrera	Kacinas	Chatkevicius
Oral Roberts, W	Dozier	Thornwell	Carrera	Kacinas	Chatkevicius
vs. DePaul, W	Dozier	Thornwell	Carrera	Kacinas	Chatkevicius
vs. Hofstra, W	Dozier	Thornwell	Carrera	Kacinas	Chatkevicius
vs. Tulsa, W	Dozier	Thornwell	Carrera	Kacinas	Chatkevicius
Lipscomb, W	Dozier	Thornwell	Carrera	Kacinas	Chatkevicius
Western Carolina, W	Dozier	Thornwell	Carrera	Kacinas	Chatkevicius
USF, W	Dozier	Thornwell	Carrera	Kacinas	Chatkevicius
Drexel, W	Dozier	Thornwell	Carrera	Kacinas	Chatkevicius
at Clemson, W	Dozier	Thornwell	Carrera	Kacinas	Chatkevicius
vs. St. John's. W	Dozier	Thornwell	Carrera	Kacinas	Chatkevicius
Francis Marion, W	Dozier	Thornwell	Carrera	Kacinas	Chatkevicius
Memphis, W	Dozier	Thornwell	Carrera	Kacinas	Chatkevicius
at Auburn, W	Dozier	Thornwell	Carrera	Kacinas	Chatkevicius
Vanderbilt, W	Dozier	Thornwell	Carrera	Kacinas	Chatkevicius
at Alabama, L	Dozier	Thornwell	Carrera	Kacinas	Chatkevicius
Missouri, W	Dozier	Thornwell	Carrera	Kacinas	Chatkevicius
at Ole Miss, W	Dozier	Thornwell	Carrera	Kacinas	Chatkevicius
at Tennessee, L	Dozier	Thornwell	Carrera	Kacinas	Chatkevicius
Mississipp State, W	Dozier	Thornwell	Carrera	Kacinas	Chatkevicius

EXHIB. - CAROLINA 71, ALLEN 43 NOV. 8, 2015/COLONIAL LIFE ARENA

COLUMBIA, S.C. - The South Carolina men's basketball team held its lone exhibition game of the 2015-16 season on Sunday at Colonial Life Arena, posting a 71-43 win over Allen University. The Gamecocks jumped out to an early 17-4 lead thanks to a strong defensive effort, which held Allen scoreless for the first 5:59 of the contest. The Gamecocks held a 36-21 advantage at the break, stretching the lead to 20 in the second half on their way to the win.

At halftime of the contest, both teams remained on the court and the nine victims of the Emanuel AME Church shooting and their families were honored in a ceremony at mid-court. Nine people were killed during a Bible study session at the Emanuel AME Church in Charleston on June 17, 2015.

Carolina jumped on the Yellow Jackets early, scoring the game's first 12 points capped off by an Eric Cobb layup. Allen, however, wouldn't go away, and a 3-pointer by Latroy Strong cut the lead to 27-19 with 6:03 to go in the half. The Gamecocks would regroup and close the half on a 9-2 run, holding Allen scoreless for the final 3:54 to establish their lead at the break.

A four-point play by junior guard Sindarius Thornwell early in the second half pushed the lead to 20 and the Gamecocks never looked back. South Carolina forced 21 Allen turnovers and held the Yellow Jackets to 27.1 percent from the floor. Carolina also dominated the boards 69-28, with three Gamecocks pulling down double-figure rebounds, led by Cobb's 14.

Thornwell led all scorers with 17 points on 6-of-9 shooting, including 3-of-6 from 3-point range, while senior forward Laimonas Chatkevicius notched a double-double with 12 points and 13 rebounds. Cobb added eight points and Marcus Stroman dished out five assists to lead the team.

EXHIBITION

Official Basketball Box Score -- Game Totals -- Final Statistics Allen University vs South Carolina 11/8/15 4 p.m. ET at Columbia, S.C. (Colonial Life Arena)

Allen University 43 • 2-2

		Total	3-Ptr		Ret	oun	ıds							
**	Player	FG-FGA	FG-FGA	FT-FTA	Off	Def	Tot	PF	TP	Α	TO	Blk	Stl	Min
01	MARSHALL, Donald f	2-11	2-10	1-4	0	5	5	1	7	0	2	4	1	36
03	WADE, Sherod f	1-7	0-2	0-3	1	5	6	4	2	1	5	0	2	31
24	MCCORD, Derrick f	1-7	0-1	0-4	3	1	4	1	2	0	3	1	0	21
12	DIX, Markez c	1-3	0-0	0-0	2	1	3	4	2	0	2	1	2	20
04	JONES, Mark g	0-1	0-0	0-0	0	2	2	2	0	3	3	0	1	19
10	HARRIS, Avery	1-5	0-2	0-0	0	0	0	2	2	1	1	0	0	10
11	MAN, See	0-2	0-2	0-0	0	0	0	0	0	1	0	0	0	2
13	FITZGERALD, Seth	0-5	0-3	0-0	0	0	0	0	0	2	0	0	0	9
14	JOHNSON, Emaray	2-4	1-3	1-2	0	0	0	0	6	0	3	0	1	15
15	SMITH, Sean	2-6	0-1	0-1	0	1	1	0	4	2	0	0	2	16
20	WILSON, Richard	1-1	0-0	0-0	0	0	0	0	2	0	1	0	1	2
22	DRUMMER, Ivory	3-4	3-3	0-2	1	1	2	1	9	0	1	0	0	11
23	STRONG, Latroy	2-3	2-2	1-2	0	1	1	1	7	0	0	0	0	7
34	DOBY, Anferenee	0-0	0-0	0-0	0	0	0	0	0	0	0	0	0	1
	Team				3	1	4							
	Totals	16-59	8-29	3-18	10	18	28	16	43	10	21	6	10	200

FG % 1st Half: 7-28 25.0% 2nd half: 9-31 29.0% Game: 16-59 27.1% 3FG % 1st Half: 5-12 41.7% 2nd half: 3-17 17.6% Game: 8-29 27.6% FT % 1st Half: 2-8 25.0% 2nd half: 1-10 10.0% Game: 3-18 16.7%

South Carolina 71 • 0-0

			· IULAI	3-FU		. rei	Juui	ius .							
**	Player		FG-FGA	FG-FGA	FT-FTA	Off	Def	Tot	PF	TP	Α	TO	Blk	Stl	Min
14	CHATKEVICIUS, L.	f	6-9	0-1	0-3	5	8	13	3	12	0	0	2	2	21
24	CARRERA, Michael	f	2-4	1-1	0-0	2	1	3	5	5	0	2	0	2	8
30	SILVA, Chris	f	1-5	0-0	5-6	5	5	10	4	7	0	3	1	0	16
00	THORNWELL, Sindarius	g	6-9	3-6	2-4	1	2	3	0	17	1	2	1	1	17
10	NOTICE, Duane	g	1-8	1-7	0-0	2	2	4	0	3	2	1	0	0	22
01	STROMAN, Marcus		0-2	0-1	0-0	0	0	0	0	0	5	2	0	3	21
02	DOBY, Raymond		0-3	0-0	0-0	0	1	1	0	0	0	1	0	1	13
04	GREGORY, Jamall		0-2	0-1	0-0	0	1	1	0	0	3	0	0	1	12
05	BLANTON, TeMarcus		3-6	1-3	0-0	2	1	3	0	7	0	2	0	0	6
15	DOZIER, PJ		3-13	1-4	0-0	3	4	7	2	7	4	6	0	2	20
20	MCKIE, Justin		1-4	1-3	0-0	0	0	0	1	3	3	1	1	0	13
21	RAGIN, John		0-1	0-1	0-0	1	1	2	0	0	0	1	0	0	4
23	COBB, Eric		4-9	0-0	0-0	4	10	14	3	8	0	3	1	0	23
31	HOLLIMAN, Jarrell		1-1	0-0	0-0	1	0	1	0	2	0	1	0	1	4
	Team					4	3	7				1			
	Totals		28-76	8-28	7-13	30	39	69	18	71	18	26	6	13	200

FG % 1st Half: 14-35 40.0% 2nd half: 14-41 34.1% Game: 28-76 36.8% 3FG % 1st Half: 4-15 26.7% 2nd half: 4-13 30.8% Game: 8-28 28.6% FT % 1st Half: 4-6 66.7% 2nd half: 3-7 42.9% Game: 7-13 53.8%

Score by periods	1st	2nd	Total
Allen University	21	22	43
South Carolina	36	35	71

Last FG - AU 2nd-00:02, SC 2nd-01:33. Largest lead - AU None, SC by 34 2nd-01:55. AU led for 00:00. SC led for 38:40. Game wa

Score tied - 0 times. Lead changed - 0 tim

GAME 1 - CAROLINA 84, NORFOLK STATE 69 NOV. 14. 2015/COLONIAL LIFE ARENA

COLUMBIA, S.C. - The South Carolina men's basketball team grinded out a win in the opener to the 2015-16 season Saturday night, taking an 84-69 win over Norfolk State. It was the first game of the U.S. Virgin Islands Paradise Jam tournament, which will continue for Carolina in the Virgin Islands on Nov. 20 against DePaul. Four players scored in double figures for the Garnet and Black, with Sindarius Thornwell and Duane Notice leading the way with 14 points apiece.

Both teams started slow from the field, missing the first eight shots combined before PJ Dozier broke the seal with a mid-range jumper in the paint. Carolina would hit its next three shots and carried a 9-2 lead into the first media timeout.

Duane Notice came in off the bench and helped to extend the early advantage, connecting on his first three attempts from 3-point range with a four-point play mixed in for good measure. His third 3 made would bring the lead up to 16-4, as the junior tallied 12 points in his first six minutes

For as fast of a start the offense got off to, Carolina's patented tough defense was just as good early in the game. Norfolk State would not score for the first four minutes of action, and shot just 27 percent from the field over the first ten minutes.

The Spartans were able to narrow the deficit down the stretch thanks in part to a Gamecock field goal drought, but not enough to keep the home side from taking a 40-34 lead into the halftime break.

The Gamecocks were able to hold the lead despite just three made field goals in the final 11 minutes of the half. Free throws would carry Carolina through the lull, with the team hitting 16 from the charity stripe. Norfolk was able to chip away thanks to a late burst from 3; of the team's final five field goals made, four came from 3-point range.

The offense picked up out of the break to put Carolina back up by double digits, with Dozier and Sindarius Thornwell hitting 3s on back-to-back possessions. The Gamecocks hit 5-of-6 field goals through the opening four minutes of the second half to extend the lead to 52-41. Norfolk State would find equal success shooting the ball, however, and kept within striking distance with a 4-for-4 start on field goals.

A switch to zone by the Spartans, mixed with a full-court press, slowed the overall pace of the game down considerably, but a fast-break alley-oop from Dozier to Chris Silva woke up the crowd at Colonial Life Arena. Norfolk State continued to rely on the deep ball to cut into its deficit, making four 3s in its first eight field goals overall in the first ten minutes of the half; the fourth to make it a 61-56 game in Carolina's favor.

Carolina held the Spartans at an arm's length for much of the half, but were able to use a 7-0 run starting at the eight-minute mark to provide the cushion it would need to cruise to the win. The visitors, plagued by foul troubles all night, were particularly stung by the loss of guard Jeff Short, who averaged 19 points per game last season but fouled out with five minutes to play. In his absence, the visitors made just two of their final 12 attempts from the field as Carolina pulled away down the stretch.

GAME 1



Official Basketball Box Score -- Game Totals -- Final Statistics Norfolk State vs South Carolina 11/14/15 7 n m FT at Columbia S.C. (Colonial Life Arena)

Rehounds

Total 3-Ptr

Norfolk State 69 • 0-1

							,oui								
**	Player		FG-FGA	FG-FGA	FT-FTA	Off	Def	Tot	PF	TP	Α	TO	Blk	Stl	Min
10	SHORT,Jeff	f	4-11	3-6	5-5	0	3	3	5	16	2	3	0	0	32
45	BUTLER, Jordan	f	2-4	0-0	0-1	2	3	5	4	4	2	1	1	1	24
01	BUNGEI, Preston	9	1-3	0-1	1-1	3	1	4	4	3	0	1	1	1	17
02	ROBINSON, Zaynah	9	2-11	2-6	2-2	0	5	5	3	8	5	0	0	2	35
04	TAYLOR, D'Shon	9	0-3	0-2	2-2	0	3	3	5	2	1	3	0	0	15
00	KELLEY,Brian		0-1	0-0	0-0	1	2	3	1	0	0	3	1	1	6
03	WADE,Jonathan		3-5	1-2	3-4	1	1	2	5	10	1	1	0	0	19
15	BANNER, Devonte		0-0	0-0	0-0	0	0	0	0	0	0	0	0	0	1
20	OLIVER,Charles		7-13	5-10	2-2	0	2	2	4	21	1	2	0	0	30
22	LONG,Alex		0-5	0-1	5-6	2	3	5	4	5	0	3	0	2	21
	Team					3	0	3				1			
	Totals		19-56	11-28	20-23	12	23	35	35	69	12	18	3	7	200
3FG	% 1st Half: 5-13 38.5% 2	nd		-28 35.7 -15 40.0 -12 75.0	% Gan	ne: 1 ne: 1 ne: 2	1-28	39	.3%						Deadball ebounds 1

South Carolina 84 • 1-0

			Total	3-Ptr		Re	bour	ds							
**	Player		FG-FGA	FG-FGA	FT-FTA	Off	Def	Tot	PF	TP	Α	TO	Blk	Stl	Min
14	CHATKEVICIUS, L.	f	5-8	0-1	3-3	3	1	4	2	13	1	0	1	0	21
24	CARRERA, Michael	f	1-8	1-4	1-2	1	5	6	1	4	1	2	1	1	26
25	KACINAS, Mindaugas	f	2-7	1-3	3-4	3	1	4	2	8	2	1	0	0	28
00	THORNWELL, Sindarius	g	3-9	1-3	7-9	0	4	4	2	14	2	3	0	3	31
15	DOZIER, PJ	g	3-7	1-2	0-2	1	3	4	3	7	3	1	0	3	21
01	STROMAN, Marcus		1-1	1-1	2-4	1	2	3	0	5	2	2	0	0	17
05	BLANTON, TeMarcus		0-0	0-0	0-0	0	0	0	1	0	1	0	0	0	1
10	NOTICE, Duane		4-11	3-6	3-3	1	2	3	3	14	3	0	0	0	20
20	MCKIE, Justin		1-2	1-2	2-2	0	1	1	0	5	0	0	0	0	3
23	COBB, Eric		1-1	0-0	0-1	0	1	1	2	2	0	1	0	1	8
30	SILVA, Chris		2-5	0-0	8-12	5	4	9	3	12	0	3	2	1	24
	Team					4	3	7							
	Totals		23-59	9-22	29-42	19	27	46	19	84	15	13	4	9	200

FG % 1st Half: 10-29 34.5% 2nd half: 13-30 43.3% Game: 23-59 39.0% 3FG % 1st Half: 4-11 36.4% 2nd half: 5-11 45.5% Game: 9-22 40.9% FT % 1st Half: 16-20 80.0% 2nd half: 13-22 59.1% Game: 29-42 69.0%

Officials: Olandis Poole, Joe Lindsay, Bart Lennox Technical fouls: Norfolk State-None. South Carolina-None. Attendance: 10623

Score by periods	1st	2nd	Total
Norfolk State	34	35	69
South Carolina	40	44	84

Largest lead - NSUM None, SC by 16 2nd-02 NSUM led for 00:00. SC led for 37:37. Game was tied for 02:23. T/O 13

GAME 2 - CAROLINA 84, ORAL ROBERTS66 NOV. 16, 2015/COLONIAL LIFE ARENA

COLUMBIA, S.C. - Headed up by a career night from senior Laimonas Chatkevicius, the South Carolina men's basketball team battered and bruised its way to an 84-66 win over Oral Roberts (1-1) Monday night. Four Gamecocks would score in double figures as the team went inside early and often to take down the Golden Eagles and move to 2-0 this season.

A thorough crashing of the boards would make the difference for the Gamecocks early, as both teams struggled from the field. The home side would gain 10 of their first 14 points on second-chance opportunities through the first 10 minutes of the game and would take a modest lead.

The opposing defenses would continue to be the star attraction of the half, with the Gamecocks' physical man-to-man countered by Oral Roberts' sagging zone. The Eagles went through almost four minutes between its first and second field goals of the game, and over five minutes between the third and fourth field goals made. Carolina would have to wait 13 minutes before being able to keep the ORU zone honest with a 3-pointer, Duane Notice broke through with a make with 7:11 to play.

Oral Roberts scored on seven straight possessions to break out of the slow start and took a 28-21 lead into the final four minutes of the opening half. South Carolina would counter with a run of its own, using 3s from Duane Notice and Sindarius Thornwell to start a 12-2 run over the final three minutes of play. Carolina carried a 33-30 lead into halftime.

Both sides would come out of the break with a revised scheme on offense, and it paid off. The two would make 8-of-14 shots in the first four minutes. Behind their senior guard Obi Emegano, the Eagles would tie the game up at 38-all, but Carolina reeled off a 19-4 run over the next five minutes to take a firm grip on the lead, 57-42.

The game-defining run was fueled by an inside-outside scoring combination of Chatkevicius and Notice; the two scored 15 of the team's first 24 points of the second half. Notice continued to excel in the sixth man role, scoring 18 points for the game, and Chatkevicius was just as effective, albeit from shorter range. The senior forward went for a career-high 27 points for the night, 19 in the final 20 minutes.

The Eagles were unable to recover from the run, due in large part to not being able to find varied options on offense. Emegano would ultimately account for 31 points -- the next-highest scorer for the visitors chipped in just 12 and no other player had more than six. An eight-minute scoring drought for him mid-way through the period would be a factor in Carolina's big run.

The Gamecocks would see the lead grow to 19, 67-48, and held a double-digit advantage for the remainder of the game. The interior depth of the Garnet and Black would be too much to bear for Oral Roberts, with Chatkevicius, Mindaugas Kacinas Michael Carrera and Eric Cobb pouring in 33 second-half points in the post.

GAME 2



sketball Box Score -- Game Totals -- Final Statistics Oral Roberts vs South Carolina 11/16/15 7:30 p.m. ET at Columbia, S.C. (Colonial Life Arena)

Oral Roberts 66 • 1-1

		lotai	. 3-Ptr		. Ke	Doun	IOS .							
**	Player	FG-FGA	FG-FGA	FT-FTA	Off	Def	Tot	PF	TP	Α	TO	Blk	Stl	Mir
05	Brandon Conley f	2-3	0-0	0-0	0	1	1	5	4	0	1	0	0	10
44	Albert Owens c	5-8	0-0	2-4	2	4	6	4	12	0	1	4	0	32
02	Aaron Anderson g	2-3	0-0	2-3	0	1	1	5	6	6	1	0	1	22
10	Jalen Bradley g	2-7	1-4	0-0	0	2	2	0	5	0	2	0	1	36
15	Obi Emegano g	9-21	3-6	10-10	1	3	4	3	31	1	2	0	0	38
00	Aaron Young	0-1	0-0	0-0	0	1	1	0	0	0	1	0	0	- (
01	DaQuan Jeffries	1-4	0-1	2-2	0	8	8	4	4	0	1	1	0	29
03	Kris Martin	0-3	0-3	0-1	0	2	2	0	0	0	2	0	1	9
11	Chris Crawford	1-1	0-0	0-0	0	0	0	1	2	0	1	0	0	10
20	Tre Vance	0-0	0-0	2-3	0	0	0	0	2	0	0	0	0	8
	Team				1	2	3	1			1			
	Totals	22-51	4-14	18-23	4	24	28	23	66	7	13	5	3	200

South Carolina 84 • 2-0

			Total	3-Ptr		Re	bour	nds							
**	Player		FG-FGA	FG-FGA	FT-FTA	Off	Def	Tot	PF	TP	Α	TO	Blk	Stl	Mir
14	CHATKEVICIUS, L.	f	9-14	2-3	7-11	4	2	6	3	27	0	0	1	1	25
24	CARRERA, Michael	f	3-5	0-0	2-2	2	4	6	3	8	2	0	0	1	15
25	KACINAS, Mindaugas	f	4-10	0-2	4-4	6	7	13	2	12	2	2	1	0	33
00	THORNWELL, Sindarius	g	3-15	1-4	4-6	1	2	3	1	11	7	0	0	0	32
15	DOZIER, PJ	g	0-3	0-1	0-0	0	2	2	2	0	2	1	2	1	12
01	STROMAN, Marcus		0-3	0-1	0-0	1	0	1	1	0	1	0	0	0	22
02	DOBY, Raymond		0-0	0-0	0-0	0	0	0	1	0	0	0	0	0	1
04	GREGORY, Jamall		0-0	0-0	0-0	0	1	1	0	0	0	0	0	0	1
05	BLANTON, TeMarcus		0-0	0-0	0-0	0	0	0	1	0	0	0	0	0	1
10	NOTICE, Duane		6-12	4-7	2-2	1	3	4	1	18	0	1	0	2	27
20	MCKIE, Justin		0-6	0-3	0-0	1	1	2	2	0	0	0	0	0	12
23	COBB, Eric		3-3	0-0	0-0	2	1	3	1	6	0	1	0	0	12
30	SILVA, Chris		1-2	0-0	0-2	1	2	3	4	2	0	0	0	0	- 6
31	HOLLIMAN, Jarrell		0-0	0-0	0-0	0	0	0	0	0	0	0	0	0	1
	Team					0	0	0				1			
	Totals	1	29-73	7-21	19-27	19	25	44	22	84	14	6	4	5	200

FG % 1st Half: 11-35 31.4% 2nd half: 18-38 47.4% Game: 29-73 39.7% 3FG % 1st Half: 3-11 27.3% 2nd half: 4-10 40.0% Game: 7-21 33.3% FT % 1st Half: 8-10 80.0% 2nd half: 11-17 64.7% Game: 19-27 70.4%

Officials: Pat Adams, Ron Groover, Jeffrey Clark Technical fouls: Oral Roberts-TEAM. South Carol Attendance: 9640

Score by periods	1st	2nd	Total
Oral Roberts	30	36	66
South Carolina	33	51	84

Largest lead - ORU by 7 1st-03:36, SC by 19 2nd-07:34.

ORU led for 07:46. SC led for 27:56. Game was tied for 04:16.

GAME 3 - CAROLINA 76, DEPAUL 61 NOV. 20, 2015/ST. THOMAS, USVI

ST THOMAS, USVI - Behind a career high 23 points from senior forward Mindaugas Kacinas, the South Carolina men's basketball team (3-0) posted a 76-61 victory over DePaul (1-2) in the opening round of the U.S. Virgin Islands Paradise Jam in St. Thomas on Friday night. Kacinas posted his first-career 20-point outing, behind a 10-of-15 effort from the free throw line and a 6-of-13 mark from the floor. The Gamecocks played solid defensively against the Blue Demons, holding DePaul to 36.5 percent from the floor, including 21.4 percent from 3-point range.

South Carolina jumped out to a 9-3 lead on a lay-in from junior guard Sindarius Thornwell and pushed the advantage to 16-9 on a two-handed dunk from classmate Duane Notice. Both teams struggled from the free throw line early, but De-Paul clawed back and tied the contest at 16 on a made 3-point bucket and a pair of jumpers in the lane from Rashaun Stim-

Kacinas carried the Gamecocks to halftime, scoring seven of the final 17 points, including five from the free throw line. Thornwell added four points during the final stretch and Notice beat the buzzer with a 3 from the corner to give Carolina a nine-point lead at the break, 37-28.

An off-balance tip-in and make from the foul line for Kacinas with 14:32 remaining in the contest saw the Gamecock lead grow to 15 at 49-37. The Blue Demons continued to chip away at the Carolina advantage, however, and pulled to within five on a pair of free throws from Myke Henry at the eight-minute mark.

Thornwell connected on a pair of makes from the line and senior forward Laimonas Chatkevicius and freshman guard PI Dozier connected on consecutive lay-ups to push the Gamecock lead back to 14 with 6:22 remaining. The Blue Demons would not get closer than 13 the rest of the way, and the Gamecocks secured the 76-61 win.

GAME 3



Official Basketball Box Score – Game Totals – Final Statistics **DePaul vs South Carolina** 11/20/15 7:10 p.m.AST at St. Thomas, U.S. Virgin Islands

DePaul 61 • 1-2

			Total	3-Ptr		Re	oour	ıds							
**	Player		FG-FGA	FG-FGA	FT-FTA	Off	Def	Tot	PF	TP	Α	TO	Blk	Stl	Min
03	STIMAGE, Rashaun	f	2-4	0-0	0-0	0	1	1	4	4	0	0	1	0	15
04	HENRY, Myke	f	2-6	0-1	2-2	3	2	5	4	6	0	4	1	1	20
02	HAMILTON IV, Tommy	с	1-6	0-2	1-4	1	5	6	0	3	0	2	0	0	23
05	GARRETT, Billy	g	2-6	0-2	7-7	0	2	2	3	11	4	2	0	0	29
11	CAIN, Eli	g	2-10	0-1	1-2	3	3	6	2	5	1	1	0	0	17
00	CURRINGTON, RJ		1-1	0-0	0-1	0	0	0	2	2	0	0	0	0	3
01	WOOD, Darrick		5-11	1-4	3-4	0	2	2	4	14	0	1	0	2	25
10	MOLINARI, David		0-0	0-0	0-0	0	0	0	0	0	0	0	0	0	1
12	PHILLIPS, Develle		0-0	0-0	0-2	0	0	0	0	0	0	0	0	0	2
13	DOLINS, Cory		0-0	0-0	0-0	0	0	0	0	0	0	0	0	0	1
15	SIMPSON, Aaron		2-6	2-4	0-0	1	2	3	1	6	4	2	0	0	24
23	GAZI, Erten		1-1	0-0	2-2	0	1	1	1	4	0	2	0	0	9
25	BARRY, Oumar		0-0	0-0	0-0	0	0	0	0	0	0	0	0	0	2
30	RYCKBOSCH, Peter		1-1	0-0	3-5	2	2	4	2	5	0	1	0	1	20
33	HANEL, Joe		0-0	0-0	1-2	0	0	0	4	1	0	0	0	0	9
	Team					0	3	3							1
	Totals		19-52	3-14	20-31	10	23	33	27	61	9	15	2	4	200

South Carolina 76 • 3-0

		· IULai	. J-FU			Juuii								
	Player	FG-FGA	FG-FGA	FT-FTA	Off	Def	Tot	PF	TP	Α	TO	Blk	Stl	Min
14	CHATKEVICIUS, L. f	3-11	0-1	1-2	3	2	5	3	7	0	1	1	0	23
24	CARRERA, Michael f	2-3	1-1	2-2	2	5	7	3	7	4	1	0	0	27
25	KACINAS, Mindaugas f	6-13	1-5	10-15	4	1	5	2	23	1	1	2	0	33
00	THORNWELL, Sindarius g	4-10	0-1	2-3	3	7	10	3	10	3	3	0	2	31
15	DOZIER, PJ g	3-6	0-0	1-2	1	1	2	2	7	0	2	0	2	14
01	STROMAN, Marcus	2-6	1-3	2-2	0	3	3	2	7	0	1	0	0	18
02	DOBY, Raymond	0-0	0-0	0-0	0	0	0	3	0	0	1	0	0	1
04	GREGORY, Jamall	0-0	0-0	0-0	0	0	0	0	0	0	0	0	0	1
10	NOTICE, Duane	3-8	2-2	3-4	1	1	2	2	11	3	1	0	1	23
20	MCKIE, Justin	0-0	0-0	0-0	0	1	1	0	0	0	0	0	0	8
23	COBB, Eric	0-0	0-0	0-0	0	3	3	3	0	0	0	0	0	11
30	SILVA, Chris	1-3	0-0	2-4	0	2	2	4	4	0	1	1	0	10
	Team				2	1	3							
	Totals	24-60	5-13	23-34	16	27	43	27	76	11	12	4	5	200

FG % 1st Half: 12-28 42.9% 2nd half: 12-32 37.5% Game: 24-60 40.0% 3FG % 1st Half: 3-7 42.9% 2nd half: 2-6 33.3% Game: 5-13 38.5% FT % 1st Half: 10-17 58.8% 2nd half: 13-17 76.5% Game: 23-34 67.6% Officials: Les Jones, Nathan Farrell, Justin Porterfield Technical fouls: DePaul-None. South Carolina-None.

Attendance: 2015 Paradise Jam Men's Basketball, Presented by Basketball Travelers

Score by periods	1st	2nd	Total
DePaul	28	33	61
South Carolina	37	39	76

Last FG - DPU 2nd-00:44, SC 2nd-04:07. Largest lead - DPU None, SC by 16 2nd-11:19. DPU led for 00:00. SC led for 38:50. Game was tied for 01:10

FG % 1st Half: 9-23 39.1% 2nd half: 10-29 34.5% Game: 19-52 36.5% 3FG % 1st Half: 2-9 22.2% 2nd half: 1-5 20.0% Game: 3-14 21.4% FT % 1st Half: 8-12 66.7% 2nd half: 12-19 63.2% Game: 20-31 6.4.5%

GAME 4 - CAROLINA 94, HOFSTRA 84 NOV. 22, 2015/ST. THOMAS, USVI

ST THOMAS, USVI - The South Carolina men's basketball team found itself in a shootout Sunday night, taking on a veteran Hofstra team in the semifinal of the Paradise Jam. The Pride came in fresh off an upset of Florida State and gave the Gamecocks all they could handle, but a season-best performance from the Garnet and Black offense would be too much to account for in a 94-84 win. Carolina (4-0) would see all five of its starters score 12 points or more, and the interior offense was a strong point all night long.

Despite the 10:30 p.m. local time tip, the offenses would be wide-awake early on. The Gamecocks enjoyed a 6-of-10 start overall from the field, but The Pride (3-1) countered with four 3s in the first five minutes to take a 14-13 lead into the first media timeout. A 13-2 run for Carolina in the ensuing four minutes of action would open the game up to 26-16. Facing a size disadvantage, Hofstra would settle for 3s but would not be able to maintain its hot start. A four-minute scoring drought starting from the 14:27 mark would help dig the early hole.

Hofstra would not go quietly, rediscovering its range to hang in down the stretch in the first half. Guard Juan'ya Green connected on five of his first six 3-point attempts and accounted for 19 of the team's first 32 points through the first 15 minutes of action. His fifth 3 brought the Gamecock lead down to six, 38-32. The lead would get all the way down to two, 41-39, but the Gamecocks scored the final five points of the half to take the 46-39 advantage into the break.

Mindaugas Kacinas would stay keyed in offensively, scoring 14 points in the first half to lead Carolina. Green would finish with 22 points for Hofstra. The Pride bombed in 18 3-point attempts in the first 20 minutes, hitting on eight. That long-distance commitment would hurt them inside, as the Gamecocks enjoyed a plus-10 rebounding margin and a 20-6 advantage in points in the paint.

During the halftime break, the lights in the UVI Sports & Fitness Center would malfunction due to a power surge, but the referees determined enough light was on the court to resume the game. Neither team would seem to mind, connecting on three shots apiece in the first three minutes of action. A pair of 3s from Ameen Tanksley would keep the first-half narrative alive for Hofstra. who attempted just five two-point field goals in the first eight minutes of the second half.

Hofstra would hit its sixth 3 of the first nine minutes of action to take just its second lead of the game at 65-64. The Pride would start 6-of-9, but a Duane Notice 3 would give Carolina the lead back. Despite the shower of 3s, Carolina weathered the storm with an efficient offense that saw contributions from all over the lineup. PJ Dozier would have his best game yet as a Gamecock, scoring seven of his season-best 12 points in the second half, including a perfect 3-3 from the field in the half. The freshman added nine rebounds as well

A 3 from Brian Bernardi cut Carolina's lead to 74-72 with seven minutes to play, but a 3 from Dozier and back-to-back scoring possessions from Chris Silva would help the Gamecocks extend back out to an 83-72 lead. It would ultimately be a 12-0 run for Carolina, as Hofstra would go 4:22 without a point to see its upset attempt wilt down the stretch. The Pride would kick up the pressure in the final two minutes of regulation, but a pair of dunks from Michael Carrera out of press-breaks would keep the game well out of reach.

GAME 4



Official Basketball Box Score -- Game Totals -- Final Statistics Hofstra vs South Carolina 11/22/15 10:30p.m.AST at St. Thomas, U.S. Virigin Islands

Hofstra 84 • 3-1

			Total	3-Ptr		Re	bour	ıds							
**	Player		FG-FGA	FG-FGA	FT-FTA	Off	Def	Tot	PF	TP	Α	TO	Blk	Stl	Min
02	TANKSLEY, Ameen	f	7-13	4-7	0-2	0	3	3	3	18	3	1	1	0	32
11	GUSTYS, Rokas	f	0-1	0-0	2-4	2	4	6	3	2	0	0	0	0	25
12	KOON, Denton	f	3-7	1-2	0-0	1	2	3	4	7	4	1	0	0	23
01	GREEN, Juan'ya	g	7-15	6-13	8-10	0	2	2	3	28	7	5	0	0	39
14	BERNARDI, Brian	g	5-7	4-6	0-0	0	2	2	0	14	1	2	0	0	35
00	NICHOLS, Malik		1-5	1-3	0-0	0	1	1	5	3	0	2	0	1	22
03	WRIGHT-FOREMAN, J.		2-3	0-1	0-0	0	2	2	1	4	0	0	1	0	9
04	BUIE, Desure		3-4	1-2	1-1	0	0	0	2	8	1	3	0	1	13
44	WALKER, Andre		0-0	0-0	0-0	0	0	0	0	0	0	0	0	0	2
	Team					3	1	4							
	Totals		28-55	17-34	11-17	6	17	23	21	84	16	14	2	2	200

FG % 1st Half: 13-30 43.3% 2nd half: 15-25 60.0% Game: 28-55 50.9% 3FG % 1st Half: 8-18 44.4% 2nd half: 9-16 56.3% Game: 17-34 50.0% FT % 1st Half: 5-10 50.0% 2nd half: 6-7 85.7% Game: 11-17 64.7%

South Carolina 94 • 4-0

**	Player		FG-FGA	FG-FGA	FT-FTA	Off	Def	Tot	PF	TP	Α	TO	Blk	Stl	Min
14	CHATKEVICIUS, L.	f	8-14	0-0	1-3	3	2	5	1	17	1	0	3	1	28
24	CARRERA, Michael	f	7-11	2-2	1-2	1	3	4	3	17	1	1	2	0	27
25	KACINAS, Mindaugas	f	9-10	0-1	0-1	2	3	5	3	18	1	2	0	1	31
00	THORNWELL, Sindarius	g	4-8	0-2	6-8	1	8	9	1	14	6	0	0	0	33
15	DOZIER, PJ	g	5-10	2-2	0-1	4	5	9	3	12	2	3	0	0	26
01	STROMAN, Marcus		0-1	0-0	0-0	1	0	1	4	0	2	0	0	1	15
10	NOTICE, Duane		2-7	1-2	2-2	1	0	1	0	7	3	0	0	1	25
23	COBB, Eric		1-2	0-0	0-0	0	0	0	1	2	0	0	0	0	4
30	SILVA, Chris		1-5	0-0	5-6	3	0	3	2	7	0	2	0	0	11
	Team					2	2	4				1			
	Totals		37-68	5-9	15-23	18	23	41	18	94	16	9	5	4	200
-	0. 1+ Unif- 10 20 47 40.	٦		20 (2.2	e c		7		40/						Sandhall

FF % 1st Half: 8-15 53.3% 2nd half: 3-4 75.0% Game: 5-9 55.6% FF % 1st Half: 8-15 53.3% 2nd half: 7-8 87.5% Game: 15-23 65.2%

Officials: Bryan Kersey, Justin Porterfield, Nathan Ferrell Technical fouls: Hofstra-None. South Carolina-None. Attendance: 1715 2015 Paradise Jam Men's Basketball Tournament. Presented by Basketball Travelers

1st 2nd Total Score by periods 39 45 **84** 46 48 **94**

Last FG - HOFSTRA 2nd-00:50, SC 2nd-00:38. Largest lead - HOFSTRA by 1 1st-16:18, SC by 14 2nd-03:38. HOFSTRA led for 00:36. SC led for 37:40. Game was tied for 01:44.

GAME 5 - CAROLINA 83, TULSA 75 NOV. 23, 2015/ST. THOMAS USVI

ST THOMAS, USVI - The South Carolina men's basketball team will be coming home with a new addition to the trophy case Tuesday, after winning the 2015 Paradise Jam in convincing fashion Monday with a 83-75 win over Tulsa (4-1). Five Gamecocks would reach double figures, and a fast start would play a big role in moving the team's record now to 5-0. Sindarius Thornwell was named the tournament's MVP, and Mindaugas Kacinas would join him as an All-Tournament honoree.

The offense showed no hangover from a semifinal game the night before that featured 178 combined points. The Gamecocks started the game out on a 12-2 run in the first three minutes of play, punctuated by a 3 from Sindarius Thornwell. Tulsa cut the lead to 12-8, but Carolina went off again with another 17-4 run from there to go up 29-12 through the first 12 minutes of the game. The fast start was thanks in part to an 11-of-16 start from the field for Carolina, including all four 3-point attempts.

A veteran Tulsa team would not panic, though, and were able to chip away and got the deficit back down to single digits by the halftime break, 38-29. The Gamecock defense forced eight turnovers in the period and held the Golden Hurricanes to 31 percent from the field (9-of-29). Mindaugas Kacinas and Michael Carrera each had six points and five rebounds, Laimonas Chatkevicius led the team with nine points.

The Gamecocks hit their first four shots coming out of the halftime break and extended the lead back up to 14, 48-34, just three minutes into the half. Tulsa came back strong with a 14-4 run in less than four minutes to set a more tense tone that would carry through the remainder of the game. Tulsa's Shaquille Harrison was the comeback catalyst, scoring 15 of his team-high 20 points in the second half, and the Hurricanes would keep hanging around down the final ten minutes of action. Carolina was able to push the lead back up to ten on three different occasions, but could never pull away like it had in the first half.

After a pair of free throws from Chatkevicius pushed the lead up to 76-66 with three minutes to go, Tulsa would make its final push. James Woodard converted a three-point play with 2:30 to go to make it 76-69, then hit a pair of free throws with 34 seconds to bring it to five, 80-75. That would ultimately be the Hurricane's final points, as the Gamecocks made 3-of-4 free throws after Tulsa fouls to stop the clock, leading to the 83-75 final.

GAME 5



Official Basketball Box Score -- Game Totals -- Final Statistics Tulsa vs South Carolina 11/23/15 10:00p.m.AST at St. Thomas, U.S. Virgin Islands

Rebounds

Tulsa 75 • 4-1

**	Player		FG-FGA	FG-FGA	FT-FTA	Off	Def	Tot	PF	TP	Α	TO	Blk	Stl	Min
01	SMITH, Rashad	f	3-5	1-1	0-1	2	2	4	2	7	1	3	0	0	20
40	WRIGHT, D'Andre	f	3-8	0-2	2-3	2	5	7	2	8	0	2	0	0	34
03	HARRISON, Shaquille	g	4-11	0-1	12-16	0	6	6	3	20	3	3	0	1	38
10	WOODARD, James	g	5-11	2-5	6-8	2	1	3	3	18	2	2	0	2	36
13	BROWN, Kajon	g	0-0	0-0	0-0	0	0	0	0	0	0	0	0	0	6
04	TAPLIN, Sterling		0-1	0-0	0-0	0	0	0	0	0	0	0	0	0	3
05	RAY, Rashad		0-2	0-1	0-0	0	1	1	1	0	0	0	0	1	9
11	BIRT, Pat		3-6	1-3	0-0	0	4	4	4	7	1	3	0	0	17
15	CURTIS, Marquel		4-8	1-3	2-2	1	2	3	5	11	2	2	0	0	33
44	SWANNEGAN, Brandon		2-2	0-0	0-1	0	2	2	5	4	0	0	0	0	4
	Team					1	0	1							
	Totals		24-54	5-16	22-31	8	23	31	25	75	9	15	0	4	200

Total 3-Ptr

FG % 1st Half: 9-29 31.0% 2nd half: 15-25 60.0% Game: 24-54 44.4% 3FG % 1st Half: 1-7 14.3% 2nd half: 4-9 44.4% Game: 5-16 31.3% FT % 1st Half: 10-14 71.4% 2nd half: 12-17 70.6% Game: 22-31 71.0%

Total 3-Ptr

South Carolina 83 • 5-0

**	Player		FG-FGA	FG-FGA	FT-FTA	Off	Def	Tot	PF	TP	Α	TO	Blk	Stl	Min
14	CHATKEVICIUS, L.	f	6-10	1-1	4-4	0	3	3	4	17	0	0	1	1	27
24	CARRERA, Michael	f	6-10	1-2	3-4	4	5	9	4	16	2	0	0	0	29
25	KACINAS, Mindaugas	f	4-6	1-2	2-4	1	7	8	2	11	2	0	0	1	32
00	THORNWELL, Sindarius	g	4-10	2-4	6-6	0	3	3	3	16	2	2	0	5	30
15	DOZIER, PJ	g	3-6	2-4	0-0	0	4	4	4	8	4	2	1	0	17
01	STROMAN, Marcus		1-1	0-0	0-0	0	2	2	1	2	1	3	0	0	19
10	NOTICE, Duane		2-7	0-1	7-10	0	0	0	0	11	1	1	0	0	29
20	MCKIE, Justin		0-0	0-0	0-0	0	0	0	0	0	0	0	0	0	2
23	COBB, Eric		1-2	0-0	0-0	0	3	3	4	2	0	2	0	0	9
30	SILVA, Chris		0-2	0-0	0-0	0	1	1	3	0	0	2	0	0	6
	Team					1	0	1				1			
	Totals		27-54	7-14	22-28	6	28	34	25	83	12	13	2	7	200

FG % 1st Half: 14-28 50.0% 2nd half: 13-26 50.0% Game: 27-54 50.0% FG % 1st Half: 5-9 55.6% 2nd half: 2-5 40.0% Game: 7-14 50.0% FT % 1st Half: 5-8 62.5% 2nd half: 17-20 85.0% Game: 22-28 78.6%

Officials: Bryan Kersey, Les Jones, Justin Porterfield Technical fouls: Tulsa-None. South Carolina-None.

Assertatives LAULZ 2015 U.S. Virgin Islands Paradise Jam Men's Basketball Championship Presented by Basketball Travelers CHAMPIONSHIP GAME Score by periods 1st 2nd Total 29 46 **75** 38 45 **83**

Last FG - TLS 2nd-00:50, SC 2nd-01:01. Largest lead - TLS None, SC by 17 1st-08:06. TLS led for 00:00. SC led for 39:27. Game was tied for 00:33.

GAME 6 - CAROLINA 92, LIPSCOMB 76 NOV. 27. 2015/COLONIAL LIFE ARENA

COLUMBIA, S.C. - South Carolina's men's basketball team would run its record to 6-0 Friday afternoon in its return to the Colonial Life Arena, pulling away from Lipscomb (3-5) by a score of 92-76. The Gamecocks could seemingly not miss from inside, and received double-digit scoring efforts from six different players.

Lipscomb entered the day with one of the most 3-point-reliant offenses in the country, and it would lean on that strength throughout the first half, ultimately making six in the first half. South Carolina would do what it does best too -- get the ball inside and take advantage of a deep post rotation. The Gamecocks would score 34 points in the paint in the first half, with Mindaugas Kacinas (nine points) and Laimonas Chatkevicius (six points) converting 7-of-8 field goal attempts combined.

The game would be tied at 19-all through the first eight minutes of action, but the Gamecocks were able to get some breathing room behind a 7-0 run in just 36 seconds. A technical foul on the Bisons would be sandwiched by a missed shot and a turnover to enable the run. Carolina would enjoy a two-possession lead for the final 11 minutes of the half, ending on a 6-0 run to take its largest lead of the day before halftime, 51-40.

With the two offenses making 50 percent of their field goals in the half, it would be Carolina's defense that would provide the difference. Turnovers forced by the backcourr players would lead to easy baskets in transition; four different Gamecock guards recorded two steals apiece in the first half and Lipscomb would ultimately turn the ball over 15 time in the 20-minute period. Those turnovers would directly lead to 16 points, 12 coming out of the fast break.

The Bisons made their first four field goals out of the intermission, and after a three-point play from Eli Pepper the visitors would cut the deficit to 62-57. The Gamecocks would hit the gas pedal again to keep a comfortable pace, taking a 9-0 run in the following three minutes to take their biggest lead so far. Lipscomb missed nine straight shots during Carolina's run, and finished the game 9-of-36 from the field after 4-of-4 start.

A pass-first mentality continued to serve the Gamecocks in the second half, the team recorded assists on nine of the first ten field goals made after a first half where 14 of 23 field goals came with assists as well. Carolina's lead would grow as large as 20 with five minutes to go, with a barrage from all over the court offensively. Six different players would score in double figures for the Gamecocks on the afternoon, led again by Chatkevicius (with 17). Lipscomb went scoreless for the final three minutes of regulation and finished the half shooting 32.5 percent compared to Carolina's 53.8.

GAME 6



Official Basketball Box Score – Game Totals – Final Statistics Lipscomb vs South Carolina 11/27/15 2 p.m. ET at Columbia, S.C. (Colonial Life Arena)

Lipscomb 76 • 3-5

			Total	3-Ptr		Rel	oour	ıds							
**	Player		FG-FGA	FG-FGA	FT-FTA	Off	Def	Tot	PF	TP	Α	TO	Blk	Stl	Min
22	PEPPER,ELI	f	3-4	0-0	1-3	1	4	5	4	7	3	2	0	0	19
33	WISHON, DAVID	c	1-1	0-0	0-0	0	0	0	4	2	0	1	1	2	14
02	WILLIAMS, JOSH	g	8-14	5-7	0-0	3	0	3	3	21	0	4	0	1	22
04	MORAN, NATHAN	g	4-11	2-8	2-2	0	3	3	2	12	8	4	0	1	26
12	HAMPTON,JC	g	0-7	0-4	1-3	1	1	2	1	1	4	4	0	1	29
01	MILLER,CAM		2-3	1-1	3-4	0	0	0	1	8	1	0	1	1	16
11	DUVALL,ASA		0-1	0-0	0-0	0	0	0	0	0	0	1	0	0	5
14	MATHEWS, GARRISON		3-11	3-7	0-0	0	1	1	1	9	1	0	0	2	20
21	SMITH, CHARLES		0-1	0-0	0-0	0	0	0	0	0	0	0	0	0	2
23	KORN, AARON		2-5	0-2	0-0	1	4	5	2	4	0	0	0	0	15
32	WISHON, BRETT		3-8	2-6	2-2	1	4	5	1	10	0	2	1	0	25
55	BRAMMEIER,GEORGE		1-2	0-0	0-0	0	1	1	5	2	1	0	0	0	7
Ξ	Team					3	1	4							
	Totals		27-68	13-35	9-14	10	19	29	24	76	18	18	3	8	200

FG % 1st Half: 14-28 50.0% 2nd half: 13-40 32.5% Game: 27-68 39.7% Deathal 76 % 1st Half: 6-11 54.5% 2nd half: 7-24 29.2% Game: 13-35 37.1% Rebound FT % 1st Half: 6-9 6.67% 2nd half: 3-5 60.0% Game: 9-14 64.3% 4.2

South Carolina 92 • 6-0

			IULai	J-FU		. nei	Juui	ius							
::	Player		FG-FGA	FG-FGA	FT-FTA	Off	Def	Tot	PF	TP	Α	TO	Blk	Stl	Min
14	CHATKEVICIUS, L.	f	7-7	0-0	3-3	1	2	3	3	17	1	2	1	1	24
24	CARRERA, Michael	f	4-6	2-3	3-3	1	3	4	4	13	1	3	1	3	21
25	KACINAS, Mindaugas	f	7-10	0-1	1-2	2	4	6	2	15	0	1	1	0	30
00	THORNWELL, Sindarius	g	0-5	0-3	2-4	0	5	5	2	2	6	4	0	2	30
15	DOZIER, PJ	g	5-11	1-3	0-2	2	4	6	2	11	5	4	1	2	23
02	DOBY, Raymond		0-1	0-0	0-0	0	1	1	0	0	0	0	0	0	2
04	GREGORY, Jamall		0-0	0-0	0-0	0	0	0	0	0	0	0	0	0	2
05	BLANTON, TeMarcus		0-0	0-0	0-0	0	0	0	1	0	0	1	0	0	5
10	NOTICE, Duane		5-16	2-6	4-5	2	3	5	2	16	5	0	1	3	24
20	MCKIE, Justin		3-6	0-3	0-0	0	1	1	2	6	5	0	0	1	19
23	COBB, Eric		0-0	0-0	0-0	0	1	1	0	0	0	0	0	0	2
30	SILVA, Chris		3-4	0-0	6-8	2	5	7	1	12	1	2	2	0	18
	Team					2	2	4							
	Totals		34-66	5-19	19-27	12	31	43	19	92	24	17	7	12	200

FG % 1st Half: 20-40 50.0% 2nd half: 14-26 53.8% Game: 34-66 51.5% Deads. 3FG % 1st Half: 3-12 25.0% 2nd half: 2-7 28.6% Game: 5-19 26.3% Reboum FT % 1st Half: 8-13 61.5% 2nd half: 11-14 78.6% Game: 19-27 70.4% 7,1

Officials: Lee Cassell, Tony Henderson, Glenn Tuitt Technical fouls: Lipscomb-WILLIAMS, JOSH. South Carolina-None. Attendance: 8793

Score by periods	1st	2nd	Total
Lipscomb	40	36	76
South Carolina	51	41	92

Last FG - LIP 2nd-02:57, SC 2nd-02:05. Largest lead - LIP by 3 1st-15:53, SC by 20 2nd-05:09. LIP led for 04:10. SC led for 34:22. Game was tied for 01:28. Points Paint T/O Chance Break Bench LIP 28 13 9 9 33 SC 54 18 13 16 34

Score tied - 2 times. Lead changed - 10 times.

GAME 7 - CAROLINA 76, WESTERN CAROLINA 53 NOV. 30, 2015/COLONIAL LIFE ARENA

COLUMBIA, S.C. - The South Carolina men's basketball team used a tough interior defense to locked down its most emphatic win of the 2015-16 season Monday night, beating Western Carolina (2-4) 76-53. Mindaugas Kacinas went for a double-double to help the Gamecocks move to 7-0 for the season despite a slow start, they are now one win off matching their best start in 12 years.

The Gamecocks committed six turnovers in just over a three-minute stretch to open the game, limiting them to just six points total through the first six minutes of the opening half. Three of Western Carolina's first four field goals made came from 3-point range, and the visitors took a 13-12 lead into the under-12 media timeout. Carolina would ultimately turn the ball over 14 times in the first half, but allowed WCU to score just six points off them.

Western Carolina would extend its lead out to five, 20-15, but the Gamecocks stole back some valuable momentum before the under-eight timeout thanks to a 3 from Michael Carrera and a lay-in from Eric Cobb to tie it back up at 20-all. In all, the Catamounts committed turnovers on four straight possessions after taking their five-point lead, letting the Gamecocks quickly tie the game back up.

That 5-0 spurt before the timeout would stretch way out to 19-0 over seven minutes, but it would be a slow build as the Gamecocks hit just 5-0-14 field goals in the run. Much of the damage would be done at the free throw line, where Carolina made seven. The Catamounts would miss seven straight field goal attempts and committed six turnovers before a 3 from Deriece Parks broke the ice. Carrera would be a bright spot offensively for Carolina, scoring all nine of his first-half points in this span.

The Gamecocks carried a 37-28 lead into halftime, holding Western Carolina to 29 percent from the floor. Most of the damage from the visitors would be from beyond the arc, as they would make six 3s. On two-point field goals alone, WCU made just 3-of-15 attempts in the first half.

In keeping with a blueprint that has worked throughout the first month of the season, a bruising interior defense coupled with an efficient offense through the paint would help South Carolina run away and hide from any threatening second-half runs by Western Carolina. The Gamecocks would commit just two turnovers through the first 15 minutes of the second half, while forcing seven from the opposition.

A big reason for the Gamecocks pulling away in the final 20 minutes would be their effectiveness in converting turnovers into points. Despite forcing 10 turnovers in the first half, Carolina scored just four points off the extra possessions. In the second half, 10 more turnovers from WCU would be used to score 14 points.

Offensively, seven different players would record a field goal in the second half. Kacinas paced the team with nine second-half points to finish with a game-high 20; the reigning SEC Player of the Week chipped in ten rebounds as well for his second double-double of the season. The team was able to work in all seven of its newcomers in the final five minutes, with Jamall Gregory recording his first points and John Ragin his first minutes as Gamecocks. The Catamounts would be held in check from inside the arc again in the second half, converting just 5-of-20 two-point attempts. Joining Kacinas in double figures for the night were Carrera (16) and Sindarius Thornwell (10).

GAME 7



Official Basketball Box Score -- Game Totals -- Final Statistics

Western Carolina vs South Carolina

11/30/15 7 p.m. ET at Columbia, S.C. (Colonial Life Arena)

Western Carolina 53 ● 2-4

		Total	3-Ptr		Rel	oour	ıds							
**	Player	FG-FGA	FG-FGA	FT-FTA	Off	Def	Tot	PF	TP	Α	TO	Blk	Stl	Min
04	Torrion Brummitt	3-10	1-2	0-0	1	5	6	4	7	0	6	1	0	28
23	Justin Browning	2-6	1-1	0-0	1	3	4	4	5	0	4	1	3	29
02	Mike Brown	2-12	2-5	4-4	3	4	7	2	10	2	4	1	4	29
03	Rhett Harrelson	5-13	4-10	0-0	0	3	3	1	14	2	1	0	0	30
11	Haboubacar Mutombo	0-2	0-1	0-0	0	0	0	1	0	2	0	0	0	15
01	Elijah Pughsley	2-8	1-5	0-0	1	3	4	4	5	4	2	0	1	16
05	Devin Peterson	0-0	0-0	0-0	0	1	1	0	0	1	1	0	0	11
12	Marc Gosselin	1-3	0-1	0-0	1	2	3	0	2	1	0	0	0	18
13	Deriece Parks	2-7	1-5	0-0	0	0	0	1	5	1	1	0	2	14
22	Jesse Deloach	0-2	0-0	0-0	2	1	3	0	0	0	0	0	0	5
24	Ashley Williams	2-4	1-2	0-0	1	1	2	0	5	0	1	0	0	5
	Team				2	1	3							
	Totals	19-67	11-32	4-4	12	24	36	17	53	13	20	3	10	200

FG % 1st Half: 9-31 29.0% 2nd half: 10-36 27.8% Game: 19-67 28.4% Dead 3FG % 1st Half: 6-16 37.5% 2nd half: 5-16 31.3% Game: 11-32 34.4% Rebout 17-% 1st Half: 4-4 100.0 2nd half: 0-0 0.0% Game: 4-4 100.0 1

South Carolina 76 • 7-0

		. 1000			. 1001	Jour	ius .							
**	Player	FG-FGA	FG-FGA	FT-FTA	Off	Def	Tot	PF	TP	Α	TO	Blk	Stl	Min
14	CHATKEVICIUS, L.	3-7	0-0	0-0	1	4	5	2	6	1	2	1	0	21
24	CARRERA, Michael	4-7	3-4	5-5	0	2	2	1	16	2	2	2	2	26
25	KACINAS, Mindaugas	8-11	2-2	2-2	5	6	11	1	20	0	0	0	1	26
00	THORNWELL, Sindarius	3-12	2-6	2-2	2	6	8	0	10	3	3	0	2	25
15	DOZIER, PJ		0-1	0-0	1	2	3	3	0	0	2	0	0	12
01	STROMAN, Marcus	0-2	0-0	1-2	0	3	3	0	1	3	3	1	4	21
02	DOBY, Raymond	0-0	0-0	0-0	0	0	0	0	0	0	0	1	0	4
04	GREGORY, Jamall	1-2	0-0	0-0	1	1	2	0	2	0	2	0	0	7
05	BLANTON, TeMarcus	0-2	0-0	0-0	0	0	0	0	0	1	0	0	1	7
10	NOTICE, Duane	3-6	1-4	0-0	0	0	0	2	7	0	2	0	0	12
20	MCKIE, Justin	0-3	0-1	1-2	0	0	0	1	1	4	0	0	0	10
21	RAGIN, John	0-1	0-0	0-0	0	1	1	0	0	0	0	0	0	2
23	COBB, Eric	2-4	0-0	0-2	1	0	1	0	4	0	1	0	0	10
30	SILVA, Chris	2-3	0-0	5-10	4	7	11	2	9	0	1	2	0	15
31	HOLLIMAN, Jarrell	0-0	0-0	0-0	0	0	0	0	0	0	1	0	0	2
	Team				2	2	4							
	Totals	26-63	8-18	16-25	17	34	51	12	76	14	19	7	10	200

FG % 1st Half: 12-28 42.9% 2nd half: 14-35 40.0% Game: 26-63 41.3% Deadba 3FG % 1st Half: 3-4 75.0% 2nd half: 51-4 35.7% Game: 8-18 44.4% Rebount FT % 1st Half: 10-15 66.7% Gohaff: 6-10 Gol/% Game: 16-25 64.0% \$.1

Officials: Pat Adams, Jamie Luckie, Roger Ayers Technical fouls: Western Carolina-None. South Carolina-None. Attendance: 8957

 Score by periods
 1st
 2nd
 Total

 Western Carolina
 28
 25
 53

 South Carolina
 37
 39
 76

ast FG - WCU 2nd-00:29, SC 2nd-03:59. argest lead - WCU by 5 1st-08:55, SC by 28 2nd-05:16. WCU led for 08:48. SC led for 28:00. Game, was tied for 03: SC 32 18 13 8

Score tied - 5 times.

Paint T/O Chance Break

GAME 8 - CAROLINA 81, USF 63 DEC 5, 2015/COLONIAL LIFE ARENA

COLUMBIA, S.C. - The South Carolina men's basketball program matched its best start in 12 years thanks to a dominant first-half effort Saturday afternoon against South Florida (2-7). The Gamecocks won 81-63 behind a season-high 19 points from Michael Carrera, surviving a bumpy second half to move to 8-0 this season.

Despite matching up with perhaps their most physical opponent of the season to date, the Gamecocks went to their bread and butter early, slashing to the basket to take a 16-2 lead just five minutes into the game, forcing a timeout. Of those 16 points, 12 would come in the paint and six came off the fast break. South Carolina shot 78 percent to USF's 14, and had a 7-1 advantage in rebounds leading up to the USF timeout.

Carolina would not relent after the timeout, extending the run all the way out to 24-2 before USF broke a seven-minute scoring drought with a basket at the 12:03 mark of the first half. The Bulls made a switch to a 2-3 zone defense and would find more success at slowing down the drives, but would not find as easy of a solution on offense and didn't reach double digits until the 8:45 mark.

On the back of an 8-0 run to end the first half, the Gamecocks went into the break with their largest lead of the afternoon at 53-22. Carolina would see three different players reach double figures in scoring, led by 13 from Sindarius Thornwell. As a team, the Garnet and Black shot 61 percent from the field (20-33) and scored 19 points off 12 USF turnovers.

The lead would expand to 36, 61-25, but the Bulls would respond with a 17-2 run over the next four minutes thanks to a 1-of-7 field goal slump from Carolina. The key for USF would be rebounding, as it enjoyed a 20-7 margin on the boards that allowed it to out-score Carolina by 13 points through the first 12 minutes of the second half.

The first-half domination by the Gamecocks would be too much to recover from for USF, despite a complete turnaround of fortunes. The Bulls could get no closer than 13, with the Gamecocks leaning on nine second-half points from Carrera to hold down the fort. The defense held USF without a field goal for the final 4:09 of the game to secure the team's fourth straight win by 15 points or more.

GAME 8



Official Basketball Box Score -- Game Totals -- Final Statistics
USF vs South Carolina
12/5/15 4 p.m. ET at Columbia. S.C. (Colonial Life Arena)

USF 63 • 2-7

		. I Ocai	310		100	Doui	ius							
**	Player	FG-FGA	FG-FGA	FT-FTA	Off	Def	Tot	PF	TP	Α	TO	Blk	Stl	Min
01	PERRY, Chris f	3-6	0-1	1-1	2	4	6	4	7	0	1	0	1	19
22	NUNEZ, Angel f	0-3	0-1	0-0	1	0	1	0	0	1	0	0	0	7
15	COUSINS, Jaleel c	5-11	0-0	3-7	8	5	13	4	13	1	3	3	3	27
00	MCMURRAY, Jahmal g	5-14	1-5	0-0	0	1	1	4	11	2	2	0	1	34
03	PETERS, Roddy g	2-7	0-0	3-6	0	6	6	2	7	0	7	0	0	26
05	MORILLO, Nehemias	4-16	1-7	4-4	2	3	5	1	13	2	3	0	1	31
13	BODWAY, Jake	0-1	0-1	0-0	0	0	0	0	0	0	0	0	0	7
33	GUERRERO, Ruben	4-8	0-0	1-2	5	5	10	3	9	2	0	1	1	24
35	ZEIGLER, Bo	1-2	0-0	0-0	1	1	2	2	2	1	2	0	1	19
42	SANTOS, Luis	0-0	0-0	1-2	1	0	1	0	1	0	0	2	0	6
	Team				0	1	1				1			
	Totals	24-68	2-15	13-22	20	26	46	20	63	9	19	6	8	200

FG % 1st Half: 10-31 32.3% 2nd half: 14-37 37.8% Game: 24-68 35.3% 3FG % 1st Half: 1-7 14.3% 2nd half: 1-8 12.5% Game: 2-15 13.3% FT % 1st Half: 1-4 25.0% 2nd half: 12-18 66.7% Game: 13-22 59.1%

Rebounds 6,1

South Carolina 81 • 8-0

**	Player		FG-FGA	FG-FGA	FT-FTA	Off	Def	Tot	PF	TP	Α	TO	Blk	Stl	Min
14	CHATKEVICIUS, L.	f	2-5	0-1	0-2	1	4	5	2	4	2	1	0	2	19
24	CARRERA, Michael	f	5-11	3-6	6-8	0	7	7	2	19	1	3	1	3	32
25	KACINAS, Mindaugas	f	4-4	0-0	0-1	2	1	3	2	8	1	2	0	1	28
00	THORNWELL, Sindarius	g	6-13	2-7	1-1	0	0	0	2	15	2	1	0	0	27
15	DOZIER, PJ	g	4-12	0-1	4-6	0	1	1	2	12	2	2	1	4	26
01	STROMAN, Marcus		1-1	0-0	0-0	1	2	3	0	2	3	1	1	0	10
05	BLANTON, TeMarcus		0-1	0-1	2-2	0	1	1	0	2	0	0	0	1	6
10	NOTICE, Duane		6-8	2-4	1-1	0	3	3	0	15	2	1	0	1	19
20	MCKIE, Justin		0-0	0-0	0-0	0	2	2	0	0	0	0	0	0	7
21	RAGIN, John		0-1	0-1	0-0	0	0	0	0	0	0	0	0	0	2
23	COBB, Eric		0-0	0-0	0-0	0	1	1	1	0	1	1	0	0	8
30	SILVA, Chris		1-5	0-0	2-4	2	2	4	4	4	0	0	3	0	16
	Team					0	2	2							
	Totals		29-61	7-21	16-25	6	26	32	15	81	14	12	6	12	200

FG % 1st Half: 20-33 60.6% 2nd half: 9-28 32.1% Game: 29-61 47.5% 3FG % 1st Half: 6-13 46.2% 2nd half: 1-8 12.5% Game: 7-21 33.3% FT % 1st Half: 7-11 63.6% 2nd half: 9-14 64.3% Game: 16-25 64.0%

64.0% 8,1

 Officials: Doug Shows, Anthrilo Petty, Joe DeRosa Technical fouls: USF-None. South Carolina-None.

 Attendance: 10721

 Score by periods
 1st
 2nd
 Total

 USF
 22
 41
 63

 South Carolina
 53
 28
 81

Last FG - USF 2nd-04:09, SC 2nd-02:31. Largest lead - USF None, SC by 36 2nd-17:45. USF led for 00:00. SC led for 39:46. Game was tied for 00:14.

GAME 9 - CAROLINA 79, DREXEL 54 DEC. 15, 2015/COLONIAL LIFE ARENA

COLUMBIA, S.C. - The South Carolina men's basketball team is 9-0 for the first time in 44 years, after a big second half carried it to a 79-54 win over Drexel (1-7) Tuesday night. Freshman PJ Dozier led the team with 16 points, and the team poured in 47 second-half points to put away a game that was tight throughout the first half.

The Gamecocks' 6-2 lead to start the game was soon slowed by fouls and turnovers, most notably two offensive fouls on Laimonas Chatkevicius in just three minutes of action. The Dragons took over a 9-6 lead after four minutes of action after using a 7-0 run in a span of just under two minutes and would carry the lead for the most of the next 10 minutes of play. The lead was helped in large part by a 3-of-3 start from 3-point range and a 50 percent field goal percentage in the first nine minutes of play.

Chris Silva helped keep the fans at Colonial Life Arena excited, first with a big block to deny a fast-break dunk, then later with a dunk of his own to cut the deficit to 17-15. Drexel would build its largest lead at 21-15, but Carolina earned the lead back down the stretch thanks to a lockdown at both ends of the court.

Immediately after going down by six, the Gamecocks went on an 11-0 run in the next three minutes to flip the scoreboard with a 26-21 advantage. It was punctuated by a 3-pointer from Chatkevicius, forcing Drexel into a timeout with 5:18 to go. For those remaining five minutes, the two teams combined for just a 3-of-13 effort from the floor and the Gamecocks were able to hold on for a 32-28 lead at halftime.

After a 6-of-12 start from the field, Drexel converted just 3-of-14 (21 percent) the rest of the way but still hit four 3s to keep within striking distance. Most of Carolina's damage would be done at the line, the Gamecocks attempted just two fewer free throws than field goals in the first half, thanks in large part to 14 fouls called on the Dragons. PJ Dozier alone would convert 9-of-13 at the charity stripe to lead the team in scoring at 13.

The Gamecocks scored nine points in the final 5:18 of the 1st half, but needed just the first 63 seconds of the second half to score another nine and take control of the game. Extra passes on the team's first two possessions led to wide-open 3s from Mindaugas Kacinas and Sindarius Thornwell, and Dozier converted a three-point play on the very next possession to force a timeout.

Faced with its largest deficit of the game at 43-28, Drexel continued a cold streak that plagued it in in the final 10 minutes of the first half. The visitors went without a made field goal for the first five minutes of the second half, missing on its first 10 attempts and also coming up empty on three free throw tries.

The Dragons would get on the board with a basket at the 14:40 mark, but foul trouble up and down the lineup kept them from from putting out a consistent rotation on the floor. Despite facing a Drexel full-court press for most of the half, the Gamecocks seemed to be unfazed and passed their way to a number of easy transition baskets and soon found themselves ahead by 20, 61-41, with eight minutes still to play.

The lead would peak at 25 on the game's final basket, a TeMarcus Blanton 3-pointer. All told, the Gamecocks shot 67 percent in the second half and spread the wealth on offense. Seven different players would score five points or more, led by six apiece from Blanton, Chatkevicius and Thornwell.

GAME 9



Official Basketball Box Score -- Game Totals -- Final Statistics

Drexel vs South Carolina

12/15/15 7 p.m. ET at Columbia, S.C. (Colonial Life Arena)

Drexel 54 • 1-7

			Total	3-Ptr		Ret	our	ıds							
**	Player		FG-FGA	FG-FGA	FT-FTA	Off	Def	Tot	PF	TP	Α	TO	Blk	Stl	Min
24	Williams, Rodney	f	0-0	0-0	0-0	0	0	0	0	0	0	0	0	0	3
32	Abif, Kazembe	f	4-7	1-1	0-0	1	3	4	2	9	0	1	1	0	23
11	Allen, Tavon	g	6-18	2-7	4-7	0	1	1	4	18	4	5	0	0	38
12	Allen, Terrell	g	2-3	0-0	0-0	0	1	1	5	4	3	3	0	0	19
13	London, Rashann	g	1-4	1-3	1-2	0	0	0	3	4	1	1	0	1	28
02	Mojica, Sammy		5-12	3-6	0-0	0	2	2	1	13	2	2	0	1	34
05	Williams, Austin		0-3	0-0	1-2	2	4	6	5	1	0	1	0	0	11
15	Bah, Mohamed		1-3	0-0	2-6	1	2	3	3	4	0	0	1	0	16
35	Cartwright, Andrew		0-0	0-0	0-0	0	0	0	0	0	0	0	0	0	3
55	Myles, Tyshawn		0-5	0-0	1-2	1	2	3	5	1	1	0	0	1	25
	Team					1	1	2							
	Totals		19-55	7-17	9-19	6	16	22	28	54	11	13	2	3	200
3FC	G % 1st Half: 9-26 34.6% G % 1st Half: 4-8 50.0% T % 1st Half: 6-10 60.0%	2nd	half: 3	1-29 34.5 1-9 33.3 1-9 33.3	3% Gan		9-55 7-17 9-19	41	.5% .2% .4%						Deadball ebounds 7,2

South Carolina 79 • 9-0

30	utii Caroiiila /9 • 9-0														
			Total	3-Ptr		Re	bour	ıds							
**	Player		FG-FGA	FG-FGA	FT-FTA	Off	Def	Tot	PF	TP	Α	TO	Blk	Stl	Min
14	CHATKEVICIUS, L.	f	4-5	1-2	0-1	1	2	3	3	9	1	3	3	0	21
24	CARRERA, Michael	f	4-6	0-0	2-3	0	3	3	4	10	0	0	2	1	19
25	KACINAS, Mindaugas	f	2-2	1-1	0-1	0	2	2	3	5	0	1	0	0	11
00	THORNWELL, Sindarius	g	4-8	2-3	3-4	1	3	4	1	13	5	1	0	1	28
15	DOZIER, PJ	g	3-6	0-0	10-16	0	4	4	0	16	3	1	0	0	24
01	STROMAN, Marcus		0-1	0-0	2-4	1	4	5	1	2	2	2	1	0	16
02	DOBY, Raymond		0-0	0-0	0-0	0	0	0	0	0	0	1	0	0	3
04	GREGORY, Jamall		0-0	0-0	1-2	0	0	0	0	1	1	0	0	1	3
05	BLANTON, TeMarcus		2-2	2-2	0-0	0	1	1	0	6	0	0	0	0	3
10	NOTICE, Duane		2-6	0-3	1-2	1	1	2	0	5	0	2	0	1	19
20	MCKIE, Justin		1-4	0-1	1-2	1	0	1	2	3	1	0	0	0	11
23	COBB, Eric		0-1	0-0	0-0	0	4	4	2	0	0	1	1	0	12
30	SILVA, Chris		3-5	0-0	3-4	2	5	7	3	9	1	3	2	2	30
	Team					1	4	5							
	Totals		25-46	6-12	23-39	8	33	41	19	79	14	15	9	6	200

FG % 1st Half: 9-22 40.9% 2nd half: 16-24 66.7% Game: 25-46 54.3% 3FG % 1st Half: 1-5 20.0% 2nd half: 5-7 71.4% Game: 6-12 50.0% FT % 1st Half: 13-20 65.0% 2nd half: 10-19 52.6% Game: 23-39 59.0%

Officials: Lee Cassell, Jamie Luckie, James Breeding Technical fouls: Drexel-None. South Carolina-None. Attendance: 8481

Score by periods	1st	2nd	Total
Drexel	28	26	54
South Carolina	32	47	79

Last FG - DREXEL 2nd-01:03, SC 2nd-00:32. Largest lead - DREXEL by 6 1st-08:23, SC by 25 2nd-00:32. DREXEL led for 10:09, SC led for 29:33. Game was tied for 00:18.

GAME 10 - CAROLINA 65, CLEMSON 59 DEC. 18, 2015/GREENVILLE, S.C.

GREENVILLE, S.C. - It was a game fitting of a historic rivalry, as the Gamecock men's basketball team held off Clemson (7-4) Friday night in their first true road game of the season, 65-59. The win helped Carolina improve to 10-0, its best start since 1933-34, but it would take all 40 minutes for it to be decided.

Early nerves would lead to a slow start for the rivals, a Clemson 6-0 run helped it take a 10-7 lead six minutes in, with the Gamecocks struggling from the field with a 3-of-11 start.

Carolina got its first two-possession lead on the back of a personal 5-0 run by Mindaugas Kacinas, helping plant the seed for what would become a momentum-changing stretch for the visitors. He broke a 14-all tie with a three-point play, then following with a layup on the next possession to make it a 19-14 game with nine minutes to play in the half after the Tigers had gone up 13-9 just three minutes earlier.

A pair of 3-pointer from Michael Carrera extended the total run out to 16-1, forced a Clemson timeout and got the Gamecock-laden crowd at Bon Secours Wellness Arena in an uproar. In total, the Gamecocks would stretch the run out to 24-1 behind eight-straight made field goals, which compounded the Tiger's drought of 12-straight misses.

The highlight of the run would undoubtedly be Sindarius Thornwell's three-point play off a dunk that shook loose the dust from the arena's rafters. The run would last over eight minutes in total and helped Carolina take a 41-25 lead at halftime.

Clemson would hit just 5-of-18 two-point field goals and were out-scored 18-6 in the paint for the half, and the Gamecocks also enjoyed a ten-rebound advantage through the first 20 minutes. Eric Cobb would play big minutes off the bench with Carrera and Chris Silva in foul trouble early; the freshman led the team with four rebounds in the half.

The Tigers came out with comeback on their mind in the second half, and used a 7-0 run to cut into single digits before a 3-pointer from Duane Notice put the score at 48-36 at the first media timeout. Notice's 3s would be key for helping Carolina overcome a Clemson zone that was successfully stagnating the offense for the majority of the second half.

Despite relying heavily on 3-pointers to try and cut into the deficit, it would actually be Clemson's post scorers that made the difference as it continued to claw back into the game. Through the first 14 minutes of the second half, Clemson hit 6-of-8 two-pointers compared to just 4-of-11 on 3s. Baskets on four-straight possessions would get the Tigers within four, 57-53, with six minutes still to play.

Kacinas would snap a three-minute scoring drought for Carolina on a high-low pass from Laimonas Chatkevicius into the heart of the Clemson 2-3 zone, sending the Gamecocks into the final media timeout with a 59-55 lead. That would score held tight for over four minutes, with Carolina still vexed by Clemson's zone, and the Tigers unable to score against the Gamecock's physical man-to-man.

Coming down to the final 90 seconds of regulation, it would be the free throw line that the rivalry game would be decided. Each side missed the front end of a 1-and-1 at the line, but a turnover off an errant pass forced Clemson to foul and put Carrera at line to try and add critical points to the tenuous lead.

The senior swished both attempts, bringing an end to 4:04 minutes without a point from either team and gave Carolina a 61-55 lead with 22 seconds to play. A forced-up 3 by the Tigers would be rebounded by PJ Dozier, who added two more free throws and iced away the game.

GAME 10



Official Basketball Box Score -- Game Totals -- Final Statistics South Carolina vs Clemson 12/18/15 7:00 PM at Greenville, SC (BSW Arena)

T-1-1 2 Dt-

South Carolina 65 • 10-0

			lotai	3°P(F		Kei	oour	ias .							
**	Player		FG-FGA	FG-FGA	FT-FTA	Off	Def	Tot	PF	TP	Α	TO	Blk	Stl	Min
14	CHATKEVICIUS, L.	f	1-2	0-0	2-3	0	2	2	3	4	2	4	1	0	20
24	CARRERA, Michael	f	5-9	2-3	2-2	4	2	6	3	14	1	1	1	0	27
25	KACINAS, Mindaugas	f	4-10	1-2	1-1	0	4	4	1	10	2	0	0	0	37
00	THORNWELL, Sindarius	g	2-10	1-6	3-3	3	6	9	2	8	3	2	1	0	31
15	DOZIER, PJ	g	5-8	1-1	2-3	1	5	6	2	13	1	2	0	1	27
01	STROMAN, Marcus		0-1	0-0	0-0	0	1	1	0	0	2	0	0	1	10
10	NOTICE, Duane		3-10	3-7	1-2	0	2	2	1	10	1	1	0	0	23
20	MCKIE, Justin		1-1	0-0	0-0	1	0	1	0	2	0	1	0	0	8
23	COBB, Eric		2-2	0-0	0-0	2	3	5	2	4	0	1	0	0	11
30	SILVA, Chris		0-0	0-0	0-0	0	1	1	2	0	0	2	0	1	6
	Team					3	2	5				2			
	Totals		23-53	8-19	11-14	14	28	42	16	65	12	16	3	3	200

FG % 1st Half: 15-27 55.6% 2nd half: 8-26 30.8% Game: 23-53 43.4% Dead FG % 1st Half: 6-10 60.0% 2nd half: 2-9 22.2% Game: 8-19 42.1% Rebou

Clemson 59 • 7-4

			Total	3-Ptr		Rel	oour	ıds							
**	Player		FG-FGA	FG-FGA	FT-FTA	Off	Def	Tot	PF	TP	Α	TO	Blk	Stl	Min
05	BLOSSOMGAME, Jaron	f	7-14	0-0	3-4	6	5	11	3	17	0	1	2	1	33
15	GRANTHAM, Donte	f	6-14	4-9	0-0	1	5	6	3	16	3	1	1	0	33
50	DJITTE, Sidy	С	1-1	0-0	2-3	2	1	3	3	4	0	0	0	1	11
12	HOLMES, Avry	g	2-7	0-3	0-0	1	2	3	4	4	2	5	0	0	28
20	ROPER, Jordan	g	4-14	2-8	0-0	0	0	0	2	10	5	3	0	0	37
10	DeVOE, Gabe		2-7	2-5	0-0	1	0	1	1	6	0	0	0	0	19
11	HUDSON, Ty		0-0	0-0	0-1	0	0	0	1	0	0	0	0	0	8
33	SMITH, Josh		0-3	0-1	0-0	3	2	5	0	0	0	0	0	0	6
35	NNOKO, Landry		1-3	0-0	0-1	1	2	3	3	2	1	0	5	0	25
	Team					0	2	2							
	Totals		23-63	8-26	5-9	15	19	34	20	59	11	10	8	2	200

FG % 1st Half: 9-31 29.0% 2nd half: 14-32 43.8% Game: 23-63 36.5% Deadout 73FG % 1st Half: 4-13 30.8% 2nd half: 4-13 30.8% Game: 8-26 30.8% Reboun FT % 1st Half: 3-6 50.0% 2nd half: 2-3 66.7% Game: 5-9 55.6% 1

Officials: Michael Stephens, Patrick Adams, Alfred Smith Technical fouls: South Carolina-None. Clemson-None. Attendance: 14446

Score by periods	1st	2nd	Total
South Carolina	41	24	65
Clemson	25	34	59
Last FG - SC 2nd-00:07, CU 2nd-00 Largest lead - SC by 20 1st-02:47, SC led for 31:55. CU led for 04:00.	CU by		

GAME 11 - CAROLINA 75, ST. JOHN'S 61 DEC. 22, 2015/UNCASVILLE, CONN.

UNCASVILLE, CT. - The South Carolina Gamecock men's basketball team ran its season record to 11-0 Tuesday night, defeating St. John's 75-61. The game was played at Mohegan Sun Arena as part of the Naismith Memorial Basketball Hall of Fame Shootout. Led by a season-best performance from Duane Notice, the Gamecocks overcame an early deficit to earn their first win ever against the Red Storm (7-6).

St. John's would shoot its way out to an early lead, and held it for most of the first ten minutes of the game. The early advantage would grow to six, 13-7, before the Gamecocks clicked into tempo on offense. A 5-of-7 stretch from the 13:44 mark until 9:25 would turn that six-point deficit into Carolina's first lead of the day, 20-18. Duane Notice accounted for seven of the team's first 16 points and finished with 14 in the first half on a perfect 5-of-5 performance from the floor.

Carolina's defense would also find its feet for a key stretch, holding St. John's without a made basket for 6:28, allowing the Gamecocks to reel off a 15-1 run and take their biggest lead so far at 31-19. The Johnnies came off the mat for six-straight baskets following the cold spell and got into single digits before the buzzer at 40-34. Despite a 3-of-10 success rate from 3-point range, St. John's more than made up for it with an 11-of-16 clip from inside.

The hot streak to end the first half would not carry over for the Red Storm, as a pair of early turnovers pushed Carolina's lead back into the double digits and forced a timeout just a minute into the half. The lead would get no closer than eight points for the Gamecocks, who slowly would pull permanently into a double-digit lead for the final nine minutes of the game.

Michael Carrera would lead the way down the stretch, scoring eight points with seven rebounds in his 15 minutes of action in the second half. Laimonas Charkevicius added seven second-half points to push him into double figures for the game, his first game with 10 or more points since Nov. 27 against Lipscomb. Behind 14 second-half turnovers forced and 20 points in the paint, South Carolina would push the lead up to 18 before settling on the final margin.

GAME 11



Official Basketball Box Score -- Game Totals -- Final Statistics South Carolina vs St. John's 12/22/15 9:05 pm at Mohegan Sun Arena, Uncasville, CT

South Carolina 75 • 11-0

			local	3-PU		. Ke	Dour	ius .							
##	Player		FG-FGA	FG-FGA	FT-FTA	Off	Def	Tot	PF	TP	Α	T0	Blk	Stl	Min
14	CHATKEVICIUS, L.	f	5-8	1-1	0-0	2	3	5	4	11	1	5	0	2	20
24	CARRERA, Michael	f	6-10	3-4	1-1	3	9	12	4	16	3	2	0	1	30
25	KACINAS, Mindaugas	f	3-7	0-2	0-2	2	2	4	1	6	2	1	0	1	33
00	THORNWELL, Sindarius	g	2-5	1-3	5-6	1	3	4	2	10	3	2	0	0	32
15	DOZIER, PJ	g	3-11	0-1	0-0	0	3	3	2	6	1	3	1	2	24
01	STROMAN, Marcus		0-2	0-0	2-2	1	0	1	2	2	2	1	0	1	16
10	NOTICE, Duane		7-10	2-2	4-5	0	0	0	2	20	1	2	0	2	28
20	MCKIE, Justin		0-0	0-0	0-0	0	0	0	1	0	1	0	0	0	1
23	COBB, Eric		0-0	0-0	0-0	1	2	3	2	0	0	1	0	0	6
30	SILVA, Chris		1-4	0-0	2-3	2	3	5	3	4	0	0	0	0	10
	Team					2	4	6							
	Totals		27-57	7-13	14-19	14	29	43	23	75	14	17	1	9	200

FG % 1st Half: 15-31 48.4% 2nd half: 12-26 46.2% Game: 27-57 47.4% Deadball 3FG % 1st Half: 5-9 55.6% 2nd half: 24 50.0% Game: 7-13 53.8% Rébounds FT % 1st Half: 5-9 55.6% 2nd half: 9-19 0.0% Game: 14-19 73.7% 2

St. John's 61 • 7-6

			Total	3-Ptr		. Re	bour	ıds į							
	# Player		FG-FGA	FG-FGA	FT-FTA	Off	Def	Tot	PF	TP	Α	T0	Blk	Stl	Min
0	JONES, Christ	ian f	5-6	0-0	0-2	1	3	4	2	10	2	0	1	1	31
3	55 SIMA, Yankub	a c	3-4	0-0	1-3	2	2	4	4	7	2	0	3	0	27
0	4 MUSSINI, Fed	erico g	5-14	0-7	2-2	0	3	3	0	12	3	5	0	2	36
0	5 JOHNSON, Du	rand g	6-12	3-7	1-3	1	4	5	2	16	1	1	0	0	33
2	4 MVOUIKA, Ro	n g	1-4	1-3	2-4	0	4	4	3	5	1	2	0	1	22
0	o ELLISON, Mal	k	0-6	0-2	3-6	0	0	0	3	3	2	1	0	0	22
0	1 ALIBEGOVIC,	Amar	2-2	1-1	0-0	0	1	1	2	5	0	3	0	0	9
1	14 YAKWE, Kassi	oum	0-1	0-0	3-7	1	2	3	3	3	0	2	1	2	20
	Team					1	1	2							
	Totals		22-49	5-20	12-27	6	20	26	19	61	11	14	5	6	200

FG % 1st Half: 14-26 53.8% 2nd half: 8-23 34.8% Game: 22-49 44.9% 3FG % 1st Half: 3-10 30.0% 2nd half: 2-10 20.0% Game: 5-20 25.0% FT % 1st Half: 3-10 30.0% 2nd half: 9-17 52.9% Game: 12-27 44.4%

Officials: Mike Stephens (R), Mike Nance, Joe Lindsay Technical fouls: South Carolina-None. St. John's-None. Attendance: 2355

Score by periods	1st	2nd	Total
South Carolina	40	35	75
St. John's	34	27	61

Last FG - SC 2nd-02:53, SJU 2nd-03:53. Largest lead - SC by 18 2nd-06:17, SJU by 6 1st-13:56. SC led for 29:05. SJU led for 07:18. Game was tied for 03:17. Points Paint T/O Chance Break Bench SC 36 13 14 2 26 SJU 20 19 9 2 11

> Score tied - 4 times. Lead changed - 1 time.

GAME 12 - CAROLINA 78, FRANCIS MARION 56 DEC. 30, 2015/COLONIAL LIFE ARENA

COLUMBIA, S.C. - The South Carolina men's basketball team took the court at Colonial Life Arena for the first time in over two weeks, hosting Francis Marion Wednesday night. The Gamecocks shook off some early rust and ran off to a 78-56 win against the Patriots. Chris Silva led the team with a season-high 13 points and all 15 members of the team would see action in the win. It is Carolina's 12th-straight win, matching its longest win streak since the 1996-97 campaign.

Carolina connected on just one of its first six shots from the floor, but both teams would struggle offensively in the opening eight minutes of action. A 3-pointer from Francis Marion cut South Carolina's lead to just three 12-9, at the 11:15 mark of the first half, but the visitors missed their next seven field goal attempts. The Gamecocks would heat up down the home stretch of the half, scoring 21 of their 38 total points in the final 6:18, shooting 7-of-9 as a team in that span.

Chris Silva and Duane Notice scored 10 points apiece to lead the team, with Silva providing a pair of highlight-reel slam dunks in the process. Eight different players scored for the Gamecocks in the first half. The Patriots finished just 6-of-30 from the field in the half, but were able to force South Carolina into 10 turnovers and recorded seven offensive rebounds to counter a slow half offensively.

The home side pushed the lead up to 25 early on in the second half, 53-28, and held on to a 20-point advantage for the remainder of the game. The lead would allow head coach Frank Martin to look to his talented reserves to get some valuable playing time. Ten players would come off the bench for the team and nine of them scored at least two points. Despite relying almost exclusively on its freshmen, the South Carolina offense put up 40 points in the second half to seal the big win.

GAME 12



Official Basketball Box Score -- Game Totals -- Final Statistics Francis Marion vs South Carolina 12/30/15 7 p.m. ET at Columbia, S.C. (Colonial Life Arena)

Francis Marion 56 • 7-4

		· I Otal			. 1461	Jour	ius							
**	Player	FG-FGA	FG-FGA	FT-FTA	Off	Def	Tot	PF	TP	Α	TO	Blk	Stl	Min
20	PARKER, Brandon f	0-1	0-0	0-0	0	0	0	1	0	0	0	0	1	9
22	ALEXANDER, Judah f	2-8	0-0	2-7	6	3	9	4	6	1	2	2	1	33
34	BRYANT, Alex f	0-1	0-0	0-0	0	1	1	3	0	0	2	1	0	10
02	BROWNING, Detrek g	6-14	2-7	0-2	3	5	8	3	14	2	4	0	1	35
31	TALKO, Nick q	2-5	0-2	0-0	0	8	8	1	4	1	3	1	1	24
03	DAVIS JR., Mike	5-13	4-10	3-5	0	1	1	5	17	0	2	0	2	23
05	FENNER, Alante	2-9	0-3	9-10	1	3	4	4	13	1	5	0	1	22
21	NNAJI, Samson	0-0	0-0	0-0	0	0	0	1	0	0	0	0	0	2
24	JEROME, David	0-0	0-0	0-1	3	1	4	5	0	0	1	0	2	14
32	HARRIS, Mykel	1-8	0-1	0-0	2	1	3	1	2	0	2	0	0	17
40	JACKSON, Kenneth	0-1	0-0	0-0	1	1	2	1	0	2	0	0	1	11
	Team				1	1	2				1			
	Totals	18-60	6-23	14-25	17	25	42	29	56	7	22	4	10	200

South Carolina 78 • 12-0

			Total	3-Ptr		Rel	ooun	ıds							
**	Player		FG-FGA	FG-FGA	FT-FTA	Off	Def	Tot	PF	TP	Α	TO	Blk	Stl	Min
14	CHATKEVICIUS, L.	f	0-1	0-0	0-0	1	2	3	0	0	1	1	1	0	11
24	CARRERA, Michael	f	2-8	1-5	0-0	0	2	2	2	5	2	3	0	1	16
25	KACINAS, Mindaugas	f	5-8	1-1	1-2	0	5	5	2	12	0	2	1	0	24
00	THORNWELL, Sindarius	g	2-5	1-4	2-2	1	2	3	2	7	4	2	0	2	22
15	DOZIER, PJ	g	3-8	0-4	0-0	0	1	1	3	6	1	2	1	5	22
01	STROMAN, Marcus		0-0	0-0	2-2	0	2	2	0	2	0	2	0	0	12
02	DOBY, Raymond		2-5	0-0	4-8	3	1	4	0	8	0	0	0	0	7
04	GREGORY, Jamall		2-6	1-4	1-2	1	2	3	1	6	3	0	0	1	14
05	BLANTON, TeMarcus		0-2	0-1	2-2	2	1	3	1	2	0	0	0	0	6
10	NOTICE, Duane		3-9	3-7	1-2	0	0	0	1	10	1	0	0	2	18
20	MCKIE, Justin		1-3	1-1	0-0	0	2	2	1	3	1	0	1	0	9
21	RAGIN, John		1-1	0-0	0-0	0	0	0	0	2	0	0	0	0	2
23	COBB, Eric		1-1	0-0	0-7	4	3	7	0	2	2	2	1	0	16
30	SILVA, Chris		5-7	0-0	3-3	3	3	6	5	13	1	2	3	2	19
31	HOLLIMAN, Jarrell		0-0	0-0	0-0	0	0	0	0	0	0	0	0	0	2
	Team					3	3	6							
	Totals		27-64	8-27	16-30	18	29	47	18	78	16	16	8	13	200

FG % 1st Half: 14-28 50.0% 2nd half: 13-36 36.1% Game: 27-64 42.2% 3FG % 1st Half: 3-14 21.4% 2nd half: 5-13 38.5% Game: 8-27 29.6% FT % 1st Half: 7-14 50.0% 2nd half: 9-16 56.3% Game: 16-30 53.3%

Officials: Joe Lindsay, Olanis Poole, Lamar Simpson Technical fouls: Francis Marion-None. South Carolina-None. Attendance: 10401

Score by periods	1st	2nd	Total
Francis Marion	20	36	56
South Carolina	38	40	78

GAME 13 - CAROLINA 86, MEMPHIS 76 JAN. 2. 2016/COLONIAL LIFE ARENA

COLUMBIA, S.C. - The #24/20 South Carolina Gamecocks earned another signature win Saturday night, opening 2016 with a thrilling 86-76 win over Memphis (9-4). Sindarius Thornwell scored a season-high 18 points and Michael Carrera went for his second double-double in the last three games to lead Carolina to 13-0, its longest win streak since 1969-70. In a game that featured 17 ties and 13 different lead changes, senior leadership and depth proved to be the difference for the home side.

The game was emotionally charged from the first minute of action, but it translated into a reckless game that effected both teams. Nine combined fouls were called in the first three minutes of the game, putting a pair of starters on the bench for the Gamecocks with PJ Dozier and Laimonas Chatkevicius. Carolina would hold an early 9-7 lead thanks to a Chris Silva three-point play, but Memphis would soon answer back.

A 7-0 run from the visitors staked them to their largest lead of the night at 14-9 with 13:48 to play. A Duane Notice 3-pointer would soon tie the game back up at 16-all, but Carolina missed some extra opportunities to take a firm advantage and the lead bounced back and forth for the final ten minutes of the half. A 9-0 run for the Gamecocks in the final four minutes would push their lead as high as six, 39-33, but the Tigers tied it up for halftime on a last-second 3 from Ricky Tarrant.

Neither side was able to adjust to the physicality during the run of play, leading to a carousel of shooters at the free throw line all night. In total, the two teams combined for 68 fouls and 99 free throws in the game. Michael Carrera led the team through the first 20 minutes with 12 points and five rebounds, highlighted by a pair of 3s to fire up an already-stoked crowd of 13,035 at Colonial Life Arena. As a team, though, South Carolina shot just 33 percent from the floor.

The offenses remained chilly from the floor as the second half got underway, but Memphis would warm up just enough to grab an early 50-46 lead. The Gamecocks started just 3-of-15 from the floor through the first eight minutes, compounded by four missed free throws in that same stretch. Carolina was able to tie up the game back up, and would take a 61-59 lead after a pair of free throws by Notice, but neither team would enjoy much of any breathing room as the half wore on.

Memphis' offense would not extend past the free throw line for most of the final 20 minutes, as it shot just 23 percent from the floor in the second half but did make 16-of-19 at the line. The Tigers went over nine minutes without a field goal until a goaltending call gave them a make with 5:35 to go. By then, though, Carolina had built up a two-possession lead at 70-63 and started to wear into the opposition's depth with fouls.

In all, five Tigers would foul out and the Gamecocks were able to salt away the game with free throws. A pair of made attempts by Duane Notice with 11 seconds to play gave the Garnet and Black its largest lead of the game, the final margin of 86-76, and also set a new program record for both free throws made and attempted, with 46 and 63, respectively. The win closes out the team's first undefeated non-conference schedule since the 1933-34 team.

GAME 13



Official Basketball Box Score -- Game Totals -- Final Statistics Memphis vs South Carolina 1/2/16 6 p.m. ET at Columbia, S.C. (Colonial Life Arena)

Memphis 76 • 9-4

	•	Tota	3-Ptr		Re	bour	nds							
**	Player	FG-FG	A FG-FGA	FT-FTA	Off	Def	Tot	PF	TP	Α	TO	Blk	Stl	Min
00	BURRELL, Trahson	1-7	0-2	0-0	0	6	6	5	2	2	1	2	0	21
02	GOODWIN, Shaq	3-10	0-0	7-7	3	6	9	5	13	1	5	1	2	25
14	LAWSON, K.J.	0-3	0-1	1-2	0	1	1	5	1	1	2	1	1	19
10	MARTIN, Jeremiah	2-5	2-2	4-7	0	2	2	3	10	1	1	0	0	21
20	TARRANT JR., Ricky	3-11		12-12	2	2	4	4	20	1	2	0	1	36
01	LAWSON, Dedric	2-7	1-3	1-2	1	1	2	5	6	1	4	3	1	19
03	WOODSON, Avery	4-10	3-9	3-3	0	1	1	4	14	0	0	0	1	26
05	CRAWFORD, Markel	3-7	0-0	2-3	1	6	7	5	8	1	0	1	1	23
15	JOHNSON, Kedren	0-0	0-0	0-0	0	0	0	1	0	0	0	0	0	2
30	MARSHALL, Nick	1-1	0-0	0-0	1	0	1	4	2	0	0	1	0	7
42	McDOWELL, Jake	0-0	0-0	0-0	0	0	0	0	0	0	0	0	0	1
	Team				3	2	5							
	Totals	19-6	1 8-22	30-36	11	27	38	41	76	8	15	9	7	200

FG % 1st Half: 11-27 40.7% 2nd half: 8-34 23.5% Game: 19-61 31.1% 3FG % 1st Half: 6-10 60.0% 2nd half: 2-12 16.7% Game: 8-22 36.4% FT % 1st Half: 14-17 82.4% 2nd half: 16-19 84.2% Game: 30-36 83.3%

South Carolina 86 • 13-0

		rocar			100	Jour	ius ,							
Player		FG-FGA	FG-FGA	FT-FTA	Off	Def	Tot	PF	TP	Α	TO	Blk	Stl	Min
CHATKEVICIUS, L.	F	2-6	0-1	5-6	3	3	6	4	9	0	2	2	0	13
CARRERA, Michael	F	4-11	2-3	6-9	5	6	11	4	16	1	3	1	0	28
KACINAS, Mindaugas	F	2-7	0-3	4-4	1	4	5	1	8	1	2	2	2	36
THORNWELL, Sindarius	3	4-8	1-3	9-14	1	5	6	3	18	2	3	2	3	36
DOZIER, PJ	,	3-7	0-1	1-3	0	2	2	3	7	0	2	0	0	15
STROMAN, Marcus		0-1	0-0	5-8	0	2	2	3	5	2	0	0	2	19
GREGORY, Jamall		1-1	0-0	0-0	0	1	1	2	2	0	0	0	0	3
NOTICE, Duane		1-8	1-6	12-12	0	6	6	2	15	3	1	0	0	33
MCKIE, Justin		0-0	0-0	0-0	0	0	0	0	0	0	0	0	0	1
COBB, Eric		0-0	0-0	0-0	0	0	0	2	0	0	0	0	0	3
SILVA, Chris		1-8	0-0	4-7	4	3	7	3	6	0	0	0	0	13
Team					4	3	7							
Totals		18-57	4-17	46-63	18	35	53	27	86	9	13	7	7	200
	CARRERA, Michael KACINAS, Mindaugas THORNWELL, Sindarius DOZIER, PJ STROMAN, Marcus GREGORY, Jamall NOTICE, Duane MCKIE, Justin COBB, Eric SILVA, Chris Team	CHATKEVICIUS, L. r CARRERA, Michael f KACINAS, Mindaugas r THORNWELL, Sindarius g DOZIER, PJ g STROMAN, Marcus GREGORY, Jamall NOTICE, Duane MCKIE, Justin COBB, Eric SILVA, Chris Team	Player FG-FGA CHATKEVICIUS, L. 7 2-6 CARRERA, Michael 7 4-11 KACINAS, Mindaugas 7 2-7 THORNWELL, Sindarius 9 4-88 CARGERA, Marcus 9 3-7 STROMAN, Marcus 0-1 CARGERA, Justin 0-1 0-1 COBB, Eric 0-0 SILVA, Chris 1-8 Team	Player FG-FGA F	Player	Player FG-FGA FG-FGA FT-FTA OFF	Player Fig. Fig. Fig. Fig. Fig. Fig. Fig. Fig.	Player	Player	Player FG-FGA FG-FGA FT-FTA Off Def Tot PF TP	Player	Player	Player	Player

FG % 1st Half: 10-30 33.3% 2nd half: 8-27 29.6% Game: 18-57 31.6% 3FG % 1st Half: 4-13 30.8% 2nd half: 0-4 0.0% Game: 4-17 23.5% FT % 1st Half: 18-24 75.0% 2nd half: 28-39 71.8% Game: 46-63 73.0%

Officials: Pat Adams, John Hampton, Marc Ellard Technical fouls: Memphis-None. South Carolina-None Attendance: 13035

Score by periods 1st 2nd Total 42 34 **76** 42 44 **86** Memphis South Carolina Last FG - MEM 2nd-02:03, SC 2nd-03:06. Largest lead - MEM by 5 1st-13:48, SC by 10 2nd-00:11. MEM led for 17:35. SC led for 15:20. Game was tied for 07:05.

Off T/O 10 17

Score tied - 17 times. Lead changed - 13 tim

GAME 14 - CAROLINA 81, AUBURN 69 JAN. 5, 2016/AUBURN ARENA

AUBURN, ALA. - An active defense in the first half would prove to be the difference as the #22/20 South Carolina Gamecocks opened the SEC season with a road win at Auburn Tuesday night, 81-69. Sindarius Thornwell kept a hot hand, leading the team with 22 points while Laimonas Chatkevicius added his first double-double of the season with 12 points and 10 rebounds.

The Tigers (7-6, 1-1 SEC) held an early advantage, but the Gamecocks (14-0, 1-0) soon found success getting into the passing lanes and went off on a 12-0 run to take an 18-9 lead six minutes in. In that stretch, Auburn turned the ball over four times and missed a pair of shots, while Thornwell took advantage by scoring seven of those 12 points on his own. He would finish the half with 13 points thanks to a trio of 3-pointers, he and Duane Notice combined to connect on 6-of-9 3s in the half.

South Carolina's defense would harass Auburn relentlessly, forcing 15 turnovers in the first half that led to 23 of the Gamecocks' 43 points. The visitors took a 43-30 lead into the break, the lowest first-half scoring output from the Tigers this season.

Both sides kept sending it in from 3 to start the half, hitting three apiece in the first three minutes of the second half. Auburn made a concerted effort to limit turnovers, committing just six in the final 20 minutes, but the Gamecocks would turn to a high efficiency half-court offense to hold off any rallies.

Auburn could get no closer than six in the second half, as South Carolina shot 55 percent from the field and 79 percent at the free throw line. For the game the Garnet and Black shot an even 50 percent, the fifth time overall this season

A lead that grew as large as 18 in the first half was whittled down to six, 63-57, with 7:30 to play but the Gamecocks responded with a 7-0 to push it back to double figures for the rest of the game. Chatkevicius put an exclamation mark on the modest but crucial run with a three-point play on a thunderous dunk in transition.

Head coach Frank Martin leaned on his veterans for the second half, giving his juniors and seniors 83 of the 100 possible minutes of playing time. Sophomore Marcus Stroman would play like a vet in the second half, finding success as distributor and slasher for the offense. He made it to the line, hitting all six free throw attempts, and added a layup in his 12 second-half minutes. For the second game in a row, free throws late in the game sealed the win -- South Carolina hit 7-of-8 in the final 3:36 to push the lead out of reach.

GAME 14



Official Basketball Box Score -- Game Totals -- Final Statistics South Carolina vs Auburn 01/05/16 6:00 p.m. at Auburn Arena -- Auburn, Ala.

South Carolina 81 • 14-0, 1-0

			TOTAL	J-PU		. ĸe	DOUL	ius .							
**	Player		FG-FGA	FG-FGA	FT-FTA	Off	Def	Tot	PF	TP	Α	T0	Blk	Stl	Mir
14	CHATKEVICIUS, L.	f	5-9	0-2	2-3	4	6	10	1	12	0	4	0	0	28
24	CARRERA, Michael	f	4-9	1-4	3-5	1	6	7	3	12	0	2	0	2	23
25	KACINAS, Mindaugas	f	2-4	0-1	3-4	0	2	2	1	7	1	2	0	1	30
00	THORNWELL, Sindarius	g	6-10	5-8	5-6	0	2	2	1	22	7	3	0	3	36
15	DOZIER, PJ	g	2-5	0-2	0-0	2	2	4	0	4	5	6	0	1	15
01	STROMAN, Marcus		1-1	0-0	8-8	1	1	2	2	10	0	1	0	1	21
10	NOTICE, Duane		4-10	3-6	1-2	0	3	3	1	12	2	0	0	1	32
30	SILVA, Chris		1-2	0-0	0-0	0	3	3	4	2	0	1	0	0	15
	Team					1	0	1							
	Totals		25-50	9-23	22-28	9	25	34	13	81	15	19	0	9	200

FG % 1st Half: 15-32 d6.9% 2nd half: 10-18 55.6% Game: 25-50 50.0% 3FG % 1st Half: 6-16 37.5% 2nd half: 3-7 42.9% Game: 9-23 39.1% FT % 1st Half: 7-9 77.8% 2nd half: 15-19 78.9% Game: 22-28 78.6%

Total 3-Ptr

Auburn 69 • 7-6, 1-1

**	Player	FG-FGA	FG-FGA	FT-FTA	Off	Def	Tot	PF	TP	Α	TO	Blk	Stl	Min
00	Spencer, Horace f	2-3	0-0	0-0	2	1	3	3	4	0	1	1	0	12
12	Harris, Tyler f	10-13	1-1	1-3	3	3	6	3	22	3	6	0	0	37
25	Granger, Jordon f	2-5	2-5	2-2	0	3	3	1	8	2	2	0	3	31
01	Canty, Kareem g	6-15	5-12	4-6	0	2	2	3	21	5	5	0	0	38
02	Brown, Bryce g	3-10	3-9	2-2	2	3	5	5	11	1	0	0	2	34
05	Bowers, Cinmeon	1-7	1-2	0-0	1	2	3	1	3	0	6	0	1	27
21	Keim, Patrick	0-0	0-0	0-0	0	0	0	0	0	0	1	0	0	8
23	Lang, TJ	0-1	0-1	0-0	0	1	1	3	0	1	0	0	0	10
31	Waddell, Devin	0-0	0-0	0-0	0	0	0	0	0	0	0	0	1	3
	Team				0	4	4							
	Totals	24-54	12-30	9-13	8	19	27	19	69	12	21	1	7	200

Rebounds

FG % 1st Half: 11-25 44.0% 2nd half: 13-29 44.8% Game: 24-54 44.4% 3FG % 1st Half: 5-13 38.5% 2nd half: 7-17 41.2% Game: 12-30 40.0% FT % 1st Half: 3-5 60.0% 2nd half: 6-8 75.0% Game: 9-13 69.2%

Officials: Tony Greene, Doug Sirmons, Roger Ayers Technical fouls: South Carolina-None. Auburn-None Attendance: 7556

Score by periods	1st	2nd	Total
South Carolina	43	38	81
Auburn	30	39	69

Last FG - SC 2nd-01:47, AU 2nd-00:55. Largest lead - SC by 18 1st-03:24, AU by 3 1st-19:09. SC led for 35:54. All led for 02:55. Game, was field for 01:11.

GAME 15 - CAROLINA 69, VANDERBILT 65 JAN. 9, 2016/COLONIAL LIFE ARENA

COLUMBIA, S.C. - The #22/20 South Carolina Gamecocks are 2-0 to start the SEC season for the first time since 2010, but had to overcome its biggest test of the season Saturday afternoon against Vanderbilt (8-7, 0-3 SEC). The team had to erase an eight-point deficit in the second half, but Sindarius Thornwell led the way again and hit a major career milestone while guiding the team to a 69-65 win over the Commodores.

Vanderbilt took hold of the lead in its first possession and would hold on for the first 28 minutes of action, starting the game on an 8-0 burst. After weathering the initial blow, the Gamecocks (15-0, 2-0 SEC) would play the Commodores even for the rest of the first half, never letting the lead grow into double figures.

Mindaugas Kacinas led the team with 10 points in the first half, which helped to counter a 13-point performance from Vandy's Riley LaChance. South Carolina had a number of chances to take the lead over the final five minutes of the first half, but weren't able to string together enough stops and scores to get over the hump. Both sides would shoot nearly identical percentages, but Vanderbilt's 5-2 advantage in made 3-pointers helped give it a 38-35 halftime lead.

A quick 5-0 start out of the break from Vanderbilt put the comeback hopes on hold for Carolina, but the Gamecocks turned up the heat on defense and continued to chip away at the deficit. Their efforts would pay off with a jumper by Laimonas Chatkevicius that tied the game at 49 with 11:31 to go in regulation, followed by a jumper on the ensuing possession from PJ Dozier that gave the team its first lead of the day.

The 'Dores would go ice cold from the field just six minutes into the second half, hitting just one field goal in 17 attempts in a stretch that spanned from the 14:08 mark until making two of four in the final 40 seconds when the game was already out of reach. South Carolina countered with an 8-of-18 success rate in that same period to take control, pushing its lead as high as seven in the final minutes of the game.

The Gamecocks looked to Sindarius Thornwell to lead them to victory, and the veteran guard would do that and more. With his first points of the second half, coming on a jumper at 12:51 on the clock, the junior passed 1,000 career points, becoming the 42nd player in program history to reach the milestone. He would not rest on that achievement, scoring a team-high 11 points in the half including a critical period in the final three minutes where he scored seven straight points on his own to keep the Carolina lead at two possessions.

Thornwell's final two points would give the home side a 67-61 lead with just 36 seconds to play, and the Gamecocks were able to hold off any counter attacks and secure just the second win over Vanderbilt in the last eight meetings

GAME 15



Official Basketball Box Score -- Game Totals -- Final Statistics Vanderbilt vs South Carolina 1/9/16 3 p.m. ET at Columbia, S.C. (Colonial Life Arena)

Vanderbilt 65 • 8-7. 0-3 SEC

			Total	3-Ptr		Rel	bour	ıds							
**	Player		FG-FGA	FG-FGA	FT-FTA	Off	Def	Tot	PF	TP	Α	TO	Blk	Stl	Min
03	KORNET, Luke	f	2-9	2-9	2-2	0	4	4	2	8	0	2	4	0	32
11	ROBERSON, Jeff	f	1-7	0-2	5-7	3	3	6	1	7	3	2	0	1	33
30	JONES, Damian	c	5-6	0-0	2-3	2	4	6	5	12	1	1	3	0	16
05	FISHER-DAVIS, Matthe	g	0-1	0-1	0-0	0	1	1	0	0	0	0	0	0	7
13	LACHANCE, Riley	g	6-16	3-7	0-0	0	4	4	3	15	1	1	0	1	34
00	JUSTICE, Camron		0-1	0-1	0-0	0	1	1	0	0	0	0	0	0	4
02	TOYE, Joe		1-2	0-0	3-4	1	2	3	2	5	0	1	0	1	16
04	BALDWIN IV, Wade		3-13	0-2	7-11	2	1	3	5	13	4	3	0	2	30
14	JOSEPHS, Carter		0-0	0-0	0-0	0	0	0	0	0	0	0	0	0	1
24	CRESSLER, Nolan		1-3	0-2	0-0	1	3	4	5	2	1	0	0	0	19
40	HENDERSON, Josh		1-3	0-0	1-2	1	1	2	2	3	0	1	0	0	8
	Team					2	0	2							
	Totals		20-61	5-24	20-29	12	24	36	25	65	10	11	7	5	200

FG % 1st Half: 14-34 41.2% 2nd half: 6-27 22.2% Game: 20-61 32.8% 3FG % 1st Half: 5-15 33.3% 2nd half: 0-9 0.0% Game: 5-24 20.8% FT % 1st Half: 5-8 62.5% 2nd half: 15-21 71.4% Game: 20-29 69.0%

South Carolina 69 • 15-0, 2-0 SEC

			Total	3-Ptr		Rel	bour	ıds							
**	Player		FG-FGA	FG-FGA	FT-FTA	Off	Def	Tot	PF	TP	Α	TO	Blk	Stl	Min
14	CHATKEVICIUS, L.	f	4-7	0-1	1-2	2	2	4	3	9	1	2	1	2	22
24	CARRERA, Michael	f	1-5	0-2	2-4	2	6	8	5	4	1	2	1	0	21
25	KACINAS, Mindaugas	f	5-10	0-2	3-6	1	3	4	3	13	0	2	0	0	33
00	THORNWELL, Sindarius	g	6-14	0-3	7-9	2	6	8	2	19	2	1	0	1	35
15	DOZIER, PJ	g	4-9	0-0	1-2	0	3	3	3	9	0	3	0	0	21
01	STROMAN, Marcus		2-5	1-1	2-4	0	2	2	3	7	3	0	1	0	23
10	NOTICE, Duane		2-7	2-4	2-2	1	1	2	0	8	4	3	0	0	31
20	MCKIE, Justin		0-0	0-0	0-0	0	1	1	0	0	0	0	0	0	1
23	COBB, Eric		0-0	0-0	0-0	0	3	3	0	0	0	0	0	0	4
30	SILVA, Chris		0-0	0-0	0-0	0	5	5	4	0	0	0	0	0	9
	Team					2	2	4							
	Totals		24-57	3-13	18-29	10	34	44	23	69	11	13	3	3	200

FG % 1st Half: 12-29 41.4% 2nd half: 12-28 42.9% Game: 24-57 42.1% 3FG % 1st Half: 2-7 28.6% 2nd half: 1-6 16.7% Game: 3-13 23.1% FT % 1st Half: 9-14 64.3% 2nd half: 9-15 60.0% Game: 18-29 62.1%

Officials: Joe Lindsay, Tim Gattis, Sean Casey Technical fouls: Vanderbilt-None. South Carolina-None. Attendance: 15055

Score by periods	1st	2nd	Total
Vanderbilt	38	27	65
South Carolina	35	34	69

Last FG - VU 2nd-00:00, SC 2nd-01:57. Largest lead - VU by 8 1st-18:18, SC by 7 2nd-00:28 VU led for 28:17. SC led for 10:24. Game was tied for

In Off 2nd Paint T/O Chance 22 9 12 36 18 12

GAME 16 - ALABAMA 73, CAROLINA 50 JAN. 13, 2016/TUSCALOOSA, ALA.

TUSCALOOSA, Ala. - The No. 19/15 South Carolina men's basketball team suffered its first loss of the season Wednesday night at Alabama, 73-50. The Gamecocks fell behind early and saw their 15-game season-opening win streak come to an end. The Crimson Tide improves to 10-5 and 1-2 in conference action. Michael Carrera led the team with 14 points and 10 rebounds, his second double-double in the last four games.

It would be the Gamecocks (15-1, 2-1 SEC) versus Riley Norris for the first 10 minutes of the game, as Alabama's sophomore forward connected on his first five attempts from 3-point range. The South Carolina offense would not be able to answer the hot start, and Norris' fifth 3 of the half pushed Alabama's early advantage to 19-4 at the 11:39 mark.

The Gamecocks started just 2-of-12 from the field, but a stretch of six baskets in nine attempts gave the offense a brief jolt. The Tide rolled into halftime with a 35-22 lead, Laimonas Chatkevicius and Mindaugas Kacinas led the Gamecocks with six points apiece and combined to shoot 5-of-9. As a team, South Carolina connected on just 8-of-26 shots in the opening frame.

The offense was held without a field goal for the final three minutes of the first half, and that trend carried into the second half. The Gamecocks missed their first 12 attempts out of the break, and went without a point until a three-point play from Duane Notice with 11:51 left to play in regulation. In the time between Carolina's field goals, Alabama extended the lead up to 48-22.

Notice's field goal broke the seal for the Gamecock offense, who scored six straight baskets in a five-minute stretch, but it came too late. Freshman guard Jamall Gregory spurred an 8-0 run with six minutes left, hitting a 3 and converting a threepoint play over the span of three possessions, but Alabama's lead would be too much to overcome.

GAME 16



Official Basketball Box Score -- Game Totals -- Final Statistics
South Carolina vs Alabama 1/13/16 8:00 p.m. at Tuscaloosa, Ala. (Coleman Coliseum)

South Carolina 50 • 15-1, 2-1

			Total	3-Ptr		Re	bour	ids							
**	Player		FG-FGA	FG-FGA	FT-FTA	Off	Def	Tot	PF	TP	Α	TO	Blk	Stl	Min
14	CHATKEVICIUS, L.	f	3-7	0-2	0-0	3	0	3	2	6	0	4	0	0	18
24	CARRERA, Michael	f	5-10	2-5	2-2	1	9	10	2	14	1	4	1	1	32
25	KACINAS, Mindaugas	f	2-8	0-2	2-4	4	1	5	1	6	1	1	0	0	31
00	THORNWELL, Sindarius	g	1-6	0-3	0-0	1	1	2	1	2	0	3	1	1	31
15	DOZIER, PJ	g	0-5	0-1	0-0	1	0	1	5	0	0	4	0	0	15
01	STROMAN, Marcus		0-2	0-0	0-0	0	1	1	2	0	0	0	0	1	16
02	DOBY, Raymond		2-2	0-0	0-0	0	0	0	0	4	0	0	0	0	4
04	GREGORY, Jamall		3-3	1-1	1-3	0	0	0	2	8	1	0	0	0	9
10	NOTICE, Duane		2-8	0-4	3-3	0	1	1	1	7	3	0	0	0	22
20	MCKIE, Justin		0-0	0-0	0-0	0	1	1	0	0	3	0	0	0	9
21	RAGIN, John		0-0	0-0	0-0	0	0	0	0	0	0	0	0	1	2
23	COBB, Eric		1-2	0-0	0-0	1	1	2	0	2	0	0	0	0	3
30	SILVA, Chris		0-0	0-0	1-5	1	1	2	3	1	0	1	1	0	8
	Team					3	2	5				1			
	Totals		19-53	3-18	9-17	15	18	33	19	50	9	18	3	4	200
EC	04 1ct Half: 9-26 30 904	'n	l half- 11	-27 40 7	NA Car	no: 1	10.51	3 2 5	206)oadball

FG % 1st Half: 8-26 30.8% 2nd nair: 11-27 40.7% Game: 19-53 35.8% \$FG % 1st Half: 1-10 10.0% 2nd half: 2-8 25.0% Game: 3-18 16.7% FT % 1st Half: 5-10 50.0% 2nd half: 4-7 57.1% Game: 9-17 52.9% Total 3-Ptr

**	Player	FG-FGA	FG-FGA	FT-FTA	Off	Def	Tot	PF	TP	Α	TO	Blk	Stl	Min
01	Norris, Riley f	9-16	8-11	1-2	4	3	7	3	27	1	1	0	1	31
03	Kessens, Michael f	3-7	0-0	0-0	3	0	3	3	6	1	1	0	1	23
10	Taylor, Jimmie f	2-3	0-0	1-4	0	3	3	3	5	1	0	1	0	20
04	Edwards, Arthur g	1-5	1-4	0-0	0	5	5	3	3	4	3	0	0	24
32	Obasohan, Retin g	1-5	0-2	2-4	1	5	6	1	4	2	3	1	3	31
02	Schaffer, Lawson	1-1	1-1	0-2	0	0	0	0	3	0	1	0	0	3
05	Coleman, Justin	4-8	1-5	5-5	0	5	5	1	14	6	3	0	1	24
11	Hale, Shannon	2-4	2-4	2-2	1	0	1	1	8	0	1	0	1	24
23	Austin, Brandon	0-1	0-1	0-0	0	0	0	0	0	1	0	0	0	7
24	Clark, Christian	0-0	0-0	0-0	0	0	0	0	0	0	0	0	0	2
35	Hall, Donta	1-1	0-0	1-2	1	2	3	5	3	0	2	1	1	11
	Team				3	2	5				2			
	Totals	24-51	13-28	12-21	13	25	38	20	73	16	17	3	8	200

Rebounds

FG % 1st Half: 13-27 48.1% 2nd half: 11-24 45.8% Game: 24-51 47.1% 3FG % 1st Half: 7-15 46.7% 2nd half: 6-13 46.2% Game: 13-28 46.4% FT % 1st Half: 2-8 25.0% 2nd half: 10-13 76.9% Game: 12-21 57.1%

cials: Tony Henderson, Mike Nance, Kipp Kis hnical fouls: South Carolina-None. Alabama-endance: 12443

South Carolina Alabama

Last FG - SC 2nd-00:25, UA 2nd-01:14. Largest lead - SC None, UA by 27 2nd-07:46. SC led for 00:00. UA led for 39:19. Game was tied for 00:41.

GAME 17 - CAROLINA 81, MISSOURI 72 JAN. 16, 2016/COLONIAL LIFE ARENA

COLUMBIA, S.C. - The No. 19/15 South Carolina men's basketball team wasted no time getting back on the winning track, beating Missouri 81-72 Saturday afternoon. The win moves the Gamecocks to 16-1, 3-1 in the SEC, while Missouri drops back to 8-9, 1-3. Key runs to bookend the first half would be the difference as the two teams dueled for all 40 minutes. Sindarius Thornwell recorded his 11th career 20-point game to lead the offense.

Behind a supportive home crowd of 15,389, the Gamecocks found their confidence early on and ran out to an 8-0 lead in the first four minutes of action. Missouri coughed the ball up five times and missed its first four shots before finally getting on the board with 16:14 to play.

The Tigers closed back to three, 11-8, but Thornwell took control and led the Gamecocks on a 12-2 run over the next three minutes to push the team to its largest lead of the half at 23-10. The junior, fresh off receiving a game ball in recognition of scoring his 1,000th career point against Vanderbilt, scored eight points from the field during the run.

Missouri went over three minutes without a point at the midway point in the period, allowing Carolina to hold a double-digit lead until the Tigers made a run of their own. A 10-0 burst from the visitors cut the lead to just three, 27-24, with 6:22 to play, but Thornwell made sure they would get no closer. After hitting a midrange jumper to break a two-minute scoring drought, Thornwell then found Duane Notice on an extra pass that pushed the lead back to six.

The Tiger offense warmed up as the half came to a close, making 8-of-11 field goals over the final eight minutes and cutting the lead all the way down to one, 35-34, with two minutes to play. The Gamecocks closed out the period on a 6-0 run to go into halftime up 41-34, with four coming from PJ Dozier. The freshman guard scored nine points total in the half, and Thornwell led all scorers with 13.

The quick run to end the half would prove to be crucial, as the second half developed into a shootout between the two teams. Missouri's Wes Clark, who suffered a season-ending injury against the Gamecocks last season, had a career day in his return to Columbia. The junior guard went for 26 points in the game, 13 coming in the second half. He and teammate Ryan Rosberg (12 points, 6-of-6 on field goals) powered the Mizzou offense in the second half, but Thornwell and Mindaugas Kacinas would play them to a draw and helped Carolina maintain its two-possession lead.

The two sides had nearly identical stat lines for the half, with Missouri's five extra 3-pointers made countered by Carolina's 11 extra conversions at the free throw line. The Gamecock's struggles from 3-point range carried over from Wednesday's game at Alabama, but they made up for it with aggressive rebounding and an efficient interior offense. Despite finishing just 3-of-21 from 3, the Gamecocks shot 60 percent on two-point field goals in the game.

A three-point play from Kacinas with 1:09 to play pushed Carolina's lead back into double digits at 75-64, enough to hold off a late barrage of 3s from Missouri. Kacinas finished with a team-high 10 points in the second half on 4-of-5 shooting.

GAME 17



Official Basketball Box Score -- Game Totals -- Final Statistics Missouri vs South Carolina 1/16/16 1 p.m. ET at Columbia, S.C. (Colonial Life Arena)

Missouri 72 ● 8-9, 1-3 SEC Total 3-Ptr

		lotal	3-PTF		. Ke	Dour	IOS .							
**	Player	FG-FGA	FG-FGA	FT-FTA	Off	Def	Tot	PF	TP	Α	TO	Blk	Stl	Min
24	PURYEAR, Kevin f	0-1	0-0	2-2	0	1	1	4	2	0	3	0	2	12
25	WOODS, Russell f	0-2	0-0	1-2	0	2	2	1	1	0	1	0	0	22
01	PHILLIPS, Terrence g	1-2	1-2	0-0	0	2	2	4	3	1	2	0	3	17
12	WRIGHT, Namon g	3-9	2-5	1-2	1	2	3	1	9	3	2	0	1	32
15	CLARK, Wes g	10-16	4-6	2-3	2	4	6	4	26	8	2	0	0	33
04	ISABELL, Tramaine	3-8	0-3	2-2	0	0	0	1	8	2	4	1	2	22
05	ALLEN, D'Angelo	4-5	0-0	0-0	1	5	6	1	8	2	0	0	0	14
10	WALTON, K.J.	0-3	0-1	0-0	0	1	1	1	0	1	0	0	0	7
23	GANT, Jakeenan	1-3	0-0	1-2	1	2	3	1	3	0	0	1	0	19
33	VANLEER, Cullen	0-2	0-2	0-0	0	0	0	1	0	0	0	1	0	8
44	ROSBURG, Ryan	6-6	0-0	0-0	0	0	0	5	12	0	1	0	0	14
	Team				0	2	2				1			
	Totals	28-57	7-19	9-13	5	21	26	24	72	17	16	3	8	200

FG % 1st Half: 14-28 50.0% 2nd half: 14-29 48.3% Game: 28-57 49.1% 3FG % 1st Half: 2-6 33.3% 2nd half: 5-13 38.5% Game: 7-19 36.8% FT % 1st Half: 4-5 80.0% 2nd half: 5-8 62.5% Game: 9-13 69.2%

South Carolina 81 • 16-1, 3-1 SEC

			lotai	3-Ptr		. Ke	Dour	Ias .							
**	Player		FG-FGA	FG-FGA	FT-FTA	Off	Def	Tot	PF	TP	Α	TO	Blk	Stl	Min
14	CHATKEVICIUS, L.	f	4-8	0-0	2-4	2	5	7	2	10	1	3	2	0	32
24	CARRERA, Michael	f	1-7	0-6	5-6	1	4	5	4	7	3	1	0	1	24
25	KACINAS, Mindaugas	f	6-8	0-1	2-4	5	0	5	0	14	0	0	2	0	33
00	THORNWELL, Sindarius	g	7-13	2-6	6-7	1	4	5	2	22	4	2	1	3	32
15	DOZIER, PJ	g	4-9	0-1	3-4	2	5	7	3	11	1	4	0	1	24
10	NOTICE, Duane		2-10	1-6	1-2	1	4	5	0	6	2	1	0	1	29
20	MCKIE, Justin		0-3	0-1	2-4	0	0	0	0	2	1	1	0	1	13
23	COBB, Eric		0-0	0-0	0-0	0	0	0	0	0	0	1	0	0	2
30	SILVA, Chris		4-4	0-0	1-2	3	0	3	4	9	0	0	0	0	11
	Team					2	2	4							
	Totals		28-62	3-21	22-33	17	24	41	15	81	12	13	5	7	200

FG % 1st Half: 16-34 47.1% 2nd half: 12-28 42.9% Game: 28-62 45.2% 9FG % 1st Half: 3-12 25.0% 2nd half: 0-9 0.0% Game: 3-21 14.3% FT % 1st Half: 6-11 54.5% 2nd half: 16-22 72.7% Game: 22-33 66.7%

Officials: Olandis Poole, Anthony Jordan, Garrick Shannon Technical fouls: Missouri-None. South Carolina-None. Attendance: 15389

Score by periods South Carolina

Last FG - MU 2nd-00:14, SC 2nd-00:25. Largest lead - MU None, SC by 13 1st-11:46. MU led for 00:00. SC led for 39:30. Game wi

GAME 18 - CAROLINA 77, OLE MISS 74 (OT) JAN. 19. 2016/OXFORD, MISS.

OXFORD, MISS. - The No. 24/18 South Carolina Gamecocks would lead for just two minutes total in regulation Tuesday night at Ole Miss, but still managed to force overtime and won a critical SEC road game, 77-74. Despite facing a double-figure deficit for most of the second half, the Gamecocks rallied late to force the extra period and leaned on their seniors to finish off the comeback.

Laimonas Chatkevicius posted a double-double with 17 points and 10 rebounds, and Michael Carrera scored five of his team-high 19 points in overtime to lead the Gamecocks. With the win, the team moves to 17-1 for the season and 4-1 in the SEC. Ole Miss is now 12-6, 2-4 in conference play.

It would take a stretch for the offense to find its foot at the start of the game, as it started just 1-of-9 from the field. After that, though, the Gamecock verted 5-of-6 to take a 13-12 lead with 12 to play. Neither team could find space on the scoreboard early, but six quick points off back-to-back possessions gave Ole Miss a two-possession cushion it used to carry the lead for the final eight minutes of action.

The Rebels spaced out the Carolina defense, who were paying careful attention to Stefan Moody -- the SEC's leading scorer -- and kept the defense running. Carolina would get within four, 25-21, with five minutes to play, but Ole Miss' sixth and seventh 3s of the period pushed the lead to 39-29 by halftime.

Forward Anthony Perez would lead all scorers with 12 points on 4-of-4 shooting from 3 to power the Rebels, who shot 43 percent as a team. The Gamecocks were powered by Mindaugas Kacinas and his eight points and five rebounds, but made just one 3 in the opening half.

South Carolina ran out of the locker room with a hot start to the first half, whit-

tling the deficit all the way down to three at 44-41 just four minutes in. Ole Miss called a timeout to regroup, and ran back ahead thanks to the efforts of Marcanvis Hymon. He would score seven of the team's next ten points, and the home side pushed back ahead to 54-43 just four minutes after Carolina's big run.

The Gamecocks were unable to string together scores and stops for most of the final 20 minutes, but were able to catch their breath when Moody suffered an apparent hamstring injury and had to leave the game with five minutes left to play. Without their senior leader, the Rebels went without a point for the final four minutes of regulation.

Seeing daylight, Carolina ran off an 11-0 run in that same stretch, and would find themselves tied at 66 with just a 45 seconds to play. Moody would re-enter the game and found Perez in the corner for a 3, but he would miss his first attempt of the day and Carolina had the final possession of the period. Duane No-tice drove the lane with six seconds to play for a contested layup, but his attempt rolled off the right side the game would go to overtime.

Off the tip in overtime, the Gamecocks would be assertive and earned the early 70-68 lead behind a 3-pointer from Duane Notice. The lead would grow to four after a pair of free throws from Jamall Gregory, but the Rebs went for four straight to tie the game at 72 with just 53 seconds remaining.

As Gamecock fans have come to expect after four years, it would be an effort play from Michael Carrera that ultimately put a pin on the comeback. He connected on a tough three-point play on the team's very next possession, collecting a jumbled pass in the key, drawing contact on a fade-away jumper and making the shot. The senior then leapt up to collect a blocked 3-pointer on the Ole Miss end and made the next two free throws to make it a two-possession game with 10 seconds left and ice the improbable win.

GAME 18



Official Basketball Box Score -- Game Totals -- Final Statistics South Carolina vs Ole Miss 1/19/16 6 PM at Oxford, Miss./The Pavilion at Ole Miss

South Carolina 77 • 17-1, 4-1 SEC

			Total	3-Ptr		Re	oour	ıds							
**	Player		FG-FGA	FG-FGA	FT-FTA	Off	Def	Tot	PF	TP	Α	T0	Blk	Stl	Min
14	CHATKEVICIUS, L.	f	5-9	0-0	7-7	5	5	10	3	17	0	0	1	1	35
24	CARRERA, Michael	f	6-8	0-0	7-8	3	6	9	2	19	2	2	0	0	30
25	KACINAS, Mindaugas	f	5-6	0-0	0-0	2	5	7	0	10	0	1	1	0	29
00	THORNWELL, Sindarius	g	1-15	0-3	3-8	0	2	2	3	5	6	3	0	1	41
15	DOZIER, PJ	g	2-7	0-3	2-6	1	3	4	2	6	3	4	1	0	19
01	STROMAN, Marcus		0-1	0-0	0-0	0	1	1	4	0	2	1	0	2	15
04	GREGORY, Jamall		1-1	0-0	2-2	0	5	5	4	4	2	0	0	0	18
10	NOTICE, Duane		5-13	4-8	0-0	0	0	0	2	14	1	2	0	0	27
20	MCKIE, Justin		0-1	0-0	0-0	0	0	0	0	0	0	2	0	0	4
30	SILVA, Chris		1-1	0-0	0-0	0	1	1	4	2	0	0	0	0	7
	Team					7	3	10							
	Totals		26-62	4-14	21-31	18	31	49	24	77	16	15	3	4	225

FG % Ist Half: 12-31 38.7% 2nd half: 12-27 44.4% OT: 2-4 50.0% Game: 26-62 41.9% Deadba FG % Ist Half: 1-7 14.3% 2nd half: 2-5 40.0% OT: 1-2 50.0% Game: 4-14 28.6% Rebound FT % Ist Half: 4-7 57.1% 2nd half: 11-7 64.7% OT: 6-7 85.7% Game: 2-13-16.77% 31.

Ole Miss 74 • 12-6, 2-4 SEC

			Total	3-Ptr		Re	oour	ıds							
**	Player		FG-FGA	FG-FGA	FT-FTA	Off	Def	Tot	PF	TP	Α	T0	Blk	Stl	Min
05	Hymon, Marcanvis	f	3-9	0-0	4-11	3	6	9	4	10	0	2	3	1	42
12	Gielo,Tomasz	f	3-12	2-9	1-1	1	2	3	5	9	2	0	1	0	26
13	Perez, Anthony	f	5-8	4-5	2-2	3	3	6	5	16	0	3	0	3	37
14	Brooks,Rasheed	g	0-10	0-8	2-4	1	4	5	2	2	4	1	0	4	38
42	Moody,Stefan	g	8-13	4-9	4-4	0	4	4	3	24	5	2	0	0	39
02	Escobar, J.T.		0-0	0-0	0-0	0	0	0	1	0	0	0	0	0	0+
03	Davis,Terence		2-5	0-2	3-5	1	1	2	3	7	2	1	0	0	25
20	Fitzpatrick-Dorsey,D		3-4	0-0	0-0	0	0	0	0	6	3	1	0	2	12
25	Brutus,Terry		0-0	0-0	0-0	0	1	1	2	0	0	0	0	0	6
	Team					3	4	7							
	Totals		24-61	10-33	16-27	12	25	37	25	74	16	10	4	10	225

FG % 1st Half: 13-30 43.3% 2nd half: 8-23 34.8% 0T: 3-8 37.5% Game: 24-61 39.3% Deadball 376 % 1st Half: 7-18 38.9% 2nd half: 3-12 25.0% 0T: 0-3 0.0% Game: 10-33 30.3% Rebounds FT % 1st Half: 6-7 85.7% 2nd half: 8-18 44.4% 0T: 2-2 10.0 Game: 16-27 59.3% 4

Officials: Pat Adams, Karl Hess, Joe DeRosa Technical fouls: South Carolina-None. Ole Miss-None. Attendance: 7427

Score by periods	1st	2nd	OT	Total		In
South Carolina	29	37	11	77	Points SC	Paint
Ole Miss	39	27	8	74	OM	40 26

Last FG - SC 0T-00:31, OM 0T-00:05. Largest lead - SC by 5 0T-00:10, OM by 11 1st-01:21. SC led for 06:09. OM led for 36:07. Game was tied for 02:44

GAME 19 - TENNESSEE 78, CAROLINA 69 JAN. 23. 2016/KNOXVILLE, TENN.

KNOXVILLE, Tenn. - A career day from Tennessee's Kevin Punter would be too much to overcome for the No. 24/18 South Carolina Gamecocks, who fell to the Vols 78-69 Saturday afternoon. Michael Carrera scored a season-high 22 points but was countered by Punter's career-high 36, 27 that came in the second half alone. Carolina falls back to 17-2 overall and 4-2 in the SEC, Tennessee is 10-9, 3-4 in conference play.

Chris Silva paced the team early on, scoring six of the team's first 10 points and pulling down four of its first eight rebounds. Both teams needed time early to adjust to the physicality of the game, and two would combine for just eight field goals in the first eight minutes of action. Tennessee took advantage of 12-straight missed field goals for the Gamecocks and built its widest margin of the half with a 19-11 with seven minutes remaining in the period.

Despite the lack of scoring from the Gamecocks, Tennessee would not be able to take full advantage. It would only outscore Carolina 9-1 in the eight minutes between field goals, and would only stake itself out to the eight-point lead before PJ Dozier broke the spell with a layup at the 6:27 mark. The basket would open things up for the team, as it led to a 7-0 run that got the Gamecocks back in the mix in the final five minutes of action.

The Vols tried to pull away one last time before the break, but three more points from Silva and a 3-pointer by Michael Carrera made it a 29-28 UT lead at halftime. Silva would finish with nine points and five rebounds in the half, but ten turnovers and a 33 percent success rate from the floor kept the Gamecocks from taking the lead at any point in the first 20 minutes.

A pair of 3s from the Volunteers opened the second half and forced an early South Carolina timeout. The Gamecocks rallied back behind three-point plays inside from Laimonas Chatkevicius and Carrera, but Tennessee hit its third and fourth 3s of the first four minutes to carry a 43-36 lead into the first media timeout. In total, the home side converted its first seven attempts from 3 in the second half to push the lead into double digits with nine minutes to play (58-47).

Kevin Punter, the conference's second-leading scorer, paced Tennessee in the second half. He accounted for 14 of the team's first 29 points, all coming in just 10 minutes of playing time for the senior. After back-toback baskets from Carolina cut the UT down to 58-53, the Vols took advantage of mental mistakes and scored nine straight points in just over two minutes to push the lead back into double digits with five minutes to go.

South Carolina rallied back within six, 68-62, with 2:24 still remaining, but Punter would convert ten straight free throws over the next two minutes to put any shot at back-to-back comebacks to rest for Carolina.

GAME 19



Official Basketball Box Score -- Game Totals -- Final Statistics South Carolina vs Tennessee 01/23/16 12:01 p.m. at Knoxville, Tenn. (Thompson-Boling Arena)

Rehounds

Total 3-Ptr

South Carolina 69 • 17-2, 4-2 SEC

**	Player		FG-FGA	FG-FGA	FT-FTA	Off	Def	Tot	PF	TP	Α	TO	Blk	Stl	Min
14	CHATKEVICIUS, L.	f	2-6	0-1	4-5	3	1	4	3	8	1	2	1	1	24
24	CARRERA, Michael	f	8-14	2-4	4-4	2	6	8	2	22	0	2	0	0	28
25	KACINAS, Mindaugas	f	1-5	0-1	0-0	1	3	4	3	2	0	0	0	1	28
00	THORNWELL, Sindarius	9	1-8	0-3	0-2	0	0	0	1	2	4	5	0	0	31
15	DOZIER, PJ	9	2-5	0-1	2-2	0	2	2	4	6	1	3	0	1	17
01	STROMAN, Marcus		0-1	0-0	0-0	1	0	1	1	0	0	3	0	0	12
04	GREGORY, Jamall		1-1	0-0	0-0	1	0	1	3	2	0	0	0	1	7
10	NOTICE, Duane		5-8	2-4	2-4	1	3	4	3	14	5	1	0	0	27
20	MCKIE, Justin		1-3	0-0	0-0	2	0	2	1	2	0	0	0	0	3
23	COBB, Eric		0-1	0-0	0-0	1	1	2	0	0	0	0	0	0	2
30	SILVA, Chris		4-8	0-0	3-6	3	2	5	3	11	0	1	1	3	21
	Team					1	0	1							
	Totals		25-60	4-14	15-23	16	18	34	24	69	11	17	2	7	200

FG % 1st Half: 8-24 33.3% 2nd half: 17-36 47.2% Game: 25-60 41.7% 3FG % 1st Half: 2-7 28.6% 2nd half: 2-7 28.6% Game: 4-14 28.6% FT % 1st Half: 10-16 62.5% 2nd half: 5-7 71.4% Game: 15-23 65.2%

Tennessee 78 • 10-9, 3-4 SEC

		Total	3-Ptr		Re	bour	ıds							
**	Player	FG-FGA	FG-FGA	FT-FTA	Off	Def	Tot	PF	TP	Α	TO	Blk	Stl	Min
04	Moore, Armani f	1-4	0-0	2-2	1	5	6	4	4	4	5	1	5	31
05	Schofield, Admiral f	2-3	1-1	2-2	1	2	3	3	7	1	2	0	0	22
00	Punter, Kevin g	8-16	6-11	14-15	0	1	1	3	36	1	3	0	4	35
03	Hubbs III, Robert g	2-8	0-1	8-8	4	4	8	1	12	0	2	0	1	28
34	Baulkman, Devon g	2-6	1-3	0-0	1	2	3	0	5	4	2	0	1	29
02	Kasongo, Ray	0-0	0-0	0-0	0	2	2	0	0	0	0	0	0	4
11	Alexander, Kyle	1-1	0-0	0-1	3	3	6	3	2	0	2	1	0	8
15	Mostella, Detrick	3-7	2-5	2-2	0	2	2	2	10	1	1	0	0	26
23	Reese, Derek	0-1	0-0	0-0	1	2	3	5	0	0	0	1	1	16
25	Phillips, Shembari	0-0	0-0	2-2	0	0	0	0	2	0	1	0	0	1
	Team				0	0	0							
	Totals	19-46	10-21	30-32	11	23	34	21	78	11	18	3	12	200

FG % 1st Half: 7-22 31.8% 2nd half: 12-24 50.0% Game: 19-46 41.3% 3FG % 1st Half: 1-9 11.1% 2nd half: 9-12 75.0% Game: 10-21 47.6% FT % 1st Half: 14-16 87.5% 2nd half: 16-16 100.0 Game: 30-32 93.8%

Officials: Lee Cassell, Jacyn Goble, Doug Sirmons Technical fouls: South Carolina-None. Tennessee-Schofield, Admiral. Attendance: 13928

Score by periods	1st	2nd	Total
South Carolina	28	41	69
Tennessee	29	49	78

Last FG - SC 2nd-00:15, UT 2nd-03:42. Largest lead - SC by 2 1st-15:28, UT by 12 2nd-05:19. SC led for 01:08. UT led for 32:37. Game was tied for 06:15.

| In Off 2nd Fast | Points Paint T/O Chance Break Bench | SC 40 17 14 7 29 | UT 14 24 2 7 14

GAME 20 - CAROLINA 84, MISS. STATE 74 JAN. 26, 2016/COLONIAL LIFE ARENA

COLUMBIA, S.C. - Senior Michael Carrera put on a sublime performance Tuesday night, scoring a career-high 34 points to go with 15 rebounds as the Gamecocks held off Mississippi State, 84-74. His 20 second-half points helped to stave off a pair of comeback attempts by the Bulldogs (8-11, 1-6 SEC) and pushed the Gamecocks up to 18-2 (5-2 SEC), the program's best 20-game start to a season since 2003-04 and the most total wins in a season since 2008-09.

With his eye-popping stat line, Carrera became the first Gamecock to reach at least 30 points with 15 rebounds in a game since the team joined the SEC in 1992. The two offenses struggled from the field over the first five minutes, combining to hit just three of its first 18 attempts from the floor. A four-minute span without a point from the Bulldogs helped South Carolina erase a 5-1 deficit and take a 7-5 lead at the first media timeout. The lead would grow to 20-9 after Mississippi State turned the ball over six times and scored just two points from the 13:50 until the

A quick 7-0 answer from the visitors would bring a timeout from Carolina's bench just over a minute later, with the lead cut to 20-16. The Bulldogs appeared poised to grab all the momentum after a big 3-pointer and three-point play off a highlightreel dunk from Quinndary Weatherspoon cut Carolina's lead to just 25-22. The Gamecocks would play answer back with the exact same combo, getting a 3 from Duane Notice followed immediately by a three-point play from PJ Dozier to cool off MSU

The Gamecocks would hold on to a comfortable two-possession lead for the final four minutes of play. Carrera sent the 12,764 fans in attendance into the halftime break happy after a buzzer-beating jumper to stake the team to a 43-34 lead at intermission. Carolina's thorough domination of the boards played a key factor in the half, as its 26-12 advantage in rebounds led to just five second-chance points and 10 points in the paint for Mississippi State.

Out of the break, the Bulldogs were forced into an early timeout after a 5-1 start for Carolina, highlighted by a wide-open 3 from Carrera. Fouls bogged both teams early in the period - both sides were in the bonus with more than 12 minutes to play and Notice, Dozier and Chris Silva were each saddled with four fouls before ten minutes had passed in the period.

Mississippi State was able to work itself back into contention thanks to hot shooting from 3-point range, and used a 12-2 run in less than four minutes to bring the deficit to two, 55-53, with ten minutes to go. Carrera would be a one-man momentum killer, converting an unbelievable three-possession span that kept the encroaching Bulldogs at bay. He blocked a shot on one end, hit a contested 3 in transition on the other, added a layup on the next possession and capped the run off with a three-point play on the possession after that.

The senior's efforts pushed Carolina's lead back to 65-57, but MSU's Malik New-

man was ready to counter on the other end. The freshman hit 4-of-6 3s in the second half alone and kept the Bulldogs snapping at Carolina's heels. As a team, the visitors made 8-of-15 3s in the second half but just 4-of-20 two-point field goals, a fact that hurt them down the stretch when the 3s stopped falling.

After a Mississippi State dunk with 4:40 to go made it just a 73-69 lead for Caro-

lina, the combo of Carrera and Notice at the free throw line and a cold snap from the field put the Bulldogs away for good. Following the dunk, MSU went 2-of-10 shooting the rest of the way and the Gamecock lead swelled back into double digits and stayed there for the final margin.

GAME 20



Official Basketball Box Score -- Game Totals -- Final Statistics Mississippi State vs South Carolina 1/26/16 7 p.m. ET at Columbia, S.C. (Colonial Life Arena)

Mississippi State 74 • 8-11, 1-6 SEC

		Total	3-PTF		. Ke	Dour	IOS .							
**	Player	FG-FGA	FG-FGA	FT-FTA	Off	Def	Tot	PF	TP	Α	TO	Blk	Stl	Mir
20	Gavin Ware f	1-6	0-0	4-6	0	4	4	4	6	0	0	1	3	23
11	Q. Weatherspoon g	7-17	2-6	3-3	2	3	5	4	19	0	3	1	2	36
14	Malik Newman g	5-13	5-8	0-0	0	1	1	5	15	1	3	0	1	28
15	I.J. Ready g	6-8	3-3	5-5	1	3	4	3	20	7	1	0	3	30
32	Craig Sword g	3-11	0-2	4-7	1	4	5	5	10	2	2	4	0	34
01	Fred Thomas	0-3	0-3	0-0	0	0	0	1	0	0	1	3	0	21
04	Johnny Zuppardo	0-1	0-1	0-0	0	0	0	3	0	0	0	0	0	
23	Travis Daniels	0-0	0-0	1-2	3	1	4	3	1	1	2	1	1	13
35	Aric Holman	1-2	1-1	0-0	1	1	2	4	3	0	0	2	0	10
	Team				0	1	1							
	Totals	23-61	11-24	17-23	8	18	26	32	74	11	12	12	10	200

FG % 1st Half: 11-26 42.3% 2nd half: 12-35 34.3% Game: 23-61 37.7% 3FG % 1st Half: 3-9 33.3% 2nd half: 8-15 53.3% Game: 11-24 45.8% FT % 1st Half: 9-11 81.8% 2nd half: 8-12 66.7% Game: 17-23 73.9%

South Carolina 84 • 18-2, 5-2 SEC

			Total	3-Ptr		Re	bour	ıds į							
**	Player		FG-FGA	FG-FGA	FT-FTA	Off	Def	Tot	PF	TP	Α	TO	Blk	Stl	Min
14	CHATKEVICIUS, L.	f	2-4	0-1	0-0	0	2	2	3	4	0	2	1	0	14
24	CARRERA, Michael	f	10-16	2-3	12-15	3	12	15	2	34	0	3	3	1	37
25	KACINAS, Mindaugas	f	3-8	0-1	1-2	3	7	10	2	7	1	1	1	0	37
00	THORNWELL, Sindarius	g	4-9	1-1	6-6	1	3	4	3	15	2	3	1	1	24
15	DOZIER, PJ	g	2-4	0-0	2-4	2	0	2	4	6	3	4	1	1	13
01	STROMAN, Marcus		1-3	0-0	0-2	2	0	2	2	2	3	2	0	0	22
10	NOTICE, Duane		3-10	2-8	5-6	0	4	4	4	13	3	2	0	3	25
20	MCKIE, Justin		0-1	0-1	0-0	0	1	1	0	0	1	0	0	0	13
23	COBB, Eric		0-0	0-0	0-4	0	1	1	1	0	0	0	0	0	4
30	SILVA, Chris		1-3	0-0	1-2	3	2	5	4	3	0	1	0	0	11
	Team					4	1	5							
	Totals		26-58	5-15	27-41	18	33	51	25	84	13	18	7	6	200

FG % 1st Half: 15-35 42.9% 2nd half: 11-23 47.8% Game: 26-58 44.8% 3FG % 1st Half: 2-7 28.6% 2nd half: 3-8 37.5% Game: 5-15 33.3% FT % 1st Half: 11-16 68.8% 2nd half: 16-25 64.0% Game: 27-41 65.9%

Officials: Tim Gattis, Mark Whitehead, Roger Avers Technical fouls: Mississippi State-Johnny Zuppardo. South Carolina-None Attendance: 12764

Score by periods	1st	2nd	Total
Mississippi State	34	40	74
South Carolina	43	41	84

Last FG - MS 2nd-00:40, SC 2nd-04:26. Largest lead - MS by 4 1st-17:40, SC by 14 2nd-15:42. MS led for 04:14. SC led for 34:07. Game was tied for 0

In Off 2nd Fast
Paint T/O Chance Break Bench
18 22 13 13 4
36 18 14 4 18



CARRERA'S CAREER HIGHS

Points

Career 34, vs. Mississippi State (Jan. 26, 2016) 34, vs. Mississippi State (Jan. 26, 2016) Season

Field Goals

10, vs. Mississippi State (Jan. 26, 2016) Career Season 10, vs. Mississippi State (Jan. 26, 2016)

Field Goal Attempts

16, vs. Mississippi State (Jan. 26, 2016) Career 16, vs. Mississippi State (Jan. 26, 2016) Season 3-Point Field Goals

Career

3, 3x, last vs. St. John's (Dec. 22, 2015) Season 3, 3x, last vs. St. John's (Dec. 22, 2015)

3-Point Field Goal Attempts

6, twice, last vs. Missouri (Jan. 16, 2016) Season 6, twice, last vs. Missouri (Jan. 16, 2016) Free Throws

Career

12, vs. Mississippi State (Jan. 26, 2016) 12, vs. Mississippi State (Jan. 26, 2016) Season

Free Throw Attempts

Career 15, vs. Mississippi State (Jan. 26, 2016) Season 15, vs. Mississippi State (Jan. 26, 2016) Rebounds

Career

15, twice, last vs. Miss. State (Jan. 26, 2016) Season 15, vs. Mississippi State (Jan. 26, 2016)

Assists

Career 5, vs. Auburn (Jan. 12, 2013) 4, vs. DePaul (Nov. 20, 2015) Season

Blocks

Career 4, twice, last vs. Alabama (Feb. 15, 2014) 3, vs. Mississippi State (Jan. 26, 2016) Season

Steals

Career 4, at Texas A&M (Jan. 15, 2014) Season 3, twice, last vs. USF (Dec. 5, 2015)

Minutes Played

37, vs. Mississippi State (Jan. 26, 2016) Career 37, vs. Mississippi State (Jan. 26, 2016)

#24 - MICHAEL CARRERA

SENIOR | FORWARD | 6'5" | 214 | 3 LETTERS ANZOÁTEGUI, VENEZUELA/MONTROSE CHRISTIAN SCHOOL

SEASON NOTABLES

- Team's top returning rebounder after collecting 5.7 per game last season
- Has led the team in rebounding all three of his seasons at South Carolina, including a career high 7.2 per game during his rookie season (2012-13)
- Led team with four assists vs. DePaul, adding seven points and seven rebounds in 27 minutes
- Posted a season high with 17 points, adding four rebounds and two blocks in win vs. Hofstra
- Came a rebound shy of a double-double against Tulsa, with 16 points and nine rebounds in 29 minutes
- Scored 13 with four assists and a team-high three steals vs. Lipscomb
- Scored nine of his 16 points against Western Carolina during a game-changing 19-0 run in the first half
- · Led the team with a season-high 19 points in a win over USF, with three steals over 32 minutes
- Reached double figures in scoring for the fifth-straight game, scoring 10 with a pair of blocks vs. Drexel
- Passed 800 career points in the win over Clemson, highlighted by a pair of critical 3s in the first half
- Finished with his seventh career double-double after totaling 16 points with 12 rebounds against St. John's
- Put up another double-double against Memphis, with 16 points and 11 rebounds in 28 minutes
- Was a bright spot in the team's loss at Alabama, racking up his third double-double in a six-game span
- Foul trouble vs. Missouri, but scored seven points with five rebounds and three assists
- Scored a season-high 19 points in the overtime win at Ole Miss, scoring 17 in the second half and overtime
- Came one point shy of his career high, but set new personal bests in field goals made (8) at Tennessee
- Erupted for a career-high 34 points and 15 rebounds vs. Miss. State, becoming the first Gamecock to have a 30-10 game since Terry Dozier in 1987. He set career highs in five other categories in the win (Minutes, FGM, FGA, FT, FTA).

2015-16

Opponent	Date	GS	Min	FG-FGA	Pct	3FG-FGA	Pct	FT-FTA	Pct	Off	Def	Tot	Avg	PF	FO	A	TO	Blk	Stl	Pts	Avg
Norfolk State	11/14/15	*	26	1-8	0.125	1-4	.250	1-2	.500	1	5	6	6.0	1	0	1	2	1	1	4	4.0
Oral Roberts	11/16/15	*	15	3-5	.600	0-0	.000	2-2	1.000	2	4	6	6.0	3	0	2	0	0	1	8	6.0
vs. DePaul	11/20/15	*	27	2-3	.667	1-1	1.000	2-2	1.000	2	5	7	6.3	3	0	4	1	0	0	7	6.3
vs. Hofstra	11/22/15	*	27	7-11	.636	2-2	1.000	1-2	.500	1	3	4	5.8	3	0	1	1	2	0	17	9.0
vs. Tulsa	11/23/15	*	29	6-10	.600	1-2	.500	3-4	.750	4	5	9	6.4	4	0	2	0	0	0	16	10.4
Lipscomb	11/27/15	*	21	4-6	.667	2-3	.667	3-3	1.000	1	3	4	6.0	4	0	1	3	1	3	13	10.8
Western Carolina	11/30/15	*	26	4-7	.571	3-4	.750	5-5	1.000	0	2	2	5.4	1	0	2	2	2	2	16	11.6
USF	12/5/15	*	32	5-11	.455	3-6	.500	6-8	.750	0	7	7	5.6	2	0	1	3	1	3	19	12.5
Drexel	12/15/15	*	19	4-6	.667	0-0	.000	2-3	.667	0	3	3	5.3	4	0	0	0	2	1	10	12.2
at Clemson	12/18/15	*	27	5-9	.556	2-3	.667	2-2	1.000	4	2	6	5.4	3	0	1	1	1	0	14	12.4
vs. St. John's	12/22/15	*	30	6-10	.600	3-4	.750	1-1	1.000	3	9	12	6.0	4	0	3	2	0	1	16	12.7
Francis Marion	12/30/15	*	16	2-8	.250	1-5	.200	0-0	.000	0	2	2	5.7	2	0	2	3	0	1	5	12.1
Memphis	1/2/16	*	28	4-11	.364	2-3	.667	6-9	.667	5	6	11	6.1	4	0	1	3	1	0	16	12.4
at Auburn	1/5/16	*	23	4-9	.444	1-4	.250	3-5	.600	1	6	7	6.1	3	0	0	2	0	2	12	12.4
Vanderbilt	1/9/16	*	21	1-5	.200	0-2	.000	2-4	.500	2	6	8	6.3	5	1	1	2	1	0	4	11.8
at Alabama	1/13/16	*	32	5-10	.500	2-5	.400	2-2	1.000	1	9	10	6.5	2	0	1	4	1	1	14	11.9
Missouri	1/16/16	*	24	1-7	.142	0-6	.000	5-6	.833	1	4	5	6.4	4	0	3	1	0	1	7	11.6
at Ole Miss	1/19/16	*	30	6-8	.750	0-0	.000	7-8	.875	3	6	9	6.6	2	0	2	2	0	0	19	12.1
at Tennessee	1/23/16	*	28	8-14	.571	2-4	.500	4-4	1.000	2	6	8	6.6	2	0	0	2	0	0	22	12.6
Mississippi State	1/26/16	*	37	10-16	.625	2-3	.667	12-15	.800	3	12	15	7.1	2	0	0	3	3	1	34	13.7
Alabama	1/30/16																				
at Georgia	2/2/16																				
Texas A&M	2/6/16																				
LSU	2/10/16																				
Kentucky	2/13/16																				
at Missouri	2/16/16																				
Florida	2/20/16																				
Tennessee	2/24/16																				
at Mississippi State	2/27/16																				
Georgia	3/3/16																				
at Arkansas	3/5/16																				

CAREER STATISTICS

Seaso	GP-GS	Min	Avg	FG	FGA	Pct	3FG	3FGA	Pct	FT	FTA	Pct	Off	Def	Tot	Avg	PF	FO	Ast	TO	Blk	Stl	Pts	Avg
2012-	13 27-22	572	21.2	89	201	.443	7	20	.350	83	112	.741	80	115	195	7.2	85	5	17	51	17	9	268	9.9
2013-	14 33-20	649	19.7	64	169	.379	7	30	.233	63	100	.630	76	110	186	5.6	87	1	17	38	32	26	198	6.0
2014-	15 30-21	635	21.2	70	167	.419	12	39	.308	62	88	.705	65	107	172	5.7	88	3	12	32	20	12	214	7.1
2015-	16 20-20	518	25.9	88	174	.506	28	61	.459	69	87	.793	36	105	141	7.1	58	1	28	37	16	18	273	13.7
Totals	110-83	2347	21.6	311	711	437	54	150	360	277	387	716	257	437	694	63	318	10	74	158	85	65	953	87

Season	GP-GS	Min	Avg	FG	FGA	Pct	3FG	3FGA	Pct	FT	FTA	Pct	Off	Def	Tot	Avg	PF	FO	Ast	TO	Blk	Stl	Pts	Avg
2013	18-15	394	21.9	59	139	.424	5	15	.333	53	74	.716	54	77	131	7.3	57	4	11	32	8	8	176	9.8
2014	18-14	395	21.9	34	90	.378	3	13	.231	32	55	.582	49	69	118	6.6	52	1	9	18	19	16	103	5.7
2015	18-13	404	22.4	43	101	.426	7	24	.292	40	51	.784	46	69	107	6.4	54	2	9	21	12	6	133	7.4
2016	7-7	195	27.9	35	69	.507	7	24	.292	35	44	.795	13	49	62	8.9	20	1	7	16	5	5	112	16.0
Totals	61-49	1389	22.8	171	399	.429	22	76	.289	160	224	.714	162	264	426	7.0	183	8	36	87	44	35	524	8.6



CHATKEVICIUS' CAREER HIGHS

Points

Career 27, vs. Oral Roberts (Nov. 16, 2015) Season 27, vs. Oral Roberts (Nov. 16, 2015)

Field Goals

Career 9, vs. Oral Roberts (Nov. 16, 2015) Season 9, vs. Oral Roberts (Nov. 16, 2015)

Field Goal Attempts

Career 14, twice, last vs. Hofstra (Nov. 22, 2015) Season 14, twice, last vs. Hofstra (Nov. 22, 2015)

3-Point Field Goals

Career 2, twice, last vs. Oral Roberts (Nov. 16, 2015)

Season 2, vs. Oral Roberts (Nov. 16, 2015)

3-Point Field Goal Attempts

Career 3, vs. Oral Roberts (Nov. 16, 2015) Season 3, vs. Oral Roberts (Nov. 16, 2015)

Free Throws

Career 8, vs. Arkansas (March 13, 2014) Season 7, twice, last at Ole Miss (Jan. 19, 2016)

Free Throw Attempts

Career 11, vs. Oral Roberts (Nov. 16, 2015) Season 11, vs. Oral Roberts (Nov. 16, 2015)

Rebounds

Career 13, vs. UNC Asheville (Nov. 26, 2014) Season 10, twice, last at Ole Miss (Jan. 19, 2016)

Assists

Career 4, vs. Jacksonville (Dec. 7, 2012) Season 2, twice, last at Clemson (Dec. 18, 2015)

Blocks

Career 3, 8x, last vs. Drexel (Dec. 15, 2015)
Season 3, twice, last vs. Drexel (Dec. 15, 2015)

Season **Steals**

Career 3, at Tennessee (Feb. 8, 2014)

Season 2, 3x, last vs. Vanderbilt (Jan. 9, 2016)

Minutes Played

Career 35, at Ole Miss (Jan. 19, 2016) Season 35, at Ole Miss (Jan. 19, 2016)

#14 - LAIMONAS CHATKEVICIUS

SENIOR | FORWARD | 6'11" | 245 | 3 LETTERS KLAIPEDA, LITHUANIA/SOUTH KENT SCHOOL (CONN.)

SEASON NOTABLES

- Put together best season of his career during junior campaign, nearly doubling season scoring average and more than doubling blocked shots
- 1.3 blocks per game as a junior ranked eighth in the SEC
- Tallied a double-double in exhibition vs. Allen with 12 points and 13 rebounds, including five offensive boards
- 13 points with four rebounds, one assist and one block in 21 minutes in the opener vs. Norfolk State
- Erupted for 19 second-half points to set a new career high of 27 in a win over Oral Roberts
- Seven points and five rebounds, including three offensive boards, in win vs. DePaul
- Tallied 17 points and five rebounds along with a team high three blocks in win vs. Hofstra
- Scored 17 points in 27 minutes of play against Tulsa in the Paradise Jam finale
- Led the team for the second-straight game, posting his fifth double-figure outing of the season with 17 points vs. Lipscomb; a perfect 7-of-7 from the floor vs. the Bisons
- Finished with three blocks to go with nine points against Drexel
- Scored in double figures for the first time since Nov. 27, finishing with 11 against St. John's
- Battled through foul trouble to provide nine points and six rebounds in the second half against Memphis
- Played 28 minutes and recorded his first double-double of the season at Auburn (12 points, 10 rebounds)
- Tallied 10 points to go along with a team best two blocks and seven rebounds in win vs. Missouri
- Went for his second double-double of the conference season at Ole Miss, finishing with 17 points and 10 rebounds while playing a career-high 35 minutes

2015-16

Opponent	Date	GS	Min	FG-FGA	Pct	3FG-FGA	Pct	FT-FTA	Pct	Off	Def	Tot	Avg	PF	FO	A	TO	Blk	Stl	Pts	Avg
Norfolk State	11/14/15	*	21	5-8	.625	0-1	.000	3-3	1.000	3	1	4	4.0	2	0	1	0	1	0	13	13.0
Oral Roberts	11/16/15	*	25	9-14	.643	2-3	.667	7-11	.636	4	2	6	5.0	3	0	0	0	1	1	27	20.0
vs. DePaul	11/20/15	*	23	3-11	.272	0-1	.000	1-2	.500	3	2	5	5.0	3	0	0	1	1	0	7	15.7
vs. Hofstra	11/22/15	*	28	8-14	.571	0-0	.000	1-3	.333	3	2	5	5.0	1	0	1	0	3	1	17	16.0
vs. Tulsa	11/23/15	*	27	6-10	.600	1-1	1.000	4-4	1.000	0	3	3	4.6	4	0	0	0	1	1	17	16.2
Lipscomb	11/27/15	*	24	7-7	1.000	0-0	.000	3-3	1.000	1	2	3	4.3	3	0	1	2	1	1	17	16.3
Western Carolina	11/30/15	*	21	3-7	.429	0-0	.000	0-0	.000	1	4	5	4.4	2	0	1	2	1	0	6	14.9
USF	12/5/15	*	19	2-5	.400	0-1	.000	0-2	.000	1	4	5	4.5	2	0	2	1	0	2	4	13.5
Drexel	12/15/15	*	21	4-5	.800	1-2	.500	0-1	.000	1	2	3	4.3	3	0	1	3	3	0	9	13.0
at Clemson	12/18/15	*	20	1-2	.500	0-0	.000	2-3	.667	0	2	2	4.1	3	0	2	4	1	0	4	12.1
vs. St. John's	12/22/15	*	20	5-8	.625	1-1	1.000	0-0	.000	2	3	5	4.2	4	0	1	5	0	2	11	12.0
Francis Marion	12/30/15	*	11	0-1	.000	0-0	.000	0-0	.000	1	2	3	4.1	0	0	1	1	1	0	0	11.0
Memphis	1/2/16	*	13	2-6	.333	0-1	.000	5-6	.833	3	3	6	4.2	4	0	0	2	2	0	9	10.8
at Auburn	1/5/16	*	28	5-9	.556	0-2	.000	4-6	.667	4	6	10	4.6	1	0	0	4	0	0	12	10.9
Vanderbilt	1/9/16	*	22	4-7	.571	0-1	.000	1-2	.500	2	2	4	4.6	3	0	1	2	1	2	9	10.8
at Alabama	1/13/16	*	18	3-7	.429	0-2	.000	0-0	.000	3	0	3	4.5	2	0	0	4	0	0	6	10.5
Missouri	1/16/16	*	32	4-8	.500	0-0	.000	2-4	.500	2	5	7	4.6	2	0	1	3	2	0	10	10.5
at Ole Miss	1/19/16	*	35	5-9	.556	0-0	.000	7-7	1.000	5	5	10	4.9	3	0	0	0	1	1	17	10.8
at Tennessee	1/23/16	*	24	2-6	.333	0-1	.000	4-5	.800	3	1	4	4.9	3	0	1	2	1	1	8	10.7
Mississippi State	1/26/16	*	14	2-4	.500	0-1	.000	0-0	.000	0	2	2	4.8	3	0	0	2	1	0	4	10.4
Alabama	1/30/16																				
at Georgia	2/2/16																				
Texas A&M	2/6/16																				
LSU	2/10/16																				
Kentucky	2/13/16																				
at Missouri	2/16/16																				
Florida	2/20/16																				
Tennessee	2/24/16																				
at Mississippi State	2/27/16																				
Georgia	3/3/16																				
at Arkansas	3/5/16																				

CAREER STATISTICS

Season	GP-GS	Min	Avg	FG	FGA	Pct	3FG	3FGA	Pct	FT	FTA	Pct	Off	Def	Tot	Avg	PF	FO	Ast	TO	Blk	Stl	Pts	Avg
2012-13	23-10	304	13.2	38	85	.447	3	10	.300	22	36	.611	28	46	74	3.2	42	1	12	32	13	3	101	4.4
2013-14	33-1	426	12.9	65	121	.537	0	1	.000	29	42	.690	40	94	134	4.1	78	2	13	32	20	13	159	4.8
2014-15	33-26	753	22.8	118	237	.498	8	27	.296	40	55	.727	52	120	172	5.2	74	2	21	45	44	11	284	8.6
2015-16	20-20	446	22.3	80	148	.541	5	18	.278	42	59	.712	42	53	95	4.8	51	0	14	38	22	12	207	10.4
Totals	109-57	1915	177	301	591	509	16	56	286	133	192	693	162	313	475	44	245	5	60	147	99	30	751	6.9

Season	GP-GS	Min	Avg	FG	FGA	Pct	3FG	3FGA	Pct	FT	FTA	Pct	Off	Def	Tot	Avg	PF	FO	Ast	TO	Blk	Stl	Pts	Avg
2013	15-10	214	14.3	23	59	.390	2	7	.286	19	28	.679	17	35	52	3.5	30	1	5	22	11	2	67	4.5
2014	18-1	241	13.4	36	64	.563	0	1	.000	10	17	.588	19	53	72	4.0	51	2	9	22	12	9	82	4.6
2015	18-16	418	23.2	57	125	.456	4	17	.235	21	29	.724	25	64	89	4.9	46	1	13	19	22	5	139	7.7
2016	7-7	173	24.7	25	50	.500	0	7	.000	16	21	.762	19	21	40	5.7	17	0	3	17	6	4	66	9.4
Totals	58-34	1046	18.0	141	298	.473	6	32	.188	66	95	.695	80	173	251	4.4	144	4	30	80	51	20	354	6.1



KACINAS' CAREER HIGHS

Points

Career 23, vs. DePaul (Nov. 20, 2015)

Season 23, vs. DePaul (Nov. 20, 2015)

Field Goals

Career 9, vs. Hofstra (Nov. 22, 2015) Season 9, vs. Hofstra (Nov. 22, 2015)

Field Goal Attempts

Career 13, vs. DePaul (Nov. 20, 2015) Season 13, vs. DePaul (Nov. 20, 2015)

3-Point Field Goals

Career 2, 3x, last vs. Western Carolina (Nov. 30, 2015)

eason 2, vs. Western Carolina (Nov. 30, 2015)

3-Point Field Goal Attempts

Career 5, vs. DePaul (Nov. 20, 2015) Season 5, vs. DePaul (Nov. 20, 2015)

Free Throws

Career 10, vs. DePaul (Nov. 20, 2015) Season 10, vs. DePaul (Nov. 20, 2015)

Free Throw Attempts

Career 15, vs. DePaul (Nov. 20, 2015) Season 15, vs. DePaul (Nov. 20, 2015)

Rebounds

Career 14, vs. Longwood (Nov. 9, 2013)
Season 13, vs. Oral Roberts (Nov. 16, 2015)

Assists

Career 3, 4x, last vs. Oklahoma St. (Dec. 6, 2014) Season 2, 5x, last vs. St. John's (Dec. 22, 2015)

Blocks

Career 3, vs. Appalachian State (Dec. 19, 2012) Season 2, 3x, last vs. Missouri (Jan. 16, 2016)

Steals

Career 4, at Marshall (Dec. 1, 2014) Season 2, vs. Memphis (Jan. 2, 2016)

Minutes Played

Career 37, twice, last vs. Miss. State (Jan. 26, 2016) Season 37, twice, last vs. Miss. State (Jan. 26, 2016)

#25 - MINDAUGAS KACINAS

SENIOR | FORWARD | 6'7" | 229 | 3 LETTERS

KLAIPEDA, LITHUANIA/WORD OF LIFE FIRE TRADITIONAL SCHOOL

SEASON NOTABLES

- Averaged 2.3 offensive rebounds per game as a junior
- DNP in exhibition vs. Allen due to lower back pain
- Earned the start in the opener vs. Norfolk State, posting eight points, with four rebounds and two assists in 28 minutes
- Recorded his fourth career double double in a win over Oral Roberts, leading the team with 13 rebounds to go with 12 points.
- Scored a career high with 23 points, while hitting career marks with 10 makes at the foul line on 13 attempts, to lead Gamecocks in win vs. DePaul
- Led the Gamecocks for the second straight game with 18 points and five rebounds in win vs. Hofstra at the Paradise Iam
- Scored 11 points with eight rebounds against Tulsa, and earned a spot on the Paradise Jam all-tournament team for his efforts through the week
- Another steady performance vs. Lipscomb, scoring 15 points with six rebounds and a block; hit 7-of-10 from the floor vs. the Bisons
- Recorded his fifth career double-double against Western Carolina, hitting 8-of-11 attempts with 11 rebounds
- Played a career-high 37 minutes against Clemson, scoring 10 points with four rebounds
- Scored 12 points of 5-of-8 shooting against Francis Marion
- Hit five field goals for 13 points to go with four rebounds in the win over Vanderbilt
- 14 points to go along with five rebounds and two blocks in win vs. Missouri
- Scored 10 points of 5-of-6 field goals in the win at Ole Miss
- Finished with his third double-digit rebounding effort of the season against Miss. State, pulling in 10

2015-16

Opponent	Date	GS	Min	FG-FGA	Pct	3FG-FGA	Pct	FT-FTA	Pct	Off	Def	Tot	Avg	PF	FO	A	ТО	Blk	Stl	Pts	Avg
Norfolk State	11/14/15	*	28	2-7	.285	1-3	.333	3-4	.750	3	1	4	4.0	2	0	2	1	0	0	8	8.0
Oral Roberts	11/16/15	*	33	4=10	.400	0-2	.000	4-4	1.000	6	7	13	8.5	2	0	2	2	1	0	12	10.0
vs. DePaul	11/20/15	*	33	6-13	.461	1-5	.200	10-15	.667	4	1	5	7.3	2	0	1	1	2	0	23	14.3
vs. Hofstra	11/22/15	*	31	9-10	.900	0-1	.000	0-1	.000	2	3	5	6.8	3	0	1	2	0	1	18	15.3
vs. Tulsa	11/23/15	*	32	4-6	.667	1-2	.500	2-4	.500	1	7	8	7.0	2	0	2	0	0	0	11	14.4
Lipscomb	11/27/15	*	30	7-10	.700	0-1	.000	1-2	.500	2	4	6	6.8	2	0	0	1	1	0	15	14.5
Western Carolina	11/30/15	*	26	8-11	.727	2-2	1.000	2-2	1.000	5	6	11	7.4	1	0	0	0	0	1	20	15.3
USF	12/5/15	*	28	4-4	1.000	0-0	.000	0-1	.000	2	1	3	6.9	2	0	1	2	0	1	8	14.4
Drexel	12/15/15	*	11	2-2	1.000	1-1	1.000	0-1	.000	0	2	2	6.3	3	0	0	1	0	0	5	13.3
at Clemson	12/18/15	*	37	4-10	.400	1-2	.500	1-1	1.000	0	4	4	6.1	1	0	2	0	0	0	10	13.0
vs. St. John's	12/22/15	*	33	3-7	.429	0-2	.000	0-2	.000	2	2	4	5.9	1	0	2	1	0	1	6	12.4
Francis Marion	12/30/15	*	24	5-8	.625	1-1	1.000	1-2	.500	0	5	5	5.8	2	0	0	2	1	0	12	12.3
Memphis	1/2/16	*	36	2-7	.286	0-3	.000	4-4	1.000	1	4	5	5.8	1	0	1	2	2	2	8	12.0
at Auburn	1/5/16	*	30	2-4	.500	0-1	.000	3-4	.750	0	2	2	5.5	1	0	1	2	0	1	7	11.6
Vanderbilt	1/9/16	*	33	5-10	.500	0-2	.000	3-6	.500	1	3	4	5.4	3	0	0	2	0	0	13	11.7
at Alabama	1/13/16	*	31	2-8	.250	0-2	.000	2-4	.500	4	1	5	5.4	1	0	1	1	0	0	6	11.4
Missouri	1/16/16	*	33	6-8	.750	0-1	.000	2-4	.500	5	0	5	5.4	0	0	0	0	2	0	14	11.5
at Ole Miss	1/19/16	*	29	5-6	.833	0-0	.000	0-0	.000	2	5	7	5.4	0	0	0	1	1	0	10	11.4
at Tennessee	1/23/16	*	28	1-5	.200	0-1	.000	0-0	.000	1	3	4	5.4	3	0	0	0	0	1	2	10.9
Mississippi State	1/26/16	*	37	3-8	.375	0-1	.000	1-2	.500	3	7	10	5.6	2	0	1	1	1	0	7	10.8
Alabama	1/30/16																				
at Georgia	2/2/16																				
Texas A&M	2/6/16																				
LSU	2/10/16																				
Kentucky	2/13/16																				
at Missouri	2/16/16																				
Florida	2/20/16																				
Tennessee	2/24/16																				
at Mississippi State	2/27/16																				
Georgia	3/3/16																				
at Arkansas	3/5/16																				

CAREER STATISTICS

Season	GP-GS	Min	Avg	FG	FGA	Pct	3FG	3FGA	Pct	FT	FTA	Pct	Off	Def	Tot	Avg	PF	FO	Ast	TO	Blk	Stl	Pts	Avg
2012-13	31-9	606	19.5	57	110	.518	4	20	.200	34	50	.680	50	66	116	3.7	67	1	21	46	15	10	152	4.9
2013-14	34-27	818	24.1	70	126	.556	0	2	.000	50	77	.649	80	95	175	5.1	103	4	12	53	21	31	190	5.6
2014-15	33-0	710	21.5	74	132	.561	9	29	.310	43	59	.729	77	91	168	5.1	82	3	18	34	14	20	200	6.1
2015-16	20-20	603	30.2	84	154	.545	8	33	.242	39	63	.619	44	68	112	5.6	34	0	17	22	11	9	215	10.8
Totale	118-56	2737	23.2	285	522	546	21	8/1	250	166	249	667	251	320	571	4.8	286	Q	68	155	61	70	757	64

Season	GP-GS	Min	Avg	FG	FGA	Pct	3FG	3FGA	Pct	FT	FTA	Pct	Off	Def	Tot	Avg	PF	FO	Ast	TO	Blk	Stl	Pts	Avg
2013	17-4	255	15.0	16	40	.400	1	7	.143	11	16	.688	14	27	41	2.4	32	0	7	18	2	4	44	2.6
2014	18-11	382	21.2	34	57	.596	0	0	.000	24	36	.667	38	38	76	4.2	58	2	2	23	13	20	92	5.1
2015	18-0	375	20.8	40	72	.556	6	18	.333	19	30	.633	37	42	79	4.4	50	2	9	17	7	6	105	5.8
2016	7-7	221	31.6	24	49	.490	0	8	.000	11	20	.550	16	21	37	5.3	10	0	3	7	4	2	59	8.4
Totals	60-22	1233	20.6	114	218	.523	7	33	.212	65	102	.637	105	128	233	3.9	150	4	21	65	26	32	300	5.0



#20 - JUSTIN MCKIE

JUNIOR | GUARD | 6'4" | 197 | 2 LETTERS COLUMBIA, S.C./IRMO

SEASON NOTABLES

- Put up career numbers in every major category as a sophomore, averaging 3.2 points and 1.8 rebounds in 11.3 minutes per game
- Tallied three points and three assists in exhibition vs. Allen
- Saw action in the opener vs. Norfolk State, scoring five points and collecting one rebound
- Played a season high 19 minutes vs. Lipscomb, scoring six points and dishing a career-high five assists
- Saw action vs. Missouri, scoring two points, with an assist and a steal
- Scored two points with two rebounds at Tennessee
- Played 13 minutes in the win over Mississippi State

MCKIE'S CAREER HIGHS

Points

Career 12, at Marshall (Dec. 1, 2014) Season 6, vs. Lipscomb (Nov. 27, 2015)

Field Goals

Career 5, at Marshall (Dec. 1, 2014) Season 3, vs. Lipscomb (Nov. 27, 2015)

Field Goal Attempts

Career 8, at Marshall (Dec. 1, 2014)
Season 6, twice, last vs. Lipscomb (Nov. 27, 3

Season 6, twice, last vs. Lipscomb (Nov. 27, 2015)

3-Point Field Goals

Career 2, twice, last vs. UNC Asheville (Nov. 26, 2014) Season 1, twice, last vs. Francis Marion (Dec. 30, 2015)

3-Point Field Goal Attempts

Career 3, 3x, last vs. Oral Roberts (Nov. 16, 2015) Season 3, twice, last vs. Lipscomb (Nov. 27, 2015)

Free Throws

Career 4, vs. Florida (Jan. 7, 2015)

Season 2, twice, last vs. Missouri (Jan. 16, 2016)

Free Throw Attempts

Career 4, 3x, last vs. Missouri (Jan. 16, 2016)

Season 4, vs. Missouri (Jan. 16, 2016)

Rebounds

Career 4, 6x, last vs. Miss. State (Feb. 28, 2015) Season 2, 3x, last vs. Francis Marion (Dec. 30, 2015)

Assists Career

Career 5, vs. Lipscomb (Nov. 27, 2015) Season 5, vs. Lipscomb (Nov. 27, 2015)

Blocks Career

1, vs. Oklahoma St. (Dec. 6, 2014)

Season **Steals**

Career 2, vs. Oklahoma St. (Dec. 6, 2014) Season 1, twice, last vs. Missouri (Jan. 16, 2016)

Minutes Played

Career 23, vs. Miss. State (Feb. 28, 2015) Season 19, vs. Lipscomb (Nov. 27, 2015)


2015-16

Opponent	Date	GS	Min	FG-FGA	Pct	3FG-FGA	Pct	FT-FTA	Pct	Off	Def	Tot	Avg	PF	FO	A	TO	Blk	Stl	Pts	Avg
Norfolk State	11/14/15		3	1-2	.500	1-2	.500	2-2	1.000	0	1	1	1.0	0	0	0	0	0	0	5	5.0
Oral Roberts	11/16/15		12	0-6	.000	0-3	.000	0-0	.000	1	1	2	1.5	2	0	0	0	0	0	0	2.5
vs. DePaul	11/20/15		8	0-0	.000	0-0	.000	0-0	.000	0	1	1	1.3	0	0	0	0	0	0	0	1.7
vs. Hofstra	11/22/15		-	-	-	-	-	-	-DN	NP - C	Coach's	Decis	on -	-	-	-	-	-	-	-	-
vs. Tulsa	11/23/15		2	0-0	.000	0-0	.000	0-0	.000	0	0	0	1.0	0	0	0	0	0	0	0	1.3
Lipscomb	11/27/15		19	3-6	.500	0-3	.000	0-0	.000	0	1	1	1.0	2	0	5	0	0	1	6	2.2
Western Carolina	11/30/15		10	0-3	.000	0-1	.000	1-2	.500	0	0	0	0.8	1	0	4	0	0	0	1	2.0
USF	12/5/15		7	0-0	.000	0-0	.000	0-0	.000	0	2	2	1.0	0	0	0	0	0	0	0	1.7
Drexel	12/15/15		11	1-4	.250	0-1	.000	1-2	.500	1	0	1	1.0	2	0	1	0	0	0	3	1.9
at Clemson	12/18/15		8	1-1	1.000	0-0	.000	0-0	.000	1	0	1	1.0	0	0	0	1	0	0	2	1.9
vs. St. John's	12/22/15		1	0-0	.000	0-0	.000	0-0	.000	0	0	0	0.9	1	0	1	0	0	0	0	1.7
Francis Marion	12/30/15		9	1-3	.333	1-1	1.000	0-0	.000	0	2	2	1.0	1	0	1	0	0	2	3	1.8
Memphis	1/2/16		1	0-0	.000	0-0	.000	0-0	.000	0	0	0	0.9	0	0	0	0	0	0	0	1.7
at Auburn	1/5/16		-	-	-	-	-	-	-DN	NP - C	Coach's	Decis	on -	-	-	-	-	-	-	-	-
Vanderbilt	1/9/16		1	0-0	.000	0-0	.000	0-0	.000	0	1	1	0.9	0	0	0	0	0	0	0	1.5
at Alabama	1/13/16		9	0-0	.000	0-0	.000	0-0	.000	0	1	1	0.9	0	0	3	0	0	0	0	1.4
Missouri	1/16/16		13	0-3	.000	0-1	.000	2-4	.500	0	0	0	0.9	0	0	1	1	0	1	2	1.5
at Ole Miss	1/19/16		4	0-1	.000	0-0	.000	0-0	.000	0	0	0	0.8	0	0	0	2	0	0	0	1.4
at Tennessee	1/23/16		3	1-3	.333	0-0	.000	0-0	.000	2	0	2	0.9	1	0	0	0	0	0	2	1.5
Mississippi State	1/26/16		13	0-1	.000	0-0	.000	0-0	.000	0	1	1	0.9	0	0	1	0	0	0	0	1.3
Alabama	1/30/16																				
at Georgia	2/2/16																				
Texas A&M	2/6/16																				
LSU	2/10/16																				
Kentucky	2/13/16																				
at Missouri	2/16/16																				
Florida	2/20/16																				
Tennessee	2/24/16																				
at Mississippi State	2/27/16																				
Georgia	3/3/16																				
at Arkansas	3/5/16																				

CAREER STATISTICS

Season	GP-GS	Min	Avg	FG	FGA	Pct	3FG	3FGA	Pct	FT	FTA	Pct	Off	Def	Tot	Avg	PF	FO	Ast	TO	Blk	Stl	Pts	Avg
2013-14	17-0	80	4.7	3	17	.176	1	8	.125	2	4	.500	4	12	16	0.9	8	0	5	5	0	3	9	0.5
2014-15	25-0	282	11.3	26	67	.388	11	36	.306	18	23	.783	11	33	44	1.8	20	0	8	11	3	9	81	3.2
2015-16	18-0	134	7.4	8	33	.242	2	12	.167	6	10	.600	5	11	16	0.9	10	0	17	4	1	2	24	1.3
Totals	59-0	496	83	37	117	316	14	56	250	26	37	703	20	56	76	13	38	0	30	20	4	14	114	19

Season	GP-GS	Min	Avg	FG	FGA	Pct	3FG	3FGA	Pct	FT	FTA	Pct	Off	Def	Tot	Avg	PF	FO	Ast	TO	Blk	Stl	Pts	Avg
2014	9-0	56	6.2	2	11	.182	1	5	.200	0	0	.000	1	9	10	1.1	7	0	5	5	0	2	5	0.6
2015	12-0	130	10.8	5	21	.238	2	11	.182	6	6 1	.000	6	12	18	1.5	10	0	1	6	1	2	18	1.5
2016	6-0	43	7.2	1	8	.125	0	1	.000	2	4	.500	2	3	5	0.8	1	0	5	3	0	1	4	0.7
Totals	27-0	216	8.5	8	40	.200	3	17	.176	8	10	.800	9	24	33	1.2	18	0	11	14	1	5	27	1.0



NOTICE'S CAREER HIGHS

Points

Career 27, at Marshall (Dec. 1, 2014) Season 20, vs. St. John's (Dec. 22, 2015)

Field Goals

Career 10, at Marshall (Dec. 1, 2014) Season 7, vs. St. John's (Dec. 22, 2015)

Field Goal Attempts

Career 18, twice, last at LSU (Jan. 28, 2015) Season 16, vs. Lipscomb (Nov. 27, 2015)

3-Point Field Goals

Career 5, vs. Clemson (Dec. 20, 2014)
Season 4, twice, last at Ole Miss (Jan. 19, 2016)

3-Point Field Goal Attempts

Career 11, twice, last at Alabama (Feb. 24, 2015) Season 8, twice, last vs. Miss. State (Jan. 26, 2016)

Free Throws

Career 12, vs. Memphis (Jan. 2, 2016) Season 12, vs. Memphis (Jan. 2, 2016)

Free Throw Attempts

Career 12, vs. Memphis (Jan. 2, 2016) Season 12, vs. Memphis (Jan. 2, 2016)

Rebounds

Career 8, vs. Auburn (March 12, 2014) Season 6, vs. Memphis (Jan. 2, 2016)

Assists

Career 8, vs. S.C. State (Jan. 3, 2014)

Season 5, twice, last at Tennessee (Jan. 23, 2016)

Blocks

Career 1, 8x, vs. Lipscomb (Nov. 27, 2015) Season 1, vs. Lipscomb (Nov. 27, 2015)

Steals

Career 3, 5x, last, vs. Miss. State (Jan. 26, 2016) Season 3, twice, last vs. Miss. State (Jan. 26, 2016)

Minutes Played

Career 40, vs. Texas A&M (Feb. 21, 2015) Season 33, vs. Memphis (Jan. 2, 2016)

#10 - DUANE NOTICE

JUNIOR | GUARD | 6'2" | 218 | 2 LETTERS

WOODBRIDGE, ONTARIO, CANADA/ST. THOMAS MORE (OAKDALE, CONN.)

SEASON NOTABLES

- Is Carolina's top returning scorer after averaging 11.7 points per game last season, posting 20 double-figure scoring games, including three 20-point performances
- Also team's top returning threat from beyond the arc after hitting 36.3 percent of his attempts from 3 last season
- Scored three points, dished two assists in exhibition vs. Allen
- Scored a team high 14 points off the bench vs. Norfolk State, hitting three 3s and dishing three assists in 20 minutes
- Hit four 3-pointers and scored 18 points in a win over Oral Roberts
- Perfect 2-of-2 from 3-point range in win vs. DePaul, scoring 11 points, all in the first half
- Converted a career-high 7-of-10 attempts from the free throw line against Tulsa, finishing with 11 points
- Season high five assists to go along with 16 points and matched a career high with three steals in win vs. Lipscomb
- Went for 15 points in just 19 minutes off the bench against USF, converting 6-of-8 attempts from the field
- Hit a pair of critical 3-pointers in the second half of the team's win over Clemson, finishing with 10 points
- Scored 20 points off the bench against St. John's, hitting 7-of-10 field goals in 28 minutes
- Was a perfect 12-of-12 at the free throw line against Memphis, a new career high, and added a season-best six rebounds
- Scored 20 points off the bench against St. John's, hitting 7-of-10 field goals in 28 minutes
- Hit three 3-pointers and scored 12 points off the bench at Auburn
- Six points and five assists in win vs. Missouri
- Hit four 3-pointers at Ole Miss, finishing with 14 points in 27 minutess of action
- Matched a season high with five assists and added in 14 points off the bench at Tennessee
- Scored 13 points with a career-high three steals in the win over Mississippi State


2015-16

2013-10	,																					
Opponent	Date	GS	Min	FG-FGA		3FG-FGA	Pct	FT-FTA		Off	Def	Tot	Avg		FO		TO	Blk	Stl	Pts	Avg	
Norfolk State	11/14/15		20	4-11	.364	3-6	.500	3-3	1.000	1	2	3	3.0	3	0	3	0	0	0	14	14.0	
Oral Roberts	11/16/15		27	6-12	.500	4-7	.571	2-2	1.000	1	3	4	3.5	1	0	0	1	0	2	18	16.0	
vs. DePaul	11/20/15		23	3-8	.375	2-2	1.000	3-4	.750	1	1	2	3.0	2	0	3	1	0	1	11	14.3	
vs. Hofstra	11/22/15		25	2-7	.285	1-2	.500	2-2	1.000	1	0	1	2.5	0	0	3	0	0	1	7	12.5	
vs. Tulsa	11/23/15		29	2-7	.285	0-1	.000	7-10	.700	0	0	0	2.0	0	0	1	1	0	0	11	12.2	
Lipscomb	11/27/15		24	5-16	.312	2-6	.333	4-5	.800	2	3	5	2.5	2	0	5	0	1	3	16	12.8	
Western Carolina	11/30/15		12	3-6	.500	1-4	.250	0-0	.000	0	0	0	2.1	2	0	0	2	0	0	7	12.0	
USF	12/5/15		19	6-8	.750	2-4	.500	1-1	1.000	0	3	3	2.3	0	0	2	1	0	1	15	12.4	
Drexel	12/15/15		19	2-6	.333	0-3	.000	1-2	.500	1	1	2	2.2	0	0	0	2	0	1	5	11.6	
at Clemson	12/18/15		23	3-10	.300	3-7	.429	1-2	.500	0	2	2	2.1	1	0	1	1	0	0	10	11.4	
vs. St. John's	12/22/15		28	7-10	.700	2-2	1.000	4-5	.800	0	0	0	2.0	2	0	1	2	0	2	20	12.2	
Francis Marion	12/30/15		18	3-9	.333	3-7	.429	1-2	.500	0	0	0	1.8	1	0	1	0	0	2	10	12.0	
Memphis	1/2/16		33	1-8	.125	1-6	.167	12-12	1.000	0	6	6	2.2	2	0	3	1	0	0	15	12.2	
at Auburn	1/5/16		32	4-10	.400	3-6	.500	1-2	.500	0	3	3	2.2	1	0	2	0	0	1	12	12.2	
Vanderbilt	1/9/16		31	2-7	.286	2-4	.500	2-2	1.000	1	1	2	2.2	0	0	4	3	0	0	8	11.9	
at Alabama	1/13/16		22	2-8	.250	0-4	.000	3-3	1.000	0	1	1	2.1	1	0	3	0	0	0	7	11.6	
Missouri	1/16/16		29	2-10	.200	1-6	.166	1-2	.500	1	4	5	2.3	0	0	2	1	0	1	6	11.3	
at Ole Miss	1/19/16		27	5-13	.385	4-8	.500	0-0	.000	0	0	0	2.2	2	0	1	2	0	0	14	11.4	
at Tennessee	1/23/16		27	5-8	.625	2-4	.500	2-4	.500	1	3	4	2.3	3	0	5	1	0	0	14	11.6	
Mississippi State	1/26/16		25	3-10	.300	2-8	.250	5-6	833	0	4	4	2.4	4	0	3	2	0	3	13	11.7	
Alabama	1/30/16																					
at Georgia	2/2/16																					
Texas A&M	2/6/16																					
LSU	2/10/16																					
Kentucky	2/13/16																					
at Missouri	2/16/16																					
Florida	2/20/16																					
Tennessee	2/24/16																					
at Mississippi State	2/27/16																					
Georgia	3/3/16																					
at Arkansas	3/5/16																					

CAREER STATISTICS

				_																				
Season	GP-GS	Min	Avg	FG	FGA	Pct	3FG	3FGA	Pct	FT	FTA	Pct	Off	Def	Tot	Avg	PF	FO	Ast	TO	Blk	Stl	Pts	Avg
2013-14	34-22	856	25.2	90	237	.380	21	58	.362	78	116	.672	35	64	99	2.9	72	2	99	89	4	20	279	8.2
2014-15	33-33	987	29.9	127	337	.377	61	168	.363	72	91	.791	20	67	87	2.6	61	0	89	60	4	29	387	11.7
2015-16	20-0	493	24.7	70	184	.380	38	97	.392	55	69	.797	10	37	47	2.4	27	0	43	21	1	18	233	11.7
Totals	87-55	2336	26.9	287	758	.379	120	323	.372	205	276	.743	65	168	233	2.7	160	2	231	170	9	67	899	10.3

Season	GP-GS	Min	Avg	FG	FGA	Pct	3FG	3FGA	Pct	FT	FTA	Pct	Off	Def	Tot	Avg	PF	FO	Ast	TO	Blk	Stl	Pts	Avg
2014	18-14	516	28.7	48	133	.361	8	30	.267	46	71	.648	19	34	53	2.9	41	1	50	58	1	11	150	8.3
2015	18-18	548	30.4	62	191	.325	33	102	.324	26	36	.722	12	35	47	2.6	35	0	48	30	2	11	183	10.2
2016	7-0	193	27.6	23	66	.348	14	40	.350	14	19	.737	3	16	19	2.7	11	0	20	9	0	5	74	10.6
Totals	43-32	1257	29.2	133	390	.341	55	172	.320	86	126	.683	34	85	119	2.8	87	1	118	97	3	27	407	9.5



THORNWELL'S CAREER HIGHS

Points

Career 26, at Georgia (Jan. 22, 2014)

Season 22, twice, last vs. Missouri (Jan. 16, 2016)

Field Goals

9, 2x, last at Mississippi State (March 8, 2014) Career

7, vs. Missouri (Jan. 16, 2016) Season

Field Goal Attempts

Career 24, vs. Charlotte (Nov. 21, 2014)

15, twice, last at Ole Miss (Jan. 19, 2016) Season

3-Point Field Goals

5, at Auburn (Jan. 5, 2016) Career 5, at Auburn (Jan. 5, 2016) 3-Point Field Goal Attempts

10, twice, last vs. Charlotte (Nov. 21, 2014) Career

8, at Auburn (Jan. 5, 2016) Season

Free Throws

10, twice, last vs. Georgia (Feb. 22, 2014) Career

Season 9, vs. Memphis (Jan. 2, 2016)

Free Throw Attempts

Career 14, vs. Memphis (Jan. 2, 2016) 14, vs. Memphis (Jan. 2, 2016) Season

Rebounds

11, 2x, last at Mississippi State (March 8, 2014) Career

Season 10, vs. DePaul (Nov. 20, 2015)

Assists Career

9, vs. Auburn (Feb. 5, 2014)

7, twice, last at Auburn (Jan. 5, 2016) Season

Blocks

Career 2, 8x, vs. Memphis (Jan. 2, 2016)

2, twice, last vs. Memphis (Jan. 2, 2016) Season

Steals

Career 6, vs. UNC Asheville (Nov. 26, 2014)

Season 5, vs. Tulsa (Nov. 23, 2015)

Minutes Played

41, at Ole Miss (Jan. 19, 2016) Career 41, at Ole Miss (Jan. 19, 2016)

#0 - SINDARIUS THORNWELL

JUNIOR | GUARD | 6'5" | 215 | 2 LETTERS LANCASTER, S.C./OAK HILL ACADEMY (WILSON, VA.)

SEASON NOTABLES

- Enters this season healthy after dealing with knee tendonitis last season
- Has 821 career points entering his junior campaign
- Has scored in double figures in 45 of his 67 career games, including nine 20-point performances
- Led all scorers with 17 points, while collecting three rebounds in exhibition vs. Allen
- · Along with Notice, led the team with 14 points, hitting a three and posting a 7-of-9 effort from the free throw line, while also dishing two assists with three steals in opener vs. Norfolk State
- Passed out seven assists without committing a turnover in a win over Oral Roberts
- Posted fourth-career double-double with 10 points and a team high 10 rebounds in win vs. DePaul
- 14 points on 4-of-8 shooting vs. Hofstra, also pulled down team high nine rebounds with six assists
- Scored season highs with 16 points with five steals in the Paradise Jam championship against Tulsa, and earned tournament MVP honors
- · Came two rebounds shy of a double-double against Western Carolina, adding in 10 points and three assists
- Hit a season-high six field goals against USF, finishing with 15 points
- Scored 13 points with five assists and four rebounds against Drexel
- Pulled down nine rebounds and lit up the arena with a momentum-swinging dunk against Clemson
- Scored a season-high 18 points against Memphis, adding three steals and six rebounds in 36 minutes
- Went for his 10th career 20-point game at Auburn, hitting five 3-pointers along with seven assists and three steals in 36 minutes
- Reached 1,000 career points in the win over Vanderbilt, finishing with 19 points and eight rebounds
- Matched season high with 22 points, 5 rebounds, 4 assists and 3 steals in win vs. Missouri
- Played a season-high 41 minutes in the overtime win at Ole Miss, dishing out six assists
- Broke out of a shooting slump with 15 points on 4-of-9 shooting in the win over Mississippi State

2015-16

2013-10)																				
Opponent	Date	GS	Min	FG-FGA	Pct	3FG-FGA	Pct	FT-FTA	Pct	Off	Def	Tot	Avg	PF	FO	A	TO	Blk	Stl	Pts	Avg
Norfolk State	11/14/15	*	31	3-9	.333	1-3	.333	7-9	.778	0	4	4	4.0	2	0	2	3	0	3	14	14.0
Oral Roberts	11/16/15	*	32	3-15	.200	1-4	.250	4-6	.667	1	2	3	3.5	1	0	7	0	0	0	11	12.5
vs. DePaul	11/20/15	*	31	4-10	.400	0-1	.000	2-3	.667	3	7	10	5.7	3	0	3	3	0	2	10	11.7
vs. Hofstra	11/22/15	*	33	4-8	.500	0-2	.000	6-8	.750	1	8	9	6.5	1	0	6	0	0	0	14	12.3
vs. Tulsa	11/23/15	*	30	4-10	.400	2-4	.500	606	1.000	0	3	3	5.8	3	0	2	2	0	5	16	13.0
Lipscomb	11/27/15	*	30	0-5	.000	0-3	.000	2-4	.500	0	5	5	5.7	2	0	6	4	0	2	2	11.2
Western Carolina	11/30/15	*	25	3-12	.250	2-6	.333	2-2	1.000	2	6	8	6.0	0	0	3	3	0	2	10	11.0
USF	12/5/15	*	27	6-13	.462	2-7	.286	1-1	1.000	0	0	0	5.3	2	0	2	1	0	0	15	11.5
Drexel	12/15/15	*	28	4-8	.500	2-3	.667	3-4	.750	1	3	4	5.1	1	0	5	1	0	1	13	11.7
at Clemson	12/18/15	*	31	2-10	.200	1-6	.167	3-3	1.000	3	6	9	5.5	2	0	3	2	1	0	8	11.3
vs. St. John's	12/22/15	*	32	2-5	.400	1-3	.333	5-6	.833	1	3	4	5.4	2	0	3	2	0	0	10	11.2
Francis Marion	12/30/15	*	22	2-5	.400	1-4	.250	2-2	1.000	1	2	3	5.2	2	0	4	2	0	2	7	10.8
Memphis	1/2/16	*	36	4-8	.500	1-3	.333	9-14	.643	1	5	6	5.2	3	0	2	3	2	3	18	11.4
at Auburn	1/5/16	*	36	6-10	.600	5-8	.625	5-6	.833	0	2	2	5.0	1	0	7	3	0	3	22	12.1
Vanderbilt	1/9/16	*	35	6-14	.429	0-3	.000	7-9	.778	2	6	8	5.2	2	0	2	1	0	1	19	12.6
at Alabama	1/13/16	*	31	1-6	.167	0-3	.000	0-0	.000	1	1	2	5.0	1	0	0	3	1	1	2	11.9
Missouri	1/16/16	*	32	7-13	.538	2-6	.333	6-7	.857	1	4	5	5.0	2	0	4	2	1	3	22	12.5
at Ole Miss	1/19/16	*	41	1-15	.067	0-3	.000	3-8	.375	0	2	2	4.8	3	0	6	3	0	1	5	12.1
at Tennessee	1/23/16	*	31	1-8	.125	0-3	.000	0-2	.000	0	0	0	4.6	1	0	4	5	0	0	2	11.6
Mississippi State	1/26/16	*	24	4-9	.444	1-1	1.000	6-6	1.000	1	3	4	4.6	3	0	2	3	1	1	15	11.8
Alabama	1/30/16																				
at Georgia	2/2/16																				
Texas A&M	2/6/16																				
LSU	2/10/16																				
Kentucky	2/13/16																				
at Missouri	2/16/16																				
Florida	2/20/16																				
Tennessee	2/24/16																				
at Mississippi State	2/27/16																				
Georgia	3/3/16																				
at Arkansas	3/5/16																				

CAREER STATISTICS

				_																				
Season	GP-GS	Min	Avg	FG	FGA	Pct	3FG	3FGA	Pct	FT	FTA	Pct	Off	Def	Tot	Avg	PF	FO	Ast	TO	Blk	Stl	Pts	Avg
2013-14	34-34	1007	29.6	143	370	.386	37	100	.370	131	178	.736	48	91	139	4.1	100	2	101	106	21	40	454	13.4
2014-15	33-33	1011	30.6	114	335	.340	38	142	.268	101	141	.716	50	111	161	4.9	83	3	73	71	11	43	367	11.1
2015-16	20-20	618	30.9	67	193	.347	22	76	.289	79	106	.745	19	72	91	4.6	37	0	73	46	6	30	235	11.8
Totals	87-87	2636	30.3	324	898	.361	97	318	.305	311	425	.732	117	274	391	4.5	220	5	247	223	38	113	1056	12.1

Season	GP-GS	Min	Avg	FG	FGA	Pct	3FG	3FGA	Pct	FT	FTA	Pct	Off	Def	Tot	Avg	PF	FO	Ast	TO	Blk	Stl	Pts	Avg
2014	18-18	597	33.2	90	229	.393	21	60	.350	79	105	.752	29	56	85	4.7	55	2	72	75	13	21	280	15.6
2015	18-18	578	32.1	55	180	.306	23	83	.277	58	76	.763	24	52	76	4.2	47	2	39	44	3	19	191	10.6
2016	7-7	230	32.9	26	75	.347	8	27	.296	27	38	.711	5	18	23	3.3	13	0	25	20	3	10	87	12.4
Totals	43-43	1405	32.7	171	484	.353	52	170	.306	164	219	.749	58	126	184	4.3	115	4	136	139	19	50	558	13.0



STROMAN'S CAREER HIGHS

Points

Career 10, 3x, at Auburn (Jan. 5, 2016)

Season 10, at Auburn (Jan. 5, 2016)

Field Goals

4, vs. Akron (Nov. 23, 2014) Career

2, twice, last vs. Vanderbilt (Jan. 9, 2016) Season

Field Goal Attempts

Career 9, at Arkansas (Feb. 3, 2015) 6, vs. DePaul (Nov. 20, 2015) Season

3-Point Field Goals

1, 4x last, vs. Vanderbilt (Jan. 9, 2016) Career 1, 3x, last vs. Vanderbilt (Jan. 9, 2016)

3-Point Field Goal Attempts

3, 3x, last vs. DePaul (Nov. 20, 2015) Career 3, vs. DePaul (Nov. 20, 2015) Season

Free Throws

8, at Auburn (Jan. 5, 2016) Career 8, at Auburn (Jan. 5, 2016) Season

Free Throw Attempts

Career 8, twice, last at Auburn (Jan. 5, 2016) 8, twice, last at Auburn (Jan. 5, 2016) Season

Rebounds

Career 8, vs. Oklahoma St. (Dec. 6, 2014)

Season 5, vs. Drexel (Dec. 15, 2015)

Assists Career

8, vs. Coker (Dec. 21, 2014) 3, 3x, last vs. Vanderbilt (Jan. 9, 2016) Season

Blocks

Career 1, 7x, last vs. Vanderbilt (Jan. 9, 2016) 1, 4x, last vs. Vanderbilt (Jan. 9, 2016) Season

Steals

4, vs. Western Carolina (Nov. 30, 2015) Career Season 4, vs. Western Carolina (Nov. 30, 2015)

Minutes Played

29, vs. Florida (Jan. 7, 2015) Career 23, vs. Vanderbilt (Jan. 9, 2016) Season

#1 MARCUS STROMAN

SOPHOMORE | GUARD | 6'2" | 185 | 1 LETTER COLUMBIA, S.C./KEENAN

SEASON NOTABLES

- Returns as team's top assist maker after posting 3.1 per game as a freshman last season
- Dished a team-high five assists and collected three steals in exhibition vs. Allen
- Scored five points, with three rebounds and two assists in 17 minutes off the bench vs. Norfolk State
- Scored season high seven points in win vs. DePaul
- DNP vs. Lipscomb due to an outside left quad strain
- Picked four steals in a win over Western Carolina, a new career high
- Pulled down a season-high five rebounds against Drexel
- Attempted a career-high eight free throws against Memphis, converting five
- · Matched his career-high with 10 points at Auburn, hitting all eight of his free throws for another career high
- Gave the offense a boost off the bench with seven points, three assists and no turnovers against Vanderbilt
- DNP vs. Missouri due to concussion related symptoms
- Returned to action at Ole Miss, playing 15 minutes in the win
- Commanded the offense in the second half of the team's win over Miss. State, finishing with three assists

2015-16

Opponent	Date	GS	Min	FG-FGA	Pct	3FG-FGA	Pct	FT-FTA	Pct	Off	Def	Tot	Avg	PF	FO	A	TO	Blk	Stl	Pts	Avg
Norfolk State	11/14/15		17	1-1	1.000	1-1	1.000	2-4	.500	1	2	3	3.0	0	0	2	2	0	0	5	5.0
Oral Roberts	11/16/15		22	0-3	.000	0-1	.000	0-0	.000	1	0	1	2.0	1	0	1	0	0	0	0	2.5
vs. DePaul	11/20/15		18	2-6	.333	1-3	.333	2-2	1.000	0	3	3	2.3	2	0	0	1	0	0	7	4.0
vs. Hofstra	11/22/15		15	0-1	.000	0-0	.000	0-0	.000	1	0	1	2.0	4	0	2	0	0	1	0	3.0
vs. Tulsa	11/23/15		19	1-1	1.000	0-0	.000	0-2	.000	0	2	2	2.0	1	0	1	3	0	0	2	2.8
Lipscomb	11/27/15		-	-	-	-	-	-	DN	P - Q	Quad Ir	ijury	-	-	-	-	-	-	-	-	-
Western Carolina	11/30/15		21	0-2	.000	0-0	.000	1-2	.500	0	3	3	2.2	0	0	3	3	1	4	1	2.5
USF	12/5/15		10	1-1	1.000	0-0	.000	0-0	.000	1	2	3	2.3	0	0	3	1	1	0	2	2.4
Drexel	12/15/15		16	0-1	.000	0-0	.000	2-4	.500	1	4	5	2.6	1	0	2	2	1	0	2	2.4
at Clemson	12/18/15		10	0-1	.000	0-0	.000	0-0	.000	0	1	1	2.4	0	0	2	0	0	1	0	2.1
vs. St. John's	12/22/15		16	0-2	.000	0-0	.000	2-2	1.000	1	0	1	2.3	2	0	2	0	0	1	2	2.1
Francis Marion	12/30/15		12	0-0	.000	0-0	.000	2-2	1.000	0	2	2	2.3	0	0	0	2	0	0	2	2.1
Memphis	1/2/16		19	0-1	.000	0-0	.000	5-8	.625	0	2	2	2.3	3	0	2	0	0	2	5	2.3
at Auburn	1/5/16		21	1-1	1.000	0-0	.000	8-8	1.000	1	1	2	2.2	2	0	0	1	0	1	10	2.9
Vanderbilt	1/9/16		23	2-5	.400	1-1	1.000	2-4	.500	0	2	2	2.2	3	0	3	0	1	0	7	3.2
at Alabama	1/13/16		16	0-2	.000	0-0	.000	0-0	.000	0	1	1	2.1	2	0	0	0	0	1	0	3.0
Missouri	1/16/16		-	-	-	-	-	-DN	IP - Co	ncussi	on rela	ited syi	mpton	1S -	-	-	-	-	-	-	-
at Ole Miss	1/19/16		15	0-1	.000	0-0	.000	0-0	.000	0	1	1	2.1	4	0	2	1	0	2	0	2.8
at Tennessee	1/23/16		12	0-1	.000	0-0	.000	0-0	.000	1	0	1	2.0	1	0	0	3	0	0	0	2.6
Mississippi State	1/26/16		22	1-3	.333	0-0	.000	0-2	.000	2	0	2	2.0	2	0	3	2	0	0	2	2.6
Alabama	1/30/16																				
at Georgia	2/2/16																				
Texas A&M	2/6/16																				
LSU	2/10/16																				
Kentucky	2/13/16																				
at Missouri	2/16/16																				
Florida	2/20/16																				
Tennessee	2/24/16																				
at Mississippi State	2/27/16																				
Georgia	3/3/16																				
at Arkansas	3/5/16																				

CAREER STATISTICS

Season	GP-GS	Min	Avg	FG	FGA	Pct	3FG	3FGA	Pct	FT	FTA	Pct	Off	Def	Tot	Avg	PF	FO	Ast	TO	Blk	Stl	Pts	Avg
2014-15	28-0	573	20.5	39	104	.375	2	18	.111	41	63	.651	16	57	73	2.6	61	0	87	57	4	22	121	4.3
2015-16	18-0	304	16.9	9	33	.273	3	6	.500	26	38	.684	10	26	36	2.0	28	0	28	22	4	13	47	2.6
Totals	46-0	877	19.1	48	137	.350	5	24	.208	67	101	.663	26	83	109	2.4	89	0	115	79	8	35	168	3. 7

Season	GP-GS	Min	Avg	FG	FGA	Pct	3FG	3FGA	Pct	FT	FTA	Pct	Off	Def	Tot	Avg	PF	FO	Ast	TO	Blk	Stl	Pts	Avg
2015	13-0	253	19.5	16	49	.327	1	11	.091	16	25	.640	5	17	22	1.7	31	0	34	24	2	10	49	3.8
2016	6-0	109	18.2	4	13	.308	1	11	.000	10	14	.714	4	5	9	1.5	14	0	8	7	1	4	19	3.2
Totals	19-0	362	19.1	20	62	.323	2	12	.167	26	39	.667	9	22	31	1.6	45	0	42	31	3	14	68	3.6



BLANTON'S SEASON HIGHS *Points*

6, vs. Drexel (Dec. 15, 2015)

Field Goals

2, vs. Drexel (Dec. 15, 2015)

Field Goal Attempts

2, 3x, last vs. Francis Marion (Dec. 30, 2015)

3-Point Field Goals

2, vs. Drexel (Dec. 15, 2015)

3-Point Field Goal Attempts

2, vs. Drexel (Dec. 15, 2015)

Free Throws

2, twice, last vs. Francis Marion (Dec. 30, 2015)

Free Throw Attempts

2, twice, last vs. Francis Marion (Dec. 30, 2015)

Rebounds

3, vs. Francis Marion (Dec. 30, 2015)

Assists

1, twice, last vs. Western Carolina (Nov. 30, 2015)

Blocks

Steals

1, twice, last vs. USF (Dec. 5, 2015)

Minutes Played

7, vs. Western Carolina (Nov. 30, 2015)

#5 TEMARCUS BLANTON

R-FRESHMAN | GUARD | 6'5" | 215 | HS LOCUST GROVE, GA./LUELLA

SEASON NOTABLES

- Returns after suffering a season-ending hip injury which required surgery during the 2014-15 preseason
- Scored seven points in just six minutes in exhibition vs. Allen
- Played seven minutes against Western Carolina, recording his first two career field goal attempts and a steal
- Scored his first career points in the win over USF, playing six minutes against the Bulls
- Hit both attempts from 3 against Drexel, his first made field goals at Carolina

2015-16

Opponent	Date	GS	Min	FG-FGA	Pct	3FG-FGA	Pct	FT-FTA	Pct	Off	Def	Tot	Avg	PF	FO	A	TO	Blk	Stl	Pts	Avg
Norfolk State	11/14/15		1	0-0	.000	0-0	.000	0-0	.000	0	0	0	0.0	1	0	1	0	0	0	0	0.0
Oral Roberts	11/16/15		1	0-0	.000	0-0	.000	0-0	.000	0	0	0	0.0	1	0	0	0	0	0	0	0.0
vs. DePaul	11/20/15		-	-	-	-	-	-	-Di	NP - (Coach's	Decis	on -	-	-	-	-	-	-	-	-
vs. Hofstra	11/22/15		-	-	-	-	-	-	-Dl	NP - (Coach's	Decis	on -	-	-	-	-	-	-	-	-
vs. Tulsa	11/23/15		-	-	-	-	-	-	-Di	NP - (Coach's	Decis	on -	-	-	-	-	-	-	-	-
Lipscomb	11/27/15		5	0-0	.000	0-0	.000	0-0	.000	0	0	0	0.0	1	0	0	1	0	0	0	0.0
Western Carolina	11/30/15		7	0-2	.000	0-0	.000	0-0	.000	0	0	0	0.0	0	0	1	0	0	1	0	0.0
USF	12/5/15		6	0-1	.000	0-0	.000	2-2	1.000	0	1	1	0.2	0	0	0	0	0	1	2	0.4
Drexel	12/15/15		3	2-2	1.000	2-2	1.000	0-0	.000	0	1	1	0.3	0	0	0	0	0	0	6	1.3
at Clemson	12/18/15		-	-	-	-	-	-	-Dl	NP - (Coach's	Decis	on -	-	-	-	-	-	-	-	-
vs. St. John's	12/22/15		-	-	-	-	-	-	-Di	NP - (Coach's	Decis	on -	-	-	-	-	-	-	-	-
Francis Marion	12/30/15		6	0-2	.000	0-1	.000	2-2	1.000	2	1	3	0.7	1	0	0	0	0	0	2	1.4
Memphis	1/2/16		-	-	-	-	-	-	-D	NP - (Coach's	Decis	on -	-	-	-	-	-	-	-	-
at Auburn	1/5/16		-	-	-	-	-	-	-DI	NP - (Coach's	Decis	on -	-	-	-	-	-	-	-	-
Vanderbilt	1/9/16		-	-	-	-	-	-	-Dl	NP - (Coach's	Decis	on -	-	-	-	-	-	-	-	-
at Alabama	1/13/16		-	-	-	-	-	-	-Dl	NP - (Coach's	Decis	on -	-	-	-	-	-	-	-	-
Missouri	1/16/16		-	-	-	-	-	-	-Di	NP - (Coach's	Decis	on -	-	-	-	-	-	-	-	-
at Ole Miss	1/19/16		-	-	-	-	-	-	-DI	NP - (Coach's	Decis	on -	-	-	-	-	-	-	-	-
at Tennessee	1/23/16		-	-	-	-	-	-	-D	NP - (Coach's	Decis	on -	-	-	-	-	-	-	-	-
Mississippi State	1/26/16		-	-	-	-	-	-	-DI	NP - (Coach's	Decis	on -	-	-	-	-	-	-	-	-
Alabama	1/30/16																				
at Georgia	2/2/16																				
Texas A&M	2/6/16																				
LSU	2/10/16																				
Kentucky	2/13/16																				
at Missouri	2/16/16																				
Florida	2/20/16																				
Tennessee	2/24/16																				
at Mississippi State	2/27/16																				
Georgia	3/3/16																				
at Arkansas	3/5/16																				

CAREER STATISTICS

Season	GP-GS	Min	Avg	FG	FGA	Pct	3FG 3F	FGA P	ct	FT	FTA	Pct	Off	Def	Tot	Avg	PF	FO	Ast	TO	Blk	Stl	Pts	Avg
2015-16	7-0	29	4.1	2	7	.286	2	4 .5	00	4	4 1.	.000	2	3	5	0.7	4	0	2	1	0	2	10	1.4

CAREER SEC STATISTICS



COBB'S SEASON HIGHS Points

6, vs. Oral Roberts (Nov. 16, 2015)

Field Goals

3, vs. Oral Roberts (Nov. 16, 2015)

Field Goal Attempts

4, vs. Western Carolina (Nov. 30, 2015)

3-Point Field Goals

3-Point Field Goal Attempts

Free Throws

Free Throw Attempts

2, vs. Western Carolina (Nov. 30, 2015)

Rebounds

7, vs. Francis Marion (Dec. 30, 2015)

Assists

2, vs. Francis Marion (Dec. 30, 2015)

Blocks

1, twice, last vs. Francis Marion (Dec. 30, 2015)

Steals

1, vs. Norfolk State (Nov. 14, 2015)

Minutes Played

16, vs. Francis Marion (Dec. 30, 2015)

#23 ERIC COBB

FRESHMAN | FORWARD | 6'9" | 296 | HS

JACKSONVILLE, FLA./ST. FRANCIS ACADEMY (BALTIMORE)

SEASON NOTABLES

- Noted as a true post player who has the ability to play with his back to the basket
- 4-star prospect by several outlets
- Led the team with 14 rebounds, while adding eight points in exhibition vs. Allen
- Saw action vs. Norfolk State, scored two points
- Earned extended playing time with an efficient day against Oral Roberts, with six points and three rebounds in 12 minutes
- Saw action vs. DePaul, collecting three rebounds
- Hit a pair of field goals in a win over Western Carolina
- Pulled down a season-best four rebounds against Drexel
- Provided a big boost off the bench vs. Clemson, with four points and a new season-high of five rebounds
- Played a season-high 16 minutes with seven rebounds against Francis Marion


2015-16

Opponent	Date	GS	Min	FG-FGA	Pct	3FG-FGA	Pct	FT-FTA	Pct	Off	Def	Tot	Avg	PF	FO	A	TO	Blk	Stl	Pts	Avg
Norfolk State	11/14/15		8	1-1	1.000	0-0	.000	0-1	.000	0	1	1	1.0	2	0	0	1	0	1	2	2.0
Oral Roberts	11/16/15		12	3-3	1.000	0-0	.000	0-0	.000	2	1	3	2.0	1	0	0	1	0	0	8	5.0
vs. DePaul	11/20/15		11	0-0	.000	0-0	.000	0-0	.000	0	3	3	2.3	0	0	0	0	0	0	0	2.7
vs. Hofstra	11/22/15		4	1-2	.500	0-0	.000	0-0	.000	0	0	0	1.8	1	0	0	0	0	0	2	2.5
vs. Tulsa	11/23/15		9	1-2	.500	0-0	.000	0-0	.000	0	3	3	2.0	4	0	0	2	0	0	2	2.4
Lipscomb	11/27/15		2	0-0	.000	0-0	.000	0-0	.000	0	1	1	1.8	0	0	0	0	0	0	0	2.0
Western Carolina	11/30/15		10	2-4	.500	0-0	.000	0-2	.000	1	0	1	1.7	0	0	0	1	0	0	4	2.3
USF	12/5/15		8	0-0	.000	0-0	.000	0-0	.000	0	1	1	1.6	1	0	1	1	0	0	0	2.0
Drexel	12/15/15		12	0-1	.000	0-0	.000	0-0	.000	0	4	4	1.9	2	0	0	1	1	0	0	1.8
at Clemson	12/18/15		11	2-2	1.000	0-0	.000	0-0	.000	2	3	5	2.2	2	0	0	1	0	0	4	1.9
vs. St. John's	12/22/15		6	0-0	.000	0-0	.000	0-0	.000	1	2	3	2.3	2	0	0	1	0	0	0	1.8
Francis Marion	12/30/15		16	1-1	1.000	0-0	.000	0-7	.000	4	3	7	2.7	0	0	2	2	1	0	2	1.8
Memphis	1/2/16		3	0-0	.000	0-0	.000	0-0	.000	0	0	0	2.5	2	0	0	0	0	0	0	1.7
at Auburn	1/5/16		-	-	-	-	-	-	-Dì	NP - (Coach's	Decis	on -	-	-	-	-	-	-	-	-
Vanderbilt	1/9/16		4	0-0	.000	0-0	.000	0-0	.000	0	3	3	2.5	0	0	0	0	0	0	0	1.6
at Alabama	1/13/16		3	1-2	.500	0-0	.000	0-0	.000	1	1	2	2.5	0	0	0	0	0	0	2	1.6
Missouri	1/16/16		2	0-0	.000	0-0	.000	0-0	.000	0	0	0	2.3	0	0	0	1	0	0	0	1.5
at Ole Miss	1/19/16		-	-	-	-	-	-	-Dì	NP - (Coach's	Decis	on -	-	-	-	-	-	-	-	-
at Tennessee	1/23/16		2	0-1	.000	0-0	.000	0-0	.000	1	1	2	2.3	0	0	0	0	0	0	0	1.4
Mississippi State	1/26/16		4	0-0	.000	0-0	.000	0-4	.000	0	1	1	2.2	1	0	0	0	0	0	0	1.3
Alabama	1/30/16																				
at Georgia	2/2/16																				
Texas A&M	2/6/16																				
LSU	2/10/16																				
Kentucky	2/13/16																				
at Missouri	2/16/16																				
Florida	2/20/16																				
Tennessee	2/24/16																				
at Mississippi State	2/27/16																				
Georgia	3/3/16																				
at Arkansas	3/5/16																				

CAREER STATISTICS

Season	GP-GS	Min	Avg	FG	FGA	Pct	3FG 3FGA	Pct	FT	FTA	Pct	Off	Def	Tot	Avg	PF	FO	Ast	TO	Blk	Stl	Pts	Avg
2015-16	18-0	125	7.1	12	19	.632	0 0	.000	0	14	.000	12	28	40	2.2	21	0	3	11	2	1	24	1.3

Season	GP-GS	Min	Avg	FG	FGA	Pct	3FG	3FGA	Pct	FT	FTA	Pct	Off	Def	Tot	Avg	PF	FO	Ast	TO	Blk	Stl	Pts	Avg
2016	5-0	15	3.0	1	3	333	0	0	.000	0	4	.000	2.	6	8	1.6	1	0	0	1	0	0	2.	0.4



DOBY'S SEASON HIGHS Points

8, vs. Francis Marion (Dec. 30, 2015)

Field Goals

2, twice, last at Alabama (Jan. 13, 2016)

Field Goal Attempts

5, vs. Francis Marion (Dec. 30, 2015)

3-Point Field Goals

3-Point Field Goal Attempts

Free Throws

4, vs. Francis Marion (Dec. 30, 2015)

Free Throw Attempts

8, vs. Francis Marion (Dec. 30, 2015)

Rebounds

4, vs. Francis Marion (Dec. 30, 2015)

Assists

Blocks

1, vs. Western Carolina (Nov. 30, 2015)

Steals

Minutes Played

7, vs. Francis Marion (Dec. 30, 2015)

#2 RAYMOND DOBY

FRESHMAN | FORWARD | 6'6" | 233 | HS CAHOKIA, ILL./MONTROSE CHRISTIAN SCHOOL

SEASON NOTABLES

- 3-star prospect who will provide size and athleticism in the front court
- Collected one steal and one rebound in exhibition vs. Allen
- Played four minutes against Western Carolina, recording his first career block
- Played three minutes vs. Drexel
- Scored eight points with four rebounds in just seven minutes of playing time vs. Francis Marion
- Made his SEC debut at Alabama, hitting both field goals in four minutes of action

2015-16

Opponent	Date	GS	Min	FG-FGA	Pct	3FG-FGA	Pct	FT-FTA	Pct	Off	Def	Tot	Avg	PF	FO	A	TO	Blk	Stl	Pts	Avg
Norfolk State	11/14/15		-	-	-	-	-	-	-D	NP - (Coach's	Decis	n -	-	-	-	-	-	-	-	-
Oral Roberts	11/16/15		1	0-0	.000	0-0	.000	0-0	.000	0	0	0	0.0	1	0	0	0	0	0	0	0.0
vs. DePaul	11/20/15		1	0-0	.000	0-0	.000	0-0	.000	0	0	0	0.0	3	0	0	0	0	0	0	0.0
vs. Hofstra	11/22/15		-	-	-	-	-	-	-D	NP - (Coach's	Decis	n -	-	-	-	-	-	-	-	-
vs. Tulsa	11/23/15		-	-	-	-	-	-	-D	NP - (Coach's	Decis	n -	-	-	-	-	-	-	-	-
Lipscomb	11/27/15		2	0-1	.000	0-0	.000	0-0	.000	0	1	1	0.3	0	0	0	0	0	0	0	0.0
Western Carolina	11/30/15		4	0-0	.000	0-0	.000	0-0	.000	0	0	0	0.3	0	0	0	0	1	0	0	0.0
USF	12/5/15		-	-	-	-	-	-	-D	NP - I	Back Sp	oasms-	-	-	-	-	-	-	-	-	
Drexel	12/15/15		3	0-0	.000	0-0	.000	0-0	.000	0	0	0	0.2	0	0	0	1	0	0	0	0.0
at Clemson	12/18/15		-	-	-	-	-	-	-D	NP - (Coach's	Decis	n -	-	-	-	-	-	-	-	-
vs. St. John's	12/22/15		-	-	-	-	-	-	-D	NP - (Coach's	Decis	n -	-	-	-	-	-	-	-	-
Francis Marion	12/30/15		7	2-5	.400	0-0	.000	4-8	.500	3	1	4	0.8	0	0	0	0	0	0	8	1.3
Memphis	1/2/16		-	-	-	-	-	-	-D	NP - (Coach's	Decis	n -	-	-	-	-	-	-	-	-
at Auburn	1/5/16		-	-	-	-	-	-	-D	NP - (Coach's	Decis	n -	-	-	-	-	-	-	-	-
Vanderbilt	1/9/16		-	-	-	-	-	-	-D	NP - (Coach's	Decis	n -	-	-	-	-	-	-	-	-
at Alabama	1/13/16		4	2-2	1.000	0-0	.000	0-0	.000	0	0	0	0.7	0	0	0	0	0	0	4	1.7
Missouri	1/16/16		-	-	-	-	-	-	-D	NP - (Coach's	Decis	n -	-	-	-	-	-	-	-	-
at Ole Miss	1/19/16		-	-	-	-	-	-	-D	NP - (Coach's	Decis	n -	-	-	-	-	-	-	-	-
at Tennessee	1/23/16		-	-	-	-	-	-	-D	NP - (Coach's	Decis	n -	-	-	-	-	-	-	-	-
Mississippi State	1/26/16		-	-	-	-	-	-	-D	NP - (Coach's	Decis	n -	-	-	-	-	-	-	-	-
Alabama	1/30/16																				
at Georgia	2/2/16																				
Texas A&M	2/6/16																				
LSU	2/10/16																				
Kentucky	2/13/16																				
at Missouri	2/16/16																				
Florida	2/20/16																				
Tennessee	2/24/16																				
at Mississippi State	2/27/16																				
Georgia	3/3/16																				
at Arkansas	3/5/16																				

CAREER STATISTICS

Season	GP-GS	Min	Avg	FG	FGA	Pct	3FG	3FGA	Pct	FT	FTA	Pct	Off	Def	Tot	Avg	PF	FO	Ast	TO	Blk	Stl	Pts	Avg
2015-16	7-0	22	3.1	4	8	.500	0	0	.000	4	8	.500	3	2	5	0.7	4	0	0	2	1	0	12	1.7

Season	GP-GS	Min	Avg	FG	FGA	Pct	3FG	3FGA	Pct	FT	FTA	Pct	Off	Def	Tot	Avg	PF	FO	Ast	TO	Blk	Stl	Pts	Avg
2016	1-0	4	4.0	2.	2.1	.000	0	0	.000	0	0	.000	0	0	0	0.0	0	0	0	0	0	0	4	4.0



DOZIER'S SEASON HIGHS Points

16, vs. Drexel (Dec. 15, 2015)

Field Goals

5, 3x, last at Clemson (Dec. 18, 2015)

Field Goal Attempts

12, vs. USF (Dec. 5, 2015)

3-Point Field Goals

2, vs. Hofstra (Nov. 22, 2015)

3-Point Field Goal Attempts

4, twice, last vs. Francis Marion (Dec. 30, 2015)

Free Throws

10, vs. Drexel (Dec. 15, 2015)

Free Throw Attempts

16, vs. Drexel (Dec. 15, 2015)

Rebounds

9, vs. Hofstra (Nov. 22, 2015)

Assists

5, twice, last at Auburn (Jan. 5, 2016)

Blocks

2, vs. Oral Roberts (Nov. 16, 2015)

Steals

5, vs. Francis Marion (Dec. 30, 2015)

Minutes Played

27, at Clemson (Dec. 18, 2015)

#15 PJ DOZIER

FRESHMAN | GUARD | 6'6" | 200 | HS COLUMBIA, S.C./SPRING VALLEY

SEASON NOTABLES

- Highly-touted recruit and noted as one of the top point guards in the nation in his class
- Rated as the No. 19 overall prospect by ESPN.com
- 2015 McDonald's All-American and 2014-15 Gatorade Player of the Year in the State of South Carolina
- Dished four assists with two steals, seven points and seven rebounds in exhibition vs. Allen
- Earned the start in first-career game vs. Norfolk State, scored seven points with three assists, four rebounds and three steals in 21 minutes
- Seven points, with two rebounds and two steals in win vs. DePaul
- Best game of the season to date with 12 points and nine rebounds in 26 minutes vs. Hofstra
- Eight points with four assists in Paradise Jam Championship vs. Tulsa
- Scored 11 points and dished a season high five assists with six rebounds and a pair of steals vs. Lipscomb
- Picked up four steals to go with 12 points in 26 minutes against USF
- Led the team with 16 points, ten coming from the free throw line, in 24 minutes of action vs. Drexel
- Had his most efficient night of shooting as a Gamecock, scoring 13 points on 5-of-8 shooting vs. Clemson
- Double figures for first time since Clemson contest with 11 in win vs. Missouri, also 7 rebounds

2015-16

Opponent	Date	GS	Min	FG-FGA	Pct	3FG-FGA	Pct	FT-FTA	Pct	Off	Def	Tot	Avg	PF	FO	A	TO	Blk	Stl	Pts	Avg
Norfolk State	11/14/15	*	21	3-7	.428	1-2	.500	0-2	.000	1	3	4	4.0	3	0	3	1	0	3	7	7.0
Oral Roberts	11/16/15	*	12	0-3	.000	0-1	.000	0-0	.000	0	2	2	3.0	2	0	2	1	2	1	0	3.5
vs. DePaul	11/20/15	*	14	3-6	.500	0-0	.000	1-2	.500	1	1	2	2.7	2	0	0	2	0	2	7	4.7
vs. Hofstra	11/22/15	*	26	5-10	.500	2-2	1.000	0-1	.000	4	5	9	4.3	3	0	2	3	0	0	12	6.5
vs. Tulsa	11/23/15	*	17	3-6	.500	2-4	.500	0-0	.000	0	4	4	4.2	4	0	4	2	1	0	8	6.8
Lipscomb	11/27/15	*	23	5-11	.454	1-3	.333	0-2	.000	2	4	6	4.5	2	0	5	4	1	2	11	7.5
Western Carolina	11/30/15	*	12	0-3	.000	0-1	.000	0-0	.000	1	2	3	4.3	3	0	0	2	0	0	0	6.4
USF	12/5/15	*	26	4-12	.333	0-1	.000	4-6	.667	0	1	1	3.9	2	0	2	2	1	4	12	7.1
Drexel	12/15/15	*	24	3-6	.500	0-0	.000	10-16	.625	0	4	4	3.9	0	0	3	1	0	0	16	8.1
at Clemson	12/18/15	*	27	5-8	.625	1-1	1.000	2-3	.667	1	5	6	4.1	2	0	1	2	0	1	13	8.6
vs. St. John's	12/22/15	*	24	3-11	.273	0-1	.000	0-0	.000	0	3	3	4.0	2	0	1	3	1	2	6	8.4
Francis Marion	12/30/15	*	22	3-8	.375	0-4	.000	0-0	.000	0	1	1	3.8	3	0	1	2	1	5	6	8.2
Memphis	1/2/16	*	15	3-7	.429	0-1	.000	1-3	.333	0	2	2	3.6	3	0	0	2	0	0	7	8.1
at Auburn	1/5/16	*	15	2-5	.400	0-2	.000	0-0	.000	2	2	4	3.6	0	0	5	6	0	1	4	7.8
Vanderbilt	1/9/16	*	21	4-9	.444	0-0	.000	1-2	.500	0	3	3	3.6	3	0	0	3	0	0	9	7.9
at Alabama	1/13/16	*	15	0-5	.000	0-1	.000	0-0	.000	1	0	1	3.4	5	1	0	4	0	0	0	7.4
Missouri	1/16/16	*	24	4-9	.444	0-1	.000	3-4	.750	2	5	7	3.6	3	0	1	4	0	1	11	7.6
at Ole Miss	1/19/16	*	19	2-7	.286	0-3	.000	2-6	.333	1	3	4	3.7	2	0	3	4	1	0	6	7.5
at Tennessee	1/23/16	*	17	2-5	.400	0-1	.000	2-2	1.000	0	2	2	3.6	4	0	1	3	0	1	6	7.4
Mississippi State	1/26/16	*	13	2-4	.500	0-0	.000	2-4	.500	2	0	2	3.5	4	0	3	4	1	1	6	7.4
Alabama	1/30/16																				
at Georgia	2/2/16																				
Texas A&M	2/6/16																				
LSU	2/10/16																				
Kentucky	2/13/16																				
at Missouri	2/16/16																				
Florida	2/20/16																				
Tennessee	2/24/16																				
at Mississippi State	2/27/16																				
Georgia	3/3/16																				
at Arkansas	3/5/16																				

CAREER STATISTICS

Season	GP-GS	Min	Avg	FG	FGA	Pct	3FG 3	3FGA	Pct	FT	FTA	Pct	Off	Def	Tot	Avg	PF	FO	Ast	TO	Blk	Stl	Pts	Avg
2015-16	20-20	387	19.4	56	142	.394	7	29	.241	28	53	.528	18	52	70	3.5	52	1	37	55	9	24	147	7.4

Season	GP-GS	Min	Avg	FG	FGA	Pct	3FG 3	3FGA	Pct	FT	FTA	Pct	Off	Def	Tot	Avg	PF	FO	Ast	TO	Blk	Stl	Pts	Avg
2016	7-7	124	177	16	44	364	0	8	000	10	18	556	8	15	23	3 3	21	1	13	28	2	4	42	6.0



GREGORY'S SEASON HIGHS Points

8, at Alabama (Jan. 13, 2016)

Field Goals

3, at Alabama (Jan. 13, 2016)

Field Goal Attempts

6, vs. Francis Marion (Dec. 30, 2015)

3-Point Field Goals

1, twice, last at Alabama (Jan. 13, 2016)

3-Point Field Goal Attempts

4, vs. Francis Marion (Dec. 30, 2015)

Free Throws

2, at Ole Miss (Jan. 19, 2016)

Free Throw Attempts

3, at Alabama (Jan. 13, 2016)

Rebounds

5, at Ole Miss (Jan. 19, 2016)

Assists

3, vs. Francis Marion (Dec. 30, 2015)

Blocks

Steals

1, 3x, last at Tennessee (Jan. 23, 2016)

Minutes Played

18, at Ole Miss (Jan. 19, 2016)

#4 JAMALL GREGORY

FRESHMAN | GUARD | 6'2" | 202 | HS WASHINGTON, D.C./COOLIDGE

SEASON NOTABLES

- Very athletic guard who averaged 21 points per game during his senior season of high school
- Dished three assists in exhibition win vs. Allen
- Showed off his leaping ability to score his first points as a Gamecock, adding a pair of rebounds in a win over Western Carolina
- Played three minutes vs. Drexel, hitting a free throw and passing out his first collegiate assist
- Scored six points with three rebounds and three assists against Francis Marion
- Played three minutes in the first half of the team's win over Memphis, hitting his lone field goal attempt
- Was the team's sparkplug off the bench at Alabama, scoring eight points in the second half
- Played a major role in the team's comeback at Ole Miss, playing 18 minutes and scoring four points with five rebounds, including a Sportscenter Top 10 dunk


2015-16

Opponent	Date	GS	Min	FG-FGA	Pct	3FG-FGA	Pct	FT-FTA	Pct	Off	Def	Tot	Avg	PF	FO	A	TO	Blk	Stl	Pts	Avg
Norfolk State	11/14/15		-	-	-	-	-	-	-Dì	NP - (Coach's	Deciso	n -	-	-	-	-	-	-	-	-
Oral Roberts	11/16/15		1	0-0	.000	0-0	.000	0-0	.000	0	1	1	1.0	0	0	0	0	0	0	0	0.0
vs. DePaul	11/20/15		1	0-0	.000	0-0	.000	0-0	.000	0	0	0	0.5	0	0	0	0	0	0	0	0.0
vs. Hofstra	11/22/15		-	-	-	-	-	-	-Dì	NP - (Coach's	Deciso	n -	-	-	-	-	-	-	-	-
vs. Tulsa	11/23/15		-	-	-	-	-	-	-Dì	NP - (Coach's	Deciso	n -	-	-	-	-	-	-	-	-
Lipscomb	11/27/15		2	0-0	.000	0-0	.000	0-0	.000	0	0	0	0.3	1	0	0	1	0	0	0	0.0
Western Carolina	11/30/15		7	1-2	.500	0-0	.000	0-0	.000	1	1	2	0.8	0	0	0	2	0	0	2	0.5
USF	12/5/15		-	-	-	-	-	-	-	-		DNP		-	-	-	-	-	-	-	-
Drexel	12/15/15		3	0-0	.000	0-0	.00	1-2	.500	0	1	1	0.6	0	0	1	0	0	1	1	0.6
at Clemson	12/18/15		-	-	-	-	-	-	-Dì	NP - (Coach's	Deciso	n -	-	-	-	-	-	-	-	-
vs. St. John's	12/22/15		-	-	-	-	-	-	-Dì	NP - (Coach's	Deciso	n -	-	-	-	-	-	-	-	-
Francis Marion	12/30/15		14	2-6	.333	1-4	.250	1-2	.500	1	2	3	1.0	1	0	3	0	0	1	6	1.5
Memphis	1/2/16		3	1-1	1.000	0-0	.000	0-0	.000	0	1	1	1.0	2	0	0	0	0	0	2	1.6
at Auburn	1/5/16		-	-	-	-	-	-	-Dì	NP - (Coach's	Deciso	n -	-	-	-	-	-	-	-	-
Vanderbilt	1/9/16		-	-	-	-	-	-	-Dì	NP - (Coach's	Deciso	n -	-	-	-	-	-	-	-	-
at Alabama	1/13/16		9	3-3	1.000	1-1	1.000	1-3	.333	0	0	0	0.9	2	0	1	0	0	0	8	2.4
Missouri	1/16/16		-	-	-	-	-	-	-Dì	NP - (Coach's	Deciso	n -	-	-	-	-	-	-	-	-
at Ole Miss	1/19/16		18	1-1	1.000	0-0	.000	2-2	1.000	0	5	5	1.3	4	0	2	0	0	0	4	2.6
at Tennessee	1/23/16		7	1-1	1.000	0-0	.000	0-0	.000	1	0	1	1.3	3	0	0	0	0	1	0	2.5
Mississippi State	1/26/16		-	-	-	-	-	-	-Dì	NP - (Coach's	Deciso	n -	-	-	-	-	-	-	-	-
Alabama	1/30/16																				
at Georgia	2/2/16																				
Texas A&M	2/6/16																				
LSU	2/10/16																				
Kentucky	2/13/16																				
at Missouri	2/16/16																				
Florida	2/20/16																				
Tennessee	2/24/16																				
at Mississippi State	2/27/16																				
Georgia	3/3/16																				
at Arkansas	3/5/16																				

CAREER STATISTICS

Season	GP-GS	Min	Avg	FG	FGA	Pct	3FG 3F	GA P	et F	Γ FTA	Pct	Off	Def	Tot	Avg	PF	FO	Ast	TO	Blk	Stl	Pts	Avg
2015-16	10-0	65	6.5	9	14	.643	2	5 .40	0	5 9	.556	3	10	13	1.3	12	0	7	2	0	3	25	2.5

Season	GP-GS	Min	Avg	FG	FGA Pct	3FG	3FGA	Pct	FT	FTA	Pct	Off	Def	Tot	Avg	PF	FO	Ast	TO	Blk	Stl	Pts	Avg
2016	3-0	34	11.3	5	51.000	1	11	.000	3	5	.600	1	5	6	2.0	9	0	3	0	0	1	14	4.7



HOLLIMAN'S SEASON HIGHS Points

Field Goals

Field Goal Attempts

3-Point Field Goals

3-Point Field Goal Attempts

Free Throws

Free Throw Attempts

Rebounds

Assists

-Blocks

-

Steals

Minutes Played

2, twice, last vs. Francis Marion (Dec. 30, 2015)

#31 JARRELL HOLLIMAN

R-SOPHOMORE | FORWARD | 6'7" | 200 | HS ALPHARETTA, GA./ALPHARETTA/ELMHURST COLLEGE

SEASON NOTABLES

- Walk-on transfer from Elmhurst College
- Saw action in two games at Elmhurst
- Scored two points and collected one steal in exhibition vs. Allen
- Played two minutes against Western Carolina
- Saw time in the team's win over Francis Marion


2015-16

Opponent	Date	GS	Min	FG-FGA	Pct	3FG-FGA	Pct	FT-FTA	Pct	Off	Def	Tot	Avg	PF	FO	A	TO	Blk	Stl	Pts	Avg
Norfolk State	11/14/15		-	-	-	-	-	-	-Di	NP - (Coach	Decis	n -	-	-	-	-	-	-	-	-
Oral Roberts	11/16/15		1	0-0	.000	0-0-	.000	0-0	.000	0	0	0	0.0	0	0	0	0	0	0	0	0.0
vs. DePaul	11/20/15		-	-	-	-	-	-	-Di	NP - (Coach	Decis	n -	-	-	-	-	-	-	-	-
vs. Hofstra	11/22/15		-	-	-	-	-	-	-DI	NP - (Coach	Decis	n -	-	-	-	-	-	-	-	-
vs. Tulsa	11/23/15		-	-	-	-	-	-	-Di	NP - (Coach	Decis	n -	-	-	-	-	-	-	-	-
Lipscomb	11/27/15		-	-	-	-	-	-	-Dl	NP - (Coachi	Decisi	on-	-	-	-	-	-	-	-	-
Western Carolina	11/30/15		2	0-0	.000	0-0	.000	0-0	.000	0	0	0	0.0	0	0	0	1	0	0	0	0.0
USF	12/5/15		-	-	-	-	-	-	-Dl	NP - (Coachi	Decis	n -	-	-	-	-	-	-	-	-
Drexel	12/15/15		-	-	-	-	-	-	-Di	NP - (Coach	Decis	n -	-	-	-	-	-	-	-	-
at Clemson	12/18/15		-	-	-	-	-	-	-Dl	NP - (Coachi	Decis	n -	-	-	-	-	-	-	-	-
vs. St. John's	12/22/15		-	-	-	-	-	-	-Di	NP - (Coach	Decis	n -	-	-	-	-	-	-	-	-
Francis Marion	12/30/15		2	0-0	.000	0-0	.000	0-0	.000	0	0	0	0.0	0	0	0	0	0	0	0	0.0
Memphis	1/2/16		-	-	-	-	-	-	-D	NP - (Coach	Decis	n -	-	-	-	-	-	-	-	-
at Auburn	1/5/16		-	-	-	-	-	-	-Dl	NP - (Coachi	Decis	n -	-	-	-	-	-	-	-	-
Vanderbilt	1/9/16		-	-	-	-	-	-	-Di	NP - (Coach	Decis	n -	-	-	-	-	-	-	-	-
at Alabama	1/13/16		-	-	-	-	-	-	-DI	NP - (Coach	Decis	n -	-	-	-	-	-	-	-	-
Missouri	1/16/16		-	-	-	-	-	-	-Di	NP - (Coach	Decis	n -	-	-	-	-	-	-	-	-
at Ole Miss	1/19/16		-	-	-	-	-	-	-Dl	NP - (Coachi	Decis	n -	-	-	-	-	-	-	-	-
at Tennessee	1/23/16		-	-	-	-	-	-	-Di	NP - (Coach	Decis	n -	-	-	-	-	-	-	-	-
Mississippi State	1/26/16		-	-	-	-	-	-	-Dl	NP - (Coachi	Decis	n -	-	-	-	-	-	-	-	-
Alabama	1/30/16																				
at Georgia	2/2/16																				
Texas A&M	2/6/16																				
LSU	2/10/16																				
Kentucky	2/13/16																				
at Missouri	2/16/16																				
Florida	2/20/16																				
Tennessee	2/24/16																				
at Mississippi State	2/27/16																				
Georgia	3/3/16																				
at Arkansas	3/5/16																				

CAREER STATISTICS

CAREER SEC STATISTICS

Season GP-GS Min Avg FG FGA Pct 3FG 3FGA Pct FT FTA Pct Off Def Tot Avg PF FO Ast TO Blk Stl Pts Avg 2016



RAGIN'S SEASON HIGHS Points

2, vs. Francis Marion (Dec. 30, 2015)

Field Goals

1, vs. Francis Marion (Dec. 30, 2015)

Field Goal Attempts

1, 3x, last vs. Francis Marion (Dec. 30, 2015)

3-Point Field Goals

3-Point Field Goal Attempts

1, vs. USF (Dec. 5, 2015)

Free Throws

Free Throw Attempts

Rebounds

1, vs. Western Carolina (Nov. 30, 2015)

Assists

Blocks

Steals

Minutes Played

2, 4x, last at Alabama (Jan. 13, 2016)

#21 JOHN RAGIN

FRESHMAN | GUARD | 6'2" | 177 | HS EASTOVER, S.C./CARDINAL NEWMAN

SEASON NOTABLES

- Walk-on from Cardinal Newman High School in Columbia
- Named all-state, all-region, all-conference during his senior season of high school
- Collected two rebounds in exhibition vs. Allen
- Saw his first playing time of the regular season in a win over Western Carolina
- Played down the stretch against USF
- Scored his first collegiate points in the win over Francis Marion
- Made his SEC debut at Alabama

2015-16

Opponent	Date	GS	Min	FG-FGA	Pct	3FG-FGA	Pct	FT-FTA	Pct	Off	Def	Tot	Avg	PF	FO	A	TO	Blk	Stl	Pts	Avg
Norfolk State	11/14/15		-	-	-	-	-	-DN	P - Co	ach's	Decision	1 -	-	-	-	-	-	-	-	-	-
Oral Roberts	11/16/15		-	-	-	-	-	-DN	P - Co	ach's	Decision	1 -	-	-	-	-	-	-	-	-	-
vs. DePaul	11/20/15		-	-	-	-	-	-DN	P - Co	ach's	Decision	1 -	-	-	-	-	-	-	-	-	-
vs. Hofstra	11/22/15		-	-	-	-	-	-DN	P - Co	ach's	Decision	1 -	-	-	-	-	-	-	-	-	-
vs. Tulsa	11/23/15		-	-	-	-	-	-DN	P - Co	ach's	Decision	1 -	-	-	-	-	-	-	-	-	-
Lipscomb	11/27/15		-	-	-	-	-	-DN	P - Co	ach's	Decision	1 -	-	-	-	-	-	-	-	-	-
Western Carolina	11/30/15		2	0-1	.000	0-0	.000	0-0	.000	0	1	1	1.0	0	0	0	0	0	0	0	0.0
USF	12/5/15		2	0-1	.000	0-1	.000	0-0	.000	0	0	0	0.5	0	0	0	0	0	0	0	0.0
Drexel	12/15/15		-	-	-	-	-	-DN	P - Co	ach's	Decision	1 -	-	-	-	-	-	-	-	-	-
at Clemson	12/18/15		-	-	-	-	-	-DN	P - Co	ach's	Decision	1 -	-	-	-	-	-	-	-	-	-
vs. St. John's	12/22/15		-	-	-	-	-	-DN	P - Co	ach's	Decison		-	-	-	-	-	-	-	-	-
Francis Marion	12/30/15		2	1-1	1.000	0-0	.000	0-0	.000	0	0	0	0.3	0	0	0	0	0	0	2	0.7
Memphis	1/2/16		-	-	-	-	-	-DN	P - Co	ach's	Decison	-	-	-	-	-	-	-	-	-	-
at Auburn	1/5/16		-	-	-	-	-	-DN	P - Co	ach's	Decison	-	-	-	-	-	-	-	-	-	-
Vanderbilt	1/9/16		-	-	-	-	-	-DN	P - Co	ach's	Decison	-	-	-	-	-	-	-	-	-	-
at Alabama	1/13/16		2	0-0	.000	0-0	.000	0-0	.000	0	0	0	0.3	0	0	0	0	0	0	0	0.5
Missouri	1/16/16		-	-	-	-	-	-DN	P - Co	ach's	Decison		-	-	-	-	-	-	-	-	-
at Ole Miss	1/19/16		-	-	-	-	-	-DN	P - Co	ach's	Decison	-	-	-	-	-	-	-	-	-	-
at Tennessee	1/23/16		-	-	-	-	-	-DN	P - Co	ach's	Decison	-	-	-	-	-	-	-	-	-	-
Mississippi State	1/26/16		-	-	-	-	-	-DN	P - Co	ach's	Decison	-	-	-	-	-	-	-	-	-	-
Alabama	1/30/16																				
at Georgia	2/2/16																				
Texas A&M	2/6/16																				
LSU	2/10/16																				
Kentucky	2/13/16																				
at Missouri	2/16/16																				
Florida	2/20/16																				
Tennessee	2/24/16																				
at Mississippi State	2/27/16																				
Georgia	3/3/16																				
at Arkansas	3/5/16																				

CAREER STATISTICS

Season	GP-GS	Min	Avg	FG	FGA	Pct	3FG 3FGA	Pct	FT	FTA	Pct	Off	Def	Tot	Avg	PF	FO	Ast	TO	Blk	Stl	Pts	Avg
2015-16	4-0	8	2.0	1	3	.333	0 1	.000	0	0	.000	0	1	1	0.3	0	0	0	0	0	0	2	0.5

Season	GP-GS	Min	Avg	FG	FGA	Pct	3FG 3F	GA	Pct	FT	FTA	Pct	Off	Def	Tot	Avg	PF	FO	Ast	TO	Blk	Stl	Pts	Avg
2016	1-0	2	2.0	0	0	.000	0	0.	.000	0	0	.000	0	0	0	0.0	0	0	0	0	0	0	0	0.0



SILVA'S SEASON HIGHS Points

13, vs. Francis Marion (Dec. 30, 2015)

Field Goals

5, vs. Francis Marion (Dec. 30, 2015)

Field Goal Attempts

8, twice, last at Tennessee (Jan. 23, 2016)

3-Point Field Goals

3-Point Field Goal Attempts

Free Throws

8, vs. Norfolk State (Nov. 14, 2015)

Free Throw Attempts

12, vs. Norfolk State (Nov. 14, 2015)

Rebounds

11, vs. Western Carolina (Nov. 30, 2015)

Assists

1, 3x, last vs. Francis Marion (Dec. 30, 2015)

Blocks

3, twice, last vs. Francis Marion (Dec. 30, 2015)

Steals

3, at Tennessee (Jan. 23, 2016)

Minutes Played

30, vs. Drexel (Dec. 15, 2015)

#30 CHRIS SILVA

FRESHMAN | FORWARD | 6'9" | 220 | HS LIBREVILLE, GABON/ROSELLE (N.J.)

SEASON NOTABLES

- Has only been playing organized basketball for a few years
- Native of Gabon, who played high school basketball in the United States
- Extremely athletic
- A four-star prospect by several outlets, including ESPN.com
- Earned the start in exhibition win vs. Allen, scoring seven points and pulling down 10 rebounds
- Scored 12 points and pulled down a game high nine rebounds, including five on the offensive glass, in first-career game vs. Norfolk State
- Scored four points, with one block and two rebounds vs. DePaul
- Scored 7 points with a 5-of-6 effort from the foul line in win vs. Hofstra
- Matched season high with 12 points off the bench vs. Lipscomb, also pulling down a team best seven rebounds and blocking two shots
- Pulled down 11 rebounds against Western Carolina, coming one point shy of his first career double-double
- Blocked a season-high three shots and added four rebounds in 16 minutes against USF
- Played 30 minutes vs. Drexel, with a pair of highlight-reel blocks, nine points and seven rebounds
- Scored a season-high 13 points with six rebounds and three blocks in 19 minutes of action vs. Francis Marion
- Scored six points with seven rebounds in just 13 minutes of playing time against Memphis
- Pulled down three rebounds with nine points in win vs. Missouri
- Had his best conference outing at Tennessee, scoring 11 points with five rebounds and three steals

2015-16

Opponent	Date	GS	Min	FG-FGA	Pct	3FG-FGA	Pct	FT-FTA	Pct	Off	Def	Tot	Avg	PF	FO	A	TO	Blk	Stl	Pts	Avg
Norfolk State	11/14/15		24	2-5	.400	0-0	.000	8-12	.667	5	4	9	9.0	3	0	0	3	2	1	12	12.0
Oral Roberts	11/16/15		6	1-2	.500	0-0	.000	0-2	.000	1	2	3	6.0	4	0	0	0	0	0	2	7.0
vs. DePaul	11/20/15		10	1-3	.333	0-0	.000	2-4	.500	0	2	2	4.7	4	0	0	1	1	0	4	6.0
vs. Hofstra	11/22/15		11	1-5	.200	0-0	.000	5-6	.833	3	0	3	4.3	2	0	0	2	0	0	7	6.3
vs. Tulsa	11/23/15		6	0-2	.000	0-0	.000	0-0	.000	0	1	1	3.6	3	0	0	2	0	0	0	5.0
Lipscomb	11/27/15		18	3-4	.750	0-0	.000	6-8	.750	2	5	7	4.2	1	0	1	2	2	0	12	6.2
Western Carolina	11/30/15		15	2-3	.667	0-0	.000	5-10	.500	4	7	11	5.1	2	0	0	1	2	0	9	6.6
USF	12/5/15		16	1-5	.200	0-0	.000	2-4	.500	2	2	4	5.0	4	0	0	0	3	0	4	6.3
Drexel	12/15/15		30	3-5	.600	0-0	.000	3-4	.750	2	5	7	5.2	3	0	1	3	2	2	9	6.6
at Clemson	12/18/15		6	0-0	.000	0-0	.000	0-0	.000	0	1	1	4.8	2	0	0	2	0	1	0	5.9
vs. St. John's	12/22/15		10	1-4	.250	0-0	.000	0-0	.000	2	3	5	4.8	3	0	0	0	0	0	4	5.7
Francis Marion	12/30/15		19	5-7	.714	0-0	.000	3-3	1.000	3	3	6	4.9	5	1	1	2	3	2	13	6.3
Memphis	1/2/16		13	1-8	.125	0-0	.000	4-7	.571	4	3	7	5.1	3	0	0	0	0	0	6	6.3
at Auburn	1/5/16		15	1-2	.500	0-0	.000	0-0	.000	0	3	3	4.9	4	0	0	1	0	0	2	6.0
Vanderbilt	1/9/16		9	0-0	.000	0-0	.000	0-0	.000	0	4	4	4.9	4	0	0	0	0	0	0	5.6
at Alabama	1/13/16		8	0-0	.000	0-0	.000	1-5	.200	1	1	2	4.8	3	0	0	1	1	0	1	5.3
Missouri	1/16/16		11	4-4	1.000	0-0	.000	1-2	.500	3	0	3	4.6	4	0	0	0	0	0	9	5.5
at Ole Miss	1/19/16		7	1-1	1.000	0-0	.000	0-0	.000	0	1	1	4.4	4	0	0	0	0	0	2	5.3
at Tennessee	1/23/16		21	4-8	.500	0-0	.000	3-6	.500	3	2	5	4.5	3	0	0	1	1	3	11	5.6
Mississippi State	1/26/16		11	1-3	.333	0-0	.000	1-2	.500	3	2	5	4.5	4	0	0	1	0	0	3	5.5
Alabama	1/30/16																				
at Georgia	2/2/16																				
Texas A&M	2/6/16																				
LSU	2/10/16																				
Kentucky	2/13/16																				
at Missouri	2/16/16																				
Florida	2/20/16																				
Tennessee	2/24/16																				
at Mississippi State	2/27/16																				
Georgia	3/3/16																				
at Arkansas	3/5/16																				

CAREER STATISTICS

Season	GP-GS	Min	Avg	FG	FGA	Pct	3FG	3FGA	Pct	FT	FTA	Pct	Off	Def	Tot	Avg	PF	FO	Ast	TO	Blk	Stl	Pts	Avg
2015-16	20-0	266	13.3	32	71	.451	0	0	.000	46	78	.590	38	52	90	4.5	65	1	3	22	17	9	110	5.5

Season	GP-GS	Min	Avg	FG	FGA	Pct	3FG	3FGA	Pct	FT	FTA	Pct	Off	Def	Tot	Avg	PF	FO	Ast	TO	Blk	Stl	Pts	Avg
2016	7-0	82	11.7	11	18	.611	0	0	.000	6	15	400	10	14	24	3.4	26	0	0	4	2.	3	2.8	4.0

THE LAST TIME IN SOUTH CAROLINA BASKETBALL...

AN INDIVIDUAL ...

Scored 20 or more points:	South Carolina: Michael Carrera (34), vs. Mississippi State, Jan. 26, 2016, in Columbia, S.C.
	Opponent: I.J. Ready (20), Mississippi State, Jan. 26, 2016, in Columbia, S.C.
Scored 30 or more points:	South Carolina: Michael Carrera (34) vs. Mississippi State, Jan. 26, 2016, in Columbia, S.C.
	Opponent: Kevin Punter (36), Tennessee, Jan. 23, 2016 in Knoxville, Tenn.
Scored 35 or more points:	South Carolina: Brenton Williams (38) vs. Mississippi State, March 6, 2013 in Columbia, S.C.
	Opponent: Kevin Punter (36), Tennessee, Jan. 23, 2016 in Knoxville, Tenn.
Scored 40 or more points:	South Carolina: N/A thru 1992-93 season
	Opponent: Austin Carr (43), Notre Dame, Dec. 30, 1969 in New Orleans, La.
Collected 20 or more rebounds:	South Carolina: Emmett Hall (23), vs. College of Charleston, Dec. 22, 1993 in Columbia, S.C.
	Opponent: Ekpe Udoh (20), Baylor , Jan. 2, 2010 in Columbia, S.C.
Collected 15 or more rebounds:	South Carolina: Michael Carrera (15), vs. Mississippi State, Jan. 26, 2016, in Columbia, S.C.
	Opponent: Trey James (15), Coker, Dec. 21, 2014 in Columbia, S.C.
Made 12 or more field goals:	South Carolina: Devan Downey (12) vs. Georgia, Jan. 30, 2010 in Columbia, S.C.
	Opponent: Michael Frazier II (12), Florida, March 4, 2014 in Columbia, S.C.
Made 10 or more field goals:	South Carolina: Michael Carrera (10), vs. Mississippi State, Jan. 26, 2016, in Columbia, S.C.
	Opponent: Wes Clark (10), Missouri, Jan. 16, 2016, in Columbia, S.C.
Attempted 20 or more field goals:	South Carolina: Sindarius Thornwell (24), vs. Charlotte Nov. 21, 2014 in Charleston, S.C.
	Opponent: Michael Frazier II (21), Florida, March 4, 2014 in Columbia, S.C.
Attempted 25 or more field goals:	South Carolina: Devan Downey, 25, at Kentucky, Feb. 25, 2010 in Lexington, Ky.
	Opponent: Kemmy Burgess (Alaska-Anchorage), 26, Nov. 24, 2005 in Anchorage, Alaska
Dished 10 or more assists:	South Carolina: Devan Downey, 11, vs. LSU, March 13, 2008 in Atlanta, Ga.
	Opponent: 11, Dee Bost, Mississippi State, Feb. 29, 2012 in Columbia, S.C.
Swiped 5 or more steals:	South Carolina: PJ Dozier, 5 vs. Francis Marion, Dec. 30, 2015 in Columbia, S.C.
	Opponent: 5, Allen Payne, Auburn, Feb. 26, 2014 in Auburn, Ala.
Blocked 5 or more shots:	South Carolina: Damontre Harris, 5, vs. Georgia, Feb. 15, 2012 in Columbia, S.C.
	Opponent: Avry Holmes (5), Clemson, Dec. 18, 2015 in Greenville, S.C.
Made 5 or more 3-point field goals:	South Carolina: Sindarius Thornwell (5), at Auburn, Jan. 5, 2016, in Auburn, Ala.
	Opponent: Malik Newman (5), Mississippi State, Jan. 26, 2016, in Columbia, S.C.
Attempted 8 or more 3-point field goals:	South Carolina: Duane Notice (8), at Ole Miss, Jan. 19, 2016, in Oxford, Miss.
	Opponent: Malik Newman (8), Mississippi State, Jan. 26, 2016, in Columbia, S.C.
Made 10 or more free throws:	South Carolina: Michael Carrera (12), vs. Mississippi State, Jan. 26, 2016, in Columbia, S.C.
	Opponent: Kevin Punter (14), Tennessee, Jan. 23, 2016 in Knoxville, Tenn.
Attempted 15 or more free throws:	South Carolina: Michael Carrera (15), vs. Mississippi State, Jan. 26, 2016, in Columbia, S.C.
	Opponent: Kevin Punter (15), Tennessee, Jan. 23, 2016 in Knoxville, Tenn.
Played all 40 minutes of regulation:	South Carolina: Duane Notice, vs. Texas A&M, Feb. 21, 2015 in Columbia, S.C.
	Opponent: Frank Sullivan, Auburn, Jan. 12, 2013 in Columbia, S.C.
A player hit a last-second shot (within 3 seconds) to win a game	South Carolina: Tyrone Johnson (Free Throws) vs. Ole Miss, March 12, 2015 in Nashville, Tenn.
	Opponent: Brian Bryant, Mississippi State, Feb. 29, 2012 in Columbia, S.C.
A player had a double-double: South C	Carolina: Michael Carrera (34 points, 15 rebounds), vs. Mississippi State, Jan. 26, 2016, in Columbia, S.C.
	Opponent: Jaron Blossomgame (17 points, 11 rebounds), Clemson, Dec. 18, 2015 in Greenville, S.C.
	ra (23 points, 10 rebounds) and Lakeem Jackson (11 points, 11 rebounds) at LSU, Jan. 16, 2013 in Baton Rouge, La.
	8 points, 11 rebounds), Earnest Ross (21 points, 10 rebounds) Missouri, Jan. 22, 2013 in Columbia, Mo.
	arolina: Sam Muldrow (16 points, 14 rebounds, 10 blocks) vs. Vanderbilt, Jan. 8, 2011 in Columbia, S.C.
• • •	olina history (Chuck Eidson (25 points, 10 rebounds, 10 assists) vs. SC State, Nov. 29, 2002 in Columbia, S.C.
Opponent: Daniel Hackett (Southern California - 22 points, 10 rebounds, 10 assists), Nov. 17, 2007 in Columbia, S.C.	
Scored 30 or more points in back-to-back games:	South Carolina: Devan Downey, 30 vs. Kentucky, Jan. 26, 2010 in Columbia, S.C.
	33 vs. Georgia, Jan. 30, 2010, in Columbia, S.C.
Scored 25 or more points in back-to-back games:	South Carolina: Devan Downey, 33 vs. Georgia, Jan. 30, 2010, in Columbia, S.C.
	26 at Tennessee, Feb. 6, 2010 in Knoxville, Tenn.

A TEAM ...

Scored 100 or more points:	South Carolina: 103 vs. The Citadel, Nov. 12, 2007 in Columbia, S.C.
	Opponent: 107, Vanderbilt, Feb. 17, 1996 in Nashville, Tenn.
Scored 50 points or less:	South Carolina: 46, vs. Florida, March 4, 2014 in Columbia S.C.
	Opponent: 50, Georgia, Jan. 31, 2015 in Athens, Ga.
Scored 50 points in a half:	South Carolina: 53 (1st half), vs. USF, Dec. 5, 2015 in Columbia, S.C.
	Opponent: 52 (2nd half) vs. Georgia Jan. 22, 2014 in Athens, Ga.
Failed to score 25 points in a half:	South Carolina: 22 (1st Half), at Alabama, Jan. 13, 2016, in Tuscaloosa, Ala.
	Opponent: 20 (1st half), Francis Marion, Dec. 30, 2015 in Columbia, S.C.

Collected 50 or more rebounds:	South Carolina: 51, vs. Mississippi State, Jan. 26, 2016, in Columbia, S.C.
Shot 60% or better from the field:	Opponent: 52, WKU, Nov. 27, 2010 in Bowling Green, Ky. South Carolina: 60.8% (31-51) at Western Carolina, Nov. 18, 2005 in Cullowhee, N.C.
Cl. row 1 C 1 CH	Opponent: 69.6% (32-46) Missouri, Feb. 28, 2013 in Columbia, S.C.
Shot 50% or better from the field:	South Carolina: 50.0% (25-50), at Auburn, Jan. 5, 2016, in Auburn, Ala. Opponent: 50.9% (28-55), Hofstra, Nov. 22, 2015 in St. Thomas, USVI
Shot less than 30% from the field:	South Carolina: 27.1% (16-59), vs. Texas A&M, Feb. 21, 2015 in Columbia, S.C.
	Opponent: 28.4% (19-67), Western Carolina, Nov. 30, 2015, in Columbia, S.C.
Shot 50% or better from 3-point range (at least 10 attempts):	South Carolina: 50.0% (6-12), vs. Drexel, Dec, 16, 2015, in Columbia, S.C.
Shar 200/	Opponent 50.0% (17-34), Hofstra, Nov. 22, 2015 in St. Thomas, USVI
Shot 20% or less from 3-point range (at least 10 attempts):	South Carolina: 14.3% (3-21), vs. Missouri, Jan. 16, 2016, in Columbia, S.C. Opponent: 13.3% (2-15), USF, Dec. 5, 2015 in Columbia, S.C.
Dished 20 or more assists:	South Carolina: 24, vs. Lipscomb, Nov. 27, 2015, in Columbia, S.C.
	Opponent: 21, Georgia, Jan. 22, 2014 in Athens, Ga.
Made 35 or more shots:	South Carolina: 37, vs. Hofstra, Nov. 22, 2015 in St. Thomas, USVI
A	Opponent: 35, vs. Tennessee, March 5, 2009 in Columbia, S.C.
Attempted 80 or more shots:	South Carolina: 83 vs. WKU Nov. 27, 2010 in Bowling Green, Ky. Opponent: 83, LSU, Feb. 10, 1996 in Columbia, S.C.
Attempted 70 or more shots:	South Carolina: 72, vs. Providence, Dec. 1, 2011 in Columbia, S.C.
	Opponent: 71, Arkansas, Feb. 3, 2015 in Fayetteville, Ark.
Made 10 or more 3-pointers:	South Carolina: 11 vs. Auburn, March 12, 2014 in Atlanta, Ga.
Did not make a 3-pointer:	Opponent: 11, Mississippi State, Jan. 26, 2016, in Columbia, S.C.
Did not make a 3-pointer:	South Carolina: vs. Milwaukee, Nov. 11, 2012 in Columbia, S.C. Opponent: Miss. State, Jan. 9, 2013 in Starkville, Miss.
Attempted 30 or more 3-pointers:	South Carolina: 31 vs. Alabama, Jan. 25, 2012 in Columbia, S.C.
	Opponent: 33, Ole Miss, Jan. 19, 2016, in Oxford, Miss.
Attempted 25 or more 3-pointers:	South Carolina: 26 vs. Texas A&M, Feb. 21, 2015 in Columbia, S.C.
Made 30 or more free throws:	Opponent: 28, Alabama, Jan. 13, 2016, in Tuscaloosa, Ala. South Carolina: 46 vs. Memphis, Jan. 2, 2015 in Columbia, S.C.
Made 30 of more free unlows:	Opponent: 30, Tennessee, Jan. 23, 2016 in Knoxville, Tenn.
Attempted 40 or more free throws:	South Carolina: 41, vs. Mississippi State, Jan. 26, 2016, in Columbia, S.C.
	Opponent: 42, Kentucky, March 1, 2014 in Columbia, S.C.
Swiped 15 or more steals:	South Carolina: 15 vs. Vanderbilt, Jan. 16, 2010 in Columbia, S.C.
Blocked 12 or more shots:	Opponent: 17, Florida, March 4, 2014 in Columbia, S.C. South Carolina: 12, vs. Vanderbilt, Jan. 8, 2011 in Columbia, S.C.
Diothed 12 of more should	Opponent: 12, Mississippi State, Jan. 26, 2016, in Columbia, S.C.
Blocked 8 or more shots:	South Carolina: 8, vs. Francis Marion, Dec. 30, 2015 in Columbia, S.C.
W. J. co	Opponent: 9, Memphis, Jan. 2, 2015 in Columbia, S.C.
Won by 30 or more points:	South Carolina: 37, vs. North Carolina A&T, Dec. 30, 2014 in Columbia, S.C. Opponent: 34, Kentucky, Feb. 14, 2015 in Lexington, Ky.
Won by 20 or more points:	South Carolina: 22, vs. Francis Marion, Dec. 30, 2015 in Columbia, S.C.
, .	Opponent: 23, Alabama, Jan. 13, 2016, in Tuscaloosa, Ala.
Played a single overtime game:	Win: 77-74 at Ole Miss, Jan. 19, 2016, in Oxford, Miss.
Discord of the late of the control of the late of the	Loss: 62-54 at Georgia, Feb. 23, 2013 in Athens, Ga.
Played a double overtime game:	Win: 87-85 vs. WKU, Nov. 27, 2010 in Bowling Green, Ky. Loss: 98-88 vs. Louisville, Feb. 20, 1988 in Columbia, S.C.
South Carolina played a No. 1 Team in the country:	Win: 68-62 vs. Kentucky, Jan. 26, 2010 in Columbia, S.C.
	Loss: 77-43 loss at Kentucky, Feb. 14, 2015 in Lexington, Ky.
South Carolina played a top-5 opponent:	Win: 68-62 vs. No. 1/1 Kentucky, Jan. 26, 2010 in Columbia, S.C.
South Carolina played a top-10 opponent:	Loss: 75-36 loss to No. 4/4 Florida, Jan. 30, 2013 in Gainesville, Fla. Win: 64-60 vs. No. 9/9 Iowa State, Jan. 3, 2015 in Brooklyn, N.Y.
count caronia payou i top 10 opponenti	Loss: 58-43 loss vs. Kentucky, Jan. 24, 2015 in Columbia, S.C.
South Carolina played a top-25 opponent:	Win: 64-60 vs. No. 9/9 Iowa State, Jan. 3, 2015 in Brooklyn, N.Y.
	Loss: 78-74 loss vs. No. 18/18 Arkansas, March 5, 2015 in Columbia, S.C.
South Carolina defeated a ranked opponent:	Home: Win: 72-67 win over No. 17/15 Kentucky, March 1, 2014 in Columbia, S.C. Away: 77-73 at No. 13/19 Vanderbilt, March 6, 2010 in Nashville, Tenn.
	Neutral: 64-60 vs. No. 9/9 Iowa State, Jan. 3, 2015 in Brooklyn, N.Y.
	SEC Home: Win: 72-67 win over No. 17/15 Kentucky, March 1, 2014 in Columbia, S.C.
	SEC Away: 77-73 at No. 13/19 Vanderbilt, March 6, 2010 in Nashville, Tenn.
A South Carolina win apared the access	Non-conference away: 85-84 at No. 19/20 Baylor, Jan. 2, 2009 in Waco, Texas
A South Carolina win opened the season:	Home: 81-56, vs. Norfolk State, Nov. 14, 2015 in Columbia, S.C. Away: 81-63 win at Western Carolina, Nov. 12, 2005 in Cullowhee, N.C.
	Neutral: 74-61 win vs. Chaminade, Nov. 19, 2001 in Maui, Hawaii (Maui Invite)
South Carolina opened SEC play:	Home: 72-68 loss vs. Florida, Jan. 7, 2015 in Gainesville, Fla.
	Away: 81-69 win at Auburn, Jan. 5, 2016, in Auburn, Ala.



Team

Total.....

Opponents.....

RECORD:

ALL GAMES

South Carolina Basketball South Carolina Combined Team Statistics (as of Jan 26, 2016) All games

HOME

11-0

AWAY

3-2

NEUTRAL

4-0

OVERALL

18-2

CONFERENCE				5-2				3-0 2-2			2-2	0-0										
	NON-C	ONFER	RENC	Ε		13-0			8-0			1-0			4	-0						
					Total		3-Poi	nt	F-Thro	W		Rebou	nds									
#	Player	gp-gs	min	avg	fg-fga	fg%	3fg-fga	3fg%	ft-fta	ft%	off	def	tot	avg	pf	dq	a	to	blk	stl	pts	avg
4	CARRERA, Michael	20-20	518	25.9	88-174	.506	28-61	.459	69-87	.793	36	105	141	7.1	58	1	28	37	16	18	273	13.7
0	THORNWELL, Sindari	20-20	618	30.9	67-193	.347	22-76	.289	79-106	.745	19	72	91	4.6	37	0	73	46	6	30	235	11.8
0	NOTICE, Duane	20-0	493	24.7	70-184	.380	38-97	.392	55-69	.797	10	37	47	2.4	27	0	43	21	1	18	233	11.7
5	KACINAS, Mindaugas	20-20	603	30.2	84-154	.545	8-33	.242	39-63	.619	44	68	112	5.6	34	0	17	22	11	9	215	10.8
4	CHATKEVICIUS, L.	20-20	446	22.3	80-148	.541	5-18	.278	42-59	.712	42	53	95	4.8	51	0	14	38	22	12	207	10.4
5	DOZIER, PJ	20-20	387	19.4	56-142	.394	7-29	.241	28-53	.528	18	52	70	3.5	52	1	37	55	9	24	147	7.4
0	SILVA, Chris	20-0	266	13.3	32-71	.451	0-0	.000	46-78	.590	38	52	90	4.5	65	1	3	22	17	9	110	5.5
1	STROMAN, Marcus	18-0	304	16.9	9-33	.273	3-6	.500	26-38	.684	10	26	36	2.0	28	0	28	22	4	13	47	2.6
4	GREGORY, Jamall	10-0	65	6.5	9-14	.643	2-5	.400	5-9	.556	3	10	13	1.3	12	0	7	2	0	3	25	2.5
2	DOBY, Raymond	7-0	22	3.1	4-8	.500	0-0	.000	4-8	.500	3	2	5	0.7	4	0	0	2	1	0	12	1.7
5	BLANTON, TeMarcus	7-0	29	4.1	2-7	.286	2-4	.500	4-4	1.000	2	3	5	0.7	4	0	2	1	0	2	10	1.4
0	MCKIE, Justin	18-0	134	7.4	8-33	.242	2-13	.154	6-10	.600	5	11	16	0.9	10	0	17	4	1	2	24	1.3
3	COBB, Eric	18-0	127	7.1	12-19	.632	0-0	.000	0-14	.000	12	28	40	2.2	21	0	3	12	2	1	24	1.3
1	RAGIN, John	4-0	8	2.0	1-3	.333	0-1	.000	0-0	.000	0	1	1	0.3	0	0	0	0	0	1	2	0.5
1	HOLLIMAN, Jarrell	3-0	5	1.7	0-0	.000	0-0	.000	0-0	.000	0	0	0	0.0	0	0	0	1	0	0	0	0.0

TEAM STATISTICS	SC	OPP
SCORING	1564	1358
Points per game	78.2	67.9
Scoring margin	+10.3	-
FIELD ĞOALŠ-ATT	522-1183	445-1150
Field goal pct	.441	.387
3 POINT FĠ-ATT	117-343	168-475
3-point FG pct	.341	.354
3-pt FG made per game	5.9	8.4
FREE THROWS-ATT	403-598	300-439
Free throw pct	.674	.683
F-Throws made per game	20.2	15.0
REBOUNDS	846	647
Rebounds per game	42.3	32.3
Rebounding margin	+10.0	-
ASSISTS	272	234
Assists per game	13.6	11.7
TURNOVERS	291	311
Turnovers per game	14.6	15.6
Turnover margin	+1.0	-
Assist/turnover ratio	0.9	0.8
STEALS	142	134
Steals per game	7.1	6.7
BLOCKS	90	85
Blocks per game	4.5	4.3
ATTENDANČE	123859	63473
Home games-Avg/Game	11-11260	5-11160
Neutral site-Avg/Game	-	4-1918

20

20

4025

4025

522-1183

.441 117-343

.341 403-598

.674 288

Score by Periods	1st	2nd	OT	Totals
South Carolina	769	784	11	1564
Opponents	638	712	8	1358

	Date	Opponent		Score	Att.
%	11/14/15	NORFOLK STATE	W	84-69	10623
	11/16/15	ORAL ROBERTS	W	84-66	9640
ļ	11/20/15	vs DePaul	W	76-61	1601
ļ	11/22/15	vs Hofstra	W	94-84	1715
ļ	11/23/15	vs Tulsa	W	83-75	2002
	11/27/15	LIPSCOMB	W	92-76	8793
	11/30/15	WESTERN CAROLINA	W	76-53	8957
	12/5/15	USF	W	81-63	10721
	12/15/15	DREXEL	W	79-54	8481
	12/18/15	at Clemson	W	65-59	14446
	12/22/15	vs St. John's	W	75-61	2355
	12/30/15	FRANCIS MARION	W	78-56	10401
	1/2/16	MEMPHIS	W	86-76	13035
*	01/05/16	at Auburn	W	81-69	7556
*	1/9/16	VANDERBILT	W	69-65	15055
*	1/13/16	at Alabama	L	50-73	12443
*	1/16/16	MISSOURI	W	81-72	15389
*	1/19/16	at Ole Miss	Wot	77-74	7427
*	01/23/16	at Tennessee	L	69-78	13928
*	1/26/16	MISSISSIPPI STATE	W	84-74	12764

558 846 42.3 403

38 84

46

445-1150 .387 168-475 .354 300-439 .683 206 441 647 32.3 495 30 234 311 85 134 1358

3 272 291 90 142 1564

78.2

67.9

^{* =} Conference game

^{% -} Paradise Jam (Columbia, S.C.)

^{! -} Paradise Jam (St. Thomas, USVI)



South Carolina Basketball South Carolina Combined Team Statistics (as of Jan 26, 2016) Conference games

RECORD:	OVERALL	HOME	AWAY	NEUTRAL
ALL GAMES	5-2	3-0	2-2	0-0
CONFERENCE	5-2	3-0	2-2	0-0
NON-CONFERENCE	0-0	0-0	0-0	0-0

					Total		3-Poi	nt	F-Thro	W		Rebou	ınds									
##	Player	gp-gs	min	avg	fg-fga	fg%	3fg-fga	3fg%	ft-fta	ft%	off	def	tot	avg	pf	dq	а	to	blk	stl	pts	avg
24	CARRERA, Michael	7-7	195	27.9	35-69	.507	7-24	.292	35-44	.795	13	49	62	8.9	20	1	7	16	5	5	112	16.0
00	THORNWELL, Sindari	7-7	230	32.9	26-75	.347	8-27	.296	27-38	.711	5	18	23	3.3	13	0	25	20	3	10	87	12.4
10	NOTICE, Duane	7-0	193	27.6	23-66	.348	14-40	.350	14-19	.737	3	16	19	2.7	11	0	20	9	0	5	74	10.6
14	CHATKEVICIUS, L.	7-7	173	24.7	25-50	.500	0-7	.000	16-21	.762	19	21	40	5.7	17	0	3	17	6	4	66	9.4
25	KACINAS, Mindaugas	7-7	221	31.6	24-49	.490	0-8	.000	11-20	.550	16	21	37	5.3	10	0	3	7	4	2	59	8.4
15	DOZIER, PJ	7-7	124	17.7	16-44	.364	0-8	.000	10-18	.556	8	15	23	3.3	21	1	13	28	2	4	42	6.0
04	GREGORY, Jamall	3-0	34	11.3	5-5	1.000	1-1	1.000	3-5	.600	1	5	6	2.0	9	0	3	0	0	1	14	4.7
02	DOBY, Raymond	1-0	4	4.0	2-2	1.000	0-0	.000	0-0	.000	0	0	0	0.0	0	0	0	0	0	0	4	4.0
30	SILVA, Chris	7-0	82	11.7	11-18	.611	0-0	.000	6-15	.400	10	14	24	3.4	26	0	0	4	2	3	28	4.0
01	STROMAN, Marcus	6-0	109	18.2	4-13	.308	1-1	1.000	10-14	.714	4	5	9	1.5	14	0	8	7	1	4	19	3.2
20	MCKIE, Justin	6-0	43	7.2	1-8	.125	0-2	.000	2-4	.500	2	3	5	8.0	1	0	5	3	0	1	4	0.7
23	COBB, Eric	5-0	15	3.0	1-3	.333	0-0	.000	0-4	.000	2	6	8	1.6	1	0	0	1	0	0	2	0.4
21	RAGIN, John	1-0	2	2.0	0-0	.000	0-0	.000	0-0	.000	0	0	0	0.0	0	0	0	0	0	1	0	0.0
	Team										20	10	30					1				
	Total	7	1425		173-402	.430	31-118	.263	134-202	.663	103	183	286	40.9	143	2	87	113	23	40	511	73.0
	Opponents	7	1425		162-391	.414	68-179	.380	113-158	.715	69	155	224	32.0	166	11	93	105	33	60	505	72.1

TEAM STATISTICS	SC	OPP
SCORING	511	505
Points per game	73.0	72.1
Scoring margin	+0.9	-
FIELD GOALS-ATT	173-402	162-391
Field goal pct	.430	.414
3 POINT FG-ATT	31-118	68-179
3-point FG pct	.263	.380
3-pt FG made per game	4.4	9.7
FREE THROWS-ATT	134-202	113-158
Free throw pct	.663	.715
F-Throws made per game	19.1	16.1
REBOUNDS	286	224
Rebounds per game	40.9	32.0
Rebounding margin	+8.9	-
ASSISTS	87	93
Assists per game	12.4	13.3
TURNOVERS	113	105
Turnovers per game	16.1	15.0
Turnover margin	-1.1	-
Assist/turnover ratio	0.8	0.9
STEALS	40	60
Steals per game	5.7	8.6
BLOCKS	23	33
Blocks per game	3.3	4.7
ATTENDANČE	43208	41354
Home games-Avg/Game	3-14403	4-10338
Neutral site-Avg/Game	-	0-0

Score by Periods	1st	2nd	OT	Totals
South Carolina	241	259	11	511
Opponents	239	258	8	505

	Date	Opponent		Score	Att.
*	01/05/16	at Auburn	W	81-69	7556
*	1/9/16	VANDERBILT	W	69-65	15055
*	1/13/16	at Alabama	L	50-73	12443
*	1/16/16	MISSOURI	W	81-72	15389
*	1/19/16	at Ole Miss	Wot	77-74	7427
*	01/23/16	at Tennessee	L	69-78	13928
*	1/26/16	MISSISSIPPI STATE	W	84-74	12764

^{* =} Conference game % - Paradise Jam (Columbia, S.C.) ! - Paradise Jam (St. Thomas, USVI)



South Carolina Basketball South Carolina Team Game-by-Game Comparison (as of Jan 29, 2016) All games

Opponent	1st	2nd	Score	Mar	Total FG	FG Pct	3-Pointers	3FG Pct	Free Throws	FT Pct	Rebo	unds	Assist	T/Over	Block	Steal	Fouls
NORFOLK STATE	40/34	44/35	84-69	+15	23-59/19-56	.390/.339	9-22/11-28	.409/.393	29-42/20-23	.690/.870	46/35	+11	15/12	13/18	4/3	9/7	19/35
ORAL ROBERTS	33/30	51/36	84-66	+18	29-73/22-51	.397/.431	7-21/4-14	.333/.286	19-27/18-23	.704/.783	44/28	+16	14/7	6/13	4/5	5/3	22/23
DePaul	37/28	39/33	76-61	+15	24-60/19-52	.400/.365	5-13/3-14	.385/.214	23-34/20-31	.676/.645	43/33	+10	11/9	12/15	4/2	5/4	27/27
Hofstra	46/39	48/45	94-84	+10	37-68/28-55	.544/.509	5-9/17-34	.556/.500	15-23/11-17	.652/.647	41/23	+18	16/16	9/14	5/2	4/2	18/21
Tulsa	38/29	45/46	83-75	+8	27-54/24-54	.500/.444	7-14/5-16	.500/.313	22-28/22-31	.786/.710	34/31	+3	12/9	13/15	2/0	7/4	25/25
LIPSCOMB	51/40	41/36	92-76	+16	34-66/27-68	.515/.397	5-19/13-35	.263/.371	19-27/9-14	.704/.643	43/29	+14	24/18	17/18	7/3	12/8	19/24
WESTERN CAROLINA	37/28	39/25	76-53	+23	26-63/19-67	.413/.284	8-18/11-32	.444/.344	16-25/4-4	.640/1000	51/36	+15	14/13	19/20	7/3	10/10	12/17
USF	53/22	28/41	81-63	+18	29-61/24-68	.475/.353	7-21/2-15	.333/.133	16-25/13-22	.640/.591	32/46	(14)	14/9	12/19	6/6	12/8	15/20
DREXEL	32/28	47/26	79-54	+25	25-46/19-55	.543/.345	6-12/7-17	.500/.412	23-39/9-19	.590/.474	41/22	+19	14/11	15/13	9/2	6/3	19/28
Clemson	41/25	24/34	65-59	+6	23-53/23-63	.434/.365	8-19/8-26	.421/.308	11-14/5-9	.786/.556	42/34	+8	12/11	16/10	3/8	3/2	16/20
St. John's	40/34	35/27	75-61	+14	27-57/22-49	.474/.449	7-13/5-20	.538/.250	14-19/12-27	.737/.444	43/26	+17	14/11	17/14	1/5	9/6	23/19
FRANCIS MARION	38/20	40/36	78-56	+22	27-64/18-60	.422/.300	8-27/6-23	.296/.261	16-30/14-25	.533/.560	47/42	+5	16/7	16/22	8/4	13/10	18/29
MEMPHIS	42/42	44/34	86-76	+10	18-57/19-61	.316/.311	4-17/8-22	.235/.364	46-63/30-36	.730/.833	53/38	+15	9/8	13/15	7/9	7/7	27/41
Auburn	43/30	38/39	81-69	+12	25-50/24-54	.500/.444	9-23/12-30	.391/.400	22-28/9-13	.786/.692	34/27	+7	15/12	19/21	0/1	9/7	13/19
VANDERBILT	35/38	34/27	69-65	+4	24-57/20-61	.421/.328	3-13/5-24	.231/.208	18-29/20-29	.621/.690	44/36	+8	11/10	13/11	3/7	3/5	23/25
Alabama	22/35	28/38	50-73	(23)	19-53/24-51	.358/.471	3-18/13-28	.167/.464	9-17/12-21	.529/.571	33/38	(5)	9/16	18/17	3/3	4/8	19/20
MISSOURI	41/34	40/38	81-72	+9	28-62/28-57	.452/.491	3-21/7-19	.143/.368	22-33/9-13	.667/.692	41/26	+15	12/17	13/16	5/3	7/8	15/24
Ole Miss	29/39	37/27	77-74	+3	26-62/24-61	.419/.393	4-14/10-33	.286/.303	21-31/16-27	.677/.593	49/37	+12	16/16	15/10	3/4	4/10	24/25
Tennessee	28/29	41/49	69-78	(9)	25-60/19-46	.417/.413	4-14/10-21	.286/.476	15-23/30-32	.652/.938	34/34	-	11/11	17/18	2/3	7/12	24/21
MISSISSIPPI STATE	43/34	41/40	84-74	+10	26-58/23-61	.448/.377	5-15/11-24	.333/.458	27-41/17-23	.659/.739	51/26	+25	13/11	18/12	7/12	6/10	25/32

Note: Game totals are displayed in the format TEAM/OPPONENT for each category



South Carolina Basketball South Carolina Category Leaders (as of Jan 29, 2016) All games

Points	G	Pts	Pts/G	Scoring Average	G	Pts	Avg/G
CARRERA, Michael	20	273	13.7	CARRERA, Michael	20	273	13.7
THORNWELL, Sindarius	20	235	11.8	THORNWELL, Sindarius	20	235	11.8
NOTICE, Duane	20	233	11.7	NOTICE, Duane	20	233	11.7
KACINAS, Mindaugas	20	215	10.8	KACINAS, Mindaugas	20	215	10.8
CHATKEVICIUS, L.	20	207	10.4	CHATKEVICIUS, L.	20	207	10.4
DOZIER, PJ	20	147	7.4	DOZIER, PJ	20	147	7.4
SILVA, Chris	20	110	5.5	SILVA, Chris	20	110	5.5
STROMAN, Marcus	18	47	2.6	STROMAN, Marcus	18	47	2.6
GREGORY, Jamall	10	25	2.5	GREGORY, Jamall	10	25	2.5
MCKIE, Justin	18	24	1.3	DOBY, Raymond	7	12	1.7
COBB, Eric	18	24	1.3	BLANTON, TeMarcus	7	10	1.4
DOBY, Raymond	7	12	1.7	COBB, Eric	18	24	1.3
DODT, Raymond	,	12	1.7	MCKIE, Justin	18	24	1.3
				WCKIE, Justin	10	24	1.5
FG Percentage	FG	Att	Pct	Field Goal Attempts	G	Att	Att/G
GREGORY, Jamall	9	14	.643	THORNWELL, Sindarius	20	193	9.7
COBB, Eric	12	19	.632	NOTICE, Duane	20	184	9.2
KACINAS, Mindaugas	84	154	.545	CARRERA, Michael	20	174	8.7
CHATKEVICIUS, L.	80	148	.541	KACINAS, Mindaugas	20	154	7.7
CARRERA, Michael	88	174	.506	CHATKEVICIUS, L.	20	148	7.4
DOBY, Raymond	4	8	.500				
SILVA, Chris	32	71	.451	Field Goals Made	G	Made	Made/G
DOZIER, PJ	56	142	.394	CARRERA, Michael	20	88	4.4
NOTICE, Duane	70	184	.380	KACINAS, Mindaugas	20	84	4.2
THORNWELL, Sindarius	67	193	.347	CHATKEVICIUS, L.	20	80	4.0
RAGIN, John	1	3	.333	NOTICE, Duane	20	70	3.5
BLANTON, TeMarcus	2	7	.286	THORNWELL, Sindarius	20	67	3.4
3-Point Percentage	3FG	Att	Pct	3-Point FG Attempts	G	Att	Att/G
BLANTON, TeMarcus	2	4	.500	NOTICE, Duane	20	97	4.9
STROMAN, Marcus	3	6	.500	THORNWELL, Sindarius	20	76	3.8
CARRERA, Michael	28	61	.459	CARRERA, Michael	20	61	3.1
GREGORY, Jamall	2	5	.400	KACINAS, Mindaugas	20	33	1.7
NOTICE, Duane	38	97	.392	DOZIER, PJ	20	29	1.5
THORNWELL, Sindarius	22	76	.289				
CHATKEVICIUS, L.	5	18	.278	3-Point FG Made	G	Made	Made/G
KACINAS, Mindaugas	8	33	.242	NOTICE, Duane	20	38	1.9
DOZIER, PJ	7	29	.241	CARRERA, Michael	20	28	1.4
MCKIE, Justin	2	13	.154	THORNWELL, Sindarius	20	22	1.1
RAGIN, John	0	1	.000	KACINAS, Mindaugas	20	8	0.4
KAGIN, SOIII	O	'	.000	DOZIER, PJ	20	7	0.4
				DOZIER, 13	20	,	0.4
Free Throw Percent	FG	Att	Pct	Free Throw Attempts	G	Att	Att/G
BLANTON, TeMarcus	4	4	1.000	THORNWELL, Sindarius	20	106	5.3
NOTICE, Duane	55	69	.797	CARRERA, Michael	20	87	4.4
CARRERA, Michael	69	87	.793	SILVA, Chris	20	78	3.9
THORNWELL, Sindarius	79	106	.745	NOTICE, Duane	20	69	3.5
CHATKEVICIUS, L.	42	59	.712	KACINAS, Mindaugas	20	63	3.2
STROMAN, Marcus	26	38	.684	-			
KACINAS, Mindaugas	39	63	.619	Free Throws Made	G	Made	Made/G
MCKIE, Justin	6	10	.600	THORNWELL, Sindarius	20	79	4.0
SILVA, Chris	46	78	.590	CARRERA, Michael	20	69	3.5
GREGORY, Jamall	5	9	.556	NOTICE, Duane	20	55	2.8
DOZIER, PJ	28	53	.528	SILVA, Chris	20	46	2.3
DOBY, Raymond	4	8	.500	CHATKEVICIUS, L.	20	42	2.1
, ,	•	_					



South Carolina Basketball South Carolina Category Leaders (as of Jan 29, 2016) All games

Rebounds	G	Reb	Reb/G	Assists	G	No.	Ast/G
CARRERA, Michael	20	141	7.1	THORNWELL, Sindarius	20	73	3.7
KACINAS, Mindaugas	20	112	5.6	NOTICE, Duane	20	43	2.2
CHATKEVICIUS, L.	20	95	4.8	DOZIER, PJ	20	37	1.9
THORNWELL, Sindarius	20	91	4.6	STROMAN, Marcus	18	28	1.6
SILVA, Chris	20	90	4.5	CARRERA, Michael	20	28	1.4
Rebound Average	G	Reb	Avg/G	Steals	G	No.	StI/G
CARRERA, Michael	20	141	7.1	THORNWELL, Sindarius	20	30	1.5
KACINAS, Mindaugas	20	112	5.6	DOZIER, PJ	20	24	1.2
CHATKEVICIUS, L.	20	95	4.8	NOTICE, Duane	20	18	0.9
THORNWELL, Sindarius	20	91	4.6	CARRERA, Michael	20	18	0.9
SILVA, Chris	20	90	4.5	STROMAN, Marcus	18	13	0.7
Offensive Rebounds	G	No.	Avg/G	Blocked Shots	G	No.	Blk/G
KACINAS, Mindaugas	20	44	2.2	CHATKEVICIUS, L.	20	22	1.1
CHATKEVICIUS, L.	20	42	2.1	SILVA, Chris	20	17	0.9
SILVA, Chris	20	38	1.9	CARRERA, Michael	20	16	0.8
CARRERA, Michael	20	36	1.8	KACINAS, Mindaugas	20	11	0.6
THORNWELL, Sindarius	20	19	1.0	DOZIER, PJ	20	9	0.5
Defensive Rebounds	G	No.	Avg/G	Minutes	G	No.	Min/G
CARRERA, Michael	20	105	5.3	THORNWELL, Sindarius	20	618	30.9
THORNWELL, Sindarius	20	72	3.6	KACINAS, Mindaugas	20	603	30.2
KACINAS, Mindaugas	20	68	3.4	CARRERA, Michael	20	518	25.9
CHATKEVICIUS, L.	20	53	2.7	NOTICE, Duane	20	493	24.7
SILVA, Chris	20	52	2.6	CHATKEVICIUS, L.	20	446	22.3
DOZIER, PJ	20	52	2.6				
Fouls	G	No.	Per/G	Turnovers	G	No.	TO/G
SILVA, Chris	20	65	3.3	DOZIER, PJ	20	55	2.8
CARRERA, Michael	20	58	2.9	THORNWELL, Sindarius	20	46	2.3
DOZIER, PJ	20	52	2.6	CHATKEVICIUS, L.	20	38	1.9
CHATKEVICIUS, L.	20	51	2.6	CARRERA, Michael	20	37	1.9
THORNWELL, Sindarius	20	37	1.9	STROMAN, Marcus	18	22	1.2
				KACINAS, Mindaugas	20	22	1.1
Foulouts	G	No.		SILVA, Chris	20	22	1.1
SILVA, Chris	20	1					
DOZIER, PJ	20	1					
CARRERA, Michael	20	1					



South Carolina Basketball South Carolina Team High/Low Analysis (as of Jan 29, 2016) All games

South Carolina - TEAM GAME HIGHS

POINTS	94		vs Hofstra (11/22/15)
	92		LIPSCOMB (11/27/15)
	86		MEMPHIS (1/2/16)
	84		MISSISSIPPI STATE (1/26/16)
	84		ORAL ROBERTS (11/16/15)
	84		NORFOLK STATE (11/14/15)
FIELD GOALS MADE	37		vs Hofstra (11/22/15)
	34		LIPSCOMB (11/27/15)
FIELD GOAL ATTEMPTS	73		ORAL ROBERTS (11/16/15)
	68		vs Hofstra (11/22/15)
FIELD GOAL PERCENTAGE	.544	(37-68)	vs Hofstra (11/22/15)
	.543	(25-46)	DREXEL (12/15/15)
3 PT FIELD GOALS MADE	9	(at Auburn (01/05/16)
	9		NORFOLK STATE (11/14/15)
3 PT FG ATTEMPTS	27		FRANCIS MARION (12/30/15)
	23		at Auburn (01/05/16)
3 PT FG PERCENTAGE	.556	(5-9)	vs Hofstra (11/22/15)
	.538	(7-13)	vs St. John's (12/22/15)
FREE THROWS MADE	46	, ,	MEMPHIS (1/2/16)
	29		NORFOLK STATE (11/14/15)
FREE THROW ATTEMPTS	63		MEMPHIS (1/2/16)
	42		NORFOLK STATE (11/14/15)
FREE THROW PERCENTAGE	.786	(22-28)	at Auburn (01/05/16)
	.786	(22-28)	vs Tulsa (11/23/15)
	.786	(11-14)	at Clemson (12/18/15)
REBOUNDS	53		MEMPHIS (1/2/16)
	51		MISSISSIPPI STATE (1/26/16)
	51		WESTERN CAROLINA (11/30/15)
ASSISTS	24		LIPSCOMB (11/27/15)
	16		at Ole Miss (1/19/16)
	16		FRANCIS MARION (12/30/15)
	16		vs Hofstra (11/22/15)
STEALS	13		FRANCIS MARION (12/30/15)
	12		USF (12/5/15)
	12		LIPSCOMB (11/27/15)
BLOCKED SHOTS	9		DREXEL (12/15/15)
	8		FRANCIS MARION (12/30/15)
TURNOVERS	19		at Auburn (01/05/16)
	19		WESTERN CAROLINA (11/30/15)
FOULS	27		MEMPHIS (1/2/16)
	27		vs DePaul (11/20/15)



South Carolina Basketball South Carolina High/Low Analysis (as of Jan 29, 2016) All games

Opponent - GAME HIGHS

78 at Tennessee (01/23/16) 76 MEMPHIS (1/2/16) 76 LIPSCOMB (11/27/15) 75 vs Tulsa (11/23/15) FIELD GOALS MADE 28 MISSOURI (1/16/16) 28 vs Hofstra (11/22/15) FIELD GOAL ATTEMPTS 68 USF (12/5/15) 68 LIPSCOMB (11/27/15) FIELD GOAL PERCENTAGE .509 (28-55) vs Hofstra (11/22/15) 3 PT FIELD GOALS MADE 17 vs Hofstra (11/22/15) 3 PT FIELD GOALS MADE 17 vs Hofstra (11/22/15) 3 PT FG ATTEMPTS 35 LIPSCOMB (11/27/15) 3 PT FG ATTEMPTS 35 LIPSCOMB (11/27/15) 3 PT FG PERCENTAGE .500 (17-34) vs Hofstra (11/22/15) 3 PT FG PERCENTAGE .500 (17-34) vs Hofstra (11/22/15) 476 (10-21) at Tennessee (01/23/16) FREE THROWS MADE 30 at Tennessee (01/23/16) FREE THROW ATTEMPTS 36 MEMPHIS (1/2/16) FREE THROW PERCENTAGE 1.000 (4-4) WESTERN CAROLINA (11/30/15) 938 (30-32) at Tennessee (01/23/16) REBOUNDS 46 USF (12/5/15) 42 FRANCIS MARION (12/30/15) ASSISTS 18 LIPSCOMB (11/27/15) 42 FRANCIS MARION (12/30/15) ASSISTS 18 LIPSCOMB (11/27/15) BLOCKED SHOTS 12 MISSISSIPPI STATE (1/26/16) 10 AT ON MISSISSIPPI STATE (1/26/16) 10 FRANCIS MARION (12/30/15) BLOCKED SHOTS 12 MISSISSIPPI STATE (1/26/16) TURNOVERS 22 FRANCIS MARION (12/30/15) FRANCIS MARION (12/30	POINTS	84		vs Hofstra (11/22/15)
FIELD GOALS MADE 28 WISSOURI (11/23/15) FIELD GOAL ATTEMPTS 68 USF (12/5/15) FIELD GOAL ATTEMPTS 68 USF (12/5/15) FIELD GOAL PERCENTAGE .509 (28-55) vs Hofstra (11/22/15) FIELD GOAL S MADE 17 vs Hofstra (11/22/15) 3 PT FIELD GOALS MADE 17 vs Hofstra (11/22/15) 3 PT FIELD GOALS MADE 13 at Alabama (1/13/16) 1		78		at Tennessee (01/23/16)
FIELD GOALS MADE 75 WISSOURI (11/23/15) FIELD GOAL ATTEMPTS 68 USF (12/5/15) FIELD GOAL PERCENTAGE .509 (28-55) VS Hofstra (11/22/15) FIELD GOAL PERCENTAGE .491 (28-57) MISSOURI (1/16/16) 3 PT FIELD GOALS MADE .71 VS Hofstra (11/22/15) 3 PT FIELD GOALS MADE .73 AT ALABAMA (11/3/6) .74 ATTEMPTS .75 ATTE		76		MEMPHIS (1/2/16)
FIELD GOALS MADE 28 Vs Hofstra (11/22/15) FIELD GOAL ATTEMPTS 68 USF (12/5/15) 68 LIPSCOMB (11/27/15) FIELD GOAL PERCENTAGE .509 (28-55) vs Hofstra (11/22/15) 3 PT FIELD GOALS MADE 17 vs Hofstra (11/22/15) 13 at Alabama (1/13/16) 13 LIPSCOMB (11/27/15) 3 PT FG ATTEMPTS 35 LIPSCOMB (11/27/15) 3 PT FG PERCENTAGE .500 (17-34) vs Hofstra (11/22/15) 3 PT FG PERCENTAGE .500 (17-34) vs Hofstra (11/22/15) 476 (10-21) at Tennessee (01/23/16) FREE THROWS MADE 30 at Tennessee (01/23/16) FREE THROW ATTEMPTS 36 MEMPHIS (1/2/16) FREE THROW PERCENTAGE 1.000 (4-4) WESTERN CAROLINA (11/30/15) 938 (30-32) at Tennessee (01/23/16) REBOUNDS 46 USF (12/5/15) ASSISTS 18 LIPSCOMB (11/27/15) 17 MISSOURI (11/6/16) STEALS 12 at Tennessee (01/23/16) MISSISSIPI STATE (1/26/16) BLOCKED SHOTS 12 MISSISSIPI STATE (1/26/16) BLOCKED SHOTS 22 FRANCIS MARION (12/30/15) BLOCKED SHOTS 12 MISSISSIPI STATE (1/26/16) TURNOVERS 22 FRANCIS MARION (12/30/15) TURNOVERS 22 FRANCIS MARION (12/30/15) TURNOVERS 22 FRANCIS MARION (12/30/15) FOULS 41 MEMPHIS (1/2/16) FOULS 41 MEMPHIS (1/2/16)		76		LIPSCOMB (11/27/15)
FIELD GOAL ATTEMPTS 68		75		vs Tulsa (11/23/15)
FIELD GOAL ATTEMPTS 68 LIPSCOMB (11/27/15) FIELD GOAL PERCENTAGE .509 (28-55) vs Hofstra (11/22/15) .491 (28-57) MISSOURI (11/6/16) 3 PT FIELD GOALS MADE 17 vs Hofstra (11/22/15) 13 at Alabama (1/13/16) 13 LIPSCOMB (11/27/15) 3 PT FG ATTEMPTS 35 LIPSCOMB (11/27/15) 3 PT FG PERCENTAGE .500 (17-34) vs Hofstra (11/22/15) 3 PT FG PERCENTAGE .500 (17-34) vs Hofstra (11/22/15) 476 (10-21) at Tennessee (01/23/16) FREE THROWS MADE 30 at Tennessee (01/23/16) FREE THROW ATTEMPTS 36 MEMPHIS (1/2/16) FREE THROW PERCENTAGE 1.000 (4-4) WESTERN CAROLINA (11/30/15) FREE THROW PERCENTAGE 1.000 (4-4) WESTERN CAROLINA (11/30/15) 46 USF (12/5/15) ASSISTS 18 LIPSCOMB (11/27/15) ASSISTS 18 LIPSCOMB (11/27/15) TIPSCOMB (11/20/15) TURNOVERS 22 FRANCIS MARION (12/30/15) TURNOVERS 22 FRANCIS MARION (12/30/15) TURNOVERS 41 MEMPHIS (1/2/16) TURNOVERS 41 MEMPHIS (1/2/16)	FIELD GOALS MADE	28		MISSOURI (1/16/16)
FIELD GOAL PERCENTAGE		28		vs Hofstra (11/22/15)
FIELD GOAL PERCENTAGE	FIELD GOAL ATTEMPTS	68		USF (12/5/15)
FIELD GOAL PERCENTAGE		68		LIPSCOMB (11/27/15)
A91 (28-57) MISSOURI (1/16/16)	FIELD GOAL PERCENTAGE	.509	(28-55)	vs Hofstra (11/22/15)
3 PT FIELD GOALS MADE 13		.491		MISSOURI (1/16/16)
13	3 PT FIELD GOALS MADE		`	, ,
13 LIPSCOMB (11/27/15) 3 PT FG ATTEMPTS 35 LIPSCOMB (11/27/15) 3 PT FG PERCENTAGE .500 (17-34) vs Hofstra (11/22/15) 3 PT FG PERCENTAGE .500 (17-34) vs Hofstra (11/22/15) .476 (10-21) at Tennessee (01/23/16) FREE THROWS MADE 30 at Tennessee (01/23/16) FREE THROW ATTEMPTS 36 MEMPHIS (1/2/16) FREE THROW PERCENTAGE 1.000 (4-4) WESTERN CAROLINA (11/30/15) .938 (30-32) at Tennessee (01/23/16) FREBOUNDS 46 USF (12/5/15) ASSISTS 18 LIPSCOMB (11/27/15) ASSISTS 18 LIPSCOMB (11/27/15) 17 MISSOURI (1/16/16) STEALS 12 at Tennessee (01/23/16) MISSISSIPPI STATE (1/26/16) 10 at Ole Miss (1/19/16) 10 FRANCIS MARION (12/30/15) 10 WESTERN CAROLINA (11/30/15) BLOCKED SHOTS 12 MISSISSIPPI STATE (1/26/16) 10 FRANCIS MARION (12/30/15) BLOCKED SHOTS 12 MISSISSIPPI STATE (1/26/16) TURNOVERS 22 FRANCIS MARION (12/30/15) FOULS 41 MEMPHIS (1/2/16) FOULS		13		
3 PT FG ATTEMPTS 34		13		
34 vs Hofstra (11/22/15) 3 PT FG PERCENTAGE .500 (17-34) vs Hofstra (11/22/15) .476 (10-21) at Tennessee (01/23/16) FREE THROWS MADE 30 at Tennessee (01/23/16) FREE THROW ATTEMPTS 36 MEMPHIS (1/2/16) FREE THROW PERCENTAGE 1.000 (4-4) WESTERN CAROLINA (11/30/15) .938 (30-32) at Tennessee (01/23/16) FREBOUNDS 46 USF (12/5/15) ASSISTS 18 LIPSCOMB (11/27/15) ASSISTS 18 LIPSCOMB (11/27/15) STEALS 12 at Tennessee (01/23/16) STEALS 12 at Tennessee (01/23/16) STEALS 10 MISSOURI (1/16/16) STEALS 11 AT TENNESSEE (01/23/16) STEALS 12 AT TENNESSEE (01/23/16) STEALS 13 AT TENNESSEE (01/23/16) STEALS 14 AUBURN (01/05/16) STEALS 15 AT TENNESSEE (01/23/16) STEALS 15 AT TENNESSEE (01/23/16) STEALS 16 AT TENNESSEE (01/23/16) STEALS 17 AND TENNESSEE (01/23/16) STEALS 18 AT TENNESSEE (01/23/16) STEALS 18 AT TENNESSEE (01/23/16) STEALS 19 AT TENNESSEE (01/23/16) STEALS 19 AT TENNESSEE (01/23/16) STEALS 19 AT TENNESSEE (01/23/16) STEALS 11 AT TENNESSEE (01/23/16) ST	3 PT FG ATTEMPTS	35		,
3 PT FG PERCENTAGE				,
	3 PT FG PERCENTAGE	.500	(17-34)	
FREE THROWS MADE 30 at Tennessee (01/23/16) FREE THROW ATTEMPTS 36 MEMPHIS (1/2/16) FREE THROW PERCENTAGE 1.000 (4-4) WESTERN CAROLINA (11/30/15) .938 (30-32) at Tennessee (01/23/16) REBOUNDS 46 USF (12/5/15) ASSISTS 18 LIPSCOMB (11/27/15) .77 MISSOURI (1/16/16) STEALS 12 at Tennessee (01/23/16) STEALS 12 at Tennessee (01/23/16) MISSISSIPPI STATE (1/26/16) 10 AI OLE MISS (1/19/16) 10 FRANCIS MARION (12/30/15) BLOCKED SHOTS 12 MISSISSIPPI STATE (1/26/16) 10 WESTERN CAROLINA (11/30/15) BLOCKED SHOTS 12 MISSISSIPPI STATE (1/26/16) TURNOVERS 22 FRANCIS MARION (12/30/15) TURNOVERS 22 FRANCIS MARION (12/30/15) FOULS 41 MEMPHIS (1/2/16)				
30 MEMPHIS (1/2/16) FREE THROW ATTEMPTS 36 MEMPHIS (1/2/16) 32 at Tennessee (01/23/16) FREE THROW PERCENTAGE 1.000 (4-4) WESTERN CAROLINA (11/30/15) .938 (30-32) at Tennessee (01/23/16) REBOUNDS 46 USF (12/5/15) ASSISTS 18 LIPSCOMB (11/27/15) 17 MISSOURI (1/16/16) STEALS 12 at Tennessee (01/23/16) STEALS 12 at Tennessee (01/23/16) 10 MISSISSIPPI STATE (1/26/16) 10 at Ole Miss (1/19/16) 10 FRANCIS MARION (12/30/15) 10 WESTERN CAROLINA (11/30/15) BLOCKED SHOTS 12 MISSISSIPPI STATE (1/26/16) 10 WESTERN CAROLINA (11/30/15) BLOCKED SHOTS 22 FRANCIS MARION (12/30/15) TURNOVERS 22 FRANCIS MARION (12/30/15) 21 at Auburn (01/05/16) FOULS 41 MEMPHIS (1/2/16)	FREE THROWS MADE		,	· · ·
FREE THROW ATTEMPTS 36 MEMPHIS (1/2/16) 32 at Tennessee (01/23/16) FREE THROW PERCENTAGE 1.000 (4-4) WESTERN CAROLINA (11/30/15) .938 (30-32) at Tennessee (01/23/16) REBOUNDS 46 USF (12/5/15) ASSISTS 18 LIPSCOMB (11/27/15) ASSISTS 18 LIPSCOMB (11/27/15) STEALS 12 at Tennessee (01/23/16) MISSOURI (1/16/16) 5TEALS 12 at Tennessee (01/23/16) 10 MISSISSIPPI STATE (1/26/16) 10 at Ole Miss (1/19/16) FRANCIS MARION (12/30/15) WESTERN CAROLINA (11/30/15) BLOCKED SHOTS 12 MISSISSIPPI STATE (1/26/16) TURNOVERS 22 FRANCIS MARION (12/30/15) 21 at Auburn (01/05/16) FOULS		30		· ,
32 at Tennessee (01/23/16) FREE THROW PERCENTAGE 1.000 (4-4) WESTERN CAROLINA (11/30/15) .938 (30-32) at Tennessee (01/23/16) REBOUNDS 46 USF (12/5/15) 42 FRANCIS MARION (12/30/15) ASSISTS 18 LIPSCOMB (11/27/15) .17 MISSOURI (1/16/16) STEALS 12 at Tennessee (01/23/16) .10 MISSISSIPPI STATE (1/26/16) .10 at Ole Miss (1/19/16) .10 FRANCIS MARION (12/30/15) .10 WESTERN CAROLINA (11/30/15) .10 WESTERN CAROLINA (11/30/15) .10 WESTERN CAROLINA (11/30/15) .10 MISSISSIPPI STATE (1/26/16) .10 WESTERN CAROLINA (11/30/15) .11 MEMPHIS (1/2/16) .12 TURNOVERS 22 FRANCIS MARION (12/30/15) .13 at Auburn (01/05/16) .14 MEMPHIS (1/2/16)	FREE THROW ATTEMPTS	36		· · ·
FREE THROW PERCENTAGE 1.000 (4-4) WESTERN CAROLINA (11/30/15) .938 (30-32) at Tennessee (01/23/16) REBOUNDS 46 USF (12/5/15) 42 FRANCIS MARION (12/30/15) ASSISTS 18 LIPSCOMB (11/27/15) .17 MISSOURI (1/16/16) STEALS 12 at Tennessee (01/23/16) .10 MISSISSIPPI STATE (1/26/16) .10 at Ole Miss (1/19/16) .10 FRANCIS MARION (12/30/15) .10 WESTERN CAROLINA (11/30/15) BLOCKED SHOTS 12 MISSISSIPPI STATE (1/26/16) .10 WESTERN CAROLINA (11/30/15) BLOCKED SHOTS 22 FRANCIS MARION (12/30/15) TURNOVERS 22 FRANCIS MARION (12/30/15) at Auburn (01/05/16) FOULS 41 MEMPHIS (1/2/16)		32		
P38 (30-32) at Tennessee (01/23/16)	FREE THROW PERCENTAGE		(4-4)	
REBOUNDS 46 USF (12/5/15) 42 FRANCIS MARION (12/30/15) ASSISTS 18 LIPSCOMB (11/27/15) 17 MISSOURI (1/16/16) STEALS 12 at Tennessee (01/23/16) 10 MISSISSIPPI STATE (1/26/16) 10 at Ole Miss (1/19/16) 10 FRANCIS MARION (12/30/15) 10 WESTERN CAROLINA (11/30/15) BLOCKED SHOTS 12 MISSISSIPPI STATE (1/26/16) TURNOVERS 22 FRANCIS MARION (12/30/15) 1 at Auburn (01/05/16) FOULS 41 MEMPHIS (1/2/16)		.938		,
42 FRANCIS MARION (12/30/15) ASSISTS 18 LIPSCOMB (11/27/15) 17 MISSOURI (1/16/16) STEALS 12 at Tennessee (01/23/16) 10 MISSISSIPPI STATE (1/26/16) 10 at Ole Miss (1/19/16) 10 FRANCIS MARION (12/30/15) 10 WESTERN CAROLINA (11/30/15) BLOCKED SHOTS 12 MISSISSIPPI STATE (1/26/16) 10 WEMPHIS (1/2/16) TURNOVERS 22 FRANCIS MARION (12/30/15) 21 at Auburn (01/05/16) FOULS 41 MEMPHIS (1/2/16)	REBOUNDS		(·
ASSISTS 18				
17 MISSOURI (1/16/16) STEALS 12 at Tennessee (01/23/16) 10 MISSISSIPPI STATE (1/26/16) 10 at Ole Miss (1/19/16) 10 FRANCIS MARION (12/30/15) 10 WESTERN CAROLINA (11/30/15) BLOCKED SHOTS 12 MISSISSIPPI STATE (1/26/16) 9 MEMPHIS (1/2/16) TURNOVERS 22 FRANCIS MARION (12/30/15) 21 at Auburn (01/05/16) FOULS 41 MEMPHIS (1/2/16)	ASSISTS			· · · · · · · · · · · · · · · · · · ·
STEALS 12 at Tennessee (01/23/16) 10 MISSISSIPPI STATE (1/26/16) 10 at Ole Miss (1/19/16) 10 FRANCIS MARION (12/30/15) 10 WESTERN CAROLINA (11/30/15) BLOCKED SHOTS 12 MISSISSIPPI STATE (1/26/16) 9 MEMPHIS (1/2/16) TURNOVERS 22 FRANCIS MARION (12/30/15) 21 at Auburn (01/05/16) FOULS 41 MEMPHIS (1/2/16)		17		· · · ·
10 MISSISSIPPI STATE (1/26/16) 10 at Ole Miss (1/19/16) 10 FRANCIS MARION (12/30/15) 10 WESTERN CAROLINA (11/30/15) BLOCKED SHOTS 12 MISSISSIPPI STATE (1/26/16) 9 MEMPHIS (1/2/16) TURNOVERS 22 FRANCIS MARION (12/30/15) 21 at Auburn (01/05/16) FOULS 41 MEMPHIS (1/2/16)	STEALS	12		,
10 at Ole Miss (1/19/16) 10 FRANCIS MARION (12/30/15) 10 WESTERN CAROLINA (11/30/15) BLOCKED SHOTS 12 MISSISSIPPI STATE (1/26/16) 9 MEMPHIS (1/2/16) TURNOVERS 22 FRANCIS MARION (12/30/15) 21 at Auburn (01/05/16) FOULS 41 MEMPHIS (1/2/16)		10		
10 FRANCIS MARION (12/30/15) 10 WESTERN CAROLINA (11/30/15) BLOCKED SHOTS 12 MISSISSIPPI STATE (1/26/16) 9 MEMPHIS (1/2/16) TURNOVERS 22 FRANCIS MARION (12/30/15) 21 at Auburn (01/05/16) FOULS 41 MEMPHIS (1/2/16)		10		
10 WESTERN CAROLINA (11/30/15) BLOCKED SHOTS 12 MISSISSIPPI STATE (1/26/16) 9 MEMPHIS (1/2/16) TURNOVERS 22 FRANCIS MARION (12/30/15) 21 at Auburn (01/05/16) FOULS 41 MEMPHIS (1/2/16)		10		
BLOCKED SHOTS 12 MISSISSIPPI STATE (1/26/16) 9 MEMPHIS (1/2/16) TURNOVERS 22 FRANCIS MARION (12/30/15) 21 at Auburn (01/05/16) FOULS 41 MEMPHIS (1/2/16)				,
9 MEMPHIS (1/2/16) TURNOVERS 22 FRANCIS MARION (12/30/15) 21 at Auburn (01/05/16) FOULS 41 MEMPHIS (1/2/16)	BLOCKED SHOTS			
TURNOVERS 22 FRANCIS MARION (12/30/15) 21 at Auburn (01/05/16) FOULS 41 MEMPHIS (1/2/16)		9		· · · · · · · · · · · · · · · · · · ·
21 at Auburn (01/05/16) FOULS 41 MEMPHIS (1/2/16)	TURNOVERS	22		
FOULS 41 MEMPHIS (1/2/16)		21		,
	FOULS	41		· · · · · · · · · · · · · · · · · · ·
100KI OEK 317KIE (11714713)		35		NORFOLK STATE (11/14/15)



South Carolina Basketball South Carolina High/Low Analysis (as of Jan 29, 2016) All games

South Carolina - GAME LOWS

POINTS	50		at Alabama (1/13/16)
	65		at Clemson (12/18/15)
	69		VANDERBILT (1/9/16)
	69		at Tennessee (01/23/16)
	75		vs St. John's (12/22/15)
FIELD GOALS MADE	18		MEMPHIS (1/2/16)
	19		at Alabama (1/13/16)
FIELD GOAL ATTEMPTS	46		DREXEL (12/15/15)
	50		at Auburn (01/05/16)
FIELD GOAL PERCENTAGE	.316	(18-57)	MEMPHIS (1/2/16)
	.358	(19-53)	at Alabama (1/13/16)
3 PT FIELD GOALS MADE	3	,	VANDERBILT (1/9/16)
	3		at Alabama (1/13/16)
	3		MISSOURI (1/16/16)
3 PT FG ATTEMPTS	9		vs Hofstra (11/22/15)
	12		DREXEL (12/15/15)
3 PT FG PERCENTAGE	.143	(3-21)	MISSOURI (1/16/16)
	.167	(3-18)	at Alabama (1/13/16)
FREE THROWS MADE	9		at Alabama (1/13/16)
	11		at Clemson (12/18/15)
FREE THROW ATTEMPTS	14		at Clemson (12/18/15)
	17		at Alabama (1/13/16)
FREE THROW PERCENTAGE	.529	(9-17)	at Alabama (1/13/16)
	.533	(16-30)	FRANCIS MARION (12/30/15)
REBOUNDS	32		USF (12/5/15)
	33		at Alabama (1/13/16)
ASSISTS	9		MEMPHIS (1/2/16)
	9		at Alabama (1/13/16)
STEALS	3		at Clemson (12/18/15)
	3		VANDERBILT (1/9/16)
BLOCKED SHOTS	0		at Auburn (01/05/16)
	1		vs St. John's (12/22/15)
TURNOVERS	6		ORAL ROBERTS (11/16/15)
	9		vs Hofstra (11/22/15)
FOULS	12		WESTERN CAROLINA (11/30/15)
	13		at Auburn (01/05/16)



South Carolina Basketball South Carolina High/Low Analysis (as of Jan 29, 2016) All games

Opponent - GAME LOWS

POINTS	53		WESTERN CAROLINA (11/30/15)
	54		DREXEL (12/15/15)
	56		FRANCIS MARION (12/30/15)
	59		at Clemson (12/18/15)
	61		vs DePaul (11/20/15)
	61		vs St. John's (12/22/15)
FIELD GOALS MADE	18		FRANCIS MARION (12/30/15)
	19		NORFOLK STATE (11/14/15)
	19		vs DePaul (11/20/15)
	19		WESTERN CAROLINA (11/30/15)
	19		DREXEL (12/15/15)
	19		MEMPHIS (1/2/16)
	19		at Tennessee (01/23/16)
FIELD GOAL ATTEMPTS	46		at Tennessee (01/23/16)
	49		vs St. John's (12/22/15)
FIELD GOAL PERCENTAGE	.284	(19-67)	WESTERN CAROLINA (11/30/15)
	.300	(18-60)	FRANCIS MARION (12/30/15)
3 PT FIELD GOALS MADE	2	(/	USF (12/5/15)
	3		vs DePaul (11/20/15)
3 PT FG ATTEMPTS	14		ORAL ROBERTS (11/16/15)
	14		vs DePaul (11/20/15)
3 PT FG PERCENTAGE	.133	(2-15)	USF (12/5/15)
	.208	(5-24)	VANDERBILT (1/9/16)
FREE THROWS MADE	4	` '	WESTERN CAROLINA (11/30/15)
	5		at Clemson (12/18/15)
FREE THROW ATTEMPTS	4		WESTERN CAROLINA (11/30/15)
	9		at Clemson (12/18/15)
FREE THROW PERCENTAGE	.444	(12-27)	vs St. John's (12/22/15)
	.474	(9-19)	DREXEL (12/15/15)
REBOUNDS	22	,	DREXEL (12/15/15)
	23		vs Hofstra (11/22/15)
ASSISTS	7		ORAL ROBERTS (11/16/15)
	7		FRANCIS MARION (12/30/15)
STEALS	2		vs Hofstra (11/22/15)
	2		at Clemson (12/18/15)
BLOCKED SHOTS	0		vs Tulsa (11/23/15)
	1		at Auburn (01/05/16)
TURNOVERS	10		at Clemson (12/18/15)
	10		at Ole Miss (1/19/16)
FOULS	17		WESTERN CAROLINA (11/30/15)
	19		vs St. John's (12/22/15)
	19		at Auburn (01/05/16)
			` '



South Carolina Basketball South Carolina Player High/Low Analysis (as of Jan 29, 2016) All games

South Carolina - INDIVIDUAL GAME HIGHS

Points	34		CARRERA, Michael vs Mississippi State (1/26/16)
	27		CHATKEVICIUS, L. vs Oral Roberts (11/16/15)
	23		KACINAS, Mindaugas vs DePaul (11/20/15)
	22		CARRERA, Michael at Tennessee (01/23/16)
	22		THORNWELL, Sindarius vs Missouri (1/16/16)
	22		THORNWELL, Sindarius at Auburn (01/05/16)
Field Goals Made	10		CARRERA, Michael vs Mississippi State (1/26/16)
	9		KACINAS, Mindaugas vs Hofstra (11/22/15)
	9		CHATKEVICIUS, L. vs Oral Roberts (11/16/15)
Field Goal Att.	16		CARRERA, Michael vs Mississippi State (1/26/16)
	16		NOTICE, Duane vs Lipscomb (11/27/15)
FG Pct (min 5 made)	1.000	(7-7)	CHATKEVICIUS, L. vs Lipscomb (11/27/15)
	.900	(9-10)	KACINAS, Mindaugas vs Hofstra (11/22/15)
3-Point FG Made	5		THORNWELL, Sindarius at Auburn (01/05/16)
	4		NOTICE, Duane at Ole Miss (1/19/16)
	4		NOTICE, Duane vs Oral Roberts (11/16/15)
3-Point FG Att.	8		NOTICE, Duane vs Mississippi State (1/26/16)
	8		NOTICE, Duane at Ole Miss (1/19/16)
	8		THORNWELL, Sindarius at Auburn (01/05/16)
3-Pt FG Pct (min 2 made)	1.000	(2-2)	NOTICE, Duane vs St. John's (12/22/15)
	1.000	(2-2)	BLANTON, TeMarcus vs Drexel (12/15/15)
	1.000	(2-2)	KACINAS, Mindaugas vs Western Carolina (11/30/15)
	1.000	(2-2)	DOZIER, PJ vs Hofstra (11/22/15)
	1.000	(2-2)	CARRERA, Michael vs Hofstra (11/22/15)
	1.000	(2-2)	NOTICE, Duane vs DePaul (11/20/15)
Free Throws Made	12		CARRERA, Michael vs Mississippi State (1/26/16)
	12		NOTICE, Duane vs Memphis (1/2/16)
Free Throw Att.	16		DOZIER, PJ vs Drexel (12/15/15)
	15		CARRERA, Michael vs Mississippi State (1/26/16)
	15		KACINAS, Mindaugas vs DePaul (11/20/15)
FT Pct (min 3 made)	1.000	(12-12)	NOTICE, Duane vs Memphis (1/2/16)
	1.000	(8-8)	STROMAN, Marcus at Auburn (01/05/16)
	1.000	(7-7)	CHATKEVICIUS, L. at Ole Miss (1/19/16)
	1.000	(6-6)	THORNWELL, Sindarius vs Mississippi State (1/26/16)
	1.000	(6-6)	THORNWELL, Sindarius vs Tulsa (11/23/15)
	1.000	(5-5)	CARRERA, Michael vs Western Carolina (11/30/15)
	1.000	(4-4)	CARRERA, Michael at Tennessee (01/23/16)
	1.000	(4-4)	KACINAS, Mindaugas vs Memphis (1/2/16)
	1.000	(4-4)	CHATKEVICIUS, L. vs Tulsa (11/23/15)
	1.000	(4-4)	KACINAS, Mindaugas vs Oral Roberts (11/16/15)
	1.000	(3-3)	NOTICE, Duane at Alabama (1/13/16)
	1.000	(3-3)	SILVA, Chris vs Francis Marion (12/30/15)
	1.000	(3-3)	THORNWELL, Sindarius at Clemson (12/18/15)
	1.000	(3-3)	CARRERA, Michael vs Lipscomb (11/27/15)
	1.000	(3-3)	CHATKEVICIUS, L. vs Lipscomb (11/27/15)
	1.000	(3-3)	CHATKEVICIUS, L. vs Norfolk State (11/14/15)
	1.000	(3-3)	NOTICE, Duane vs Norfolk State (11/14/15)
Rebounds	15		CARRERA, Michael vs Mississippi State (1/26/16)
	13		KACINAS, Mindaugas vs Oral Roberts (11/16/15)
Assists	7		THORNWELL, Sindarius at Auburn (01/05/16)
	7		THORNWELL, Sindarius vs Oral Roberts (11/16/15)
Steals	5		DOZIER, PJ vs Francis Marion (12/30/15)
	5		THORNWELL, Sindarius vs Tulsa (11/23/15)

Blocked Shots	3	CARRERA, Michael vs Mississippi State (1/26/16)
	3	SILVA, Chris vs Francis Marion (12/30/15)
	3	CHATKEVICIUS, L. vs Drexel (12/15/15)
	3	SILVA, Chris vs USF (12/5/15)
	3	CHATKEVICIUS, L. vs Hofstra (11/22/15)
Turnovers	6	DOZIER, PJ at Auburn (01/05/16)
	5	THORNWELL, Sindarius at Tennessee (01/23/16)
	5	CHATKEVICIUS, L. vs St. John's (12/22/15)
Fouls	5	DOZIER, PJ at Alabama (1/13/16)
	5	CARRERA, Michael vs Vanderbilt (1/9/16)
	5	SILVA, Chris vs Francis Marion (12/30/15)
Minutes	41	THORNWELL, Sindarius at Ole Miss (1/19/16)
	37	KACINAS, Mindaugas vs Mississippi State (1/26/16)
	37	CARRERA, Michael vs Mississippi State (1/26/16)
	37	KACINAS, Mindaugas at Clemson (12/18/15)
	36	THORNWELL, Sindarius at Auburn (01/05/16)
	36	KACINAS, Mindaugas vs Memphis (1/2/16)
	36	THORNWELL, Sindarius vs Memphis (1/2/16)



South Carolina Basketball South Carolina Opponent High/Low Analysis (as of Jan 29, 2016) All games

OPPONENT INDIVIDUAL GAME HIGHS

Points	36		Punter, Kevin at Tennessee (01/23/16)
	31		Obi Emegano vs Oral Roberts (11/16/15)
	28		GREEN, Juan'ya vs Hofstra (11/22/15)
	27		Norris, Riley at Alabama (1/13/16)
	26		CLARK, Wes vs Missouri (1/16/16)
Field Goals Made	10		CLARK, Wes vs Missouri (1/16/16)
	10		Harris, Tyler at Auburn (01/05/16)
Field Goal Att.	21		Obi Emegano vs Oral Roberts (11/16/15)
	18		Allen, Tavon vs Drexel (12/15/15)
FG Pct (min 5 made)	1.000	(6-6)	ROSBURG, Ryan vs Missouri (1/16/16)
	.833	(5-6)	JONES, Damian vs Vanderbilt (1/9/16)
	.833	(5-6)	JONES, Christian vs St. John's (12/22/15)
3-Point FG Made	8		Norris, Riley at Alabama (1/13/16)
	6		Punter, Kevin at Tennessee (01/23/16)
	6		GREEN, Juan'ya vs Hofstra (11/22/15)
3-Point FG Att.	13		GREEN, Juan'ya vs Hofstra (11/22/15)
	12		Canty, Kareem at Auburn (01/05/16)
3-Pt FG Pct (min 2 made)	1.000	(3-3)	I.J. Ready vs Mississippi State (1/26/16)
	1.000	(2-2)	MARTIN, Jeremiah vs Memphis (1/2/16)
Free Throws Made	14		Punter, Kevin at Tennessee (01/23/16)
	12		TARRANT JR., Ricky vs Memphis (1/2/16)
	12		HARRISON, Shaquille vs Tulsa (11/23/15)
Free Throw Att.	16		HARRISON, Shaquille vs Tulsa (11/23/15)
	15		Punter, Kevin at Tennessee (01/23/16)
FT Pct (min 3 made)	1.000	(12-12)	TARRANT JR., Ricky vs Memphis (1/2/16)
	1.000	(10-10)	Obi Emegano vs Oral Roberts (11/16/15)
	1.000	(8-8)	Hubbs III, Robert at Tennessee (01/23/16)
	1.000	(7-7)	GOODWIN, Shaq vs Memphis (1/2/16)
	1.000	(7-7)	GARRETT, Billy vs DePaul (11/20/15)
	1.000	(5-5)	I.J. Ready vs Mississippi State (1/26/16)
	1.000	(5-5)	Coleman, Justin at Alabama (1/13/16)
	1.000	(5-5)	SHORT, Jeff vs Norfolk State (11/14/15)
	1.000	(4-4)	Moody, Stefan at Ole Miss (1/19/16)
	1.000	(4-4)	MORILLO, Nehemias vs USF (12/5/15)
	1.000	(4-4)	Mike Brown vs Western Carolina (11/30/15)
	1.000	(3-3)	Q. Weatherspoon vs Mississippi State (1/26/16)
	1.000	(3-3)	WOODSON, Avery vs Memphis (1/2/16)
Rebounds	13	()	COUSINS, Jaleel vs USF (12/5/15)
	11		BLOSSOMGAME, Jaron at Clemson (12/18/15)
Assists	8		CLARK, Wes vs Missouri (1/16/16)
	8		MORAN, NATHAN vs Lipscomb (11/27/15)
Steals	5		Moore, Armani at Tennessee (01/23/16)
	4		Punter, Kevin at Tennessee (01/23/16)
	4		Brooks, Rasheed at Ole Miss (1/19/16)
	4		Mike Brown vs Western Carolina (11/30/15)
Blocked Shots	5		NNOKO, Landry at Clemson (12/18/15)
	4		Craig Sword vs Mississippi State (1/26/16)
	4		KORNET, Luke vs Vanderbilt (1/9/16)
	4		Albert Owens vs Oral Roberts (11/16/15)
Turnovers	7		PETERS, Roddy vs USF (12/5/15)
	6		Bowers, Cinmeon at Auburn (01/05/16)
	6		Harris, Tyler at Auburn (01/05/16)
	6		Torrion Brummitt vs Western Carolina (11/30/15)
			` '

Fouls	5	Craig Sword vs Mississippi State (1/26/16)
	5	Malik Newman vs Mississippi State (1/26/16)
	5	Reese, Derek at Tennessee (01/23/16)
	5	Perez, Anthony at Ole Miss (1/19/16)
	5	Gielo, Tomasz at Ole Miss (1/19/16)
	5	ROSBURG, Ryan vs Missouri (1/16/16)
	5	Hall, Donta at Alabama (1/13/16)
	5	CRESSLER, Nolan vs Vanderbilt (1/9/16)
	5	JONES, Damian vs Vanderbilt (1/9/16)
	5	BALDWIN IV, Wade vs Vanderbilt (1/9/16)
	5	Brown, Bryce at Auburn (01/05/16)
	5	CRAWFORD, Markel vs Memphis (1/2/16)
	5	LAWSON, Dedric vs Memphis (1/2/16)
	5	BURRELL, Trahson vs Memphis (1/2/16)
	5	LAWSON, K.J. vs Memphis (1/2/16)
	5	GOODWIN, Shaq vs Memphis (1/2/16)
	5	DAVIS JR., Mike vs Francis Marion (12/30/15)
	5	JEROME, David vs Francis Marion (12/30/15)
	5	Allen, Terrell vs Drexel (12/15/15)
	5	Myles, Tyshawn vs Drexel (12/15/15)
	5	Williams, Austin vs Drexel (12/15/15)
	5	BRAMMEIER, GEORGE vs Lipscomb (11/27/15)
	5	CURTIS, Marquel vs Tulsa (11/23/15)
	5	SWANNEGAN, Brandon vs Tulsa (11/23/15)
	5	NICHOLS, Malik vs Hofstra (11/22/15)
	5	Brandon Conley vs Oral Roberts (11/16/15)
	5	Aaron Anderson vs Oral Roberts (11/16/15)
	5	SHORT, Jeff vs Norfolk State (11/14/15)
	5	WADE, Jonathan vs Norfolk State (11/14/15)
	5	TAYLOR, D'Shon vs Norfolk State (11/14/15)