

## SOUTH CAROLINA BASKETBALL

MBB CONTACT: EMILY MILES // EFEENEY@MAILBOX.SC.EDU // 803-777-7743 // @EMILYFEENEYSID

VS.

### **2015-16 SCHEDULE**

**OVERALL**: 8-0 | **SEC**: 0-0

#### **NOVEMBER**

8	Allen +	W, 71-43
14	Norfolk State %	W, 84-69
16	Oral Roberts	W, 84-66
20	vs. DePaul!	W, 76-61
21/22	vs. Hofstra!	W, 94-84
23	vs. Tulsa!	W, 83-75
27	Lipscomb	W, 92-76
30	Western Carolina	W. 76-53

#### **DECEMBER**

5	USF	W, 81-63
15	Drexel	7 p.m./SECN+
18	at Clemson ^	7 p.m./ESPN3
22	vs. St. John's &	9 p.m./CBSSN
30	Francis Marion	7 p.m./SECN+

#### **JANUARY**

2	Memphis	6 p.m./ESPNU
5	at Auburn*	7 p.m./ SECN
9	Vanderbilt*	3 p.m./ESPNU
13	at Alabama*	9 p.m./ SECN
16	Missouri*	1 p.m./ SECN
19	at Ole Miss*	7 p.m./ SECN
23	at Tennessee*	Noon/ SECN
26	Mississippi State*	7 p.m./ SECN
30	Alabama*	6 p.m./ SECN

#### **FEBRUARY**

2	at Georgia* 7	p.m./ESPN/U/SECN
6	at Texas A&M*	4 p.m./ESPNU
10	LSU*	7 p.m./ESPN2
13	Kentucky*	Noon/ESPN/2
16	at Missouri*	7 p.m./ SECN
20	Florida*	Noon/ SECN
24	Tennessee*	9 p.m./ SECN
27	at Mississippi Stat	e* 2:30/ SECN

#### **MARCH**

3	Georgia*	7 p.m./ESPN/2
5	at Arkansas*	5 p.m./SECN
9-13	SEC Tournament (1	Nashville) TBD

All home games in **bold** | All times listed Eastern \* indicates SEC contest | + indicates exhibition | SECN+ - SEC Network + | SECN - SEC Network | CBSSN - CBS Sports Network | % - Paradise Jam (Columbia, S.C.) | ! - Paradise Jam (St. Thomas, USVI) | & - Hall of Fame Shootout (Uncasville, Conn.) | ^ - game played at Bon Secours Arena







#### **SOCIAL HUB**

@GAMECOCKMBB // #GAMECOCKS FACEBOOK.COM/GAMECOCKMBB

## (RV/25) SOUTH CAROLINA (8-0) VS. DREXEL (1-6)

TUE., DEC. 15 · COLONIAL LIFE ARENA (18,000) · COLUMBIA, S.C. · 7 P.M. ET





Head Coach: Frank Martin (FIU, '93)

Record At Carolina: 53-54 (4th season) Career Record: 170-108 (9th season) Record vs. Drexel: 0-0

**Top scorer:** Kacinas (14.4) **Top rebounder:** Kacinas (6.9) **Top assist maker:** Thornwell (3.9) Media Relations: Emily Miles Twitter: @GamecockMBB

Head Coach: James "Bruiser" Flint (Saint Joseph's, '87)

Record At Drexel: 240-198 (15th season) Career Record: 326-270 (20th season)

**Top scorer:** Tavon Allen (15.1)

Top assist maker: Terrell Allen (4.1) Media Relations: Mike Tuberosa Twitter: @Drexel\_MBB

Last Meeting: N/A Columbia Series: N/A

**GAME 9** 

Radio: Gamecock Radio Network

Live Stats: GamecocksOnline.com

Tickets: GamecocksOnline.com-or-

Play-By-Play: Derek Scott

Analyst: Casey Manning

Sirius: 81; XM: 81

Watch: WatchESPN

Broadcast: SEC Network + Play-By-Play: Andy Demetra Analyst: Alex English



#### **DRAGONS**

Box Office Record vs. S. Carolina: 0-0 Series: First Meeting **Top rebounder:** Abif (7.6)

PROBABLE STARTERS							
SOUTH CAROLINA	HT.	WT.	YR.	HOMETOWN	PPG	RPG	MPG
G - #15 PJ Dozier	6-6	200	Fr.	Columbia, S.C.	7.1	3.9	18.9
G - #0 Sindarius Thornwell	6-5	215	Jr.	Lancaster, S.C.	11.5	5.3	29.9
F - #25 Mindaugas Kacinas	6-7	229	Sr.	Klaipeda, Lithuania	14.4	6.9	30.1
F - #24 Michael Carrera	6-5	214	Sr.	Anzoátegui, Venezuela	12.5	5.6	25.4
F - #14 Laimonas Chatkevicius	6-11	245	Sr.	Klaipeda, Lithuania	13.5	4.5	23.5
DREXEL	HT.	WT.	YR.	HOMETOWN	PPG	RPG	MPG
DREXEL G - #11 Tavon Allen	HT. 6-7	WT. 190	YR. Sr.	HOMETOWN New Haven, Conn.	PPG 15.1	RPG 3.1	MPG 30.1
G - #11 Tavon Allen	6-7	190	Sr.	New Haven, Conn.	15.1	3.1	30.1
G - #11 Tavon Allen G - #12 Terrell Allen	6-7 6-2	190 180	Sr. Fr.	New Haven, Conn. Upper Marlboro, Md.	15.1 11.3	3.1 2.6	30.1 33.6
G - #11 Tavon Allen G - #12 Terrell Allen G - #13 Rashann London	6-7 6-2 6-2	190 180 185	Sr. Fr. So.	New Haven, Conn. Upper Marlboro, Md. Philadelphia, Pa.	15.1 11.3 12.0	3.1 2.6 2.9	30.1 33.6 33.3

#### **TODAY'S GAME**

South Carolina returns from a 10-day break for final exams to host Drexel on Tuesday night. The meeting is the first all-time between the two schools.

#### GAME STORYLINES

- South Carolina is in its 108th season of varsity basketball in 2015-16.
- Carolina is led by fourth-year head coach Frank Martin. Alongside him are associate head coach Matt Figger, assistant coaches Perry Clark and Lamont Evans and director of men's hoops operations, Andy Assaley.
- The Gamecocks remain the only undefeated team in the SEC entering Tuesday's matchup vs. Drexel.
- South Carolina looks for its first 9-0 start since the 1970-71 season on Tuesday vs. the Dragons.
- Carolina posted an 81-63 win vs. USF on Dec. 5 in its last outing before the lengthy exam break. Four Gamecocks reached double-figures in the game, led by senior forward Michael Carrera's 19. His out-put marked the most points scored in a game for Carrera since his rookie season. Junior guard Duane Notice posted 15 points hitting 6-of-8 from the field, which included a pair of 3s. The Gamecocks hit 60.6% from the floor in the opening half, and held the Bulls to a mark of just 35.3% from the floor in the game.
- The Gamecocks saw all 15 players reach the floor, with three scoring double-figures, led by Kacinas' 20 points, in a 76-53 win vs. Western Carolina on Monday at Colonial Life Arena. Kacinas also pulled down 11 rebounds, and rookie forward Chris Silva was one point away from a double-double with nine points and 11 boards. South Carolina held WCU to just 28.4 percent from the floor and only four free throws in the contest.



# SOUTH CAROLINA GAMECOCKS OVERALL: 8-0; SEC: 0-0; HOME: 5-0; AWAY: 0-0; NEUTRAL: 3-0

		SINDA	DILIC T	HODNI	WEI I	I. C. (	5 - 215 - Lan	S.C.	- 14 points, nine rebounds and six assists in win vs. Hofstra
	(a) (a)	MIN	PTS	RBS	AST	FG%	3FG%	FT%	- Paradise Jam Tournament MPV; avgd. 13.3 points, 7.4 rebs, 3.7 apg. at Jam
		29.9	11.5	5.3	3.9	32.9	26.7	76.9	- Third game with at least 5 assists, posting team high 6 vs. Lipscomb - 15 points, 6-of-13 from the field, two assists in win vs. USF
		_		_					- Two assists and one steal vs. Hofstra
1	(20						- Columbia		- IWO assists and one stear vs. Floistia - DNP vs. Lipscomb due to an outside left quad strain
		MIN 17.4	<u>PTS</u> 2.4	2.3	<u>AST</u> 1.4	<b>FG%</b> 33.3	<b>3FG%</b> 40.0	<b>FT%</b> 62.5	- Returned vs. Western Carolina, three assists and career high four steals
		1/.4	2.4	2.3	1.4	33.3	40.0	02.)	- Team high three assists vs. USF
		RAYM	OND D	OBY - I	Fr F - 6-0	6 - 233 - C	ahokia, Ill.		- Played his senior season at Montrose Christian School and spent a post-grad year at
2	(90	MIN	PTS	RBS	AST	FG%	3FG%	FT%	St. John's Northwestern Military Academy in Wisconsin - Collected a rebound and an assist in exhibition vs. Allen
		2.0	0.0	0.3	0.3	0.0	0.0	0.0	- DNP vs. USF due to back spasms
		14.14.4	655	CODY			**** 1.		- An extremely athletic and explosive athlete
$\boldsymbol{A}$	a a	MIN	PTS	RBS	<u>AST</u>	FG%	- Washingto 3FG%	FT%	- Collected a rebound, three assists and a steal in exhibition vs. Allen
4		2.8	0.5	0.8	0.0	50.0	0.0	0.0	- In seven minutes vs. WCU, scored two points and collected two rebounds
		2.0	0.7	0.0	0.0	70.0	0.0	0.0	
		TEMA	RCUS E	LANTO	<b>ON</b> - R-F1	r G - 6-5 -	2015 - Locus	t Grove, Ga.	- Suffered a hip injury that required surgery during the 2014-15 preseason and missed
5	100	MIN	<u>PTS</u>	<u>RBS</u>	<u>AST</u>	FG%	3FG%	FT%	the entire campaign - Scored seven points in just six minutes on the floor in exhibition vs. Allen
		4.0	0.4	0.2	0.4	0.0	0.0	1.000	- Scored first points as a Gamecock with two at the foul line vs. USF
	ALL	DUAN	E NOTI	CE - Ir -	G - 6-2 -	218 - Was	dbridge, On	tario	- Ranks second in the SEC with a 55.6 3-point FG%
10		MIN	PTS	RBS	AST	FG%	3FG%	FT%	- 11 points and one assist in Paradise Jam Championship vs. Tulsa
10	1131	22.4	12.4	2.3	2.1	41.3	46.9	81.5	- 16 points with five rebounds, five assists and three steals vs. Lipscomb - 15 points, hitting 6-of-8 from the field with two 3s vs. USF
	- 1) points, intuing 0-01-8 from the field with two 38 vs. OSF						5 y resum, same ge es e seu me		
		LAIMO	NAS CH	ATKEVIO	CIUS - Sr.	-F-6-11-2	245 - Klaipeda	, Lithuania	- Led team with 17 points, pulling down three rebounds in Paradise Jam Champ
14	1961	MIN	PTS	<u>RBS</u>	<u>BLK</u>	FG%	3FG%	FT%	- Team high 17 points, along with three rebounds, a block, an assist and a steal in 24 minutes in win vs. Lipscomb
		23.5	13.5	4.5	1.1	56.6	42.9	67.9	- Five rebounds, two blocks and two steals vs. USF
		PLDO	ZIER - I	Fr C 6	6 200 (	Columbia S	S.C.		- Best game of the season vs. Hofstra, 12 points, 9 rebounds and two assists
15	98	MIN	PTS	RBS	<u>AST</u>	FG%	3FG%	FT%	- Eight points, including two 3s, with four rebounds and four assists vs. Tulsa
15		18.9	7.1	3.9	2.3	39.7	42.9	38.5	- 11 points, six rebounds and five helpers in win vs. Lipscomb - Matched season high with 12 points, and season high 4 steals vs. USF
20	4		N MCKI					FT%	- Three points and three assists in exhibition vs. Allen - Solid in win vs. Lipscomb, posting six points, and dishing a career high five assists
20		MIN 8.7	<u>PTS</u> 1.7	1.0	<b>AST</b> 1.3	<b>FG%</b> 23.5	3FG% 11.1	75.0	with one steal in 19 minutes
			,			_0.5		, , , , ,	- Has dished nine assists against zero turnovers over last two games (4 vs. WCU)
		ЈОНИ	RAGIN	- Fr G	- 6-2 - 17	7 - Eastove	r, S.C.		- Averaged 13 points during senior season at Cardinal Newman High School
21	100	MIN	PTS	RBS	<u>AST</u>	FG%	3FG%	FT%	- Earned all-state, all-region and all-conference honors during prep career - Saw action vs. Western Carolina, collecting one rebound
		2.0	0.0	0.5	0.0	0.0	0.0	0.0	
	ALLA	FDIC (	COBB -	Er E 6	9 296	Iackeonvill	e Fle		- Starred in exhibition vs. Allen with game best 14 rebounds and 8 points in 23 min.
27		MIN	PTS	RBS	BLK	FG%	3FG%	FT%	- Limited action vs. Norfolk State/but returned with six points, three rebounds vs. ORU
23		8.0	2.0	1.6	0.0	66.7	0.0	0.0	- Pulled down three rebounds vs. DePaul - Four points and a rebound vs. Western Carolina
							Anzoátegui, V		- 16 points, nine rebounds, two assists in Paradise Jam Championship vs. Tulsa - 13 points, three steals in win vs. Lipscomb
24		MIN	<u>PTS</u>	<u>RBS</u>	<u>AST</u>	FG%	3FG%	FT%	- 16 points, two rebounds, two assists, two blocks and two steals vs. Western Carolina
		25.4	12.5	5.6	1.8	52.5	59.1	82.1	- Double-figures in five-straight games - Season high 19 points vs. USF, most points scored in a game since freshman season
		MIND	AUGAS	KACIN	AS - Se	F = 6-7 - 2	29 - Klaipeda	Lithuania	- Paradise Jam All-Tourney team after averaging 17.3 points and 6.0 rebounds per
25	1991	MIN	PTS	RBS	AST	FG%	3FG%	FT%	game in tournament play/11 points, eight rebounds vs. Tulsa in championship
25	-	30.1	14.4	6.9	1.1	62.0	31.3	66.7	- 15 points, six rebounds and one block, hitting 7-10 from the field vs. Lipscomb - 20 points, 11 rebounds vs. WCU; leads team in minutes, points and rebounds
							-		·
70			SILVA						<ul> <li>Native of Gabon, but played high school basketball at Roselle Catholic in N.J.</li> <li>12 points, seven rebounds, two blocks in win vs. Lipscomb</li> </ul>
30	123	MIN	PTS	RBS	<u>BLK</u>	FG%	3FG%	FT%	- Nine points and season high 11 rebounds with two blocks vs. Western Carolina
		13.3	6.3	5.0	1.3	37.9	0.0	60.9	- 4 points, 4 rebounds and 3 blocks in win vs. USF
		JARRI	ELL HO	LLIMAI	<b>V</b> - R-So.	- F - 6-7 -	200 - Alpha	aretta, Ga.	- Played one year at Elmhurst College
71	196	MIN	PTS	RBS	AST	FG%	3FG%	FT%	- Also ran track and field during high school career - A music major who one day would like to play in a symphony
		1.5	0.0	0.0	0.0	0.0	0.0	0.0	- 11 music major who one day would like to play in a symphony

#### **INTERVIEW POLICIES**

All interview requests must be made in advance to SID Emily Miles in the South Carolina Media Relations Office. Beginning with the start of practice in October, Miles will release a weekly coach and student-athlete availability schedule to media on Mondays.

Post-Game Interview Policy: After each home game, the visiting coach will address the media first, followed by South Carolina student-athletes then South Carolina head coach Frank Martin. (Depending on deadline, this may be altered on a game-by-game basis).

Road Interview Policy: Interviews with Coach Martin and Gamecock student-athletes while on the road will be scheduled according to the home post-game media procedure.

All interviews are to be coordinated through the Media Relations Office. This allows the staff to arrange the interview when it best suits the student-athlete's and the reporter's schedules. Please contact the Media Relations Office in advance to make your interview requests. Media are not permitted to contact student-athletes on their own at any time.

All interviews will take place at the designated media interview site for that day as listed in the weekly availability schedule or in the Media Relations Office.

Dormitory, apartment and cell phone numbers for student-athletes will not be provided to the media. Should you need to conduct a telephone interview with a student-athlete, a call will be placed to you from the student-athlete at a mutually agreeable time.

#### **SOUTH CAROLINA MEDIA RELATIONS**

Emily Miles, primary contact

Associate Director

cell: 803-727-3284

e-mail: efeeney@mailbox.sc.edu Twitter: @EmilyFeeneySID

Website: www.GamecocksOnline.com

Facebook: www.Facebook.com/GamecockMBB

Twitter: @GamecockMBB Instagram: @GamecockMBB

#### STAT COMPARISON

	sc	DREXEL	NCAA Rank
D 1			
Record	8-0	1-6	1/324
Conference Record	-	-	-
Current Streak	W8	W1	-
Scoring Avg.	83.8	68.1	36/268
Opponent Scoring Avg.	68.4	72.9	127/214
Scoring Margin	+15.4	-4.7	28/275
Field Goal %	.454	.414	114/268
Opponent Field Goal %	.386	.431	41/196
3-Point Field Goal %	.387	.315	56/241
Opponent 3-Point Field Goal %	.351	.339	233/191
3-Point Field Goal Made PG	6.6	4.9	200/326
3-Point Field Goal Attempts PG	17.1	15.4	250/340%
Free Throw %	.688	.665	173/250
Opponent Free Throw %	.709	.704	-
Rebounding Avg.	41.8	36.6	39/208
Opponent Rebounding Avg.	32.6	34.7	-
Rebounding Margin	+9.1	+1.9	25/159
Turnovers Avg.	12.6	12.3	133/114
Opponent Turnover Avg.	16.5	11.4	-
Assists Avg.	15.0	12.9	89/220
Blocks Avg.	4.9	4.4	65/100
Steals Avg.	8.0	4.4	48/322

% indicates total attempts

NCAA stats games through Dec. 13

#### BY THE NUMBERS

913

Junior guard Sindarius Thornwell has 913 career points entering Tuesday's matchup vs. Drexel. 26

Senior forward Mindaugas Kacinas ranks 26th in the nation and second in the SEC with a 62.0 field goal percentage (44-71) this season. 19

Senior forward Michael Carrera's 19 points scored vs. USF marked the most he has scored in a game since posting 18 vs. Tennessee on Feb. 10, 2013, during his freshman season. 4

Rookie point guard PJ Dozier collected a season high four steals vs. USF. He has collected at least two steals in four games this season.

#### A SOUTH CAROLINA WIN WOULD ...

- Improve the Gamecocks' record to 9-0 for the first time since the 1970-71 campaign.
- Be Carolina's longest win streak since the 1996-97 campaign when the Gamecocks won 12-straight.
- For the third-straight game South Carolina hit over 50% from the field and ran away with a 92-76 win vs. visiting Lipscomb on Nov. 27 in an afternoon matinee. Six Gamecocks hit double-figures, led by senior forward Laimonas Chatkevicius' 17. Junior guard Sindarius Thornwell struggled from the floor, but he posted six assists, leading four Gamecocks with at least five helpers in the contest.
- The Gamecocks captured the 2015 Paradise Jam championship on Nov. 23 after defeating Tulsa 83-75 in the finale. For the second straight game, five Gamecocks registered double-figures, led by senior forward Laimonas Chatkevicius' game-best 17. Fellow senior forward Michael Carrera was just one rebound shy of a double-double with 16 points and nine boards.
- South Carolina senior forward Mindaugas Kacinas and junior guard Sindarius Thornwell were both named to the Paradise Jam All-Tournament Team. Thornwell was named the event's MPV after averaging 13.3 points, 7.3 rebounds, 3.7 assists and just 1.7 turnovers per game. Thornwell also collected 2.3 steals per outing, including a season high five vs. Tulsa.
- Led by senior forward Mindaugas Kacinas' 18 points, all five Gamecock starters scored in double figures, and Carolina posted a 94-84 victory over a previously undefeated Hofstra squad, in the semi-final round of the Paradise Jam in St. Thomas on Nov. 22. The game, which didn't end until past 12:30 AM local time, saw both team's shoot above 50 percent from both the floor and 3-point range. Junior guard Sindarius Thornwell dished a team best six assists, and rookie point guard PJ Dozier put together the best game of his young career with a 12-point, nine-rebound effort in the win.
- Led by a career high 23 points from senior forward Mindaugas Kacinas, South Carolina posted a 76-61 win over DePaul in the opening round of the Paradise Jam on Nov. 20. Kacinas scored 14 in the first half, and finished the game hitting 10-of-15 from the free throw line, also career highs. Junior guard Sindarius Thornwell collected the fourth double-double of his career with 10 points and a game best 10 rebounds. Carolina held the Blue Demons to just 36.5 percent from the floor, and just 21.4 percent from 3.
- The Gamecocks held a 33-30 halftime lead against Oral Roberts on Nov. 16, but 19 second-

- half points from senior forward Laimonas Chatkevicius fueled a 51-36 Gamecock advantage in the second stanza, which resulted in an 84-66 victory for the home team. Chatkevicius finished with a career high 27, while fellow senior Mindaugas Kacinas notched his fourth-career double-double with 12 points and a game high 13 rebounds.
- The Gamecocks committed just six turnovers vs. the Golden Eagles, tied for the fewest during Frank Martin's time as head coach at Carolina.
- Freshman guard TeMarcus Blanton saw limited action in the opener vs. Norfolk State, but it marked his return from a severe hip injury suffered during the 2014-15 preseason.
- Carolina returns eight letterwinners, including four starters from last season's squad.
- Seven newcomers join those eight returning letterwinners, including freshmen guards PJ Dozier, Jamall Gregory and John Ragin, rookie forwards, Raymond Doby, Chris Silva and Eric Cobb and R-sophomore transfer Jarrell Holliman.
- PJ Dozier was named to the 2015 McDonald's All-American squad, earning the start in the contest. Dozier is the fourth McDonald's All-American in Gamecock history, the others include PJ's uncle, Terry Dozier, South Carolina's all-time leading scorer BJ McKie and Rolando Howell.

## GAMECOCKS IN THE POLLS

South Carolina is ranked No. 25 in this week's USA Today/Coaches Top 25 Poll, marking the first time the Gamecocks have been ranked since being ranked 22nd in the Feb. 16, 2004, coaches poll. South Carolina is also receiving votes in the AP poll, checking in at No. 27.

#### **ASSOCIATED PRESS TOP 25**

Dec	c. 14, 2015		
Rk.	Team	Record	Pts.
1	Michigan State (64)	11-0	1,621
2	Kansas (1)	8-1	1,499
3	Oklahoma	7-0	1,409
4	Kentucky	9-1	1,385
5	Iowa State	9-0	1,370
6	Maryland	9-1	1,353
7	Duke	8-1	1,271
8	Virginia	8-1	1,132
9	Purdue	11-0	1,082
10	Xavier	10-0	1,062
11	North Carolina	7-2	1,023
12	Villanova	8-1	865
13	Arizona	9-1	860
14	Providence	10-1	724
15	Miami (FL)	8-1	622
16	Baylor	7-1	605
17	Butler	8-1	562
18	SMU	7-0	560
19	Louisville	7-1	534
20	West Virginia	8-1	466
21	George Washington	9-1	256
22	UCLA	7-3	213
23	Cincinnati	8-2	197
24	Texas A&M	8-2	152
25	Connecticut	6-3	47
1			

Others receiving votes: Gonzaga 44, South Carolina 42, Oregon 37, Colorado 21, Vanderbilt 18, Wichita St 17, Arkansas-Little Rock 14, Dayton 14, Pittsburgh 12, Georgetown 8, Utah 7, Texas 4, Notre Dame 4, Syracuse 3, Northwestern 3, Iowa 3, Marquette 1, Army 1, Houston 1, Florida 1

Dropped from rankings: Gonzaga 20, Vanderbilt 21, Oregon 24, Utah 25

#### **USA TODAY TOP 25**

Dec	. 14, 2015		
Rk.	Team	Record	Pts.
1	Michigan State (28)	11-0	794
2	Iowa State (3)	9-0	719
3	Oklahoma (1)	7-0	675
4	Kentucky	9-1	665
5	Kansas	8-1	664
6	Duke	8-1	649
7	Maryland	9-1	640
8	Purdue	11-0	552
9	Virginia	8-1	547
10	Xavier	10-0	491
11	North Carolina	7-2	474
12	Arizona	9-1	469
13	Villanova	8-1	464
14	Baylor	7-1	323
14	Providence	10-1	323
16	West Virginia	8-1	288
16	Louisville	7-1	288
18	Butler	8-1	268
19	Miami (FL)	8-1	265
20	Cincinnati	8-2	101
21	Gonzaga	6-3	90
22	George Washington	9-1	87
23	Vanderbilt	6-3	79
24	Texas A&M	8-2	77
25	South Carolina	8-0	70

Others receiving votes: UCLA 59, Connecticut 45, Oregon 38, Pittsburgh 30, Colorado 25, Wichita St 19, Dayton 18, Notre Dame 15, Davidson 13, Syracuse 12, Indiana 9, Arkansas-Little Rock 9, California 9, LSU 8, Iowa 8, Northwestern 7, Georgetown 6, Texas 3, UNLV 2, Utah 1, Florida 1, South Dakota State 1

Dropped from rankings: Oregon 23, Utah 24



## SOUTHEASTERN CONFERENCE STANDINGS

As of Dec. 14

Team	Conference	Overall
South Carolina	0-0	8-0
Kentucky	0-0	9-1
Ole Miss	0-0	8-2
Texas A&M	0-0	8-2
Alabama	0-0	6-2
Auburn	0-0	4-2
Florida	0-0	6-3
Vanderbilt	0-0	6-3
Georgia	0-0	4-3
Arkansas	0-0	5-4
Missouri	0-0	5-4
LSU	0-0	4-4
Mississippi State	0-0	4-4
Tennessee	0-0	4-4

#### **COACHES TELECONFERENCE**

The weekly SEC men's basketball coaches teleconference will begin Monday, Jan. 4 and continue through March 7. Media representatives wishing to participate in the teleconference should contact the SEC Communications Department for further details. Each coach will appear on the teleconference for seven minutes, according to the following schedule:

#### ORDER OF APPEARANCE

(All Times Eastern)

(2100 1 Dilles Ensectiv)	
11:00 a.m	Kevin Stallings, Vanderbilt
11:07 a.m	Mike White, Florida
11:14 a.mF	Frank Martin, South Carolina
11:21 a.m	Mark Fox, Georgia
11:28 a.m	Johnny Jones, LSU
11:35 a.m	John Calipari, Kentucky
11:42 a.m	Rick Barnes, Tennessee
11:49 a.m	Mike Anderson, Arkansas
11:56 a.m	Avery Johnson, Alabama
12:03 a.m	Bruce Pearl, Auburn
12:10 a.m	Andy Kennedy, Ole Miss
12:17 a.m	Ben Howland, Miss. State
12:24 a.m	Kim Anderson, Missouri
12:31 a.m	Billy Kennedy, Texas A&M

In addition, the SEC men's basketball teams who make it to postseason will be on a teleconference on Monday, March 14 beginning at 10:00 a.m. CT.

All SEC basketball teleconferences can be listened to on the internet at www.secdigitalnetwork.com shortly after the conclsion of the teleconference.

#### **CAROLINA BENCH PRODUCTION**

GAME	SC-OPP	DIEE B	SC HIGH ENCH SCORER
Norfolk State	38-36	+2	Notice, 14
Oral Roberts	26-8	+18	Notice, 18
vs. DePaul	22-32	-10	Notice, 11
vs. Hofstra	16-15	+1	Notice/Silva, 7
vs. Tulsa	15-22	-8	Notice, 11
Lipscomb	34-33	-o +1	Notice, 16
Western Carolina		+7	Silva, 9
USF	23-25	-2	Notice, 15
Drexel	23-23	-2	Notice, 1)
at Clemson			
vs. St. John's			
Francis Marion			
Memphis			
at Auburn			
Vanderbilt			
at Alabama			
Missouri			
at Ole Miss			
at Tennessee			
Mississippi State			
Alabama			
at Georgia			
at Texas A&M			
LSU			
Kentucky			
at Missouri			
Florida			
Tennessee			
at Mississippi Sta	te		
Georgia			
at Arkansas			

#### **SPECIALTY STATS**

(PP) points in paint; (OT) points off turnovers; (2nd) second chance points; (FB) fast break points

(South Carolina-Opponent)

		* * *		
GAME	PP	OT	2ND	FB
Norfolk State	24-14	19-13	21-13	10-4
Oral Roberts	42-20	12-5	25-6	7-2
vs. DePaul	30-22	11-12	19-11	9-6
vs. Hofstra	44-18	13-15	24-9	8-6
vs. Tulsa	34-32	18-12	4-6	4-8
Lipscomb	54-28	18-13	13-9	16-9
Western Carolina	32-12	18-6	13-9	8-10
USF	38-30	27-8	10-13	23-9
Drexel				
at Clemson				
vs. St. John's				
Francis Marion				
Memphis				
at Auburn				
Vanderbilt				
at Alabama				
Missouri				
at Ole Miss				
at Tennessee				
Mississippi State				
Alabama				
at Georgia				
at Texas A&M				
LSU				
Kentucky				
at Missouri				
lorida				
Гennessee				
at Mississippi State				
Georgia				
at ArkansasSEC Tou	rney			
NCAA Tourney				
SC Total	298	136	129	85
SC Average	37.3	17.0	16.1	10.6
Opp Total	176	84	76	49
Opp Average	22.0	10.5	9.5	6.1

#### 

#### **BASKETBALL STAFF/INFORMATION**

Head Coach	Frank Martin
Alma Mater	Florida International, '93
Record At South Carolina/Seasons	53-54 (.495), 4th season
Overall Record/Seasons	170-108 (.611), 9th season
Assoc. Head Coach/Recruiting Coord	.Matt Figger (Eastern Kentucky, '95)
Assistant Coach	
Assistant Coach	Lamont Evans (Kansas State, '09)
Director of Basketball Operations	Andy Assaley (Cincinnati, '96)
Strength & Conditioning Coach Scott C	Greenawalt (Muskingum College, '98)
Athletic Trainer	Mark Rodger (Buffalo, '01)
Video CoordinatorP	atrick Schulte (Kansas State, '13)
Student-Athlete Development	Ooug Edwards (Florida State, '07)
Associate Media Relations Director Er	mily Miles (Feeney) (Ball State, '03)
Home Arena	Colonial Life Arena
Capacity	18,000
Arena General Manager	Lexi Boone
Press Row Phone Number	

#### **BASKETBALL HISTORY**

First Year of Basketball	1908
All-Time Record	1350-1203-1 (.528)
Overall Postseason Record	
NCAA Tournament Appearances	8 (1971, 1972, 1973, 1974, 1989, 1997,
	1998, 2004)
NCAA Tournament Record	4-9
Last NCAA Tournament Appear	rance2004, L vs. Memphis, 59-43
NIT Appearances11	(1969, 1975, 1978, 1983, 1991, 1996,
• •	2001, 2002, 2005, 2006, 2009)
NIT Record	21-9
Last NIT Appearance	
	es
	933, 1934. 1945); SoCon Tournament
Champion (1933); ACC Regular	Season (1970);
	egular Season (1997); SEC East Divison
Co-Champions (2009)	

#### **TEAM INFORMATION**

2014-15 Record
Southeastern Conference Record/Finish
SEC Tournament Record2-1
PostseasonN/A
Letterwinners Returning/Lost
Starters Returning/Lost
*based on final game starters from 2014-15 season
Newcomers
Roster Breakdown4 seniors, 3 juniors, 2 sophomores, 7 freshmen

#### SCOUTING DREXEL

Drexel enters Tuesday's matchup with a 1-6 overall record, having won their last contest, 66-53, on the road at La Salle. The Dragons have also not played since Dec. 5. Three average double-figures for the Dragons, led by senior guard Tavon Allen's 15.1 per game. Rashann London (12.0) and Terrell Allen (11.3) also provide double-figures. Tavon Allen has scored 15 or more points 27 times in his career and has 10 games with at least 20 points. In the contest vs. La Salle, he tied a career-high with 25 points. The Dragons are led by head coach Bruiser Flint in his 15th season.

#### **GAMECOCK OFFENSE**

South Carolina has scored at least 80 points in six of eight games this season, capped by its 92-point effort vs. Lipscomb. Last season, Carolina eclipsed the 80-point mark just four total times. Below is a quick look at where the Gamecocks rank in the SEC in a selection of offensive categories (through Dec. 13 games):

Scoring: 4th, 83.8 points per game (Auburn 1st with 88.7 per game)
FG Percentage: 8th, 45.4 percent (Miss. State 1st with 48.6 percent)
3-point FG Percentage: 5th, 38.7 percent (Arkansas 1st with 43.2 percent)
Rebounding Offense: 2nd, 41.8 per game (Florida 1st with 43.0 per game)
Offensive Rebounds: 3rd, 14.1 per game (Florida 1st with 14.9 per game)

#### BY THE NUMBERS

**14.4/6.9/30.1** - Senior forward Mindaugas Kacinas leads Carolina in points (14.4), rebounds (6.9) and minutes per game (30.1) entering Tuesday's contest vs. Drexel.

**60.6** - Carolina hit 60.6 percent from the floor in the first half vs. USF, including 46.2 percent from 3-point range. It marks the second-highest percentage in a half for the Gamecocks this season, as Carolina hit 63.3 percent in the first half of it's 94-84 win vs. Hofstra at the Paradise Jam.

**+9.1** - Despite being out-rebounded for the first time this season by USF, the Gamecocks rank second in the SEC and 25th in the nation with a rebound margin of +9.1.

**51** - Carolina's 51 rebounds vs. Western Carolina marked the most during the Frank Martin era, and the most since collecting 53 in an overtime contest vs. Western Kentucky on Nov. 27, 2010.

**50%** + - The Gamecocks hit at least 50% from the floor in three-straight games earlier this season (vs. Hofstra/vs. Tulsa/vs. Lipscomb) for the first time since hitting the mark in seven-straight during the 2004-05 campaign.

**36** - South Carolina trailed for only 36 seconds in three games at the Paradise Jam, all against Hofstra. The Gamecocks have trailed in just two contests this season, Oral Roberts and vs. Hofstra.

 $\bf 48.4\%$  - The Gamecocks shot 48.4 percent from the floor in three games at the Paradise Jam, led by senior forward Mindaugas Kacinas' 65.5 percent (19-29) at the event.

37 - South Carolina's 37 made shots vs. Hofstra were the most for the Gamecocks under the direction of Frank Martin and the most since posting 35 makes vs. Elon on Nov. 19, 2010.

3.0 - In the spring of 2015 the Gamecocks posted their fifth-straight semester of a 3.0 cumulative team GPA or higher.

#### **SERIES VS. DREXEL**

Tuesday's matchup vs. Drexel marks the first all-time between the Gamecocks and Dragons.

#### **UP NEXT**

South Carolina travels to face Clemson on Friday in Greenville, S.C., at Bon Secours Arena. The meeting is the 166th all-time between the two instate rivals. South Carolina posted a 68-45 win over the Tigers in Columbia last season.

#### KACINAS EARNS SEC PLAYER OF THE WEEK

Senior Mindaugas Kacinas was named the SEC Player of the Week on Monday, Nov. 30, his second-career weekly honor, after earning Freshman of the Week honors in 2012. The forward from Klaipeda, Lithuania, averaged 13.0 points and 7.0 rebounds per game the previous week in helping to lead the Gamecocks to two victories vs. Tulsa and Lipscomb, extending their win streak to six games to start the season. Kacinas scored 11 points and pulled down eight rebounds en route to a place on the Paradise Jam All-Tournament Team when the Gamecocks defeated previously unbeaten Tulsa and he provided 15 points, hitting 7-of-10 attempts from the floor, while also pulling down six rebounds in the win vs. Lipscomb.

#### **KACINAS SHINES AT PARADISE JAM**

Senior forward Mindaugas Kacinas put together one of the best stretches of his career in the Garnet and Black in three games at the U.S. Virgin Islands Paradise Jam. Kacinas paced the Gamecocks with a career high 23 points in the opening-round win vs. DePaul, hitting career marks with 10 makes on 15 attempts at the free throw line. He followed with an 18-point, 5-rebound effort in the win vs. Hofstra, hitting 9-of-10 from the floor. He concluded tournament action as one of five Gamecocks in double figures with 11 and eight rebounds in the championship win vs. Tulsa. For the event, he averaged a team high 17.3 points per game.

#### **CHATKEVICIUS' CAREER NIGHT**

Senior forward Laimonas Chatkevicius was the star of Carolina's 84-66 win vs. Oral Roberts on Nov. 16, posting his first-career 20-point effort en route to a career best 27 points. He hit career marks with nine made field goals on 14 attempts, while also pulling down six rebounds. Chatkevicius has steadily improved his numbers during his time in the Garnet and Black. He averaged 4.4 and 4.8 points, respectively, as a freshman and sophomore, before nearly doubling that mark with 8.6 points and 5.2 rebounds per game last season.

#### CAROLINA TRENDS UNDER MARTIN

Gamecock trends under Frank Martin ...

- South Carolina is 31-27 when posting at least six made 3s in a game.
- South Carolina posted nine made 3s in the season opener vs. Norfolk State, which matched the 2014-15 season high.
- South Carolina is 41-20 when scoring more points in the paint than its opponent.
- The Gamecocks posted a season high 54 points in the paint vs. Lipscomb.
- South Carolina is 44-25 when holding its opponents to under 45 percent from the field.
- South Carolina held Western Carolina to just 28.4 percent from the floor on Nov. 30.
- South Carolina is 40-25 when out-rebounding its opponent.
- The Gamecocks hold a +9.1 rebound margin this season which ranks second in the SFC

## KACINAS NOMINATED FOR NABC GOOD WORKS TEAM

Senior forward Mindaugas Kacinas is one of 257 nominees for the NABC Good Works Team, an award which shines a spotlight on student-athletes who have shown dedication to service in their communities. Kacinas has been involved in numerous community service projects during his time at South Carolina. He has visited Transitions, a shelter in Columbia that helps prepare meals for the homeless, assisted Ronald McDonald House with household chores as well as baking and making care packages for the families. He has participated in several food drives and basketball clinics and been involved with the Special Olympics on numerous occasions, running drills, helping with a basketball tournament and playing games with the Special Olympics athletes. Kacinas has spent time reading to children at local elementary schools, participated in the Make-A-Wish Foundation and joined his teammates for two consecutive years in projects for the "8K in 8 Days" campaign. Most recently, the team contributed to the community following the historic flooding in Columbia, visiting a local Red Cross Shelter to help make care packages for families in need.

#### **EXHIBITION RECAP**

South Carolina posted a 71-43 victory over Allen University in the team's lone exhibition game of the 2015-16 season. Junior guard Sindarius Thornwell paced all scorers with 17 points on 6-of-9 shooting, including three 3s. Senior forward Laimonas Chatkevicius was the only other scorer in double figures with 12, while he completed the double-double with 13 rebounds. Rookie forward Eric Cobb pulled down a game high 14 rebounds, while adding eight points in 23 minutes. Carolina won the rebounding battle 69-28, including 30 offensive boards.

## THORNWELL NAMED TO PRESEASON SQUAD

The Southeastern Conference unveiled its 12th annual men's basketball coaches preseason All-SEC teams prior to the start of the season, and it was announced that Carolina junior guard Sindarius Thornwell was named to the second team. It marks the second-straight season that Thornwell has garnered second-team preseason honors from the coaches. Thornwell scored 11.1 points per game last season, while he also pulled down a career high 4.9 rebounds and collected 1.3 steals per game.

#### **SEC PRESEASON POLL**

The SEC released its preseason poll for the upcoming 2016 league campaign prior to the start of the season. and it was announced that the Gamecocks were predicted to finish seventh by a panel of both SEC and national media members. It was the highest predicted finish for Carolina since the league combined its East and West Divisions into one beginning with the 2012 league season. The media predicted Kentucky to win the SEC in 2016, followed by Vanderbilt, Texas A&M, LSU, Georgia, Florida and the Gamecocks.

#### **SEC TOURNAMENT**

The SEC Men's Basketball Tournament returns to Bridgestone Arena in Nashville in 2016. It will be the sixth time that the arena has served as the host of the SEC Tournament, having also hosted in 2001, 2006, 2010, 2013 and 2015. Also the home of the NHL's Nashville Predators, Bridgestone Arena has the distinction of being one of the busiest venues in the Unites States over the past decade and a half, hosting more than 18 million guests during that time. Seating capacity is approximately 19,395 for basketball games. The winner of the 13-game tournament receives the SEC's automatic bid to the NCAA Tournament. The tournament seeds are determined by the 18-game conference schedule during the regular season. Teams are seeded 1-14 based on their regular season conference finish.

## ROSTER BREAKDOWN

#### **Returning Starters (4)**

Michael Carrera Laimonas Chatkevicius Duane Notice Sindarius Thornwell \*based on final game of 2014-15 season

## Returning Letterwinners

Michael Carrera
Laimonas Chatkevicius
Mindaugas Kacinas
Justin McKie
Duane Notice
Brian Steele
Marcus Stroman
Sindarius Thornwell

#### Guards (9)

TeMarcus Blanton PJ Dozier Jamall Gregory Justin McKie Duane Notice John Ragin Brian Steele Marcus Stroman Sindarius Thornwell

#### Forwards (7)

Michael Carrera Laimonas Chatkevicius Eric Cobb Raymond Doby Jarrell Holliman Mindaugas Kacinas Chris Silva

#### By Height

Jamall Gregory (6-2)
Duane Notice (6-2)
John Ragin (6-2)
Marcus Stroman (6-2)
Justin McKie (6-4)
TeMarcus Blanton (6-5)
Michael Carrera (6-5)
Brian Steele (6-5)
Sindarius Thornwell (6-5)
Raymond Doby (6-6)
PJ Dozier (6-6)
Jarrell Holliman (6-7)
Mindaugas Kacinas (6-7)
Eric Cobb (6-9)
Chris Silva (6-9)

Laimonas Chatkevicius (6-11)

## 2015-16 SOUTH CAROLINA MEN'S BASKETBALL ROSTER

Alphabetical Rost	eı
-------------------	----

No.	Name	Pos.	Ht.	Wt.	Cl.	Exp.	Hometown/High/Last School
5	TeMarcus Blanton	G	6-5	215	R-FR	HS	Locust Grove, Ga./Luella
24	Michael Carrera	F	6-5	214	SR	3VL	Anzoátegui, Venezuela/Montrose Christian School
14	Laimonas Chatkevicius	F	6-11	245	SR	3VL	Klaipeda, Lithuania/South Kent School
23	Eric Cobb	F	6-9	296	FR	HS	Jacksonville, Fla./St. Francis Academy (Maryland)
2	Raymond Doby	F	6-6	233	FR	HS	Cahokie, Ill./Montrose Christian/St. John's Northwestern Military Acd. (Wisconsin)
15	PJ Dozier	G	6-6	200	FR	HS	Columbia, S.C./Spring Valley
4	Jamall Gregory	G	6-2	202	FR	HS	Washington, D.C./Coolidge/Elev8 Institute (Florida)
31	Jarrell Holliman	F	6-7	200	R-SO	1VL	Alpharetta, Ga./Alpharetta/Elmhurst College
25	Mindaugas Kacinas	F	6-7	229	SR	3VL	Klaipeda, Lithuania/Word of Life Fire Traditional School
20	Justin McKie	G	6-4	197	JR	2VL	Columbia, S.C./Irmo
10	Duane Notice	G	6-2	218	JR	2VL	Woodbridge, Canada/St. Michael's/St. Thomas More (Oakdale, Conn.)
21	John Ragin	G	6-2	177	FR	HS	Eastover, S.C./Cardinal Newman
30	Chris Silva	F	6-9	220	FR	HS	Libreville, Gabon/Roselle (N.J.) Catholic
35	Brian Steele	F	6-5	204	SR	3VL	Greenville, S.C./Wade Hampton School
1	Marcus Stroman	G	6-2	185	SO	1VL	Columbia, S.C./Keenan
0	Sindarius Thornwell	G	6-5	215	JR	2VL	Lancaster, S.C./Oak Hill Academy

#### **Numerical Roster**

No.	Name	Pos.	Ht.	Wt.	Cl.	Exp.	Hometown/High/Last School
0	Sindarius Thornwell	G	6-5	215	JR	2VL	Lancaster, S.C./Oak Hill Academy
1	Marcus Stroman	G	6-2	185	SO	1VL	Columbia, S.C./Keenan
2	Raymond Doby	F	6-6	233	FR	HS	Cahokie, Ill./Montrose Christian/St. John's Northwestern Military Acd. (Wisconsin)
4	Jamall Gregory	G	6-2	202	FR	HS	Washington, D.C./Coolidge/Elev8 Institute (Florida)
5	TeMarcus Blanton	G	6-5	215	R-FR	HS	Locust Grove, Ga./Luella
10	Duane Notice	G	6-2	218	JR	2VL	Woodbridge, Canada/St. Michael's/St. Thomas More (Oakdale, Conn.)
14	Laimonas Chatkevicius	F	6-11	245	SR	3VL	Klaipeda, Lithuania/South Kent School
15	PJ Dozier	G	6-6	200	FR	HS	Columbia, S.C./Spring Valley
20	Justin McKie	G	6-4	197	JR	2VL	Columbia, S.C./Irmo
21	John Ragin	G	6-2	177	FR	HS	Eastover, S.C./Cardinal Newman
23	Eric Cobb	F	6-9	296	FR	HS	Jacksonville, Fla./St. Francis Academy (Maryland)
24	Michael Carrera	F	6-5	214	SR	3VL	Anzoátegui, Venezuela/Montrose Christian School
25	Mindaugas Kacinas	F	6-7	229	SR	3VL	Klaipeda, Lithuania/Word of Life Fire Traditional School
30	Chris Silva	F	6-9	220	FR	HS	Libreville, Gabon/Roselle (N.J.) Catholic
31	Jarrell Holliman	F	6-7	200	R-SO	1VL	Alpharetta, Ga./Alpharetta/Elmhurst College
35	Brian Steele	F	6-5	204	SR	3VL	Greenville, S.C./Wade Hampton School

Head Coach: Frank Martin (Florida International, '93)

Associate Head Coach/Recruiting Coordinator: Matt Figger (Eastern Kentucky, '95)

Assistant Coach: Perry Clark (Gettysburg, '74)

Assistant Coach: Lamont Evans (Kansas State, '09)

Director of Basketball Operations: Andy Assaley (Cincinnati, '96)

Strength & Conditioning Coach: Scott Greenawalt (Muskingum College, '98)

Athletic Trainer: Mark Rodger (Buffalo, '01)

Video Coordinator: Patrick Schulte (Kansas State, '13)

Student-Athlete Developement: Doug Edwards (Florida State, '07)


Special Assistant to the Head Coach: Jarett Gerald (South Carolina, '11)

Associate Media Relations Director: Emily Miles (Feeney) (Ball State, '03)

#### TOP RETURNING ...

Scorer	Notice, 11.7 ppg
Rebounder	Carrera, 5.7 rpg
Assist Maker	Stroman, 3.1 apg
FG Shooter *	Kacinas, 56.1%
3-Point FG Shooter \$	Notice, 36.3%
FT Shooter \$	Notice, 79.1%
Shot Blocker	Chatkevicius, 1.3 bpg
Steal Maker	Thornwell, 1.3 spg

\* at least 100 attempts \$ at least 50 attempts



HEAD COACH | NINTH SEASON OVERALL | 170-108 (.611) | FOURTH SEASON AT SOUTH CAROLINA | 53-54 (.495)

#### THE MARTIN FILE

#### COACHING

Experience 31st year

College Experience

College Head Coach Experience

9th season

Hire Date At Carolina

March 27, 2012

#### **PERSONAL**

Hometown

Miami, Fla.

Alma Mater

Florida International, 1993 (B.A. Physical Ed.)

Family

Wife, Anya

Children, Brandon, Amalia and Christian

#### **COACHING RESUME**

High School
Miami Senior High, 1985-93
Varsity Boys' Assistant Coach
Junior Varsity Boys' Head Coach
North Miami High, Head Coach, 1993-95
Miami Senior High, Head Coach, 1995-98
B.T. Washington High, Head Coach, 1999-2000

College Assistant Coach Northeastern, 2000-04 Cincinnati, 2004-06 Kansas State, 2006-07

College Head Coach Kansas State, 2007-12 South Carolina, 2012-present Frank Martin was named the head men's basketball coach at the University of South Carolina on March 27, 2012, becoming the 32nd head coach in the history of the South Carolina program, which enters its 108th season as a varsity sport in 2015-16. Martin owns a 162-108 (.600) overall record as a head coach, entering his ninth season overall, and fourth season at South Carolina.

During his first season (2012-13) in Columbia, Martin led his squad to a 14-18 record, which included a 4-14 mark in SEC contests. The Garnet and Black captured the Hoops For Hope Classic tournament crown after posting a 4-0 record competing in the event with home victories over Milwaukee and Rider, before defeating Missouri State in overtime, and UALR in Puerto Vallarta, Mexico, over the Thanksgiving holiday. Freshman forward Michael Carrera was honored after the conclusion of the regular season with selection to the 2013 SEC All-Freshman Team, as voted on by the league's head coaches. During the spring of 2013, the Gamecock coaching staff signed seven freshmen, while welcoming Villanova transfer Ty Johnson to the team, a recruiting class which ranked No. 23 in the nation according to ESPN.com.

Martin's second season (2013-14) leading the Gamecocks saw the squad win four of its final six games of the year, including two games in the SEC Tournament, marking the first Tournament wins for the Gamecocks since the 2008 campaign. Martin and his staff put together a non-conference schedule that challenged his team to prepare for the rigors of the SEC campaign. The Gamecocks posted several quality victories, including a win versus Saint Mary's at the Hawaiian Airlines Diamond Head Classic in December, and home victories versus Alabama, Vanderbilt and No. 17 Kentucky to name a few.

Martin tutored his second SEC All-Freshman Team honoree in as many seasons, as rookie guard Sindarius Thornwell led all freshmen in the SEC in league games in points (15.6) and assists (4.0) to earn a spot on the postseason team. Thornwell also gar-

nered three SEC Freshman of the Week awards, and was named the Feb. 18 Wayman Tisdale National Freshman of the Week.

South Carolina put together a 9-3 non-conference record in 2014-15, entering SEC play receiving votes in both the Coaches and AP Top 25 polls for the first time since 2006 and 2009, respectively. Martin led his Gamecocks to a thrilling upset win over No. 9/9 Iowa State at the Barclays Center in Brooklyn, N.Y., on Jan. 3, marking Carolina's first win over a top-10 opponent since the 2009-10 campaign. The Gamecocks ranked as high as fourth in the nation in opponent field goal percentage during the season, and finished the campaign holding opponents to just 38.7 percent from the field, which ranked 13th nationally. Sophomore guards Duane Notice and Sindarius Thornwell each picked up an SEC Player of the Week honor during the campaign, and for the second-straight season, the Gamecocks won four of their final six games and won two contests in the SEC Tournament, advancing to the quarterfinal round.

Carolina posted a final record of 17-16 for the 2014-15 campaign, which marked the first winning season for the squad since the 2008-09 season, while Carolina's six SEC wins marked the highest since 2010 as well. Martin also announced during the summer, that his team had completed its fifth-straight semester with a cumulative team GPA of 3.0 or above in the spring. For its classroom achievements, South Carolina was honored with the NABC's Team Academic Excellence Award, the only SEC team to be named to the list. Individually, three Gamecocks were named to the NABC Honors Court, in juniors Laimonas Chatkevicius and Mindaugas Kacinas, and senior, Austin Constable, who was on his second Honors Court list. South Carolina saw 12 student-athletes named to the SEC Winter Academic, and the SEC First-Year Academic Honor Rolls for the year.

		RECORD, YEAR	
YEAR	RECORD	CONFERENCE (FINISH)	POSTSEASON
2007-08	21-12	10-6 (3rd)	1-1; NCAA Tournament 2nd Round
2008-09	22-12	9-7 (t4th)	1-1; NIT
2009-10	29-8	11-5 (t2nd)	3-1; NCAA Tournament Elite Eight
2010-11	23-11	10-6 (t3rd)	1-1; NCAA Tournament Third Round
2011-12	22-11	10-8 (5th)	1-1; NCAA Tournament Third Round
2012-13	14-18	4-14 (t12th)	-
2013-14	14-20	5-13 (13th)	-
2014-15	17-16	6-12 (t11th)	-
2015-16	8-0	-	
Totals	170-108 (.611)	65-71 (.477)	7-5 (.583)/4 NCAA/1 NIT

## **GAMECOCKS**' **RECORD WHEN ...**

At home	5-0
On the road	0-0
At neutral sites	3-0
In overtime	0-0
vs. Top 25 team	0-0
vs. Top 10 team	0-0
vs. Top 3 team	0-0
Leading at half	8-0
Trailing at half	0-0
Tied at half	0-0
Shooting 50% or better	3-0
Shooting between 39-49%	5-0
Shooting less than 39%	0-0
Opp. shooting 50% or better	1-0
Opp. shooting between 39-49%	3-0
Opp. shooting less than 39%	4-0
Shooting better than opp.	7-0
Shooting worse then/equal to opp.	1-0
Starters out-score opp. starters	7-0
Opp. starters score/equal more	1-0
Bench out-scores opp. bench	5-0
Opp. bench scores/equals more Having more FTs than opp.	3-0 7-0
Having equal/less FTs than opp.	1-0
Have more TOs than opp.	0-0
Having equal/less TOs than opp.	8-0
Having more rebounds than opp.	7-0
Having equal/less rebounds than opp.	1-0
Making 6 or more 3FGs	5-0
Having 15 or more assists	3-0
Score more points in paint than opp.	8-0
Scoring equal/less points in paint than opp.	0-0
Scoring more points off TOs than opp.	6-0
Scoring equal/less points off TOs than opp.	2-0
Scoring more 2nd-chance points than opp.	6-0
Scoring equal/less 2nd-chance points than opp.	2-0
Scoring more fast break points than opp.	6-0
Scoring equal/less fast break points than opp.	2-0
Wearing white uniforms	8-0
Wearing Garnet uniforms	0-0
Wearing Black uniforms	0-0
Playing on live TV/live broadcast	8-0
Playing in November	7-0 1-0
Playing in January	0-0
Playing in January Playing in February	0-0
Playing in March	0-0
Playing a day-game	2-0
Playing a night-game	6-0
Playing on Sunday	1-0
Playing on a Monday	3-0
Playing on a Tuesday	0-0
Playing on a Wednesday	0-0
Playing on a Thursday	0-0
Playing on a Friday	2-0
Playing on a Saturday	2-0
Scoring margin is 5 points or less	0-0
Margin is between 6-10	1-0
Margin is between 11-20	6-0
Margin is more than 20	1-0
Scoring 59 points or less	0-0
Scoring 60-69 points	0-0
Scoring 70-79 points	2-0
Scoring 80-89 points	4-0
Scoring 90-99 points	2-0
Scoring 100+ points	0-0

#### **MISCELLANEOUS**

Current streak	W8
Home court streak	W5
Away streak	-
Neutral court streak	W3

#### **2015-16 SUPERLATIVES**

(tied for team lead also included)		
Scoring Leaders	'15-16	Career
Sindarius Thornwell	1	23
Duane Notice	1	13
Michael Carrera	1	13
Laimonas Chatkevicius	3	6
Mindaugas Kacinas	3	6
	-	
Rebounding Leaders	'15-16	Career
Michael Carrera	2	42
Sindarius Thornwell	2	24
Mindaugas Kacinas	2	23
Chris Silva	3 1	3 1
PJ Dozier	1	1
Assists Leaders	'15-16	Career
Sindarius Thornwell	3	27
Duane Notice	1	25
Marcus Stroman	1	12
PJ Dozier	2	2
Michael Carrera	1	1
Justin McKie	1	1
Blocks Leaders	'15-16	Career
Laimonas Chatkevicius	2	37
Mindaugas Kacinas	1	18
Chris Silva	4	4
PJ Dozier	2	2
Steals Leaders	'15-16	Career
Sindarius Thornwell	3	25
Michael Carrera	1	16
Mindaugas Kacinas	1	14
Duane Notice	3	13
Laimonas Chatkevicius	1	8
Marcus Stroman	2	7
PJ Dozier	3	3
Double-Figure Scoring	'15-16	Career
Sindarius Thornwell	7	51
Duane Notice	6	39
Michael Carrera	5	30
Laimonas Chatkevicius	5	25
Mindaugas Kacinas	6	20
PJ Dozier	3	3
Chris Silva	1	1
20+ points	'15-16	Career
20+ points Mindaugas Kacinas	2	2
Laimonas Chatkevicius	1	1
30+ points	'15-16	Career
Double-Figure Rebounding	'15-16	Career
Mindaugas Kacinas	2	13
Sindarius Thornwell	1	4
Chris Silva	1	1
5+ assists	'15-16	Career
Sindarius Thornwell	3	11

2+ blocks	'15-16	Career
Laimonas Chatkevicius	1	24
Michael Carrera	1	20
Mindaugas Kacinas	1	15
Chris Silva	4	4
PJ Dozier	1	1
Double-Doubles	'15-16	Career
Mindaugas Kacinas Sindarius Thornwell	2 1	5 4
Clutch Free Throws (1	ınder 5 min/OT)	
	FT-FTA	FT%
Chris Silva	2-2	1.000
Marcus Stroman	2-2	1.000
TeMarcus Blanton	2-2	1.000
Michael Carrera	8-10	.800
Mindaguas Kacinas	3-4	.750
Laimonas Chatkevicius		.625
Sindarius Thornwell	5-8	.625
Totals	27-36	.750
Dunks	'15-16	
Chris Silva	5	
Laimonas Chatkevicius	3	
Michael Carrera	3	
Mindaugas Kacinas		
	2	
PJ Dozier	2	
PJ Dozier Duane Notice Jamall Gregory  Miscellaneous Largest Halftime Lead	2 1 1	
PJ Dozier Duane Notice Jamall Gregory  Miscellaneous Largest Halftime Lead SC 31, vs. 1	2 1	
PJ Dozier Duane Notice Jamall Gregory  Miscellaneous Largest Halftime Lead SC 31, vs. 1 Opp -	2 1 1	
PJ Dozier Duane Notice Jamall Gregory  Miscellaneous  Largest Halftime Lead SC 31, vs. 1 Opp - Smallest Halftime Leace	2 1 1	, 2015
PJ Dozier Duane Notice Jamall Gregory  Miscellaneous  Largest Halftime Lead SC 31, vs. 1 Opp - Smallest Halftime Leace	2 1 1 USF, Dec. 5, 2015	, 2015
PJ Dozier Duane Notice Jamall Gregory  Miscellaneous  Largest Halftime Lead SC 31, vs. U Opp - Smallest Halftime Leac SC 3, vs. O	2 1 1 USF, Dec. 5, 2015	, 2015
PJ Dozier Duane Notice Jamall Gregory  Miscellaneous  Largest Halftime Lead SC 31, vs. 1 Opp - Smallest Halftime Leac SC 3, vs. O Opp - Fewest Points In First I SC 30, vs. 0	2 1 1 USF, Dec. 5, 2015 deal Roberts, Nov. 16 Half Oral Roberts, Nov. 1	6, 2015
PJ Dozier Duane Notice Jamall Gregory  Miscellaneous  Largest Halftime Lead SC 31, vs. V Opp - Smallest Halftime Leac SC 3, vs. O Opp 5 Fewest Points In First I SC 30, vs. G Opp 28, twice	2 1 1 USF, Dec. 5, 2015 I Pral Roberts, Nov. 16 Half Oral Roberts, Nov. 1 ce, last, WCU, Nov.	6, 2015
PJ Dozier Duane Notice Jamall Gregory  Miscellaneous Largest Halftime Lead SC 31, vs. V Opp - Smallest Halftime Leac SC 3, vs. O Opp - Fewest Points In First H SC 30, vs. G Opp 28, twice Most Points In First H	2 1 1 1 USF, Dec. 5, 2015 I bral Roberts, Nov. 16 Half Oral Roberts, Nov. 1 ce, last, WCU, Nov. alf	6, 2015
PJ Dozier Duane Notice Jamall Gregory  Miscellaneous  Largest Halftime Lead SC 31, vs. 1 Opp - Smallest Halftime Leac SC 3, vs. O Opp - Fewest Points In First H. SC 53, vs. 1 SC 53, vs. 1	2 1 1 USF, Dec. 5, 2015 I Iral Roberts, Nov. 16 Half Oral Roberts, Nov. 1 2e, last, WCU, Nov. 1 alf USF, Dec. 5, 2015	6, 2015 30, 3015
PJ Dozier Duane Notice Jamall Gregory  Miscellaneous  Largest Halftime Lead SC 31, vs. U Opp - Smallest Halftime Leac SC 3, vs. O Opp - Fewest Points In First H SC 30, vs. G Opp 28, twic Most Points In First H SC 53, vs. U Opp 51, Lips	2 1 1 USF, Dec. 5, 2015 I Iral Roberts, Nov. 16 Half Oral Roberts, Nov. 1 2e, last, WCU, Nov. 1 alf USF, Dec. 5, 2015 scomb, Nov. 27, 201	6, 2015 30, 3015
PJ Dozier Duane Notice Jamall Gregory  Miscellaneous Largest Halftime Lead SC 31, vs. 1 Opp - Smallest Halftime Leac SC 3, vs. O Opp - Fewest Points In First H SC 30, vs. 6 Opp 28, twic Most Points In First H SC 53, vs. 1 Opp 51, Lips Fewest Points In Secon	2 1 1 1 USF, Dec. 5, 2015 d ral Roberts, Nov. 16 Half Oral Roberts, Nov. 1 ce, last, WCU, Nov. 1 alf USF, Dec. 5, 2015 scomb, Nov. 27, 201 d Half	6, 2015 30, 3015
PJ Dozier Duane Notice Jamall Gregory  Miscellaneous  Largest Halftime Lead SC 31, vs. 1 Opp - Smallest Halftime Leac SC 3, vs. O Opp - Fewest Points In First H SC 30, vs. O Opp 28, twic Most Points In First H SC 53, vs. 1 Opp 51, Lips Fewest Points In Secon SC 39, twic	2 1 1 1 USF, Dec. 5, 2015 d Pal Roberts, Nov. 16 Half Oral Roberts, Nov. 1 12e, last, WCU, Nov. 1 18f USF, Dec. 5, 2015 18comb, Nov. 27, 201 18d Half 12e, last, vs. WCU, Nov. 1 18d Half 18e, last, vs. WCU, Nov. 1	6, 2015 30, 3015
PJ Dozier Duane Notice Jamall Gregory  Miscellaneous  Largest Halftime Lead SC 31, vs. 1 Opp - Smallest Halftime Leac SC 3, vs. O Opp - Fewest Points In First H SC 30, vs. 0 Opp 28, twic Most Points In First H: SC 53, vs. 1 Opp 51, Lips Fewest Points In Secon SC 39, twic Opp 25, WC	2 1 1 1 USF, Dec. 5, 2015 deral Roberts, Nov. 16 Half Oral Roberts, Nov. 1 de, last, WCU, Nov. 1 dlf USF, Dec. 5, 2015 scomb, Nov. 27, 201 deral Half de, last, vs. WCU, No. CU, Nov. 30, 2015	6, 2015 30, 3015
PJ Dozier Duane Notice Jamall Gregory  Miscellaneous Largest Halftime Lead SC 31, vs. V Opp - Smallest Halftime Lead SC 3, vs. O Opp - Fewest Points In First H SC 30, vs. O Opp 28, twic Most Points In First H SC 53, vs. V Opp 51, Lips Fewest Points In Second SC 39, twic Opp 25, WC Most Points In Second	2 1 1 1 USF, Dec. 5, 2015 Ideral Roberts, Nov. 16 Half Oral Roberts, Nov. 1 ce, last, WCU, Nov. alf USF, Dec. 5, 2015 scomb, Nov. 27, 201 d Half d Half ce, last, vs. WCU, Nov. 10, Nov. 30, 2015 Half	6, 2015 30, 3015 5 ov. 30, 201
PJ Dozier Duane Notice Jamall Gregory  Miscellaneous Largest Halftime Lead SC 31, vs. V Opp - Smallest Halftime Leac SC 3, vs. O Opp - Fewest Points In First H SC 30, vs. C Opp 28, twic Most Points In First H SC 53, vs. V Opp 51, Lips Fewest Points In Second SC 39, twic Opp 25, WC Most Points In Second	2 1 1 1 USF, Dec. 5, 2015 I Iral Roberts, Nov. 16 Half Oral Roberts, Nov. 1 te, last, WCU, Nov. alf USF, Dec. 5, 2015 scomb, Nov. 27, 201 d Half ce, last, vs. WCU, Nov. 201, Nov. 30, 2015 Half Oral Roberts, Nov. 1	6, 2015 30, 3015 5 ov. 30, 201
PJ Dozier Duane Notice Jamall Gregory  Miscellaneous Largest Halftime Lead SC 31, vs. 1 Opp - Smallest Halftime Lead SC 3, vs. O Opp - Fewest Points In First H SC 30, vs. 0 Opp 28, twic Most Points In First H SC 53, vs. 1 Opp 51, Lips Fewest Points In Secon SC 39, twic Opp 25, WC Most Points In Secon SC 39, twic Opp 25, WC Most Points In Secon SC 51, vs. 0 Opp 46, Tuls Most Points in Overtin	2 1 1 1 USF, Dec. 5, 2015 I Iral Roberts, Nov. 16 Half Oral Roberts, Nov. 1 ze, last, WCU, Nov. alf USF, Dec. 5, 2015 scomb, Nov. 27, 201 d Half ze, last, vs. WCU, Nov. 2015 Half Oral Roberts, Nov. 1 sa, Nov. 23, 2015	6, 2015 30, 3015 5 ov. 30, 201
PJ Dozier Duane Notice Jamall Gregory  Miscellaneous  Largest Halftime Lead SC 31, vs. 1 Opp - Smallest Halftime Lead SC 3, vs. O Opp - Fewest Points In First H SC 30, vs. O Opp 28, twic Most Points In First H SC 53, vs. 1 Opp 51, Lips Fewest Points In Second SC 39, twic Opp 25, WC Most Points In Second SC 51, vs. 0 Opp 46, Tuls Most Points in Overtin SC -	2 1 1 1 USF, Dec. 5, 2015 I Iral Roberts, Nov. 16 Half Oral Roberts, Nov. 17 2e, last, WCU, Nov. 18 If USF, Dec. 5, 2015 Scomb, Nov. 27, 201 d Half ce, last, vs. WCU, Nov. 10 Half Oral Roberts, Nov. 16 a, Nov. 23, 2015	6, 2015 30, 3015 5 ov. 30, 201
PJ Dozier Duane Notice Jamall Gregory  Miscellaneous  Largest Halftime Lead SC 31, vs. 1 Opp - Smallest Halftime Lead SC 3, vs. O Opp - Fewest Points In First H SC 30, vs. O Opp 28, twic Most Points In First H SC 53, vs. 1 Opp 51, Lips Fewest Points In Second SC 39, twic Opp 25, WC Most Points In Second SC 51, vs. 0 Opp 46, Tuls Most Points in Overtin SC - Opp -	2 1 1 1  USF, Dec. 5, 2015  Paral Roberts, Nov. 16  Half Oral Roberts, Nov. 1  Dec, last, WCU, Nov. 27, 201  d Half Dec, last, vs. WCU, Nov. 1  CU, Nov. 30, 2015  Half Oral Roberts, Nov. 1  sa, Nov. 23, 2015  ne	6, 2015 30, 3015 5 ov. 30, 201
PJ Dozier Duane Notice Jamall Gregory  Miscellaneous Largest Halftime Lead SC 31, vs. V Opp - Smallest Halftime Lead SC 3, vs. O Opp - Fewest Points In First H SC 30, vs. C Opp 28, twic Most Points In First H SC 53, vs. V Opp 51, Lips Fewest Points In Second SC 39, twic Opp 25, WC Most Points In Second SC 51, vs. C Opp 46, Tuls Most Points in Overtin SC - Opp - Largest Margin of Victs SC 23, vs. V	2 1 1 1  USF, Dec. 5, 2015  Paral Roberts, Nov. 16  Half Oral Roberts, Nov. 1  Dec, last, WCU, Nov. 27, 201  d Half Dec, last, vs. WCU, Nov. 1  CU, Nov. 30, 2015  Half Oral Roberts, Nov. 1  sa, Nov. 23, 2015  ne	6, 2015 30, 3015 5 5 ov. 30, 201 6, 2015
PJ Dozier Duane Notice Jamall Gregory  Miscellaneous Largest Halftime Lead SC 31, vs. V Opp - Smallest Halftime Leac SC 3, vs. O Opp - Fewest Points In First H SC 30, vs. V Opp 28, twic Most Points In First H SC 53, vs. V Opp 51, Lips Fewest Points In Second SC 39, twic Opp 25, WC Most Points In Second SC 39, twic Opp 46, Tuls Most Points in Overtin SC - Opp 4 Largest Margin of Vict SC 23, vs. V Opp -	2 1 1 1 USF, Dec. 5, 2015 I Iral Roberts, Nov. 16 Half Oral Roberts, Nov. 1 te, last, WCU, Nov. alf USF, Dec. 5, 2015 scomb, Nov. 27, 201 d Half Cral Roberts, Nov. 30, 2015 Half Oral Roberts, Nov. 1 ia, Nov. 23, 2015 ne ory WCU, Nov. 30, 2019	6, 2015 30, 3015 5 5 ov. 30, 201 6, 2015
PJ Dozier Duane Notice Jamall Gregory  Miscellaneous Largest Halftime Lead SC 31, vs. 0 Opp - Smallest Halftime Lead SC 3, vs. O Opp - Fewest Points In First H SC 30, vs. 0 Opp 28, twic Most Points In First H SC 53, vs. 0 Opp 51, Lips Fewest Points In Secon SC 39, twic Opp 25, WC Most Points In Secon SC 39, twic Opp 25, WC Most Points In Secon SC 39, twic Opp 46, Tuls Most Points in Overtin SC - Opp 46 Tuls Largest Margin of Vict SC 23, vs. V Opp - Smallest Margin of Vict SC Opp -	2 1 1 1 USF, Dec. 5, 2015 I Iral Roberts, Nov. 16 Half Oral Roberts, Nov. 1 te, last, WCU, Nov. alf USF, Dec. 5, 2015 scomb, Nov. 27, 201 d Half Cral Roberts, Nov. 30, 2015 Half Oral Roberts, Nov. 1 ia, Nov. 23, 2015 ne ory WCU, Nov. 30, 2019	6, 2015 30, 3015 5 5 ov. 30, 201 6, 2015

3

1

1

1

1

11

12

1

1 Career

6

4

Sindarius Thornwell

Duane Notice

Sindarius Thornwell Michael Carrera

PJ Dozier

Justin McKie

Duane Notice

Marcus Stroman PJ Dozier

## 2015-16 GAME BY GAME COMPARISON

	Date	Result	FG-A	Pct	3FG-A	Pct	FT-A	Pct	O-D-Total	PF	Pts	A	TO	Blk	Stl	Min	Half
Norfolk State %			19-56	.339	11-28	.393	20-23	.870	12-23-35	35	69	12	18	3	7	200	34
South Carolina N	Nov. 14, 2015	W, 84-69	23-59	.390	9-22	.409	29-42	.690	19-27-46	19	84	15	13	4	9	200	40
Oral Roberts			22-51	.431	4-14	.286	18-23	.783	4-24-28	23	66	7	13	5	3	200	30
South Carolina N	Nov. 16, 2015	W, 84-66	29-73	.397	7-21	.333	19-27	.704	19-25-44	22	84	14	6	4	5	200	33
DePaul \$			19-52	.365	3-14	.214	20-31	.645	10-23-33	27	61	9	15	2	4	200	28
South Carolina N	Nov. 20, 2015	W, 76-61	24-60	.400	5-13	.385	23-34	.676	16-27-43	27	76	11	12	4	5	200	37
Hofstra \$			28-55	.509	17-34	.500	11-17	.647	6-17-23	21	84	16	14	2	2	200	39
South Carolina N	Nov. 22, 2015	W, 94-84	37-68	.544	5-9	.5565	15-23	.652	18-23-41	18	94	16	9	5	4	200	46
Tulsa \$			24-54	.444	5-16	.313	22-31	.710	8-23-31	25	75	9	15	0	4	200	29
South Carolina N	Nov. 23, 2015	W, 83-75	27-54	.500	7-14	.500	22-28	.786	6-28-34	25	83	12	13	2	7	200	38
Lipscomb			27-68	.397	13-35	.371	9-14	.643	10-19-29	24	76	18	18	3	8	200	51
South Carolina N	Nov. 27, 2015	W, 92-76	34-66	.515	5-19	.263	19-27	.704	12-31-43	19	92	24	17	7	12	200	40
Western Carolina			19-67	.284	11-32	.344	4-4	1.000	12-24-36	17	53	13	20	3	10	200	28
South Carolina N	Nov. 30, 2015	W, 76-53	26-63	.413	8-18	.444	16-25	.640	17-34-51	12	76	14	19	7	10	200	37
USF			24-68	.353	2-15	.133	13-22	.591	20-26-46	20	63	9	19	6	8	200	22
South Carolina D	Dec. 5, 2015	W, 81-63	29-61	.475	7-21	.333	16-25	.640	6-26-32	15	81	14	12	6	12	200	53



# SOUTH CAROLINA GAMECOCKS OVERALL: 8-0; SEC: 0-0; HOME: 5-0; AWAY: 0-0; NEUTRAL: 3-0

11/14/15 % Norfolk S 11/16/15 Oral Rob 11/20/15 vs. DePau	State % W	84-69 84-66	( )	Thornwell/Notice (14	í) Silva (9)	Dozier/Notice (3)	Silva (2)	Thornwell/Dozier (3)	10 622 (maid)
	berts W	84-66				(5)	511. tt (2)	momwen/Doziei (3)	10,623 (paid)
11/20/15 vs DePau			2-0 (0-0)	Chatkevicius (27)	Kacinas (13)	Thornwell (7)	Dozier (2)	Notice (2)	9,640 (paid)
11/20/19 vs. Derad	ul\$ W	76-61	3-0 (0-0)	Kacinas (23)	Thornwell (10)	Carrera (4)	Kacinas (2)	Dozier/Thornwell (2)	1,601
11/22/15 vs. Hofstr	ra\$ W	94-84	4-0 (0-0)	Kacinas (18)	Thornwell/Dozier (9)	Thornwell (6)	Chatkevicius (3)	4 with 1	1,715
11/23/15 vs. Tulsa \$	\$ W	83-75	5-0 (0-0)	Chatkevicius (17)	Carrera (9)	Dozier (4)	2 with 1	Thornwell (5)	2,002
11/27/15 Lipscomb	b W	92-76	6-0 (0-0)	Chatkevicius (17)	Silva (7)	Thornwell (6)	Silva (2)	Carrera/Notice (3)	8,793 (paid)
11/30/15 Western 0	Carolina W	76-53	7-0 (0-0)	Kacinas (20)	Kacinas/Silva (11)	McKie (4)	Silva (2)	Stroman (4)	8,957 (paid)
12/5/15 USF	W	81-63	8-0 (0-0)	Carrera (19)	Carrera (7)	Stroman (3)	Silva (3)	Dozier (4)	10.721 (paid)

% - Paradise Jam (Columbia, S.C.) | \$ - Paradise Jam (St. Thomas, USVI)

## **2015-16 GAME-BY-GAME STARTING LINEUPS**

OPPONENT, RESULT	GUARD	GUARD	<b>FORWARD</b>	<b>FORWARD</b>	FORWARD
Norfolk State, W	Dozier	Thornwell	Carrera	Kacinas	Chatkevicius
Oral Roberts, W	Dozier	Thornwell	Carrera	Kacinas	Chatkevicius
DePaul, W	Dozier	Thornwell	Carrera	Kacinas	Chatkevicius
Hofstra, W	Dozier	Thornwell	Carrera	Kacinas	Chatkevicius
Tulsa, W	Dozier	Thornwell	Carrera	Kacinas	Chatkevicius
Lipscomb, W	Dozier	Thornwell	Carrera	Kacinas	Chatkevicius
Western Carolina, W	Dozier	Thornwell	Carrera	Kacinas	Chatkevicius
USF, W	Dozier	Thornwell	Carrera	Kacinas	Chatkevicius

#### EXHIB. - CAROLINA 71, ALLEN 43 NOV. 8, 2015/COLONIAL LIFE ARENA

**COLUMBIA, S.C.** - The South Carolina men's basketball team held its lone exhibition game of the 2015-16 season on Sunday at Colonial Life Arena, posting a 71-43 win over Allen University. The Gamecocks jumped out to an early 17-4 lead thanks to a strong defensive effort, which held Allen scoreless for the first 5:59 of the contest. The Gamecocks held a 36-21 advantage at the break, stretching the lead to 20 in the second half on their way to the win.

At halftime of the contest, both teams remained on the court and the nine victims of the Emanuel AME Church shooting and their families were honored in a ceremony at mid-court. Nine people were killed during a Bible study session at the Emanuel AME Church in Charleston on June 17, 2015.

Carolina jumped on the Yellow Jackets early, scoring the game's first 12 points capped off by an Eric Cobb layup. Allen, however, wouldn't go away, and a 3-pointer by Latroy Strong cut the lead to 27-19 with 6:03 to go in the half. The Gamecocks would regroup and close the half on a 9-2 run, holding Allen scoreless for the final 3:54 to establish their lead at the break.

A four-point play by junior guard Sindarius Thornwell early in the second half pushed the lead to 20 and the Gamecocks never looked back. South Carolina forced 21 Allen turnovers and held the Yellow Jackets to 27.1 percent from the floor. Carolina also dominated the boards 69-28, with three Gamecocks pulling down double-figure rebounds, led by Cobb's 14.

Thornwell led all scorers with 17 points on 6-of-9 shooting, including 3-of-6 from 3-point range, while senior forward Laimonas Chatkevicius notched a double-double with 12 points and 13 rebounds. Cobb added eight points and Marcus Stroman dished out five assists to lead the team.

#### **EXHIBITION**

Official Basketball Box Score -- Game Totals -- Final Statistics Allen University vs South Carolina 11/8/15 4 p.m. ET at Columbia, S.C. (Colonial Life Arena)

#### Allen University 43 ● 2-2

		Total	3-Ptr		Rel	oour	ıds į							
**	Player	FG-FGA	FG-FGA	FT-FTA	Off	Def	Tot	PF	TP	Α	TO	Blk	Stl	Min
01	MARSHALL, Donald f	2-11	2-10	1-4	0	5	5	1	7	0	2	4	1	36
03	WADE, Sherod f	1-7	0-2	0-3	1	5	6	4	2	1	5	0	2	31
24	MCCORD, Derrick f	1-7	0-1	0-4	3	1	4	1	2	0	3	1	0	21
12	DIX, Markez c	1-3	0-0	0-0	2	1	3	4	2	0	2	1	2	20
04	JONES, Mark g	0-1	0-0	0-0	0	2	2	2	0	3	3	0	1	19
10	HARRIS, Avery	1-5	0-2	0-0	0	0	0	2	2	1	1	0	0	10
11	MAN, See	0-2	0-2	0-0	0	0	0	0	0	1	0	0	0	2
13	FITZGERALD, Seth	0-5	0-3	0-0	0	0	0	0	0	2	0	0	0	9
14	JOHNSON, Emaray	2-4	1-3	1-2	0	0	0	0	6	0	3	0	1	15
15	SMITH, Sean	2-6	0-1	0-1	0	1	1	0	4	2	0	0	2	16
20	WILSON, Richard	1-1	0-0	0-0	0	0	0	0	2	0	1	0	1	2
22	DRUMMER, Ivory	3-4	3-3	0-2	1	1	2	1	9	0	1	0	0	11
23	STRONG, Latroy	2-3	2-2	1-2	0	1	1	1	7	0	0	0	0	7
34	DOBY, Anferenee	0-0	0-0	0-0	0	0	0	0	0	0	0	0	0	1
	Team				3	1	4							
	Totals	16-59	8-29	3-18	10	18	28	16	43	10	21	6	10	200
FG	% 1st Half: 7-28 25.0% 2nd	half: 9	-31 29.0	1% Gan	ne: 1	6-59	27	.1%						Deadhall

#### FT % 1st Half: 2-8 25.0% 2nd half: 1-10 10.0% Game: 8-29 27.6%

#### South Carolina 71 • 0-0

			Total	3-Ptr		Rel	oour	ıds .							
**	Player		FG-FGA	FG-FGA	FT-FTA	Off	Def	Tot	PF	TP	Α	TO	Blk	Stl	Min
14	CHATKEVICIUS, L.	f	6-9	0-1	0-3	5	8	13	3	12	0	0	2	2	21
24	CARRERA, Michael	f	2-4	1-1	0-0	2	1	3	5	5	0	2	0	2	8
30	SILVA, Chris	f	1-5	0-0	5-6	5	5	10	4	7	0	3	1	0	16
00		g	6-9	3-6	2-4	1	2	3	0	17	1	2	1	1	17
10	NOTICE, Duane	g	1-8	1-7	0-0	2	2	4	0	3	2	1	0	0	22
01	STROMAN, Marcus		0-2	0-1	0-0	0	0	0	0	0	5	2	0	3	21
02	DOBY, Raymond		0-3	0-0	0-0	0	1	1	0	0	0	1	0	1	13
04	GREGORY, Jamall		0-2	0-1	0-0	0	1	1	0	0	3	0	0	1	12
05	BLANTON, TeMarcus		3-6	1-3	0-0	2	1	3	0	7	0	2	0	0	6
15	DOZIER, PJ		3-13	1-4	0-0	3	4	7	2	7	4	6	0	2	20
20	MCKIE, Justin		1-4	1-3	0-0	0	0	0	1	3	3	1	1	0	13
21	RAGIN, John		0-1	0-1	0-0	1	1	2	0	0	0	1	0	0	4
23	COBB, Eric		4-9	0-0	0-0	4	10	14	3	8	0	3	1	0	23
31	HOLLIMAN, Jarrell		1-1	0-0	0-0	1	0	1	0	2	0	1	0	1	4
	Team					4	3	7				1			
	Totals		28-76	8-28	7-13	30	39	69	18	71	18	26	6	13	200
-	O 1-11-16 14 35 40 00 3			41 24 1	n				001						

FG % List Half: 14-35 40.0% 2nd half: 14-41 34.1% Game: 28-76 36.8% Dead 376% List Half: 4-15 26.7% 2nd half: 4-13 30.8% Game: 8-28 28.6% Rebox FT % List Half: 4-6 66.7% 2nd half: 3-7 42.9% Game: 7-13 53.8% 33:

Officials: John Hampton, Ted Valentine, JB Derosa 'echnical fouls: Allen University-None. South Carolina-None titendance: 4051

Score by periods	1st	2nd	Total
Allen University	21	22	43
South Carolina	36	35	71

Last FG - AU 2nd-00:02, SC 2nd-01:33. Largest lead - AU None, SC by 34 2nd-01:55. AU led for 00:00. SC led for 38:40. Game was tied for 01:06.

#### GAME 1 - CAROLINA 84, NORFOLK STATE 69 NOV. 14, 2015/COLONIAL LIFE ARENA

COLUMBIA, S.C. - The South Carolina men's basketball team grinded out a win in the opener to the 2015-16 season Saturday night, taking an 84-69 win over Norfolk State. It was the first game of the U.S. Virgin Islands Paradise Jam tournament, which will continue for Carolina in the Virgin Islands on Nov. 20 against DePaul. Four players scored in double figures for the Garnet and Black, with Sindarius Thornwell and Duane Notice leading the way with 14 points apiece.

Both teams started slow from the field, missing the first eight shots combined before PJ Dozier broke the seal with a mid-range jumper in the paint. Carolina would hit its next three shots and carried a 9-2 lead into the first media rimeout.

Duane Notice came in off the bench and helped to extend the early advantage, connecting on his first three attempts from 3-point range with a four-point play mixed in for good measure. His third 3 made would bring the lead up to 16-4, as the junior tallied 12 points in his first six minutes on the court.

For as fast of a start the offense got off to, Carolina's patented tough defense was just as good early in the game. Norfolk State would not score for the first four minutes of action, and shot just 27 percent from the field over the first ten minutes.

The Spartans were able to narrow the deficit down the stretch thanks in part to a Gamecock field goal drought, but not enough to keep the home side from taking a 40-34 lead into the halftime break.

The Gamecocks were able to hold the lead despite just three made field goals in the final 11 minutes of the half. Free throws would carry Carolina through the lull, with the team hitting 16 from the charity stripe. Norfolk was able to chip away thanks to a late burst from 3; of the team's final five field goals made, four came from 3-point range.

The offense picked up out of the break to put Carolina back up by double digits, with Dozier and Sindarius Thornwell hitting 3s on back-to-back possessions. The Gamecocks hit 5-of-6 field goals through the opening four minutes of the second half to extend the lead to 52-41. Norfolk State would find equal success shooting the ball, however, and kept within striking distance with a 4-for-4 start on field goals.

A switch to zone by the Spartans, mixed with a full-court press, slowed the overall pace of the game down considerably, but a fast-break alley-oop from Dozier to Chris Silva woke up the crowd at Colonial Life Arena. Norfolk State continued to rely on the deep ball to cut into its deficit, making four 3s in its first eight field goals overall in the first ten minutes of the half; the fourth to make it a 61-56 game in Carolina's favor.

Carolina held the Sparrans at an arm's length for much of the half, but were able to use a 7-0 run starting at the eight-minute mark to provide the cushion it would need to cruise to the win. The visitors, plagued by foul troubles all night, were particularly stung by the loss of guard Jeff Short, who averaged 19 points per game last season but fouled out with five minutes to play. In his absence, the visitors made just two of their final 12 attempts from the field as Carolina pulled away down the stretch.

#### **GAME 1**



Official Basketball Box Score – Game Totals – Final Statistics Norfolk State vs South Carolina 11/14/15 7 p.m. ET at Columbia, S.C. (Colonial Life Arena)

#### Norfolk State 69 • 0-1

		Total	3-Ptr		Rel	oour	nds							
**	Player	FG-FGA	FG-FGA	FT-FTA	Off	Def	Tot	PF	TP	Α	TO	Blk	Stl	Min
10	SHORT,Jeff f	4-11	3-6	5-5	0	3	3	5	16	2	3	0	0	32
45	BUTLER, Jordan f	2-4	0-0	0-1	2	3	5	4	4	2	1	1	1	24
01	BUNGEI, Preston	1-3	0-1	1-1	3	1	4	4	3	0	1	1	1	17
02	ROBINSON, Zaynah	2-11	2-6	2-2	0	5	5	3	8	5	0	0	2	35
04	TAYLOR, D'Shon	0-3	0-2	2-2	0	3	3	5	2	1	3	0	0	15
00	KELLEY,Brian	0-1	0-0	0-0	1	2	3	1	0	0	3	1	1	6
03	WADE,Jonathan	3-5	1-2	3-4	1	1	2	5	10	1	1	0	0	19
15	BANNER, Devonte	0-0	0-0	0-0	0	0	0	0	0	0	0	0	0	1
20	OLIVER,Charles	7-13	5-10	2-2	0	2	2	4	21	1	2	0	0	30
22	LONG,Alex	0-5	0-1	5-6	2	3	5	4	5	0	3	0	2	21
	Team				3	0	3				1			
	Totals	19-56	11-28	20-23	12	23	35	35	69	12	18	3	7	200

FG % 1st Half: 9-28 32.1% 2nd half: 10-28 35.7% Game: 19-56 33.9% Deadbal 3FG % 1st Half: 5-13 38.5% 2nd half: 6-15 40.0% Game: 11-28 39.3% Rebound FF % 1st Half: 11-11 11.00.2 30-30% Same: 30-22 87.0% 1

#### South Carolina 84 • 1-0

			Total	3-Ptr		. Re	bour	ids .							
	Player		FG-FGA	FG-FGA	FT-FTA	Off	Def	Tot	PF	TP	Α	TO	Blk	Stl	Min
14	CHATKEVICIUS, L.	f	5-8	0-1	3-3	3	1	4	2	13	1	0	1	0	21
24	CARRERA, Michael	f	1-8	1-4	1-2	1	5	6	1	4	1	2	1	1	26
25	KACINAS, Mindaugas	f	2-7	1-3	3-4	3	1	4	2	8	2	1	0	0	28
00	THORNWELL, Sindarius	g	3-9	1-3	7-9	0	4	4	2	14	2	3	0	3	31
15	DOZIER, PJ	g	3-7	1-2	0-2	1	3	4	3	7	3	1	0	3	21
01	STROMAN, Marcus		1-1	1-1	2-4	1	2	3	0	5	2	2	0	0	17
05	BLANTON, TeMarcus		0-0	0-0	0-0	0	0	0	1	0	1	0	0	0	1
10	NOTICE, Duane		4-11	3-6	3-3	1	2	3	3	14	3	0	0	0	20
20	MCKIE, Justin		1-2	1-2	2-2	0	1	1	0	5	0	0	0	0	3
23	COBB, Eric		1-1	0-0	0-1	0	1	1	2	2	0	1	0	1	8
30	SILVA, Chris		2-5	0-0	8-12	5	4	9	3	12	0	3	2	1	24
	Team					4	3	7							
	Totals	Ī	23-59	9-22	29-42	19	27	46	19	84	15	13	4	9	200

FG % 1st half: 10-29 34.5% 2nd half: 13-30 43.3% Game: 23-59 39.0% Deadbi 3FG % 1st half: 4-11 36-4% 2nd half: 5-11 45.5% Game: 9-22 40.9% Reboun FT % 1st half: 16-20 8.00% 2nd half: 13-22 59.1% Game: 29-42 69.0% 7

Officials: Olandis Poole, Joe Lindsay, Bart Lennox Technical fouls: Norfolk State-None. South Carolina-None Attendance: 10623

Score by periods	1st	2nd	Total
Norfolk State	34	35	69
South Carolina	40	44	84

Last FG - NSUM 2nd-02:05, SC 2nd-00:39. Largest lead - NSUM None, SC by 16 2nd-02:20. NSUM led for 00:00. SC led for 37:37. Game was tied for 02:23.

## | In Off 2nd Fast | Paint T/O Chance Break Bench | NSUM 14 13 13 4 36 | SC 24 19 21 10 38 |

Score tied - 0 times. Lead changed - 0 times

#### GAME 2 - CAROLINA 84, ORAL ROBERTS66 NOV. 16, 2015/COLONIAL LIFE ARENA

COLUMBIA, S.C. - Headed up by a career night from senior Laimonas Chatkevicius, the South Carolina men's basketball team battered and bruised its way to an 84-66 win over Oral Roberts (1-1) Monday night. Four Gamecocks would score in double figures as the team went inside early and often to take down the Golden Eagles and move to 2-0 this season.

A thorough crashing of the boards would make the difference for the Gamecocks early, as both teams struggled from the field. The home side would gain 10 of their first 14 points on second-chance opportunities through the first 10 minutes of the game and would take a modest lead.

The opposing defenses would continue to be the star attraction of the half, with the Gamecocks' physical man-to-man countered by Oral Roberts' sagging zone. The Eagles went through almost four minutes between its first and second field goals of the game, and over five minutes between the third and fourth field goals made. Carolina would have to wait 13 minutes before being able to keep the ORU zone honest with a 3-pointer, Duane Notice broke through with a make with 7:11 to play.

Oral Roberts scored on seven straight possessions to break out of the slow start and took a 28-21 lead into the final four minutes of the opening half. South Carolina would counter with a run of its own, using 3s from Duane Notice and Sindarius Thornwell to start a 12-2 run over the final three minutes of play. Carolina carried a 33-30 lead into halftime.

Both sides would come out of the break with a revised scheme on offense, and it paid off. The two would make 8-of-14 shots in the first four minutes. Behind their senior guard Obi Emegano, the Eagles would tie the game up at 38-all, but Carolina reeled off a 19-4 run over the next five minutes to take a firm grip on the lead, 57-42.

The game-defining run was fueled by an inside-outside scoring combination of Chatkevicius and Notice; the two scored 15 of the team's first 24 points of the second half. Notice continued to excel in the sixth man role, scoring 18 points for the game, and Chatkevicius was just as effective, albeit from shorter range. The senior forward went for a career-high 27 points for the night, 19 in the final 20 minutes.

The Eagles were unable to recover from the run, due in large part to not being able to find varied options on offense. Emegano would ultimately account for 31 points — the next-highest scorer for the visitors chipped in just 12 and no other player had more than six. An eight-minute scoring drought for him mid-way through the period would be a factor in Carolina's big run.

The Gamecocks would see the lead grow to 19, 67-48, and held a double-digit advantage for the remainder of the game. The interior depth of the Garnet and Black would be too much to bear for Oral Roberts, with Chatkevicius, Mindaugas Kacinas Michael Carrera and Eric Cobb pouring in 33 second-half points in the post.

#### **GAME 2**



Official Basketball Box Score – Game Totals – Final Statistics
Oral Roberts vs South Carolina
11/16/15 7:30 p.m. ET at Columbia, S.C. (Colonial Life Arena)

#### Oral Roberts 66 • 1-1

U	ai Konei (2 00 • 1-1														
			Total	3-Ptr		Re	bour	ıds							
**	Player		FG-FGA	FG-FGA	FT-FTA	Off	Def	Tot	PF	TP	Α	TO	Blk	Stl	Min
05	Brandon Conley	f	2-3	0-0	0-0	0	1	1	5	4	0	1	0	0	10
44	Albert Owens	С	5-8	0-0	2-4	2	4	6	4	12	0	1	4	0	32
02	Aaron Anderson	g	2-3	0-0	2-3	0	1	1	5	6	6	1	0	1	22
10	Jalen Bradley	g	2-7	1-4	0-0	0	2	2	0	5	0	2	0	1	36
15	Obi Emegano	g	9-21	3-6	10-10	1	3	4	3	31	1	2	0	0	38
00	Aaron Young		0-1	0-0	0-0	0	1	1	0	0	0	1	0	0	6
01	DaQuan Jeffries		1-4	0-1	2-2	0	8	8	4	4	0	1	1	0	29
03	Kris Martin		0-3	0-3	0-1	0	2	2	0	0	0	2	0	1	9
11	Chris Crawford		1-1	0-0	0-0	0	0	0	1	2	0	1	0	0	10
20	Tre Vance		0-0	0-0	2-3	0	0	0	0	2	0	0	0	0	8
	Team					1	2	3	1			1			
	Totals		22-51	4-14	18-23	4	24	28	23	66	7	13	5	3	200

FG % 1st Half: 9-20 45.0% 2nd half: 13-31 41.9% Game: 22-51 43.1% Deadbal 9FG % 1st Half: 0-2 0.0% 2nd half: 41-2 33.3% Game: 41-4 28.6% Rebound FT % 1st Half: 12-13 92.3% 2nd half: 61-0 60.0% Game: 13-23 78.3% 3.4

#### South Carolina 84 • 2-0

			IULdi	3-PU		Rei	Jour	ius ,							
**	Player		FG-FGA	FG-FGA	FT-FTA	Off	Def	Tot	PF	TP	Α	TO	Blk	Stl	Min
14	CHATKEVICIUS, L.	f	9-14	2-3	7-11	4	2	6	3	27	0	0	1	1	25
24	CARRERA, Michael	f	3-5	0-0	2-2	2	4	6	3	8	2	0	0	1	15
25	KACINAS, Mindaugas	f	4-10	0-2	4-4	6	7	13	2	12	2	2	1	0	33
00	THORNWELL, Sindarius	g	3-15	1-4	4-6	1	2	3	1	11	7	0	0	0	32
15	DOZIER, PJ	g	0-3	0-1	0-0	0	2	2	2	0	2	1	2	1	12
01	STROMAN, Marcus		0-3	0-1	0-0	1	0	1	1	0	1	0	0	0	22
02	DOBY, Raymond		0-0	0-0	0-0	0	0	0	1	0	0	0	0	0	1
04	GREGORY, Jamall		0-0	0-0	0-0	0	1	1	0	0	0	0	0	0	1
05	BLANTON, TeMarcus		0-0	0-0	0-0	0	0	0	1	0	0	0	0	0	1
10	NOTICE, Duane		6-12	4-7	2-2	1	3	4	1	18	0	1	0	2	27
20	MCKIE, Justin		0-6	0-3	0-0	1	1	2	2	0	0	0	0	0	12
23	COBB, Eric		3-3	0-0	0-0	2	1	3	1	6	0	1	0	0	12
30	SILVA, Chris		1-2	0-0	0-2	1	2	3	4	2	0	0	0	0	6
31	HOLLIMAN, Jarrell		0-0	0-0	0-0	0	0	0	0	0	0	0	0	0	1
_	Team					0	0	0				1			
	Totals		29-73	7-21	19-27	19	25	44	22	84	14	6	4	5	200

FG % 1st Half: 11-35 31.4% 2nd half: 18-38 47.4% Game: 29-73 39.7% 3FG % 1st Half: 3-11 27.3% 2nd half: 4-10 40.0% Game: 7-21 33.3%

Officials: Pat Adams, Ron Groover, Jeffrey Clark Technical fouls: Oral Roberts-TEAM. South Carolina-None. Attendance: 9640

Score by periods	1st	2nd	Total
Oral Roberts	30	36	66
South Carolina	33	51	84

Last FG - ORU 2nd-02:09, SC 2nd-00:27. Largest lead - ORU by 7 1st-03:36, SC by 19 2nd-07:34. ORU led for 07:46. SC led for 27:56. Game was tied for 04:16.

Score tied - 7 times.

#### GAME 3 - CAROLINA 76, DEPAUL 61 NOV. 20, 2015/ST. THOMAS, USVI

ST THOMAS, USVI - Behind a career high 23 points from senior forward Mindaugas Kacinas, the South Carolina men's basketball team (3-0) posted a 76-61 victory over DePaul (1-2) in the opening round of the U.S. Virgin Islands Paradise Jam in St. Thomas on Friday night. Kacinas posted his first-career 20-point outing, behind a 10-of-15 effort from the free throw line and a 6-of-13 mark from the floor. The Gamecocks played solid defensively against the Blue Demons, holding DePaul to 36.5 percent from the floor, including 21.4 percent from 3-point range.

South Carolina jumped out to a 9-3 lead on a lay-in from junior guard Sindarius Thornwell and pushed the advantage to 16-9 on a two-handed dunk from classmate Duane Notice. Both teams struggled from the free throw line early, but De-Paul clawed back and tied the contest at 16 on a made 3-point bucket and a pair of jumpers in the lane from Rashaun Stimmage.

Kacinas carried the Gamecocks to halftime, scoring seven of the final 17 points, including five from the free throw line. Thornwell added four points during the final stretch and Notice beat the buzzer with a 3 from the corner to give Carolina a nine-point lead at the break, 37-28.

An off-balance tip-in and make from the foul line for Kacinas with 14:32 remaining in the contest saw the Gamecock lead grow to 15 at 49-37. The Blue Demons continued to chip away at the Carolina advantage, however, and pulled to within five on a pair of free throws from Myke Henry at the eight-minute mark.

Thornwell connected on a pair of makes from the line and senior forward Laimonas Chatkevicius and freshman guard PJ Dozier connected on consecutive lay-ups to push the Gamecock lead back to 14 with 6:22 remaining. The Blue Demons would not get closer than 13 the rest of the way, and the Gamecocks secured the 76-61 win.

#### **GAME 3**



Official Basketball Box Score - Game Totals -- Final Statistics **DePaul vs South Carolina** 11/20/15 7:10 p.m.AST at St. Thomas, U.S. Virgin Islands

#### DePaul 61 • 1-2

			IULAI	3-ru		. NEI	Juui	ius .							
**	Player		FG-FGA	FG-FGA	FT-FTA	Off	Def	Tot	PF	TP	Α	TO	Blk	Stl	Min
03	STIMAGE, Rashaun	f	2-4	0-0	0-0	0	1	1	4	4	0	0	1	0	15
04	HENRY, Myke	f	2-6	0-1	2-2	3	2	5	4	6	0	4	1	1	20
02	HAMILTON IV, Tommy	С	1-6	0-2	1-4	1	5	6	0	3	0	2	0	0	23
05	GARRETT, Billy	g	2-6	0-2	7-7	0	2	2	3	11	4	2	0	0	29
11	CAIN, Eli	g	2-10	0-1	1-2	3	3		2	5	1	1	0	0	17
00	CURRINGTON, RJ		1-1	0-0	0-1	0	0	0	2	2	0	0	0	0	3
01	WOOD, Darrick		5-11	1-4	3-4	0	2	2	4	14	0	1	0	2	25
10	MOLINARI, David		0-0	0-0	0-0	0	0	0	0	0	0	0	0	0	1
12	PHILLIPS, Develle		0-0	0-0	0-2	0	0	0	0	0	0	0	0	0	2
13	DOLINS, Cory		0-0	0-0	0-0	0	0	0	0	0	0	0	0	0	1
15	SIMPSON, Aaron		2-6	2-4	0-0	1	2	3	1	6	4	2	0	0	24
23	GAZI, Erten		1-1	0-0	2-2	0	1	1	1	4	0	2	0	0	9
25	BARRY, Oumar		0-0	0-0	0-0	0	0	0	0	0	0	0	0	0	2
30	RYCKBOSCH, Peter		1-1	0-0	3-5	2	2	4	2	5	0	1	0	1	20
33	HANEL, Joe		0-0	0-0	1-2	0	0	0	4	1	0	0	0	0	9
	Team					0	3	3							
	Totals		19-52	3-14	20-31	10	23	33	27	61	9	15	2	4	200
3F0	6 % 1st Half: 9-23 39.1% 6 % 1st Half: 2-9 22.2% 6 % 1st Half: 8-12 66.7%	2n	i half: 10 i half: 1 i half: 12	-5 20.0	1% Gar	ne: 1 ne: 2	3-14	21	.5% .4% .5%						Deadball ebounds 7,3

#### South Carolina 76 • 3-0

			Total	3-Ptr		Rel	oour	ds							
**	Player		FG-FGA	FG-FGA	FT-FTA	Off	Def	Tot	PF	TP	Α	TO	Blk	Stl	Min
14	CHATKEVICIUS, L.	f	3-11	0-1	1-2	3	2	5	3	7	0	1	1	0	23
24	CARRERA, Michael	f	2-3	1-1	2-2	2	5	7	3	7	4	1	0	0	27
25	KACINAS, Mindaugas	f	6-13	1-5	10-15	4	1	5	2	23	1	1	2	0	33
00	THORNWELL, Sindarius	g	4-10	0-1	2-3	3	7	10	3	10	3	3	0	2	31
15	DOZIER, PJ	g	3-6	0-0	1-2	1	1	2	2	7	0	2	0	2	14
01	STROMAN, Marcus		2-6	1-3	2-2	0	3	3	2	7	0	1	0	0	18
02	DOBY, Raymond		0-0	0-0	0-0	0	0	0	3	0	0	1	0	0	1
04	GREGORY, Jamall		0-0	0-0	0-0	0	0	0	0	0	0	0	0	0	1
10	NOTICE, Duane		3-8	2-2	3-4	1	1	2	2	11	3	1	0	1	23
20	MCKIE, Justin		0-0	0-0	0-0	0	1	1	0	0	0	0	0	0	8
23	COBB, Eric		0-0	0-0	0-0	0	3	3	3	0	0	0	0	0	11
30	SILVA, Chris		1-3	0-0	2-4	0	2	2	4	4	0	1	1	0	10
_	Team					2	1	3							
	Totals		24-60	5-13	23-34	16	27	43	27	76	11	12	4	5	200

FG % 1st Half: 12-28 42.9% 2nd half: 12-32 37.5% Game: 24-60 40.0% De 3RG % 1st Half: 3-7 42.9% 2nd half: 2-6 33.3% Game: 5-13 38.5% Reb FT % 1st Half: 10-17 58.9% Znd half: 13-17 75.5% Game: 23-34 67.6%

Officials: Les Jones, Nathan Farrell, Justin Porterfield Technical fouls: DePaul-None. South Carolina-None.

2015 Paradise Jam Men's Basketball, Presented by Basketball Traveler

Score by periods	1st	2nd	Total
DePaul	28	33	61
South Carolina	37	39	76

Last FG - DPU 2nd-00:44, SC 2nd-04:07. Largest lead - DPU None, SC by 16 2nd-11:19. DPU led for 00:00. SC led for 38:50. Game was tied for 01:10.

#### GAME 4 - CAROLINA 94, HOFSTRA 84 NOV. 22, 2015/ST. THOMAS, USVI

ST THOMAS, USVI - The South Carolina men's basketball team found itself in a shootout Sunday night, taking on a veteran Hofstra team in the semifinal of the Paradise Jam. The Pride came in fresh off an upset of Florida State and gave the Gamecocks all they could handle, but a season-best performance from the Garnet and Black offense would be too much to account for in a 94-84 win. Carolina (4-0) would see all five of its starters score 12 points or more, and the interior offense was a strone point all night lone.

interior offense was a strong point all night long.

Despite the 10:30 p.m. local time tip, the offenses would be wide-awake early on. The Gamecocks enjoyed a 6-of-10 start overall from the field, but The Pride (3-1) countered with four 3s in the first five minutes to take a 14-13 lead into the first media timeout. A 13-2 run for Carolina in the ensuing four minutes of action would open the game up to 26-16. Facing a size disadvantage, Hofstra would settle for 3s but would not be able to maintain its hot start. A four-minute scoring drought starting from the 14:27 mark would help dig the early hole.

Hofstra would not go quietly, rediscovering its range to hang in down the stretch in the first half. Guard Juan'ya Green connected on five of his first six 3-point attempts and accounted for 19 of the team's first 32 points through the first 15 minutes of action. His fifth 3 brought the Gamecock lead down to six, 38-32. The lead would get all the way down to two, 41-39, but the Gamecocks scored the final five points of the half to take the 46-39 advantage into the break.

Mindaugas Kacinas would stay keyed in offensively, scoring 14 points in the first half to lead Carolina. Green would finish with 22 points for Hofstra. The Pride bombed in 18 3-point attempts in the first 20 minutes, hitting on eight. That long-distance commitment would hurt them inside, as the Gamecocks enjoyed a plus-10 rebounding margin and a 20-6 advantage in points in the paint.

During the halftime break, the lights in the UVI Sports & Fitness Center would malfunction due to a power surge, but the referees determined enough light was on the court to resume the game. Neither team would seem to mind, connecting on three shots apiece in the first three minutes of action. A pair of 3s from Ameen Tanksley would keep the first-half narrative alive for Hofstra, who attempted just five two-point field goals in the first eight minutes of the second half.

Hofstra would hit its sixth 3 of the first nine minutes of action to take just its second lead of the game at 65-64. The Pride would start 6-of-9, but a Duane Notice 3 would give Carolina the lead back. Despite the shower of 3s, Carolina weathered the storm with an efficient offense that saw contributions from all over the lineup. PJ Dozier would have his best game yet as a Gamecock, scoring seven of his season-best 12 points in the second half, including a perfect 3-3 from the field in the half. The freshman added nine rebounds as well.

A 3 from Brian Bernardi cut Carolina's lead to 74-72 with seven minutes to play, but a 3 from Dozier and back-to-back scoring possessions from Chris Silva would help the Gamecocks extend back out to an 83-72 lead. It would ultimately be a 12-0 run for Carolina, as Hofstra would go 4:22 without a point to see its upset attempt wilt down the stretch. The Pride would kick up the pressure in the final two minutes of regulation, but a pair of dunks from Michael Carrera out of press-breaks would keep the game well out of reach.

#### **GAME 4**



Official Basketball Box Score -- Game Totals -- Final Statistics

Hofstra vs South Carolina

11/22/15 10:30p.m.AST at St. Thomas, U.S. Virigin Islands

#### Hofstra 84 • 3-1

			lotai	3-Ptr		. Ke	oour	Ias .							
**	Player		FG-FGA	FG-FGA	FT-FTA	Off	Def	Tot	PF	TP	Α	TO	Blk	Stl	Min
02	TANKSLEY, Ameen	f	7-13	4-7	0-2	0	3	3	3	18	3	1	1	0	32
11	GUSTYS, Rokas	f	0-1	0-0	2-4	2	4	6	3	2	0	0	0	0	25
12	KOON, Denton	f	3-7	1-2	0-0	1	2	3	4	7	4	1	0	0	23
01	GREEN, Juan'ya	g	7-15	6-13	8-10	0	2	2	3	28	7	5	0	0	39
14	BERNARDI, Brian	g	5-7	4-6	0-0	0	2	2	0	14	1	2	0	0	35
00	NICHOLS, Malik		1-5	1-3	0-0	0	1	1	5	3	0	2	0	1	22
03	WRIGHT-FOREMAN, J.		2-3	0-1	0-0	0	2	2	1	4	0	0	1	0	9
04	BUIE, Desure		3-4	1-2	1-1	0	0	0	2	8	1	3	0	1	13
44	WALKER, Andre		0-0	0-0	0-0	0	0	0	0	0	0	0	0	0	2
	Team					3	1	4							
	Totals		28-55	17-34	11-17	6	17	23	21	84	16	14	2	2	200

FG % 1st Half: 13-30 43.3% 2nd half: 15-25 60.0% Game: 28-55 50.9% Deads 3FG % 1st Half: 8-18 44.4% 2nd half: 9-16 56.3% Game: 17-34 50.0% Rébour Ff % 1st Half: 5-10 50.0% 2nd half: 6-7 87.7% Game: 11-76 47.7% 2.1

Total 3-Ptr

#### South Carolina 94 • 4-0

			I Ocui	310		100	Doui	ius .							
**	Player		FG-FGA	FG-FGA	FT-FTA	Off	Def	Tot	PF	TP	Α	TO	Blk	Stl	Min
14	CHATKEVICIUS, L.	f	8-14	0-0	1-3	3	2	5	1	17	1	0	3	1	28
24	CARRERA, Michael	f	7-11	2-2	1-2	1	3	4	3	17	1	1	2	0	27
25	KACINAS, Mindaugas	f	9-10	0-1	0-1	2	3	5	3	18	1	2	0	1	31
00	THORNWELL, Sindarius	g	4-8	0-2	6-8	1	8	9	1	14	6	0	0	0	33
15	DOZIER, PJ	g	5-10	2-2	0-1	4	5	9	3	12	2	3	0	0	26
01	STROMAN, Marcus		0-1	0-0	0-0	1	0	1	4	0	2	0	0	1	15
10	NOTICE, Duane		2-7	1-2	2-2	1	0	1	0	7	3	0	0	1	25
23	COBB, Eric		1-2	0-0	0-0	0	0	0	1	2	0	0	0	0	4
30	SILVA, Chris		1-5	0-0	5-6	3	0	3	2	7	0	2	0	0	11
	Team					2	2	4				1			
	Totals		37-68	5-9	15-23	18	23	41	18	94	16	9	5	4	200

FG % 1st Half: 18-38 47.4% 2nd half: 19-30 63.3% Game: 37-68 54.4% Deadba 3FG % 1st Half: 2-5 40.0% 2nd half: 3-4 75.0% Game: 5-9 55.6% Rébount FT % 1st Half: 8-15 53.3% 2nd half: 7-8 75.5% Game: 15-23 65.2% 3,2

Officials: Bryan Kersey, Justin Porterfield, Nathan Ferrell Technical fouls: Hofstra-None. South Carolina-None. Attendance: 1715 2015 Paradise Jam Men's Basketball Tournament. Presented by Basketball Travelers

 Score by periods
 1st
 2nd
 Total

 Hofstra
 39
 45
 84

 South Carolina
 46
 48
 94

Last FG - HOFSTRA 2nd-00:50, SC 2nd-00:38. Largest lead - HOFSTRA by 1 1st-16:18, SC by 14 2nd-03:38. HOFSTRA led for 00:36. SC led for 37:40. Game was tied for 01:44. In Off 2nd Fast
Paint T/O Chance Break Ben
1 18 15 9 6 1:
44 13 24 8 16

#### GAME 5 - CAROLINA 83, TULSA 75 NOV. 23, 2015/ST. THOMAS USVI

ST THOMAS, USVI - The South Carolina men's basketball team will be coming home with a new addition to the trophy case Tuesday, after winning the 2015 Paradise Jam in convincing fashion Monday with a 83-75 win over Tulsa (4-1). Five Gamecocks would reach double figures, and a fast start would play a big role in moving the team's record now to 5-0. Sindarius Thornwell was named the tournament's MVP, and Mindaugas Kacinas would join him as an All-Tournament honoree.

The offense showed no hangover from a semifinal game the night before that featured 178 combined points. The Gamecocks started the game out on a 12-2 run in the first three minutes of play, punctuated by a 3 from Sindarius Thornwell. Tulsa cut the lead to 12-8, but Carolina went off again with another 17-4 run from there to go up 29-12 through the first 12 minutes of the game. The fast start was thanks in part to an 11-of-16 start from the field for Carolina, including all four 3-point attempts.

A veteran Tulsa team would not panic, though, and were able to chip away and got the deficit back down to single digits by the half-time break, 38-29. The Gamecock defense forced eight turnovers in the period and held the Golden Hurricanes to 31 percent from the field (9-of-29). Mindaugas Kacinas and Michael Carrera each had six points and five rebounds, Laimonas Chatkevicius led the team with nine points.

The Gamecocks hit their first four shots coming out of the half-time break and extended the lead back up to 14, 48-34, just three minutes into the half. Tulsa came back strong with a 14-4 run in less than four minutes to set a more tense tone that would carry through the remainder of the game. Tulsa's Shaquille Harrison was the comeback catalyst, scoring 15 of his team-high 20 points in the second half, and the Hurricanes would keep hanging around down the final ten minutes of action. Carolina was able to push the lead back up to ten on three different occasions, but could never pull away like it had in the first half.

After a pair of free throws from Chatkevicius pushed the lead up to 76-66 with three minutes to go, Tulsa would make its final push. James Woodard converted a three-point play with 2:30 to go to make it 76-69, then hit a pair of free throws with 34 seconds to bring it to five, 80-75. That would ultimately be the Hurricane's final points, as the Gamecocks made 3-of-4 free throws after Tulsa fouls to stop the clock, leading to the 83-75 final.

#### **GAME 5**



Official Basketball Box Score -- Game Totals -- Final Statistics
Tulsa vs South Carolina
11/23/15 10:00p.m.AST at St. Thomas, U.S. Virgin Islands

#### Tulsa 75 • 4-1

**	Player		FG-FGA	FG-FGA	FT-FTA	Off	Def	Tot	PF	TP	Α	TO	Blk	Stl	Min
01	SMITH, Rashad	f	3-5	1-1	0-1	2	2	4	2	7	1	3	0	0	20
40	WRIGHT, D'Andre	f	3-8	0-2	2-3	2	5	7	2	8	0	2	0	0	34
03	HARRISON, Shaquille	g	4-11	0-1	12-16	0	6	6	3	20	3	3	0	1	38
10	WOODARD, James	g	5-11	2-5	6-8	2	1	3	3	18	2	2	0	2	36
13	BROWN, Kajon	g	0-0	0-0	0-0	0	0	0	0	0	0	0	0	0	6
04	TAPLIN, Sterling		0-1	0-0	0-0	0	0	0	0	0	0	0	0	0	3
05	RAY, Rashad		0-2	0-1	0-0	0	1	1	1	0	0	0	0	1	9
11	BIRT, Pat		3-6	1-3	0-0	0	4	4	4	7	1	3	0	0	17
15	CURTIS, Marquel		4-8	1-3	2-2	1	2	3	5	11	2	2	0	0	33
44	SWANNEGAN, Brandon		2-2	0-0	0-1	0	2	2	5	4	0	0	0	0	4
	Team					1	0	1							
	Totals		24-54	5-16	22-31	8	23	31	25	75	9	15	0	4	200

FG % 1st Half: 9-29 31.0% 2nd half: 15-25 60.0% Game: 24-54 44.4% 3FG % 1st Half: 1-7 14.3% 2nd half: 4-9 44.4% Game: 5-16 31.3% FT % 1st Half: 10-14 71.4% 2nd half: 12-17 70.6% Game: 22-31 71.0%

Total 3-Ptr

South Carolina 83 • 5-0

			Total	3-Ptr		Re	bour	ıds							
**	Player		FG-FGA	FG-FGA	FT-FTA	Off	Def	Tot	PF	TP	Α	TO	Blk	Stl	Min
14	CHATKEVICIUS, L.	f	6-10	1-1	4-4	0	3	3	4	17	0	0	1	1	27
24	CARRERA, Michael	f	6-10	1-2	3-4	4	5	9	4	16	2	0	0	0	29
25	KACINAS, Mindaugas	f	4-6	1-2	2-4	1	7	8	2	11	2	0	0	1	32
00	THORNWELL, Sindarius	g	4-10	2-4	6-6	0	3	3	3	16	2	2	0	5	30
15	DOZIER, PJ	g	3-6	2-4	0-0	0	4	4	4	8	4	2	1	0	17
01	STROMAN, Marcus		1-1	0-0	0-0	0	2	2	1	2	1	3	0	0	19
10	NOTICE, Duane		2-7	0-1	7-10	0	0	0	0	11	1	1	0	0	29
20	MCKIE, Justin		0-0	0-0	0-0	0	0	0	0	0	0	0	0	0	2
23	COBB, Eric		1-2	0-0	0-0	0	3	3	4	2	0	2	0	0	9
30	SILVA, Chris		0-2	0-0	0-0	0	1	1	3	0	0	2	0	0	6
	Team					1	0	1				1			
	Totals		27-54	7-14	22-28	6	28	34	25	83	12	13	2	7	200

FG % 1st Half: 14-28 50.0% 2nd half: 13-26 50.0% Game: 27-54 50.0% 3FG % 1st Half: 5-9 55.6% 2nd half: 27-5 40.0% Game: 27-54 50.0% FT % 1st Half: 5-8 62.5% 2nd half: 17-20 85.0% Game: 22-28 78.6%

ficials: Bryan Kersey, Les Jones, Justin Porterfield chnical fouls: Tulsa-None. South Carolina-None. tendance: 2002

Attendance: 2002 2015 U.S. Virgin Islands Paradise Jam Men's Basketball Championshij Presented by Basketball Travelers CHAMPIONSHIP GAME

 Score by periods
 1st
 2nd
 Total

 Tulsa
 29
 46
 75

 South Carolina
 38
 45
 83

Last FG - TLS 2nd-00:50, SC 2nd-01:01. Largest lead - TLS None, SC by 17 1st-08:06. TS Ind for 00:00. SC led for 39:27, Game was tied for 00:33.

#### **GAME 6 - CAROLINA 92, LIPSCOMB 76** NOV. 27, 2015/COLONIAL LIFE ARENA

COLUMBIA, S.C. - South Carolina's men's basketball team would run its record to 6-0 Friday afternoon in its return to the Colonial Life Arena, pulling away from Lipscomb (3-5) by a score of 92-76. The Gamecocks could seemingly not miss from inside, and received doubledigit scoring efforts from six different players.

Lipscomb entered the day with one of the most 3-point-reliant offenses in the country, and it would lean on that strength throughout the first half, ultimately making six in the first half. South Carolina would do what it does best too -- get the ball inside and take advantage of a deep post rotation. The Gamecocks would score 34 points in the paint in the first half, with Mindaugas Kacinas (nine points) and Laimonas Chatkevicius (six points) converting 7-of-8 field goal attempts combined.

The game would be tied at 19-all through the first eight minutes of action, but the Gamecocks were able to get some breathing room behind a 7-0 run in just 36 seconds. A technical foul on the Bisons would be sandwiched by a missed shot and a turnover to enable the run. Carolina would enjoy a two-possession lead for the final 11 minutes of the half, ending on a 6-0 run to take its largest lead of the day before halftime, 51-40.

With the two offenses making 50 percent of their field goals in the half, it would be Carolina's defense that would provide the difference. Turnovers forced by the backcourt players would lead to easy baskets in transition; four different Gamecock guards recorded two steals apiece in the first half and Lipscomb would ultimately turn the ball over 15 time in the 20-minute period. Those turnovers would directly lead to 16 points, 12 coming out of the fast break.

The Bisons made their first four field goals out of the intermission, and after a three-point play from Eli Pepper the visitors would cut the deficit to 62-57. The Gamecocks would hit the gas pedal again to keep a comfortable pace, taking a 9-0 run in the following three minutes to take their biggest lead so far. Lipscomb missed nine straight shots during Carolina's run, and finished the game 9-of-36 from the field after 4-of-4 start.

A pass-first mentality continued to serve the Gamecocks in the second half, the team recorded assists on nine of the first ten field goals made after a first half where 14 of 23 field goals came with assists as well. Carolina's lead would grow as large as 20 with five minutes to go, with a barrage from all over the court offensively. Six different players would score in double figures for the Gamecocks on the afternoon, led again by Chatkevicius (with 17). Lipscomb went scoreless for the final three minutes of regulation and finished the half shooting 32.5 percent compared to Carolina's 53.8.

#### **GAME 6**



Official Basketball Box Score – Game Totals – Final Statistics Lipscomb vs South Carolina 11/27/15 2 p.m. ET at Columbia, S.C. (Colonial Life Arena)

#### Lipscomb 76 • 3-5

			Total	3-Ptr		Rel	oour	ıds							
**	Player		FG-FGA	FG-FGA	FT-FTA	Off	Def	Tot	PF	TP	Α	TO	Blk	Stl	Min
22	PEPPER,ELI	f	3-4	0-0	1-3	1	4	5	4	7	3	2	0	0	19
33	WISHON, DAVID	С	1-1	0-0	0-0	0	0	0	4	2	0	1	1	2	14
02	WILLIAMS, JOSH	g	8-14	5-7	0-0	3	0	3	3	21	0	4	0	1	22
04	MORAN, NATHAN	g	4-11	2-8	2-2	0	3	3	2	12	8	4	0	1	26
12	HAMPTON,JC	g	0-7	0-4	1-3	1	1	2	1	1	4	4	0	1	29
01	MILLER,CAM		2-3	1-1	3-4	0	0	0	1	8	1	0	1	1	16
11	DUVALL, ASA		0-1	0-0	0-0	0	0	0	0	0	0	1	0	0	5
14	MATHEWS, GARRISON		3-11	3-7	0-0	0	1	1	1	9	1	0	0	2	20
21	SMITH, CHARLES		0-1	0-0	0-0	0	0	0	0	0	0	0	0	0	2
23	KORN, AARON		2-5	0-2	0-0	1	4	5	2	4	0	0	0	0	15
32	WISHON, BRETT		3-8	2-6	2-2	1	4	5	1	10	0	2	1	0	25
55	BRAMMEIER, GEORGE		1-2	0-0	0-0	0	1	1	5	2	1	0	0	0	7
	Team					3	1	4							
	Totals		27-68	13-35	9-14	10	10	20	24	76	18	18	3	R	200

FG % 1st Half: 14-28 50.0% 2nd half: 13-40 32.5% Game: 27-68 39.7% 3FG % 1st Half: 6-11 54.5% 2nd half: 7-24 29.2% Game: 13-35 37.1% FT % 1st Half: 6-9 66.7% 2nd half: 3-5 60.0% Game: 9-14 64.3%

#### South Carolina 92 ● 6-0

			IULdi	3-PU		Rei	Jour	ius .							
**	Player		FG-FGA	FG-FGA	FT-FTA	Off	Def	Tot	PF	TP	Α	TO	Blk	Stl	Min
14	CHATKEVICIUS, L.	f	7-7	0-0	3-3	1	2	3	3	17	1	2	1	1	24
24	CARRERA, Michael	f	4-6	2-3	3-3	1	3	4	4	13	1	3	1	3	21
25	KACINAS, Mindaugas	f	7-10	0-1	1-2	2	4	6	2	15	0	1	1	0	30
00	THORNWELL, Sindarius	g	0-5	0-3	2-4	0	5	5	2	2	6	4	0	2	30
15	DOZIER, PJ	g	5-11	1-3	0-2	2	4	6	2	11	5	4	1	2	23
02	DOBY, Raymond		0-1	0-0	0-0	0	1	1	0	0	0	0	0	0	2
04	GREGORY, Jamall		0-0	0-0	0-0	0	0	0	0	0	0	0	0	0	2
05	BLANTON, TeMarcus		0-0	0-0	0-0	0	0	0	1	0	0	1	0	0	5
10	NOTICE, Duane		5-16	2-6	4-5	2	3	5	2	16	5	0	1	3	24
20	MCKIE, Justin		3-6	0-3	0-0	0	1	1	2	6	5	0	0	1	19
23	COBB, Eric		0-0	0-0	0-0	0	1	1	0	0	0	0	0	0	2
30	SILVA, Chris		3-4	0-0	6-8	2	5	7	1	12	1	2	2	0	18
	Team					2	2	4							
	Totals		34-66	5-19	19-27	12	31	43	19	92	24	17	7	12	200

FG % 1st Half: 20-40 50.0% 2nd half: 14-26 53.8% Game: 34-66 51.5% FG % 1st Half: 3-12 25.0% 2nd half: 2-7 28.6% Game: 5-19 26.3% FT % 1st Half: 8-13 61.5% 2nd half: 11-14 78.6% Game: 19-27 70.4%

Officials: Lee Cassell, Tony Henderson, Glenn Tuitt Technical fouls: Lipscomb-WILLIAMS, JOSH. South Carolina-None. Attendance: 8793

Score by periods	1st	2nd	Total
Lipscomb	40	36	76
South Carolina	51	41	92

Last FG - LIP 2nd-02:57, SC 2nd-02:05. Largest lead - LIP by 3 1st-15:53, SC by 20 2nd-05:09. LIP led for 04:10. SC led for 34:22. Game was tied for 01:28.

In Off 2nd Fast
Paint T/O Chance Break Bend
28 13 9 9 33
54 18 13 16 34

#### **GAME 7 - CAROLINA 76, WESTERN CAROLINA 53** NOV. 30. 2015/COLONIAL LIFE ARENA

COLUMBIA, S.C. - The South Carolina men's basketball team used a tough interior defense to locked down its most emphatic win of the 2015-16 season Monday night, beating Western Carolina (2-4) 76-53. Mindaugas Kacinas went for a double-double to help the Gamecocks move to 7-0 for the season despite a slow start, they are now one win off matching their best start in 12

The Gamecocks committed six turnovers in just over a three-minute stretch to open the game, limiting them to just six points total through the first six minutes of the opening half. Three of Western Carolina's first four field goals made came from 3-point range, and the visitors took a 13-12 lead into the under-12 media timeout. Carolina would ultimately turn the ball over 14 times in the first half, but allowed WCU to score just six points off them.

Western Carolina would extend its lead out to five, 20-15, but the Gamecocks stole back some valuable momentum before the under-eight timeout thanks to a 3 from Michael Carrera and a lay-in from Eric Cobb to tie it back up at 20-all. In all, the Catamounts committed turnovers on four straight possessions after taking their five-point lead, letting the Gamecocks quickly tie the game back up.

That 5-0 spurt before the timeout would stretch way out to 19-0 over seven minutes, but it would be a slow build as the Gamecocks hit just 5-of-14 field goals in the run. Much of the damage would be done at the free throw line, where Carolina made seven. The Catamounts would miss seven straight field goal attempts and committed six turnovers before a 3 from Deriece Parks broke the ice. Carrera would be a bright spot offensively for Carolina, scoring all nine of his first-half points in this span.

The Gamecocks carried a 37-28 lead into halftime, holding Western Carolina

to 29 percent from the floor. Most of the damage from the visitors would be from beyond the arc, as they would make six 3s. On two-point field goals alone, WCU made just 3-of-15 attempts in the first half.

In keeping with a blueprint that has worked throughout the first month of the season, a bruising interior defense coupled with an efficient offense through the paint would help South Carolina run away and hide from any threatening second-half runs by Western Carolina. The Gamecocks would commit just two turnovers through the first 15 minutes of the second half, while forcing seven from the opposition.

A big reason for the Gamecocks pulling away in the final 20 minutes would be their effectiveness in converting turnovers into points. Despite forcing 10 turnovers in the first half, Carolina scored just four points off the extra possessions. In the second half, 10 more turnovers from WCU would be used to score 14 points.

Offensively, seven different players would record a field goal in the second half. Kacinas paced the team with nine second-half points to finish with a game-high 20; the reigning SEC Player of the Week chipped in ten rebounds as well for his second double-double of the season. The team was able to work in all seven of its newcomers in the final five minutes, with Jamall Gregory recording his first points and John Ragin his first minutes as Gamecocks. The Catamounts would be held in check from inside the arc again in the second half, converting just 5-of-20 two-point attempts. Joining Kacinas in double figures for the night were Carrera (16) and Sindarius Thornwell (10).

#### **GAME 7**



Official Raskethall Roy Score -- Game Totals -- Final Statistics Western Carolina vs South Carolina
11/30/15 7 p.m. ET at Columbia, S.C. (Colonial Life Arena)

Total 3-Dtr

#### Western Carolina 53 ● 2-4

		IULai	J-FU		. nei	Juui	ius .							
	Player	FG-FGA	FG-FGA	FT-FTA	Off	Def	Tot	PF	TP	Α	TO	Blk	Stl	Min
04	Torrion Brummitt f	3-10	1-2	0-0	1	5	6	4	7	0	6	1	0	28
23	Justin Browning f	2-6	1-1	0-0	1	3	4	4	5	0	4	1	3	29
02	Mike Brown g	2-12	2-5	4-4	3	4	7	2	10	2	4	1	4	29
03	Rhett Harrelson g	5-13	4-10	0-0	0	3	3	1	14	2	1	0	0	30
11	Haboubacar Mutombo g	0-2	0-1	0-0	0	0	0	1	0	2	0	0	0	15
01	Elijah Pughsley	2-8	1-5	0-0	1	3	4	4	5	4	2	0	1	16
05	Devin Peterson	0-0	0-0	0-0	0	1	1	0	0	1	1	0	0	11
12	Marc Gosselin	1-3	0-1	0-0	1	2	3	0	2	1	0	0	0	18
13	Deriece Parks	2-7	1-5	0-0	0	0	0	1	5	1	1	0	2	14
22	Jesse Deloach	0-2	0-0	0-0	2	1	3	0	0	0	0	0	0	5
24	Ashley Williams	2-4	1-2	0-0	1	1	2	0	5	0	1	0	0	5
	Team				2	1	3							
	Totals	19-67	11-32	4-4	12	24	36	17	53	13	20	3	10	200

FG % 1st Half: 9-31 29.0% 2nd half: 10-36 27.8% Game: 19-67 28.4% SFG % 1st Half: 6-16 37.5% 2nd half: 5-16 31.3% Game: 11-32 34.4% FT % 1st Half: 4-4 100.0 2nd half: 0-0 0.0% Game: 4-4 100.0

#### South Carolina 76 • 7-0

			Total	3-Ptr		Rel	oour	ds							
**	Player		FG-FGA	FG-FGA	FT-FTA	Off	Def	Tot	PF	TP	Α	TO	Blk	Stl	Min
14	CHATKEVICIUS, L.	f	3-7	0-0	0-0	1	4	5	2	6	1	2	1	0	21
24	CARRERA, Michael	f	4-7	3-4	5-5	0	2	2	1	16	2	2	2	2	26
25	KACINAS, Mindaugas	f	8-11	2-2	2-2	5	6	11	1	20	0	0	0	1	26
00	THORNWELL, Sindarius	g	3-12	2-6	2-2	2	6	8	0	10	3	3	0	2	25
15	DOZIER, PJ	g	0-3	0-1	0-0	1	2	3	3	0	0	2	0	0	12
01	STROMAN, Marcus		0-2	0-0	1-2	0	3	3	0	1	3	3	1	4	21
02	DOBY, Raymond		0-0	0-0	0-0	0	0	0	0	0	0	0	1	0	4
04	GREGORY, Jamall		1-2	0-0	0-0	1	1	2	0	2	0	2	0	0	7
05	BLANTON, TeMarcus		0-2	0-0	0-0	0	0	0	0	0	1	0	0	1	7
10	NOTICE, Duane		3-6	1-4	0-0	0	0	0	2	7	0	2	0	0	12
20	MCKIE, Justin		0-3	0-1	1-2	0	0	0	1	1	4	0	0	0	10
21	RAGIN, John		0-1	0-0	0-0	0	1	1	0	0	0	0	0	0	2
23	COBB, Eric		2-4	0-0	0-2	1	0	1	0	4	0	1	0	0	10
30	SILVA, Chris		2-3	0-0	5-10	4	7	11	2	9	0	1	2	0	15
31	HOLLIMAN, Jarrell		0-0	0-0	0-0	0	0	0	0	0	0	1	0	0	2
	Team					2	2	4							
	Totals		26-63	8-18	16-25	17	34	51	12	76	14	19	7	10	200

FG % 1st Half: 12-28 42.9% 2nd half: 14-35 40.0% Game: 26-63 41.3% 3FG % 1st Half: 3-4 75.0% 2nd half: 5-14 35.7% Game: 8-18 44.4% FT % 1st Half: 10-15 66.7% 2nd half: 6-10 60.0% Game: 16-25 64.0%

Officials: Pat Adams, Jamie Luckie, Roger Ayers Technical fouls: Western Carolina-None. South Carolina-None Attendance: 8957

Score by periods

Last FG - WCU 2nd-00:29, SC 2nd-03:59. Largest lead - WCU by 5 1st-08:55, SC by 28 2nd-05:16. WCU led for 08:48. SC led for 28:00. Game was tied for 03:12.

#### GAME 8 - CAROLINA 81, USF 63 DEC 5, 2015/COLONIAL LIFE ARENA

COLUMBIA, S.C. - The South Carolina men's basketball program matched its best start in 12 years thanks to a dominant first-half effort Saturday afternoon against South Florida (2-7). The Gamecocks won 81-63 behind a season-high 19 points from Michael Carrera, surviving a bumpy second half to move to 8-0 this season.

Despite matching up with perhaps their most physical opponent of the season to date, the Gamecocks went to their bread and butter early, slashing to the basket to take a 16-2 lead just five minutes into the game, forcing a timeout. Of those 16 points, 12 would come in the paint and six came off the fast break. South Carolina shot 78 percent to USF's 14, and had a 7-1 advantage in rebounds leading up to the USF timeout.

Carolina would not relent after the timeout, extending the run all the way out to 24-2 before USF broke a seven-minute scoring drought with a basket at the 12:03 mark of the first half. The Bulls made a switch to a 2-3 zone defense and would find more success at slowing down the drives, but would not find as easy of a solution on offense and didn't reach double digits until the 8:45 mark.

On the back of an 8-0 run to end the first half, the Gamecocks went into the break with their largest lead of the afternoon at 53-22. Carolina would see three different players reach double figures in scoring, led by 13 from Sindarius Thornwell. As a team, the Garnet and Black shot 61 percent from the field (20-33) and scored 19 points off 12 USF

The lead would expand to 36, 61-25, but the Bulls would respond with a 17-2 run over the next four minutes thanks to a 1-of-7 field goal slump from Carolina. The key for USF would be rebounding, as it enjoyed a 20-7 margin on the boards that allowed it to out-score Carolina by 13 points through the first 12 minutes of the second half.

The first-half domination by the Gamecocks would be too much to recover from for USF, despite a complete turnaround of fortunes. The Bulls could get no closer than 13, with the Gamecocks leaning on nine second-half points from Carrera to hold down the fort. The defense held USF without a field goal for the final 4:09 of the game to secure the team's fourth straight win by 15 points or more.

#### **GAME 8**



Official Basketball Box Score -- Game Totals -- Final Statistics USF vs South Carolina
12/5/15 4 p.m. ET at Columbia, S.C. (Colonial Life Arena)

#### USF 63 • 2-7

		IULdi	3-PU		Rei	DUUI	ius .							
,,	Player	FG-FGA	FG-FGA	FT-FTA	Off	Def	Tot	PF	TP	Α	TO	Blk	Stl	Mir
01	PERRY, Chris f	3-6	0-1	1-1	2	4	6	4	7	0	1	0	1	19
22	NUNEZ, Angel f	0-3	0-1	0-0	1	0	1	0	0	1	0	0	0	7
15	COUSINS, Jaleel c	5-11	0-0	3-7	8	5	13	4	13	1	3	3	3	27
00	MCMURRAY, Jahmal g	5-14	1-5	0-0	0	1	1	4	11	2	2	0	1	34
03	PETERS, Roddy g	2-7	0-0	3-6	0	6	6	2	7	0	7	0	0	26
05	MORILLO, Nehemias	4-16	1-7	4-4	2	3	5	1	13	2	3	0	1	31
13	BODWAY, Jake	0-1	0-1	0-0	0	0	0	0	0	0	0	0	0	7
33	GUERRERO, Ruben	4-8	0-0	1-2	5	5	10	3	9	2	0	1	1	24
35	ZEIGLER, Bo	1-2	0-0	0-0	1	1	2	2	2	1	2	0	1	19
42	SANTOS, Luis	0-0	0-0	1-2	1	0	1	0	1	0	0	2	0	6
	Team				0	1	1				1			
	Totals	24-68	2-15	13-22	20	26	46	20	63	9	19	6	8	200

FG % 1st Half: 10-31 32.3% 2nd half: 14-37 37.8% Game: 24-68 35.3% 3FG % 1st Half: 1-7 14.3% 2nd half: 1-8 12.5% Game: 2-15 13.3% FT % 1st Half: 1-4 25.0% 2nd half: 12-18 66.7% Game: 13-22 59.1%

Total 2 Day

Total 2.Dtr

#### South Carolina 81 • 8-0

			rotar	3-PTF		. ĸe	Dour	IOS .							
**	Player		FG-FGA	FG-FGA	FT-FTA	Off	Def	Tot	PF	TP	Α	TO	Blk	Stl	Min
14	CHATKEVICIUS, L.	f	2-5	0-1	0-2	1	4	5	2	4	2	1	0	2	19
24	CARRERA, Michael	f	5-11	3-6	6-8	0	7	7	2	19	1	3	1	3	32
25	KACINAS, Mindaugas	f	4-4	0-0	0-1	2	1	3	2	8	1	2	0	1	28
00	THORNWELL, Sindarius	g	6-13	2-7	1-1	0	0	0	2	15	2	1	0	0	27
15	DOZIER, PJ	g	4-12	0-1	4-6	0	1	1	2	12	2	2	1	4	26
01	STROMAN, Marcus		1-1	0-0	0-0	1	2	3	0	2	3	1	1	0	10
05	BLANTON, TeMarcus		0-1	0-1	2-2	0	1	1	0	2	0	0	0	1	6
10	NOTICE, Duane		6-8	2-4	1-1	0	3	3	0	15	2	1	0	1	19
20	MCKIE, Justin		0-0	0-0	0-0	0	2	2	0	0	0	0	0	0	7
21	RAGIN, John		0-1	0-1	0-0	0	0	0	0	0	0	0	0	0	2
23	COBB, Eric		0-0	0-0	0-0	0	1	1	1	0	1	1	0	0	8
30	SILVA, Chris		1-5	0-0	2-4	2	2	4	4	4	0	0	3	0	16
_	Team					0	2	2							
	Totals		29-61	7-21	16-25	6	26	32	15	81	14	12	6	12	200

FG % 1st Half: 20-33 60.6% 2nd half: 9-28 32.1% Game: 29-61 47.5% 3FG % 1st Half: 6-13 46.2% 2nd half: 1-8 12.5% Game: 7-21 33.3% FT % 1st Half: 7-11 63.6% 2nd half: 9-14 64.3% Game: 16-25 64.0%

Officials: Doug Shows, Antinio Petty, Joe DeRosa Technical fouls: USF-None. South Carolina-None. Attendance: 10721

Score by periods 1st 2nd Total 22 41 **63** 53 28 **81** 

Last FG - USF 2nd-04:09, SC 2nd-02:31. Largest lead - USF None, SC by 36 2nd-17:45. USF led for 00:00. SC led for 39:46. Game was tied for 00:14.



#### Points

Career 23, vs. LSU (Jan. 16, 2013) Season 19, vs. USF (Dec. 5, 2015)

#### Field Goals

Career 7, twice, last vs. Hofstra (Nov. 22, 2015)

**CARRERA'S CAREER HIGHS** 

Season 7, vs. Hofstra (Nov. 22, 2015)

#### Field Goal Attempts

Career 13, twice, last vs. Texas A&M (March 2, 2013) Season 11, twice, last vs. USF (Dec. 5, 2015)

#### 3-Point Field Goals

Career 3, twice, last vs. USF (Dec. 5, 2015) Season 3, twice, last vs. USF (Dec. 5, 2015)

#### 3-Point Field Goal Attempts

Career 6, vs. USF (Dec. 5, 2015) Season 6, vs. USF (Dec. 5, 2015)

#### Free Throws

Career 9, vs. LSU (Jan. 16, 2013) Season 6, vs. USF (Dec. 5, 2015)

#### Free Throw Attempts

Career 10, vs. LSU (Jan. 16, 2013) Season 8, vs. USF (Dec. 5, 2015)

#### Rebounds

Career 15, vs. Milwaukee (Nov. 1, 2012) Season 9, vs. Tulsa (Nov. 23, 2015)

#### Assists

Career 5, vs. Auburn (Jan. 12, 2013) Season 4, vs. DePaul (Nov. 20, 2015)

#### Blocks

Career 4, twice, last vs. Alabama (Feb. 15, 2014) Season 2, twice, last vs. Western Carolina (Nov. 30, 2015)

#### Steals

Career 4, at Texas A&M (Jan. 15, 2014) Season 3, twice, last vs. USF (Dec. 5, 2015)

#### Minutes Played

Career 36, vs. LSU (Jan. 16, 2013) Season 32, vs. USF (Dec. 5, 2015)

## **#24 - MICHAEL CARRERA**

SENIOR | FORWARD | 6'5" | 214 | 3 LETTERS
ANZOÁTEGUI, VENEZUELA/MONTROSE CHRISTIAN SCHOOL

#### **SEASON NOTABLES**

- Team's top returning rebounder after collecting 5.7 per game last season
- Has led the team in rebounding all three of his seasons at South Carolina, including a career high 7.2 per game during his rookie season (2012-13)
- Scored five points and collected three rebounds before fouling out of exhibition vs. Allen
- Tallied four points and collected six rebounds in season opener vs. Norfolk State
- Scored eight points with six rebounds in just 15 minutes against Oral Roberts
- Led team with four assists vs. DePaul, adding seven points and seven rebounds in 27 minutes
- Posted a season high with 17 points, adding four rebounds and two blocks in win vs. Hofstra
- Came a rebound shy of a double-double against Tulsa, with 16 points and nine rebounds in 29 minutes
- Third-straight game with double-figures, scoring 13 with four assists and a team high three steals vs. Lip-scomb
- Scored nine of his 16 points against Western Carolina during a game-changing 19-0 run in the first half
- Led the team with a season-high 19 points in a win over USF, with three steals over 32 minutes

#### 2015-16

Opponent	Date	GS	Min	FG-FGA		3FG-FGA	Pct	FT-FTA		_	Def		Avg				TO	Blk		Pts	Avg
Norfolk State	11/14/15	*	26	1-8	0.125	1-4	.250	1-2	.500	1	5	6	6.0	1	0	1	2	1	1	4	4.0
Oral Roberts	11/16/15	*	15	3-5	.600	0-0	.000	2-2	1.000	2	4	6	6.0	3	0	2	0	0	1	8	6.0
vs. DePaul	11/20/15	*	27	2-3	.667	1-1	1.000	2-2	1.000	2	5	7	6.3	3	0	4	1	0	0	7	6.3
vs. Hofstra	11/22/15	*	27	7-11	.636	2-2	1.000	1-2	.500	1	3	4	5.8	3	0	1	1	2	0	17	9.0
vs. Tulsa	11/23/15	*	29	6-10	.600	1-2	.500	3-4	.750	4	5	9	6.4	4	0	2	0	0	0	16	10.4
Lipscomb	11/27/15	*	21	4-6	.667	2-3	.667	3-3	1.000	1	3	4	6.0	4	0	1	3	1	3	13	10.8
Western Carolina	11/30/15	*	26	4-7	.571	3-4	.750	5-5	1.000	0	2	2	5.4	1	0	2	2	2	2	16	11.6
USF	12/5/15	*	32	5-11	.455	3-6	.500	6-8	.750	0	7	7	5.6	2	0	1	3	1	3	19	12.5
Drexel	12/15/15																				
at Clemson	12/18/15																				
vs. St. John's	12/22/15																				
Francis Marion	12/30/15																				
Memphis	1/2/16																				
at Auburn	1/5/16																				
Vanderbilt	1/9/16																				
at Alabama	1/13/16																				
Missouri	1/16/16																				
at Ole Miss	1/19/16																				
at Tennessee	1/23/16																				
Mississippi State	1/26/16																				
Alabama	1/30/16																				
at Georgia	2/2/16																				
Texas A&M	2/6/16																				
LSU	2/10/16																				
Kentucky	2/13/16																				
at Missouri	2/16/16																				
Florida	2/20/16																				
Tennessee	2/24/16																				
at Mississippi State	2/27/16																				
Georgia	3/3/16																				
at Arkansas	3/5/16																				

#### **CAREER STATISTICS**

Season	GP-GS	Min	Avg	FG	FGA	Pct	3FG	3FGA	Pct	FT	FTA	Pct	Off	Def	Tot	Avg	PF	FO	Ast	TO	Blk	Stl	Pts	Avg
2012-13	27-22	572	21.2	89	201	.443	7	20	.350	83	112	.741	80	115	195	7.2	85	5	17	51	17	9	268	9.9
2013-14	33-20	649	19.7	64	169	.379	7	30	.233	63	100	.630	76	110	186	5.6	87	1	17	38	32	26	198	6.0
2014-15	30-21	635	21.2	70	167	.419	12	39	.308	62	88	.705	65	107	172	5.7	88	3	12	32	20	12	214	7.1
2015-16	8-8	203	25.4	32	61	.525	13	22	.591	23	28	.821	11	34	45	5.6	21	0	14	12	7	10	100	12.5
Totals	98-71	2059	21.0	255	598	.426	39	111	.351	231	328	.704	232	366	598	6.1	281	9	60	133	76	57	780	8.0

Season	GP-GS	Min	Avg	FG	FGA	Pct	3FG	3FGA	Pct	FT	FTA	Pct	Off	Def	Tot	Avg	PF	FO	Ast	TO	Blk	Stl	Pts	Avg
2013	18-15	394	21.9	59	139	.424	5	15	.333	53	74	.716	54	77	131	7.3	57	4	11	32	8	8	176	9.8
2014	18-14	395	21.9	34	90	.378	3	13	.231	32	55	.582	49	69	118	6.6	52	1	9	18	19	16	103	5.7
2015	18-13	404	22.4	43	101	.426	7	24	.292	40	51	.784	46	69	107	6.4	54	2	9	21	12	6	133	7.4
Totals	54-42	1194	22.1	136	330	.412	15	52	.288	125	180	.694	149	215	364	<b>6.</b> 7	163	7	29	71	39	30	412	7.6



#### **CHATKEVICIUS' CAREER HIGHS**

Point

Career 27, vs. Oral Roberts (Nov. 16, 2015)

Season 27, vs. Oral Roberts (Nov. 16, 2015)

Field Goals

Career 9, vs. Oral Roberts (Nov. 16, 2015) Season 9, vs. Oral Roberts (Nov. 16, 2015)

Field Goal Attempts

Career 14, twice, last vs. Hofstra (Nov. 22, 2015) Season 14, twice, last vs. Hofstra (Nov. 22, 2015)

3-Point Field Goals

Career 2, twice, last vs. Oral Roberts (Nov. 16, 2015)

Season 2, vs. Oral Roberts (Nov. 16, 2015)

3-Point Field Goal Attempts

Career 3, vs. Oral Roberts (Nov. 16, 2015) Season 3, vs. Oral Roberts (Nov. 16, 2015)

Free Throws

Career 8, vs. Arkansas (March 13, 2014) Season 7, vs. Oral Roberts (Nov. 16, 2015)

Free Throw Attempts

Career 11, vs. Oral Roberts (Nov. 16, 2015) Season 11, vs. Oral Roberts (Nov. 16, 2015)

Rebounds

Career 13, vs. UNC Asheville (Nov. 26, 2014) Season 6, vs. Oral Roberts (Nov. 16, 2015)

Assists

Career 4, vs. Jacksonville (Dec. 7, 2012)

Season 2, vs. USF (Dec. 5, 2015)

Blocks

Career 3, 7x, vs. Hofstra (Nov. 22, 2015)

3, vs. Hofstra (Nov. 22, 2015)

Season

Steals

Career 3, at Tennessee (Feb. 8, 2014)

Season 2, vs. USF (Dec. 5, 2015) *Minutes Played* 

Career 35, vs. Mississippi State (Feb. 28, 2015) Season 28, vs. Hofstra (Nov. 22, 2015) **#14 - LAIMONAS CHATKEVICIUS** 

SENIOR | FORWARD | 6'11" | 245 | 3 LETTERS KLAIPEDA, LITHUANIA/SOUTH KENT SCHOOL (CONN.)

#### **SEASON NOTABLES**

- Put together best season of his career during junior campaign, nearly doubling season scoring average and more than doubling blocked shots
- 1.3 blocks per game as a junior ranked eighth in the SEC
- Tallied a double-double in exhibition vs. Allen with 12 points and 13 rebounds, including five offensive boards
- 13 points with four rebounds, one assist and one block in 21 minutes in the opener vs. Norfolk State
- Erupted for 19 second-half points to set a new career high of 27 in a win over Oral Roberts
- Seven points and five rebounds, including three offensive boards, in win vs. DePaul
- Tallied 17 points and five rebounds along with a team high three blocks in win vs. Hofstra
- Scored 17 points in 27 minutes of play against Tulsa in the Paradise Jam finale
- Led the team for the second-straight game, posting his fifth double-figure outing of the season with 17 points vs. Lipscomb; a perfect 7-of-7 from the floor vs. the Bisons

#### 2015-16

Opponent	Date	GS	Min	FG-FGA	Pct	3FG-FGA	Pct	FT-FTA	Pct	Off	Def	Tot	Avg	PF	FO	A	TO	Blk	Stl	Pts	Avg
Norfolk State	11/14/15	*	21	5-8	.625	0-1	.000	3-3	1.000	3	1	4	4.0	2	0	1	0	1	0	13	13.0
Oral Roberts	11/16/15	*	25	9-14	.643	2-3	.667	7-11	.636	4	2	6	5.0	3	0	0	0	1	1	27	20.0
vs. DePaul	11/20/15	*	23	3-11	.272	0-1	.000	1-2	.500	3	2	5	5.0	3	0	0	1	1	0	7	15.7
vs. Hofstra	11/22/15	*	28	8-14	.571	0-0	.000	1-3	.333	3	2	5	5.0	1	0	1	0	3	1	17	16.0
vs. Tulsa	11/23/15	*	27	6-10	.600	1-1	1.000	4-4	1.000	0	3	3	4.6	4	0	0	0	1	1	17	16.2
Lipscomb	11/27/15	*	24	7-7	1.000	0-0	.000	3-3	1.000	1	2	3	4.3	3	0	1	2	1	1	17	16.3
Western Carolina	11/30/15	*	21	3-7	.429	0-0	.000	0-0	.000	1	4	5	4.4	2	0	1	2	1	0	6	14.9
USF	12/5/15	*	19	2-5	.400	0-1	.000	0-2	.000	1	4	5	4.5	2	0	2	1	0	2	4	13.5
Drexel	12/15/15																				
at Clemson	12/18/15																				
vs. St. John's	12/22/15																				
Francis Marion	12/30/15																				
Memphis	1/2/16																				
at Auburn	1/5/16																				
Vanderbilt	1/9/16																				
at Alabama	1/13/16																				
Missouri	1/16/16																				
at Ole Miss	1/19/16																				
at Tennessee	1/23/16																				
Mississippi State	1/26/16																				
Alabama	1/30/16																				
at Georgia	2/2/16																				
Texas A&M	2/6/16																				
LSU	2/10/16																				
Kentucky	2/13/16																				
at Missouri	2/16/16																				
Florida	2/20/16																				
Tennessee	2/24/16																				
at Mississippi State	2/27/16																				
Georgia	3/3/16																				
at Arkansas	3/5/16																				

#### **CAREER STATISTICS**

Season	GP-GS	Min	Avg	FG	FGA	Pct	3FG	3FGA	Pct	FT	FTA	Pct	Off	Def	Tot	Avg	PF	FO	Ast	TO	Blk	Stl	Pts	Avg
2012-13	23-10	304	13.2	38	85	.447	3	10	.300	22	36	.611	28	46	74	3.2	42	1	12	32	13	3	101	4.4
2013-14	33-1	426	12.9	65	121	.537	0	1	.000	29	42	.690	40	94	134	4.1	78	2	13	32	20	13	159	4.8
2014-15	33-26	753	22.8	118	237	.498	8	27	.296	40	55	.727	52	120	172	5.2	74	2	21	45	44	11	284	8.6
2015-16	8-8	188	23.5	43	76	.566	3	7	.429	19	28	.679	16	20	36	4.5	20	0	6	6	9	6	108	13.5
Totals	97-45	1671	17.2	264	519	.509	14	45	.311	110	161	.683	136	280	416	4.3	214	5	52	115	86	33	652	6.7

Season	GP-GS	Min	Avg	FG	FGA	Pct	3FG	3FGA	Pct	FT	FTA	Pct	Off	Def	Tot	Avg	PF	FO	Ast	TO	Blk	Stl	Pts	Avg
2013	15-10	214	14.3	23	59	.390	2	7	.286	19	28	.679	17	35	52	3.5	30	1	5	22	11	2	67	4.5
2014	18-1	241	13.4	36	64	.563	0	1	.000	10	17	.588	19	53	72	4.0	51	2	9	22	12	9	82	4.6
2015	18-16	418	23.2	57	125	.456	4	17	.235	21	29	.724	25	64	89	4.9	46	1	13	19	22	5	139	7.7
Totals	51-27	873	17.1	116	248	.468	6	25	.240	50	<b>74</b>	.676	61	152	213	4.2	127	4	27	63	45	16	288	5.6



#### **KACINAS' CAREER HIGHS**

**Points** 

Career 23, vs. DePaul (Nov. 20, 2015) 23, vs. DePaul (Nov. 20, 2015) Season

Field Goals

Career 9, vs. Hofstra (Nov. 22, 2015) 9, vs. Hofstra (Nov. 22, 2015) Season

Field Goal Attempts

Career 13, vs. DePaul (Nov. 20, 2015) 13, vs. DePaul (Nov. 20, 2015) Season

3-Point Field Goals

2, 3x, last vs. Western Carolina (Nov. 30, 2015) 2, vs. Western Carolina (Nov. 30, 2015) Season

3-Point Field Goal Attempts

Career 5, vs. DePaul (Nov. 20, 2015) Season 5, vs. DePaul (Nov. 20, 2015)

Free Throws

Career 10, vs. DePaul (Nov. 20, 2015) 10, vs. DePaul (Nov. 20, 2015) Season

Free Throw Attempts

Career 15, vs. DePaul (Nov. 20, 2015) 15, vs. DePaul (Nov. 20, 2015) Season

Rebounds

Career 14, vs. Longwood (Nov. 9, 2013) Season 13, vs. Oral Roberts (Nov. 16, 2015)

**Assists** 

Career 3, 4x, last vs. Oklahoma St. (Dec. 6, 2014) 2, twice, last vs. Oral Roberts (Nov. 16, 2015)

Season **Blocks** 

Career 3, vs. Appalachian State (Dec. 19, 2012)

2, vs. DePaul (Nov. 20, 2015) Season

Steals

Career 4, at Marshall (Dec. 1, 2014) 1, 3x, last vs. USF (Dec. 5, 2015) Season

Minutes Played

Career 36, 3x, last vs. Florida (March 4, 2014) 33, 3x, last vs. Hofstra (Nov. 22, 2015) Season

## **#25 - MINDAUGAS KACINAS**

SENIOR | FORWARD | 6'7" | 229 | 3 LETTERS KLAIPEDA. LITHUANIA/WORD OF LIFE FIRE TRADITIONAL SCHOOL

#### **SEASON NOTABLES**

- Ranks seventh in Gamecock history in career field goal percentage (54.6%), after leading the team in the category the last two seasons
- Averaged 2.3 offensive rebounds per game as a junior
- DNP in exhibition vs. Allen due to lower back pain
- Earned the start in the opener vs. Norfolk State, posting eight points, with four rebounds and two assists in 28 minutes
- Recorded his fourth career double double in a win over Oral Roberts, leading the team with 13 rebounds to go with 12 points.
- · Scored a career high with 23 points, while hitting career marks with 10 makes at the foul line on 13 attempts, to lead Gamecocks in win vs. DePaul
- Led the Gamecocks for the second straight game with 18 points and five rebounds in win vs. Hofstra at the
- · Scored 11 points with eight rebounds against Tulsa, and earned a spot on the Paradise Jam all-tournament team for his efforts through the week
- · Another steady performance vs. Lipscomb, scoring 15 points with six rebounds and a block; hit 7-of-10 from the floor vs. the Bisons
- Recorded his fifth career double-double against Western Carolina, hitting 8-of-11 attempts with 11 rebounds

#### 2015-16

Opponent	Date	GS	Min	FG-FGA	Pct	3FG-FGA	Pct	FT-FTA		Off	Def	Tot	Avg	PF	FO	A	TO	Blk	Stl	Pts	Avg
Norfolk State	11/14/15	*	28	2-7	.285	1-3	.333	3-4	.750	3	1	4	4.0	2	0	2	1	0	0	8	8.0
Oral Roberts	11/16/15	*	33	4=10	.400	0-2	.000	4-4	1.000	6	7	13	8.5	2	0	2	2	1	0	12	10.0
vs. DePaul	11/20/15	*	33	6-13	.461	1-5	.200	10-15	.667	4	1	5	7.3	2	0	1	1	2	0	23	14.3
vs. Hofstra	11/22/15	*	31	9-10	.900	0-1	.000	0-1	.000	2	3	5	6.8	3	0	1	2	0	1	18	15.3
vs. Tulsa	11/23/15	*	32	4-6	.667	1-2	.500	2-4	.500	1	7	8	7.0	2	0	2	0	0	0	11	14.4
Lipscomb	11/27/15	*	30	7-10	.700	0-1	.000	1-2	.500	2	4	6	6.8	2	0	0	1	1	0	15	14.5
Western Carolina	11/30/15	*	26	8-11	.727	2-2	1.000	2-2	1.000	5	6	11	7.4	1	0	0	0	0	1	20	15.3
USF	12/5/15	*	28	4-4	1.000	0-0	.000	0-1	.000	2	1	3	6.9	2	0	1	2	0	1	8	14.4
Drexel	12/15/15																				
at Clemson	12/18/15																				
vs. St. John's	12/22/15																				
Francis Marion	12/30/15																				
Memphis	1/2/16																				
at Auburn	1/5/16																				
Vanderbilt	1/9/16																				
at Alabama	1/13/16																				
Missouri	1/16/16																				
at Ole Miss	1/19/16																				
at Tennessee	1/23/16																				
Mississippi State	1/26/16																				
Alabama	1/30/16																				
at Georgia	2/2/16																				
Texas A&M	2/6/16																				
LSU	2/10/16																				
Kentucky	2/13/16																				
at Missouri	2/16/16																				
Florida	2/20/16																				
Tennessee	2/24/16																				
at Mississippi State	2/27/16																				
Georgia	3/3/16																				
at Arkansas	3/5/16																				

#### **CAREER STATISTICS**

Season	GP-GS	Min	Avg	FG	FGA	Pct	3FG	3FGA	Pct	FT	FTA	Pct	Off	Def	Tot	Avg	PF	FO	Ast	TO	Blk	Stl	Pts	Avg
2012-13	31-9	606	19.5	57	110	.518	4	20	.200	34	50	.680	50	66	116	3.7	67	1	21	46	15	10	152	4.9
2013-14	34-27	818	24.1	70	126	.556	0	2	.000	50	77	.649	80	95	175	5.1	103	4	12	53	21	31	190	5.6
2014-15	33-0	710	21.5	74	132	.561	9	29	.310	43	59	.729	77	91	168	5.1	82	3	18	34	14	20	200	6.1
2015-16	8-8	241	30.1	44	71	.620	5	16	.313	22	32	.688	25	30	55	6.9	16	0	9	9	4	4	115	14.4
Totals	106-44	2375	22.4	245	439	.558	18	67	.269	149	218	.683	232	282	514	4.8	268	8	60	142	54	65	657	6.2

Season	GP-GS	Min	Avg	FG	FGA	Pct	3FG	3FGA	Pct	FT	FTA	Pct	Off	Def	Tot	Avg	PF	FO	Ast	TO	Blk	Stl	Pts	Avg
2013	17-4	255	15.0	16	40	.400	1	7	.143	11	16	.688	14	27	41	2.4	32	0	7	18	2	4	44	2.6
2014	18-11	382	21.2	34	57	.596	0	0	.000	24	36	.667	38	38	76	4.2	58	2	2	23	13	20	92	5.1
2015	18-0	375	20.8	40	72	.556	6	18	.333	19	30	.633	37	42	79	4.4	50	2	9	17	7	6	105	5.8
Totals	53-15	1012	19.1	90	169	.533	7	25	.280	54	82	.659	89	107	196	<b>3.</b> 7	140	4	18	58	22	30	241	4.5



## **#20 - JUSTIN MCKIE**

JUNIOR | GUARD | 6'4" | 197 | 2 LETTERS COLUMBIA, S.C./IRMO

#### **SEASON NOTABLES**

- Put up career numbers in every major category as a sophomore, averaging 3.2 points and 1.8 rebounds in 11.3 minutes per game
- Tallied three points and three assists in exhibition vs. Allen
- Saw action in the opener vs. Norfolk State, scoring five points and collecting one rebound
- Played a season high 19 minutes vs. Lipscomb, scoring six points and dishing a career-high five assists

#### MCKIE'S CAREER HIGHS

Points

Career 12, at Marshall (Dec. 1, 2014) Season 6, vs. Lipscomb (Nov. 27, 2015)

Field Goals

Career 5, at Marshall (Dec. 1, 2014) Season 3, vs. Lipscomb (Nov. 27, 2015)

Field Goal Attempts

Career 8, at Marshall (Dec. 1, 2014)

Season 6, twice, last vs. Lipscomb (Nov. 27, 2015)

3-Point Field Goals

Career 2, twice, last vs. UNC Asheville (Nov. 26, 2014)

Season 1, vs. Norfolk State (Nov. 14, 2015)

3-Point Field Goal Attempts

Career 3, 3x, last vs. Oral Roberts (Nov. 16, 2015) Season 3, twice, last vs. Lipscomb (Nov. 27, 2015)

Free Throws

Career 4, vs. Florida (Jan. 7, 2015) Season 2, vs. Norfolk State (Nov. 14, 2015)

Free Throw Attempts

Career 4, twice, last vs. Florida (Jan. 7, 2015) Season 2, twice, last vs. Western Carolina (Nov. 30, 2015)

Rebounds

Career 4, 6x, last vs. Miss. State (Feb. 28, 2015) Season 2, twice, last vs. USF (Dec. 5, 2015)

Season 2

Assists

Career 5, vs. Lipscomb (Nov. 27, 2015)

Season 5, vs. Lipscomb (Nov. 27, 2015)

Blocks

Career 1, vs. Oklahoma St. (Dec. 6, 2014) Season -

Steals

Career 2, vs. Oklahoma St. (Dec. 6, 2014)

Season 1, vs. Lipscomb (Nov. 27, 2015)

Minutes Played

Career 23, vs. Miss. State (Feb. 28, 2015) Season 19, vs. Lipscomb (Nov. 27, 2015)

#### 2015-16

Opponent	Date	GS	Min	FG-FGA	Pct	3FG-FGA	Pct	FT-FTA	Pct	Off	Def	Tot	Avg	PF	FO	A	то	Blk	Stl	Pts	Avg
Norfolk State	11/14/15		3	1-2	.500	1-2	.500	2-2	1.000	0	1	1	1.0	0	0	0	0	0	0	5	5.0
Oral Roberts	11/16/15		12	0-6	.000	0-3	.000	0-0	.000	1	1	2	1.5	2	0	0	0	0	0	0	2.5
vs. DePaul	11/20/15		8	0-0	.000	0-0	.000	0-0	.000	0	1	1	1.3	0	0	0	0	0	0	0	1.7
vs. Hofstra	11/22/15		-	-	-	-	-	-	-Dì	NP - (	Coach's	Decis	on -	-	-	-	-	-	-	-	-
vs. Tulsa	11/23/15		2	0-0	.000	0-0	.000	0-0	.000	0	0	0	1.0	0	0	0	0	0	0	0	1.3
Lipscomb	11/27/15		19	3-6	.500	0-3	.000	0-0	.000	0	1	1	1.0	2	0	5	0	0	1	6	2.2
Western Carolina	11/30/15		10	0-3	.000	0-1	.000	1-2	.500	0	0	0	0.8	1	0	4	0	0	0	1	2.0
USF	12/5/15		7	0-0	.000	0-0	.000	0-0	.000	0	2	2	1.0	0	0	0	0	0	0	0	1.7
Drexel	12/15/15																				
at Clemson	12/18/15																				
vs. St. John's	12/22/15																				
Francis Marion	12/30/15																				
Memphis	1/2/16																				
at Auburn	1/5/16																				
Vanderbilt	1/9/16																				
at Alabama	1/13/16																				
Missouri	1/16/16																				
at Ole Miss	1/19/16																				
at Tennessee	1/23/16																				
Mississippi State	1/26/16																				
Alabama	1/30/16																				
at Georgia	2/2/16																				
Texas A&M	2/6/16																				
LSU	2/10/16																				
Kentucky	2/13/16																				
at Missouri	2/16/16																				
Florida	2/20/16																				
Tennessee	2/24/16																				
at Mississippi State	2/27/16																				
Georgia	3/3/16																				
at Arkansas	3/5/16																				

#### **CAREER STATISTICS**

Season	GP-GS	Min	Avg	FG	FGA	Pct	3FG	3FGA	Pct	FT	FTA	Pct	Off	Def	Tot	Avg	PF	FO	Ast	TO	Blk	Stl	Pts	Avg
2013-14	17-0	80	4.7	3	17	.176	1	8	.125	2	4	.500	4	12	16	0.9	8	0	5	5	0	3	9	0.5
2014-15	25-0	282	11.3	26	67	.388	11	36	.306	18	23	.783	11	33	44	1.8	20	0	8	11	3	9	81	3.2
2015-16	7-0	61	8.7	4	17	.235	1	9	.111	3	4	.750	1	6	7	1.0	5	0	9	0	0	1	12	1.7
Totals	49-0	423	8.6	33	101	327	13	53	245	23	31	742	16	51	67	1.4	33	0	22	16	3	13	102	2.1

Season	GP-GS	Min	Avg	FG	<b>FGA</b>	Pct	3FG	3FGA	Pct	FT	FTA	Pct	Off	Def	Tot	Avg	PF	FO	Ast	TO	Blk	Stl	Pts	Avg
2014	9-0	56	6.2	2	11	.182	1	5	.200	0	0	.000	1	9	10	1.1	7	0	5	5	0	2	5	0.6
2015	12-0	130	10.8	5	21	.238	2	11	.182	6	6 1	.000	6	12	18	1.5	10	0	1	6	1	2	18	1.5
Totals	21-0	186	8.9	7	32	.219	3	16	.188	6	61	.000	7	21	28	1.3	17	0	6	11	1	4	213	1.1



#### **NOTICE'S CAREER HIGHS**

#### **Points** Career

27, at Marshall (Dec. 1, 2014)

18, vs. Oral Roberts (Nov. 16, 2015) Season

#### Field Goals

Career 10, at Marshall (Dec. 1, 2014)

6, twice, last vs. USF (Dec. 5, 2015) Season

#### Field Goal Attempts

Career 18, twice, last at LSU (Jan. 28, 2015) 16, vs. Lipscomb (Nov. 27, 2015) Season

#### 3-Point Field Goals

5, vs. Clemson (Dec. 20, 2014) Career 4, vs. Oral Roberts (Nov. 16, 2015) Season

#### 3-Point Field Goal Attempts

Career 11, twice, last at Alabama (Feb. 24, 2015) Season 7, vs. Oral Roberts (Nov. 16, 2015)

#### Free Throws

Career 7, twice, last vs. Tulsa (Nov. 23, 2015)

Season 7, vs. Tulsa (Nov. 23, 2015)

#### Free Throw Attempts

Career 10, twice, last vs. Tulsa (Nov. 23, 2015)

7, vs. Tulsa (Nov. 23, 2015) Season

#### Rebounds

Career 8, vs. Auburn (March 12, 2014) 5, vs. Lipscomb (Nov. 27, 2015)

#### Season **Assists**

8, vs. SC State (Jan. 3, 2014) Career

Season 5, vs. Lipscomb (Nov. 27, 2015)

#### **Blocks**

Career 1, 8x, vs. Lipscomb (Nov. 27, 2015) Season 1, vs. Lipscomb (Nov. 27, 2015)

#### Steals

Career 3, 4x, last, vs. Lipscomb (Nov. 27, 2015)

3, vs. Lipscomb (Nov. 27, 2015) Season

#### Minutes Played

Career 40, vs. Texas A&M (Feb. 21, 2015) 29, vs. Tulsa (Nov. 23, 2015) Season

## **#10 - DUANE NOTICE**

JUNIOR | GUARD | 6'2" | 218 | 2 LETTERS WOODBRIDGE, ONTARIO, CANADA/ST, THOMAS MORE

#### **SEASON NOTABLES**

- Is Carolina's top returning scorer after averaging 11.7 points per game last season, posting 20 double-figure scoring games, including three 20-point performances
- Also team's top returning threat from beyond the arc after hitting 36.3 percent of his attempts from 3 last
- Scored three points, dished two assists in exhibition vs. Allen
- Scored a team high 14 points off the bench vs. Norfolk State, hitting three 3s and dishing three assists in 20
- Hit four 3-pointers and scored 18 points in a win over Oral Roberts
- Perfect 2-of-2 from 3-point range in win vs. DePaul, scoring 11 points, all in the first half
- Converted a career-high 7-of-10 attempts from the free throw line against Tulsa, finishing with 11 points
- Season high five assists to go along with 16 points and matched a career high with three steals in win vs.
- Went for 15 points in just 19 minutes off the bench against USF, converting 6-of-8 attempts from the field

#### 2015-16

Opponent	Date	GS	Min	FG-FGA	Pct	3FG-FGA	Pct	FT-FTA	Pct	Off	Def	Tot	Avg	PF	FO	A	TO	Blk	Stl	Pts	Avg
Norfolk State	11/14/15		20	4-11	.364	3-6	.500	3-3	1.000	1	2	3	3.0	3	0	3		0	0	14	14.0
Oral Roberts	11/16/15		27	6-12	.500	4-7	.571	2-2	1.000	1	3	4	3.5	1	0	0	1	0	2	18	16.0
vs. DePaul	11/20/15		23	3-8	.375	2-2	1.000	3-4	.750	1	1	2	3.0	2	0	3	1	0	1	11	14.3
vs. Hofstra	11/22/15		25	2-7	.285	1-2	.500	2-2	1.000	1	0	1	2.5	0	0	3	0	0	1	7	12.5
vs. Tulsa	11/23/15		29	2-7	.285	0-1	.000	7-10	.700	0	0	0	2.0	0	0	1	1	0	0	11	12.2
Lipscomb	11/27/15		24	5-16	.312	2-6	.333	4-5	.800	2	3	5	2.5	2	0	5	0	1	3	16	12.8
Western Carolina	11/30/15		12	3-6	.500	1-4	.250	0-0	.000	0	0	0	2.1	2	0	0	2	0	0	7	12.0
USF	12/5/15		19	6-8	.750	2-4	.500	1-1	1.000	0	3	3	2.3	0	0	2	1	0	1	15	12.4
Drexel	12/15/15																				
at Clemson	12/18/15																				
vs. St. John's	12/22/15																				
Francis Marion	12/30/15																				
Memphis	1/2/16																				
at Auburn	1/5/16																				
Vanderbilt	1/9/16																				
at Alabama	1/13/16																				
Missouri	1/16/16																				
at Ole Miss	1/19/16																				
at Tennessee	1/23/16																				
Mississippi State	1/26/16																				
Alabama	1/30/16																				
at Georgia	2/2/16																				
Texas A&M	2/6/16																				
LSU	2/10/16																				
Kentucky	2/13/16																				
at Missouri	2/16/16																				
Florida	2/20/16																				
Tennessee	2/24/16																				
at Mississippi State	2/27/16																				
Georgia	3/3/16																				
at Arkansas	3/5/16																				

#### **CAREER STATISTICS**

Season	GP-GS	Min	Avg	FG	<b>FGA</b>	Pct	3FG	3FGA	Pct	FT	FTA	Pct	Off	Def	Tot	Avg	PF	FO	Ast	TO	Blk	Stl	Pts	Avg
2013-14	34-22	856	25.2	90	237	.380	21	58	.362	78	116	.672	35	64	99	2.9	72	2	99	89	4	20	279	8.2
2014-15	33-33	987	29.9	127	337	.377	61	168	.363	72	91	.791	20	67	87	2.6	61	0	89	60	4	29	387	11.7
2015-16	8-0	179	22.4	31	75	.413	15	32	.469	22	27	.815	6	12	18	2.3	10	0	17	6	1	8	99	12.4
Totals	75-55	2022	27.0	248	649	382	97	258	376	172	234	735	61	143	204	27	143	2	205	155	9	57	765	10.2

Season	GP-GS	Min	Avg	FG	FGA	Pct	3FG	3FGA	Pct	FT	FTA	Pct	Off	Def	Tot	Avg	PF	FO	Ast	TO	Blk	Stl	Pts	Avg
2014	18-14	516	28.7	48	133	.361	8	30	.267	46	71	.648	19	34	53	2.9	41	1	50	58	1	11	150	8.3
2015	17-17	511	30.1	58	184	.315	31	98	.316	24	33	.727	11	33	44	2.6	33	0	43	28	2	10	171	10.1
Totals	35-31	1027	29.3	106	317	.334	39	128	.305	70	104	.673	30	67	97	2.8	74	1	93	86	3	21	321	9.2



#### THORNWELL'S CAREER HIGHS

#### **Points**

Career 26, at Georgia (Jan. 22, 2014) Season 16, vs. Tulsa (Nov. 23, 2015)

#### Field Goals

Career 9, 2x, last at Mississippi State (March 8, 2014)

Season 6, vs. USF (Dec. 5, 2015)

#### Field Goal Attempts

Career 24, vs. Charlotte (Nov. 21, 2014) Season 15, vs. Oral Roberts (Nov. 16, 2015)

#### 3-Point Field Goals

Career 4, twice, last vs. Missouri (March 11, 2015)

Season 2, 3x, last vs. USF (Dec. 5, 2015)

#### 3-Point Field Goal Attempts

Career 10, twice, last vs. Charlotte (Nov. 21, 2014)

Season 7, vs. USF (Dec. 5, 2015)

#### Free Throws

Career 10, twice, last vs. Georgia (Feb. 22, 2014) Season 7, vs. Norfolk State (Nov. 14, 2015)

#### Free Throw Attempts

Career 13, vs. Manhattan (Dec. 17, 2013) Season 9, vs. Norfolk State (Nov. 14, 2015)

#### Rebounds

Career 11, 2x, last at Mississippi State (March 8, 2014)

Season 10, vs. DePaul (Nov. 20, 2015)

Assists

Career 9, vs. Auburn (Feb. 5, 2014)

Season 7, vs. Oral Roberts (Nov. 16, 2015)

Blocks

Career 2, 6x, last vs. North Carolina A&T (Dec. 30, 2014)

Season **Steals** 

Career 6, vs. UNC Asheville (Nov. 26, 2014)

Season 5, vs. Tulsa (Nov. 23, 2015)

Minutes Played

Career 40, vs. Georgia (Feb. 22, 2014) Season 33, vs. Hofstra (Nov. 22, 2015)

## **#0 - SINDARIUS THORNWELL**

JUNIOR | GUARD | 6'5" | 215 | 2 LETTERS LANCASTER, S.C./OAK HILL ACADEMY (WILSON, VA.)

#### **SEASON NOTABLES**

- Enters this season healthy after dealing with knee tendonitis last season
- Has 821 career points entering his junior campaign
- Has scored in double figures in 45 of his 67 career games, including nine 20-point performances
- Led all scorers with 17 points, while collecting three rebounds in exhibition vs. Allen
- Along with Notice, led the team with 14 points, hitting a three and posting a 7-of-9 effort from the free throw line, while also dishing two assists with three steals in opener vs. Norfolk State
- Passed out seven assists without committing a turnover in a win over Oral Roberts
- ullet Posted fourth-career double-double with 10 points and a team high 10 rebounds in win vs. DePaul; also collected two steals vs. the Blue Demons
- 14 points on 4-of-8 shooting vs. Hofstra, also pulled down team high nine rebounds with a team best six assists vs. the Pride
- Scored season highs with 16 points with five steals in the Paradise Jam championship against Tulsa, and earned tournament MVP honors
- Came two rebounds shy of a double-double against Western Carolina, adding in 10 points and three assists
- Hit a season-high six field goals against USF, finishing with 15 points

## 2015-16

Opponent	Date	GS	Min	FG-FGA	Pct	3FG-FGA	Pct	FT-FTA	Pct	Off	Def	Tot	Avg	PF	FO	A	TO	Blk	Stl	Pts	Avg
Norfolk State	11/14/15	*	31	3-9	.333	1-3	.333	7-9	.778	0	4	4	4.0	2	0	2	3	0	3	14	14.0
Oral Roberts	11/16/15	*	32	3-15	.200	1-4	.250	4-6	.667	1	2	3	3.5	1	0	7	0	0	0	11	12.5
vs. DePaul	11/20/15	*	31	4-10	.400	0-1	.000	2-3	.667	3	7	10	5.7	3	0	3	3	0	2	10	11.7
vs. Hofstra	11/22/15	*	33	4-8	.500	0-2	.000	6-8	.750	1	8	9	6.5	1	0	6	0	0	0	14	12.3
vs. Tulsa	11/23/15	*	30	4-10	.400	2-4	.500	606	1.000	0	3	3	5.8	3	0	2	2	0	5	16	13.0
Lipscomb	11/27/15	*	30	0-5	.000	0-3	.000	2-4	.500	0	5	5	5.7	2	0	6	4	0	2	2	11.2
Western Carolina	11/30/15	*	25	3-12	.250	2-6	.333	2-2	1.000	2	6	8	6.0	0	0	3	3	0	2	10	11.0
USF	12/5/15	*	27	6-13	.462	2-7	.286	1-1	1.000	0	0	0	5.3	2	0	2	1	0	0	15	11.5
Drexel	12/15/15																				
at Clemson	12/18/15																				
vs. St. John's	12/22/15																				
Francis Marion	12/30/15																				
Memphis	1/2/16																				
at Auburn	1/5/16																				
Vanderbilt	1/9/16																				
at Alabama	1/13/16																				
Missouri	1/16/16																				
at Ole Miss	1/19/16																				
at Tennessee	1/23/16																				
Mississippi State	1/26/16																				
Alabama	1/30/16																				
at Georgia	2/2/16																				
Texas A&M	2/6/16																				
LSU	2/10/16																				
Kentucky	2/13/16																				
at Missouri	2/16/16																				
Florida	2/20/16																				
Tennessee	2/24/16																				
at Mississippi State	2/27/16																				
Georgia	3/3/16																				
at Arkansas	3/5/16																				

#### **CAREER STATISTICS**

Season	GP-GS	Min	Avg	FG	<b>FGA</b>	Pct	3FG	3FGA	Pct	FT	FTA	Pct	Off	Def	Tot	Avg	PF	FO	Ast	TO	Blk	Stl	Pts	Avg
2013-14	34-34	1007	29.6	143	370	.386	37	100	.370	131	178	.736	48	91	139	4.1	100	2	101	106	21	40	454	13.4
2014-15	33-33	1011	30.6	114	335	.340	38	142	.268	101	141	.716	50	111	161	4.9	83	3	73	71	11	43	367	11.1
2015-16	8-8	239	29.9	27	82	.329	8	30	.267	30	39	.769	7	35	42	5.3	14	0	31	16	0	14	92	11.5
Totals	75-75	2257	30 1	284	787	361	83	272	305	262	358	732	105	237	342	46	197	5	205	193	32	97	913	12.2

Season	GP-GS	Min	Avg	FG	FGA	Pct	3FG	3FGA	Pct	FT	FTA	Pct	Off	Def	Tot	Avg	PF	FO	Ast	TO	Blk	Stl	Pts	Avg
2014	18-18	597	33.2	90	229	.393	21	60	.350	79	105	.752	29	56	85	4.7	55	2	72	75	13	21	280	15.6
2015	18-18	578	32.1	55	180	.306	23	83	.277	58	76	.763	24	52	76	4.2	47	2	39	44	3	19	191	10.6
Totals	36-36	1175	32.6	145	409	.355	44	143	.308	137	181	.757	53	108	161	4.5	102	4	111	119	16	40	471	13.1



## **#1 MARCUS STROMAN**

SOPHOMORE | GUARD | 6'2" | 185 | 1 LETTER COLUMBIA, S.C./KEENAN

#### **SEASON NOTABLES**

- Returns as team's top assist maker after posting 3.1 per game as a freshman last season
- Dished a team-high five assists and collected three steals in exhibition vs. Allen
- Scored five points, with three rebounds and two assists in 17 minutes off the bench vs. Norfolk State
- Scored season high seven points in win vs. DePaul
- DNP vs. Lipscomb due to an outside left quad strain
- Picked four steals in a win over Western Carolina, a new career high

#### STROMAN'S CAREER HIGHS

#### **Points** Career

10, twice, last at Arkansas (Feb. 3, 2015)

Season 7, vs. DePaul (Nov. 20, 2015)

#### Field Goals

Career 4, vs. Akron (Nov. 23, 2014) Season 2, vs. DePaul (Nov. 20, 2015)

#### Field Goal Attempts

Career 9, at Arkansas (Feb. 3, 2015) Season 6, vs. DePaul (Nov. 20, 2015)

#### 3-Point Field Goals

Career 1, 3x last, vs. DePaul (Nov. 20, 2015) Season 1, twice, last vs. DePaul (Nov. 20, 2015)

#### 3-Point Field Goal Attempts

Career 3, 3x, last vs. DePaul (Nov. 20, 2015)

Season 3, vs. DePaul (Nov. 20, 2015)

#### Free Throws

Career 5, vs. Missouri (March 11, 2015) Season 2, twice, last vs. DePaul (Nov. 20, 2015)

#### Free Throw Attempts

Career 6, vs. Cornell (Nov. 20, 2014) Season 4, vs. Norfolk State (Nov. 14, 2015)

#### Rebounds

Career 8, vs. Oklahoma St. (Dec. 6, 2014) Season 3, 4x, last vs. USF (Dec. 5, 2015)

#### Assists

Career 8, vs. Coker (Dec. 21, 2014)

Season 3, twice, last vs. USF (Dec. 5, 2015)

#### Blocks

Career 1, 5x, last vs. USF (Dec. 5, 2015)
Season 1, twice, last vs. USF (Dec. 5, 2015)

Steals

#### Steans

Career 4, vs. Western Carolina (Nov. 30, 2015) Season 4, vs. Western Carolina (Nov. 30, 2015)

#### Minutes Played

Career 29, vs. Florida (Jan. 7, 2015) Season 22, vs. Oral Roberts (Nov. 16, 2015)

#### 2015-16

Opponent	Date	GS	Min	FG-FGA	Pct	3FG-FGA	Pct	FT-FTA	Pct	Off	Def	Tot	Avg	PF	FO	A	TO	Blk	Stl	Pts	Avg
Norfolk State	11/14/15		17	1-1	1.000	1-1	1.000	2-4	.500	1	2	3	3.0	0	0	2	2	0	0	5	5.0
Oral Roberts	11/16/15		22	0-3	.000	0-1	.000	0-0	.000	1	0	1	2.0	1	0	1	0	0	0	0	2.5
vs. DePaul	11/20/15		18	2-6	.333	1-3	.333	2-2	1.000	0	3	3	2.3	2	0	0	1	0	0	7	4.0
vs. Hofstra	11/22/15		15	0-1	.000	0-0	.000	0-0	.000	1	0	1	2.0	4	0	2	0	0	1	0	3.0
vs. Tulsa	11/23/15		19	1-1	1.000	0-0	.000	0-2	.000	0	2	2	2.0	1	0	1	3	0	0	2	2.8
Lipscomb	11/27/15		-	-	-	-	-	-	DN	JP - C	Quad I	njury	-	-	-	-	-	-	-	-	-
Western Carolina	11/30/15		21	0-2	.000	0-0	.000	1-2	.500	0	3	3	2.2	0	0	3	3	1	4	1	2.5
USF	12/5/15		10	1-1	1.000	0-0	.000	0-0	.000	1	2	3	2.3	0	0	3	1	1	0	2	2.4
Drexel	12/15/15																				
at Clemson	12/18/15																				
vs. St. John's	12/22/15																				
Francis Marion	12/30/15																				
Memphis	1/2/16																				
at Auburn	1/5/16																				
Vanderbilt	1/9/16																				
at Alabama	1/13/16																				
Missouri	1/16/16																				
at Ole Miss	1/19/16																				
at Tennessee	1/23/16																				
Mississippi State	1/26/16																				
Alabama	1/30/16																				
at Georgia	2/2/16																				
Texas A&M	2/6/16																				
LSU	2/10/16																				
Kentucky	2/13/16																				
at Missouri	2/16/16																				
Florida	2/20/16																				
Tennessee	2/24/16																				
at Mississippi State	2/27/16																				
Georgia	3/3/16																				
at Arkansas	3/5/16																				

#### **CAREER STATISTICS**

Season	GP-GS	Min	Avg	FG	FGA	Pct	3FG	3FGA	Pct	FT	FTA	Pct	Off	Def	Tot	Avg	PF	FO	Ast	TO	Blk	Stl	Pts	Avg
2014-15	28-0	573	20.5	39	104	.375	2	18	.111	41	63	.651	16	57	73	2.6	61	0	87	57	4	22	121	4.3
2015-16	7-0	122	17.4	5	15	.333	2	5	.400	5	8	.625	4	12	16	2.3	8	0	12	10	2	5	17	2.4
Totals	35-0	695	19.9	44	119	.370	4	23	.174	46	71	.648	20	69	89	2.5	69	0	99	67	6	27	138	3.9

Season	GP-GS	Min	Avg	FG	FGA	Pct	3FG	3FGA	Pct	FT	FTA	Pct	Off	Def	Tot	Avg	PF	FO	Ast	TO	Blk	Stl	Pts	Avg
2015	13-0	253	19.5	16	49	.327	1	11	.091	16	25	.640	5	17	22	1.7	31	0	34	24	2	10	49	3.8



## **BLANTON'S SEASON HIGHS** *Points*

2, vs. USF (Dec. 5, 2015)

Field Goals

Field Goal Attempts

2, vs. Western Carolina (Nov. 30, 2015)

3-Point Field Goals

3-Point Field Goal Attempts

1, vs. USF (Dec. 5, 2015)

Free Throws

2, vs. USF (Dec. 5, 2015)

Free Throw Attempts

2 vs. USF (Dec. 5, 2015) **Rebounds** 

Reboullas

1, vs. USF (Dec. 5, 2015)

Assists

1, twice, last vs. Western Carolina (Nov. 30, 2015)

**Blocks** 

Steals

1, twice, last vs. USF (Dec. 5, 2015)

Minutes Played

7, vs. Western Carolina (Nov. 30, 2015)

## **#5 TEMARCUS BLANTON**

R-FRESHMAN | GUARD | 6'5" | 215 | HS LOCUST GROVE, GA./LUELLA

#### **SEASON NOTABLES**

- ullet Returns after suffering a season-ending hip injury which required surgery during the 2014-15 preseason
- Scored seven points in just six minutes in exhibition vs. Allen
- Played seven minutes against Western Carolina, recording his first two career field goal attempts and a steal
- Scored his first career points in the win over USF, playing six minutes against the Bulls

## 2015-16

Opponent	Date	GS	Min	FG-FGA	Pct	3FG-FGA	Pct	FT-FTA	Pct	Off	Def	Tot	Avg	PF	FO	A	TO	Blk	Stl	Pts	Avg
Norfolk State	11/14/15		1	0-0	.000	0-0	.000	0-0	.000	0	0	0	0.0	1	0	1	0	0	0	0	0.0
Oral Roberts	11/16/15		1	0-0	.000	0-0	.000	0-0	.000	0	0	0	0.0	1	0	0	0	0	0	0	0.0
vs. DePaul	11/20/15		-	-	-	-	-	-	-Dì	NP - (	Coach's	Decis	on -	-	-	-	-	-	-	-	-
vs. Hofstra	11/22/15		-	-	-	-	-	-	-Dì	NP - (	Coach's	Decis	on -	-	-	-	-	-	-	-	-
vs. Tulsa	11/23/15		-	-	-	-	-	-	-Dì	NP - (	Coach's	Decis	on -	-	-	-	-	-	-	-	-
Lipscomb	11/27/15		5	0-0	.000	0-0	.000	0-0	.000	0	0	0	0.0	1	0	0	1	0	0	0	0.0
Western Carolina	11/30/15		7	0-2	.000	0-0	.000	0-0	.000	0	0	0	0.0	0	0	1	0	0	1	0	0.0
USF	12/5/15		6	0-1	.000	0-0	.000	2-2	1.000	0	1	1	0.2	0	0	0	0	0	1	2	0.4
Drexel	12/15/15																				
at Clemson	12/18/15																				
vs. St. John's	12/22/15																				
Francis Marion	12/30/15																				
Memphis	1/2/16																				
at Auburn	1/5/16																				
Vanderbilt	1/9/16																				
at Alabama	1/13/16																				
Missouri	1/16/16																				
at Ole Miss	1/19/16																				
at Tennessee	1/23/16																				
Mississippi State	1/26/16																				
Alabama	1/30/16																				
at Georgia	2/2/16																				
Texas A&M	2/6/16																				
LSU	2/10/16																				
Kentucky	2/13/16																				
at Missouri	2/16/16																				
Florida	2/20/16																				
Tennessee	2/24/16																				
at Mississippi State	2/27/16																				
Georgia	3/3/16																				
at Arkansas	3/5/16																				

#### **CAREER STATISTICS**

Season	GP-GS	Min	Avg	FG	FGA	Pct	3FG	3FGA	Pct	FT	FTA	Pct	Off	Def	Tot	Avg	PF	FO	Ast	TO	Blk	Stl	Pts	Avg
2015-16	5-0	20	4.0	0	3	.000	0	1	.000	2	2 1	.000	0	1	0	0.2	3	0	2	1	0	2	2	0.4

#### **CAREER SEC STATISTICS**



## COBB'S SEASON HIGHS

Points

6, vs. Oral Roberts (Nov. 16, 2015)

Field Goals

3, vs. Oral Roberts (Nov. 16, 2015)

Field Goal Attempts

4, vs. Western Carolina (Nov. 30, 2015)

**3-Point Field Goals** 

3-Point Field Goal Attempts

Free Throws

#### Free Throw Attempts

2, vs. Western Carolina (Nov. 30, 2015)

#### Rebounds

3, 3x, last vs. Tulsa (Nov. 23, 2015) **Assists** 

1, vs. USF (Dec. 5, 2015) **Blocks** 

Steals

1, vs. Norfolk State (Nov. 14, 2015)

Minutes Played

12, vs. Oral Roberts (Nov. 16, 2015)

## **#23 ERIC COBB**

FRESHMAN | FORWARD | 6'9" | 296 | HS

JACKSONVILLE, FLA./ST. FRANCIS ACADEMY (BALTIMORE)

#### **SEASON NOTABLES**

- Noted as a true post player who has the ability to play with his back to the basket
- 4-star prospect by several outlets
- Led the team with 14 rebounds, while adding eight points in exhibition vs. Allen
- Saw action vs. Norfolk State, scored two points
- Earned extended playing time with an efficient day against Oral Roberts, with six points and three rebounds in 12 minutes
- Saw action vs. DePaul, collecting three rebounds
- Hit a pair of field goals in a win over Western Carolina


#### 2015-16

Opponent	Date	GS	Min	FG-FGA		3FG-FGA	Pct	FT-FTA			Def	Tot	Avg				TO	Blk	Stl		Avg
Norfolk State	11/14/15		8	1-1	1.000	0-0	.000	0-1	.000	0	1	1	1.0	2	0	0	1	0	1	2	2.0
Oral Roberts	11/16/15		12	3-3	1.000	0-0	.000	0-0	.000	2	1	3	2.0	1	0	0	1	0	0	8	5.0
vs. DePaul	11/20/15		11	0-0	.000	0-0	.000	0-0	.000	0	3	3	2.3	0	0	0	0	0	0	0	2.7
vs. Hofstra	11/22/15		4	1-2	.500	0-0	.000	0-0	.000	0	0	0	1.8	1	0	0	0	0	0	2	2.5
vs. Tulsa	11/23/15		9	1-2	.500	0-0	.000	0-0	.000	0	3	3	2.0	4	0	0	2	0	0	2	2.4
Lipscomb	11/27/15		2	0-0	.000	0-0	.000	0-0	.000	0	1	1	1.8	0	0	0	0	0	0	0	2.0
Western Carolina	11/30/15		10	2-4	.500	0-0	.000	0-2	.000	1	0	1	1.7	0	0	0	1	0	0	4	2.3
USF	12/5/15		8	0-0	.000	0-0	.000	0-0	.000	0	1	1	1.6	1	0	1	1	0	0	0	2.0
Drexel	12/15/15																				
at Clemson	12/18/15																				
vs. St. John's	12/22/15																				
Francis Marion	12/30/15																				
Memphis	1/2/16																				
at Auburn	1/5/16																				
Vanderbilt	1/9/16																				
at Alabama	1/13/16																				
Missouri	1/16/16																				
at Ole Miss	1/19/16																				
at Tennessee	1/23/16																				
Mississippi State	1/26/16																				
Alabama	1/30/16																				
at Georgia	2/2/16																				
Texas A&M	2/6/16																				
LSU	2/10/16																				
Kentucky	2/13/16																				
at Missouri	2/16/16																				
Florida	2/20/16																				
Tennessee	2/24/16																				
at Mississippi State	2/27/16																				
Georgia	3/3/16																				
at Arkansas	3/5/16																				

#### **CAREER STATISTICS**

Season	GP-GS	Min	Avg	FG	FGA	Pct	3FG 3I	FGA	Pct	FT	FTA	Pct	Off	Def	Tot	Avg	PF	FO	Ast	TO	Blk	Stl	Pts	Avg
2015-16	8-0	64	8.0	8	12	.667	0	0	.000	0	3	.000	3	10	13	1.6	12	0	1	6	0	1	16	2.0

#### **CAREER SEC STATISTICS**



**DOBY'S SEASON HIGHS** 

Field Goals

Points

Field Goal Attempts

1, vs. Lipscomb (Nov. 27, 2015)

3-Point Field Goals

3-Point Field Goal Attempts

Free Throws

Free Throw Attempts

Rebounds

1, vs. Lipscomb (Nov. 27, 2015)

Assists

**Blocks** 

1, vs. Western Carolina (Nov. 30, 2015)

Steals

Minutes Played

4, vs. Western Carolina (Nov. 30, 2015)

## **#2 RAYMOND DOBY**

FRESHMAN | FORWARD | 6'6" | 233 | HS CAHOKIA, ILL./MONTROSE CHRISTIAN SCHOOL

#### **SEASON NOTABLES**

- 3-star prospect who will provide size and athleticism in the front court
- Collected one steal and one rebound in exhibition vs. Allen
- Played four minutes against Western Carolina, recording his first career block

Opponent	Date	GS	Min	FG-FGA	Pct	3FG-FGA	Pct	FT-FTA	Pct	Off	Def	Tot	Avg	PF	FO	Α	TO	Blk	Stl	Pts	Avg
Norfolk State	11/14/15		-	-	-	-	-	-	-D	NP - (	Coach's	Deciso	on -	-	-	-	-	-	-	-	-
Oral Roberts	11/16/15		1	0-0	.000	0-0	.000	0-0	.000	0	0	0	0.0	1	0	0	0	0	0	0	0.0
vs. DePaul	11/20/15		1	0-0	.000	0-0	.000	0-0	.000	0	0	0	0.0	3	0	0	0	0	0	0	0.0
vs. Hofstra	11/22/15		-	-	-	-	-	-	-D	NP - (	Coach's	Decis	on -	-	-	-	-	-	-	-	-
vs. Tulsa	11/23/15		-	-	-	-	-	-	-D	NP - (	Coach's	Deciso	on -	-	-	-	-	-	-	-	-
Lipscomb	11/27/15		2	0-1	.000	0-0	.000	0-0	.000	0	1	1	0.3	0	0	0	0	0	0	0	0.0
Western Carolina	11/30/15		4	0-0	.000	0-0	.000	0-0	.000	0	0	0	0.3	0	0	0	0	1	0	0	0.0
USF	12/5/15		-	-	-	-	-	-	-D	NP - 1	Back Sp	asms-	-	-	-	-	-	-	-	-	
Drexel	12/15/15																				
at Clemson	12/18/15																				
vs. St. John's	12/22/15																				
Francis Marion	12/30/15																				
Memphis	1/2/16																				
at Auburn	1/5/16																				
Vanderbilt	1/9/16																				
at Alabama	1/13/16																				
Missouri	1/16/16																				
at Ole Miss	1/19/16																				
at Tennessee	1/23/16																				
Mississippi State	1/26/16																				
Alabama	1/30/16																				
at Georgia	2/2/16																				
Texas A&M	2/6/16																				
LSU	2/10/16																				
Kentucky	2/13/16																				
at Missouri	2/16/16																				
Florida	2/20/16																				
Tennessee	2/24/16																				
at Mississippi State	2/27/16																				
Georgia	3/3/16																				
ar Arkansas	3/5/16																				

#### **CAREER STATISTICS**

Season	GP-GS	Min	Avg	FG	FGA	Pct	3FG	3FGA	Pct	FT	FTA	Pct	Off	Def	Tot	Avg	PF	FO	Ast	TO	Blk	Stl	Pts	Avg
2015-16	4-0	8	2.0	0	1	.000	0	0	.000	0	0	.000	0	1	1	0.3	4	0	0	1	1	0	0	0.0

#### **CAREER SEC STATISTICS**



## **#15 PJ DOZIER**

FRESHMAN | GUARD | 6'6" | 200 | HS COLUMBIA, S.C./SPRING VALLEY

#### **SEASON NOTABLES**

- Highly-touted recruit and noted as one of the top point guards in the nation in his class
- Rated as the No. 19 overall prospect by ESPN.com
- 2015 McDonald's All-American and 2014-15 Gatorade Player of the Year in the State of South Carolina
- Dished four assists with two steals, seven points and seven rebounds in exhibition vs. Allen
- Earned the start in first-career game vs. Norfolk State, scored seven points with three assists, four rebounds and three steals in 21 minutes
- Seven points, with two rebounds and two steals in win vs. DePaul
- Best game of the season to date with 12 points and nine rebounds in 26 minutes vs. Hofstra
- Eight points with four assists in Paradise Jam Championship vs. Tulsa
- Scored 11 points and dished a season high five assists with six rebounds and a pair of steals vs. Lipscomb
- Picked up four steals to go with 12 points in 26 minutes against USF

## **DOZIER'S SEASON HIGHS**

**Points** 

12, twice, last vs. USF (Dec. 5, 2015)

Field Goals

5, twice, last vs. Lipscomb (Nov. 27, 2015)

Field Goal Attempts

12, vs. USF (Dec. 5, 2015)

3-Point Field Goals

2, vs. Hofstra (Nov. 22, 2015)

3-Point Field Goal Attempts

3, vs. Lipscomb (Nov. 27, 2015)

Free Throws

4, vs. USF (Dec. 5, 2015)

#### Free Throw Attempts

6, vs. USF (Dec. 5, 2015)

Rebounds

9, vs. Hofstra (Nov. 22, 2015) **Assists** 

5, vs. Lipscomb (Nov. 27, 2015)

Blocks

2, vs. Oral Roberts (Nov. 16, 2015) **Steals** 

4, vs. USF (Dec. 5, 2015)

Minutes Played

26, twice, last vs. USF (Dec. 5, 2015)

#### 2015-16

Opponent	Date	GS	Min	FG-FGA		3FG-FGA	Pct	FT-FTA			Def	Tot	Avg				TO	Blk	Stl	Pts	Avg
Norfolk State	11/14/15	*	21	3-7	.428	1-2	.500	0-2	.000	1	3	4	4.0	3	0	3	1	0	3	7	7.0
Oral Roberts	11/16/15	*	12	0-3	.000	0-1	.000	0-0	.000	0	2	2	3.0	2	0	2	1	2	1	0	3.5
vs. DePaul	11/20/15	*	14	3-6	.500	0-0	.000	1-2	.500	1	1	2	2.7	2	0	0	2	0	2	14	4.7
vs. Hofstra	11/22/15	*	26	5-10	.500	2-2	1.000	0-1	.000	4	5	9	4.3	3	0	2	3	0	0	12	6.5
vs. Tulsa	11/23/15	*	17	3-6	.500	2-4	.500	0-0	.000	0	4	4	4.2	4	0	4	2	1	0	8	6.8
Lipscomb	11/27/15	*	23	5-11	.454	1-3	.333	0-2	.000	2	4	6	4.5	2	0	5	4	1	2	11	7.5
Western Carolina	11/30/15	*	12	0-3	.000	0-1	.000	0-0	.000	1	2	3	4.3	3	0	0	2	0	0	0	6.4
USF	12/5/15	*	26	4-12	.333	0-1	.000	4-6	.667	0	1	1	3.9	2	9	2	2	1	4	12	7.1
Drexel	12/15/15																				
at Clemson	12/18/15																				
vs. St. John's	12/22/15																				
Francis Marion	12/30/15																				
Memphis	1/2/16																				
at Auburn	1/5/16																				
Vanderbilt	1/9/16																				
at Alabama	1/13/16																				
Missouri	1/16/16																				
at Ole Miss	1/19/16																				
at Tennessee	1/23/16																				
Mississippi State	1/26/16																				
Alabama	1/30/16																				
at Georgia	2/2/16																				
Texas A&M	2/6/16																				
LSU	2/10/16																				
Kentucky	2/13/16																				
at Missouri	2/16/16																				
Florida	2/20/16																				
Tennessee	2/24/16																				
at Mississippi State	2/27/16																				
Georgia	3/3/16																				
at Arkansas	3/5/16																				

#### **CAREER STATISTICS**

Season	GP-GS	Min	Avg	FG	FGA	Pct	3FG 3FGA	Pct	FT	FTA	Pct	Off	Def	Tot	Avg	PF	FO	Ast	TO	Blk	Stl	Pts	Avg
2015-16	8-8	151	18.9	23	58	.397	6 14	.429	5	13	.385	9	22	31	3.9	21	0	18	17	5	12	57	7.1

#### **CAREER SEC STATISTICS**



## GREGORY'S SEASON HIGHS

Points

2, vs. Western Carolina (Nov. 30, 2015)

Field Goals

1, vs. Western Carolina (Nov. 30, 2015)

Field Goal Attempts

2, vs. Western Carolina (Nov. 30, 2015)

3-Point Field Goals

3-Point Field Goal Attempts

Free Throws

Free Throw Attempts

Rebounds

2, vs. Western Carolina (Nov. 30, 2015)

Assists

Blocks

Steals

Minutes Played

7, vs. Western Carolina (Nov. 30, 2015)

## **#4 JAMALL GREGORY**

FRESHMAN | GUARD | 6'2" | 202 | HS WASHINGTON, D.C./COOLIDGE

#### **SEASON NOTABLES**

- Very athletic guard who averaged 21 points per game during his senior season of high school
- Dished three assists in exhibition win vs. Allen
- Showed off his leaping ability to score his first points as a Gamecock, adding a pair of rebounds in a win over Western Carolina

## 2015-16


Opponent	Date	GS	Min	FG-FGA	Pct	3FG-FGA	Pct	FT-FTA	Pct	Off	Def	Tot	Avg	PF	FO	A	TO	Blk	Stl	Pts	Avg
Norfolk State	11/14/15		-	-	-	-	-	-	-Dì	NP - (	Coach	s Decis	on -	-	-	-	-	-	-	-	-
Oral Roberts	11/16/15		1	0-0	.000	0-0	.000	0-0	.000	0	1	1	1.0	0	0	0	0	0	0	0	0.0
vs. DePaul	11/20/15		1	0-0	.000	0-0	.000	0-0	.000	0	0	0	0.5	0	0	0	0	0	0	0	0.0
vs. Hofstra	11/22/15		-	-	-	-	-	-	-Dì	NP - (	Coach	s Decis	on -	-	-	-	-	-	-	-	-
vs. Tulsa	11/23/15		-	-	-	-	-	-	-Di	NP - (	Coach	s Decis	on -	-	-	-	-	-	-	-	-
Lipscomb	11/27/15		2	0-0	.000	0-0	.000	0-0	.000	0	0	0	0.3	1	0	0	1	0	0	0	0.0
Western Carolina	11/30/15		7	1-2	.500	0-0	.000	0-0	.000	1	1	2	0.8	0	0	0	2	0	0	2	0.5
USF	12/5/15		-	-	-	-	-	-	-	-		DNP		-	-	-	-	-	-	-	-
Drexel	12/15/15																				
at Clemson	12/18/15																				
vs. St. John's	12/22/15																				
Francis Marion	12/30/15																				
Memphis	1/2/16																				
at Auburn	1/5/16																				
Vanderbilt	1/9/16																				
at Alabama	1/13/16																				
Missouri	1/16/16																				
at Ole Miss	1/19/16																				
at Tennessee	1/23/16																				
Mississippi State	1/26/16																				
Alabama	1/30/16																				
at Georgia	2/2/16																				
Texas A&M	2/6/16																				
LSU	2/10/16																				
Kentucky	2/13/16																				
at Missouri	2/16/16																				
Florida	2/20/16																				
Tennessee	2/24/16																				
at Mississippi State	2/27/16																				
Georgia	3/3/16																				
at Arkansas	3/5/16																				

#### **CAREER STATISTICS**

Season	GP-GS	Min	Avg	FG	FGA	Pct	3FG 3FG	A Pct	FT	FTA	Pct	Off	Def	Tot	Avg	PF	FO	Ast	TO	Blk	Stl	Pts	Avg
2015-16	4-0	11	2.8	1	2	.500	0	0.000	0	0	.000	1	2	3	0.8	0	0	0	2	0	0	2	0.5

#### **CAREER SEC STATISTICS**

 $\frac{\textbf{Season}}{2016} \quad \frac{\textbf{GP-GS}}{\textbf{Min}} \quad \frac{\textbf{Avg}}{\textbf{FG}} \quad \frac{\textbf{FG}}{\textbf{FGA}} \quad \frac{\textbf{Pct}}{\textbf{SFG}} \quad \frac{\textbf{SFGA}}{\textbf{Pct}} \quad \frac{\textbf{FT}}{\textbf{FTA}} \quad \frac{\textbf{Pct}}{\textbf{Pct}} \quad \frac{\textbf{Off}}{\textbf{Def}} \quad \frac{\textbf{Tot}}{\textbf{Avg}} \quad \frac{\textbf{PF}}{\textbf{FO}} \quad \frac{\textbf{Ast}}{\textbf{TO}} \quad \frac{\textbf{Blk}}{\textbf{Stl}} \quad \frac{\textbf{Stl}}{\textbf{Pts}} \quad \frac{\textbf{Avg}}{\textbf{Avg}}$ 



#### **HOLLIMAN'S SEASON HIGHS** Points

Field Goals

Field Goal Attempts

3-Point Field Goals

3-Point Field Goal Attempts

Free Throws

Free Throw Attempts

Rebounds

Assists

Blocks

Steals

Minutes Played

2, vs. Western Carolina (Nov. 30, 2015)

## **#31 JARRELL HOLLIMAN**

R-SOPHOMORE | FORWARD | 6'7" | 200 | HS ALPHARETTA, GA./ALPHARETTA/ELMHURST COLLEGE

#### **SEASON NOTABLES**

- Walk-on transfer from Elmhurst College
- Saw action in two games at Elmhurst
- Scored two points and collected one steal in exhibition vs. Allen
- Played two minutes against Western Carolina

Opponent	Date	GS	Min	FG-FGA	Pct	3FG-FGA	Pct	FT-FTA	Pct	Off	Def	Tot	Avg	PF	FO	A	TO	Blk	Stl	Pts	Avg
Norfolk State	11/14/15		-	-	-	-	-	-	-Dì	NP - (	Coach's	Decis	on -	-	-	-	-	-	-	-	-
Oral Roberts	11/16/15		1	0-0	.000	0-0-	.000	0-0	.000	0	0	0	0.0	0	0	0	0	0	0	0	0.0
vs. DePaul	11/20/15		-	-	-	-	-	-	-Dì	NP - (	Coach's	Deciso	on -	-	-	-	-	-	-	-	-
vs. Hofstra	11/22/15		-	-	-	-	-	-	-Dì	NP - (	Coach's	Decis	on -	-	-	-	-	-	-	-	-
vs. Tulsa	11/23/15		-	-	-	-	-	-	-Dì	NP - (	Coach's	Deciso	on -	-	-	-	-	-	-	-	-
Lipscomb	11/27/15		-	-	-	-	-	-	-Dì	NP - (	Coach's	Decisi	on-	-	-	-	-	-	-	-	-
Western Carolina	11/30/15		2	0-0	.000	0-0	.000	0-0	.000	0	0	0	0.0	0	0	0	1	0	0	0	0.0
USF	12/5/15		-	-	-	-	-	-	-Dì	NP - (	Coach's	Decis	on -	-	-	-	-	-	-	-	-
Drexel	12/15/15																				
at Clemson	12/18/15																				
vs. St. John's	12/22/15																				
Francis Marion	12/30/15																				
Memphis	1/2/16																				
at Auburn	1/5/16																				
Vanderbilt	1/9/16																				
at Alabama	1/13/16																				
Missouri	1/16/16																				
at Ole Miss	1/19/16																				
at Tennessee	1/23/16																				
Mississippi State	1/26/16																				
Alabama	1/30/16																				
at Georgia	2/2/16																				
Texas A&M	2/6/16																				
LSU	2/10/16																				
Kentucky	2/13/16																				
at Missouri	2/16/16																				
Florida	2/20/16																				
Tennessee	2/24/16																				
at Mississippi State	2/27/16																				
Georgia	3/3/16																				
ar Arkansas	3/5/16																				

#### **CAREER STATISTICS**

Season	GP-GS	Min	Avg	FG	FGA	Pct	3FG 3F	GA	Pct	FT	FTA	Pct	Off	Def	Tot	Avg	PF	FO	Ast	TO	Blk	Stl	Pts	Avg
2015-16	2-0	3	1.5	0	0	.000	0	0	.000	0	0	.000	0	0	0	0.0	0	0	0	1	0	0	0	0.0

#### **CAREER SEC STATISTICS**



## **SEASON NOTABLES**

- Walk-on from Cardinal Newman High School in Columbia
- Named all-state, all-region, all-conference during his senior season of high school
- Collected two rebounds in exhibition vs. Allen
- Saw his first playing time of the regular season in a win over Western Carolina
- Played down the stretch against USF

#### **RAGIN'S SEASON HIGHS Points**

Field Goals

#### Field Goal Attempts

1, twice, last vs. USF (Dec. 5, 2015)

3-Point Field Goals

#### 3-Point Field Goal Attempts

1, vs. USF (Dec. 5, 2015)

Free Throws

#### Free Throw Attempts

#### Rebounds

1, vs. Western Carolina (Nov. 30, 2015)

#### Assists

Blocks

Steals

## Minutes Played

2, twice, last vs. USF (Dec. 5, 2015)


#### 2015-16

Opponent	Date	GS	Min	FG-FGA	Pct	3FG-FGA	Pct	FT-FTA	Pct	Off	Def	Tot	Avg	PF	FO	A	TO	Blk	Stl	Pts	Avg
Norfolk State	11/14/15		-	-	-	-	-	-DN	P - Co	ach's I	Decision	1 -	-	-	-	-	-	-	-	-	-
Oral Roberts	11/16/15		-	-	-	-	-	-DN	P - Ca	ach's I	Decision	1 -	-	-	-	-	-	-	-	-	-
vs. DePaul	11/20/15		-	-	-	-	-	-DN	P - Co	ach's I	Decision	1 -	-	-	-	-	-	-	-	-	-
vs. Hofstra	11/22/15		-	-	-	-	-	-DN	P - Co	ach's I	Decision	1 -	-	-	-	-	-	-	-	-	-
vs. Tulsa	11/23/15		-	-	-	-	-	-DN	P - Co	ach's I	Decision	1 -	-	-	-	-	-	-	-	-	-
Lipscomb	11/27/15		-	-	-	-	-	-DN	P - Ca	ach's I	Decision	1 -	-	-	-	-	-	-	-	-	-
Western Carolina	11/30/15		2	0-1	.000	0-0	.000	0-0	.000	0	1	1	1.0	0	0	0	0	0	0	0	0.0
USF	12/5/15		2	0-1	.000	0-1	.000	0-0	.000	0	0	0	0.5	0	0	0	0	0	0	0	0.0
Drexel	12/15/15																				
at Clemson	12/18/15																				
vs. St. John's	12/22/15																				
Francis Marion	12/30/15																				
Memphis	1/2/16																				
at Auburn	1/5/16																				
Vanderbilt	1/9/16																				
at Alabama	1/13/16																				
Missouri	1/16/16																				
at Ole Miss	1/19/16																				
at Tennessee	1/23/16																				
Mississippi State	1/26/16																				
Alabama	1/30/16																				
at Georgia	2/2/16																				
Texas A&M	2/6/16																				
LSU	2/10/16																				
Kentucky	2/13/16																				
at Missouri	2/16/16																				
Florida	2/20/16																				
Tennessee	2/24/16																				
at Mississippi State	2/27/16																				
Georgia	3/3/16																				
at Arkansas	3/5/16																				

#### **CAREER STATISTICS**

Season	GP-GS	Min	Avg	FG	<b>FGA</b>	Pct	3FG 3FG	Pct	FT	FTA	Pct	Off	Def	Tot	Avg	PF	FO	Ast	TO	Blk	Stl	Pts	Avg
2015-16	2-0	4	2.0	0	2	.000	0	.000	0	0	.000	0	1	1	0.5	0	0	0	0	0	0	0	0.0

#### **CAREER SEC STATISTICS**



## SILVA'S SEASON HIGHS

**Points** 

12, twice, last vs. Lipscomb (Nov. 27, 2015)

Field Goals

3, vs. Lipscomb (Nov. 27, 2015)

Field Goal Attempts

5, 3x, last vs. USF (Dec. 5, 2015)

3-Point Field Goals

3-Point Field Goal Attempts

Free Throws

8, vs. Norfolk State (Nov. 14, 2015)

Free Throw Attempts

12, vs. Norfolk State (Nov. 14, 2015)

Rebounds

11, vs. Western Carolina (Nov. 30, 2015)

Assists

1, vs. Lipscomb (Nov. 27, 2015)

**Blocks** 

3, vs. USF (Dec. 5, 2015)

Steals

1, vs. Norfolk State (Nov. 14, 2015)

Minutes Played

24, vs. Norfolk State (Nov. 14, 2015)

## **#30 CHRIS SILVA**

FRESHMAN | FORWARD | 6'9" | 220 | HS LIBREVILLE, GABON/ROSELLE (N.J.)

#### **SEASON NOTABLES**

- Has only been playing organized basketball for a few years
- Native of Gabon, who played high school basketball in the United States
- Extremely athletic
- A four-star prospect by several outlets, including ESPN.com
- Earned the start in exhibition win vs. Allen, scoring seven points and pulling down 10 rebounds
- Scored 12 points and pulled down a game high nine rebounds, including five on the offensive glass, in first-career game vs. Norfolk State
- Scored four points, with one block and two rebounds vs. DePaul
- Scored 7 points with a 5-of-6 effort from the foul line in win vs. Hofstra
- Matched season high with 12 points off the bench vs. Lipscomb, also pulling down a team best seven rebounds and blocking two shots
- Pulled down 11 rebounds against Western Carolina, coming just one point shy of his first career doubledouble
- Blocked a season-high three shots and added four rebounds in 16 minutes against USF

#### 2015-16

Opponent	Date	GS	Min	FG-FGA	Pct	3FG-FGA	Pct	FT-FTA	Pct		Def	Tot	Avg	PF	FO	A	TO	Blk	Stl	Pts	Avg
Norfolk State	11/14/15		24	2-5	.400	0-0	.000	8-12	.667	5	4	9	9.0	3	0	0	3	2	1	12	12.0
Oral Roberts	11/16/15		6	1-2	.500	0-0	.000	0-2	.000	1	2	3	6.0	4	0	0	0	0	0	2	7.0
vs. DePaul	11/20/15		10	1-3	.333	0-0	.000	2-4	.500	0	2	2	4.7	4	0	0	1	1	0	4	6.0
vs. Hofstra	11/22/15		11	1-5	.200	0-0	.000	5-6	.833	3	0	3	4.3	2	0	0	2	0	0	7	6.3
vs. Tulsa	11/23/15		6	0-2	.000	0-0	.000	0-0	.000	0	1	1	3.6	3	0	0	2	0	0	0	5.0
Lipscomb	11/27/15		18	3-4	.750	0-0	.000	6-8	.750	2	5	7	4.2	1	0	1	2	2	0	12	6.2
Western Carolina	11/30/15		15	2-3	.667	0-0	.000	5-10	.500	4	7	11	5.1	2	0	0	1	2	0	9	6.6
USF	12/5/15		16	1-5	.200	0-0	.000	2-4	.500	2	2	4	5.0	4	0	0	0	3	0	4	6.3
Drexel	12/15/15																				
at Clemson	12/18/15																				
vs. St. John's	12/22/15																				
Francis Marion	12/30/15																				
Memphis	1/2/16																				
at Auburn	1/5/16																				
Vanderbilt	1/9/16																				
at Alabama	1/13/16																				
Missouri	1/16/16																				
at Ole Miss	1/19/16																				
at Tennessee	1/23/16																				
Mississippi State	1/26/16																				
Alabama	1/30/16																				
at Georgia	2/2/16																				
Texas A&M	2/6/16																				
LSU	2/10/16																				
Kentucky	2/13/16																				
at Missouri	2/16/16																				
Florida	2/20/16																				
Tennessee	2/24/16																				
at Mississippi State	2/27/16																				
Georgia	3/3/16																				
at Arkansas	3/5/16																				

#### **CAREER STATISTICS**

Season	GP-GS	Min	Avg	FG	FGA	Pct	3FG	3FGA	Pct	FT	FTA	Pct	Off	Def	Tot	Avg	PF	FO	Ast	TO	Blk	Stl	Pts	Avg
2015-16	8-0	106	13.3	11	29	.379	0	0	.000	28	46	.609	17	23	40	5.0	23	0	1	11	10	1	50	6.3

#### **CAREER SEC STATISTICS**

## THE LAST TIME IN SOUTH CAROLINA BASKETBALL...

#### AN INDIVIDUAL ...

Scored 20 or more points:	South Carolina: Mindaugas Kacinas (20), vs. Western Carolina, Nov. 30, 2015, in Columbia, S.C.  Opponent: Josh Williams (21), Lipscomb, Nov. 27, 2015, in Columbia, S.C.
Scored 30 or more points.	South Carolina: Brenton Williams (32) at Missouri, Jan. 25, 2014 in Columbia, Mo.
Scored 30 or more points:	Opponent: Obi Emegano (31), Oral Roberts, Nov. 16, 2015 in Columbia, S.C.
Scored 35 or more points:	South Carolina: Brenton Williams (38) vs. Miss. State, March 6, 2013 in Columbia, S.C.
Scored 55 or more points:	
Sanual 40 an mana mainta	Opponent: Michael Frazier II (37), Florida , March 4, 2014 in Columbia, S.C.
Scored 40 or more points:	South Carolina: N/A thru 1992-93 season
Collected 20 or more rebounds:	Opponent: Austin Carr (43), Notre Dame, Dec. 30, 1969 in New Orleans, La.
Conected 20 or more rebounds:	South Carolina: Emmett Hall (23), vs. College of Charleston, Dec. 22, 1993 in Columbia, S.C.
Collected 15 on more rehounds:	Opponent: Ekpe Udoh (20), Baylor , Jan. 2, 2010 in Columbia, S.C. South Carolina: Lakeem Jackson (15), vs. UALR, Nov. 25, 2012 in Puerto Vallarta, Mexico
Collected 15 or more rebounds:	
Mada 12 an mana falid acade.	Opponent: Trey James (15), Coker, Dec. 21, 2014 in Columbia, S.C. South Carolina: Devan Downey (12) vs. Georgia, Jan. 30, 2010 in Columbia, S.C.
Made 12 or more field goals:	, , , , , , , , , , , , , , , , , , , ,
W-1-10	Opponent: Michael Frazier II (12), Florida, March 4, 2014 in Columbia, S.C.
Made 10 or more field goals:	South Carolina: Duane Notice (10), at Marshall Dec. 1, 2014 in Huntington, W.Va.
A., . 120 C.11 1	Opponent: Craig Sword (10), Mississippi State, Feb. 28, 2015 in Columbia, S.C.
Attempted 20 or more field goals:	South Carolina: Sindarius Thornwell (24), vs. Charlotte Nov. 21, 2014 in Charleston, S.C.
	Opponent: Michael Frazier II (21), Florida, March 4, 2014 in Columbia, S.C.
Attempted 25 or more field goals:	South Carolina: Devan Downey, 25, at Kentucky, Feb. 25, 2010 in Lexington, Ky.
mit to	Opponent: Kemmy Burgess (Alaska-Anchorage), 26, Nov. 24, 2005 in Anchorage, Alaska
Dished 10 or more assists:	South Carolina: Devan Downey, 11, vs. LSU, March 13, 2008 in Atlanta, Ga.
	Opponent: 11, Dee Bost, Mississippi State, Feb. 29, 2012 in Columbia, S.C.
Swiped 5 or more steals:	South Carolina: Sindarius Thornwell, 5 vs. Tulsa, Nov. 23, 2015 in St. Thomas, USVI
	Opponent: 5, Allen Payne, Auburn, Feb. 26, 2014 in Auburn, Ala.
Blocked 5 or more shots:	South Carolina: Damontre Harris, 5, vs. Georgia, Feb. 15, 2012 in Columbia, S.C.
	Opponent: Jarell Martin and Jordan Mickey (6), LSU, Jan. 28, 2015 in Baton Rouge, La.
Made 5 or more 3-point field goals:	South Carolina: Duane Notice (5), vs. Clemson Dec. 19, 2014 in Columbia, S.C.
	Opponent: Josh Williams (5), Lipscomb, Nov. 27, 2015, in Columbia, S.C.
Attempted 8 or more 3-point field goals:	South Carolina: Duane Notice (8), vs. Ole Miss, March 12, in Nashville, Tenn.
	Opponent: Rhett Harrelson (10), Western Carolina, Nov. 30, 2015, in Columbia, S.C.
Made 10 or more free throws:	South Carolina: Mindaugas Kacinas (10), vs. DePaul, Nov. 20, 2015, in St. Thomas, USVI
	Opponent: Shaquille Harrison (11), Tulsa, Nov. 23, 2015 in St. Thomas, USVI
Attempted 15 or more free throws:	South Carolina: Mindaugas Kacinas (15), vs. DePaul, Nov. 20, 2015, in St. Thomas, USVI
	Opponent: Shaquille Harrison (16), Tulsa, Nov. 23, 2015 in St. Thomas, USVI
Played all 40 minutes of regulation:	South Carolina: Duane Notice, vs. Texas A&M, Feb. 21, 2015 in Columbia, S.C.
	Opponent: Frank Sullivan, Auburn, Jan. 12, 2013 in Columbia, S.C.
A player hit a last-second shot (within 3 seconds) to win a game:	South Carolina: Tyrone Johnson (Free Throws) vs. Ole Miss, March 12, in Nashville, Tenn.
	Opponent: Brian Bryant, Mississippi State, Feb. 29, 2012 in Columbia, S.C.
A player had a double-double: South Carolina: M	findaugas Kacinas (20 points, 11 rebounds), vs. Western Carolina, Nov. 30, 2015, in Columbia, S.C.
	Opponent: Jaleel Cousins (13 points, 13 rebounds), USF, Dec. 5, 2015 in Columbia, S.C.
Two or more players had a double-double: S. Carolina: Michael Carrera (23	points, 10 rebounds) and Lakeem Jackson (11 points, 11 rebounds) at LSU, Jan. 16, 2013 in Baton Rouge, La.
Opponent: Alex Oriakhi (18 po	ints, 11 rebounds), Earnest Ross (21 points, 10 rebounds) Missouri, Jan. 22, 2013 in Columbia, Mo.
	na: Sam Muldrow (16 points, 14 rebounds, 10 blocks) vs. Vanderbilt, Jan. 8, 2011 in Columbia, S.C.
	history (Chuck Eidson (25 points, 10 rebounds, 10 assists) vs. SC State, Nov. 29, 2002 in Columbia, S.C.
	Hackett (Southern California - 22 points, 10 rebounds, 10 assists), Nov. 17, 2007 in Columbia, S.C.
Scored 30 or more points in back-to-back games:	South Carolina: Devan Downey, 30 vs. Kentucky, Jan. 26, 2010 in Columbia, S.C.
	33 vs. Georgia, Jan. 30, 2010, in Columbia, S.C.
Scored 25 or more points in back-to-back games:	South Carolina: Devan Downey, 33 vs. Georgia, Jan. 30, 2010, in Columbia, S.C.
1	26 at Tennessee, Feb. 6, 2010 in Knoxville, Tenn.
	,

#### A TEAM ...

Scored 100 or more points:	South Carolina: 103 vs. The Citadel, Nov. 12, 2007 in Columbia, S.C.
	Opponent: 107, Vanderbilt, Feb. 17, 1996 in Nashville, Tenn.
Scored 50 points or less:	South Carolina: 46, vs. Florida, March 4, 2014 in Columbia S.C.
	Opponent: 50, Georgia, Jan. 31, 2015 in Athens, Ga.
Scored 50 points in a half:	South Carolina: 53 (1st half), vs. USF, Dec. 5, 2015 in Columbia, S.C.
	Opponent: 52 (2nd half) vs. Georgia Jan. 22, 2014 in Athens, Ga.
Failed to score 25 points in a half:	South Carolina: 24 (2nd Half), at Tennessee, March 7, 2015 in Knoxville, Tenn.
	Opponent: 22 (1st half) USF Dec 5, 2015 in Columbia, S.C.

Collected 50 or more rebounds:	South Carolina: 51, vs. Western Carolina, Nov. 30, 2015, in Columbia, S.C.
Shot 60% or better from the field:	Opponent: 52, WKU, Nov. 27, 2010 in Bowling Green, Ky. South Carolina: 60.8% (31-51) at Western Carolina, Nov. 18, 2005 in Cullowhee, N.C.
Shot 50% or better from the field:	Opponent: 69.6% (32-46) Missouri, Feb. 28, 2013 in Columbia, S.C. South Carolina: 51.5% (34-66), vs. Lipscomb, Nov. 27, 2015, in Columbia, S.C.
Shot 50 /0 of better from the next.	Opponent: 50.9% (28-55), Hofstra, Nov. 22, 2015 in St. Thomas, USVI
Shot less than 30% from the field:	South Carolina: 27.1% (16-59), vs. Texas A&M, Feb. 21, 2015 in Columbia, S.C.
Shot 50% or better from 3-point range (at least 10 attempts):	Opponent: 28.4% (19-67), Western Carolina, Nov. 30, 2015, in Columbia, S.C. South Carolina: 50.0% (7-14), Tulsa, Nov. 23, 2015 in St. Thomas, USVI
Shot 30% of better from 3-point range (at least 10 attempts):	Opponent 50.0% (17-34), Hofstra, Nov. 22, 2015 in St. Thomas, USVI
Shot 20% or less from 3-point range (at least 10 attempts):	South Carolina: 15.0% (3-20), at Kentucky, Feb. 14, 2015 in Lexington, Ky.
D.1. 100	Opponent: 13.3% (2-15), USF, Dec. 5, 2015 in Columbia, S.C.
Dished 20 or more assists:	South Carolina: 24, vs. Lipscomb, Nov. 27, 2015, in Columbia, S.C. Opponent: 21, Georgia, Jan. 22, 2014 in Athens, Ga.
Made 35 or more shots:	South Carolina: 37, vs. Hofstra, Nov. 22, 2015 in St. Thomas, USVI
	Opponent: 35, vs. Tennessee, March 5, 2009 in Columbia, S.C.
Attempted 80 or more shots:	South Carolina: 83 vs. WKU Nov. 27, 2010 in Bowling Green, Ky.
Attempted 70 or more shots:	Opponent: 83, LSU, Feb. 10, 1996 in Columbia, S.C. South Carolina: 72, vs. Providence, Dec. 1, 2011 in Columbia, S.C.
•	Opponent: 71, Arkansas, Feb. 3, 2015 in Fayetteville, Ark.
Made 10 or more 3-pointers:	South Carolina: 11 vs. Auburn, March 12, 2014 in Atlanta, Ga.
Did not make a 3-pointer:	Opponent: 11, Western Carolina, Nov. 30, 2015, in Columbia, S.C. South Carolina: 0, vs. Milwaukee, Nov. 11, 2012 in Columbia, S.C.
Did not make a 5 pointer.	Opponent: 0, Miss. State, Jan. 9, 2013 in Starkville, Miss.
Attempted 30 or more 3-pointers:	South Carolina: 31 vs. Alabama, Jan. 25, 2012 in Columbia, S.C.
4	Opponent: 32, Western Carolina, Nov. 30, 2015, in Columbia, S.C.
Attempted 25 or more 3-pointers:	South Carolina: 26 vs. Texas A&M, Feb. 21, 2015 in Columbia, S.C. Opponent: 32, Western Carolina, Nov. 30, 2015, in Columbia, S.C.
Made 30 or more free throws:	South Carolina: 30 vs. Arkansas, March 13, 2014 in Atlanta, Ga.
	Opponent: 33, Kentucky, March 1, 2014 in Columbia, S.C.
Attempted 40 or more free throws:	South Carolina: 42, vs. Norfolk State, Nov. 14, 2015 in Columbia, S.C
Swiped 15 or more steals:	Opponent: 42, Kentucky, March 1, 2014 in Columbia, S.C. South Carolina: 15 vs. Vanderbilt, Jan. 16, 2010 in Columbia, S.C.
onped 15 of more steads.	Opponent: 17, Florida, March 4, 2014 in Columbia, S.C.
Blocked 12 or more shots:	South Carolina: 12, vs. Vanderbilt, Jan. 8, 2011 in Columbia, S.C.
Blocked 8 or more shots:	Opponent: 13, LSU, Jan. 28, 2015 in Baton Rouge, La. South Carolina: 9, vs. Coker, Dec. 21, 2014 in Columbia, S.C.
Diotact 8 of more snots;	Opponent: 8, Arkansas, Feb. 3, 2015 in Fayetteville, Ark.
Won by 30 or more points:	South Carolina: 37, vs. North Carolina A&T, Dec. 30, 2014 in Columbia, S.C.
W. I as	Opponent: 34, Kentucky, Feb. 14, 2015 in Lexington, Ky.
Won by 20 or more points:	South Carolina: 23, vs. Western Carolina, Nov. 30, 2015, in Columbia, S.C. Opponent: 34, at Kentucky, Feb. 14, 2015 in Lexington, Ky.
Played a single overtime game:	Win: 82-73 at LSU, Jan. 16, 2013 in Baton Rouge, La.
	Loss: 62-54 at Georgia, Feb. 23, 2013 in Athens, Ga.
Played a double overtime game:	Win: 87-85 vs. WKU, Nov. 27, 2010 in Bowling Green, Ky.
South Carolina played a No. 1 Team in the country:	Loss: 98-88 vs. Louisville, Feb. 20, 1988 in Columbia, S.C. Win: 68-62 vs. Kentucky, Jan. 26, 2010 in Columbia, S.C.
	Loss: 77-43 loss at Kentucky, Feb. 14, 2015 in Lexington, Ky.
South Carolina played a top-5 opponent:	Win: 68-62 vs. No. 1/1 Kentucky, Jan. 26, 2010 in Columbia, S.C.
South Carolina played a top-10 opponent:	Loss: 75-36 loss to No. 4/4 Florida, Jan. 30, 2013 in Gainesville, Fla. Win: 64-60 vs. No. 9/9 Iowa State, Jan. 3, 2015 in Brooklyn, N.Y.
outh caronia payer a top 10 opponenti	Loss: 58-43 loss vs. Kentucky, Jan. 24, 2015 in Columbia, S.C.
South Carolina played a top-25 opponent:	Win: 64-60 vs. No. 9/9 Iowa State, Jan. 3, 2015 in Brooklyn, N.Y.
South Country Information and I amount	Loss: 78-74 loss vs. No. 18/18 Arkansas, March 5, 2015 in Columbia, S.C.
South Carolina defeated a ranked opponent:	Home: Win: 72-67 win over No. 17/15 Kentucky, March 1, 2014 in Columbia, S.C. Away: 77-73 at No. 13/19 Vanderbilt, March 6, 2010 in Nashville, Tenn.
	Neutral: 64-60 vs. No. 9/9 Iowa State, Jan. 3, 2015 in Brooklyn, N.Y.
	SEC Home: Win: 72-67 win over No. 17/15 Kentucky, March 1, 2014 in Columbia, S.C.
	SEC Away: 77-73 at No. 13/19 Vanderbilt, March 6, 2010 in Nashville, Tenn.
A South Carolina win opened the season:	Non-conference away: 85-84 at No. 19/20 Baylor, Jan. 2, 2009 in Waco, Texas Home: 81-56, vs. Norfolk State, Nov. 14, 2015 in Columbia, S.C.
,	Away: 81-63 win at Western Carolina, Nov. 12, 2005 in Cullowhee, N.C.
	Neutral: 74-61 win vs. Chaminade, Nov. 19, 2001 in Maui, Hawaii (Maui Invite)
South Carolina opened SEC play:	Home: 72-68 loss vs. Florida, Jan. 7, 2015 in Gainesville, Fla. Away: 74-58 loss at No. 10/11 Florida, Jan. 8, 2014 in Gainesville, Fla.
	Timay. / 1- 70 1000 at 140. 10/11 110/10d, Jall. 0, 2014 III Gallicsville, Fla.



## South Carolina Basketball South Carolina Combined Team Statistics (as of Dec 05, 2015) All games

RECORD:	OVERALL	HOME	AWAY	NEUTRAL
ALL GAMES	8-0	5-0	0-0	3-0
CONFERENCE	0-0	0-0	0-0	0-0
NON-CONFERENCE	8-0	5-0	0-0	3-0
	Total	3-Point F-Throw	Rebounds	

					Total		3-Poii	าเ	F-Inro	W		Rebou	ınas									
##	Player	gp-gs	min	avg	fg-fga	fg%	3fg-fga	3fg%	ft-fta	ft%	off	def	tot	avg	pf	dq	а	to	blk	stl	pts	avg
25	KACINAS, Mindaugas	8-8	241	30.1	44-71	.620	5-16	.313	22-33	.667	25	30	55	6.9	16	0	9	9	4	4	115	14.4
14	CHATKEVICIUS, L.	8-8	188	23.5	43-76	.566	3-7	.429	19-28	.679	16	20	36	4.5	20	0	6	6	9	6	108	13.5
24	CARRERA, Michael	8-8	203	25.4	32-61	.525	13-22	.591	23-28	.821	11	34	45	5.6	21	0	14	12	7	10	100	12.5
10	NOTICE, Duane	8-0	179	22.4	31-75	.413	15-32	.469	22-27	.815	6	12	18	2.3	10	0	17	6	1	8	99	12.4
00	THORNWELL, Sindari	8-8	239	29.9	27-82	.329	8-30	.267	30-39	.769	7	35	42	5.3	14	0	31	16	0	14	92	11.5
15	DOZIER, PJ	8-8	151	18.9	23-58	.397	6-14	.429	5-13	.385	9	22	31	3.9	21	0	18	17	5	12	57	7.1
30	SILVA, Chris	8-0	106	13.3	11-29	.379	0-0	.000	28-46	.609	17	23	40	5.0	23	0	1	11	10	1	50	6.3
01	STROMAN, Marcus	7-0	122	17.4	5-15	.333	2-5	.400	5-8	.625	4	12	16	2.3	8	0	12	10	2	5	17	2.4
23	COBB, Eric	8-0	64	8.0	8-12	.667	0-0	.000	0-3	.000	3	10	13	1.6	12	0	1	6	0	1	16	2.0
20	MCKIE, Justin	7-0	61	8.7	4-17	.235	1-9	.111	3-4	.750	1	6	7	1.0	5	0	9	0	0	1	12	1.7
04	GREGORY, Jamall	4-0	11	2.8	1-2	.500	0-0	.000	0-0	.000	1	2	3	8.0	0	0	0	2	0	0	2	0.5
05	BLANTON, TeMarcus	5-0	20	4.0	0-3	.000	0-1	.000	2-2	1.000	0	1	1	0.2	3	0	2	1	0	2	2	0.4
31	HOLLIMAN, Jarrell	2-0	3	1.5	0-0	.000	0-0	.000	0-0	.000	0	0	0	0.0	0	0	0	1	0	0	0	0.0
02	DOBY, Raymond	4-0	8	2.0	0-1	.000	0-0	.000	0-0	.000	0	1	1	0.3	4	0	0	1	1	0	0	0.0
21	RAGIN, John	2-0	4	2.0	0-2	.000	0-1	.000	0-0	.000	0	1	1	0.5	0	0	0	0	0	0	0	0.0
	Team										13	12	25					3				
	Total	8	1600		229-504	.454	53-137	.387	159-231	.688	113	221	334	41.8	157	0	120	101	39	64	670	83.8
	Opponents	8	1600		182-471	.386	66-188	.351	117-165	.709	82	179	261	32.6	192	-	93	132	24	46	547	68.4

TEAM STATISTICS	SC	OPP
SCORING	670	547
Points per game	83.8	68.4
Scoring margin	+15.4	-
FIELD GOALS-ATT	229-504	182-471
Field goal pct	.454	.386
3 POINT FG-ATT	53-137	66-188
3-point FG pct	.387	.351
3-pt FG made per game	6.6	8.3
FREE THROWS-ATT	159-231	117-165
Free throw pct	.688	.709
F-Throws made per game	19.9	14.6
REBOUNDS	334	261
Rebounds per game	41.8	32.6
Rebounding margin	+9.1	-
ASSISTS	120	93
Assists per game	15.0	11.6
TURNOVERS	101	132
Turnovers per game	12.6	16.5
Turnover margin	+3.9	-
Assist/turnover ratio	1.2	0.7
STEALS	64	46
Steals per game	8.0	5.8
BLOCKS	39	24
Blocks per game	4.9	3.0
ATTENDANČE	48734	5318
Home games-Avg/Game	5-9747	0-0
Neutral site-Avg/Game	-	3-1773

Score by Periods	1st	2nd	Totals
South Carolina	335	335	670
Opponents	250	297	547

	Date	Opponent		Score	Att.
%	11/14/15	NORFOLK STATE	W	84-69	10623
	11/16/15	ORAL ROBERTS	W	84-66	9640
į	11/20/15	vs DePaul	W	76-61	1601
ļ	11/22/15	vs Hofstra	W	94-84	1715
į	11/23/15	vs Tulsa	W	83-75	2002
	11/27/15	LIPSCOMB	W	92-76	8793
	11/30/15	WESTERN CAROLINA	W	76-53	8957
	12/5/15	USF	W	81-63	10721

<sup>\* =</sup> Conference game % - Paradise Jam (Columbia, S.C.) ! - Paradise Jam (St. Thomas, USVI)



### South Carolina Basketball South Carolina Team Game-by-Game Comparison (as of Dec 14, 2015) All games

Opponent	1st	2nd	Score	Mar	Total FG	FG Pct	3-Pointers	3FG Pct	Free Throws	FT Pct	Rebound	ls A	ssist	T/Over	Block	Steal	Fouls
NORFOLK STATE	40/34	44/35	84-69	+15	23-59/19-56	.390/.339	9-22/11-28	.409/.393	29-42/20-23	.690/.870	46/35 +	11   1	5/12	13/18	4/3	9/7	19/35
ORAL ROBERTS	33/30	51/36	84-66	+18	29-73/22-51	.397/.431	7-21/4-14	.333/.286	19-27/18-23	.704/.783	44/28 +	16   1	14/7	6/13	4/5	5/3	22/23
DePaul	37/28	39/33	76-61	+15	24-60/19-52	.400/.365	5-13/3-14	.385/.214	23-34/20-31	.676/.645	43/33 +	10   1	11/9	12/15	4/2	5/4	27/27
Hofstra	46/39	48/45	94-84	+10	37-68/28-55	.544/.509	5-9/17-34	.556/.500	15-23/11-17	.652/.647	41/23 +	18   1	6/16	9/14	5/2	4/2	18/21
Tulsa	38/29	45/46	83-75	+8	27-54/24-54	.500/.444	7-14/5-16	.500/.313	22-28/22-31	.786/.710	34/31 +	3   1	12/9	13/15	2/0	7/4	25/25
LIPSCOMB	51/40	41/36	92-76	+16	34-66/27-68	.515/.397	5-19/13-35	.263/.371	19-27/9-14	.704/.643	43/29 +	14   2	4/18	17/18	7/3	12/8	19/24
WESTERN CAROLINA	37/28	39/25	76-53	+23	26-63/19-67	.413/.284	8-18/11-32	.444/.344	16-25/4-4	.640/1000	51/36 +	15   1	4/13	19/20	7/3	10/10	12/17
USF	53/22	28/41	81-63	+18	29-61/24-68	.475/.353	7-21/2-15	.333/.133	16-25/13-22	.640/.591	32/46 (1	4)   1	14/9	12/19	6/6	12/8	15/20

Note: Game totals are displayed in the format TEAM/OPPONENT for each category



### South Carolina Basketball South Carolina Category Leaders (as of Dec 14, 2015) All games

Points	G	Pts	Pts/G	Scoring Average	G	Pts	Avg/G
KACINAS, Mindaugas	8	115	14.4	KACINAS, Mindaugas	8	115	14.4
CHATKEVICIUS, L.	8	108	13.5	CHATKEVICIUS, L.	8	108	13.5
CARRERA, Michael	8	100	12.5	CARRERA, Michael	8	100	12.5
NOTICE, Duane	8	99	12.4	NOTICE, Duane	8	99	12.4
THORNWELL, Sindarius	8	92	11.5	THORNWELL, Sindarius	8	92	11.5
DOZIER, PJ	8	57	7.1	DOZIER, PJ	8	57	7.1
SILVA, Chris	8	50	6.3	SILVA, Chris	8	50	6.3
STROMAN, Marcus	7	17	2.4	STROMAN, Marcus	7	17	2.4
COBB, Eric	8	16	2.0	COBB, Eric	8	16	2.0
MCKIE, Justin	7	12	1.7	MCKIE, Justin	7	12	1.7
BLANTON, TeMarcus	5	2	0.4	GREGORY, Jamall	4	2	0.5
GREGORY, Jamall	4	2	0.5	BLANTON, TeMarcus	5	2	0.4
CRECORT, Jaman	•	_	0.0	BEAUTION, Telvialeds	J	_	0.1
FG Percentage	FG	Att	Pct	Field Goal Attempts	G	Att	Att/G
COBB, Eric	8	12	.667	THORNWELL, Sindarius	8	82	10.3
KACINAS, Mindaugas	44	71	.620	CHATKEVICIUS, L.	8	76	9.5
CHATKEVICIUS, L.	43	76	.566	NOTICE, Duane	8	75	9.4
CARRERA, Michael	32	61	.525	KACINAS, Mindaugas	8	71	8.9
GREGORY, Jamall	1	2	.500	CARRERA, Michael	8	61	7.6
NOTICE, Duane	31	75	.413				
DOZIER, PJ	23	58	.397	Field Goals Made	G	Made	Made/G
SILVA, Chris	11	29	.379	KACINAS, Mindaugas	8	44	5.5
STROMAN, Marcus	5	15	.333	CHATKEVICIUS, L.	8	43	5.4
THORNWELL, Sindarius	27	82	.329	CARRERA, Michael	8	32	4.0
MCKIE, Justin	4	17	.235	NOTICE, Duane	8	31	3.9
BLANTON, TeMarcus	0	3	.000	THORNWELL, Sindarius	8	27	3.4
DOBY, Raymond	0	1	.000		· ·	_,	<b>.</b> .
RAGIN, John	0	2	.000				
10 (011)	Ü	_	.000				
3-Point Percentage	3FG	Att	Pct	3-Point FG Attempts	G	Att	Att/G
CARRERA, Michael	13	22	.591	NOTICE, Duane	8	32	4.0
NOTICE, Duane	15	32	.469	THORNWELL, Sindarius	8	30	3.8
CHATKEVICIUS, L.	3	7	.429	CARRERA, Michael	8	22	2.8
DOZIER, PJ	6	14	.429	KACINAS, Mindaugas	8	16	2.0
STROMAN, Marcus	2	5	.400	DOZIER, PJ	8	14	1.8
KACINAS, Mindaugas	5	16	.313				
THORNWELL, Sindarius	8	30	.267	3-Point FG Made	G	Made	Made/G
MCKIE, Justin	1						
BLANTON, TeMarcus		9	.111	NOTICE, Duane		15	1.9
		9 1	.111 .000		8		
RAGIN, John	0			CARRERA, Michael	8 8	13	1.6
RAGIN, JOHN	0	1	.000	CARRERA, Michael THORNWELL, Sindarius	8 8 8	13 8	1.6 1.0
RAGIN, JOHN	0	1	.000	CARRERA, Michael	8 8	13	1.6
RAGIN, JOHN	0	1	.000	CARRERA, Michael THORNWELL, Sindarius DOZIER, PJ	8 8 8	13 8 6	1.6 1.0 0.8
Free Throw Percent	0 0 FG	1	.000	CARRERA, Michael THORNWELL, Sindarius DOZIER, PJ	8 8 8 8 8	13 8 6	1.6 1.0 0.8 0.6
	0	1	.000	CARRERA, Michael THORNWELL, Sindarius DOZIER, PJ KACINAS, Mindaugas	8 8 8 8	13 8 6 5	1.6 1.0 0.8 0.6
Free Throw Percent	0 0 FG	1 1 Att	.000 .000 <u>Pct</u>	CARRERA, Michael THORNWELL, Sindarius DOZIER, PJ KACINAS, Mindaugas Free Throw Attempts	8 8 8 8 8	13 8 6 5	1.6 1.0 0.8 0.6
Free Throw Percent BLANTON, TeMarcus	0 0 FG 2	1 1 Att	.000 .000 Pct 1.000	CARRERA, Michael THORNWELL, Sindarius DOZIER, PJ KACINAS, Mindaugas  Free Throw Attempts SILVA, Chris	8 8 8 8 G	13 8 6 5 Att	1.6 1.0 0.8 0.6 Att/G 5.8
Free Throw Percent BLANTON, TeMarcus CARRERA, Michael	0 0 FG 2 23	1 1 Att 2 28	.000 .000 Pct 1.000 .821	CARRERA, Michael THORNWELL, Sindarius DOZIER, PJ KACINAS, Mindaugas  Free Throw Attempts SILVA, Chris THORNWELL, Sindarius	8 8 8 8 8 6	13 8 6 5 Att 46 39	1.6 1.0 0.8 0.6 Att/G 5.8 4.9
Free Throw Percent BLANTON, TeMarcus CARRERA, Michael NOTICE, Duane	0 0 FG 2 23 22	1 1 2 28 27	.000 .000 Pct 1.000 .821 .815	CARRERA, Michael THORNWELL, Sindarius DOZIER, PJ KACINAS, Mindaugas  Free Throw Attempts SILVA, Chris THORNWELL, Sindarius KACINAS, Mindaugas	8 8 8 8 8 8	13 8 6 5 Att 46 39 33	1.6 1.0 0.8 0.6 Att/G 5.8 4.9 4.1
Free Throw Percent BLANTON, TeMarcus CARRERA, Michael NOTICE, Duane THORNWELL, Sindarius	0 0 FG 2 23 22 30	1 1 2 28 27 39	.000 .000 Pct 1.000 .821 .815 .769	CARRERA, Michael THORNWELL, Sindarius DOZIER, PJ KACINAS, Mindaugas  Free Throw Attempts SILVA, Chris THORNWELL, Sindarius KACINAS, Mindaugas CARRERA, Michael	8 8 8 8 8 8 8	13 8 6 5 Att 46 39 33 28	1.6 1.0 0.8 0.6 Att/G 5.8 4.9 4.1 3.5
Free Throw Percent BLANTON, TeMarcus CARRERA, Michael NOTICE, Duane THORNWELL, Sindarius MCKIE, Justin	0 0 2 23 22 30 3	1 1 2 28 27 39 4	.000 .000 Pct 1.000 .821 .815 .769 .750	CARRERA, Michael THORNWELL, Sindarius DOZIER, PJ KACINAS, Mindaugas  Free Throw Attempts SILVA, Chris THORNWELL, Sindarius KACINAS, Mindaugas CARRERA, Michael	8 8 8 8 8 8 8	13 8 6 5 Att 46 39 33 28 28	1.6 1.0 0.8 0.6 Att/G 5.8 4.9 4.1 3.5
Free Throw Percent BLANTON, TeMarcus CARRERA, Michael NOTICE, Duane THORNWELL, Sindarius MCKIE, Justin CHATKEVICIUS, L.	0 0 7 2 23 22 30 3 19	1 1 2 28 27 39 4 28	.000 .000 .000 .000 .000 .000 .000 .00	CARRERA, Michael THORNWELL, Sindarius DOZIER, PJ KACINAS, Mindaugas  Free Throw Attempts SILVA, Chris THORNWELL, Sindarius KACINAS, Mindaugas CARRERA, Michael CHATKEVICIUS, L.	8 8 8 8 8 8 8 8	13 8 6 5 Att 46 39 33 28 28	1.6 1.0 0.8 0.6 Att/G 5.8 4.9 4.1 3.5 3.5
Free Throw Percent BLANTON, TeMarcus CARRERA, Michael NOTICE, Duane THORNWELL, Sindarius MCKIE, Justin CHATKEVICIUS, L. KACINAS, Mindaugas	0 0 7 2 23 22 30 3 19 22	1 1 2 28 27 39 4 28 33	.000 .000 .000 .000 .000 .000 .000 .00	CARRERA, Michael THORNWELL, Sindarius DOZIER, PJ KACINAS, Mindaugas  Free Throw Attempts SILVA, Chris THORNWELL, Sindarius KACINAS, Mindaugas CARRERA, Michael CHATKEVICIUS, L.  Free Throws Made	8 8 8 8 8 8 8 8	13 8 6 5 Att 46 39 33 28 28 Made	1.6 1.0 0.8 0.6 Att/G 5.8 4.9 4.1 3.5 3.5
Free Throw Percent BLANTON, TeMarcus CARRERA, Michael NOTICE, Duane THORNWELL, Sindarius MCKIE, Justin CHATKEVICIUS, L. KACINAS, Mindaugas STROMAN, Marcus	0 0 0 FG 2 23 22 30 3 19 22 5	1 1 2 28 27 39 4 28 33 8	.000 .000 .000 .000 .000 .000 .000 .00	CARRERA, Michael THORNWELL, Sindarius DOZIER, PJ KACINAS, Mindaugas  Free Throw Attempts SILVA, Chris THORNWELL, Sindarius KACINAS, Mindaugas CARRERA, Michael CHATKEVICIUS, L.  Free Throws Made THORNWELL, Sindarius	8 8 8 8 8 8 8 8 8	13 8 6 5 Att 46 39 33 28 28 Made	1.6 1.0 0.8 0.6 Att/G 5.8 4.9 4.1 3.5 3.5 Made/G 3.8
Free Throw Percent BLANTON, TeMarcus CARRERA, Michael NOTICE, Duane THORNWELL, Sindarius MCKIE, Justin CHATKEVICIUS, L. KACINAS, Mindaugas STROMAN, Marcus SILVA, Chris	0 0 0 FG 2 23 22 30 3 19 22 5 28	1 1 2 28 27 39 4 28 33 8 46	.000 .000 .000 .000 .821 .815 .769 .750 .679 .667 .625	CARRERA, Michael THORNWELL, Sindarius DOZIER, PJ KACINAS, Mindaugas  Free Throw Attempts SILVA, Chris THORNWELL, Sindarius KACINAS, Mindaugas CARRERA, Michael CHATKEVICIUS, L.  Free Throws Made THORNWELL, Sindarius SILVA, Chris	8 8 8 8 8 8 8 8 8	13 8 6 5 Att 46 39 33 28 28 28 Made 30 28	1.6 1.0 0.8 0.6 Att/G 5.8 4.9 4.1 3.5 3.5 Made/G 3.8 3.5
Free Throw Percent BLANTON, TeMarcus CARRERA, Michael NOTICE, Duane THORNWELL, Sindarius MCKIE, Justin CHATKEVICIUS, L. KACINAS, Mindaugas STROMAN, Marcus SILVA, Chris DOZIER, PJ	0 0 0 2 23 22 30 3 19 22 5 28 5	1 1 2 28 27 39 4 28 33 8 46 13	.000 .000 .000 .000 .000 .821 .815 .769 .750 .679 .667 .625 .609	CARRERA, Michael THORNWELL, Sindarius DOZIER, PJ KACINAS, Mindaugas  Free Throw Attempts SILVA, Chris THORNWELL, Sindarius KACINAS, Mindaugas CARRERA, Michael CHATKEVICIUS, L.  Free Throws Made THORNWELL, Sindarius SILVA, Chris CARRERA, Michael	8 8 8 8 8 8 8 8 8	13 8 6 5 Att 46 39 33 28 28 28 Made 30 28 23	1.6 1.0 0.8 0.6 Att/G 5.8 4.9 4.1 3.5 3.5 Made/G 3.8 3.5 2.9



## South Carolina Basketball South Carolina Category Leaders (as of Dec 14, 2015) All games

Rebounds	G	Reb	Reb/G	Assists	G	No.	Ast/G
KACINAS, Mindaugas	8	55	6.9	THORNWELL, Sindarius	8	31	3.9
CARRERA, Michael	8	45	5.6	DOZIER, PJ	8	18	2.3
THORNWELL, Sindarius	8	42	5.3	NOTICE, Duane	8	17	2.1
SILVA, Chris	8	40	5.0	CARRERA, Michael	8	14	1.8
CHATKEVICIUS, L.	8	36	4.5	STROMAN, Marcus	7	12	1.7
Rebound Average	G	Reb	Avg/G	Steals	G	No.	StI/G
KACINAS, Mindaugas	<u> </u>	55	6.9	THORNWELL, Sindarius	<u> </u>	14	1.8
CARRERA, Michael	8	45	5.6	DOZIER, PJ	8	12	1.5
THORNWELL, Sindarius	8		5.3	CARRERA, Michael	8		1.3
		42				10	
SILVA, Chris	8	40	5.0	NOTICE, Duane	8	8	1.0
CHATKEVICIUS, L.	8	36	4.5	CHATKEVICIUS, L.	8	6	0.8
Offensive Rebounds	G	No.	Avg/G	Blocked Shots	G	No.	Blk/G
KACINAS, Mindaugas	8	25	3.1	SILVA, Chris	8	10	1.3
SILVA, Chris	8	17	2.1	CHATKEVICIUS, L.	8	9	1.1
CHATKEVICIUS, L.	8	16	2.0	CARRERA, Michael	8	7	0.9
CARRERA, Michael	8	11	1.4	DOZIER, PJ	8	5	0.6
DOZIER, PJ	8	9	1.1	KACINAS, Mindaugas	8	4	0.5
Defensive Rebounds	G	No.	Avg/G	Minutes	G	No.	Min/G
THORNWELL, Sindarius	8	35	4.4	KACINAS, Mindaugas	8	241	30.1
CARRERA, Michael	8	34	4.3	THORNWELL, Sindarius	8	239	29.9
KACINAS, Mindaugas	8	30	3.8	CARRERA, Michael	8	203	25.4
SILVA, Chris	8	23	2.9	CHATKEVICIUS, L.	8	188	23.5
DOZIER, PJ	8	22	2.8	NOTICE, Duane	8	179	22.4
FI-	0	N.I	D /C	T	0	N.I	TO (C
Fouls	<u>G</u>	No.	Per/G	Turnovers	<u>G</u>	<u>No.</u>	TO/G
SILVA, Chris	8	23	2.9	DOZIER, PJ	8	17	2.1
CARRERA, Michael	8	21	2.6	THORNWELL, Sindarius	8	16	2.0
DOZIER, PJ	8	21	2.6	CARRERA, Michael	8	12	1.5
CHATKEVICIUS, L.	8	20	2.5	SILVA, Chris	8	11	1.4
KACINAS, Mindaugas	8	16	2.0	STROMAN, Marcus	7	10	1.4
<u>Foulouts</u>	G	No.					



## South Carolina Basketball South Carolina Team High/Low Analysis (as of Dec 14, 2015) All games

## South Carolina - TEAM GAME HIGHS

POINTS	94		vs Hofstra (11/22/15)
	92		LIPSCOMB (11/27/15)
	84		ORAL ROBERTS (11/16/15)
	84		NORFOLK STATE (11/14/15)
	83		vs Tulsa (11/23/15)
FIELD GOALS MADE	37		vs Hofstra (11/22/15)
	34		LIPSCOMB (11/27/15)
FIELD GOAL ATTEMPTS	73		ORAL ROBERTS (11/16/15)
	68		vs Hofstra (11/22/15)
FIELD GOAL PERCENTAGE	.544	(37-68)	vs Hofstra (11/22/15)
	.515	(34-66)	LIPSCOMB (11/27/15)
3 PT FIELD GOALS MADE	9	,	NORFOLK STATE (11/14/15)
	8		WESTERN CAROLINA (11/30/15)
3 PT FG ATTEMPTS	22		NORFOLK STATE (11/14/15)
	21		USF (12/5/15)
	21		ORAL ROBERTS (11/16/15)
3 PT FG PERCENTAGE	.556	(5-9)	vs Hofstra (11/22/15)
	.500	(7-14)	vs Tulsa (11/23/15)
FREE THROWS MADE	29		NORFOLK STATE (11/14/15)
	23		vs DePaul (11/20/15)
FREE THROW ATTEMPTS	42		NORFOLK STATE (11/14/15)
	34		vs DePaul (11/20/15)
FREE THROW PERCENTAGE	.786	(22-28)	vs Tulsa (11/23/15)
	.704	(19-27)	LIPSCOMB (11/27/15)
	.704	(19-27)	ORAL ROBERTS (11/16/15)
REBOUNDS	51		WESTERN CAROLINA (11/30/15)
	46		NORFOLK STATE (11/14/15)
ASSISTS	24		LIPSCOMB (11/27/15)
	16		vs Hofstra (11/22/15)
STEALS	12		USF (12/5/15)
	12		LIPSCOMB (11/27/15)
BLOCKED SHOTS	7		WESTERN CAROLINA (11/30/15)
	7		LIPSCOMB (11/27/15)
TURNOVERS	19		WESTERN CAROLINA (11/30/15)
	17		LIPSCOMB (11/27/15)
FOULS	27		vs DePaul (11/20/15)
	25		vs Tulsa (11/23/15)



### South Carolina Basketball South Carolina High/Low Analysis (as of Dec 14, 2015) All games

## Opponent - GAME HIGHS

POINTS	84		vs Hofstra (11/22/15)
	76		LIPSCOMB (11/27/15)
	75		vs Tulsa (11/23/15)
	69		NORFOLK STATE (11/14/15)
	66		ORAL ROBERTS (11/16/15)
FIELD GOALS MADE	28		vs Hofstra (11/22/15)
	27		LIPSCOMB (11/27/15)
FIELD GOAL ATTEMPTS	68		USF (12/5/15)
	68		LIPSCOMB (11/27/15)
FIELD GOAL PERCENTAGE	.509	(28-55)	vs Hofstra (11/22/15)
	.444	(24-54)	vs Tulsa (11/23/15)
3 PT FIELD GOALS MADE	17		vs Hofstra (11/22/15)
	13		LIPSCOMB (11/27/15)
3 PT FG ATTEMPTS	35		LIPSCOMB (11/27/15)
	34		vs Hofstra (11/22/15)
3 PT FG PERCENTAGE	.500	(17-34)	vs Hofstra (11/22/15)
	.393	(11-28)	NORFOLK STATE (11/14/15)
FREE THROWS MADE	22		vs Tulsa (11/23/15)
	20		vs DePaul (11/20/15)
	20		NORFOLK STATE (11/14/15)
FREE THROW ATTEMPTS	31		vs Tulsa (11/23/15)
	31		vs DePaul (11/20/15)
FREE THROW PERCENTAGE	1.000	(4-4)	WESTERN CAROLINA (11/30/15)
	.870	(20-23)	NORFOLK STATE (11/14/15)
REBOUNDS	46		USF (12/5/15)
	36		WESTERN CAROLINA (11/30/15)
ASSISTS	18		LIPSCOMB (11/27/15)
	16		vs Hofstra (11/22/15)
STEALS	10		WESTERN CAROLINA (11/30/15)
	8		USF (12/5/15)
	8		LIPSCOMB (11/27/15)
BLOCKED SHOTS	6		USF (12/5/15)
	5		ORAL ROBERTS (11/16/15)
TURNOVERS	20		WESTERN CAROLINA (11/30/15)
	19		USF (12/5/15)
FOULS	35		NORFOLK STATE (11/14/15)
	27		vs DePaul (11/20/15)



## South Carolina Basketball South Carolina High/Low Analysis (as of Dec 14, 2015) All games

### South Carolina - GAME LOWS

POINTS 76 WESTERN CAROLINA (11/30/15)  81 USF (12/5/15)  83 VS TUISA (11/23/15)  84 NORFOLK STATE (11/14/15)  85 NORFOLK STATE (11/14/15)  86 Paul (11/20/15)  87 NORFOLK STATE (11/14/15)  88 NORFOLK STATE (11/14/15)  89 NORFOLK STATE (11/14/15)  89 NORFOLK STATE (11/14/15)  80 Paul (11/20/15)  81 PIELD GOALS MADE  81 NORFOLK STATE (11/14/15)  82 POPAUL (11/20/15)  83 PORFOLK STATE (11/14/15)  84 NORFOLK STATE (11/14/15)  85 PORFOLK STATE (11/14/15)  86 PAUL (11/20/15)  87 NORFOLK STATE (11/14/15)  88 PORFOLK STATE (11/14/15)  89 PORFOLK STATE (11/14/15)  80 PORFOLK STATE (11/14/15)  81 PORFOLK STATE (11/14/15)  82 PORFOLK STATE (11/14/15)  83 PORFOLK STATE (11/14/15)  84 PORFOLK STATE (11/14/15)  85 PORFOLK STATE (11/14/15)  86 PORFOLK STATE (11/14/15)  87 PORFOLK STATE (11/14/15)  88 PORFOLK STATE (11/14/15)  89 PORFOLK STATE (11/14/15)  80 PORFOLK STATE (11/14/15)  80 PORFOLK STATE (11/14/15)  81 PORFOLK STATE (11/14/15)  82 PORFOLK STATE (11/14/15)  83 PORFOLK STATE (11/12/15)  84 PORFOLK STATE (11/12/15)  85 PORFOLK STATE (11/12/15)  86 PORFOLK STATE (11/12/15)  86 PORFOLK STATE (11/12/15)  87 PORFOLK STATE (11/12/15)  88 PORFOLK STATE (11/12/15)  89 PORFOLK STATE (11/12/15)  80 PORFOLK STATE (11/12/15)  80 PORFOLK STATE (11/12/15)  80 PORFOLK STATE (11/12/15)  81 PORFOLK STATE (11/12/15)  82 PORFOLK STATE (11/12/15)  83 PORFOLK STATE (11/12/15)  84 PORFOLK STATE (11/12/15)  85 PORFOLK STATE (11/12/15)  86 PORFOLK STATE (11/12/15)  87 PORFOLK STATE (11/12/15)  88 PORFOLK STATE (11/12/15)  89 PORFOLK STATE (11/12/15)  80 PORFOLK STATE (11/12/15)  80 PORFOLK STATE (11/12/15)  80 PORFOLK STATE (11/12/15)  81 PORFOLK STATE (11/12/15)  81 PORFOLK STATE (11/12/15)  82 PORFOLK STATE (11/12/15)  83 PORFOLK STATE (11/12/15)  84 PORFOLK STATE (11/12/15)  85 PORFOLK STATE (11/12/15)  86 PORFOLK STATE (11/12/15)  87 PORFOLK STATE (11/12/15)  88 PORFOLK STATE (11/12/15)  89 PORFOLK STATE (11/14/15)  80 POR
S1
83
84   NORFOLK STATE (11/14/15)     84   ORAL ROBERTS (11/16/15)     FIELD GOALS MADE   23   NORFOLK STATE (11/14/15)     24   VS DEPAUI (11/20/15)     FIELD GOAL ATTEMPTS   54   VS TUISA (11/23/15)     FIELD GOAL PERCENTAGE   .390   (23-59)   NORFOLK STATE (11/14/15)     FIELD GOAL PERCENTAGE   .397   (29-73)   ORAL ROBERTS (11/16/15)     397 (29-73)   ORAL ROBERTS (11/16/15)     3
84   ORAL ROBERTS (11/16/15)
FIELD GOALS MADE  24
24
FIELD GOAL ATTEMPTS 54
FIELD GOAL PERCENTAGE
FIELD GOAL PERCENTAGE  .390 (23-59) NORFOLK STATE (11/14/15) .397 (29-73) ORAL ROBERTS (11/16/15)  3 PT FIELD GOALS MADE  5
.397 (29-73) ORAL ROBERTS (11/16/15)  3 PT FIELD GOALS MADE  5 VS DePaul (11/20/15)  5 VS Hofstra (11/22/15)  5 LIPSCOMB (11/27/15)  3 PT FG ATTEMPTS  9 VS Hofstra (11/22/15)  13 VS DePaul (11/20/15)  3 PT FG PERCENTAGE  263 (5-19) LIPSCOMB (11/27/15)  333 (7-21) ORAL ROBERTS (11/16/15)  333 (7-21) USF (12/5/15)  FREE THROWS MADE  15 VS HOFSTRA (11/22/15)  16 WESTERN CAROLINA (11/30/15)  17 VS HOFSTRA (11/22/15)  FREE THROW ATTEMPTS  23 VS HOFSTRA (11/22/15)  25 WESTERN CAROLINA (11/30/15)  25 USF (12/5/15)  FREE THROW PERCENTAGE  30 (16-25) WESTERN CAROLINA (11/30/15)  21 USF (12/5/15)  REBOUNDS  32 USF (12/5/15)  ASSISTS  11 VS DePaul (11/20/15)  12 VS Tulsa (11/23/15)
3 PT FIELD GOALS MADE  5
5 VS Hofstra (11/22/15) 5 LIPSCOMB (11/27/15) 3 PT FG ATTEMPTS 9 VS Hofstra (11/22/15) 13 VS DePaul (11/20/15) 3 PT FG PERCENTAGE 2.63 (5-19) LIPSCOMB (11/27/15) 333 (7-21) ORAL ROBERTS (11/16/15) 333 (7-21) USF (12/5/15) FREE THROWS MADE 15 VS Hofstra (11/22/15) 16 WESTERN CAROLINA (11/30/15) 16 USF (12/5/15) FREE THROW ATTEMPTS 23 VS Hofstra (11/22/15) 25 WESTERN CAROLINA (11/30/15) 25 USF (12/5/15) FREE THROW PERCENTAGE 6.40 (16-25) WESTERN CAROLINA (11/30/15) 1.640 (16-25) USF (12/5/15) REBOUNDS 32 USF (12/5/15) REBOUNDS 14 VS TUISA (11/23/15) ASSISTS 11 VS DePaul (11/20/15) 15 VS TUISA (11/23/15)
5 LIPSCOMB (11/27/15) 3 PT FG ATTEMPTS 9 vs Hofstra (11/22/15) 13 vs DePaul (11/20/15) 3 PT FG PERCENTAGE .263 (5-19) LIPSCOMB (11/27/15) .333 (7-21) ORAL ROBERTS (11/16/15) .333 (7-21) USF (12/5/15) FREE THROWS MADE 15 vs Hofstra (11/22/15) 16 WESTERN CAROLINA (11/30/15) 16 USF (12/5/15) FREE THROW ATTEMPTS 23 vs Hofstra (11/22/15)  FREE THROW PERCENTAGE .640 (16-25) WESTERN CAROLINA (11/30/15)  FREE THROW PERCENTAGE .640 (16-25) WESTERN CAROLINA (11/30/15) .640 (16-25) USF (12/5/15)  REBOUNDS 32 USF (12/5/15)  REBOUNDS 34 vs Tulsa (11/23/15)  ASSISTS 11 vs DePaul (11/20/15) 12 vs Tulsa (11/23/15)
3 PT FG ATTEMPTS  13
13
3 PT FG PERCENTAGE
.333 (7-21) ORAL ROBERTS (11/16/15) .333 (7-21) USF (12/5/15)  FREE THROWS MADE  15
.333 (7-21) USF (12/5/15) FREE THROWS MADE  15
FREE THROWS MADE  15
16 WESTERN CAROLINA (11/30/15) 16 USF (12/5/15) FREE THROW ATTEMPTS 23 VS Hofstra (11/22/15) 25 WESTERN CAROLINA (11/30/15) 25 USF (12/5/15) FREE THROW PERCENTAGE .640 (16-25) WESTERN CAROLINA (11/30/15) .640 (16-25) USF (12/5/15) REBOUNDS 32 USF (12/5/15) REBOUNDS 34 VS Tulsa (11/23/15) ASSISTS 11 VS DePaul (11/20/15) vs Tulsa (11/23/15)
FREE THROW ATTEMPTS  23
25 WESTERN CAROLINA (11/30/15) 25 USF (12/5/15)  FREE THROW PERCENTAGE .640 (16-25) WESTERN CAROLINA (11/30/15) .640 (16-25) USF (12/5/15)  REBOUNDS 32 USF (12/5/15) 34 Vs Tulsa (11/23/15)  ASSISTS 11 vs DePaul (11/20/15) 12 vs Tulsa (11/23/15)
25 USF (12/5/15) FREE THROW PERCENTAGE .640 (16-25) WESTERN CAROLINA (11/30/15) .640 (16-25) USF (12/5/15) REBOUNDS 32 USF (12/5/15) 34 vs Tulsa (11/23/15) ASSISTS 11 vs DePaul (11/20/15) 12 vs Tulsa (11/23/15)
25 USF (12/5/15) FREE THROW PERCENTAGE .640 (16-25) WESTERN CAROLINA (11/30/15) .640 (16-25) USF (12/5/15) REBOUNDS 32 USF (12/5/15) 34 vs Tulsa (11/23/15) ASSISTS 11 vs DePaul (11/20/15) 12 vs Tulsa (11/23/15)
.640 (16-25) USF (12/5/15)  REBOUNDS 32 USF (12/5/15)  34 vs Tulsa (11/23/15)  ASSISTS 11 vs DePaul (11/20/15)  12 vs Tulsa (11/23/15)
REBOUNDS 32 USF (12/5/15) 34 vs Tulsa (11/23/15) ASSISTS 11 vs DePaul (11/20/15) 12 vs Tulsa (11/23/15)
34 vs Tulsa (11/23/15) ASSISTS 11 vs DePaul (11/20/15) 12 vs Tulsa (11/23/15)
ASSISTS 11 vs DePaul (11/20/15) 12 vs Tulsa (11/23/15)
12 vs Tulsa (11/23/15)
,
STEALS 4 vs Hofstra (11/22/15)
5 ORAL ROBERTS (11/16/15)
5 vs DePaul (11/20/15)
BLOCKED SHOTS 2 vs Tulsa (11/23/15)
4 NORFOLK STATE (11/14/15)
4 ORAL ROBERTS (11/16/15)
4 vs DePaul (11/20/15)
TURNOVERS 6 ORAL ROBERTS (11/16/15)
0 (44/00/45)
9 vs Hofstra (11/22/15)
FOULS 12 WESTERN CAROLINA (11/30/15) 15 USF (12/5/15)



### South Carolina Basketball South Carolina High/Low Analysis (as of Dec 14, 2015) All games

## Opponent - GAME LOWS

POINTS	53		WESTERN CAROLINA (11/30/15)
	61		vs DePaul (11/20/15)
	63		USF (12/5/15)
	66		ORAL ROBERTS (11/16/15)
	69		NORFOLK STATE (11/14/15)
FIELD GOALS MADE	19		NORFOLK STATE (11/14/15)
	19		vs DePaul (11/20/15)
	19		WESTERN CAROLINA (11/30/15)
FIELD GOAL ATTEMPTS	51		ORAL ROBERTS (11/16/15)
	52		vs DePaul (11/20/15)
FIELD GOAL PERCENTAGE	.284	(19-67)	WESTERN CAROLINA (11/30/15)
	.339	(19-56)	NORFOLK STATE (11/14/15)
3 PT FIELD GOALS MADE	2	`	USF (12/5/15)
	3		vs DePaul (11/20/15)
3 PT FG ATTEMPTS	14		ORAL ROBERTS (11/16/15)
	14		vs DePaul (11/20/15)
3 PT FG PERCENTAGE	.133	(2-15)	USF (12/5/15)
	.214	(3-14)	vs DePaul (11/20/15)
FREE THROWS MADE	4	, ,	WESTERN CAROLINA (11/30/15)
	9		LIPSCOMB (11/27/15)
FREE THROW ATTEMPTS	4		WESTERN CAROLINA (11/30/15)
	14		LIPSCOMB (11/27/15)
FREE THROW PERCENTAGE	.591	(13-22)	USF (12/5/15)
	.643	(9-14)	LIPSCOMB (11/27/15)
REBOUNDS	23	,	vs Hofstra (11/22/15)
	28		ORAL ROBERTS (11/16/15)
ASSISTS	7		ORAL ROBERTS (11/16/15)
	9		vs DePaul (11/20/15)
	9		vs Tulsa (11/23/15)
	9		USF (12/5/15)
STEALS	2		vs Hofstra (11/22/15)
	3		ORAL ROBERTS (11/16/15)
BLOCKED SHOTS	0		vs Tulsa (11/23/15)
	2		vs DePaul (11/20/15)
	2		vs Hofstra (11/22/15)
TURNOVERS	13		ORAL ROBERTS (11/16/15)
	14		vs Hofstra (11/22/15)
FOULS	17		WESTERN CAROLINA (11/30/15)
	20		USF (12/5/15)



## South Carolina Basketball South Carolina Player High/Low Analysis (as of Dec 14, 2015) All games

## South Carolina - INDIVIDUAL GAME HIGHS

Points	27		CHATKEVICIUS, L. vs Oral Roberts (11/16/15)
	23		KACINAS, Mindaugas vs DePaul (11/20/15)
	20		KACINAS, Mindaugas vs Western Carolina (11/30/15)
	19		CARRERA, Michael vs USF (12/5/15)
	18		KACINAS, Mindaugas vs Hofstra (11/22/15)
	18		NOTICE, Duane vs Oral Roberts (11/16/15)
Field Goals Made	9		KACINAS, Mindaugas vs Hofstra (11/22/15)
	9		CHATKEVICIUS, L. vs Oral Roberts (11/16/15)
Field Goal Att.	16		NOTICE, Duane vs Lipscomb (11/27/15)
	15		THORNWELL, Sindarius vs Oral Roberts (11/16/15)
FG Pct (min 5 made)	1.000	(7-7)	CHATKEVICIUS, L. vs Lipscomb (11/27/15)
(	.900	(9-10)	KACINAS, Mindaugas vs Hofstra (11/22/15)
3-Point FG Made	4	(1 1 7)	NOTICE, Duane vs Oral Roberts (11/16/15)
	3		CARRERA, Michael vs USF (12/5/15)
	3		CARRERA, Michael vs Western Carolina (11/30/15)
	3		NOTICE, Duane vs Norfolk State (11/14/15)
3-Point FG Att.	7		THORNWELL, Sindarius vs USF (12/5/15)
	7		NOTICE, Duane vs Oral Roberts (11/16/15)
3-Pt FG Pct (min 2 made)	1.000	(2-2)	KACINAS, Mindaugas vs Western Carolina (11/30/15)
o i i i o i ci (iiiii 2 iiidae)	1.000	(2-2)	CARRERA, Michael vs Hofstra (11/22/15)
	1.000	(2-2)	DOZIER, PJ vs Hofstra (11/22/15)
	1.000	(2-2)	NOTICE, Duane vs DePaul (11/20/15)
Free Throws Made	10	(2 2)	KACINAS, Mindaugas vs DePaul (11/20/15)
Tree Throws Made	8		SILVA, Chris vs Norfolk State (11/14/15)
Free Throw Att.	15		KACINAS, Mindaugas vs DePaul (11/20/15)
rice illiow Att.	12		SILVA, Chris vs Norfolk State (11/14/15)
FT Pct (min 3 made)	1.000	(6-6)	THORNWELL, Sindarius vs Tulsa (11/23/15)
Titel (IIIII 5 IIIaac)	1.000	(5-5)	CARRERA, Michael vs Western Carolina (11/30/15)
	1.000	(4-4)	CHATKEVICIUS, L. vs Tulsa (11/23/15)
	1.000	(4-4)	KACINAS, Mindaugas vs Oral Roberts (11/16/15)
	1.000	(3-3)	CARRERA, Michael vs Lipscomb (11/27/15)
	1.000	(3-3)	CHATKEVICIUS, L. vs Lipscomb (11/27/15)
	1.000	(3-3)	NOTICE, Duane vs Norfolk State (11/14/15)
	1.000	(3-3)	CHATKEVICIUS, L. vs Norfolk State (11/14/15)
Rebounds	1.000	(3-3)	KACINAS, Mindaugas vs Oral Roberts (11/16/15)
Rebourius	11		SILVA, Chris vs Western Carolina (11/30/15)
	11		KACINAS, Mindaugas vs Western Carolina (11/30/15)
Assists	7		THORNWELL, Sindarius vs Oral Roberts (11/16/15)
A331313	6		THORNWELL, Sindarius vs Lipscomb (11/27/15)
	6		THORNWELL, Sindarius vs Hofstra (11/22/15)
Steals	5		THORNWELL, Sindarius vs Tulsa (11/23/15)
Steals	4		DOZIER, PJ vs USF (12/5/15)
	4		STROMAN, Marcus vs Western Carolina (11/30/15)
Blocked Shots	3		SILVA, Chris vs USF (12/5/15)
Blocked Shots	3		CHATKEVICIUS, L. vs Hofstra (11/22/15)
Turnovers	4		THORNWELL, Sindarius vs Lipscomb (11/27/15)
Turriovers	4		DOZIER, PJ vs Lipscomb (11/27/15)
Fouls	4		SILVA, Chris vs USF (12/5/15)
i ouis	4		CARRERA, Michael vs Lipscomb (11/27/15)
	4		CARRERA, Michael vs Tulsa (11/23/15)
	4		COBB, Eric vs Tulsa (11/23/15)
	4		CHATKEVICIUS, L. vs Tulsa (11/23/15)
	4		DOZIER, PJ vs Tulsa (11/23/15)
	4		DOZIEK, 13 VS TUISO (11/23/13)

	4	STROMAN, Marcus vs Hofstra (11/22/15)
	4	SILVA, Chris vs DePaul (11/20/15)
	4	SILVA, Chris vs Oral Roberts (11/16/15)
Minutes	33	THORNWELL, Sindarius vs Hofstra (11/22/15)
	33	KACINAS, Mindaugas vs DePaul (11/20/15)
	33	KACINAS, Mindaugas vs Oral Roberts (11/16/15)
	32	CARRERA, Michael vs USF (12/5/15)
	32	KACINAS, Mindaugas vs Tulsa (11/23/15)
	32	THORNWELL, Sindarius vs Oral Roberts (11/16/15)



### South Carolina Basketball South Carolina Opponent High/Low Analysis (as of Dec 14, 2015) All games

## OPPONENT INDIVIDUAL GAME HIGHS

Points	31		Obi Emegano vs Oral Roberts (11/16/15)
	28		GREEN, Juan'ya vs Hofstra (11/22/15)
	21		WILLIAMS, JOSH vs Lipscomb (11/27/15)
	21		OLIVER, Charles vs Norfolk State (11/14/15)
	20		HARRISON, Shaquille vs Tulsa (11/23/15)
Field Goals Made	9		Obi Emegano vs Oral Roberts (11/16/15)
	8		WILLIAMS, JOSH vs Lipscomb (11/27/15)
Field Goal Att.	21		Obi Emegano vs Oral Roberts (11/16/15)
	16		MORILLO, Nehemias vs USF (12/5/15)
FG Pct (min 5 made)	.714	(5-7)	BERNARDI, Brian vs Hofstra (11/22/15)
	.625	(5-8)	Albert Owens vs Oral Roberts (11/16/15)
3-Point FG Made	6		GREEN, Juan'ya vs Hofstra (11/22/15)
	5		WILLIAMS, JOSH vs Lipscomb (11/27/15)
	5		OLIVER, Charles vs Norfolk State (11/14/15)
3-Point FG Att.	13		GREEN, Juan'ya vs Hofstra (11/22/15)
	10		Rhett Harrelson vs Western Carolina (11/30/15)
	10		OLIVER, Charles vs Norfolk State (11/14/15)
3-Pt FG Pct (min 2 made)	.714	(5-7)	WILLIAMS, JOSH vs Lipscomb (11/27/15)
	.667	(4-6)	BERNARDI, Brian vs Hofstra (11/22/15)
Free Throws Made	12	( )	HARRISON, Shaquille vs Tulsa (11/23/15)
	10		Obi Emegano vs Oral Roberts (11/16/15)
Free Throw Att.	16		HARRISON, Shaquille vs Tulsa (11/23/15)
	10		GREEN, Juan'ya vs Hofstra (11/22/15)
	10		Obi Emegano vs Oral Roberts (11/16/15)
FT Pct (min 3 made)	1.000	(10-10)	Obi Emegano vs Oral Roberts (11/16/15)
	1.000	(7-7)	GARRETT, Billy vs DePaul (11/20/15)
	1.000	(5-5)	SHORT, Jeff vs Norfolk State (11/14/15)
	1.000	(4-4)	MORILLO, Nehemias vs USF (12/5/15)
	1.000	(4-4)	Mike Brown vs Western Carolina (11/30/15)
Rebounds	13	( ,	COUSINS, Jaleel vs USF (12/5/15)
	10		GUERRERO, Ruben vs USF (12/5/15)
Assists	8		MORAN, NATHAN vs Lipscomb (11/27/15)
. 100.1010	7		GREEN, Juan'ya vs Hofstra (11/22/15)
Steals	4		Mike Brown vs Western Carolina (11/30/15)
0.00.0	3		COUSINS, Jaleel vs USF (12/5/15)
	3		Justin Browning vs Western Carolina (11/30/15)
Blocked Shots	4		Albert Owens vs Oral Roberts (11/16/15)
District Crists	3		COUSINS, Jaleel vs USF (12/5/15)
Turnovers	7		PETERS, Roddy vs USF (12/5/15)
Tarrio vor s	6		Torrion Brummitt vs Western Carolina (11/30/15)
Fouls	5		BRAMMEIER, GEORGE vs Lipscomb (11/27/15)
1 0013	5		CURTIS, Marquel vs Tulsa (11/23/15)
	5		SWANNEGAN, Brandon vs Tulsa (11/23/15)
	5		NICHOLS, Malik vs Hofstra (11/22/15)
	5		Brandon Conley vs Oral Roberts (11/16/15)
	5		Aaron Anderson vs Oral Roberts (11/16/15)
	5		TAYLOR, D'Shon vs Norfolk State (11/14/15)
	5		WADE, Jonathan vs Norfolk State (11/14/15)
	5		SHORT, Jeff vs Norfolk State (11/14/15)
	J		SHORT SOIL VS NOTION State (11/14/10)