



# SOUTH CAROLINA BASKETBALL

MBB CONTACT: EMILY MILES // EFEENEY@MAILBOX.SC.EDU // 803-777-7743 // @EMILYFEENEYSID

## 2015-16 SCHEDULE

OVERALL: 21-4 | SEC: 8-4

### NOVEMBER

|       |                   |          |
|-------|-------------------|----------|
| 8     | Allen +           | W, 71-43 |
| 14    | Norfolk State %   | W, 84-69 |
| 16    | Oral Roberts      | W, 84-66 |
| 20    | vs. DePaul !      | W, 76-61 |
| 21/22 | vs. Hofstra !     | W, 94-84 |
| 23    | vs. RV/RV Tulsa ! | W, 83-75 |
| 27    | Lipscomb          | W, 92-76 |
| 30    | Western Carolina  | W, 76-53 |

### DECEMBER

|    |                  |          |
|----|------------------|----------|
| 5  | USF              | W, 81-63 |
| 15 | Drexel           | W, 79-54 |
| 18 | at Clemson ^     | W, 65-59 |
| 22 | vs. St. John's & | W, 75-61 |
| 30 | Francis Marion   | W, 78-56 |

### JANUARY

|    |                    |               |
|----|--------------------|---------------|
| 2  | Memphis            | W, 86-76      |
| 5  | at Auburn*         | W, 81-69      |
| 9  | Vanderbilt*        | W, 69-65      |
| 13 | at Alabama*        | L, 73-50      |
| 16 | Missouri*          | W, 81-72      |
| 19 | at Ole Miss*       | W, 77-74 (OT) |
| 23 | at Tennessee*      | L, 78-69      |
| 26 | Mississippi State* | W, 84-74      |
| 30 | Alabama*           | W, 78-64      |


### FEBRUARY

|    |                       |              |
|----|-----------------------|--------------|
| 2  | at Georgia*           | L, 69-56     |
| 6  | at 8/8 Texas A&M*     | W, 81-78     |
| 10 | RV/RV LSU*            | W, 94-83     |
| 13 | No. 22/21 Kentucky*   | L, 89-62     |
| 16 | at Missouri*          | 7 p.m./ SECN |
| 20 | Florida*              | Noon/ SECN   |
| 24 | Tennessee*            | 9 p.m./ SECN |
| 27 | at Mississippi State* | 2:30/ SECN   |

### MARCH

|      |                            |               |
|------|----------------------------|---------------|
| 3    | Georgia*                   | 7 p.m./ESPN/2 |
| 5    | at Arkansas*               | 5 p.m./SECN   |
| 9-13 | SEC Tournament (Nashville) | TBD           |

All home games in **bold** | All times listed Eastern  
 \* indicates SEC contest | + indicates exhibition |  
**SECN+** - SEC Network + | **SECN** - SEC Network  
**CBSSN** - CBS Sports Network | % - Paradise Jam  
 (Columbia, S.C.) | ! - Paradise Jam (St. Thomas,  
 USVI) | & - Hall of Fame Shootout (Uncasville,  
 Conn.) | ^ - game played at Bon Secours Arena



## SOCIAL HUB

@GAMECOCKMBB // #GAMECOCKS  
 FACEBOOK.COM/GAMECOCKMBB

## (RV/23) SOUTH CAROLINA (21-4, 8-4 SEC) at MISSOURI (9-16, 2-10 SEC)

TUE., FEB. 16 • MIZZOU ARENA (15,061) • COLUMBIA, MO. • 7 P.M. ET • SEC NETWORK



**GAMECOCKS**



**TIGERS**

**VS.**

**Head Coach:** Frank Martin (FIU, '93)  
**Record At Carolina:** 66-58 (4th season)  
**Career Record:** 183-112 (9th season)  
**Record vs. Mizzou:** 9-7

**Top scorer:** Carrera (14.6)  
**Top rebounder:** Carrera (7.3)  
**Top assist maker:** Thornwell (3.6)  
**Media Relations:** Emily Miles  
**Twitter Updates:** @GamecockMBB

**Head Coach:** Kim Anderson  
 (Missouri, '79)  
**Record At Missouri:** 18-39 (2nd season)  
**Career Record:** 292-134 (14th season)

**Record vs. S. Carolina:** 0-3  
**Top scorer:** Puryear (11.5)  
**Top rebounder:** Puryear (4.6)  
**Top assist maker:** Phillips (3.2)  
**Media Relations:** Patrick Crawford  
**Twitter:** @MizzouHoops

## GAME 26

**Broadcast:** SEC Network  
**Play-By-Play:** Tom Hart  
**Analyst:** John Pelfrey

**Radio:** Gamecock Radio Network  
**Play-By-Play:** Andy Demetra  
**Analyst:** Casey Manning  
**Sirius:** N/A; **XM:** N/A

**Watch:** WatchESPN  
**Live Stats:** GamecocksOnline.com  
**Tickets:** MUTigers.com  
 - or - arena box office

**Series:** Series tied, 3-3  
**Last Meeting:** SC win, 81-72,  
 J. 16, 2016 in Columbia, S.C.  
**Series in Columbia:** MU leads 2-0

### PROBABLE STARTERS

| SOUTH CAROLINA             | HT. | WT. | YR. | HOMETOWN              | PPG  | RPG | MPG  |
|----------------------------|-----|-----|-----|-----------------------|------|-----|------|
| G - #15 PJ Dozier          | 6-6 | 200 | Fr. | Columbia, S.C.        | 7.2  | 3.4 | 19.7 |
| G - #0 Sindarius Thornwell | 6-5 | 215 | Jr. | Lancaster, S.C.       | 12.9 | 4.9 | 31.9 |
| F - #25 Mindaugas Kacinas  | 6-7 | 229 | Sr. | Klaipeda, Lithuania   | 10.0 | 5.5 | 29.4 |
| F - #24 Michael Carrera    | 6-5 | 214 | Sr. | Anzoategui, Venezuela | 14.6 | 7.3 | 26.8 |
| F - #30 Chris Silva        | 6-9 | 220 | Fr. | Libreville, Gabon     | 5.9  | 4.6 | 13.8 |

| MISSOURI                 | HT.  | WT. | YR. | HOMETOWN              | PPG  | RPG | MPG  |
|--------------------------|------|-----|-----|-----------------------|------|-----|------|
| G - #1 Terrence Phillips | 5-11 | 175 | Fr. | Orange County, Calif. | 7.7  | 3.7 | 25.8 |
| G - #15 Wes Clark        | 6-0  | 180 | Jr. | Detroit, Mich.        | 9.8  | 3.0 | 26.5 |
| G - #12 Namon Wright     | 6-5  | 202 | So. | Los Angeles, Calif.   | 9.0  | 4.7 | 25.6 |
| F - #24 Kevin Puryear    | 6-7  | 236 | Fr. | Blue Springs, Mo.     | 11.5 | 4.6 | 24.4 |
| F - #44 Ryan Rosburg     | 6-10 | 260 | Sr. | Chesterfield, Mo.     | 6.4  | 3.7 | 18.2 |

### TODAY'S GAME

South Carolina travels to Missouri on Tuesday for the second meeting between the Gamecocks and Tigers this season. The Gamecocks look to get back on the winning track after a loss to Kentucky over the weekend, and Missouri looks for its second-straight win after a victory over Tennessee on Saturday. Tip time is set for 7 p.m. ET at Mizzou Arena.

### GAME STORYLINES

- South Carolina is in its 108th season of varsity basketball in 2015-16.
- Carolina is led by fourth-year head coach Frank Martin. Alongside him are associate head coach Matt Figger, assistant coaches Perry Clark and Lamont Evans and director of men's hoops operations, Andy Assaley.
- South Carolina is receiving votes in the Associated Press' Top 25 Poll this week, while Carolina is No. 23 in the USA Today/Coaches Top 25 Poll. The Gamecocks have been receiving votes or have been ranked for the past 12 weeks in the Coaches Poll, rising to as high as 15th, and also for 12 straight weeks in the AP poll, rising to as high as 19th.
- The Gamecocks hit just 32.7 percent (18-55) from the field, and Kentucky shot 48.4 percent (31-64), which saw the Wildcats post an 89-62 win over the Gamecocks in Columbia last Saturday. The UK win broke a 13-game South Carolina home win streak. Senior forward Michael Carrera continued to dominate on the offensive end, leading Carolina in scoring with 25 points, while pulling down 10 rebounds as well. The Wildcats saw two reach the 25-point mark, with sophomore guard Tyler Ullis leading the way with 27.
- Through 12 league games, Sindarius Thornwell and Michael Carrera have led the Gamecocks in scoring in every SEC game, each pacing Carolina in scoring six times.
- The Gamecocks are 3-0 this season in games following a loss, winning those games by an average of 7.3 points.



# SOUTH CAROLINA GAMECOCKS

OVERALL: 21-4; SEC: 8-4; HOME: 13-1; AWAY: 4-3; NEUTRAL: 4-0

|    |                                                                                     |                                                                                                                                                                                               |                                                                                                                                                                                                                                                                                                                                                                                           |
|----|-------------------------------------------------------------------------------------|-----------------------------------------------------------------------------------------------------------------------------------------------------------------------------------------------|-------------------------------------------------------------------------------------------------------------------------------------------------------------------------------------------------------------------------------------------------------------------------------------------------------------------------------------------------------------------------------------------|
| 0  |    | <b>SINDARIUS THORNWELL</b> - Jr. - G - 6-5 - 215 - Lancaster, S.C.<br><b>MIN</b> <b>PTS</b> <b>RBS</b> <b>AST</b> <b>FG%</b> <b>3FG%</b> <b>FT%</b><br>31.9 12.9 4.9 3.6 35.9 30.1 76.5       | - 14 points and 7 rebounds in home win vs. Alabama<br>- 18 points, matched career high with 11 rebounds in contest at Georgia<br>- Season high 25 points with 9 assists and 6 rebounds in win at #8 Texas A&M<br>- 24 points, 6 rebs, 5 assists/11-of-14 FT in win vs. LSU<br>- Last 5 games: 17.6 points, 6.2 rebounds, 3.6 assists per game                                             |
| 1  |    | <b>MARCUS STROMAN</b> - So. - G - 6-2 - 185 - Columbia, S.C.<br><b>MIN</b> <b>PTS</b> <b>RBS</b> <b>AST</b> <b>FG%</b> <b>3FG%</b> <b>FT%</b><br>15.4 2.2 2.0 1.3 23.1 50.0 68.2              | - Sustained a cut on his forehead which required stitches in game at Alabama<br>- Did not play vs. Missouri due to concussion related symptoms<br>- Returned vs. Ole Miss, dishing two assists and collecting two steals<br>- Dished three assists in the win vs. Mississippi State<br>- Collected a season high 6 rebounds with two steals in home win vs. Alabama                       |
| 2  |    | <b>RAYMOND DOBY</b> - Fr. - F - 6-6 - 233 - Cahokia, Ill.<br><b>MIN</b> <b>PTS</b> <b>RBS</b> <b>BLK</b> <b>FG%</b> <b>3FG%</b> <b>FT%</b><br>4.8 1.7 0.7 0.1 40.0 0.0 63.6                   | - Played his senior season at Montrose Christian School and spent a post-grad year at St. John's Northwestern Military Academy in Wisconsin<br>- 7 minutes vs. LSU, provided 5 points, including a perfect 3-of-3 from FT line<br>- Pulled down three rebounds with two points vs. Kentucky                                                                                               |
| 4  |    | <b>JAMALL GREGORY</b> - Fr. - G - 6-2 - 202 - Washington, D.C.<br><b>MIN</b> <b>PTS</b> <b>RBS</b> <b>AST</b> <b>FG%</b> <b>3FG%</b> <b>FT%</b><br>7.1 1.9 1.1 0.8 58.8 40.0 55.6             | - Season high 14 minutes vs. Francis Marion, scored six points, with 3 assists<br>- Saw action at Alabama, scoring eight points with an assists<br>- Season high 18 minutes in win at Ole Miss, 4 points, 4 rebounds, 2 assists<br>- Dished an assist and collected two steals in win at #8 Texas A&M<br>- Dished three assists in 18 minutes, adding a basket in win vs. LSU             |
| 5  |    | <b>TEMARCUS BLANTON</b> - R-Fr. - G - 6-5 - 2015 - Locust Grove, Ga.<br><b>MIN</b> <b>PTS</b> <b>RBS</b> <b>AST</b> <b>FG%</b> <b>3FG%</b> <b>FT%</b><br>4.1 1.4 0.7 0.3 28.6 50.0 1.000      | - Suffered a hip injury that required surgery during the 2014-15 preseason and missed the entire campaign<br>- Scored first points as a Gamecock with two at the foul line vs. USF<br>- Hit a pair of 3s on back-to-back possessions in final minutes of Drexel contest                                                                                                                   |
| 10 |    | <b>DUANE NOTICE</b> - Jr. - G - 6-2 - 218 - Woodbridge, Ontario<br><b>MIN</b> <b>PTS</b> <b>RBS</b> <b>AST</b> <b>FG%</b> <b>3FG%</b> <b>FT%</b><br>25.1 11.0 2.2 1.9 38.7 40.0 75.9          | - Tallied 13 points, along with 3 assists and 3 steals in win vs. Mississippi State<br>- 7 points and 3 rebounds in home win vs. Alabama<br>- 15 points, hitting four 3s with two steals in home win vs. LSU<br>- Tallied 10 points vs. Kentucky<br>- Last 5 games: 8.6 points, 1.6 rebounds, 1.0 assists per game                                                                        |
| 14 |   | <b>LAIMONAS CHATKEVICIUS</b> - Sr. - F - 6-11 - 245 - Klaipeda, Lithuania<br><b>MIN</b> <b>PTS</b> <b>RBS</b> <b>BLK</b> <b>FG%</b> <b>3FG%</b> <b>FT%</b><br>21.1 9.4 4.4 1.0 52.6 28.6 70.4 | - 10 points with seven assists and a pair of blocks in win vs. Missouri<br>- Double-double with 17 points and game high 10 rebounds in win at Ole Miss<br>- 8 points and 4 rebounds off the bench in home win vs. Alabama<br>- 6 points, 4 rebounds in win vs. LSU<br>- Last 5 games: 5.8 points, 2.8 rebounds per game                                                                   |
| 15 |  | <b>PJ DOZIER</b> - Fr. - G - 6-6 - 200 - Columbia, S.C.<br><b>MIN</b> <b>PTS</b> <b>RBS</b> <b>AST</b> <b>FG%</b> <b>3FG%</b> <b>FT%</b><br>19.7 7.2 3.4 2.0 38.6 18.9 52.5                   | - Six points and three assists vs. Mississippi State<br>- 7 points, 5 rebounds and two assists in home win vs. Alabama<br>- 9 points, four assists and a steal in win at #8 Texas A&M<br>- Solid in win vs. LSU, 12 points, three assists and a steal<br>- Last 5 games: 6.8 points, 2.8 rebounds, 2.4 assists per game                                                                   |
| 20 |  | <b>JUSTIN MCKIE</b> - Jr. - G - 6-4 - 197 - Columbia, S.C.<br><b>MIN</b> <b>PTS</b> <b>RBS</b> <b>AST</b> <b>FG%</b> <b>3FG%</b> <b>FT%</b><br>7.3 1.2 0.9 1.0 22.9 14.3 60.0                 | - Solid in win vs. Lipscomb, posting six points, and dishing a career high five assists with one steal in 19 minutes<br>- 17 assists against 4 turnovers this season<br>- DNP in home win vs. Alabama due to an illness                                                                                                                                                                   |
| 21 |  | <b>JOHN RAGIN</b> - Fr. - G - 6-2 - 177 - Eastover, S.C.<br><b>MIN</b> <b>PTS</b> <b>RBS</b> <b>AST</b> <b>FG%</b> <b>3FG%</b> <b>FT%</b><br>2.0 0.5 0.3 0.0 33.3 0.0 0.0                     | - Averaged 13 points during senior season at Cardinal Newman High School<br>- Scored first-career points vs. Francis Marion<br>- Not available vs. Memphis and Auburn due to an abdominal strain<br>- Not available vs. LSU or Kentucky due to an illness                                                                                                                                 |
| 23 |  | <b>ERIC COBB</b> - Fr. - F - 6-9 - 296 - Jacksonville, Fla.<br><b>MIN</b> <b>PTS</b> <b>RBS</b> <b>BLK</b> <b>FG%</b> <b>3FG%</b> <b>FT%</b><br>6.3 1.2 2.0 0.1 63.2 0.0 0.56                 | - Starred in exhibition vs. Allen with game best 14 rebounds and 8 points in 23 min.<br>- Four rebounds and a block in win vs. Drexel<br>- Four points and five rebounds, playing very well vs. Clemson<br>- Season high seven rebounds in win vs. Francis Marion, also two assists                                                                                                       |
| 24 |  | <b>MICHAEL CARRERA</b> - Sr. - F - 6-5 - 214 - Anzoátegui, Venezuela<br><b>MIN</b> <b>PTS</b> <b>RBS</b> <b>AST</b> <b>FG%</b> <b>3FG%</b> <b>FT%</b><br>26.8 14.6 7.3 1.4 50.0 47.6 76.2     | - Career day vs. Miss State, career high 34 points, matched career high with 15 rebs.<br>- 20 points, four rebounds/6-of-6 from floor in win at #8 Texas A&M<br>- 16 points, with 14 in the second half, also 6 rebounds and 2 steals in home win vs. LSU<br>- 25 points, 10 rebounds, three blocks in loss to Kentucky<br>- Last 5 games: 18.4 points, 8.2 rebounds, 1.6 blocks per game |
| 25 |  | <b>MINDAUGAS KACINAS</b> - Sr. - F - 6-7 - 229 - Klaipeda, Lithuania<br><b>MIN</b> <b>PTS</b> <b>RBS</b> <b>AST</b> <b>FG%</b> <b>3FG%</b> <b>FT%</b><br>29.4 10.0 5.5 0.9 51.3 27.3 59.2     | - 8 points, 6 rebounds and 3 assists in home win vs. Alabama<br>- 7 points, 6 rebounds and an assist at Georgia<br>- 11 points, three rebounds in win at #8 Texas A&M<br>- 6 points, 6 rebounds and a pair of assists in win vs. LSU<br>- Last 5 games: 6.8 points, 5.0 rebounds per game                                                                                                 |
| 30 |  | <b>CHRIS SILVA</b> - Fr. - F - 6-9 - 220 - Libreville, Gabon<br><b>MIN</b> <b>PTS</b> <b>RBS</b> <b>BLK</b> <b>FG%</b> <b>3FG%</b> <b>FT%</b><br>13.8 5.9 4.6 1.0 47.3 0.0 60.8               | - Native of Gabon, but played high school basketball at Roselle Catholic in N.J.<br>- 7 points, 6 rebounds in win at #8 Texas A&M<br>- 5 points, 3 rebounds in win vs. LSU<br>- 10 points with 8 rebounds and two blocks vs. Kentucky<br>- Last 5 games: 7.4 points, 5.2 rebounds 1.4 blocks per game                                                                                     |
| 31 |  | <b>JARRELL HOLLIMAN</b> - R-So. - F - 6-7 - 200 - Alpharetta, Ga.<br><b>MIN</b> <b>PTS</b> <b>RBS</b> <b>AST</b> <b>FG%</b> <b>3FG%</b> <b>FT%</b><br>1.7 0.0 0.0 0.0 0.0 0.0 0.0             | - Played one year at Elmhurst College<br>- Also ran track and field during high school career<br>- A music major who one day would like to play in a symphony                                                                                                                                                                                                                             |

## INTERVIEW POLICIES

All interview requests must be made in advance to SID Emily Miles in the South Carolina Media Relations Office. Beginning with the start of practice in October, Miles will release a weekly coach and student-athlete availability schedule to media on Mondays.

**Post-Game Interview Policy:** After each home game, the visiting coach will address the media first, followed by South Carolina student-athletes then South Carolina head coach Frank Martin. (Depending on deadline, this may be altered on a game-by-game basis).

**Road Interview Policy:** Interviews with Coach Martin and Gamecock student-athletes while on the road will be scheduled according to the home post-game media procedure.

All interviews are to be coordinated through the Media Relations Office. This allows the staff to arrange the interview when it best suits the student-athlete's and the reporter's schedules. Please contact the Media Relations Office in advance to make your interview requests. Media are not permitted to contact student-athletes on their own at any time.

All interviews will take place at the designated media interview site for that day as listed in the weekly availability schedule or in the Media Relations Office.

Dormitory, apartment and cell phone numbers for student-athletes will not be provided to the media. Should you need to conduct a telephone interview with a student-athlete, a call will be placed to you from the student-athlete at a mutually agreeable time.

## SOUTH CAROLINA MEDIA RELATIONS

**Emily Miles, primary contact**

**Associate Director**

cell: 803-727-3284

e-mail: efeeney@mailbox.sc.edu

Twitter: @EmilyFeeneySID

Website: www.GamecocksOnline.com

Facebook: www.Facebook.com/GamecockMBB

Twitter: @GamecockMBB

Instagram: @GamecockMBB

## STAT COMPARISON

|                                | SC   | MISSOURI | NCAA Rank |
|--------------------------------|------|----------|-----------|
| Record                         | 21-4 | 9-16     | 10/267    |
| Conference Record              | 8-4  | 2-10     | -         |
| Current Streak                 | L1   | W1       | -         |
| Scoring Avg.                   | 77.4 | 67.8     | 87/282    |
| Opponent Scoring Avg.          | 69.6 | 71.2     | 127/167   |
| Scoring Margin                 | +7.8 | -3.4     | 67/259    |
| Field Goal %                   | .434 | .420     | 210/272   |
| Opponent Field Goal %          | .397 | .422     | 30/116    |
| 3-Point Field Goal %           | .349 | .297     | 160/332   |
| Opponent 3-Point Field Goal %  | .361 | .341     | 268/163   |
| 3-Point Field Goal Made PG     | 6.1  | 5.2      | 252/325   |
| 3-Point Field Goal Attempts PG | 17.6 | 17.5     | 273/276%  |
| Free Throw %                   | .673 | .710     | 259/122   |
| Opponent Free Throw %          | .680 | .685     | -         |
| Rebounding Avg.                | 41.6 | 35.2     | 8/238     |
| Opponent Rebounding Avg.       | 33.3 | 36.7     | -         |
| Rebounding Margin              | +8.3 | -1.5     | 17/240    |
| Turnovers Avg.                 | 14.2 | 12.2     | 297/103   |
| Opponent Turnover Avg.         | 15.2 | 11.7     | 32/283    |
| Assists Avg.                   | 13.4 | 11.6     | 171/291   |
| Blocks Avg.                    | 4.6  | 2.8      | 56/253    |
| Steals Avg.                    | 6.9  | 5.8      | 92/211    |

% indicates total attempts

NCAA stats games through Feb. 14

## BY THE NUMBERS

# 68.4

South Carolina averages 68.4 points per game in road games this season, and averages 42.2 percent from the field.

# 9

South Carolina committed just nine turnovers in the game vs. LSU, which resulted in only eight Tiger points. It was the fewest TO's in an SEC game for Carolina this season.

# 30+

South Carolina has 11 games this season with at least 30 free throw attempts, including 36 in the win vs. LSU. The Gamecocks rank 2nd nationally in total FT attempts (746).

# 27th

South Carolina is 27th in the most recent NCAA RPI (Feb. 15) and is 8-3 against team in the top 100 of the RPI.

## A SOUTH CAROLINA WIN WOULD ...

- Be the Gamecocks' 22nd win of the season, the most since the 2005-06 team went 23-15 on the year.
- Be the Gamecocks' ninth SEC win of the season, the most since the 2009 squad won 10 games in league play.
- Improve Carolina to 4-0 in games following a loss this season.

- The Gamecocks look for their fifth win in an away game this season on Tuesday, which would be the most since the 2008-09 team also won five road contests.

- South Carolina held off Ben Simmons and the LSU Tigers on Feb. 10 to jump to the top of the SEC standings with a 94-83 victory over the visitors. Junior guard Sindarius Thornwell led Carolina for the second straight game, hitting six shots, and adding 11 points from the charity stripe for a game high 24. Once again the Gamecocks shot well in the game, hitting 48.4 percent from the field, and 75.0 percent from the free throw line.

- Senior forward Mindaugas Kacinas was named CoSIDA Academic All-District on Feb. 11, as he holds above a 3.3 cumulative GPA. The honor is the first of his career, and Kacinas now moves onto the national ballot for Academic All-America honors.

- South Carolina is 27th in the most recent NCAA RPI (Feb. 15), and the Gamecocks are 8-3 against teams in the top 100 of the RPI.

- The Gamecocks are in their 25th season of competition in the Southeastern Conference in 2016. Carolina owns a 152-250 (.378) all-time record in SEC play.

- Frank Martin owns a 73-75 (.493) all-time record in conference games.

- The Gamecocks notched their first road win over a top-10 opponent in 10 years on Feb. 6, winning a thriller at Reed Arena vs. No. 8/8 Texas A&M, 81-78. Junior guard Sindarius Thornwell had his top game of the season, posting 25 points - just one shy of matching his career high - while also dishing an impressive nine assists to lead the Gamecocks in the win. Senior forward Michael Carrera continued his hot streak as well, scoring 20 points en route to the 1,000th of his career. Carrera also dished two assists in the win.

- South Carolina's win at No. 8/8 Texas A&M marked its first road win over a top-10 opponent since defeating No. 6/7 Florida in Gainesville on Feb. 8, 2006.

- The win at A&M was the Gamecocks' second top-10 win in the last two seasons, as the Gamecocks defeated then No. 9/9 Iowa State in a neutral site meeting in New York City on Jan. 3, 2015.

- After hitting a season low 31.6 percent from the floor in the loss at Georgia last Tuesday, the Gamecocks responded with their best shooting percentage of the conference campaign, hitting 52.6 percent from the floor in the win at Texas A&M.

- With his 20 points at A&M, Carrera became the 43rd member of the South Carolina 1,000 point club.

- The Gamecocks are 3-0 this season in games decided by five points or less.

- Carolina hit just 31.6 percent from the floor, and was out-rebounded for just the fourth time this season in a 69-56 loss at Georgia on Feb. 2. The Bulldogs didn't shoot much better, hitting only 38.6 percent from the floor, but UGA hit four more shots in the game to clinch the SEC win. Junior guard Sindarius Thornwell collected his second double-double of the season with team highs of 18 points and 11 rebounds, while senior forward Michael Carrera tallied his third-straight double-double with 11 points and 10 boards.

- With Thornwell and Carrera both collecting double-doubles at Georgia, it marked the first time two Gamecocks have reached the mark in the same game since Carrera and Lakeem Jackson both had double-doubles in Frank Martin's first-ever SEC win, an 82-73 overtime victory at LSU on Jan. 16, 2012.

## GAMECOCKS IN THE POLLS

- South Carolina is receiving votes in the Associated Press' Top 25 Poll this week, while Carolina is No. 23 in the USA Today/Coaches Top 25 Poll. The Gamecocks have been receiving votes or have been ranked for the past 12 weeks in the Coaches Poll, rising to as high as 15th, and also for 12 straight weeks in the AP poll, rising to as high as 19th.

## ASSOCIATED PRESS TOP 25

Feb. 15, 2016

| Rk. | Team           | Record | Pts.  |
|-----|----------------|--------|-------|
| 1   | Villanova (44) | 22-3   | 1,601 |
| 2   | Kansas (21)    | 21-4   | 1,578 |
| 3   | Oklahoma       | 20-4   | 1,471 |
| 4   | Iowa           | 20-5   | 1,349 |
| 5   | North Carolina | 21-4   | 1,343 |
| 6   | Maryland       | 22-4   | 1,248 |
| 7   | Virginia       | 20-5   | 1,188 |
| 8   | Xavier         | 22-3   | 1,174 |
| 8   | Michigan State | 21-5   | 1,174 |
| 10  | West Virginia  | 20-5   | 1,094 |
| 11  | Miami (FL)     | 20-4   | 1,036 |
| 12  | Arizona        | 21-5   | 823   |
| 13  | Iowa State     | 18-7   | 742   |
| 14  | Kentucky       | 19-6   | 692   |
| 15  | Dayton         | 21-3   | 681   |
| 16  | Oregon         | 20-6   | 529   |
| 17  | Purdue         | 20-6   | 497   |
| 18  | Louisville     | 19-6   | 494   |
| 19  | Notre Dame     | 18-7   | 489   |
| 20  | Duke           | 19-6   | 462   |
| 21  | SMU            | 21-3   | 441   |
| 22  | Indiana        | 20-6   | 232   |
| 23  | Providence     | 19-7   | 125   |
| 24  | Texas          | 16-9   | 123   |
| 25  | Baylor         | 18-7   | 97    |

Others receiving votes: Texas A&M 90, Utah 75, Saint Joseph's 57, Wisconsin 47, South Carolina 39, USC 38, Michigan 17, Syracuse 17, Wichita St 14, Stony Brook 13, Monmouth 10, California 8, Hawaii 5, UNC Wilmington 4, San Diego State 3, Yale 3, Cincinnati 2

Dropped from rankings: Texas A&M 15, USC 23, Wichita St 25

## USA TODAY TOP 25

Feb. 15, 2016

| Rk. | Team                  | Record      | Pts.       |
|-----|-----------------------|-------------|------------|
| 1   | Villanova (25)        | 22-3        | 785        |
| 2   | Kansas (7)            | 21-4        | 764        |
| 3   | Oklahoma              | 20-4        | 680        |
| 4   | North Carolina        | 21-4        | 674        |
| 5   | Maryland              | 22-4        | 636        |
| 6   | Iowa                  | 20-5        | 624        |
| 7   | Xavier                | 22-3        | 615        |
| 8   | Virginia              | 20-5        | 579        |
| 9   | Michigan State        | 21-5        | 560        |
| 10  | Miami (FL)            | 20-4        | 558        |
| 11  | West Virginia         | 20-5        | 488        |
| 12  | Arizona               | 21-5        | 425        |
| 13  | Dayton                | 21-3        | 382        |
| 14  | Kentucky              | 19-6        | 346        |
| 15  | Iowa State            | 18-7        | 319        |
| 16  | Purdue                | 20-6        | 298        |
| 17  | Oregon                | 20-6        | 259        |
| 18  | Notre Dame            | 18-7        | 203        |
| 19  | Duke                  | 19-6        | 183        |
| 20  | Providence            | 19-7        | 161        |
| 21  | Indiana               | 20-6        | 154        |
| 22  | Baylor                | 18-7        | 109        |
| 23  | <b>South Carolina</b> | <b>21-4</b> | <b>108</b> |
| 24  | Texas A&M             | 18-7        | 106        |
| 25  | Texas                 | 16-9        | 73         |

Others receiving votes: Utah 60, Wisconsin 32, Wichita St 30, Michigan 29, USC 26, Gonzaga 26, Saint Joseph's 17, Pittsburgh 16, California 15, LSU 13, Saint Mary's 13, Seton Hall 11, Hawaii 7, Florida 5, Texas Tech 5, Syracuse 3, Valparaiso 1, Stony Brook 1, Monmouth 1

Dropped from rankings: USC 23, Wichita St 24



## SOUTHEASTERN CONFERENCE STANDINGS

As of Feb. 15

| Team              | Conference | Overall |
|-------------------|------------|---------|
| Kentucky          | 9-3        | 19-6    |
| LSU               | 9-3        | 16-9    |
| South Carolina    | 8-4        | 21-4    |
| Florida           | 7-5        | 16-9    |
| Georgia           | 7-5        | 14-9    |
| Texas A&M         | 7-5        | 18-7    |
| Vanderbilt        | 7-5        | 15-10   |
| Alabama           | 6-6        | 15-9    |
| Ole Miss          | 6-6        | 16-9    |
| Arkansas          | 5-7        | 12-13   |
| Tennessee         | 5-7        | 12-13   |
| Auburn            | 3-9        | 9-15    |
| Mississippi State | 3-9        | 10-14   |
| Missouri          | 2-10       | 9-16    |

## COACHES TELECONFERENCE

The weekly SEC men's basketball coaches teleconference will begin Monday, Jan. 4 and continue through March 7. Media representatives wishing to participate in the teleconference should contact the SEC Communications Department for further details. Each coach will appear on the teleconference for seven minutes, according to the following schedule:

### ORDER OF APPEARANCE

(All Times Eastern)

|            |                                     |
|------------|-------------------------------------|
| 11:00 a.m. | Kevin Stallings, Vanderbilt         |
| 11:07 a.m. | Mike White, Florida                 |
| 11:14 a.m. | <b>Frank Martin, South Carolina</b> |
| 11:21 a.m. | Mark Fox, Georgia                   |
| 11:28 a.m. | Johnny Jones, LSU                   |
| 11:35 a.m. | John Calipari, Kentucky             |
| 11:42 a.m. | Rick Barnes, Tennessee              |
| 11:49 a.m. | Mike Anderson, Arkansas             |
| 11:56 a.m. | Avery Johnson, Alabama              |
| 12:03 a.m. | Bruce Pearl, Auburn                 |
| 12:10 a.m. | Andy Kennedy, Ole Miss              |
| 12:17 a.m. | Ben Howland, Miss. State            |
| 12:24 a.m. | Kim Anderson, Missouri              |
| 12:31 a.m. | Billy Kennedy, Texas A&M            |

In addition, the SEC men's basketball teams who make it to postseason will be on a teleconference on Monday, March 14 beginning at 10:00 a.m. CT.

All SEC basketball teleconferences can be listened to on the internet at [www.secdigitalnetwork.com](http://www.secdigitalnetwork.com) shortly after the conclusion of the teleconference.

## CAROLINA BENCH PRODUCTION

| GAME                 | SC-OPP | DIFF. | SC HIGH BENCH SCORER |      |
|----------------------|--------|-------|----------------------|------|
|                      |        |       | PTS.                 | REB. |
| Norfolk State        | 38-36  | +2    | Notice, 14           |      |
| Oral Roberts         | 26-8   | +18   | Notice, 18           |      |
| vs. DePaul           | 22-32  | -10   | Notice, 11           |      |
| vs. Hofstra          | 16-15  | +1    | Notice/Silva, 7      |      |
| vs. Tulsa            | 15-22  | -8    | Notice, 11           |      |
| Lipscomb             | 34-33  | +1    | Notice, 16           |      |
| Western Carolina     | 24-17  | +7    | Silva, 9             |      |
| USF                  | 23-25  | -2    | Notice, 15           |      |
| Drexel               | 26-19  | +7    | Silva, 9             |      |
| at Clemson           | 16-8   | +8    | Notice, 10           |      |
| vs. St. John's       | 26-11  | +15   | Notice, 20           |      |
| Francis Marion       | 48-32  | +16   | Silva, 13            |      |
| Memphis              | 28-30  | -2    | Notice, 15           |      |
| at Auburn            | 24-3   | +21   | Notice, 12           |      |
| Vanderbilt           | 15-23  | -8    | Notice, 8            |      |
| at Alabama           | 22-28  | -6    | Gregory, 8           |      |
| Missouri             | 17-31  | -14   | Silva, 9             |      |
| at Ole Miss          | 20-13  | +7    | Notice, 14           |      |
| at Tennessee         | 29-14  | +15   | Notice, 14           |      |
| Mississippi State    | 18-4   | +14   | Notice, 13           |      |
| Alabama              | 17-7   | +10   | Chatkevicius, 8      |      |
| at Georgia           | 13-8   | +5    | Chatkevicius, 7      |      |
| at Texas A&M         | 9-16   | -7    | Notice, 5            |      |
| LSU                  | 31-14  | +17   | Notice, 15           |      |
| Kentucky             | 16-6   | +10   | Notice, 10           |      |
| at Missouri          |        |       |                      |      |
| Florida              |        |       |                      |      |
| Tennessee            |        |       |                      |      |
| at Mississippi State |        |       |                      |      |
| Georgia              |        |       |                      |      |
| at Arkansas          |        |       |                      |      |

## SPECIALTY STATS

(PP) points in paint; (OT) points off turnovers; (2nd) second chance points; (FB) fast break points

(South Carolina-Opponent)

| GAME                 | PP          | OT          | 2ND         | FB         |
|----------------------|-------------|-------------|-------------|------------|
| Norfolk State        | 24-14       | 19-13       | 21-13       | 10-4       |
| Oral Roberts         | 42-20       | 12-5        | 25-6        | 7-2        |
| vs. DePaul           | 30-22       | 11-12       | 19-11       | 9-6        |
| vs. Hofstra          | 44-18       | 13-15       | 24-9        | 8-6        |
| vs. Tulsa            | 34-32       | 18-12       | 4-6         | 4-8        |
| Lipscomb             | 54-28       | 18-13       | 13-9        | 16-9       |
| Western Carolina     | 32-12       | 18-6        | 13-9        | 8-10       |
| USF                  | 38-30       | 27-8        | 10-13       | 23-9       |
| Drexel               | 34-12       | 18-2        | 9-3         | 10-0       |
| at Clemson           | 24-24       | 6-12        | 11-13       | 2-0        |
| vs. St. John's       | 36-20       | 13-19       | 14-9        | 2-2        |
| Francis Marion       | 34-18       | 29-7        | 10-8        | 12-2       |
| Memphis              | 28-20       | 17-10       | 17-12       | 2-12       |
| at Auburn            | 32-24       | 28-22       | 9-6         | 12-4       |
| Vanderbilt           | 36-22       | 18-9        | 12-12       | 13-2       |
| at Alabama           | 26-20       | 8-23        | 6-12        | 6-2        |
| Missouri             | 44-32       | 20-9        | 21-5        | 10-19      |
| at Ole Miss          | 40-26       | 11-9        | 19-13       | 0-8        |
| at Tennessee         | 40-14       | 17-24       | 14-2        | 7-7        |
| Mississippi State    | 36-18       | 18-22       | 14-13       | 4-13       |
| Alabama              | 28-26       | 14-4        | 23-15       | 11-12      |
| at Georgia           | 22-22       | 12-14       | 12-16       | 0-4        |
| at Texas A&M         | 28-26       | 19-22       | 8-11        | 12-9       |
| LSU                  | 38-36       | 16-8        | 7-19        | 11-9       |
| Kentucky             | 20-34       | 10-22       | 16-14       | 7-12       |
| at Missouri          |             |             |             |            |
| Florida              |             |             |             |            |
| Tennessee            |             |             |             |            |
| at Mississippi State |             |             |             |            |
| Georgia              |             |             |             |            |
| at Arkansas          |             |             |             |            |
| SEC Tourney          |             |             |             |            |
| NCAA Tourney         |             |             |             |            |
| <b>SC Total</b>      | <b>840</b>  | <b>410</b>  | <b>351</b>  | <b>206</b> |
| <b>SC Average</b>    | <b>33.6</b> | <b>16.4</b> | <b>14.0</b> | <b>8.2</b> |
| Opp Total            | 556         | 298         | 259         | 166        |
| Opp Average          | 22.2        | 11.9        | 10.4        | 6.6        |

## UNIVERSITY INFORMATION

Location..... Columbia, S.C.  
Founded..... 1801  
Enrollment..... 32,972  
Nickname..... Gamecocks  
Colors ..... Garnet (PMS 202) and Black  
National Affiliation ..... NCAA Division I  
Conference..... Southeastern (SEC)  
Athletics Web Address ..... www.GamecocksOnline.com  
University Web Address..... www.sc.edu  
President ..... Dr. Harris Pastides  
NCAA Representative ..... Dr. Valinda Littlefield  
Athletics Director..... Ray Tanner  
Basketball Administrator/Chief Operating Officer..... Kevin O'Connell

## BASKETBALL STAFF/INFORMATION

Head Coach ..... Frank Martin  
Alma Mater ..... Florida International, '93  
Record At South Carolina/Seasons ..... 66-58 (.532), 4th season  
Overall Record/Seasons ..... 183-112 (.620), 9th season  
Assoc. Head Coach/Recruiting Coord. .... Matt Figger (Eastern Kentucky, '95)  
Assistant Coach ..... Perry Clark (Gettysburg, '74)  
Assistant Coach ..... Lamont Evans (Kansas State, '09)  
Director of Basketball Operations ..... Andy Assaley (Cincinnati, '96)  
Strength & Conditioning Coach..... Scott Greenawalt (Muskingum College, '98)  
Athletic Trainer ..... Mark Rodger (Buffalo, '01)  
Video Coordinator ..... Patrick Schulte (Kansas State, '13)  
Student-Athlete Development ..... Doug Edwards (Florida State, '07)  
Associate Media Relations Director..... Emily Miles (Feeney) (Ball State, '03)  
Home Arena..... Colonial Life Arena  
Capacity..... 18,000  
Arena General Manager..... Lexi Boone  
Press Row Phone Number..... 803-777-6182

## BASKETBALL HISTORY

First Year of Basketball..... 1908  
All-Time Record..... 1,363-1,207-1 (.530)  
Overall Postseason Record..... 25-18  
NCAA Tournament Appearances 8 (1971, 1972, 1973, 1974, 1989, 1997, 1998, 2004)  
NCAA Tournament Record..... 4-9  
Last NCAA Tournament Appearance ..... 2004, L vs. Memphis, 59-43  
NIT Appearances ..... 11 (1969, 1975, 1978, 1983, 1991, 1996, 2001, 2002, 2005, 2006, 2009)  
NIT Record ..... 21-9  
Last NIT Appearance ..... 2009, L vs. Davidson, 70-63  
Conference Championships/Titles.....  
SoCon Regular Season (1927, 1933, 1934, 1945); SoCon Tournament Champion (1933); ACC Regular Season (1970); ACC Champion (1971); SEC Regular Season (1997); SEC East Division Co-Champions (2009)

## TEAM INFORMATION

2014-15 Record ..... 17-16  
Southeastern Conference Record/Finish ..... 6-12/t-11th  
SEC Tournament Record ..... 2-1  
Postseason ..... N/A  
Letterwinners Returning/Lost..... 8/4  
Starters Returning/Lost ..... 4/1  
*\*based on final game starters from 2014-15 season*  
Newcomers ..... 7  
Roster Breakdown ..... 4 seniors, 3 juniors, 2 sophomores, 7 freshmen

## SCOUTING MISSOURI

The Tigers are 9-16 overall on the year and are 2-10 in league games after posting a 75-64 home victory over Tennessee last Saturday. Only rookie forward Kevin Puryear averages double figures for Mizou at 11.5 points per game, but junior guard Wes Clark is just behind at 9.8 points per game and sophomore guard Namon Wright adds 9.0 per outing. The Tigers average just 39.6 percent from the floor in league games this season and both of their SEC victories have come at home. The lone senior on the MU roster, forward Ryan Rosburg had a career-best outing at Vanderbilt (Feb. 10) with a career-high 24 points and 11 rebounds for his first career double-double. Rosburg is averaging 20.7 points per game over the course of the last three games. The Tigers are led by head coach Kim Anderson in his second season.

## UP NEXT

Following Tuesday's matchup at Missouri, the Gamecocks return to Colonial Life Arena to host Florida on Saturday in front of a sellout crowd. Game time vs. the Gators is set for Noon ET with the matchup set to be broadcast on the SEC Network with Dave Neal (play-by-play) and Jon Sundvold (analyst) on the call. The Gamecocks look to snap a seven-game Florida win streak in the series on Saturday.

## GAMECOCK DEFENSE

Gamecock opponents average 69.9 points per game this season against the Carolina defense, which also forces an average of 15.2 turnovers per game, and collects 6.9 steals per game. Below is a quick look at where the Gamecocks rank in the SEC (overall games) in a selection of defensive categories (through Feb. 13 games):

**Scoring Defense:** 7th, 69.6 opp. points per game (Texas A&M 1st with 65.8 per game)  
**FG Percent Defense:** 4th, 39.7 percent (Vanderbilt 1st with 37.6 percent)  
**Rebounding Defense:** 2nd, 33.3 opponent rebounds per game (Kentucky 1st with 33.0 per game)  
**Steals:** 5th, 6.9 per game (Ole Miss 1st with 8.0 per game)  
**Defensive Rebound Percent:** 1st, 71.5 percent (681 defensive rebs., compared to 271 opponent offensive rebs. per game)

## GAMECOCK OFFENSE

South Carolina has scored at least 80 points in 12 of 25 games this season, capped by its 94-point effort vs. Hofstra and LSU. Last season, Carolina eclipsed the 80-point mark just four total times. Below is a quick look at where the Gamecocks rank in the SEC (overall games) in a selection of offensive categories (through Feb. 13 games):

**Scoring:** 4th, 77.4 points per game (LSU 1st with 81.1 per game)  
**Scoring Margin:** 4th, +7.8 margin (Kentucky 1st with +11.9)  
**Offensive Rebounds:** 1st, 14.4 per game

## BY THE NUMBERS

**18,000** - The contest vs. Kentucky marked the second sellout at Colonial Life Arena this season (Alabama also sold out).  
**5** - Rookie forward Raymond Doby saw seven minutes of action in the victory vs. LSU, scoring five points to help the Gamecocks in a critical stretch in the second half. Doby scored three of those points at the foul line, while also dishing an assist and grabbing a steal.  
**25/24** - Junior guard Sindarius Thornwell tallied 25 points in the win at Texas A&M on Feb. 6 and 24 in the matchup vs. LSU. It marked the first back-to-back 20-point performances for Thornwell since his rookie season of 2013-14.  
**4** - Junior guard Duane Notice hit four 3s in the win vs. LSU, marking his first game with more than two threes since the Jan. 19 Ole Miss contest. Notice finished with 15 points and two steals vs. LSU.  
**8+** - In its 25 seasons in the SEC the Gamecocks have won eight or more SEC games just six times, including this season.  
**31** - The Gamecocks bench accounted for 31 points in the win vs. LSU, the most bench points scored for Carolina during the SEC campaign.  
**13** - South Carolina's 13 home wins this season are the most since the 2008-09 Gamecocks went 16-3 at Colonial Life Arena.  
**2** - Senior forward Mindaugas Kacinas hit a pair of 3s in the Gamecock upset win at Texas A&M on Feb. 6. He had only made one three in the previous nine SEC games to start the league campaign in 2016.  
**22** - The Gamecocks dished 22 assists on 30 made baskets in the win at Texas A&M. The second-most assists in a game this season for Carolina (24 vs. Lipscomb).  
**9** - Junior guard Sindarius Thornwell matched a career high with nine assists in the win at Texas A&M. For the year, Thornwell leads the Gamecocks with 3.6 assists per game.  
**6-6/5-5** - In the win at A&M, senior forward Michael Carrera reached his 1,000th career point, hitting 6-of-6 from the field, and 5-of-5 from the 3-point line. His five made 3s marked a new career high.  
**58** - Junior guard Duane Notice is just 58 points away from reaching 1,000 for his career.

**48.7%** - In overall games this season senior forward Michael Carrera has hit 40-of-84 attempts from 3-point range, 47.6 percent.

**10+** - At least two Gamecocks have reached double-figure scoring in every game this season, with the exception of the Alabama contest on Jan. 13.

**50+** - South Carolina has four games with at least 50 rebounds this season, including 51 on Jan. 26 vs. Mississippi State and 50 vs. Alabama on Jan. 23.

**25** - Carolina out-rebounded Mississippi State by 25 on Jan. 26, the biggest margin for the Gamecocks since out-rebounding The Citadel by 24 on Nov. 12, 2007. A span of 271 games.

**34** - Senior forward Michael Carrera's 34 points against Mississippi State were the most scored by a Gamecock since Brenton Williams tallied 32 in a road contest at Missouri on Jan. 25, 2014.

**10** - Senior forward Mindaugas Kacinas pulled down 10 rebounds to go along with seven points in the win vs. MSU. It marked Kacinas' 15th career game with double-figure rebounds and his third of the season.

**18** - Rookie guard Jamall Gregory played a season high 18 minutes in Carolina's win at Ole Miss on Jan. 19. Gregory scored four points, including a highlight reel dunk in the second half, while also pulling down five rebounds. He also aided the Gamecock offense with two assists against zero turnovers in the contest.

**11** - South Carolina trailed by as many as 11 points in the matchup at Ole Miss before the comeback win. It was Carolina's first comeback win in a true road game after trailing by double-digits since posting a 58-55 win at Clemson on Dec. 4, 2011. The Gamecocks trailed the Tigers by 10 in that contest.

**5** - In scoring a team high 22 points at Auburn, Thornwell hit a career high five 3s. It was the most made 3s in a game by a Gamecock since classmate Duane Notice hit his own career high five vs. Clemson last season.

**+8.3** - The Gamecocks have out-rebounded 21 of 25 opponents this season by a mark of +8.3 rebounds per game, which leads the SEC and ranks 17th nationally.

**53**: Carolina's 53 rebounds versus Memphis marked the most for the Gamecocks in a game since pulling down 55 vs. USC Upstate on Nov. 23, 2010.

**12-12**: Junior guard Duane Notice hit 12-of-12 from the free throw line in the Jan. 2 win vs. Memphis. It marked career highs for Notice in both makes and attempts, and the top mark by a Gamecock this season.

**7** - Freshman forward Eric Cobb pulled down a team high seven rebounds in the win vs. Francis Marion, which also marked a season high for him.

**36** - South Carolina ranks 36th in the most recent ESPN BPI (Feb. 15), which accounts for the final score, pace of play, site, strength of opponent and absence of key players in every Division I men's game.

**3** - Junior guard Duane Notice hit three 3s in the Feb. 10 win vs. LSU. It marked the 17th time in his career that he has hit at least three from beyond the arc in a game.

**37** - 37 opposing players have fouled out through Carolina's first 25 games, and opponents are averaging 24.6 fouls committed this season. A deep bench has helped the Gamecocks have just seven DQs so far this season, with an average of 20.4 fouls per game.

**36** - South Carolina trailed for only 36 seconds in three games at the Paradise Jam, all against Hofstra.

**48.4%** - The Gamecocks shot 48.4 percent from the floor in three games at the Paradise Jam, led by senior forward Mindaugas Kacinas' 65.5 percent (19-29) at the event.

**37** - South Carolina's 37 made shots vs. Hofstra were the most for the Gamecocks under the direction of Frank Martin and the most since posting 35 makes vs. Elon on Nov. 19, 2010.

**3.0** - In the spring of 2015 the Gamecocks posted their fifth-straight semester of a 3.0 cumulative team GPA or higher.

## SERIES VS. MISSOURI

The series between the Gamecocks and Tigers is tied at 3-3 after Carolina posted an 81-72 win vs. Missouri earlier this season at Colonial Life Arena. In games played in Mizzou Arena, the Tigers hold a 2-0 upperhand. Below is a breakdown of the series between the two schools:

### MISSOURI (3-3)

**H: 2-1; A: 0-2; N: 1-0**

|             |   |       |   |
|-------------|---|-------|---|
| J. 22, 2013 | A | 65-71 | L |
| F. 28, 2013 | H | 68-90 | L |
| J. 25, 2014 | A | 74-82 | L |
| F. 10, 2015 | H | 65-60 | W |
| M. 11, 2015 | N | 63-54 | W |
| J. 16, 2016 | H | 81-72 | W |

## CAROLINA TRENDS UNDER MARTIN

*Gamecock trends under Frank Martin ...*

• South Carolina is 39-28 when posting at least six made 3s in a game.

- South Carolina posted a season high 12 made 3s in the upset road win at No. 8/8 Texas A&M on Feb. 6.

• South Carolina is 53-22 when scoring more points in the paint than its opponent.

- The Gamecocks posted a 2015-16 season high 54 points in the paint vs. Lipscomb.

• South Carolina is 54-27 when holding its opponents to under 45 percent from the field.

- South Carolina has held 19 of 25 opponents under 45 percent from the field this season.

• South Carolina is 53-26 when out-rebounding its opponent.

- The Gamecocks out-rebounded Mississippi State by 25 in the Jan. 26 win vs. the Bulldogs.

## MARTIN EARNS MID-SEASON HONOR

South Carolina head men's basketball coach Frank Martin is the recipient of the Jim Phelan Award Mid-Season Honors, as announced by College Insider in January. The Phelan Award is presented annually to the top coach in Division I men's basketball. The award is named in honor of Jim Phelan who coached his entire career at Mount Saint Mary's University. He led the Mountaineers to the 1962 NCAA Men's Division II Basketball Championship.

## CARRERA MAKES GAMECOCK HISTORY VERSUS MISSISSIPPI STATE

Senior forward Michael Carrera averaged 27.0 points and 13.0 rebounds when he made Gamecock history last week, posting the first 30-point, 10-rebound game for Carolina since the Gamecocks joined the SEC with a career high 34 points and matching a career high with 15 rebounds in the win vs. Mississippi State. Carrera was 10-of-16 from the floor in the game, which included a pair of 3s, while he was also 12-of-15 from the free throw line. Carrera also blocked a season high three shots. The win vs. the Bulldogs gave Carolina 18 for the season the most since the 2008-09 campaign when the Gamecocks won 21 games. Carrera followed with another team-leading performance in the win vs. Alabama, posting his second-straight double-double and his third-straight 20-point game. He posted another fantastic effort from the charity stripe, hitting 12-of-14 attempts, while he also dished three assists and collected two steals in the win. Down by as many as 14 with 10 minutes remaining in the second half, Alabama pulled to within six with just over four minutes remaining, but Carrera responded, hitting a crucial 3 on the next Carolina possession to push the Gamecock lead back to nine with four minutes remaining. Carrera was a perfect 6-of-6 from the charity stripe in the final five minutes of the win vs. the Crimson Tide.

## KENTUCKY GAME NOTES

- Saturday was the team's second sell out crowd at Colonial Life Arena, with both coming over the last three games. The team is averaging over 12,000 fans per game this season.

- South Carolina's home win streak comes to an end at 13 games. It was the longest since the 1997-98 team also won 13 in a row.

- Michael Carrera is averaging 20.8 points and 7.9 rebounds over the team's last eight games, and has four double-doubles in the last six games.

- Tyler Ullis is the first opposing player to reach double figures in assists against Carolina since Dee Bost for Mississippi State did it on Feb. 29, 2012. Ullis finished with 12.

## LSU GAME NOTES

- The 21 wins and eight in conference play are the most since 2008-09. This is Carolina's first win over LSU since 2013, the Tigers had won the previous three meetings. The team's 94 points in the win are the most scored in the series since putting up 106, which coincidentally also came on February 10 (of 1996).

- PJ Dozier had one of his best games in SEC play, finishing with 12 points, three assists and zero turnovers. He would score 10 second-half points to give him his first game with double-digit points since getting 11 against Missouri.

- The offense racked up 94 points, matching a season high. As a team, Carolina shot 55 percent (17-of-31) in the second half and made 4-of-8 3-pointers.

## TEXAS A&M GAME NOTES

- This is the 16th 20-win season in program history.
- Michael Carrera surpassed 1,000 career points in the win, making him the 43rd player in program history to reach the milestone. Sindarius Thornwell hit 1,000 points earlier this season against Vanderbilt.
- The team's previous season high for 3 pointers was nine. The last time Carolina made 10 or more 3s in a game was last season against Auburn (March 12).
- The last road win against a top 10 team came at No. 6/7 Florida on Feb. 8 of 2006.
- Tonight was Carrera's fourth 20-point game of the season and Thornwell's third. All four of Carrera's 20-point games have come in the last five outings.

## GEORGIA GAME NOTES

- Carolina had two players with double-doubles for the first time since Jan. 16, 2013, at LSU (Michael Carrera and Lakeem Jackson). Carrera now has three straight games with a double-double, six for the season. Thornwell now has two this season, five for his career.
- Sindarius Thornwell matched his career high with 11 rebounds. He has reached mark three times in his career, with the last coming at Mississippi State on March 8, 2014. Carolina has lost six of the last seven meetings at Stegeman Coliseum, dating back to 2010.
- The team's 31.6 percent success rate on field goals is tied for the lowest of the season. This is just the second time through 22 games that the team failed to reach 60 points.

## KACINAS EARNS SEC PLAYER OF THE WEEK

Senior Mindaugas Kacinas was named the SEC Player of the Week on Monday, Nov. 30, his second-career weekly honor, after earning Freshman of the Week honors in 2012. The forward from Klaipeda, Lithuania, averaged 13.0 points and 7.0 rebounds per game the previous week in helping to lead the Gamecocks to two victories vs. Tulsa and Lipscomb, extending their win streak to six games to start the season. Kacinas scored 11 points and pulled down eight rebounds en route to a place on the Paradise Jam All-Tournament Team when the Gamecocks defeated previously unbeaten Tulsa and he provided 15 points, hitting 7-of-10 attempts from the floor, while also pulling down six rebounds in the win vs. Lipscomb.

## KACINAS SHINES AT PARADISE JAM

Senior forward Mindaugas Kacinas put together one of the best stretches of his career in the Garnet and Black in three games at the U.S. Virgin Islands Paradise Jam. Kacinas paced the Gamecocks with a career high 23 points in the opening-round win vs. DePaul, hitting career marks with 10 makes on 15 attempts at the free throw line. He followed with an 18-point, 5-rebound effort in the win vs. Hofstra, hitting 9-of-10 from the floor. He concluded tournament action as one of five Gamecocks in double figures with 11 and eight rebounds in the championship win vs. Tulsa. For the event, he averaged a team high 17.3 points per game.

## CHATKEVICIUS' CAREER NIGHT

Senior forward Laimonas Chatkevicius was the star of Carolina's 84-66 win vs. Oral Roberts on Nov. 16, posting his first-career 20-point effort en route to a career best 27 points. He hit career marks with nine made field goals on 14 attempts, while also pulling down six rebounds. Chatkevicius has steadily improved his numbers during his time in the Garnet and Black. He averaged 4.4 and 4.8 points, respectively, as a freshman and sophomore, before nearly doubling that mark with 8.6 points and 5.2 rebounds per game last season.

## KACINAS NOMINATED FOR NABC GOOD WORKS TEAM

Senior forward Mindaugas Kacinas is one of 257 nominees for the NABC Good Works Team, an award which shines a spotlight on student-athletes who have shown dedication to service in their communities. Kacinas has been involved in numerous community service projects during his time at South Carolina. He has visited Transitions, a shelter in Columbia that helps prepare meals for the homeless, assisted Ronald McDonald House with household chores as well as baking and making care packages for the families. He has participated in several food drives and basketball clinics and been involved with the Special Olympics on numerous occasions, running drills, helping with a basketball tournament and playing games with the Special Olympics athletes. Kacinas has spent time reading to children at local elementary schools, participated in the Make-A-Wish Foundation and joined his teammates for two consecutive years in projects for the "8K in 8 Days" campaign. Most recently, the team contributed to the community following the historic flooding in Columbia, visiting a local Red Cross Shelter to help make care packages for families in need.

## THORNWELL NAMED TO PRESEASON SQUAD

The Southeastern Conference unveiled its 12th annual men's basketball coaches preseason All-SEC teams prior to the start of the season, and it was announced that Carolina junior guard Sindarius Thornwell was named to the second team. It marks the second-straight season that Thornwell has garnered second-team preseason honors from the coaches. Thornwell scored 11.1 points per game last season, while he also pulled down a career high 4.9 rebounds and collected 1.3 steals per game.

## SEC PRESEASON POLL

The SEC released its preseason poll for the upcoming 2016 league campaign prior to the start of the season, and it was announced that the Gamecocks were predicted to finish seventh by a panel of both SEC and national media members. It was the highest predicted finish for Carolina since the league combined its East and West Divisions into one beginning with the 2012 league season. The media predicted Kentucky to win the SEC in 2016, followed by Vanderbilt, Texas A&M, LSU, Georgia, Florida and the Gamecocks.

## SEC TOURNAMENT

The SEC Men's Basketball Tournament returns to Bridgestone Arena in Nashville in 2016. It will be the sixth time that the arena has served as the host of the SEC Tournament, having also hosted in 2001, 2006, 2010, 2013 and 2015. Also the home of the NHL's Nashville Predators, Bridgestone Arena has the distinction of being one of the busiest venues in the United States over the past decade and a half, hosting more than 18 million guests during that time. Seating capacity is approximately 19,395 for basketball games. The winner of the 13-game tournament receives the SEC's automatic bid to the NCAA Tournament. The tournament seeds are determined by the 18-game conference schedule during the regular season. Teams are seeded 1-14 based on their regular season conference finish.

## NON-CONFERENCE SCHEDULE

The Gamecocks finished the 2015-16 non-conference schedule with an undefeated record at 13-0. Carolina's non-conference slate featured five teams picked in the top half of their respective league preseason polls, including Hofstra, who was picked to win the Colonial Athletic Association. The lineup also featured three teams that had their conference preseason player of the year in Jeff Short (Norfolk State/MEAC), Obi Emegano (Oral Roberts/Summit League) and Juan'ya Green (Hofstra/CAA). Tulsa, Lipscomb and Western Carolina also had players selected to their conference preseason team of the year.

## KEITA SIGNS WITH GAMECOCKS

South Carolina head men's basketball coach Frank Martin announced the signing of **Sedee Keita (F – 6-9 – 215 – Philadelphia, Pa. – 22ft Basketball Academy (Greenville, S.C.))** to a National Letter of Intent during the fall signing period to join the Carolina basketball team. Keita will join the Gamecocks for the 2016-17 campaign and will have four years of eligibility beginning next fall.

**Sedee Keita (F – 6-9 – 215 – Philadelphia, Penn. – 22ft Basketball Academy (Greenville, S.C.))**

Noted as an athletic power forward who has a strong frame and good mobility and agility for his size ... A four-star recruit according to ESPN.com and rated the 78th player in the ESPN100 ... Also a four-star recruit according to Rivals.com and the No. 82 prospect overall ... Plays at 22ft Basketball Academy for coach Ryan Schmidt in Greenville, S.C. ... Native of Philadelphia.

## LAST TIME VS. MISSOURI

SOUTH CAROLINA 81, MISSOURI 72  
COLUMBIA, S.C., JAN. 16, 2016

COLUMBIA, S.C. - The No. 19/15 South Carolina men's basketball team wasted no time getting back on the winning track, beating Missouri 81-72 Saturday afternoon. The win moves the Gamecocks to 16-1, 3-1 in the SEC, while Missouri drops back to 8-9, 1-3. Key runs to bookend the first half would be the difference as the two teams duelled for all 40 minutes. Sindarius Thornwell recorded his 11th career 20-point game to lead the offense.

Behind a supportive home crowd of 15,389, the Gamecocks found their confidence early on and ran out to an 8-0 lead in the first four minutes of action. Missouri coughed the ball up five times and missed its first four shots before finally getting on the board with 16:14 to play.

The Tigers closed back to three, 11-8, but Thornwell took control and led the Gamecocks on a 12-2 run over the next three minutes to push the team to its largest lead of the half at 23-10. The junior, fresh off receiving a game ball in recognition of scoring his 1,000th career point against Vanderbilt, scored eight points from the field during the run.

Missouri went over three minutes without a point at the midway point in the period, allowing Carolina to hold a double-digit lead until the Tigers made a run of their own. A 10-0 burst from the visitors cut the lead to just three, 27-24, with 6:22 to play, but Thornwell made sure they would get no closer. After hitting a midrange jumper to break a two-minute scoring drought, Thornwell then found Duane Notice on an extra pass that pushed the lead back to six.

The Tiger offense warmed up as the half came to a close, making 8-of-11 field goals over the final eight minutes and cutting the lead all the way down to one, 35-34, with two minutes to play. The Gamecocks closed out the period on a 6-0 run to go into halftime up 41-34, with four coming from PJ Dozier. The freshman guard scored nine points total in the half, and Thornwell led all scorers with 13.

The quick run to end the half would prove to be crucial, as the second half developed into a shootout between the two teams. Missouri's Wes Clark, who suffered a season-ending injury against the Gamecocks last season, had a career day in his return to Columbia. The junior guard went for 26 points in the game, 13 coming in the second half. He and teammate Ryan Rosberg (12 points, 6-of-6 on field goals) powered the Mizzou offense in the second half, but Thornwell and Mindaugas Kacinas would play them to a draw and helped Carolina maintain its two-possession lead.

The two sides had nearly identical stat lines for the half, with Missouri's five extra 3-pointers made countered by Carolina's 11 extra conversions at the free throw line. The Gamecock's struggles from 3-point range carried over from Wednesday's game at Alabama, but they made up for it with aggressive rebounding and an efficient interior offense. Despite finishing just 3-of-21 from 3, the Gamecocks shot 60 percent on two-point field goals in the game.

A three-point play from Kacinas with 1:09 to play pushed Carolina's lead back into double digits at 75-64, enough to hold off a late barrage of 3s from Missouri. Kacinas finished with a team-high 10 points in the second half on 4-of-5 shooting.



### Official Basketball Box Score -- Game Totals -- Final Statistics Missouri vs South Carolina 1/16/16 1 p.m. ET at Columbia, S.C. (Colonial Life Arena)

#### Missouri 72 • 8-9, 1-3 SEC

| ##     | Player             | Total  |        |        | 3-Ptr  |        |        | Rebounds |     |     | PF | TP | A | TO | Blk | Stl | Min |
|--------|--------------------|--------|--------|--------|--------|--------|--------|----------|-----|-----|----|----|---|----|-----|-----|-----|
|        |                    | FG-FGA | FG-FGA | FT-FTA | FG-FGA | FG-FGA | FT-FTA | Off      | Def | Tot |    |    |   |    |     |     |     |
| 24     | PURYEAR, Kevin     | f      | 0-1    | 0-0    | 2-2    | 0      | 1      | 1        | 4   | 2   | 0  | 3  | 0 | 2  | 12  |     |     |
| 25     | WOODS, Russell     | f      | 0-2    | 0-0    | 1-2    | 0      | 2      | 2        | 1   | 1   | 0  | 1  | 0 | 0  | 22  |     |     |
| 01     | PHILLIPS, Terrence | g      | 1-2    | 1-2    | 0-0    | 0      | 2      | 2        | 4   | 3   | 1  | 2  | 0 | 3  | 17  |     |     |
| 12     | WRIGHT, Namon      | g      | 3-9    | 2-5    | 1-2    | 1      | 2      | 3        | 1   | 9   | 3  | 2  | 0 | 1  | 32  |     |     |
| 15     | CLARK, Wes         | g      | 10-16  | 4-6    | 2-3    | 2      | 4      | 6        | 4   | 26  | 8  | 2  | 0 | 0  | 33  |     |     |
| 04     | ISABELL, Tramaine  | g      | 3-8    | 0-3    | 2-2    | 0      | 0      | 0        | 1   | 8   | 2  | 4  | 1 | 2  | 22  |     |     |
| 05     | ALLEN, D'Angelo    | g      | 4-5    | 0-0    | 0-0    | 1      | 5      | 6        | 1   | 8   | 2  | 0  | 0 | 0  | 14  |     |     |
| 10     | WALTON, K.J.       | g      | 0-3    | 0-1    | 0-0    | 0      | 1      | 1        | 1   | 0   | 1  | 0  | 0 | 0  | 7   |     |     |
| 23     | GANT, Jakeenan     | g      | 1-3    | 0-0    | 1-2    | 1      | 2      | 3        | 1   | 3   | 0  | 0  | 1 | 0  | 19  |     |     |
| 33     | VANLEER, Cullen    | g      | 0-2    | 0-2    | 0-0    | 0      | 0      | 0        | 1   | 0   | 0  | 1  | 0 | 0  | 8   |     |     |
| 44     | ROSBURG, Ryan      | g      | 6-6    | 0-0    | 0-0    | 0      | 0      | 0        | 5   | 12  | 0  | 1  | 0 | 0  | 14  |     |     |
| Team   |                    |        | 0      | 2      | 2      |        |        |          |     |     |    |    |   |    |     |     |     |
| Totals |                    |        | 28-57  | 7-19   | 9-13   | 5      | 21     | 26       | 24  | 72  | 17 | 16 | 3 | 8  | 200 |     |     |

|                            |                       |                   |                      |
|----------------------------|-----------------------|-------------------|----------------------|
| FG % 1st Half: 14-28 50.0% | 2nd half: 14-29 48.3% | Game: 28-57 49.1% | Deadball Rebounds: 3 |
| 3FG % 1st Half: 2-6 33.3%  | 2nd half: 5-13 38.5%  | Game: 7-19 36.8%  |                      |
| FT % 1st Half: 4-5 80.0%   | 2nd half: 5-8 62.5%   | Game: 9-13 69.2%  |                      |

#### South Carolina 81 • 16-1, 3-1 SEC

| ##     | Player               | Total  |        |        | 3-Ptr  |        |        | Rebounds |     |     | PF | TP | A | TO | Blk | Stl | Min |
|--------|----------------------|--------|--------|--------|--------|--------|--------|----------|-----|-----|----|----|---|----|-----|-----|-----|
|        |                      | FG-FGA | FG-FGA | FT-FTA | FG-FGA | FG-FGA | FT-FTA | Off      | Def | Tot |    |    |   |    |     |     |     |
| 14     | CHATKEVICIUS, L.     | f      | 4-8    | 0-0    | 2-4    | 2      | 5      | 7        | 2   | 10  | 1  | 3  | 2 | 0  | 32  |     |     |
| 24     | CARRERA, Michael     | f      | 1-7    | 0-6    | 5-6    | 1      | 4      | 5        | 4   | 7   | 3  | 1  | 0 | 1  | 24  |     |     |
| 25     | KACINAS, Mindaugas   | f      | 6-8    | 0-1    | 2-4    | 5      | 0      | 5        | 0   | 14  | 0  | 0  | 2 | 0  | 33  |     |     |
| 00     | THORNWELL, Sindarius | g      | 7-13   | 2-6    | 6-7    | 1      | 4      | 5        | 2   | 22  | 4  | 2  | 1 | 3  | 32  |     |     |
| 15     | DOZIER, PJ           | g      | 4-9    | 0-1    | 3-4    | 2      | 5      | 7        | 3   | 11  | 1  | 4  | 0 | 1  | 24  |     |     |
| 10     | NOTICE, Duane        | g      | 2-10   | 1-6    | 1-2    | 1      | 4      | 5        | 0   | 6   | 2  | 1  | 0 | 1  | 29  |     |     |
| 20     | MCKIE, Justin        | g      | 0-3    | 0-1    | 2-4    | 0      | 0      | 0        | 0   | 2   | 1  | 1  | 0 | 1  | 13  |     |     |
| 23     | COBB, Eric           | g      | 0-0    | 0-0    | 0-0    | 0      | 0      | 0        | 0   | 0   | 0  | 1  | 0 | 0  | 2   |     |     |
| 30     | SILVA, Chris         | g      | 4-4    | 0-0    | 1-2    | 3      | 0      | 3        | 4   | 9   | 0  | 0  | 0 | 0  | 11  |     |     |
| Team   |                      |        | 2      | 2      | 4      |        |        |          |     |     |    |    |   |    |     |     |     |
| Totals |                      |        | 28-62  | 3-21   | 22-33  | 17     | 24     | 41       | 15  | 81  | 12 | 13 | 5 | 7  | 200 |     |     |

|                            |                       |                   |                        |
|----------------------------|-----------------------|-------------------|------------------------|
| FG % 1st Half: 16-34 47.1% | 2nd half: 12-28 42.9% | Game: 28-62 45.2% | Deadball Rebounds: 7,1 |
| 3FG % 1st Half: 3-12 25.0% | 2nd half: 0-9 0.0%    | Game: 3-21 14.3%  |                        |
| FT % 1st Half: 6-11 54.5%  | 2nd half: 16-22 72.7% | Game: 22-33 66.7% |                        |

Officials: Olandis Poole, Anthony Jordan, Garrick Shannon  
Technical fouls: Missouri-None. South Carolina-None.  
Attendance: 15389

| Score by periods | 1st | 2nd | Total |
|------------------|-----|-----|-------|
| Missouri         | 34  | 38  | 72    |
| South Carolina   | 41  | 40  | 81    |

| Points | In Paint | Off T/O | 2nd Chance | Fast Break | Bench |
|--------|----------|---------|------------|------------|-------|
| MU     | 32       | 9       | 5          | 19         | 31    |
| SC     | 44       | 20      | 21         | 10         | 17    |

Last FG - MU 2nd-00:14, SC 2nd-00:25.  
Largest lead - MU None, SC by 13 1st-11:46.  
MU led for 00:00. SC led for 39:30. Game was tied for 00:30.

Score tied - 0 times.  
Lead changed - 0 times.

# ROSTER BREAKDOWN

## Returning Starters (4)

Michael Carrera  
Laimonas Chatkevicius  
Duane Notice  
Sindarius Thornwell  
*\*based on final game of 2014-15 season*

## Returning Letterwinners (8)

Michael Carrera  
Laimonas Chatkevicius  
Mindaugas Kacinas  
Justin McKie  
Duane Notice  
Brian Steele  
Marcus Stroman  
Sindarius Thornwell

## Guards (9)

TeMarcus Blanton  
PJ Dozier  
Jamall Gregory  
Justin McKie  
Duane Notice  
John Ragin  
Brian Steele  
Marcus Stroman  
Sindarius Thornwell

## Forwards (7)

Michael Carrera  
Laimonas Chatkevicius  
Eric Cobb  
Raymond Doby  
Jarrell Holliman  
Mindaugas Kacinas  
Chris Silva

## By Height

Jamall Gregory (6-2)  
Duane Notice (6-2)  
John Ragin (6-2)  
Marcus Stroman (6-2)  
Justin McKie (6-4)  
TeMarcus Blanton (6-5)  
Michael Carrera (6-5)  
Brian Steele (6-5)  
Sindarius Thornwell (6-5)  
Raymond Doby (6-6)  
PJ Dozier (6-6)  
Jarrell Holliman (6-7)  
Mindaugas Kacinas (6-7)  
Eric Cobb (6-9)  
Chris Silva (6-9)  
Laimonas Chatkevicius (6-11)

# 2015-16 SOUTH CAROLINA MEN'S BASKETBALL ROSTER

## Alphabetical Roster

| No. | Name                  | Pos. | Ht.  | Wt. | Cl.  | Exp. | Hometown/High/Last School                                                           |
|-----|-----------------------|------|------|-----|------|------|-------------------------------------------------------------------------------------|
| 5   | TeMarcus Blanton      | G    | 6-5  | 215 | R-FR | HS   | Locust Grove, Ga./Luella                                                            |
| 24  | Michael Carrera       | F    | 6-5  | 214 | SR   | 3VL  | Anzoategui, Venezuela/Montrose Christian School                                     |
| 14  | Laimonas Chatkevicius | F    | 6-11 | 245 | SR   | 3VL  | Klaipeda, Lithuania/South Kent School                                               |
| 23  | Eric Cobb             | F    | 6-9  | 296 | FR   | HS   | Jacksonville, Fla./St. Francis Academy (Maryland)                                   |
| 2   | Raymond Doby          | F    | 6-6  | 233 | FR   | HS   | Cahokia, Ill./Montrose Christian/St. John's Northwestern Military Acad. (Wisconsin) |
| 15  | PJ Dozier             | G    | 6-6  | 200 | FR   | HS   | Columbia, S.C./Spring Valley                                                        |
| 4   | Jamall Gregory        | G    | 6-2  | 202 | FR   | HS   | Washington, D.C./Coolidge/Elev8 Institute (Florida)                                 |
| 31  | Jarrell Holliman      | F    | 6-7  | 200 | R-SO | 1VL  | Alpharetta, Ga./Alpharetta/Elmhurst College                                         |
| 25  | Mindaugas Kacinas     | F    | 6-7  | 229 | SR   | 3VL  | Klaipeda, Lithuania/Word of Life Fire Traditional School                            |
| 20  | Justin McKie          | G    | 6-4  | 197 | JR   | 2VL  | Columbia, S.C./Irmo                                                                 |
| 10  | Duane Notice          | G    | 6-2  | 218 | JR   | 2VL  | Woodbridge, Canada/St. Michael's/St. Thomas More (Oakdale, Conn.)                   |
| 21  | John Ragin            | G    | 6-2  | 177 | FR   | HS   | Eastover, S.C./Cardinal Newman                                                      |
| 30  | Chris Silva           | F    | 6-9  | 220 | FR   | HS   | Libreville, Gabon/Roselle (N.J.) Catholic                                           |
| 35  | Brian Steele          | F    | 6-5  | 204 | SR   | 3VL  | Greenville, S.C./Wade Hampton School                                                |
| 1   | Marcus Stroman        | G    | 6-2  | 185 | SO   | 1VL  | Columbia, S.C./Keenan                                                               |
| 0   | Sindarius Thornwell   | G    | 6-5  | 215 | JR   | 2VL  | Lancaster, S.C./Oak Hill Academy                                                    |

## Numerical Roster

| No. | Name                  | Pos. | Ht.  | Wt. | Cl.  | Exp. | Hometown/High/Last School                                                           |
|-----|-----------------------|------|------|-----|------|------|-------------------------------------------------------------------------------------|
| 0   | Sindarius Thornwell   | G    | 6-5  | 215 | JR   | 2VL  | Lancaster, S.C./Oak Hill Academy                                                    |
| 1   | Marcus Stroman        | G    | 6-2  | 185 | SO   | 1VL  | Columbia, S.C./Keenan                                                               |
| 2   | Raymond Doby          | F    | 6-6  | 233 | FR   | HS   | Cahokia, Ill./Montrose Christian/St. John's Northwestern Military Acad. (Wisconsin) |
| 4   | Jamall Gregory        | G    | 6-2  | 202 | FR   | HS   | Washington, D.C./Coolidge/Elev8 Institute (Florida)                                 |
| 5   | TeMarcus Blanton      | G    | 6-5  | 215 | R-FR | HS   | Locust Grove, Ga./Luella                                                            |
| 10  | Duane Notice          | G    | 6-2  | 218 | JR   | 2VL  | Woodbridge, Canada/St. Michael's/St. Thomas More (Oakdale, Conn.)                   |
| 14  | Laimonas Chatkevicius | F    | 6-11 | 245 | SR   | 3VL  | Klaipeda, Lithuania/South Kent School                                               |
| 15  | PJ Dozier             | G    | 6-6  | 200 | FR   | HS   | Columbia, S.C./Spring Valley                                                        |
| 20  | Justin McKie          | G    | 6-4  | 197 | JR   | 2VL  | Columbia, S.C./Irmo                                                                 |
| 21  | John Ragin            | G    | 6-2  | 177 | FR   | HS   | Eastover, S.C./Cardinal Newman                                                      |
| 23  | Eric Cobb             | F    | 6-9  | 296 | FR   | HS   | Jacksonville, Fla./St. Francis Academy (Maryland)                                   |
| 24  | Michael Carrera       | F    | 6-5  | 214 | SR   | 3VL  | Anzoategui, Venezuela/Montrose Christian School                                     |
| 25  | Mindaugas Kacinas     | F    | 6-7  | 229 | SR   | 3VL  | Klaipeda, Lithuania/Word of Life Fire Traditional School                            |
| 30  | Chris Silva           | F    | 6-9  | 220 | FR   | HS   | Libreville, Gabon/Roselle (N.J.) Catholic                                           |
| 31  | Jarrell Holliman      | F    | 6-7  | 200 | R-SO | 1VL  | Alpharetta, Ga./Alpharetta/Elmhurst College                                         |
| 35  | Brian Steele          | F    | 6-5  | 204 | SR   | 3VL  | Greenville, S.C./Wade Hampton School                                                |

**Head Coach:** Frank Martin (Florida International, '93)

**Associate Head Coach/Recruiting Coordinator:** Matt Figger (Eastern Kentucky, '95)

**Assistant Coach:** Perry Clark (Gettysburg, '74)

**Assistant Coach:** Lamont Evans (Kansas State, '09)

**Director of Basketball Operations:** Andy Assaley (Cincinnati, '96)

**Strength & Conditioning Coach:** Scott Greenawalt (Muskingum College, '98)

**Athletic Trainer:** Mark Rodger (Buffalo, '01)

**Video Coordinator:** Patrick Schulte (Kansas State, '13)

**Student-Athlete Development:** Doug Edwards (Florida State, '07)

**Special Assistant to the Head Coach:** Jarett Gerald (South Carolina, '11)

**Associate Media Relations Director:** Emily Miles (Feeney) (Ball State, '03)

## TOP RETURNING ...


Scorer.....Notice, 11.7 ppg  
Rebounder.....Carrera, 5.7 rpg  
Assist Maker.....Stroman, 3.1 apg  
FG Shooter \*.....Kacinas, 56.1%  
3-Point FG Shooter \$.....Notice, 36.3%  
FT Shooter \$.....Notice, 79.1%  
Shot Blocker.....Chatkevicius, 1.3 bpg  
Steal Maker.....Thornwell, 1.3 spg

\* at least 100 attempts

\$ at least 50 attempts

## PRONUNCIATION GUIDE.

Lie-moan-us Ha-kev-a-chus  
Justin MACK-ee  
Min-dawg-us Kye-chin-is



# HEAD COACH FRANK MARTIN

HEAD COACH | NINTH SEASON OVERALL | 183-112 (.620) | FOURTH SEASON AT SOUTH CAROLINA | 66-58 (.532)

## THE MARTIN FILE

### COACHING

*Experience*

31st year

*College Experience*

16th season

*College Head Coach Experience*

9th season

*Hire Date At Carolina*

March 27, 2012

### PERSONAL

*Hometown*

Miami, Fla.

*Alma Mater*

Florida International, 1993 (B.A. Physical Ed.)

*Family*

Wife, Anya

Children, Brandon, Amalia and Christian

### COACHING RESUME

*High School*

Miami Senior High, 1985-93

Varsity Boys' Assistant Coach

Junior Varsity Boys' Head Coach

North Miami High, Head Coach, 1993-95

Miami Senior High, Head Coach, 1995-98

B.T. Washington High, Head Coach, 1999-2000

*College Assistant Coach*

Northeastern, 2000-04

Cincinnati, 2004-06

Kansas State, 2006-07

*College Head Coach*

Kansas State, 2007-12

South Carolina, 2012-present

Frank Martin was named the head men's basketball coach at the University of South Carolina on March 27, 2012, becoming the 32nd head coach in the history of the South Carolina program, which enters its 108th season as a varsity sport in 2015-16. Martin owns a 162-108 (.600) overall record as a head coach, entering his ninth season overall, and fourth season at South Carolina.

During his first season (2012-13) in Columbia, Martin led his squad to a 14-18 record, which included a 4-14 mark in SEC contests. The Garnet and Black captured the Hoops For Hope Classic tournament crown after posting a 4-0 record competing in the event with home victories over Milwaukee and Rider, before defeating Missouri State in overtime, and UALR in Puerto Vallarta, Mexico, over the Thanksgiving holiday. Freshman forward Michael Carrera was honored after the conclusion of the regular season with selection to the 2013 SEC All-Freshman Team, as voted on by the league's head coaches. During the spring of 2013, the Gamecock coaching staff signed seven freshmen, while welcoming Villanova transfer Ty Johnson to the team, a recruiting class which ranked No. 23 in the nation according to ESPN.com.

Martin's second season (2013-14) leading the Gamecocks saw the squad win four of its final six games of the year, including two games in the SEC Tournament, marking the first Tournament wins for the Gamecocks since the 2008 campaign. Martin and his staff put together a non-conference schedule that challenged his team to prepare for the rigors of the SEC campaign. The Gamecocks posted several quality victories, including a win versus Saint Mary's at the Hawaiian Airlines Diamond Head Classic in December, and home victories versus Alabama, Vanderbilt and No. 17 Kentucky to name a few.

Martin tutored his second SEC All-Freshman Team honoree in as many seasons, as rookie guard Sindarius Thornwell led all freshmen in the SEC in league games in points (15.6) and assists (4.0) to earn a spot on the postseason team. Thornwell also garnered three SEC Freshman of the Week awards, and was named the Feb. 18 Wayman Tisdale National Freshman of the Week.

South Carolina put together a 9-3 non-conference record in 2014-15, entering SEC play receiving votes in both the Coaches and AP Top 25 polls for the first time since 2006 and 2009, respectively. Martin led his Gamecocks to a thrilling upset win over No. 9/9 Iowa State at the Barclays Center in Brooklyn, N.Y., on Jan. 3, marking Carolina's first win over a top-10 opponent since the 2009-10 campaign. The Gamecocks ranked as high as fourth in the nation in opponent field goal percentage during the season, and finished the campaign holding opponents to just 38.7 percent from the field, which ranked 13th nationally. Sophomore guards Duane Notice and Sindarius Thornwell each picked up an SEC Player of the Week honor during the campaign, and for the second-straight season, the Gamecocks won four of their final six games and won two contests in the SEC Tournament, advancing to the quarterfinal round.

Carolina posted a final record of 17-16 for the 2014-15 campaign, which marked the first winning season for the squad since the 2008-09 season, while Carolina's six SEC wins marked the highest since 2010 as well. Martin also announced during the summer, that his team had completed its fifth-straight semester with a cumulative team GPA of 3.0 or above in the spring. For its classroom achievements, South Carolina was honored with the NABC's Team Academic Excellence Award, the only SEC team to be named to the list. Individually, three Gamecocks were named to the NABC Honors Court, in juniors Laimonas Chatkevicius and Mindaugas Kacinas, and senior, Austin Constable, who was on his second Honors Court list. South Carolina saw 12 student-athletes named to the SEC Winter Academic, and the SEC First-Year Academic Honor Rolls for the year.

Martin's career record at South Carolina stands at 66-58 (.532) in nine seasons, including a 17-16 record in 2014-15. He has led the Gamecocks to three SEC Tournament appearances, including a quarterfinal round appearance in 2013-14. Martin has coached 12 SEC All-Freshman Team honorees, including freshman forward Michael Carrera in 2012-13. Martin has coached 12 SEC All-Freshman Team honorees, including freshman forward Michael Carrera in 2012-13. Martin has coached 12 SEC All-Freshman Team honorees, including freshman forward Michael Carrera in 2012-13.

## MARTIN'S CAREER RECORD, YEAR-BY-YEAR

| YEAR          | RECORD                | CONFERENCE (FINISH) | POSTSEASON                       |
|---------------|-----------------------|---------------------|----------------------------------|
| 2007-08       | 21-12                 | 10-6 (3rd)          | 1-1; NCAA Tournament 2nd Round   |
| 2008-09       | 22-12                 | 9-7 (t4th)          | 1-1; NIT                         |
| 2009-10       | 29-8                  | 11-5 (t2nd)         | 3-1; NCAA Tournament Elite Eight |
| 2010-11       | 23-11                 | 10-6 (t3rd)         | 1-1; NCAA Tournament Third Round |
| 2011-12       | 22-11                 | 10-8 (5th)          | 1-1; NCAA Tournament Third Round |
| 2012-13       | 14-18                 | 4-14 (t12th)        | -                                |
| 2013-14       | 14-20                 | 5-13 (13th)         | -                                |
| 2014-15       | 17-16                 | 6-12 (t11th)        | -                                |
| 2015-16       | 21-4                  | 8-4                 | -                                |
| <b>Totals</b> | <b>183-112 (.620)</b> | <b>73-75 (.493)</b> | <b>7-5 (.583)/4 NCAA/1 NIT</b>   |

# GAMECOCKS' RECORD WHEN ...

|                                                |      |
|------------------------------------------------|------|
| At home                                        | 13-1 |
| On the road                                    | 4-3  |
| At neutral sites                               | 4-0  |
| In overtime                                    | 1-0  |
| vs. Top 25 team                                | 1-1  |
| vs. Top 10 team                                | 1-0  |
| vs. Top 3 team                                 | 0-0  |
| Leading at half                                | 17-0 |
| Trailing at half                               | 3-4  |
| Tied at half                                   | 1-0  |
| Shooting 50% or better                         | 6-0  |
| Shooting between 39-49%                        | 13-1 |
| Shooting less than 39%                         | 2-3  |
| Opp. shooting 50% or better                    | 1-0  |
| Opp. shooting between 39-49%                   | 11-3 |
| Opp. shooting less than 39%                    | 9-1  |
| Shooting better than opp.                      | 19-1 |
| Shooting worse then/equal to opp.              | 2-3  |
| Starters out-score opp. starters               | 14-0 |
| Opp. starters score/equal more                 | 7-4  |
| Bench out-scores opp. bench                    | 14-3 |
| Opp. bench scores/equals more                  | 7-1  |
| Having more FTs than opp.                      | 17-1 |
| Having equal/less FTs than opp.                | 4-3  |
| Have more TOs than opp.                        | 6-3  |
| Having equal/less TOs than opp.                | 15-1 |
| Having more rebounds than opp.                 | 20-1 |
| Having equal/less rebounds than opp.           | 1-3  |
| Making 6 or more 3FGs                          | 13-1 |
| Having 15 or more assists                      | 6-0  |
| Score more points in paint than opp.           | 20-2 |
| Scoring equal/less points in paint than opp.   | 1-2  |
| Scoring more points off TOs than opp.          | 15-0 |
| Scoring equal/less points off TOs than opp.    | 6-4  |
| Scoring more 2nd-chance points than opp.       | 15-2 |
| Scoring equal/less 2nd-chance points than opp. | 6-2  |
| Scoring more fast break points than opp.       | 13-1 |
| Scoring equal/less fast break points than opp. | 8-3  |
| Wearing white uniforms                         | 15-1 |
| Wearing Garnet uniforms                        | 5-1  |
| Wearing Black uniforms                         | 1-2  |
| Playing on live TV/live broadcast              | 21-4 |
| Playing in November                            | 7-0  |
| Playing in December                            | 5-0  |
| Playing in January                             | 7-2  |
| Playing in February                            | 2-2  |
| Playing in March                               | 0-0  |
| Playing a day-game                             | 5-2  |
| Playing a night-game                           | 16-1 |
| Playing on Sunday                              | 1-0  |
| Playing on a Monday                            | 3-0  |
| Playing on a Tuesday                           | 5-1  |
| Playing on a Wednesday                         | 2-1  |
| Playing on a Thursday                          | 0-0  |
| Playing on a Friday                            | 3-0  |
| Playing on a Saturday                          | 7-2  |
| Scoring margin is 5 points or less             | 3-0  |
| Margin is between 6-10                         | 5-1  |
| Margin is between 11-20                        | 10-1 |
| Margin is more than 20                         | 3-1  |
| Scoring 59 points or less                      | 0-2  |
| Scoring 60-69 points                           | 2-2  |
| Scoring 70-79 points                           | 7-0  |
| Scoring 80-89 points                           | 8-0  |
| Scoring 90-99 points                           | 3-0  |
| Scoring 100+ points                            | 0-0  |

## MISCELLANEOUS

|                      |    |
|----------------------|----|
| Current streak       | L1 |
| Home court streak    | L1 |
| Away streak          | W1 |
| Neutral court streak | W4 |

# 2015-16 SUPERLATIVES

(tied for team lead also included)

| Scoring Leaders       | '15-16 | Career |
|-----------------------|--------|--------|
| Sindarius Thornwell   | 8      | 30     |
| Michael Carrera       | 8      | 21     |
| Duane Notice          | 2      | 14     |
| Laimonas Chatkevicius | 3      | 6      |
| Mindaugas Kacinas     | 3      | 6      |
| PJ Dozier             | 1      | 1      |
| Chris Silva           | 1      | 1      |

| Rebounding Leaders    | '15-16 | Career |
|-----------------------|--------|--------|
| Michael Carrera       | 11     | 51     |
| Sindarius Thornwell   | 7      | 29     |
| Chris Silva           | 5      | 5      |
| Laimonas Chatkevicius | 3      | 17     |
| Mindaugas Kacinas     | 3      | 24     |
| PJ Dozier             | 2      | 2      |
| Eric Cobb             | 1      | 1      |

| Assists Leaders     | '15-16 | Career |
|---------------------|--------|--------|
| Sindarius Thornwell | 13     | 37     |
| Duane Notice        | 7      | 31     |
| PJ Dozier           | 4      | 4      |
| Michael Carrera     | 3      | 3      |
| Marcus Stroman      | 2      | 12     |
| Justin McKie        | 2      | 2      |
| Mindaugas Kacinas   | 1      | 2      |

| Blocks Leaders        | '15-16 | Career |
|-----------------------|--------|--------|
| Laimonas Chatkevicius | 10     | 45     |
| Chris Silva           | 8      | 8      |
| Michael Carrera       | 7      | 35     |
| Mindaugas Kacinas     | 4      | 21     |
| PJ Dozier             | 4      | 4      |
| Sindarius Thornwell   | 4      | 19     |
| Marcus Stroman        | 1      | 3      |
| Jamall Gregory        | 1      | 1      |

| Steals Leaders        | '15-16 | Career |
|-----------------------|--------|--------|
| Sindarius Thornwell   | 10     | 32     |
| PJ Dozier             | 8      | 8      |
| Duane Notice          | 6      | 16     |
| Marcus Stroman        | 6      | 11     |
| Michael Carrera       | 4      | 19     |
| Laimonas Chatkevicius | 3      | 10     |
| Chris Silva           | 3      | 3      |
| Mindaugas Kacinas     | 1      | 14     |
| John Ragin            | 1      | 1      |
| Raymond Doby          | 2      | 2      |

| Double-Figure Scoring | '15-16 | Career |
|-----------------------|--------|--------|
| Sindarius Thornwell   | 18     | 62     |
| Michael Carrera       | 19     | 44     |
| Duane Notice          | 16     | 49     |
| Mindaugas Kacinas     | 12     | 26     |
| Laimonas Chatkevicius | 9      | 29     |
| PJ Dozier             | 7      | 7      |
| Chris Silva           | 6      | 6      |
| Marcus Stroman        | 1      | 3      |

| 20+ points            | '15-16 | Career |
|-----------------------|--------|--------|
| Sindarius Thornwell   | 4      | 13     |
| Michael Carrera       | 5      | 6      |
| Duane Notice          | 1      | 5      |
| Mindaugas Kacinas     | 2      | 2      |
| Laimonas Chatkevicius | 1      | 1      |

| 30+ points      | '15-16 | Career |
|-----------------|--------|--------|
| Michael Carrera | 1      | 1      |

| Double-Figure Rebounding | '15-16 | Career |
|--------------------------|--------|--------|
| Michael Carrera          | 7      | 18     |
| Mindaugas Kacinas        | 3      | 14     |
| Laimonas Chatkevicius    | 2      | 6      |
| Sindarius Thornwell      | 2      | 5      |
| Chris Silva              | 1      | 1      |

| 5+ assists          | '15-16 | Career |
|---------------------|--------|--------|
| Sindarius Thornwell | 8      | 16     |
| Duane Notice        | 2      | 13     |
| PJ Dozier           | 2      | 2      |
| Justin McKie        | 1      | 1      |

| 3+ steals           | '15-16 | Career |
|---------------------|--------|--------|
| Sindarius Thornwell | 6      | 13     |
| PJ Dozier           | 3      | 3      |
| Duane Notice        | 2      | 5      |
| Michael Carrera     | 1      | 6      |
| Marcus Stroman      | 1      | 2      |
| Chris Silva         | 1      | 1      |

| 2+ blocks             | '15-16 | Career |
|-----------------------|--------|--------|
| Chris Silva           | 9      | 9      |
| Laimonas Chatkevicius | 4      | 27     |
| Michael Carrera       | 5      | 24     |
| Mindaugas Kacinas     | 3      | 19     |
| PJ Dozier             | 1      | 1      |
| Sindarius Thornwell   | 1      | 7      |

| Double-Doubles        | '15-16 | Career |
|-----------------------|--------|--------|
| Michael Carrera       | 7      | 13     |
| Mindaugas Kacinas     | 2      | 5      |
| Sindarius Thornwell   | 2      | 5      |
| Laimonas Chatkevicius | 2      | 4      |

| Clutch Free Throws (under 5 min/OT) | FT-FTA         | FT%         |
|-------------------------------------|----------------|-------------|
| Chris Silva                         | 2-2            | 1.000       |
| TeMarcus Blanton                    | 4-4            | 1.000       |
| Duane Notice                        | 12-14          | .857        |
| Michael Carrera                     | 45-55          | .818        |
| Mindaugas Kacinas                   | 5-7            | .714        |
| Marcus Stroman                      | 7-10           | .700        |
| Laimonas Chatkevicius               | 13-18          | .722        |
| Sindarius Thornwell                 | 25-39          | .641        |
| PJ Dozier                           | 2-4            | .500        |
| Raymond Doby                        | 3-6            | .500        |
| Jamall Gregory                      | 3-6            | .500        |
| Eric Cobb                           | 0-2            | .000        |
| <b>Totals</b>                       | <b>122-169</b> | <b>.722</b> |

| Dunks                 | '15-16 |
|-----------------------|--------|
| Chris Silva           | 12     |
| Laimonas Chatkevicius | 11     |
| Michael Carrera       | 7      |
| PJ Dozier             | 6      |
| Jamall Gregory        | 4      |
| Mindaugas Kacinas     | 3      |
| Duane Notice          | 2      |
| Sindarius Thornwell   | 2      |

| Miscellaneous                                  |
|------------------------------------------------|
| Largest Halftime Lead                          |
| SC 31, vs. USF, Dec. 5, 2015                   |
| Opp 15, Kentucky, Feb. 13, 2016                |
| Smallest Halftime Lead                         |
| SC 3, vs. Oral Roberts, Nov. 16, 2015          |
| Opp 1, twice, last at Texas A&M (Feb. 6, 2015) |
| Fewest Points In First Half                    |
| SC 22, vs. Alabama, Jan. 13, 2016              |
| Opp 20, Francis Marion, Dec. 30, 2015          |
| Most Points In First Half                      |
| SC 53, vs. USF, Dec. 5, 2015                   |
| Opp 51, Lipscomb, Nov. 27, 2015                |
| Fewest Points In Second Half                   |
| SC 24, vs. Clemson, Dec. 18, 2015              |
| Opp 25, WCU, Nov. 30, 2015                     |
| Most Points In Second Half                     |
| SC 55, vs. LSU, Feb. 10, 2016                  |
| Opp 49, Tennessee, Jan. 23, 2016               |
| Most Points in Overtime                        |
| SC 11, at Ole Miss, Jan. 19, 2016              |
| Opp 8, Ole Miss, Jan. 19, 2016                 |
| Largest Margin of Victory                      |
| SC 25, vs. Drexel, Dec. 15, 2015               |
| Opp 27, Kentucky, Feb. 13, 2016                |
| Smallest Margin of Victory                     |
| SC 3, twice, last at Texas A&M (Feb. 6, 2015)  |
| Opp 9, Tennessee, Jan. 23, 2016                |

## 2015-16 GAME BY GAME COMPARISON

|                    | Date          | Result        | FG-A  | Pct  | 3FG-A | Pct  | FT-A  | Pct   | O-D-Total | PF | Pts | A  | TO | Blk | Stl | Min | Half |
|--------------------|---------------|---------------|-------|------|-------|------|-------|-------|-----------|----|-----|----|----|-----|-----|-----|------|
| Norfolk State %    |               |               | 19-56 | .339 | 11-28 | .393 | 20-23 | .870  | 12-23-35  | 35 | 69  | 12 | 18 | 3   | 7   | 200 | 34   |
| South Carolina     | Nov. 14, 2015 | W, 84-69      | 23-59 | .390 | 9-22  | .409 | 29-42 | .690  | 19-27-46  | 19 | 84  | 15 | 13 | 4   | 9   | 200 | 40   |
| Oral Roberts       |               |               | 22-51 | .431 | 4-14  | .286 | 18-23 | .783  | 4-24-28   | 23 | 66  | 7  | 13 | 5   | 3   | 200 | 30   |
| South Carolina     | Nov. 16, 2015 | W, 84-66      | 29-73 | .397 | 7-21  | .333 | 19-27 | .704  | 19-25-44  | 22 | 84  | 14 | 6  | 4   | 5   | 200 | 33   |
| vs. DePaul \$      |               |               | 19-52 | .365 | 3-14  | .214 | 20-31 | .645  | 10-23-33  | 27 | 61  | 9  | 15 | 2   | 4   | 200 | 28   |
| South Carolina     | Nov. 20, 2015 | W, 76-61      | 24-60 | .400 | 5-13  | .385 | 23-34 | .676  | 16-27-43  | 27 | 76  | 11 | 12 | 4   | 5   | 200 | 37   |
| vs. Hofstra \$     |               |               | 28-55 | .509 | 17-34 | .500 | 11-17 | .647  | 6-17-23   | 21 | 84  | 16 | 14 | 2   | 2   | 200 | 39   |
| South Carolina     | Nov. 22, 2015 | W, 94-84      | 37-68 | .544 | 5-9   | .556 | 15-23 | .652  | 18-23-41  | 18 | 94  | 16 | 9  | 5   | 4   | 200 | 46   |
| vs. RV/RV Tulsa \$ |               |               | 24-54 | .444 | 5-16  | .313 | 22-31 | .710  | 8-23-31   | 25 | 75  | 9  | 15 | 0   | 4   | 200 | 29   |
| South Carolina     | Nov. 23, 2015 | W, 83-75      | 27-54 | .500 | 7-14  | .500 | 22-28 | .786  | 6-28-34   | 25 | 83  | 12 | 13 | 2   | 7   | 200 | 38   |
| Lipscomb           |               |               | 27-68 | .397 | 13-35 | .371 | 9-14  | .643  | 10-19-29  | 24 | 76  | 18 | 18 | 3   | 8   | 200 | 40   |
| South Carolina     | Nov. 27, 2015 | W, 92-76      | 34-66 | .515 | 5-19  | .263 | 19-27 | .704  | 12-31-43  | 19 | 92  | 24 | 17 | 7   | 12  | 200 | 51   |
| Western Carolina   |               |               | 19-67 | .284 | 11-32 | .344 | 4-4   | 1.000 | 12-24-36  | 17 | 53  | 13 | 20 | 3   | 10  | 200 | 28   |
| South Carolina     | Nov. 30, 2015 | W, 76-53      | 26-63 | .413 | 8-18  | .444 | 16-25 | .640  | 17-34-51  | 12 | 76  | 14 | 19 | 7   | 10  | 200 | 37   |
| USF                |               |               | 24-68 | .353 | 2-15  | .133 | 13-22 | .591  | 20-26-46  | 20 | 63  | 9  | 19 | 6   | 8   | 200 | 22   |
| South Carolina     | Dec. 5, 2015  | W, 81-63      | 29-61 | .475 | 7-21  | .333 | 16-25 | .640  | 6-26-32   | 15 | 81  | 14 | 12 | 6   | 12  | 200 | 53   |
| Drexel             |               |               | 19-55 | .345 | 7-17  | .412 | 9-19  | .474  | 6-16-22   | 28 | 54  | 11 | 13 | 2   | 3   | 200 | 28   |
| South Carolina     | Dec. 15, 2015 | W, 79-54      | 25-46 | .543 | 6-12  | .500 | 23-39 | .590  | 8-33-41   | 19 | 79  | 14 | 15 | 9   | 6   | 200 | 32   |
| at Clemson ^       |               |               | 23-63 | .365 | 8-26  | .308 | 5-9   | .556  | 15-19-34  | 20 | 59  | 11 | 10 | 8   | 2   | 200 | 25   |
| South Carolina     | Dec. 18, 2015 | W, 65-59      | 23-53 | .434 | 8-19  | .421 | 11-14 | .786  | 14-28-42  | 16 | 65  | 12 | 16 | 3   | 3   | 200 | 41   |
| vs. St. John's &   |               |               | 22-49 | .449 | 5-20  | .250 | 12-27 | .444  | 6-20-26   | 19 | 61  | 11 | 14 | 5   | 6   | 200 | 34   |
| South Carolina     | Dec. 22, 2015 | W, 75-61      | 27-57 | .474 | 7-13  | .538 | 14-19 | .737  | 14-29-43  | 23 | 75  | 14 | 17 | 1   | 9   | 200 | 40   |
| Francis Marion     |               |               | 18-60 | .300 | 6-23  | .261 | 14-25 | .560  | 17-25-42  | 29 | 56  | 7  | 22 | 4   | 10  | 200 | 20   |
| South Carolina     | Dec. 30, 2015 | W, 78-56      | 27-64 | .422 | 8-27  | .296 | 16-30 | .533  | 18-29-47  | 18 | 78  | 16 | 16 | 8   | 13  | 200 | 38   |
| Memphis            |               |               | 19-61 | .311 | 8-22  | .364 | 30-36 | .833  | 11-27-38  | 41 | 76  | 8  | 15 | 9   | 7   | 200 | 42   |
| South Carolina     | Jan. 2, 2016  | W, 86-76      | 18-57 | .316 | 4-17  | .235 | 46-63 | .730  | 18-35-53  | 27 | 86  | 9  | 13 | 7   | 7   | 200 | 42   |
| at Auburn*         |               |               | 24-54 | .444 | 12-30 | .400 | 9-13  | .692  | 8-19-27   | 19 | 69  | 12 | 21 | 1   | 7   | 200 | 30   |
| South Carolina     | Jan. 5, 2016  | W, 81-69      | 25-50 | .500 | 9-23  | .391 | 22-28 | .786  | 9-25-34   | 13 | 81  | 15 | 19 | 0   | 9   | 200 | 43   |
| Vanderbilt*        |               |               | 20-61 | .328 | 5-24  | .208 | 20-29 | .690  | 12-24-36  | 25 | 65  | 10 | 11 | 7   | 5   | 200 | 38   |
| South Carolina     | Jan. 9, 2016  | W, 69-65      | 24-57 | .421 | 3-13  | .231 | 18-29 | .621  | 10-34-44  | 23 | 69  | 11 | 13 | 3   | 3   | 200 | 35   |
| at Alabama*        |               |               | 24-51 | .471 | 13-28 | .464 | 12-21 | .571  | 13-25-38  | 20 | 73  | 16 | 17 | 3   | 8   | 200 | 35   |
| South Carolina     | Jan. 13, 2016 | L, 73-50      | 19-53 | .358 | 3-18  | .167 | 9-17  | .529  | 15-18-33  | 19 | 50  | 9  | 18 | 3   | 4   | 200 | 22   |
| Missouri*          |               |               | 28-57 | .491 | 7-19  | .368 | 9-13  | .692  | 5-21-26   | 24 | 72  | 17 | 16 | 3   | 8   | 200 | 34   |
| South Carolina     | Jan. 16, 2016 | W, 81-72      | 28-62 | .452 | 3-21  | .143 | 22-33 | .667  | 17-24-41  | 15 | 81  | 12 | 13 | 5   | 7   | 200 | 41   |
| at Ole Miss*       |               |               | 24-61 | .393 | 10-33 | .303 | 16-27 | .593  | 12-25-37  | 25 | 74  | 16 | 10 | 4   | 10  | 225 | 39   |
| South Carolina     | Jan. 19, 2016 | W, 77-74 (OT) | 26-62 | .419 | 4-14  | .286 | 21-31 | .677  | 18-31-49  | 24 | 77  | 16 | 15 | 3   | 4   | 225 | 29   |
| at Tennessee*      |               |               | 19-46 | .413 | 10-21 | .476 | 30-32 | .938  | 11-23-34  | 21 | 78  | 11 | 18 | 3   | 12  | 200 | 29   |
| South Carolina     | Jan. 23, 2016 | L, 78-69      | 25-60 | .417 | 4-14  | .286 | 15-23 | .652  | 16-18-34  | 24 | 69  | 11 | 17 | 2   | 7   | 200 | 28   |
| Mississippi State* |               |               | 23-61 | .377 | 11-24 | .458 | 17-23 | .739  | 8-18-26   | 32 | 74  | 11 | 12 | 12  | 10  | 200 | 34   |
| South Carolina     | Jan. 26, 2016 | W, 84-74      | 26-58 | .448 | 5-15  | .333 | 27-41 | .659  | 18-33-51  | 25 | 84  | 13 | 18 | 7   | 6   | 200 | 43   |
| Alabama*           |               |               | 20-60 | .333 | 6-24  | .250 | 18-25 | .720  | 14-27-41  | 30 | 64  | 12 | 16 | 7   | 5   | 200 | 26   |
| South Carolina     | Jan. 30, 2016 | W, 78-64      | 22-60 | .367 | 6-19  | .316 | 28-46 | .609  | 20-30-50  | 19 | 78  | 10 | 11 | 5   | 9   | 200 | 35   |
| at Georgia*        |               |               | 22-57 | .386 | 8-23  | .348 | 17-25 | .680  | 13-30-43  | 19 | 69  | 11 | 13 | 9   | 9   | 200 | 33   |
| South Carolina     | Feb. 2, 2016  | L, 69-56      | 18-57 | .316 | 7-22  | .318 | 13-19 | .684  | 13-25-38  | 23 | 56  | 9  | 14 | 9   | 3   | 200 | 23   |
| at #8/8 Texas A&M* |               |               | 26-53 | .491 | 12-25 | .480 | 14-22 | .636  | 10-20-30  | 20 | 78  | 19 | 17 | 4   | 5   | 200 | 41   |
| South Carolina     | Feb. 6, 2016  | W, 81-78      | 30-57 | .526 | 12-21 | .571 | 9-16  | .563  | 10-11-32  | 20 | 81  | 22 | 15 | 1   | 8   | 200 | 40   |
| RV/RV LSU*         |               |               | 29-61 | .475 | 9-21  | .429 | 16-28 | .571  | 13-20-33  | 30 | 83  | 16 | 12 | 5   | 4   | 200 | 35   |
| South Carolina     | Feb. 10, 2016 | W, 94-83      | 30-62 | .484 | 7-19  | .368 | 27-36 | .750  | 12-24-36  | 26 | 94  | 16 | 9  | 3   | 8   | 200 | 39   |
| 22/21 Kentucky*    |               |               | 31-64 | .484 | 11-25 | .440 | 16-21 | .762  | 14-24-38  | 21 | 89  | 17 | 12 | 5   | 6   | 200 | 42   |
| South Carolina     | Feb. 13, 2016 | L, 89-62      | 18-55 | .327 | 4-14  | .286 | 22-31 | .710  | 16-23-39  | 20 | 62  | 7  | 16 | 8   | 3   | 200 | 27   |

% - Paradise Jam (Columbia, S.C.) | \$ - Paradise Jam (St. Thomas, USVI) | ^ - Game played at Bon Secours Arena (Greenville, S.C.) | & - Hall of Fame Shootout (Mohegan Sun Arena/Uncasville, Conn.) | \* - indicates SEC contest



# SOUTH CAROLINA GAMECOCKS

OVERALL: 21-4; SEC: 8-4; HOME: 13-1; AWAY: 4-3; NEUTRAL: 4-0

| DATE     | OPP.               | W/L | SCORE      | RECORD (SEC) | POINTS                | REBOUNDS                | ASSISTS               | BLOCKS                   | STEALS               | ATTENDANCE    |
|----------|--------------------|-----|------------|--------------|-----------------------|-------------------------|-----------------------|--------------------------|----------------------|---------------|
| 11/14/15 | Norfolk State %    | W   | 84-69      | 1-0 (0-0)    | Thornwell/Notice (14) | Silva (9)               | Dozier/Notice (3)     | Silva (2)                | Thornwell/Dozier (3) | 10,623 (paid) |
| 11/16/15 | Oral Roberts       | W   | 84-66      | 2-0 (0-0)    | Chatkevicius (27)     | Kacinas (13)            | Thornwell (7)         | Dozier (2)               | Notice (2)           | 9,640 (paid)  |
| 11/20/15 | vs. DePaul \$      | W   | 76-61      | 3-0 (0-0)    | Kacinas (23)          | Thornwell (10)          | Carrera (4)           | Kacinas (2)              | Dozier/Thornwell (2) | 1,601         |
| 11/22/15 | vs. Hofstra \$     | W   | 94-84      | 4-0 (0-0)    | Kacinas (18)          | Thornwell/Dozier (9)    | Thornwell (6)         | Chatkevicius (3)         | 4 with 1             | 1,715         |
| 11/23/15 | vs. RV/RV Tulsa \$ | W   | 83-75      | 5-0 (0-0)    | Chatkevicius (17)     | Carrera (9)             | Dozier (4)            | 2 with 1                 | Thornwell (5)        | 2,002         |
| 11/27/15 | Lipscomb           | W   | 92-76      | 6-0 (0-0)    | Chatkevicius (17)     | Silva (7)               | Thornwell (6)         | Silva (2)                | Carrera/Notice (3)   | 8,793 (paid)  |
| 11/30/15 | Western Carolina   | W   | 76-53      | 7-0 (0-0)    | Kacinas (20)          | Kacinas/Silva (11)      | McKie (4)             | Silva (2)                | Stroman (4)          | 8,957 (paid)  |
| 12/5/15  | USF                | W   | 81-63      | 8-0 (0-0)    | Carrera (19)          | Carrera (7)             | Stroman (3)           | Silva (3)                | Dozier (4)           | 10,721 (paid) |
| 12/15/15 | Drexel             | W   | 79-54      | 9-0 (0-0)    | Dozier (16)           | Silva (7)               | Thornwell (5)         | Chatkevicius (3)         | Silva (2)            | 8,481 (paid)  |
| 12/18/15 | at Clemson ^       | W   | 65-59      | 10-0 (0-0)   | Carrera (14)          | Thornwell (9)           | Thornwell (3)         | 3 with 1                 | 3 with 1             | 14,446        |
| 12/22/15 | vs. St. John's &   | W   | 75-61      | 11-0 (0-0)   | Notice (20)           | Carrera (12)            | Carrera/Thornwell (3) | Dozier (1)               | 3 with 2             | 2,355         |
| 12/30/15 | Francis Marion     | W   | 78-56      | 12-0 (0-0)   | Silva (13)            | Cobb (7)                | Thornwell (4)         | Silva (3)                | Dozier (5)           | 10,401 (paid) |
| 1/2/16   | Memphis            | W   | 86-76      | 13-0 (0-0)   | Thornwell (18)        | Carrera (11)            | Notice (3)            | 3 with 2                 | Thornwell (3)        | 13,035 (paid) |
| 1/5/16   | at Auburn *        | W   | 81-69      | 14-0 (1-0)   | Thornwell (22)        | Chatkevicius (10)       | Thornwell (7)         | ---                      | Thornwell (3)        | 7,556         |
| 1/9/16   | Vanderbilt *       | W   | 69-65      | 15-0 (2-0)   | Thornwell (19)        | Thornwell/Carrera (8)   | Notice (4)            | 3 with 1                 | Chatkevicius (2)     | 15,055 (paid) |
| 1/13/16  | at Alabama *       | L   | 73-50      | 15-1 (2-1)   | Carrera (14)          | Carrera (10)            | Notice/McKie (3)      | 3 with 1                 | 4 with 1             | 12,443        |
| 1/16/16  | Missouri *         | W   | 81-72      | 16-1 (3-1)   | Thornwell (22)        | Chatkevicius/Dozier (7) | Thornwell (4)         | Chatkevicius/Kacinas (2) | Thornwell (3)        | 15,389 (paid) |
| 1/19/16  | at Ole Miss *      | W   | 77-74 (OT) | 17-1 (4-1)   | Carrera (19)          | Chatkevicius (10)       | Thornwell (6)         | 3 with 1                 | Stroman (2)          | 7,427         |
| 1/23/16  | at Tennessee *     | L   | 78-69      | 17-2 (4-2)   | Carrera (22)          | Carrera (8)             | Notice (5)            | Chatkevicius/Silva (1)   | Silva (3)            | 13,928        |
| 1/26/16  | Miss. State *      | W   | 84-74      | 18-2 (5-2)   | Carrera (34)          | Carrera (15)            | 3 with 3              | Carrera (3)              | Notice (3)           | 12,764 (paid) |
| 1/30/16  | Alabama *          | W   | 78-64      | 19-2 (6-2)   | Carrera (20)          | Carrera (11)            | Carrera/Kacinas (3)   | Silva (3)                | Carrera/Stroman (2)  | 18,000 (paid) |
| 2/2/16   | at Georgia *       | L   | 69-56      | 19-3 (6-3)   | Thornwell (18)        | Thornwell (11)          | Dozier/Notice (3)     | Carrera (3)              | 3 with 1             | 6,427         |
| 2/6/16   | at #8 Texas A&M* W | W   | 81-78      | 20-3 (7-3)   | Thornwell (25)        | Thornwell/Silva (6)     | Thornwell (9)         | Gregory (1)              | Thornwell (3)        | 11,240        |
| 2/10/16  | RV/RV LSU*         | W   | 94-83      | 21-3 (8-3)   | Thornwell (24)        | 3 with 6                | Thornwell (5)         | 3 with 1                 | Carrera/Notice (2)   | 16,009 (paid) |
| 2/13/16  | 22/21 Kentucky*    | L   | 89-62      | 21-4 (8-4)   | Carrera (25)          | Carrera (10)            | Thornwell (3)         | Carrera (3)              | 3 with 1             | 18,000 (paid) |

% - Paradise Jam (Columbia, S.C.) | \$ - Paradise Jam (St. Thomas, USVI) | ^ - Game played at Bon Secours Arena (Greenville, S.C.) | & - Hall of Fame Shootout (Mohegan Sun Arena/Uncasville, Conn.) | \* indicates SEC contest

## 2015-16 GAME-BY-GAME STARTING LINEUPS

| OPPONENT, RESULT     | GUARD  | GUARD     | FORWARD | FORWARD | FORWARD      |
|----------------------|--------|-----------|---------|---------|--------------|
| Norfolk State, W     | Dozier | Thornwell | Carrera | Kacinas | Chatkevicius |
| Oral Roberts, W      | Dozier | Thornwell | Carrera | Kacinas | Chatkevicius |
| vs. DePaul, W        | Dozier | Thornwell | Carrera | Kacinas | Chatkevicius |
| vs. Hofstra, W       | Dozier | Thornwell | Carrera | Kacinas | Chatkevicius |
| vs. RV/RV Tulsa, W   | Dozier | Thornwell | Carrera | Kacinas | Chatkevicius |
| Lipscomb, W          | Dozier | Thornwell | Carrera | Kacinas | Chatkevicius |
| Western Carolina, W  | Dozier | Thornwell | Carrera | Kacinas | Chatkevicius |
| USF, W               | Dozier | Thornwell | Carrera | Kacinas | Chatkevicius |
| Drexel, W            | Dozier | Thornwell | Carrera | Kacinas | Chatkevicius |
| at Clemson, W        | Dozier | Thornwell | Carrera | Kacinas | Chatkevicius |
| vs. St. John's, W    | Dozier | Thornwell | Carrera | Kacinas | Chatkevicius |
| Francis Marion, W    | Dozier | Thornwell | Carrera | Kacinas | Chatkevicius |
| Memphis, W           | Dozier | Thornwell | Carrera | Kacinas | Chatkevicius |
| at Auburn, W         | Dozier | Thornwell | Carrera | Kacinas | Chatkevicius |
| Vanderbilt, W        | Dozier | Thornwell | Carrera | Kacinas | Chatkevicius |
| at Alabama, L        | Dozier | Thornwell | Carrera | Kacinas | Chatkevicius |
| Missouri, W          | Dozier | Thornwell | Carrera | Kacinas | Chatkevicius |
| at Ole Miss, W       | Dozier | Thornwell | Carrera | Kacinas | Chatkevicius |
| at Tennessee, L      | Dozier | Thornwell | Carrera | Kacinas | Chatkevicius |
| Mississippi State, W | Dozier | Thornwell | Carrera | Kacinas | Chatkevicius |
| Alabama, W           | Dozier | Thornwell | Carrera | Kacinas | Silva        |
| at Georgia, L        | Dozier | Thornwell | Carrera | Kacinas | Silva        |
| at #8/8 Texas A&M, W | Dozier | Thornwell | Carrera | Kacinas | Silva        |
| RV/RV LSU, W         | Dozier | Thornwell | Carrera | Kacinas | Silva        |
| 22/21 Kentucky, L    | Dozier | Thornwell | Carrera | Kacinas | Silva        |

**EXHIB. - CAROLINA 71, ALLEN 43**  
**NOV. 8, 2015/COLONIAL LIFE ARENA**

**COLUMBIA, S.C.** - The South Carolina men's basketball team held its lone exhibition game of the 2015-16 season on Sunday at Colonial Life Arena, posting a 71-43 win over Allen University. The Gamecocks jumped out to an early 17-4 lead thanks to a strong defensive effort, which held Allen scoreless for the first 5:59 of the contest. The Gamecocks held a 36-21 advantage at the break, stretching the lead to 20 in the second half on their way to the win.

At halftime of the contest, both teams remained on the court and the nine victims of the Emanuel AME Church shooting and their families were honored in a ceremony at mid-court. Nine people were killed during a Bible study session at the Emanuel AME Church in Charleston on June 17, 2015.

Carolina jumped on the Yellow Jackets early, scoring the game's first 12 points capped off by an Eric Cobb layup. Allen, however, wouldn't go away, and a 3-pointer by Latroy Strong cut the lead to 27-19 with 6:03 to go in the half. The Gamecocks would regroup and close the half on a 9-2 run, holding Allen scoreless for the final 3:54 to establish their lead at the break.

A four-point play by junior guard Sindarius Thornwell early in the second half pushed the lead to 20 and the Gamecocks never looked back. South Carolina forced 21 Allen turnovers and held the Yellow Jackets to 27.1 percent from the floor. Carolina also dominated the boards 69-28, with three Gamecocks pulling down double-figure rebounds, led by Cobb's 14.

Thornwell led all scorers with 17 points on 6-of-9 shooting, including 3-of-6 from 3-point range, while senior forward Laimonas Chatkevicius notched a double-double with 12 points and 13 rebounds. Cobb added eight points and Marcus Stroman dished out five assists to lead the team.

**EXHIBITION**

**Official Basketball Box Score -- Game Totals -- Final Statistics**  
**Allen University vs South Carolina**  
**11/8/15 4 p.m. ET at Columbia, S.C. (Colonial Life Arena)**

**Allen University 43 • 2-2**

| #  | Player           | Total |     | 3-Ptr |     | Rebounds |     | PF | TP | A  | TO | Blk | Stl | Min |     |     |     |
|----|------------------|-------|-----|-------|-----|----------|-----|----|----|----|----|-----|-----|-----|-----|-----|-----|
|    |                  | FG    | FGA | FG    | FGA | FT       | FTA |    |    |    |    |     |     |     | Off | Def | Tot |
| 01 | MARSHALL, Donald | 2     | 11  | 2     | 10  | 1        | 4   | 0  | 5  | 5  | 1  | 7   | 0   | 2   | 4   | 1   | 36  |
| 03 | WADE, Sherrod    | 1     | 7   | 0     | 2   | 0        | 3   | 1  | 5  | 6  | 4  | 2   | 1   | 5   | 0   | 2   | 31  |
| 24 | MCCORD, Derrick  | 1     | 7   | 0     | 2   | 0        | 4   | 3  | 1  | 4  | 1  | 2   | 0   | 3   | 1   | 0   | 21  |
| 12 | DIK, Merkez      | 1     | 3   | 0     | 0   | 0        | 2   | 3  | 1  | 4  | 1  | 2   | 0   | 2   | 1   | 2   | 20  |
| 04 | JONES, Mark      | 1     | 1   | 0     | 0   | 0        | 2   | 2  | 2  | 0  | 0  | 3   | 0   | 3   | 0   | 1   | 19  |
| 10 | HARRIS, Avery    | 1     | 5   | 0     | 2   | 0        | 0   | 0  | 0  | 2  | 2  | 1   | 1   | 0   | 0   | 10  |     |
| 11 | MAN, See         | 0     | 2   | 0     | 2   | 0        | 0   | 0  | 0  | 0  | 0  | 0   | 0   | 0   | 0   | 2   |     |
| 13 | FITZGERALD, Seth | 0     | 5   | 0     | 3   | 0        | 0   | 0  | 0  | 0  | 0  | 0   | 2   | 0   | 0   | 9   |     |
| 14 | JOHNSON, Emarav  | 2     | 4   | 1     | 3   | 1        | 2   | 0  | 0  | 0  | 0  | 6   | 0   | 3   | 0   | 15  |     |
| 15 | SMITH, Sean      | 2     | 6   | 0     | 1   | 0        | 1   | 0  | 1  | 0  | 4  | 2   | 0   | 0   | 2   | 16  |     |
| 20 | WILSON, Richard  | 1     | 5   | 0     | 0   | 0        | 0   | 0  | 0  | 0  | 2  | 0   | 1   | 0   | 1   | 2   |     |
| 22 | DRUMMER, Ivory   | 3     | 4   | 3     | 3   | 0        | 2   | 1  | 1  | 2  | 1  | 9   | 0   | 1   | 0   | 11  |     |
| 23 | STRONG, Latroy   | 2     | 3   | 2     | 2   | 1        | 2   | 1  | 1  | 1  | 7  | 0   | 0   | 0   | 0   | 7   |     |
| 34 | DOBY, Arfenree   | 0     | 0   | 0     | 0   | 0        | 0   | 0  | 0  | 0  | 0  | 0   | 0   | 0   | 0   | 1   |     |
|    | Team             |       |     |       |     |          | 3   | 1  | 4  |    |    |     |     |     |     |     |     |
|    | Totals           | 16    | 59  | 8     | 29  | 3        | 18  | 10 | 18 | 28 | 16 | 43  | 10  | 21  | 6   | 10  | 200 |

FG % 1st Half: 7-28 25.0% 2nd Half: 9-31 29.0% Game: 16-59 27.1%  
 3FG % 1st Half: 5-12 41.7% 2nd Half: 3-17 17.6% Game: 8-29 27.6%  
 FT % 1st Half: 2-8 25.0% 2nd Half: 1-10 10.0% Game: 3-18 16.7%

**South Carolina 71 • 0-0**

| #  | Player               | Total |     | 3-Ptr |     | Rebounds |     | PF | TP | A  | TO | Blk | Stl | Min |     |     |     |
|----|----------------------|-------|-----|-------|-----|----------|-----|----|----|----|----|-----|-----|-----|-----|-----|-----|
|    |                      | FG    | FGA | FG    | FGA | FT       | FTA |    |    |    |    |     |     |     | Off | Def | Tot |
| 14 | CHATKEVICIUS, L.     | 6     | 9   | 0     | 1   | 0        | 3   | 8  | 13 | 3  | 12 | 0   | 0   | 2   | 2   | 21  |     |
| 24 | CARRERA, Michael     | 2     | 4   | 1     | 1   | 0        | 2   | 1  | 3  | 5  | 5  | 0   | 2   | 0   | 2   | 8   |     |
| 30 | SILVA, Chris         | 1     | 1   | 0     | 0   | 0        | 5   | 5  | 10 | 4  | 7  | 0   | 3   | 1   | 0   | 16  |     |
| 00 | THORNWELL, Sindarius | 6     | 9   | 2     | 4   | 0        | 2   | 3  | 0  | 17 | 1  | 2   | 1   | 1   | 17  |     |     |
| 10 | NOTICE, Duane        | 1     | 8   | 1     | 7   | 0        | 2   | 2  | 4  | 0  | 3  | 2   | 1   | 0   | 0   | 22  |     |
| 01 | STROMAN, Marcus      | 0     | 2   | 0     | 1   | 0        | 0   | 0  | 0  | 0  | 5  | 2   | 0   | 0   | 0   | 21  |     |
| 02 | DOBY, Raymond        | 0     | 3   | 0     | 0   | 0        | 1   | 1  | 0  | 0  | 0  | 1   | 0   | 1   | 13  |     |     |
| 04 | GREGORY, Jamall      | 0     | 2   | 0     | 1   | 0        | 0   | 1  | 0  | 0  | 3  | 0   | 0   | 1   | 12  |     |     |
| 05 | BLANTON, TeMarcus    | 3     | 6   | 1     | 3   | 0        | 2   | 1  | 0  | 0  | 7  | 0   | 2   | 0   | 6   |     |     |
| 15 | DOZIER, PJ           | 3     | 13  | 1     | 4   | 0        | 3   | 4  | 7  | 2  | 7  | 4   | 6   | 0   | 2   | 20  |     |
| 20 | MCKIE, Justin        | 1     | 4   | 1     | 3   | 0        | 0   | 1  | 3  | 3  | 1  | 1   | 0   | 1   | 13  |     |     |
| 21 | RAGIN, John          | 0     | 1   | 0     | 1   | 0        | 2   | 0  | 0  | 0  | 0  | 0   | 0   | 0   | 4   |     |     |
| 23 | COBB, Eric           | 4     | 9   | 0     | 0   | 0        | 10  | 14 | 3  | 8  | 0  | 3   | 1   | 0   | 23  |     |     |
| 31 | HOLLIMAN, Jarrell    | 1     | 1   | 0     | 0   | 1        | 0   | 1  | 0  | 2  | 0  | 0   | 1   | 0   | 1   |     |     |
|    | Team                 |       |     |       |     |          | 4   | 3  | 7  |    |    |     |     |     |     |     |     |
|    | Totals               | 28    | 76  | 8     | 28  | 7        | 13  | 30 | 39 | 69 | 18 | 71  | 18  | 26  | 6   | 13  | 200 |

FG % 1st Half: 14-35 40.0% 2nd Half: 14-41 34.1% Game: 28-76 36.8%  
 3FG % 1st Half: 4-15 26.7% 2nd Half: 4-13 30.8% Game: 8-28 28.6%  
 FT % 1st Half: 4-6 66.7% 2nd Half: 3-7 42.9% Game: 7-13 53.8%

Officials: John Hampton, Ted Valentine, JB Derosa  
 Technical fouls: Allen University-None, South Carolina-None.  
 Attendance: 4051

| Score by periods | 1st | 2nd | Total | Points | In | Off | 2nd | Fast | Bench |
|------------------|-----|-----|-------|--------|----|-----|-----|------|-------|
|                  |     |     |       |        |    |     |     |      |       |
| Allen University | 21  | 22  | 43    | 43     | 12 | 10  | 4   | 4    | 30    |
| South Carolina   | 36  | 35  | 71    | 71     | 25 | 35  | 16  | 16   | 27    |

Score tied - 0 times.  
 Lead changed - 0 times.  
 Largest lead - Allen, SC by 34 2nd-01:55.  
 AU led for 00:00. SC led for 38:40. Game was tied for 02:23.

**GAME 1 - CAROLINA 84, NORFOLK STATE 69**  
**NOV. 14, 2015/COLONIAL LIFE ARENA**

**COLUMBIA, S.C.** - The South Carolina men's basketball team grinded out a win in the opener to the 2015-16 season Saturday night, taking an 84-69 win over Norfolk State. It was the first game of the U.S. Virgin Islands Paradise Jam tournament, which will continue for Carolina in the Virgin Islands on Nov. 20 against DePaul. Four players scored in double figures for the Gamecocks, with Sindarius Thornwell and Duane Notice leading the way with 14 points apiece.

Both teams started slow from the field, missing the first eight shots combined before PJ Dozier broke the seal with a mid-range jumper in the paint. Carolina would hit its next three shots and carried a 9-2 lead into the first media timeout.

Duane Notice came in off the bench and helped to extend the early advantage, connecting on his first three attempts from 3-point range with a four-point play mixed in for good measure. His third 3 made would bring the lead up to 16-4, as the junior tallied 12 points in his first six minutes on the court.

For as fast a start the offense got off to, Carolina's patented tough defense was just as good early in the game. Norfolk State would not score for the first four minutes of action, and shot just 27 percent from the field over the first ten minutes.

The Spartans were able to narrow the deficit down the stretch thanks in part to a Gamecock field goal drought, but not enough to keep the home side from taking a 40-34 lead into the halftime break.

The Gamecocks were able to hold the lead despite just three made field goals in the final 11 minutes of the half. Free throws would carry Carolina through the lull, with the team hitting 16 from the charity stripe. Norfolk was able to chip away thanks to a late burst from 3; of the team's final five field goals made, four came from 3-point range.

The offense picked up out of the break to put Carolina back up by double digits, with Dozier and Sindarius Thornwell hitting 3s on back-to-back possessions. The Gamecocks hit 5-of-6 field goals through the opening four minutes of the second half to extend the lead to 52-41. Norfolk State would find equal success shooting the ball, however, and kept within striking distance with a 4-for-4 start on field goals.

A switch to zone by the Spartans, mixed with a full-court press, slowed the overall pace of the game down considerably, but a fast-break alley-oop from Dozier to Chris Silva woke up the crowd at Colonial Life Arena. Norfolk State continued to rely on the deep ball to cut into its deficit, making four 3s in its first eight field goals overall in the first ten minutes of the half; the fourth to make it a 61-56 game in Carolina's favor.

Carolina held the Spartans at an arm's length for much of the half, but were able to use a 7-0 run starting at the eight-minute mark to provide the cushion it would need to cruise to the win. The visitors, plagued by foul troubles all night, were particularly stung by the loss of guard Jeff Short, who averaged 19 points per game last season but fouled out with five minutes to play. In his absence, the visitors made just two of their final 12 attempts from the field as Carolina pulled away down the stretch.

**GAME 1**

**Official Basketball Box Score -- Game Totals -- Final Statistics**  
**Norfolk State vs South Carolina**  
**11/14/15 7 p.m. ET at Columbia, S.C. (Colonial Life Arena)**

**Norfolk State 69 • 0-1**

| #  | Player           | Total |     | 3-Ptr |     | Rebounds |     | PF | TP | A  | TO | Blk | Stl | Min |     |
|----|------------------|-------|-----|-------|-----|----------|-----|----|----|----|----|-----|-----|-----|-----|
|    |                  | FG    | FGA | FG    | FGA | FT       | FTA |    |    |    |    |     |     |     | Off |
| 11 | SHORT, Jeff      | 4     | 11  | 3     | 6   | 5        | 0   | 3  | 5  | 16 | 2  | 3   | 0   | 0   | 32  |
| 45 | BUTLER, Jordan   | 2     | 4   | 0     | 1   | 2        | 3   | 4  | 4  | 2  | 1  | 1   | 1   | 24  |     |
| 01 | BUNGE, Preston   | 1     | 3   | 1     | 1   | 1        | 3   | 1  | 4  | 3  | 0  | 1   | 1   | 17  |     |
| 02 | ROBINSON, Zaynah | 2     | 11  | 2     | 6   | 2        | 0   | 5  | 3  | 8  | 5  | 0   | 2   | 35  |     |
| 04 | TAYLOR, D'Shon   | 0     | 3   | 0     | 2   | 2        | 0   | 2  | 3  | 5  | 2  | 1   | 3   | 15  |     |
| 00 | KELLEY, Brian    | 0     | 1   | 0     | 0   | 0        | 1   | 0  | 3  | 1  | 0  | 3   | 1   | 6   |     |
| 03 | WADE, Jonathan   | 3     | 5   | 1     | 2   | 5        | 10  | 1  | 1  | 0  | 0  | 0   | 0   | 19  |     |
| 15 | BANNER, Devonte  | 0     | 0   | 0     | 0   | 0        | 0   | 0  | 0  | 0  | 0  | 0   | 0   | 1   |     |
| 20 | OLIVER, Charles  | 7     | 13  | 5     | 10  | 2        | 2   | 4  | 21 | 1  | 2  | 0   | 0   | 30  |     |
| 22 | LONG, Alex       | 0     | 5   | 0     | 2   | 2        | 3   | 5  | 4  | 5  | 0  | 3   | 0   | 21  |     |
|    | Team             |       |     |       |     |          | 3   | 0  | 3  |    |    |     |     |     |     |
|    | Totals           | 19    | 56  | 11    | 28  | 20       | 23  | 35 | 35 | 69 | 12 | 3   | 7   | 200 |     |

FG % 1st Half: 9-28 32.1% 2nd Half: 10-28 35.7% Game: 19-56 33.9%  
 3FG % 1st Half: 5-13 38.5% 2nd Half: 6-15 40.0% Game: 11-30 36.7%  
 FT % 1st Half: 11-11 100.0% 2nd Half: 9-12 75.0% Game: 20-23 87.0%

**South Carolina 84 • 0-1**

| #  | Player               | Total |     | 3-Ptr |     | Rebounds |     | PF | TP | A  | TO | Blk | Stl | Min |     |     |     |
|----|----------------------|-------|-----|-------|-----|----------|-----|----|----|----|----|-----|-----|-----|-----|-----|-----|
|    |                      | FG    | FGA | FG    | FGA | FT       | FTA |    |    |    |    |     |     |     | Off | Def | Tot |
| 14 | CHATKEVICIUS, L.     | 5     | 8   | 0     | 1   | 3        | 3   | 1  | 4  | 2  | 13 | 1   | 0   | 1   | 21  |     |     |
| 24 | CARRERA, Michael     | 1     | 8   | 1     | 4   | 1        | 2   | 1  | 5  | 6  | 1  | 4   | 1   | 2   | 1   | 26  |     |
| 25 | KACINAS, Mindaugas   | 2     | 7   | 1     | 3   | 3        | 4   | 3  | 4  | 2  | 8  | 2   | 1   | 0   | 28  |     |     |
| 00 | THORNWELL, Sindarius | 3     | 7   | 1     | 3   | 7        | 9   | 0  | 4  | 2  | 14 | 2   | 3   | 0   | 31  |     |     |
| 15 | DOZIER, PJ           | 3     | 9   | 1     | 2   | 0        | 1   | 3  | 4  | 7  | 3  | 3   | 0   | 21  |     |     |     |
| 01 | STROMAN, Marcus      | 1     | 1   | 1     | 1   | 2        | 3   | 0  | 5  | 2  | 2  | 0   | 0   | 17  |     |     |     |
| 05 | BLANTON, TeMarcus    | 0     | 0   | 0     | 0   | 0        | 0   | 1  | 0  | 1  | 0  | 0   | 0   | 1   |     |     |     |
| 10 | NOTICE, Duane        | 4     | 11  | 3     | 6   | 3        | 1   | 2  | 3  | 14 | 3  | 0   | 0   | 20  |     |     |     |
| 20 | MCKIE, Justin        | 1     | 2   | 1     | 2   | 2        | 0   | 1  | 0  | 5  | 0  | 0   | 0   | 3   |     |     |     |
| 23 | COBB, Eric           | 1     | 1   | 0     | 0   | 1        | 1   | 2  | 2  | 0  | 1  | 2   | 0   | 1   |     |     |     |
| 30 | SILVA, Chris         | 2     | 5   | 0     | 0   | 8        | 5   | 4  | 9  | 3  | 12 | 0   | 3   | 2   | 8   |     |     |
|    | Team                 |       |     |       |     |          | 4   | 3  | 7  |    |    |     |     |     |     |     |     |
|    | Totals               | 23    | 59  | 9     | 22  | 29       | 42  | 19 | 27 | 46 | 19 | 84  | 15  | 13  | 4   | 9   | 200 |

FG % 1st Half: 10-29 34.5% 2nd Half: 13-30 43.3% Game: 23-59 39.0%  
 3FG % 1st Half: 4-11 36.4% 2nd Half: 5-11 45.5% Game: 9-22 40.9%  
 FT % 1st Half: 16-20 80.0% 2nd Half: 13-22 59.1% Game: 29-42 69.0%

Officials: Olandis Poole, Joe Lindsay, Bart Lennox  
 Technical fouls: Norfolk State-None, South Carolina-None.  
 Attendance: 10623

| Score by periods | 1st | 2nd | Total | Points | In | Off | 2nd | Fast | Bench |
|------------------|-----|-----|-------|--------|----|-----|-----|------|-------|
|                  |     |     |       |        |    |     |     |      |       |
| Norfolk State    | 34  | 35  | 69    | 69     | 14 | 13  | 4   | 4    | 36    |
| South Carolina   | 40  | 44  | 84    | 84     | 24 | 19  | 21  | 10   | 38    |

Score tied - 0 times.  
 Lead changed - 0 times.  
 Largest lead - NSUM 2

**GAME 3 - CAROLINA 76, DEPAUL 61**  
**NOV. 20, 2015/ST. THOMAS, USVI**

**ST THOMAS, USVI** - Behind a career high 23 points from senior forward Mindaugas Kacinas, the South Carolina men's basketball team (3-0) posted a 76-61 victory over DePaul (1-2) in the opening round of the U.S. Virgin Islands Paradise Jam in St. Thomas on Friday night. Kacinas posted his first-career 20-point outing, behind a 10-of-15 effort from the free throw line and a 6-of-13 mark from the floor. The Gamecocks played solid defensively against the Blue Demons, holding DePaul to 36.5 percent from the floor, including 21.4 percent from 3-point range.

South Carolina jumped out to a 9-3 lead on a lay-in from junior guard Sindarius Thornwell and pushed the advantage to 16-9 on a two-handed dunk from classmate Duane Notice. Both teams struggled from the free throw line early, but DePaul clawed back and tied the contest at 16 on a made 3-point bucket and a pair of jumpers in the lane from Rashaun Stimmage.

Kacinas carried the Gamecocks to halftime, scoring seven of the final 17 points, including five from the free throw line. Thornwell added four points during the final stretch and Notice beat the buzzer with a 3 from the corner to give Carolina a nine-point lead at the break, 37-28.

An off-balance tip-in and make from the foul line for Kacinas with 14:32 remaining in the contest saw the Gamecock lead grow to 15 at 49-37. The Blue Demons continued to chip away at the Carolina advantage, however, and pulled to within five on a pair of free throws from Myke Henry at the eight-minute mark.

Thornwell connected on a pair of makes from the line and senior forward Laimonas Chatkevicius and freshman guard PJ Dozier connected on consecutive lay-ups to push the Gamecock lead back to 14 with 6:22 remaining. The Blue Demons would not get closer than 13 the rest of the way, and the Gamecocks secured the 76-61 win.

**GAME 4 - CAROLINA 94, HOFSTRA 84**  
**NOV. 22, 2015/ST. THOMAS, USVI**

**ST THOMAS, USVI** - The South Carolina men's basketball team found itself in a shootout Sunday night, taking on a veteran Hofstra team in the semifinal of the Paradise Jam. The Pride came in fresh off an upset of Florida State and gave the Gamecocks all they could handle, but a season-best performance from the Garnet and Black offense would be too much to account for in a 94-84 win. Carolina (4-0) would see all five of its starters score 12 points or more, and the interior offense was a strong point all night long.

Despite the 10:30 p.m. local time tip, the offenses would be wide-awake early on. The Gamecocks enjoyed a 6-of-10 start overall from the field, but the Pride (3-1) countered with four 3s in the first five minutes to take a 14-13 lead into the first media timeout. A 13-2 run for Carolina in the ensuing four minutes of action would open the game up to 26-16. Facing a size disadvantage, Hofstra would settle for 3s but would not be able to maintain its hot start. A four-minute scoring drought starting from the 14:27 mark would help dig the early hole.

Hofstra would not go quietly, rediscovering its range to hang in down the stretch in the first half. Guard Juan'ya Green connected on five of his first six 3-point attempts and accounted for 19 of the team's first 32 points through the first 15 minutes of action. His fifth 3 brought the Gamecock lead down to six, 38-32. The lead would get all the way down to two, 41-39, but the Gamecocks scored the final five points of the half to take the 46-39 advantage into the break.

Mindaugas Kacinas would stay keyed in offensively, scoring 14 points in the first half to lead Carolina. Green would finish with 22 points for Hofstra. The Pride bombed in 18 3-point attempts in the first 20 minutes, hitting on eight. That long-distance commitment would hurt them inside, as the Gamecocks enjoyed a plus-10 rebounding margin and a 20-6 advantage in points in the paint.

During the halftime break, the lights in the UVI Sports & Fitness Center would malfunction due to a power surge, but the referees determined enough light was on the court to resume the game. Neither team would seem to mind, connecting on three shots apiece in the first three minutes of action. A pair of 3s from Ameen Tankley would keep the first-half narrative alive for Hofstra, who attempted just five two-point field goals in the first eight minutes of the second half.

Hofstra would hit its sixth 3 of the first nine minutes of action to take just its second lead of the game at 65-64. The Pride would start 6-of-9, but a Duane Notice 3 would give Carolina the lead back. Despite the shower of 3s, Carolina weathered the storm with an efficient offense that saw contributions from all over the lineup. PJ Dozier would have his best game yet as a Gamecock, scoring seven of his season-best 12 points in the second half, including a perfect 3-3 from the field in the half. The freshman added nine rebounds as well.

A 3 from Brian Bernardi cut Carolina's lead to 74-72 with seven minutes to play, but a 3 from Dozier and back-to-back scoring possessions from Chris Silva would help the Gamecocks extend back out to an 83-72 lead. It would ultimately be a 12-0 run for Carolina, as Hofstra would go 4-22 without a point to see its upset attempt wilt down the stretch. The Pride would kick up the pressure in the final two minutes of regulation, but a pair of dunks from Michael Carrera out of press-breaks would keep the game well out of reach.

**GAME 5 - CAROLINA 83, TULSA 75**  
**NOV. 23, 2015/ST. THOMAS, USVI**

**ST THOMAS, USVI** - The South Carolina men's basketball team will be coming home with a new addition to the trophy case Tuesday, after winning the 2015 Paradise Jam in convincing fashion Monday with a 83-75 win over Tulsa (4-1). Five Gamecocks would reach double figures, and a fast start would play a big role in moving the team's record now to 5-0. Sindarius Thornwell was named the tournament's MVP, and Mindaugas Kacinas would join him as an All-Tournament honoree.

The offense showed no hangover from a semifinal game the night before that featured 178 combined points. The Gamecocks started the game out on a 12-2 run in the first three minutes of play, punctuated by a 3 from Sindarius Thornwell. Tulsa cut the lead to 12-8, but Carolina went off again with another 17-4 run from there to go up 29-12 through the first 12 minutes of the game. The fast start was thanks in part to an 11-of-16 start from the field for Carolina, including all four 3-point attempts.

A veteran Tulsa team would not panic, though, and were able to chip away and got the deficit back down to single digits by the half-time break, 38-29. The Gamecock defense forced eight turnovers in the period and held the Golden Hurricanes to 31 percent from the field (9-of-29). Mindaugas Kacinas and Michael Carrera each had six points and five rebounds, Laimonas Chatkevicius led the team with nine points.

The Gamecocks hit their first four shots coming out of the half-time break and extended the lead back up to 14, 48-34, just three minutes into the half. Tulsa came back strong with a 14-4 run in less than four minutes to set a more tense tone that would carry through the remainder of the game. Tulsa's Shaquille Harrison was the comeback catalyst, scoring 15 of his team-high 20 points in the second half, and the Hurricanes would keep hanging around down the final ten minutes of action. Carolina was able to push the lead back up to ten on three different occasions, but could never pull away like it had in the first half.

After a pair of free throws from Chatkevicius pushed the lead up to 76-66 with three minutes to go, Tulsa would make its final push. James Woodard converted a three-point play with 2:30 to go to make it 76-69, then hit a pair of free throws with 34 seconds to bring it to five, 80-75. That would ultimately be the Hurricane's final points, as the Gamecocks made 3-of-4 free throws after Tulsa fouls to stop the clock, leading to the 83-75 final.

**GAME 3**



**DePaul 61 • 1-2**

| #  | Player             | Total |       | 3-Ptr     |       | Rebounds |       | PF    | TP    | A  | TO | Bk | Stl | Min |
|----|--------------------|-------|-------|-----------|-------|----------|-------|-------|-------|----|----|----|-----|-----|
|    |                    | FG    | FGA   | FG        | FGA   | FT       | FTA   |       |       |    |    |    |     |     |
| 03 | STIMAGE, Rashaun   | 2     | 4     | 0         | 0     | 0        | 1     | 4     | 4     | 0  | 0  | 1  | 0   | 15  |
| 04 | HENRY, Myke        | 2     | 6     | 0         | 1     | 2        | 3     | 2     | 4     | 6  | 0  | 4  | 1   | 20  |
| 02 | HAMILTON IV, Tommy | 1     | 6     | 0         | 2     | 1        | 5     | 6     | 0     | 3  | 0  | 2  | 0   | 23  |
| 05 | GARRETT, Billy     | 2     | 6     | 0         | 2     | 7        | 0     | 2     | 3     | 11 | 4  | 2  | 0   | 29  |
| 11 | CAIN, Eli          | 2     | 10    | 0         | 1     | 2        | 3     | 3     | 6     | 2  | 5  | 1  | 0   | 17  |
| 00 | CURRINGTON, RJ     | 1     | 1     | 0         | 0     | 0        | 0     | 0     | 2     | 2  | 0  | 0  | 0   | 3   |
| 01 | WOOD, Darrick      | 5     | 11    | 1         | 4     | 3        | 4     | 2     | 2     | 4  | 14 | 0  | 1   | 25  |
| 10 | MOLIARI, David     | 0     | 0     | 0         | 0     | 0        | 0     | 0     | 0     | 0  | 0  | 0  | 0   | 1   |
| 12 | PHILLIPS, Develle  | 0     | 0     | 0         | 0     | 0        | 0     | 0     | 0     | 0  | 0  | 0  | 0   | 2   |
| 13 | DOLINS, Cory       | 0     | 0     | 0         | 0     | 0        | 0     | 0     | 0     | 0  | 0  | 0  | 0   | 1   |
| 15 | SIMPSON, Aaron     | 2     | 6     | 2         | 4     | 0        | 1     | 2     | 3     | 1  | 6  | 4  | 2   | 0   |
| 23 | GAZI, Erten        | 1     | 1     | 0         | 0     | 2        | 2     | 1     | 1     | 1  | 4  | 0  | 2   | 9   |
| 25 | BARRY, Umar        | 0     | 0     | 0         | 0     | 0        | 0     | 0     | 0     | 0  | 0  | 0  | 0   | 2   |
| 30 | RYCKBOSCH, Peter   | 1     | 1     | 0         | 0     | 3        | 2     | 4     | 2     | 5  | 0  | 1  | 0   | 9   |
| 33 | HANEL, Joe         | 0     | 0     | 0         | 0     | 1        | 2     | 0     | 4     | 1  | 0  | 0  | 0   | 0   |
|    | Team               |       |       |           |       |          |       |       |       |    |    |    |     |     |
|    | Totals             | 19    | 52    | 3         | 14    | 20       | 31    | 10    | 23    | 37 | 61 | 9  | 15  | 2   |
|    | FG % 1st Half:     | 9-23  | 39.1% | 2nd Half: | 10-29 | 34.5%    | Game: | 19-52 | 36.5% |    |    |    |     |     |
|    | 3FG % 1st Half:    | 2-9   | 22.2% | 2nd Half: | 1-5   | 20.0%    | Game: | 3-14  | 21.4% |    |    |    |     |     |
|    | FT % 1st Half:     | 8-12  | 66.7% | 2nd Half: | 12-19 | 63.2%    | Game: | 20-31 | 64.5% |    |    |    |     |     |

**South Carolina 76 • 3-0**

| #  | Player               | Total |       | 3-Ptr     |       | Rebounds |       | PF    | TP    | A  | TO | Bk | Stl | Min |
|----|----------------------|-------|-------|-----------|-------|----------|-------|-------|-------|----|----|----|-----|-----|
|    |                      | FG    | FGA   | FG        | FGA   | FT       | FTA   |       |       |    |    |    |     |     |
| 14 | CHATKEVICIUS, L.     | 3     | 11    | 1         | 1     | 2        | 3     | 2     | 5     | 3  | 7  | 0  | 1   | 1   |
| 24 | CARRERA, Michael     | 2     | 3     | 1         | 1     | 2        | 2     | 5     | 7     | 3  | 7  | 4  | 1   | 0   |
| 25 | KACINAS, Mindaugas   | 6     | 13    | 1         | 5     | 15       | 4     | 1     | 5     | 2  | 23 | 1  | 2   | 30  |
| 00 | THORNWELL, Sindarius | 4     | 10    | 0         | 1     | 2        | 3     | 7     | 10    | 3  | 10 | 3  | 3   | 31  |
| 15 | DOZIER, PJ           | 3     | 6     | 0         | 0     | 1        | 2     | 2     | 7     | 0  | 2  | 0  | 2   | 14  |
| 01 | STROMAN, Marcus      | 2     | 6     | 1         | 3     | 2        | 7     | 0     | 1     | 0  | 1  | 0  | 1   | 18  |
| 02 | DOBY, Raymond        | 0     | 0     | 0         | 0     | 0        | 0     | 0     | 3     | 0  | 0  | 0  | 0   | 1   |
| 04 | GREGORY, Jamall      | 0     | 0     | 0         | 0     | 0        | 0     | 0     | 0     | 0  | 0  | 0  | 0   | 1   |
| 10 | NOTICE, Duane        | 3     | 8     | 2         | 3     | 1        | 2     | 2     | 11    | 3  | 1  | 0  | 1   | 23  |
| 20 | MCKIE, Justin        | 0     | 0     | 0         | 0     | 1        | 1     | 0     | 0     | 0  | 0  | 0  | 0   | 8   |
| 23 | COBB, Eric           | 0     | 0     | 0         | 0     | 0        | 3     | 3     | 0     | 0  | 0  | 0  | 0   | 10  |
| 30 | SILVA, Chris         | 1     | 3     | 0         | 0     | 2        | 2     | 4     | 4     | 0  | 1  | 1  | 0   | 8   |
|    | Team                 |       |       |           |       |          |       |       |       |    |    |    |     |     |
|    | Totals               | 24    | 60    | 5         | 13    | 24       | 16    | 27    | 43    | 27 | 76 | 11 | 12  | 5   |
|    | FG % 1st Half:       | 12-28 | 42.9% | 2nd Half: | 12-32 | 37.5%    | Game: | 24-60 | 40.0% |    |    |    |     |     |
|    | 3FG % 1st Half:      | 3-7   | 42.9% | 2nd Half: | 2-6   | 33.3%    | Game: | 5-13  | 38.5% |    |    |    |     |     |
|    | FT % 1st Half:       | 5-11  | 45.5% | 2nd Half: | 13-17 | 76.5%    | Game: | 23-28 | 82.1% |    |    |    |     |     |

Officials: Les Jones, Nathan Farrell, Justin Porterfield  
 Technical fouls: DePaul-None. South Carolina-None.  
 Attendance: 2002  
 2015 Paradise Jam Men's Basketball, Presented by Basketball Travelers

| Score by periods | 1st | 2nd | Total |
|------------------|-----|-----|-------|
| DePaul           | 28  | 33  | 61    |
| South Carolina   | 37  | 39  | 76    |

|        | In | Off | 2nd | Fast |
|--------|----|-----|-----|------|
| Points | 22 | 12  | 11  | 6    |
| Reb    | 12 | 11  | 6   | 12   |
| SC     | 32 | 11  | 19  | 9    |

Score tied - 2 times.  
 Largest lead - DPU None, SC by 16 at 01:11.  
 DPU led for 00:00. SC led for 38:50. Game was tied for 01:10.

**GAME 4**



**Hofstra 84 • 3-1**

| #  | Player             | Total |       | 3-Ptr     |       | Rebounds |       | PF    | TP    | A  | TO | Bk | Stl | Min |
|----|--------------------|-------|-------|-----------|-------|----------|-------|-------|-------|----|----|----|-----|-----|
|    |                    | FG    | FGA   | FG        | FGA   | FT       | FTA   |       |       |    |    |    |     |     |
| 02 | TANKLEY, Ameen     | 7     | 13    | 4         | 7     | 0        | 3     | 3     | 18    | 3  | 1  | 1  | 0   | 32  |
| 11 | GUSTYS, Rokas      | 0     | 1     | 0         | 0     | 2        | 4     | 3     | 2     | 0  | 0  | 0  | 0   | 25  |
| 12 | KOON, Denton       | 3     | 7     | 1         | 2     | 0        | 1     | 2     | 3     | 4  | 7  | 4  | 1   | 0   |
| 01 | GREEN, Juan'ya     | 7     | 15    | 6         | 13    | 8        | 10    | 0     | 2     | 2  | 3  | 28 | 7   | 5   |
| 04 | BERNARDI, Brian    | 5     | 7     | 4         | 6     | 0        | 2     | 2     | 0     | 14 | 1  | 2  | 0   | 35  |
| 00 | NICHOLS, Malik     | 1     | 5     | 1         | 3     | 0        | 1     | 5     | 3     | 0  | 2  | 0  | 1   | 22  |
| 03 | WRIGHT-FOREMAN, J. | 2     | 3     | 1         | 0     | 0        | 2     | 1     | 4     | 0  | 1  | 0  | 0   | 9   |
| 04 | BUJE, Desure       | 3     | 4     | 1         | 1     | 0        | 0     | 0     | 2     | 8  | 1  | 3  | 0   | 13  |
| 44 | WALKER, Andre      | 0     | 0     | 0         | 0     | 0        | 0     | 0     | 0     | 0  | 0  | 0  | 0   | 2   |
|    | Team               |       |       |           |       |          |       |       |       |    |    |    |     |     |
|    | Totals             | 28    | 55    | 17        | 34    | 11       | 17    | 6     | 17    | 23 | 21 | 84 | 16  | 14  |
|    | FG % 1st Half:     | 13-30 | 43.3% | 2nd Half: | 15-25 | 60.0%    | Game: | 28-55 | 50.9% |    |    |    |     |     |
|    | 3FG % 1st Half:    | 8-18  | 44.4% | 2nd Half: | 9-16  | 56.3%    | Game: | 17-34 | 50.0% |    |    |    |     |     |
|    | FT % 1st Half:     | 5-10  | 50.0% | 2nd Half: | 6-7   | 85.7%    | Game: | 11-17 | 64.7% |    |    |    |     |     |

**South Carolina 94 • 4-0**

| #  | Player               | Total |       | 3-Ptr     |       | Rebounds |       | PF    | TP    | A  | TO | Bk | Stl | Min |
|----|----------------------|-------|-------|-----------|-------|----------|-------|-------|-------|----|----|----|-----|-----|
|    |                      | FG    | FGA   | FG        | FGA   | FT       | FTA   |       |       |    |    |    |     |     |
| 14 | CHATKEVICIUS, L.     | 8     | 14    | 0         | 0     | 1        | 3     | 2     | 5     | 1  | 17 | 1  | 0   | 3   |
| 24 | CARRERA, Michael     | 7     | 11    | 2         | 1     | 1        | 2     | 3     | 4     | 3  | 17 | 1  | 2   | 0   |
| 25 | KACINAS, Mindaugas   | 9     | 10    | 0         | 1     | 2        | 3     | 5     | 3     | 18 | 1  | 2  | 0   | 31  |
| 00 | THORNWELL, Sindarius | 4     | 8     | 0         | 2     | 6        | 8     | 1     | 8     | 9  | 14 | 6  | 0   | 33  |
| 15 | DOZIER, PJ           | 5     | 10    | 2         | 1     | 1        | 4     | 5     | 3     | 12 | 2  | 3  | 0   | 26  |
| 01 | STROMAN, Marcus      | 0     | 1     | 0         | 0     | 1        | 0     | 1     | 4     | 0  | 2  | 0  | 0   | 15  |
| 10 | NOTICE, Duane        | 2     | 7     | 1         | 2     | 2        | 1     | 0     | 1     | 0  | 7  | 3  | 0   | 25  |
| 23 | COBB, Eric           | 1     | 2     | 0         | 0     | 0        | 0     | 0     | 1     | 2  | 0  | 0  | 0   | 4   |
| 30 | SILVA, Chris         | 1     | 5     | 0         | 0     | 5        | 3     | 3     | 2     | 7  | 0  | 2  | 0   | 11  |
|    | Team                 |       |       |           |       |          |       |       |       |    |    |    |     |     |
|    | Totals               | 37    | 68    | 5         | 9     | 15       | 23    | 18    | 23    | 41 | 18 | 94 | 16  | 9   |
|    | FG % 1st Half:       | 18-38 | 47.4% | 2nd Half: | 19-30 | 63.3%    | Game: | 37-68 | 54.4% |    |    |    |     |     |
|    | 3FG % 1st Half:      | 2-5   | 40.0% | 2nd Half: | 3-4   | 75.0%    | Game: |       |       |    |    |    |     |     |

**GAME 6 - CAROLINA 92, LIPSCOMB 76**  
**NOV. 27, 2015/COLONIAL LIFE ARENA**

**COLUMBIA, S.C.** - South Carolina's men's basketball team would turn its record to 6-0 Friday afternoon in its return to the Colonial Life Arena, pulling away from Lipscomb (3-5) by a score of 92-76. The Gamecocks could seemingly not miss from inside, and received double-digit scoring efforts from six different players.

Lipscomb entered the day with one of the most 3-point-reliant offenses in the country, and it would lean on that strength throughout the first half, ultimately making six in the first half. South Carolina would do what it does best too -- get the ball inside and take advantage of a deep post rotation. The Gamecocks would score 34 points in the paint in the first half, with Mindaugas Kacinas (nine points) and Laimonas Chatkevicius (six points) converting 7-of-8 field goal attempts combined.

The game would be tied at 19-all through the first eight minutes of action, but the Gamecocks were able to get some breathing room behind a 7-0 run in just 36 seconds. A technical foul on the Bisons would be sandwiched by a missed shot and a turnover to enable the run. Carolina would enjoy a two-possession lead for the final 11 minutes of the half, ending on a 6-0 run to take its largest lead of the day before halftime, 51-40.

With the two offenses making 50 percent of their field goals in the half, it would be Carolina's defense that would provide the difference. Turnovers forced by the backcourt players would lead to easy baskets in transition; four different Gamecock guards recorded two steals apiece in the first half and Lipscomb would ultimately turn the ball over 15 times in the 20-minute period. Those turnovers would directly lead to 16 points, 12 coming out of the fast break.

The Bisons made their first four field goals out of the intermission, and after a three-point play from Eli Pepper the visitors would cut the deficit to 62-57. The Gamecocks would hit the gas pedal again to keep a comfortable pace, taking a 9-0 run in the following three minutes to take their biggest lead so far. Lipscomb missed nine straight shots during Carolina's run, and finished the game 9-of-36 from the field after 4-of-4 start.

A pass-first mentality continued to serve the Gamecocks in the second half, the team recorded assists on nine of the first ten field goals made after a first half where 14 of 23 field goals came with assists as well. Carolina's lead would grow as large as 20 with five minutes to go, with a barrage from all over the court offensively. Six different players would score in double figures for the Gamecocks on the afternoon, led again by Chatkevicius (with 17). Lipscomb went scoreless for the final three minutes of regulation and finished the half shooting 32.5 percent compared to Carolina's 53.8.

**GAME 7 - CAROLINA 76, WESTERN CAROLINA 53**  
**NOV. 30, 2015/COLONIAL LIFE ARENA**

**COLUMBIA, S.C.** - The South Carolina men's basketball team used a tough interior defense to locked down its most emphatic win of the 2015-16 season Monday night, beating Western Carolina (2-4) 76-53. Mindaugas Kacinas went for a double-double to help the Gamecocks move to 7-0 for the season despite a slow start, they are now one win off matching their best start in 12 years.

The Gamecocks committed six turnovers in just over a three-minute stretch to open the game, limiting them to just six points total through the first six minutes of the opening half. Three of Western Carolina's first four field goals made came from 3-point range, and the visitors took a 13-12 lead into the under-12 media timeout. Carolina would ultimately turn the ball over 14 times in the first half, but allowed WCU to score just six points off them.

Western Carolina would extend its lead out to five, 20-15, but the Gamecocks stole back some valuable momentum before the under-eight minute timeout thanks to a 3 from Michael Carrera and a lay-in from Eric Cobb to tie it back up at 20-all. In all, the Catamounts committed turnovers on four straight possessions after taking their five-point lead, letting the Gamecocks quickly tie the game back up.

That 5-0 spurt before the timeout would stretch way out to 19-0 over seven minutes, but it would be a slow build as the Gamecocks hit just 5-of-14 field goals in the run. Much of the damage would be done at the free throw line, where Carolina made seven. The Catamounts would miss seven straight field goal attempts and committed six turnovers before a 3 from Deriece Parks broke the ice. Carrera would be a bright spot offensively for Carolina, scoring all nine of his first-half points in this span.

The Gamecocks carried a 37-28 lead into halftime, holding Western Carolina to 29 percent from the floor. Most of the damage from the visitors would be from beyond the arc, as they would make six 3s. On two-point field goals alone, WCU made just 3-of-15 attempts in the first half.

In keeping with a blueprint that has worked throughout the first month of the season, a bruising interior defense coupled with an efficient offense through the paint would help South Carolina run away and hide from any threatening second-half runs by Western Carolina. The Gamecocks would commit just two turnovers through the first 15 minutes of the second half, while forcing seven from the opposition.

A big reason for the Gamecocks pulling away in the final 20 minutes would be their effectiveness in converting turnovers into points. Despite forcing 10 turnovers in the first half, Carolina scored just four points off the extra possessions. In the second half, 10 more turnovers from WCU would be used to score 14 points.

Offensively, seven different players would record a field goal in the second half. Kacinas paced the team with nine second-half points to finish with a game-high 20; the reigning SEC Player of the Week chipped in ten rebounds as well for his second double-double of the season. The team was able to work in all seven of its newcomers in the final five minutes, with Jamall Gregory recording his first points and John Ragin his first minutes as Gamecocks. The Catamounts would be held in check from inside the arc again in the second half, converting just 5-of-20 two-point attempts. Joining Kacinas in double figures for the night were Carrera (16) and Sindarius Thornwell (10).

**GAME 8 - CAROLINA 81, USF 63**  
**DEC 5, 2015/COLONIAL LIFE ARENA**

**COLUMBIA, S.C.** - The South Carolina men's basketball program matched its best start in 12 years thanks to a dominant first-half effort Saturday afternoon against South Florida (2-7). The Gamecocks won 81-63 behind a season-high 19 points from Michael Carrera, surviving a bumpy second half to move to 8-0 this season.

Despite matching up with perhaps their most physical opponent of the season to date, the Gamecocks went to their bread and butter early, slashing to the basket to take a 16-2 lead just five minutes into the game, forcing a timeout. Of those 16 points, 12 would come in the paint and six came off the fast break. South Carolina shot 78 percent to USF's 14, and had a 7-1 advantage in rebounds leading up to the USF timeout.

Carolina would not relent after the timeout, extending the run all the way out to 24-2 before USF broke a seven-minute scoring drought with a basket at the 12:03 mark of the first half. The Bulls made a switch to a 2-3 zone defense and would find more success at slowing down the drives, but would not find as easy of a solution on offense and didn't reach double digits until the 8:45 mark.

On the back of an 8-0 run to end the first half, the Gamecocks went into the break with their largest lead of the afternoon at 53-22. Carolina would see three different players reach double figures in scoring, led by 13 from Sindarius Thornwell. As a team, the Garnet and Black shot 61 percent from the field (20-33) and scored 19 points off 12 USF turnovers.

The lead would expand to 36, 61-25, but the Bulls would respond with a 17-2 run over the next four minutes thanks to a 1-of-7 field goal slump from Carolina. The key for USF would be rebounding, as it enjoyed a 20-7 margin on the boards that allowed it to out-score Carolina by 13 points through the first 12 minutes of the second half.

The first-half domination by the Gamecocks would be too much to recover from for USF, despite a complete turnaround of fortunes. The Bulls could get no closer than 13, with the Gamecocks leaning on nine second-half points from Carrera to hold down the fort. The defense held USF without a field goal for the final 4:09 of the game to secure the team's fourth straight win by 15 points or more.

**GAME 6**



Official Basketball Box Score - Game Totals - Final Statistics  
**Lipscomb vs South Carolina**  
 11/27/15 2 p.m. ET at Columbia, S.C. (Colonial Life Arena)

**Lipscomb 76 • 3-5**

| #      | Player            | Total |     | 3-Ptr |     | Rebounds |     | PF | TP | A  | TO | Bk | Stl | Min |     |
|--------|-------------------|-------|-----|-------|-----|----------|-----|----|----|----|----|----|-----|-----|-----|
|        |                   | FG    | FGA | FG    | FGA | Off      | Def |    |    |    |    |    |     |     |     |
| 22     | PEPPER, ELI       | 3     | 4   | 0     | 0   | 1        | 4   | 5  | 4  | 7  | 3  | 2  | 0   | 19  |     |
| 33     | WISHON, DAVID     | 1     | 1   | 0     | 0   | 0        | 0   | 0  | 4  | 2  | 0  | 1  | 1   | 24  |     |
| 02     | WILLIAMS, JOSH    | 8     | 14  | 5     | 7   | 0        | 3   | 0  | 3  | 21 | 0  | 4  | 0   | 22  |     |
| 04     | MORAN, NATHAN     | 4     | 11  | 2     | 8   | 2        | 2   | 0  | 3  | 12 | 8  | 4  | 0   | 26  |     |
| 12     | HAMPTON, JC       | 0     | 4   | 1     | 3   | 1        | 2   | 1  | 1  | 4  | 4  | 0  | 1   | 26  |     |
| 01     | MILLER, CAM       | 2     | 3   | 1     | 3   | 4        | 0   | 0  | 0  | 1  | 8  | 1  | 0   | 16  |     |
| 11     | DIVALL, ASA       | 0     | 1   | 0     | 0   | 0        | 0   | 0  | 0  | 0  | 1  | 0  | 0   | 20  |     |
| 14     | MATHEWS, GARRISON | 3     | 11  | 3     | 7   | 0        | 0   | 1  | 1  | 9  | 1  | 0  | 0   | 25  |     |
| 21     | SMITH, CHARLES    | 0     | 2   | 0     | 0   | 0        | 0   | 0  | 0  | 0  | 0  | 0  | 0   | 2   |     |
| 32     | KORN, AARON       | 2     | 5   | 0     | 2   | 1        | 4   | 5  | 2  | 4  | 0  | 0  | 0   | 15  |     |
| 23     | WISHON, BRETT     | 3     | 8   | 2     | 6   | 2        | 2   | 1  | 4  | 5  | 1  | 0  | 0   | 25  |     |
| 55     | BRAMMEIER, GEORGE | 1     | 2   | 0     | 0   | 0        | 0   | 1  | 1  | 5  | 2  | 1  | 0   | 7   |     |
| Team   |                   | 3     |     | 1     |     | 4        |     |    |    |    |    |    |     |     |     |
| Totals |                   | 27    | 68  | 13    | 35  | 9        | 14  | 10 | 19 | 24 | 76 | 18 | 8   | 3   | 200 |

FG % 1st Half: 14-28 50.0% 2nd Half: 13-40 32.5% Game: 27-68 39.7% Deadball Rebounds 4.2  
 3FG % 1st Half: 6-11 54.5% 2nd Half: 7-24 29.2% Game: 13-35 37.1%  
 FT % 1st Half: 6-9 66.7% 2nd Half: 3-5 60.0% Game: 9-14 64.3%

**South Carolina 92 • 6-0**

| #      | Player               | Total |     | 3-Ptr |     | Rebounds |     | PF | TP | A  | TO | Bk | Stl | Min |     |
|--------|----------------------|-------|-----|-------|-----|----------|-----|----|----|----|----|----|-----|-----|-----|
|        |                      | FG    | FGA | FG    | FGA | Off      | Def |    |    |    |    |    |     |     |     |
| 14     | CHATKEVICIUS, L.     | 7     | 13  | 0     | 0   | 3        | 2   | 3  | 3  | 17 | 1  | 2  | 1   | 24  |     |
| 24     | CARRERA, Michael     | 4     | 6   | 2     | 3   | 1        | 3   | 4  | 13 | 1  | 3  | 1  | 3   | 21  |     |
| 25     | KACINAS, Mindaugas   | 7     | 10  | 0     | 1   | 1        | 2   | 4  | 6  | 2  | 15 | 0  | 1   | 30  |     |
| 00     | THORNWELL, Sindarius | 4     | 7   | 0     | 0   | 2        | 4   | 5  | 2  | 6  | 4  | 0  | 0   | 20  |     |
| 05     | DOZIER, PJ           | 5     | 11  | 1     | 3   | 2        | 4   | 6  | 2  | 11 | 5  | 4  | 1   | 23  |     |
| 02     | DOBY, Raymond        | 0     | 1   | 0     | 0   | 0        | 1   | 1  | 0  | 0  | 0  | 0  | 0   | 2   |     |
| 04     | GREGORY, Jamall      | 0     | 0   | 0     | 0   | 0        | 0   | 0  | 0  | 0  | 0  | 0  | 0   | 2   |     |
| 05     | BLANTON, TeMarcus    | 0     | 0   | 0     | 0   | 0        | 0   | 1  | 0  | 1  | 0  | 0  | 0   | 5   |     |
| 10     | NOTICE, Duane        | 2     | 6   | 2     | 3   | 5        | 2   | 16 | 5  | 0  | 1  | 3  | 24  |     |     |
| 20     | MCKIE, Justin        | 3     | 6   | 0     | 0   | 0        | 1   | 2  | 6  | 5  | 0  | 0  | 0   | 19  |     |
| 23     | COBB, Eric           | 0     | 0   | 0     | 0   | 0        | 1   | 1  | 0  | 0  | 0  | 0  | 0   | 2   |     |
| 30     | SILVA, Chris         | 3     | 4   | 0     | 0   | 6        | 2   | 5  | 7  | 12 | 1  | 2  | 2   | 18  |     |
| Team   |                      | 2     |     | 4     |     |          |     |    |    |    |    |    |     |     |     |
| Totals |                      | 34    | 66  | 15    | 29  | 13       | 31  | 43 | 19 | 92 | 24 | 17 | 7   | 12  | 200 |

FG % 1st Half: 20-40 50.0% 2nd Half: 14-26 53.8% Game: 34-66 51.5% Deadball Rebounds 7.1  
 3FG % 1st Half: 3-12 25.0% 2nd Half: 2-7 28.6% Game: 5-19 26.3%  
 FT % 1st Half: 8-13 61.5% 2nd Half: 11-14 78.6% Game: 19-27 70.4%

Officials: Lee Cassell, Tony Henderson, Glenn Tullit  
 Technical fouls: Lipscomb-WILLIAMS, JOSH. South Carolina-None.  
 Attendance: 8793

**Score by periods**

|                | 1st | 2nd | Total |
|----------------|-----|-----|-------|
| Lipscomb       | 40  | 36  | 76    |
| South Carolina | 51  | 41  | 92    |

|        | In    | Off | 2nd    | Fast  | Bench |
|--------|-------|-----|--------|-------|-------|
| Points | Paint | T/O | Chance | Break |       |
| LIP    | 28    | 13  | 9      | 9     | 33    |
| SC     | 54    | 18  | 9      | 10    | 34    |

Last FG - LIP 2nd-02:57, SC 2nd-02:05.  
 Largest lead - LIP by 3 at 1:15:53, SC by 28 on 2nd-05:09.  
 LIP led for 04:10, SC led for 34:22. Game was tied for 01:28.

Score tied - 2 times.  
 Lead changed - 10 times.

**GAME 7**



Official Basketball Box Score - Game Totals - Final Statistics  
**Western Carolina vs South Carolina**  
 11/30/15 7 p.m. ET at Columbia, S.C. (Colonial Life Arena)

**Western Carolina 53 • 2-4**

| #      | Player               | Total |     | 3-Ptr |     | Rebounds |     | PF | TP | A  | TO | Bk | Stl | Min |     |
|--------|----------------------|-------|-----|-------|-----|----------|-----|----|----|----|----|----|-----|-----|-----|
|        |                      | FG    | FGA | FG    | FGA | Off      | Def |    |    |    |    |    |     |     |     |
| 04     | Torrion Brummitt     | 3     | 10  | 1     | 2   | 0        | 0   | 1  | 5  | 6  | 4  | 7  | 0   | 28  |     |
| 23     | Nustin Browning      | 1     | 2   | 1     | 0   | 0        | 1   | 3  | 4  | 4  | 5  | 0  | 1   | 29  |     |
| 02     | Mike Brown           | 9     | 21  | 2     | 5   | 4        | 4   | 3  | 4  | 7  | 2  | 10 | 4   | 29  |     |
| 03     | Rhett Harrison       | 5     | 13  | 4     | 10  | 0        | 3   | 3  | 1  | 14 | 2  | 4  | 0   | 30  |     |
| 11     | Habboubacter Mutombo | 0     | 2   | 0     | 0   | 0        | 0   | 0  | 1  | 0  | 2  | 0  | 0   | 15  |     |
| 01     | Elijah Dughey        | 2     | 8   | 1     | 5   | 0        | 0   | 1  | 3  | 4  | 5  | 4  | 2   | 11  |     |
| 05     | Devlin Peterson      | 0     | 0   | 0     | 0   | 0        | 0   | 1  | 1  | 0  | 1  | 0  | 0   | 11  |     |
| 12     | Marc Gosselin        | 1     | 3   | 0     | 1   | 0        | 2   | 3  | 0  | 2  | 1  | 0  | 0   | 18  |     |
| 13     | Deriece Parks        | 2     | 7   | 1     | 5   | 0        | 0   | 1  | 5  | 1  | 1  | 0  | 2   | 14  |     |
| 22     | Jesse Deloach        | 0     | 2   | 0     | 0   | 0        | 1   | 1  | 0  | 0  | 0  | 0  | 0   | 5   |     |
| 24     | Ashley Williams      | 2     | 4   | 1     | 2   | 0        | 0   | 5  | 0  | 0  | 0  | 0  | 0   | 5   |     |
| Team   |                      | 2     |     | 3     |     |          |     |    |    |    |    |    |     |     |     |
| Totals |                      | 19    | 67  | 11    | 32  | 4        | 4   | 12 | 24 | 36 | 17 | 53 | 13  | 20  | 200 |

FG % 1st Half: 6-16 37.5% 2nd Half: 10-36 27.8% Game: 19-67 28.4% Deadball Rebounds 1  
 3FG % 1st Half: 6-16 37.5% 2nd Half: 5-16 31.3% Game: 11-32 34.4%  
 FT % 1st Half: 4-4 100.0% 2nd Half: 0-0 0.0% Game: 4-4 100.0%

**South Carolina 76 • 7-0**

| #    | Player               | Total |     | 3-Ptr |     | Rebounds |     | PF | TP | A  | TO | Bk | Stl | Min |
|------|----------------------|-------|-----|-------|-----|----------|-----|----|----|----|----|----|-----|-----|
|      |                      | FG    | FGA | FG    | FGA | Off      | Def |    |    |    |    |    |     |     |
| 14   | CHATKEVICIUS, L.     | 3     | 7   | 0     | 0   | 0        | 1   | 4  | 5  | 2  | 6  | 1  | 2   | 21  |
| 4    | CARRERA, Michael     | 4     | 7   | 3     | 5   | 0        | 2   | 2  | 1  | 16 | 2  | 2  | 2   | 26  |
| 25   | KACINAS, Mindaugas   | 6     | 11  | 2     | 2   | 2        | 6   | 11 | 1  | 20 | 0  | 0  | 1   | 26  |
| 00   | THORNWELL, Sindarius | 3     | 12  | 2     | 6   | 0        | 2   | 6  | 8  | 10 | 3  | 3  | 0   | 25  |
| 15   | DOZIER, PJ           | 0     | 3   | 0     | 1   | 0        | 0   | 1  | 2  | 3  | 0  | 2  | 0   | 12  |
| 01   | STROMAN, Marcus      | 0     | 2   | 0     | 0   | 1        | 2   | 0  | 3  | 0  | 1  | 3  | 1   | 4   |
| 02   | DOBY, Raymond        | 0     | 0   | 0     | 0   | 0        | 0   | 0  | 0  | 0  | 0  | 0  | 0   | 4   |
| 04   | GREGORY, Jamall      | 1     | 2   | 0     | 0   | 0        | 1   | 2  | 0  | 2  | 2  | 0  | 0   | 7   |
| 05   | BLANTON, TeMarcus    | 0     | 2   | 0     | 0   | 0        | 0   | 0  | 0  | 1  | 0  | 1  | 0   | 7   |
| 10   | NOTICE, Duane        | 3     | 6   | 1     | 4   | 0        | 0   | 2  | 7  | 0  | 2  | 0  | 0   | 12  |
| 20   | MCKIE, Justin        | 0     | 3   | 0     | 1   | 0        | 0   | 1  | 1  | 4  | 0  | 0  | 0   | 10  |
| 21   | RAGIN, John          | 0     | 1   | 0     | 0   | 0        | 1   | 0  | 0  | 0  | 0  | 0  | 0   | 2   |
| 23   | COBB, Eric           | 2     | 4   | 0     | 0   | 0        | 1   | 0  | 1  | 0  | 4  | 0  | 1   | 10  |
| 30   | SILVA, Chris         | 2     | 3   | 0     | 0   | 5        | 0   | 4  | 7  | 11 | 2  | 9  | 0   | 15  |
| 31   | HOLLMAN, Jarrell     | 0     | 0   | 0     | 0   | 0        | 0   | 0  | 0  | 0  | 0  | 1  | 0   | 2   |
| Team |                      | 2     |     | 4     |     |          |     |    |    |    |    |    |     |     |

**GAME 9 - CAROLINA 79, DREXEL 54**  
DEC. 15, 2015/COLONIAL LIFE ARENA

**COLUMBIA, S.C.** - The South Carolina men's basketball team is 9-0 for the first time in 44 years, after a big second half carried it to a 79-54 win over Drexel (1-7) Tuesday night. Freshman PJ Dozier led the team with 16 points, and the team poured in 47 second-half points to put away a game that was tight throughout the first half.

The Gamecocks' 6-2 lead to start the game was soon slowed by fouls and turnovers, most notably two offensive fouls on Laimonas Chatkevicius in just three minutes of action. The Dragons took over a 9-6 lead after four minutes of action after using a 7-0 run in a span of just under two minutes and would carry the lead for the most of the next 10 minutes of play. The lead was helped in large part by a 3-of-3 start from 3-point range and a 50 percent field goal percentage in the first nine minutes of play.

Chris Silva helped keep the fans at Colonial Life Arena excited, first with a big block to deny a fast-break dunk, then later with a dunk of his own to cut the deficit to 17-15. Drexel would build its largest lead at 21-15, but Carolina earned the lead back down the stretch thanks to a lockdown at both ends of the court.

Immediately after going down by six, the Gamecocks went on an 11-0 run in the next three minutes to flip the scoreboard with a 26-21 advantage. It was punctuated by a 3-pointer from Chatkevicius, forcing Drexel into a timeout with 5:18 to go. For those remaining five minutes, the two teams combined for just a 3-of-13 effort from the floor and the Gamecocks were able to hold on for a 32-28 lead at halftime.

After a 6-of-12 start from the field, Drexel converted just 3-of-14 (21 percent) the rest of the way but still hit four 3s to keep within striking distance. Most of Carolina's damage would be done at the line, the Gamecocks attempted just two fewer free throws than field goals in the first half, thanks in large part to 14 fouls called on the Dragons. PJ Dozier alone would convert 9-of-13 at the charity stripe to lead the team in scoring at 13.

The Gamecocks scored nine points in the final 5:18 of the 1st half, but needed just the first 63 seconds of the second half to score another nine and take control of the game. Extra passes on the team's first two possessions led to wide-open 3s from Mindaugas Kacinas and Sindarius Thornwell, and Dozier converted a three-point play on the very next possession to force a timeout.

Faced with its largest deficit of the game at 43-28, Drexel continued a cold streak that plagued it in the final 10 minutes of the first half. The visitors went without a made field goal for the first five minutes of the second half, missing on its first 10 attempts and also coming up empty on three free throw tries.

The Dragons would get on the board with a basket at the 14:40 mark, but foul trouble up and down the lineup kept them from putting out a consistent rotation on the floor. Despite facing a Drexel full-court press for most of the half, the Gamecocks seemed to be unfazed and passed their way to a number of easy transition baskets and soon found themselves ahead by 20, 61-41, with eight minutes still to play.

The lead would peak at 25 on the game's final basket, a TeMarcus Blanton 3-pointer. All told, the Gamecocks shot 67 percent in the second half and spread the wealth on offense. Seven different players would score five points or more, led by six apiece from Blanton, Chatkevicius and Thornwell.

**GAME 10 - CAROLINA 65, CLEMSON 59**  
DEC. 18, 2015/GREENVILLE, S.C.

**GREENVILLE, S.C.** - It was a game fitting of a historic rivalry, as the Gamecock men's basketball team held off Clemson (7-4) Friday night in their first true road game of the season, 65-59. The win helped Carolina improve to 10-0, its best start since 1933-34, but it would take all 40 minutes for it to be decided.

Early nerves would lead to a slow start for the rivals, a Clemson 6-0 run helped it take a 10-7 lead six minutes in, with the Gamecocks struggling from the field with a 3-of-11 start.

Carolina got its first two-possession lead on the back of a personal 5-0 run by Mindaugas Kacinas, helping plant the seed for what would become a momentum-changing stretch for the visitors. He broke a 14-all tie with a three-point play, then following with a layup on the next possession to make it a 19-14 game with nine minutes to play in the half after the Tigers had gone up 13-9 just three minutes earlier.

A pair of 3-pointers from Michael Carrera extended the total run out to 16-1, forced a Clemson timeout and got the Gamecock-laden crowd at Bon Secours Wellness Arena in an uproar. In total, the Gamecocks would stretch the run out to 24-1 behind eight-straight made field goals, which compounded the Tiger's drought of 12-straight misses.

The highlight of the run would undoubtedly be Sindarius Thornwell's three-point play off a dunk that shook loose the dust from the arena's rafters. The run would last over eight minutes in total and helped Carolina take a 41-25 lead at halftime.

Clemson would hit just 5-of-18 two-point field goals and were out-scored 18-6 in the paint for the half, and the Gamecocks also enjoyed a ten-rebound advantage through the first 20 minutes. Eric Cobb would play big minutes off the bench with Carrera and Chris Silva in foul trouble early; the freshman led the team with four rebounds in the half.

The Tigers came out with comeback on their mind in the second half, and used a 7-0 run to cut into single digits before a 3-pointer from Duane Notice put the score at 48-36 at the first media timeout. Notice's 3s would be key for helping Carolina overcome a Clemson zone that was successfully stagnating the offense for the majority of the second half.

Despite relying heavily on 3-pointers to try and cut into the deficit, it would actually be Clemson's post scorers that made the difference as it continued to claw back into the game. Through the first 14 minutes of the second half, Clemson hit 6-of-8 two-pointers compared to just 4-of-11 on 3s. Baskets on four-straight possessions would get the Tigers within four, 57-53, with six minutes still to play.

Kacinas would snap a three-minute scoring drought for Carolina on a high-low pass from Laimonas Chatkevicius into the heart of the Clemson 2-3 zone, sending the Gamecocks into the final media timeout with a 59-55 lead. That would score held tight for over four minutes, with Carolina still vexed by Clemson's zone, and the Tigers unable to score against the Gamecock's physical man-to-man.

Coming down to the final 90 seconds of regulation, it would be the free throw line that the rivalry game would be decided. Each side missed the front end of a 1-and-1 at the line, but a turnover off an errant pass forced Clemson to foul and put Carrera at line to try and add critical points to the tenuous lead.

The senior swished both attempts, bringing an end to 4:04 minutes without a point from either team and gave Carolina a 61-55 lead with 22 seconds to play. A forced-up 3 by the Tigers would be rebounded by PJ Dozier, who added two more free throws and iced away the game.

**GAME 11 - CAROLINA 75, ST. JOHN'S 61**  
DEC. 22, 2015/UNCASVILLE, CONN.

**UNCASVILLE, CT.** - The South Carolina Gamecock men's basketball team ran its season record to 11-0 Tuesday night, defeating St. John's 75-61. The game was played at Mohegan Sun Arena as part of the Naismith Memorial Basketball Hall of Fame Shootout. Led by a season-best performance from Duane Notice, the Gamecocks overcame an early deficit to earn their first win ever against the Red Storm (7-6).

St. John's would shoot its way out to an early lead, and held it for most of the first ten minutes of the game. The early advantage would grow to six, 13-7, before the Gamecocks clicked into tempo on offense. A 5-of-7 stretch from the 13:44 mark until 9:25 would turn that six-point deficit into Carolina's first lead of the day, 20-18. Duane Notice accounted for seven of the team's first 16 points and finished with 14 in the first half on a perfect 5-of-5 performance from the floor.

Carolina's defense would also find its feet for a key stretch, holding St. John's without a made basket for 6:28, allowing the Gamecocks to reel off a 15-1 run and take their biggest lead so far at 31-19. The Johnnies came off the mat for six-straight baskets following the cold spell and got into single digits before the buzzer at 40-34. Despite a 3-of-10 success rate from 3-point range, St. John's more than made up for it with an 11-of-16 clip from inside.

The hot streak to end the first half would not carry over for the Red Storm, as a pair of early turnovers pushed Carolina's lead back into the double digits and forced a timeout just a minute into the half. The lead would get no closer than eight points for the Gamecocks, who slowly would pull permanently into a double-digit lead for the final nine minutes of the game.

Michael Carrera would lead the way down the stretch, scoring eight points with seven rebounds in his 15 minutes of action in the second half. Laimonas Chatkevicius added seven second-half points to push him into double figures for the game, his first game with 10 or more points since Nov. 27 against Lipscomb. Behind 14 second-half turnovers forced and 20 points in the paint, South Carolina would push the lead up to 18 before settling on the final margin.

**GAME 9**



Official Basketball Box Score - Game Totals - Final Statistics  
**Drexel vs South Carolina**  
12/15/15 7 p.m. ET at Columbia, S.C. (Colonial Life Arena)

Drexel 54 • 1-7

| #      | Player             | Total |     | 3-Ptr |     | Rebounds |     | PF | TP | A  | O  | Blk | Stl | Min |     |     |
|--------|--------------------|-------|-----|-------|-----|----------|-----|----|----|----|----|-----|-----|-----|-----|-----|
|        |                    | FG    | FGA | FT    | FTA | Off      | Def |    |    |    |    |     |     |     | Tot |     |
| 24     | Williams, Rodney   | 4     | 0   | 0     | 0   | 0        | 0   | 0  | 0  | 0  | 0  | 0   | 0   | 3   |     |     |
| 32     | Abif, Kazembe      | 0     | 7   | 1     | 0   | 0        | 1   | 3  | 4  | 2  | 9  | 0   | 1   | 23  |     |     |
| 11     | Allen, Taveon      | 6     | 21  | 2     | 7   | 4        | 0   | 1  | 1  | 4  | 18 | 4   | 5   | 0   | 38  |     |
| 12     | Allen, Terrell     | 2     | 3   | 0     | 0   | 0        | 0   | 1  | 1  | 5  | 4  | 3   | 3   | 0   | 19  |     |
| 13     | London, Rashann    | 5     | 14  | 1     | 3   | 1        | 2   | 0  | 0  | 3  | 4  | 1   | 1   | 0   | 28  |     |
| 02     | Mojica, Sammy      | 5     | 12  | 3     | 6   | 0        | 0   | 2  | 2  | 1  | 13 | 2   | 2   | 0   | 34  |     |
| 05     | Williams, Austin   | 1     | 3   | 0     | 0   | 2        | 4   | 6  | 3  | 1  | 0  | 1   | 0   | 0   | 11  |     |
| 15     | Bah, Mohamed       | 1     | 3   | 0     | 0   | 2        | 6   | 3  | 3  | 4  | 0  | 0   | 0   | 0   | 16  |     |
| 23     | Cartwright, Andrew | 0     | 0   | 0     | 0   | 0        | 0   | 0  | 0  | 0  | 0  | 0   | 0   | 0   | 3   |     |
| 35     | Myles, Tyshawn     | 0     | 5   | 0     | 0   | 1        | 2   | 3  | 5  | 1  | 1  | 0   | 0   | 0   | 25  |     |
|        | Team               |       | 1   |       | 1   |          | 2   |    |    |    |    |     |     |     |     |     |
| Totals |                    | 19    | 55  | 7     | 17  | 9        | 19  | 6  | 16 | 22 | 28 | 54  | 11  | 13  | 2   | 200 |

FG % 1st Half: 9-26 34.6% 2nd Half: 10-29 34.5% Game: 19-55 34.5%  
3FG % 1st Half: 4-8 50.0% 2nd Half: 3-9 33.3% Game: 7-17 41.2%  
FT % 1st Half: 6-10 60.0% 2nd Half: 3-9 33.3% Game: 9-19 47.4%

South Carolina 79 • 9-0

| #      | Player               | Total |     | 3-Ptr |     | Rebounds |     | PF | TP | A  | O  | Blk | Stl | Min |     |     |
|--------|----------------------|-------|-----|-------|-----|----------|-----|----|----|----|----|-----|-----|-----|-----|-----|
|        |                      | FG    | FGA | FT    | FTA | Off      | Def |    |    |    |    |     |     |     | Tot |     |
| 14     | CHATKEVICIUS, L.     | 4     | 5   | 1     | 2   | 0        | 1   | 2  | 3  | 9  | 1  | 3   | 3   | 0   | 21  |     |
| 4      | CARRERA, Michael     | 4     | 6   | 0     | 2   | 3        | 0   | 3  | 4  | 10 | 0  | 2   | 1   | 19  |     |     |
| 25     | KACINAS, Mindaugas   | 2     | 2   | 1     | 0   | 1        | 0   | 2  | 3  | 4  | 5  | 0   | 1   | 0   | 11  |     |
| 00     | THORNWELL, Sindarius | 4     | 8   | 2     | 3   | 4        | 1   | 3  | 4  | 13 | 5  | 1   | 0   | 1   | 28  |     |
| 15     | DOZIER, PJ           | 3     | 6   | 0     | 0   | 16       | 0   | 4  | 0  | 16 | 3  | 1   | 0   | 0   | 24  |     |
| 01     | STROMAN, Marcus      | 0     | 1   | 0     | 0   | 2        | 4   | 1  | 1  | 2  | 2  | 2   | 1   | 0   | 16  |     |
| 02     | DOBY, Raymond        | 0     | 0   | 0     | 0   | 0        | 0   | 0  | 0  | 0  | 0  | 0   | 0   | 0   | 3   |     |
| 04     | GREGORY, Jamall      | 0     | 0   | 0     | 0   | 0        | 0   | 0  | 0  | 0  | 0  | 0   | 1   | 0   | 3   |     |
| 05     | BLANTON, TeMarcus    | 2     | 2   | 2     | 0   | 0        | 1   | 1  | 0  | 6  | 0  | 0   | 0   | 0   | 3   |     |
| 10     | NOTICE, Duane        | 2     | 6   | 0     | 3   | 1        | 2   | 1  | 2  | 5  | 0  | 2   | 0   | 1   | 19  |     |
| 20     | MCKIE, Justin        | 1     | 4   | 0     | 1   | 2        | 3   | 1  | 0  | 0  | 0  | 0   | 0   | 0   | 11  |     |
| 23     | COBB, Eric           | 0     | 1   | 0     | 0   | 0        | 0   | 4  | 2  | 0  | 0  | 0   | 1   | 1   | 12  |     |
| 30     | SILVA, Chris         | 3     | 5   | 0     | 0   | 3        | 4   | 2  | 5  | 7  | 3  | 1   | 3   | 2   | 30  |     |
|        | Team                 |       | 1   |       | 4   |          | 5   |    |    |    |    |     |     |     |     |     |
| Totals |                      | 25    | 46  | 6     | 12  | 23       | 39  | 8  | 33 | 41 | 19 | 74  | 14  | 15  | 9   | 200 |

FG % 1st Half: 9-22 40.9% 2nd Half: 16-24 66.7% Game: 25-46 54.3%  
3FG % 1st Half: 1-5 20.0% 2nd Half: 5-7 71.4% Game: 6-12 50.0%  
FT % 1st Half: 13-20 65.0% 2nd Half: 10-19 52.6% Game: 23-39 59.0%

Officials: Lee Cassell, Jamie Luckie, James Breeding  
Technical fouls: Drexel-None, South Carolina-None.  
Attendance: 8481

| Score by periods | 1st | 2nd | Total |
|------------------|-----|-----|-------|
| Drexel           | 28  | 26  | 54    |
| South Carolina   | 32  | 47  | 79    |

Last FG - DREXEL 2nd-01:03, SC 2nd-00:32.  
Largest lead - DREXEL by 6 1st-08:23, SC by 25 2nd-00:32.  
DREXEL led for 10:09, SC led for 29:33. Game was tied for 00:18.

**GAME 10**



Official Basketball Box Score - Game Totals - Final Statistics  
**South Carolina vs Clemson**  
12/18/15 7:00 PM at Greenville, SC (BSW Arena)

South Carolina 65 • 10-0

| #      | Player               | Total |     | 3-Ptr |     | Rebounds |     | PF | TP | A  | O  | Blk | Stl | Min |     |
|--------|----------------------|-------|-----|-------|-----|----------|-----|----|----|----|----|-----|-----|-----|-----|
|        |                      | FG    | FGA | FT    | FTA | Off      | Def |    |    |    |    |     |     |     | Tot |
| 14     | CHATKEVICIUS, L.     | 1     | 2   | 0     | 0   | 2        | 3   | 4  | 2  | 4  | 1  | 1   | 0   | 20  |     |
| 24     | CARRERA, Michael     | 5     | 9   | 2     | 3   | 2        | 4   | 2  | 6  | 3  | 14 | 1   | 1   | 0   | 27  |
| 25     | KACINAS, Mindaugas   | 4     | 10  | 1     | 2   | 1        | 0   | 4  | 4  | 1  | 10 | 2   | 0   | 0   | 37  |
| 00     | THORNWELL, Sindarius | 2     | 10  | 1     | 6   | 3        | 3   | 6  | 9  | 2  | 8  | 3   | 2   | 0   | 31  |
| 15     | DOZIER, PJ           | 5     | 8   | 1     | 2   | 3        | 1   | 5  | 6  | 2  | 13 | 1   | 2   | 0   | 27  |
| 01     | STROMAN, Marcus      | 0     | 1   | 0     | 0   | 0        | 1   | 1  | 0  | 0  | 2  | 0   | 0   | 0   | 10  |
| 10     | NOTICE, Duane        | 3     | 10  | 3     | 7   | 1        | 2   | 0  | 2  | 1  | 10 | 1   | 1   | 0   | 23  |
| 20     | MCKIE, Justin        | 1     | 1   | 0     | 0   | 0        | 1   | 0  | 1  | 0  | 2  | 0   | 0   | 0   | 8   |
| 23     | COBB, Eric           | 2     | 2   | 0     | 0   | 0        | 2   | 3  | 5  | 2  | 4  | 0   | 1   | 0   | 11  |
| 30     | SILVA, Chris         | 0     | 0   | 0     | 0   | 0        | 0   | 1  | 1  | 2  | 0  | 0   | 0   | 0   | 6   |
|        | Team                 |       | 3   |       | 2   |          | 5   |    |    |    | 2  |     |     |     |     |
| Totals |                      | 23    | 53  | 8     | 19  | 11       | 14  | 28 | 42 | 16 | 65 | 12  | 16  | 3   | 200 |

FG % 1st Half: 15-27 55.6% 2nd Half: 8-26 30.8% Game: 23-53 43.4%  
3FG % 1st Half: 6-10 60.0% 2nd Half: 2-9 22.2% Game: 8-19 42.1%  
FT % 1st Half: 5-7 71.4% 2nd Half: 6-7 85.7% Game: 11-14 78.6%

Clemson 59 • 7-4

| #      | Player             | Total |     | 3-Ptr |     | Rebounds |     | PF | TP | A  | O  | Blk | Stl | Min |     |     |
|--------|--------------------|-------|-----|-------|-----|----------|-----|----|----|----|----|-----|-----|-----|-----|-----|
|        |                    | FG    | FGA | FT    | FTA | Off      | Def |    |    |    |    |     |     |     | Tot |     |
| 05     | BLOSSOMGAME, Jaron | 7     | 14  | 0     | 0   | 3        | 4   | 6  | 5  | 11 | 3  | 17  | 0   | 1   | 33  |     |
| 06     | GRANTHAM, Donte    | 6     | 14  | 4     | 9   | 0        | 1   | 5  | 6  | 3  | 16 | 3   | 1   | 0   | 33  |     |
| 05     | DIJITE, Sydney     | 1     | 1   | 0     | 0   | 2        | 3   | 2  | 1  | 3  | 4  | 0   | 0   | 0   | 11  |     |
| 12     | HOLMES, Avry       | 2     | 7   | 0     | 3   | 0        | 1   | 2  | 3  | 4  | 4  | 2   | 5   | 0   | 28  |     |
| 20     | ROPER, Jordan      | 4     | 14  | 2     | 8   | 0        | 0   | 0  | 0  | 2  | 10 | 5   | 3   | 0   | 37  |     |
| 10     | DEVOC, Gabe        | 2     | 7   | 2     | 5   | 0        | 1   | 0  | 1  | 1  | 6  | 0   | 0   | 0   | 19  |     |
| 11     | HUDSON, Josh       | 0     | 0   | 0     | 0   | 0        | 1   | 0  | 0  | 0  | 0  | 0   | 0   | 0   | 8   |     |
| 23     | SMITH, Ty          | 3     | 3   | 0     | 1   | 0        | 3   | 2  | 5  | 0  | 0  | 0   | 0   | 0   | 6   |     |
| 35     | NNOKO, Landry      | 1     | 3   | 0     | 0   | 1        | 2   | 3  | 3  | 2  | 1  | 0   | 5   | 0   | 25  |     |
|        | Team               |       | 0   |       | 2   |          | 2   |    |    |    |    |     |     |     |     |     |
| Totals |                    | 23    | 63  | 8     | 26  | 5        | 9   | 15 | 19 | 34 | 20 | 59  | 11  | 10  | 8   | 200 |

FG % 1st Half: 9-31 29.0% 2nd Half: 14-32 43.8% Game: 23-63 36.5%  
3FG % 1st Half: 4-13 30.8% 2nd Half: 4-13 30.8% Game: 8-26 30.8%  
FT % 1st Half: 3-6 50.0% 2nd Half: 2-3 66.7% Game: 5-9 55.6%

Officials: Michael Stephens, Patrick Adams, Alfred Smith  
Technical fouls: South Carolina-None, Clemson-None.  
Attendance: 14446

| Score by periods | 1st | 2nd | Total |
|------------------|-----|-----|-------|
| South Carolina   | 41  | 24  | 65    |

**GAME 12 - CAROLINA 78, FRANCIS MARION 56**  
DEC. 30, 2015/COLONIAL LIFE ARENA

**COLUMBIA, S.C.** - The South Carolina men's basketball team took the court at Colonial Life Arena for the first time in over two weeks, hosting Francis Marion Wednesday night. The Gamecocks shook off some early rust and ran off to a 78-56 win against the Patriots. Chris Silva led the team with a season-high 13 points and all 15 members of the team would see action in the win. It is Carolina's 12th-straight win, matching its longest win streak since the 1996-97 campaign.

Carolina connected on just one of its first six shots from the floor, but both teams would struggle offensively in the opening eight minutes of action. A 3-pointer from Francis Marion cut South Carolina's lead to just three 12-9, at the 11:15 mark of the first half, but the visitors missed their next seven field goal attempts. The Gamecocks would heat up down the home stretch of the half, scoring 21 of their 38 total points in the final 6:18, shooting 7-of-9 as a team in that span.

Chris Silva and Duane Notice scored 10 points apiece to lead the team, with Silva providing a pair of highlight-reel slam dunks in the process. Eight different players scored for the Gamecocks in the first half. The Patriots finished just 6-of-30 from the field in the half, but were able to force South Carolina into 10 turnovers and recorded seven offensive rebounds to counter a slow half offensively.

The home side pushed the lead up to 25 early on in the second half, 53-28, and held on to a 20-point advantage for the remainder of the game. The lead would allow head coach Frank Martin to look to his talented reserves to get some valuable playing time. Ten players would come off the bench for the team and nine of them scored at least two points. Despite relying almost exclusively on its freshmen, the South Carolina offense put up 40 points in the second half to seal the big win.

**GAME 12**



Official Basketball Box Score - Game Totals - Final Statistics  
**Francis Marion vs South Carolina**  
12/30/15 7 p.m. ET at Columbia, S.C. (Colonial Life Arena)

**Francis Marion 56 • 7-4**

| ##     | Player           | Total |      | 3-Ptr |     | Rebounds |     | PF  | TP | A   | TO | Blk | Stl | Min |     |
|--------|------------------|-------|------|-------|-----|----------|-----|-----|----|-----|----|-----|-----|-----|-----|
|        |                  | FG    | FGA  | FG    | FGA | FT       | FTA |     |    |     |    |     |     |     | Off |
| 20     | PARKER, Brandon  | 0-1   | 0-0  | 0-0   | 0-0 | 1        | 0   | 0   | 0  | 0   | 0  | 0   | 0   | 9   |     |
| 22     | ALEXANDER, Judah | 2-8   | 0-0  | 2-7   | 6   | 3        | 9   | 4   | 6  | 1   | 2  | 2   | 1   | 33  |     |
| 34     | BRYANT, Alex     | 0-1   | 0-0  | 0-0   | 0   | 1        | 3   | 0   | 0  | 2   | 1  | 0   | 1   | 10  |     |
| 02     | BROWNING, Detrek | 6-14  | 2-7  | 0-2   | 3   | 5        | 8   | 3   | 14 | 2   | 4  | 0   | 1   | 35  |     |
| 31     | TALKO, Nick      | 2-5   | 0-2  | 0-0   | 0   | 8        | 1   | 4   | 1  | 3   | 1  | 1   | 1   | 24  |     |
| 03     | DAVIS JR., Mike  | 5-13  | 4-10 | 3-5   | 0   | 1        | 1   | 5   | 17 | 0   | 2  | 0   | 2   | 23  |     |
| 05     | FENNER, Alante   | 2-9   | 0-3  | 9-10  | 1   | 3        | 4   | 13  | 1  | 5   | 0  | 1   | 1   | 22  |     |
| 21     | NUAJI, Samson    | 0-0   | 0-0  | 0-0   | 0   | 0        | 0   | 1   | 0  | 0   | 0  | 0   | 0   | 2   |     |
| 24     | JEROME, David    | 0-0   | 0-0  | 1-1   | 3   | 1        | 4   | 5   | 0  | 1   | 0  | 1   | 2   | 14  |     |
| 32     | HARRIS, Mykel    | 1-8   | 0-1  | 0-0   | 2   | 1        | 3   | 1   | 2  | 0   | 0  | 0   | 0   | 17  |     |
| 40     | JACKSON, Kenneth | 0-1   | 0-0  | 0-0   | 1   | 2        | 1   | 0   | 2  | 0   | 0  | 1   | 1   | 11  |     |
| Team   |                  | 1-1   |      | 2-2   |     | 1-1      |     | 0-0 |    | 0-0 |    | 0-0 |     | 0-0 |     |
| Totals |                  | 18-60 | 6-23 | 14-25 | 17  | 25       | 42  | 29  | 56 | 7   | 22 | 4   | 10  | 200 |     |

FG % 1st Half: 6-30 20.0% 2nd half: 12-30 40.0% Game: 18-60 30.0%  
3FG % 1st Half: 1-9 12.5% 2nd half: 5-15 33.3% Game: 6-23 26.1%  
FT % 1st Half: 7-13 53.8% 2nd half: 7-12 58.3% Game: 14-25 56.0%

**South Carolina 78 • 12-0**

| ##     | Player               | Total |      | 3-Ptr |     | Rebounds |     | PF  | TP | A   | TO | Blk | Stl | Min |     |
|--------|----------------------|-------|------|-------|-----|----------|-----|-----|----|-----|----|-----|-----|-----|-----|
|        |                      | FG    | FGA  | FG    | FGA | FT       | FTA |     |    |     |    |     |     |     | Off |
| 14     | CHATKEVICIUS, L.     | 0-1   | 0-0  | 0-0   | 1   | 2        | 3   | 0   | 0  | 1   | 1  | 1   | 0   | 11  |     |
| 24     | CARRERA, Michael     | 2-8   | 1-5  | 0-0   | 0   | 2        | 2   | 2   | 5  | 3   | 0  | 1   | 0   | 16  |     |
| 25     | KACINAS, Mindaugas   | 1-1   | 1-1  | 1-2   | 0   | 5        | 2   | 12  | 0  | 2   | 1  | 0   | 0   | 24  |     |
| 00     | THORNWELL, Sindarius | 2-5   | 1-4  | 2-2   | 1   | 2        | 3   | 7   | 4  | 2   | 0  | 0   | 2   | 22  |     |
| 15     | DOZIER, PJ           | 3-8   | 0-4  | 0-0   | 0   | 1        | 3   | 6   | 1  | 2   | 1  | 5   | 22  |     |     |
| 01     | STROMAN, Marcus      | 0-0   | 0-0  | 2-2   | 0   | 2        | 2   | 0   | 2  | 0   | 2  | 0   | 0   | 12  |     |
| 02     | DOBY, Raymond        | 2-5   | 0-0  | 4-8   | 3   | 1        | 4   | 0   | 8  | 0   | 0  | 0   | 0   | 7   |     |
| 04     | GREGORY, Jamall      | 0-6   | 1-4  | 1-2   | 1   | 2        | 3   | 1   | 6  | 3   | 0  | 0   | 1   | 14  |     |
| 05     | BLANTON, TeMarcus    | 2-2   | 0-1  | 2-2   | 2   | 1        | 3   | 1   | 2  | 0   | 0  | 0   | 6   |     |     |
| 10     | NOTICE, Duane        | 3-9   | 2-7  | 1-2   | 0   | 0        | 1   | 10  | 1  | 0   | 0  | 2   | 18  |     |     |
| 20     | MCKIE, Justin        | 1-3   | 1-1  | 0-0   | 0   | 2        | 1   | 3   | 1  | 0   | 0  | 0   | 9   |     |     |
| 21     | RAGIN, John          | 1-1   | 0-0  | 0-0   | 0   | 0        | 0   | 0   | 2  | 0   | 0  | 0   | 2   |     |     |
| 32     | COBB, Eric           | 1-1   | 0-0  | 3-7   | 4   | 3        | 7   | 0   | 2  | 2   | 1  | 0   | 16  |     |     |
| 30     | SILVA, Chris         | 5-7   | 0-0  | 3-3   | 3   | 3        | 6   | 5   | 13 | 1   | 2  | 3   | 2   | 19  |     |
| 31     | HOLLIMAN, Jarrell    | 0-0   | 0-0  | 0-0   | 0   | 0        | 0   | 0   | 0  | 0   | 0  | 0   | 0   | 2   |     |
| Team   |                      | 0-0   |      | 3-3   |     | 0-0      |     | 0-0 |    | 0-0 |    | 0-0 |     | 0-0 |     |
| Totals |                      | 27-64 | 8-27 | 16-30 | 18  | 29       | 47  | 18  | 78 | 16  | 16 | 8   | 13  | 200 |     |

FG % 1st Half: 14-28 50.0% 2nd half: 13-36 36.1% Game: 27-64 42.2%  
3FG % 1st Half: 3-14 21.4% 2nd half: 5-13 38.5% Game: 8-27 29.6%  
FT % 1st Half: 7-14 50.0% 2nd half: 9-16 56.3% Game: 16-30 53.3%

Officials: Joe Lindsay, Olanis Poole, Lamar Simpson  
Technical fouls: Francis Marion-None. South Carolina-None.  
Attendance: 10401

| Score by periods | 1st | 2nd | Total |
|------------------|-----|-----|-------|
| Francis Marion   | 20  | 36  | 56    |
| South Carolina   | 38  | 40  | 78    |

Last FG - FMU 2nd-00:00, SC 2nd-00:12. Score tied - 0 times.  
Largest lead - FMU None, SC by 25-13:08. Lead changed - 0 times.  
PMU led for 00:00, SC led for 39:46. Game was tied for 01:14.

**GAME 13 - CAROLINA 86, MEMPHIS 76**  
JAN. 2, 2016/COLONIAL LIFE ARENA

**COLUMBIA, S.C.** - The #24/20 South Carolina Gamecocks earned another signature win Saturday night, opening 2016 with a thrilling 86-76 win over Memphis (9-4). Sindarius Thornwell scored a season-high 18 points and Michael Carrera went for his second double-double in the last three games to lead Carolina to 13-0, its longest win streak since 1969-70. In a game that featured 17 ties and 13 different lead changes, senior leadership and depth proved to be the difference for the home side.

The game was emotionally charged from the first minute of action, but it translated into a reckless game that effected both teams. Nine combined fouls were called in the first three minutes of the game, putting a pair of starters on the bench for the Gamecocks with PJ Dozier and Laimonas Chatkevicius. Carolina would hold an early 9-7 lead thanks to a Chris Silva three-point play, but Memphis would soon answer back.

A 7-0 run from the visitors staked them to their largest lead of the night at 14-9 with 13:48 to play. A Duane Notice 3-pointer would soon tie the game back up at 16-11, but Carolina missed some extra opportunities to take a firm advantage and the lead bounced back and forth for the final ten minutes of the half. A 9-0 run for the Gamecocks in the final four minutes would push their lead as high as six, 39-33, but the Tigers tied it up for halftime on a last-second 3 from Ricky Tarrant.

Neither side was able to adjust to the physicality during the run of play, leading to a carousel of shooters at the free throw line all night. In total, the two teams combined for 68 fouls and 99 free throws in the game. Michael Carrera led the team through the first 20 minutes with 12 points and five rebounds, highlighted by a pair of 3s to fire up an already-stoked crowd of 13,035 at Colonial Life Arena. As a team, though, South Carolina shot just 33 percent from the floor.

The offenses remained chilly from the floor as the second half got underway, but Memphis would warm up just enough to grab an early 50-46 lead. The Gamecocks started just 3-of-15 from the floor through the first eight minutes, compounded by four missed free throws in that same stretch. Carolina was able to tie up the game back up, and would take a 61-59 lead after a pair of free throws by Notice, but neither team would enjoy much of any breathing room as the half wore on.

Memphis' offense would not extend past the free throw line for most of the final 20 minutes, as it shot just 23 percent from the floor in the second half but did make 16-of-19 at the line. The Tigers went over nine minutes without a field goal until a goaltending call gave them a make with 5:35 to go. By then, though, Carolina had built up a two-possession lead at 70-63 and started to wear into the opposition's depth with fouls.

In all, five Tigers would foul out and the Gamecocks were able to salt away the game with free throws. A pair of made attempts by Duane Notice with 11 seconds to play gave the Garnet and Black its largest lead of the game, the final margin of 86-76, and also set a new program record for both free throws made and attempted, with 46 and 63, respectively. The win closes out the team's first undefeated non-conference schedule since the 1933-34 team.

**GAME 13**



Official Basketball Box Score - Game Totals - Final Statistics  
**Memphis vs South Carolina**  
12/16 6 p.m. ET at Columbia, S.C. (Colonial Life Arena)

**Memphis 76 • 9-4**

| ##     | Player             | Total |      | 3-Ptr |     | Rebounds |     | PF  | TP | A   | TO | Blk | Stl | Min |     |
|--------|--------------------|-------|------|-------|-----|----------|-----|-----|----|-----|----|-----|-----|-----|-----|
|        |                    | FG    | FGA  | FG    | FGA | FT       | FTA |     |    |     |    |     |     |     | Off |
| 00     | BURRELL, Trahson   | 1-7   | 0-2  | 0-0   | 0   | 6        | 6   | 5   | 2  | 2   | 1  | 2   | 0   | 21  |     |
| 02     | GOODWIN, Shaq      | 3-10  | 0-0  | 7-7   | 3   | 6        | 9   | 5   | 13 | 1   | 5  | 1   | 2   | 25  |     |
| 14     | LAWSON, K.J.       | 0-3   | 0-1  | 1-2   | 0   | 1        | 5   | 1   | 1  | 2   | 1  | 1   | 19  |     |     |
| 10     | MARTIN, Jeremiah   | 2-5   | 2-2  | 4-7   | 0   | 2        | 3   | 10  | 1  | 1   | 0  | 0   | 21  |     |     |
| 20     | TARRANT JR., Ricky | 3-11  | 2-5  | 12-12 | 2   | 2        | 4   | 20  | 1  | 2   | 0  | 1   | 36  |     |     |
| 01     | LAWSON, Deric      | 2-7   | 1-3  | 1-2   | 1   | 1        | 2   | 5   | 6  | 1   | 4  | 3   | 19  |     |     |
| 03     | WOODSON, Avery     | 4-10  | 3-9  | 3-3   | 0   | 1        | 1   | 14  | 0  | 0   | 0  | 0   | 26  |     |     |
| 05     | CRAWFORD, Markel   | 3-7   | 0-0  | 2-3   | 1   | 6        | 7   | 5   | 8  | 1   | 0  | 1   | 23  |     |     |
| 15     | JOHNSON, Kedren    | 0-0   | 0-0  | 0-0   | 0   | 0        | 0   | 1   | 0  | 0   | 0  | 0   | 2   |     |     |
| 30     | MARSHALL, Nick     | 1-1   | 0-0  | 0-0   | 1   | 0        | 1   | 4   | 2  | 0   | 0  | 0   | 7   |     |     |
| 42     | MCDOWELL, Jake     | 0-0   | 0-0  | 0-0   | 0   | 0        | 0   | 0   | 0  | 0   | 0  | 0   | 1   |     |     |
| Team   |                    | 3-2   |      | 5-5   |     | 2-2      |     | 0-0 |    | 0-0 |    | 0-0 |     | 0-0 |     |
| Totals |                    | 19-61 | 8-22 | 30-36 | 11  | 27       | 38  | 41  | 76 | 8   | 15 | 9   | 7   | 200 |     |

FG % 1st Half: 11-27 40.7% 2nd half: 8-34 23.5% Game: 19-61 31.1%  
3FG % 1st Half: 6-10 60.0% 2nd half: 1-2 16.7% Game: 8-22 36.4%  
FT % 1st Half: 14-17 82.4% 2nd half: 16-19 84.2% Game: 30-36 83.3%

**South Carolina 86 • 13-0**

| ##     | Player               | Total |      | 3-Ptr |     | Rebounds |     | PF  | TP | A   | TO | Blk | Stl | Min |     |
|--------|----------------------|-------|------|-------|-----|----------|-----|-----|----|-----|----|-----|-----|-----|-----|
|        |                      | FG    | FGA  | FG    | FGA | FT       | FTA |     |    |     |    |     |     |     | Off |
| 14     | CHATKEVICIUS, L.     | 2-6   | 0-1  | 5-6   | 3   | 3        | 6   | 4   | 9  | 0   | 2  | 2   | 0   | 13  |     |
| 24     | CARRERA, Michael     | 4-11  | 2-3  | 6-9   | 5   | 6        | 11  | 4   | 16 | 1   | 3  | 1   | 0   | 28  |     |
| 25     | KACINAS, Mindaugas   | 1-7   | 0-3  | 4-4   | 1   | 4        | 5   | 1   | 8  | 1   | 2  | 2   | 2   | 36  |     |
| 00     | THORNWELL, Sindarius | 4-8   | 1-3  | 9-14  | 1   | 5        | 6   | 3   | 18 | 2   | 2  | 3   | 3   | 36  |     |
| 15     | DOZIER, PJ           | 3-7   | 0-1  | 1-4   | 0   | 2        | 2   | 3   | 7  | 0   | 2  | 0   | 15  |     |     |
| 01     | STROMAN, Marcus      | 0-1   | 0-0  | 5-8   | 0   | 2        | 2   | 3   | 5  | 2   | 0  | 0   | 2   | 19  |     |
| 04     | GREGORY, Jamall      | 1-1   | 0-0  | 0-1   | 1   | 1        | 2   | 0   | 0  | 0   | 0  | 0   | 3   |     |     |
| 10     | NOTICE, Duane        | 1-8   | 1-6  | 12-12 | 0   | 6        | 2   | 15  | 3  | 1   | 0  | 0   | 33  |     |     |
| 20     | MCKIE, Justin        | 0-0   | 0-0  | 0-0   | 0   | 0        | 0   | 0   | 0  | 0   | 0  | 0   | 1   |     |     |
| 32     | COBB, Eric           | 0-0   | 0-0  | 0-0   | 0   | 0        | 0   | 2   | 0  | 0   | 0  | 0   | 3   |     |     |
| 30     | SILVA, Chris         | 1-8   | 0-0  | 4-7   | 4   | 3        | 7   | 6   | 0  | 0   | 0  | 0   | 13  |     |     |
| Team   |                      | 4-3   |      | 7-7   |     | 3-3      |     | 0-0 |    | 0-0 |    | 0-0 |     | 0-0 |     |
| Totals |                      | 18-57 | 4-17 | 46-63 | 18  | 35       | 53  | 27  | 86 | 9   | 13 | 7   | 7   | 200 |     |

FG % 1st Half: 10-30 33.3% 2nd half: 8-27 29.6% Game: 18-57 31.6%  
3FG % 1st Half: 4-13 30.8% 2nd half: 0-4 0.0% Game: 4-17 23.5%  
FT % 1st Half: 18-24 75.0% 2nd half: 28-39 71.8% Game: 46-63 73.0%

Officials: Pat Adams, John Hampton, Marc Ellard  
Technical fouls: Memphis-None. South Carolina-None.  
Attendance: 13035

| Score by periods | 1st | 2nd | Total |
|------------------|-----|-----|-------|
| Memphis          | 42  | 34  | 76    |
| South Carolina   | 42  | 44  | 86    |

Last FG - MEM 2nd-02:03, SC 2nd-03:06. Score tied - 17 times.  
Largest lead - MEM by 5:18-13:48, SC by 10:20-00:11. Lead changed - 13 times.  
MEM led for 17:35, SC led for 15:20. Game was tied for 07:05.

**GAME 14 - CAROLINA 81, AUBURN 69**  
JAN. 5, 2016/AUBURN ARENA

**AUBURN, ALA.** - An active defense in the first half would prove to be the difference as the #22/20 South Carolina Gamecocks opened the SEC season with a road win at Auburn Tuesday night, 81-69. Sindarius Thornwell kept a hot hand, leading the team with 22 points while Laimonas Chatkevicius added his first double-double of the season with 12 points and 10 rebounds.

The Tigers (7-6, 1-1 SEC) held an early advantage, but the Gamecocks (14-0, 1-0) soon found success getting into the passing lanes and went off on a 12-0 run to take an 18-9 lead six minutes in. In that stretch, Auburn turned the ball over four times and missed a pair of shots, while Thornwell took advantage by scoring seven of those 12 points on his own. He would finish the half with 13 points thanks to a trio of 3-pointers, he and Duane Notice combined to connect on 6-of-9 3s in the half.

South Carolina's defense would harass Auburn relentlessly, forcing 15 turnovers in the first half that led to 23 of the Gamecocks' 43 points. The visitors took a 43-30 lead into the break, the lowest first-half scoring output from the Tigers this season.

Both sides kept sending it in from 3 to start the half, hitting three apiece in the first three minutes of the second half. Auburn made a concerted effort to limit turnovers, committing just six in the final 20 minutes, but the Gamecocks would turn to a high efficiency half-court offense to hold off any rallies.

Auburn could get no closer than six in the second half, as South Carolina shot 55 percent from the field and 79 percent at the free throw line. For the game the Garnet and Black shot an even 50 percent, the fifth time overall this season.

A lead that grew as large as 18 in the first

**GAME 15 - CAROLINA 69, VANDERBILT 65**  
**JAN. 9, 2016/COLONIAL LIFE ARENA**

**COLUMBIA, S.C.** - The #22/20 South Carolina Gamecocks are 2-0 to start the SEC season for the first time since 2010, but had to overcome its biggest test of the season Saturday afternoon against Vanderbilt (8-7, 0-3 SEC). The team had to erase an eight-point deficit in the second half, but Sindarius Thornwell led the way again and hit a major career milestone while guiding the team to a 69-65 win over the Commodores.

Vanderbilt took hold of the lead in its first possession and would hold on for the first 28 minutes of action, starting the game on an 8-0 burst. After weathering the initial blow, the Gamecocks (15-0, 2-0 SEC) would play the Commodores even for the rest of the first half, never letting the lead grow into double figures.

Mindaugas Kacinas led the team with 10 points in the first half, which helped to counter a 13-point performance from Vandy's Riley LaChance. South Carolina had a number of chances to take the lead over the final five minutes of the first half, but weren't able to string together enough stops and scores to get over the hump. Both sides would shoot nearly identical percentages, but Vanderbilt's 5-2 advantage in made 3-pointers helped give it a 38-35 halftime lead.

A quick 5-0 start out of the break from Vanderbilt put the comeback hopes on hold for Carolina, but the Gamecocks turned up the heat on defense and continued to chip away at the deficit. Their efforts would pay off with a jumper by Laimonas Chatkevicius that tied the game at 49 with 11:31 to go in regulation, followed by a jumper on the ensuing possession from PJ Dozier that gave the team its first lead of the day.

The 'Dores would go ice cold from the field just six minutes into the second half, hitting just one field goal in 17 attempts in a stretch that spanned from the 14:08 mark until making two of four in the final 40 seconds when the game was already out of reach. South Carolina countered with an 8-of-18 success rate in that same period to take control, pushing its lead as high as seven in the final minutes of the game.

The Gamecocks looked to Sindarius Thornwell to lead them to victory, and the veteran guard would do that and more. With his first points of the second half, coming on a jumper at 12:51 on the clock, the junior passed 1,000 career points, becoming the 42nd player in program history to reach the milestone. He would not rest on that achievement, scoring a team-high 11 points in the half including a critical period in the final three minutes where he scored seven straight points on his own to keep the Carolina lead at two possessions.

Thornwell's final two points would give the home side a 67-61 lead with just 36 seconds to play, and the Gamecocks were able to hold off any counter attacks and secure just the second win over Vanderbilt in the last eight meetings.

**GAME 15**



Official Basketball Box Score - Game Totals - Final Statistics  
**Vanderbilt vs South Carolina**  
 1/9/16 3 p.m. ET at Columbia, S.C. (Colonial Life Arena)

**Vanderbilt 65 • 8-7, 0-3 SEC**

| #  | Player               | Total |      | 3-Ptr |     | Rebounds |     | PF | TP | A  | TO | Blk | Stl | Min |
|----|----------------------|-------|------|-------|-----|----------|-----|----|----|----|----|-----|-----|-----|
|    |                      | FG    | FGA  | FGA   | FTA | Off      | Def |    |    |    |    |     |     |     |
| 37 | KORNET, Luke         | 1-9   | 2-9  | 2-2   | 0   | 4        | 2   | 8  | 0  | 2  | 4  | 0   | 0   | 32  |
| 11 | ROBERSON, Jeff       | 1-7   | 0-2  | 5-7   | 3   | 3        | 6   | 1  | 7  | 3  | 2  | 0   | 0   | 33  |
| 30 | JONES, Damian        | 5-6   | 0-0  | 2-3   | 2   | 4        | 6   | 5  | 12 | 1  | 1  | 3   | 0   | 16  |
| 05 | FISHER-DAVIS, Matthe | 0-1   | 0-1  | 0-0   | 0   | 1        | 1   | 0  | 0  | 0  | 0  | 0   | 0   | 7   |
| 13 | LACHANCE, Riley      | 6-16  | 3-7  | 0-0   | 0   | 4        | 4   | 3  | 15 | 1  | 1  | 0   | 0   | 34  |
| 00 | JUSTICE, Camron      | 0-1   | 0-1  | 0-0   | 0   | 1        | 1   | 0  | 0  | 0  | 0  | 0   | 0   | 4   |
| 02 | TOYE, Joe            | 1-2   | 0-0  | 3-4   | 1   | 2        | 3   | 2  | 5  | 0  | 1  | 0   | 1   | 16  |
| 04 | BALDWIN IV, Wade     | 3-13  | 0-2  | 7-11  | 2   | 1        | 3   | 5  | 13 | 4  | 3  | 0   | 0   | 30  |
| 14 | JOSEPHS, Carter      | 0-0   | 0-0  | 0-0   | 0   | 0        | 0   | 0  | 0  | 0  | 0  | 0   | 0   | 1   |
| 24 | CRESSLER, Nolan      | 1-3   | 0-2  | 0-0   | 0   | 1        | 3   | 4  | 5  | 2  | 1  | 0   | 0   | 19  |
| 40 | HENDERSON, Josh      | 1-3   | 0-0  | 1-2   | 1   | 1        | 2   | 3  | 0  | 1  | 0  | 0   | 0   | 8   |
|    | Team                 |       |      | 2     | 2   | 0        | 2   |    |    |    |    |     |     | 200 |
|    | Totals               | 20-61 | 5-24 | 20-29 | 12  | 24       | 36  | 25 | 65 | 10 | 11 | 7   | 5   | 200 |

FG % 1st Half: 14-34 41.2% 2nd half: 6-27 22.2% Game: 20-61 32.8%  
 3FG % 1st Half: 5-15 33.3% 2nd half: 0-9 0.0% Game: 5-24 20.8%  
 FT % 1st Half: 5-8 62.5% 2nd half: 15-21 71.4% Game: 20-29 69.0%

**South Carolina 69 • 15-0, 2-0 SEC**

| #  | Player               | Total |      | 3-Ptr |     | Rebounds |     | PF | TP | A  | TO | Blk | Stl | Min |
|----|----------------------|-------|------|-------|-----|----------|-----|----|----|----|----|-----|-----|-----|
|    |                      | FG    | FGA  | FGA   | FTA | Off      | Def |    |    |    |    |     |     |     |
| 14 | CHATKEVICIUS, L.     | 4-7   | 0-1  | 1-2   | 2   | 2        | 4   | 3  | 9  | 1  | 2  | 1   | 2   | 22  |
| 4  | CARRERA, Michael     | 1-5   | 0-2  | 2-4   | 2   | 6        | 8   | 5  | 4  | 1  | 2  | 1   | 0   | 21  |
| 25 | KACINAS, Mindaugas   | 5-10  | 0-2  | 3-6   | 1   | 3        | 4   | 13 | 0  | 2  | 0  | 0   | 0   | 33  |
| 00 | THORNWELL, Sindarius | 6-14  | 0-3  | 7-9   | 2   | 6        | 8   | 2  | 19 | 2  | 1  | 0   | 1   | 35  |
| 15 | DOZIER, PJ           | 4-9   | 0-0  | 1-2   | 0   | 3        | 3   | 9  | 0  | 3  | 0  | 0   | 0   | 21  |
| 01 | STROMAN, Marcus      | 2-5   | 1-1  | 2-4   | 0   | 2        | 3   | 7  | 3  | 0  | 1  | 0   | 0   | 23  |
| 10 | NOTICE, Duane        | 2-7   | 2-4  | 2-2   | 1   | 1        | 2   | 0  | 8  | 4  | 3  | 0   | 0   | 31  |
| 20 | MCKIE, Justin        | 0-0   | 0-0  | 0-0   | 0   | 1        | 1   | 0  | 0  | 0  | 0  | 0   | 0   | 1   |
| 23 | COBB, Eric           | 0-0   | 0-0  | 0-0   | 0   | 3        | 3   | 0  | 0  | 0  | 0  | 0   | 0   | 4   |
| 30 | SILVA, Chris         | 0-0   | 0-0  | 0-0   | 0   | 5        | 5   | 4  | 0  | 0  | 0  | 0   | 0   | 9   |
|    | Team                 |       |      | 2     | 2   | 4        |     |    |    |    |    |     |     | 200 |
|    | Totals               | 24-57 | 3-13 | 18-29 | 10  | 34       | 44  | 23 | 69 | 11 | 13 | 3   | 3   | 200 |

FG % 1st Half: 12-29 41.4% 2nd half: 12-28 42.9% Game: 24-57 42.1%  
 3FG % 1st Half: 2-7 28.6% 2nd half: 1-6 16.7% Game: 3-13 23.1%  
 FT % 1st Half: 9-14 64.3% 2nd half: 9-15 60.0% Game: 18-29 62.1%

Officials: Joe Lindsay, Tim Gattis, Sean Casey  
 Technical fouls: Vanderbilt-None. South Carolina-None.  
 Attendance: 15055

| Score by periods | 1st | 2nd | Total |
|------------------|-----|-----|-------|
| Vanderbilt       | 38  | 27  | 65    |
| South Carolina   | 35  | 34  | 69    |

Last FG - VU 2nd-00:00, SC 2nd-01:57.  
 Largest lead - VU by 8 1st-18:18, SC by 7 2nd-00:28.  
 MU led for 28:17. SC led for 10:24. Game was tied for 01:19.

Score tied - 2 times.  
 Lead changed - 1 time.

**GAME 16 - ALABAMA 73, CAROLINA 50**  
**JAN. 13, 2016/TUSCALOOSA, ALA.**

**TUSCALOOSA, Ala.** - The No. 19/15 South Carolina men's basketball team suffered its first loss of the season Wednesday night at Alabama, 73-50. The Gamecocks fell behind early and saw their 15-game season-opening win streak come to an end. The Crimson Tide improves to 10-5 and 1-2 in conference action. Michael Carrera led the team with 14 points and 10 rebounds, his second double-double in the last four games.

It would be the Gamecocks (15-1, 2-1 SEC) versus Riley Norris for the first 10 minutes of the game, as Alabama's sophomore forward connected on his first five attempts from 3-point range. The South Carolina offense would not be able to answer the hot start, and Norris' fifth 3 of the half pushed Alabama's early advantage to 19-4 at the 11:39 mark.

The Gamecocks started just 2-of-12 from the field, but a stretch of six baskets in nine attempts gave the offense a brief jolt. The Tide rolled into halftime with a 35-22 lead, Laimonas Chatkevicius and Mindaugas Kacinas led the Gamecocks with six points apiece and combined to shoot 5-of-9. As a team, South Carolina connected on just 8-of-26 shots in the opening frame.

The offense was held without a field goal for the final three minutes of the first half, and that trend carried into the second half. The Gamecocks missed their first 12 attempts out of the break, and went without a point until a three-point play from Duane Notice with 11:51 left to play in regulation. In the time between Carolina's field goals, Alabama extended the lead up to 48-22.

Notice's field goal broke the seal for the Gamecock offense, who scored six straight baskets in a five-minute stretch, but it came too late. Freshman guard Jamall Gregory spurred an 8-0 run with six minutes left, hitting a 3 and converting a three-point play over the span of three possessions, but Alabama's lead would be too much to overcome.

**GAME 16**



Official Basketball Box Score - Game Totals - Final Statistics  
**South Carolina vs Alabama**  
 1/13/16 8:00 p.m. ET at Tuscaloosa, Ala. (Coleman Coliseum)

**South Carolina 50 • 15-1, 2-1**

| #  | Player               | Total |      | 3-Ptr |     | Rebounds |     | PF | TP | A | TO | Blk | Stl | Min |
|----|----------------------|-------|------|-------|-----|----------|-----|----|----|---|----|-----|-----|-----|
|    |                      | FG    | FGA  | FGA   | FTA | Off      | Def |    |    |   |    |     |     |     |
| 14 | CHATKEVICIUS, L.     | 3-7   | 2-2  | 0-0   | 3   | 0        | 3   | 2  | 6  | 0 | 4  | 0   | 0   | 18  |
| 4  | CARRERA, Michael     | 5-10  | 2-5  | 2-2   | 1   | 9        | 10  | 2  | 14 | 1 | 1  | 1   | 3   | 32  |
| 25 | KACINAS, Mindaugas   | 2-8   | 0-2  | 2-4   | 4   | 1        | 5   | 1  | 6  | 1 | 1  | 0   | 0   | 31  |
| 00 | THORNWELL, Sindarius | 1-6   | 0-3  | 0-0   | 1   | 1        | 2   | 1  | 2  | 0 | 3  | 1   | 1   | 31  |
| 15 | DOZIER, PJ           | 0-5   | 0-1  | 0-0   | 1   | 0        | 1   | 5  | 0  | 4 | 0  | 0   | 0   | 15  |
| 01 | STROMAN, Marcus      | 0-2   | 0-0  | 0-0   | 0   | 1        | 1   | 2  | 0  | 0 | 0  | 0   | 0   | 16  |
| 02 | DOBY, Raymond        | 2-2   | 0-0  | 0-0   | 0   | 0        | 0   | 4  | 0  | 0 | 0  | 0   | 0   | 4   |
| 04 | GREGORY, Jamall      | 3-3   | 1-1  | 1-3   | 0   | 0        | 0   | 2  | 8  | 1 | 0  | 0   | 0   | 9   |
| 10 | NOTICE, Duane        | 2-8   | 0-4  | 3-3   | 0   | 1        | 1   | 7  | 3  | 0 | 0  | 0   | 0   | 22  |
| 20 | MCKIE, Justin        | 0-0   | 0-0  | 0-0   | 0   | 1        | 1   | 0  | 0  | 0 | 0  | 0   | 0   | 9   |
| 21 | RAGIN, John          | 0-0   | 0-0  | 0-0   | 0   | 0        | 0   | 0  | 0  | 0 | 0  | 0   | 0   | 1   |
| 23 | COBB, Eric           | 1-2   | 0-0  | 0-0   | 1   | 1        | 2   | 0  | 2  | 0 | 0  | 0   | 0   | 3   |
| 30 | SILVA, Chris         | 0-0   | 0-0  | 1-5   | 1   | 2        | 3   | 1  | 0  | 1 | 1  | 0   | 0   | 8   |
|    | Team                 |       |      | 3     | 2   | 5        |     |    |    |   |    |     |     | 200 |
|    | Totals               | 19-53 | 3-18 | 9-17  | 15  | 18       | 33  | 19 | 50 | 9 | 18 | 3   | 4   | 200 |

FG % 1st Half: 8-26 30.8% 2nd half: 11-27 40.7% Game: 19-53 35.8%  
 3FG % 1st Half: 1-10 10.0% 2nd half: 2-8 25.0% Game: 3-18 16.7%  
 FT % 1st Half: 5-10 50.0% 2nd half: 4-7 57.1% Game: 9-17 52.9%

**Alabama 73 • 10-5, 1-2**

| #  | Player           | Total |       | 3-Ptr |     | Rebounds |     | PF | TP | A  | TO | Blk | Stl | Min |
|----|------------------|-------|-------|-------|-----|----------|-----|----|----|----|----|-----|-----|-----|
|    |                  | FG    | FGA   | FGA   | FTA | Off      | Def |    |    |    |    |     |     |     |
| 01 | Norris, Riley    | 9-16  | 8-11  | 1-2   | 4   | 3        | 7   | 3  | 27 | 1  | 1  | 0   | 1   | 31  |
| 02 | Kessens, Michael | 3-7   | 0-0   | 0-0   | 3   | 0        | 3   | 6  | 1  | 1  | 0  | 1   | 0   | 23  |
| 10 | Taylor, Jimmie   | 2-3   | 0-0   | 1-4   | 0   | 3        | 3   | 5  | 1  | 0  | 1  | 0   | 0   | 20  |
| 04 | Edwards, Arthur  | 1-5   | 1-4   | 0-0   | 0   | 5        | 3   | 3  | 4  | 3  | 0  | 0   | 0   | 24  |
| 02 | Obasohan, Retin  | 1-5   | 2-2   | 0-4   | 1   | 5        | 6   | 1  | 14 | 6  | 3  | 0   | 1   | 24  |
| 02 | Schaffer, Lawson | 1-1   | 1-1   | 2-4   | 0   | 0        | 0   | 4  | 2  | 3  | 1  | 0   | 0   | 3   |
| 05 | Coleman, Justin  | 4-8   | 1-5   | 5-5   | 0   | 5        | 5   | 1  | 14 | 6  | 3  | 0   | 1   | 24  |
| 11 | Hale, Shannon    | 2-4   | 2-4   | 2-2   | 1   | 0        | 1   | 8  | 0  | 1  | 0  | 0   | 0   | 24  |
| 23 | Austin, Brandon  | 0-1   | 0-1   | 0-0   | 0   | 0        | 0   | 0  | 0  | 1  | 0  | 0   | 0   | 7   |
| 24 | Clark, Christian | 0-0   | 0-0   | 0-0   | 0   | 0        | 0   | 0  | 0  | 0  | 0  | 0   | 0   | 2   |
| 35 | Hall, Donta      | 1-1   | 0-0   | 1-2   | 1   | 2        | 3   | 5  | 3  | 0  | 2  | 1   | 1   | 11  |
|    | Team             |       |       | 3     | 2   | 5        |     |    |    |    |    |     |     | 200 |
|    | Totals           | 24-51 | 13-28 | 12-21 | 13  | 25       | 38  | 20 | 73 | 16 | 17 | 3   | 8   | 200 |

FG % 1st Half: 13-27 48.1% 2nd half: 11-24 45.8% Game: 24-51 47.1%  
 3FG % 1st Half: 7-15 46.7% 2nd half: 6-13 46.2% Game: 13-28 46.4%  
 FT % 1st Half: 2-8 25.0% 2nd half: 10-13 76.9% Game: 12-21 57.1%

Officials: Tony Henderson, Mike Nance, Kipp Kissingner  
 Technical fouls: South Carolina-None. Alabama-None.  
 Attendance: 12443

| Score by periods | 1st | 2nd | Total |
|------------------|-----|-----|-------|
| South Carolina   | 22  | 28  | 50    |
| Alabama          | 35  | 38  | 73    |

Last FG - SC 2nd-00:25, UA 2nd-01:14.  
 Largest lead - SC None, UA by 27 2nd-07:46.  
 SC led for 00:00. UA led for 39:19. Game was tied for 00:11.

Score tied - 0 times.  
 Lead changed - 0 times.

**GAME 17 - CAROLINA 81, MISSOURI 72**  
**JAN. 16, 2016/COLONIAL LIFE ARENA**

**COLUMBIA, S.C.** - The No. 19/15 South Carolina men's basketball team wasted no time getting back on the winning track, beating Missouri 81-72 Saturday afternoon. The win moves the Gamecocks to 16-1, 3-1 in the SEC, while Missouri drops back to 8-9, 1-3. Key runs to bookend the first half would be the difference as the two teams duelled for all 40 minutes. Sindarius Thornwell recorded his 11th career 20-point game to lead the offense.

Behind a supportive home crowd of 15,389, the Gamecocks found their confidence early on and ran out to an 8-0 lead in the first four minutes of action. Missouri coughed the ball up five times and missed its first four shots before finally getting on the board with 16:14 to play.

The Tigers closed back to three, 11-8, but Thornwell took control and led the Gamecocks on a 12-2 run over the next three minutes to push the team to its largest lead of the half at 23-10. The junior, fresh off receiving a game ball in recognition of scoring his 1,000th career point against Vanderbilt, scored eight points from the field during the run.

Missouri went over three minutes without a point at the midway point in the period, allowing Carolina to hold a double-digit lead until the Tigers made a run of their own. A 10-0 burst from the visitors cut the lead to just three, 27-24, with 6:22 to play, but Thornwell made sure they would get no closer. After hitting a midrange jumper to break a two-minute scoring drought, Thornwell then found Duane Notice on an extra pass that pushed the lead back to six.

The Tiger offense warmed up as the half came to a close, making 8-of-11 field goals over the final eight minutes and cutting the lead all the way down to one, 35-34, with two minutes to play. The Gamecocks closed out the period on a 6-0 run to go into halftime up 41-34, with four coming from PJ Dozier. The freshman guard scored nine points total in the half, and Thornwell led all scorers with 13.

The quick run to end the half would prove to be crucial, as the second half developed into a shootout between the two teams. Missouri's Wes Clark, who suffered a season-ending injury against the Gamecocks last season, had a career day in his return to Columbia. The junior guard went for 26 points in the game, 13 coming in the second half. He and teammate Ryan Rosberg (12 points, 6-of-6 on field goals) powered the Missouri offense in the second half, but Thornwell and Mindaugas Kacinas would play them to a draw and helped Carolina maintain its two-possession lead.

The two sides had nearly identical stat lines for the half, with

**GAME 18 - CAROLINA 77, OLE MISS 74 (OT)**  
**JAN. 19, 2016/OXFORD, MISS.**

**OXFORD, MISS.** - The No. 24/18 South Carolina Gamecocks would lead for just two minutes total in regulation Tuesday night at Ole Miss, but still managed to force overtime and won a critical SEC road game, 77-74. Despite facing a double-figure deficit for most of the second half, the Gamecocks rallied late to force the extra period and leaned on their seniors to finish off the comeback.

Laimonas Chatkevicius posted a double-double with 17 points and 10 rebounds, and Michael Carrera scored five of his team-high 19 points in overtime to lead the Gamecocks. With the win, the team moves to 17-1 for the season and 4-1 in the SEC. Ole Miss is now 12-6, 2-4 in conference play.

It would take a stretch for the offense to find its foot at the start of the game, as it started just 1-of-9 from the field. After that, though, the Gamecocks converted 5-of-6 to take a 13-12 lead with 12 to play. Neither team could find space on the scoreboard early, but six quick points off back-to-back possessions gave Ole Miss a two-possession cushion it used to carry the lead for the final eight minutes of action.

The Rebels spaced out the Carolina defense, who were paying careful attention to Stefan Moody -- the SEC's leading scorer -- and kept the defense running. Carolina would get within four, 25-21, with five minutes to play, but Ole Miss' sixth and seventh 3s of the period pushed the lead to 39-29 by halftime.

Forward Anthony Perez would lead all scorers with 12 points on 4-of-4 shooting from 3 to power the Rebels, who shot 43 percent as a team. The Gamecocks were powered by Mindaugas Kacinas and his eight points and five rebounds, but made just one 3 in the opening half.

South Carolina ran out of the locker room with a hot start to the first half, whittling the deficit all the way down to three at 44-41 just four minutes in. Ole Miss called a timeout to regroup, and ran back ahead thanks to the efforts of Marcanvis Hymon. He would score seven of the team's next ten points, and the home side pushed back ahead to 54-43 just four minutes after Carolina's big run.

The Gamecocks were unable to string together scores and stops for most of the final 20 minutes, but were able to catch their breath when Moody suffered an apparent hamstring injury and had to leave the game with five minutes left to play. Without their senior leader, the Rebels went without a point for the final four minutes of regulation.

Seeing daylight, Carolina ran off an 11-0 run in that same stretch, and would find themselves tied at 66 with just a 45 seconds to play. Moody would re-enter the game and found Perez in the corner for a 3, but he would miss his first attempt of the day and Carolina had the final possession of the period. Duane Notice drove the lane with six seconds to play for a contested layup, but his attempt rolled off the right side the game would go to overtime.

Off the tip in overtime, the Gamecocks would be assertive and earned the early 70-68 lead behind a 3-pointer from Duane Notice. The lead would grow to four after a pair of free throws from Jamall Gregory, but the Rebs went for four straight to tie the game at 72 with just 53 seconds remaining.

As Gamecock fans have come to expect after four years, it would be an effort play from Michael Carrera that ultimately put a pin on the comeback. He connected on a tough three-point play on the team's very next possession, collecting a jumbled pass in the key, drawing contact on a fade-away jumper and making the shot. The senior then leapt up to collect a blocked 3-pointer on the Ole Miss end and made the next two free throws to make it a two-possession game with 10 seconds left and tie the improbable win.

**GAME 19 - TENNESSEE 78, CAROLINA 69**  
**JAN. 23, 2016/KNOXVILLE, TENN.**

**KNOXVILLE, Tenn.** - A career day from Tennessee's Kevin Punter would be too much to overcome for the No. 24/18 South Carolina Gamecocks, who fell to the Vols 78-69 Saturday afternoon. Michael Carrera scored a season-high 22 points but was countered by Punter's career-high 36, 27 that came in the second half alone. Carolina falls back to 17-2 overall and 4-2 in the SEC, Tennessee is 10-9, 3-4 in conference play.

Chris Silva paced the team early on, scoring six of the team's first 10 points and pulling down four of its first eight rebounds. Both teams needed time early to adjust to the physicality of the game, and two would combine for just eight field goals in the first eight minutes of action. Tennessee took advantage of 12-straight missed field goals for the Gamecocks and built its widest margin of the half with a 19-11 with seven minutes remaining in the period.

Despite the lack of scoring from the Gamecocks, Tennessee would not be able to take full advantage. It would only outscore Carolina 9-1 in the eight minutes between field goals, and would only stake itself out to the eight-point lead before PJ Dozier broke the spell with a layup at the 6:27 mark. The basket would open things up for the team, as it led to a 7-0 run that got the Gamecocks back in the mix in the final five minutes of action.

The Vols tried to pull away one last time before the break, but three more points from Silva and a 3-pointer by Michael Carrera made it a 29-28 UT lead at halftime. Silva would finish with nine points and five rebounds in the half, but ten turnovers and a 33 percent success rate from the floor kept the Gamecocks from taking the lead at any point in the first 20 minutes.

A pair of 3s from the Volunteers opened the second half and forced an early South Carolina timeout. The Gamecocks rallied back behind three-point plays inside from Laimonas Chatkevicius and Carrera, but Tennessee hit its third and fourth 3s of the first four minutes to carry a 43-36 lead into the first media timeout. In total, the home side converted its first seven attempts from 3 in the second half to push the lead into double digits with nine minutes to play (58-47).

Kevin Punter, the conference's second-leading scorer, paced Tennessee in the second half. He accounted for 14 of the team's first 29 points, all coming in just 10 minutes of playing time for the senior. After back-to-back baskets from Carolina cut the UT down to 58-53, the Vols took advantage of mental mistakes and scored nine straight points in just over two minutes to push the lead back into double digits with five minutes to go.

South Carolina rallied back within six, 68-62, with 2:24 still remaining, but Punter would convert ten straight free throws over the next two minutes to put any shot at back-to-back comebacks to rest for Carolina.

**GAME 20 - CAROLINA 84, MISS. STATE 74**  
**JAN. 26, 2016/COLONIAL LIFE ARENA**

**COLUMBIA, S.C.** - Senior Michael Carrera put on a sublime performance Tuesday night, scoring a career-high 34 points to go with 15 rebounds as the Gamecocks held off Mississippi State, 84-74. His 20 second-half points helped to stave off a pair of comeback attempts by the Bulldogs (8-11, 1-6 SEC) and pushed the Gamecocks up to 18-2 (5-2 SEC), the program's best 20-game start to a season since 2003-04 and the most total wins in a season since 2008-09.

With his eye-popping stat line, Carrera became the first Gamecock to reach at least 30 points with 15 rebounds in a game since the team joined the SEC in 1992. The two offenses struggled from the field over the first five minutes, combining to hit just three of its first 18 attempts from the floor. A four-minute span without a point from the Bulldogs helped South Carolina erase a 5-1 deficit and take a 7-5 lead at the first media timeout. The lead would grow to 20-9 after Mississippi State turned the ball over six times and scored just two points from the 13:50 until the 8:11 mark.

A quick 7-0 answer from the visitors would bring a timeout from Carolina's bench just over a minute later, with the lead cut to 20-16. The Bulldogs appeared poised to grab all the momentum after a big 3-pointer and three-point play off a highlight-reel dunk from Quinnray Weatherspoon cut Carolina's lead to just 25-22. The Gamecocks would play answer back with the exact same combo, getting a 3 from Duane Notice followed immediately by a three-point play from PJ Dozier to cool off MSU.

The Gamecocks would hold on to a comfortable two-possession lead for the final four minutes of play. Carrera sent the 12,764 fans in attendance into the halftime break happy after a buzzer-beating jumper to stake the team to a 43-34 lead at intermission. Carolina's thorough domination of the boards played a key factor in the half, as its 26-12 advantage in rebounds led to just five second-chance points and 10 points in the paint for Mississippi State.

Out of the break, the Bulldogs were forced into an early timeout after a 5-1 start for Carolina, highlighted by a wide-open 3 from Carrera. Fouls bogged both teams early in the period - both sides were in the bonus with more than 12 minutes to play and Notice, Dozier and Chris Silva were each saddled with four fouls before ten minutes had passed in the period.

Mississippi State was able to work itself back into contention thanks to hot shooting from 3-point range, and used a 12-2 run in less than four minutes to bring the deficit to two, 55-53, with ten minutes to go. Carrera would be a one-man momentum killer, converting an unbelievable three-possession span that kept the encroaching Bulldogs at bay. He blocked a shot on one end, hit a contested 3 in transition on the other, added a layup on the next possession and capped the run off with a three-point play on the possession after that.

The senior's efforts pushed Carolina's lead back to 65-57, but MSU's Malik Newman was ready to counter on the other end. The freshman hit 4-of-6 3s in the second half alone and kept the Bulldogs snapping at Carolina's heels. As a team, the visitors made 8-of-15 3s in the second half but just 4-of-20 two-point field goals, a fact that hurt them down the stretch when the 3s stopped falling.

After a Mississippi State dunk with 4:40 to go made it just a 73-69 lead for Carolina, the combo of Carrera and Notice at the free throw line and a cold snap from the field put the Bulldogs away for good. Following the dunk, MSU went 2-of-10 shooting the rest of the way and the Gamecock lead swelled back into double digits and stayed there for the final margin.

**GAME 18**



Official Basketball Box Score - Game Totals - Final Statistics  
**South Carolina vs Ole Miss**  
 1/19/16 6 PM at Oxford, Miss./The Pavilion at Ole Miss

**South Carolina 77 • 17-1, 4-1 SEC**

| #  | Player               | Total |     | 3-Ptr |     | Rebounds |     | PF | TP | A TO | Blk | Stl | Min |       |     |
|----|----------------------|-------|-----|-------|-----|----------|-----|----|----|------|-----|-----|-----|-------|-----|
|    |                      | FG    | FGA | FG    | FGA | Off      | Def |    |    |      |     |     |     | Total |     |
| 14 | CHATKEVICIUS, L.     | 5     | 9   | 0     | 0   | 7        | 5   | 5  | 10 | 3    | 17  | 0   | 1   | 35    |     |
| 24 | CARRERA, Michael     | 6     | 8   | 0     | 0   | 7        | 3   | 6  | 9  | 2    | 19  | 2   | 2   | 30    |     |
| 25 | KACINAS, Mindaugas   | 5     | 6   | 0     | 0   | 2        | 5   | 7  | 0  | 10   | 0   | 1   | 1   | 29    |     |
| 00 | THORNWELL, Sindarius | 1     | 15  | 0     | 3   | 3        | 0   | 2  | 3  | 5    | 6   | 3   | 0   | 41    |     |
| 15 | DOZIER, PJ           | 2     | 7   | 0     | 3   | 2        | 6   | 3  | 4  | 2    | 6   | 3   | 4   | 19    |     |
| 01 | STROMAN, Marcus      | 0     | 1   | 0     | 0   | 0        | 1   | 1  | 4  | 0    | 2   | 1   | 0   | 15    |     |
| 04 | GREGORY, Jamall      | 1     | 1   | 0     | 0   | 2        | 2   | 5  | 4  | 4    | 2   | 0   | 0   | 18    |     |
| 10 | NOTICE, Duane        | 5     | 13  | 4     | 8   | 0        | 0   | 0  | 0  | 2    | 14  | 1   | 2   | 27    |     |
| 20 | MCKIE, Justin        | 0     | 1   | 0     | 0   | 0        | 0   | 0  | 0  | 0    | 0   | 0   | 0   | 4     |     |
| 30 | SILVA, Chris         | 1     | 1   | 0     | 0   | 1        | 1   | 4  | 2  | 0    | 0   | 0   | 0   | 7     |     |
|    | Team                 |       |     |       |     |          | 7   | 3  | 10 |      |     |     |     |       |     |
|    | Totals               | 26    | 62  | 4     | 14  | 21       | 31  | 18 | 31 | 49   | 24  | 16  | 15  | 3     | 225 |

FG % 1st Half: 12-31 38.7% 2nd half: 12-27 44.4% OT: 2-4 50.0% Game: 26-62 41.9% Deadball  
 3FG % 1st Half: 1-7 14.3% 2nd half: 2-5 40.0% OT: 1-2 50.0% Game: 4-14 28.6% Rebounds  
 FT % 1st Half: 4-7 57.1% 2nd half: 11-17 64.7% OT: 6-7 85.7% Game: 21-31 67.7% 3.1

**Ole Miss 74 • 12-6, 2-4 SEC**

| #  | Player                | Total |     | 3-Ptr |     | Rebounds |     | PF | TP | A TO | Blk | Stl | Min |       |     |
|----|-----------------------|-------|-----|-------|-----|----------|-----|----|----|------|-----|-----|-----|-------|-----|
|    |                       | FG    | FGA | FG    | FGA | Off      | Def |    |    |      |     |     |     | Total |     |
| 05 | Hymon, Marcanvis      | 3     | 9   | 0     | 4   | 1        | 3   | 6  | 9  | 4    | 10  | 0   | 2   | 3     | 42  |
| 12 | Gielo, Tomas          | 3     | 12  | 2     | 9   | 1        | 1   | 2  | 3  | 5    | 9   | 2   | 0   | 0     | 26  |
| 13 | Perez, Anthony        | 5     | 8   | 4     | 5   | 2        | 3   | 3  | 6  | 5    | 10  | 0   | 3   | 0     | 37  |
| 14 | Brooks, Rasheed       | 0     | 10  | 0     | 8   | 2        | 4   | 4  | 5  | 2    | 4   | 1   | 0   | 4     | 38  |
| 42 | Moody, Stefan         | 8     | 13  | 4     | 9   | 4        | 4   | 4  | 3  | 24   | 5   | 2   | 0   | 0     | 39  |
| 02 | Escobar, J.T.         | 0     | 0   | 0     | 0   | 0        | 0   | 0  | 0  | 1    | 0   | 0   | 0   | 0     | 4   |
| 03 | Davis, Terence        | 2     | 5   | 0     | 2   | 3        | 1   | 2  | 3  | 7    | 2   | 1   | 0   | 0     | 25  |
| 20 | Fitzpatrick-Dorsey, D | 3     | 4   | 0     | 0   | 0        | 0   | 0  | 0  | 6    | 3   | 1   | 0   | 2     | 12  |
| 25 | Brutus, Terry         | 0     | 0   | 0     | 0   | 0        | 0   | 1  | 2  | 0    | 0   | 0   | 0   | 0     | 6   |
|    | Team                  |       |     |       |     |          | 3   | 4  | 7  |      |     |     |     |       |     |
|    | Totals                | 24    | 61  | 10    | 33  | 16       | 27  | 12 | 25 | 37   | 25  | 14  | 10  | 4     | 225 |

FG % 1st Half: 13-30 43.3% 2nd half: 8-23 34.8% OT: 3-8 37.5% Game: 24-61 39.3% Deadball  
 3FG % 1st Half: 7-18 38.9% 2nd half: 2-12 16.7% OT: 0-4 0.0% Game: 10-32 31.3% Rebounds  
 FT % 1st Half: 6-7 85.7% 2nd half: 8-18 44.4% OT: 2-2 100.0% Game: 16-27 59.3% 4

Officials: Pat Adams, Karl Hess, Joe DeRosa  
 Technical fouls: South Carolina-None. Ole Miss-None.  
 Attendance: 7427

| Score by periods | 1st | 2nd | OT | Total |
|------------------|-----|-----|----|-------|
| South Carolina   | 29  | 37  | 11 | 77    |
| Ole Miss         | 39  | 27  | 8  | 74    |

In Off 2nd Fast  
 Points Paint T/O Chance Break Bench  
 SC 40 11 19 7 20  
 OM 26 9 13 8 13

Score tied - 3 times.  
 Lead changed - 9 times.

**GAME 19**



Official Basketball Box Score - Game Totals - Final Statistics  
**South Carolina vs Tennessee**  
 01/23/16 12:01 p.m. at Knoxville, Tenn. (Thompson-Boling Arena)

**South Carolina 69 • 17-2, 4-2 SEC**

| #  | Player               | Total |     | 3-Ptr |     | Rebounds |     | PF | TP | A TO | Blk | Stl | Min |       |    |     |
|----|----------------------|-------|-----|-------|-----|----------|-----|----|----|------|-----|-----|-----|-------|----|-----|
|    |                      | FG    | FGA | FG    | FGA | Off      | Def |    |    |      |     |     |     | Total |    |     |
| 14 | CHATKEVICIUS, L.     | 2     | 6   | 0     | 4   | 4        | 3   | 1  | 4  | 3    | 8   | 1   | 2   | 24    |    |     |
| 24 | CARRERA, Michael     | 8     | 14  | 2     | 4   | 4        | 2   | 6  | 8  | 2    | 22  | 0   | 2   | 0     | 28 |     |
| 25 | KACINAS, Mindaugas   | 1     | 5   | 0     | 1   | 0        | 3   | 4  | 2  | 0    | 0   | 0   | 1   | 28    |    |     |
| 00 | THORNWELL, Sindarius | 1     | 8   | 0     | 3   | 0        | 0   | 0  | 1  | 2    | 4   | 5   | 0   | 31    |    |     |
| 15 | DOZIER, PJ           | 2     | 5   | 0     | 1   | 2        | 2   | 2  | 4  | 6    | 3   | 0   | 1   | 17    |    |     |
| 01 | STROMAN, Marcus      | 0     | 1   | 0     | 0   | 1        | 0   | 1  | 1  | 0    | 0   | 0   | 0   | 12    |    |     |
| 04 | GREGORY, Jamall      | 1     | 1   | 0     | 0   | 1        | 0   | 1  | 3  | 2    | 0   | 0   | 0   | 1     |    |     |
| 10 | NOTICE, Duane        | 5     | 8   | 2     | 4   | 2        | 3   | 4  | 15 | 5    | 1   | 0   | 0   | 27    |    |     |
| 20 | MCKIE, Justin        | 1     | 3   | 0     | 0   | 2        | 0   | 2  | 2  | 1    | 2   | 0   | 0   | 3     |    |     |
| 23 | COBB, Eric           | 0     | 1   | 0     | 0   | 0        | 1   | 2  | 0  | 0    | 0   | 0   | 0   | 2     |    |     |
| 30 | SILVA, Chris         | 4     | 8   | 0     | 0   | 3        | 2   | 5  | 3  | 11   | 0   | 1   | 1   | 21    |    |     |
|    | Team                 |       |     |       |     |          | 1   | 0  | 1  |      |     |     |     |       |    |     |
|    | Totals               | 25    | 60  | 4     | 14  | 15       | 23  | 16 | 18 | 34   | 24  | 69  | 11  | 17    | 2  | 200 |

FG % 1st Half: 8-24 33.3% 2nd half: 17-36 47.2% Game: 25-60 41.7% Deadball  
 3FG % 1st Half: 2-7 28.6% 2nd half: 2-7 28.6% Game: 4-14 28.6% Rebounds  
 FT % 1st Half: 10-16 62.5% 2nd half: 5-7 71.4% Game: 15-23 65.2%

**Tennessee 78 • 10-9, 3-4 SEC**

| #  | Player             | Total |     | 3-Ptr |     | Rebounds |     | PF | TP | A TO | Blk | Stl | Min |       |    |     |
|----|--------------------|-------|-----|-------|-----|----------|-----|----|----|------|-----|-----|-----|-------|----|-----|
|    |                    | FG    | FGA | FG    | FGA | Off      | Def |    |    |      |     |     |     | Total |    |     |
| 04 | Moore, Armani      | 1     | 4   | 0     | 0   | 2        | 1   | 5  | 6  | 4    | 4   | 4   | 5   | 31    |    |     |
| 05 | Schofield, Admiral | 2     | 3   | 1     | 1   | 2        | 1   | 2  | 3  | 3    | 7   | 1   | 2   | 0     | 22 |     |
| 00 | Punter, Kevin      | 8     | 16  | 1     | 11  | 14       | 15  | 0  | 1  | 3    | 36  | 1   | 3   | 0     | 45 |     |
| 04 | Huubs III, Robert  | 2     | 8   | 0     | 1   | 8        | 4   | 4  | 8  | 1    | 12  | 0   | 2   | 0     | 38 |     |
| 24 | Baulkman, Devon    | 2     | 6   | 1     | 3   | 0        | 1   | 2  | 3  | 0    | 5   | 4   | 2   | 0     | 29 |     |
| 02 | Kasongo, Ray       | 0     | 0   | 0     | 0   | 0        | 2   | 2  | 0  | 0    | 0   | 0   | 0   | 0     | 4  |     |
| 11 | Alexander, Kyle    | 1     | 1   | 0     | 0   | 1        | 3   | 3  | 6  | 2    | 2   | 0   | 1   | 0     | 8  |     |
| 15 | Mostella, Detrick  | 3     | 7   | 2     | 5   | 2        | 0   | 2  | 2  | 10   | 1   | 1   | 0   | 0     | 26 |     |
| 23 | Reese, Derek       | 0     | 1   | 0     | 0   | 0        | 1   | 2  | 3  | 5    | 0   | 0   | 1   | 1     | 16 |     |
| 25 | Phillips, Shembari | 0     | 0   | 0     | 0   | 2        | 0   | 0  | 0  | 2    | 0   | 0   | 0   | 0     | 1  |     |
|    | Team               |       |     |       |     |          | 0   | 0  | 0  |      |     |     |     |       |    |     |
|    | Totals             | 19    | 46  | 10    | 21  | 30       | 32  | 11 | 23 | 34   | 21  | 78  | 11  | 18    | 3  | 200 |

FG % 1st Half: 7-22 31.8% 2nd half: 12-24 50.0% Game: 19-46 41.3% Deadball  
 3FG % 1st Half: 1-9 11.1% 2nd half: 9-12 75.0% Game: 10-21 47.6% Rebounds  
 FT % 1st Half: 14-16 87.5% 2nd half: 16-16 100.0% Game: 30-32 93.8%

Officials: Lee Cassell, Jacyn Goble, Doug Simons  
 Technical fouls: South Carolina-None. Tennessee-Schofield, Admiral.  
 Attendance: 13928

| Score by periods | 1st | 2nd | Total |
|------------------|-----|-----|-------|
| South Carolina   | 28  | 41  | 69    |
| Tennessee        | 29  |     |       |

**GAME 21 - CAROLINA 78, ALABAMA 64**  
**JAN. 30, 2016/COLONIAL LIFE ARENA**

**COLUMBIA, S.C.** - The RV/22 South Carolina men's basketball team earned a hard-fought win over Alabama (11-9, 2-6 SEC) Saturday night, winning 78-64. Michael Carrera's second-straight game with a double-double led the way, with Sindarius Thornwell and Chris Silva joining him in double figures. Now at 19-2, 6-2 in conference play, the Gamecocks have their highest win total for a season in seven years.

The upswell of emotion from the sold-out Colonial Life Arena personified the Gamecocks' energy from the opening tip. The Garnet and Black were flying around on both ends of the court, and built a 12-5 lead early behind a 5-of-7 start from the field in the first three minutes. A pair of Alabama turnovers fed into the opening salvo, the first led to a 3 in the corner from Mindaugas Kacinas and the second would be a picked-off inbound pass from Kacinas that scored a layup and a foul.

The Tide were able to slow down the pace and erased the early advantage. The Gamecocks were finding looks from the field, but made just one field goal in an eight-minute stretch and missed six free throws in that same span. Alabama would tie things up at 15-15 with 13 minutes still to play, and after a grinding five-minute stretch after that it would take first lead at 20-19.

The visitor's lead would last just 19 seconds thanks to an immediate answer from Michael Carrera. A 3 from the senior sparked an 11-2 Gamecocks run that put them back ahead 30-22 heading into the final four minutes of the period. A 3 off a bank shot from Sindarius Thornwell with 37 seconds left to play gave Carolina its largest lead of the night, 35-26, heading into the break. Thornwell would lead all scorers in the half with 10 points, and his five rebounds also led the way. Carolina's defense held Alabama to just 7-of-28 from the floor in the half, including four different stretches where the Tide missed at least four straight shots.

A basket from Chris Silva to start the half gave Carolina its first double-digit lead of the game, but Alabama would soon bring it back to a five with 14:24 to play. A 14-5 run after that, keyed by a Duane Notice 3, would put the early comeback attempt on the back burner and staked Carolina to a 59-45 lead just four minutes later.

In a game that was physical from the tip, both offenses had slow nights, but foul troubles for Alabama would grind down its depth and give the Gamecocks 46 shots at the line (27 in the second half). It would also force the Tide defense to commit to a zone lock, which would be punished over a key stretch by Carolina. Laimonas Chatkevicius and Mindaugas Kacinas worked the high-low post game for baskets on three-straight possessions, and a 3 from Carrera would force the visitors to move back to man-to-man.

Retin Obasohan did everything he could to keep his side in contention, scoring ten straight points for the Tide in a three minute span. It would not be enough, as the rest of his team shot just 32 percent (9-of-28) in the second half. He picked up his fifth foul off a technical with a minute to go, becoming the fourth "Bama" player to be disqualified, and the Gamecocks salted the game away at the foul line.

**GAME 22 - GEORGIA 69, CAROLINA 56**  
**FEB. 2, 2016/ATHENS, GA.**

**ATHENS, Ga.** - The No. 25/23 South Carolina men's basketball team was unable to overcome first-half offensive woes and lost at Georgia Tuesday night, 69-56. The Bulldogs (12-7, 5-4 SEC) held off numerous second-half rallies from the Gamecocks (19-3, 6-3) and had four players reach double figures in scoring. Sindarius Thornwell and Michael Carrera finished with double-doubles for Carolina.

It was a slow start to the night for the visiting Gamecocks on the offensive end. The team started 0-of-5 from the field and sat at just 3-of-20 through the first 16 minutes of action. Thankfully for Carolina, the Bulldogs would not take full advantage and led just 23-16 when the Gamecocks broke a five-minute field goal drought with three straight makes to take it into the final three minutes of the half. A pair of baskets from Georgia's Yante Maten pushed the lead up to double digits heading into halftime, 33-23.

The Gamecocks shot just 6-of-28 (21.4 percent) in the first half. Sindarius Thornwell led the team with nine points and five rebounds, Michael Carrera pitched in eight points, four rebounds and three blocks. Georgia had a pair of scorers reach double figures in the period, with Maten and Kenny Gaines sharing the half's scoring lead at 10 points apiece.

Georgia's lead grew to 13 after a 3-pointer from J.J. Frazier opened the second half, but the Gamecocks weathered the storm and cut it back to a two-possession game thanks to an 8-0 run. In the span of just three possessions, Duane Notice and Thornwell hit 3s and Carrera added a jumper to cut it to 39-34 with 15:55 still to go in the game.

While the Gamecocks were able to pare down the big lead, it would be unable to string together enough stops to get over the hump. The team came all the way back to two, 50-48, with six minutes left, but Georgia responded with two quick baskets. Three minutes later, Frazier hit a 3-pointer to extend the lead back up to seven. He would provide the dagger in the waning minutes, taking a pass off an offensive rebound and hitting another 3 to push the Bulldog lead to 62-53, its largest margin since 17:11 in the period.

After starting the second half hitting 9-of-16 field goals, the Gamecock offense cooled down at an inopportune time. The team made just one field goal in the final four minutes of the game, allowing Georgia to push back into a double-digit lead before the final horn.

**GAME 18 - CAROLINA 81, TEXAS A&M 78**  
**FEB. 6, 2016/COLLEGE STATION, TEXAS**

**COLLEGE STATION, Texas** - The No. 25/23 South Carolina men's basketball team earned its signature win of an already sterling season Saturday afternoon, upsetting No.8 Texas A&M on its home court, 81-78. The win gives Carolina (20-3, 7-3 SEC) its first 20-win season since 2008-09 and its first win ever in College Station. Sindarius Thornwell flirted with a triple-double in the victory, scoring a season-high 25 points with nine assists and six rebounds. It was South Carolina's first road win against a ranked opponent since 2010, and the first over a top 10 team since 2006.

Texas A&M (18-5, 7-3) opened the game with a haymaker, taking an 8-0 lead and forcing a timeout before two minutes had come off the clock. The Gamecocks were able to not just survive the open to the game, but would flip the script in short order and took their first lead at 12-11 less than four minutes later. That early comeback expanded out over a 17-5 run from 15:25 until nine minutes remained, and it would be Carolina that forced a timeout after a Sindarius Thornwell 3-pointer made it 24-16. The Aggies went 2-of-7 from the field and committed four turnovers during that time period, including three turnovers in a span of just over a minute.

After tightening up its ball control, Texas A&M fought back in the closing six minutes. A 3 from Alex Caruso gave the home team a brief 27-25 lead before Michael Carrera answered him with a 3 on the other end. All told, the two sides traded the lead back and forth seven times in the last four minutes of the half, but it would be Aggies who would hold the 41-40 advantage when the final horn sounded.

The Gamecocks made five of their final six attempts from the field, and were led in scoring by Thornwell's 14 points. The final stretch was a microcosm for just how locked in both offenses were in the final section of the period. The Aggies shot 52 percent overall and 57 percent from 3 (8-of-14). Carolina was an even 50 percent from the field and made an eye-popping 7-of-10 3s.

Texas A&M took a 55-50 lead six minutes into the second half, but the Gamecocks leaned on their experience from early in the game and would not shy away. After Carolina tied things up at 57, the Aggies again pushed ahead by two possessions but were reeled in again. This time, though, it would be the Gamecocks who seized control of the game.

Back-to-back scores from Mindaugas Kacinas put the visitors ahead 68-65, and a 11-0 run out of a 70-68 A&M lead gave the Gamecocks their largest lead of the night with just 2:24 left on the clock. Thornwell scored the final four points of that run, but it would not decide the game just yet.

The Aggies methodically chipped away at the lead with an 8-1 run that spanned just over two minutes. Alex Caruso's three-point play with 20 seconds remaining in regulation sent the fans at Reed Arena into a frenzy. Nursing just a 80-78 lead and needing to inbound the ball off Caruso's free throw, the Gamecocks got the ball in and Carrera would make one of two free throws on the other end. PJ Dozier pulled down a missed 3 in Texas A&M's attempt to tie the game up one more time, but Carolina threw the ball away with just four seconds on the clock. The Aggies would not be able to take advantage, turning the ball over in their final possession.

**GAME 21**



Official Basketball Box Score - Game Totals - Final Statistics  
**Alabama vs South Carolina**  
 130/16 p.m. ET at Columbia, S.C. (Colonial Life Arena)

**Alabama 64 • 11-9, 2-6 SEC**

| #  | Player           | Total |      | 3-Ptr |     | Rebounds |     | PF | TP | A  | TO | Blk | Stl | Min |
|----|------------------|-------|------|-------|-----|----------|-----|----|----|----|----|-----|-----|-----|
|    |                  | FG    | FGA  | FG    | FGA | FT       | FTA |    |    |    |    |     |     |     |
| 10 | Taylor, Jimmie   | 0-1   | 0-0  | 0-0   | 0-0 | 3        | 4   | 5  | 0  | 1  | 0  | 1   | 0   | 14  |
| 11 | Hale, Shannon    | 5-17  | 2-9  | 4-4   | 0-2 | 2        | 3   | 16 | 1  | 1  | 0  | 1   | 0   | 23  |
| 01 | Norris, Riley    | 4-12  | 3-7  | 0-0   | 1   | 5        | 6   | 2  | 11 | 1  | 3  | 0   | 0   | 37  |
| 04 | Edwards, Arthur  | 2-8   | 0-4  | 3-4   | 2   | 3        | 5   | 4  | 7  | 1  | 3  | 0   | 1   | 35  |
| 32 | Obasohan, Retin  | 6-10  | 1-2  | 10-13 | 2   | 4        | 6   | 5  | 23 | 4  | 4  | 1   | 3   | 29  |
| 02 | Schaffer, Lawson | 0-0   | 0-0  | 0-0   | 0   | 0        | 0   | 0  | 0  | 0  | 0  | 0   | 0   | 1   |
| 03 | Kessens, Michael | 1-4   | 0-0  | 1-2   | 2   | 4        | 6   | 5  | 3  | 0  | 2  | 1   | 2   | 21  |
| 05 | Coleman, Justin  | 0-5   | 0-2  | 0-0   | 0   | 1        | 1   | 0  | 0  | 4  | 1  | 0   | 0   | 20  |
| 23 | Austin, Brandon  | 0-0   | 0-0  | 0-0   | 0   | 1        | 1   | 1  | 0  | 0  | 2  | 1   | 0   | 7   |
| 24 | Clark, Christian | 0-0   | 0-0  | 0-0   | 0   | 0        | 0   | 0  | 0  | 0  | 1  | 0   | 0   | 1   |
| 35 | Hall, Donta      | 2-3   | 0-0  | 0-2   | 2   | 4        | 6   | 5  | 4  | 1  | 0  | 1   | 0   | 12  |
|    | Team             |       |      |       |     | 4        | 4   | 4  |    |    |    |     |     |     |
|    | Totals           | 20-60 | 6-24 | 18-25 | 14  | 27       | 41  | 30 | 64 | 12 | 16 | 7   | 5   | 200 |

FG % 1st Half: 7-28 25.0% 2nd half: 13-32 40.6% Game: 20-60 33.3%  
 3FG % 1st Half: 3-13 23.1% 2nd half: 3-11 27.3% Game: 6-24 25.0%  
 FT % 1st Half: 9-12 75.0% 2nd half: 9-13 69.2% Game: 18-25 72.0%

**South Carolina 78 • 19-2, 6-2 SEC**

| #  | Player               | Total |      | 3-Ptr |     | Rebounds |     | PF | TP | A  | TO | Blk | Stl | Min |
|----|----------------------|-------|------|-------|-----|----------|-----|----|----|----|----|-----|-----|-----|
|    |                      | FG    | FGA  | FG    | FGA | FT       | FTA |    |    |    |    |     |     |     |
| 3  | CARRERA, Michael     | 3-12  | 2-5  | 12-14 | 5   | 6        | 11  | 3  | 20 | 3  | 3  | 1   | 2   | 31  |
| 24 | KACINAS, Mindaugas   | 3-9   | 1-5  | 1-3   | 1   | 5        | 6   | 1  | 8  | 3  | 0  | 0   | 1   | 33  |
| 30 | SILVA, Chris         | 4-4   | 0-0  | 4-6   | 3   | 3        | 6   | 4  | 12 | 1  | 1  | 3   | 1   | 21  |
| 00 | THORNWELL, Sindarius | 9     | 4-9  | 2-3   | 4-4 | 3        | 7   | 3  | 14 | 0  | 4  | 1   | 0   | 37  |
| 15 | DOZIER, PJ           | 3-9   | 0-2  | 1-3   | 2   | 3        | 5   | 4  | 7  | 2  | 1  | 0   | 1   | 17  |
| 01 | STROMAN, Marcus      | 0-4   | 0-0  | 1-2   | 1   | 5        | 6   | 1  | 1  | 0  | 1  | 0   | 2   | 18  |
| 02 | DOBY, Raymond        | 0-2   | 0-0  | 0-0   | 0   | 0        | 0   | 1  | 0  | 0  | 0  | 1   | 3   |     |
| 20 | NOTICE, Duane        | 2-6   | 1-3  | 2-6   | 1   | 2        | 3   | 1  | 7  | 0  | 0  | 0   | 1   | 28  |
| 14 | CHATKEVICIUS, L.     | 3-5   | 0-1  | 2-4   | 2   | 2        | 4   | 0  | 8  | 1  | 0  | 0   | 0   | 11  |
| 23 | COBB, Eric           | 0-0   | 0-0  | 1-4   | 0   | 1        | 1   | 1  | 1  | 0  | 0  | 0   | 0   | 1   |
|    | Team                 |       |      |       |     | 0        | 1   | 1  |    |    |    |     |     |     |
|    | Totals               | 22-60 | 6-19 | 28-46 | 20  | 30       | 50  | 19 | 78 | 10 | 11 | 5   | 9   | 200 |

FG % 1st Half: 11-29 37.9% 2nd half: 11-31 35.5% Game: 22-60 36.7%  
 3FG % 1st Half: 4-10 40.0% 2nd half: 2-9 22.2% Game: 6-21 28.6%  
 FT % 1st Half: 9-19 47.4% 2nd half: 19-27 70.4% Game: 28-46 60.9%

Officials: Terry Moore, Garrick Shannon, Vladimir Voyard-Tadai  
 Technical fouls: Alabama-Obasohan, Retin. South Carolina-None.  
 Attendance: 18000

| Score by periods | 1st | 2nd | Total |
|------------------|-----|-----|-------|
| Alabama          | 26  | 38  | 64    |
| South Carolina   | 35  | 43  | 78    |

Last FG - UA 2nd-01:25, SC 2nd-01:41.  
 Largest lead - UA by 1 1st-08:32, SC by 15 2nd-09:36.  
 UA led for 00:19. SC led for 37:41. Game was tied for 02:00.

Score tied - 2 times.  
 Lead changed - 2 times.

**GAME 22**



Official Basketball Box Score - Game Totals - Final Statistics  
**S. Carolina vs Georgia**  
 02/02/16 7:00 PM ET at Stageman Coliseum - Athens, Ga.

**S. Carolina 56 • 19-3, 6-3**

| #  | Player               | Total |      | 3-Ptr |     | Rebounds |     | PF | TP | A  | TO | Blk | Stl | Min |
|----|----------------------|-------|------|-------|-----|----------|-----|----|----|----|----|-----|-----|-----|
|    |                      | FG    | FGA  | FG    | FGA | FT       | FTA |    |    |    |    |     |     |     |
| 24 | CARRERA, Michael     | 4-12  | 2-5  | 1-3   | 2   | 8        | 10  | 5  | 11 | 0  | 4  | 3   | 0   | 37  |
| 25 | KACINAS, Mindaugas   | 2-7   | 0-1  | 3-6   | 5   | 1        | 6   | 2  | 7  | 1  | 3  | 0   | 0   | 22  |
| 30 | SILVA, Chris         | 1-2   | 0-0  | 1-1   | 2   | 3        | 5   | 3  | 0  | 2  | 2  | 0   | 0   | 8   |
| 00 | THORNWELL, Sindarius | 9     | 5-15 | 2-8   | 6-6 | 3        | 8   | 11 | 1  | 18 | 1  | 1   | 2   | 37  |
| 15 | DOZIER, PJ           | 2-8   | 0-1  | 0-1   | 0   | 1        | 1   | 4  | 4  | 3  | 2  | 0   | 1   | 24  |
| 01 | STROMAN, Marcus      | 0-1   | 0-0  | 0-0   | 0   | 1        | 1   | 0  | 0  | 0  | 0  | 0   | 0   | 6   |
| 02 | DOBY, Raymond        | 0-0   | 0-0  | 0-0   | 0   | 0        | 0   | 1  | 0  | 0  | 0  | 0   | 1   | 6   |
| 04 | GREGORY, Jamall      | 0-0   | 0-0  | 0-0   | 0   | 1        | 1   | 0  | 0  | 0  | 0  | 1   | 0   | 3   |
| 10 | NOTICE, Duane        | 2-8   | 2-6  | 0-0   | 0   | 1        | 1   | 2  | 6  | 3  | 0  | 1   | 0   | 30  |
| 14 | CHATKEVICIUS, L.     | 2-4   | 1-1  | 2-2   | 0   | 1        | 1   | 3  | 7  | 1  | 1  | 0   | 0   | 22  |
| 20 | MCKIE, Justin        | 0-0   | 0-0  | 0-0   | 0   | 1        | 0   | 0  | 0  | 0  | 0  | 0   | 0   | 2   |
| 23 | COBB, Eric           | 0-0   | 0-0  | 0-0   | 0   | 0        | 0   | 0  | 0  | 0  | 0  | 0   | 0   | 3   |
|    | Team                 |       |      |       |     | 1        | 2   |    |    |    |    |     |     |     |
|    | Totals               | 18-57 | 7-22 | 13-19 | 13  | 25       | 38  | 23 | 56 | 9  | 14 | 9   | 3   | 200 |

FG % 1st Half: 6-28 21.4% 2nd half: 12-29 41.4% Game: 18-57 31.6%  
 3FG % 1st Half: 3-11 27.3% 2nd half: 4-11 36.4% Game: 7-22 31.8%  
 FT % 1st Half: 8-11 72.7% 2nd half: 5-8 62.5% Game: 13-19 68.4%

**Georgia 69 • 12-8, 5-4**

| #  | Player              | Total |      | 3-Ptr |     | Rebounds |     | PF | TP | A  | TO | Blk | Stl | Min |
|----|---------------------|-------|------|-------|-----|----------|-----|----|----|----|----|-----|-----|-----|
|    |                     | FG    | FGA  | FG    | FGA | FT       | FTA |    |    |    |    |     |     |     |
| 01 | MATEN, Yante        | 8-15  | 0-0  | 2-3   | 1   | 7        | 8   | 1  | 18 | 0  | 2  | 4   | 0   | 37  |
| 25 | GENO, Kenny Paul    | 1-3   | 0-2  | 0-0   | 1   | 1        | 2   | 3  | 2  | 0  | 0  | 0   | 1   | 17  |
| 04 | MANN, Charles       | 2-5   | 1-3  | 6-8   | 1   | 3        | 4   | 11 | 3  | 3  | 0  | 1   | 1   | 31  |
| 12 | GAINES, Kenny       | 6-15  | 3-8  | 2-4   | 1   | 6        | 7   | 2  | 17 | 3  | 2  | 1   | 2   | 35  |
| 30 | FRAZIER, J.J.       | 3-11  | 3-8  | 4-6   | 1   | 5        | 6   | 4  | 13 | 5  | 2  | 0   | 4   | 25  |
| 00 | JACKSON II, William | 0-2   | 0-0  | 0-0   | 1   | 0        | 1   | 0  | 1  | 0  | 0  | 0   | 0   | 8   |
| 13 | WILLRIDGE, O'errion | 1-1   | 1-1  | 2-2   | 0   | 1        | 1   | 0  | 5  | 0  | 1  | 1   | 0   | 12  |
| 24 | KESSELER, Houston   | 0-0   | 0-0  | 0-0   | 0   | 1        | 1   | 0  | 0  | 0  | 0  | 0   | 1   | 6   |
| 23 | EDWARDS, Mike       | 0-1   | 0-0  | 1-2   | 2   | 2        | 2   | 1  | 0  | 2  | 0  | 0   | 0   | 16  |
| 34 | COBBE, Derek        | 1-4   | 0-0  | 0-0   | 3   | 4        | 7   | 2  | 2  | 0  | 0  | 0   | 0   | 13  |
|    | Team                |       |      |       |     | 3        | 3   |    |    |    |    |     |     |     |
|    | Totals              | 22-57 | 8-23 | 17-25 | 13  | 30       | 43  | 19 | 69 | 11 | 13 | 9   | 9   | 200 |

FG % 1st Half: 12-29 41.4% 2nd half: 10-28 35.7% Game: 22-57 38.6%  
 3FG % 1st Half: 4-11 36.4% 2nd half: 4-12 33.3% Game: 8-23 34.8%  
 FT % 1st Half: 5-8 62.5% 2nd half: 12-17 70.6% Game: 17-25 68.0%

Officials: Antoinette Petty, Joe DeRosa, Jamie Luckie  
 Technical fouls: S. Carolina-CARRERA, Michael. Georgia-None.  
 Attendance: 6427

| Score by periods | 1st | 2nd | Total |
|------------------|-----|-----|-------|
|------------------|-----|-----|-------|

**GAME 24 - CAROLINA 94, LSU 83**  
**FEB. 10, 2016/COLONIAL LIFE ARENA**

**COLUMBIA, S.C.** - The 20th-ranked South Carolina men's basketball team finds itself in a tie for first place in the SEC after picking up a big home win Wednesday night over LSU, 94-83. Both offenses locked horns in the second half, but 14 second-half points from Michael Carrera and a game-high 24 points from Sindarius Thornwell made the difference as the team remained unbeaten on its home court.

The Gamecocks (21-3, 8-3 SEC) took a big hit early after Carrera picked up two fouls in the first 90 seconds of the game. With the senior forced to watch from the bench, Carolina relied on the trio of Thornwell, Duane Notice and Mindaugas Kacinas to carry them against the Tigers.

LSU (15-9, 8-3) held an early 5-4 lead after a 3 from Antonio Blakeney, but a key turnover sparked a 10-2 run that swung the half in favor of the home side. Holding on to an 8-7 lead with 16:04 to play, Mindaugas Kacinas hit a corner three to push it to a two-possession advantage. As the Tigers went to push the ball up the court off the inbounds pass, Duane Notice snagged a steal and found the ball again after a few passes around the perimeter, hitting another 3 for the team's biggest lead of the half at 14-7.

Four straight missed field goals from the Gamecocks helped LSU claw back to 20-all just five minutes later. When it ran its offense, LSU seemingly could not miss in the opening 13 minutes of action. In that span, the Tigers made 5-of-8 3s and shot 9-of-15 overall to overcome six turnovers.

The Gamecocks were able to push back ahead by five, 34-29, after a jumper for Notice. That two-possession advantage would hold for the remainder of the period, as both teams felt the bite from fouls and lost key players. Including Carrera's early exit, eight of the game's 10 starters sat meaningful minutes and the offenses would bear the brunt of it. LSU would make just 2-of-12 shots in the final six minutes, Carolina 2-of-6.

Thornwell led the Gamecocks with 11 first-half points and the team shot 42 percent from the field. The Tigers made a nearly identical percentage from the field, but hit just 5-of-14 shots at the free throw line. They made up for that with six 3s, despite entering the night averaging just 6.2 per game as a team.

Ben Simmons tore out of the locker room and scored his team's first seven points out of the break, but the Gamecocks answered back with a group effort. Carrera hit a 3 to start Carolina's scoring for the half, and Notice knocked down a pair from deep to immediately answer baskets from LSU. Behind Simmons and a pair of 3s from Keith Hornsby, though, the Tigers brought the game even again at 58 with 11 minutes to go, and Carolina began to feel the lingering effects from the first-half fouls.

Just past the halfway point in the second half, Kacinas, Chris Silva and Laimonas Chatkevicius all sat with four fouls and Carrera and PJ Dozier were stuck with three. The fouls forced Carolina to dig deep into its bench, with Jamall Gregory, Raymond Doby and Eric Cobb pressed into service in a tight game.

Doby came through with a big stretch when the team needed him most, first by picking off a passing and lobbing it ahead to a streaking Dozier. He added a pair of free throws on the next possession, and converted a three-point play after that to help the Gamecocks hang on to a 72-66 lead with seven minutes to play.

His efforts came in a span of divine basketball from both sides. The Gamecocks hit six-straight shots over a span of three minutes, and the Tigers countered with four straight in the same span. Off those six Carolina field goals, three would be successful three-point plays. Both teams would take their best shot at the same time, and the Gamecocks weathered it to hold an 82-78 lead with two minutes to play.

Still holding the crucial two-shot lead (85-81) with a minute left in regulation, it would be up to the home side's press break and free throw shooting to close out the win. It would execute to near-perfection, forcing two turnovers in the final 35 seconds and making 9-of-10 free throws down the stretch to seal the key win.

**GAME 25 - KENTUCKY 89, CAROLINA 62**  
**FEB. 13, 2016/COLONIAL LIFE ARENA**

**COLUMBIA, S.C.** - A sellout crowd made for an exciting atmosphere Saturday as the No. 20 South Carolina Gamecocks (21-4, 8-4 SEC) hosted No. 22/21 Kentucky (19-6, 9-3). The Wildcats built up a big lead late in the first half and rode it to an 89-62 win, snapping the Gamecocks' perfect record at home this season. Michael Carrera led the way for the home team with 25 points and 10 rebounds, but Carolina shot just 32 percent for the game.

The game had a peculiar start, after Kentucky head coach John Calipari was assessed two technical fouls after a South Carolina foul and was ejected. The Gamecocks made just one of the four free throws from the technical, but were able to take an early 8-7 lead after a deep 3 from Carrera. The Wildcats would respond with a 7-0 run over a 90-second span that led to a 16-10 advantage they would never relinquish.

Kentucky was thriving through its rebounding efforts early, seven of its first 10 rebounds came on the offensive end. For the half, the visitors were able to attempt eight extra shots. Carolina had an advantage at the free throw line, but weren't able to take advantage, making just 7-of-15 shots from the stripe in the first half.

South Carolina's offense was forced into settling for mid-range jump shots against Kentucky's size inside, the Wildcats on the other hand were able to space out the defense, slash inside and earn easier looks. Point guard Tyler Ulis exasperated the defense with a trio of shot-clock-beating jumpers and finished the half with 14 points and four assists on 5-of-8 shooting.

The Gamecocks hit field goals on back-to-back possessions just once in the final 14 minutes before halftime; Kentucky accomplished that three times in the final eight minutes to creep further and further ahead. The Wildcat lead expanded out to 18 points in the final minute, and the visitors carried a 42-27 lead into halftime. The Gamecocks shot just 35 percent in the half, and had their third-lowest first-half point total of the season.

Kentucky did not relent after the intermission, pushing the lead up to 24 three minutes in thanks to an 11-0 run. Carolina turnovers fueled the run, as did a 1-of-7 success rate from the field in the first six minutes of action. The lead would grow as large as 34, 77-43, with seven minutes to play, and the Gamecocks would get no closer than 22 after Kentucky's opening run in the second half.

Carrera led the team with 17 second-half points, almost half of the entire team's output (35). He would also lead the Gamecocks with 10 rebounds, good for his seventh double-double of the season. As a team, South Carolina made just 9-of-29 shots in the second half, Kentucky was an even 50 percent (15-30) with six 3s.

**GAME 24**



Official Basketball Box Score - Game Totals - Final Statistics  
**LSU vs South Carolina**  
 2/10/16 7 p.m. ET at Columbia, S.C. (Colonial Life Arena)

**LSU 83 • 15-9, 8-3 SEC**

| #      | Player               | Total |     | 3-Ptr |     | Rebounds |     |     | PF | TP | A  | TO | Blk | Stl | Min |
|--------|----------------------|-------|-----|-------|-----|----------|-----|-----|----|----|----|----|-----|-----|-----|
|        |                      | FG    | FGA | FG    | FGA | Off      | Def | Tot |    |    |    |    |     |     |     |
| 21     | SIMMONS, Ben         | 8     | 12  | 0     | 0   | 4        | 2   | 4   | 6  | 2  | 2  | 2  | 0   | 0   | 32  |
| 32     | VICTOR II, Craig     | 1     | 4   | 0     | 0   | 4        | 2   | 3   | 5  | 5  | 6  | 2  | 0   | 2   | 1   |
| 02     | BLAKENEY, Antonio    | 8     | 14  | 4     | 6   | 2        | 1   | 2   | 2  | 2  | 2  | 0  | 3   | 0   | 37  |
| 04     | HORNBSBY, Keith      | 5     | 11  | 3     | 7   | 1        | 2   | 1   | 4  | 5  | 4  | 14 | 3   | 1   | 0   |
| 05     | QUARTERMAN, Tim      | 2     | 7   | 0     | 5   | 3        | 4   | 2   | 4  | 6  | 5  | 7  | 3   | 3   | 0   |
| 00     | SAMPSON, Brandon     | 0     | 2   | 0     | 1   | 0        | 0   | 0   | 0  | 0  | 0  | 1  | 0   | 0   | 3   |
| 03     | ROBINSON III, Elbert | 1     | 1   | 0     | 0   | 0        | 0   | 0   | 2  | 2  | 0  | 0  | 0   | 0   | 3   |
| 05     | GRAY, Josh           | 2     | 6   | 0     | 0   | 1        | 0   | 0   | 2  | 4  | 1  | 1  | 1   | 0   | 9   |
| 15     | PATTERSON, Jaly      | 2     | 2   | 2     | 2   | 0        | 0   | 1   | 1  | 2  | 6  | 0  | 0   | 0   | 5   |
| 20     | BRIDGEWATER, Brian   | 0     | 2   | 0     | 0   | 2        | 2   | 0   | 2  | 1  | 2  | 0  | 0   | 0   | 8   |
| 21     | EPPS, Aaron          | 0     | 0   | 0     | 0   | 0        | 1   | 1   | 3  | 0  | 0  | 0  | 0   | 1   | 11  |
|        | Team                 | 3     | 2   | 5     |     |          |     |     |    |    |    |    |     |     | 1   |
| Totals |                      | 29    | 61  | 9     | 21  | 16       | 28  | 33  | 30 | 83 | 16 | 12 | 5   | 4   | 200 |

FG % 1st Half: 12-28 42.9% 2nd half: 17-33 51.5% Game: 29-61 47.5% Deadball Rebounds 5.3  
 3FG % 1st Half: 6-14 42.9% 2nd half: 3-7 42.9% Game: 9-21 42.9%  
 FT % 1st Half: 5-14 35.7% 2nd half: 11-14 78.6% Game: 16-28 57.1%

**South Carolina 94 • 21-3, 8-3 SEC**

| #      | Player               | Total |     | 3-Ptr |     | Rebounds |     |     | PF | TP | A  | TO | Blk | Stl | Min |
|--------|----------------------|-------|-----|-------|-----|----------|-----|-----|----|----|----|----|-----|-----|-----|
|        |                      | FG    | FGA | FG    | FGA | Off      | Def | Tot |    |    |    |    |     |     |     |
| 24     | CARRERA, Michael     | 6     | 9   | 1     | 2   | 3        | 4   | 2   | 4  | 6  | 3  | 16 | 0   | 1   | 2   |
| 25     | KACINAS, Mindaugas   | 2     | 5   | 1     | 1   | 2        | 2   | 4   | 6  | 5  | 6  | 2  | 1   | 0   | 0   |
| 30     | SILVA, Chris         | 2     | 3   | 0     | 0   | 1        | 3   | 2   | 3  | 5  | 5  | 0  | 2   | 0   | 11  |
| 00     | THORNWELL, Sindarius | 6     | 15  | 1     | 5   | 1        | 5   | 6   | 1  | 24 | 5  | 3  | 1   | 1   | 36  |
| 15     | DOZIER, PJ           | 5     | 11  | 0     | 2   | 2        | 0   | 1   | 1  | 4  | 12 | 3  | 0   | 0   | 19  |
| 01     | STROMAN, Marcus      | 0     | 0   | 0     | 0   | 3        | 3   | 3   | 3  | 0  | 0  | 0  | 0   | 0   | 12  |
| 04     | DOBY, Raymond        | 1     | 2   | 0     | 0   | 3        | 3   | 0   | 0  | 1  | 5  | 1  | 1   | 0   | 7   |
| 04     | GREGORY, Jamall      | 1     | 2   | 0     | 0   | 1        | 1   | 2   | 1  | 2  | 3  | 1  | 0   | 1   | 18  |
| 10     | NOTICE, Duane        | 5     | 10  | 4     | 8   | 1        | 2   | 0   | 1  | 12 | 5  | 0  | 0   | 0   | 29  |
| 14     | CHATKEVICIUS, L.     | 2     | 5   | 0     | 1   | 2        | 2   | 3   | 4  | 6  | 1  | 1  | 1   | 0   | 20  |
| 23     | COBB, Eric           | 0     | 0   | 0     | 0   | 0        | 0   | 0   | 0  | 0  | 0  | 0  | 0   | 0   | 1   |
|        | Team                 | 4     | 4   |       |     |          |     |     |    |    |    |    |     |     | 0   |
| Totals |                      | 30    | 62  | 7     | 19  | 27       | 36  | 26  | 94 | 16 | 9  | 3  | 8   | 200 |     |

FG % 1st Half: 13-31 41.9% 2nd half: 17-31 54.8% Game: 30-62 48.4% Deadball Rebounds 6.2  
 3FG % 1st Half: 3-11 27.3% 2nd half: 4-8 50.0% Game: 4-8 50.0%  
 FT % 1st Half: 10-15 66.7% 2nd half: 17-21 81.0% Game: 27-36 75.0%

Officials: Pat Adams, Joe Lindsay, John Hampton  
 Technical fouls: LSU-None, South Carolina-None.  
 Attendance: 16009

| Score by periods | 1st | 2nd | Total |
|------------------|-----|-----|-------|
| LSU              | 35  | 48  | 83    |
| South Carolina   | 39  | 55  | 94    |

Last FG - LSU 2nd-00:07, SC 2nd-00:04. Score tied - 6 times.  
 Largest lead - LSU by 2 1st-10:26, SC by 11 2nd-00:13. Lead changed - 4 times.  
 LSU led for 00:46, SC led for 36:19. Game was tied for 02:55.

**GAME 25**



Official Basketball Box Score - Game Totals - Final Statistics  
**Kentucky vs South Carolina**  
 2/13/16 12 p.m. ET at Columbia, S.C. (Colonial Life Arena)

**Kentucky 89 • 19-6, 9-3 SEC**

| #      | Player            | Total |     | 3-Ptr |     | Rebounds |     |     | PF | TP | A  | TO | Blk | Stl | Min |
|--------|-------------------|-------|-----|-------|-----|----------|-----|-----|----|----|----|----|-----|-----|-----|
|        |                   | FG    | FGA | FG    | FGA | Off      | Def | Tot |    |    |    |    |     |     |     |
| 00     | Marcus Lee        | 5     | 9   | 0     | 0   | 1        | 1   | 6   | 7  | 13 | 2  | 11 | 0   | 2   | 2   |
| 35     | Derek Willis      | 3     | 4   | 0     | 0   | 0        | 2   | 2   | 4  | 9  | 0  | 0  | 1   | 1   | 18  |
| 03     | Tyler Ulis        | 7     | 14  | 4     | 8   | 9        | 11  | 0   | 0  | 0  | 1  | 27 | 12  | 1   | 0   |
| 13     | Isaiah Briscoe    | 4     | 8   | 0     | 1   | 2        | 3   | 1   | 4  | 5  | 3  | 10 | 3   | 5   | 0   |
| 23     | Jamal Murray      | 9     | 21  | 4     | 11  | 4        | 6   | 1   | 4  | 5  | 0  | 26 | 1   | 2   | 0   |
| 01     | Skal Labissiere   | 2     | 4   | 0     | 0   | 0        | 0   | 1   | 0  | 1  | 4  | 4  | 0   | 1   | 16  |
| 04     | Charles Matthews  | 1     | 3   | 0     | 0   | 0        | 2   | 3   | 5  | 1  | 2  | 1  | 1   | 0   | 12  |
| 15     | Isaac Humphries   | 0     | 0   | 0     | 0   | 0        | 1   | 1   | 4  | 0  | 0  | 0  | 0   | 0   | 7   |
| 25     | Dominique Hawkins | 0     | 1   | 0     | 0   | 0        | 0   | 0   | 0  | 0  | 0  | 0  | 0   | 1   | 4   |
|        | Team              | 3     | 3   | 6     | 2   |          |     |     |    |    |    |    |     |     | 0   |
| Totals |                   | 31    | 64  | 11    | 25  | 16       | 21  | 14  | 24 | 38 | 21 | 89 | 17  | 12  | 5   |

FG % 1st Half: 16-34 47.1% 2nd half: 15-30 50.0% Game: 31-64 48.4% Deadball Rebounds 0.1  
 3FG % 1st Half: 5-11 45.5% 2nd half: 6-14 42.9% Game: 11-25 44.0%  
 FT % 1st Half: 5-7 71.4% 2nd half: 11-14 78.6% Game: 16-21 76.2%

**South Carolina 62 • 21-4, 8-4 SEC**

| #      | Player               | Total |     | 3-Ptr |     | Rebounds |     |     | PF | TP | A  | TO | Blk | Stl | Min |
|--------|----------------------|-------|-----|-------|-----|----------|-----|-----|----|----|----|----|-----|-----|-----|
|        |                      | FG    | FGA | FG    | FGA | Off      | Def | Tot |    |    |    |    |     |     |     |
| 24     | CARRERA, Michael     | 6     | 13  | 2     | 6   | 11       | 15  | 4   | 6  | 10 | 2  | 25 | 1   | 1   | 3   |
| 25     | KACINAS, Mindaugas   | 1     | 3   | 0     | 0   | 0        | 2   | 2   | 4  | 2  | 2  | 0  | 0   | 0   | 0   |
| 30     | SILVA, Chris         | 2     | 7   | 0     | 0   | 6        | 8   | 4   | 4  | 8  | 1  | 10 | 1   | 1   | 2   |
| 00     | THORNWELL, Sindarius | 3     | 10  | 0     | 3   | 1        | 2   | 0   | 2  | 2  | 2  | 7  | 3   | 6   | 1   |
| 15     | DOZIER, PJ           | 1     | 7   | 0     | 1   | 0        | 0   | 1   | 2  | 3  | 4  | 2  | 0   | 4   | 1   |
| 01     | STROMAN, Marcus      | 0     | 1   | 0     | 0   | 0        | 1   | 1   | 3  | 0  | 0  | 0  | 0   | 0   | 9   |
| 02     | DOBY, Raymond        | 1     | 3   | 0     | 0   | 0        | 2   | 3   | 0  | 2  | 0  | 0  | 0   | 0   | 15  |
| 04     | GREGORY, Jamall      | 0     | 0   | 0     | 0   | 0        | 0   | 0   | 1  | 0  | 0  | 0  | 0   | 0   | 1   |
| 10     | NOTICE, Duane        | 3     | 5   | 2     | 3   | 2        | 1   | 0   | 1  | 2  | 10 | 0  | 1   | 0   | 27  |
| 14     | CHATKEVICIUS, L.     | 1     | 4   | 0     | 0   | 2        | 4   | 2   | 0  | 2  | 2  | 4  | 0   | 0   | 1   |
| 20     | MCKIE, Justin        | 0     | 2   | 0     | 1   | 0        | 0   | 0   | 0  | 0  | 1  | 0  | 2   | 1   | 0   |
|        | Team                 | 1     | 4   | 5     |     |          |     |     |    |    |    |    |     |     | 0   |
| Totals |                      | 18    | 55  | 4     | 14  | 22       | 31  | 16  | 23 | 39 | 20 | 62 | 7   | 16  | 8   |

FG % 1st Half: 9-26 34.6% 2nd half: 9-29 31.0% Game: 18-55 32.7% Deadball Rebounds 5.1  
 3FG % 1st Half: 2-7 28.6% 2nd half: 2-7 28.6% Game: 4-14 28.6%  
 FT % 1st Half: 7-15 46.7% 2nd half: 15-16 93.8% Game: 22-31 71.0%

Officials: Tony Greene, Brian Shy, Doug Simons  
 Technical fouls: Kentucky-Isaiah Briscoe; TEAM 2, South Carolina-GREGORY, Jamall.  
 Attendance: 18000

| Score by periods | 1st | 2nd | Total |
|------------------|-----|-----|-------|
| Kentucky         | 42  | 47  | 89    |
| South Carolina   | 27  | 35  | 62    |

Last FG - UK 2nd-01:16, SC 2nd-01:43. Score tied - 1 time.  
 Largest lead - UK by 34 2nd-07:03, SC by 11 1st-16:33. Lead changed - 4 times.  
 UK led for 37:33, SC led for 02:03. Game was tied for 00:24.



# #24 - MICHAEL CARRERA

SENIOR | FORWARD | 6'5" | 214 | 3 LETTERS

ANZOÁTEGUI, VENEZUELA/MONTROSE CHRISTIAN SCHOOL

## SEASON NOTABLES

- Team's top returning rebounder after collecting 5.7 per game last season
- Has led the team in rebounding all three of his seasons at South Carolina, including a career high 7.2 per game during his rookie season (2012-13)
- Led team with four assists vs. DePaul, adding seven points and seven rebounds in 27 minutes
- Posted a season high with 17 points, adding four rebounds and two blocks in win vs. Hofstra
- Came a rebound shy of a double-double against Tulsa, with 16 points and nine rebounds in 29 minutes
- Scored 13 with four assists and a team-high three steals vs. Lipscomb
- Scored nine of his 16 points against Western Carolina during a game-changing 19-0 run in the first half
- Led the team with a season-high 19 points in a win over USF, with three steals over 32 minutes
- Reached double figures in scoring for the fifth-straight game, scoring 10 with a pair of blocks vs. Drexel
- Passed 800 career points in the win over Clemson, highlighted by a pair of critical 3s in the first half
- Finished with his seventh career double-double after totaling 16 points with 12 rebounds against St. John's
- Put up another double-double against Memphis, with 16 points and 11 rebounds in 28 minutes
- Was a bright spot in the team's loss at Alabama, racking up his third double-double in a six-game span
- Foul trouble vs. Missouri, but scored seven points with five rebounds and three assists
- Scored a season-high 19 points in the overtime win at Ole Miss, scoring 17 in the second half and overtime
- Came one point shy of his career high, but set new personal bests in field goals made (8) at Tennessee
- Erupted for a career-high 34 points and 15 rebounds vs. Miss. State, becoming the first Gamecock to have a 30-10 game since Terry Dozier in 1987. He set career highs in five other categories in the win
- Went for back-to-back double-doubles after posting 20 points and 11 rebounds in a win over Alabama
- Third-straight double-double with 11 points and 10 rebounds in loss at Georgia
- Went 6-of-6 from the field with a career-high five 3-pointers, and passed 1,000 career points at Texas A&M
- Scored 14 second-half points against LSU despite being limited to 20 total minutes due to foul trouble
- Recorded his seventh double-double of the season against Kentucky, with 25 point and 10 rebounds in 29 minutes

## CARRERA'S CAREER HIGHS

### Points

Career 34, vs. Mississippi State (Jan. 26, 2016)  
 Season 34, vs. Mississippi State (Jan. 26, 2016)

### Field Goals

Career 10, vs. Mississippi State (Jan. 26, 2016)  
 Season 10, vs. Mississippi State (Jan. 26, 2016)

### Field Goal Attempts

Career 16, vs. Mississippi State (Jan. 26, 2016)  
 Season 16, vs. Mississippi State (Jan. 26, 2016)

### 3-Point Field Goals

Career 5, at Texas A&M (Feb. 6, 2016)  
 Season 5, at Texas A&M (Feb. 6, 2016)

### 3-Point Field Goal Attempts

Career 6, twice, last vs. Missouri (Jan. 16, 2016)  
 Season 6, twice, last vs. Missouri (Jan. 16, 2016)

### Free Throws

Career 12, twice, last vs. Alabama (Jan. 30, 2016)  
 Season 12, twice, last vs. Alabama (Jan. 30, 2016)

### Free Throw Attempts

Career 15, twice, last vs. Kentucky (Feb. 13, 2016)  
 Season 15, twice, last vs. Kentucky (Feb. 13, 2016)

### Rebounds

Career 15, twice, last vs. Miss. State (Jan. 26, 2016)  
 Season 15, vs. Mississippi State (Jan. 26, 2016)

### Assists

Career 5, vs. Auburn (Jan. 12, 2013)  
 Season 4, vs. DePaul (Nov. 20, 2015)

### Blocks

Career 4, twice, last vs. Alabama (Feb. 15, 2014)  
 Season 3, 3x, last vs. Kentucky (Feb. 13, 2016)

### Steals

Career 4, at Texas A&M (Jan. 15, 2014)  
 Season 3, twice, last vs. USF (Dec. 5, 2015)

### Minutes Played

Career 37, twice, last at Georgia (Feb. 2, 2016)  
 Season 37, twice, last at Georgia (Feb. 2, 2016)

## 2015-16

| Opponent             | Date     | GS | Min | FG-FGA | Pct   | 3FG-FGA | Pct   | FT-FTA | Pct   | Off | Def | Tot | Avg | PF | FO | A | TO | Blk | Stl | Pts | Avg  |
|----------------------|----------|----|-----|--------|-------|---------|-------|--------|-------|-----|-----|-----|-----|----|----|---|----|-----|-----|-----|------|
| Norfolk State        | 11/14/15 | *  | 26  | 1-8    | .125  | 1-4     | .250  | 1-2    | .500  | 1   | 5   | 6   | 6.0 | 1  | 0  | 1 | 2  | 1   | 1   | 4   | 4.0  |
| Oral Roberts         | 11/16/15 | *  | 15  | 3-5    | .600  | 0-0     | .000  | 2-2    | 1.000 | 2   | 4   | 6   | 6.0 | 3  | 0  | 2 | 0  | 0   | 1   | 8   | 6.0  |
| vs. DePaul           | 11/20/15 | *  | 27  | 2-3    | .667  | 1-1     | 1.000 | 2-2    | 1.000 | 2   | 5   | 7   | 6.3 | 3  | 0  | 4 | 1  | 0   | 0   | 7   | 6.3  |
| vs. Hofstra          | 11/22/15 | *  | 27  | 7-11   | .636  | 2-2     | 1.000 | 1-2    | .500  | 1   | 3   | 4   | 5.8 | 3  | 0  | 1 | 1  | 2   | 0   | 17  | 9.0  |
| vs. Tulsa            | 11/23/15 | *  | 29  | 6-10   | .600  | 1-2     | .500  | 3-4    | .750  | 4   | 5   | 9   | 6.4 | 4  | 0  | 2 | 0  | 0   | 0   | 16  | 10.4 |
| Lipscomb             | 11/27/15 | *  | 21  | 4-6    | .667  | 2-3     | .667  | 3-3    | 1.000 | 1   | 3   | 4   | 6.0 | 4  | 0  | 1 | 3  | 1   | 3   | 13  | 10.8 |
| Western Carolina     | 11/30/15 | *  | 26  | 4-7    | .571  | 3-4     | .750  | 5-5    | 1.000 | 0   | 2   | 2   | 5.4 | 1  | 0  | 2 | 2  | 2   | 2   | 16  | 11.6 |
| USF                  | 12/5/15  | *  | 32  | 5-11   | .455  | 3-6     | .500  | 6-8    | .750  | 0   | 7   | 7   | 5.6 | 2  | 0  | 1 | 3  | 1   | 3   | 19  | 12.5 |
| Drexel               | 12/15/15 | *  | 19  | 4-6    | .667  | 0-0     | .000  | 2-3    | .667  | 0   | 3   | 3   | 5.3 | 4  | 0  | 0 | 0  | 2   | 1   | 10  | 12.2 |
| at Clemson           | 12/18/15 | *  | 27  | 5-9    | .556  | 2-3     | .667  | 2-2    | 1.000 | 4   | 2   | 6   | 5.4 | 3  | 0  | 1 | 1  | 1   | 0   | 14  | 12.4 |
| vs. St. John's       | 12/22/15 | *  | 30  | 6-10   | .600  | 3-4     | .750  | 1-1    | 1.000 | 3   | 9   | 12  | 6.0 | 4  | 0  | 3 | 2  | 0   | 1   | 16  | 12.7 |
| Francis Marion       | 12/30/15 | *  | 16  | 2-8    | .250  | 1-5     | .200  | 0-0    | .000  | 0   | 2   | 2   | 5.7 | 2  | 0  | 2 | 3  | 0   | 1   | 5   | 12.1 |
| Memphis              | 1/2/16   | *  | 28  | 4-11   | .364  | 2-3     | .667  | 6-9    | .667  | 5   | 6   | 11  | 6.1 | 4  | 0  | 1 | 3  | 1   | 0   | 16  | 12.4 |
| at Auburn            | 1/5/16   | *  | 23  | 4-9    | .444  | 1-4     | .250  | 3-5    | .600  | 1   | 6   | 7   | 6.1 | 3  | 0  | 0 | 2  | 0   | 2   | 12  | 12.4 |
| Vanderbilt           | 1/9/16   | *  | 21  | 1-5    | .200  | 0-2     | .000  | 2-4    | .500  | 2   | 6   | 8   | 6.3 | 5  | 1  | 1 | 2  | 1   | 0   | 4   | 11.8 |
| at Alabama           | 1/13/16  | *  | 32  | 5-10   | .500  | 2-5     | .400  | 2-2    | 1.000 | 1   | 9   | 10  | 6.5 | 2  | 0  | 1 | 4  | 1   | 1   | 14  | 11.9 |
| Missouri             | 1/16/16  | *  | 24  | 1-7    | .142  | 0-6     | .000  | 5-6    | .833  | 1   | 4   | 5   | 6.4 | 4  | 0  | 3 | 1  | 0   | 1   | 7   | 11.6 |
| at Ole Miss          | 1/19/16  | *  | 30  | 6-8    | .750  | 0-0     | .000  | 7-8    | .875  | 3   | 6   | 9   | 6.6 | 2  | 0  | 2 | 2  | 0   | 0   | 19  | 12.1 |
| at Tennessee         | 1/23/16  | *  | 28  | 8-14   | .571  | 2-4     | .500  | 4-4    | 1.000 | 2   | 6   | 8   | 6.6 | 2  | 0  | 0 | 2  | 0   | 0   | 22  | 12.6 |
| Mississippi State    | 1/26/16  | *  | 37  | 10-16  | .625  | 2-3     | .667  | 12-15  | .800  | 3   | 12  | 15  | 7.1 | 2  | 0  | 0 | 3  | 3   | 1   | 34  | 13.7 |
| Alabama              | 1/30/16  | *  | 31  | 3-12   | .250  | 2-5     | .400  | 12-14  | .857  | 5   | 6   | 11  | 7.2 | 3  | 0  | 3 | 3  | 1   | 2   | 20  | 14.0 |
| at Georgia           | 2/2/16   | *  | 37  | 4-12   | .333  | 2-5     | .400  | 1-3    | .333  | 2   | 8   | 10  | 7.4 | 5  | 1  | 0 | 4  | 3   | 0   | 11  | 13.8 |
| Texas A&M            | 2/6/16   | *  | 36  | 6-6    | 1.000 | 5-5     | 1.000 | 3-7    | .429  | 1   | 3   | 4   | 7.2 | 1  | 0  | 2 | 1  | 0   | 0   | 20  | 14.1 |
| LSU                  | 2/10/16  | *  | 20  | 6-9    | .667  | 1-2     | .500  | 3-4    | .750  | 2   | 4   | 6   | 7.2 | 3  | 0  | 0 | 0  | 1   | 2   | 16  | 14.2 |
| Kentucky             | 2/13/16  | *  | 29  | 6-13   | .461  | 2-6     | .333  | 11-15  | .733  | 4   | 6   | 10  | 7.3 | 2  | 0  | 1 | 1  | 3   | 0   | 25  | 14.6 |
| at Missouri          | 2/16/16  |    |     |        |       |         |       |        |       |     |     |     |     |    |    |   |    |     |     |     |      |
| Florida              | 2/20/16  |    |     |        |       |         |       |        |       |     |     |     |     |    |    |   |    |     |     |     |      |
| Tennessee            | 2/24/16  |    |     |        |       |         |       |        |       |     |     |     |     |    |    |   |    |     |     |     |      |
| at Mississippi State | 2/27/16  |    |     |        |       |         |       |        |       |     |     |     |     |    |    |   |    |     |     |     |      |
| Georgia              | 3/3/16   |    |     |        |       |         |       |        |       |     |     |     |     |    |    |   |    |     |     |     |      |
| at Arkansas          | 3/5/16   |    |     |        |       |         |       |        |       |     |     |     |     |    |    |   |    |     |     |     |      |

## CAREER STATISTICS

| Season        | GP-GS         | Min         | Avg         | FG         | FGA        | Pct         | 3FG       | 3FGA       | Pct         | FT         | FTA        | Pct         | Off        | Def        | Tot        | Avg        | PF         | FO        | Ast       | TO         | Blk       | Stl       | Pts         | Avg        |
|---------------|---------------|-------------|-------------|------------|------------|-------------|-----------|------------|-------------|------------|------------|-------------|------------|------------|------------|------------|------------|-----------|-----------|------------|-----------|-----------|-------------|------------|
| 2012-13       | 27-22         | 572         | 21.2        | 89         | 201        | .443        | 7         | 20         | .350        | 83         | 112        | .741        | 80         | 115        | 195        | 7.2        | 85         | 5         | 17        | 51         | 17        | 9         | 268         | 9.9        |
| 2013-14       | 33-20         | 649         | 19.7        | 64         | 169        | .379        | 7         | 30         | .233        | 63         | 100        | .630        | 76         | 110        | 186        | 5.6        | 87         | 1         | 17        | 38         | 32        | 26        | 198         | 6.0        |
| 2014-15       | 30-21         | 635         | 21.2        | 70         | 167        | .419        | 12        | 39         | .308        | 62         | 88         | .705        | 65         | 107        | 172        | 5.7        | 88         | 3         | 12        | 32         | 20        | 12        | 214         | 7.1        |
| 2015-16       | 25-25         | 671         | 26.8        | 113        | 226        | .500        | 40        | 84         | .476        | 99         | 130        | .762        | 50         | 132        | 182        | 7.3        | 72         | 2         | 34        | 46         | 24        | 22        | 365         | 14.6       |
| <b>Totals</b> | <b>115-88</b> | <b>2527</b> | <b>22.0</b> | <b>336</b> | <b>763</b> | <b>.440</b> | <b>66</b> | <b>173</b> | <b>.382</b> | <b>307</b> | <b>430</b> | <b>.714</b> | <b>271</b> | <b>464</b> | <b>735</b> | <b>6.4</b> | <b>332</b> | <b>11</b> | <b>80</b> | <b>167</b> | <b>93</b> | <b>69</b> | <b>1045</b> | <b>9.1</b> |

## CAREER SEC STATISTICS

| Season        | GP-GS        | Min         | Avg         | FG         | FGA        | Pct         | 3FG       | 3FGA      | Pct         | FT         | FTA        | Pct         | Off        | Def        | Tot        | Avg        | PF         | FO       | Ast       | TO        | Blk       | Stl       | Pts        | Avg        |
|---------------|--------------|-------------|-------------|------------|------------|-------------|-----------|-----------|-------------|------------|------------|-------------|------------|------------|------------|------------|------------|----------|-----------|-----------|-----------|-----------|------------|------------|
| 2013          | 18-15        | 394         | 21.9        | 59         | 139        | .424        | 5         | 15        | .333        | 53         | 74         | .716        | 54         | 77         | 131        | 7.3        | 57         | 4        | 11        | 32        | 8         | 8         | 176        | 9.8        |
| 2014          | 18-14        | 395         | 21.9        | 34         | 90         | .378        | 3         | 13        | .231        | 32         | 55         | .582        | 49         | 69         | 118        | 6.6        | 52         | 1        | 9         | 18        | 19        | 16        | 103        | 5.7        |
| 2015          | 18-13        | 404         | 22.4        | 43         | 101        | .426        | 7         | 24        | .292        | 40         | 51         | .784        | 46         | 69         | 107        | 6.4        | 54         | 2        | 9         | 21        | 12        | 6         | 133        | 7.4        |
| 2016          | 12-12        | 348         | 29.0        | 60         | 121        | .496        | 19        | 47        | .404        | 65         | 87         | .747        | 27         | 76         | 103        | 8.6        | 34         | 2        | 13        | 25        | 13        | 9         | 204        | 17.0       |
| <b>Totals</b> | <b>66-54</b> | <b>1542</b> | <b>23.4</b> | <b>196</b> | <b>451</b> | <b>.435</b> | <b>34</b> | <b>99</b> | <b>.343</b> | <b>190</b> | <b>267</b> | <b>.712</b> | <b>176</b> | <b>291</b> | <b>467</b> | <b>7.1</b> | <b>197</b> | <b>9</b> | <b>42</b> | <b>96</b> | <b>52</b> | <b>39</b> | <b>616</b> | <b>9.3</b> |



# #14 - LAIMONAS CHATKEVICIUS

SENIOR | FORWARD | 6'11" | 245 | 3 LETTERS

KLAIPEDA, LITHUANIA/SOUTH KENT SCHOOL (CONN.)

## SEASON NOTABLES

- Put together best season of his career during junior campaign, nearly doubling season scoring average and more than doubling blocked shots
- 1.3 blocks per game as a junior ranked eighth in the SEC
- 13 points with four rebounds, one assist and one block in 21 minutes in the opener vs. Norfolk State
- Erupted for 19 second-half points to set a new career high of 27 in a win over Oral Roberts
- Seven points and five rebounds, including three offensive boards, in win vs. DePaul
- Tallied 17 points and five rebounds along with a team high three blocks in win vs. Hofstra
- Scored 17 points in 27 minutes of play against Tulsa in the Paradise Jam finale
- Led the team for the second-straight game, posting his fifth double-figure outing of the season with 17 points vs. Lipscomb; a perfect 7-of-7 from the floor vs. the Bisons
- Finished with three blocks to go with nine points against Drexel
- Scored in double figures for the first time since Nov. 27, finishing with 11 against St. John's
- Battled through foul trouble to provide nine points and six rebounds in the second half against Memphis
- Played 28 minutes and recorded his first double-double of the season at Auburn (12 points, 10 rebounds)
- Tallied 10 points to go along with a team best two blocks and seven rebounds in win vs. Missouri
- Went for his second double-double of the conference season at Ole Miss, finishing with 17 points and 10 rebounds while playing a career-high 35 minutes
- Scored eight points with four rebounds off the bench in just 11 minutes vs. Alabama

## CHATKEVICIUS' CAREER HIGHS

### Points

Career 27, vs. Oral Roberts (Nov. 16, 2015)  
 Season 27, vs. Oral Roberts (Nov. 16, 2015)

### Field Goals

Career 9, vs. Oral Roberts (Nov. 16, 2015)  
 Season 9, vs. Oral Roberts (Nov. 16, 2015)

### Field Goal Attempts

Career 14, twice, last vs. Hofstra (Nov. 22, 2015)  
 Season 14, twice, last vs. Hofstra (Nov. 22, 2015)

### 3-Point Field Goals

Career 2, twice, last vs. Oral Roberts (Nov. 16, 2015)  
 Season 2, vs. Oral Roberts (Nov. 16, 2015)

### 3-Point Field Goal Attempts

Career 3, vs. Oral Roberts (Nov. 16, 2015)  
 Season 3, vs. Oral Roberts (Nov. 16, 2015)

### Free Throws

Career 8, vs. Arkansas (March 13, 2014)  
 Season 7, twice, last at Ole Miss (Jan. 19, 2016)

### Free Throw Attempts

Career 11, vs. Oral Roberts (Nov. 16, 2015)  
 Season 11, vs. Oral Roberts (Nov. 16, 2015)

### Rebounds

Career 13, vs. UNC Asheville (Nov. 26, 2014)  
 Season 10, twice, last at Ole Miss (Jan. 19, 2016)

### Assists

Career 4, vs. Jacksonville (Dec. 7, 2012)  
 Season 2, twice, last at Clemson (Dec. 18, 2015)

### Blocks

Career 3, 8x, last vs. Drexel (Dec. 15, 2015)  
 Season 3, twice, last vs. Drexel (Dec. 15, 2015)

### Steals

Career 3, at Tennessee (Feb. 8, 2014)  
 Season 2, 3x, last vs. Vanderbilt (Jan. 9, 2016)

### Minutes Played

Career 35, at Ole Miss (Jan. 19, 2016)  
 Season 35, at Ole Miss (Jan. 19, 2016)

## 2015-16

| Opponent             | Date     | GS | Min | FG-FGA | Pct   | 3FG-3FGA | Pct   | FT-FTA | Pct   | Off | Def | Tot | Avg | PF | FO | A | TO | Blk | Stl | Pts | Avg  |
|----------------------|----------|----|-----|--------|-------|----------|-------|--------|-------|-----|-----|-----|-----|----|----|---|----|-----|-----|-----|------|
| Norfolk State        | 11/14/15 | *  | 21  | 5-8    | .625  | 0-1      | .000  | 3-3    | 1.000 | 3   | 1   | 4   | 4.0 | 2  | 0  | 1 | 0  | 1   | 0   | 13  | 13.0 |
| Oral Roberts         | 11/16/15 | *  | 25  | 9-14   | .643  | 2-3      | .667  | 7-11   | .636  | 4   | 2   | 6   | 5.0 | 3  | 0  | 0 | 0  | 1   | 1   | 27  | 20.0 |
| vs. DePaul           | 11/20/15 | *  | 23  | 3-11   | .272  | 0-1      | .000  | 1-2    | .500  | 3   | 2   | 5   | 5.0 | 3  | 0  | 0 | 1  | 1   | 0   | 7   | 15.7 |
| vs. Hofstra          | 11/22/15 | *  | 28  | 8-14   | .571  | 0-0      | .000  | 1-3    | .333  | 3   | 2   | 5   | 5.0 | 1  | 0  | 1 | 0  | 3   | 1   | 17  | 16.0 |
| vs. Tulsa            | 11/23/15 | *  | 27  | 6-10   | .600  | 1-1      | 1.000 | 4-4    | 1.000 | 0   | 3   | 3   | 4.6 | 4  | 0  | 0 | 0  | 1   | 1   | 17  | 16.2 |
| Lipscomb             | 11/27/15 | *  | 24  | 7-7    | 1.000 | 0-0      | .000  | 3-3    | 1.000 | 1   | 2   | 3   | 4.3 | 3  | 0  | 1 | 2  | 1   | 1   | 17  | 16.3 |
| Western Carolina     | 11/30/15 | *  | 21  | 3-7    | .429  | 0-0      | .000  | 0-0    | .000  | 1   | 4   | 5   | 4.4 | 2  | 0  | 1 | 2  | 1   | 0   | 6   | 14.9 |
| USF                  | 12/5/15  | *  | 19  | 2-5    | .400  | 0-1      | .000  | 0-2    | .000  | 1   | 4   | 5   | 4.5 | 2  | 0  | 2 | 1  | 0   | 2   | 4   | 13.5 |
| Drexel               | 12/15/15 | *  | 21  | 4-5    | .800  | 1-2      | .500  | 0-1    | .000  | 1   | 2   | 3   | 4.3 | 3  | 0  | 1 | 3  | 3   | 0   | 9   | 13.0 |
| at Clemson           | 12/18/15 | *  | 20  | 1-2    | .500  | 0-0      | .000  | 2-3    | .667  | 0   | 2   | 2   | 4.1 | 3  | 0  | 2 | 4  | 1   | 0   | 4   | 12.1 |
| vs. St. John's       | 12/22/15 | *  | 20  | 5-8    | .625  | 1-1      | 1.000 | 0-0    | .000  | 2   | 3   | 5   | 4.2 | 4  | 0  | 1 | 5  | 0   | 2   | 11  | 12.0 |
| Francis Marion       | 12/30/15 | *  | 11  | 0-1    | .000  | 0-0      | .000  | 1-1    | .500  | 1   | 2   | 3   | 4.1 | 0  | 0  | 1 | 1  | 1   | 0   | 0   | 11.0 |
| Memphis              | 1/2/16   | *  | 13  | 2-6    | .333  | 0-1      | .000  | 5-6    | .833  | 3   | 3   | 6   | 4.2 | 4  | 0  | 0 | 2  | 2   | 0   | 9   | 10.8 |
| at Auburn            | 1/5/16   | *  | 28  | 5-9    | .556  | 0-2      | .000  | 4-6    | .667  | 4   | 6   | 10  | 4.6 | 1  | 0  | 0 | 4  | 0   | 0   | 12  | 10.9 |
| Vanderbilt           | 1/9/16   | *  | 22  | 4-7    | .571  | 0-1      | .000  | 1-2    | .500  | 2   | 2   | 4   | 4.6 | 3  | 0  | 1 | 2  | 1   | 2   | 9   | 10.8 |
| at Alabama           | 1/13/16  | *  | 18  | 3-7    | .429  | 0-2      | .000  | 0-0    | .000  | 3   | 0   | 3   | 4.5 | 2  | 0  | 0 | 4  | 0   | 0   | 6   | 10.5 |
| Missouri             | 1/16/16  | *  | 32  | 4-8    | .500  | 0-0      | .000  | 2-4    | .500  | 2   | 5   | 7   | 4.6 | 2  | 0  | 1 | 3  | 2   | 0   | 10  | 10.5 |
| at Ole Miss          | 1/19/16  | *  | 35  | 5-9    | .556  | 0-0      | .000  | 7-7    | 1.000 | 5   | 5   | 10  | 4.9 | 3  | 0  | 0 | 0  | 1   | 1   | 17  | 10.8 |
| at Tennessee         | 1/23/16  | *  | 24  | 2-6    | .333  | 0-1      | .000  | 4-5    | .800  | 3   | 1   | 4   | 4.9 | 3  | 0  | 1 | 2  | 1   | 1   | 8   | 10.7 |
| Mississippi State    | 1/26/16  | *  | 14  | 2-4    | .500  | 0-1      | .000  | 0-0    | .000  | 0   | 2   | 2   | 4.8 | 3  | 0  | 0 | 2  | 1   | 0   | 4   | 10.4 |
| Alabama              | 1/30/16  | *  | 11  | 3-5    | .600  | 0-1      | .000  | 2-4    | .500  | 2   | 2   | 4   | 4.7 | 0  | 0  | 1 | 0  | 0   | 0   | 8   | 10.2 |
| at Georgia           | 2/2/16   |    | 22  | 2-4    | .500  | 1-1      | 1.000 | 2-2    | 1.000 | 0   | 1   | 1   | 4.5 | 3  | 0  | 1 | 1  | 1   | 0   | 7   | 10.1 |
| Texas A&M            | 2/6/16   |    | 16  | 2-5    | .400  | 0-0      | .000  | 0-0    | .000  | 0   | 3   | 3   | 4.5 | 2  | 0  | 1 | 3  | 0   | 0   | 4   | 9.8  |
| LSU                  | 2/10/16  |    | 20  | 2-5    | .400  | 0-1      | .000  | 2-2    | 1.000 | 1   | 3   | 4   | 4.5 | 4  | 0  | 1 | 1  | 1   | 0   | 6   | 9.7  |
| Kentucky             | 2/13/16  |    | 13  | 1-4    | .250  | 0-0      | .000  | 2-4    | .500  | 2   | 0   | 2   | 4.4 | 2  | 0  | 0 | 0  | 1   | 0   | 4   | 9.4  |
| at Missouri          | 2/16/16  |    |     |        |       |          |       |        |       |     |     |     |     |    |    |   |    |     |     |     |      |
| Florida              | 2/20/16  |    |     |        |       |          |       |        |       |     |     |     |     |    |    |   |    |     |     |     |      |
| Tennessee            | 2/24/16  |    |     |        |       |          |       |        |       |     |     |     |     |    |    |   |    |     |     |     |      |
| at Mississippi State | 2/27/16  |    |     |        |       |          |       |        |       |     |     |     |     |    |    |   |    |     |     |     |      |
| Georgia              | 3/3/16   |    |     |        |       |          |       |        |       |     |     |     |     |    |    |   |    |     |     |     |      |
| at Arkansas          | 3/5/16   |    |     |        |       |          |       |        |       |     |     |     |     |    |    |   |    |     |     |     |      |

## CAREER STATISTICS

| Season        | GP-GS         | Min         | Avg         | FG         | FGA        | Pct         | 3FG       | 3FGA      | Pct         | FT         | FTA        | Pct         | Off        | Def        | Tot        | Avg        | PF         | FO       | Ast       | TO         | Blk        | Stl       | Pts        | Avg        |
|---------------|---------------|-------------|-------------|------------|------------|-------------|-----------|-----------|-------------|------------|------------|-------------|------------|------------|------------|------------|------------|----------|-----------|------------|------------|-----------|------------|------------|
| 2012-13       | 23-10         | 304         | 13.2        | 38         | 85         | .447        | 3         | 10        | .300        | 22         | 36         | .611        | 28         | 46         | 74         | 3.2        | 42         | 1        | 12        | 32         | 13         | 3         | 101        | 4.4        |
| 2013-14       | 33-1          | 426         | 12.9        | 65         | 121        | .537        | 0         | 1         | .000        | 29         | 42         | .690        | 40         | 94         | 134        | 4.1        | 78         | 2        | 13        | 32         | 20         | 13        | 159        | 4.8        |
| 2014-15       | 33-26         | 753         | 22.8        | 118        | 237        | .498        | 8         | 27        | .296        | 40         | 55         | .727        | 52         | 120        | 172        | 5.2        | 74         | 2        | 21        | 45         | 44         | 11        | 284        | 8.6        |
| 2015-16       | 25-20         | 528         | 21.1        | 90         | 171        | .526        | 6         | 21        | .286        | 50         | 71         | .704        | 47         | 62         | 109        | 4.4        | 62         | 0        | 18        | 43         | 25         | 12        | 236        | 9.4        |
| <b>Totals</b> | <b>114-57</b> | <b>2011</b> | <b>17.6</b> | <b>311</b> | <b>614</b> | <b>.507</b> | <b>17</b> | <b>59</b> | <b>.288</b> | <b>141</b> | <b>204</b> | <b>.691</b> | <b>167</b> | <b>322</b> | <b>489</b> | <b>4.3</b> | <b>256</b> | <b>5</b> | <b>64</b> | <b>152</b> | <b>102</b> | <b>39</b> | <b>780</b> | <b>6.8</b> |

## CAREER SEC STATISTICS

| Season        | GP-GS        | Min         | Avg         | FG         | FGA        | Pct         | 3FG      | 3FGA      | Pct         | FT        | FTA        | Pct         | Off       | Def        | Tot        | Avg        | PF         | FO       | Ast       | TO        | Blk       | Stl       | Pts        | Avg        |
|---------------|--------------|-------------|-------------|------------|------------|-------------|----------|-----------|-------------|-----------|------------|-------------|-----------|------------|------------|------------|------------|----------|-----------|-----------|-----------|-----------|------------|------------|
| 2013          | 15-10        | 214         | 14.3        | 23         | 59         | .390        | 2        | 7         | .286        | 19        | 28         | .679        | 17        | 35         | 52         | 3.5        | 30         | 1        | 5         | 22        | 11        | 2         | 67         | 4.5        |
| 2014          | 18-1         | 241         | 13.4        | 36         | 64         | .563        | 0        | 1         | .000        | 10        | 17         | .588        | 19        | 53         | 72         | 4.0        | 51         | 2        | 9         | 22        | 12        | 9         | 82         | 4.6        |
| 2015          | 18-16        | 418         | 23.2        | 57         | 125        | .456        | 4        | 17        | .235        | 21        | 29         | .724        | 25        | 64         | 89         | 4.9        | 46         | 1        | 13        | 19        | 22        | 5         | 139        | 7.7        |
| 2016          | 12-7         | 255         | 21.3        | 35         | 73         | .479        | 1        | 10        | .100        | 24        | 33         | .727        | 24        | 30         | 54         | 4.5        | 28         | 0        | 7         | 22        | 9         | 4         | 95         | 7.9        |
| <b>Totals</b> | <b>63-34</b> | <b>1128</b> | <b>17.9</b> | <b>151</b> | <b>321</b> | <b>.470</b> | <b>7</b> | <b>35</b> | <b>.200</b> | <b>74</b> | <b>107</b> | <b>.692</b> | <b>85</b> | <b>182</b> | <b>267</b> | <b>4.2</b> | <b>155</b> | <b>4</b> | <b>34</b> | <b>85</b> | <b>54</b> | <b>20</b> | <b>383</b> | <b>6.1</b> |

GAME #26 - AT MISSOURI - TUESDAY, FEB. 16, 2016 - GAMECOCK BASKETBALL



# #25 - MINDAUGAS KACINAS

SENIOR | FORWARD | 6'7" | 229 | 3 LETTERS

KLAIPEDA, LITHUANIA/WORD OF LIFE FIRE TRADITIONAL SCHOOL

## SEASON NOTABLES

- Averaged 2.3 offensive rebounds per game as a junior
- Earned the start in the opener vs. Norfolk State, posting eight points, with four rebounds and two assists in 28 minutes
- Recorded his fourth career double double in a win over Oral Roberts, with 13 rebounds with 12 points.
- Scored a career high with 23 points, while hitting career marks with 10 makes at the foul line on 13 attempts, to lead Gamecocks in win vs. DePaul
- Led the Gamecocks with 18 points and five rebounds in win vs. Hofstra at the Paradise Jam
- Scored 11 points with eight rebounds against Tulsa, and earned a spot on the Paradise Jam all-tournament team for his efforts through the week
- Another steady performance vs. Lipscomb, scoring 15 points with six rebounds and a block; hit 7-of-10 from the floor vs. the Bisons
- Recorded his fifth career double-double against Western Carolina, hitting 8-of-11 attempts with 11 rebounds
- Played a career-high 37 minutes against Clemson, scoring 10 points with four rebounds
- Scored 12 points of 5-of-8 shooting against Francis Marion
- Hit five field goals for 13 points to go with four rebounds in the win over Vanderbilt
- 14 points to go along with five rebounds and two blocks in win vs. Missouri
- Scored 10 points of 5-of-6 field goals in the win at Ole Miss
- Finished with his third double-digit rebounding effort of the season against Miss. State, pulling in 10
- Hit a pair of 3s and scored 11 points total in the road win at Texas A&M

## KACINAS' CAREER HIGHS

### Points

Career 23, vs. DePaul (Nov. 20, 2015)  
 Season 23, vs. DePaul (Nov. 20, 2015)

### Field Goals

Career 9, vs. Hofstra (Nov. 22, 2015)  
 Season 9, vs. Hofstra (Nov. 22, 2015)

### Field Goal Attempts

Career 13, vs. DePaul (Nov. 20, 2015)  
 Season 13, vs. DePaul (Nov. 20, 2015)

### 3-Point Field Goals

Career 2, 4x, last at Texas A&M (Feb. 6, 2016)  
 Season 2, twice, last at Texas A&M (Feb. 6, 2016)

### 3-Point Field Goal Attempts

Career 5, vs. DePaul (Nov. 20, 2015)  
 Season 5, vs. DePaul (Nov. 20, 2015)

### Free Throws

Career 10, vs. DePaul (Nov. 20, 2015)  
 Season 10, vs. DePaul (Nov. 20, 2015)

### Free Throw Attempts

Career 15, vs. DePaul (Nov. 20, 2015)  
 Season 15, vs. DePaul (Nov. 20, 2015)

### Rebounds

Career 14, vs. Longwood (Nov. 9, 2013)  
 Season 13, vs. Oral Roberts (Nov. 16, 2015)

### Assists

Career 3, 5x, last vs. Alabama (Jan. 30, 2016)  
 Season 3, vs. Alabama (Jan. 30, 2016)

### Blocks

Career 3, vs. Appalachian State (Dec. 19, 2012)  
 Season 2, 3x, last vs. Missouri (Jan. 16, 2016)

### Steals

Career 4, at Marshall (Dec. 1, 2014)  
 Season 2, vs. Memphis (Jan. 2, 2016)

### Minutes Played

Career 37, twice, last vs. Miss. State (Jan. 26, 2016)  
 Season 37, twice, last vs. Miss. State (Jan. 26, 2016)

## 2015-16

| Opponent             | Date     | GS | Min | FG-FGA | Pct   | 3FG-FGA | Pct   | FT-FTA | Pct   | Off | Def | Tot | Avg | PF | FO | A | TO | Blk | Stl | Pts | Avg  |
|----------------------|----------|----|-----|--------|-------|---------|-------|--------|-------|-----|-----|-----|-----|----|----|---|----|-----|-----|-----|------|
| Norfolk State        | 11/14/15 | *  | 28  | 2-7    | .285  | 1-3     | .333  | 3-4    | .750  | 3   | 1   | 4   | 4.0 | 2  | 0  | 2 | 1  | 0   | 0   | 8   | 8.0  |
| Oral Roberts         | 11/16/15 | *  | 33  | 4-10   | .400  | 0-2     | .000  | 4-4    | 1.000 | 6   | 7   | 13  | 8.5 | 2  | 0  | 2 | 2  | 1   | 0   | 12  | 10.0 |
| vs. DePaul           | 11/20/15 | *  | 33  | 6-13   | .461  | 1-5     | .200  | 10-15  | .667  | 4   | 1   | 5   | 7.3 | 2  | 0  | 1 | 1  | 2   | 0   | 23  | 14.3 |
| vs. Hofstra          | 11/22/15 | *  | 31  | 9-10   | .900  | 0-1     | .000  | 0-1    | .000  | 2   | 3   | 5   | 6.8 | 3  | 0  | 1 | 2  | 0   | 1   | 18  | 15.3 |
| vs. Tulsa            | 11/23/15 | *  | 32  | 4-6    | .667  | 1-2     | .500  | 2-4    | .500  | 1   | 7   | 8   | 7.0 | 2  | 0  | 2 | 0  | 0   | 0   | 11  | 14.4 |
| Lipscomb             | 11/27/15 | *  | 30  | 7-10   | .700  | 0-1     | .000  | 1-2    | .500  | 2   | 4   | 6   | 6.8 | 2  | 0  | 0 | 1  | 1   | 0   | 15  | 14.5 |
| Western Carolina     | 11/30/15 | *  | 26  | 8-11   | .727  | 2-2     | 1.000 | 2-2    | 1.000 | 5   | 6   | 11  | 7.4 | 1  | 0  | 0 | 0  | 0   | 1   | 20  | 15.3 |
| USF                  | 12/5/15  | *  | 28  | 4-4    | 1.000 | 0-0     | .000  | 0-1    | .000  | 2   | 1   | 3   | 6.9 | 2  | 0  | 1 | 2  | 0   | 1   | 8   | 14.4 |
| Drexel               | 12/15/15 | *  | 11  | 2-2    | 1.000 | 1-1     | 1.000 | 0-1    | .000  | 0   | 2   | 2   | 6.3 | 3  | 0  | 0 | 1  | 0   | 0   | 5   | 13.3 |
| at Clemson           | 12/18/15 | *  | 37  | 4-10   | .400  | 1-2     | .500  | 1-1    | 1.000 | 0   | 4   | 4   | 6.1 | 1  | 0  | 2 | 0  | 0   | 0   | 10  | 13.0 |
| vs. St. John's       | 12/22/15 | *  | 33  | 3-7    | .429  | 0-2     | .000  | 0-2    | .000  | 2   | 2   | 4   | 5.9 | 1  | 0  | 2 | 1  | 0   | 1   | 6   | 12.4 |
| Francis Marion       | 12/30/15 | *  | 24  | 5-8    | .625  | 1-1     | 1.000 | 1-2    | .500  | 0   | 5   | 5   | 5.8 | 2  | 0  | 0 | 2  | 1   | 0   | 12  | 12.3 |
| Memphis              | 1/2/16   | *  | 36  | 2-7    | .286  | 0-3     | .000  | 4-4    | 1.000 | 1   | 4   | 5   | 5.8 | 1  | 0  | 1 | 2  | 2   | 2   | 8   | 12.0 |
| at Auburn            | 1/5/16   | *  | 30  | 2-4    | .500  | 0-1     | .000  | 3-4    | .750  | 0   | 2   | 2   | 5.5 | 1  | 0  | 1 | 2  | 0   | 1   | 7   | 11.6 |
| Vanderbilt           | 1/9/16   | *  | 33  | 5-10   | .500  | 0-2     | .000  | 3-6    | .500  | 1   | 3   | 4   | 5.4 | 3  | 0  | 0 | 2  | 0   | 0   | 13  | 11.7 |
| at Alabama           | 1/13/16  | *  | 31  | 2-8    | .250  | 0-2     | .000  | 2-4    | .500  | 4   | 1   | 5   | 5.4 | 1  | 0  | 1 | 1  | 0   | 0   | 6   | 11.4 |
| Missouri             | 1/16/16  | *  | 33  | 6-8    | .750  | 0-1     | .000  | 2-4    | .500  | 5   | 0   | 5   | 5.4 | 0  | 0  | 0 | 0  | 2   | 0   | 14  | 11.5 |
| at Ole Miss          | 1/19/16  | *  | 29  | 5-6    | .833  | 0-0     | .000  | 0-0    | .000  | 2   | 5   | 7   | 5.4 | 0  | 0  | 0 | 1  | 1   | 0   | 10  | 11.4 |
| at Tennessee         | 1/23/16  | *  | 28  | 1-5    | .200  | 0-1     | .000  | 0-0    | .000  | 1   | 3   | 4   | 5.4 | 3  | 0  | 0 | 0  | 0   | 1   | 2   | 10.9 |
| Mississippi State    | 1/26/16  | *  | 37  | 3-8    | .375  | 0-1     | .000  | 1-2    | .500  | 3   | 7   | 10  | 5.6 | 2  | 0  | 1 | 1  | 1   | 0   | 7   | 10.7 |
| Alabama              | 1/30/16  | *  | 33  | 3-9    | .333  | 1-5     | .200  | 1-3    | .333  | 1   | 5   | 6   | 5.6 | 1  | 0  | 3 | 0  | 0   | 1   | 8   | 10.6 |
| at Georgia           | 2/2/16   | *  | 22  | 2-7    | .285  | 0-2     | .000  | 3-6    | .500  | 5   | 1   | 6   | 5.6 | 2  | 0  | 1 | 3  | 0   | 0   | 7   | 10.5 |
| Texas A&M            | 2/6/16   | *  | 25  | 4-8    | .500  | 2-3     | .667  | 1-2    | .500  | 2   | 1   | 3   | 5.5 | 4  | 0  | 1 | 2  | 0   | 0   | 11  | 10.5 |
| LSU                  | 2/10/16  | *  | 27  | 2-5    | .400  | 1-1     | 1.000 | 1-2    | .500  | 2   | 4   | 6   | 5.5 | 5  | 1  | 2 | 1  | 0   | 0   | 6   | 10.3 |
| Kentucky             | 2/13/16  | *  | 25  | 1-3    | .333  | 0-0     | .000  | 0-0    | .000  | 2   | 2   | 4   | 5.5 | 2  | 0  | 0 | 0  | 0   | 0   | 2   | 10.0 |
| at Missouri          | 2/16/16  |    |     |        |       |         |       |        |       |     |     |     |     |    |    |   |    |     |     |     |      |
| Florida              | 2/20/16  |    |     |        |       |         |       |        |       |     |     |     |     |    |    |   |    |     |     |     |      |
| Tennessee            | 2/24/16  |    |     |        |       |         |       |        |       |     |     |     |     |    |    |   |    |     |     |     |      |
| at Mississippi State | 2/27/16  |    |     |        |       |         |       |        |       |     |     |     |     |    |    |   |    |     |     |     |      |
| Georgia              | 3/3/16   |    |     |        |       |         |       |        |       |     |     |     |     |    |    |   |    |     |     |     |      |
| at Arkansas          | 3/5/16   |    |     |        |       |         |       |        |       |     |     |     |     |    |    |   |    |     |     |     |      |

## CAREER STATISTICS

| Season        | GP-GS         | Min         | Avg         | FG         | FGA        | Pct         | 3FG       | 3FGA      | Pct         | FT         | FTA        | Pct         | Off        | Def        | Tot        | Avg        | PF         | FO       | Ast       | TO         | Blk       | Stl       | Pts        | Avg        |
|---------------|---------------|-------------|-------------|------------|------------|-------------|-----------|-----------|-------------|------------|------------|-------------|------------|------------|------------|------------|------------|----------|-----------|------------|-----------|-----------|------------|------------|
| 2012-13       | 31-9          | 606         | 19.5        | 57         | 110        | .518        | 4         | 20        | .200        | 34         | 50         | .680        | 50         | 66         | 116        | 3.7        | 67         | 1        | 21        | 46         | 15        | 10        | 152        | 4.9        |
| 2013-14       | 34-27         | 818         | 24.1        | 70         | 126        | .556        | 0         | 2         | .000        | 50         | 77         | .649        | 80         | 95         | 175        | 5.1        | 103        | 4        | 12        | 53         | 21        | 31        | 190        | 5.6        |
| 2014-15       | 33-0          | 710         | 21.5        | 74         | 132        | .561        | 9         | 29        | .310        | 43         | 59         | .729        | 77         | 91         | 168        | 5.1        | 82         | 3        | 18        | 34         | 14        | 20        | 200        | 6.1        |
| 2015-16       | 25-25         | 735         | 29.4        | 96         | 187        | .513        | 12        | 44        | .273        | 45         | 76         | .592        | 56         | 81         | 137        | 5.5        | 48         | 1        | 24        | 28         | 11        | 10        | 249        | 10.0       |
| <b>Totals</b> | <b>123-61</b> | <b>2869</b> | <b>23.3</b> | <b>297</b> | <b>555</b> | <b>.535</b> | <b>25</b> | <b>95</b> | <b>.263</b> | <b>172</b> | <b>262</b> | <b>.656</b> | <b>263</b> | <b>333</b> | <b>596</b> | <b>4.8</b> | <b>300</b> | <b>9</b> | <b>75</b> | <b>161</b> | <b>61</b> | <b>71</b> | <b>791</b> | <b>6.4</b> |

## CAREER SEC STATISTICS

| Season        | GP-GS        | Min         | Avg         | FG         | FGA        | Pct         | 3FG       | 3FGA      | Pct         | FT        | FTA        | Pct         | Off        | Def        | Tot        | Avg        | PF         | FO       | Ast       | TO        | Blk       | Stl       | Pts        | Avg        |
|---------------|--------------|-------------|-------------|------------|------------|-------------|-----------|-----------|-------------|-----------|------------|-------------|------------|------------|------------|------------|------------|----------|-----------|-----------|-----------|-----------|------------|------------|
| 2013          | 17-4         | 255         | 15.0        | 16         | 40         | .400        | 1         | 7         | .143        | 11        | 16         | .688        | 14         | 27         | 41         | 2.4        | 32         | 0        | 7         | 18        | 2         | 4         | 44         | 2.6        |
| 2014          | 18-11        | 382         | 21.2        | 34         | 57         | .596        | 0         | 0         | .000        | 24        | 36         | .667        | 38         | 38         | 76         | 4.2        | 58         | 2        | 2         | 23        | 13        | 20        | 92         | 5.1        |
| 2015          | 18-0         | 375         | 20.8        | 40         | 72         | .556        | 6         | 18        | .333        | 19        | 30         | .633        | 37         | 42         | 79         | 4.4        | 50         | 2        | 9         | 17        | 7         | 6         | 105        | 5.8        |
| 2016          | 12-12        | 353         | 29.4        | 36         | 82         | .439        | 4         | 19        | .211        | 17        | 33         | .515        | 28         | 34         | 62         | 5.2        | 24         | 1        | 10        | 13        | 4         | 3         | 93         | 7.8        |
| <b>Totals</b> | <b>65-27</b> | <b>1365</b> | <b>21.0</b> | <b>126</b> | <b>251</b> | <b>.502</b> | <b>11</b> | <b>44</b> | <b>.250</b> | <b>71</b> | <b>115</b> | <b>.617</b> | <b>117</b> | <b>141</b> | <b>258</b> | <b>4.0</b> | <b>164</b> | <b>5</b> | <b>28</b> | <b>71</b> | <b>26</b> | <b>33</b> | <b>334</b> | <b>5.1</b> |



# #20 - JUSTIN MCKIE

JUNIOR | GUARD | 6'4" | 197 | 2 LETTERS

COLUMBIA, S.C./IRMO

## SEASON NOTABLES

- Put up career numbers in every major category as a sophomore, averaging 3.2 points and 1.8 rebounds in 11.3 minutes per game
- Tallied three points and three assists in exhibition vs. Allen
- Saw action in the opener vs. Norfolk State, scoring five points and collecting one rebound
- Played a season high 19 minutes vs. Lipscomb, scoring six points and dishing a career-high five assists
- Saw action vs. Missouri, scoring two points, with an assist and a steal
- Scored two points with two rebounds at Tennessee
- Played 13 minutes in the win over Mississippi State

## MCKIE'S CAREER HIGHS

### Points

Career 12, at Marshall (Dec. 1, 2014)  
 Season 6, vs. Lipscomb (Nov. 27, 2015)

### Field Goals

Career 5, at Marshall (Dec. 1, 2014)  
 Season 3, vs. Lipscomb (Nov. 27, 2015)

### Field Goal Attempts

Career 8, at Marshall (Dec. 1, 2014)  
 Season 6, twice, last vs. Lipscomb (Nov. 27, 2015)

### 3-Point Field Goals

Career 2, twice, last vs. UNC Asheville (Nov. 26, 2014)  
 Season 1, twice, last vs. Francis Marion (Dec. 30, 2015)

### 3-Point Field Goal Attempts

Career 3, 3x, last vs. Oral Roberts (Nov. 16, 2015)  
 Season 3, twice, last vs. Lipscomb (Nov. 27, 2015)

### Free Throws

Career 4, vs. Florida (Jan. 7, 2015)  
 Season 2, twice, last vs. Missouri (Jan. 16, 2016)

### Free Throw Attempts

Career 4, 3x, last vs. Missouri (Jan. 16, 2016)  
 Season 4, vs. Missouri (Jan. 16, 2016)

### Rebounds

Career 4, 6x, last vs. Miss. State (Feb. 28, 2015)  
 Season 2, 3x, last vs. Francis Marion (Dec. 30, 2015)

### Assists

Career 5, vs. Lipscomb (Nov. 27, 2015)  
 Season 5, vs. Lipscomb (Nov. 27, 2015)

### Blocks

Career 1, vs. Oklahoma St. (Dec. 6, 2014)  
 Season -

### Steals

Career 2, vs. Oklahoma St. (Dec. 6, 2014)  
 Season 1, twice, last vs. Missouri (Jan. 16, 2016)

### Minutes Played

Career 23, vs. Miss. State (Feb. 28, 2015)  
 Season 19, vs. Lipscomb (Nov. 27, 2015)

## 2015-16

| Opponent             | Date     | GS | Min | FG-FGA | Pct | 3FG-FGA | Pct | FT-FTA | Pct | Off | Def | Tot | Avg | PF | FO | A | TO | Blk | Stl | Pts | Avg |
|----------------------|----------|----|-----|--------|-----|---------|-----|--------|-----|-----|-----|-----|-----|----|----|---|----|-----|-----|-----|-----|
| Norfolk State        | 11/14/15 | 3  | 1-2 | .500   | 1-2 | .500    | 2-2 | 1.000  | 0   | 1   | 1   | 1.0 | 0   | 0  | 0  | 0 | 0  | 0   | 0   | 5   | 5.0 |
| Oral Roberts         | 11/16/15 | 12 | 0-6 | .000   | 0-3 | .000    | 0-0 | .000   | 1   | 2   | 1.5 | 2   | 0   | 0  | 0  | 0 | 0  | 0   | 0   | 0   | 2.5 |
| vs. DePaul           | 11/20/15 | 8  | 0-0 | .000   | 0-0 | .000    | 0-0 | .000   | 0   | 1   | 1.3 | 0   | 0   | 0  | 0  | 0 | 0  | 0   | 0   | 0   | 1.7 |
| vs. Hofstra          | 11/22/15 | -  | -   | -      | -   | -       | -   | -      | -   | -   | -   | -   | -   | -  | -  | - | -  | -   | -   | -   | -   |
| vs. Tulsa            | 11/23/15 | 2  | 0-0 | .000   | 0-0 | .000    | 0-0 | .000   | 0   | 0   | 0   | 1.0 | 0   | 0  | 0  | 0 | 0  | 0   | 0   | 0   | 1.3 |
| Lipscomb             | 11/27/15 | 19 | 3-6 | .500   | 0-3 | .000    | 0-0 | .000   | 0   | 1   | 1.0 | 2   | 0   | 5  | 0  | 0 | 0  | 0   | 1   | 6   | 2.2 |
| Western Carolina     | 11/30/15 | 10 | 0-3 | .000   | 0-1 | .000    | 1-2 | .500   | 0   | 0   | 0.8 | 1   | 0   | 4  | 0  | 0 | 0  | 0   | 1   | 2.0 |     |
| USF                  | 12/5/15  | 7  | 0-0 | .000   | 0-0 | .000    | 0-0 | .000   | 0   | 2   | 2.0 | 0   | 0   | 0  | 0  | 0 | 0  | 0   | 0   | 0   | 1.7 |
| Drexel               | 12/15/15 | 11 | 1-4 | .250   | 0-1 | .000    | 1-2 | .500   | 1   | 0   | 1.0 | 2   | 0   | 1  | 0  | 0 | 0  | 0   | 3   | 1.9 |     |
| at Clemson           | 12/18/15 | 8  | 1-1 | 1.000  | 0-0 | .000    | 0-0 | .000   | 1   | 0   | 1.0 | 0   | 0   | 0  | 0  | 1 | 0  | 0   | 2   | 1.9 |     |
| vs. St. John's       | 12/22/15 | 1  | 0-0 | .000   | 0-0 | .000    | 0-0 | .000   | 0   | 0   | 0.9 | 1   | 0   | 1  | 0  | 0 | 0  | 0   | 0   | 1.7 |     |
| Francis Marion       | 12/30/15 | 9  | 1-3 | .333   | 1-1 | 1.000   | 0-0 | .000   | 0   | 2   | 2.0 | 1   | 0   | 1  | 0  | 0 | 0  | 2   | 3   | 1.8 |     |
| Memphis              | 1/2/16   | 1  | 0-0 | .000   | 0-0 | .000    | 0-0 | .000   | 0   | 0   | 0.9 | 0   | 0   | 0  | 0  | 0 | 0  | 0   | 0   | 1.7 |     |
| at Auburn            | 1/5/16   | -  | -   | -      | -   | -       | -   | -      | -   | -   | -   | -   | -   | -  | -  | - | -  | -   | -   | -   |     |
| Vanderbilt           | 1/9/16   | 1  | 0-0 | .000   | 0-0 | .000    | 0-0 | .000   | 0   | 1   | 1.0 | 0   | 0   | 0  | 0  | 0 | 0  | 0   | 0   | 1.5 |     |
| at Alabama           | 1/13/16  | 9  | 0-0 | .000   | 0-0 | .000    | 0-0 | .000   | 0   | 1   | 1.0 | 0   | 0   | 3  | 0  | 0 | 0  | 0   | 0   | 1.4 |     |
| Missouri             | 1/16/16  | 13 | 0-3 | .000   | 0-1 | .000    | 2-4 | .500   | 0   | 0   | 0.9 | 0   | 0   | 1  | 1  | 0 | 1  | 2   | 1.5 |     |     |
| at Ole Miss          | 1/19/16  | 4  | 0-1 | .000   | 0-0 | .000    | 0-0 | .000   | 0   | 0   | 0.8 | 0   | 0   | 2  | 0  | 0 | 0  | 0   | 1.4 |     |     |
| at Tennessee         | 1/23/16  | 3  | 1-3 | .333   | 0-0 | .000    | 0-0 | .000   | 2   | 0   | 2.0 | 1   | 0   | 0  | 0  | 0 | 0  | 2   | 1.5 |     |     |
| Mississippi State    | 1/26/16  | 13 | 0-1 | .000   | 0-0 | .000    | 0-0 | .000   | 0   | 1   | 1.0 | 0   | 0   | 1  | 0  | 0 | 0  | 0   | 0   | 1.3 |     |
| Alabama              | 1/30/16  | -  | -   | -      | -   | -       | -   | -      | -   | -   | -   | -   | -   | -  | -  | - | -  | -   | -   | -   |     |
| at Georgia           | 2/2/16   | 2  | 0-0 | .000   | 0-0 | .000    | 0-0 | .000   | 1   | 0   | 1.0 | 0   | 0   | 0  | 0  | 0 | 0  | 0   | 0   | 1.3 |     |
| Texas A&M            | 2/6/16   | -  | -   | -      | -   | -       | -   | -      | -   | -   | -   | -   | -   | -  | -  | - | -  | -   | -   | -   |     |
| LSU                  | 2/10/16  | -  | -   | -      | -   | -       | -   | -      | -   | -   | -   | -   | -   | -  | -  | - | -  | -   | -   | -   |     |
| Kentucky             | 2/13/16  | 9  | 0-2 | .000   | 0-1 | .000    | 0-0 | .000   | 0   | 0   | 0.9 | 1   | 0   | 2  | 1  | 0 | 0  | 0   | 1.2 |     |     |
| at Missouri          | 2/16/16  |    |     |        |     |         |     |        |     |     |     |     |     |    |    |   |    |     |     |     |     |
| Florida              | 2/20/16  |    |     |        |     |         |     |        |     |     |     |     |     |    |    |   |    |     |     |     |     |
| Tennessee            | 2/24/16  |    |     |        |     |         |     |        |     |     |     |     |     |    |    |   |    |     |     |     |     |
| at Mississippi State | 2/27/16  |    |     |        |     |         |     |        |     |     |     |     |     |    |    |   |    |     |     |     |     |
| Georgia              | 3/3/16   |    |     |        |     |         |     |        |     |     |     |     |     |    |    |   |    |     |     |     |     |
| at Arkansas          | 3/5/16   |    |     |        |     |         |     |        |     |     |     |     |     |    |    |   |    |     |     |     |     |

## CAREER STATISTICS

| Season        | GP-GS       | Min        | Avg        | FG        | FGA        | Pct         | 3FG       | 3FGA      | Pct         | FT        | FTA       | Pct         | Off       | Def       | Tot       | Avg        | PF        | FO       | Ast       | TO        | Blk      | Stl       | Pts        | Avg        |
|---------------|-------------|------------|------------|-----------|------------|-------------|-----------|-----------|-------------|-----------|-----------|-------------|-----------|-----------|-----------|------------|-----------|----------|-----------|-----------|----------|-----------|------------|------------|
| 2013-14       | 17-0        | 80         | 4.7        | 3         | 17         | .176        | 1         | 8         | .125        | 2         | 4         | .500        | 4         | 12        | 16        | 0.9        | 8         | 0        | 5         | 5         | 0        | 3         | 9          | 0.5        |
| 2014-15       | 25-0        | 282        | 11.3       | 26        | 67         | .388        | 11        | 36        | .306        | 18        | 23        | .783        | 11        | 33        | 44        | 1.8        | 20        | 0        | 8         | 11        | 3        | 9         | 81         | 3.2        |
| 2015-16       | 20-0        | 145        | 7.2        | 8         | 35         | .229        | 2         | 14        | .143        | 6         | 10        | .600        | 6         | 11        | 17        | 0.9        | 11        | 0        | 19        | 5         | 1        | 2         | 24         | 1.2        |
| <b>Totals</b> | <b>62-0</b> | <b>507</b> | <b>8.2</b> | <b>37</b> | <b>119</b> | <b>.311</b> | <b>14</b> | <b>58</b> | <b>.241</b> | <b>26</b> | <b>37</b> | <b>.703</b> | <b>21</b> | <b>56</b> | <b>77</b> | <b>1.2</b> | <b>39</b> | <b>0</b> | <b>32</b> | <b>21</b> | <b>4</b> | <b>14</b> | <b>114</b> | <b>1.8</b> |

## CAREER SEC STATISTICS

| Season        | GP-GS       | Min        | Avg        | FG       | FGA       | Pct         | 3FG      | 3FGA      | Pct         | FT       | FTA       | Pct         | Off       | Def       | Tot       | Avg        | PF        | FO       | Ast       | TO        | Blk      | Stl      | Pts       | Avg        |
|---------------|-------------|------------|------------|----------|-----------|-------------|----------|-----------|-------------|----------|-----------|-------------|-----------|-----------|-----------|------------|-----------|----------|-----------|-----------|----------|----------|-----------|------------|
| 2014          | 9-0         | 56         | 6.2        | 2        | 11        | .182        | 1        | 5         | .200        | 0        | 0         | .000        | 1         | 9         | 10        | 1.1        | 7         | 0        | 5         | 5         | 0        | 2        | 5         | 0.6        |
| 2015          | 12-0        | 130        | 10.8       | 5        | 21        | .238        | 2        | 11        | .182        | 6        | 6         | 1.000       | 6         | 12        | 18        | 1.5        | 10        | 0        | 1         | 6         | 1        | 2        | 18        | 1.5        |
| 2016          | 8-0         | 54         | 6.8        | 1        | 10        | .100        | 0        | 3         | .000        | 2        | 4         | .500        | 3         | 3         | 6         | 0.8        | 2         | 0        | 7         | 4         | 0        | 1        | 4         | 0.5        |
| <b>Totals</b> | <b>29-0</b> | <b>240</b> | <b>8.3</b> | <b>8</b> | <b>42</b> | <b>.190</b> | <b>3</b> | <b>19</b> | <b>.158</b> | <b>8</b> | <b>10</b> | <b>.800</b> | <b>10</b> | <b>24</b> | <b>34</b> | <b>1.2</b> | <b>19</b> | <b>0</b> | <b>13</b> | <b>15</b> | <b>1</b> | <b>5</b> | <b>27</b> | <b>0.9</b> |



# #10 - DUANE NOTICE

JUNIOR | GUARD | 6'2" | 218 | 2 LETTERS

WOODBIDGE, ONTARIO, CANADA/ST. THOMAS MORE (OAKDALE, CONN.)

## SEASON NOTABLES

- Is Carolina's top returning scorer after averaging 11.7 points per game last season, posting 20 double-figure scoring games, including three 20-point performances
- Scored three points, dished two assists in exhibition vs. Allen
- Scored a team high 14 points off the bench vs. Norfolk State, hitting three 3s and dishing three assists
- Hit four 3-pointers and scored 18 points in a win over Oral Roberts
- Perfect 2-of-2 from 3-point range in win vs. DePaul, scoring 11 points, all in the first half
- Converted a career-high 7-of-10 attempts from the free throw line against Tulsa, finishing with 11 points
- Season high five assists to go along with 16 points and matched a career high with three steals in win vs. Lipscomb
- Went for 15 points in just 19 minutes off the bench against USF, converting 6-of-8 attempts from the field
- Hit a pair of critical 3-pointers in the second half of the team's win over Clemson, finishing with 10 points
- Scored 20 points off the bench against St. John's, hitting 7-of-10 field goals in 28 minutes
- Was a perfect 12-of-12 at the free throw line against Memphis, a new career high, and added six rebounds
- Scored 20 points off the bench against St. John's, hitting 7-of-10 field goals in 28 minutes
- Hit three 3-pointers and scored 12 points off the bench at Auburn
- Six points and five assists in win vs. Missouri
- Hit four 3-pointers at Ole Miss, finishing with 14 points in 27 minutes of action
- Matched a season high with five assists and added in 14 points off the bench at Tennessee
- Scored 13 points with a career-high three steals in the win over Mississippi State
- Passed 900 career points in the win vs. Alabama.
- Singlehandedly out scored LSU's bench in the team's win, scoring 15 points with four 3s over 29 minutes

## NOTICE'S CAREER HIGHS

### Points

Career 27, at Marshall (Dec. 1, 2014)  
 Season 20, vs. St. John's (Dec. 22, 2015)

### Field Goals

Career 10, at Marshall (Dec. 1, 2014)  
 Season 7, vs. St. John's (Dec. 22, 2015)

### Field Goal Attempts

Career 18, twice, last at LSU (Jan. 28, 2015)  
 Season 16, vs. Lipscomb (Nov. 27, 2015)

### 3-Point Field Goals

Career 5, vs. Clemson (Dec. 20, 2014)  
 Season 4, 3x, last vs. LSU (Feb. 10, 2016)

### 3-Point Field Goal Attempts

Career 11, twice, last at Alabama (Feb. 24, 2015)  
 Season 8, 3x, last vs. LSU (Feb. 10, 2016)

### Free Throws

Career 12, vs. Memphis (Jan. 2, 2016)  
 Season 12, vs. Memphis (Jan. 2, 2016)

### Free Throw Attempts

Career 12, vs. Memphis (Jan. 2, 2016)  
 Season 12, vs. Memphis (Jan. 2, 2016)

### Rebounds

Career 8, vs. Auburn (March 12, 2014)  
 Season 6, vs. Memphis (Jan. 2, 2016)

### Assists

Career 8, vs. S.C. State (Jan. 3, 2014)  
 Season 5, twice, last at Tennessee (Jan. 23, 2016)

### Blocks

Career 1, 8x, last vs. Lipscomb (Nov. 27, 2015)  
 Season 1, vs. Lipscomb (Nov. 27, 2015)

### Steals

Career 3, 5x, last, vs. Miss. State (Jan. 26, 2016)  
 Season 3, twice, last vs. Miss. State (Jan. 26, 2016)

### Minutes Played

Career 40, vs. Texas A&M (Feb. 21, 2015)  
 Season 33, vs. Memphis (Jan. 2, 2016)

## 2015-16

| Opponent             | Date     | GS | Min  | FG-FGA | Pct | 3FG-FGA | Pct   | FT-FTA | Pct | Off | Def | Tot | Avg | PF | FO | A | TO | Blk | Stl | Pts  | Avg  |
|----------------------|----------|----|------|--------|-----|---------|-------|--------|-----|-----|-----|-----|-----|----|----|---|----|-----|-----|------|------|
| Norfolk State        | 11/14/15 | 20 | 4-11 | .364   | 3-6 | .500    | 3-3   | 1.000  | 1   | 2   | 3   | 3.0 | 3   | 0  | 3  | 0 | 0  | 0   | 14  | 14.0 |      |
| Oral Roberts         | 11/16/15 | 27 | 6-12 | .500   | 4-7 | .571    | 2-2   | 1.000  | 1   | 3   | 4   | 3.5 | 1   | 0  | 0  | 1 | 0  | 0   | 2   | 18   | 16.0 |
| vs. DePaul           | 11/20/15 | 23 | 3-8  | .375   | 2-2 | 1.000   | 3-4   | .750   | 1   | 1   | 2   | 3.0 | 2   | 0  | 3  | 1 | 0  | 1   | 11  | 14.3 |      |
| vs. Hofstra          | 11/22/15 | 25 | 2-7  | .285   | 1-2 | .500    | 2-2   | 1.000  | 1   | 0   | 1   | 2.5 | 0   | 0  | 3  | 0 | 0  | 1   | 7   | 12.5 |      |
| vs. Tulsa            | 11/23/15 | 29 | 2-7  | .285   | 0-1 | .000    | 7-10  | .700   | 0   | 0   | 0   | 2.0 | 0   | 0  | 1  | 1 | 0  | 0   | 11  | 12.2 |      |
| Lipscomb             | 11/27/15 | 24 | 5-16 | .312   | 2-6 | .333    | 4-5   | .800   | 2   | 3   | 5   | 2.5 | 2   | 0  | 5  | 0 | 1  | 3   | 16  | 12.8 |      |
| Western Carolina     | 11/30/15 | 12 | 3-6  | .500   | 1-4 | .250    | 0-0   | .000   | 0   | 0   | 0   | 2.1 | 2   | 0  | 0  | 2 | 0  | 0   | 7   | 12.0 |      |
| USF                  | 12/5/15  | 19 | 6-8  | .750   | 2-4 | .500    | 1-1   | 1.000  | 0   | 3   | 3   | 2.3 | 0   | 0  | 2  | 1 | 0  | 1   | 15  | 12.4 |      |
| Drexel               | 12/15/15 | 19 | 2-6  | .333   | 0-3 | .000    | 1-2   | .500   | 1   | 1   | 2   | 2.2 | 0   | 0  | 0  | 2 | 0  | 1   | 5   | 11.6 |      |
| at Clemson           | 12/18/15 | 23 | 3-10 | .300   | 3-7 | .429    | 1-2   | .500   | 0   | 2   | 2   | 2.1 | 1   | 0  | 1  | 1 | 0  | 0   | 10  | 11.4 |      |
| vs. St. John's       | 12/22/15 | 28 | 7-10 | .700   | 2-2 | 1.000   | 4-5   | .800   | 0   | 0   | 0   | 2.0 | 2   | 0  | 1  | 2 | 0  | 2   | 20  | 12.2 |      |
| Francis Marion       | 12/30/15 | 18 | 3-9  | .333   | 3-7 | .429    | 1-2   | .500   | 0   | 0   | 0   | 1.8 | 1   | 0  | 1  | 0 | 0  | 2   | 10  | 12.0 |      |
| Memphis              | 1/2/16   | 33 | 1-8  | .125   | 1-6 | .167    | 12-12 | 1.000  | 0   | 6   | 6   | 2.2 | 2   | 0  | 3  | 1 | 0  | 0   | 15  | 12.2 |      |
| at Auburn            | 1/5/16   | 32 | 4-10 | .400   | 3-6 | .500    | 1-2   | .500   | 0   | 3   | 3   | 2.2 | 1   | 0  | 2  | 0 | 0  | 1   | 12  | 12.2 |      |
| Vanderbilt           | 1/9/16   | 31 | 2-7  | .286   | 2-4 | .500    | 2-2   | 1.000  | 1   | 1   | 2   | 2.2 | 0   | 0  | 4  | 3 | 0  | 0   | 8   | 11.9 |      |
| at Alabama           | 1/13/16  | 22 | 2-8  | .250   | 0-4 | .000    | 3-3   | 1.000  | 0   | 1   | 1   | 2.1 | 1   | 0  | 3  | 0 | 0  | 0   | 7   | 11.6 |      |
| Missouri             | 1/16/16  | 29 | 2-10 | .200   | 1-6 | .166    | 1-2   | .500   | 1   | 4   | 5   | 2.3 | 0   | 0  | 2  | 1 | 0  | 1   | 6   | 11.3 |      |
| at Ole Miss          | 1/19/16  | 27 | 5-13 | .385   | 4-8 | .500    | 0-0   | .000   | 0   | 0   | 0   | 2.2 | 2   | 0  | 1  | 2 | 0  | 0   | 14  | 11.4 |      |
| at Tennessee         | 1/23/16  | 27 | 5-8  | .625   | 2-4 | .500    | 2-4   | .500   | 1   | 3   | 4   | 2.3 | 3   | 0  | 5  | 1 | 0  | 0   | 14  | 11.6 |      |
| Mississippi State    | 1/26/16  | 25 | 3-10 | .300   | 2-8 | .250    | 5-6   | .833   | 0   | 4   | 4   | 2.4 | 4   | 0  | 3  | 2 | 0  | 3   | 13  | 11.7 |      |
| Alabama              | 1/30/16  | 28 | 2-6  | .333   | 1-3 | .333    | 2-6   | .333   | 1   | 2   | 3   | 2.4 | 1   | 0  | 0  | 0 | 0  | 1   | 7   | 11.4 |      |
| at Georgia           | 2/2/16   | 30 | 2-8  | .250   | 2-6 | .500    | 0-0   | .000   | 0   | 1   | 1   | 2.3 | 2   | 0  | 3  | 1 | 0  | 0   | 6   | 11.2 |      |
| Texas A&M            | 2/6/16   | 21 | 2-4  | .500   | 1-3 | .333    | 0-0   | .000   | 0   | 1   | 1   | 2.3 | 2   | 0  | 2  | 2 | 0  | 1   | 5   | 10.9 |      |
| LSU                  | 2/10/16  | 29 | 5-10 | .500   | 4-8 | .500    | 1-2   | .500   | 0   | 1   | 1   | 2.3 | 2   | 0  | 0  | 0 | 0  | 2   | 15  | 11.1 |      |
| Kentucky             | 2/13/16  | 27 | 3-5  | .600   | 2-3 | .667    | 2-2   | 1.000  | 1   | 0   | 1   | 2.2 | 2   | 0  | 0  | 1 | 0  | 0   | 10  | 11.0 |      |
| at Missouri          | 2/16/16  |    |      |        |     |         |       |        |     |     |     |     |     |    |    |   |    |     |     |      |      |
| Florida              | 2/20/16  |    |      |        |     |         |       |        |     |     |     |     |     |    |    |   |    |     |     |      |      |
| Tennessee            | 2/24/16  |    |      |        |     |         |       |        |     |     |     |     |     |    |    |   |    |     |     |      |      |
| at Mississippi State | 2/27/16  |    |      |        |     |         |       |        |     |     |     |     |     |    |    |   |    |     |     |      |      |
| Georgia              | 3/3/16   |    |      |        |     |         |       |        |     |     |     |     |     |    |    |   |    |     |     |      |      |
| at Arkansas          | 3/5/16   |    |      |        |     |         |       |        |     |     |     |     |     |    |    |   |    |     |     |      |      |

## CAREER STATISTICS

| Season        | GP-GS        | Min         | Avg         | FG         | FGA        | Pct         | 3FG        | 3FGA       | Pct         | FT         | FTA        | Pct         | Off       | Def        | Tot        | Avg        | PF         | FO       | Ast        | TO         | Blk      | Stl       | Pts        | Avg         |
|---------------|--------------|-------------|-------------|------------|------------|-------------|------------|------------|-------------|------------|------------|-------------|-----------|------------|------------|------------|------------|----------|------------|------------|----------|-----------|------------|-------------|
| 2013-14       | 34-22        | 856         | 25.2        | 90         | 237        | .380        | 21         | 58         | .362        | 78         | 116        | .672        | 35        | 64         | 99         | 2.9        | 72         | 2        | 99         | 89         | 4        | 20        | 279        | 8.2         |
| 2014-15       | 33-33        | 987         | 29.9        | 127        | 337        | .377        | 61         | 168        | .363        | 72         | 91         | .791        | 20        | 67         | 87         | 2.6        | 61         | 0        | 89         | 60         | 4        | 29        | 387        | 11.7        |
| 2015-16       | 25-0         | 628         | 25.1        | 84         | 217        | .387        | 48         | 120        | .400        | 60         | 79         | .759        | 12        | 43         | 55         | 2.2        | 36         | 0        | 48         | 25         | 1        | 22        | 276        | 11.0        |
| <b>Totals</b> | <b>92-55</b> | <b>2471</b> | <b>26.9</b> | <b>301</b> | <b>791</b> | <b>.381</b> | <b>130</b> | <b>346</b> | <b>.376</b> | <b>210</b> | <b>286</b> | <b>.734</b> | <b>67</b> | <b>174</b> | <b>241</b> | <b>2.6</b> | <b>169</b> | <b>2</b> | <b>236</b> | <b>174</b> | <b>9</b> | <b>71</b> | <b>942</b> | <b>10.2</b> |

## CAREER SEC STATISTICS

| Season        | GP-GS        | Min         | Avg         | FG         | FGA        | Pct         | 3FG       | 3FGA       | Pct         | FT        | FTA        | Pct         | Off       | Def       | Tot        | Avg        | PF        | FO       | Ast        | TO         | Blk      | Stl       | Pts        | Avg        |
|---------------|--------------|-------------|-------------|------------|------------|-------------|-----------|------------|-------------|-----------|------------|-------------|-----------|-----------|------------|------------|-----------|----------|------------|------------|----------|-----------|------------|------------|
| 2014          | 18-14        | 516         | 28.7        | 48         | 133        | .361        | 8         | 30         | .267        | 46        | 71         | .648        | 19        | 34        | 53         | 2.9        | 41        | 1        | 50         | 58         | 1        | 11        | 150        | 8.3        |
| 2015          | 18-18        | 548         | 30.4        | 62         | 191        | .325        | 33        | 102        | .324        | 26        | 36         | .722        | 12        | 35        | 47         | 2.6        | 35        | 0        | 48         | 30         | 2        | 11        | 183        | 10.2       |
| 2016          | 12-0         | 328         | 27.3        | 37         | 99         | .374        | 24        | 63         | .381        | 19        | 29         | .655        | 5         | 22        | 27         | 2.3        | 20        | 0        | 25         | 13         | 0        | 9         | 117        | 9.8        |
| <b>Totals</b> | <b>48-32</b> | <b>1392</b> | <b>29.0</b> | <b>147</b> | <b>423</b> | <b>.348</b> | <b>65</b> | <b>195</b> | <b>.333</b> | <b>91</b> | <b>136</b> | <b>.669</b> | <b>36</b> | <b>91</b> | <b>127</b> | <b>2.6</b> | <b>96</b> | <b>1</b> | <b>123</b> | <b>101</b> | <b>3</b> | <b>31</b> | <b>450</b> | <b>9.4</b> |



# #0 - SINDARIUS THORNWELL

JUNIOR | GUARD | 6'5" | 215 | 2 LETTERS

LANCASTER, S.C./OAK HILL ACADEMY (WILSON, VA.)

## SEASON NOTABLES

- Enters this season healthy after dealing with knee tendonitis last season
- Has scored in double figures in 45 of his 67 career games, including nine 20-point performances
- Led all scorers with 17 points, while collecting three rebounds in exhibition vs. Allen
- Along with Notice, led the team with 14 points, hitting a three and posting a 7-of-9 effort from the free throw line, while also dishing two assists with three steals in opener vs. Norfolk State
- Passed out seven assists without committing a turnover in a win over Oral Roberts
- Posted fourth-career double-double with 10 points and a team high 10 rebounds in win vs. DePaul
- 14 points on 4-of-8 shooting vs. Hofstra, also pulled down team high nine rebounds with six assists
- Scored 16 points with five steals in the Paradise Jam championship against Tulsa to earn tournament MVP
- Came two rebounds shy of a double-double against Western Carolina, adding in 10 points and three assists
- Scored 13 points with five assists and four rebounds against Drexel
- Pulled down nine rebounds and lit up the arena with a momentum-swinging dunk against Clemson
- Scored a season-high 18 points against Memphis, adding three steals and six rebounds in 36 minutes
- Went for his 10th career 20-point game at Auburn, hitting five 3-pointers with seven assists and three steals
- Reached 1,000 career points in the win over Vanderbilt, finishing with 19 points and eight rebounds
- Matched season high with 22 points, 5 rebounds, 4 assists and 3 steals in win vs. Missouri
- Played a season-high 41 minutes in the overtime win at Ole Miss, dishing out six assists
- Broke out of a shooting slump with 15 points on 4-of-9 shooting in the win over Mississippi State
- Scored 14 points with seven rebounds in the win over Alabama
- Fifth-career double-double with 18 points and 11 rebounds in loss at Georgia; 11 rebounds matches career high
- Played his best all-around game of the season, scoring 25 points with nine assists and six rebounds at Texas A&M
- Led the team with 24 points in the win over LSU, scoring 11 from the free throw line to set a new career high

## THORNWELL'S CAREER HIGHS

### Points

Career 26, at Georgia (Jan. 22, 2014)  
 Season 25, at Texas A&M (Feb. 6, 2016)

### Field Goals

Career 9, 3x, last at Texas A&M (Feb. 6, 2016)  
 Season 9, at Texas A&M (Feb. 6, 2016)

### Field Goal Attempts

Career 24, vs. Charlotte (Nov. 21, 2014)  
 Season 20, at Texas A&M (Feb. 6, 2016)

### 3-Point Field Goals

Career 5, at Auburn (Jan. 5, 2016)  
 Season 5, at Auburn (Jan. 5, 2016)

### 3-Point Field Goal Attempts

Career 10, twice, last vs. Charlotte (Nov. 21, 2014)  
 Season 8, 3x, last at Texas A&M (Feb. 6, 2016)

### Free Throws

Career 11, vs. LSU (Feb. 10, 2016)  
 Season 11, vs. LSU (Feb. 10, 2016)

### Free Throw Attempts

Career 14, twice, last vs. LSU (Feb. 10, 2016)  
 Season 14, twice, last vs. LSU (Feb. 10, 2016)

### Rebounds

Career 11, 3x, last at Georgia (Feb. 2, 2016)  
 Season 11, at Georgia (Feb. 2, 2016)

### Assists

Career 9, twice, last at Texas A&M (Feb. 6, 2016)  
 Season 9, at Texas A&M (Feb. 6, 2016)

### Blocks

Career 2, 9x, last at Georgia (Feb. 2, 2016)  
 Season 2, 3x, last at Georgia (Feb. 2, 2016)

### Steals

Career 6, vs. UNC Asheville (Nov. 26, 2014)  
 Season 5, vs. Tulsa (Nov. 23, 2015)

### Minutes Played

Career 41, at Ole Miss (Jan. 19, 2016)  
 Season 41, at Ole Miss (Jan. 19, 2016)

## 2015-16

| Opponent             | Date     | GS | Min | FG-FGA | Pct  | 3FG-FGA | Pct   | FT-FTA | Pct   | Off | Def | Tot | Avg | PF | FO | A | TO | Blk | Stl | Pts | Avg  |
|----------------------|----------|----|-----|--------|------|---------|-------|--------|-------|-----|-----|-----|-----|----|----|---|----|-----|-----|-----|------|
| Norfolk State        | 11/14/15 | *  | 31  | 3-9    | .333 | 1-3     | .333  | 7-9    | .778  | 0   | 4   | 4   | 4.0 | 2  | 0  | 2 | 3  | 0   | 3   | 14  | 14.0 |
| Oral Roberts         | 11/16/15 | *  | 32  | 3-15   | .200 | 1-4     | .250  | 4-6    | .667  | 1   | 2   | 3   | 3.5 | 1  | 0  | 7 | 0  | 0   | 0   | 11  | 12.5 |
| vs. DePaul           | 11/20/15 | *  | 31  | 4-10   | .400 | 0-1     | .000  | 2-3    | .667  | 3   | 7   | 10  | 5.7 | 3  | 0  | 3 | 3  | 0   | 2   | 10  | 11.7 |
| vs. Hofstra          | 11/22/15 | *  | 33  | 4-8    | .500 | 0-2     | .000  | 6-8    | .750  | 1   | 8   | 9   | 6.5 | 1  | 0  | 6 | 0  | 0   | 0   | 14  | 12.3 |
| vs. Tulsa            | 11/23/15 | *  | 30  | 4-10   | .400 | 2-4     | .500  | 606    | 1.000 | 0   | 3   | 3   | 5.8 | 3  | 0  | 2 | 2  | 0   | 5   | 16  | 13.0 |
| Lipscomb             | 11/27/15 | *  | 30  | 0-5    | .000 | 0-3     | .000  | 2-4    | .500  | 0   | 5   | 5   | 5.7 | 2  | 0  | 6 | 4  | 0   | 2   | 2   | 11.2 |
| Western Carolina     | 11/30/15 | *  | 25  | 3-12   | .250 | 2-6     | .333  | 2-2    | 1.000 | 2   | 6   | 8   | 6.0 | 0  | 0  | 3 | 3  | 0   | 2   | 10  | 11.0 |
| USF                  | 12/5/15  | *  | 27  | 6-13   | .462 | 2-7     | .286  | 1-1    | 1.000 | 0   | 0   | 0   | 5.3 | 2  | 0  | 2 | 1  | 0   | 0   | 15  | 11.5 |
| Drexel               | 12/15/15 | *  | 28  | 4-8    | .500 | 2-3     | .667  | 3-4    | .750  | 1   | 3   | 4   | 5.1 | 1  | 0  | 5 | 1  | 0   | 1   | 13  | 11.7 |
| at Clemson           | 12/18/15 | *  | 31  | 2-10   | .200 | 1-6     | .167  | 3-3    | 1.000 | 3   | 6   | 9   | 5.5 | 2  | 0  | 3 | 2  | 1   | 0   | 8   | 11.3 |
| vs. St. John's       | 12/22/15 | *  | 32  | 2-5    | .400 | 1-3     | .333  | 5-6    | .833  | 1   | 3   | 4   | 5.4 | 2  | 0  | 3 | 2  | 0   | 0   | 10  | 11.2 |
| Francis Marion       | 12/30/15 | *  | 22  | 2-5    | .400 | 1-4     | .250  | 2-2    | 1.000 | 1   | 2   | 3   | 5.2 | 2  | 0  | 4 | 2  | 0   | 2   | 7   | 10.8 |
| Memphis              | 1/2/16   | *  | 36  | 4-8    | .500 | 1-3     | .333  | 9-14   | .643  | 1   | 5   | 6   | 5.2 | 3  | 0  | 2 | 3  | 2   | 3   | 18  | 11.4 |
| at Auburn            | 1/5/16   | *  | 36  | 6-10   | .600 | 5-8     | .625  | 5-6    | .833  | 0   | 2   | 2   | 5.0 | 1  | 0  | 7 | 3  | 0   | 3   | 22  | 12.1 |
| Vanderbilt           | 1/9/16   | *  | 35  | 6-14   | .429 | 0-3     | .000  | 7-9    | .778  | 2   | 6   | 8   | 5.2 | 2  | 0  | 2 | 1  | 0   | 1   | 19  | 12.6 |
| at Alabama           | 1/13/16  | *  | 31  | 1-6    | .167 | 0-3     | .000  | 0-0    | .000  | 1   | 1   | 2   | 5.0 | 1  | 0  | 0 | 3  | 1   | 1   | 2   | 11.9 |
| Missouri             | 1/16/16  | *  | 32  | 7-13   | .538 | 2-6     | .333  | 6-7    | .857  | 1   | 4   | 5   | 5.0 | 2  | 0  | 4 | 2  | 1   | 3   | 22  | 12.5 |
| at Ole Miss          | 1/19/16  | *  | 41  | 1-15   | .067 | 0-3     | .000  | 3-8    | .375  | 0   | 2   | 2   | 4.8 | 3  | 0  | 6 | 3  | 0   | 1   | 5   | 12.1 |
| at Tennessee         | 1/23/16  | *  | 31  | 1-8    | .125 | 0-3     | .000  | 0-2    | .000  | 0   | 0   | 0   | 4.6 | 1  | 0  | 4 | 5  | 0   | 0   | 2   | 11.6 |
| Mississippi State    | 1/26/16  | *  | 24  | 4-9    | .444 | 1-1     | 1.000 | 6-6    | 1.000 | 1   | 3   | 4   | 4.6 | 3  | 0  | 2 | 3  | 1   | 1   | 15  | 11.8 |
| Alabama              | 1/30/16  | *  | 37  | 4-9    | .444 | 2-3     | .667  | 4-4    | 1.000 | 4   | 3   | 7   | 4.7 | 3  | 0  | 0 | 4  | 1   | 0   | 14  | 11.9 |
| at Georgia           | 2/2/16   | *  | 37  | 5-15   | .333 | 2-8     | .250  | 6-6    | 1.000 | 3   | 8   | 11  | 5.0 | 1  | 0  | 1 | 1  | 2   | 1   | 18  | 12.1 |
| Texas A&M            | 2/6/16   | *  | 39  | 9-20   | .450 | 4-8     | .500  | 3-4    | .750  | 3   | 3   | 6   | 5.0 | 0  | 0  | 9 | 1  | 0   | 3   | 25  | 12.7 |
| LSU                  | 2/10/16  | *  | 36  | 6-15   | .400 | 1-5     | .200  | 11-14  | .786  | 1   | 5   | 6   | 5.0 | 1  | 0  | 5 | 3  | 1   | 1   | 24  | 13.2 |
| Kentucky             | 2/13/16  | *  | 31  | 3-10   | .300 | 0-3     | .000  | 1-2    | .500  | 0   | 2   | 2   | 4.9 | 2  | 0  | 3 | 6  | 1   | 1   | 7   | 12.9 |
| at Missouri          | 2/16/16  |    |     |        |      |         |       |        |       |     |     |     |     |    |    |   |    |     |     |     |      |
| Florida              | 2/20/16  |    |     |        |      |         |       |        |       |     |     |     |     |    |    |   |    |     |     |     |      |
| Tennessee            | 2/24/16  |    |     |        |      |         |       |        |       |     |     |     |     |    |    |   |    |     |     |     |      |
| at Mississippi State | 2/27/16  |    |     |        |      |         |       |        |       |     |     |     |     |    |    |   |    |     |     |     |      |
| Georgia              | 3/3/16   |    |     |        |      |         |       |        |       |     |     |     |     |    |    |   |    |     |     |     |      |
| at Arkansas          | 3/5/16   |    |     |        |      |         |       |        |       |     |     |     |     |    |    |   |    |     |     |     |      |

## CAREER STATISTICS

| Season        | GP-GS        | Min         | Avg         | FG         | FGA        | Pct         | 3FG        | 3FGA       | Pct         | FT         | FTA        | Pct         | Off        | Def        | Tot        | Avg        | PF         | FO       | Ast        | TO         | Blk       | Stl        | Pts         | Avg         |
|---------------|--------------|-------------|-------------|------------|------------|-------------|------------|------------|-------------|------------|------------|-------------|------------|------------|------------|------------|------------|----------|------------|------------|-----------|------------|-------------|-------------|
| 2013-14       | 34-34        | 1007        | 29.6        | 143        | 370        | .386        | 37         | 100        | .370        | 131        | 178        | .736        | 48         | 91         | 139        | 4.1        | 100        | 2        | 101        | 106        | 21        | 40         | 454         | 13.4        |
| 2014-15       | 33-33        | 1011        | 30.6        | 114        | 335        | .340        | 38         | 142        | .268        | 101        | 141        | .716        | 50         | 111        | 161        | 4.9        | 83         | 3        | 73         | 71         | 11        | 43         | 367         | 11.1        |
| 2015-16       | 25-25        | 798         | 31.9        | 94         | 262        | .359        | 31         | 103        | .301        | 104        | 136        | .765        | 30         | 92         | 122        | 4.9        | 44         | 0        | 91         | 60         | 11        | 36         | 323         | 12.9        |
| <b>Totals</b> | <b>92-92</b> | <b>2816</b> | <b>30.6</b> | <b>351</b> | <b>967</b> | <b>.363</b> | <b>106</b> | <b>345</b> | <b>.307</b> | <b>336</b> | <b>455</b> | <b>.738</b> | <b>128</b> | <b>294</b> | <b>422</b> | <b>4.6</b> | <b>227</b> | <b>5</b> | <b>265</b> | <b>237</b> | <b>43</b> | <b>119</b> | <b>1144</b> | <b>12.4</b> |

## CAREER SEC STATISTICS

| Season        | GP-GS        | Min         | Avg         | FG         | FGA        | Pct         | 3FG       | 3FGA       | Pct         | FT         | FTA        | Pct         | Off       | Def        | Tot        | Avg        | PF         | FO       | Ast        | TO         | Blk       | Stl       | Pts        | Avg         |
|---------------|--------------|-------------|-------------|------------|------------|-------------|-----------|------------|-------------|------------|------------|-------------|-----------|------------|------------|------------|------------|----------|------------|------------|-----------|-----------|------------|-------------|
| 2014          | 18-18        | 597         | 33.2        | 90         | 229        | .393        | 21        | 60         | .350        | 79         | 105        | .752        | 29        | 56         | 85         | 4.7        | 55         | 2        | 72         | 75         | 13        | 21        | 280        | 15.6        |
| 2015          | 18-18        | 578         | 32.1        | 55         | 180        | .306        | 23        | 83         | .277        | 58         | 76         | .763        | 24        | 52         | 76         | 4.2        | 47         | 2        | 39         | 44         | 3         | 19        | 191        | 10.6        |
| 2016          | 12-12        | 410         | 34.2        | 53         | 144        | .368        | 15        | 54         | .315        | 52         | 68         | .765        | 16        | 38         | 54         | 4.5        | 20         | 0        | 43         | 34         | 8         | 16        | 175        | 14.6        |
| <b>Totals</b> | <b>48-48</b> | <b>1585</b> | <b>33.0</b> | <b>198</b> | <b>553</b> | <b>.358</b> | <b>61</b> | <b>197</b> | <b>.310</b> | <b>189</b> | <b>249</b> | <b>.759</b> | <b>69</b> | <b>146</b> | <b>215</b> | <b>4.5</b> | <b>122</b> | <b>4</b> | <b>154</b> | <b>153</b> | <b>25</b> | <b>56</b> | <b>646</b> | <b>13.5</b> |



# #1 MARCUS STROMAN

SOPHOMORE | GUARD | 6'2" | 185 | 1 LETTER

COLUMBIA, S.C./KEENAN

## SEASON NOTABLES

- Returns as team's top assist maker after posting 3.1 per game as a freshman last season
- Dished a team-high five assists and collected three steals in exhibition vs. Allen
- Scored five points, with three rebounds and two assists in 17 minutes off the bench vs. Norfolk State
- Scored season high seven points in win vs. DePaul
- DNP vs. Lipscomb due to an outside left quad strain
- Picked four steals in a win over Western Carolina, a new career high
- Pulled down a season-high five rebounds against Drexel
- Attempted a career-high eight free throws against Memphis, converting five
- Matched his career-high with 10 points at Auburn, hitting all eight of his free throws for another career high
- Gave the offense a boost off the bench with seven points, three assists and no turnovers against Vanderbilt
- DNP vs. Missouri due to concussion related symptoms
- Returned to action at Ole Miss, playing 15 minutes in the win
- Commanded the offense in the second half of the team's win over Miss. State, finishing with three assists
- Pulled down a season-high six rebounds in the win over Alabama

## STROMAN'S CAREER HIGHS

### Points

Career 10, 3x, at Auburn (Jan. 5, 2016)

Season 10, at Auburn (Jan. 5, 2016)

### Field Goals

Career 4, vs. Akron (Nov. 23, 2014)

Season 2, twice, last vs. Vanderbilt (Jan. 9, 2016)

### Field Goal Attempts

Career 9, at Arkansas (Feb. 3, 2015)

Season 6, vs. DePaul (Nov. 20, 2015)

### 3-Point Field Goals

Career 1, 4x last, vs. Vanderbilt (Jan. 9, 2016)

Season 1, 3x, last vs. Vanderbilt (Jan. 9, 2016)

### 3-Point Field Goal Attempts

Career 3, 3x, last vs. DePaul (Nov. 20, 2015)

Season 3, vs. DePaul (Nov. 20, 2015)

### Free Throws

Career 8, at Auburn (Jan. 5, 2016)

Season 8, at Auburn (Jan. 5, 2016)

### Free Throw Attempts

Career 8, twice, last at Auburn (Jan. 5, 2016)

Season 8, twice, last at Auburn (Jan. 5, 2016)

### Rebounds

Career 8, vs. Oklahoma St. (Dec. 6, 2014)

Season 6, vs. Alabama (Jan. 30, 2016)

### Assists

Career 8, vs. Coker (Dec. 21, 2014)

Season 3, 3x, last vs. Vanderbilt (Jan. 9, 2016)

### Blocks

Career 1, 7x, last vs. Vanderbilt (Jan. 9, 2016)

Season 1, 4x, last vs. Vanderbilt (Jan. 9, 2016)

### Steals

Career 4, vs. Western Carolina (Nov. 30, 2015)

Season 4, vs. Western Carolina (Nov. 30, 2015)

### Minutes Played

Career 29, vs. Florida (Jan. 7, 2015)

Season 23, vs. Vanderbilt (Jan. 9, 2016)

## 2015-16

| Opponent             | Date     | GS | Min | FG-FGA | Pct | 3FG-FGA | Pct | FT-FTA | Pct | Off | Def | Tot | Avg | PF | FO | A | TO | Blk | Stl | Pts | Avg |
|----------------------|----------|----|-----|--------|-----|---------|-----|--------|-----|-----|-----|-----|-----|----|----|---|----|-----|-----|-----|-----|
| Norfolk State        | 11/14/15 | 17 | 1-1 | 1.000  | 1-1 | 1.000   | 2-4 | .500   | 1   | 2   | 3   | 3.0 | 0   | 0  | 2  | 2 | 0  | 0   | 5   | 5.0 |     |
| Oral Roberts         | 11/16/15 | 22 | 0-3 | .000   | 0-1 | .000    | 0-0 | .000   | 1   | 0   | 1   | 2.0 | 1   | 0  | 1  | 0 | 0  | 0   | 0   | 2.5 |     |
| vs. DePaul           | 11/20/15 | 18 | 2-6 | .333   | 1-3 | .333    | 2-2 | 1.000  | 0   | 3   | 3   | 2.3 | 2   | 0  | 0  | 1 | 0  | 0   | 7   | 4.0 |     |
| vs. Hofstra          | 11/22/15 | 15 | 0-1 | .000   | 0-0 | .000    | 0-0 | .000   | 1   | 0   | 1   | 2.0 | 4   | 0  | 2  | 0 | 0  | 1   | 0   | 3.0 |     |
| vs. Tulsa            | 11/23/15 | 19 | 1-1 | 1.000  | 0-0 | .000    | 0-2 | .000   | 0   | 2   | 2   | 2.0 | 1   | 0  | 1  | 3 | 0  | 0   | 2   | 2.8 |     |
| Lipscomb             | 11/27/15 | -  | -   | -      | -   | -       | -   | -      | -   | -   | -   | -   | -   | -  | -  | - | -  | -   | -   | -   |     |
| Western Carolina     | 11/30/15 | 21 | 0-2 | .000   | 0-0 | .000    | 1-2 | .500   | 0   | 3   | 3   | 2.2 | 0   | 0  | 3  | 3 | 1  | 4   | 1   | 2.5 |     |
| USF                  | 12/5/15  | 10 | 1-1 | 1.000  | 0-0 | .000    | 0-0 | .000   | 1   | 2   | 3   | 2.3 | 0   | 0  | 3  | 1 | 1  | 0   | 2   | 2.4 |     |
| Drexel               | 12/15/15 | 16 | 0-1 | .000   | 0-0 | .000    | 2-4 | .500   | 1   | 4   | 5   | 2.6 | 1   | 0  | 2  | 2 | 1  | 0   | 2   | 2.4 |     |
| at Clemson           | 12/18/15 | 10 | 0-1 | .000   | 0-0 | .000    | 0-0 | .000   | 0   | 1   | 1   | 2.4 | 0   | 0  | 2  | 0 | 0  | 1   | 0   | 2.1 |     |
| vs. St. John's       | 12/22/15 | 16 | 0-2 | .000   | 0-0 | .000    | 2-2 | 1.000  | 1   | 0   | 1   | 2.3 | 2   | 0  | 2  | 0 | 0  | 1   | 2   | 2.1 |     |
| Francis Marion       | 12/30/15 | 12 | 0-0 | .000   | 0-0 | .000    | 2-2 | 1.000  | 0   | 2   | 2   | 2.3 | 0   | 0  | 0  | 2 | 0  | 0   | 2   | 2.1 |     |
| Memphis              | 1/2/16   | 19 | 0-1 | .000   | 0-0 | .000    | 5-8 | .625   | 0   | 2   | 2   | 2.3 | 3   | 0  | 2  | 0 | 0  | 2   | 5   | 2.3 |     |
| at Auburn            | 1/5/16   | 21 | 1-1 | 1.000  | 0-0 | .000    | 8-8 | 1.000  | 1   | 1   | 2   | 2.2 | 2   | 0  | 0  | 1 | 0  | 1   | 10  | 2.9 |     |
| Vanderbilt           | 1/9/16   | 23 | 2-5 | .400   | 1-1 | 1.000   | 2-4 | .500   | 0   | 2   | 2   | 2.2 | 3   | 0  | 3  | 0 | 1  | 0   | 7   | 3.2 |     |
| at Alabama           | 1/13/16  | 16 | 0-2 | .000   | 0-0 | .000    | 0-0 | .000   | 0   | 1   | 1   | 2.1 | 2   | 0  | 0  | 0 | 0  | 1   | 0   | 3.0 |     |
| Missouri             | 1/16/16  | -  | -   | -      | -   | -       | -   | -      | -   | -   | -   | -   | -   | -  | -  | - | -  | -   | -   | -   |     |
| at Ole Miss          | 1/19/16  | 15 | 0-1 | .000   | 0-0 | .000    | 0-0 | .000   | 0   | 1   | 1   | 2.1 | 4   | 0  | 2  | 1 | 0  | 2   | 0   | 2.8 |     |
| at Tennessee         | 1/23/16  | 12 | 0-1 | .000   | 0-0 | .000    | 0-0 | .000   | 1   | 0   | 1   | 2.0 | 1   | 0  | 0  | 3 | 0  | 0   | 0   | 2.6 |     |
| Mississippi State    | 1/26/16  | 22 | 1-3 | .333   | 0-0 | .000    | 0-2 | .000   | 2   | 0   | 2   | 2.0 | 2   | 0  | 3  | 2 | 0  | 0   | 2   | 2.6 |     |
| Alabama              | 1/30/16  | 18 | 0-4 | .000   | 0-0 | .000    | 1-2 | .500   | 1   | 5   | 6   | 2.2 | 1   | 0  | 0  | 1 | 0  | 2   | 0   | 2.5 |     |
| at Georgia           | 2/2/16   | 6  | 0-1 | .000   | 0-0 | .000    | 0-0 | .000   | 0   | 1   | 1   | 2.2 | 0   | 0  | 0  | 0 | 0  | 0   | 0   | 2.4 |     |
| Texas A&M            | 2/6/16   | 6  | 0-0 | .000   | 0-0 | .000    | 0-0 | .000   | 0   | 0   | 0   | 2.0 | 3   | 0  | 2  | 1 | 0  | 0   | 0   | 2.3 |     |
| LSU                  | 2/10/16  | 12 | 0-0 | .000   | 0-0 | .000    | 3-4 | .750   | 0   | 3   | 3   | 2.1 | 0   | 0  | 1  | 0 | 0  | 0   | 3   | 2.3 |     |
| Kentucky             | 2/13/16  | 9  | 0-1 | .000   | 0-0 | .000    | 0-0 | .000   | 0   | 1   | 1   | 2.0 | 3   | 0  | 0  | 2 | 0  | 0   | 0   | 2.2 |     |
| at Missouri          | 2/16/16  | -  | -   | -      | -   | -       | -   | -      | -   | -   | -   | -   | -   | -  | -  | - | -  | -   | -   | -   |     |
| Florida              | 2/20/16  | -  | -   | -      | -   | -       | -   | -      | -   | -   | -   | -   | -   | -  | -  | - | -  | -   | -   | -   |     |
| Tennessee            | 2/24/16  | -  | -   | -      | -   | -       | -   | -      | -   | -   | -   | -   | -   | -  | -  | - | -  | -   | -   | -   |     |
| at Mississippi State | 2/27/16  | -  | -   | -      | -   | -       | -   | -      | -   | -   | -   | -   | -   | -  | -  | - | -  | -   | -   | -   |     |
| Georgia              | 3/3/16   | -  | -   | -      | -   | -       | -   | -      | -   | -   | -   | -   | -   | -  | -  | - | -  | -   | -   | -   |     |
| at Arkansas          | 3/5/16   | -  | -   | -      | -   | -       | -   | -      | -   | -   | -   | -   | -   | -  | -  | - | -  | -   | -   | -   |     |

## CAREER STATISTICS

| Season        | GP-GS       | Min        | Avg         | FG        | FGA        | Pct         | 3FG      | 3FGA      | Pct         | FT        | FTA        | Pct         | Off       | Def       | Tot        | Avg        | PF        | FO       | Ast        | TO        | Blk      | Stl       | Pts        | Avg        |
|---------------|-------------|------------|-------------|-----------|------------|-------------|----------|-----------|-------------|-----------|------------|-------------|-----------|-----------|------------|------------|-----------|----------|------------|-----------|----------|-----------|------------|------------|
| 2014-15       | 28-0        | 573        | 20.5        | 39        | 104        | .375        | 2        | 18        | .111        | 41        | 63         | .651        | 16        | 57        | 73         | 2.6        | 61        | 0        | 87         | 57        | 4        | 22        | 121        | 4.3        |
| 2015-16       | 23-0        | 354        | 15.4        | 9         | 39         | .231        | 3        | 6         | .500        | 30        | 44         | .682        | 11        | 36        | 47         | 2.0        | 35        | 0        | 31         | 24        | 4        | 15        | 51         | 2.2        |
| <b>Totals</b> | <b>51-0</b> | <b>928</b> | <b>18.2</b> | <b>48</b> | <b>143</b> | <b>.336</b> | <b>5</b> | <b>24</b> | <b>.208</b> | <b>71</b> | <b>107</b> | <b>.664</b> | <b>27</b> | <b>93</b> | <b>120</b> | <b>2.4</b> | <b>96</b> | <b>0</b> | <b>118</b> | <b>81</b> | <b>8</b> | <b>37</b> | <b>172</b> | <b>3.4</b> |

## CAREER SEC STATISTICS

| Season        | GP-GS       | Min        | Avg         | FG        | FGA       | Pct         | 3FG      | 3FGA      | Pct         | FT        | FTA       | Pct         | Off       | Def       | Tot       | Avg        | PF        | FO       | Ast       | TO        | Blk      | Stl       | Pts       | Avg        |
|---------------|-------------|------------|-------------|-----------|-----------|-------------|----------|-----------|-------------|-----------|-----------|-------------|-----------|-----------|-----------|------------|-----------|----------|-----------|-----------|----------|-----------|-----------|------------|
| 2015          | 13-0        | 253        | 19.5        | 16        | 49        | .327        | 1        | 11        | .091        | 16        | 25        | .640        | 5         | 17        | 22        | 1.7        | 31        | 0        | 34        | 24        | 2        | 10        | 49        | 3.8        |
| 2016          | 11-0        | 160        | 14.5        | 4         | 19        | .211        | 1        | 11        | .000        | 14        | 20        | .700        | 5         | 15        | 20        | 1.9        | 21        | 0        | 11        | 9         | 1        | 6         | 23        | 2.1        |
| <b>Totals</b> | <b>24-0</b> | <b>413</b> | <b>17.2</b> | <b>20</b> | <b>68</b> | <b>.294</b> | <b>2</b> | <b>12</b> | <b>.167</b> | <b>30</b> | <b>45</b> | <b>.667</b> | <b>10</b> | <b>32</b> | <b>42</b> | <b>1.8</b> | <b>52</b> | <b>0</b> | <b>45</b> | <b>33</b> | <b>3</b> | <b>16</b> | <b>72</b> | <b>3.0</b> |



# #5 TEMARCUS BLANTON

R-FRESHMAN | GUARD | 6'5" | 215 | HS

LOCUST GROVE, GA./LUELLA

## SEASON NOTABLES

- Returns after suffering a season-ending hip injury which required surgery during the 2014-15 preseason
- Scored seven points in just six minutes in exhibition vs. Allen
- Played seven minutes against Western Carolina, recording his first two career field goal attempts and a steal
- Scored his first career points in the win over USEF, playing six minutes against the Bulls
- Hit both attempts from 3 against Drexel, his first made field goals at Carolina

## BLANTON'S SEASON HIGHS

### Points

6, vs. Drexel (Dec. 15, 2015)

### Field Goals

2, vs. Drexel (Dec. 15, 2015)

### Field Goal Attempts

2, 3x, last vs. Francis Marion (Dec. 30, 2015)

### 3-Point Field Goals

2, vs. Drexel (Dec. 15, 2015)

### 3-Point Field Goal Attempts

2, vs. Drexel (Dec. 15, 2015)

### Free Throws

2, twice, last vs. Francis Marion (Dec. 30, 2015)

### Free Throw Attempts

2, twice, last vs. Francis Marion (Dec. 30, 2015)

### Rebounds

3, vs. Francis Marion (Dec. 30, 2015)

### Assists

1, twice, last vs. Western Carolina (Nov. 30, 2015)

### Blocks

-

### Steals

1, twice, last vs. USEF (Dec. 5, 2015)

### Minutes Played

7, vs. Western Carolina (Nov. 30, 2015)

## 2015-16

| Opponent             | Date     | GS | Min | FG-FGA | Pct | 3FG-FGA | Pct | FT-FTA | Pct                      | Off | Def | Tot | Avg | PF | FO | A | TO | Blk | Stl | Pts | Avg |
|----------------------|----------|----|-----|--------|-----|---------|-----|--------|--------------------------|-----|-----|-----|-----|----|----|---|----|-----|-----|-----|-----|
| Norfolk State        | 11/14/15 | 1  | 0-0 | .000   | 0-0 | .000    | 0-0 | .000   | 0 0 0                    | 0.0 | 1   | 0   | 1   | 0  | 0  | 0 | 0  | 0   | 0   | 0   | 0.0 |
| Oral Roberts         | 11/16/15 | 1  | 0-0 | .000   | 0-0 | .000    | 0-0 | .000   | 0 0 0                    | 0.0 | 1   | 0   | 0   | 0  | 0  | 0 | 0  | 0   | 0   | 0   | 0.0 |
| vs. DePaul           | 11/20/15 | -  | -   | -      | -   | -       | -   | -      | -DNP - Coach's Decision- | -   | -   | -   | -   | -  | -  | - | -  | -   | -   | -   | -   |
| vs. Hofstra          | 11/22/15 | -  | -   | -      | -   | -       | -   | -      | -DNP - Coach's Decision- | -   | -   | -   | -   | -  | -  | - | -  | -   | -   | -   | -   |
| vs. Tulsa            | 11/23/15 | -  | -   | -      | -   | -       | -   | -      | -DNP - Coach's Decision- | -   | -   | -   | -   | -  | -  | - | -  | -   | -   | -   | -   |
| Lipscomb             | 11/27/15 | 5  | 0-0 | .000   | 0-0 | .000    | 0-0 | .000   | 0 0 0                    | 0.0 | 1   | 0   | 0   | 1  | 0  | 0 | 0  | 0   | 0   | 0   | 0.0 |
| Western Carolina     | 11/30/15 | 7  | 0-2 | .000   | 0-0 | .000    | 0-0 | .000   | 0 0 0                    | 0.0 | 0   | 0   | 0   | 0  | 0  | 0 | 0  | 0   | 0   | 0   | 0.0 |
| USEF                 | 12/5/15  | 6  | 0-1 | .000   | 0-0 | .000    | 2-2 | 1.000  | 0 1 1                    | 0.2 | 0   | 0   | 0   | 0  | 0  | 0 | 0  | 0   | 1   | 2   | 0.4 |
| Drexel               | 12/15/15 | 3  | 2-2 | 1.000  | 2-2 | 1.000   | 0-0 | .000   | 0 1 1                    | 0.3 | 0   | 0   | 0   | 0  | 0  | 0 | 0  | 0   | 0   | 6   | 1.3 |
| at Clemson           | 12/18/15 | -  | -   | -      | -   | -       | -   | -      | -DNP - Coach's Decision- | -   | -   | -   | -   | -  | -  | - | -  | -   | -   | -   | -   |
| vs. St. John's       | 12/22/15 | -  | -   | -      | -   | -       | -   | -      | -DNP - Coach's Decision- | -   | -   | -   | -   | -  | -  | - | -  | -   | -   | -   | -   |
| Francis Marion       | 12/30/15 | 6  | 0-2 | .000   | 0-1 | .000    | 2-2 | 1.000  | 2 1 3                    | 0.7 | 1   | 0   | 0   | 0  | 0  | 0 | 0  | 0   | 0   | 2   | 1.4 |
| Memphis              | 1/2/16   | -  | -   | -      | -   | -       | -   | -      | -DNP - Coach's Decision- | -   | -   | -   | -   | -  | -  | - | -  | -   | -   | -   | -   |
| at Auburn            | 1/5/16   | -  | -   | -      | -   | -       | -   | -      | -DNP - Coach's Decision- | -   | -   | -   | -   | -  | -  | - | -  | -   | -   | -   | -   |
| Vanderbilt           | 1/9/16   | -  | -   | -      | -   | -       | -   | -      | -DNP - Coach's Decision- | -   | -   | -   | -   | -  | -  | - | -  | -   | -   | -   | -   |
| at Alabama           | 1/13/16  | -  | -   | -      | -   | -       | -   | -      | -DNP - Coach's Decision- | -   | -   | -   | -   | -  | -  | - | -  | -   | -   | -   | -   |
| Missouri             | 1/16/16  | -  | -   | -      | -   | -       | -   | -      | -DNP - Coach's Decision- | -   | -   | -   | -   | -  | -  | - | -  | -   | -   | -   | -   |
| at Ole Miss          | 1/19/16  | -  | -   | -      | -   | -       | -   | -      | -DNP - Coach's Decision- | -   | -   | -   | -   | -  | -  | - | -  | -   | -   | -   | -   |
| at Tennessee         | 1/23/16  | -  | -   | -      | -   | -       | -   | -      | -DNP - Coach's Decision- | -   | -   | -   | -   | -  | -  | - | -  | -   | -   | -   | -   |
| Mississippi State    | 1/26/16  | -  | -   | -      | -   | -       | -   | -      | -DNP - Coach's Decision- | -   | -   | -   | -   | -  | -  | - | -  | -   | -   | -   | -   |
| Alabama              | 1/30/16  | -  | -   | -      | -   | -       | -   | -      | -DNP - Coach's Decision- | -   | -   | -   | -   | -  | -  | - | -  | -   | -   | -   | -   |
| at Georgia           | 2/2/16   | -  | -   | -      | -   | -       | -   | -      | -DNP - Coach's Decision- | -   | -   | -   | -   | -  | -  | - | -  | -   | -   | -   | -   |
| Texas A&M            | 2/6/16   | -  | -   | -      | -   | -       | -   | -      | -DNP - Coach's Decision- | -   | -   | -   | -   | -  | -  | - | -  | -   | -   | -   | -   |
| LSU                  | 2/10/16  | -  | -   | -      | -   | -       | -   | -      | -DNP - Coach's Decision- | -   | -   | -   | -   | -  | -  | - | -  | -   | -   | -   | -   |
| Kentucky             | 2/13/16  | -  | -   | -      | -   | -       | -   | -      | -DNP - Coach's Decision- | -   | -   | -   | -   | -  | -  | - | -  | -   | -   | -   | -   |
| at Missouri          | 2/16/16  | -  | -   | -      | -   | -       | -   | -      | -DNP - Coach's Decision- | -   | -   | -   | -   | -  | -  | - | -  | -   | -   | -   | -   |
| Florida              | 2/20/16  | -  | -   | -      | -   | -       | -   | -      | -DNP - Coach's Decision- | -   | -   | -   | -   | -  | -  | - | -  | -   | -   | -   | -   |
| Tennessee            | 2/24/16  | -  | -   | -      | -   | -       | -   | -      | -DNP - Coach's Decision- | -   | -   | -   | -   | -  | -  | - | -  | -   | -   | -   | -   |
| at Mississippi State | 2/27/16  | -  | -   | -      | -   | -       | -   | -      | -DNP - Coach's Decision- | -   | -   | -   | -   | -  | -  | - | -  | -   | -   | -   | -   |
| Georgia              | 3/3/16   | -  | -   | -      | -   | -       | -   | -      | -DNP - Coach's Decision- | -   | -   | -   | -   | -  | -  | - | -  | -   | -   | -   | -   |
| at Arkansas          | 3/5/16   | -  | -   | -      | -   | -       | -   | -      | -DNP - Coach's Decision- | -   | -   | -   | -   | -  | -  | - | -  | -   | -   | -   | -   |

## CAREER STATISTICS

| Season  | GP-GS | Min | Avg | FG | FGA | Pct  | 3FG | 3FGA | Pct  | FT | FTA | Pct   | Off | Def | Tot | Avg | PF | FO | Ast | TO | Blk | Stl | Pts | Avg |
|---------|-------|-----|-----|----|-----|------|-----|------|------|----|-----|-------|-----|-----|-----|-----|----|----|-----|----|-----|-----|-----|-----|
| 2015-16 | 7-0   | 29  | 4.1 | 2  | 7   | .286 | 2   | 4    | .500 | 4  | 4   | 1.000 | 2   | 3   | 5   | 0.7 | 4  | 0  | 2   | 1  | 0   | 2   | 10  | 1.4 |

## CAREER SEC STATISTICS

| Season | GP-GS | Min | Avg | FG | FGA | Pct | 3FG | 3FGA | Pct | FT | FTA | Pct | Off | Def | Tot | Avg | PF | FO | Ast | TO | Blk | Stl | Pts | Avg |
|--------|-------|-----|-----|----|-----|-----|-----|------|-----|----|-----|-----|-----|-----|-----|-----|----|----|-----|----|-----|-----|-----|-----|
| 2016   | -     | -   | -   | -  | -   | -   | -   | -    | -   | -  | -   | -   | -   | -   | -   | -   | -  | -  | -   | -  | -   | -   | -   | -   |



# #23 ERIC COBB

FRESHMAN | FORWARD | 6'9" | 296 | HS

JACKSONVILLE, FLA./ST. FRANCIS ACADEMY (BALTIMORE)

## SEASON NOTABLES

- Noted as a true post player who has the ability to play with his back to the basket
- 4-star prospect by several outlets
- Led the team with 14 rebounds, while adding eight points in exhibition vs. Allen
- Saw action vs. Norfolk State, scored two points
- Earned extended playing time with an efficient day against Oral Roberts, with six points and three rebounds in 12 minutes
- Saw action vs. DePaul, collecting three rebounds
- Hit a pair of field goals in a win over Western Carolina
- Pulled down a season-best four rebounds against Drexel
- Provided a big boost off the bench vs. Clemson, with four points and a new season-high of five rebounds
- Played a season-high 16 minutes with seven rebounds against Francis Marion
- Hit his first career free throw against Alabama, attempting four despite just one minute of playing time

## COBB'S SEASON HIGHS

### Points

6, vs. Oral Roberts (Nov. 16, 2015)

### Field Goals

3, vs. Oral Roberts (Nov. 16, 2015)

### Field Goal Attempts

4, vs. Western Carolina (Nov. 30, 2015)

### 3-Point Field Goals

-

### 3-Point Field Goal Attempts

-

### Free Throws

1, vs. Alabama (Jan. 30, 2016)

### Free Throw Attempts

4, vs. Alabama (Jan. 30, 2016)

### Rebounds

7, vs. Francis Marion (Dec. 30, 2015)

### Assists

2, vs. Francis Marion (Dec. 30, 2015)

### Blocks

1, twice, last vs. Francis Marion (Dec. 30, 2015)

### Steals

1, vs. Norfolk State (Nov. 14, 2015)

### Minutes Played

16, vs. Francis Marion (Dec. 30, 2015)

## 2015-16

| Opponent             | Date     | GS | Min | FG-FGA | Pct | 3FG-3FGA | Pct | FT-FTA | Pct | Off | Def | Tot | Avg | PF | FO | A | TO | Blk | Stl | Pts | Avg |
|----------------------|----------|----|-----|--------|-----|----------|-----|--------|-----|-----|-----|-----|-----|----|----|---|----|-----|-----|-----|-----|
| Norfolk State        | 11/14/15 | 8  | 1-1 | 1.000  | 0-0 | .000     | 0-1 | .000   | 0   | 1   | 1   | 1.0 | 2   | 0  | 0  | 1 | 0  | 1   | 2   | 2.0 |     |
| Oral Roberts         | 11/16/15 | 12 | 3-3 | 1.000  | 0-0 | .000     | 0-0 | .000   | 2   | 1   | 3   | 2.0 | 1   | 0  | 0  | 1 | 0  | 0   | 8   | 5.0 |     |
| vs. DePaul           | 11/20/15 | 11 | 0-0 | .000   | 0-0 | .000     | 0-0 | .000   | 0   | 3   | 3   | 2.3 | 0   | 0  | 0  | 0 | 0  | 0   | 0   | 2.7 |     |
| vs. Hofstra          | 11/22/15 | 4  | 1-2 | .500   | 0-0 | .000     | 0-0 | .000   | 0   | 0   | 0   | 1.8 | 1   | 0  | 0  | 0 | 0  | 0   | 2   | 2.5 |     |
| vs. Tulsa            | 11/23/15 | 9  | 1-2 | .500   | 0-0 | .000     | 0-0 | .000   | 0   | 3   | 3   | 2.0 | 4   | 0  | 0  | 2 | 0  | 0   | 2   | 2.4 |     |
| Lipscomb             | 11/27/15 | 2  | 0-0 | .000   | 0-0 | .000     | 0-0 | .000   | 0   | 1   | 1   | 1.8 | 0   | 0  | 0  | 0 | 0  | 0   | 0   | 2.0 |     |
| Western Carolina     | 11/30/15 | 10 | 2-4 | .500   | 0-0 | .000     | 0-2 | .000   | 1   | 0   | 1   | 1.7 | 0   | 0  | 0  | 1 | 0  | 0   | 4   | 2.3 |     |
| USF                  | 12/5/15  | 8  | 0-0 | .000   | 0-0 | .000     | 0-0 | .000   | 0   | 1   | 1   | 1.6 | 1   | 0  | 1  | 1 | 0  | 0   | 0   | 2.0 |     |
| Drexel               | 12/15/15 | 12 | 0-1 | .000   | 0-0 | .000     | 0-0 | .000   | 0   | 4   | 4   | 1.9 | 2   | 0  | 0  | 1 | 1  | 0   | 0   | 1.8 |     |
| at Clemson           | 12/18/15 | 11 | 2-2 | 1.000  | 0-0 | .000     | 0-0 | .000   | 2   | 3   | 5   | 2.2 | 2   | 0  | 0  | 1 | 0  | 0   | 4   | 1.9 |     |
| vs. St. John's       | 12/22/15 | 6  | 0-0 | .000   | 0-0 | .000     | 0-0 | .000   | 1   | 2   | 3   | 2.3 | 2   | 0  | 0  | 1 | 0  | 0   | 0   | 1.8 |     |
| Francis Marion       | 12/30/15 | 16 | 1-1 | 1.000  | 0-0 | .000     | 0-7 | .000   | 4   | 3   | 7   | 2.7 | 0   | 0  | 2  | 2 | 1  | 0   | 2   | 1.8 |     |
| Memphis              | 1/2/16   | 3  | 0-0 | .000   | 0-0 | .000     | 0-0 | .000   | 0   | 0   | 0   | 2.5 | 2   | 0  | 0  | 0 | 0  | 0   | 0   | 1.7 |     |
| at Auburn            | 1/5/16   | -  | -   | -      | -   | -        | -   | -      | -   | -   | -   | -   | -   | -  | -  | - | -  | -   | -   | -   |     |
| Vanderbilt           | 1/9/16   | 4  | 0-0 | .000   | 0-0 | .000     | 0-0 | .000   | 0   | 3   | 3   | 2.5 | 0   | 0  | 0  | 0 | 0  | 0   | 0   | 1.6 |     |
| at Alabama           | 1/13/16  | 3  | 1-2 | .500   | 0-0 | .000     | 0-0 | .000   | 1   | 2   | 2.5 | 0   | 0   | 0  | 0  | 0 | 0  | 0   | 2   | 1.6 |     |
| Missouri             | 1/16/16  | 2  | 0-0 | .000   | 0-0 | .000     | 0-0 | .000   | 0   | 0   | 0   | 2.3 | 0   | 0  | 0  | 1 | 0  | 0   | 0   | 1.5 |     |
| at Ole Miss          | 1/19/16  | -  | -   | -      | -   | -        | -   | -      | -   | -   | -   | -   | -   | -  | -  | - | -  | -   | -   | -   |     |
| at Tennessee         | 1/23/16  | 2  | 0-1 | .000   | 0-0 | .000     | 0-0 | .000   | 1   | 1   | 2   | 2.3 | 0   | 0  | 0  | 0 | 0  | 0   | 0   | 1.4 |     |
| Mississippi State    | 1/26/16  | 4  | 0-0 | .000   | 0-0 | .000     | 0-4 | .000   | 0   | 1   | 1   | 2.2 | 1   | 0  | 0  | 0 | 0  | 0   | 0   | 1.3 |     |
| Alabama              | 1/30/16  | 1  | 0-0 | .000   | 0-0 | .000     | 1-4 | .250   | 1   | 0   | 1   | 2.2 | 1   | 0  | 0  | 0 | 0  | 0   | 1   | 1.3 |     |
| at Georgia           | 2/2/16   | 3  | 0-0 | .000   | 0-0 | .000     | 0-0 | .000   | 0   | 0   | 0   | 2.1 | 0   | 0  | 0  | 0 | 0  | 0   | 0   | 1.3 |     |
| Texas A&M            | 2/6/16   | -  | -   | -      | -   | -        | -   | -      | -   | -   | -   | -   | -   | -  | -  | - | -  | -   | -   | -   |     |
| LSU                  | 2/10/16  | 1  | 0-0 | .000   | 0-0 | .000     | 0-0 | .000   | 0   | 0   | 0   | 2.0 | 0   | 0  | 0  | 0 | 0  | 0   | 0   | 1.2 |     |
| Kentucky             | 2/13/16  | -  | -   | -      | -   | -        | -   | -      | -   | -   | -   | -   | -   | -  | -  | - | -  | -   | -   | -   |     |
| at Missouri          | 2/16/16  | -  | -   | -      | -   | -        | -   | -      | -   | -   | -   | -   | -   | -  | -  | - | -  | -   | -   | -   |     |
| Florida              | 2/20/16  | -  | -   | -      | -   | -        | -   | -      | -   | -   | -   | -   | -   | -  | -  | - | -  | -   | -   | -   |     |
| Tennessee            | 2/24/16  | -  | -   | -      | -   | -        | -   | -      | -   | -   | -   | -   | -   | -  | -  | - | -  | -   | -   | -   |     |
| at Mississippi State | 2/27/16  | -  | -   | -      | -   | -        | -   | -      | -   | -   | -   | -   | -   | -  | -  | - | -  | -   | -   | -   |     |
| Georgia              | 3/3/16   | -  | -   | -      | -   | -        | -   | -      | -   | -   | -   | -   | -   | -  | -  | - | -  | -   | -   | -   |     |
| at Arkansas          | 3/5/16   | -  | -   | -      | -   | -        | -   | -      | -   | -   | -   | -   | -   | -  | -  | - | -  | -   | -   | -   |     |

## CAREER STATISTICS

| Season  | GP-GS | Min | Avg | FG | FGA | Pct  | 3FG | 3FGA | Pct  | FT | FTA | Pct  | Off | Def | Tot | Avg | PF | FO | Ast | TO | Blk | Stl | Pts | Avg |
|---------|-------|-----|-----|----|-----|------|-----|------|------|----|-----|------|-----|-----|-----|-----|----|----|-----|----|-----|-----|-----|-----|
| 2015-16 | 21-0  | 132 | 6.3 | 12 | 19  | .632 | 0   | 0    | .000 | 1  | 18  | .056 | 13  | 28  | 41  | 2.0 | 22 | 0  | 3   | 12 | 2   | 1   | 25  | 1.2 |

## CAREER SEC STATISTICS

| Season | GP-GS | Min | Avg | FG | FGA | Pct  | 3FG | 3FGA | Pct  | FT | FTA | Pct  | Off | Def | Tot | Avg | PF | FO | Ast | TO | Blk | Stl | Pts | Avg |
|--------|-------|-----|-----|----|-----|------|-----|------|------|----|-----|------|-----|-----|-----|-----|----|----|-----|----|-----|-----|-----|-----|
| 2016   | 8-0   | 20  | 2.5 | 1  | 3   | .333 | 0   | 0    | .000 | 1  | 8   | .125 | 3   | 6   | 9   | 1.1 | 2  | 0  | 0   | 1  | 0   | 0   | 3   | 0.4 |



# #2 RAYMOND DOBY

FRESHMAN | FORWARD | 6'6" | 233 | HS

CAHOKIA, ILL./MONTROSE CHRISTIAN SCHOOL

## SEASON NOTABLES

- 3-star prospect who will provide size and athleticism in the front court
- Collected one steal and one rebound in exhibition vs. Allen
- Played four minutes against Western Carolina, recording his first career block
- Played three minutes vs. Drexel
- Scored eight points with four rebounds in just seven minutes of playing time vs. Francis Marion
- Made his SEC debut at Alabama, hitting both field goals in four minutes of action
- Played three minutes in the rematch with the Crimson Tide, attempting a pair of shots
- Stepped in a big moment of the second half against LSU, scoring five points over seven minutes
- Played a season-high 15 minutes against Kentucky, pulling down three rebounds

## DOBY'S SEASON HIGHS

### Points

8, vs. Francis Marion (Dec. 30, 2015)

### Field Goals

2, twice, last at Alabama (Jan. 13, 2016)

### Field Goal Attempts

5, vs. Francis Marion (Dec. 30, 2015)

### 3-Point Field Goals

-

### 3-Point Field Goal Attempts

-

### Free Throws

4, vs. Francis Marion (Dec. 30, 2015)

### Free Throw Attempts

8, vs. Francis Marion (Dec. 30, 2015)

### Rebounds

4, vs. Francis Marion (Dec. 30, 2015)

### Assists

1, vs. LSU (Feb. 10, 2016)

### Blocks

1, vs. Western Carolina (Nov. 30, 2015)

### Steals

1, 4x, last vs. Kentucky (Feb. 13, 2016)

### Minutes Played

15, vs. Kentucky (Feb. 13, 2016)

## 2015-16

| Opponent             | Date     | GS | Min | FG-FGA | Pct | 3FG-FGA | Pct | FT-FTA | Pct | Off                      | Def | Tot | Avg | PF | FO | A | TO | Blk | Stl | Pts | Avg |
|----------------------|----------|----|-----|--------|-----|---------|-----|--------|-----|--------------------------|-----|-----|-----|----|----|---|----|-----|-----|-----|-----|
| Norfolk State        | 11/14/15 | -  | -   | -      | -   | -       | -   | -      | -   | -DNP - Coach's Decision- | -   | -   | -   | -  | -  | - | -  | -   | -   | -   | -   |
| Oral Roberts         | 11/16/15 | 1  | 0-0 | .000   | 0-0 | .000    | 0-0 | .000   | 0-0 | 0                        | 0   | 0   | 0.0 | 1  | 0  | 0 | 0  | 0   | 0   | 0   | 0.0 |
| vs. DePaul           | 11/20/15 | 1  | 0-0 | .000   | 0-0 | .000    | 0-0 | .000   | 0-0 | 0                        | 0   | 0   | 0.0 | 3  | 0  | 0 | 0  | 0   | 0   | 0   | 0.0 |
| vs. Hofstra          | 11/22/15 | -  | -   | -      | -   | -       | -   | -      | -   | -DNP - Coach's Decision- | -   | -   | -   | -  | -  | - | -  | -   | -   | -   | -   |
| vs. Tulsa            | 11/23/15 | -  | -   | -      | -   | -       | -   | -      | -   | -DNP - Coach's Decision- | -   | -   | -   | -  | -  | - | -  | -   | -   | -   | -   |
| Lipscomb             | 11/27/15 | 2  | 0-1 | .000   | 0-0 | .000    | 0-0 | .000   | 0-1 | 1                        | 1   | 0.3 | 0   | 0  | 0  | 0 | 0  | 0   | 0   | 0   | 0.0 |
| Western Carolina     | 11/30/15 | 4  | 0-0 | .000   | 0-0 | .000    | 0-0 | .000   | 0-0 | 0                        | 0   | 0   | 0.3 | 0  | 0  | 0 | 0  | 1   | 0   | 0   | 0.0 |
| USF                  | 12/5/15  | -  | -   | -      | -   | -       | -   | -      | -   | -DNP - Back Spasms-      | -   | -   | -   | -  | -  | - | -  | -   | -   | -   | -   |
| Drexel               | 12/15/15 | 3  | 0-0 | .000   | 0-0 | .000    | 0-0 | .000   | 0-0 | 0                        | 0   | 0   | 0.2 | 0  | 0  | 0 | 1  | 0   | 0   | 0   | 0.0 |
| at Clemson           | 12/18/15 | -  | -   | -      | -   | -       | -   | -      | -   | -DNP - Coach's Decision- | -   | -   | -   | -  | -  | - | -  | -   | -   | -   | -   |
| vs. St. John's       | 12/22/15 | -  | -   | -      | -   | -       | -   | -      | -   | -DNP - Coach's Decision- | -   | -   | -   | -  | -  | - | -  | -   | -   | -   | -   |
| Francis Marion       | 12/30/15 | 7  | 2-5 | .400   | 0-0 | .000    | 4-8 | .500   | 3-1 | 4                        | 0.8 | 0   | 0   | 0  | 0  | 0 | 0  | 0   | 0   | 8   | 1.3 |
| Memphis              | 1/2/16   | -  | -   | -      | -   | -       | -   | -      | -   | -DNP - Coach's Decision- | -   | -   | -   | -  | -  | - | -  | -   | -   | -   | -   |
| at Auburn            | 1/5/16   | -  | -   | -      | -   | -       | -   | -      | -   | -DNP - Coach's Decision- | -   | -   | -   | -  | -  | - | -  | -   | -   | -   | -   |
| Vanderbilt           | 1/9/16   | -  | -   | -      | -   | -       | -   | -      | -   | -DNP - Coach's Decision- | -   | -   | -   | -  | -  | - | -  | -   | -   | -   | -   |
| at Alabama           | 1/13/16  | 4  | 2-2 | 1.000  | 0-0 | .000    | 0-0 | .000   | 0-0 | 0                        | 0   | 0   | 0.7 | 0  | 0  | 0 | 0  | 0   | 0   | 4   | 1.7 |
| Missouri             | 1/16/16  | -  | -   | -      | -   | -       | -   | -      | -   | -DNP - Coach's Decision- | -   | -   | -   | -  | -  | - | -  | -   | -   | -   | -   |
| at Ole Miss          | 1/19/16  | -  | -   | -      | -   | -       | -   | -      | -   | -DNP - Coach's Decision- | -   | -   | -   | -  | -  | - | -  | -   | -   | -   | -   |
| at Tennessee         | 1/23/16  | -  | -   | -      | -   | -       | -   | -      | -   | -DNP - Coach's Decision- | -   | -   | -   | -  | -  | - | -  | -   | -   | -   | -   |
| Mississippi State    | 1/26/16  | -  | -   | -      | -   | -       | -   | -      | -   | -DNP - Coach's Decision- | -   | -   | -   | -  | -  | - | -  | -   | -   | -   | -   |
| Alabama              | 1/30/16  | 3  | 0-2 | .000   | 0-0 | .000    | 0-0 | .000   | 0-0 | 0                        | 0   | 0   | 0.6 | 1  | 0  | 0 | 0  | 0   | 1   | 0   | 1.5 |
| at Georgia           | 2/2/16   | 6  | 0-0 | .000   | 0-0 | .000    | 0-0 | .000   | 0-0 | 0                        | 0   | 0   | 0.6 | 1  | 0  | 0 | 0  | 0   | 1   | 0   | 1.3 |
| Texas A&M            | 2/6/16   | -  | -   | -      | -   | -       | -   | -      | -   | -DNP - Coach's Decision- | -   | -   | -   | -  | -  | - | -  | -   | -   | -   | -   |
| LSU                  | 2/10/16  | 7  | 1-2 | .500   | 0-0 | .000    | 3-3 | 1.000  | 0-0 | 0                        | 0   | 0   | 0.5 | 1  | 0  | 1 | 1  | 0   | 1   | 5   | 1.7 |
| Kentucky             | 2/13/16  | 15 | 1-3 | .333   | 0-0 | .000    | 0-0 | .000   | 1-2 | 3                        | 0.7 | 0   | 0   | 0  | 0  | 0 | 0  | 0   | 1   | 2   | 1.7 |
| at Missouri          | 2/16/16  | -  | -   | -      | -   | -       | -   | -      | -   | -                        | -   | -   | -   | -  | -  | - | -  | -   | -   | -   | -   |
| Florida              | 2/20/16  | -  | -   | -      | -   | -       | -   | -      | -   | -                        | -   | -   | -   | -  | -  | - | -  | -   | -   | -   | -   |
| Tennessee            | 2/24/16  | -  | -   | -      | -   | -       | -   | -      | -   | -                        | -   | -   | -   | -  | -  | - | -  | -   | -   | -   | -   |
| at Mississippi State | 2/27/16  | -  | -   | -      | -   | -       | -   | -      | -   | -                        | -   | -   | -   | -  | -  | - | -  | -   | -   | -   | -   |
| Georgia              | 3/3/16   | -  | -   | -      | -   | -       | -   | -      | -   | -                        | -   | -   | -   | -  | -  | - | -  | -   | -   | -   | -   |
| at Arkansas          | 3/5/16   | -  | -   | -      | -   | -       | -   | -      | -   | -                        | -   | -   | -   | -  | -  | - | -  | -   | -   | -   | -   |

## CAREER STATISTICS

| Season  | GP-GS | Min | Avg | FG | FGA | Pct  | 3FG | 3FGA | Pct  | FT | FTA | Pct  | Off | Def | Tot | Avg | PF | FO | Ast | TO | Blk | Stl | Pts | Avg |
|---------|-------|-----|-----|----|-----|------|-----|------|------|----|-----|------|-----|-----|-----|-----|----|----|-----|----|-----|-----|-----|-----|
| 2015-16 | 11-0  | 53  | 4.8 | 6  | 15  | .400 | 0   | 0    | .000 | 7  | 11  | .636 | 4   | 4   | 8   | 0.7 | 7  | 0  | 1   | 3  | 1   | 4   | 19  | 1.7 |

## CAREER SEC STATISTICS

| Season | GP-GS | Min | Avg | FG | FGA | Pct  | 3FG | 3FGA | Pct  | FT | FTA | Pct   | Off | Def | Tot | Avg | PF | FO | Ast | TO | Blk | Stl | Pts | Avg |
|--------|-------|-----|-----|----|-----|------|-----|------|------|----|-----|-------|-----|-----|-----|-----|----|----|-----|----|-----|-----|-----|-----|
| 2016   | 5-0   | 35  | 7.0 | 4  | 9   | .444 | 0   | 0    | .000 | 3  | 3   | 1.000 | 1   | 2   | 3   | 0.6 | 3  | 0  | 1   | 1  | 0   | 4   | 11  | 2.2 |



# #15 PJ DOZIER

FRESHMAN | GUARD | 6'6" | 200 | HS

COLUMBIA, S.C./SPRING VALLEY

## SEASON NOTABLES

- Highly-touted recruit and noted as one of the top point guards in the nation in his class
- Rated as the No. 19 overall prospect by ESPN.com
- 2015 McDonald's All-American and 2014-15 Gatorade Player of the Year in the State of South Carolina
- Dished four assists with two steals, seven points and seven rebounds in exhibition vs. Allen
- Earned the start in first-career game vs. Norfolk State, scored seven points with three assists, four rebounds and three steals in 21 minutes
- Seven points, with two rebounds and two steals in win vs. DePaul
- Best game of the season to date with 12 points and nine rebounds in 26 minutes vs. Hofstra
- Eight points with four assists in Paradise Jam Championship vs. Tulsa
- Scored 11 points and dished a season high five assists with six rebounds and a pair of steals vs. Lipscomb
- Picked up four steals to go with 12 points in 26 minutes against USF
- Led the team with 16 points, ten coming from the free throw line, in 24 minutes of action vs. Drexel
- Had his most efficient night of shooting as a Gamecock, scoring 13 points on 5-of-8 shooting vs. Clemson
- Double figures for first time since Clemson with 11 in win vs. Missouri, also added 7 rebounds
- Three assists with four points in loss at Georgia
- Enjoyed one of his best SEC games, scoring nine points with four assists and four rebounds at Texas A&M
- Set a new personal best for points in SEC play after scoring 12 against LSU; 10 came in the second half

## DOZIER'S SEASON HIGHS

### Points

16, vs. Drexel (Dec. 15, 2015)

### Field Goals

5, 4x, last vs. LSU (Feb. 10, 2016)

### Field Goal Attempts

12, vs. USF (Dec. 5, 2015)

### 3-Point Field Goals

2, vs. Hofstra (Nov. 22, 2015)

### 3-Point Field Goal Attempts

4, twice, last vs. Francis Marion (Dec. 30, 2015)

### Free Throws

10, vs. Drexel (Dec. 15, 2015)

### Free Throw Attempts

16, vs. Drexel (Dec. 15, 2015)

### Rebounds

9, vs. Hofstra (Nov. 22, 2015)

### Assists

5, twice, last at Auburn (Jan. 5, 2016)

### Blocks

2, vs. Oral Roberts (Nov. 16, 2015)

### Steals

5, vs. Francis Marion (Dec. 30, 2015)

### Minutes Played

27, at Clemson (Dec. 18, 2015)

## 2015-16

| Opponent             | Date     | GS | Min | FG-FGA | Pct  | 3FG-FGA | Pct   | FT-FTA | Pct   | Off | Def | Tot | Avg | PF | FO | A | TO | Blk | Stl | Pts | Avg |
|----------------------|----------|----|-----|--------|------|---------|-------|--------|-------|-----|-----|-----|-----|----|----|---|----|-----|-----|-----|-----|
| Norfolk State        | 11/14/15 | *  | 21  | 3-7    | .428 | 1-2     | .500  | 0-2    | .000  | 1   | 3   | 4   | 4.0 | 3  | 0  | 3 | 1  | 0   | 3   | 7   | 7.0 |
| Oral Roberts         | 11/16/15 | *  | 12  | 0-3    | .000 | 0-1     | .000  | 0-0    | .000  | 0   | 2   | 2   | 3.0 | 2  | 0  | 2 | 1  | 2   | 1   | 0   | 3.5 |
| vs. DePaul           | 11/20/15 | *  | 14  | 3-6    | .500 | 0-0     | .000  | 1-2    | .500  | 1   | 1   | 2   | 2.7 | 2  | 0  | 0 | 2  | 0   | 2   | 7   | 4.7 |
| vs. Hofstra          | 11/22/15 | *  | 26  | 5-10   | .500 | 2-2     | 1.000 | 0-1    | .000  | 4   | 5   | 9   | 4.3 | 3  | 0  | 2 | 3  | 0   | 0   | 12  | 6.5 |
| vs. Tulsa            | 11/23/15 | *  | 17  | 3-6    | .500 | 2-4     | .500  | 0-0    | .000  | 0   | 4   | 4   | 4.2 | 4  | 0  | 4 | 2  | 1   | 0   | 8   | 6.8 |
| Lipscomb             | 11/27/15 | *  | 23  | 5-11   | .454 | 1-3     | .333  | 0-2    | .000  | 2   | 4   | 6   | 4.5 | 2  | 0  | 5 | 4  | 1   | 2   | 11  | 7.5 |
| Western Carolina     | 11/30/15 | *  | 12  | 0-3    | .000 | 0-1     | .000  | 0-0    | .000  | 1   | 2   | 3   | 4.3 | 3  | 0  | 0 | 2  | 0   | 0   | 0   | 6.4 |
| USF                  | 12/5/15  | *  | 26  | 4-12   | .333 | 0-1     | .000  | 4-6    | .667  | 0   | 1   | 1   | 3.9 | 2  | 0  | 2 | 2  | 1   | 4   | 12  | 7.1 |
| Drexel               | 12/15/15 | *  | 24  | 3-6    | .500 | 0-0     | .000  | 10-16  | .625  | 0   | 4   | 4   | 3.9 | 0  | 0  | 3 | 1  | 0   | 0   | 16  | 8.1 |
| at Clemson           | 12/18/15 | *  | 27  | 5-8    | .625 | 1-1     | 1.000 | 2-3    | .667  | 1   | 5   | 6   | 4.1 | 2  | 0  | 1 | 2  | 0   | 1   | 13  | 8.6 |
| vs. St. John's       | 12/22/15 | *  | 24  | 3-11   | .273 | 0-1     | .000  | 0-0    | .000  | 0   | 3   | 3   | 4.0 | 2  | 0  | 1 | 3  | 1   | 2   | 6   | 8.4 |
| Francis Marion       | 12/30/15 | *  | 22  | 3-8    | .375 | 0-4     | .000  | 0-0    | .000  | 0   | 1   | 1   | 3.8 | 3  | 0  | 1 | 2  | 1   | 5   | 6   | 8.2 |
| Memphis              | 1/2/16   | *  | 15  | 3-7    | .429 | 0-1     | .000  | 1-3    | .333  | 0   | 2   | 2   | 3.6 | 3  | 0  | 0 | 2  | 0   | 0   | 7   | 8.1 |
| at Auburn            | 1/5/16   | *  | 15  | 2-5    | .400 | 0-2     | .000  | 0-0    | .000  | 2   | 2   | 4   | 3.6 | 0  | 0  | 5 | 6  | 0   | 1   | 4   | 7.8 |
| Vanderbilt           | 1/9/16   | *  | 21  | 4-9    | .444 | 0-0     | .000  | 1-2    | .500  | 0   | 3   | 3   | 3.6 | 3  | 0  | 0 | 3  | 0   | 0   | 9   | 7.9 |
| at Alabama           | 1/13/16  | *  | 15  | 0-5    | .000 | 0-1     | .000  | 0-0    | .000  | 1   | 0   | 1   | 3.4 | 5  | 1  | 0 | 4  | 0   | 0   | 0   | 7.4 |
| Missouri             | 1/16/16  | *  | 24  | 4-9    | .444 | 0-1     | .000  | 3-4    | .750  | 2   | 5   | 7   | 3.6 | 3  | 0  | 1 | 4  | 0   | 1   | 11  | 7.6 |
| at Ole Miss          | 1/19/16  | *  | 19  | 2-7    | .286 | 0-3     | .000  | 2-6    | .333  | 1   | 3   | 4   | 3.7 | 2  | 0  | 3 | 4  | 1   | 0   | 6   | 7.5 |
| at Tennessee         | 1/23/16  | *  | 17  | 2-5    | .400 | 0-1     | .000  | 2-2    | 1.000 | 0   | 2   | 2   | 3.6 | 4  | 0  | 1 | 3  | 0   | 1   | 6   | 7.4 |
| Mississippi State    | 1/26/16  | *  | 13  | 2-4    | .500 | 0-0     | .000  | 2-4    | .500  | 2   | 0   | 2   | 3.5 | 4  | 0  | 3 | 4  | 1   | 1   | 6   | 7.4 |
| Alabama              | 1/30/16  | *  | 17  | 3-9    | .333 | 0-2     | .000  | 1-3    | .333  | 2   | 3   | 5   | 3.6 | 4  | 0  | 2 | 1  | 0   | 1   | 7   | 7.3 |
| at Georgia           | 2/2/16   | *  | 24  | 2-8    | .250 | 0-1     | .000  | 0-1    | .000  | 0   | 1   | 1   | 3.5 | 4  | 0  | 3 | 2  | 0   | 1   | 4   | 7.2 |
| Texas A&M            | 2/6/16   | *  | 25  | 4-7    | .571 | 0-2     | .000  | 1-2    | .500  | 2   | 2   | 4   | 3.5 | 1  | 0  | 4 | 3  | 0   | 1   | 9   | 7.3 |
| LSU                  | 2/10/16  | *  | 19  | 5-11   | .454 | 0-2     | .000  | 2-2    | 1.000 | 0   | 1   | 1   | 3.4 | 4  | 0  | 3 | 0  | 0   | 1   | 12  | 7.5 |
| Kentucky             | 2/13/16  | *  | 21  | 1-7    | .143 | 0-1     | .000  | 0-0    | .000  | 1   | 2   | 3   | 3.1 | 4  | 0  | 0 | 4  | 1   | 1   | 2   | 7.2 |
| at Missouri          | 2/16/16  |    |     |        |      |         |       |        |       |     |     |     |     |    |    |   |    |     |     |     |     |
| Florida              | 2/20/16  |    |     |        |      |         |       |        |       |     |     |     |     |    |    |   |    |     |     |     |     |
| Tennessee            | 2/24/16  |    |     |        |      |         |       |        |       |     |     |     |     |    |    |   |    |     |     |     |     |
| at Mississippi State | 2/27/16  |    |     |        |      |         |       |        |       |     |     |     |     |    |    |   |    |     |     |     |     |
| Georgia              | 3/3/16   |    |     |        |      |         |       |        |       |     |     |     |     |    |    |   |    |     |     |     |     |
| at Arkansas          | 3/5/16   |    |     |        |      |         |       |        |       |     |     |     |     |    |    |   |    |     |     |     |     |

## CAREER STATISTICS

| Season  | GP-GS | Min | Avg  | FG | FGA | Pct  | 3FG | 3FGA | Pct  | FT | FTA | Pct  | Off | Def | Tot | Avg | PF | FO | Ast | TO | Blk | Stl | Pts | Avg |
|---------|-------|-----|------|----|-----|------|-----|------|------|----|-----|------|-----|-----|-----|-----|----|----|-----|----|-----|-----|-----|-----|
| 2015-16 | 25-25 | 493 | 19.7 | 71 | 184 | .386 | 7   | 37   | .189 | 32 | 61  | .525 | 23  | 61  | 84  | 3.4 | 69 | 1  | 49  | 65 | 10  | 29  | 181 | 7.2 |

## CAREER SEC STATISTICS

| Season | GP-GS | Min | Avg  | FG | FGA | Pct  | 3FG | 3FGA | Pct  | FT | FTA | Pct  | Off | Def | Tot | Avg | PF | FO | Ast | TO | Blk | Stl | Pts | Avg |
|--------|-------|-----|------|----|-----|------|-----|------|------|----|-----|------|-----|-----|-----|-----|----|----|-----|----|-----|-----|-----|-----|
| 2016   | 12-12 | 230 | 19.2 | 31 | 86  | .360 | 0   | 16   | .000 | 14 | 26  | .538 | 13  | 24  | 37  | 3.1 | 38 | 1  | 25  | 38 | 3   | 9   | 76  | 6.3 |



# #4 JAMALL GREGORY

FRESHMAN | GUARD | 6'2" | 202 | HS

WASHINGTON, D.C./COOLIDGE

## SEASON NOTABLES

- Very athletic guard who averaged 21 points per game during his senior season of high school
- Dished three assists in exhibition win vs. Allen
- Showed off his leaping ability to score his first points as a Gamecock, adding a pair of rebounds in a win over Western Carolina
- Played three minutes vs. Drexel, hitting a free throw and passing out his first collegiate assist
- Scored six points with three rebounds and three assists against Francis Marion
- Played three minutes in the first half of the team's win over Memphis, hitting his lone field goal attempt
- Was the team's sparkplug off the bench at Alabama, scoring eight points in the second half
- Played a major role in the team's comeback at Ole Miss, playing 18 minutes and scoring four points with five rebounds, including a Sportscenter Top 10 dunk
- Played 12 minutes at Texas A&M, getting a season-high two steals and a block
- Matched his season highs in assists (with 3) playing time (18 minutes) against LSU

## GREGORY'S SEASON HIGHS

### Points

8, at Alabama (Jan. 13, 2016)

### Field Goals

3, at Alabama (Jan. 13, 2016)

### Field Goal Attempts

6, vs. Francis Marion (Dec. 30, 2015)

### 3-Point Field Goals

1, twice, last at Alabama (Jan. 13, 2016)

### 3-Point Field Goal Attempts

4, vs. Francis Marion (Dec. 30, 2015)

### Free Throws

2, at Ole Miss (Jan. 19, 2016)

### Free Throw Attempts

3, at Alabama (Jan. 13, 2016)

### Rebounds

5, at Ole Miss (Jan. 19, 2016)

### Assists

3, twice, last vs. LSU (Feb. 10, 2016)

### Blocks

1, twice, last at Texas A&M (Feb. 6, 2016)

### Steals

2, at Texas A&M (Feb. 6, 2016)

### Minutes Played

18, twice, last vs. LSU (Feb. 10, 2016)

## 2015-16


| Opponent             | Date     | GS | Min | FG-FGA | Pct | 3FG-FGA | Pct | FT-FTA | Pct | Off                      | Def | Tot | Avg | PF | FO | A | TO | Blk | Stl | Pts | Avg |
|----------------------|----------|----|-----|--------|-----|---------|-----|--------|-----|--------------------------|-----|-----|-----|----|----|---|----|-----|-----|-----|-----|
| Norfolk State        | 11/14/15 | -  | -   | -      | -   | -       | -   | -      | -   | -DNP - Coach's Decision- | -   | -   | -   | -  | -  | - | -  | -   | -   | -   | -   |
| Oral Roberts         | 11/16/15 | 1  | 0-0 | .000   | 0-0 | .000    | 0-0 | .000   | 0   | 1                        | 1   | 1.0 | 0   | 0  | 0  | 0 | 0  | 0   | 0   | 0   | 0.0 |
| vs. DePaul           | 11/20/15 | 1  | 0-0 | .000   | 0-0 | .000    | 0-0 | .000   | 0   | 0                        | 0   | 0.5 | 0   | 0  | 0  | 0 | 0  | 0   | 0   | 0   | 0.0 |
| vs. Hofstra          | 11/22/15 | -  | -   | -      | -   | -       | -   | -      | -   | -DNP - Coach's Decision- | -   | -   | -   | -  | -  | - | -  | -   | -   | -   | -   |
| vs. Tulsa            | 11/23/15 | -  | -   | -      | -   | -       | -   | -      | -   | -DNP - Coach's Decision- | -   | -   | -   | -  | -  | - | -  | -   | -   | -   | -   |
| Lipscomb             | 11/27/15 | 2  | 0-0 | .000   | 0-0 | .000    | 0-0 | .000   | 0   | 0                        | 0   | 0.3 | 1   | 0  | 0  | 1 | 0  | 0   | 0   | 0   | 0.0 |
| Western Carolina     | 11/30/15 | 7  | 1-2 | .500   | 0-0 | .000    | 0-0 | .000   | 1   | 1                        | 2   | 0.8 | 0   | 0  | 0  | 2 | 0  | 0   | 0   | 2   | 0.5 |
| USF                  | 12/5/15  | -  | -   | -      | -   | -       | -   | -      | -   | -                        | -   | -   | -   | -  | -  | - | -  | -   | -   | -   | -   |
| Drexel               | 12/15/15 | 3  | 0-0 | .000   | 0-0 | .00     | 1-2 | .500   | 0   | 1                        | 1   | 0.6 | 0   | 0  | 1  | 0 | 0  | 1   | 1   | 1   | 0.6 |
| at Clemson           | 12/18/15 | -  | -   | -      | -   | -       | -   | -      | -   | -DNP - Coach's Decision- | -   | -   | -   | -  | -  | - | -  | -   | -   | -   | -   |
| vs. St. John's       | 12/22/15 | -  | -   | -      | -   | -       | -   | -      | -   | -DNP - Coach's Decision- | -   | -   | -   | -  | -  | - | -  | -   | -   | -   | -   |
| Francis Marion       | 12/30/15 | 14 | 2-6 | .333   | 1-4 | .250    | 1-2 | .500   | 1   | 2                        | 3   | 1.0 | 1   | 0  | 3  | 0 | 0  | 0   | 1   | 6   | 1.5 |
| Memphis              | 1/2/16   | 3  | 1-1 | 1.000  | 0-0 | .000    | 0-0 | .000   | 0   | 1                        | 1   | 1.0 | 2   | 0  | 0  | 0 | 0  | 0   | 0   | 2   | 1.6 |
| at Auburn            | 1/5/16   | -  | -   | -      | -   | -       | -   | -      | -   | -DNP - Coach's Decision- | -   | -   | -   | -  | -  | - | -  | -   | -   | -   | -   |
| Vanderbilt           | 1/9/16   | -  | -   | -      | -   | -       | -   | -      | -   | -DNP - Coach's Decision- | -   | -   | -   | -  | -  | - | -  | -   | -   | -   | -   |
| at Alabama           | 1/13/16  | 9  | 3-3 | 1.000  | 1-1 | 1.000   | 1-3 | .333   | 0   | 0                        | 0   | 0.9 | 2   | 0  | 1  | 0 | 0  | 0   | 0   | 8   | 2.4 |
| Missouri             | 1/16/16  | -  | -   | -      | -   | -       | -   | -      | -   | -DNP - Coach's Decision- | -   | -   | -   | -  | -  | - | -  | -   | -   | -   | -   |
| at Ole Miss          | 1/19/16  | 18 | 1-1 | 1.000  | 0-0 | .000    | 2-2 | 1.000  | 0   | 5                        | 5   | 1.3 | 4   | 0  | 2  | 0 | 0  | 0   | 0   | 4   | 2.6 |
| at Tennessee         | 1/23/16  | 7  | 1-1 | 1.000  | 0-0 | .000    | 0-0 | .000   | 1   | 0                        | 1   | 1.3 | 3   | 0  | 0  | 0 | 0  | 0   | 1   | 0   | 2.5 |
| Mississippi State    | 1/26/16  | -  | -   | -      | -   | -       | -   | -      | -   | -DNP - Coach's Decision- | -   | -   | -   | -  | -  | - | -  | -   | -   | -   | -   |
| Alabama              | 1/30/16  | -  | -   | -      | -   | -       | -   | -      | -   | -DNP - Coach's Decision- | -   | -   | -   | -  | -  | - | -  | -   | -   | -   | -   |
| at Georgia           | 2/2/16   | 3  | 0-0 | .000   | 0-0 | .000    | 0-0 | .000   | 0   | 1                        | 1   | 1.3 | 0   | 0  | 0  | 0 | 1  | 0   | 0   | 0   | 2.3 |
| Texas A&M            | 2/6/16   | 12 | 0-1 | .000   | 0-0 | .000    | 0-0 | .000   | 0   | 0                        | 0   | 1.1 | 3   | 0  | 1  | 2 | 1  | 2   | 0   | 2   | 2.1 |
| LSU                  | 2/10/16  | 18 | 1-2 | .500   | 0-0 | .000    | 0-0 | .000   | 1   | 1                        | 2   | 1.2 | 1   | 0  | 3  | 1 | 0  | 1   | 2   | 2.1 | 2.1 |
| Kentucky             | 2/13/16  | 1  | 0-0 | .000   | 0-0 | .000    | 0-0 | .000   | 0   | 0                        | 0   | 1.1 | 1   | 0  | 0  | 0 | 0  | 0   | 0   | 0   | 1.9 |
| at Missouri          | 2/16/16  | -  | -   | -      | -   | -       | -   | -      | -   | -                        | -   | -   | -   | -  | -  | - | -  | -   | -   | -   | -   |
| Florida              | 2/20/16  | -  | -   | -      | -   | -       | -   | -      | -   | -                        | -   | -   | -   | -  | -  | - | -  | -   | -   | -   | -   |
| Tennessee            | 2/24/16  | -  | -   | -      | -   | -       | -   | -      | -   | -                        | -   | -   | -   | -  | -  | - | -  | -   | -   | -   | -   |
| at Mississippi State | 2/27/16  | -  | -   | -      | -   | -       | -   | -      | -   | -                        | -   | -   | -   | -  | -  | - | -  | -   | -   | -   | -   |
| Georgia              | 3/3/16   | -  | -   | -      | -   | -       | -   | -      | -   | -                        | -   | -   | -   | -  | -  | - | -  | -   | -   | -   | -   |
| at Arkansas          | 3/5/16   | -  | -   | -      | -   | -       | -   | -      | -   | -                        | -   | -   | -   | -  | -  | - | -  | -   | -   | -   | -   |

## CAREER STATISTICS

| Season  | GP-GS | Min | Avg | FG | FGA | Pct  | 3FG | 3FGA | Pct  | FT | FTA | Pct  | Off | Def | Tot | Avg | PF | FO | Ast | TO | Blk | Stl | Pts | Avg |
|---------|-------|-----|-----|----|-----|------|-----|------|------|----|-----|------|-----|-----|-----|-----|----|----|-----|----|-----|-----|-----|-----|
| 2015-16 | 14-0  | 99  | 7.1 | 10 | 17  | .588 | 2   | 5    | .400 | 5  | 9   | .556 | 4   | 11  | 15  | 1.1 | 17 | 0  | 11  | 6  | 2   | 6   | 27  | 1.9 |

## CAREER SEC STATISTICS

| Season | GP-GS | Min | Avg | FG | FGA | Pct  | 3FG | 3FGA | Pct   | FT | FTA | Pct  | Off | Def | Tot | Avg | PF | FO | Ast | TO | Blk | Stl | Pts | Avg |
|--------|-------|-----|-----|----|-----|------|-----|------|-------|----|-----|------|-----|-----|-----|-----|----|----|-----|----|-----|-----|-----|-----|
| 2016   | 7-0   | 68  | 9.7 | 6  | 8   | .750 | 1   | 11   | 0.000 | 3  | 5   | .600 | 2   | 6   | 8   | 1.1 | 14 | 0  | 7   | 4  | 2   | 4   | 16  | 2.3 |



# #31 JARRELL HOLLIMAN

R-SOPHOMORE | FORWARD | 6'7" | 200 | HS

ALPHARETTA, GA./ALPHARETTA/ELMHURST COLLEGE

## SEASON NOTABLES

- Walk-on transfer from Elmhurst College
- Saw action in two games at Elmhurst
- Scored two points and collected one steal in exhibition vs. Allen
- Played two minutes against Western Carolina
- Saw time in the team's win over Francis Marion

## HOLLIMAN'S SEASON HIGHS

**Points**

-

**Field Goals**

-

**Field Goal Attempts**

-

**3-Point Field Goals**

-

**3-Point Field Goal Attempts**

-

**Free Throws**

-

**Free Throw Attempts**

-

**Rebounds**

-

**Assists**

-

**Blocks**

-

**Steals**

-

**Minutes Played**

2, twice, last vs. Francis Marion (Dec. 30, 2015)

## 2015-16

| Opponent             | Date     | GS | Min | FG-FGA | Pct | 3FG-FGA | Pct | FT-FTA | Pct | Off                      | Def | Tot | Avg | PF | FO | A | TO | Blk | Stl | Pts | Avg |
|----------------------|----------|----|-----|--------|-----|---------|-----|--------|-----|--------------------------|-----|-----|-----|----|----|---|----|-----|-----|-----|-----|
| Norfolk State        | 11/14/15 | -  | -   | -      | -   | -       | -   | -      | -   | -DNP - Coach's Decision- | -   | -   | -   | -  | -  | - | -  | -   | -   | -   | -   |
| Oral Roberts         | 11/16/15 | 1  | 0-0 | .000   | 0-0 | .000    | 0-0 | .000   | 0-0 | 0                        | 0   | 0   | 0.0 | 0  | 0  | 0 | 0  | 0   | 0   | 0   | 0.0 |
| vs. DePaul           | 11/20/15 | -  | -   | -      | -   | -       | -   | -      | -   | -DNP - Coach's Decision- | -   | -   | -   | -  | -  | - | -  | -   | -   | -   | -   |
| vs. Hofstra          | 11/22/15 | -  | -   | -      | -   | -       | -   | -      | -   | -DNP - Coach's Decision- | -   | -   | -   | -  | -  | - | -  | -   | -   | -   | -   |
| vs. Tulsa            | 11/23/15 | -  | -   | -      | -   | -       | -   | -      | -   | -DNP - Coach's Decision- | -   | -   | -   | -  | -  | - | -  | -   | -   | -   | -   |
| Lipscomb             | 11/27/15 | -  | -   | -      | -   | -       | -   | -      | -   | -DNP - Coach's Decision- | -   | -   | -   | -  | -  | - | -  | -   | -   | -   | -   |
| Western Carolina     | 11/30/15 | 2  | 0-0 | .000   | 0-0 | .000    | 0-0 | .000   | 0   | 0                        | 0   | 0.0 | 0   | 0  | 0  | 1 | 0  | 0   | 0   | 0   | 0.0 |
| USF                  | 12/5/15  | -  | -   | -      | -   | -       | -   | -      | -   | -DNP - Coach's Decision- | -   | -   | -   | -  | -  | - | -  | -   | -   | -   | -   |
| Drexel               | 12/15/15 | -  | -   | -      | -   | -       | -   | -      | -   | -DNP - Coach's Decision- | -   | -   | -   | -  | -  | - | -  | -   | -   | -   | -   |
| at Clemson           | 12/18/15 | -  | -   | -      | -   | -       | -   | -      | -   | -DNP - Coach's Decision- | -   | -   | -   | -  | -  | - | -  | -   | -   | -   | -   |
| vs. St. John's       | 12/22/15 | -  | -   | -      | -   | -       | -   | -      | -   | -DNP - Coach's Decision- | -   | -   | -   | -  | -  | - | -  | -   | -   | -   | -   |
| Francis Marion       | 12/30/15 | 2  | 0-0 | .000   | 0-0 | .000    | 0-0 | .000   | 0   | 0                        | 0   | 0.0 | 0   | 0  | 0  | 0 | 0  | 0   | 0   | 0   | 0.0 |
| Memphis              | 1/2/16   | -  | -   | -      | -   | -       | -   | -      | -   | -DNP - Coach's Decision- | -   | -   | -   | -  | -  | - | -  | -   | -   | -   | -   |
| at Auburn            | 1/5/16   | -  | -   | -      | -   | -       | -   | -      | -   | -DNP - Coach's Decision- | -   | -   | -   | -  | -  | - | -  | -   | -   | -   | -   |
| Vanderbilt           | 1/9/16   | -  | -   | -      | -   | -       | -   | -      | -   | -DNP - Coach's Decision- | -   | -   | -   | -  | -  | - | -  | -   | -   | -   | -   |
| at Alabama           | 1/13/16  | -  | -   | -      | -   | -       | -   | -      | -   | -DNP - Coach's Decision- | -   | -   | -   | -  | -  | - | -  | -   | -   | -   | -   |
| Missouri             | 1/16/16  | -  | -   | -      | -   | -       | -   | -      | -   | -DNP - Coach's Decision- | -   | -   | -   | -  | -  | - | -  | -   | -   | -   | -   |
| at Ole Miss          | 1/19/16  | -  | -   | -      | -   | -       | -   | -      | -   | -DNP - Coach's Decision- | -   | -   | -   | -  | -  | - | -  | -   | -   | -   | -   |
| at Tennessee         | 1/23/16  | -  | -   | -      | -   | -       | -   | -      | -   | -DNP - Coach's Decision- | -   | -   | -   | -  | -  | - | -  | -   | -   | -   | -   |
| Mississippi State    | 1/26/16  | -  | -   | -      | -   | -       | -   | -      | -   | -DNP - Coach's Decision- | -   | -   | -   | -  | -  | - | -  | -   | -   | -   | -   |
| Alabama              | 1/30/16  | -  | -   | -      | -   | -       | -   | -      | -   | -DNP - Coach's Decision- | -   | -   | -   | -  | -  | - | -  | -   | -   | -   | -   |
| at Georgia           | 2/2/16   | -  | -   | -      | -   | -       | -   | -      | -   | -DNP - Coach's Decision- | -   | -   | -   | -  | -  | - | -  | -   | -   | -   | -   |
| Texas A&M            | 2/6/16   | -  | -   | -      | -   | -       | -   | -      | -   | -DNP - Coach's Decision- | -   | -   | -   | -  | -  | - | -  | -   | -   | -   | -   |
| LSU                  | 2/10/16  | -  | -   | -      | -   | -       | -   | -      | -   | -DNP - Coach's Decision- | -   | -   | -   | -  | -  | - | -  | -   | -   | -   | -   |
| Kentucky             | 2/13/16  | -  | -   | -      | -   | -       | -   | -      | -   | -DNP - Coach's Decision- | -   | -   | -   | -  | -  | - | -  | -   | -   | -   | -   |
| at Missouri          | 2/16/16  | -  | -   | -      | -   | -       | -   | -      | -   | -                        | -   | -   | -   | -  | -  | - | -  | -   | -   | -   | -   |
| Florida              | 2/20/16  | -  | -   | -      | -   | -       | -   | -      | -   | -                        | -   | -   | -   | -  | -  | - | -  | -   | -   | -   | -   |
| Tennessee            | 2/24/16  | -  | -   | -      | -   | -       | -   | -      | -   | -                        | -   | -   | -   | -  | -  | - | -  | -   | -   | -   | -   |
| at Mississippi State | 2/27/16  | -  | -   | -      | -   | -       | -   | -      | -   | -                        | -   | -   | -   | -  | -  | - | -  | -   | -   | -   | -   |
| Georgia              | 3/3/16   | -  | -   | -      | -   | -       | -   | -      | -   | -                        | -   | -   | -   | -  | -  | - | -  | -   | -   | -   | -   |
| at Arkansas          | 3/5/16   | -  | -   | -      | -   | -       | -   | -      | -   | -                        | -   | -   | -   | -  | -  | - | -  | -   | -   | -   | -   |

## CAREER STATISTICS

| Season  | GP-GS | Min | Avg | FG | FGA | Pct  | 3FG | 3FGA | Pct  | FT | FTA | Pct  | Off | Def | Tot | Avg | PF | FO | Ast | TO | Blk | Stl | Pts | Avg |
|---------|-------|-----|-----|----|-----|------|-----|------|------|----|-----|------|-----|-----|-----|-----|----|----|-----|----|-----|-----|-----|-----|
| 2015-16 | 3-0   | 5   | 1.7 | 0  | 0   | .000 | 0   | 0    | .000 | 0  | 0   | .000 | 0   | 0   | 0   | 0.0 | 0  | 0  | 0   | 1  | 0   | 0   | 0   | 0.0 |

## CAREER SEC STATISTICS

| Season | GP-GS | Min | Avg | FG | FGA | Pct | 3FG | 3FGA | Pct | FT | FTA | Pct | Off | Def | Tot | Avg | PF | FO | Ast | TO | Blk | Stl | Pts | Avg |
|--------|-------|-----|-----|----|-----|-----|-----|------|-----|----|-----|-----|-----|-----|-----|-----|----|----|-----|----|-----|-----|-----|-----|
| 2016   |       |     |     |    |     |     |     |      |     |    |     |     |     |     |     |     |    |    |     |    |     |     |     |     |



# #21 JOHN RAGIN

FRESHMAN | GUARD | 6'2" | 177 | HS

EASTOVER, S.C./CARDINAL NEWMAN

## SEASON NOTABLES

- Walk-on from Cardinal Newman High School in Columbia
- Named all-state, all-region, all-conference during his senior season of high school
- Collected two rebounds in exhibition vs. Allen
- Saw his first playing time of the regular season in a win over Western Carolina
- Played down the stretch against USF
- Scored his first collegiate points in the win over Francis Marion
- Made his SEC debut at Alabama

## RAGIN'S SEASON HIGHS

### Points

2, vs. Francis Marion (Dec. 30, 2015)

### Field Goals

1, vs. Francis Marion (Dec. 30, 2015)

### Field Goal Attempts

1, 3x, last vs. Francis Marion (Dec. 30, 2015)

### 3-Point Field Goals

-

### 3-Point Field Goal Attempts

1, vs. USF (Dec. 5, 2015)

### Free Throws

-

### Free Throw Attempts

-

### Rebounds

1, vs. Western Carolina (Nov. 30, 2015)

### Assists

-

### Blocks

-

### Steals

-

### Minutes Played

2, 4x, last at Alabama (Jan. 13, 2016)

## 2015-16

| Opponent             | Date     | GS | Min | FG-FGA | Pct | 3FG-FGA | Pct | FT-FTA | Pct | Off | Def | Tot | Avg | PF | FO | A | TO | Blk | Stl | Pts | Avg |
|----------------------|----------|----|-----|--------|-----|---------|-----|--------|-----|-----|-----|-----|-----|----|----|---|----|-----|-----|-----|-----|
| Norfolk State        | 11/14/15 | -  | -   | -      | -   | -       | -   | -      | -   | -   | -   | -   | -   | -  | -  | - | -  | -   | -   | -   | -   |
| Oral Roberts         | 11/16/15 | -  | -   | -      | -   | -       | -   | -      | -   | -   | -   | -   | -   | -  | -  | - | -  | -   | -   | -   | -   |
| vs. DePaul           | 11/20/15 | -  | -   | -      | -   | -       | -   | -      | -   | -   | -   | -   | -   | -  | -  | - | -  | -   | -   | -   | -   |
| vs. Hofstra          | 11/22/15 | -  | -   | -      | -   | -       | -   | -      | -   | -   | -   | -   | -   | -  | -  | - | -  | -   | -   | -   | -   |
| vs. Tulsa            | 11/23/15 | -  | -   | -      | -   | -       | -   | -      | -   | -   | -   | -   | -   | -  | -  | - | -  | -   | -   | -   | -   |
| Lipscomb             | 11/27/15 | -  | -   | -      | -   | -       | -   | -      | -   | -   | -   | -   | -   | -  | -  | - | -  | -   | -   | -   | -   |
| Western Carolina     | 11/30/15 | 2  | 0-1 | .000   | 0-0 | .000    | 0-0 | .000   | 0   | 1   | 1   | 1.0 | 0   | 0  | 0  | 0 | 0  | 0   | 0   | 0   | 0.0 |
| USF                  | 12/5/15  | 2  | 0-1 | .000   | 0-1 | .000    | 0-0 | .000   | 0   | 0   | 0   | 0.5 | 0   | 0  | 0  | 0 | 0  | 0   | 0   | 0   | 0.0 |
| Drexel               | 12/15/15 | -  | -   | -      | -   | -       | -   | -      | -   | -   | -   | -   | -   | -  | -  | - | -  | -   | -   | -   | -   |
| at Clemson           | 12/18/15 | -  | -   | -      | -   | -       | -   | -      | -   | -   | -   | -   | -   | -  | -  | - | -  | -   | -   | -   | -   |
| vs. St. John's       | 12/22/15 | -  | -   | -      | -   | -       | -   | -      | -   | -   | -   | -   | -   | -  | -  | - | -  | -   | -   | -   | -   |
| Francis Marion       | 12/30/15 | 2  | 1-1 | 1.000  | 0-0 | .000    | 0-0 | .000   | 0   | 0   | 0   | 0.3 | 0   | 0  | 0  | 0 | 0  | 0   | 0   | 2   | 0.7 |
| Memphis              | 1/2/16   | -  | -   | -      | -   | -       | -   | -      | -   | -   | -   | -   | -   | -  | -  | - | -  | -   | -   | -   | -   |
| at Auburn            | 1/5/16   | -  | -   | -      | -   | -       | -   | -      | -   | -   | -   | -   | -   | -  | -  | - | -  | -   | -   | -   | -   |
| Vanderbilt           | 1/9/16   | -  | -   | -      | -   | -       | -   | -      | -   | -   | -   | -   | -   | -  | -  | - | -  | -   | -   | -   | -   |
| at Alabama           | 1/13/16  | 2  | 0-0 | .000   | 0-0 | .000    | 0-0 | .000   | 0   | 0   | 0   | 0.3 | 0   | 0  | 0  | 0 | 0  | 0   | 0   | 0   | 0.5 |
| Missouri             | 1/16/16  | -  | -   | -      | -   | -       | -   | -      | -   | -   | -   | -   | -   | -  | -  | - | -  | -   | -   | -   | -   |
| at Ole Miss          | 1/19/16  | -  | -   | -      | -   | -       | -   | -      | -   | -   | -   | -   | -   | -  | -  | - | -  | -   | -   | -   | -   |
| at Tennessee         | 1/23/16  | -  | -   | -      | -   | -       | -   | -      | -   | -   | -   | -   | -   | -  | -  | - | -  | -   | -   | -   | -   |
| Mississippi State    | 1/26/16  | -  | -   | -      | -   | -       | -   | -      | -   | -   | -   | -   | -   | -  | -  | - | -  | -   | -   | -   | -   |
| Alabama              | 1/30/16  | -  | -   | -      | -   | -       | -   | -      | -   | -   | -   | -   | -   | -  | -  | - | -  | -   | -   | -   | -   |
| at Georgia           | 2/2/16   | -  | -   | -      | -   | -       | -   | -      | -   | -   | -   | -   | -   | -  | -  | - | -  | -   | -   | -   | -   |
| Texas A&M            | 2/6/16   | -  | -   | -      | -   | -       | -   | -      | -   | -   | -   | -   | -   | -  | -  | - | -  | -   | -   | -   | -   |
| LSU                  | 2/10/16  | -  | -   | -      | -   | -       | -   | -      | -   | -   | -   | -   | -   | -  | -  | - | -  | -   | -   | -   | -   |
| Kentucky             | 2/13/16  | -  | -   | -      | -   | -       | -   | -      | -   | -   | -   | -   | -   | -  | -  | - | -  | -   | -   | -   | -   |
| at Missouri          | 2/16/16  | -  | -   | -      | -   | -       | -   | -      | -   | -   | -   | -   | -   | -  | -  | - | -  | -   | -   | -   | -   |
| Florida              | 2/20/16  | -  | -   | -      | -   | -       | -   | -      | -   | -   | -   | -   | -   | -  | -  | - | -  | -   | -   | -   | -   |
| Tennessee            | 2/24/16  | -  | -   | -      | -   | -       | -   | -      | -   | -   | -   | -   | -   | -  | -  | - | -  | -   | -   | -   | -   |
| at Mississippi State | 2/27/16  | -  | -   | -      | -   | -       | -   | -      | -   | -   | -   | -   | -   | -  | -  | - | -  | -   | -   | -   | -   |
| Georgia              | 3/3/16   | -  | -   | -      | -   | -       | -   | -      | -   | -   | -   | -   | -   | -  | -  | - | -  | -   | -   | -   | -   |
| at Arkansas          | 3/5/16   | -  | -   | -      | -   | -       | -   | -      | -   | -   | -   | -   | -   | -  | -  | - | -  | -   | -   | -   | -   |

## CAREER STATISTICS

| Season  | GP-GS | Min | Avg | FG | FGA | Pct  | 3FG | 3FGA | Pct  | FT | FIA | Pct  | Off | Def | Tot | Avg | PF | FO | Ast | TO | Blk | Stl | Pts | Avg |
|---------|-------|-----|-----|----|-----|------|-----|------|------|----|-----|------|-----|-----|-----|-----|----|----|-----|----|-----|-----|-----|-----|
| 2015-16 | 4-0   | 8   | 2.0 | 1  | 3   | .333 | 0   | 1    | .000 | 0  | 0   | .000 | 0   | 1   | 1   | 0.3 | 0  | 0  | 0   | 0  | 0   | 0   | 2   | 0.5 |

## CAREER SEC STATISTICS

| Season | GP-GS | Min | Avg | FG | FGA | Pct  | 3FG | 3FGA | Pct  | FT | FIA | Pct  | Off | Def | Tot | Avg | PF | FO | Ast | TO | Blk | Stl | Pts | Avg |
|--------|-------|-----|-----|----|-----|------|-----|------|------|----|-----|------|-----|-----|-----|-----|----|----|-----|----|-----|-----|-----|-----|
| 2016   | 1-0   | 2   | 2.0 | 0  | 0   | .000 | 0   | 0    | .000 | 0  | 0   | .000 | 0   | 0   | 0   | 0.0 | 0  | 0  | 0   | 0  | 0   | 0   | 0   | 0.0 |



# #30 CHRIS SILVA

FRESHMAN | FORWARD | 6'9" | 220 | HS

LIBREVILLE, GABON/ROSELLE (N.J.)

## SEASON NOTABLES

- Has only been playing organized basketball for a few years
- Native of Gabon, who played high school basketball in the United States
- Extremely athletic
- A four-star prospect by several outlets, including ESPN.com
- Earned the start in exhibition win vs. Allen, scoring seven points and pulling down 10 rebounds
- Scored 12 points and pulled down a game high nine rebounds, including five on the offensive glass, in first-career game vs. Norfolk State
- Scored four points, with one block and two rebounds vs. DePaul
- Scored 7 points with a 5-of-6 effort from the foul line in win vs. Hofstra
- Matched season high with 12 points off the bench vs. Lipscomb, also pulling down a team best seven rebounds and blocking two shots
- Pulled down 11 rebounds against Western Carolina, coming one point shy of his first career double-double
- Blocked a season-high three shots and added four rebounds in 16 minutes against USF
- Played 30 minutes vs. Drexel, with a pair of highlight-reel blocks, nine points and seven rebounds
- Scored a season-high 13 points with six rebounds and three blocks in 19 minutes of action vs. Francis Marion
- Scored six points with seven rebounds in just 13 minutes of playing time against Memphis
- Pulled down three rebounds with nine points in win vs. Missouri
- Had his best conference outing at Tennessee, scoring 11 points with five rebounds and three steals
- Earned his first career start vs. Alabama, and responded with 12 points, six rebounds and three blocks
- Came two rebounds shy of his first double-double, finishing with 10 points and eight rebounds vs. Kentucky

## SILVA'S SEASON HIGHS

### Points

13, vs. Francis Marion (Dec. 30, 2015)

### Field Goals

5, vs. Francis Marion (Dec. 30, 2015)

### Field Goal Attempts

8, twice, last at Tennessee (Jan. 23, 2016)

### 3-Point Field Goals

-

### 3-Point Field Goal Attempts

-

### Free Throws

8, vs. Norfolk State (Nov. 14, 2015)

### Free Throw Attempts

12, vs. Norfolk State (Nov. 14, 2015)

### Rebounds

11, vs. Western Carolina (Nov. 30, 2015)

### Assists

1, 4x, last vs. Alabama (Jan. 30, 2016)

### Blocks

3, 3x, last vs. Alabama (Jan. 30, 2016)

### Steals

3, at Tennessee (Jan. 23, 2016)

### Minutes Played

30, vs. Drexel (Dec. 15, 2015)

## 2015-16

| Opponent             | Date     | GS | Min | FG-FGA | Pct   | 3FG-FGA | Pct  | FT-FTA | Pct | Off | Def | Tot | Avg | PF | FO | A | TO | Blk | Stl | Pts  | Avg |
|----------------------|----------|----|-----|--------|-------|---------|------|--------|-----|-----|-----|-----|-----|----|----|---|----|-----|-----|------|-----|
| Norfolk State        | 11/14/15 | 24 | 2-5 | .400   | 0-0   | .000    | 8-12 | .667   | 5   | 4   | 9   | 9.0 | 3   | 0  | 0  | 3 | 2  | 1   | 12  | 12.0 |     |
| Oral Roberts         | 11/16/15 | 6  | 1-2 | .500   | 0-0   | .000    | 0-2  | .000   | 1   | 2   | 3   | 6.0 | 4   | 0  | 0  | 0 | 0  | 0   | 2   | 7.0  |     |
| vs. DePaul           | 11/20/15 | 10 | 1-3 | .333   | 0-0   | .000    | 2-4  | .500   | 0   | 2   | 2   | 4.7 | 4   | 0  | 0  | 1 | 1  | 0   | 4   | 6.0  |     |
| vs. Hofstra          | 11/22/15 | 11 | 1-5 | .200   | 0-0   | .000    | 5-6  | .833   | 3   | 0   | 3   | 4.3 | 2   | 0  | 0  | 2 | 0  | 0   | 7   | 6.3  |     |
| vs. Tulsa            | 11/23/15 | 6  | 0-2 | .000   | 0-0   | .000    | 0-0  | .000   | 0   | 1   | 1   | 3.6 | 3   | 0  | 0  | 2 | 0  | 0   | 0   | 5.0  |     |
| Lipscomb             | 11/27/15 | 18 | 3-4 | .750   | 0-0   | .000    | 6-8  | .750   | 2   | 5   | 7   | 4.2 | 1   | 0  | 1  | 2 | 2  | 0   | 12  | 6.2  |     |
| Western Carolina     | 11/30/15 | 15 | 2-3 | .667   | 0-0   | .000    | 5-10 | .500   | 4   | 7   | 11  | 5.1 | 2   | 0  | 0  | 1 | 2  | 0   | 9   | 6.6  |     |
| USF                  | 12/5/15  | 16 | 1-5 | .200   | 0-0   | .000    | 2-4  | .500   | 2   | 2   | 4   | 5.0 | 4   | 0  | 0  | 0 | 3  | 0   | 4   | 6.3  |     |
| Drexel               | 12/15/15 | 30 | 3-5 | .600   | 0-0   | .000    | 3-4  | .750   | 2   | 5   | 7   | 5.2 | 3   | 0  | 1  | 3 | 2  | 2   | 9   | 6.6  |     |
| at Clemson           | 12/18/15 | 6  | 0-0 | .000   | 0-0   | .000    | 0-0  | .000   | 0   | 1   | 1   | 4.8 | 2   | 0  | 0  | 2 | 0  | 1   | 0   | 5.9  |     |
| vs. St. John's       | 12/22/15 | 10 | 1-4 | .250   | 0-0   | .000    | 0-0  | .000   | 2   | 3   | 5   | 4.8 | 3   | 0  | 0  | 0 | 0  | 0   | 4   | 5.7  |     |
| Francis Marion       | 12/30/15 | 19 | 5-7 | .714   | 0-0   | .000    | 3-3  | 1.000  | 3   | 3   | 6   | 4.9 | 5   | 1  | 1  | 2 | 3  | 2   | 13  | 6.3  |     |
| Memphis              | 1/2/16   | 13 | 1-8 | .125   | 0-0   | .000    | 4-7  | .571   | 4   | 3   | 7   | 5.1 | 3   | 0  | 0  | 0 | 0  | 0   | 6   | 6.3  |     |
| at Auburn            | 1/5/16   | 15 | 1-2 | .500   | 0-0   | .000    | 0-0  | .000   | 0   | 3   | 3   | 4.9 | 4   | 0  | 0  | 1 | 0  | 0   | 2   | 6.0  |     |
| Vanderbilt           | 1/9/16   | 9  | 0-0 | .000   | 0-0   | .000    | 0-0  | .000   | 0   | 4   | 4   | 4.9 | 4   | 0  | 0  | 0 | 0  | 0   | 0   | 5.6  |     |
| at Alabama           | 1/13/16  | 8  | 0-0 | .000   | 0-0   | .000    | 1-5  | .200   | 1   | 1   | 2   | 4.8 | 3   | 0  | 0  | 1 | 1  | 0   | 1   | 5.3  |     |
| Missouri             | 1/16/16  | 11 | 4-4 | 1.000  | 0-0   | .000    | 1-2  | .500   | 3   | 0   | 3   | 4.6 | 4   | 0  | 0  | 0 | 0  | 0   | 9   | 5.5  |     |
| at Ole Miss          | 1/19/16  | 7  | 1-1 | 1.000  | 0-0   | .000    | 0-0  | .000   | 0   | 1   | 1   | 4.4 | 4   | 0  | 0  | 0 | 0  | 0   | 2   | 5.3  |     |
| at Tennessee         | 1/23/16  | 21 | 4-8 | .500   | 0-0   | .000    | 3-6  | .500   | 3   | 2   | 5   | 4.5 | 3   | 0  | 0  | 1 | 1  | 3   | 11  | 5.6  |     |
| Mississippi State    | 1/26/16  | 11 | 1-3 | .333   | 0-0   | .000    | 1-2  | .500   | 3   | 2   | 5   | 4.5 | 4   | 0  | 0  | 1 | 0  | 0   | 3   | 5.5  |     |
| Alabama              | 1/30/16  | *  | 21  | 4-4    | 1.000 | 0-0     | 4-6  | .667   | 3   | 3   | 6   | 4.6 | 4   | 0  | 1  | 1 | 3  | 1   | 12  | 5.8  |     |
| at Georgia           | 2/2/16   | *  | 8   | 1-2    | .500  | 0-0     | 1-1  | 1.000  | 1   | 2   | 3   | 4.5 | 5   | 1  | 0  | 2 | 2  | 0   | 3   | 5.7  |     |
| Texas A&M            | 2/6/16   | *  | 25  | 3-6    | .500  | 0-0     | 1-1  | 1.000  | 1   | 5   | 6   | 4.6 | 4   | 0  | 0  | 0 | 0  | 1   | 7   | 5.7  |     |
| LSU                  | 2/10/16  | *  | 11  | 2-3    | .667  | 0-0     | 1-3  | .333   | 1   | 2   | 3   | 4.5 | 5   | 1  | 0  | 2 | 0  | 0   | 5   | 5.7  |     |
| Kentucky             | 2/13/16  | *  | 20  | 2-7    | .286  | 0-0     | 6-8  | .750   | 4   | 4   | 8   | 4.6 | 1   | 0  | 1  | 1 | 2  | 0   | 10  | 5.9  |     |
| at Missouri          | 2/16/16  |    |     |        |       |         |      |        |     |     |     |     |     |    |    |   |    |     |     |      |     |
| Florida              | 2/20/16  |    |     |        |       |         |      |        |     |     |     |     |     |    |    |   |    |     |     |      |     |
| Tennessee            | 2/24/16  |    |     |        |       |         |      |        |     |     |     |     |     |    |    |   |    |     |     |      |     |
| at Mississippi State | 2/27/16  |    |     |        |       |         |      |        |     |     |     |     |     |    |    |   |    |     |     |      |     |
| Georgia              | 3/3/16   |    |     |        |       |         |      |        |     |     |     |     |     |    |    |   |    |     |     |      |     |
| at Arkansas          | 3/5/16   |    |     |        |       |         |      |        |     |     |     |     |     |    |    |   |    |     |     |      |     |

## CAREER STATISTICS

| Season  | GP-GS | Min | Avg  | FG | FGA | Pct  | 3FG | 3FGA | Pct  | FT | FTA | Pct  | Off | Def | Tot | Avg | PF | FO | Ast | TO | Blk | Stl | Pts | Avg |
|---------|-------|-----|------|----|-----|------|-----|------|------|----|-----|------|-----|-----|-----|-----|----|----|-----|----|-----|-----|-----|-----|
| 2015-16 | 25-5  | 346 | 13.8 | 44 | 93  | .473 | 0   | 0    | .000 | 59 | 97  | .608 | 48  | 68  | 116 | 4.6 | 84 | 3  | 5   | 28 | 24  | 11  | 147 | 5.9 |

## CAREER SEC STATISTICS

| Season | GP-GS | Min | Avg  | FG | FGA | Pct  | 3FG | 3FGA | Pct  | FT | FTA | Pct  | Off | Def | Tot | Avg | PF | FO | Ast | TO | Blk | Stl | Pts | Avg |
|--------|-------|-----|------|----|-----|------|-----|------|------|----|-----|------|-----|-----|-----|-----|----|----|-----|----|-----|-----|-----|-----|
| 2016   | 12-5  | 162 | 13.5 | 23 | 40  | .575 | 0   | 0    | .000 | 19 | 34  | .559 | 20  | 30  | 50  | 4.2 | 45 | 2  | 2   | 10 | 9   | 5   | 65  | 5.4 |

## THE LAST TIME IN SOUTH CAROLINA BASKETBALL...

### AN INDIVIDUAL ...

|                                                                          |                                                                                                                                                                                                                                                                                                                                                                                                           |
|--------------------------------------------------------------------------|-----------------------------------------------------------------------------------------------------------------------------------------------------------------------------------------------------------------------------------------------------------------------------------------------------------------------------------------------------------------------------------------------------------|
| <b>Scored 20 or more points:</b>                                         | South Carolina: Michael Carrera (25), vs. Kentucky, Feb. 13, 2016, in Columbia, S.C.<br>Opponent: Tyler Ulis (27), Jamal Murray (26), Kentucky, Feb. 13, 2016, in Columbia, S.C.                                                                                                                                                                                                                          |
| <b>Scored 30 or more points:</b>                                         | South Carolina: Michael Carrera (34) vs. Mississippi State, Jan. 26, 2016, in Columbia, S.C.<br>Opponent: Kevin Punter (36), Tennessee, Jan. 23, 2016 in Knoxville, Tenn.                                                                                                                                                                                                                                 |
| <b>Scored 35 or more points:</b>                                         | South Carolina: Brenton Williams (38) vs. Mississippi State, March 6, 2013 in Columbia, S.C.<br>Opponent: Kevin Punter (36), Tennessee, Jan. 23, 2016 in Knoxville, Tenn.                                                                                                                                                                                                                                 |
| <b>Scored 40 or more points:</b>                                         | South Carolina: N/A thru 1992-93 season<br>Opponent: Austin Carr (43), Notre Dame, Dec. 30, 1969 in New Orleans, La.                                                                                                                                                                                                                                                                                      |
| <b>Collected 20 or more rebounds:</b>                                    | South Carolina: Emmett Hall (23), vs. College of Charleston, Dec. 22, 1993 in Columbia, S.C.<br>Opponent: Ekpe Udoh (20), Baylor , Jan. 2, 2010 in Columbia, S.C.                                                                                                                                                                                                                                         |
| <b>Collected 15 or more rebounds:</b>                                    | South Carolina: Michael Carrera (15), vs. Mississippi State, Jan. 26, 2016, in Columbia, S.C.<br>Opponent: Trey James (15), Coker, Dec. 21, 2014 in Columbia, S.C.                                                                                                                                                                                                                                        |
| <b>Made 12 or more field goals:</b>                                      | South Carolina: Devan Downey (12) vs. Georgia, Jan. 30, 2010 in Columbia, S.C.<br>Opponent: Michael Frazier II (12), Florida, March 4, 2014 in Columbia, S.C.                                                                                                                                                                                                                                             |
| <b>Made 10 or more field goals:</b>                                      | South Carolina: Michael Carrera (10), vs. Mississippi State, Jan. 26, 2016, in Columbia, S.C.<br>Opponent: Wes Clark (10), Missouri, Jan. 16, 2016, in Columbia, S.C.                                                                                                                                                                                                                                     |
| <b>Attempted 20 or more field goals:</b>                                 | South Carolina: Sindarius Thornwell (20), at Texas A&M, Feb. 6, 2016, in College Station, Texas<br>Opponent: Jamal Murray (21), Kentucky, Feb. 13, 2016, in Columbia, S.C.                                                                                                                                                                                                                                |
| <b>Attempted 25 or more field goals:</b>                                 | South Carolina: Devan Downey, 25, at Kentucky, Feb. 25, 2010 in Lexington, Ky.<br>Opponent: Kemmy Burgess (Alaska-Anchorage), 26, Nov. 24, 2005 in Anchorage, Alaska                                                                                                                                                                                                                                      |
| <b>Dished 10 or more assists:</b>                                        | South Carolina: Devan Downey, 11, vs. LSU, March 13, 2008 in Atlanta, Ga.<br>Opponent: 12, Tyler Ulis, Kentucky, Feb. 13, 2016, in Columbia, S.C.                                                                                                                                                                                                                                                         |
| <b>Swiped 5 or more steals:</b>                                          | South Carolina: PJ Dozier, 5 vs. Francis Marion, Dec. 30, 2015 in Columbia, S.C.<br>Opponent: 5, Allen Payne, Auburn, Feb. 26, 2014 in Auburn, Ala.                                                                                                                                                                                                                                                       |
| <b>Blocked 5 or more shots:</b>                                          | South Carolina: Damontre Harris, 5, vs. Georgia, Feb. 15, 2012 in Columbia, S.C.<br>Opponent: Avry Holmes (5), Clemson, Dec. 18, 2015 in Greenville, S.C.                                                                                                                                                                                                                                                 |
| <b>Made 5 or more 3-point field goals:</b>                               | South Carolina: Michael Carrera (5), at Texas A&M, Feb. 6, 2016, in College Station, Texas<br>Opponent: Malik Newman (5), Mississippi State, Jan. 26, 2016, in Columbia, S.C.                                                                                                                                                                                                                             |
| <b>Attempted 8 or more 3-point field goals:</b>                          | South Carolina: Duane Notice (8), vs. LSU, Feb. 10, 2016, in Columbia, S.C.<br>Opponent: Jamal Murray (11), Kentucky, Feb. 13, 2016, in Columbia, S.C.                                                                                                                                                                                                                                                    |
| <b>Made 10 or more free throws:</b>                                      | South Carolina: Michael Carrera (11), Kentucky, Feb. 13, 2016, in Columbia, S.C.<br>Opponent: Retin Obasohan (10), Alabama, Jan. 30, 2016, in Columbia, S.C.                                                                                                                                                                                                                                              |
| <b>Attempted 15 or more free throws:</b>                                 | South Carolina: Michael Carrera (15), vs. Kentucky, Feb. 13, 2016, in Columbia, S.C.<br>Opponent: Kevin Punter (15), Tennessee, Jan. 23, 2016 in Knoxville, Tenn.                                                                                                                                                                                                                                         |
| <b>Played all 40 minutes of regulation:</b>                              | South Carolina: Duane Notice, vs. Texas A&M, Feb. 21, 2015 in Columbia, S.C.<br>Opponent: Frank Sullivan, Auburn, Jan. 12, 2013 in Columbia, S.C.                                                                                                                                                                                                                                                         |
| <b>A player hit a last-second shot (within 3 seconds) to win a game:</b> | South Carolina: Tyrone Johnson (Free Throws) vs. Ole Miss, March 12, 2015 in Nashville, Tenn.<br>Opponent: Brian Bryant, Mississippi State, Feb. 29, 2012 in Columbia, S.C.                                                                                                                                                                                                                               |
| <b>A player had a double-double:</b>                                     | South Carolina: Michael Carrera (25 points, 10 rebounds) vs. Kentucky, Feb. 13, 2016, in Columbia, S.C.<br>Opponent: Tyler Ulis (27 points, 12 assists), Marcus Lee (11 points, 13 rebounds), Kentucky, Feb. 13, 2016, in Columbia, S.C.                                                                                                                                                                  |
| <b>Two or more players had a double-double:</b>                          | S. Carolina: Michael Carrera (11 points, 10 rebounds), Sindarius Thornwell (18 points, 11 rebounds), at Georgia, Feb. 2, 2016, in Athens, Ga.<br>Opponent: Alex Oriakhi (18 points, 11 rebounds), Earnest Ross (21 points, 10 rebounds) Missouri, Jan. 22, 2013 in Columbia, Mo.                                                                                                                          |
| <b>A player had a triple-double:</b>                                     | South Carolina: Sam Muldrow (16 points, 14 rebounds, 10 blocks) vs. Vanderbilt, Jan. 8, 2011 in Columbia, S.C.<br><i>*** Only second triple-double in South Carolina history (Chuck Eidson (25 points, 10 rebounds, 10 assists) vs. SC State, Nov. 29, 2002 in Columbia, S.C.</i><br>Opponent: Daniel Hackett (Southern California - 22 points, 10 rebounds, 10 assists), Nov. 17, 2007 in Columbia, S.C. |
| <b>Scored 30 or more points in back-to-back games:</b>                   | South Carolina: Devan Downey, 30 vs. Kentucky, Jan. 26, 2010 in Columbia, S.C.<br>33 vs. Georgia, Jan. 30, 2010, in Columbia, S.C.                                                                                                                                                                                                                                                                        |
| <b>Scored 25 or more points in back-to-back games:</b>                   | South Carolina: Devan Downey, 33 vs. Georgia, Jan. 30, 2010, in Columbia, S.C.<br>26 at Tennessee, Feb. 6, 2010 in Knoxville, Tenn.                                                                                                                                                                                                                                                                       |

### A TEAM ...

|                                             |                                                                                                                                                     |
|---------------------------------------------|-----------------------------------------------------------------------------------------------------------------------------------------------------|
| <b>Scored 100 or more points:</b>           | South Carolina: 103 vs. The Citadel, Nov. 12, 2007 in Columbia, S.C.<br>Opponent: 107, Vanderbilt, Feb. 17, 1996 in Nashville, Tenn.                |
| <b>Scored 50 points or less:</b>            | South Carolina: 46, vs. Florida, March 4, 2014 in Columbia S.C.<br>Opponent: 50, Georgia, Jan. 31, 2015 in Athens, Ga.                              |
| <b>Scored 50 points in a half:</b>          | South Carolina: 55 (2nd half), vs. LSU, Feb. 10, 2016, in Columbia, S.C.<br>Opponent: 52 (2nd half) vs. Georgia Jan. 22, 2014 in Athens, Ga.        |
| <b>Failed to score 25 points in a half:</b> | South Carolina: 23 (1st half), at Georgia, Feb. 2, 2016, in Athens, Ga.<br>Opponent: 20 (1st half), Francis Marion, Dec. 30, 2015 in Columbia, S.C. |

|                                                                      |                                                                                                                                                                                                                                                                                                                                                                                                                                                                                       |
|----------------------------------------------------------------------|---------------------------------------------------------------------------------------------------------------------------------------------------------------------------------------------------------------------------------------------------------------------------------------------------------------------------------------------------------------------------------------------------------------------------------------------------------------------------------------|
| <b>Collected 50 or more rebounds:</b>                                | South Carolina: 50, vs. Alabama, Jan. 30, 2016, in Columbia, S.C.<br>Opponent: 52, WKU, Nov. 27, 2010 in Bowling Green, Ky.                                                                                                                                                                                                                                                                                                                                                           |
| <b>Shot 60% or better from the field:</b>                            | South Carolina: 60.8% (31-51) at Western Carolina, Nov. 18, 2005 in Cullowhee, N.C.<br>Opponent: 69.6% (32-46) Missouri, Feb. 28, 2013 in Columbia, S.C.                                                                                                                                                                                                                                                                                                                              |
| <b>Shot 50% or better from the field:</b>                            | South Carolina: 52.6% (30-57), at Texas A&M, Feb. 6, 2016, in College Station, Texas<br>Opponent: 50.9% (28-55), Hofstra, Nov. 22, 2015 in St. Thomas, USVI                                                                                                                                                                                                                                                                                                                           |
| <b>Shot less than 30% from the field:</b>                            | South Carolina: 27.1% (16-59), vs. Texas A&M, Feb. 21, 2015 in Columbia, S.C.<br>Opponent: 28.4% (19-67), Western Carolina, Nov. 30, 2015, in Columbia, S.C.                                                                                                                                                                                                                                                                                                                          |
| <b>Shot 50% or better from 3-point range (at least 10 attempts):</b> | South Carolina: 57.1% (12-21), at Texas A&M, Feb. 6, 2016, in College Station, Texas<br>Opponent 50.0% (17-34), Hofstra, Nov. 22, 2015 in St. Thomas, USVI                                                                                                                                                                                                                                                                                                                            |
| <b>Shot 20% or less from 3-point range (at least 10 attempts):</b>   | South Carolina: 14.3% (3-21), vs. Missouri, Jan. 16, 2016, in Columbia, S.C.<br>Opponent: 13.3% (2-15), USF, Dec. 5, 2015 in Columbia, S.C.                                                                                                                                                                                                                                                                                                                                           |
| <b>Dished 20 or more assists:</b>                                    | South Carolina: 22, at Texas A&M, Feb. 6, 2016, in College Station, Texas<br>Opponent: 21, Georgia, Jan. 22, 2014 in Athens, Ga.                                                                                                                                                                                                                                                                                                                                                      |
| <b>Made 35 or more shots:</b>                                        | South Carolina: 37, vs. Hofstra, Nov. 22, 2015 in St. Thomas, USVI<br>Opponent: 35, vs. Tennessee, March 5, 2009 in Columbia, S.C.                                                                                                                                                                                                                                                                                                                                                    |
| <b>Attempted 80 or more shots:</b>                                   | South Carolina: 83 vs. WKU Nov. 27, 2010 in Bowling Green, Ky.<br>Opponent: 83, LSU, Feb. 10, 1996 in Columbia, S.C.                                                                                                                                                                                                                                                                                                                                                                  |
| <b>Attempted 70 or more shots:</b>                                   | South Carolina: 72, vs. Providence, Dec. 1, 2011 in Columbia, S.C.<br>Opponent: 71, Arkansas, Feb. 3, 2015 in Fayetteville, Ark.                                                                                                                                                                                                                                                                                                                                                      |
| <b>Made 10 or more 3-pointers:</b>                                   | South Carolina: 12, at Texas A&M, Feb. 6, 2016, in College Station, Texas<br>Opponent: 11, Kentucky, Feb. 13, 2016, in Columbia, S.C.                                                                                                                                                                                                                                                                                                                                                 |
| <b>Did not make a 3-pointer:</b>                                     | South Carolina: vs. Milwaukee, Nov. 11, 2012 in Columbia, S.C.<br>Opponent: Miss. State, Jan. 9, 2013 in Starkville, Miss.                                                                                                                                                                                                                                                                                                                                                            |
| <b>Attempted 30 or more 3-pointers:</b>                              | South Carolina: 31 vs. Alabama, Jan. 25, 2012 in Columbia, S.C.<br>Opponent: 33, Ole Miss, Jan. 19, 2016, in Oxford, Miss.                                                                                                                                                                                                                                                                                                                                                            |
| <b>Attempted 25 or more 3-pointers:</b>                              | South Carolina: 26 vs. Texas A&M, Feb. 21, 2015 in Columbia, S.C.<br>Opponent: 25, Texas A&M, Feb. 6, 2016, in College Station, Texas                                                                                                                                                                                                                                                                                                                                                 |
| <b>Made 30 or more free throws:</b>                                  | South Carolina: 46 vs. Memphis, Jan. 2, 2015 in Columbia, S.C.<br>Opponent: 30, Tennessee, Jan. 23, 2016 in Knoxville, Tenn.                                                                                                                                                                                                                                                                                                                                                          |
| <b>Attempted 40 or more free throws:</b>                             | South Carolina: 46, vs. Alabama, Jan. 30, 2016, in Columbia, S.C.<br>Opponent: 42, Kentucky, March 1, 2014 in Columbia, S.C.                                                                                                                                                                                                                                                                                                                                                          |
| <b>Swiped 15 or more steals:</b>                                     | South Carolina: 15 vs. Vanderbilt, Jan. 16, 2010 in Columbia, S.C.<br>Opponent: 17, Florida, March 4, 2014 in Columbia, S.C.                                                                                                                                                                                                                                                                                                                                                          |
| <b>Blocked 12 or more shots:</b>                                     | South Carolina: 12, vs. Vanderbilt, Jan. 8, 2011 in Columbia, S.C.<br>Opponent: 12, Mississippi State, Jan. 26, 2016, in Columbia, S.C.                                                                                                                                                                                                                                                                                                                                               |
| <b>Blocked 8 or more shots:</b>                                      | South Carolina: 8, vs. Francis Marion, Dec. 30, 2015 in Columbia, S.C.<br>Opponent: 9, Memphis, Jan. 2, 2015 in Columbia, S.C.                                                                                                                                                                                                                                                                                                                                                        |
| <b>Won by 30 or more points:</b>                                     | South Carolina: 37, vs. North Carolina A&T, Dec. 30, 2014 in Columbia, S.C.<br>Opponent: 34, Kentucky, Feb. 14, 2015 in Lexington, Ky.                                                                                                                                                                                                                                                                                                                                                |
| <b>Won by 20 or more points:</b>                                     | South Carolina: 22, vs. Francis Marion, Dec. 30, 2015 in Columbia, S.C.<br>Opponent: 27, Kentucky, Feb. 13, 2016, in Columbia, S.C.                                                                                                                                                                                                                                                                                                                                                   |
| <b>Played a single overtime game:</b>                                | Win: 77-74 at Ole Miss, Jan. 19, 2016, in Oxford, Miss.<br>Loss: 62-54 at Georgia, Feb. 23, 2013 in Athens, Ga.                                                                                                                                                                                                                                                                                                                                                                       |
| <b>Played a double overtime game:</b>                                | Win: 87-85 vs. WKU, Nov. 27, 2010 in Bowling Green, Ky.<br>Loss: 98-88 vs. Louisville, Feb. 20, 1988 in Columbia, S.C.                                                                                                                                                                                                                                                                                                                                                                |
| <b>South Carolina played a No. 1 Team in the country:</b>            | Win: 68-62 vs. Kentucky, Jan. 26, 2010 in Columbia, S.C.<br>Loss: 77-43 loss at Kentucky, Feb. 14, 2015 in Lexington, Ky.                                                                                                                                                                                                                                                                                                                                                             |
| <b>South Carolina played a top-5 opponent:</b>                       | Win: 68-62 vs. No. 1/1 Kentucky, Jan. 26, 2010 in Columbia, S.C.<br>Loss: 75-36 loss to No. 4/4 Florida, Jan. 30, 2013 in Gainesville, Fla.                                                                                                                                                                                                                                                                                                                                           |
| <b>South Carolina played a top-10 opponent:</b>                      | Win: 81-78 at No. 8/8 Texas A&M, Feb. 6, 2016, in College Station, Texas<br>Loss: 58-43 loss vs. Kentucky, Jan. 24, 2015 in Columbia, S.C.                                                                                                                                                                                                                                                                                                                                            |
| <b>South Carolina played a top-25 opponent:</b>                      | Win: 81-78 at No. 8/8 Texas A&M, Feb. 6, 2016, in College Station, Texas<br>Loss: 89-62 loss vs. No. 22/21 Kentucky, Feb. 13, 2016, in Columbia, S.C.                                                                                                                                                                                                                                                                                                                                 |
| <b>South Carolina defeated a ranked opponent:</b>                    | Home: Win: 72-67 win over No. 17/15 Kentucky, March 1, 2014 in Columbia, S.C.<br>Away: 77-73 at No. 13/19 Vanderbilt, March 6, 2010 in Nashville, Tenn.<br>Neutral: 64-60 vs. No. 9/9 Iowa State, Jan. 3, 2015 in Brooklyn, N.Y.<br>SEC Home: Win: 72-67 win over No. 17/15 Kentucky, March 1, 2014 in Columbia, S.C.<br>SEC Away: 81-78 at No. 8/8 Texas A&M, Feb. 6, 2016, in College Station, Texas<br>Non-conference away: 85-84 at No. 19/20 Baylor, Jan. 2, 2009 in Waco, Texas |
| <b>South Carolina defeated a top 10 opponent:</b>                    | Home: Win: 68-62 win vs. No. 1/1 Kentucky, Jan. 26, 2010 in Columbia, S.C.<br>Away: 81-78 at No. 8/8 Texas A&M, Feb. 6, 2016, in College Station, Texas<br>Neutral: 64-60 vs. No. 9/9 Iowa State, Jan. 3, 2015 in Brooklyn, N.Y.                                                                                                                                                                                                                                                      |
| <b>A South Carolina win opened the season:</b>                       | Home: 81-56, vs. Norfolk State, Nov. 14, 2015 in Columbia, S.C.<br>Away: 81-63 win at Western Carolina, Nov. 12, 2005 in Cullowhee, N.C.<br>Neutral: 74-61 win vs. Chaminade, Nov. 19, 2001 in Maui, Hawaii (Maui Invite)                                                                                                                                                                                                                                                             |
| <b>South Carolina opened SEC play:</b>                               | Home: 72-68 loss vs. Florida, Jan. 7, 2015 in Gainesville, Fla.<br>Away: 81-69 win at Auburn, Jan. 5, 2016, in Auburn, Ala.                                                                                                                                                                                                                                                                                                                                                           |



**South Carolina Basketball**  
**South Carolina Combined Team Statistics (as of Feb 13, 2016)**  
**All games**

| RECORD:        | OVERALL | HOME | AWAY | NEUTRAL |
|----------------|---------|------|------|---------|
| ALL GAMES      | 21-4    | 13-1 | 4-3  | 4-0     |
| CONFERENCE     | 8-4     | 5-1  | 3-3  | 0-0     |
| NON-CONFERENCE | 13-0    | 8-0  | 1-0  | 4-0     |

| ##             | Player             | gp-gs | min  | avg      | Total   |      | 3-Point |      | F-Throw |       | Rebounds |     |      |      | pf  | dq | a   | to  | blk | stl | pts  | avg  |  |  |
|----------------|--------------------|-------|------|----------|---------|------|---------|------|---------|-------|----------|-----|------|------|-----|----|-----|-----|-----|-----|------|------|--|--|
|                |                    |       |      |          | fg-fga  | fg%  | 3fg-fga | 3fg% | ft-fa   | ft%   | off      | def | tot  | avg  |     |    |     |     |     |     |      |      |  |  |
| 24             | CARRERA, Michael   | 25-25 | 671  | 26.8     | 113-226 | .500 | 40-84   | .476 | 99-130  | .762  | 50       | 132 | 182  | 7.3  | 72  | 2  | 34  | 46  | 24  | 22  | 365  | 14.6 |  |  |
| 00             | THORNWELL, Sindari | 25-25 | 798  | 31.9     | 94-262  | .359 | 31-103  | .301 | 104-136 | .765  | 30       | 92  | 122  | 4.9  | 44  | 0  | 91  | 60  | 11  | 36  | 323  | 12.9 |  |  |
| 10             | NOTICE, Duane      | 25-0  | 628  | 25.1     | 84-217  | .387 | 48-120  | .400 | 60-79   | .759  | 12       | 43  | 55   | 2.2  | 36  | 0  | 48  | 25  | 1   | 22  | 276  | 11.0 |  |  |
| 25             | KACINAS, Mindaugas | 25-25 | 735  | 29.4     | 96-187  | .513 | 12-44   | .273 | 45-76   | .592  | 56       | 81  | 137  | 5.5  | 48  | 1  | 24  | 28  | 11  | 10  | 249  | 10.0 |  |  |
| 14             | CHATKEVICIUS, L.   | 25-20 | 528  | 21.1     | 90-171  | .526 | 6-21    | .286 | 50-71   | .704  | 47       | 62  | 109  | 4.4  | 62  | 0  | 18  | 43  | 25  | 12  | 236  | 9.4  |  |  |
| 15             | DOZIER, PJ         | 25-25 | 493  | 19.7     | 71-184  | .386 | 7-37    | .189 | 32-61   | .525  | 23       | 61  | 84   | 3.4  | 69  | 1  | 49  | 65  | 10  | 29  | 181  | 7.2  |  |  |
| 30             | SILVA, Chris       | 25-5  | 346  | 13.8     | 44-93   | .473 | 0-0     | .000 | 59-97   | .608  | 48       | 68  | 116  | 4.6  | 84  | 3  | 5   | 28  | 24  | 11  | 147  | 5.9  |  |  |
| 01             | STROMAN, Marcus    | 23-0  | 355  | 15.4     | 9-39    | .231 | 3-6     | .500 | 30-44   | .682  | 11       | 36  | 47   | 2.0  | 35  | 0  | 31  | 26  | 4   | 15  | 51   | 2.2  |  |  |
| 04             | GREGORY, Jamall    | 14-0  | 99   | 7.1      | 10-17   | .588 | 2-5     | .400 | 5-9     | .556  | 4        | 11  | 15   | 1.1  | 17  | 0  | 11  | 6   | 2   | 6   | 27   | 1.9  |  |  |
| 02             | DOBY, Raymond      | 11-0  | 53   | 4.8      | 6-15    | .400 | 0-0     | .000 | 7-11    | .636  | 4        | 4   | 8    | 0.7  | 7   | 0  | 1   | 3   | 1   | 4   | 19   | 1.7  |  |  |
| 05             | BLANTON, TeMarcus  | 7-0   | 29   | 4.1      | 2-7     | .286 | 2-4     | .500 | 4-4     | 1.000 | 2        | 3   | 5    | 0.7  | 4   | 0  | 2   | 1   | 0   | 2   | 10   | 1.4  |  |  |
| 20             | MCKIE, Justin      | 20-0  | 145  | 7.3      | 8-35    | .229 | 2-14    | .143 | 6-10    | .600  | 6        | 11  | 17   | 0.9  | 11  | 0  | 19  | 5   | 1   | 2   | 24   | 1.2  |  |  |
| 23             | COBB, Eric         | 21-0  | 132  | 6.3      | 12-19   | .632 | 0-0     | .000 | 1-18    | .056  | 13       | 28  | 41   | 2.0  | 22  | 0  | 3   | 12  | 2   | 1   | 25   | 1.2  |  |  |
| 21             | RAGIN, John        | 4-0   | 8    | 2.0      | 1-3     | .333 | 0-1     | .000 | 0-0     | .000  | 0        | 1   | 1    | 0.3  | 0   | 0  | 0   | 0   | 0   | 1   | 2    | 0.5  |  |  |
| 31             | HOLLIMAN, Jarrell  | 3-0   | 5    | 1.7      | 0-0     | .000 | 0-0     | .000 | 0-0     | .000  | 0        | 0   | 0    | 0.0  | 0   | 0  | 0   | 1   | 0   | 0   | 0    | 0.0  |  |  |
| Team           |                    |       |      |          |         |      |         |      |         |       | 53       | 48  | 101  |      |     |    |     |     |     |     |      |      |  |  |
| Total.....     |                    | 25    | 5025 | 640-1475 |         | .434 | 153-439 | .349 | 502-746 | .673  | 359      | 681 | 1040 | 41.6 | 511 | 7  | 336 | 356 | 116 | 173 | 1935 | 77.4 |  |  |
| Opponents..... |                    | 25    | 5025 | 573-1444 |         | .397 | 214-592 | .361 | 381-560 | .680  | 270      | 563 | 833  | 33.3 | 615 | 37 | 309 | 381 | 115 | 163 | 1741 | 69.6 |  |  |

| TEAM STATISTICS        | SC       | OPP      | Date       | Opponent          | Score     | Att.  |
|------------------------|----------|----------|------------|-------------------|-----------|-------|
| SCORING                | 1935     | 1741     | % 11/14/15 | NORFOLK STATE     | w 84-69   | 10623 |
| Points per game        | 77.4     | 69.6     | 11/16/15   | ORAL ROBERTS      | w 84-66   | 9640  |
| Scoring margin         | +7.8     | -        | ! 11/20/15 | vs DePaul         | w 76-61   | 1601  |
| FIELD GOALS-ATT        | 640-1475 | 573-1444 | ! 11/22/15 | vs Hofstra        | w 94-84   | 1715  |
| Field goal pct         | .434     | .397     | ! 11/23/15 | vs Tulsa          | w 83-75   | 2002  |
| 3 POINT FG-ATT         | 153-439  | 214-592  | 11/27/15   | LIPSCOMB          | w 92-76   | 8793  |
| 3-point FG pct         | .349     | .361     | 11/30/15   | WESTERN CAROLINA  | w 76-53   | 8957  |
| 3-pt FG made per game  | 6.1      | 8.6      | 12/5/15    | USF               | w 81-63   | 10721 |
| FREE THROWS-ATT        | 502-746  | 381-560  | 12/15/15   | DREXEL            | w 79-54   | 8481  |
| Free throw pct         | .673     | .680     | 12/18/15   | at Clemson        | w 65-59   | 14446 |
| F-Throws made per game | 20.1     | 15.2     | 12/22/15   | vs St. John's     | w 75-61   | 2355  |
| REBOUNDS               | 1040     | 833      | 12/30/15   | FRANCIS MARION    | w 78-56   | 10401 |
| Rebounds per game      | 41.6     | 33.3     | 1/2/16     | MEMPHIS           | w 86-76   | 13035 |
| Rebounding margin      | +8.3     | -        | * 01/05/16 | at Auburn         | w 81-69   | 7556  |
| ASSISTS                | 336      | 309      | * 1/9/16   | VANDERBILT        | w 69-65   | 15055 |
| Assists per game       | 13.4     | 12.4     | * 1/13/16  | at Alabama        | L 50-73   | 12443 |
| TURNOVERS              | 356      | 381      | * 1/16/16  | MISSOURI          | w 81-72   | 15389 |
| Turnovers per game     | 14.2     | 15.2     | * 1/19/16  | at Ole Miss       | wot 77-74 | 7427  |
| Turnover margin        | +1.0     | -        | * 01/23/16 | at Tennessee      | L 69-78   | 13928 |
| Assist/turnover ratio  | 0.9      | 0.8      | * 1/26/16  | MISSISSIPPI STATE | w 84-74   | 12764 |
| STEALS                 | 173      | 163      | * 1/30/16  | ALABAMA           | w 78-64   | 18000 |
| Steals per game        | 6.9      | 6.5      | * 02/02/16 | at Georgia        | L 56-69   | 6427  |
| BLOCKS                 | 116      | 115      | * 02/06/16 | at Texas A&M      | w 81-78   | 11240 |
| Blocks per game        | 4.6      | 4.6      | * 2/10/16  | LSU               | w 94-83   | 16009 |
| ATTENDANCE             | 175868   | 81140    | * 2/13/16  | KENTUCKY          | L 62-89   | 18000 |
| Home games-Avg/Game    | 14-12562 | 7-10495  |            |                   |           |       |
| Neutral site-Avg/Game  | -        | 4-1918   |            |                   |           |       |

\* = Conference game  
 % - Paradise Jam (Columbia, S.C.)  
 ! - Paradise Jam (St. Thomas, USVI)

| Score by Periods | 1st | 2nd | OT | Totals |
|------------------|-----|-----|----|--------|
| South Carolina   | 933 | 991 | 11 | 1935   |
| Opponents        | 815 | 918 | 8  | 1741   |



South Carolina Basketball  
 South Carolina Combined Team Statistics (as of Feb 13, 2016)  
 Conference games

| RECORD:        | OVERALL | HOME | AWAY | NEUTRAL |
|----------------|---------|------|------|---------|
| ALL GAMES      | 8-4     | 5-1  | 3-3  | 0-0     |
| CONFERENCE     | 8-4     | 5-1  | 3-3  | 0-0     |
| NON-CONFERENCE | 0-0     | 0-0  | 0-0  | 0-0     |

| ##             | Player             | gp-gs | min  | avg  | Total   |      | 3-Point |       | F-Throw |       | Rebounds |     |     |      | pf  | dq | a   | to  | blk | stl | pts | avg  |
|----------------|--------------------|-------|------|------|---------|------|---------|-------|---------|-------|----------|-----|-----|------|-----|----|-----|-----|-----|-----|-----|------|
|                |                    |       |      |      | fg-fga  | fg%  | 3fg-fga | 3fg%  | ft-fa   | ft%   | off      | def | tot | avg  |     |    |     |     |     |     |     |      |
| 24             | CARRERA, Michael   | 12-12 | 348  | 29.0 | 60-121  | .496 | 19-47   | .404  | 65-87   | .747  | 27       | 76  | 103 | 8.6  | 34  | 2  | 13  | 25  | 13  | 9   | 204 | 17.0 |
| 00             | THORNWELL, Sindari | 12-12 | 410  | 34.2 | 53-144  | .368 | 17-54   | .315  | 52-68   | .765  | 16       | 38  | 54  | 4.5  | 20  | 0  | 43  | 34  | 8   | 16  | 175 | 14.6 |
| 10             | NOTICE, Duane      | 12-0  | 328  | 27.3 | 37-99   | .374 | 24-63   | .381  | 19-29   | .655  | 5        | 22  | 27  | 2.3  | 20  | 0  | 25  | 13  | 0   | 9   | 117 | 9.8  |
| 14             | CHATKEVICIUS, L.   | 12-7  | 255  | 21.3 | 35-73   | .479 | 1-10    | .100  | 24-33   | .727  | 24       | 30  | 54  | 4.5  | 28  | 0  | 7   | 22  | 9   | 4   | 95  | 7.9  |
| 25             | KACINAS, Mindaugas | 12-12 | 353  | 29.4 | 36-82   | .439 | 4-19    | .211  | 17-33   | .515  | 28       | 34  | 62  | 5.2  | 24  | 1  | 10  | 13  | 4   | 3   | 93  | 7.8  |
| 15             | DOZIER, PJ         | 12-12 | 230  | 19.2 | 31-86   | .360 | 0-16    | .000  | 14-26   | .538  | 13       | 24  | 37  | 3.1  | 38  | 1  | 25  | 38  | 3   | 9   | 76  | 6.3  |
| 30             | SILVA, Chris       | 12-5  | 162  | 13.5 | 23-40   | .575 | 0-0     | .000  | 19-34   | .559  | 20       | 30  | 50  | 4.2  | 45  | 2  | 2   | 10  | 9   | 5   | 65  | 5.4  |
| 04             | GREGORY, Jamall    | 7-0   | 68   | 9.7  | 6-8     | .750 | 1-1     | 1.000 | 3-5     | .600  | 2        | 6   | 8   | 1.1  | 14  | 0  | 7   | 4   | 2   | 4   | 16  | 2.3  |
| 02             | DOBY, Raymond      | 5-0   | 35   | 7.0  | 4-9     | .444 | 0-0     | .000  | 3-3     | 1.000 | 1        | 2   | 3   | 0.6  | 3   | 0  | 1   | 1   | 0   | 4   | 11  | 2.2  |
| 01             | STROMAN, Marcus    | 11-0  | 160  | 14.5 | 4-19    | .211 | 1-1     | 1.000 | 14-20   | .700  | 5        | 15  | 20  | 1.8  | 21  | 0  | 11  | 11  | 1   | 6   | 23  | 2.1  |
| 20             | MCKIE, Justin      | 8-0   | 54   | 6.8  | 1-10    | .100 | 0-3     | .000  | 2-4     | .500  | 3        | 3   | 6   | 0.8  | 2   | 0  | 7   | 4   | 0   | 1   | 4   | 0.5  |
| 23             | COBB, Eric         | 8-0   | 20   | 2.5  | 1-3     | .333 | 0-0     | .000  | 1-8     | .125  | 3        | 6   | 9   | 1.1  | 2   | 0  | 0   | 1   | 0   | 0   | 3   | 0.4  |
| 21             | RAGIN, John        | 1-0   | 2    | 2.0  | 0-0     | .000 | 0-0     | .000  | 0-0     | .000  | 0        | 0   | 0   | 0.0  | 0   | 0  | 0   | 0   | 0   | 1   | 0   | 0.0  |
| Team           |                    |       |      |      |         |      |         |       |         |       | 27       | 20  | 47  |      |     |    | 2   |     |     |     |     |      |
| Total.....     |                    | 12    | 2425 |      | 291-694 | .419 | 67-214  | .313  | 233-350 | .666  | 174      | 306 | 480 | 40.0 | 251 | 6  | 151 | 178 | 49  | 71  | 882 | 73.5 |
| Opponents..... |                    | 12    | 2425 |      | 290-685 | .423 | 114-296 | .385  | 194-279 | .695  | 133      | 277 | 410 | 34.2 | 286 | 18 | 168 | 175 | 63  | 89  | 888 | 74.0 |

| TEAM STATISTICS        | SC      | OPP     | Date       | Opponent          | Score     | Att.  |
|------------------------|---------|---------|------------|-------------------|-----------|-------|
| SCORING                | 882     | 888     | * 01/05/16 | at Auburn         | w 81-69   | 7556  |
| Points per game        | 73.5    | 74.0    | * 1/9/16   | VANDERBILT        | w 69-65   | 15055 |
| Scoring margin         | -0.5    | -       | * 1/13/16  | at Alabama        | L 50-73   | 12443 |
| FIELD GOALS-ATT        | 291-694 | 290-685 | * 1/16/16  | MISSOURI          | w 81-72   | 15389 |
| Field goal pct         | .419    | .423    | * 1/19/16  | at Ole Miss       | wot 77-74 | 7427  |
| 3 POINT FG-ATT         | 67-214  | 114-296 | * 01/23/16 | at Tennessee      | L 69-78   | 13928 |
| 3-point FG pct         | .313    | .385    | * 1/26/16  | MISSISSIPPI STATE | w 84-74   | 12764 |
| 3-pt FG made per game  | 5.6     | 9.5     | * 1/30/16  | ALABAMA           | w 78-64   | 18000 |
| FREE THROWS-ATT        | 233-350 | 194-279 | * 02/02/16 | at Georgia        | L 56-69   | 6427  |
| Free throw pct         | .666    | .695    | * 02/06/16 | at Texas A&M      | w 81-78   | 11240 |
| F-Throws made per game | 19.4    | 16.2    | * 2/10/16  | LSU               | w 94-83   | 16009 |
| REBOUNDS               | 480     | 410     | * 2/13/16  | KENTUCKY          | L 62-89   | 18000 |
| Rebounds per game      | 40.0    | 34.2    |            |                   |           |       |
| Rebounding margin      | +5.8    | -       |            |                   |           |       |
| ASSISTS                | 151     | 168     |            |                   |           |       |
| Assists per game       | 12.6    | 14.0    |            |                   |           |       |
| TURNOVERS              | 178     | 175     |            |                   |           |       |
| Turnovers per game     | 14.8    | 14.6    |            |                   |           |       |
| Turnover margin        | -0.2    | -       |            |                   |           |       |
| Assist/turnover ratio  | 0.8     | 1.0     |            |                   |           |       |
| STEALS                 | 71      | 89      |            |                   |           |       |
| Steals per game        | 5.9     | 7.4     |            |                   |           |       |
| BLOCKS                 | 49      | 63      |            |                   |           |       |
| Blocks per game        | 4.1     | 5.3     |            |                   |           |       |
| ATTENDANCE             | 95217   | 59021   |            |                   |           |       |
| Home games-Avg/Game    | 6-15870 | 6-9837  |            |                   |           |       |
| Neutral site-Avg/Game  | -       | 0-0     |            |                   |           |       |

\* = Conference game  
 % - Paradise Jam (Columbia, S.C.)  
 ! - Paradise Jam (St. Thomas, USVI)

| Score by Periods | 1st | 2nd | OT | Totals |
|------------------|-----|-----|----|--------|
| South Carolina   | 405 | 466 | 11 | 882    |
| Opponents        | 416 | 464 | 8  | 888    |



South Carolina Basketball  
 South Carolina Team Game-by-Game Comparison (as of Feb 15, 2016)  
 All games

| Opponent          | 1st   | 2nd   | Score | Mar  | Total FG    | FG Pct    | 3-Pointers  | 3FG Pct   | Free Throws | FT Pct    | Rebounds   | Assist | T/Over | Block | Steal | Fouls |
|-------------------|-------|-------|-------|------|-------------|-----------|-------------|-----------|-------------|-----------|------------|--------|--------|-------|-------|-------|
| NORFOLK STATE     | 40/34 | 44/35 | 84-69 | +15  | 23-59/19-56 | .390/.339 | 9-22/11-28  | .409/.393 | 29-42/20-23 | .690/.870 | 46/35 +11  | 15/12  | 13/18  | 4/3   | 9/7   | 19/35 |
| ORAL ROBERTS      | 33/30 | 51/36 | 84-66 | +18  | 29-73/22-51 | .397/.431 | 7-21/4-14   | .333/.286 | 19-27/18-23 | .704/.783 | 44/28 +16  | 14/7   | 6/13   | 4/5   | 5/3   | 22/23 |
| DePaul            | 37/28 | 39/33 | 76-61 | +15  | 24-60/19-52 | .400/.365 | 5-13/3-14   | .385/.214 | 23-34/20-31 | .676/.645 | 43/33 +10  | 11/9   | 12/15  | 4/2   | 5/4   | 27/27 |
| Hofstra           | 46/39 | 48/45 | 94-84 | +10  | 37-68/28-55 | .544/.509 | 5-9/17-34   | .556/.500 | 15-23/11-17 | .652/.647 | 41/23 +18  | 16/16  | 9/14   | 5/2   | 4/2   | 18/21 |
| Tulsa             | 38/29 | 45/46 | 83-75 | +8   | 27-54/24-54 | .500/.444 | 7-14/5-16   | .500/.313 | 22-28/22-31 | .786/.710 | 34/31 +3   | 12/9   | 13/15  | 2/0   | 7/4   | 25/25 |
| LIPSCOMB          | 51/40 | 41/36 | 92-76 | +16  | 34-66/27-68 | .515/.397 | 5-19/13-35  | .263/.371 | 19-27/9-14  | .704/.643 | 43/29 +14  | 24/18  | 17/18  | 7/3   | 12/8  | 19/24 |
| WESTERN CAROLINA  | 37/28 | 39/25 | 76-53 | +23  | 26-63/19-67 | .413/.284 | 8-18/11-32  | .444/.344 | 16-25/4-4   | .640/1000 | 51/36 +15  | 14/13  | 19/20  | 7/3   | 10/10 | 12/17 |
| USF               | 53/22 | 28/41 | 81-63 | +18  | 29-61/24-68 | .475/.353 | 7-21/2-15   | .333/.133 | 16-25/13-22 | .640/.591 | 32/46 (14) | 14/9   | 12/19  | 6/6   | 12/8  | 15/20 |
| DREXEL            | 32/28 | 47/26 | 79-54 | +25  | 25-46/19-55 | .543/.345 | 6-12/7-17   | .500/.412 | 23-39/9-19  | .590/.474 | 41/22 +19  | 14/11  | 15/13  | 9/2   | 6/3   | 19/28 |
| Clemson           | 41/25 | 24/34 | 65-59 | +6   | 23-53/23-63 | .434/.365 | 8-19/8-26   | .421/.308 | 11-14/5-9   | .786/.556 | 42/34 +8   | 12/11  | 16/10  | 3/8   | 3/2   | 16/20 |
| St. John's        | 40/34 | 35/27 | 75-61 | +14  | 27-57/22-49 | .474/.449 | 7-13/5-20   | .538/.250 | 14-19/12-27 | .737/.444 | 43/26 +17  | 14/11  | 17/14  | 1/5   | 9/6   | 23/19 |
| FRANCIS MARION    | 38/20 | 40/36 | 78-56 | +22  | 27-64/18-60 | .422/.300 | 8-27/6-23   | .296/.261 | 16-30/14-25 | .533/.560 | 47/42 +5   | 16/7   | 16/22  | 8/4   | 13/10 | 18/29 |
| MEMPHIS           | 42/42 | 44/34 | 86-76 | +10  | 18-57/19-61 | .316/.311 | 4-17/8-22   | .235/.364 | 46-63/30-36 | .730/.833 | 53/38 +15  | 9/8    | 13/15  | 7/9   | 7/7   | 27/41 |
| Auburn            | 43/30 | 38/39 | 81-69 | +12  | 25-50/24-54 | .500/.444 | 9-23/12-30  | .391/.400 | 22-28/9-13  | .786/.692 | 34/27 +7   | 15/12  | 19/21  | 0/1   | 9/7   | 13/19 |
| VANDERBILT        | 35/38 | 34/27 | 69-65 | +4   | 24-57/20-61 | .421/.328 | 3-13/5-24   | .231/.208 | 18-29/20-29 | .621/.690 | 44/36 +8   | 11/10  | 13/11  | 3/7   | 3/5   | 23/25 |
| Alabama           | 22/35 | 28/38 | 50-73 | (23) | 19-53/24-51 | .358/.471 | 3-18/13-28  | .167/.464 | 9-17/12-21  | .529/.571 | 33/38 (5)  | 9/16   | 18/17  | 3/3   | 4/8   | 19/20 |
| MISSOURI          | 41/34 | 40/38 | 81-72 | +9   | 28-62/28-57 | .452/.491 | 3-21/7-19   | .143/.368 | 22-33/9-13  | .667/.692 | 41/26 +15  | 12/17  | 13/16  | 5/3   | 7/8   | 15/24 |
| Ole Miss          | 29/39 | 37/27 | 77-74 | +3   | 26-62/24-61 | .419/.393 | 4-14/10-33  | .286/.303 | 21-31/16-27 | .677/.593 | 49/37 +12  | 16/16  | 15/10  | 3/4   | 4/10  | 24/25 |
| Tennessee         | 28/29 | 41/49 | 69-78 | (9)  | 25-60/19-46 | .417/.413 | 4-14/10-21  | .286/.476 | 15-23/30-32 | .652/.938 | 34/34 -    | 11/11  | 17/18  | 2/3   | 7/12  | 24/21 |
| MISSISSIPPI STATE | 43/34 | 41/40 | 84-74 | +10  | 26-58/23-61 | .448/.377 | 5-15/11-24  | .333/.458 | 27-41/17-23 | .659/.739 | 51/26 +25  | 13/11  | 18/12  | 7/12  | 6/10  | 25/32 |
| ALABAMA           | 35/26 | 43/38 | 78-64 | +14  | 22-60/20-60 | .367/.333 | 6-19/6-24   | .316/.250 | 28-46/18-25 | .609/.720 | 50/41 +9   | 10/12  | 11/16  | 5/7   | 9/5   | 19/30 |
| Georgia           | 23/33 | 33/36 | 56-69 | (13) | 18-58/22-56 | .310/.393 | 7-23/8-22   | .304/.364 | 13-19/17-25 | .684/.680 | 37/44 (7)  | 9/11   | 14/13  | 9/9   | 3/9   | 23/19 |
| Texas A&M         | 40/41 | 41/37 | 81-78 | +3   | 30-57/26-53 | .526/.491 | 12-21/12-25 | .571/.480 | 9-16/14-22  | .563/.636 | 32/30 +2   | 22/19  | 15/17  | 1/4   | 8/5   | 20/20 |
| LSU               | 39/35 | 55/48 | 94-83 | +11  | 30-62/29-61 | .484/.475 | 7-19/9-21   | .368/.429 | 27-36/16-28 | .750/.571 | 36/33 +3   | 16/16  | 9/12   | 3/5   | 8/4   | 26/30 |
| KENTUCKY          | 27/42 | 35/47 | 62-89 | (27) | 18-55/31-64 | .327/.484 | 4-14/11-25  | .286/.440 | 22-31/16-21 | .710/.762 | 39/38 +1   | 7/17   | 16/12  | 8/5   | 3/6   | 20/21 |

Note: Game totals are displayed in the format TEAM/OPPONENT for each category



South Carolina Basketball  
South Carolina Category Leaders (as of Feb 15, 2016)  
All games

| Points               | G  | Pts | Pts/G |
|----------------------|----|-----|-------|
| CARRERA, Michael     | 25 | 365 | 14.6  |
| THORNWELL, Sindarius | 25 | 323 | 12.9  |
| NOTICE, Duane        | 25 | 276 | 11.0  |
| KACINAS, Mindaugas   | 25 | 249 | 10.0  |
| CHATKEVICIUS, L.     | 25 | 236 | 9.4   |
| DOZIER, PJ           | 25 | 181 | 7.2   |
| SILVA, Chris         | 25 | 147 | 5.9   |
| STROMAN, Marcus      | 23 | 51  | 2.2   |
| GREGORY, Jamall      | 14 | 27  | 1.9   |
| COBB, Eric           | 21 | 25  | 1.2   |
| MCKIE, Justin        | 20 | 24  | 1.2   |
| DOBY, Raymond        | 11 | 19  | 1.7   |

| Scoring Average      | G  | Pts | Avg/G |
|----------------------|----|-----|-------|
| CARRERA, Michael     | 25 | 365 | 14.6  |
| THORNWELL, Sindarius | 25 | 323 | 12.9  |
| NOTICE, Duane        | 25 | 276 | 11.0  |
| KACINAS, Mindaugas   | 25 | 249 | 10.0  |
| CHATKEVICIUS, L.     | 25 | 236 | 9.4   |
| DOZIER, PJ           | 25 | 181 | 7.2   |
| SILVA, Chris         | 25 | 147 | 5.9   |
| STROMAN, Marcus      | 23 | 51  | 2.2   |
| GREGORY, Jamall      | 14 | 27  | 1.9   |
| DOBY, Raymond        | 11 | 19  | 1.7   |
| BLANTON, TeMarcus    | 7  | 10  | 1.4   |
| MCKIE, Justin        | 20 | 24  | 1.2   |

| FG Percentage        | FG  | Att | Pct  |
|----------------------|-----|-----|------|
| COBB, Eric           | 12  | 19  | .632 |
| GREGORY, Jamall      | 10  | 17  | .588 |
| CHATKEVICIUS, L.     | 90  | 171 | .526 |
| KACINAS, Mindaugas   | 96  | 187 | .513 |
| CARRERA, Michael     | 113 | 226 | .500 |
| SILVA, Chris         | 44  | 93  | .473 |
| DOBY, Raymond        | 6   | 15  | .400 |
| NOTICE, Duane        | 84  | 217 | .387 |
| DOZIER, PJ           | 71  | 184 | .386 |
| THORNWELL, Sindarius | 94  | 262 | .359 |
| RAGIN, John          | 1   | 3   | .333 |
| BLANTON, TeMarcus    | 2   | 7   | .286 |

| Field Goal Attempts  | G  | Att | Att/G |
|----------------------|----|-----|-------|
| THORNWELL, Sindarius | 25 | 262 | 10.5  |
| CARRERA, Michael     | 25 | 226 | 9.0   |
| NOTICE, Duane        | 25 | 217 | 8.7   |
| KACINAS, Mindaugas   | 25 | 187 | 7.5   |
| DOZIER, PJ           | 25 | 184 | 7.4   |

| Field Goals Made     | G  | Made | Made/G |
|----------------------|----|------|--------|
| CARRERA, Michael     | 25 | 113  | 4.5    |
| KACINAS, Mindaugas   | 25 | 96   | 3.8    |
| THORNWELL, Sindarius | 25 | 94   | 3.8    |
| CHATKEVICIUS, L.     | 25 | 90   | 3.6    |
| NOTICE, Duane        | 25 | 84   | 3.4    |

| 3-Point Percentage   | 3FG | Att | Pct  |
|----------------------|-----|-----|------|
| STROMAN, Marcus      | 3   | 6   | .500 |
| BLANTON, TeMarcus    | 2   | 4   | .500 |
| CARRERA, Michael     | 40  | 84  | .476 |
| NOTICE, Duane        | 48  | 120 | .400 |
| GREGORY, Jamall      | 2   | 5   | .400 |
| THORNWELL, Sindarius | 31  | 103 | .301 |
| CHATKEVICIUS, L.     | 6   | 21  | .286 |
| KACINAS, Mindaugas   | 12  | 44  | .273 |
| DOZIER, PJ           | 7   | 37  | .189 |
| MCKIE, Justin        | 2   | 14  | .143 |
| RAGIN, John          | 0   | 1   | .000 |

| 3-Point FG Attempts  | G  | Att | Att/G |
|----------------------|----|-----|-------|
| NOTICE, Duane        | 25 | 120 | 4.8   |
| THORNWELL, Sindarius | 25 | 103 | 4.1   |
| CARRERA, Michael     | 25 | 84  | 3.4   |
| KACINAS, Mindaugas   | 25 | 44  | 1.8   |
| DOZIER, PJ           | 25 | 37  | 1.5   |

| 3-Point FG Made      | G  | Made | Made/G |
|----------------------|----|------|--------|
| NOTICE, Duane        | 25 | 48   | 1.9    |
| CARRERA, Michael     | 25 | 40   | 1.6    |
| THORNWELL, Sindarius | 25 | 31   | 1.2    |
| KACINAS, Mindaugas   | 25 | 12   | 0.5    |
| DOZIER, PJ           | 25 | 7    | 0.3    |

| Free Throw Percent   | FG  | Att | Pct   |
|----------------------|-----|-----|-------|
| BLANTON, TeMarcus    | 4   | 4   | 1.000 |
| THORNWELL, Sindarius | 104 | 136 | .765  |
| CARRERA, Michael     | 99  | 130 | .762  |
| NOTICE, Duane        | 60  | 79  | .759  |
| CHATKEVICIUS, L.     | 50  | 71  | .704  |
| STROMAN, Marcus      | 30  | 44  | .682  |
| DOBY, Raymond        | 7   | 11  | .636  |
| SILVA, Chris         | 59  | 97  | .608  |
| MCKIE, Justin        | 6   | 10  | .600  |
| KACINAS, Mindaugas   | 45  | 76  | .592  |
| GREGORY, Jamall      | 5   | 9   | .556  |
| DOZIER, PJ           | 32  | 61  | .525  |

| Free Throw Attempts  | G  | Att | Att/G |
|----------------------|----|-----|-------|
| THORNWELL, Sindarius | 25 | 136 | 5.4   |
| CARRERA, Michael     | 25 | 130 | 5.2   |
| SILVA, Chris         | 25 | 97  | 3.9   |
| NOTICE, Duane        | 25 | 79  | 3.2   |
| KACINAS, Mindaugas   | 25 | 76  | 3.0   |

| Free Throws Made     | G  | Made | Made/G |
|----------------------|----|------|--------|
| THORNWELL, Sindarius | 25 | 104  | 4.2    |
| CARRERA, Michael     | 25 | 99   | 4.0    |
| NOTICE, Duane        | 25 | 60   | 2.4    |
| SILVA, Chris         | 25 | 59   | 2.4    |
| CHATKEVICIUS, L.     | 25 | 50   | 2.0    |



South Carolina Basketball  
South Carolina Category Leaders (as of Feb 15, 2016)  
All games

| Rebounds             | G  | Reb | Reb/G |
|----------------------|----|-----|-------|
| CARRERA, Michael     | 25 | 182 | 7.3   |
| KACINAS, Mindaugas   | 25 | 137 | 5.5   |
| THORNWELL, Sindarius | 25 | 122 | 4.9   |
| SILVA, Chris         | 25 | 116 | 4.6   |
| CHATKEVICIUS, L.     | 25 | 109 | 4.4   |

| Assists              | G  | No. | Ast/G |
|----------------------|----|-----|-------|
| THORNWELL, Sindarius | 25 | 91  | 3.6   |
| DOZIER, PJ           | 25 | 49  | 2.0   |
| NOTICE, Duane        | 25 | 48  | 1.9   |
| CARRERA, Michael     | 25 | 34  | 1.4   |
| STROMAN, Marcus      | 23 | 31  | 1.3   |

| Rebound Average      | G  | Reb | Avg/G |
|----------------------|----|-----|-------|
| CARRERA, Michael     | 25 | 182 | 7.3   |
| KACINAS, Mindaugas   | 25 | 137 | 5.5   |
| THORNWELL, Sindarius | 25 | 122 | 4.9   |
| SILVA, Chris         | 25 | 116 | 4.6   |
| CHATKEVICIUS, L.     | 25 | 109 | 4.4   |

| Steals               | G  | No. | Stl/G |
|----------------------|----|-----|-------|
| THORNWELL, Sindarius | 25 | 36  | 1.4   |
| DOZIER, PJ           | 25 | 29  | 1.2   |
| CARRERA, Michael     | 25 | 22  | 0.9   |
| NOTICE, Duane        | 25 | 22  | 0.9   |
| STROMAN, Marcus      | 23 | 15  | 0.7   |

| Offensive Rebounds   | G  | No. | Avg/G |
|----------------------|----|-----|-------|
| KACINAS, Mindaugas   | 25 | 56  | 2.2   |
| CARRERA, Michael     | 25 | 50  | 2.0   |
| SILVA, Chris         | 25 | 48  | 1.9   |
| CHATKEVICIUS, L.     | 25 | 47  | 1.9   |
| THORNWELL, Sindarius | 25 | 30  | 1.2   |

| Blocked Shots        | G  | No. | Blk/G |
|----------------------|----|-----|-------|
| CHATKEVICIUS, L.     | 25 | 25  | 1.0   |
| SILVA, Chris         | 25 | 24  | 1.0   |
| CARRERA, Michael     | 25 | 24  | 1.0   |
| THORNWELL, Sindarius | 25 | 11  | 0.4   |
| KACINAS, Mindaugas   | 25 | 11  | 0.4   |

| Defensive Rebounds   | G  | No. | Avg/G |
|----------------------|----|-----|-------|
| CARRERA, Michael     | 25 | 132 | 5.3   |
| THORNWELL, Sindarius | 25 | 92  | 3.7   |
| KACINAS, Mindaugas   | 25 | 81  | 3.2   |
| SILVA, Chris         | 25 | 68  | 2.7   |
| CHATKEVICIUS, L.     | 25 | 62  | 2.5   |

| Minutes              | G  | No. | Min/G |
|----------------------|----|-----|-------|
| THORNWELL, Sindarius | 25 | 798 | 31.9  |
| KACINAS, Mindaugas   | 25 | 735 | 29.4  |
| CARRERA, Michael     | 25 | 671 | 26.8  |
| NOTICE, Duane        | 25 | 628 | 25.1  |
| CHATKEVICIUS, L.     | 25 | 528 | 21.1  |

| Fouls              | G  | No. | Per/G |
|--------------------|----|-----|-------|
| SILVA, Chris       | 25 | 84  | 3.4   |
| CARRERA, Michael   | 25 | 72  | 2.9   |
| DOZIER, PJ         | 25 | 69  | 2.8   |
| CHATKEVICIUS, L.   | 25 | 62  | 2.5   |
| KACINAS, Mindaugas | 25 | 48  | 1.9   |

| Turnovers            | G  | No. | TO/G |
|----------------------|----|-----|------|
| DOZIER, PJ           | 25 | 65  | 2.6  |
| THORNWELL, Sindarius | 25 | 60  | 2.4  |
| CARRERA, Michael     | 25 | 46  | 1.8  |
| CHATKEVICIUS, L.     | 25 | 43  | 1.7  |
| SILVA, Chris         | 25 | 28  | 1.1  |
| KACINAS, Mindaugas   | 25 | 28  | 1.1  |

| Foulsouts          | G  | No. |
|--------------------|----|-----|
| SILVA, Chris       | 25 | 3   |
| CARRERA, Michael   | 25 | 2   |
| DOZIER, PJ         | 25 | 1   |
| KACINAS, Mindaugas | 25 | 1   |



South Carolina Basketball  
South Carolina Team High/Low Analysis (as of Feb 15, 2016)  
All games

South Carolina - TEAM GAME HIGHS

|                       |              |                             |
|-----------------------|--------------|-----------------------------|
| POINTS                | 94           | LSU (2/10/16)               |
|                       | 94           | vs Hofstra (11/22/15)       |
|                       | 92           | LIPSCOMB (11/27/15)         |
|                       | 86           | MEMPHIS (1/2/16)            |
|                       | 84           | MISSISSIPPI STATE (1/26/16) |
|                       | 84           | ORAL ROBERTS (11/16/15)     |
|                       | 84           | NORFOLK STATE (11/14/15)    |
| FIELD GOALS MADE      | 37           | vs Hofstra (11/22/15)       |
|                       | 34           | LIPSCOMB (11/27/15)         |
| FIELD GOAL ATTEMPTS   | 73           | ORAL ROBERTS (11/16/15)     |
|                       | 68           | vs Hofstra (11/22/15)       |
| FIELD GOAL PERCENTAGE | .544 (37-68) | vs Hofstra (11/22/15)       |
|                       | .543 (25-46) | DREXEL (12/15/15)           |
| 3 PT FIELD GOALS MADE | 12           | at Texas A&M (02/06/16)     |
|                       | 9            | at Auburn (01/05/16)        |
|                       | 9            | NORFOLK STATE (11/14/15)    |
| 3 PT FG ATTEMPTS      | 27           | FRANCIS MARION (12/30/15)   |
|                       | 23           | at Georgia (02/02/16)       |
|                       | 23           | at Auburn (01/05/16)        |
| 3 PT FG PERCENTAGE    | .571 (12-21) | at Texas A&M (02/06/16)     |
|                       | .556 (5-9)   | vs Hofstra (11/22/15)       |
| FREE THROWS MADE      | 46           | MEMPHIS (1/2/16)            |
|                       | 29           | NORFOLK STATE (11/14/15)    |
| FREE THROW ATTEMPTS   | 63           | MEMPHIS (1/2/16)            |
|                       | 46           | ALABAMA (1/30/16)           |
| FREE THROW PERCENTAGE | .786 (22-28) | at Auburn (01/05/16)        |
|                       | .786 (22-28) | vs Tulsa (11/23/15)         |
|                       | .786 (11-14) | at Clemson (12/18/15)       |
| REBOUNDS              | 53           | MEMPHIS (1/2/16)            |
|                       | 51           | MISSISSIPPI STATE (1/26/16) |
|                       | 51           | WESTERN CAROLINA (11/30/15) |
| ASSISTS               | 24           | LIPSCOMB (11/27/15)         |
|                       | 22           | at Texas A&M (02/06/16)     |
| STEALS                | 13           | FRANCIS MARION (12/30/15)   |
|                       | 12           | USF (12/5/15)               |
|                       | 12           | LIPSCOMB (11/27/15)         |
| BLOCKED SHOTS         | 9            | at Georgia (02/02/16)       |
|                       | 9            | DREXEL (12/15/15)           |
| TURNOVERS             | 19           | at Auburn (01/05/16)        |
|                       | 19           | WESTERN CAROLINA (11/30/15) |
| FOULS                 | 27           | MEMPHIS (1/2/16)            |
|                       | 27           | vs DePaul (11/20/15)        |



South Carolina Basketball  
South Carolina High/Low Analysis (as of Feb 15, 2016)  
All games

Opponent - GAME HIGHS

|                       |              |                             |
|-----------------------|--------------|-----------------------------|
| POINTS                | 89           | KENTUCKY (2/13/16)          |
|                       | 84           | vs Hofstra (11/22/15)       |
|                       | 83           | LSU (2/10/16)               |
|                       | 78           | at Texas A&M (02/06/16)     |
|                       | 78           | at Tennessee (01/23/16)     |
| FIELD GOALS MADE      | 31           | KENTUCKY (2/13/16)          |
|                       | 29           | LSU (2/10/16)               |
| FIELD GOAL ATTEMPTS   | 68           | USF (12/5/15)               |
|                       | 68           | LIPSCOMB (11/27/15)         |
| FIELD GOAL PERCENTAGE | .509 (28-55) | vs Hofstra (11/22/15)       |
|                       | .491 (28-57) | MISSOURI (1/16/16)          |
| 3 PT FIELD GOALS MADE | 17           | vs Hofstra (11/22/15)       |
|                       | 13           | at Alabama (1/13/16)        |
|                       | 13           | LIPSCOMB (11/27/15)         |
| 3 PT FG ATTEMPTS      | 35           | LIPSCOMB (11/27/15)         |
|                       | 34           | vs Hofstra (11/22/15)       |
| 3 PT FG PERCENTAGE    | .500 (17-34) | vs Hofstra (11/22/15)       |
|                       | .480 (12-25) | at Texas A&M (02/06/16)     |
| FREE THROWS MADE      | 30           | at Tennessee (01/23/16)     |
|                       | 30           | MEMPHIS (1/2/16)            |
| FREE THROW ATTEMPTS   | 36           | MEMPHIS (1/2/16)            |
|                       | 32           | at Tennessee (01/23/16)     |
| FREE THROW PERCENTAGE | 1.000 (4-4)  | WESTERN CAROLINA (11/30/15) |
|                       | .938 (30-32) | at Tennessee (01/23/16)     |
| REBOUNDS              | 46           | USF (12/5/15)               |
|                       | 44           | at Georgia (02/02/16)       |
| ASSISTS               | 19           | at Texas A&M (02/06/16)     |
|                       | 18           | LIPSCOMB (11/27/15)         |
| STEALS                | 12           | at Tennessee (01/23/16)     |
|                       | 10           | MISSISSIPPI STATE (1/26/16) |
|                       | 10           | at Ole Miss (1/19/16)       |
|                       | 10           | FRANCIS MARION (12/30/15)   |
|                       | 10           | WESTERN CAROLINA (11/30/15) |
| BLOCKED SHOTS         | 12           | MISSISSIPPI STATE (1/26/16) |
|                       | 9            | at Georgia (02/02/16)       |
|                       | 9            | MEMPHIS (1/2/16)            |
| TURNOVERS             | 22           | FRANCIS MARION (12/30/15)   |
|                       | 21           | at Auburn (01/05/16)        |
| FOULS                 | 41           | MEMPHIS (1/2/16)            |
|                       | 35           | NORFOLK STATE (11/14/15)    |



South Carolina Basketball  
South Carolina High/Low Analysis (as of Feb 15, 2016)  
All games

South Carolina - GAME LOWS

|                       |              |                             |
|-----------------------|--------------|-----------------------------|
| POINTS                | 50           | at Alabama (1/13/16)        |
|                       | 56           | at Georgia (02/02/16)       |
|                       | 62           | KENTUCKY (2/13/16)          |
|                       | 65           | at Clemson (12/18/15)       |
|                       | 69           | VANDERBILT (1/9/16)         |
|                       | 69           | at Tennessee (01/23/16)     |
| FIELD GOALS MADE      | 18           | MEMPHIS (1/2/16)            |
|                       | 18           | at Georgia (02/02/16)       |
|                       | 18           | KENTUCKY (2/13/16)          |
| FIELD GOAL ATTEMPTS   | 46           | DREXEL (12/15/15)           |
|                       | 50           | at Auburn (01/05/16)        |
| FIELD GOAL PERCENTAGE | .310 (18-58) | at Georgia (02/02/16)       |
|                       | .316 (18-57) | MEMPHIS (1/2/16)            |
| 3 PT FIELD GOALS MADE | 3            | VANDERBILT (1/9/16)         |
|                       | 3            | at Alabama (1/13/16)        |
|                       | 3            | MISSOURI (1/16/16)          |
| 3 PT FG ATTEMPTS      | 9            | vs Hofstra (11/22/15)       |
|                       | 12           | DREXEL (12/15/15)           |
| 3 PT FG PERCENTAGE    | .143 (3-21)  | MISSOURI (1/16/16)          |
|                       | .167 (3-18)  | at Alabama (1/13/16)        |
| FREE THROWS MADE      | 9            | at Alabama (1/13/16)        |
|                       | 9            | at Texas A&M (02/06/16)     |
| FREE THROW ATTEMPTS   | 14           | at Clemson (12/18/15)       |
|                       | 16           | at Texas A&M (02/06/16)     |
| FREE THROW PERCENTAGE | .529 (9-17)  | at Alabama (1/13/16)        |
|                       | .533 (16-30) | FRANCIS MARION (12/30/15)   |
| REBOUNDS              | 32           | USF (12/5/15)               |
|                       | 32           | at Texas A&M (02/06/16)     |
| ASSISTS               | 7            | KENTUCKY (2/13/16)          |
|                       | 9            | MEMPHIS (1/2/16)            |
|                       | 9            | at Alabama (1/13/16)        |
|                       | 9            | at Georgia (02/02/16)       |
| STEALS                | 3            | at Clemson (12/18/15)       |
|                       | 3            | VANDERBILT (1/9/16)         |
|                       | 3            | at Georgia (02/02/16)       |
|                       | 3            | KENTUCKY (2/13/16)          |
| BLOCKED SHOTS         | 0            | at Auburn (01/05/16)        |
|                       | 1            | vs St. John's (12/22/15)    |
|                       | 1            | at Texas A&M (02/06/16)     |
| TURNOVERS             | 6            | ORAL ROBERTS (11/16/15)     |
|                       | 9            | vs Hofstra (11/22/15)       |
|                       | 9            | LSU (2/10/16)               |
| FOULS                 | 12           | WESTERN CAROLINA (11/30/15) |
|                       | 13           | at Auburn (01/05/16)        |



South Carolina Basketball  
South Carolina High/Low Analysis (as of Feb 15, 2016)  
All games

Opponent - GAME LOWS

|                       |              |                             |
|-----------------------|--------------|-----------------------------|
| POINTS                | 53           | WESTERN CAROLINA (11/30/15) |
|                       | 54           | DREXEL (12/15/15)           |
|                       | 56           | FRANCIS MARION (12/30/15)   |
|                       | 59           | at Clemson (12/18/15)       |
|                       | 61           | vs DePaul (11/20/15)        |
|                       | 61           | vs St. John's (12/22/15)    |
| FIELD GOALS MADE      | 18           | FRANCIS MARION (12/30/15)   |
|                       | 19           | NORFOLK STATE (11/14/15)    |
|                       | 19           | vs DePaul (11/20/15)        |
|                       | 19           | WESTERN CAROLINA (11/30/15) |
|                       | 19           | DREXEL (12/15/15)           |
|                       | 19           | MEMPHIS (1/2/16)            |
|                       | 19           | at Tennessee (01/23/16)     |
| FIELD GOAL ATTEMPTS   | 46           | at Tennessee (01/23/16)     |
|                       | 49           | vs St. John's (12/22/15)    |
| FIELD GOAL PERCENTAGE | .284 (19-67) | WESTERN CAROLINA (11/30/15) |
|                       | .300 (18-60) | FRANCIS MARION (12/30/15)   |
| 3 PT FIELD GOALS MADE | 2            | USF (12/5/15)               |
|                       | 3            | vs DePaul (11/20/15)        |
| 3 PT FG ATTEMPTS      | 14           | ORAL ROBERTS (11/16/15)     |
|                       | 14           | vs DePaul (11/20/15)        |
| 3 PT FG PERCENTAGE    | .133 (2-15)  | USF (12/5/15)               |
|                       | .208 (5-24)  | VANDERBILT (1/9/16)         |
| FREE THROWS MADE      | 4            | WESTERN CAROLINA (11/30/15) |
|                       | 5            | at Clemson (12/18/15)       |
| FREE THROW ATTEMPTS   | 4            | WESTERN CAROLINA (11/30/15) |
|                       | 9            | at Clemson (12/18/15)       |
| FREE THROW PERCENTAGE | .444 (12-27) | vs St. John's (12/22/15)    |
|                       | .474 (9-19)  | DREXEL (12/15/15)           |
| REBOUNDS              | 22           | DREXEL (12/15/15)           |
|                       | 23           | vs Hofstra (11/22/15)       |
| ASSISTS               | 7            | ORAL ROBERTS (11/16/15)     |
|                       | 7            | FRANCIS MARION (12/30/15)   |
| STEALS                | 2            | vs Hofstra (11/22/15)       |
|                       | 2            | at Clemson (12/18/15)       |
| BLOCKED SHOTS         | 0            | vs Tulsa (11/23/15)         |
|                       | 1            | at Auburn (01/05/16)        |
| TURNOVERS             | 10           | at Clemson (12/18/15)       |
|                       | 10           | at Ole Miss (1/19/16)       |
| FOULS                 | 17           | WESTERN CAROLINA (11/30/15) |
|                       | 19           | vs St. John's (12/22/15)    |
|                       | 19           | at Auburn (01/05/16)        |
|                       | 19           | at Georgia (02/02/16)       |



South Carolina Basketball  
South Carolina Player High/Low Analysis (as of Feb 15, 2016)  
All games

South Carolina - I N D I V I D U A L G A M E H I G H S

|                          |       |         |                                                     |
|--------------------------|-------|---------|-----------------------------------------------------|
| Points                   | 34    |         | CARRERA, Michael vs Mississippi State (1/26/16)     |
|                          | 27    |         | CHATKEVICIUS, L. vs Oral Roberts (11/16/15)         |
|                          | 25    |         | CARRERA, Michael vs Kentucky (2/13/16)              |
|                          | 25    |         | THORNWELL, Sindarius at Texas A&M (02/06/16)        |
|                          | 24    |         | THORNWELL, Sindarius vs LSU (2/10/16)               |
| Field Goals Made         | 10    |         | CARRERA, Michael vs Mississippi State (1/26/16)     |
|                          | 9     |         | THORNWELL, Sindarius at Texas A&M (02/06/16)        |
|                          | 9     |         | KACINAS, Mindaugas vs Hofstra (11/22/15)            |
|                          | 9     |         | CHATKEVICIUS, L. vs Oral Roberts (11/16/15)         |
| Field Goal Att.          | 20    |         | THORNWELL, Sindarius at Texas A&M (02/06/16)        |
|                          | 16    |         | CARRERA, Michael vs Mississippi State (1/26/16)     |
|                          | 16    |         | NOTICE, Duane vs Lipscomb (11/27/15)                |
| FG Pct (min 5 made)      | 1.000 | (7-7)   | CHATKEVICIUS, L. vs Lipscomb (11/27/15)             |
|                          | 1.000 | (6-6)   | CARRERA, Michael at Texas A&M (02/06/16)            |
| 3-Point FG Made          | 5     |         | CARRERA, Michael at Texas A&M (02/06/16)            |
|                          | 5     |         | THORNWELL, Sindarius at Auburn (01/05/16)           |
| 3-Point FG Att.          | 8     |         | NOTICE, Duane vs LSU (2/10/16)                      |
|                          | 8     |         | THORNWELL, Sindarius at Texas A&M (02/06/16)        |
|                          | 8     |         | THORNWELL, Sindarius at Georgia (02/02/16)          |
|                          | 8     |         | NOTICE, Duane vs Mississippi State (1/26/16)        |
|                          | 8     |         | NOTICE, Duane at Ole Miss (1/19/16)                 |
|                          | 8     |         | THORNWELL, Sindarius at Auburn (01/05/16)           |
| 3-Pt FG Pct (min 2 made) | 1.000 | (5-5)   | CARRERA, Michael at Texas A&M (02/06/16)            |
|                          | 1.000 | (2-2)   | NOTICE, Duane vs St. John's (12/22/15)              |
|                          | 1.000 | (2-2)   | BLANTON, TeMarcus vs Drexel (12/15/15)              |
|                          | 1.000 | (2-2)   | KACINAS, Mindaugas vs Western Carolina (11/30/15)   |
|                          | 1.000 | (2-2)   | DOZIER, PJ vs Hofstra (11/22/15)                    |
|                          | 1.000 | (2-2)   | CARRERA, Michael vs Hofstra (11/22/15)              |
|                          | 1.000 | (2-2)   | NOTICE, Duane vs DePaul (11/20/15)                  |
| Free Throws Made         | 12    |         | CARRERA, Michael vs Alabama (1/30/16)               |
|                          | 12    |         | CARRERA, Michael vs Mississippi State (1/26/16)     |
|                          | 12    |         | NOTICE, Duane vs Memphis (1/2/16)                   |
| Free Throw Att.          | 16    |         | DOZIER, PJ vs Drexel (12/15/15)                     |
|                          | 15    |         | CARRERA, Michael vs Kentucky (2/13/16)              |
|                          | 15    |         | CARRERA, Michael vs Mississippi State (1/26/16)     |
|                          | 15    |         | KACINAS, Mindaugas vs DePaul (11/20/15)             |
| FT Pct (min 3 made)      | 1.000 | (12-12) | NOTICE, Duane vs Memphis (1/2/16)                   |
|                          | 1.000 | (8-8)   | STROMAN, Marcus at Auburn (01/05/16)                |
|                          | 1.000 | (7-7)   | CHATKEVICIUS, L. at Ole Miss (1/19/16)              |
|                          | 1.000 | (6-6)   | THORNWELL, Sindarius at Georgia (02/02/16)          |
|                          | 1.000 | (6-6)   | THORNWELL, Sindarius vs Mississippi State (1/26/16) |
|                          | 1.000 | (6-6)   | THORNWELL, Sindarius vs Tulsa (11/23/15)            |
|                          | 1.000 | (5-5)   | CARRERA, Michael vs Western Carolina (11/30/15)     |
|                          | 1.000 | (4-4)   | THORNWELL, Sindarius vs Alabama (1/30/16)           |
|                          | 1.000 | (4-4)   | CARRERA, Michael at Tennessee (01/23/16)            |
|                          | 1.000 | (4-4)   | KACINAS, Mindaugas vs Memphis (1/2/16)              |
|                          | 1.000 | (4-4)   | CHATKEVICIUS, L. vs Tulsa (11/23/15)                |
|                          | 1.000 | (4-4)   | KACINAS, Mindaugas vs Oral Roberts (11/16/15)       |
|                          | 1.000 | (3-3)   | DOBY, Raymond vs LSU (2/10/16)                      |
|                          | 1.000 | (3-3)   | NOTICE, Duane at Alabama (1/13/16)                  |
|                          | 1.000 | (3-3)   | SILVA, Chris vs Francis Marion (12/30/15)           |
|                          | 1.000 | (3-3)   | THORNWELL, Sindarius at Clemson (12/18/15)          |
|                          | 1.000 | (3-3)   | CARRERA, Michael vs Lipscomb (11/27/15)             |

|               |       |       |                                                   |
|---------------|-------|-------|---------------------------------------------------|
|               | 1.000 | (3-3) | CHATKEVICIUS, L. vs Lipscomb (11/27/15)           |
|               | 1.000 | (3-3) | NOTICE, Duane vs Norfolk State (11/14/15)         |
|               | 1.000 | (3-3) | CHATKEVICIUS, L. vs Norfolk State (11/14/15)      |
| Rebounds      | 15    |       | CARRERA, Michael vs Mississippi State (1/26/16)   |
|               | 13    |       | KACINAS, Mindaugas vs Oral Roberts (11/16/15)     |
| Assists       | 9     |       | THORNWELL, Sindarius at Texas A&M (02/06/16)      |
|               | 7     |       | THORNWELL, Sindarius at Auburn (01/05/16)         |
|               | 7     |       | THORNWELL, Sindarius vs Oral Roberts (11/16/15)   |
| Steals        | 5     |       | DOZIER, PJ vs Francis Marion (12/30/15)           |
|               | 5     |       | THORNWELL, Sindarius vs Tulsa (11/23/15)          |
| Blocked Shots | 3     |       | CARRERA, Michael vs Kentucky (2/13/16)            |
|               | 3     |       | CARRERA, Michael at Georgia (02/02/16)            |
|               | 3     |       | SILVA, Chris vs Alabama (1/30/16)                 |
|               | 3     |       | CARRERA, Michael vs Mississippi State (1/26/16)   |
|               | 3     |       | SILVA, Chris vs Francis Marion (12/30/15)         |
|               | 3     |       | CHATKEVICIUS, L. vs Drexel (12/15/15)             |
|               | 3     |       | SILVA, Chris vs USF (12/5/15)                     |
|               | 3     |       | CHATKEVICIUS, L. vs Hofstra (11/22/15)            |
| Turnovers     | 6     |       | THORNWELL, Sindarius vs Kentucky (2/13/16)        |
|               | 6     |       | DOZIER, PJ at Auburn (01/05/16)                   |
| Fouls         | 5     |       | KACINAS, Mindaugas vs LSU (2/10/16)               |
|               | 5     |       | SILVA, Chris vs LSU (2/10/16)                     |
|               | 5     |       | CARRERA, Michael at Georgia (02/02/16)            |
|               | 5     |       | SILVA, Chris at Georgia (02/02/16)                |
|               | 5     |       | DOZIER, PJ at Alabama (1/13/16)                   |
|               | 5     |       | CARRERA, Michael vs Vanderbilt (1/9/16)           |
|               | 5     |       | SILVA, Chris vs Francis Marion (12/30/15)         |
| Minutes       | 41    |       | THORNWELL, Sindarius at Ole Miss (1/19/16)        |
|               | 39    |       | THORNWELL, Sindarius at Texas A&M (02/06/16)      |
|               | 37    |       | THORNWELL, Sindarius at Georgia (02/02/16)        |
|               | 37    |       | CARRERA, Michael at Georgia (02/02/16)            |
|               | 37    |       | THORNWELL, Sindarius vs Alabama (1/30/16)         |
|               | 37    |       | CARRERA, Michael vs Mississippi State (1/26/16)   |
|               | 37    |       | KACINAS, Mindaugas vs Mississippi State (1/26/16) |
|               | 37    |       | KACINAS, Mindaugas at Clemson (12/18/15)          |



South Carolina Basketball  
 South Carolina Opponent High/Low Analysis (as of Feb 15, 2016)  
 All games

OPPONENT INDIVIDUAL GAME HIGHS

|                          |       |         |                                                |
|--------------------------|-------|---------|------------------------------------------------|
| Points                   | 36    |         | Punter, Kevin at Tennessee (01/23/16)          |
|                          | 31    |         | Obi Emegano vs Oral Roberts (11/16/15)         |
|                          | 28    |         | GREEN, Juan'ya vs Hofstra (11/22/15)           |
|                          | 27    |         | Tyler Ulis vs Kentucky (2/13/16)               |
|                          | 27    |         | Norris, Riley at Alabama (1/13/16)             |
| Field Goals Made         | 10    |         | CLARK, Wes vs Missouri (1/16/16)               |
|                          | 10    |         | Harris, Tyler at Auburn (01/05/16)             |
| Field Goal Att.          | 21    |         | Jamal Murray vs Kentucky (2/13/16)             |
|                          | 21    |         | Obi Emegano vs Oral Roberts (11/16/15)         |
| FG Pct (min 5 made)      | 1.000 | (6-6)   | ROSBURG, Ryan vs Missouri (1/16/16)            |
|                          | .833  | (5-6)   | JONES, Damian vs Vanderbilt (1/9/16)           |
|                          | .833  | (5-6)   | JONES, Christian vs St. John's (12/22/15)      |
| 3-Point FG Made          | 8     |         | Norris, Riley at Alabama (1/13/16)             |
|                          | 6     |         | Punter, Kevin at Tennessee (01/23/16)          |
|                          | 6     |         | GREEN, Juan'ya vs Hofstra (11/22/15)           |
| 3-Point FG Att.          | 13    |         | GREEN, Juan'ya vs Hofstra (11/22/15)           |
|                          | 12    |         | Canty, Kareem at Auburn (01/05/16)             |
| 3-Pt FG Pct (min 2 made) | 1.000 | (3-3)   | I.J. Ready vs Mississippi State (1/26/16)      |
|                          | 1.000 | (2-2)   | PATTERSON, Jalyn vs LSU (2/10/16)              |
|                          | 1.000 | (2-2)   | Alex Caruso at Texas A&M (02/06/16)            |
|                          | 1.000 | (2-2)   | MARTIN, Jeremiah vs Memphis (1/2/16)           |
| Free Throws Made         | 14    |         | Punter, Kevin at Tennessee (01/23/16)          |
|                          | 12    |         | TARRANT JR., Ricky vs Memphis (1/2/16)         |
|                          | 12    |         | HARRISON, Shaquille vs Tulsa (11/23/15)        |
| Free Throw Att.          | 16    |         | HARRISON, Shaquille vs Tulsa (11/23/15)        |
|                          | 15    |         | Punter, Kevin at Tennessee (01/23/16)          |
| FT Pct (min 3 made)      | 1.000 | (12-12) | TARRANT JR., Ricky vs Memphis (1/2/16)         |
|                          | 1.000 | (10-10) | Obi Emegano vs Oral Roberts (11/16/15)         |
|                          | 1.000 | (8-8)   | Hubbs III, Robert at Tennessee (01/23/16)      |
|                          | 1.000 | (7-7)   | GOODWIN, Shaq vs Memphis (1/2/16)              |
|                          | 1.000 | (7-7)   | GARRETT, Billy vs DePaul (11/20/15)            |
|                          | 1.000 | (5-5)   | I.J. Ready vs Mississippi State (1/26/16)      |
|                          | 1.000 | (5-5)   | Coleman, Justin at Alabama (1/13/16)           |
|                          | 1.000 | (5-5)   | SHORT, Jeff vs Norfolk State (11/14/15)        |
|                          | 1.000 | (4-4)   | VICTOR II, Craig vs LSU (2/10/16)              |
|                          | 1.000 | (4-4)   | Hale, Shannon vs Alabama (1/30/16)             |
|                          | 1.000 | (4-4)   | Moody, Stefan at Ole Miss (1/19/16)            |
|                          | 1.000 | (4-4)   | MORILLO, Nehemias vs USF (12/5/15)             |
|                          | 1.000 | (4-4)   | Mike Brown vs Western Carolina (11/30/15)      |
|                          | 1.000 | (3-3)   | Q. Weatherspoon vs Mississippi State (1/26/16) |
|                          | 1.000 | (3-3)   | WOODSON, Avery vs Memphis (1/2/16)             |
| Rebounds                 | 13    |         | Marcus Lee vs Kentucky (2/13/16)               |
|                          | 13    |         | COUSINS, Jaleel vs USF (12/5/15)               |
| Assists                  | 12    |         | Tyler Ulis vs Kentucky (2/13/16)               |
|                          | 8     |         | Alex Caruso at Texas A&M (02/06/16)            |
|                          | 8     |         | CLARK, Wes vs Missouri (1/16/16)               |
|                          | 8     |         | MORAN, NATHAN vs Lipscomb (11/27/15)           |
| Steals                   | 5     |         | Moore, Armani at Tennessee (01/23/16)          |
|                          | 4     |         | FRAZIER, J.J. at Georgia (02/02/16)            |
|                          | 4     |         | Punter, Kevin at Tennessee (01/23/16)          |
|                          | 4     |         | Brooks, Rasheed at Ole Miss (1/19/16)          |
|                          | 4     |         | Mike Brown vs Western Carolina (11/30/15)      |
| Blocked Shots            | 5     |         | NNOKO, Landry at Clemson (12/18/15)            |

|           |   |                                                 |
|-----------|---|-------------------------------------------------|
|           | 4 | MATEN, Yante at Georgia (02/02/16)              |
|           | 4 | Craig Sword vs Mississippi State (1/26/16)      |
|           | 4 | KORNET, Luke vs Vanderbilt (1/9/16)             |
|           | 4 | Albert Owens vs Oral Roberts (11/16/15)         |
| Turnovers | 7 | PETERS, Roddy vs USF (12/5/15)                  |
|           | 6 | Bowers, Cinmeon at Auburn (01/05/16)            |
|           | 6 | Harris, Tyler at Auburn (01/05/16)              |
|           | 6 | Torrion Brummitt vs Western Carolina (11/30/15) |
| Fouls     | 5 | VICTOR II, Craig vs LSU (2/10/16)               |
|           | 5 | QUARTERMAN, Tim vs LSU (2/10/16)                |
|           | 5 | Jalen Jones at Texas A&M (02/06/16)             |
|           | 5 | Hall, Donta vs Alabama (1/30/16)                |
|           | 5 | Obasohan, Retin vs Alabama (1/30/16)            |
|           | 5 | Taylor, Jimmie vs Alabama (1/30/16)             |
|           | 5 | Kessens, Michael vs Alabama (1/30/16)           |
|           | 5 | Craig Sword vs Mississippi State (1/26/16)      |
|           | 5 | Malik Newman vs Mississippi State (1/26/16)     |
|           | 5 | Reese, Derek at Tennessee (01/23/16)            |
|           | 5 | Perez,Anthony at Ole Miss (1/19/16)             |
|           | 5 | Gielo,Tomasz at Ole Miss (1/19/16)              |
|           | 5 | ROSBURG, Ryan vs Missouri (1/16/16)             |
|           | 5 | Hall, Donta at Alabama (1/13/16)                |
|           | 5 | JONES, Damian vs Vanderbilt (1/9/16)            |
|           | 5 | CRESSLER, Nolan vs Vanderbilt (1/9/16)          |
|           | 5 | BALDWIN IV, Wade vs Vanderbilt (1/9/16)         |
|           | 5 | Brown, Bryce at Auburn (01/05/16)               |
|           | 5 | CRAWFORD, Markel vs Memphis (1/2/16)            |
|           | 5 | LAWSON, Detric vs Memphis (1/2/16)              |
|           | 5 | GOODWIN, Shaq vs Memphis (1/2/16)               |
|           | 5 | LAWSON, K.J. vs Memphis (1/2/16)                |
|           | 5 | BURRELL, Trahson vs Memphis (1/2/16)            |
|           | 5 | JEROME, David vs Francis Marion (12/30/15)      |
|           | 5 | DAVIS JR., Mike vs Francis Marion (12/30/15)    |
|           | 5 | Myles, Tyshawn vs Drexel (12/15/15)             |
|           | 5 | Allen, Terrell vs Drexel (12/15/15)             |
|           | 5 | Williams, Austin vs Drexel (12/15/15)           |
|           | 5 | BRAMMEIER,GEORGE vs Lipscomb (11/27/15)         |
|           | 5 | CURTIS, Marquel vs Tulsa (11/23/15)             |
|           | 5 | SWANNEGAN, Brandon vs Tulsa (11/23/15)          |
|           | 5 | NICHOLS, Malik vs Hofstra (11/22/15)            |
|           | 5 | Aaron Anderson vs Oral Roberts (11/16/15)       |
|           | 5 | Brandon Conley vs Oral Roberts (11/16/15)       |
|           | 5 | SHORT,Jeff vs Norfolk State (11/14/15)          |
|           | 5 | WADE,Jonathan vs Norfolk State (11/14/15)       |
|           | 5 | TAYLOR,D'Shon vs Norfolk State (11/14/15)       |