

## **TOURNAMENT OPPONENTS**

G

Α

E. C 0

C

Κ



Clemson (2-1, 2-1 Home) Friday, Sept. 2, 7:00 PM Carolina Volleyball Center

ALL-TIME SERIES South Carolina leads, 37-24 (Since '77) LAST MEETING South Carolina won, 3-1 (9/4/15) SERIES NOTE This will be the first home match for Carolina in the series since 2012



Furman (1-2, 0-1 Away) Saturday, Sept. 3, 1:00 PM Carolina Volleyball Center

ALL-TIME SERIES South Carolina leads, 4-3 (Since '89) LAST MEETING Furman won, 3-1 (9/5/15) SERIES NOTE After winning the first four matches in the series, Carolina has lost three straight

# TABLE OF CONTENTS

- ✓ Quick facts, team notes (pgs. 2-4)
- ✓ The Last Time... (pg. 5)
- ✓ Match-by-match starters, leaders (pg. 6)
- ✓ Previous Match/Last Meeting (pg. 7)



Winthrop (1-2, 0-1 Away) Saturday, Sept. 3, 7:00 PM Carolina Volleyball Center

ALL-TIME SERIES South Carolina leads, 21-15 (Since '75) LAST MEETING South Carolina won, 3-2 (9/5/15) SERIES NOTE South Carolina has not lost at home in the series since 1982

- - ✓ Season Stats, Match Highs (pgs. 8-10) ✓ Record Book (pgs. 11-15)

  - ✓ Swanson/Player bios (pgs. 16-22)
  - ✓ Spot chart (pg. 23)





# **2016 ROSTER**

#	NAME	HT	POSITION	YR	EXP	HOMETOWN (LAST SCHOOL)
2	Joely Cabrera	5-6	DS/Libero	Sr.	1L	Seca, Puerto Rico (Daytona State)
3	Dessaa Legros	5-10	MB/OH	Sr.	3L	Kennesaw, Ga. (Allatoona)
4	Claire Edwards	6-2	MB/RS	Fr.	HS	Columbia, S.C. (River Bluff)
5	Aubrey Ezell	5-8	Setter	So.	1L	Granbury, Texas (Granbury)
6	Courtney Koehler	5-11	Setter	Fr.	HS	Asheville, N.C. (A.C. Reynolds)
7	Jacqy Angermiller	6-2	MB/RS	Sr.	3L	Dallas, Texas (LD Bell)
8	Mikayla Shields	6-0	RS/OH	Fr.	HS	Orlando, Fla. (Lake Nona)
9	Megan Kirkland	5-7	DS/Libero	Sr.	3L	Lugoff, S.C. (Lugoff-Elgin)
10	Emma Lock	5-9	DS/Libero	So.	1L	Lee's Summit, Mo. (Lee's Summit)
11	Koko Atoa-Williams	5-10	OH	Fr.	3L	Reno, Nev. (Bishop Manogue)
12	Courtney Furlong	6-3	OH	So.	1L	Oviedo, Fla. (Oviedo)
15	Jesse Turner	6-2	MB/RS	So.	1L	Austin, Texas (Westlake)
16	Savannah Murray	5-9	DS/Libero	Fr.	HS	St. Augustine, Fla. (Bartram Trail)
20	Alicia Starr	6-1	RS/OH	Fr.	HS	Blue Springs, Mo. (Blue Springs)
22	Abreia Epps	6-0	OH	Jr.	TR	Columbia, S.C. (UNC-Charlotte)
23	Callie Brown	6-1	MB/RS	So.	1L	Summerfield, N.C. (Rockingham County)
25	Courtney McKeag	6-0	MB/OH	R-So.	RS	San Juan Capistrano, Calif. (San Juan Hills)

## 2016 SCHEDULE (3-0, 0-0 SEC)

R

DATE	OPPONENT	RESULT/TIME
Aug. 26	College of Charlesto	n % W, 3-0
Aug. 27	Tennessee-Martin %	W, 3-0
	Binghamton %	W, 3-0
SEPT. 2	CLEMSON #	7 <b>P.M.</b>
SEPT. 3	FURMAN #	1 P.M.
	WINTHROP #	7 <b>P.M.</b>
Sept. 9	Wake Forest &	10 a.m.
	Buffalo &	5 p.m.
Sept. 10	Georgia Southern &	: 6 p.m.
SEPT. 16	DAVIDSON \$	8 P.M.
SEPT. 17	WILLIAM & MAR	XY\$ 1 P.M.
	GARDNER-WEBH	<b>3</b> \$ 7 <b>P.M.</b>
Sept. 21	Missouri *	9 p.m.
SEPT. 28	<b>TENNESSEE</b> *	9 P.M.
OCT. 2	KENTUCKY *	1:30 P.M.
<b>OCT.</b> 7	GEORGIA *	7 <b>P.M.</b>
OCT. 9	FLORIDA *	12 P.M.
Oct. 14	Tennessee *	7:30 p.m.
Oct. 16	LSU *	2 p.m.
Oct. 21	Kentucky *	7 p.m.
OCT. 28	LSU *	7 <b>P.M.</b>
OCT. 30	TEXAS A&M *	4 P.M.
Nov. 4	Mississippi State *	4 p.m.
Nov. 6	Georgia *	1:30 p.m.
Nov. 11	Florida *	7 p.m.
NOV. 13	MISSOURI *	4 P.M.
NOV. 18	ALABAMA *	7 <b>P.M.</b>
Nov. 20	Auburn *	2 p.m.
NOV. 23	ARKANSAS *	7 <b>P.M.</b>
Nov. 25	Ole Miss *	7 p.m.
		-

All times Eastern (dates and times subject to change) Home matches in BOLD

% - College of Charleston Invitational || & - Georgia Southern Tournament || # - Carolina Classic || \$ - Gamecock Invitational || \* SEC

# **GAMECOCK STAFF**

Head Coach	Scott Swanson
Alma Mater	Arizona State, 1995
Overall Record (Years)	128-141 (10th)
Record at Carolina (Years).	77-81 (6th)
Assistant Coach	
Recruiting Coordinator	Dottie Hampton
Alma Mater	IPFW
Year at SC	3rd
Assistant Coach	Shonda Cole
Alma Mater	South Carolina
Year at SC	3rd
Volunteer Assistant	Jon Lowenhagen
Director of Operations	Amanda Brungs
Graduate Assistant	Alyssa Taylor

## **QUICK FACTS**

Location	Columbia, S.C.
Founded	
Enrollment	
Colors Garne	t (PMS 202C) & Black
Nickname	Gamecocks
Affiliation	NCAA Division I
ConferenceSoutheast	stern (Eastern Division)
President	Dr. Harris Pastides
Athletic Director	
Home CourtCa	rolina Volleyball Center
2015 Record	
2015 Conference Record	6-12
2015 Conference Finish	11th
Starters Returning/Lost +Liber	ro4+ Libero/2
Letterwinners Returning/Lost	
Newcomers	6

# MEDIA INFORMATION

Director of Media Relations.	Steve Fink
Asst. Director/Volleyball Con	ntactJoe Kepler
Office Phone	
Email	keplerj@mailbox.sc.edu
Personal Phone	
Office Fax	
Department Website	GamecocksOnline.com
Dept. Facebook	/GamecocksOnline
Dept. Twitter	@GamecocksOnline
Mailing Address	1304 Heyward St.
	<b>Rice Athletics Center</b>
	Columbia, S.C. 29208

# **PRONUNCIATION GUIDE**

KoKo ATOA-Williams	Uh-TOE-uh
JOELY Cabrera	JOE-elly
ABREIA Epps	Ah-bree-Ah
Aubrey EZELL	E-Zell
Courtney KOEHLER	Kay-ler
DESSAA LEGROS D	ess-ah Luh-Grow

## ABBREVIATIONS

When needing to abbreviate South Carolina for your scoreboard or broadcast boxes, the preferred shortenings are S. Carolina or SC. Please refrain from using USC or SCAR when referring to the University of South Carolina. Proper logos and wordmarks can be emailed for use by any media outlet upon request. Thank you.

# SOCIAL MEDIA



# 

# ON THE AIR

NETWORK	
TV	SEC Network +
Play-by-Play	Derek Scott
Color Analyst	RJ Abella

l Esra

# NOTEWORTHY

# SCOUTING CLEMSON

Clemson went 2-1 in its opening weekend as the host of the Orange Bash tournament, losing the opener to William & Mary before dropping High Point and Wofford on Saturday. The Tigers were led by Leah Perri, who finished with 60 kills on the weekend. Perri, a senior outside hitter, made the preseason All-ACC team after averaging 3.68 kills per set in 2015. Two of the team's main question marks entering the season - its starting setter and libero - found answers in the form of Keely Hayes and Kennedy Wilson-Talmadge, respectively. Hayes averaged 10.64 assists per set and had 10 blocks in the first weekend, and Wilson-Talmadge finished with four aces and 55 digs (4.23 per set). Also on the defensive side of the court, Dejhana Cotton averaged 1.36 blocks per set last weekend, as the middle showed great upside after missing her true freshman season due to injury.

# SCOUTING FURMAN

Furman poses a significant challenge to South Carolina, as the Paladins welcome back four starters and their libero from a 2015 team that made the NCAA tournament. The team opened its 2016 season with a road tournament at Auburn, and finished the weekend 1-2. After losing the opener 3-1 to Pacific, Furman rallied to upset the host Tigers in four sets. Closing out the weekend, they were swept by ACC foe Georgia Tech. A big reason for the team's win over Auburn, and for the team's success in general, is senior Annie Bierman. She had 15 kills against the Tigers, and finished the weekend with 35 total. She earned the Southern Conference's Player of the Year honors in 2015 after pacing the conference in kills (467) and also recording 402 digs. The Paladins were named the conference's preseason favorite to repeat as champions after closing last year with a 21-9 overall record.

# SCOUTING WINTHROP

The Eagles went 1-2 in the opening weekend of 2016, losing the UNC-Wilmington and Jacksonville before ending the tournament with a sweep of Davidson. Outside hitter Lourdes Rosario led the team with 46 kills over the weekend, including a high of 17 against Jacksonville. The team is relying on a young lineup, as the sophomore Rosario is joined by freshman setter Siani Yamaguchi, freshmen pins Sammie-Jo Al-Hong and Sydney Gunter, and redshirt middle Kelsey Schroll in the starting lineup. Winthrop finished 2015 with a 14-18 overall record.

## COLLEGE OF CHARLESTON INVITATIONAL NOTABLES

- The Gamecocks finished with 15 blocks in the win over College of Charleston, the most total blocks in a three-set match since November of 2005 (vs. Winthrop), and the fourth-most in a three-setter in program history. Of those 15 blocks, nine were solo, which ties the program record for a three-set match (set against Mercer in 2005).
- Jacqy Angermiller's three solo blocks vs. the Cougars are a new career best for the senior. Her previous high was two, against Winthrop last season.
- The South Carolina offense hit .372 over the three games vs. Tennessee-Martin and five players with five or more kills. That team hitting percentage is the highest since Nov. 20, 2015 against Mississippi State.
- Aubrey Ezell finished the Binghamton match with 22 assists and 10 digs. It was her first doubledouble of the season, but the 19th of her career. She passed Shani Abshier (1994-97) and moved into 17th place in program history for the category.
- Mikayla Shields' .522 hitting percentage against Binghamton marks the first time since Oct. 4, 2015 that a Gamecock hit over .500 in a match with at least 10 kills.

# QUOTABLE: HEAD COACH SCOTT SWANSON

On the team's weekend in Charleston

"It was a good experience for everybody - we got a lot of freshmen time, we got sophomore some more experience, and we got to rest some seniors and juniors. I was very pleased with the results, and I'm glad that we did get challenged by some tough defensive teams that kept the ball alive and challenged us."

# SHIELDS NAMED SEC FRESHMAN OF THE WEEK

The first Southeastern Conference weekly awards were released for volleyball Monday afternoon, and outside hitter Mikayla Shields was recognized as the Freshman of the Week after earning MVP honors at the College of Charleston Invitational. She hit .403 for the weekend and finished with 33 kills and nine blocks. She finished the weekend ranked eighth in the SEC in kills per set (3.67), eighth in hitting percentage (.403) and 12th in blocks per set (1.0), making her the only freshman to be ranked in each of those three categories.

# NOTEWORTHY

## LOOK WHO'S BACK

- The Gamecocks return 54.4 percent (797) of their kills from last season. Senior outside hitter Dessaa Legros returns after leading the team with 349 kills in 31 matches (3.14 per set). Fellow seniors Koko Atoa-Williams and Jacqy Angermiller ranked fourth and fifth on the team in kills in 2015, respectively.
- Thanks to the return of SEC All-Freshman setter Aubrey Ezell, the Gamecocks return 1341 of the team's total 1362 assists in 2015. Ezell finished her freshman season with 1167 assists, the second-most in the rally-scoring era (since 2001).
- With the team's top six players in digs returning, the defense will be an area of strength for the team in 2016 - 89 percent of the total digs in 2015 were from players returning for this season. Seniors Megan Kirkland and Joely Cabrera, and sophomore Emma Lock all saw major minutes at libero and will vye for the starting role early on this season.
- The loss of Darian Dozier in the middle will be felt, but the Gamecocks have plenty of athleticism to fill the void. Jacqy Angermiller averaged just under one block per set last season as a middle, and pins like Abreia Epps and Dessaa Legros have shown the leaping ability needed to make a difference on the outside.

## **'FRESH' FACES**

The South Carolina volleyball program welcomed in six new players for the 2016 season. The five freshmen hail from four different states and are all expected to contribute in all areas in the first season on campus and add valuable depth:

- Claire Edwards is a middle blocker from right down the road from campus at River Bluff High School. She was coached there by former Gamecocks great Cindy Robarge-Esposito. Edwards was admitted to Carolina in time for the Spring semester, giving her a chance to work with the coaching staff during the exhibition season.
- Courtney Koehler is a talented setter who will join with Aubrey Ezell to give the offense a unique look. She won the AAU National Championship with her club volleyball team over the summer, after finishing her high school career with over 1500 assists.
- Savannah Murray signed with the team in February and will compete for a spot as a defensive specialist/libero. She was a PrepVolleyball Academic All-American and helped her high school team win three district titles and three conference titles.
- Mikayla Shields could make the largest impact of this class in 2016. The outside hitter swings from the left side and comes to Carolina as the 36th-ranked player in the 2015 Max Prep's Senior Aces Top 100.
- Alicia Starr will reunite with former club teammate Emma Lock here at South Carolina. She ranks second in Missouri high school history for career attacks, and she averaged 6.5 kills per set as a senior. Starr will compete for time as an outside/right side hitter.
- Joining the five freshmen will be Abreia Epps, an outside hitter who transferred from Charlotte. Epps finished 2015 with 280 kills, 45 total blocks and 40 digs as a front row player. Those numbers earned her All-Conference USA Second Team honors, and now the Columbia native will return home to help take the Gamecocks to the next level.

# ATHLETIC LINEAGE

The 2016 Gamecocks have an athleticism that head coach Scott Swanson and his staff are excited about. It's no surprise, once you look at the team's family history. Many of the players have siblings, parents, and other family members who have competed at the Division I level in athletics, and somehave even gone on to have professional athletic careers:

#### COURTNEY FURLONG

- Mother swam at St. John's University
- Three cousins played in Division I for softball, diving and volleyball)
- Uncle is Frank Viola, a major league baseball pitcher for Minnesota, Boston, and the New York Mets

#### COURTNEY KOEHLER

- Her brother played football at Presbyterian College
- Older sister Kerstin played volleyball at College of Charleston

#### DESSAA LEGROS

- Her twin sister Annayka currently plays volleyball at Coastal Carolina **EMMA LOCK**
- Her uncle, Andy Lock, played football at Missouri. Currently, her cousin Drew is the Tigers' quarterback

#### MIKAYLA SHIELDS

- Her parents were track and field stars at the University of Pittsburgh.
- Her mother, Najuma, still holds the school record in the high jump, pentathlon and heptathlon. She competed professionally for Guyana and competed at the 1992 Olympics and at the 1995 IAAF World Championships
- Her father, Brett, ran on the program's fastest Sprint Medley Relay team

#### ALICIA STARR

- Her father, Brett, played football, basketball and track at Oregon State
- Her mother, Julie, was a gymnast for the University of Vermont
- Sister Brianna is currently a senior on the University of Missouri-Kansas City volleyball team

## JESSE TURNER

- Her mother, Lesli, played volleyball at Pepperdine
- Her father, Rob, played football at Eastern Michigan
- Her uncle, Roman Fortin, played in the NFL for three different teams

# COLE NAMED TO GAMECOCKS HOF

Current South Carolina assistant head coach Shonda Cole was revealed as a member of the nine-member South Carolina Athletics Hall of Fame class of 2016. She becomes just the third woman from the program to make the Hall of Fame, joining Ashley Edlund-Heidtke (1995-98, inducted in 2010) and Heather Larkin (1994-97, inducted in 2012).

Cole became the first Gamecock volleyball player to earn All-America honors, and was also a three-time All-SEC honoree. Cole still holds the program's career record for points per set, kills per set, and attacks. After an equally successful professional career, which included a stint with the national team, Cole has returned to her alma mater and begins her second season as an assistant.

## ALL-TIME RECORDS

- South Carolina holds a 767-600 (.561) record as a program, dating back to its first season in 1973.
- In matches played at the Carolina Volleyball Center, South Carolina is 174-95 (.648) all time.
- With 77 career wins, head coach Scott Swanson ranks third in program history for wins. Versus Arkansas on Oct. 25, 2015, he broke a tie with Kathy Graham (1976-77) for third all-time. Kim Hudson (1993-2004) is the program's wins leader, with 226.

C

SEPTEMBER 2-3 (CAROLINA CLASSIC)

0

SOUTHEASTERN CONFERENCE STANDINGS (9/1)										
TEAM	CONFE	RENCE	OVEI	RALL	HOME	AWAY	NEUTRAL	LAST 10	STREAK	RPI
Georgia	0-0	.000	3-0	1.000	2-0	0-0	1-0	0-0	W3	-
Missouri	0-0	.000	3-0	1.000	0-0	1-0	2-0	0-0	W3	-
Ole Miss	0-0	.000	3-0	1.000	0-0	1-0	2-0	0-0	W3	-
South Carolina	0-0	.000	3-0	1.000	0-0	1-0	2-0	0-0	W3	-
Tennessee	0-0	.000	3-0	1.000	2-0	0-0	1-0	0-0	W3	-
Mississippi State	0-0	.000	3-1	.750	2-1	0-0	1-0	0-0	W3	-
Kentucky	0-0	.000	2-1	.667	0-0	1-0	1-1	0-0	W2	-
LSU	0-0	.000	2-1	.667	0-0	0-1	2-0	0-0	L1	-
Alabama	0-0	.000	2-1	.667	0-0	0-1	2-0	0-0	W1	-
Texas A&M	0-0	.000	2-1	.667	0-0	1-0	1-1	0-0	W1	-
Florida	0-0	.000	1-1	.500	0-0	1-0	0-1	0-0	W1	-
Arkansas	0-0	.000	0-3	.000	0-0	0-1	0-2	0-0	L3	-
Auburn	0-0	.000	0-3	.000	0-2	0-0	0-1	0-0	L3	-

BOLINA

# **RECORD BREAKDOWN**

Overall	3-0
Conference	0-0
vs. Ranked Teams	0-0
Home	0-0
Away	1-0
Neutral	
August	
September	
October	
November	
December	0-0
Sundays	
Mondays	
Tuesdays	
Wednesdays	0-0
Thursdays	
Fridays	
Saturdays	
Winning set one	
Losing set one	

Winning set two
Losing set two0-0
Winning set three
Losing set three0-0
Winning set four0-0
Losing set four0-0
Three-set matches
Four-set matches0-0
Five-set matches0-0
More kills than opposition1-0
Less kills than opposition1-0
Kills equal1-0
More hitting errors than opposition0-0
Less hitting errors than opposition
Hitting errors equal0-0
More attacks than opposition0-0
Less attacks than opposition
Attacks equal0-0
Out-hitting opposition
Out-hit by opposition0-0

Hitting equal0-0
More assists than opposition2-0
Less assists than opposition1-0
Assists equal0-0
More aces than opposition1-0
Less aces than opposition2-0
Aces equal0-0
More service errors than opposition2-0
Less service errors than opposition0-0
Service errors equal1-0
More digs than opposition2-0
Less digs than opposition1-0
Digs equal0-0
More total blocks than opposition
Less total blocks than opposition0-0
Total blocks equal0-0
Wearing Garnet 1-0
Wearing Black1-0
Wearing White 1-0

# SEC/NCAA STATISTICAL RANKINGS

NCAA Team Rankings
E.

Category	Figure	Rank
Hitting Percentage	.296	29th
Opp. Hitting Percentage	.090	20th
Assists/Set	12.33	101st
Kills/Set	13.22	96th
Blocks/Set	3.44	7th
Service Aces/Set	1.00	216th
Digs/Set	14.33	152nd

NCAA Individual Rankings										
Stat	Athlete	Figure	Rank							
Kills/Set	Mikayla Shields	3.67	122							
Hitting Pct.	Mikayla Shields	.403	87							
Assists/Set	-	-	-							
Blocks/Set	-	-	-							

Mikayla Shields

-

-

103

-

4.33

SEC Team Rankings (Overall)									
Category	Figure	Rank							
Hitting Percentage	.296	3rd							
Opp. Hitting Percentage	.090	2nd							
Assists/Set	12.33	7th							
Kills/Set	13.22	6th							
Blocks/Set	3.44	1st							
Service Aces/Set	1.00	11th							
Digs/Set	14.33	6th							

#### SEC Team Rankings (SEC Only)

Category	Figure	Rank
Hitting Percentage	-	-
Opp. Hitting Percentage	-	-
Assists/Set	-	-
Kills/Set	-	-
Blocks/Set	-	-
Service Aces/Set	-	-
Digs/Set	-	-

#### SEC Individual Rankings (Overall)

	0	,	
Stat	Athlete	Figure	Rank
Kills/Set	Mikayla Shields	3.67	8th
Hitting Pct.	Mikayla Shields	.403	7th
Assists/Set	-	-	-
Blocks/Set	-	-	-
Aces/Set	-	-	-
Digs/Set	-	-	-
Points/Set	Mikayla Shields	4.33	7th

#### SEC Individual Rankings (SEC Only)

Stat	Athlete	Figure	Rank
Kills/Set	-	-	-
Hitting Pct.	-	-	-
Assists/Set	-	-	-
Blocks/Set	-	-	-
Aces/Set	-	-	-
Digs/Set	-	-	-
Points/Set	-	-	-

-

Aces/Set

Digs/Set

Points/Set

#### SEPTEMBER 2-3 (CAROLINA CLASSIC)

Aug. 26, 2016 (at College of Charleston, 15.0)

Sept. 8, 2006 (vs. St. John's, 20.0)

Nov. 6, 2011 (vs. Alabama, 11)

Sept. 6, 1991 (vs. Jacksonville, 22)

Oct. 25, 2015 (vs. Arkansas, 10.0-9.0)

## THE LAST TIME THE TEAM...

Lost the first game in a win Lost the first 2 games in a win Was down 2-1 in a win Won the first game in a loss Won the first two games in a loss Was up 2-1 in a loss Beat a ranked opponent Beat a top-10 opponent Started a season 8-0 Opponent with < 40 points in a match\* Opponent with < 10 points\* Opponent with < 15 points\* Longest SEC Win Streak Ranked in the top-25 Highest ranking

75 or more kills 85 or more kills 95 or more kills 200 or more attacks 225 or more attacks Opponent had less than 20 kills

80+ digs 90+ digs 100+ digs

Five players with 10+ kills

Three players with 15+ kills

Two players with 20+ kills

No player w/10+ kills

20+ kills and 20+ digs

Had a triple-double

50 or more attempts

60 or more attempts 70 or more attempts

Five players with 10+ digs

Three players with 15+ digs

Two players with 20+ digs

20 or more digs

25 or more digs

30 or more digs

10 or more blocks

15 or more blocks

5+ solo blocks

20 or more kills

25 or more kills

30 or more kills

Oct. 25, 2015 (vs. Arkansas, 3-1) Sept. 5, 2015 (vs. Winthrop) Sept. 5, 2015 (vs. Winthrop) Nov. 8, 2015 (at Alabama, 3-1) Sept. 7, 2013 (vs. Winthrop) Oct. 18, 2015 (at Tennessee, 3-2) Sept. 17, 2006 (vs. #6 Florida, 3-1) Sept. 17, 2006 (vs. #6 Florida, 3-1) 2012 (Started 13-0) Aug. 30, 2013 (vs. S.C. State, 36) Aug. 30, 2013 (vs. S.C. State, 9) Sept. 19, 2015 (Wofford, 14) Sept. 27 - Oct. 25, 2002 (9) Dec. 5, 2002 18th (Nov. 22, 2002)

#### **KILLS/ATTACKS**

Nov. 11, 2007 (at Tennessee, 82) Nov. 2, 2007 (vs. Arkansas, 85) Nov. 7, 1986 (vs. North Carolina State, 99) Nov. 13, 2010 (vs. Mississippi St., 220) Nov. 11, 2007 (at Tennessee, 241) Aug. 30, 2013 (vs. S.C. State, 16)

#### DIGS

Oct. 18, 2015 (at Tennessee, 80) Nov. 19, 2014 (at Tennessee, 91) Sept. 10, 2011 (at College of Charleston, 101)

#### 15+ blocks 20+ blocks Outblocked and won

10+ aces 20 + aces

Hit over .300 10 times in a season Hit over .300 Hit over .400 Hit over .500 Opponent hit over .300 Opponent hit over .350 Opponent hit over .450 Opponent hit < .100 Hit less than .100 Hit less than .200 Hit less than .200 and won Hit less than .150 and won Outhit the opponent and lost Was outhit and won Opponent w/ negative hitting %

HITTING PERCENTAGE 2012 Aug. 27, 2016 (vs. Binghamton, .343) Sept. 20, 2014 (vs. The Citadel, .404) Nov. 23, 2008 (vs. Mississippi State, .536) Nov. 20, 2015 (vs. Alabama, .303) Oct. 30, 2015 (at Florida, .440) Nov. 26, 2014 (at Florida, .450) Aug. 27, 2016 (vs. Tennessee-Martin, .079) Nov. 27, 2015 (at Missouri, .020) Aug. 26, 2016 (at College of Charleston, .168) Aug. 26, 2016 (at College of Charleston, .168) Nov. 7, 2004 (vs. Arkansas, .138) Nov. 23, 2015 (at Alabama) Nov. 25, 2015 (at Arkansas) Sept. 21, 2013 (vs. Presbyterian, -.011)

#### ASSISTS

BLOCKS

ACES

80+ assists 90+ assists 100+ assists

Nov. 2, 2007 (vs. Arkansas, 80) Nov. 7, 1986 (vs. North Carolina St., 95) N/A

\* In a standard 25-point game, best-of-five match

# THE LAST TIME A GAMECOCK HAD...

#### KILLS

Aug. 24, 2012 (vs. East Tennessee State) Sept. 5, 2008 (at Rhode Island) Oct. 18, 2015 (at Tennessee) Aug. 26, 2016 (at College of Charleston) Oct. 11, 2015 (Dessaa Legros, 20 vs. Texas A&M) Oct. 30, 2013 (Juliette Thevenin, 25 vs. Coastal Car.) Sept. 6, 2013 (Juliette Thevenin, 30 at Clemson) Sept. 6, 2014 (Taylr McNeil, 22 kills, 23 digs vs. Furman) Sept. 16, 2005 (Iris Santos, 12 K, 57 A, 13 D vs. Houston) Nov. 8, 2015 (Sarah Blomgren, 52 at Alabama) Oct. 4, 2013 (Juliette Thevenin, 61 vs. Arkansas) Sept. 6, 2013 (Juliette Thevenin, 73 at Clemson)

#### DIGS

Sept. 6, 2014 (vs. Furman) Sept. 6, 2014 (vs. Furman) Nov. 19, 2014 (Koko Atoa-Williams 27/ Mikaela Christiaansen 22 at Tennessee) Oct. 18, 2015 (Megan Kirkland, 22 at Tennessee) Nov. 23, 2014 (M. Christiaansen, 33 at Georgia) Nov. 23, 2014 (M. Christiaansen, 33 at Georgia)

#### BLOCKS

Nov. 6, 2015 (Darian Dozier, 11 at Auburn) Sept. 6, 1991 (Libby Ralston, 16 vs. Jacksonville) Sept. 11, 2010 (Teresa Stenlund, 5 vs. Lipscomb) 3 or more aces 5 or more aces 6+ aces 7+ aces

.400 hitting percentage

.500 hitting percentage

.600 hitting percentage

.700 hitting percentage

.800 hitting percentage

50 or more assists

60 or more assists

70 or more assists

Two players with 20+ assists

80+ assists

#### ACES

Nov. 11, 2015 (Aubrey Ezell, 3 vs. Tennessee) Oct. 2, 2015 (Aubrey Ezell, 5 at Ole Miss) Nov. 6, 2011 (Taylor Bruns, 6 vs. Alabama) Sept. 7, 2002 (Megan Hosp, 8 vs. Creighton)

#### HITTING PERCENTAGE (Min. 10 Kills)

Aug. 6, 2016 (Mikayla Shields, .522 vs. Binghamton) Aug. 6, 2016 (Mikayla Shields, .522 vs. Binghamton) Sept. 19, 2015 (Darian Dozier, .688 vs. Wofford) Nov. 8, 2008 (Darian Dozier, .708 at Alabama) Sept. 17, 1983 (Lori Rowe, .870 vs. Appalachian St.)

#### ASSISTS

Oct. 18, 2015 (Aubrey Ezell, 62 at Tennessee) Oct. 18, 2015 (Aubrey Ezell, 62 at Tennessee) Sept. 24, 2000 (Megan Hosp, 72 vs. Arkansas) Nov. 12, 1988 (Correll, 84 vs. G. Washington) Nov. 23, 2014 (Kellie McNeil 25/ Allie Monserez 24 vs. Georgia)

Box scores are only available from 1993 to the present. Limited historical records prior to 1993 were used to aid in the composition of team match records as well.

#### @ G A M E C O C K V O L L E Y

E

# SEPTEMBER 2-3 (CAROLINA CLASSIC)

MATCH-BY-MATCH STARTERS										
DATE	OPPONENT	W/L	МВ	ОН	DS/RS	MB	SETTER	OH/RS	LIBERO	
8/26	Coll. of Charleston			Legros	Atoa-Williams	Angermiller	Ezell	Shields	Cabrera	
8/27	UT-Martin		Edwards	Legros	Atoa-Williams	Angermiller	Ezell	Shields	Cabrera	
8/27	Binghamton	W, 3-0	Edwards	Furlong	Atoa-Williams	Angermiller	Ezell	Shields	Kirkland	
9/2	Clemson									
9/3	Furman									
9/3	Winthrop									
<u>9/9</u>	Wake Forest									
9/9	Buffalo									
9/10	Georgia Southern									
9/16	Davidson									
<u>9/17</u>	William & Mary									
<u>9/17</u>	Gardner-Webb									
9/21	Missouri									
9/28	Tennessee									
10/2	Kentucky									
10/7	Georgia									
10/9	Florida									
10/14	Texas A&M									
10/16	LSU									
10/21	Kenucky									
10/28	LSU									
10/30	Texas A&M									
11/4	Miss. State									
11/6	Georgia									
11/11	Florida									
11/13	Missouri									
11/18	Alabama									
11/20	Auburn									
11/23	Arkansas									
11/25	Ole Miss									

ET.De

GAROLINA

			MATCI	H-BY-MATC	H INDIVIDU	AL LEADER	S	
DATE	OPPONENT	W/L	SCORE	HIGH KILLS	HIGH ASSISTS	HIGH ACES	HIGH DIGS	HIGH BLOCKS
8/26	College of Charleston	W	3-0	Shields (9)	Ezell (15)	Kirkland (2)	Cabrera (11)	Angermiller (5)
8/27	UT-Martin	W	3-0	Shields (11)	Koehler (17)	Ezell, Angermiller (1)	Atoa-Williams (9)	Edwards, Angermiller (2)
8/27	Binghamton	W	3-0	Shields (13)	Ezell (22)	Cabrera (2)	Atoa-Williams (11)	Shields (6)
9/2	Clemson							
9/3	Furman							
9/3	Winthrop							
9/9	Wake Forest							
9/9	Buffalo							
<u>9/10</u>	Georgia Southern							
<u>9/16</u>	Davidson							
<u>9/17</u>	William & Mary							
<u>9/17</u>	Gardner-Webb							
9/21	Missouri							
9/28	Tennessee							
10/2	Kentucky							
<u>10/7</u>	Georgia							
<u>10/9</u>	Florida							
10/14	Texas A&M							
10/16	LSU							
10/21	Kenucky							
10/28	LSU							
10/30	Texas A&M							
11/4	Miss. State							
<u>11/6</u>	Georgia							
<u>11/11</u>	Florida							
<u>11/13</u>	Missouri							
11/18	Alabama							
11/20	Auburn							
<u>11/23</u>	Arkansas							
<u>11/25</u>	Ole Miss							

South Carolina

Jacqy Angermiller Mikayla Shields Koko Atoa-Williams

Courtney Furlong

Joely Cabrera Dessaa Legros Courtney Koehler Megan Kirkland

Jesse Turner Savannah Murray Alicia Starr

Courtney McKeag

 Set
 K
 E TA
 Pct

 1
 13
 1
 28
 .429

 2
 16
 5
 35
 .314

 3
 12
 0
 39
 .308

Emma Lock

Team

12

10

15

16 20

25

11 14

17

21

Claire Edwards Aubrey Ezell

Attack

0

0

0 0

0

0

1

0 0 0

2 3

3 3

1 2 3

1

3

13 8 9 1 2

1

41 6 102

0 0 0 0 000 3 1

41

3 3 3

1 0 3 0 2 0 8 .000 0

3 3

3

ТА

4

6 23 29 17 .167 .522 .241 .412

3

SET SCORES

Binghamton (0)

Attack

2

2

0

28 125

Tie scores Lead change

TA

30 000

South Carolina (3)

.286 0 22

.000

.000

.250

.333

343

.176 .125 .375

.167

167

.000

.000

.104 38 5

# LAST TIME OUT...

Pts

1.0

55.0

Pts 11.0 5.0 1.0 4.0 1.0 0.0 10.0

0.0

0.0

46.0

0

2

4.0 0.0 1.5 16.5 9.0 2.0 2.0 0.0 0.0 0.0 0.0 2.5 1.0 5.0

0

Records:

Block

BS

B BE вн

Dig

0 10 0 2 0 0

48

3-0 0-2

52

0

0 0

0 0

TOTAL TEAM BLOCKS: 0.0

1

3 16 2 0

TOTAL TEAM BLOCKS: 11.0

Serve

SA RF

30 3 5

**1 2 3** 25 28 25 13 26 20

SE

0000

1 0 0

5

<u>3</u> <u>Total</u> 8 17 5 9 <u>2</u> 9 4 1 0 0

SA RE Dig BS в ве вн

Site: Charleston, S.C. (TD Arena) Date: Aug 27, 2016 Attend: 76 Time: 1:24

Referees: Charles Yang, Bonnie O'Connor

30

0 0 0

SE

CHARLESTON, S.C The South Carolina volleyball team secured the College of
Charleston Invitational title Saturday afternoon, after it swept Binghamton (0-2) 25-13,
28-26, 25-20 to end the weekend 3-0. Mikayla Shields was named tournament MVP after
recording 33 kills over the three matches, and Koko Atoa-Williams and Aubrey Ezell made
the All-Tournament team.

1st Set: South Carolina led wire-to-wire to take the opening set in convincing fashion. The offense churned out a .429 hitting percentage with just one attack error, and Atoa-Williams would be effective as an attacker (three kills) and defender (six digs) to spark the team. Shields added five kills on just eight swings and Joely Cabrera punched through two service aces.

2nd Set: The coaching staff tested the team's depth in the second set, rolling out a rotation that featured almost entirely freshmen and sophomores. Despite that, the offense hummed along with a .314 hitting percentage in the set. Binghamton fought tough despite Carolina building an early 15-9 lead, eventually taking a 21-20 lead and forcing a Gamecock timeout. Binghamton had two set points, but kills from Shields and Claire Edwards tied the set up at 24-all. The Bearcats had another set point at 26-25, but another kill from Shields and a block by Atoa-Williams and Alicia Starr sealed the 28-26 win.

3rd Set: The combination of Shields and Atoa-Williams guided the offense again in the final set, and the Gamecocks went without a single attack error. Shields found equal success on defense in the set, as she helped swing momentum early with three blocks in the first 26 total points. Emma Lock served the team to a critical 5-0 run at the midway point of the set, turning a 12-all tie into a more comfortable 17-12 advantage. The Bearcats got back within one, 20-19, but never threatened again as a kill from Shields fittingly closed out the match.

#### STAT OF THE MATCH

For as good as the offense was for South Carolina, the advantage in blocks was just as important. The Gamecocks finished with 11 blocks while Binghamton did not block a ball for the entire match.

#### TIME FACING THIS WEEKEND'S OPPONENTS LAST

#         South Carolina         South Carolina         Attack         Pct         Ast SA SE Pre         Pct         Block         Pre         Pst           3         Dessaa Legros         4         21         7         54         250         0         2         4         0         0         1         1         0         2         1         0         0         1         1         2         0         1         1         2         0         1         1         2         0         1         1         2         0         1         1         2         0         1         1         2         1         1         2         3         3         0         0         1         1         0         1	south Carolina         ktack         Servel         Digl S BA BE         Biock	#         South Carolina         s         Attack         r         a         Serve S
Set         K         ETA         Pct Sideout         Pct           1         14         44         38         263         15:25         60%         SET SCORES         1         2         3         4         ream Records:           2         1:5         8:39         1.79         18:24         75%         South Carolina (3)         24         25         25         3:14           3         1:4         637         .216         16:23         69%         South Carolina (3)         24         25         23         15         1-3           4         1.77         0:34         .500         12:16         75%         Germson (1)         26         23:23         15         1-3           61:48         69%         61:48         69%         61         Hatack         Serve         80ck         1	Team Attack By Set         TOTAL TEAM BLOCKS: 9.0           Set         K         E TA         Pets debout         Pet           1         7         63         131         11:24         45%         SET SCORES         1         2         3         4         Team Records:           2         11         16         7         7         7         3         17         4         17         7         2         1         14         17         7         2         1         14         10         17         2         2         1         2         1         1         1         2         2         2         1         2         1         1         1         2         2         2         2         1         2         1         1         1         2 <td>TOTAL TEAM BLOCKS: 16.0           Set K = TA Pert Sideout Pct         TOTAL TEAM BLOCKS: 16.0           1         18 10 57 .140         15-25 60%         SET SCORES         1 2 3 4 5 Team Records:           2         11 6 3 .152 12-25 47%         South Carolina (3)         12 41 9 2 52 15 4-1         3           3         11 4 34 .206 13-21 61%         Winthrop (2)         26 25 21 20 12 0-6         0-6           4         14 32 5.440 15-21 71%         Winthrop (4) 59%         0-6         0-6</td>	TOTAL TEAM BLOCKS: 16.0           Set K = TA Pert Sideout Pct         TOTAL TEAM BLOCKS: 16.0           1         18 10 57 .140         15-25 60%         SET SCORES         1 2 3 4 5 Team Records:           2         11 6 3 .152 12-25 47%         South Carolina (3)         12 41 9 2 52 15 4-1         3           3         11 4 34 .206 13-21 61%         Winthrop (2)         26 25 21 20 12 0-6         0-6           4         14 32 5.440 15-21 71%         Winthrop (4) 59%         0-6         0-6
e         Clemson         S         K         E         TA         Pecl. Ask 1SA SE         Ret 100         IS         IS         Ret 100         IS         IS         Ret 100         IS         Ret 100         IS         Ret 100         IS         Ret 100         IS         IS <t< td=""><td>Furman         S         Attack E         Pan Attack         Serve Att<u>SA SE</u> RE         Dig BS BA BE         Biock BH         Ph Pts           1         Arnelia Bohlander         1         1         5         7         222         0         0         0         2         0         0         12         0         0         1         0</td></t<> <td># Winthrop         S         Attack         PC         Art SAS         Serve         RE         Dig         Biock         BE         PH           4         GRAY, Brianna         5         6         6         7         -000         <t< td=""></t<></td>	Furman         S         Attack E         Pan Attack         Serve Att <u>SA SE</u> RE         Dig BS BA BE         Biock BH         Ph Pts           1         Arnelia Bohlander         1         1         5         7         222         0         0         0         2         0         0         12         0         0         1         0	# Winthrop         S         Attack         PC         Art SAS         Serve         RE         Dig         Biock         BE         PH           4         GRAY, Brianna         5         6         6         7         -000         0 <t< td=""></t<>
Team Attack By Set         TOTAL TEAM BLOCKS: 6.0           Set K: K: ETA PCt Sideout Pct           1         16         9.42         167         16-23         63%         Site: Greenville, S.C. (Alley Gymnasium)           1         10         9.42         167         16-23         63%         Site: Greenville, S.C. (Alley Gymnasium)           3         13         7.39         154         16-25         63%         Referees: Keith Muriless, Duane Holbren           4         11         5.38         158         11-24         45%         Ge-98         61%           60-98         61%         17         Tescores         1	Totral. TEAM BLOCKS: 7.0           Set K = TA Pct Sideout Pct         TOTAL TEAM BLOCKS: 7.0           1         14         7         26         14         12-15         80%         Site: Greenville, S.C. (Aller Gym)           2         14         84         136         20-6         Bate: Sep 05, 2015         Attend: 400         Time: 1:52           3         17         3 33         .42         13-18         72%         Referes: Keith Muriless, Harold Webber           4         17         3 39         .59         15-22         59%         Site-84         69%         1         2         6         1           Tie scores         1         2         3         4         7         3         3         4         15         10         1         1         2         6         16	Team Attack By Set         TOTAL TEAM BLOCKS: 12.0           Set K E TA PCL Sideout Pct         TOTAL TEAM BLOCKS: 12.0           1         14 39282.         16-25.63%         Site: Greenville, S.C. (Alley Gym)           2         18 6 35343         12-19 63%         Date: Sep 05, 2015         Attended 12.27         Time: 2:19           3         11 11 42000         13-25 15%         Referees:         62-103         Site: Greenville, S.C. (Alley Gym)         Date: Sep 05, 2015         Attended 12.27         Time: 2:19           4         10 6 27148         14-24 58%         Tite scores         5         7         10         3         6         3         11           62-108         5%         Tite scores         5         7         10         3         6         3         11

Totals

# Binghamton

Allison Hovie Erin Shultz

Sarah Ngo

Bianca Anderson Kristella Morina

Team Attack By Set 
 K
 E
 TA
 Pct

 8
 8
 32
 .000

 19
 8
 40
 .275

 14
 12
 53
 .038

З

6

SEPTEMBER 2-3 (CAROLINA CLASSIC)

0

# **2016 SEASON STATISTICS**

Overall record: 3-0 Conf: 0-0 Home: 0-0 Away: 1-0 Neutral: 2-0

ADLINA

		Attack			Se	at		Serve			D	ia		P	locking				
## Player	sp k		ta	pct	a	a/s	sa	se	sa/s	re	dig	dig/s	bs	ba	total	blk/s	be	bhe	points
	9 33		62	.403	0	0.00	0	0	0.00	0				6		1.00	1		pointa
<ul><li>8 Mikayla Shields</li><li>11 Koko Atoa-Williams</li></ul>	9 20		70	.403	0	0.00	0	0	0.00	3	1 27	0.11 3.00	3 2	4	9 6	0.67	0	0	-
				.323	0		0	0	0.00	0						0.67	_	0	-
22 Abreia Epps			31		-	0.00					2	0.33	2	1	3		1		-
7 Jacqy Angermiller	8 11	1.38 3	30	.267	1	0.12	2	0	0.25	0	5	0.62	4	4	8	1.00	1	0	-
12 Courtney Furlong	7 11	1.57 5	31	.194	1	0.14	0	0	0.00	1	6	0.86	2	3	5	0.71	0	0	-
3 Dessaa Legros	5 9		23	.348	1	0.20	0	0	0.00	2	5	1.00	1	2	3	0.60	0	0	-
4 Claire Edwards	8 9		18	.333	0	0.00	0	0	0.00	0	0	0.00	0	8	8	1.00	0	0	-
5 Aubrey Ezell	9 5			.556	53	5.89	1	7	0.11	0	21	2.33	0	0	0	0.00	0	0	-
20 Alicia Starr	4 3			.600	0	0.00	0	0	0.00	0	0	0.00	0	4	4	1.00	0	0	-
15 Jesse Turner	2 2		6	.167	0	0.00	0	0	0.00	0	1	0.50	0	2	2	1.00	0	0	-
23 Callie Brown	1 1		3	.000	0	0.00	0	0	0.00	0	0	0.00	0	0	0	0.00	0	0	-
25 Courtney McKeag	1 1			.333	0	0.00	0	0	0.00	0	0	0.00	0	0	0	0.00	0	0	-
6 Courtney Koehler	9 0		0	.000	43	4.78	1	0	0.11	0	10	1.11	0	0	0	0.00	0	0	-
10 Emma Lock	3 0		0	.000	0	0.00	0	1	0.00	2	13	4.33	0	0	0	0.00	0	0	-
9 Megan Kirkland	9 0		0	.000	6	0.67	2	3	0.22	2	19	2.11	0	0	0	0.00	0	0	-
2 Joely Cabrera	5 0		0	.000	6	1.20	2	1	0.40	3	18	3.60	0	0	0	0.00	0	0	-
16 Savannah Murray	2 0		0	.000	0	0.00	1	0	0.50	1	1	0.50	0	0	0	0.00	0	0	-
SOUTH CAROLINA	9 119		291	.296		12.33	9	12	1.00	17	129	14.33	14	34	31.0	3.44	3	0	-
Opponents	9  111	12.33 80	344	.090	102	11.33	17	16	1.89	9	128	14.22	2	8	6.0	0.67	5	0	-
Team Statistics	SC	OPP		Date	)	Орро	onent					Score	e Sco	re by	set				Att.
ATTACK				Aug	26	at Co	I. of C	harles	ston		W	3-0	25-2	2,25-	19,26-2	24			205
Kills	119	111		Aug	27	vs U1	Marti	in			W	3-0	26-2	24,25-	13,25-	19			40
Errors	33	80		Aug		vs Bir	ngham	nton			W	3-0			26,25-2				76
Total Attacks	291	344		0			0							,	,				
Attack Pct	.296	.090		Recor	d in 3-9	set mat	ches:3	3-0•	Record	in 4-9	set ma	tches:0	-0 • R	lecord	l in 5-se	et matc	hes:	D-0	
Kills/Set	13.2	12.3																	
SET																			
Assists	111	102																	
Attempts	295	341																	
Assist Pct	.376	.299																	
Assists/Set	12.3	11.3																	
SERVE																			
Aces	0																		
Errors	y	17																	
	9 12	17 16																	
	12	16																	
Attempts	12 226	16 185																	
Attempts Serve Pct	12 226 .947	16 185 .914																	
Attempts Serve Pct Aces/Set	12 226	16 185																	
Attempts Serve Pct Aces/Set SERVE RECEPTIONS	12 226 .947 1.0	16 185 .914 1.9																	
Attempts Serve Pct Aces/Set SERVE RECEPTIONS Errors	12 226 .947 1.0	16 185 .914 1.9 9																	
Attempts Serve Pct Aces/Set SERVE RECEPTIONS Errors Errors/Set	12 226 .947 1.0 17 1.9	16 185 .914 1.9 9 1.0																	
Attempts Serve Pct Aces/Set SERVE RECEPTIONS Errors Errors/Set Attempts	12 226 .947 1.0 17 1.9 167	16 185 .914 1.9 9 1.0 214																	
Attempts Serve Pct Aces/Set SERVE RECEPTIONS Errors Errors/Set Attempts Reception Pct	12 226 .947 1.0 17 1.9	16 185 .914 1.9 9 1.0																	
Attempts Serve Pct Aces/Set SERVE RECEPTIONS Errors Errors/Set Attempts Reception Pct DEFENSE	12 226 .947 1.0 17 1.9 167 .898	16 185 .914 1.9 9 1.0 214 .958																	
Attempts Serve Pct Aces/Set SERVE RECEPTIONS Errors Errors/Set Attempts Reception Pct DEFENSE Digs	12 226 .947 1.0 17 1.9 167 .898 129	16 185 .914 1.9 9 1.0 214 .958 128																	
Attempts Serve Pct Aces/Set SERVE RECEPTIONS Errors Errors/Set Attempts Reception Pct DEFENSE Digs Digs/Set	12 226 .947 1.0 17 1.9 167 .898	16 185 .914 1.9 9 1.0 214 .958																	
Attempts Serve Pct Aces/Set SERVE RECEPTIONS Errors Errors/Set Attempts Reception Pct DEFENSE Digs Digs/Set BLOCKING	12 226 .947 1.0 17 1.9 167 .898 129 14.3	16 185 .914 1.9 9 1.0 214 .958 128 14.2																	
Attempts Serve Pct Aces/Set SERVE RECEPTIONS Errors Errors/Set Attempts Reception Pct DEFENSE Digs Digs/Set BLOCKING Block Solo	12 226 .947 1.0 17 1.9 167 .898 129 14.3	16 185 .914 1.9 9 1.0 214 .958 128 14.2 2																	
Attempts Serve Pct Aces/Set SERVE RECEPTIONS Errors Errors/Set Attempts Reception Pct DEFENSE Digs Digs/Set BLOCKING Block Solo Block Assist	12 226 .947 1.0 17 1.9 167 .898 129 14.3 14 34	16 185 .914 1.9 9 1.0 214 .958 128 14.2 2 8																	
Attempts Serve Pct Aces/Set SERVE RECEPTIONS Errors Errors/Set Attempts Reception Pct DEFENSE Digs Digs/Set BLOCKING Block Solo Block Assist Total Blocks	12 226 .947 1.0 17 1.9 167 .898 129 14.3 14 34 31.0	16 185 .914 1.9 9 1.0 214 .958 128 14.2 2 8 6.0																	
Attempts Serve Pct Aces/Set SERVE RECEPTIONS Errors Errors/Set Attempts Reception Pct DEFENSE Digs Digs/Set BLOCKING Block Solo Block Assist Total Blocks Blocks/Set	12 226 .947 1.0 17 1.9 167 .898 129 14.3 14 34 31.0 3.4	16 185 .914 1.9 9 1.0 214 .958 128 14.2 2 8 6.0 0.7																	
Attempts Serve Pct Aces/Set SERVE RECEPTIONS Errors Errors/Set Attempts Reception Pct DEFENSE Digs Digs/Set BLOCKING Block Solo Block Assist Total Blocks Blocks/Set Block Errors	12 226 .947 1.0 17 1.9 167 .898 129 14.3 14 34 31.0 3.4 3	16 185 .914 1.9 9 1.0 214 .958 128 14.2 2 8 6.0 0.7 5																	
Attempts Serve Pct Aces/Set SERVE RECEPTIONS Errors Errors/Set Attempts Reception Pct DEFENSE Digs Digs/Set BLOCKING Block Solo Block Assist Total Blocks Blocks/Set Block Errors Ball handling errors	12 226 .947 1.0 17 1.9 167 .898 129 14.3 14 34 31.0 3.4	16 185 .914 1.9 9 1.0 214 .958 128 14.2 2 8 6.0 0.7																	
Attempts Serve Pct Aces/Set SERVE RECEPTIONS Errors Errors/Set Attempts Reception Pct DEFENSE Digs Digs/Set BLOCKING Block Solo Block Assist Total Blocks Blocks/Set Block Errors Ball handling errors ATTENDANCE	12 226 .947 1.0 17 1.9 167 .898 129 14.3 14 34 31.0 3.4 3 0	16 185 .914 1.9 9 1.0 214 .958 128 14.2 2 8 6.0 0.7 5 0																	
Attempts Serve Pct Aces/Set SERVE RECEPTIONS Errors Errors/Set Attempts Reception Pct DEFENSE Digs Digs/Set BLOCKING Block Solo Block Assist Total Blocks Blocks/Set Block Errors Ball handling errors ATTENDANCE Total	12 226 .947 1.0 17 1.9 167 .898 129 14.3 14 34 31.0 3.4 3 0 0	16 185 .914 1.9 9 1.0 214 .958 128 14.2 2 8 6.0 0.7 5 0																	
Attempts Serve Pct Aces/Set SERVE RECEPTIONS Errors Errors/Set Attempts Reception Pct DEFENSE Digs Digs/Set BLOCKING Block Solo Block Assist Total Blocks Blocks/Set Block Errors Ball handling errors ATTENDANCE Total Dates/Avg Per Date	12 226 .947 1.0 17 1.9 167 .898 129 14.3 14 34 31.0 3.4 31.0 3.4 3 0 0 0/0	16 185 .914 1.9 9 1.0 214 .958 128 14.2 2 8 6.0 0.7 5 0																	
Attempts Serve Pct Aces/Set SERVE RECEPTIONS Errors Errors/Set Attempts Reception Pct DEFENSE Digs Digs/Set BLOCKING Block Solo Block Assist Total Blocks Block Set Block Errors Ball handling errors ATTENDANCE Total Dates/Avg Per Date Neutral site #/Avg	12 226 .947 1.0 17 1.9 167 .898 129 14.3 14 34 31.0 3.4 3 0 0	16 185 .914 1.9 9 1.0 214 .958 128 14.2 2 8 6.0 0.7 5 0																	
Attempts Serve Pct Aces/Set SERVE RECEPTIONS Errors Errors/Set Attempts Reception Pct DEFENSE Digs Digs/Set BLOCKING Block Solo Block Assist Total Blocks Block Set Block Errors Ball handling errors ATTENDANCE Total Dates/Avg Per Date Neutral site #/Avg Current win streak	12 226 .947 1.0 17 1.9 167 .898 129 14.3 14 34 31.0 3.4 31.0 3.4 3 0 0 0/0 2/58 3	16 185 .914 1.9 9 1.0 214 .958 128 14.2 2 8 6.0 0.7 5 0																	
Attempts Serve Pct Aces/Set SERVE RECEPTIONS Errors Errors/Set Attempts Reception Pct DEFENSE Digs Digs/Set BLOCKING Block Solo Block Assist Total Blocks Block Set Block Errors Ball handling errors ATTENDANCE Total Dates/Avg Per Date Neutral site #/Avg	12 226 .947 1.0 17 1.9 167 .898 129 14.3 14 34 31.0 3.4 3 0 0 0 0/0 2/58	16 185 .914 1.9 9 1.0 214 .958 128 14.2 2 8 6.0 0.7 5 0																	

6

#### SEPTEMBER 2-3 (CAROLINA CLASSIC)

0

## **2016 INDIVIDUAL MATCH HIGHS**

ATTACK PERCEN	IT (K-E-TA) Minimu	ım 12 Kills	4 (1-3)	Koko Atoa-Williams	vs Binghamton (Aug 27, 2016)
.522 (13- 1-23)	Mikayla Shields	vs Binghamton (Aug 27, 2016)	4 (0-4)	Alicia Starr	vs Binghamton (Aug 27, 2016)
			4 (0-4)	Claire Edwards	at Col. of Charleston (Aug 26, 2016)
KILLS (K-E-TA)			3 (2-1)	Abreia Epps	at Col. of Charleston (Aug 26, 2016)
13 (13- 1-23) 3s	Mikayla Shields	vs Binghamton (Aug 27, 2016)	2 (1-1)	Koko Atoa-Williams	at Col. of Charleston (Aug 26, 2016)
11 (11- 4-19) 3s	Mikayla Shields	vs UT Martin (Aug 27, 2016)	2 (1-1)	Jacqy Angermiller	vs UT Martin (Aug 27, 2016)
9 (9-3-20) 3s	Mikayla Shields	at Col. of Charleston (Aug 26, 2016)	2 (1-1)	Mikayla Shields	at Col. of Charleston (Aug 26, 2016)
9 (9-2-17) 3s	Courtney Furlong	vs Binghamton (Aug 27, 2016)			-
8 (8-0-18) 3s	Dessaa Legros	vs UT Martin (Aug 27, 2016)			
8 (8-1-17) 3s	Abreia Epps	vs UT Martin (Aug 27, 2016)			
8 (8-1-29) 3s	Koko Atoa-Ŵîlliams	vs Binghamton (Aug 27, 2016)			
7 (7-5-27) 3s	Koko Atoa-Williams	at Col. of Charleston (Aug 26, 2016)			
6 ( 6- 3-14) 3s	Abreia Epps	at Col. of Charleston (Aug 26, 2016)			
5 ( 5- 1-14) 3s	Koko Atoa-Ŵîlliams	vs UT Martin (Aug 27, 2016)			

BOLIN

#### KILLS 3-SETS (K-E-TA)

13 (13- 1-23)	Mikayla Shields	vs Binghamton (Aug 27, 2016)
11 (11- 4-19)	Mikayla Shields	vs UT Martin (Aug 27, 2016)
9 (9-2-17)	Courtney Furlong	vs Binghamton (Aug 27, 2016)
9 ( 9- 3-20)	Mikayla Shields	at Col. of Charleston (Aug 26, 2016)
8 (8-1-29)	Koko Atoa-Williams	vs Binghamton (Aug 27, 2016)

#### TOTAL ATTEMPTS (K-E-TA)

29 ( 8- 1-29) 3s	Koko Atoa-Williams	vs Binghamton (Aug 27, 2016)
27 (7-5-27)3s	Koko Atoa-Williams	at Col. of Charleston (Aug 26, 2016)
23 (13- 1-23) 3s	Mikayla Shields	vs Binghamton (Aug 27, 2016)
20 ( 9- 3-20) 3s	Mikayla Shields	at Col. of Charleston (Aug 26, 2016)
19 (11- 4-19) 3s	Mikayla Shields	vs UT Martin (Aug 27, 2016)
18 ( 8- 0-18) 3s	Dessaa Legros	vs UT Martin (Aug 27, 2016)
17 ( 8- 1-17) 3s	Abreia Epps	vs UT Martin (Aug 27, 2016)
17 ( 9- 2-17) 3s	Courtney Furlong	vs Binghamton (Aug 27, 2016)
14 ( 6- 3-14) 3s	Abreia Epps	at Col. of Charleston (Aug 26, 2016)
14 ( 5- 1-14) 3s	Koko Atoa-Ŵilliams	vs UT Martin (Aug 27, 2016)

#### TOTAL ATTEMPTS 3-SETS (K-E-TA)

29 (8-1-29)	Koko Atoa-Williams	vs Binghamton (Aug 27, 2016)
27 (7-5-27)	Koko Atoa-Williams	at Col. of Charleston (Aug 26, 2016)
23 (13- 1-23)	Mikayla Shields	vs Binghamton (Aug 27, 2016)
20 (9-3-20)	Mikayla Shields	at Col. of Charleston (Aug 26, 2016)
19 (11- 4-19)	Mikayla Shields	vs UT Martin (Aug 27, 2016)
	2	

#### ASSISTS 22

A551515		
22 (3s)	Aubrey Ezell	vs Binghamton (Aug 27, 2016)
17 (3s)	Courtney Koehler	vs UT Martin (Aug 27, 2016)
16 (3s)	Aubrey Ezell	vs UT Martin (Aug 27, 2016)
15 (3s)	Aubrey Ezell	at Col. of Charleston (Aug 26, 2016)
14 (3s)	Courtney Koehler	vs Binghamton (Aug 27, 2016)

#### **ASSISTS 3-SETS**

22	Aubrey Ezell	vs Binghamton (Aug 27, 2016)
17	Courtney Koehler	vs UT Martin (Aug 27, 2016)
16	Aubrey Ezell	vs UT Martin (Aug 27, 2016)
15	Aubrey Ezell	at Col. of Charleston (Aug 26, 2016)
14	Courtney Koehler	vs Binghamton (Aug 27, 2016)
DIGS		
11 (3s)	Joely Cabrera	at Col. of Charleston (Aug 26, 2016)
11 (3s)	Koko Átoa-Williams	vs Binghamton (Aug 27, 2016)

Koko Atoa-Williams	vs Binghamton (Aug 27, 2016)
Aubrey Ezell	vs Binghamton (Aug 27, 2016)
Koko Atoa-Williams	vs UT Martin (Aug 27, 2016)
Aubrey Ezell	at Col. of Charleston (Aug 26, 2016)
	-

## **DIGS 3-SETS**

10 (3s)

9 (3s)

9 (3s)

11	Koko Atoa-Williams	vs Binghamton (Aug 27, 2016)
11	Joely Cabrera	at Col. of Charleston (Aug 26, 2016)
10	Aubrey Ezell	vs Binghamton (Aug 27, 2016)
9	Koko Atoa-Williams	vs UT Martin (Aug 27, 2016)
9	Aubrey Ezell	at Col. of Charleston (Aug 26, 2016)
ACES		
2	Joely Cabrera	vs Binghamton (Aug 27, 2016)
2	Megan Kirkland	at Col. of Charleston (Aug 26, 2016)
1	Aubrey Ezell	vs UT Martin (Aug 27, 2016)
1	Jacqy Angermiller	at Col. of Charleston (Aug 26, 2016)
1	Savannah Murray	vs Binghamton (Aug 27, 2016)

#### **BLOCKS (BS-BA)**

6 (1-5)	Mikayla Shields	vs Binghamton (Aug 27, 2016)
5 (3-2)	Jacqy Ángermiller	at Col. of Charleston (Aug 26, 2016)
4 (2-2)	Courtney Furlong	at Col. of Charleston (Aug 26, 2016)

SEPTEMBER 2-3 (CAROLINA CLASSIC)

# **2016 TEAM MATCH HIGHS**

#### ATTACK PERCENT (K-E-TA) MINIMUM 12 KILLS

.372 (44- 9- 94) .343 (41- 6-102) .168 (34-18- 95)

#### KILLS (K-E-TA)

44 (44- 9- 94) 3s 41 (41- 6-102) 3s 34 (34-18- 95) 3s

#### KILLS 3-SETS (K-E-TA)

44 (44- 9- 94) 41 (41- 6-102) 34 (34-18- 95)

#### TOTAL ATTEMPTS (K-E-TA)

102 (41- 6-102) 3s 95 (34-18- 95) 3s 94 (44- 9- 94) 3s

#### TOTAL ATTEMPTS 3-SETS (K-E-TA)

102 (41- 6-102) 95 (34-18- 95) 94 (44- 9- 94)

#### ASSISTS

39 (3s) 39 (3s) 33 (3s)

#### ASSISTS 3-SETS

39 39 33

#### DIGS

48 (3s) 41 (3s) 40 (3s)

#### DIGS 3-SETS

48 41 40

#### ACES

4 3 2

#### BLOCKS

15.0 11.0 5.0 vs UT Martin (Aug 27, 2016) vs Binghamton (Aug 27, 2016) at Col. of Charleston (Aug 26, 2016)

vs UT Martin (Aug 27, 2016) vs Binghamton (Aug 27, 2016) at Col. of Charleston (Aug 26, 2016)

vs UT Martin (Aug 27, 2016) vs Binghamton (Aug 27, 2016) at Col. of Charleston (Aug 26, 2016)

vs Binghamton (Aug 27, 2016) at Col. of Charleston (Aug 26, 2016) vs UT Martin (Aug 27, 2016)

vs Binghamton (Aug 27, 2016) at Col. of Charleston (Aug 26, 2016) vs UT Martin (Aug 27, 2016)

vs UT Martin (Aug 27, 2016) vs Binghamton (Aug 27, 2016) at Col. of Charleston (Aug 26, 2016)

vs Binghamton (Aug 27, 2016) vs UT Martin (Aug 27, 2016) at Col. of Charleston (Aug 26, 2016)

vs Binghamton (Aug 27, 2016) vs UT Martin (Aug 27, 2016) at Col. of Charleston (Aug 26, 2016)

vs Binghamton (Aug 27, 2016) vs UT Martin (Aug 27, 2016) at Col. of Charleston (Aug 26, 2016)

at Col. of Charleston (Aug 26, 2016) vs Binghamton (Aug 27, 2016) vs UT Martin (Aug 27, 2016)

at Col. of Charleston (Aug 26, 2016) vs Binghamton (Aug 27, 2016) vs UT Martin (Aug 27, 2016)

63

SEPTEMBER 2-3 (CAROLINA CLASSIC)

0

# INDIVIDUAL MATCH RECORDS

FAROLINA

		KILLS			5 ODT 3.5 AT	THES (MINIMUM OF ATTACK	c)
		3-SET MATCHES		Rank	5-SET MATO Name	CHES (MINIMUM 25 ATTACK: Opponent (Date)	S) (K-E-A) Pct.
Rank	Name	Opponent (Date)	Kills	1.	Sam Alban	New Mexico (9/8/2000)	( <b>K-E-A</b> ) <b>FCL</b> (19-3-28) .571
1.	Shonda Cole	Georgia (11/15/2006)	27	2.	Niece Curry	Clemson (9/10/2002)	. ,
2.	Amy Iannoccari	Kentucky (10/30/1994)	23		,		(15-1-25).560
2. 3.	Shonda Cole	Arkansas (10/27/2006)	23	3.	Sarah Blomgren	Mississippi State (10/4/2014	(20-2-33) .545
5. 4.			22	4.	Belita Salters	UNLV (8/30/2008)	(21-2-35) .543
4.	6x, Last: Juliette Thé	wenin Montana (8/26/2011)	21	5.	Belita Salters	Rhode Island (9/5/2008)	(17-2-28) .536
D 1	N	4-SET MATCHES	77-11			ASSISTS	
Rank	Name	Opponent (Date)	Kills			<b>3-SET MATCHES</b>	
1.	Shonda Cole	Florida (9/17/2006)	35	Rank	Name	Opponent (Date)	Assists
2.		College of Charleston $(11/22/2006)$	29	1.	Megan Hosp	LSU (9/22/2000)	64
,	Shonda Cole	Tennessee (11/12/2006)	29	2.	Ashley Edlund	Kentucky (10/20/1995)	59
4.	Hannah Lawing	Harvard (9/12/2009)	28	3.	Megan Hosp	Tennessee (11/3/2000)	55
	Amy Iannoccari	Florida (11/13/1994)	28	4.	Jodi Thompson	Kentucky (10/30/1994)	54
		5-SET MATCHES		5.	Ashley Edlund	Arkansas (11/22/1997)	53
Rank	Name	Opponent (Date)	Kills		Kelly Morrow	Appalachian State (9/24/1993)	53
		TCU (8/25/2006)					
1. 2.	Shonda Cole Shonda Cole		37		<b>N</b> 7	4-SET MATCHES	
Ζ.		Auburn (9/15/2006)	36	Rank	Name	Opponent (Date)	Assists
4	Shonda Cole	Clemson $(8/31/2006)$	36	1.	Megan Hosp	Arkansas (9/24/2000)	72
4.	Shonda Cole	St. John's (9/8/2006)	32	2.	Ashley Edlund	Mississippi State (9/27/1996)	71
	Lori Rowe	Louisville (10/28/1983)	32	3.	Ashley Edlund	Alabama (10/6/1996)	70
					Ashley Edlund	Georgia (11/12/1995)	70
		ATTACKS 3-SET MATCHES		5.	Megan Hosp	Auburn (10/22/1999)	69
Rank	Name	Opponent (Date)	Attacks			5-SET MATCHES	
1.	Cally Plummer	Tennessee (11/3/2000)	54	Rank	Name	Opponent (Date)	Assists
2.	Amy Iannoccari	Kentucky (10/30/1994)	53	1.		George Washington (11/12/1988)	84
3.	Shonda Cole	Kentucky (10/8/2006)	52	2.	/	North Carolina State (11/7/1986)	74
<i>4</i> .	Juliette Thévenin	Montana (8/26/2011)	50	3.	Megan Hosp	Northern Illinois (9/8/2000)	65
1.	Kori Ermigarat	Xavier (9/1/1995)	50	3. 4.	4x, Last: Iris Santos	Auburn (10/22/2006)	64
	Rom Emilgarat	Xavier ()/1/1//////		4.	4x, Last. Ills Sailtos	Aubum (10/22/2000)	04
Dent	Name	4-SET MATCHES	A ++ <b>1</b>			ACES	
Rank		<b>Opponent (Date)</b>	Attacks			3-SET MATCHES	
1.	Shonda Cole	Tennessee $(11/12/2006)$	73	Rank	Name	Opponent (Date)	Aces
2.	Shonda Cole	North Carolina $(11/27/2004)$	72	1.	Megan Hosp	Creighton (9/7/2002)	8
3.	3x, Last: Shonda Cole	College of Charleston (11/22/2006)	65		Cally Plummer	Auburn (10/11/1998)	8
		5 OFT MATCHES		3.	Ashley Edlund	Alabama (10/9/1998)	7
D 1.	Name	5-SET MATCHES	A ++ 1	4.	6x, Last: Taylor Bruns	Alabama (11/6/2011)	6
Rank		Opponent (Date)	Attacks				
1.	Kori Ermigarat	Maryland (9/16/1995)	75			4-SET MATCHES	
2.	3x, Last: Juliette Thé		73	Rank	Name	Opponent (Date)	Aces
	Juliette Thévenin	Alabama (11/16/2012)	73	1.	Cally Plummer	Clemson (10/10/2001)	8
~	Amy Iannoccari	Louisiana Tech (9/19/1992)	73		Amy Collinsworth	Jacksonville (9/6/1991)	8
5.	Shonda Cole	Auburn (9/15/2006)	71	3.	6x, Last: Jordan Brado	sky The Citadel (9/26/2010)	6
	H	HITTING PERCENTAGE				5-SET MATCHES	
		TCHES (MINIMUM 15 ATTACKS		Rank	Name	<b>Opponent</b> (Date)	Aces
Rank	Name	<b>Opponent</b> (Date)	(K-E-A) Pct.	1.	Lori Rowe	Cincinnati (10/29/1983)	9
1.	Lori Rowe	Appalachian State (9/17/1983)	(21-1-23) .870	2.	Taylor Bruns	BYU (8/28/2010)	6
2.	Belita Salters	Mississippi State (11/23/2008)	(15-0-19) .789		Shonda Cole	Alabama (10/1/2006)	6
3.	Lori Rowe	East Carolina (11/12/1983)	(11-0-15) .733		Kim DeNeve	Washington State (9/23/1988)	6
	Megan Laughlin	South Carolina State (10/23/2008)	(11-0-15) .733	5.	6x, Last: Shonda Cole	LSU (9/23/2005)	5
5.	Lori Rowe	Chattanooga (10/8/1983)	(12-0-17) .706				
	<b>4-SET MAA</b>	CHES (MINIMUM 20 ATTACKS	3)			DIGS 2-SET MATCHES	
		Opponent (Date)	(K-E-A) Pct.	D 1	Nama	3-SET MATCHES	D'
Rank			( <b>K-E-A</b> ) <b>PCL</b> (17-0-24) .708	Rank	Name Kori Empirement	Opponent (Date)	Digs
Rank	Name	Alabama (11/0/2015	U1/-U-241./U8	1.	Kori Ermigarat	Kentucky (10/20/1995)	30
1.	Darian Dozier	Alabama (11/8/2015 I SU (10/6/2002)		2	II	E	24
1. 2.	Darian Dozier Berna Dwyer	LSU (10/6/2002)	(17-0-25) .680	2.	Hannah Lawing	Furman (9/10/2010)	
1. 2. 3.	Darian Dozier Berna Dwyer Danika Taylor	LSU (10/6/2002) Mississippi State (9/25/1998)	(17-0-25) .680 (16-0-26) .615	2.	Kori Ermigarat	UNC Greensboro (9/6/1995)	26 26 26
1. 2.	Darian Dozier Berna Dwyer	LSU (10/6/2002)	(17-0-25) .680	2.	U		

SEP	TEM	BER	2-3	(CA	ROLI	NAC	LASS	IC)
					A REAL PROPERTY AND			

INDIVIDUAL	MATCH	RECO	RDS

		4-SET MATCHES	
Rank	Name	<b>Opponent</b> (Date)	Digs
1.	Mikaela Christiaansen	Georgia (11/23/2014)	33
2.	Yajaira Cadet	North Carolina (12/6/2002)	30
	Kori Ermigarat	Georgia (11/12/1995)	30
4.	3x, Last: Paige Wheeler	LŠU (11/13/2011)	28
		5-SET MATCHES	
Rank	Name	<b>Opponent</b> (Date)	Digs
1.	Hannah Lawing	Mississippi State (11/13/2010)	38
2.	Sarah Cline	Arkansas (11/2/2007)	36
	Jodi Thompson	Louisiana Tech (9/19/1992)	36
4.	Shani Abshier	Maryland (9/16/1995)	33
5.	Diane Denton	Florida (10/11/1988)	32
		BLOCK SOLOS	
		3-SET MATCHES	
Rank	Name	Opponent (Date)	Blocks
1.	Teresa Stenlund	Lipscomb (9/11/2010)	5
	Lori Rowe	Western Carolina (9/24/1983)	5
3.	5x, Last: Belita Salters	VCU (8/31/2007)	4
D 1	N	4-SET MATCHES	D1 1
Rank	Name	Opponent (Date)	Blocks
1.	Stephanie Pflughaupt	Charlotte (10/5/1988)	9
2.	Stephanie Pflughaupt	Rice (10/18/1986)	5
3.	Heather Larkin	Arkansas (10/5/1997)	4
F	Katie Gerst	UNC Asheville (9/25/1993)	4 3
5.	12x, Last: Darian Dozi	er Auburn (11/6/2015)	3
		5-SET MATCHES	
Rank	Name	Opponent (Date)	Blocks
1.	Juliette Thévenin	Alabama (11/16/2012)	4
1.	Lori Rowe	North Carolina (10/7/1983)	4
3.	8x, Last: Bethanie Thoma		3
5.	on, Lasti Detname moma	2 2000 Teline0500 Str (0,29,2012)	5
		BLOCK ASSISTS	
		<b>3-SET MATCHES</b>	
Rank	Name	<b>Opponent</b> (Date)	Blocks
1.	Lori Rowe Co	llege of Charleston (10/4/1983)	11
	Lori Rowe	Western Carolina (9/24/1983)	11
3.	4x, Last: Dee Dee Fort	man Kentucky (10/20/2005)	9
		• • • •	
		4-SET MATCHES	
Rank	Name	<b>Opponent</b> (Date)	Blocks
1.	Libby Ralston	Jacksonville (9/6/1991)	15
2.	Stephanie Pflughaupt	Georgia (9/14/1988)	13
3.	7x, Last: Belita Salters	North Carolina (9/10/2005)	10
		5-SET MATCHES	
Rank	Name	<b>Opponent</b> (Date)	Blocks
1.	Heather Larkin	Kentucky (10/7/1994)	12
2.	Jacqy Angermiller	Eastern Kentucky (9/19/2014)	11
	Crystal Johnson	St. John's (9/8/2006)	11
3.	6x, Last: Danika Taylo	r Michigan (9/17/1999)	10
		TOTAL BLOCKS	
р <b>і</b>	N	3-SET MATCHES	~ 1
Rank	Name	Opponent (Date)	Blocks
1.	Lori Rowe	Western Carolina (9/24/1983)	16
2. 3.	Dee Dee Fortman	Kentucky (10/20/1995)	12
	4x, Last: Dee Dee Fort	man Illinois State (12/4/1997)	10

		4-SET MATCHES	
Rank	Name	<b>Opponent</b> (Date)	Blocks
1.	Libby Ralston	Jacksonville (9/6/1991)	16
	Stephanie Pflughaupt	Georgia (9/14/1988)	16
3.	Lauren Ford	Mississippi (10/8/2004)	13
4.	Heather Larkin	Tennessee (10/14/1994)	12
	Katie Gerst	UNC Asheville (9/25/1993)	12
		5-SET MATCHES	
Rank	Name	<b>Opponent</b> (Date)	Blocks
1.	Crystal Johnson	St. John's (9/8/2006)	13
2.	Heather Larkin	Kentucky (10/7/1994)	12
	Lori Rowe	Memphis (11/22/1986)	12
4.	4x, Last: Jacqy Angermill	ler East. Kentucky (9/19/2014)	11

PLEASE NOTE: Box scores are only available from 1993 to the present. Limited historical records prior to 1993 were used to compile records as well.

Current players in *italics* 

C

			TE,	AM MATCH REC	CORDS			
	KILLS 3-SET MATCHES			ASSISTS 3-SET MATCHES			BLOCK SOLOS 3-SET MATCHES	
Rank	Opponent (Date)	Kills	Rank	Opponent (Date)	Assists	Rank	Opponent (Date)	Block Solos
1.	LSU (9/22/2000)	76	1.	LSU (9/22/2000)	73	1.	Mercer (9/3/2005)	9
2.	Tennessee (11/3/2000)	74	2.	Tennessee (11/3/2000)	69		College of Charleston (8/26/2016)	9
3.	Kentucky (10/20/1995)	69	3.	Kentucky (10/20/1995)	63	3.	Georgia (10/24/2002)	7
í.	Clemson (9/16/1998)	66	4.	Mississippi (11/21/1997)	60	4.	4x, Last: Lipscomb (9/11/2010)	6
	Arkansas (11/22/1997)	66	5.	Georgia (11/15/2006)	58			
				Mississippi State (11/3/2002)	58		4-SET MATCHES	
	4-SET MATCHES			<i>.</i>			Opponent (Date)	Block Solos
	Opponent (Date)	Kills		4-SET MATCHES		1.	Charlotte (10/5/1988)	17
1.	Georgia (11/12/1995)	88		Opponent (Date)	Assists	2.	Illinois-Chicago (9/7/1996)	12
2.	Arkansas (9/24/2000)	86	1.	Arkansas (9/24/2000)	81	3.	3x, Last: Dayton (8/29/2008)	8
3.	Florida (10/31/1997)	83	2.	Florida (9/17/2006)	76 74		5 CET MATCHES	
4.	4x, Last: Florida (9/17/2006)	82	3. 4.	Alabama (10/6/1996)	74 73	Deals	5-SET MATCHES	Block Solos
	5-SET MATCHES		4.	LSU (10/25/1996) Mississippi State (9/27/1996)	73 73	Rank 1.	<b>Opponent (Date)</b> Maryland (9/1/2007)	<b>Бюск зоюз</b> 7
Donk		Kills		Mississippi State (9/27/1996)	/3	2.	Mississippi State (10/15/2006)	6
<b>сапк</b> 1.	<b>Opponent (Date)</b> North Carolina State (11/7/1986)	99		5-SET MATCHES		۷.	Arkansas (9/25/2005)	6
1. 2.	Arkansas (11/23/1996)	86	Rank	Opponent (Date)	Assists		Memphis (11/22/1986)	6
2. 3.	4x, Last: Arkansas (11/2/2007)	85	1.	North Carolina State (11/7/1986)	95	5.	3x, Last: LSU (10/28/2007)	5
•	TA, LOST. $111$ Kallodo $(11/2/200/)$	60	2.	Arkansas (11/2/2007)	80	٦.	5A, Last. LOC (10/20/200/)	J
	ATTACKS		3.	Tennessee (11/1/2007)	80 79		BLOCK ASSISTS	
	3-SET MATCHES			Northern Illinois (9/8/2000)	79 79		3-SET MATCHES	
lank	Opponent (Date)	Attacks	5.	Auburn (9/14/2007)	76	Rank	Opponent (Date)	Block Assists
l.	Arkansas (11/22/1997)	179			, 0	1.	Tennessee (11/9/2005)	28
2.	Tennessee (11/3/2000)	177		ACES			Kentucky (10/20/1995)	28
3.	Mississippi State (10/8/1995)	171		3-SET MATCHES		3.	3x, Last: Auburn (10/31/2003)	26
4.	San Diego (9/13/2002)	166	Rank	Opponent (Date)	Aces	51		
5.	LSU (9/22/2000)	165	1.	Auburn (10/17/2004)	16		<b>4-SET MATCHES</b>	
				Alabama (9/29/2002)	16	Rank	Opponent (Date)	<b>Block Assists</b>
	4-SET MATCHES			Creighton (9/7/2002)	16	1.	Georgia (11/12/1995)	36
tank	Opponent (Date)	Attacks		Auburn (10/11/1998)	16	2.	Mississippi (10/8/2004)	34
Ι.	USF (9/17/1994)	235	5.	Auburn (9/27/2002)	15	3.	North Carolina (9/10/2005)	32
2.	Arkansas (9/24/2000)	223		Tennessee (10/26/1997)	15	4.	Kentucky (10/16/1998)	30
3.	Kentucky (10/22/1993)	220					Tennessee (10/14/1994)	30
4.	LSU (10/25/1996)	219		<b>4-SET MATCHES</b>				
5.	Mississippi State (9/27/1996)	218	Rank	Opponent (Date)	Aces		5-SET MATCHES	
	Georgia (11/12/1995)	218	1.	Jacksonville (9/6/1991)	22	Rank	Opponent (Date)	<b>Block Assists</b>
			2.	Kentucky (11/8/1998)	16	1.	College of Charleston (9/7/1991)	41
	5-SET MATCHES			Arkansas (10/5/1997)	16	2.	Kentucky (10/7/1994)	36
lank	Opponent (Date)	Attacks		Western Carolina (9/3/1993)	16	3.	Eastern Kentucky (9/19/2014)	34
1.	Northern Illinois (9/8/2000)	243	5.	Mississippi (10/12/1997)	15	,	College of Charleston (10/20/1993)	34
2.	Tennessee (11/11/2007)	241				4.	St. John's (9/8/2006)	30
,	Maryland (9/16/1995)	241		5-SET MATCHES		5.	5x, Last: Santa Clara (9/18/2003)	28
4.	Arkansas (11/2/2007)	234		Opponent (Date)	Aces		TOTAL BLOCKS	
5.	Arkansas (11/23/1996)	225	1.	Santa Clara (9/18/2003)	15		TOTAL BLOCKS	
	INTENC PERCENTA	C.F.		New Mexico (9/8/2000) Washington State (9/23/1988)	15	D 1	3-SET MATCHES	Total Blocks
	HITTING PERCENTA	GE	4.	George Washington (9/20/2003)	15 14	<b>капк</b> 1.	Opponent (Date) Kentucky (10/20/1995)	10tal blocks 18.0
Donly	3-SET MATCHES Opponent (Date)	(K-E-A) Pct.	5.	Indiana (9/13/2003)	14	2.	Mercer (9/3/2005)	17.0
l.	SC State (10/23/2008)	(50-3-80) .587	J.	Michigan (9/17/1999)	13	2. 3.	Tennessee (11/9/2005)	17.0
2.	Liberty (9/1/2000)	(62-7-98) .561		whengan ()/1//1999)	15	<i>4.</i>	College of Charleston (8/26/2016)	15.0
3.	Mississippi State (11/23/2008)	(48-3-84) .536		DIGS		5.	4x, Last: Winthrop (11/26/2005)	14.0
4.	Louisville (9/26/1986)	(N/A) .530		3-SET MATCHES		2.	in, 2001 ((intiliop (ii),200))	1110
1. 5.	Troy (9/7/2007)	(52-6-92) .500	Rank	Opponent (Date)	Digs		<b>4-SET MATCHES</b>	
	Auburn (9/27/2002)	(53-8-90) .500	1.	Mississippi State (10/8/1995)	96	Rank	Opponent (Date)	<b>Total Blocks</b>
		(		UNC Greensboro (9/6/1995)	96	1.	Tennessee (10/14/1994)	22.0
	<b>4-SET MATCHES</b>		3.	Kentucky (10/30/1994)	92	2.	Mississippi (10/8/2004)	21.0
Rank	Opponent (Date)	(K-E-A) Pct.	4.	Appalachian State (9/24/1993)	91		Georgia (11/12/1995)	21.0
1.	Mississippi State (9/25/1998)	(80-8-165) .436	5.	Mississippi State (11/17/1995)	89	4.	UNC Asheville (9/25/1993)	20.0
2.	American (9/7/1996)	(44-7-85) .435				5.	North Carolina (9/10/2005)	19.0
3.	Mississippi (10/16/2011)	(61-11-127) .394		<b>4-SET MATCHES</b>			American (12/5/2002)	19.0
4.	Arkansas (10/5/1997)	(73-7-170).388	Rank	Opponent (Date)	Digs			
5.	North Carolina (11/24/2001)	(78-18-160) .375	1.	Charlotte (10/26/1993)	120		5-SET MATCHES	
			2.	Mississippi State (9/27/1996)	118		Opponent (Date)	Total Blocks
	5-SET MATCHES		3.	LSU (10/25/1996)	113	1.	North Carolina (10/19/1988)	22.0
	Opponent (Date)	(K-E-A) Pct.	4.	Kentucky (10/22/1993)	110	2.	College of Charleston (9/7/1991)	21.5
1.	Arkansas (11/23/2012)	(68-17-143) .357	5.	Mississippi State (10/22/2000)	109	3.	College of Charleston (10/20/1993)	21.0
2.	Kentucky (10/24/1997)	(81-17-187) .342				4.	St. John's (9/8/2006)	20.0
3.	Michigan State (9/18/2004)	(64-17-143) .329		5-SET MATCHES	~.		Memphis (11/22/1986)	20.0
4.	Clemson (9/10/2002)	(74-22-162) .321		Opponent (Date)	Digs	DITAC	NOTE Burney 1 1110	· · · · · · · · ·
5.	ETSU (8/25/2012)	(70-21-165) .297	1.	Maryland (9/16/1995)	136		E NOTE: Box scores are only available from 1993	· ·
			2.	Mississippi State $(11/13/2010)$	114	itea histi	prical records prior to 1993 were used to compile r	cioras as well.
				George Washington $(11/12/1988)$	114			
			4.	Arkansas (11/2/2007)	108			
			5.	Tennessee (11/11/2007) Alabama (9/30/1994)	106 106			

1/5

OLIN

#### SEPTEMBER 2-3 (CAROLINA CLASSIC)

106

Alabama (9/30/1994)

6

SEPTEMBER 2-3 (CAROLINA CLASSIC)

0

			GLE-SEASON					
	SIDEOUT SCORING ERA	1	ASSISTS PER SET (Min. 1			SOLO BLOCKS		
	(THRU 2000)	Rank	Name (Year)	(A-SP) A/S	Rank	Name (Year)	Block Solo	
	/	1. 2.	Ashley Edlund (1997) Ashley Edlund (1995)	(1,276-99) 12.89 (1,404-110) 12.76	1. 2.	Stephanie Pflughaupt (1988) Lori Rowe (1985)	95 65	
	KILLS	3.	Megan Hosp (2000)	(1,280-101) 12.67	3.	Stephanie Pflughaupt (1987)	64	
ank	Name (Year) Kills	4.	Tammy Correll (1988)	(1,597-133) 12.01	4.	Libby Ralston (1990)	5	
1. 2.	Lori Rowe (1983) 553 Amy Iannoccari (1994) 542	5.	Tammy Correll (1989)	(1,137-98) 11.60		Stephanie Pflughaupt (1989)	50	
3.	Lori Rowe (1986) 497		1050					
4.	Lora Myers (1990) 484	Rank	ACES Name (Year)	Aces	Rank	BLOCK ASSISTS Name (Year)	Block Assist	
5.	Kori Ermigarat (1994) 477	1.	Teri Montoya (1983)	141	1.	Lori Rowe (1983)	195 195	
		2.	Cally Plummer (1998)	86	2.	Stephanie Pflughaupt (1988)	175	
) <b>1</b>	KILLS PER SET (Min. 125 Kills) Name (Year) (K-SP) K/S	3.	Shellie Higgins (1983)	80	3.	Sue Little (1983)	137	
l.	Lori Rowe (1983) (553-131) 4.22	4.	Kim Brown (1983)	77	4.	Amy Collinsworth (1991)	128	
2.	Lori Rowe (1986) (995-191) 1.22 (997-121) 4.11	5.	Teri Montoya (1984)	73	5.	Libby Ralston (1990)	11	
3.	Amy Iannoccari (1994) (542-132) 4.11		ACES PER SET (Min. 2	05 A aga)		TOTAL BLOCKS		
4.	Heather Larkin (1997) (380-95) 4.00	Rank	Name (Year)	(A-SP) A/S	Rank	Name (Year)	Total Block	
5.	Lora Myers (1990) (484-124) 3.90	1.	Teri Montoya (1983)	(141-131) 1.08	1.	Stephanie Pflughaupt (1988)	27	
	ATTACKS	2.	Cally Plummer (1998)	(86-111) 0.77	2.	Lori Rowe (1983)	24	
ank	ATTACKS Name (Year) Attacks	3.	Shellie Higgins (1983)	(80-131) 0.61	3.	Libby Ralston (1990)	17	
анк 1.	Attacks Amy Iannoccari (1994) 1,338	4.	Teri Montoya (1984)	(73-123) 0.59	4.	Amy Collinsworth (1991)	16	
2.	Caryn Case (1990) 1,281	5.	Kim Brown (1983)	(77-131) 0.59	5.	Sue Little (1983)	16	
3.	Kori Ermigarat (1994) 1,248		DICC				<b>DI I</b> \	
4.	Lora Myers (1990) 1,184	Rank	DIGS Name (Year)	Dim	Dente	BLOCKS PER SET (Min. 50		
5.	Lori Rowe (1983) 1,145	1.	Diane Denton (1987)	Digs 525	Rank	Name (Year) Stephanie Pflughaupt (1988)	(B-SP) B/ (270-131) 2.0	
~		2.	Kori Ermigarat (1994)	479	2.	Lori Rowe (1983)	(241-131) 2.0	
	IITTING PERCENTAGE (Min. 250 Attacks)	3.	Diane Denton (1988)	474	3.	Stephanie Pflughaupt (1989)	(159-99) 1.6	
ank	Name (Year) (K-E-A) Pct.	4.	Fernanda Laires (1996)	470	4.	Dee Dee Fortman (1995)	(117-77) 1.5	
1. 2.	Lori Rowe (1983) (553-53-1,145) .437 Lori Rowe (1985) (459-90-856) .431	5.	Kori Ermigarat (1995)	441	5.	Libby Ralston (1991)	(129-91) 1.4	
2. 3.	Ashley Edlund (1997) (132-16-282) .411							
4.	Stephanie Pflughaupt (1989) (305-70-587) .400				Note: Se	eason statistics were not kept until 1983	3.	
5.	Berna Dwyer (2000) (319-77-640) .378	Dent	DIGS PER SET (Min. 12 Name (Vac)					
		Rank	Name (Year) Diane Denton (1987)	(D-SP) D/S (525-114) 4.61				
	ASSISTS	2.	Kori Ermigarat (1995)	(441-102) 4.32				
ank	Name (Year) Assists	3.	Fernanda Laires (1996)	(470-110) 4.27				
1.	Tammy Correll (1988) 1,597	4.	Diane Denton (1988)	(474-115) 4.12				
2.	Tammy Correll (1990) 1,482	5.	Fernanda Laires (1997)	(369-98) 3.77				
3. 4.	Ashley Edlund (1995)         1,404           Julie Morrison (1986)         1,315							
	Shellie Higgins (1984) 1,301							
5.	Shellie Higgins (1984) 1,301							
	Shellie Higgins (1984)         1,301           RALLY SCORING ERA         //	7	ASSISTS PER SET (Min. 1	25 Assists)		BLOCK SOLOS		
	RALLY SCORING ERA	Rank	Name (Year)	(A-SP) A/S	Rank	Name (Year)	Block Solo	
	RALLY SCORING ERA (2001-)	1.	Name (Year) Megan Hosp (2002)	(A-SP) A/S (1,218-99) 12.30	1.	<b>Name (Year)</b> Belita Salters (2007)	3.	
5.	RALLY SCORING ERA (2001-) KILLS	1. 2.	<b>Name (Year)</b> Megan Hosp (2002) Megan Hosp (2001)	(A-SP) A/S (1,218-99) 12.30 (1,113-92) 12.10	1. 2.	<b>Name (Year)</b> Belita Salters (2007) Megan Laughlin (2007)	3. 2.	
5.	RALLY SCORING ERA (2001-) KILLS Name (Year) Kills	1. 2. 3.	<b>Name (Year)</b> Megan Hosp (2002) Megan Hosp (2001) Iris Santos (2006)	(A-SP) A/S (1,218-99) 12.30 (1,113-92) 12.10 (978-86) 11.37	1. 2. 3.	<b>Name (Year)</b> Belita Salters (2007) Megan Laughlin (2007) Darian Dozier (2015)	3 2 1	
5. ank 1.	RALLY SCORING ERA (2001-) KILLS Name (Year) Shonda Cole (2006) 703	1. 2. 3. 4.	Name (Year) Megan Hosp (2002) Megan Hosp (2001) Iris Santos (2006) B. Denson-Dorman (2008)	(A-SP) A/S (1,218-99) 12.30 (1,113-92) 12.10 (978-86) 11.37 (1,120-106) 10.57	1. 2. 3. 4.	Name (Year) Belita Salters (2007) Megan Laughlin (2007) Darian Dozier (2015) Nicole Miller (2005)	3. 2. 1. 1.	
5. ank 1. 2.	RALLY SCORING ERA (2001-) KILLS Name (Year) Shonda Cole (2006) Juliette Thévenin (2013) Kills	1. 2. 3.	<b>Name (Year)</b> Megan Hosp (2002) Megan Hosp (2001) Iris Santos (2006)	(A-SP) A/S (1,218-99) 12.30 (1,113-92) 12.10 (978-86) 11.37	1. 2. 3.	Name (Year) Belita Salters (2007) Megan Laughlin (2007) Darian Dozier (2015) Nicole Miller (2005) Nicce Curry (2002)	3. 2. 1. 1. 1. 1.	
5. ank 1. 2. 3.	RALLY SCORING ERA (2001-) KILLS Name (Year) Kills Shonda Cole (2006) 703 Juliette Thévenin (2013) 466 Juliette Thévenin (2012) 453	1. 2. 3. 4.	Name (Year) Megan Hosp (2002) Megan Hosp (2001) Iris Santos (2006) B. Denson-Dorman (2008)	(A-SP) A/S (1,218-99) 12.30 (1,113-92) 12.10 (978-86) 11.37 (1,120-106) 10.57	1. 2. 3. 4.	Name (Year) Belita Salters (2007) Megan Laughlin (2007) Darian Dozier (2015) Nicole Miller (2005) Niece Curry (2002) Niece Curry (2003)	3: 2: 1: 1: 1: 1: 1:	
5. ank 1. 2.	RALLY SCORING ERA (2001-) KILLS Name (Year) Shonda Cole (2006) Juliette Thévenin (2013) Kills	1. 2. 3. 4.	Name (Year) Megan Hosp (2002) Megan Hosp (2001) Iris Santos (2006) B. Denson-Dorman (2008) Aubrey Ezell (2015)	(A-SP) A/S (1,218-99) 12.30 (1,113-92) 12.10 (978-86) 11.37 (1,120-106) 10.57	1. 2. 3. 4.	Name (Year) Belita Salters (2007) Megan Laughlin (2007) Darian Dozier (2015) Nicole Miller (2005) Niece Curry (2002) Niece Curry (2003) Shonda Cole (2006)	3: 2: 14 17 19 19 19 19 19	
5. ank 1. 2. 3. 4.	RALLY SCORING ERA           (2001-)           KILLS           Name (Year)         Kills           Shonda Cole (2006)         703           Juliette Thévenin (2013)         466           Juliette Thévenin (2012)         453           Shonda Cole (2005)         414           Ivana Kujundzic (2008)         401	1. 2. 3. 4. 5.	Name (Year) Megan Hosp (2002) Megan Hosp (2001) Iris Santos (2006) B. Denson-Dorman (2008) Aubrey Ezell (2015) ACES	(A-SP) A/S (1,218-99) 12.30 (1,113-92) 12.10 (978-86) 11.37 (1,120-106) 10.57 (1,167-114) 10.24	1. 2. 3. 4.	Name (Year) Belita Salters (2007) Megan Laughlin (2007) Darian Dozier (2015) Nicole Miller (2005) Niece Curry (2002) Niece Curry (2003)	3. 2. 1 1 1 1 1 1 1 1	
5. ank 1. 2. 3. 4.	RALLY SCORING ERA           (2001-)           KILLS           Name (Year)         Kills           Shonda Cole (2006)         703           Juliette Thévenin (2013)         466           Juliette Thévenin (2012)         453           Shonda Cole (2005)         414           Ivana Kujundzic (2008)         401           KILLS PER SET (Min. 125 Kills)         500	1. 2. 3. 4. 5. <b>Rank</b>	Name (Year) Megan Hosp (2002) Megan Hosp (2001) Iris Santos (2006) B. Denson-Dorman (2008) Aubrey Ezell (2015) <b>ACES</b> Name (Year) Megan Hosp (2002) Cally Plummer (2001)	(A-SP) A/S (1,218-99) 12.30 (1,113-92) 12.10 (978-86) 11.37 (1,120-106) 10.57 (1,167-114) 10.24 Accs 53 50	1. 2. 3. 4.	Name (Year) Belita Salters (2007) Megan Laughlin (2007) Darian Dozier (2015) Nicole Miller (2005) Niece Curry (2002) Niece Curry (2003) Shonda Cole (2006) Ivana Kujundzic (2008)	3 2 1 1 1 1 1 1 1 1	
5. ank 1. 2. 3. 4. 5. ank	RALLY SCORING ERA (2001-) KILLS Name (Year) Kills Shonda Cole (2006) 703 Juliette Thévenin (2013) 466 Juliette Thévenin (2012) 453 Shonda Cole (2005) 414 Ivana Kujundzic (2008) 401 KILLS PER SET (Min. 125 Kills) Name (Year) (K-SP) K/S	1. 2. 3. 4. 5. <b>Rank</b> 1. 2.	Name (Year) Megan Hosp (2002) Megan Hosp (2001) Iris Santos (2006) B. Denson-Dorman (2008) Aubrey Ezell (2015) <b>ACES</b> Name (Year) Megan Hosp (2002) Cally Plummer (2001) Cally Plummer (2002)	(A-SP) A/S (1,218-99) 12.30 (1,113-92) 12.10 (978-86) 11.37 (1,120-106) 10.57 (1,167-114) 10.24 Aces 53 50 50	1. 2. 3. 4. 5.	Name (Year) Belita Salters (2007) Megan Laughlin (2007) Darian Dozier (2015) Nicole Miller (2005) Nicce Curry (2002) Niece Curry (2003) Shonda Cole (2006) Ivana Kujundzic (2008) Belita Salters (2008)	3. 2. 1' 1' 1 1 1 1 1 1 1	
5. ank 1. 2. 3. 4. 5. ank 1.	RALLY SCORING ERA           (2001-)           KILLS           Name (Year)         Kills           Shonda Cole (2006)         703           Juliette Thévenin (2013)         466           Juliette Thévenin (2012)         453           Shonda Cole (2005)         414           Ivana Kujundzic (2008)         401           KILLS PER SET (Min. 125 Kills)         Name (Year)         (K-SP) K/S           Shonda Cole (2006)         (703-122) 5.76	1. 2. 3. 4. 5. <b>Rank</b> 1.	Name (Year) Megan Hosp (2002) Megan Hosp (2001) Iris Santos (2006) B. Denson-Dorman (2008) Aubrey Ezell (2015) Aubrey Ezell (2015) ACES Name (Year) Megan Hosp (2002) Cally Plummer (2001) Cally Plummer (2002) Shonda Cole (2006)	(A-SP) A/S (1,218-99) 12.30 (1,113-92) 12.10 (978-86) 11.37 (1,120-106) 10.57 (1,167-114) 10.24 Aces 53 50 50 47	1. 2. 3. 4. 5.	Name (Year) Belita Salters (2007) Megan Laughlin (2007) Darian Dozier (2015) Nicole Miller (2005) Niece Curry (2002) Niece Curry (2003) Shonda Cole (2006) Ivana Kujundzic (2008) Belita Salters (2008) BLOCK ASSISTS Name (Year)	3. 2. 1: 1 1 1 1 1 1 1 1 1 1 1 1 1 1	
5. ank 1. 2. 3. 4. 5. ank 1. 2. ank 1. 2. 3. 4. 5.	RALLY SCORING ERA (2001-)           KILLS           Name (Year)         Kills           Shonda Cole (2006)         703           Juliette Thévenin (2013)         466           Juliette Thévenin (2012)         453           Shonda Cole (2005)         414           Ivana Kujundzic (2008)         401           KILLS PER SET (Min. 125 Kills)         Name (Year)           Shonda Cole (2006)         (703-122) 5.76           Juliette Thévenin (2013)         (466-102) 4.57	1. 2. 3. 4. 5. <b>Rank</b> 1. 2.	Name (Year) Megan Hosp (2002) Megan Hosp (2001) Iris Santos (2006) B. Denson-Dorman (2008) Aubrey Ezell (2015) <b>ACES</b> Name (Year) Megan Hosp (2002) Cally Plummer (2001) Cally Plummer (2002)	(A-SP) A/S (1,218-99) 12.30 (1,113-92) 12.10 (978-86) 11.37 (1,120-106) 10.57 (1,167-114) 10.24 Aces 53 50 50	1. 2. 3. 4. 5. <b>Rank</b> 1.	Name (Year) Belita Salters (2007) Megan Laughlin (2007) Darian Dozier (2015) Nicole Miller (2005) Niece Curry (2002) Niece Curry (2003) Shonda Cole (2006) Ivana Kujundzic (2008) Belita Salters (2008) BLOCK ASSISTS Name (Year) Darian Dozier (2014)	3. 2 11 1 1 1 1 1 1 1 2 <b>Block Assist</b> 12	
5. ank 1. 2. 3. 4. 5. ank 1. 2. 3. 4. 5. ank 1. 2. 3. 4. 5.	RALLY SCORING ERA (2001-)           KILLS           Name (Year)         Kills           Shonda Cole (2006)         703           Juliette Thévenin (2013)         466           Juliette Thévenin (2012)         453           Shonda Cole (2005)         414           Ivana Kujundzic (2008)         401           KILLS PER SET (Min. 125 Kills)         Name (Year)         (K-SP) K/S           Shonda Cole (2006)         (703-122) 5.76         Juliette Thévenin (2013)         (466-102) 4.57           Juliette Thévenin (2013)         (453-105) 4.31         (453-105) 4.31         300	1. 2. 3. 4. 5. <b>Rank</b> 1. 2.	Name (Year) Megan Hosp (2002) Megan Hosp (2001) Iris Santos (2006) B. Denson-Dorman (2008) Aubrey Ezell (2015) <b>ACES</b> Name (Year) Megan Hosp (2002) Cally Plummer (2001) Cally Plummer (2002) Shonda Cole (2006) Aubrey Ezell (2015)	(A-SP) A/S (1,218-99) 12.30 (1,113-92) 12.10 (978-86) 11.37 (1,120-106) 10.57 (1,167-114) 10.24 Accs 53 50 50 47 47	1. 2. 3. 4. 5.	Name (Year) Belita Salters (2007) Megan Laughlin (2007) Darian Dozier (2015) Nicole Miller (2005) Niece Curry (2002) Niece Curry (2003) Shonda Cole (2006) Ivana Kujundzic (2008) Belita Salters (2008) Belita Salters (2008) Belita Dozier (2014) Darian Dozier (2013)	3: 2, 11 12 12 12 12 12 Block Assist 12 10	
5. <b>mk</b> 1. 2. 3. 4. 5. <b>mk</b> 1. 2. 3. 4. 5. <b>mk</b>	RALLY SCORING ERA (2001-)           KILLS           Name (Year)         Kills           Shonda Cole (2006)         703           Juliette Thévenin (2013)         466           Juliette Thévenin (2012)         453           Shonda Cole (2005)         414           Ivana Kujundzic (2008)         401           KILLS PER SET (Min. 125 Kills)         Name (Year)         (K-SP) K/S           Name (Year)         (K-SP) K/S         5.76           Juliette Thévenin (2013)         (466-102) 4.57         Juliette Thévenin (2012)         453           Shonda Cole (2006)         (703-122) 5.76         Juliette Thévenin (2013)         (466-102) 4.53           Juliette Thévenin (2012)         (453-105) 4.31         Juliette Thévenin (2012)         453           Shonda Cole (2005)         (414-99) 4.18         50         50	1. 2. 3. 4. 5. <b>Rank</b> 1. 2. 4.	Name (Year) Megan Hosp (2002) Megan Hosp (2001) Iris Santos (2006) B. Denson-Dorman (2008) Aubrey Ezell (2015) <b>ECES</b> Name (Year) Megan Hosp (2002) Cally Plummer (2001) Cally Plummer (2001) Cally Plummer (2002) Shonda Cole (2006) Aubrey Ezell (2015) <b>ECES PER SET</b> (Min. 2	(A-SP) A/S (1,218-99) 12.30 (1,113-92) 12.10 (978-86) 11.37 (1,120-106) 10.57 (1,167-114) 10.24 Acces 53 50 50 47 47 47	1. 2. 3. 4. 5. <b>Rank</b> 1. 2.	Name (Year) Belita Salters (2007) Megan Laughlin (2007) Darian Dozier (2015) Nicole Miller (2005) Niece Curry (2002) Niece Curry (2003) Shonda Cole (2006) Ivana Kujundzic (2008) Belita Salters (2008) Belita Salters (2008) BLOCK ASSISTS Name (Year) Darian Dozier (2014) Darian Dozier (2013) Lauren Ford (2004)	3. 2. 1. 1 1 1 1 1 1 1 1 1 5 <b>Block Assist</b> 12 100 10	
5. <b>ank</b> 1. 2. 3. 4. 5. <b>ank</b> 1. 2. 3. 4. 5.	RALLY SCORING ERA (2001-)           KILLS           Name (Year)         Kills           Shonda Cole (2006)         703           Juliette Thévenin (2013)         466           Juliette Thévenin (2012)         453           Shonda Cole (2005)         414           Ivana Kujundzic (2008)         401           KILLS PER SET (Min. 125 Kills)         Name (Year)         (K-SP) K/S           Shonda Cole (2006)         (703-122) 5.76         Juliette Thévenin (2013)         (466-102) 4.57           Juliette Thévenin (2013)         (453-105) 4.31         (453-105) 4.31         300	1. 2. 3. 4. 5. <b>Rank</b> 1. 2. 4. <b>Rank</b>	Name (Year) Megan Hosp (2002) Megan Hosp (2001) Iris Santos (2006) B. Denson-Dorman (2008) Aubrey Ezell (2015) ACES Name (Year) Megan Hosp (2002) Cally Plummer (2001) Cally Plummer (2002) Shonda Cole (2006) Aubrey Ezell (2015) ACES PER SET (Min. 2 Name (Year)	(A-SP) A/S (1,218-99) 12.30 (1,113-92) 12.10 (978-86) 11.37 (1,120-106) 10.57 (1,167-114) 10.24 Aces 53 50 47 47 47 25 Aces) (A-SP) A/S	1. 2. 3. 4. 5. <b>Rank</b> 1. 2. 4.	Name (Year) Belita Salters (2007) Megan Laughlin (2007) Darian Dozier (2015) Nicole Miller (2005) Niece Curry (2002) Niece Curry (2003) Shonda Cole (2006) Ivana Kujundzic (2008) Belita Salters (2008) BLOCK ASSISTS Name (Year) Darian Dozier (2014) Darian Dozier (2014) Darian Dozier (2014) Lauren Ford (2004) Niece Curry (2002)	3 2 1 1 1 1 1 1 1 1 1 5 <b>Block Assist</b> 12 10 10 10 9	
5. ank 1. 2. 3. 4. 5. ank 1. 2. 3. 4. 5. ank 1. 2. 3. 4. 5.	RALLY SCORING ERA (2001-)           KILLS           Name (Year)         Kills           Shonda Cole (2006)         703           Juliette Thévenin (2013)         466           Juliette Thévenin (2012)         453           Shonda Cole (2005)         414           Ivana Kujundzic (2008)         401           KILLS PER SET (Min. 125 Kills)         Name (Year)         (K-SP) K/S           Name (Year)         (K-SP) K/S         5.76           Juliette Thévenin (2013)         (466-102) 4.57         Juliette Thévenin (2012)         453           Shonda Cole (2006)         (703-122) 5.76         Juliette Thévenin (2013)         (466-102) 4.53           Juliette Thévenin (2012)         (453-105) 4.31         Juliette Thévenin (2012)         453           Shonda Cole (2005)         (414-99) 4.18         50         50	1. 2. 3. 4. 5. <b>Rank</b> 1. 2. 4.	Name (Year) Megan Hosp (2002) Megan Hosp (2001) Iris Santos (2006) B. Denson-Dorman (2008) Aubrey Ezell (2015) <b>ECES</b> Name (Year) Megan Hosp (2002) Cally Plummer (2001) Cally Plummer (2001) Cally Plummer (2002) Shonda Cole (2006) Aubrey Ezell (2015) <b>ECES PER SET</b> (Min. 2	(A-SP) A/S (1,218-99) 12.30 (1,113-92) 12.10 (978-86) 11.37 (1,120-106) 10.57 (1,167-114) 10.24 Acces 53 50 50 47 47 47	1. 2. 3. 4. 5. <b>Rank</b> 1. 2.	Name (Year) Belita Salters (2007) Megan Laughlin (2007) Darian Dozier (2015) Nicole Miller (2005) Niece Curry (2002) Niece Curry (2003) Shonda Cole (2006) Ivana Kujundzic (2008) Belita Salters (2008) Belita Salters (2008) BLOCK ASSISTS Name (Year) Darian Dozier (2014) Darian Dozier (2014) Darian Dozier (2014) Darian Dozier (2014) Niece Curry (2002) Nicole Miller (2004)	3. 2 11 1 1 1 1 1 1 1 1 1 1 1 2 10 10 10 9 9 9	
5. <b>ank</b> 1. 2. 3. 4. 5. <b>ank</b> 1. 2. 3. 4. 5. <b>ank</b> 1. 2. 3. 4. 5. <b>ank</b> 1. 2. 3. 4. 5. <b>ank</b>	Name (Year)         Kills           Name (Year)         Kills           Name (Year)         Kills           Shonda Cole (2006)         703           Juliette Thévenin (2013)         466           Juliette Thévenin (2012)         453           Shonda Cole (2005)         414           Ivana Kujundzic (2008)         401           KILLS PER SET (Min. 125 Kills)         Name (Year)           Shonda Cole (2006)         (703-122) 5.76           Juliette Thévenin (2013)         (466-102) 4.57           Juliette Thévenin (2013)         (466-102) 4.57           Juliette Thévenin (2012)         (453-105) 4.31           Shonda Cole (2005)         (414-99) 4.18           Shonda Cole (2004)         (379-94) 4.03	1. 2. 3. 4. 5. <b>Rank</b> 1. 2. 4. <b>Rank</b> 1.	Name (Year) Megan Hosp (2002) Megan Hosp (2001) Iris Santos (2006) B. Denson-Dorman (2008) Aubrey Ezell (2015) <b>ACES</b> Name (Year) Megan Hosp (2002) Cally Plummer (2001) Cally Plummer (2002) Shonda Cole (2006) Aubrey Ezell (2015) <b>ACES PER SET (Min. 2</b> Name (Year) Cally Plummer (2002)	(A-SP) A/S (1,218-99) 12.30 (1,113-92) 12.10 (978-86) 11.37 (1,120-106) 10.57 (1,167-114) 10.24 Accs 53 50 47 47 47 25 Accs) (A-SP) A/S (50-88) 0.57	1. 2. 3. 4. 5. <b>Rank</b> 1. 2. 4.	Name (Year) Belita Salters (2007) Megan Laughlin (2007) Darian Dozier (2015) Nicole Miller (2005) Niece Curry (2002) Niece Curry (2003) Shonda Cole (2006) Ivana Kujundzic (2008) Belita Salters (2008) BLOCK ASSISTS Name (Year) Darian Dozier (2014) Darian Dozier (2014) Darian Dozier (2014) Lauren Ford (2004) Niece Curry (2002)	3: 22 14 15 19 19 19 19 19 10 10 10 10 10 10 10 10 10 10 10 10 10	
5. <b>ank</b> 1. 2. 3. 4. 5. <b>ank</b> 1. 2. 3. 4. 5. <b>ank</b> 1. 2. 3. 4. 5. <b>ank</b> 1. 2. 3. 4. 5. <b>ank</b>	Name (Year)         Kills           Name (Year)         Kills           Shonda Cole (2006)         703           Juliette Thévenin (2013)         466           Juliette Thévenin (2012)         453           Shonda Cole (2005)         414           Ivana Kujundzic (2008)         401           KILLS PER SET (Min. 125 Kills)         Name (Year)           Name (Year)         (K-SP) K/S           Shonda Cole (2006)         703-122) 5.76           Juliette Thévenin (2013)         (466-102) 4.57           Juliette Thévenin (2013)         (465-102) 4.57           Juliette Thévenin (2013)         (465-102) 4.57           Juliette Thévenin (2013)         (414-99) 4.18           Shonda Cole (2005)         (414-99) 4.18           Shonda Cole (2004)         (379-94) 4.03	1. 2. 3. 4. 5. <b>Rank</b> 1. 2. 4. <b>Rank</b> 1. 2.	Name (Year) Megan Hosp (2002) Megan Hosp (2001) Iris Santos (2006) B. Denson-Dorman (2008) Aubrey Ezell (2015) <b>ACES</b> Name (Year) Megan Hosp (2002) Cally Plummer (2002) Shonda Cole (2006) Aubrey Ezell (2015) <b>ACES PER SET</b> (Min. 2 Name (Year) Cally Plummer (2002) Cally Plummer (2002) Cally Plummer (2002) Cally Plummer (2002)	(A-SP) A/S (1,218-99) 12.30 (1,113-92) 12.10 (978-86) 11.37 (1,120-106) 10.57 (1,167-114) 10.24 Accs 53 50 50 47 47 47 25 Accs) (A-SP) A/S (50-88) 0.57 (50-92) 0.54	1. 2. 3. 4. 5. <b>Rank</b> 1. 2. 4.	Name (Year) Belita Salters (2007) Megan Laughlin (2007) Darian Dozier (2015) Nicole Miller (2005) Niece Curry (2002) Niece Curry (2003) Shonda Cole (2006) Ivana Kujundzic (2008) Belita Salters (2008) Belita Salters (2008) BLOCK ASSISTS Name (Year) Darian Dozier (2014) Darian Dozier (2014) Darian Dozier (2014) Darian Dozier (2014) Niece Curry (2002) Nicole Miller (2004)	3: 22 14 15 19 19 19 19 19 10 10 10 10 10 10 10 10 10 10 10 10 10	
5. ank 1. 2. 3. 4. 5. ank 1. 2. 3. 4. 5. ank 1. 2. 3. 4. 5. ank 1. 2. 3. 4. 5. ank 1. 2. 3. 4. 5. ank 1. 2. 3. 4. 5. ank 1. 2. 3. 4. 5. ank 1. 2. 3. 4. 5. ank 1. 2. 3. 4. 5. ank 1. 2. 3. 4. 5. ank 1. 2. 3. 4. 5. ank 1. 2. 3. 4. 5. ank 1. 2. 3. 4. 5. ank 1. 2. 3. 4. 5. 5. 5. 5. 5. 5. 5. 5. 5. 5	RALLY SCORING ERA (2001-)           KILLS           Name (Year)         Kills           Shonda Cole (2006)         703           Juliette Thévenin (2013)         466           Juliette Thévenin (2012)         453           Shonda Cole (2005)         414           Ivana Kujundzic (2008)         401           KILLS PER SET (Min. 125 Kills)         Name (Year)           Name (Year)         (K-SP) K/S           Shonda Cole (2006)         (703-122) 5.76           Juliette Thévenin (2013)         (466-102) 4.57           Juliette Thévenin (2013)         (466-102) 4.57           Juliette Thévenin (2012)         (453-105) 4.31           Shonda Cole (2005)         (414-99) 4.18           Shonda Cole (2004)         (379-94) 4.03           ATTACKS         Name (Year)         Attacks           Name (Year)         (Attacks           Name (Year)         (Attacks           Shonda Cole (2006)         1,541           Juliette Thévenin (2013)         1,173	1. 2. 3. 4. 5. <b>Rank</b> 1. 2. 4. <b>Rank</b> 1. 2. 3.	Name (Year) Megan Hosp (2002) Megan Hosp (2001) Iris Santos (2006) B. Denson-Dorman (2008) Aubrey Ezell (2015) <b>ACES</b> Name (Year) Megan Hosp (2002) Cally Plummer (2001) Cally Plummer (2002) Shonda Cole (2006) Aubrey Ezell (2015) <b>ACES PER SET</b> (Min. 2 Name (Year) Cally Plummer (2002) Cally Plummer (2001) Megan Hosp (2002)	(A-SP) A/S (1,218-99) 12.30 (1,113-92) 12.10 (978-86) 11.37 (1,120-106) 10.57 (1,167-114) 10.24 Acces 53 50 50 47 47 47 25 Acces) (A-SP) A/S (50-88) 0.57 (50-92) 0.54	1. 2. 3. 4. 5. <b>Rank</b> 1. 2. 4.	Name (Year) Belita Salters (2007) Megan Laughlin (2007) Darian Dozier (2015) Nicole Miller (2005) Niece Curry (2002) Niece Curry (2003) Shonda Cole (2006) Ivana Kujundzic (2008) Belita Salters (2008) Belock ASSISTS BLOCK ASSISTS Darian Dozier (2014) Darian Dozier (2014) Darian Dozier (2014) Darian Dozier (2014) Darian Dozier (2014) Darian Dozier (2014) Niece Curry (2002) Nicole Miller (2004) Belita Salters (2007) TOTAL BLOCKS Name (Year)	3 2 1 1 1 1 1 1 1 1 1 1 1 1 1 1 2 10 10 10 9 9 9 9 9	
5. ank 1. 2. 3. 4. 5. ank 1. 2. 3. 4. 5. ank 1. 2. 3. 4. 5. ank 1. 2. 3. 4. 5. ank 1. 2. 3. 4. 5. ank 1. 2. 3. 4. 5. 3. 4. 5. 3. 4. 5. 3. 4. 5. 3. 4. 5. 5. 3. 4. 5. 5. 5. 5. 5. 5. 5. 5. 5. 5	RALLY SCORING ERA (2001-)           KILLS           Name (Year)         Kills           Shonda Cole (2006)         703           Juliette Thévenin (2013)         466           Juliette Thévenin (2012)         453           Shonda Cole (2005)         414           Ivana Kujundzic (2008)         401           KILLS PER SET (Min. 125 Kills)           Name (Year)         (K-SP) K/S           Shonda Cole (2006)         703-122) 5.76           Juliette Thévenin (2013)         (466-102) 4.57           Juliette Thévenin (2013)         (466-102) 4.57           Juliette Thévenin (2012)         (414-99) 4.18           Shonda Cole (2005)         (414-99) 4.18           Shonda Cole (2004)         (379-94) 4.03 <b>Attacks</b> Name (Year) <b>Attacks</b> Shonda Cole (2006)         1,574           Juliette Thévenin (2013)         1,173           Shonda Cole (2006)         1,574           Juliette Thévenin (2013)         1,173	1. 2. 3. 4. 5. <b>Rank</b> 1. 2. 4. <b>Rank</b> 1. 2. 4.	Name (Year) Megan Hosp (2002) Megan Hosp (2001) Iris Santos (2006) B. Denson-Dorman (2008) Aubrey Ezell (2015) <b>ACES</b> Name (Year) Megan Hosp (2002) Cally Plummer (2002) Shonda Cole (2006) Aubrey Ezell (2015) <b>ACES PER SET</b> (Min. 2 Name (Year) Cally Plummer (2002) Cally Plummer (2001) Megan Hosp (2002) Aubrey Ezell (2015) Megan Laughlin (2007)	(A-SP) A/S (1,218-99) 12.30 (1,113-92) 12.30 (978-86) 11.37 (1,120-106) 10.57 (1,167-114) 10.24 Acces 53 50 47 47 47 25 Aces) (A-SP) A/S (50-88) 0.57 (50-92) 0.54 (53-99) 0.54 (47-114) 0.41	1. 2. 3. 4. 5. <b>Rank</b> 1. 2. 4. 5. <b>Rank</b> 1.	Name (Year) Belita Salters (2007) Megan Laughlin (2007) Darian Dozier (2015) Nicole Miller (2005) Niece Curry (2002) Niece Curry (2003) Shonda Cole (2006) Ivana Kujundzic (2008) Belita Salters (2008) Belita Salters (2008) Belita Salters (2008) Darian Dozier (2014) Darian Dozier (2014) Darian Dozier (2004) Nicole Miller (2004) Belita Salters (2007) CDTAL BLOCKS Name (Year) Darian Dozier (2014)	3. 2 11: 11 1 1 1 1 1 1 1 1 1 1 1 1 1 1 1	
5. <b>ank</b> 1. 2. 3. 4. 5. <b>mk</b> 1. 2. 3. 4. 5. <b>mk</b> 1. 2. 3. 4. 5. <b>mk</b> 1. 2. 3. 4. 5. <b>mk</b> 1. 2. 3. 4. 5. <b>mk</b> 1. 2. 3. 4. 5. <b>mk</b> 1. 2. 3. 4. 5. <b>mk</b> 1. 2. 3. 4. 5. <b>mk</b> 4. 5. <b>mk</b> 4. 5. <b>mk</b> 4. 5. <b>mk</b> 4. 5. <b>mk</b> 4. 5. <b>mk</b> 4. 5. <b>mk</b> 4. 5. <b>mk</b> 4. 5. <b>mk</b> 4. 5. <b>mk</b> 4. 5. <b>mk</b> 4. 5. <b>mk</b> 4. 5. <b>mk</b> 4. 5. <b>mk</b> 4. 5. <b>mk</b> 4. 5. <b>mk</b> 4. 5. <b>mk</b> 5. <b>mk</b> 5. <b>mk</b> 5. <b>mk</b> 5. <b>mk</b> 5. <b>mk</b> 5. <b>mk</b> 5. <b>mk</b> 5. <b>mk</b> 5. <b>mk</b> 5. <b>mk</b> 5. <b>mk</b> 5. <b>mk</b> 5. <b>mk</b> 5. <b>mk</b> 5. <b>mk</b> 5. <b>mk</b> 5. <b>mk</b> 5. <b>mk</b> 5. <b>mk</b> 5. <b>mk</b> 5. <b>mk</b> 5. <b>mk</b> 5. <b>mk</b> 5. <b>mk</b> 5. <b>mk</b> 5. <b>mk</b> 5. <b>mk</b> 5. <b>mk</b> 5. <b>mk</b> 5. <b>mk</b> 5. <b>mk</b> 5. <b>mk</b> 5. <b>mk</b> 5. <b>mk</b> 5. <b>mk</b> 5. <b>mk</b> 5. <b>mk</b> 5. <b>mk</b> 5. <b>mk</b> 5. <b>mk</b> 5. <b>mk</b> 5. <b>mk</b> 5. <b>mk</b> 5. <b>mk</b> 5. <b>mk</b> 5. <b>mk</b> 5. <b>mk</b> 5. <b>mk</b> 5. <b>mk</b> 5. <b>mk</b> 5. <b>mk</b> 5. <b>mk</b> 5. <b>mk</b> 5. <b>mk</b> 5. <b>mk</b> 5. <b>mk</b> 5. <b>mk</b> 5. <b>mk</b> 5. <b>mk</b> 5. <b>mk</b> 5. <b>mk</b> 5. <b>mk</b> 5. <b>mk</b> 5. <b>mk</b> 5. <b>mk</b> 5. <b>mk</b> 5. <b>mk</b> 5. <b>mk</b> 5. <b>mk</b> 5. <b>mk</b> 5. <b>mk</b> 5. <b>mk</b> 5. <b>mk</b> 5. <b>mk</b> 5. <b>mk</b> 5. <b>mk</b> 5. <b>mk</b> 5. <b>mk</b> 5. <b>mk</b> 5. <b>mk</b> 5. <b>mk</b> 5. <b>mk</b> 5. <b>mk</b> 5. <b>mk</b> 5. <b>mk</b> 5. <b>mk</b> 5. <b>mk</b> 5. <b>mk</b> 5. <b>mk</b> 5. <b>mk</b> 5. <b>mk</b> 5. <b>mk</b> 5. <b>mk</b> 5. <b>mk</b> 5. <b>mk</b> 5. <b>mk</b> 5. <b>mk</b> 5. <b>mk</b> 5. <b>mk</b> 5. <b>mk</b> 5. <b>mk</b> 5. <b>mk</b> 5. <b>mk</b> 5. <b>mk</b> 5. <b>mk</b> 5. <b>mk</b> 5. <b>mk</b> 5. <b>mk</b> 5. <b>mk</b> 5. <b>mk</b> 5. <b>mk</b> 5. <b>mk</b> 5. <b>mk</b> 5. <b>mk</b> 5. <b>mk</b> 5. <b>mk</b> 5. <b>mk</b> 5. <b>mk</b> 5. <b>mk</b> 5. <b>mk</b> 5. <b>mk</b> 5. <b>mk</b> 5. <b>mk</b> 5. <b>mk</b> 5. <b>mk</b> 5. <b>mk</b> 5. <b>mk</b> 5. <b>mk</b> 5. <b>mk</b> 5. <b>mk</b> 5. <b>mk</b> 5. <b>mk</b> 5. <b>mk</b> 5. <b>mk</b> 5. <b>mk</b> 5. <b>mk</b> 5. <b>mk</b> 5. <b>mk</b> 5. <b>mk</b> 5. <b>mk</b> 5. <b>mk</b> 5. <b>mk</b> 5. <b>mk</b> 5. <b>mk</b> 5. <b>mk</b> 5. <b>mk</b> 5. <b>mk</b> 5. <b>mk</b> 5. <b>mk</b> 5. <b>mk</b> 5. <b>mk</b> 5. <b>mk</b> 5. <b>mk</b> 5. <b>mk</b> 5. <b>mk</b> 5. <b>mk</b> 5. <b>mk</b> 5. <b>mk</b> 5. <b>mk</b> 5. <b>mk</b> 5. <b>mk</b> 5. <b>mk</b> 5. <b>mk</b> 5. <b>mk</b> <b>mk</b> 5. <b>mk</b> 5. <b>mk</b> 5. <b>mk</b> 5. <b>mk</b> <b></b>	RALLY SCORING ERA           (2001-)           KILLS           Name (Year)         Kills           Shonda Cole (2006)         703           Juliette Thévenin (2013)         466           Juliette Thévenin (2012)         453           Shonda Cole (2005)         414           Ivana Kujundzic (2008)         401           KILLS PER SET (Min. 125 Kills)         Name (Year)         (K-SP) K/S           Shonda Cole (2006)         (703-122) 5.76         Juliette Thévenin (2013)         (466-102) 4.57           Juliette Thévenin (2012)         (453-105) 4.31         Shonda Cole (2005)         (414-99) 4.18           Shonda Cole (2004)         (379-94) 4.03         Attacks           Mame (Year)         Attacks         Shonda Cole (2006)         1.541           Juliette Thévenin (2013)         1.173         Juliette Thévenin (2013)         1.173           Juliette Thévenin (2013)         1.173         Juliette Thévenin (2012)         1.067	1. 2. 3. 4. 5. <b>Rank</b> 1. 2. 4. <b>Rank</b> 1. 2. 3. 4. 5.	Name (Year) Megan Hosp (2002) Megan Hosp (2001) Iris Santos (2006) B. Denson-Dorman (2008) Aubrey Ezell (2015) <b>ACES</b> Name (Year) Megan Hosp (2002) Cally Plummer (2001) Cally Plummer (2002) Shonda Cole (2006) Aubrey Ezell (2015) <b>ACES PER SET</b> (Min. 2 Name (Year) Cally Plummer (2002) Cally Plummer (2002) Cally Plummer (2002) Cally Plummer (2001) Megan Hosp (2002) Aubrey Ezell (2015) Megan Laughlin (2007)	(A-SP) A/S (1,218-99) 12.30 (1,113-92) 12.10 (978-86) 11.37 (1,120-106) 10.57 (1,167-114) 10.24 Acces 53 50 50 47 47 47 25 Acces) (A-SP) A/S (50-88) 0.57 (50-92) 0.54 (53-99) 0.54 (47-114) 0.41 (42-106) 0.40	1. 2. 3. 4. 5. <b>Rank</b> 1. 2. 4. 5. <b>Rank</b> 1. 2.	Name (Year) Belita Salters (2007) Megan Laughlin (2007) Darian Dozier (2015) Nicole Miller (2005) Nicoce Curry (2002) Niece Curry (2003) Shonda Cole (2006) Ivana Kujundzic (2008) Belita Salters (2008) Belita Salters (2008) BELOCK ASSISTS Name (Year) Darian Dozier (2014) Darian Dozier (2004) Niece Curry (2002) Nicole Miller (2004) Belita Salters (2007) TOTAL BLOCKS Name (Year) Darian Dozier (2014) Balta Salters (2007)	3 2 1 1 1 1 1 1 1 1 1 1 1 1 1 1 1 1 1 1	
5. ank 1. 2. 3. 4. 5. ank 1. 2. 3. 4. 5. ank 1. 2. 3. 4. 5. ank 1. 2. 3. 4. 5. ank 1. 2. 3. 4. 5. ank 1. 2. 3. 4. 5. ank 1. 2. 3. 4. 5. ank 1. 2. 3. 4. 5. ank 1. 2. 3. 4. 5. 3. 4. 5. 3. 4. 5. 5. ank 1. 2. 3. 4. 5. 5. ank 1. 2. 3. 4. 5. 5. ank 1. 2. 3. 4. 5. 5. ank 1. 2. 3. 4. 5. 5. 5. 5. 5. 5. 5. 5. 5. 5	RALLY SCORING ERA (2001-)           KILLS           Name (Year)         Kills           Shonda Cole (2006)         703           Juliette Thévenin (2013)         466           Juliette Thévenin (2012)         453           Shonda Cole (2005)         414           Ivana Kujundzic (2008)         401           KILLS PER SET (Min. 125 Kills)           Name (Year)         (K-SP) K/S           Shonda Cole (2006)         703-122) 5.76           Juliette Thévenin (2013)         (466-102) 4.57           Juliette Thévenin (2013)         (466-102) 4.57           Juliette Thévenin (2012)         (414-99) 4.18           Shonda Cole (2005)         (414-99) 4.18           Shonda Cole (2004)         (379-94) 4.03 <b>Attacks</b> Name (Year) <b>Attacks</b> Shonda Cole (2006)         1,574           Juliette Thévenin (2013)         1,173           Shonda Cole (2006)         1,574           Juliette Thévenin (2013)         1,173	1. 2. 3. 4. 5. <b>Rank</b> 1. 2. 4. <b>Rank</b> 1. 2. 4. 5. <b>Rank</b>	Name (Year) Megan Hosp (2002) Megan Hosp (2001) Iris Santos (2006) B. Denson-Dorman (2008) Aubrey Ezell (2015) ACES Name (Year) Megan Hosp (2002) Cally Plummer (2001) Cally Plummer (2002) Shonda Cole (2006) Aubrey Ezell (2015) ACES PER SET (Min. 2 Name (Year) Cally Plummer (2002) Cally Plummer (2002) Cally Plummer (2002) Cally Plummer (2001) Megan Hosp (2002) Aubrey Ezell (2015) Megan Laughlin (2007) DIGS Name (Year)	(A-SP) A/S (1,218-99) 12.30 (1,113-92) 12.30 (978-86) 11.37 (1,120-106) 10.57 (1,167-114) 10.24 Acces 53 50 47 47 47 25 Aces) (A-SP) A/S (50-88) 0.57 (50-92) 0.54 (53-99) 0.54 (53-99) 0.54 (47-114) 0.41 (42-106) 0.40	1. 2. 3. 4. 5. <b>Rank</b> 1. 2. 4. 5. <b>Rank</b> 1. 2. 3.	Name (Year) Belita Salters (2007) Megan Laughlin (2007) Darian Dozier (2015) Nicole Miller (2005) Niece Curry (2002) Niece Curry (2003) Shonda Cole (2006) Ivana Kujundzic (2008) Belita Salters (2008) BELOCK ASSISTS Mame (Year) Darian Dozier (2014) Darian Dozier (2014) Darian Dozier (2004) Niece Curry (2002) Nicole Miller (2004) Belita Salters (2007) CTAL BLOCKS Name (Year) Darian Dozier (2014) Belita Salters (2007) Lauren Ford (2004)	3 2 1 1 1 1 1 1 1 1 1 1 1 1 1 1 1 1 1 1	
5. <b>mk</b> 1. 2. 3. 4. 5. <b>mk</b> 1. 2. 3. 4. 5. <b>mk</b> 1. 2. 3. 4. 5. <b>mk</b> 1. 2. 3. 4. 5. <b>mk</b> 1. 2. 3. 4. 5. <b>mk</b> 1. 2. 3. 4. 5. <b>mk</b> 1. 2. 3. 4. 5. <b>mk</b> 5. <b>mk</b> 5. <b>mk</b> 5. <b>mk</b> 5. <b>mk</b> 5. <b>mk</b> 5. <b>mk</b> 5. <b>mk</b> 5. <b>mk</b> 5. <b>mk</b> 5. <b>mk</b> 5. <b>mk</b> 5. <b>mk</b> 5. <b>mk</b> 5. <b>mk</b> 5. <b>mk</b> 5. <b>mk</b> 5. <b>mk</b> 5. <b>mk</b> 5. <b>mk</b> 5. <b>mk</b> 5. <b>mk</b> 5. <b>mk</b> 5. <b>mk</b> 5. <b>mk</b> 5. <b>mk</b> 5. <b>mk</b> 5. <b>mk</b> 5. <b>mk</b> 5. <b>mk</b> 5. <b>mk</b> 5. <b>mk</b> 5. <b>mk</b> 5. <b>mk</b> 5. <b>mk</b> 5. <b>mk</b> 5. <b>mk</b> 5. <b>mk</b> 5. <b>mk</b> 5. <b>mk</b> 5. <b>mk</b> 5. <b>mk</b> 5. <b>mk</b> 5. <b>mk</b> 5. <b>mk</b> 5. <b>mk</b> 5. <b>mk</b> 5. <b>mk</b> 5. <b>mk</b> 5. <b>mk</b> 5. <b>mk</b> 5. <b>mk</b> 5. <b>mk</b> 5. <b>mk</b> 5. <b>mk</b> 5. <b>mk</b> 5. <b>mk</b> 5. <b>mk</b> 5. <b>mk</b> 5. <b>mk</b> 5. <b>mk</b> 5. <b>mk</b> 5. <b>mk</b> 5. <b>mk</b> 5. <b>mk</b> 5. <b>mk</b> 5. <b>mk</b> 5. <b>mk</b> 5. <b>mk</b> 5. <b>mk</b> 5. <b>mk</b> 5. <b>mk</b> 5. <b>mk</b> 5. <b>mk</b> 5. <b>mk</b> 5. <b>mk</b> 5. <b>mk</b> 5. <b>mk</b> 5. <b>mk</b> 5. <b>mk</b> 5. <b>mk</b> 5. <b>mk</b> 5. <b>mk</b> 5. <b>mk</b> 5. <b>mk</b> 5. <b>mk</b> 5. <b>mk</b> 5. <b>mk</b> 5. <b>mk</b> 5. <b>mk</b> 5. <b>mk</b> 5. <b>mk</b> 5. <b>mk</b> 5. <b>mk</b> 5. <b>mk</b> 5. <b>mk</b> 5. <b>mk</b> 5. <b>mk</b> 5. <b>mk</b> 5. <b>mk</b> 5. <b>mk</b> 5. <b>mk</b> 5. <b>mk</b> 5. <b>mk</b> 5. <b>mk</b> 5. <b>mk</b> 5. <b>mk</b> 5. <b>mk</b> 5. <b>mk</b> 5. <b>mk</b> 5. <b>mk</b> 5. <b>mk</b> 5. <b>mk</b> 5. <b>mk</b> 5. <b>mk</b> 5. <b>mk</b> 5. <b>mk</b> 5. <b>mk</b> 5. <b>mk</b> 5. <b>mk</b> 5. <b>mk</b> 5. <b>mk</b> 5. <b>mk</b> 5. <b>mk</b> 5. <b>mk</b> 5. <b>mk</b> 5. <b>mk</b> 5. <b>mk</b> 5. <b>mk</b> 5. <b>mk</b> 5. <b>mk</b> 5. <b>mk</b> 5. <b>mk</b> 5. <b>mk</b> 5. <b>mk</b> 5. <b>mk</b> 5. <b>mk</b> 5. <b>mk</b> 5. <b>mk</b> 5. <b>mk</b> 5. <b>mk</b> 5. <b>mk</b> 5. <b>mk</b> 5. <b>mk</b> 5. <b>mk</b> 5. <b>mk</b> 5. <b>mk</b> 5. <b>mk</b> 5. <b>mk</b> 5. <b>mk</b> 5. <b>mk</b> 5. <b>mk</b> 5. <b>mk</b> 5. <b>mk</b> 5. <b>mk</b> 5. <b>mk</b> 5. <b>mk</b> 5. <b>mk</b> 5. <b>mk</b> 5. <b>mk</b> 5. <b>mk</b> 5. <b>mk</b> 5. <b>mk</b> 5. <b>mk</b> 5. <b>mk</b> 5. <b>mk</b> 5. <b>mk</b> 5. <b>mk</b> 5. <b>mk</b> 5. <b>mk</b> 5. <b>mk</b> 5. <b>mk</b> 5. <b>mk</b> 5. <b>mk</b> 5. <b>mk</b> 5. <b>mk</b> 5. <b>mk</b> 5. <b>mk</b> 5. <b>mk</b> 5. <b>mk</b> 5. <b>mk</b> 5. <b>mk</b> 5. <b>mk</b> 5. <b>mk</b> 5. <b>mk</b> 5. <b>mk</b> 5. <b>mk</b> 5. <b>mk</b> 5. <b>mk</b> 5. <b>mk</b> <b>mk</b> 5. <b>mk</b> 5. <b>mk</b> 5. <b>mk</b> 5. <b>mk</b> 5.	Name (Year)         Kills           Name (Year)         Kills           Name (Year)         Kills           Shonda Cole (2006)         703           Juliette Thévenin (2013)         466           Juliette Thévenin (2012)         453           Shonda Cole (2005)         414           Ivana Kujundzic (2008)         401           KILLS Pare SET (Min. 125 Kills)         Mame (Year)           Name (Year)         (K-SP) K/S           Shonda Cole (2006)         (703-122) 5.76           Juliette Thévenin (2013)         (466-102) 4.57           Juliette Thévenin (2013)         (466-102) 4.57           Juliette Thévenin (2013)         (414-99) 4.18           Shonda Cole (2005)         (414-99) 4.18           Shonda Cole (2004)         (379-94) 4.03 <b>ATTACKS</b> Mame (Year)         Attacks           Shonda Cole (2005)         1,541           Juliette Thévenin (2013)         1,173           Juliette Thévenin (2013)         1,173           Juliette Thévenin (2013)         1,073           Yana Kujundzic (2008)         1,051           Koko Atoa-Williams (2014)         991	1. 2. 3. 4. 5. <b>Rank</b> 1. 2. 4. <b>Rank</b> 1. 2. 3. 4. 5. <b>Rank</b>	Name (Year) Megan Hosp (2002) Megan Hosp (2001) Iris Santos (2006) B. Denson-Dorman (2008) Aubrey Ezell (2015) <b>ACES</b> Name (Year) Megan Hosp (2002) Cally Plummer (2001) Cally Plummer (2002) Shonda Cole (2006) Aubrey Ezell (2015) <b>ACES PER SET</b> (Min. 2 Name (Year) Cally Plummer (2002) Cally Plummer (2002) Cally Plummer (2001) Megan Hosp (2002) Aubrey Ezell (2015) Megan Laughlin (2007) DIGS Name (Year) Mikaela Christiaansen (2014)	(A-SP) A/S (1,218-99) 12.30 (1,113-92) 12.30 (978-86) 11.37 (1,120-106) 10.57 (1,167-114) 10.24 Accs 53 50 47 47 47 25 Accs) (A-SP) A/S (50-88) 0.57 (50-92) 0.54 (47-114) 0.41 (42-106) 0.40 Digs 535	1. 2. 3. 4. 5. <b>Rank</b> 1. 2. 4. 5. <b>Rank</b> 1. 2. 4. 5.	Name (Year) Belita Salters (2007) Megan Laughlin (2007) Darian Dozier (2015) Nicole Miller (2005) Niece Curry (2002) Niece Curry (2003) Shonda Cole (2006) Ivana Kujundzic (2008) Belita Salters (2008) BELOCK ASSISTS BLOCK ASSISTS Darian Dozier (2014) Darian Dozier (2014) Darian Dozier (2014) Darian Dozier (2014) Niece Curry (2002) Nicole Miller (2004) Belita Salters (2007) TOTAL BLOCKS Name (Year) Darian Dozier (2014) Belita Salters (2007) Lauren Ford (2004) Belita Salters (2007)	3 2 1 1 1 1 1 1 1 1 1 1 1 1 1 1 1 1 1 1	
5. ank 1. 2. 3. 4. 5. ank 1. 2. 3. 4. 5. ank 1. 2. 3. 4. 5. ank 1. 2. 3. 4. 5. ank 1. 2. 3. 4. 5. ank 1. 2. 3. 4. 5. ank 1. 2. 3. 4. 5. ank 1. 2. 3. 4. 5. ank 1. 2. 3. 4. 5. ank 1. 2. 3. 4. 5. ank 1. 2. 3. 4. 5. ank 1. 2. 3. 4. 5. ank 1. 2. 3. 4. 5. ank 1. 2. 3. 4. 5. ank 1. 2. 3. 4. 5. ank 1. 2. 3. 4. 5. 5. ank 1. 2. 3. 4. 5. 5. 5. 5. 5. 5. 5. 5. 5. 5	RALLY SCORING ERA (2001-)           KILLS           Name (Year)         Kills           Shonda Cole (2006)         703           Juliette Thévenin (2013)         466           Juliette Thévenin (2012)         453           Shonda Cole (2005)         414           Ivana Kujundzic (2008)         401           KILLS PER SET (Min. 125 Kills)           Name (Year)         (K-SP) K/S           Shonda Cole (2006)         (703-122) 5.76           Juliette Thévenin (2013)         466-102) 4.57           Juliette Thévenin (2013)         (465-102) 4.57           Juliette Thévenin (2012)         (414-99) 4.18           Shonda Cole (2005)         (414-99) 4.18           Shonda Cole (2004)         (379-94) 4.03           ATTACKS           Name (Year)         Attacks           Shonda Cole (2006)         1,541           Juliette Thévenin (2013)         1,173           Juliette Thévenin (2013)         1,173           Juliette Thévenin (2012)         1,073           Ivana Kujundzic (2008)         1,051           Koko Atoa-Williams (2014)         991	1. 2. 3. 4. 5. <b>Rank</b> 1. 2. 4. <b>Rank</b> 1. 2. 3. 4. 5. <b>Rank</b> 1. 2. 3. 4. 5.	Name (Year) Megan Hosp (2002) Megan Hosp (2001) Iris Santos (2006) B. Denson-Dorman (2008) Aubrey Ezell (2015) <b>ACES</b> Name (Year) Megan Hosp (2002) Cally Plummer (2001) Cally Plummer (2002) Shonda Cole (2006) Aubrey Ezell (2015) <b>ACES PER SET (Min. 2</b> Name (Year) Cally Plummer (2002) Cally Plummer (2001) Megan Hosp (2002) Aubrey Ezell (2015) Megan Laughlin (2007) <b>DIGS</b> Name (Year) Mikaela Christiaansen (2014) Hannah Lawing (2010)	(A-SP) A/S (1,218-99) 12.30 (1,113-92) 12.30 (978-86) 11.37 (1,120-106) 10.57 (1,167-114) 10.24 Accs 53 50 47 47 47 25 Accs) (A-SP) A/S (50-88) 0.57 (50-92) 0.54 (53-99) 0.55 (53-99) 0.55 (53-99) 0.56	1. 2. 3. 4. 5. <b>Rank</b> 1. 2. 4. 5. <b>Rank</b> 1. 2. 3.	Name (Year) Belita Salters (2007) Megan Laughlin (2007) Darian Dozier (2015) Nicole Miller (2005) Niece Curry (2002) Niece Curry (2003) Shonda Cole (2006) Ivana Kujundzic (2008) Belita Salters (2008) BELOCK ASSISTS Mame (Year) Darian Dozier (2014) Darian Dozier (2014) Darian Dozier (2004) Niece Curry (2002) Nicole Miller (2004) Belita Salters (2007) CTAL BLOCKS Name (Year) Darian Dozier (2014) Belita Salters (2007) Lauren Ford (2004)	3 2 1 1 1 1 1 1 1 1 1 1 1 1 1 1 1 1 1 1	
5. ank 1. 2. 3. 4. 5. ank 1. 5. 5. ank 5. ank 1. 5. 5. ank 5. ank 1. 5. 5. 5. 5. 5. 5. 5. 5. 5. 5	Name (Year)         Kills           Name (Year)         Kills           Shonda Cole (2006)         703           Juliette Thévenin (2013)         466           Juliette Thévenin (2012)         453           Shonda Cole (2005)         414           Ivana Kujundzic (2008)         401           KILLS PER SET (Min. 125 Kills)         Name (Year)         (K-SP) K/S           Name (Year)         (K-SP) K/S           Juliette Thévenin (2013)         (466-102) 4.57           Juliette Thévenin (2012)         (453-105) 4.31           Shonda Cole (2006)         (703-122) 5.76           Juliette Thévenin (2012)         (463-102) 4.43           Shonda Cole (2006)         (379-94) 4.03           Litte Thévenin (2012)         (414-99) 4.18           Shonda Cole (2006)         1,541           Juliette Thévenin (2013)         1,173           Juliette Thévenin (2013)         1,173           Juliette Thévenin (2012)         1,051           Ivana Kujundzic (2008)         1,051           Koko Atoa-Williams (2014)         991           HTTING PERCENTAGE (Min. 300 Attacks)         Name (Year)         (K-E-A) Pct.	1. 2. 3. 4. 5. <b>Rank</b> 1. 2. 4. <b>Rank</b> 1. 2. 3. 4. 5. <b>Rank</b> 1. 2. 3. 4. 5.	Name (Year) Megan Hosp (2002) Megan Hosp (2001) Iris Santos (2006) B. Denson-Dorman (2008) Aubrey Ezell (2015) <b>ACES</b> Name (Year) Megan Hosp (2002) Cally Plummer (2001) Cally Plummer (2002) Shonda Cole (2006) Aubrey Ezell (2015) <b>ACES PER SET</b> (Min. 2 Name (Year) Cally Plummer (2002) Cally Plummer (2002) Megan Hosp (2002) Aubrey Ezell (2015) Megan Laughlin (2007) <b>DIGS</b> Name (Year) Mikaela Christiaansen (2014) Hannah Lawing (2010) Sarah Cline (2009)	(A-SP) A/S $(1,218-99) 12.30$ $(1,113-92) 12.10$ $(978-86) 11.37$ $(1,120-106) 10.57$ $(1,167-114) 10.24$ Acces 53 50 50 47 47 47 25 Acces) (A-SP) A/S (50-88) 0.57 (50-92) 0.54 (53-99) 0.54 (47-114) 0.41 (42-106) 0.40 Digs 535 523 498	1. 2. 3. 4. 5. <b>Rank</b> 1. 2. 4. 5. <b>Rank</b> 1. 2. 4. 5.	Name (Year) Belita Salters (2007) Megan Laughlin (2007) Darian Dozier (2015) Nicole Miller (2005) Nicoce Curry (2002) Niece Curry (2003) Shonda Cole (2006) Ivana Kujundzic (2008) Belita Salters (2008) Belita Salters (2008) Belita Salters (2014) Darian Dozier (2014) Darian Dozier (2014) Niece Curry (2002) Nicole Miller (2004) Belita Salters (2007) Darian Dozier (2014) Belita Salters (2007) Lauren Ford (2004) Belita Salters (2007) Lauren Ford (2004) Belita Salters (2007) Lauren Ford (2004) Darian Dozier (2014) Belita Salters (2007) Lauren Ford (2004) Darian Dozier (2013) Niece Curry (2002)	3. 2 11. 11 1 1 1 1 1 1 1 1 1 1 10 10 10 10 10 1	
5. ank 1. 2. 3. 4. 5. ank 1. 2. 3. 4. 5. ank 1. 2. 3. 4. 5. ank 1. 2. 3. 4. 5. ank 1. 2. 3. 4. 5. ank 1. 2. 3. 4. 5. ank 1. 2. 3. 4. 5. ank 1. 2. 3. 4. 5. ank 1. 2. 3. 4. 5. ank 1. 2. 3. 4. 5. ank 1. 2. 3. 4. 5. ank 1. 2. 3. 4. 5. ank 1. 2. 3. 4. 5. ank 1. 2. 3. 4. 5. ank 1. 2. 3. 4. 5. 5. ank 1. 2. 5. 5. 5. 5. 5. 5. 5. 5. 5. 5	RALLY SCORING ERA (2001-)           KILLS           Name (Year)         Kills           Shonda Cole (2006)         703           Juliette Thévenin (2013)         466           Juliette Thévenin (2012)         453           Shonda Cole (2005)         414           Ivana Kujundzic (2008)         401           KILLS PER SET (Min. 125 Kills)           Name (Year)         (K-SP) K/S           Shonda Cole (2006)         (703-122) 5.76           Juliette Thévenin (2013)         466-102) 4.57           Juliette Thévenin (2013)         (465-102) 4.57           Juliette Thévenin (2012)         (414-99) 4.18           Shonda Cole (2005)         (414-99) 4.18           Shonda Cole (2004)         (379-94) 4.03           ATTACKS           Name (Year)         Attacks           Shonda Cole (2006)         1,541           Juliette Thévenin (2013)         1,173           Juliette Thévenin (2013)         1,173           Juliette Thévenin (2012)         1,073           Ivana Kujundzic (2008)         1,051           Koko Atoa-Williams (2014)         991	1. 2. 3. 4. 5. <b>Rank</b> 1. 2. 4. <b>Rank</b> 1. 2. 3. 4. 5. <b>Rank</b> 1. 2. 3. 4. 5.	Name (Year) Megan Hosp (2002) Megan Hosp (2001) Iris Santos (2006) B. Denson-Dorman (2008) Aubrey Ezell (2015) <b>ACES</b> Name (Year) Megan Hosp (2002) Cally Plummer (2001) Cally Plummer (2002) Shonda Cole (2006) Aubrey Ezell (2015) <b>ACES PER SET (Min. 2</b> Name (Year) Cally Plummer (2002) Cally Plummer (2001) Megan Hosp (2002) Aubrey Ezell (2015) Megan Laughlin (2007) <b>DIGS</b> Name (Year) Mikaela Christiaansen (2014) Hannah Lawing (2010)	(A-SP) A/S (1,218-99) 12.30 (1,113-92) 12.30 (978-86) 11.37 (1,120-106) 10.57 (1,167-114) 10.24 Accs 53 50 47 47 47 25 Accs) (A-SP) A/S (50-88) 0.57 (50-92) 0.54 (53-99) 0.55 (53-99) 0.55 (53-99) 0.56	1. 2. 3. 4. 5. <b>Rank</b> 1. 2. 4. 5. <b>Rank</b> 1. 2. 4. 5.	Name (Year) Belita Salters (2007) Megan Laughlin (2007) Darian Dozier (2015) Nicole Miller (2005) Niece Curry (2002) Niece Curry (2003) Shonda Cole (2006) Ivana Kujundzic (2008) Belita Salters (2008) BELOCK ASSISTS BLOCK ASSISTS Darian Dozier (2014) Darian Dozier (2014) Darian Dozier (2014) Darian Dozier (2014) Niece Curry (2002) Nicole Miller (2004) Belita Salters (2007) TOTAL BLOCKS Name (Year) Darian Dozier (2014) Belita Salters (2007) Lauren Ford (2004) Belita Salters (2007)	3. 2 11: 1 1 1 1 1 1 1 1 1 1 1 1 1 1 1 1 1	
5. ank 1. 2. 3. 4. 5. ank 1. 2. 3. 4. 5. ank 1. 2. 3. 4. 5. ank 1. 2. 3. 4. 5. ank 1. 2. 3. 4. 5. ank 1. 2. 3. 4. 5. ank 1. 2. 3. 4. 5. ank 1. 2. 3. 4. 5. ank 1. 2. 3. 4. 5. ank 1. 2. 3. 4. 5. ank 1. 2. 3. 4. 5. ank 1. 2. 3. 4. 5. ank 1. 2. 3. 4. 5. ank 1. 2. 3. 4. 5. ank 1. 2. 3. 4. 5. ank 1. 2. 3. 4. 5. 5. ank 1. 2. 3. 4. 5. 5. 5. 5. 5. 5. 5. 5. 5. 5	RALLY SCORING ERA (2001-)           KILLS           Name (Year)         Kills           Shonda Cole (2006)         703           Juliette Thévenin (2013)         466           Juliette Thévenin (2012)         453           Shonda Cole (2005)         414           Ivana Kujundzic (2008)         401           KILLS PER SET (Min. 125 Kills)         Name (Year)         (K-SP) K/S           Shonda Cole (2006)         (703-122) 5.76         Juliette Thévenin (2013)         (466-102) 4.57           Juliette Thévenin (2012)         (453-105) 4.31         Shonda Cole (2005)         (414-99) 4.18           Shonda Cole (2004)         (379-94) 4.03         Attacks         Shonda Cole (2006)         1,541           Juliette Thévenin (2013)         1,173         Juliette Thévenin (2013)         1,173         Juliette Thévenin (2012)         1,0073           Ivana Kujundzic (2008)         1,051         1,073         1,073         Juliette Thévenin (2012)         1,073           Ivana Kujundzic (2008)         1,051         1,073         1,073         1,073           Ivana Kujundzic (2008)         1,051         1,073         1,073         1,073           Ivana Kujundzic (2008)         1,051         1,073         1,073         1,073<	1. 2. 3. 4. 5. <b>Rank</b> 1. 2. 4. <b>Rank</b> 1. 2. 3. 4. 5. <b>Rank</b> 1. 2. 3. 4. 5.	Name (Year) Megan Hosp (2002) Megan Hosp (2001) Iris Santos (2006) B. Denson-Dorman (2008) Aubrey Ezell (2015) <b>ACES</b> Name (Year) Megan Hosp (2002) Cally Plummer (2001) Cally Plummer (2001) Cally Plummer (2002) Shonda Cole (2006) Aubrey Ezell (2015) <b>ACES PER SET</b> (Min. 2 Name (Year) Cally Plummer (2002) Cally Plummer (2002) Cally Plummer (2001) Megan Hosp (2002) Aubrey Ezell (2015) Megan Laughlin (2007) <b>DIGS</b> Name (Year) Mikaela Christiaansen (2014) Hannah Lawing (2010) Sarah Cline (2009) Paige Wheeler (2011) Paige Wheeler (2012)	(A-SP) A/S $(1,218-99) 12.30$ $(1,113-92) 12.10$ $(978-86) 11.37$ $(1,120-106) 10.57$ $(1,167-114) 10.24$ Acces $53$ $50$ $50$ $47$ $47$ $47$ $47$ $55 Acces)$ $(A-SP) A/S$ $(50-88) 0.57$ $(50-92) 0.54$ $(47-114) 0.41$ $(42-106) 0.40$ Digs $535$ $523$ $498$ $475$ $414$	1. 2. 3. 4. 5. <b>Rank</b> 1. 2. 4. 5. <b>Rank</b> 1. 2. 3. 4. 5.	Name (Year) Belita Salters (2007) Megan Laughlin (2007) Darian Dozier (2015) Nicole Miller (2005) Niece Curry (2002) Niece Curry (2003) Shonda Cole (2006) Ivana Kujundzic (2008) Belita Salters (2008) BELOCK ASSISTS Name (Year) Darian Dozier (2014) Darian Dozier (2014) Darian Dozier (2004) Niece Curry (2002) Nicole Miller (2004) Belita Salters (2007) Darian Dozier (2014) Belita Salters (2007) Lauren Ford (2004) Darian Dozier (2014) Belita Salters (2007) Lauren Ford (2004) Darian Dozier (2013) Niece Curry (2002) BLOCKS PER SET (Min. 50	3. 2 11. 11 1 1 1 1 1 1 1 12 10 10 10 10 10 9 9 9 9 9 9 9 9 7 7 0 10 10 10 10 10 10 10 10 10 10 10 10 1	
5. mnk 1. 2. 3. 4. 5. mnk 1. 2. 5. mnk 1. 5. mnk 1. 5. The formula form	RALLY SCORING ERA           (2001-)           KILLS           Name (Year)         Kills           Shonda Cole (2006)         703           Juliette Thévenin (2013)         466           Juliette Thévenin (2012)         453           Shonda Cole (2005)         414           Ivana Kujundzic (2008)         401           KILLS PER SET (Min. 125 Kills)         Name (Year)         (K-SP) K/S           Shonda Cole (2006)         (703-122) 5.76         Juliette Thévenin (2013)         (466-102) 4.57           Juliette Thévenin (2012)         (453-105) 4.31         Shonda Cole (2005)         (414-9) 4.18           Shonda Cole (2006)         (379-94) 4.03         Attacks           Shonda Cole (2006)         1,541         Juliette Thévenin (2013)         1,173           Shonda Cole (2006)         1,541         Juliette Thévenin (2012)         1,073           Ivana Kujundzic (2008)         1,051         Koko Atoa-Williams (2014)         991           ITTING PERCENTAGE (Min. 300 Attacks)         Name (Year)         (K-EA) Pct.           Niece Curry (2002)         (335-69-658). 404         Belita Salters (2007)         (29-81-65). 354           Berna Dwyer (2002)         (299-81-65). 354         Beltra Salters (2007)         306-89-657). 33	1. 2. 3. 4. 5. <b>Rank</b> 1. 2. 4. <b>Rank</b> 1. 2. 3. 4. 5. <b>Rank</b> 1. 2. 3. 4. 5.	Name (Year) Megan Hosp (2002) Megan Hosp (2001) Iris Santos (2006) B. Denson-Dorman (2008) Aubrey Ezell (2015) <b>ACES</b> Name (Year) Megan Hosp (2002) Cally Plummer (2001) Cally Plummer (2002) Shonda Cole (2006) Aubrey Ezell (2015) <b>ACES PER SET (Min. 2</b> Name (Year) Cally Plummer (2002) Cally Plummer (2002) Cally Plummer (2002) Cally Plummer (2002) Cally Plummer (2002) Cally Plummer (2002) Cally Plummer (2002) Megan Hosp (2002) Aubrey Ezell (2015) Megan Laughlin (2007) <b>DIGS</b> Name (Year) Mikaela Christiaansen (2014) Hannah Lawing (2010) Sarah Cline (2009) Paige Wheeler (2011) Paige Wheeler (2012)	(A-SP) A/S (1,218-99) 12.30 (1,113-92) 12.10 (978-86) 11.37 (1,120-106) 10.57 (1,167-114) 10.24 Acces 53 50 47 47 47 25 Acces) (A-SP) A/S (50-88) 0.57 (50-92) 0.54 (53-99) 0.54 (47-114) 0.41 (42-106) 0.40 Digs 535 523 498 475 414	1. 2. 3. 4. 5. <b>Rank</b> 1. 2. 4. 5. <b>Rank</b> 1. 2. 4. 5. <b>Rank</b>	Name (Year) Belita Salters (2007) Megan Laughlin (2007) Darian Dozier (2015) Nicole Miller (2005) Niece Curry (2002) Niece Curry (2003) Shonda Cole (2006) Ivana Kujundzic (2008) Belita Salters (2008) BELOCK ASSISTS Name (Year) Darian Dozier (2014) Darian Dozier (2014) Darian Dozier (2014) Darian Dozier (2014) Niece Curry (2002) Nicole Miller (2004) Belita Salters (2007) TOTAL BLOCKS Name (Year) Darian Dozier (2014) Belita Salters (2007) Lauren Ford (2004) Darian Dozier (2013) Niece Curry (2002) BLOCKS PER SET (Min. 50 Name (Year)	3 2 1 1 1 1 1 1 1 1 1 1 1 10 10 10 10 9 9 9 9	
5. ank 1. 2. 3. 4. 5. 5. 5. 5. 5. 5. 5. 5. 5. 5	RALLY SCORING ERA (2001-)           KILLS           Name (Year)         Kills           Shonda Cole (2006)         703           Juliette Thévenin (2013)         466           Juliette Thévenin (2012)         453           Shonda Cole (2005)         414           Ivana Kujundzic (2008)         401           KILLS PER SET (Min. 125 Kills)           Name (Year)         (K-SP) K/S           Shonda Cole (2006)         (703-122) 5.76           Juliette Thévenin (2013)         466-102) 4.57           Juliette Thévenin (2013)         (466-102) 4.57           Juliette Thévenin (2012)         (414-99) 4.18           Shonda Cole (2006)         (703-122) 5.76           Juliette Thévenin (2013)         (414-99) 4.18           Shonda Cole (2006)         (73-124) 5.76           Juliette Thévenin (2013)         (173)           Shonda Cole (2006)         1,541           Juliette Thévenin (2013)         1,173           Juliette Thévenin (2013)         1,173           Juliette Thévenin (2012)         1,073           Ivana Kujundzic (2008)         1,051           Koko Atoa-Williams (2014)         991            (338-80-64).389 </td <td>1. 2. 3. 4. 5. <b>Rank</b> 1. 2. 4. <b>Rank</b> 1. 2. 3. 4. 5. <b>Rank</b> 1. 2. 3. 4. 5. <b>Rank</b> 1. 2. 3. 4. 5. <b>Rank</b> 1. 2. 3. 4. 5. 5. <b>Rank</b> 1. 2. 5. 5. <b>Rank</b> 1. 2. 5. 5. <b>Rank</b> 1. 2. 5. 5. <b>Rank</b> 1. 2. 5. 5. <b>Rank</b> 1. 2. 5. 5. <b>Rank</b> 1. 5. 5. <b>Rank</b> 1. 5. 5. <b>Rank</b> 1. 5. 5. <b>Rank</b> 1. 5. 5. <b>Rank</b> 1. 5. 5. 5. <b>Rank</b> 1. 5. 5. 5. 5. 5. 5. 5. 5. 5. 5. 5. 5. 5.</td> <td>Name (Year) Megan Hosp (2002) Megan Hosp (2001) Iris Santos (2006) B. Denson-Dorman (2008) Aubrey Ezell (2015) ACES Name (Year) Megan Hosp (2002) Cally Plummer (2001) Cally Plummer (2002) Shonda Cole (2006) Aubrey Ezell (2015) ACES PER SET (Min. 2 Name (Year) Cally Plummer (2002) Cally Plummer (2002) Cally Plummer (2002) Cally Plummer (2002) Cally Plummer (2001) Megan Hosp (2002) Aubrey Ezell (2015) Megan Laughlin (2007) DIGS Name (Year) Mikaela Christiaansen (2014) Hannah Lawing (2010) Sarah Cline (2009) Paige Wheeler (2011) Paige Wheeler (2012) DIGS PER SET (Min. 12 Name (Year)</td> <td>(A-SP) A/S (1,218-99) 12.30 (1,113-92) 12.30 (978-86) 11.37 (1,120-106) 10.57 (1,167-114) 10.24 Acces 53 50 47 47 47 25 Aces) (A-SP) A/S (50-88) 0.57 (50-98) 0.54 (53-99) 0.54 (53-99) 0.54 (47-114) 0.41 (42-106) 0.40 Digs 535 523 498 475 414</td> <td>1. 2. 3. 4. 5. <b>Rank</b> 1. 2. 4. 5. <b>Rank</b> 1. 2. 3. 4. 5. <b>Rank</b> 1. 2. 3. 3. 4. 5.</td> <td>Name (Year) Belita Salters (2007) Megan Laughlin (2007) Darian Dozier (2015) Nicole Miller (2005) Niece Curry (2002) Niece Curry (2003) Shonda Cole (2006) Ivana Kujundzic (2008) Belita Salters (2008) BELOCK ASSISTS Name (Year) Darian Dozier (2014) Darian Dozier (2014) Darian Dozier (2013) Lauren Ford (2004) Niece Curry (2002) Nicole Miller (2004) Belita Salters (2007) Lauren Ford (2004) Darian Dozier (2014) Belita Salters (2007) Lauren Ford (2004) Darian Dozier (2013) Niece Curry (2002) BELOCKS PER SET (Min. 50 Name (Year) Belita Salters (2005) Lauren Ford (2004) Belita Salters (2005) Lauren Ford (2004) Belita Salters (2007)</td> <td>3 2 1 1 1 1 1 1 1 1 1 1 1 1 1 1 1 1 1 1</td>	1. 2. 3. 4. 5. <b>Rank</b> 1. 2. 4. <b>Rank</b> 1. 2. 3. 4. 5. <b>Rank</b> 1. 2. 3. 4. 5. <b>Rank</b> 1. 2. 3. 4. 5. <b>Rank</b> 1. 2. 3. 4. 5. 5. <b>Rank</b> 1. 2. 5. 5. <b>Rank</b> 1. 2. 5. 5. <b>Rank</b> 1. 2. 5. 5. <b>Rank</b> 1. 2. 5. 5. <b>Rank</b> 1. 2. 5. 5. <b>Rank</b> 1. 5. 5. <b>Rank</b> 1. 5. 5. <b>Rank</b> 1. 5. 5. <b>Rank</b> 1. 5. 5. <b>Rank</b> 1. 5. 5. 5. <b>Rank</b> 1. 5. 5. 5. 5. 5. 5. 5. 5. 5. 5. 5. 5. 5.	Name (Year) Megan Hosp (2002) Megan Hosp (2001) Iris Santos (2006) B. Denson-Dorman (2008) Aubrey Ezell (2015) ACES Name (Year) Megan Hosp (2002) Cally Plummer (2001) Cally Plummer (2002) Shonda Cole (2006) Aubrey Ezell (2015) ACES PER SET (Min. 2 Name (Year) Cally Plummer (2002) Cally Plummer (2002) Cally Plummer (2002) Cally Plummer (2002) Cally Plummer (2001) Megan Hosp (2002) Aubrey Ezell (2015) Megan Laughlin (2007) DIGS Name (Year) Mikaela Christiaansen (2014) Hannah Lawing (2010) Sarah Cline (2009) Paige Wheeler (2011) Paige Wheeler (2012) DIGS PER SET (Min. 12 Name (Year)	(A-SP) A/S (1,218-99) 12.30 (1,113-92) 12.30 (978-86) 11.37 (1,120-106) 10.57 (1,167-114) 10.24 Acces 53 50 47 47 47 25 Aces) (A-SP) A/S (50-88) 0.57 (50-98) 0.54 (53-99) 0.54 (53-99) 0.54 (47-114) 0.41 (42-106) 0.40 Digs 535 523 498 475 414	1. 2. 3. 4. 5. <b>Rank</b> 1. 2. 4. 5. <b>Rank</b> 1. 2. 3. 4. 5. <b>Rank</b> 1. 2. 3. 3. 4. 5.	Name (Year) Belita Salters (2007) Megan Laughlin (2007) Darian Dozier (2015) Nicole Miller (2005) Niece Curry (2002) Niece Curry (2003) Shonda Cole (2006) Ivana Kujundzic (2008) Belita Salters (2008) BELOCK ASSISTS Name (Year) Darian Dozier (2014) Darian Dozier (2014) Darian Dozier (2013) Lauren Ford (2004) Niece Curry (2002) Nicole Miller (2004) Belita Salters (2007) Lauren Ford (2004) Darian Dozier (2014) Belita Salters (2007) Lauren Ford (2004) Darian Dozier (2013) Niece Curry (2002) BELOCKS PER SET (Min. 50 Name (Year) Belita Salters (2005) Lauren Ford (2004) Belita Salters (2005) Lauren Ford (2004) Belita Salters (2007)	3 2 1 1 1 1 1 1 1 1 1 1 1 1 1 1 1 1 1 1	
5. ank 1. 2. 3. 4. 5. 5. ank 1. 2. 3. 4. 5. 5. 5. 5. 5. 5. 5. 5. 5. 5	Name (Year)         Kills           Name (Year)         Kills           Name (Year)         Kills           Shonda Cole (2006)         703           Juliette Thévenin (2013)         466           Juliette Thévenin (2012)         453           Shonda Cole (2005)         414           Ivana Kujundzic (2008)         401           KILLS PER SET (Min. 125 Kills)         Name (Year)         (K-SP) K/S           Shonda Cole (2006)         (703-122) 5.76         Juliette Thévenin (2013)         (466-102) 4.57           Juliette Thévenin (2012)         (453-105) 4.31         Shonda Cole (2005)         (414-99) 4.18           Shonda Cole (2005)         (414-99) 4.18         Shonda Cole (2004)         (379-94) 4.03           Mame (Year)         Attacks         Shonda Cole (2006)         1,541           Juliette Thévenin (2013)         1,173         Juliette Thévenin (2013)         1,173           Juliette Thévenin (2013)         1,073         Ivana Kujundzic (2008)         1,051           Koko Atoa-Williams (2014)         991         VITISG PERCENTAGE (Min. 300 Attacks)           Name (Year)         (K-E-A) Pct.         Nicec Curry (2002)         (335-69-658). 404           Belita Salters (2008)         (338-80-664).389         Berna Dwyer (2002)	1. 2. 3. 4. 5. <b>Rank</b> 1. 2. 4. <b>Rank</b> 1. 2. 3. 4. 5. <b>Rank</b> 1. 2. 3. 4. 5. <b>Rank</b> 1. 2. 3. 4. 5. <b>Rank</b> 1. 2. 3. 4. 5. 5. <b>Rank</b> 1. 2. 3. 4. 5. 5. <b>Rank</b> 1. 2. 3. 4. 5. 5. <b>Rank</b> 1. 2. 5. <b>Rank</b> 1. 2. 5. <b>Rank</b> 1. 2. 5. <b>Rank</b> 1. 2. 5. <b>Rank</b> 1. 2. 5. <b>Rank</b> 1. 2. 5. <b>Rank</b> 1. 2. 5. <b>Rank</b> 1. 2. 5. <b>Rank</b> 1. 2. 5. <b>Rank</b> 1. 2. 5. <b>Rank</b> 1. 2. 5. <b>Rank</b> 1. 2. 5. <b>Rank</b> 1. 2. 5. <b>Rank</b> 1. 5. 5. 5. <b>Rank</b> 1. 5. 5. 5. <b>Rank</b> 1. 2. 5. 5. 5. 5. 5. 5. 5. 5. 5. 5. 5. 5. 5.	Name (Year) Megan Hosp (2002) Megan Hosp (2001) Iris Santos (2006) B. Denson-Dorman (2008) Aubrey Ezell (2015) ACES Name (Year) Megan Hosp (2002) Cally Plummer (2001) Cally Plummer (2002) Shonda Cole (2006) Aubrey Ezell (2015) ACES PER SET (Min. 2 Name (Year) Cally Plummer (2002) Cally Plummer (2001) Megan Hosp (2002) Aubrey Ezell (2015) Megan Laughlin (2007) DIGS Name (Year) Mikaela Christiaansen (2014) Hannah Lawing (2010) Sarah Cline (2009) Paige Wheeler (2011) Paige Wheeler (2012) DIGS PER SET (Min. 12 Name (Year) Hannah Lawing (2010)	(A-SP) A/S (1,218-99) 12.30 (1,113-92) 12.30 (978-86) 11.37 (1,120-106) 10.57 (1,167-114) 10.24 Aces 53 50 47 47 47 55 Aces) (A-SP) A/S (50-82) 0.54 (53-99) 0.54 (47-114) 0.41 (42-106) 0.40 Digs 535 523 498 475 414 25 Digs) (D-SP) D/S (523-107) 4.89	1. 2. 3. 4. 5. <b>Rank</b> 1. 2. 4. 5. <b>Rank</b> 1. 2. 4. 5. <b>Rank</b> 1. 2. 3. 4. 5.	Name (Year) Belita Salters (2007) Megan Laughlin (2007) Darian Dozier (2015) Nicole Miller (2005) Niece Curry (2002) Niece Curry (2003) Shonda Cole (2006) Ivana Kujundzic (2008) Belita Salters (2008) BELOCK ASSISTS Name (Year) Darian Dozier (2014) Darian Dozier (2014) Darian Dozier (2014) Niece Curry (2002) Nicole Miller (2004) Belita Salters (2007) TOTAL BLOCKS Name (Year) Darian Dozier (2014) Belita Salters (2007) Lauren Ford (2004) Darian Dozier (2013) Niece Curry (2002) BLOCKS PER SET (Min. 50 Name (Year) Belita Salters (2007) Lauren Ford (2004) Belita Salters (2005) Lauren Ford (2004) Belita Salters (2007) Darian Dozier (2014)	3 2 1 1 1 1 1 1 1 1 1 1 1 1 1 1 1 1 1 1	
5. ank 1. 2. 3. 4. 5. ank 1. 2. 3. 4. 5. ank 1. 2. 3. 4. 5. ank 1. 2. 3. 4. 5. ank 1. 2. 3. 4. 5. ank 1. 2. 3. 4. 5. ank 1. 2. 3. 4. 5. ank 1. 2. 3. 4. 5. ank 1. 2. 3. 4. 5. ank 1. 2. 3. 4. 5. ank 1. 2. 3. 4. 5. ank 1. 2. 3. 4. 5. ank 1. 2. 3. 4. 5. ank 1. 2. 3. 4. 5. ank 1. 2. 3. 4. 5. ank 1. 2. 3. 4. 5. ank 1. 2. 3. 4. 5. ank 1. 2. 3. 4. 5. ank 1. 2. 3. 4. 5. 5. 5. 5. 5. 5. 5. 5. 5. 5	Name (Year)         Kills           Name (Year)         Kills           Name (Year)         Kills           Shonda Cole (2006)         703           Juliette Thévenin (2013)         466           Juliette Thévenin (2012)         453           Shonda Cole (2005)         414           Ivana Kujundzic (2008)         401           KILLS PER SET (Min. 125 Kills)         Kills           Name (Year)         (K-SP) K/S           Shonda Cole (2006)         (703-122) 5.76           Juliette Thévenin (2013)         (466-102) 4.57           Juliette Thévenin (2013)         (466-102) 4.57           Juliette Thévenin (2012)         (453-105) 4.31           Shonda Cole (2006)         (703-122) 5.76           Juliette Thévenin (2013)         (414-99) 4.18           Shonda Cole (2004)         (379-94) 4.03 <b>ATTACKS</b> Name (Year)           Name (Year)         (K-EA)           Juliette Thévenin (2013)         1,173           Juliette Thévenin (2013)         1,173           Juliette Thévenin (2012)         1,073           Ivana Kujundzic (2008)         1,051           Koko Atoa-Williams (2014)         991           UTING PERCENTAGE (Min. 300 Attacks)	1. 2. 3. 4. 5. <b>Rank</b> 1. 2. 4. <b>Rank</b> 1. 2. 3. 4. 5. <b>Rank</b> 1. 2. 3. 4. 5. <b>Rank</b> 1. 2. 3. 4. 5. <b>Rank</b> 1. 2. 3. 4. 5. 5. <b>Rank</b> 1. 2. 3. 4. 5. 5. <b>Rank</b> 1. 2. 5. 5. <b>Rank</b> 1. 2. 5. 5. <b>Rank</b> 1. 2. 5. 5. <b>Rank</b> 1. 2. 5. 5. <b>Rank</b> 1. 2. 5. 5. <b>Rank</b> 1. 2. 5. 5. <b>Rank</b> 1. 2. 5. 5. 5. 5. 5. 5. 5. 5. 5. 5. 5. 5. 5.	Name (Year) Megan Hosp (2002) Megan Hosp (2001) Iris Santos (2006) B. Denson-Dorman (2008) Aubrey Ezell (2015) <b>ACES</b> Name (Year) Megan Hosp (2002) Cally Plummer (2001) Cally Plummer (2001) Cally Plummer (2002) Shonda Cole (2006) Aubrey Ezell (2015) <b>ACES PER SET (Min. 2</b> Name (Year) Cally Plummer (2002) Cally Plummer (2002) Cally Plummer (2001) Megan Hosp (2002) Aubrey Ezell (2015) Megan Laughlin (2007) <b>DIGS</b> Name (Year) Mikaela Christiaansen (2014) Hannah Lawing (2010) Sarah Cline (2009) Paige Wheeler (2011) Paige Wheeler (2011) Paige Wheeler (2012) <b>DIGS PER SET (Min. 12</b> Name (Year) Hannah Lawing (2010) Sarah Cline (2009)	(A-SP) A/S (1,218-99) 12.30 (1,113-92) 12.30 (978-86) 11.37 (1,120-106) 10.57 (1,167-114) 10.24 Acces 53 50 50 47 47 47 55 Acces) (A-SP) A/S (50-88) 0.57 (50-92) 0.54 (47-114) 0.41 (42-106) 0.40 Digs 535 523 498 475 414 25 Digs) (D-SP) D/S (523-107) 4.89 (498-109) 4.57	1. 2. 3. 4. 5. <b>Rank</b> 1. 2. 4. 5. <b>Rank</b> 1. 2. 3. 4. 5. <b>Rank</b> 1. 2. 3. 3. 4. 5.	Name (Year) Belita Salters (2007) Megan Laughlin (2007) Darian Dozier (2015) Nicole Miller (2005) Niece Curry (2002) Niece Curry (2003) Shonda Cole (2006) Ivana Kujundzic (2008) Belita Salters (2008) BELOCK ASSISTS Name (Year) Darian Dozier (2014) Darian Dozier (2014) Darian Dozier (2013) Lauren Ford (2004) Niece Curry (2002) Nicole Miller (2004) Belita Salters (2007) Lauren Ford (2004) Darian Dozier (2014) Belita Salters (2007) Lauren Ford (2004) Darian Dozier (2013) Niece Curry (2002) BELOCKS PER SET (Min. 50 Name (Year) Belita Salters (2005) Lauren Ford (2004) Belita Salters (2005) Lauren Ford (2004) Belita Salters (2007)	33 22 18 19 19 19 19 19 19 19 19 10 10 10 10 10 10 10 10 10 10 10 10 10	
5. ank 1. 2. 3. 4. 5. ank 1. 2. 5. ank 1. 2. 5. 2. 5. 5. 5. 5. 5. 5. 5. 5. 5. 5	RALLY SCORING ERA           (2001-)           KILLS           Name (Year)         Kills           Shonda Cole (2006)         703           Juliette Thévenin (2013)         466           Juliette Thévenin (2012)         453           Shonda Cole (2005)         414           Ivana Kujundzic (2008)         401           KILLS PER SET (Min. 125 Kills)         Name (Year)         (K-SP) K/S           Shonda Cole (2006)         (703-122) 5.76           Juliette Thévenin (2013)         (466-102) 4.57           Juliette Thévenin (2013)         (446-49) 4.18           Shonda Cole (2006)         (703-122) 5.76           Juliette Thévenin (2012)         (443-9) 4.18           Shonda Cole (2006)         (414-9) 4.18           Shonda Cole (2006)         1,541           Juliette Thévenin (2012)         1,073           Ivana Kujundzic (2008)         1,051           Koko Atoa-Williams (2014)         991           ETTING PERCENTAGE (Min. 300 Attacks)         Name (Year)           Name (Year)         (K-E-A) Pct.           Niece Curry (2002)         (335-69-658)         404           Betria Salters (2007)         (306-89-657)         330           Berna Dwyer (2002)	1. 2. 3. 4. 5. <b>Rank</b> 1. 2. 4. <b>Rank</b> 1. 2. 3. 4. 5. <b>Rank</b> 1. 2. 3. 4. 5. <b>Rank</b> 1. 2. 3. 4. 5. <b>Rank</b> 1. 2. 3. 4. 5. 5. <b>Rank</b> 1. 2. 3. 4. 5. 5. <b>Rank</b> 1. 2. 5. <b>Rank</b> 1. 2. 5. <b>Rank</b> 1. 2. 5. <b>Rank</b> 1. 2. 5. <b>Rank</b> 1. 2. 5. <b>Rank</b> 1. 2. 5. <b>Rank</b> 1. 2. 5. <b>Rank</b> 1. 2. 5. <b>Rank</b> 1. 5. 5. <b>Rank</b> 1. 5. 5. 5. 5. 5. 5. 5. 5. 5. 5. 5. 5. 5.	Name (Year) Megan Hosp (2002) Megan Hosp (2001) Iris Santos (2006) B. Denson-Dorman (2008) Aubrey Ezell (2015) <b>ACES</b> Name (Year) Megan Hosp (2002) Cally Plummer (2001) Cally Plummer (2002) Shonda Cole (2006) Aubrey Ezell (2015) <b>ACES PER SET (Min. 2</b> Name (Year) Cally Plummer (2002) Cally Plummer (2002) Megan Hosp (2002) Aubrey Ezell (2015) Megan Laughlin (2007) <b>DIGS</b> Name (Year) Mikaela Christiaansen (2014) Hannah Lawing (2010) Sarah Cline (2009) Paige Wheeler (2011) Hannah Lawing (2010) Sarah Cline (2009) Paige Wheeler (2011)	(A-SP) A/S (1,218-99) 12.30 (1,113-92) 12.30 (978-86) 11.37 (1,120-106) 10.57 (1,167-114) 10.24 Acces 53 50 47 47 47 25 Acces) (A-SP) A/S (50-88) 0.57 (50-92) 0.54 (53-99) 0.54 (47-114) 0.41 (42-106) 0.40 Digs 535 523 498 475 414 25 Digs) (D-SP) D/S (523-107) 4.89 (498-109) 4.57 (475-104) 4.57	1. 2. 3. 4. 5. <b>Rank</b> 1. 2. 4. 5. <b>Rank</b> 1. 2. 4. 5. <b>Rank</b> 1. 2. 3. 4. 5.	Name (Year) Belita Salters (2007) Megan Laughlin (2007) Darian Dozier (2015) Nicole Miller (2005) Niece Curry (2002) Niece Curry (2003) Shonda Cole (2006) Ivana Kujundzic (2008) Belita Salters (2008) BELOCK ASSISTS Name (Year) Darian Dozier (2014) Darian Dozier (2014) Darian Dozier (2014) Niece Curry (2002) Nicole Miller (2004) Belita Salters (2007) TOTAL BLOCKS Name (Year) Darian Dozier (2014) Belita Salters (2007) Lauren Ford (2004) Darian Dozier (2013) Niece Curry (2002) BLOCKS PER SET (Min. 50 Name (Year) Belita Salters (2007) Lauren Ford (2004) Belita Salters (2005) Lauren Ford (2004) Belita Salters (2007) Darian Dozier (2014)	33 22 18 19 19 19 19 19 19 19 19 10 10 10 10 10 10 10 10 10 10 10 10 10	
5. ank 1. 2. 3. 4. 5. 5. ank 1. 2. 3. 4. 5. 5. ank 1. 2. 3. 4. 4. 5. 5. ank 1. 2. 3. 4. 5. 5. 5. 5. ank 1. 2. 3. 4. 5. 5. 5. 5. 5. 5. 5. 5. 5. 5	RALLY SCORING ERA (2001-)           KILLS           Name (Year)         Kills           Shonda Cole (2006)         703           Juliette Thévenin (2013)         466           Juliette Thévenin (2012)         453           Shonda Cole (2005)         414           Ivana Kujundzic (2008)         401           KILLS PER SET (Min. 125 Kills)           Name (Year)         (K-SP) K/S           Shonda Cole (2006)         (703-122) 5.76           Juliette Thévenin (2013)         (466-102) 4.57           Juliette Thévenin (2012)         (453-105) 4.31           Shonda Cole (2006)         (379-94) 4.03           Attacks           Shonda Cole (2006)         1,541           Juliette Thévenin (2013)         1,173           Juliette Thévenin (2013)         1,173           Juliette Thévenin (2013)         1,073           Ivana Kujundzic (2008)         1,051           Koko Atoa-Williams (2014)         991           INTERCENTAGE (Min. 300 Attacks)         Name (Year)           Name (Year)         (K-E-A) Pct.           Nicce Curry (2002)         (338-80-664), 389           Berna Dwyer (2002)         (29-871, 330 <th c<="" td=""><td>1. 2. 3. 4. 5. <b>Rank</b> 1. 2. 4. <b>Rank</b> 1. 2. 3. 4. 5. <b>Rank</b> 1. 2. 3. 4. 5. <b>Rank</b> 1. 2. 3. 4. 5. <b>Rank</b> 1. 2. 3. 4. 5. 5. <b>Rank</b> 1. 2. 3. 4. 5. 5. <b>Rank</b> 1. 2. 5. 5. 5. 5. 5. 5. 5. 5. 5. 5. 5. 5. 5.</td><td>Name (Year) Megan Hosp (2002) Megan Hosp (2001) Iris Santos (2006) B. Denson-Dorman (2008) Aubrey Ezell (2015) ACES Name (Year) Megan Hosp (2002) Cally Plummer (2001) Cally Plummer (2002) Shonda Cole (2006) Aubrey Ezell (2015) ACES PER SET (Min. 2 Name (Year) Cally Plummer (2002) Cally Plummer (2002) Megan Hosp (2002) Aubrey Ezell (2015) Megan Laughlin (2007) DIGS Name (Year) Mikaela Christiaansen (2014) Hannah Lawing (2010) Sarah Cline (2009) Paige Wheeler (2011) Mikaela Christiaansen (2014)</td><td>(A-SP) A/S (1,218-99) 12.30 (1,113-92) 12.30 (978-86) 11.37 (1,120-106) 10.57 (1,167-114) 10.24 Acces 53 50 47 47 47 25 Aces) (A-SP) A/S (50-88) 0.57 (50-88) 0.57 (50-92) 0.54 (53-99) 0.54 (47-114) 0.41 (42-106) 0.40 Digs 535 523 498 475 414 25 Digs) (D-SP) D/S (523-107) 4.89 (498-109) 4.57 (475-104) 4.57</td><td>1. 2. 3. 4. 5. <b>Rank</b> 1. 2. 4. 5. <b>Rank</b> 1. 2. 4. 5. <b>Rank</b> 1. 2. 3. 4. 5.</td><td>Name (Year) Belita Salters (2007) Megan Laughlin (2007) Darian Dozier (2015) Nicole Miller (2005) Niece Curry (2002) Niece Curry (2003) Shonda Cole (2006) Ivana Kujundzic (2008) Belita Salters (2008) BELOCK ASSISTS Name (Year) Darian Dozier (2014) Darian Dozier (2014) Darian Dozier (2014) Niece Curry (2002) Nicole Miller (2004) Belita Salters (2007) TOTAL BLOCKS Name (Year) Darian Dozier (2014) Belita Salters (2007) Lauren Ford (2004) Darian Dozier (2013) Niece Curry (2002) BLOCKS PER SET (Min. 50 Name (Year) Belita Salters (2007) Lauren Ford (2004) Belita Salters (2005) Lauren Ford (2004) Belita Salters (2007) Darian Dozier (2014)</td><td>33 22 18 19 19 19 19 19 19 19 19 10 10 10 10 10 10 10 10 10 10 10 10 10</td></th>	<td>1. 2. 3. 4. 5. <b>Rank</b> 1. 2. 4. <b>Rank</b> 1. 2. 3. 4. 5. <b>Rank</b> 1. 2. 3. 4. 5. <b>Rank</b> 1. 2. 3. 4. 5. <b>Rank</b> 1. 2. 3. 4. 5. 5. <b>Rank</b> 1. 2. 3. 4. 5. 5. <b>Rank</b> 1. 2. 5. 5. 5. 5. 5. 5. 5. 5. 5. 5. 5. 5. 5.</td> <td>Name (Year) Megan Hosp (2002) Megan Hosp (2001) Iris Santos (2006) B. Denson-Dorman (2008) Aubrey Ezell (2015) ACES Name (Year) Megan Hosp (2002) Cally Plummer (2001) Cally Plummer (2002) Shonda Cole (2006) Aubrey Ezell (2015) ACES PER SET (Min. 2 Name (Year) Cally Plummer (2002) Cally Plummer (2002) Megan Hosp (2002) Aubrey Ezell (2015) Megan Laughlin (2007) DIGS Name (Year) Mikaela Christiaansen (2014) Hannah Lawing (2010) Sarah Cline (2009) Paige Wheeler (2011) Mikaela Christiaansen (2014)</td> <td>(A-SP) A/S (1,218-99) 12.30 (1,113-92) 12.30 (978-86) 11.37 (1,120-106) 10.57 (1,167-114) 10.24 Acces 53 50 47 47 47 25 Aces) (A-SP) A/S (50-88) 0.57 (50-88) 0.57 (50-92) 0.54 (53-99) 0.54 (47-114) 0.41 (42-106) 0.40 Digs 535 523 498 475 414 25 Digs) (D-SP) D/S (523-107) 4.89 (498-109) 4.57 (475-104) 4.57</td> <td>1. 2. 3. 4. 5. <b>Rank</b> 1. 2. 4. 5. <b>Rank</b> 1. 2. 4. 5. <b>Rank</b> 1. 2. 3. 4. 5.</td> <td>Name (Year) Belita Salters (2007) Megan Laughlin (2007) Darian Dozier (2015) Nicole Miller (2005) Niece Curry (2002) Niece Curry (2003) Shonda Cole (2006) Ivana Kujundzic (2008) Belita Salters (2008) BELOCK ASSISTS Name (Year) Darian Dozier (2014) Darian Dozier (2014) Darian Dozier (2014) Niece Curry (2002) Nicole Miller (2004) Belita Salters (2007) TOTAL BLOCKS Name (Year) Darian Dozier (2014) Belita Salters (2007) Lauren Ford (2004) Darian Dozier (2013) Niece Curry (2002) BLOCKS PER SET (Min. 50 Name (Year) Belita Salters (2007) Lauren Ford (2004) Belita Salters (2005) Lauren Ford (2004) Belita Salters (2007) Darian Dozier (2014)</td> <td>33 22 18 19 19 19 19 19 19 19 19 10 10 10 10 10 10 10 10 10 10 10 10 10</td>	1. 2. 3. 4. 5. <b>Rank</b> 1. 2. 4. <b>Rank</b> 1. 2. 3. 4. 5. <b>Rank</b> 1. 2. 3. 4. 5. <b>Rank</b> 1. 2. 3. 4. 5. <b>Rank</b> 1. 2. 3. 4. 5. 5. <b>Rank</b> 1. 2. 3. 4. 5. 5. <b>Rank</b> 1. 2. 5. 5. 5. 5. 5. 5. 5. 5. 5. 5. 5. 5. 5.	Name (Year) Megan Hosp (2002) Megan Hosp (2001) Iris Santos (2006) B. Denson-Dorman (2008) Aubrey Ezell (2015) ACES Name (Year) Megan Hosp (2002) Cally Plummer (2001) Cally Plummer (2002) Shonda Cole (2006) Aubrey Ezell (2015) ACES PER SET (Min. 2 Name (Year) Cally Plummer (2002) Cally Plummer (2002) Megan Hosp (2002) Aubrey Ezell (2015) Megan Laughlin (2007) DIGS Name (Year) Mikaela Christiaansen (2014) Hannah Lawing (2010) Sarah Cline (2009) Paige Wheeler (2011) Mikaela Christiaansen (2014)	(A-SP) A/S (1,218-99) 12.30 (1,113-92) 12.30 (978-86) 11.37 (1,120-106) 10.57 (1,167-114) 10.24 Acces 53 50 47 47 47 25 Aces) (A-SP) A/S (50-88) 0.57 (50-88) 0.57 (50-92) 0.54 (53-99) 0.54 (47-114) 0.41 (42-106) 0.40 Digs 535 523 498 475 414 25 Digs) (D-SP) D/S (523-107) 4.89 (498-109) 4.57 (475-104) 4.57	1. 2. 3. 4. 5. <b>Rank</b> 1. 2. 4. 5. <b>Rank</b> 1. 2. 4. 5. <b>Rank</b> 1. 2. 3. 4. 5.	Name (Year) Belita Salters (2007) Megan Laughlin (2007) Darian Dozier (2015) Nicole Miller (2005) Niece Curry (2002) Niece Curry (2003) Shonda Cole (2006) Ivana Kujundzic (2008) Belita Salters (2008) BELOCK ASSISTS Name (Year) Darian Dozier (2014) Darian Dozier (2014) Darian Dozier (2014) Niece Curry (2002) Nicole Miller (2004) Belita Salters (2007) TOTAL BLOCKS Name (Year) Darian Dozier (2014) Belita Salters (2007) Lauren Ford (2004) Darian Dozier (2013) Niece Curry (2002) BLOCKS PER SET (Min. 50 Name (Year) Belita Salters (2007) Lauren Ford (2004) Belita Salters (2005) Lauren Ford (2004) Belita Salters (2007) Darian Dozier (2014)	33 22 18 19 19 19 19 19 19 19 19 10 10 10 10 10 10 10 10 10 10 10 10 10
5. ank 1. 2. 3. 4. 5. ank 1. 2. 3. 4. 5. ank 1. 2. 3. 4. 5. <b>ank</b> 1. 2. 3. 4. 5. <b>ank</b> 1. 2. 3. 4. 5. <b>ank</b> 1. 2. 3. 4. 5. <b>ank</b> 1. 2. 3. 4. 5. <b>ank</b> 1. 2. 3. 4. 5. <b>ank</b> 1. 2. 3. 4. 5. <b>ank</b> 1. 2. 3. 4. 5. <b>ank</b> 1. 2. 3. 4. 5. <b>ank</b> 1. 2. 3. 4. 5. <b>ank</b> 1. 2. 3. 4. 5. <b>ank</b> 1. 2. 3. 4. 5. <b>ank</b> 1. 2. 3. 4. 5. <b>ank</b> 1. 2. 3. 4. 5. <b>ank</b> 1. 2. 3. 4. 5. <b>ank</b> 1. 2. 3. 4. 5. <b>ank</b> 1. 2. 3. 4. 5. <b>ank</b> 1. 2. 3. 4. 5. <b>ank</b> 1. 2. 3. 4. 5. 5. <b>ank</b> 1. 2. 3. 4. 5. 5. <b>ank</b> 1. 2. 3. 4. 5. 5. <b>ank</b> 1. 2. 3. 4. 5. 5. <b>ank</b> 1. 2. 3. 4. 5. 5. <b>ank</b> 1. 2. 3. 4. 5. 5. <b>ank</b> <b>ank</b> <b>ank</b> <b>b</b> <b>ank</b> <b>b</b> <b>b</b> <b>b</b> <b>b</b> <b>b</b> <b>b</b> <b>b</b> <b>b</b>	RALLY SCORING ERA (2001-)           KILLS           Name (Year)         Kills           Shonda Cole (2006)         703           Juliette Thévenin (2013)         466           Juliette Thévenin (2012)         453           Shonda Cole (2005)         414           Ivana Kujundzic (2008)         401           KILLS PER SET (Min. 125 Kills)           Name (Year)         (K-SP) K/S           Shonda Cole (2006)         (703-122) 5.76           Juliette Thévenin (2013)         (466-102) 4.57           Juliette Thévenin (2012)         (453-105) 4.31           Shonda Cole (2005)         (414-99) 4.18           Shonda Cole (2005)         (414-99) 4.18           Shonda Cole (2006)         1.541           Juliette Thévenin (2013)         1.173           Juliette Thévenin (2013)         1.173           Juliette Thévenin (2013)         1.073           Ivana Kujundzic (2008)         1.051           Koko Atoa-Williams (2014)         991           ITTING PERCENTAGE (Min. 300 Attacks)         Name (Year)           Name (Year)         (K-E-A) Pct.           Niace Curry (2002)         (335-696-658). 404            (306-89-657). 330	1. 2. 3. 4. 5. <b>Rank</b> 1. 2. 4. <b>Rank</b> 1. 2. 3. 4. 5. <b>Rank</b> 1. 2. 3. 4. 5. <b>Rank</b> 1. 2. 3. 4. 5. <b>Rank</b> 1. 2. 3. 4. 5. 5. <b>Rank</b> 1. 2. 3. 4. 5. 5. <b>Rank</b> 1. 2. 5. <b>Rank</b> 1. 2. 5. <b>Rank</b> 1. 2. 5. <b>Rank</b> 1. 2. 5. <b>Rank</b> 1. 2. 5. <b>Rank</b> 1. 2. 5. <b>Rank</b> 1. 2. 5. <b>Rank</b> 1. 2. 5. <b>Rank</b> 1. 5. 5. <b>Rank</b> 1. 5. 5. 5. 5. 5. 5. 5. 5. 5. 5. 5. 5. 5.	Name (Year) Megan Hosp (2002) Megan Hosp (2001) Iris Santos (2006) B. Denson-Dorman (2008) Aubrey Ezell (2015) <b>ACES</b> Name (Year) Megan Hosp (2002) Cally Plummer (2001) Cally Plummer (2002) Shonda Cole (2006) Aubrey Ezell (2015) <b>ACES PER SET (Min. 2</b> Name (Year) Cally Plummer (2002) Cally Plummer (2002) Megan Hosp (2002) Aubrey Ezell (2015) Megan Laughlin (2007) <b>DIGS</b> Name (Year) Mikaela Christiaansen (2014) Hannah Lawing (2010) Sarah Cline (2009) Paige Wheeler (2011) Hannah Lawing (2010) Sarah Cline (2009) Paige Wheeler (2011)	(A-SP) A/S (1,218-99) 12.30 (1,113-92) 12.30 (978-86) 11.37 (1,120-106) 10.57 (1,167-114) 10.24 Acces 53 50 47 47 47 25 Acces) (A-SP) A/S (50-88) 0.57 (50-92) 0.54 (53-99) 0.54 (47-114) 0.41 (42-106) 0.40 Digs 535 523 498 475 414 25 Digs) (D-SP) D/S (523-107) 4.89 (498-109) 4.57 (475-104) 4.57	1. 2. 3. 4. 5. <b>Rank</b> 1. 2. 4. 5. <b>Rank</b> 1. 2. 4. 5. <b>Rank</b> 1. 2. 3. 4. 5.	Name (Year) Belita Salters (2007) Megan Laughlin (2007) Darian Dozier (2015) Nicole Miller (2005) Niece Curry (2002) Niece Curry (2003) Shonda Cole (2006) Ivana Kujundzic (2008) Belita Salters (2008) BELOCK ASSISTS Name (Year) Darian Dozier (2014) Darian Dozier (2014) Darian Dozier (2014) Niece Curry (2002) Nicole Miller (2004) Belita Salters (2007) TOTAL BLOCKS Name (Year) Darian Dozier (2014) Belita Salters (2007) Lauren Ford (2004) Darian Dozier (2013) Niece Curry (2002) BLOCKS PER SET (Min. 50 Name (Year) Belita Salters (2007) Lauren Ford (2004) Belita Salters (2005) Lauren Ford (2004) Belita Salters (2007) Darian Dozier (2014)	Block Solo 32 22 18 17 19 19 19 19 19 19 19 19 19 19	
5. ank 1. 2. 3. 4. 5. 5. ank 1. 2. 3. 4. 5. 5. ank 1. 2. 3. 4. 4. 5. 5. ank 1. 2. 3. 4. 5. 5. 5. 5. ank 1. 2. 3. 4. 5. 5. 5. 5. 5. 5. 5. 5. 5. 5	RALLY SCORING ERA (2001-)           KILLS           Name (Year)         Kills           Shonda Cole (2006)         703           Juliette Thévenin (2013)         466           Juliette Thévenin (2012)         453           Shonda Cole (2005)         414           Ivana Kujundzic (2008)         401           KILLS PER SET (Min. 125 Kills)           Name (Year)         (K-SP) K/S           Shonda Cole (2006)         (703-122) 5.76           Juliette Thévenin (2013)         (466-102) 4.57           Juliette Thévenin (2012)         (453-105) 4.31           Shonda Cole (2006)         (379-94) 4.03           Attacks           Shonda Cole (2006)         1,541           Juliette Thévenin (2013)         1,173           Juliette Thévenin (2013)         1,173           Juliette Thévenin (2013)         1,073           Ivana Kujundzic (2008)         1,051           Koko Atoa-Williams (2014)         991           INTERCENTAGE (Min. 300 Attacks)         Name (Year)           Name (Year)         (K-E-A) Pct.           Nicce Curry (2002)         (338-80-664), 389           Berna Dwyer (2002)         (29-871, 330 <th c<="" td=""><td>1. 2. 3. 4. 5. <b>Rank</b> 1. 2. 4. <b>Rank</b> 1. 2. 3. 4. 5. <b>Rank</b> 1. 2. 3. 4. 5. <b>Rank</b> 1. 2. 3. 4. 5. <b>Rank</b> 1. 2. 3. 4. 5. 5. <b>Rank</b> 1. 2. 3. 4. 5. 5. <b>Rank</b> 1. 2. 5. 5. 5. 5. 5. 5. 5. 5. 5. 5. 5. 5. 5.</td><td>Name (Year) Megan Hosp (2002) Megan Hosp (2001) Iris Santos (2006) B. Denson-Dorman (2008) Aubrey Ezell (2015) ACES Name (Year) Megan Hosp (2002) Cally Plummer (2001) Cally Plummer (2002) Shonda Cole (2006) Aubrey Ezell (2015) ACES PER SET (Min. 2 Name (Year) Cally Plummer (2002) Cally Plummer (2002) Megan Hosp (2002) Aubrey Ezell (2015) Megan Laughlin (2007) DIGS Name (Year) Mikaela Christiaansen (2014) Hannah Lawing (2010) Sarah Cline (2009) Paige Wheeler (2011) Mikaela Christiaansen (2014)</td><td>(A-SP) A/S (1,218-99) 12.30 (1,113-92) 12.30 (978-86) 11.37 (1,120-106) 10.57 (1,167-114) 10.24 Acces 53 50 47 47 47 25 Aces) (A-SP) A/S (50-88) 0.57 (50-88) 0.57 (50-92) 0.54 (53-99) 0.54 (47-114) 0.41 (42-106) 0.40 Digs 535 523 498 475 414 25 Digs) (D-SP) D/S (523-107) 4.89 (498-109) 4.57 (475-104) 4.57</td><td>1. 2. 3. 4. 5. <b>Rank</b> 1. 2. 4. 5. <b>Rank</b> 1. 2. 4. 5. <b>Rank</b> 1. 2. 3. 4. 5.</td><td>Name (Year) Belita Salters (2007) Megan Laughlin (2007) Darian Dozier (2015) Nicole Miller (2005) Niece Curry (2002) Niece Curry (2003) Shonda Cole (2006) Ivana Kujundzic (2008) Belita Salters (2008) BELOCK ASSISTS Name (Year) Darian Dozier (2014) Darian Dozier (2014) Darian Dozier (2014) Niece Curry (2002) Nicole Miller (2004) Belita Salters (2007) TOTAL BLOCKS Name (Year) Darian Dozier (2014) Belita Salters (2007) Lauren Ford (2004) Darian Dozier (2013) Niece Curry (2002) BLOCKS PER SET (Min. 50 Name (Year) Belita Salters (2007) Lauren Ford (2004) Belita Salters (2005) Lauren Ford (2004) Belita Salters (2007) Darian Dozier (2014)</td><td>3: 22 14 17 12 19 19 19 19 19 10 10 10 10 10 10 10 10 10 10 10 10 10</td></th>	<td>1. 2. 3. 4. 5. <b>Rank</b> 1. 2. 4. <b>Rank</b> 1. 2. 3. 4. 5. <b>Rank</b> 1. 2. 3. 4. 5. <b>Rank</b> 1. 2. 3. 4. 5. <b>Rank</b> 1. 2. 3. 4. 5. 5. <b>Rank</b> 1. 2. 3. 4. 5. 5. <b>Rank</b> 1. 2. 5. 5. 5. 5. 5. 5. 5. 5. 5. 5. 5. 5. 5.</td> <td>Name (Year) Megan Hosp (2002) Megan Hosp (2001) Iris Santos (2006) B. Denson-Dorman (2008) Aubrey Ezell (2015) ACES Name (Year) Megan Hosp (2002) Cally Plummer (2001) Cally Plummer (2002) Shonda Cole (2006) Aubrey Ezell (2015) ACES PER SET (Min. 2 Name (Year) Cally Plummer (2002) Cally Plummer (2002) Megan Hosp (2002) Aubrey Ezell (2015) Megan Laughlin (2007) DIGS Name (Year) Mikaela Christiaansen (2014) Hannah Lawing (2010) Sarah Cline (2009) Paige Wheeler (2011) Mikaela Christiaansen (2014)</td> <td>(A-SP) A/S (1,218-99) 12.30 (1,113-92) 12.30 (978-86) 11.37 (1,120-106) 10.57 (1,167-114) 10.24 Acces 53 50 47 47 47 25 Aces) (A-SP) A/S (50-88) 0.57 (50-88) 0.57 (50-92) 0.54 (53-99) 0.54 (47-114) 0.41 (42-106) 0.40 Digs 535 523 498 475 414 25 Digs) (D-SP) D/S (523-107) 4.89 (498-109) 4.57 (475-104) 4.57</td> <td>1. 2. 3. 4. 5. <b>Rank</b> 1. 2. 4. 5. <b>Rank</b> 1. 2. 4. 5. <b>Rank</b> 1. 2. 3. 4. 5.</td> <td>Name (Year) Belita Salters (2007) Megan Laughlin (2007) Darian Dozier (2015) Nicole Miller (2005) Niece Curry (2002) Niece Curry (2003) Shonda Cole (2006) Ivana Kujundzic (2008) Belita Salters (2008) BELOCK ASSISTS Name (Year) Darian Dozier (2014) Darian Dozier (2014) Darian Dozier (2014) Niece Curry (2002) Nicole Miller (2004) Belita Salters (2007) TOTAL BLOCKS Name (Year) Darian Dozier (2014) Belita Salters (2007) Lauren Ford (2004) Darian Dozier (2013) Niece Curry (2002) BLOCKS PER SET (Min. 50 Name (Year) Belita Salters (2007) Lauren Ford (2004) Belita Salters (2005) Lauren Ford (2004) Belita Salters (2007) Darian Dozier (2014)</td> <td>3: 22 14 17 12 19 19 19 19 19 10 10 10 10 10 10 10 10 10 10 10 10 10</td>	1. 2. 3. 4. 5. <b>Rank</b> 1. 2. 4. <b>Rank</b> 1. 2. 3. 4. 5. <b>Rank</b> 1. 2. 3. 4. 5. <b>Rank</b> 1. 2. 3. 4. 5. <b>Rank</b> 1. 2. 3. 4. 5. 5. <b>Rank</b> 1. 2. 3. 4. 5. 5. <b>Rank</b> 1. 2. 5. 5. 5. 5. 5. 5. 5. 5. 5. 5. 5. 5. 5.	Name (Year) Megan Hosp (2002) Megan Hosp (2001) Iris Santos (2006) B. Denson-Dorman (2008) Aubrey Ezell (2015) ACES Name (Year) Megan Hosp (2002) Cally Plummer (2001) Cally Plummer (2002) Shonda Cole (2006) Aubrey Ezell (2015) ACES PER SET (Min. 2 Name (Year) Cally Plummer (2002) Cally Plummer (2002) Megan Hosp (2002) Aubrey Ezell (2015) Megan Laughlin (2007) DIGS Name (Year) Mikaela Christiaansen (2014) Hannah Lawing (2010) Sarah Cline (2009) Paige Wheeler (2011) Mikaela Christiaansen (2014)	(A-SP) A/S (1,218-99) 12.30 (1,113-92) 12.30 (978-86) 11.37 (1,120-106) 10.57 (1,167-114) 10.24 Acces 53 50 47 47 47 25 Aces) (A-SP) A/S (50-88) 0.57 (50-88) 0.57 (50-92) 0.54 (53-99) 0.54 (47-114) 0.41 (42-106) 0.40 Digs 535 523 498 475 414 25 Digs) (D-SP) D/S (523-107) 4.89 (498-109) 4.57 (475-104) 4.57	1. 2. 3. 4. 5. <b>Rank</b> 1. 2. 4. 5. <b>Rank</b> 1. 2. 4. 5. <b>Rank</b> 1. 2. 3. 4. 5.	Name (Year) Belita Salters (2007) Megan Laughlin (2007) Darian Dozier (2015) Nicole Miller (2005) Niece Curry (2002) Niece Curry (2003) Shonda Cole (2006) Ivana Kujundzic (2008) Belita Salters (2008) BELOCK ASSISTS Name (Year) Darian Dozier (2014) Darian Dozier (2014) Darian Dozier (2014) Niece Curry (2002) Nicole Miller (2004) Belita Salters (2007) TOTAL BLOCKS Name (Year) Darian Dozier (2014) Belita Salters (2007) Lauren Ford (2004) Darian Dozier (2013) Niece Curry (2002) BLOCKS PER SET (Min. 50 Name (Year) Belita Salters (2007) Lauren Ford (2004) Belita Salters (2005) Lauren Ford (2004) Belita Salters (2007) Darian Dozier (2014)	3: 22 14 17 12 19 19 19 19 19 10 10 10 10 10 10 10 10 10 10 10 10 10

GARDLINA

@ GAMECOCKVOLLEY

0

SEPTEMBER 2	-3 (CAROLI	NA CLASSIC)
-------------	------------	-------------

0

GARDLINA

3

				CAREER RECO	ORDS			
	KILLS			SERVICE ACES			TOTAL BLOCKS	
Rank	Name (Years)	Kills	Rank		Aces	Rank	Name (Years)	Total Bloc
1.	Lori Rowe (1983-86)	1,855	1.	Cally Plummer (1998-02)	243	1.	Stephanie Pflughaupt (1986-89)	72
2.	Shonda Cole (2003-06)	1,775	2.	Teri Montoya (1983-84)	219	2.	Lori Rowe (1983-86)	64
3.	Juliette Thévenin (2010-13)	1,590	3.	Tammy Correll (1987-90)	190	3.	Amy Collinsworth (1990-93)	47
<i>4</i> .	Cally Plummer (1998-02)	1,345	4.	Lori Rowe (1983-86)	186	4.	Darian Dozier (2012-Present)	42
-1. 5.	Heather Larkin (1994-97)	1,293	5.	Jodi Thompson (1991-94)	162	5.	Heather Larkin (1994-97)	41
6.	Amy Iannoccari (1991-94)	1,231	6.	Megan Hosp (1999-02)	132	6.	Jennifer Guess (1990-93)	40
0. 7.	Kim DeNeve (1986-89)	1,179	7.	Ashley Edlund (1995-98)	132	7.	Libby Ralston (1989-92)	38
7. 8.	Ivana Kujundzic (2006-09)	1,179	8.	Kim Brown (1983-84)	129	8.	Belita Salters (2005-08)	37
8. 9.	Berna Dwyer (1999-02)	1,107	9.	Colleen McKenzie (1985-88)	119	9.	Lori Drost (1994-97)	34
9. 10.	Lora Myers (1987-90)	1,107	9. 10.	Shellie Higgins (1983-84)	119	9. 10.	Sam Alban (1999-02)	32
10.	Lora Wyers (1987-90)	1,100	10.	Shellie Higgins (1985-84)	110	10.	Sam Alban (1999-02)	34
	KILLS PER S (Min. 500 Kil			ACES PER SET			BLOCKS PER SE	г
Donk	Name (Years)	(K-SP) K/S	Rank	(Min. 75 Aces) Name (Years)	(A-SP) A/S	Pank	(Min. 150 Blocks) Name (Years)	(B-SP) B
1.	Shonda Cole (2003-06)	(1,775-417) 4.26	1.	Teri Montoya (1983-84)	(214-254) 0.84	1.	Stephanie Pflughaupt (1986-89)	(725-455) 1.5
2.	Juliette Thévenin (2010-13)	(1,590-391) 4.07	2.	Cally Plummer (1998-02)	(243-394) 0.62	2.	Dee Dee Fortman (1995-97)	(248-196) 1.2
2. 3.	Lori Rowe (1983-86)	(1,855-507) 3.66	3.	Kim Brown (1983-84)	(129-254) 0.51	3.	Lori Rowe (1983-86)	(641-507) 1.2
4.	Kori Ermigarat (1994-95)	(842-233) 3.61	4.	Shellie Higgins (1983-84)	(116-254) 0.46	4.	Sue Little (1983)	(162-131) 1.2
5.	Cally Plummer (1998-02)	(1,345-394) 3.41	5.	Tammy Correll (1987-90)	(190-447) 0.43	5.	Libby Ralston (1989-92)	(383-310) 1.2
6.	Heather Larkin (1994-97)	(1,293-395) 3.27	6.	Lori Rowe (1983-86)	(186-507) 0.37	6.	Danika Taylor (1998-99)	(238-206) 1.
7.	Crystal Moore (1997-99)	(754-240) 3.14	7.	Crystal Moore (1997-99)	(82-240) 0.34	7.	Lauren Ford (2003-05)	(280-251) 1.
8.	Kim DeNeve (1986-89)	(1,179-381) 3.09	8.	Megan Hosp (1999-02)	(132-387) 0.34	8.	Heather Larkin (1994-97)	(418-395) 1.
9.	Berna Dwyer (1999-02)	(1,107-366) 3.02	9.	Jodi Thompson (1991-94)	(162-495) 0.33	9.	Amy Collinsworth (1990-93)	(475-450) 1.
10.	Ivana Kujundzic (2006-09)	(1,133-389) 2.91	10.	Diane Mitchell (1990-93)	(89-275) 0.32	10.	Lorri Anderson (1984-85)	(186-178) 1.0
	ATTACKS	;		DIGS			POINTS	
Rank	Name (Years)	Attacks	Rank	Name (Years)	Digs	Rank	Name (Years)	Poi
1.	Shonda Cole (2003-06)	4,181	1.	Sarah Cline (2006-09)	1,464	1.	Lori Rowe (1983-86)	2457
2.	Juliette Thévenin (2010-13)	4,076	2.	Diane Denton (1985-88)	1,462	2.	Shonda Cole (2003-06)	2029
3.	Lori Rowe (1983-86)	3,874	3.	Hannah Lawing (2007-10)	1,334	3.	Cally Plummer (1998-2002)	1749
4.	Amy Iannoccari (1991-94)	3,487	4.	Jodi Thompson (1991-94)	1,332	4.	Juliette Thévenin (2010-13)	1,744
5.	Cally Plummer (1998-02)	3,288	5.	Amy Iannoccari (1991-94)	1,196	5.	Stephanie Pflughaupt (1986-89)	1679
6.	Ivana Kujundzic (2006-09)	3,047	6.	Ashley Edlund (1995-98)	1,160	6.	Heather Larkin (1994-97)	1630
7.	Heather Larkin (1994-97)	2,958	7.	Megan Hosp (1999-02)	1,079	7.	Kim DeNeve (1986-89)	1401
7. 8.		2,938	8.	Shani Abshier (1994-97)	1,049	8.		1399
o. 9.	Caryn Case (1988-91)		8. 9.		1,049	o. 9.	Berna Dwyer (1999-2002)	1386
	Lora Myers (1987-90)	2,825		Juliette Thévenin (2010-13)			Amy Iannoccari (1991-94)	
10.	Kim DeNeve (1986-89)	2,819	10.	Paige Wheeler (2010-12)	1,001	10.	Ivana Kujundzic (2006-09)	1345
	HITTING PERCE (Min. 1,000 Att			DIGS PER SET (Min. 500 Digs)			POINTS PER SET (Min. 500 Points)	Г
Rank	Name (Years)	(K-E-A) Pct.	Rank	Name (Years)	(D-SP) D/S	Rank	Name (Years)	(P-SP) P
1.	Lori Rowe (1983-86)	(1,855-298-3,874) .402	1.	Fernanda Laires (1996-97)	(839-208) 4.03	1.	Shonda Cole (2003-06)	(2,029.0-417) 4.
2.	Ashley Edlund (1995-98)	(517-92-1,200) .354	2.	M. Christiaansen (2013-14)	(921-231) 3.99	2.	Lori Rowe (1983-86)	(2,457.0-507) 4.
3.	Niece Curry (2001-03)	(704-213-1,495) .328	3.	Kori Ermigarat (1994-95)	(920-233) 3.95	3.	Juliette Thévenin (2010-13)	(1,744.5-391) 4.
<i>4</i> .	Belita Salters (2005-08)	(892-299-1,903) .312	4.	Paige Wheeler (2010-12)	(1,001-280) 3.58	4.	Cally Plummer (1998-2002)	(1,749.5-362) 4
ч. 5.	Libby Ralston (1989-92)	(699-225-1,572) .302	5.	Sarah Cline (2006-09)	(1,464-422) 3.47	5.	Heather Larkin (1994-97)	(1,636.0-395) 4.
5. 6.	Sam Alban (1999-02)	(844-316-1,877) .281	6.	Hannah Lawing (2007-10)	(1,334-398) 3.35	6.	Kori Ermigarat (1994-95)	(946.5-233) 4.
0. 7.	Heather Larkin (1994-97)	(1,293-463-2,958) .281	7.	Crystal Moore (1997-99)	(765-240) 3.19	7.	Berna Dwyer (1999-2002)	(1,399.0-366) 3.
8.	S. Pflughaupt (1986-89)	(1,093-432-2,413) .274	8.	Diane Denton (1985-88)	(1,462-477) 3.06	8.	Crystal Moore (1997-99)	(892.5-240) 3.
9. 10.	Berna Dwyer (1999-02)	(1,107-420-2,533) .271	9.	Katie Gerst (1992-94)	(986-334) 2.95	9.	Stephanie Pflughaupt (1986-89)	(1,679.5-455) 3.
10.	Darian Dozier (2012-15)	(808-274-1,984) .269	10.	Shani Abshier (1994-97)	(1,049-357) 2.94	10.	Kim DeNeve (1986-89)	(1,401.5-381) 3.
	ASSISTS			SOLO BLOCKS			SE NOTE: Box scores are only avail	
	Name (Years)	Assists	Rank	Name (Years)	Block Solos	1	. Limited historical records prior to 1	993 were used to a
1.	Ashley Edlund (1995-98)	5,177	1.	Stephanie Pflughaupt (1986-89)	264	pile rea	ords as well.	
2.	Megan Hosp (1999-02)	4,689	2.	Lori Rowe (1983-86)	191			
3.	Tammy Correll (1987-90)	4,563	3.	Amy Collinsworth (1990-93)	117	Curren	nt players in <i>italics</i>	
4.	Julie Morrison (1984-87)	3,602	4.	Libby Ralston (1989-92)	110			
5.	Jodi Thompson (1991-94)	3,237	5.	Jennifer Guess (1990-93)	79			
6.	Taylor Bruns (2009-12)	2,858	6.	Heather Larkin (1994-97)	74			
7.	Shellie Higgins (1983-84)	2,544	7.	Belita Salters (2005-08)	65			
8.	Kelly Morrow (1993-96)	2,136	8.	Lorri Anderson (1984-85)	62			
9.	Bridget Denson-Dorman (20	08-09) 2,044	9.	Toni Venturini (1984-85)	49			
10.	Iris Santos (2003-06)	2,040	10.	Darian Dozier (2012-2015)	47			
	ASSISTS PER	SET		BLOCK ASSISTS				
n 1	(Min. 500 Assi		Rank	Name (Years)	Block Assists			
	Name (Years)	(A-SP) A/S	1.	Stephanie Pflughaupt (1986-89)	461			
1.	Megan Hosp (1999-02)	(4,689-387) 12.12	2.	Lori Rowe (1983-86)	450			
2.	Ashley Edlund (1995-98)	(5,177-430) 12.04	3.	Darian Dozier (2012-Present)	380			
3.	Tammy Correll (1987-90)	(4,563-447) 10.21	4.	Amy Collinsworth (1990-93)	358			
4.	Shellie Higgins (1983-84)	(2,544-254) 10.02	5.	Heather Larkin (1994-97)	344			
5.	Katelyn Panzau (2003-04)	(1,857-194) 9.57	6.	Jennifer Guess (1990-93)	328			
6.	B. Denson-Dorman (2008-09	) (2,044-215) 9.51	7.	Lori Drost (1994-97)	306			
7.	Julie Morrison (1984-87)	(3,602-385) 9.36	8.	Belita Salters (2005-08)	305			
	Taylor Bruns (2009-12)	(2,858-377) 7.58	9.	Sam Alban (1999-02)	285			
8.	1 ayior Druits (200)=12)							
8. 9.	Jodi Thompson (1991-94)	(3,237-495) 6.54	10.	Berna Dwyer (1999-02)	278			

@ GAMECOCKVOLLEY



# **SCOTT SWANSON** Head Coach I Sixth Year at South Carolina

- Third in program history for career wins
- Coached seven NCAA tournament teams (Arizona State 1999, 2000, Minnesota 2006-10)
- Part of staff that coached eight All-Americans
- Recruited three top-10 classes to Minnesota

The 11th head coach in Gamecock Volleyball history, Scott Swanson has his sights set on a successful 2016 season as he enters year six in Columbia. The Gamecocks will bring an exciting balance of veterans and talented youngsters into the season, with the aim of building off 2015's 13-18 campaign.

The Gamecocks faced a season of different adversities in 2015, coming from untimely injuries and a roster featuring six freshmen who all were asked to fill important roles. The team bonded through the rigors of the season, and picked up impressive wins over Tennessee, Ole Miss, and a season sweep of Arkansas. Swanson moved into third in program history for wins in a career after winning his 72nd game at South Carolina on Oct. 25.

Individually, freshman Aubrey Ezell finished with perhaps one of the best debut seasons ever by a Gamecock, finishing the season with the second-most assists ever in the program's rally-scoring era and a spot on the SEC All-Freshman Team.

It would not just be the freshmen who would surprise, the team also saw breakout seasons from Dessaa Legros and Sarah Blomgren. Senior Darian Dozier capped her career in style, moving up to third in program history for career blocks and entered the top ten in hitting percentage as well. Off the court, the team volunteered over 1100 for community service, the most of any team at South Carolina.

In 2014, the Gamecocks posted a 17-14 record, which included seven SEC wins, the program's most since 2008. Libero Mikaela Christiaansen set the program record for most digs in a single season with 535, while middle blocker Darian Dozier set single-season rally scoring era school records for total blocks (141) and block assists (127). The Gamecocks also turned in another strong year in the classroom, as a league-best 12 players made the SEC Fall Academic Honor Roll.

During the 2013 season, outside hitter Juliette Thévenin became just the second Gamecock in school history to earn AVCA All-America honors as she was named honorable mention All-American. Thévenin was also a first-team AVCA All-Southeast Region and All-SEC selection as she left the program ranked in the top 10 in six career categories.

Swanson guided the Gamecocks to an 18-14 record in 2012, the program's second winning season in the last decade. South Carolina got off to a program-best 13-0 start and improved its hitting percentage for a second straight season, ranking second in the SEC with a percentage of .255, an improvement of 29 points from the previous year. Outside hitter Juliette Thévenin garnered second-team All-SEC honors after she ranked second in SEC play with 4.40 kills per set and 4.81 points per set, becoming the first Gamecock since 2008 to receive an All-SEC award.

In Swanson's first season, the Gamecocks went 14-16 and improved its offensive efficiency and its backline defense under his guidance. The team led the SEC with a 16.78 digs average, the best mark in four years for the Gamecocks, and hit .226, a 45-point improvement from the 2011 season.

Swanson's teams have also proved themselves in the classroom, earning the Team Academic Award from the American Volleyball Coaches Association in 2011-12, 2012-13 and 2013-14. In his first five seasons, 49 student-athletes have earned a spot on the SEC Academic honor roll, including eight of the nine eligible players from 2015. The team also claimed the department's Life Skills Team of the Year award in 2011-12, honoring the group for its academic achievements, personal development and work in the community.

Prior to his current head coaching job, Swanson spent five years on the sidelines for the Golden Gophers, helping the team to five-consecutive NCAA Tournament appearances and a 125-46 record. Three times, Minnesota finished second in the Big Ten behind perennial power Penn State. The 2009 team advanced to the national semifinals in the NCAA Tournament.

During his tenure in Minneapolis, five Golden Gophers earned All-America accolades, including 2009 first-team middle blocker and 2012 US National Team pool member Lauren Gibberneyer. Swanson also led the Gophers' recruiting efforts, posting three top-10 recruiting classes according to PrepVolleyball.com. The 2009 group earned top honors from the outlet.

In the summer of 2009, Swanson spent time with USA Volleyball's A-2 Junior National Team, and he coached the USA Red team to a second-place showing in the 2008 USA Adult Open Championships.

Swanson brings in four years of head coaching experience to Columbia after his tenure at the University of Texas-El Paso. With a 50-61 career record, Swanson had the team on the brink of the NCAA Tournament in 2005, when the Miners went 21-10. Three player earned all-conference honors under Swanson's tutelage, including honorable mention All-American Kari Stacy. He also inked a high school All-American and saw his team improve in the classroom to a department-best 3.2 GPA in 2005.

Prior to UTEP, Swanson spent six years at his alma mater, Arizona State. He helped the team to two NCAA Tournament appearances during his time in Tempe and coached one second-team All-American and two Pac-10 All-Freshman Team players. Two of his Sun Devil players garnered Academic All-America certificates as well.

Swanson started his coaching career at Mountain View (Ariz.) High School, working as an assistant with the varsity team and leading his junior varsity group to a 17-1 record. As a head coach with the Arizona East Valley Juniors club, he led a 16-1s team to a national runner-up finish and earned Cactus Region Coach of the Year honors. He also served as head coach at Camelback High School before landing the job with Arizona State, where he also played club volleyball.

A graduate of ASU, Swanson is married to the former Erin Meier. The couple has two daughters, Rylee Sue and Haylen Rae.

## **HEAD COACHING RECORD**

Year	School	W	L	РСТ	W	L	РСТ	Finish
2002-05	UTEP	50	61	.450	20	35	.364	-
2011	South Carolina	14	16	.467	5	15	.250	5th SEC East
2012	South Carolina	18	14	.563	6	14	.300	6th SEC East
2013	South Carolina	12	19	.387	3	15	.167	T-11th SEC
2014	South Carolina	17	14	.548	7	11	.389	T-8th SEC
2015	South Carolina	13	18	.419	6	12	.333	11th SEC
2016	South Carolina	3	0	1.000	0	0	.000	-
TOTAL	8+ Years	126	141	.467	46	99	.315	

	ASSIST	AN	ТС	OAO	CHI	NG	RE	CORD
Year	School	W	L	РСТ	W	L	РСТ	Finish
1996	Arizona State	9	15	.375	4	14	.222	8th Pac-10
1997	Arizona State	13	16	.448	4	14	.222	8th Pac-10
1998	Arizona State	11	14	.440	8	10	.444	T-5th Pac-10
1999	Arizona State	14	13	.519	10	8	.556	5th Pac-10
2000	Arizona State	18	12	.600	9	9	.500	T-5th Pac-10
2001	Arizona State	10	16	.385	5	13	.278	7th Pac-10
2006	Minnesota	26	8	.765	17	3	.850	T-2nd Big Ten
2007	Minnesota	18	13	.581	11	9	.550	T-3rd Big Ten
2008	Minnesota	27	7	.794	16	4	.800	2nd Big Ten
2009	Minnesota	28	9	.757	15	5	.750	3rd Big Ten
2010	Minnesota	26	8	.765	14	6	.700	2nd Big Ten
TOTA	L 11 Years	200	131	.604	113	95	.543	Ū.

# **THE SWANSON TIMELINE**

Coaching	
2011-present	Head coach, South Carolina
2006-2010	Assistant coach, associate head coach, Minnesota
2009	Assistant coach, USA Volleyball A-2 Women's Team
2002-2005	Head coach, UTEP
1996-2001	Assistant coach, associate head coach, Arizona State
1994-1995	Head coach, Camelback High School
1993-2000	Head coach, Arizona East Valley Juniors
1991-1992	Assistant coach, Mountain View High School
Education	-
1995	B.A., Family studies and human development, Arizona State

#### SEPTEMBER 2-3 (CAROLINA CLASSIC)



# **# 2 JOELY CABRERA**

5-6 | Senior | DS/Libero | Exercise Science Major | Seca, Puerto Rico (Daytona State)

	SEASON HIGHS	
Kills	N/A	K
Attempt	s N/A	A
Hit. % 🕅	fin. 5 Att.) N/A	H
Assists	5, at College of Charleston (8/26)	A
Aces	2, vs. Binghamton (8/26)	A
Digs	5, at College of Charleston (8/26)	D
Blocks S	olo N/A	B
Block As	ssists N/A	B
Total Bl	ocks N/A	T

SHS	C/	AREER HIGHS
N/A	Kills	1, Arkansas (10/25/15)
N/A	Attempts	3, Clemson (9/4/15)
N/A	Hit. % (Min. 5 Att.)	N/A
Charleston (8/26)	Assists 4	, 2x, last vs. Clemson (9/4/15)
nghamton (8/26)	Aces	3, East Carolina (9/18/15)
harleston (8/26)	Digs	22, Charleston So. (9/19/15)
N/A	Blocks Solo	N/A
N/A	Block Assists	N/A
N/A	Total Blocks	N/A

#### SEASON HIGHLIGHTS

- Earned the start at Libero against College of Charleston and UT-Martin
- Passed out five assists with 11 digs in the three-set win over College of Charleston (8/26)
- Put down two aces against Binghamton (8/27)

# **CAREER STATISTICS**

YEAR	SP	MP	KILL	K/S	ERR	ATT	PCT	AST	A/S	SA	SA/S	SE	DIG	D/S	RE	BS	BA	ТВ	B/S	BE	BHE	Р	P/S
2013*	135	34	522	3.87	198	1224	.265	4	0.03	36	0.27	54	331	2.45	36	19	8	27	0.20	1	2 5	581.0	4.30
2014*	85	23	202	2.38	93	575	.190	3	0.04	19	0.22	22	233	2.74	11	8	2	10	0.12	2	0 2	230.0	2.71
TOTAL	220	57	724	3.29	291	1799	.241	7	0.03	55	0.25	76	564	2.56	47	27	10	37	0.17	3	2 8	811.0	3.69
*at Daytona Sta	ate																						
YEAR	SP	MP	KILL	K/S	ERR	ATT	PCT	AST	A/S	SA	SA/S	SE	DIG	D/S	RE	BS	BA	TB	B/S	BE	BHE	Р	P/S
2015	90	29	1	0.01	1	9	.000	34	0.38	17	0.19	39	255	2.83	18	0	0	0	0.00	0	0	18.0	0.20
2016	5	3	0	0.00	0	0	.000	6	1.20	2	0.40	1	18	3.60	3	0	0	0	0.00	0	0	2.0	0.40



# **# 3 DESSAA LEGROS**

5-10 | Senior | MB/OH | Business Major | Kennesaw, Ga. (Allatoona)

SE	ASON HIGHS
Kills	8, vs. UT-Martin (8/27)
Attempts	18, vs. UT-Martin (8/27)
Hit. % (Min. 5 Att.)	.444, vs. UT-Martin (8/27)
Assists	1, vs. UT-Martin (8/27)
Aces	N/A
Digs	5, vs. UT-Martin (8/27)
Blocks Solo	1, vs. Binghamton (8/27)
Block Assists	l, twice, last vs. UT-Martin (8/27)
Fotal Blocks	1, 3x, last vs. Binghamton (8/27)
	-

#### CAREER HIGHS

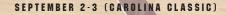
)	Kills	22, Tennessee (10/18/15)
7)	Attempts	57, Tennessee (10/18/15)
7)	Hit. % (Min. 5 Att.)	.667, SC State (8/30/13)
7)	Assists	2, Furman (9/7/13)
A	Aces 1, 5x,	last at Georgia (10/14/15)
7)	Digs	19, Clemson (9/4/15)
7)	Blocks Solo 2,	2x, Alabama (11/8/2015)
7)	Block Assists 4, 2:	x, Texas A&M (10/11/15)
7)	Total Blocks	6, Texas A&M (10/11/15)

#### SEASON HIGHLIGHTS

• Played all three sets in a win over Tennessee-Martin, finishing with eight kills and five digs (8/27)

# **CAREER STATISTICS**

YEAR	SP	MP	KILL	K/S	ERR	ATT	РСТ	AST	A/S	SA	SA/S	SE	DIG	D/S	RE	BS	BA	ТВ	B/S	BE	BHE F	P/S
2013	76	29	131	1.72	83	433	.111	5	0.07	0	0.00	0	30	0.39	4	0	14	14	0.18	2	0 138.0	1.82
2014	39	18	56	1.44	37	182	.104	1	0.03	1	0.03	2	23	0.59	4	1	4	5	0.13	0	0 60.0	1.54
2015	111	31	349	3.14	171	973	.183	9	0.08	5	0.05	20	181	1.63	16	10	27	37	0.33	3	4 377.5	3.40
2016	5	3	9	1.80	1	23	.348	1	0.20	0	0.00	0	5	1.00	2	1	2	3	0.60	0	0 11.0	2.20
TOTAL	231	81	545	2.36	292	1611	.157	16	0.07	6	0.03	22	239	1.03	26	12	47	59	0.26	5	4 586.5	2.54





# **# 4 CLAIRE EDWARDS**

6-2 | Freshman | MB/RS | Columbia, S.C. (River Bluff)

#### SEASON/CAREER HIGHS

Kills 3, 3x, last vs. Binghamton (8/27) Attempts 7, twice, last vs. Binghamton (8/27) Hit. % (Min. 5 Att.) .750, vs. UT-Martin (8/27)

#### SEASON HIGHLIGHTS

· Started at middle blocker for all three matches at the College of Charleston Invite

• Contributed four block assists against the College e kills (8/26)

- 2015-2016 UNDER ARMOUR Honorable Mention All-American.
  - Led River Bluff to regional titles in 2014 and 2015.
  - Three-time USAV Select A1 Team member.

**BEFORE SOUTH CAROLINA** 

Cindy Robarge-Esposito at River Bluff.

• 2014 and 2015 SCCAW (S.C. Coaches Association of Women's Sports) All State honoree.

· Coached by former Gamecock and All-SEC honoree

• Played varsity volleyball and also lettered in basketball.

Sal Con			A	SSISTS				IN/A	of Cha	rieston	and had t	nree ki
CAF	101		A	ces				N/A				
CA CA		JA S	D I	Digs				N/A				
	-		B	locks S	Solo			N/A				
	Δ		B	lock A	ssists 4	vs. Colleg	e of Charle	ston (8/26)				
2-44			Т	'otal Bl	ocks 4	vs. Colleg	e of Charle	ston (8/26)				
			3									
								<b>C</b> A	DEF	-	CT A	TIC
								CA	<b>IKEE</b>	:K 3	STA	
VEAD	SD	MD	KILI	K/S	FDD	ATT	DCT	AST	A/S	SA.	\$1/\$	SE
YEAR	SP	МР	KILL	K/S	ERR	ATT	РСТ	AST	A/S	SA	SA/S	SF

CAR	EED	STA	TIST	271
CAR		JIA		103

YEAR	SP	MP	KILL	K/S	ERR	ATT	PCT	AST	A/S	SA	SA/S	SE	DIG	D/S	RE	BS	BA	ТВ	B/S	BE	BHE	Р	P/S
2016	8	3	9	1.12	3	18	.333	0	0.00	0	0.00	0	0	0.00	0	0	8	8	1.00	0	0	13.0	1.62
TOTAL	8	3	9	1.12	3	18	.333	0	0.00	0	0.00	0	0	0.00	0	0	8	8	1.00	0	0	13.0	1.62



# **# 5 AUBREY EZELL**

5-8 | Sophomore | Setter | Granbury, Texas (Granbury)

#### SEASON HIGHS

3, vs. UT-Martin (8/27) Attempts Hit. % (Min. 5 Att.) 4, vs. Binghamton (8/27) N/A Assists 22, vs. Binghamton (8/27) 1, vs. UT-Martin (8/27) 10, vs. Binghamton (8/27) Blocks Solo N/A **Block Assists** N/A **Total Blocks** N/A

SEASON/CAREER HIGHS

**Total Blocks** 

#### **CAREER HIGHS**

5, 2x, last vs.Arkansas (10/25/15) Kills 9, Winthrop (9/5/15) Attempts Hit. % (Min. 5 Att.) N/A 62, Tennessee (10/18/15) Assists Aces 5, Ole Miss (10/2/15) 16, 2x, last vs. Charleston So. (9/19/15) Digs Blocks Solo 1, 3x, last E. Carolina (9/18/15) **Block Assists** 5, Auburn (11/6/15) **Total Blocks** 5, Auburn (11/6/15)


#### SEASON HIGHLIGHTS

· Showed great judgment as an attacker, dumping the ball off for five kills in nine attempts during the College of Charleston Invitational (8/26)

- Passed out 22 assists with 10 digs in the win over Binghamton, her first double-double of the season (8/27)
- · Earned All-Tournament team honors for the weekend

	CAREER STATISTICS																						
YEAR	SP	MP	KILL	K/S	ERR	ATT	РСТ	AST	A/S	SA	SA/S	SE	DIG	D/S	RE	BS	BA	ТВ	B/S	BE	BHE	Р	P/S
2015	114	31	50	0.44	22	141	.199	1167	10.24	47	0.41	94	309	2.71	0	4	47	51	0.45	10	10 1	124.5	1.09
2016	9	3	5	0.56	0	9	.556	53	5.89	1	0.11	7	21	2.33	0	0	0	0	0.00	0	0	6.0	0.67
TOTAL	123	34	55	0.45	22	150	.220	1220	9.92	48	0.39	101	330	2.68	0	4	47	51	0.41	10	10 1	130.5	1.06

CADEED STATISTICS



# **6 COURTNEY KOEHLER** #

5-11 | Freshman | Setter | Asheville, N.C. (A.C. Reynolds)

N/A

N/A

N/A

N/A

N/A

N/A

17, vs. UT-Martin (8/27)

4, vs. UT-Martin (8/27)

1, at College of Charleston (8/26)

#### SEASON HIGHLIGHTS

· Showed tremendous poise in her first weekend of action, highlighted by a key run of serves to help the team defeat College of Charleston • Passed out a high of 17 assists against UT-Martin, and added four digs (8/27)

#### **BEFORE SOUTH CAROLINA**

• Won the AAU National Championship with her Upward Stars club team in 2015.

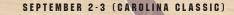
· Recorded over 1500 assists while at A.C. Reynolds.

• 2014 MAC All-Conference First Team, Citizen-Times All WNC First Team.

• Brother played football at Presbyterian College and older sister Kerstin played volleyball at College of Charleston.

# **CAREER STATISTICS**

YEAR	SP	MP	KILL	K/S	ERR	ATT	РСТ	AST	A/S	SA	SA/S	SE	DIG	D/S	RE	BS	BA	ТВ	B/S	BE	BHE	Р	P/S
2016	9	3	0	0.00	0	0	.000	43	4.78	1	0.11	0	10	1.11	0	0	0	0	0.00	0	0	1.0	0.11
TOTAL	9	3	0	0.00	0	0	.000	43	4.78	1	0.11	0	10	1.11	0	0	0	0	0.00	0	0	1.0	0.11





# **# 7 JACOY ANGERMILLER**

6-2 | Senior | MB/RS | Fashion Marketing Major | Dallas, Texas (LD Bell)

#### SEASON HIGHS

 Kills
 5, twice, last vs. UT-Martin (8/27)

 Attempts
 12, twice, last vs. UT-Martin (8/27)

 Hit. % <sup>(Min.5 Art.)</sup>
 .333, vs. UT-Martin (8/27)

 Assists
 1, vs. UT-Martin (8/27)

 Aces
 1, twice, last vs. UT-Martin (8/27)

 Digs
 4, at College of Charleston (8/26)

 Blocks Solo
 3, at College of Charleston (8/26)

 Block Assists
 3, at College of Charleston (8/26)

 Total Blocks
 5, at College of Charleston (8/26)

#### CAREER HIGHS Kills 14, Tennessee (10/18/15) Attempts 29, Western Michigan (9/12/15) Hit. % (Min. 5 Att.) .583, Liberty (9/13/13) 3, Ole Miss (10/20/13) Assists 2, N.C. Central (8/29/15) Aces Digs 4, at College of Charleston (8/26/16) Blocks Solo 3, at College of Charleston (8/26/16) Block Assists 11, Eastern Kentucky (9/19/14) 11, Eastern Kentucky (9/19/14) Total Blocks

#### SEASON HIGHLIGHTS

• Popped up a career-high four digs in a win over College of Charleston

• Also recorded a career-high three solo blocks against the Cougars, finishing with five blocks total

									ARE	EK (	JIA			3								
YEAR	SP	MP	KILL	K/S	ERR	ATT	РСТ	AST	A/S	SA	SA/S	SE	DIG	D/S	RE	BS	BA	ТВ	B/S	BE	BHE P	P/S
2013	77	24	121	1.57	50	334	.213	4	0.05	0	0.00	0	13	0.17	1	8	75	83	1.08	8	1 166.5	2.16
2014	76	22	97	1.28	43	254	.213	1	0.01	0	0.00	1	9	0.12	1	6	61	67	0.88	5	2 133.5	1.75
2015	81	23	132	1.63	55	339	.227	2	0.02	2	0.02	1	9	0.11	0	9	56	65	0.80	5	1 171.0	2.11
2016	8	3	11	1.38	3	30	.267	1	0.12	2	0.25	0	5	0.62	0	4	4	8	1.00	1	0 19.0	2.38
TOTAL	242	72	361	1.49	151	957	.219	8	0.03	4	0.02	2	36	0.15	2	27	196	223	0.92	19	4 490.0	2.02

CADEED STATISTICS



# **# 8 MIKAYLA SHIELDS**

6-0 | Freshman | RS/OH | Orlando, Fla. (Lake Nona)

#### SEASON/CAREER HIGHS

2, at College of Charleston (8/26)

8, vs. Binghamton (8/27)

Kills 13, vs. Binghamton (8/27) Attempts 23, vs. Binghamton (8/27) Hit. %<sup>(Min. 5 Att.)</sup>.522, vs. Binghamton (8/27) Assists N/A N/A Aces 1, vs. UT-Martin (8/27) Digs Blocks Solo 1, 3x, last vs. Binghamton (8/27) **Block Assists** 5, vs. Binghamton (8/27) Total Blocks 6, vs. Binghamton (8/27)

#### SEASON HIGHLIGHTS

• Earned tournament MVP honors at the College of Charleston Invite after finishing with 33 kills in nine sets (8/26-27)

• Also earned SEC Freshman of the Week honors for her efforts (8/26-27)

#### BEFORE SOUTH CAROLINA

- Ranked 36th in the Max Preps Senior Aces Top 100.
- 2014 Class 7A Player of the Year.
- Led her high school team to the 7A regional title
- Earned the AP Scholar Award

• Also competed in track and field for four years, taking after her parents who each competed in track and field at the University of Pittsburgh.

## **CAREER STATISTICS**

YEAR	SP	MP	KILL	K/S	ERR	ATT	PCT	AST	A/S	SA	SA/S	SE	DIG	D/S	RE	BS	BA	ТВ	B/S	BE	BHE	Р	P/S
2016	9	3	33	3.67	8	62	.403	0	0.00	0	0.00	0	1	0.11	0	3	6	9	1.00	1	0	39.0	4.33
TOTAL	9	3	33	3.67	8	62	.403	0	0.00	0	0.00	0	1	0.11	0	3	6	9	1.00	1	0	39.0	4.33



Aces

Digs

**Blocks Solo** 

Block Assists

Total Blocks

# 9 MEG	A	<b>KIRKLAND</b>	
5-7   Senior   DS/Liber	rolE	xercise Science Major   Lugo	ff, S.C. (Lugoff-Elgin)
Kills Attempts Hit. % <sup>(Min.5 Att.)</sup> Assists 3, twice, last vs. Binghamton	N/A N/A N/A (8/27)	Kills         1, 6x, last vs. Alabama (11/22/15)           Attempts         1, 19x, last vs. Alabama (11/22/15)           Hit. %         (Min. 5 Att.)         N/A           Assists         5, Ole Miss (11/1/15)	• Earned the start at libero against Binghamton, and finished with eight digs and three assists (8/27)

3, 2x, last vs. Arkansas (11/14/14)

23, Winthrop (9/5/15)

N/A

N/A

N/A

# **CAREER STATISTICS**

Aces

Digs

Blocks Solo

**Block Assists** 

**Total Blocks** 

N/A

N/A

N/A

YEAR	SP	MP	KILL	K/S	ERR	ATT	PCT	AST	A/S	SA	SA/S	SE	DIG	D/S	RE	BS	BA	ТВ	B/S	BE	BHE	Р	P/S
2013	36	17	2	0.06	0	3	.667	7	0.19	3	0.08	8	39	1.08	7	0	0	0	0.00	0	0	5.0	0.14
2014	105	28	2	0.02	0	8	.250	22	0.21	15	0.14	20	202	1.92	18	0	0	0	0.00	0	1	17.0	0.16
2015	109	31	2	0.02	1	9	.111	56	0.51	21	0.19	19	328	3.01	16	0	0	0	0.00	0	1	23.0	0.21
2016	9	3	0	0.00	0	0	.000	6	0.67	2	0.22	3	19	2.11	2	0	0	0	0.00	0	0	2.0	0.22
TOTAL	259	79	6	0.02	1	20	.250	91	0.35	41	0.16	50	588	2.27	43	0	0	0	0.00	0	2	47.0	0.18

# AROLINA


# **# 10 EMMA LOCK**

5-9 | Sophomore | DS/Libero | Lee's Summit, Mo. (Lee's Summit)

SEA	SON HIGHS		CAREER HIGHS
Kills	N/A	Kills	1, Florida (10/30/15)
Attempts	N/A	Attempts	5, LSU (9/27/15)
Hit. % (Min. 5 Att.)	N/A	Hit. % (Min. 5	An.) N/A
Assists	N/A	Assists 4,	2x, last vs. Coastal Car. (9/22/15)
Aces	N/A	Aces	2, Auburn (11/6/15)
Digs	7, vs. Binghamton (8/27)	Digs	19, Western Michigan (9/12/15)
Blocks Solo	N/A	Blocks Solo	N/A
Block Assists	N/A	Block Assis	ts N/A
Total Blocks	N/A	Total Block	s N/A

# **CAREER STATISTICS**

YEAR	SP	MP	KILL	K/S	ERR	ATT	РСТ	AST	A/S	SA	SA/S	SE	DIG	D/S	RE	BS	BA	ТВ	B/S	BE	BHE	Р	P/S
2015	87	27	2	0.02	3	16	062	31	0.36	11	0.13	16	140	1.61	10	0	0	0	0.00	0	3	13.0	0.15
2016	3	2	0	0.00	0	0	.000	0	0.00	0	0.00	1	13	4.33	2	0	0	0	0.00	0	0	0.0	0.00
TOTAL	79	25	2	0.03	3	15	067	26	0.33	10	0.13	15	153	1.70	12	0	0	0	0.00	0	3	13.0	0.14



# # 11 KOKO ATOA-WILLIAMS

5-10 | Senior | OH | Exercise Science Major | Reno, Nev. (Bishop Manogue)

#### SEASON HIGHS

Kills	8, vs. Binghamton (8/27)
Attempts	29, vs. Binghamton (8/27)
Hit. % (Min. 5 Att.)	.286, vs. UT-Martin (8/27)
Assists	N/A
Aces	N/A
Digs	11, vs. Binghamton (8/27)
Blocks Solo 1,	twice, last vs. Binghamton (8/27)
<b>Block</b> Assists	3, vs. Binghamton (8/27)
Total Blocks	4, vs. Binghamton (8/27)

#### CAREER HIGHS

-	
Kills 18	, 4x, last vs. Auburn (11/16/14)
Attempts	54, Furman (9/6/14)
Hit. % (Min. 5 Att	) .515, Missouri (10/26/14)
Assists	3, Alabama (10/12/14)
Aces 2, 2x,	last vs. Coastal Carolina (9/22/15)
Digs	27, Tennessee (11/19/14)
Blocks Solo	2, 2x, last vs. Furman (9/5/15)
<b>Block Assists</b>	4, 3x, last vs. Alabama (11/9/14)
<b>Total Blocks</b>	4, 3x, last vs. Alabama (11/9/14)

#### SEASON HIGHLIGHTS

SEASON HIGHLIGHTS

and finished with 13 digs (8/27)

· Started in all three matches at the College of Charleston Invitational, finishing with 20 kills and 27 digs over the nine sets at the tournament, earning her All-Tournament honors

	CARLER STATISTICS																					
YEAR	SP	MP	KILL	K/S	ERR	ATT	PCT	AST	A/S	SA	SA/S	SE	DIG	D/S	RE	BS	BA	ТВ	B/S	BE	BHE P	P/S
2013	56	21	80	1.43	54	286	.091	3	0.05	0	0.00	0	21	0.38	4	0	15	15	0.27	3	2 87.5	1.55
2014	121	31	304	2.51	137	991	.169	14	0.12	9	0.07	14	283	2.34	28	6	42	48	0.40	5	2 340.0	2.81
2015	106	31	135	1.27	83	512	.102	23	0.22	13	0.12	18	194	1.83	27	5	17	22	0.21	5	1 161.5	1.52
2016	9	3	20	2.22	7	70	.186	0	0.00	0	0.00	0	27	3.00	3	2	4	6	0.67	0	0 24.0	2.67
TOTAL	292	86	539	1.85	281	1859	.139	40	0.14	22	0.08	32	525	1.80	62	13	78	91	0.31	13	5 613.0	2.10

CAREER STATISTICS



7

#	12	COUR	TNEY	<b>FURL</b>	ONG
---	----	------	------	-------------	-----

6-3 | Sophomore | OH | Education Major | Oviedo, Fla. (Oviedo)

#### SEASON HIGHS

Kills	9, vs. Binghamton (8/27)
Attempts	17, vs. Binghamton (8/27)
lit. % (Min. 5 At	<sup>n.)</sup> .412, vs. Binghamton (8/27)
Assists 1, a	at College of Charleston (8/26)
Aces	N/A
Digs	4, vs. Binghamton (8/27)
Blocks Solo	2, at College of Charleston (8/26)

Block Assists 4, at College of Charleston (8/26) Total Blocks 4, at College of Charleston (8/26)

## CAREER HIGHS

C/	AREER HIGHS
Kills 13	, Western Michigan (9/12/15)
	, Western Michigan (9/12/15)
Hit. % (Min. 5 Att.)	.500, Ole Miss (10/2/15)
Assists	2, N.C. Central (8/29/15)
Aces	1, Pittsburgh (9/11/15)
Digs	7, Pittsburgh (9/11/15)
Blocks Solo 2,	at College of Charleston (8/26/16)
<b>Block Assists</b>	4, twice, last at CofC (8/26/16)
Total Blocks	4, twice, last at CofC (8/26/16)

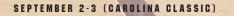
#### SEASON HIGHLIGHTS

- Recorded a career-high two solo blocks in the win over College of Charleston (8/26)
- · Finished with nine kills on 17 swings in the win over Binghamton (8/27)

CA	R	==	R	51	ΓΑ	П	S	ΓΙ	CS

YEAR	SP	MP	KILL	K/S	ERR	ATT	PCT	AST	A/S	SA	SA/S	SE	DIG	D/S	RE	BS	BA	ТВ	B/S	BE	BHE	Р	P/S
2015	86	31	110	1.28	54	356	.157	4	0.05	2	0.02	0	37	0.43	2	5	26	31	0.36	4	0 130	.0	1.51
2016	7	3	11	1.57	5	31	.194	1	0.14	0	0.00	0	6	0.86	1	2	3	5	0.71	0	0 14	.5	2.00
TOTAL	93	34	121	1.30	59	387	.160	5	0.05	2	0.02	0	43	0.46	3	7	29	36	0.39	4	0 144	.5	1.55

20



· Played three total sets against UT-Martin and Binghamton,



# **# 15 JESSE TURNER**

6-2 | Sophomore | MB/RS | Chemistry Major | Austin, Texas (Westlake)

SE	ASON HIGHS	
Kills	2, vs. Binghamton (8/27)	ŀ
Attempts	4, vs. Binghamton (8/27)	A
Hit. % (Min. 5 Att.)	N/A	ŀ
Assists	N/A	A
Aces	N/A	A
Digs	1, vs. UT-Martin (8/27)	I
Blocks Solo	N/A	B
Block Assists	1, twice, last vs. Binghamton (8/27)	B
Total Blocks	1, twice, last vs. Binghamton (8/27)	T

	C.	AREER HIGHS
8/27)	Kills	3, Florida (10/30/15)
8/27)	Attempts	12, Florida (10/30/15)
N/A	Hit. % (Min. 5 Att.	.250, Florida (10/30/15)
N/A	Assists	N/A
N/A	Aces	N/A
8/27)	Digs	2, Florida (10/30/15)
N/A	Blocks Solo	N/A
(8/27)	Block Assists	1, 4x, last vs. Binghamton (8/27/16)
(8/27)	Total Blocks	1, 4x, last vs. Binghamton (8/27/16)

#### SEASON HIGHLIGHTS

• Played against UT-Martin and Binghamton, and finished with two kills and a block assist against the Bearcats (8/27)

	CARLER STATISTICS																						
YEAR	SP	MP	KILL	K/S	ERR	ATT	PCT	AST	A/S	SA	SA/S	SE	DIG	D/S	RE	BS	BA	ТВ	B/S	BE	BHE	Р	P/S
2015	5	3	3	0.60	1	16	.125	0	0.00	0	0.00	0	2	0.40	0	0	2	2	0.40	0	0	4.0	0.80
2016	2	2	2	1.00	1	6	.167	0	0.00	0	0.00	0	1	0.50	0	0	2	2	1.00	0	0	3.0	1.50
TOTAL	7	5	5	0.71	2	22	.136	0	0.00	0	0.00	0	3	0.43	0	0	4	4	0.57	0	0	7.0	1.00

CADEED STATISTICS



# **# 16 SAVANNAH MURRAY**

5-9 | Freshman | DS/Libero | St. Augustine, Fla. (Bartram Trail)

SEASON	CAREER HIGHS
Kills	N/A
Attempts	N/A
Hit. % (Min. 5 Att.)	N/A
Assists	N/A
Aces	1, vs. Binghamton (8/27)
Digs	1, vs. Binghamton (8/27)
Blocks Solo	N/A
Block Assists	N/A

SEASON/CAREER HIGHS

**Total Blocks** 

Kills

Attempts

Blocks Solo

Block Assists

Total Blocks

Assists

Aces

#### SEASON HIGHLIGHTS

• Made her collegiate debut against Binghamton, and recorded an ace on her first career serve

#### **BEFORE SOUTH CAROLINA**

• PrepVolleyball Academic All-American

- Four year letter winner as an outside hitter and DS
- Won three district titles and three conference titles
- Played club volleyball for Jacksonville Juniors Volleyball Association for head coach Kyle Cronk
- · Qualified for Nationals with her 14, 15, 16's groups. Called up to play for the club's 18s and finished eighth at nationals

## **CAREER STATISTICS**

YEAR	SP	MP	KILL	K/S	ERR	ATT	PCT	AST	A/S	SA	SA/S	SE	DIG	D/S	RE	BS	BA	ТВ	B/S	BE	BHE	Р	P/S
2016	2	1	0	0.00	0	0	.000	0	0.00	1	0.50	0	1	0.50	1	0	0	0	0.00	0	0	1.0	0.50
TOTAL	2	1	0	0.00	0	0	.000	0	0.00	1	0.50	0	1	0.50	1	0	0	0	0.00	0	0	1.0	0.50



# **# 20 ALICIA STARR**

N/A

4, vs. Binghamton (8/27)

4, vs. Binghamton (8/27)

N/A

6-0 | Freshman | RS/OH | Blue Springs, Mo. (Blue Springs)

#### SEASON HIGHLIGHTS

3, vs. Binghamton (8/27) • Showed great potential in her match against Bing-5, vs. Binghamton (8/27) hamton, shifting to middle blocker and finishing Hit. % <sup>(Min. 5 Art.)</sup> .600, vs. Binghamton (8/27) with three kills on five swings and pitching in four N/A block assists (8/27) N/A N/A

#### **BEFORE SOUTH CAROLINA**

· Played club volleyball at Invasion 18 Black, was teammates with fellow Gamecock Emma Lock.

 UNDER ARMOUR Honorable Mention All-American. • Ranks 2nd in Missouri in career attacks and 7th in kills. • An all-state honoree in volleyball and track and field. Finished 2nd at the 2015 outdoor meet in the triple jump. · Father played football, basketball and track at Oregon State, mother was a gymnast for the University of Vermont. Sister Brianna currently plays volleyball for UMKC.

# **CAREER STATISTICS**

YEAR	SP	MP	KILL	K/S	ERR	ATT	PCT	AST	A/S	SA	SA/S	SE	DIG	D/S	RE	BS	BA	ТВ	B/S	BE	BHE	Р	P/S
2016	4	2	3	0.75	0	5	.600	0	0.00	0	0.00	0	0	0.00	0	0	4	4	1.00	0	0	5.0	1.25
TOTAL	4	2	3	0.75	0	5	.600	0	0.00	0	0.00	0	0	0.00	0	0	4	4	1.00	0	0	5.0	1.25

#### SEPTEMBER 2-3 (CAROLINA CLASSIC)



# **# 22 ABREIA EPPS**

6-0 | Junior | OH/RS | Columbia, S.C. (Charlotte)

#### SEASON HIGHS

Kills 8, vs. UT-Martin (8/27) 17, vs. UT-Martin (8/27) Attempts Hit. % (Min. 5 Att.) .412, vs. UT-Martin (8/27) N/A Assists Aces N/A Digs 2, vs. UT-Martin (8/27) Blocks Solo 2, at College of Charleston (8/26) Block Assists 1, at College of Charleston (8/26) Total Blocks 3, at College of Charleston (8/26)

#### SEASON HIGHLIGHTS

· Helped the team sweep College of Charleston with six kills and three blocks (8/26) • Hit .412 with eight kills in a three-set win over

UT-Martin (8/27)

#### **BEFORE SOUTH CAROLINA**

· Played for two seasons of Division I volleyball at Charlotte, where she made the 2015 All-Conference USA postseason second team

· Finished second on the team with 280 kills and 45 total blocks as a front row player in her sophomore season

• Recorded 263 kills in 2014 with 62 total blocks and 41 digs in 27 starts as a redshirt freshman

· Played her high school volleyball for the Blythewood Bengals, and led the team to the regional title as a senior

YEAR	SP	MP	KILL	K/S	ERR	ATT	PCT	AST	A/S	SA	SA/S	SE	DIG	D/S	RE	BS	BA	TB	B/S	BE	BHE	P P/S
2014*	116	31	263	2.27	135	686	.187	4	0.03	0	0.00	0	41	0.35	3	7	55	62	0.53	12	1 297.	5 2.56
2015*	94	27	280	2.98	103	734	.241	3	0.03	0	0.00	0	40	0.43	4	6	39	45	0.48	11	0 305	5 3.25
TOTAL	210	58	543	2.58	238	1420	.215	7	0.03	0	0.00	0	81	0.39	7	13	94	107	0.51	23	1 603	0 2.87
*at UNC-C	harlotte																					
YEAR	SP	MP	KILL	K/S	ERR	ATT	PCT	AST	A/S	SA	SA/S	SE	DIG	D/S	RE	BS	BA	TB	B/S	BE	BHE	P P/S
2016	6	2	14	2.33	4	31	.323	0	0.00	0	0.00	0	2	0.33	0	2	1	3	0.50	1	0 16	5 2.67
TOTAL	6	2	14	2.33	4	31	.323	0	0.00	0	0.00	0	2	0.33	0	2	1	3	0.50	1	0 16	5 2.67

**CAREER STATISTICS** 



# **# 23 CALLIE BROWN**

6-1 | Sophomore | MB/RS | Summerfield, N.C. (Rockingham County)

SEAS	ON HIGHS
Kills	1, vs. UT-Martin (8/27)
Attempts	3, vs. UT-Martin (8/27)
Hit. % (Min. 5 Att.)	N/A
Assists	N/A
Aces	N/A
Digs	N/A
Blocks Solo	N/A
Block Assists	N/A
Total Blocks	N/A

SEASON HIGHS

1, vs. Binghamton (8/27)

3, vs. Binghamton (8/27)

N/A

N/A

N/A

N/A

N/A

N/A

N/A

Kills

Attempts

Assists

Aces

Digs

Hit. % (Min. 5 Att.)

Blocks Solo

Block Assists

Total Blocks

	C	AREER HIGHS
)	Kills	3, N.C. Central (8/29/15)
)	Attempts	5, N.C. Central (8/29/15)
L	Hit. % (Min. 5 Att	.) N/A
	Assists	N/A
	Aces	N/A
	Digs	1, Tennessee (10/18/15)
	Blocks Solo	N/A
	Block Assists	1, 2x, last vs. Arkansas (10/25/15)
L	Total Blocks	1, 2x, last vs. Arkansas (10/25/15)

#### SEASON HIGHLIGHTS

• Played in one set against UT-Martin (8/27)

# **CAREER STATISTICS**

YEAR	SP	MP	KILL	K/S	ERR	ATT	PCT	AST	A/S	SA	SA/S	SE	DIG	D/S	RE	BS	BA	TB	B/S	BE	BHE	Р	P/S
2015	18	14	4	0.22	0	11	.364	0	0.00	0	0.00	0	1	0.06	0	0	2	2	0.11	0	0	5	0.28
2016	1	1	1	1.00	1	3	.000	0	0.00	0	0.00	0	0	0.00	0	0	0	0	0.00	0	0	1.0	1.00
TOTAL	19	15	5	0.26	1	14	.286	0	0.00	0	0.00	0	1	0.05	0	0	2	2	0.11	0	0	6.0	0.32



# **# 25 COURTNEY MCKEAG**

Kills

6-0 | R-Sophomore | MB/OH | Education Major | San Juan Capistrano, Calif. (San Juan Hills)

N/A

N/A

N/A

N/A

N/A

N/A

N/A

#### CAREER HIGHS 1, vs. Binghamton (8/27/16)

3, vs. Binghamton (8/27/16) Attempts Hit. % (Min. 5 Att.) Assists

Aces Digs Blocks Solo Block Assists Total Blocks

#### SEASON HIGHLIGHTS

• Made her collegiate debut after missing two seasons due to injury, and fired up the team with a kill against Binghamton (8/27)

	CA	<b>\RE</b>	ER	STA	TIS	STIC	5		
РСТ	AST	A/S	SA	SA/S	SE	DIG	D/S	RE	1

YEAR	SP	MP	KILL	K/S	ERR	ATT	РСТ	AST	A/S	SA	SA/S	SE	DIG	D/S	RE	BS	BA	ТВ	B/S	BE	BHE	Р	P/S
2014	-	-	-	-	-	-	-	-	D	NP - In	jured	-	-	-	-	-	-	-	-	-	-	-	-
2015	-	-	-	-	-	-	-	-															
2016	1	1	1	1.00	0	3	.333	0	0.00	0	0.00	0	0	0.00	0	0	0	0	0.00	0	0	1.0	1.00
TOTAL	1	1	1	1.00	0	3	.333	0	0.00	0	0.00	0	0	0.00	0	0	0	0	0.00	0	0	1.0	1.00

@ G A M E C O C K V O L L E Y

SEPTEMBER 2-3 (CAROLINA CLASSIC)

# **RADIO/TV SPOT CHART**



Joely Cabrera DS/Libero • 5-6 • Sr. Seca, Puerto Rico



Dessaa Legros MB/OH • 5-10 • Sr. Kennesaw, Ga.



INA

Claire Edwards MB • 6-2 • Fr. Columbia, S.C.



Aubrey Ezell Setter • 5-8 • So. Granbury, Texas



Courtney Koehler Setter • 5-11 • Fr. Asheville, N.C.



Jacqy Angermiller MB/RS • 6-2 • Sr. Dallas, Texas



Mikayla Shields OH/RS • 6-0 • Fr. Orlando, Fla.



Megan Kirkland DS/Libero • 5-7 • Sr.





Emma Lock DS/Libero • 5-9 • So. Lee's Summit, Mo.



Koko Atoa-Williams OH • 5-10 • Sr. Reno, Nev.



**#12** Courtney Furlong OH • 6-3 • So.

Oviedo, Fla.

AROLINA

**#15** Jesse Turner

Jesse Turner MB/RS • 6-2 • So. Austin, Texas





Savannah Murray DS/Libero • 5-9 • Fr. St. Augustine, Fla.













Callie Brown MB/RS • 6-1 • So. Summerfield, N.C.



