Media Relations: Diana Koval Office: 803.777.7977 Cell: 314.369.6050 Email: dkoval@mailbox.sc.edu Website: www.GamecocksOnline.com Twitter: @GamecocksOnline Facebook: www.Facebook.com/GamecocksOnline

# WOMEN'S BASKETBALL SOUTH CAROLINA

# NCAA Tournament March 17-19, 2012 West Lafayette, Ind. Mackey Arena (14,240)

2012 BASKETBALL CHAMPIONSHIP DIVISIONI VOMEN'S BASKETBALL INSTANCION POMEN'S BASKETBALL

# 2011-12 Schedule/Results

Fri., Nov. 4	Limestone (Exh.)	W, 84-53
Fri., Nov. 11	at Illinois	W, 71-52
Mon., Nov. 14	Alabama A&M	W, 60-53
Thu., Nov. 17	at Clemson	W, 65-48
Sun., Nov. 20	#11/12 Penn State (SS)	L, 50-55
Wed., Nov. 23	C. of Charleston (SS)	W, 59-40
Sun., Nov. 27	Presbyterian (SS)	W, 52-24
Wed., Nov. 30	at Xavier	W, 67-56
Sun., Dec. 4	at NC State	L, 53-55
Sun., Dec. 11	Furman (SS)	W, 72-33
Wed., Dec. 14	South Carolina State	W, 66-21
Carolii	uds Challenge (Myrtle Beach, S.O	<i></i> )
Sun., Dec. 18	vs. #18/16 N. Carolina	W, 79-48
Wed., Dec. 21	Savannah State	W, 65-39
Wed., Dec. 28	at Drexel	W, 62-58
Sun., Jan. 1	Alabama*	W, 68-42
Thu., Jan. 5	#24/21 Vanderbilt*	W, 65-55
Sun., Jan. 8	at Florida*	W, 49-44
Thu., Jan. 12	at LSU*	L, 48-58
Sun., Jan. 15	#9/8 Kentucky*	L, 58-66
Thu., Jan. 19	at Auburn*	L, 49-53
Sun., Jan. 22	at #25/22 Vandy* (ESPNU) V	W, 65-60 ot
Thu., Jan. 26	Ole Miss* (FSN)	W, 61-43
Sun., Jan. 29	Mississippi St.* (SECN)	W, 69-43
Thu., Feb. 2	at #8/8 Tennessee* (CSS)	W, 64-60
Thu., Feb. 9	at Arkansas*	L, 47-68
Sun., Feb. 12	Florida* (ESPN2)	W, 62-58
Thu., Feb. 16	#18/15 Georgia* (FSN)	L, 59-61
Sun., Feb. 19	at Alabama* (FSN)	W, 69-55
Thu., Feb. 23	at #13/10 Kentucky*	L, 50-53
Sun., Feb. 26	Arkansas* (SECN)	<b>W</b> , 53-47
SEC	C Tournament (Nashville, Tenn.)	
Thu., Mar. 1	vs. Alabama (SPSO)	W, 57-38
Fri., Mar. 2	vs. #16/15 Georgia (FSN)	W, 59-55
Sat., Mar. 3	vs. #13/10 Tennessee (ESPNU	J) L, 58-74
NCAA	Tournament (West Lafayette, In	d.)
Sat., Mar. 17	Eastern Michigan (ESPN2)	11 a.m.

All Times Listed as Eastern; \* indicates SEC game SS is SportSouth; FSN is SportsSouth, Fox Sports Southwest and Sun Sports; SECN is SEC Network; CSS is Charter Sports Southeast.



The Gamecocks have added a patch to their uniforms this season to honor teammate Shelbretta Ball, who was medically disqualified from playing this fall. The team wanted Brett and everyone watching to know that she will always be an integral part of them and what they achieve this season.



# South Carolina Gamecocks (23-9, 10-6 SEC)

Head Coach: Dawn Staley Record at South Carolina: 65-57 (4th season) Career Record: 237-137 (12th season) Record vs. Eastern Michigan: First Meeting

# Eastern Michigan Eagles (23-8, 13-3 MAC)

Head Coach: AnnMarie Gilbert Record at Eastern Michigan: 94-63 (5th Season) Career Record: 152-199 (13th Season) Record vs. South Carolina: First Meeting

# **Game Information**

Eastern Michigan Series: First Meeting

Live Stats: GamecocksOnline.com

TV: ESPN2 (Stephen Bardo and Brenda VanLengen) Radio: 107.5 The Game and WISW 1320 AM (Brad Muller)GamecocksOnline.com

# South Carolina Notables

- South Carolina is making its ninth NCAA Tournament appearance, but its first since 2003. The Gamecocks have an 8-8 all-time record at the event and have advanced as far as the Elite Eight (2002).
- The Gamecocks' 23 wins this season are the most since the 2002-03 team finished its season 23-8. Since South Carolina joined the Southeastern Conference for the 1991-92 season, the most wins the Gamecocks have posted in a season are 25 (2001-02). The team's 10 SEC wins this season tied the 2001-02 team's effort for the most in school history.
- South Carolina advanced to the semifinals of the SEC Tournament for the first time in program history.
- The Gamecocks have defeated five nationally ranked opponents this season, including three wins over top-20 foes.
  Six of South Carolina's nine losses have been by fewer than 10 points. The Gamecocks have lost their games this season
  - by an average of 7.9 points, compared to their 16.8 point average margin of victory.
- The Gamecocks built their success this season around a team defense that ranks fourth in the nation in scoring defense. South Carolina has held a team below its scoring average 31 times this season, holding a team at least 10 points under that mark 20 times, including 10 of 16 SEC games. Only six games have seen an opponent score 60 or more points.
- South Carolina has used the same starting lineup of seniors Markeshia Grant, Courtney Newton, Charenee Stephens and La'Keisha Sutton and junior Ieasia Walker in 25 of 32 games this season. Staley likes to bring a punch off the bench, which the reserves have delivered, providing 42.3 percent of the Gamecocks' scoring and 56.5 percent of the

# Tale of the Tape

EMU SC
23-8 Overall Record
13-3 Conference Record 10-6
11-1 Home Record 12-3
9-7 Away Record
3-0
69.4Points Per Game60.3
57.1
.410
.394 Opp. Field Goal %age
.284
.325Opp. 3-Pt. Field Goal %age
.704 Free Throw %age
14.3FTs Made Per Game10.8
13.810.9
+6.3 Turnover Margin
41.1Rebounds Per Game
+7.2Rebounding Margin+4.1
12.88.4
3.2Blocked Shots Per Game3.8

team's rebounding this season.

- The Gamecocks found success at the SEC Tournament getting points outside the usual sources. Entering the event accounting for 64.3 percent of the team's offense by either points or assists, South Carolina's trio of starting guards – who each earned All-SEC Second Team honors – had a hand in just 48.3 percent of the team's scoring in the first two games of the event, both Gamecock victories.
- Three Gamecocks guards Markeshia Grant, La'Keisha Sutton and Ieasia Walker – earned spots on the All-SEC Second Team, the most in program history. Sutton became the first Gamecock named to the league's All-Defensive Team.

# A Snapshot of the 2011-12 Gamecocks

		•		
0		Imani Sellers           5-8 • Jr. • Guard • Holly Hill, S.C.           PPG         RPG         APG         SPG         BPG         MPG           1.1         0.5         0.3         0.1         0.2         3.7	<ul> <li>aded background and are based on previous game</li> <li>Has played in 15 games, including five SEC outings</li> <li>Career-high six points in SEC Tournament first round vs. Alabama</li> <li>Tied career high with two rebounds at Arkansas</li> <li>Joined team as a walk-on in August 2010</li> <li>High energy, great teammate</li> </ul>	<b>Career Highs</b> PTS: 6 vs. Alabama, 3/1/12 REBS: 2, 4x, at Arkansas, 2/9/12 ASTS: 1, 4x, vs. Miss St. 1/29/12 STLS: 1 vs. Sav. St., 12/21/11
1		Ebony Wilson           5-8 • Sr. • Guard • Newark, N.J.           PPG         RPG         APG         SPG         BPG         MPG           1.1         1.0         0.2         0.4         0.1         8.6	<ul> <li>Has played in 28 games this season</li> <li>Provided solid 16 minutes at Alabama, her most in SEC game this season</li> <li>Key to defensive pressure that built 1st-half lead vs. Vandy</li> <li>Good defender, especially in applying full-court pressure</li> </ul>	Career Highs PTS: 8 vs. High Pt., 12/2/09 REBS: 5, 2x, at PSU, 11/21/10 ASTS: 3 vs. SC St., 12/14/11 STLS: 3, 2x, at NC St., 12/4/11
3	Contraction of the second seco	<b>leasia Walker</b> 5-8 • Jr. • Guard • Amityville, N.Y. <b>PPG RPG APG SPG BPG MPG</b> 7.8         4.2         3.1         1.8         0.5         29.6	<ul> <li>8th in SEC in assists; 9th in steals; 6th in assist:to ratio (1.2)</li> <li>All-SEC Second Team selection</li> <li>Second on team with 4.3 rpg in SEC Tournament</li> <li>Sank two FTs in final 13 secs to seal SEC Tournament second-round win over #16/15 Georgia</li> </ul>	<b>Career Highs</b> PTS: 30 vs. Clemson, 11/18/10 <b>REBS:</b> 11 at Ole Miss, 1/16/11 ASTS: 7 vs. Ole Miss, 1/26/12 STLS: 6 vs. Furman, 12/11/11
5		Markeshia Grant           5-6 • Sr. • Guard • Tampa, Fla.           PPG         RPG         APG         SPG         BPG         MPG           10.6         2.6         1.8         0.8         0.1         27.0	<ul> <li>21st in SEC in scoring, sixth in 3-point percentage (.350)</li> <li>All-SEC Second Team selection</li> <li>Scored double-figures in nine of last 13 games</li> <li>Netted eight of the first 12 pts in key 22-4 1st-half run in SEC Tournament first-round win over Alabama</li> </ul>	<b>Career Highs</b> PTS: 27 at Tennessee, 2/2/12 <b>REBS:</b> 9 vs. Ole Miss, 3/3/11 ASTS: 6 vs. Ala. A&M, 11/14/11 STLS: 3 vs. Clemson, 11/18/10
11		La'Keisha Sutton           5-8 • Sr. • Guard • Trenton, N.J.           PPG         RPG         APG         SPG         BPG         MPG           10.5         2.8         2.6         1.3         0.3         30.3	<ul> <li>25th in SEC in scoring, fourth in FT percentage (.764)</li> <li>All-SEC Second Team and All-Defensive Team selection</li> <li>Has scored 10+ points in 14 of last 18 games</li> <li>Team-best 11.0 ppg in SEC Tournament</li> <li>Has led team in scoring a team-best 10 times</li> </ul>	<b>Career Highs</b> PTS: 24, 2x, vs. Auburn, 2/20/11 REBS: 7, 2x, at Alabama, 2/19/12 ASTS: 8, 2x, vs. Florida, 1/9/11 STLS: 7 at Clemson, 11/17/11
12		Charenee Stephens6-0 • Sr. • Forward • Decatur, Ga.PPGRPGAPGSPGBPGMPG4.85.00.40.80.720.5	<ul> <li>Two 10+ scoring games, team's top rebounder 10 times</li> <li>In program's top 20 in career rebounds</li> <li>Season-high 11 rebs twice in last five regular-season games (Georgia, Arkansas)</li> <li>Athletic post who knows how to neutralize bigger players</li> </ul>	<b>Career Highs</b> <b>PTS:</b> 20 vs. SDSU, 11/28/09 <b>REBS:</b> 13 vs. CSU, 12/1/10 <b>BLKS:</b> 3, 3x, vs. Ala., 3/1/12 <b>STLS:</b> 3, 3x, vs. Florida, 2/12/12
20		Sancheon White           5-10 • Jr. • Guard • Hammon, Ind.           PPG         RPG         APG         SPG         BPG         MPG           3.8         2.6         0.6         0.9         0.2         13.8	<ul> <li>Big role in holding Arkansas' Ricketts scoreless in second half of regular-season finale</li> <li>Team-high 13 rebounds at Auburn, including six offensive</li> <li>Great transition player, turning defense to easy scoring</li> </ul>	Career Highs PTS: 10, 2x, vs. Sav. St., 12/21/11 REBS: 13 at Auburn, 1/19/12 ASTS: 3, 2x, vs. Presby., 11/27/11 STLS: 3 at NC State, 12/4/11
21		Ashley Bruner6-0 • Jr. • Forward • Norman, Okla.PPGRPGAPGSPGBPGMPG7.05.21.11.30.722.0	<ul> <li>20th in SEC in rebounds, second on team</li> <li>Three 10+ rebound games; team-high rebounder seven times</li> <li>Had second double-double of season at UK, 13 pts/11 rebs (6 offensive), including 10 pts/8 rebs in 2nd half</li> <li>Tenacious rebounder with good instincts</li> </ul>	<b>Career Highs</b> PTS: 18 vs. Sav. St., 12/5/10 <b>REBS:</b> 18 vs. Penn St., 11/20/11 ASTS: 4 vs. Sav. St., 12/21/11 STLS: 4, 4x, vs. Furman, 12/11/11
22		Courtney Newton5-9 • Sr. • Forward • Flowery Branch, Ga.PPGRPGAPGSPGBPGMPG0.71.70.00.30.111.5	<ul> <li>Has started 27 of her 29 games this season</li> <li>SEC Women's Basketball Community Service Team</li> <li>Team captain (with La'Keisha Sutton)</li> <li>Tough competitor with never-back-down mentality</li> </ul>	Career Highs PTS: 17 vs. Buffalo, 11/17/07 REBS: 7, 2x, LSU, 2/24/11 BLKS: 2 vs. Alabama, 1/23/11 STLS: 4, 2x, at Florida, 2/22/09
23	Q	Tina Roy           5-11 • Fr. • Guard • Kaplan, La.           PPG         RPG         APG         SPG         BPG         MPG           4.5         1.5         0.3         0.3         0.0         11.3	<ul> <li>Four 10+ point games, team's top scorer twice</li> <li>Averaging 8.7 ppg during SEC Tournament, 3rd on team</li> <li>Capped 1st half run with two 3s in SEC Tourn. 1st round</li> <li>Career game vs. Presbyterian – team-high 15 pts on five 3s</li> <li>Excellent shooter with great basketball IQ</li> </ul>	Career Highs PTS: 15 vs. Presby, 11/27/11 REBS: 5 at LSU, 1/12/12 ASTS: 2, 2x, vs. Ala., 3/1/12 STLS: 2 vs. Presby, 11/27/11
24		Aleighsa Welch           6-0 • Fr. • Forward • Goose Creek, S.C.           PPG         RPG         APG         SPG         BPG         MPG           7.7         6.0         0.6         0.5         0.7         21.3	<ul> <li>Leads SEC with .592 FG %age and is 12th in rebounds</li> <li>SEC All-Freshman Team selection</li> <li>Has led team in points three times and rebounds 13 times</li> <li>Led team with 4.7 rebounds per game in SEC Tournament</li> </ul>	<b>Career Highs</b> PTS: 19 vs. Vanderbilt, 1/5/12 <b>REBS:</b> 10 vs. Alabama, 1/1/12 <b>BLKS:</b> 4 at NC State, 12/4/11 <b>STLS:</b> 3 at Xavier, 11/30/11
30		Pamela Decheva6-1 • Fr. • Forward • Sofia, BulgariaPPGRPGAPGSPGBPGMPG0.40.10.10.00.03.4	<ul> <li>Has played in 14 games, including five SEC outings</li> <li>Netted a basket in SEC Tourn. 1st round win</li> <li>Scored first career points in SEC debut against Alabama</li> <li>Grandmother Vanya Voynova is in the FIBA Hall of Fame</li> </ul>	Career Highs PTS: 3 vs. Alabama, 1/1/12 REBS: 1 vs. SC St., 12/14/11 ASTS: 1 vs. Furman, 12/11/11 STLS: —
33		Elem Ibiam6-3 • Fr. • Forward • Fayetteville, Ga.PPGRPGAPGSPGBPGMPG2.93.10.10.10.58.0	<ul> <li>Has played in 22 games, including 10 SEC games</li> <li>Averaged 5.5 points and 3.0 rebounds in SEC Tournament</li> <li>Played season-high 16 minutes in first round of SEC Tournament</li> <li>Good back-to-the-basket player with great footwork</li> </ul>	Career Highs PTS: 7 vs. Furman, 12/11/11 REBS: 7 vs. SC St., 12/14/11 BLKS: 3 vs. Xavier, 11/30/11 STLS: 1, 2x, vs. Ala., 3/1/12

# **Quick Facts**

# The University

Location: Columbia, S.C. Founded: 1801 Enrollment: 29,957 Colors: Garnet (PMS 202) and Black Nickname: Gamecocks Conference: Southeastern President: Dr. Harris Pastides Athletics Director: Eric Hyman Facility: Colonial Life Arena (18,000)

# **Coaching Staff**

Head Coach: Dawn Staley (Virginia, 1992) Overall Record: 237-137 (12th season) School Record: 65-57 (4th season) Assoc. Head Coach: Lisa Boyer (Ithaca, 1972) Assistant Coaches: Nikki McCray (Tennessee, 1995) Darius Taylor (Michigan, 2000) Dir. of Basketball Operations: Cynthia Jordan (Temple, 2004)

# **Team Information**

2010-11 Record: 18-15 Home: 14-5 Away: 3-8 Neutral: 1-2 SEC Record (Finish): 8-8 (T-5th) Home: 5-3 Away: 3-5 Letterwinners Returning/Lost: 8/5 Starters Returning/Lost: 3/2

# **Program History**

First Year of Women's Basketball: 1974-75 All-Time Record: 645-486 (38th season) All-Time SEC Record: 91-192 (21st season) NCAA Appearances (Last): 8 (2003) NCAA Tournament Record: 8-8 WNIT Appearances (Last): 4 (2011) WNIT Record: 3-4

# **Media Relations**

3

Women's Basketball Contact: Diana Koval Office: 803.777.7977 Cell: 314.369.6050 Email: dkoval@mailbox.sc.edu Press Row Phone: 803.777.6182 Athletics Department on the Web Website: GamecocksOnline.com Twitter: @GamecocksOnline.com Facebook: Facebook.com/GamecocksOnline YouTube: YouTube.com/GamecocksOnline Women's Basketball on Twitter Team: @GamecockWBB Head Coach: @DawnStaley

# **Current Gamecock Streaks**

	Total	Home	Road	Neut.
Overall	L1	W1	L1	L1
SEC	W1	W1	L1	
Non-Conference	L1	W5	W1	L1
Ranked Teams	L1	L1	L1	L1

# A South Carolina Win Would...

- Make this the Gamecocks' third-straight NCAA Tournament appearance to yield at least one win.
- Keep the Gamecocks perfect against Mid-American Conference foes in program history.
- Give the Gamecocks a winning record in NCAA Tournament history, pushing their mark to 9-8 all-time.

# By the Numbers

- Gamecocks that stand over six-feet tall Elem Ibiam (6-3) and Pamela Decheva (6-1)
- 3 Wins this season that senior guard La'Keisha Sutton has sealed at the free throw line at Florida (Jan. 8), at Tennessee (Feb. 2) and Florida (Feb. 12)
- 3 Gamecocks on the All-SEC Second Team, the most recognized by the league coaches in program history
  - 4 Times this season that forward Aleighsa Welch pulled down six offensive rebounds, the fourth-most by a freshman in school history
  - 7 3-pointers by senior guard Markeshia Grant at Tennessee (Feb. 2), which is tied for the most in the SEC this season
  - 7.9 Margin of defeat in the Gamecocks' nine losses this season, including five games decided by five or fewer points
  - 8 Games this season that junior guard Ieasia Walker has handed out five or more assists, during which the Gamecocks are 6-2
  - 8 Wins in a row by the Gamecocks (Dec. 11-Jan. 8), the longest win streak of the Staley era and the longest for the program since 2003-04
  - 8.7 Points per game from freshman guard Tina Roy in three games at the SEC Tournament, after entering the event averaging 4.1 points
  - 11 Games this season decided by five or fewer points, during which South Carolina is 6-5, including a 4-3 mark in SEC action
  - 14 Games in which freshman Aleighsa Welch has led the team in rebounding, during which the Gamecocks are 12-2
  - 16 Rank of senior guard La'Keisha Sutton on the Gamecocks' career points list (1,263),
  - 17 Games in which South Carolina has allowed under 20.0 percent shooting from 3-point range, including five games of not allowing a single made 3-pointer
  - 20 Rank of senior forward Charenee Stephens on the Gamecocks' career rebounds list (586), just two shy of 19th place
  - 22 Games this season in which the Gamecock defense held its opponent to 55 or fewer points, during which South Carolina is 18-4
  - 23 Points scored by the Gamecock frontcourt of the team's total of 50 at #13/10 Kentucky the highest percentage of scoring by post players (.460) since the forwards netted 53.8 percent of the team's 65 points against Vanderbilt (Jan. 5)
  - 25 Games in which South Carolina has led at halftime, during which the Gamecocks were 22-3
  - 65 Games won by this year's senior class (assumes four-year careers), making it the most since the 2005 class captured 66

# Eastern Michigan Series Notes

Neither South Carolina nor head coach Dawn Staley has faced Eastern Michigan before today's contest. The Gamecocks have played five other Mid-American Conference schools in their history with a perfect 10-0 record againt them. South Carolina is 4-0 against Ohio, including a win in Staley's first season at the Gamecock helm.

# **Possible Second Round Opponents**



# Purdue (24-8, 11-5)

Head Coach: Sharon Versyp Rec. at Purdue: 135-69 (6th) Career Rec.: 252-134 (12th) Record vs. SC: PUR leads 2-0

# Tale of the Tape

PUR SC
24-8 Overall Record
11-5 Conference Record 10-6
12-3 Home Record 12-3
7-5 Away Record
5-0
65.4Points Per Game60.3
58.5 Opp. Points Per Game
.399Field Goal %age
.353 Opp. Field Goal %age
.306 3-Pt. Field Goal %age
.291 Opp. 3-Pt. Field Goal %age
.741 Free Throw %age
14.2FTs Made Per Game10.8
14.110.9
+1.8 Turnover Margin +3.8
39.4Rebounds Per Game38.0
+0.9Rebounding Margin+4.1
9.58.4 9.5
5.3Blocked Shots Per Game3.8



# S. Dakota St. (24-8, 16-2)

Head Coach: Aaron Johnston Rec. at SDSU: 290-98 (12th) Career Rec.: 290-98 (12th) Record vs. SC: Never Met

# Tale of the Tape

SDSU SC
24-8 Overall Record
16-2 Conference Record 10-6
13-1 Home Record 12-3
8-5 Away Record 8-5
3-2
68.2Points Per Game60.3
57.7 Opp. Points Per Game
.424Field Goal %age
.371 Opp. Field Goal %age
.361
.279 Opp. 3-Pt. Field Goal %age
.717 Free Throw %age
15.5FTs Made Per Game10.8
13.810.9
-1.3 Turnover Margin +3.8
39.7Rebounds Per Game
+7.2Rebounding Margin+4.1
7.8
2.6Blocked Shots Per Game3.8

# **Five-Second Count**

Reaching their first SEC Tournament semifinal in school history is just one part of the Gamecocks' best season in nearly a decade. South Carolina has found success behind a steady dose of stifling defense, ranked fourth in the nation, and a diversified offense. The Gamecocks have allowed more than 55 points just nine times this season and have held five nationally ranked opponents to that mark or lower. Seven different players have led the team in scoring, and eight have scored in double figures at least once. South Carolina's 14-2 start earned the program's first national rank since the end of the 2002-03 season, and the Gamecocks have been ranked a total of four weeks this season. The Gamecocks have the most overall wins since 2002-03 and the most SEC wins since the 2001-02 team also had 10. Signature league wins include the program's first sweeps of Vanderbilt and Florida and its first win over Tennessee in Knoxville.

# SEC Tournament Flashback

The Gamecocks advanced to the semifinals of the SEC Tournament for the first time since joining the league for the 1991-92 season. After finishing the season tied for fourth in the league, South Carolina was the tournament's No. 6 seed. The Gamecocks cruised through the first round to defeat Alabama for the third time this season. South Carolina faced Georgia in the second round for the second-straight year, and the Gamecocks avenged both last year's loss at the event and a narrow Lady Bulldog victory earlier this season with a 59-55 win in Nashville. It was a total team effort for South Carolina as only one Gamecock reached double-figure points. The game featured six ties and six lead changes before South Carolina clinched the win with six straight free throws down the stretch. Playing their third game in three days, the Gamecocks ran out of steam in the semifinals against Tennessee.

Senior guard La'Keisha Sutton led the team offensively with 11.0 points per game at the tournament, while freshman guard Tina Roy was the surprise standout, adding 8.7 points per game. In her first games back after missing the last two regular-season games due to an injury, freshman forward Aleighsa Welch was the team's top rebounder at 4.7 boards per game. Junior guard Ieasia Walker was second in the category with 4.3 boards per outing while tying for team-high honors with five assists.

# Gamecocks Against the Field

South Carolina played 14 games this season against the 2012 NCAA Tournament field, posting a 7-7 record against the eight different opponents. The Gamecocks were most successful against Florida (2-0), a No. 9 seed playing its first round in Bowling Green, Ohio, and Vanderbilt (2-0), the No. 7 seed hosting their first round game. South Carolina split its two meetings with Arkansas (No. 6 seed, College Station), Georgia (No. 4 seed, Tallahassee) and Tennessee (No. 2 seed, Chicago). The Gamecocks also faced Kentucky, (No. 2 seed, Ames) LSU (No. 5 seed, Baton Rouge) and Penn State (No. 4 seed, Baton Rouge).

# **Awards Season**

South Carolina saw a program-record three players earn spots on the All-SEC teams this season as senior guards Markeshia Grant and La'Keisha Sutton and junior guard Ieasia Walker grabbed spots on the second team, as selected by the coaches. Sutton was also named to the All-Defensive Team, and forward Aleighsa Welch was on the All-Freshman team. It is the first season that three Gamecocks have been honored by the SEC and the first appearance by a Gamecock on the league's All-Defensive Team.

# **Front Runners**

South Carolina has taken a lead into the locker room at half time 25 times in 32 games this season, and the Gamecocks are 22-3 in those outings. The lone losses were at LSU (Jan. 12), vs. Kentucky (Jan. 15) and vs. Georgia (Feb. 16). In head coach Dawn Staley's fourth season at the helm, South Carolina is 56-13 after leading at halftime and 2-4 when tied at the game's midway point.

# Gamecocks in the Rankings

SEC

8th

1st

7th

NCAA

196th

4th

1/16th

Actual

60.3

50.5

202

(Thru games of 3/11)

Team

Field (

Scoring Offense

Scoring Defense

aal Da

# Managing March

The Gamecocks are 59-49 (.546) all-time in the month of March, including a 16-6 (.727) record at home. With most March games coming in postseason action, South Carolina is 30-31 (.492) in neutral site games in the third month of the year. Under head coach Dawn Staley, South Carolina is 4-6 in March. The Gamecocks went 0-2 in Staley's first year at the helm (2008-09), were 0-1 in 2009-10 and finished 2-2 last season. This season, South Carolina is 2-1 in March.

# **Neutral Parties**

South Carolina is 86-76 all-time in games played at a neutral site. Under head coach Dawn Staley, the Gamecocks are 8-9 at neutral sites.

# **Reading the Rankings**

South Carolina appeared in the national polls this season for the first time since closing out the 2002-03 season ranked 16th. This season, the Gamecocks have appeared in one or both of the national polls five times (Jan. 9, Feb. 6, Feb. 13, Feb. 27, March 12), including this week. South Carolina spent the majority of the 2001-02 and 2002-03 seasons in the national rankings, peaking at No. 7 in the Jan. 21, 2002, poll.

In its 38th season of women's basketball, South Carolina has gone 168-73 in games in which it is nationally

All-Time Records vs. SEC									
		Under	Regular	SEC					
Opponent	Overall	Staley	Season	Tourn.	Н	Α	Ν	Streak	Last
Alabama	16-15	6-0	12-12	1-2	9-5	6-8	1-2	Won 5	W: 57-38, 3/1/12 (N)
Arkansas	9-17	2-3	9-15	0-2	7-5	2-10	0-2	Won 1	W: 53-47, 2/26/12 (H)
Auburn	15-21	3-3	10-15	1-1	9-7	5-12	1-2	Lost 1	L: 49-53, 1/19/12 (A)
Florida	10-20	2-4	8-18	0-2	4-10	6-8	0-2	Won 2	W: 62-58, 2/12/12 (H)
Georgia	7-32	3-5	5-20	1-2	3-14	2-14	2-4	Won 1	W; 59-55, 3/2/12 (N)
Kentucky	18-30	2-6	14-23	0-1	13-9	5-18	0-3	Lost 2	L: 50-53, 2/23/12 (A)
LSU	4-22	1-5	3-22	1-0	2-10	1-12	1-0	Lost 2	L: 48-58, 1/12/12 (A)
Ole Miss	15-17	5-2	11-12	2-4	9-4	4-8	2-5	Won 3	W: 61-43. 1/26/12 (H)
Miss. State	11-16	2-3	10-13	0-2	8-5	3-9	0-2	Won 2	W: 69-43, 1/29/12 (H)
Tennessee	2-43	1-6	1-24	0-3	1-18	1-20	0-5	Lost 1	L: 58-74, 3/3/12 (N)
Vanderbilt	8-21	3-2	8-18	0-2	5-8	3-11	0-2	Won 2	W: 65-60, 1/22/12 (H)
Totals	115-253	30-39	91-192	6-21	70-95	38-129	10-29	Lost 1	

ranked, including a 4-5 mark this season. While ranked, the Gamecocks boast a 16-6 record against teams ranked below them in the polls and is 14-31 against teams ranking above them.

Gamecock head coach Dawn Staley has led a nationally ranked team before as her Temple squads were in the rankings for a total of 26 weeks during her eight seasons at the helm. She is one of 37 coaches who have coached multiple teams in the national rankings, only 21 of which are currently still coaching at the NCAA Division I level.

# Rating vs. the Ranked

South Carolina is 55-194 against nationally ranked teams in its 38th season of women's basketball. The Gamecocks have collected 29 of those 54 wins in Columbia, including 11 in Colonial Life Arena.

In its basketball history, South Carolina's highest-ranked victim was a No. 3-ranked foe, and there are two of those victories, both over Auburn. The first came by a 83-76 score at home on Dec. 29, 1990. The second was a 59-47 decision over the Tigers on Feb. 27, 1993 in the final home game of the season. In the Dawn Staley era, the highest ranked team the Gamecocks have defeated was at then-No. 8 Tennessee on Feb. 9, 2012, by a score of 64-60.

In the last three seasons South Carolina has defeated a nationally ranked team 10 times in 30 outings, including this year's 5-5 record.

## Success at 60

With its reliance on defense, South Carolina has not needed to generate huge offensive games this season, finding the most success when hovering right around its season average of 60.6 points. The Gamecocks are a perfect 17-0 this season when scoring at least 60 points, including a 3-0 mark when reaching the 70-point plateau.

## Locking It Down

South Carolina has held an opponent to 48 or fewer points 13 times this season, the most in school history. South Carolina has never lost a game when holding an opponent to 48 or fewer points, which it has done in a total of 111 games (two games in the 1980-81 season were later forfeited).

## For Starters

South Carolina head coach Dawn Staley has started the same five Gamecocks – seniors Markeshia Grant, Courtney Newton, Charenee Stephens and La'Keisha Sutton and junior Ieasia Walker – in 25 of 32 games this season and has always liked the idea of bringing an offensive weapon off the bench. That strategy seems to be working to full effect this season as 42.3 percent of the Gamecocks' scoring has come from someone not in the starting five. It is the highest percentage of bench scoring in Staley's tenure at South Carolina – in 2010-11, the bench netted 36.7 percent of the team's points; in 2009-10, it was 27.5 percent; and in her inaugural season of 2008-09 it was 29.0 percent.

The Gamecock bench has outscored that of their opponent in 28 of 32 games this season, during which the Gamecocks are 21-7. South Carolina reserves have scored more than its starters in 11 games on the season with an 8-3 record. Freshman Aleighsa Welch is the top scorer off the bench and is most productive out of the starting lineup. In her 28 games off the bench, Welch averaged 8.0 points while adding just 3.5 points per game in her two starting assignments.

With both junior Ashley Bruner and Welch coming off the bench, the reserves have accounted for 56.5 percent of the team's rebounding this season. Welch has pulled down a team-high 6.0 boards per game, while Bruner has added 5.2. Stephens leads the starting group on the glass as her 5.0 per contest is third-best on the team.

# Bringing the Defense

Through games of March 11, South Carolina defense ranked fourth in the nation in points allowed per game behind Connecticut (45.7), Hampton (46.8) and UAB (49.1). The Gamecocks have allowed more than 55 points just 10 times in 32 games this season – vs. Tennessee 74 (March 3), Georgia 61 (Feb. 16), Florida 58 (Feb. 12), at Arkansas 68 (Feb. 9), at Tennessee 60 (Feb. 2), at Vanderbilt 60 in overtime (Jan. 22), Kentucky 66 (Jan. 15), at LSU 58 (Jan. 12), at Drexel 58 (Dec. 28), at Xavier 56 (Nov. 30) and have held 13 opponents to 48 or fewer points.

Under head coach Dawn Staley, stingy defense has been a staple of the Gamecock game plan. South Carolina has allowed just 59.0 points per game on Staley's watch, including a 50.5 average this season and a 59.6 mark in 2010-11. In the last two seasons, the Gamecocks held their opponent to 55 or fewer points in a game 36 times, including 22 of 32 games this season. In the 122 games with Staley at the helm, South Carolina has held an opponent to 55 points or fewer 44 times. In that same period, an opponent has netted 70 or more points in a game just 27 times.

# How Do They Go So Low?

One of the more interesting facets of the Gamecocks' stifling defense is that they have not necessarily held opponents to a sub-par shooting percentage. Through Staley's tenure, opponents have shot 40.8 percent from the field. South Carolina has shot 39.3 percent during that time with the Gamecocks' final season field goal percentage exceeding that of its opponents just once (2009-10).

The defensive success comes from limiting opponent shot attempts entirely as South Carolina has put up more shots than its opponents every season except Staley's first (2008-09). This season alone, the Gamecocks have taken 6.9 more shots per game than their opponents. South Carolina has had fewer shot attempts than its opponent just four times this season – Kentucky (Jan. 15), Mississippi State (Jan. 29), at Arkansas (Feb. 9) and at Alabama (Feb. 19) – and is 2-2 in those games.

# 2011-12 Roster

No	Name	Pos.	Ht	Yr.	Hometown/Last School
0	Imani Sellers	G	5-8	Jr.	Holly Hill, S.C./Lake Marion
1	Ebony Wilson	G	5-8	Sr.	Newark, N.J./Rend Lake College
2	Shelbretta Ball #	G	5-8	Fr.	Jackson, Miss./Jackson Academy
3	Ieasia Walker	G	5-8	Jr.	Amityville, N.Y./Copiague
5	Markeshia Grant	G	5-6	Sr.	Tampa, Fla./Coll. of Central Florida
11	La'Keisha Sutton	G	5-8	Sr.	Trenton, N.J./Trenton Catholic
12	Charenee Stephens	F	6-0	Sr.	Decatur, Ga./Southwest DeKalb
20	Sancheon White	G	5-10	Jr.	Hammond, Ind./Central Ariz. Coll.
21	Ashley Bruner	F	6-0	Jr.	Norman, Okla./Norman
22	Courtney Newton	F	5-9	Sr.	Flowery Branch, Ga./Flowery Branch
23	Tina Roy	G	5-11	Fr.	Kaplan, La./Kaplan
24	Aleighsa Welch	F	6-0	Fr.	Goose Creek, S.C./Goose Creek
30	Pamela Decheva	F	6-1	Fr.	Sofia, Bulgaria
33	Elem Ibiam	F	6-3	Fr.	Fayetteville, Ga./Fayette County
	1. 1. 11 1.	1.0 1.0			

# indicates medically disqualified from participating

Head Coach: Dawn Staley Associate Head Coach: Lisa Boyer Assistant Coaches: Nikki McCray, Darius Taylor

# **Pronunciation Guide**

Ashley Bruner	BREW-ner
Pamela Decheva	DETCH-iv-uh
Markeshia Grant	mar-KEY-shuh
Elem Ibiam	ELL-um IB-ee-um
Imani Sellers	i-MAH-nee
Charenee Stephens	shar-NAY
La'Keisha Sutton	luh-KEY-shuh
Ieasia Walker	eye-EESH-uh
Aleighsa Welch	uh-LEE-suh
Sancheon White	SAN-chee-on



# **Miscellaneous Stats**

Double-Doubles	2011-12	Career	Record
Ashley Bruner	2	5	2-3
Charenee Stephens	0	7	4-3
Ieasia Walker	0	1	1-0
<u>30+ Points</u> Ieasia Walker	2011-12	Career	Record
leasia Walker	0	1	1-0
20+ Points	2011-12	Career	Record
Markeshia Grant	5	5	5-0
La'Keisha Sutton	3	8	5-3
Ieasia Walker	0	4	2-2
Charenee Stephens	0	1	1-0
I			
10+ Points	2011-12	Career	Record
La'Keisha Sutton	21	64	35-29
Markeshia Grant	17	25	20-5
Ieasia Walker	12	42	24-18
Aleighsa Welch	10	10	7-3
Ashley Bruner	7	18	12-6
Tina Roy	5	5	4-1
Charenee Stephens	3	20	13-7
Sancheon White	2	2	2-0
Courtney Newton	0	4	3-1
10+ Rebounds	2011-12	Career	Record
Ashley Bruner	3	6	3-3
Charenee Stephens	2	15	7-8
Aleighsa Welch	1	1	1-0
Sancheon White	1	1	0-1
Ieasia Walker	0	1	1-0
reading wanter	0	-	10
5+ Assists	2011-12	Career	Record
Ieasia Walker	8	12	9-3
La'Keisha Sutton	3	23	14-9
Markeshia Grant	1	1	1-0
Courtney Newton	0	1	1-0
5+ Steals	2011-12	Career	Record
Jeasia Walker	2	4	2-2
La'Keisha Sutton	1	4	3-1
	-		5.
		_	_
5+ Blocks	2011-12	Career	Record
None			

(Tied for team lead in each category included)								
(11ea for team le	aa in each ca	itegory inci	uaea)					
Scoring	2011-12	Career	Record					
La'Keisha Sutton	10	29	14-15					
Markeshia Grant	9	11	8-3					
Ieasia Walker	6	20	10-10					
Aleighsa Welch	4	4	2-2					
Ashley Bruner	3	6	4-2					
Tina Roy	2	2	2-0					
Charenee Stephens	1	4	4-0					
Courtney Newton	0	2	2-0					
		_						
Rebounding	2011-12	Career	Record					
Aleighsa Welch	14	14	12-2					
Charenee Stephens	11	33	17-16					
Ashley Bruner	7	22	10-12					
Ieasia Walker	3	8	5-3					
Sancheon White	3	3	1-2					
Markeshia Grant	2	5	4-1					
La'Keisha Sutton	2	4	3-1					
Courtney Newton	1	3	1-2					
Elem Ibiam	1	1	1-0					
Ebony Wilson	0	1	0-1					
Assists	2011-12	Career	Record					
Ieasia Walker	17	27	15-12					
La'Keisha Sutton	12	59	30-29					
Markeshia Grant	6	8	6-2					
Ashley Bruner	3	4	2-2					
Sancheon White	2	2	2-0					
Tina Roy	1	1	1-0					
Ebony Wilson	1	1	1-0					
Courtney Newton	0	5	4-1					

Games Led Team In

# **Helping Hand**

With arguably the best point guard in international women's basketball history at the helm, South Carolina has been at its best when its assist numbers are highest. In the Dawn Staley era (2008-09 through present), the Gamecocks are 48-17 when handing out 10 or more assists, including a 16-2 mark this season. When missing the 10-assist plateau, South Carolina is just 18-41 overall with Staley, including a 6-25 mark in SEC action. That overall record includes this season's 7-7 ledger.

# **Good Hands**

South Carolina is ranked 38th in the country and fourth in the SEC with a +3.8 turnover margin. The trio of experienced guards have helped the Gamecocks on both sides of the turnover margin. The Gamecocks have forced 20 or more turnovers 12 times this season while committing 20 or more turnovers only six times (21 at Kentucky, Feb. 23; 21 at Alabama, Feb. 19; 23 at Arkansas, Feb. 9; 29 vs. Kentucky, Jan. 15; 25 at LSU, Jan. 12; 22 vs. College of Charleston, Nov. 23). The Gamecocks are 28th in the country in fewest turnovers per game with 14.3, the lowest average for the program since the 1983-84 team set the school record of 8.2.

# Free Throw Follies

South Carolina's Achilles heel for much of the season has been free throw shooting as the Gamecocks are last in the SEC and 336th in the nation in free throw percentage (.586). South Carolina has shot better than 60.0 percent from the free throw line just 13 times in 32 games this season. Individually, only senior guard La'Keisha Sutton is shooting over 70.0 percent from the charity stripe. She ranks fourth in the SEC in the category, hitting 76.4 percent of her attempts.

Yet, in the last five games, South Carolina has shot 62.0 percent from the line, including two SEC Tournament games hitting 70.0 percent or better. In fact, the Gamecocks sealed their SEC Tournament

quarterfinal win over Georgia by hitting six straight free throws.

1

0-1

0

# **Triple Play**

Charenee Stephens

Coming into the season, may observers felt the fate of the Gamecocks' season rested largely in the hands of its experienced backcourt – seniors Markeshia Grant and La'Keisha Sutton and junior Ieasia Walker. That has certainly been the case as between its points and assists, the trio has contributed to 63.5 percent of the team's 60.3 points per game. That number rose to 67.2 percent of the 58.5 points per SEC contest.

Grant is leading the trio in scoring with her team-high 10.6 points per game, which ranks 21st in the SEC. Sutton is a fraction of a point behind in 25th place in the league with 10.5 points per game, which includes a teamhigh 11.8 points per league game (12th). Walker has been the primary play-maker on both sides of the ball, ranking eighth in the SEC in assists (3.1) and ninth in steals (1.8). She is also sixth with a 1.2 assist-to-turnover ratio overall.

# Not So Fast

While the backcourt got all the attention leading into the season, the frontcourt has made significant contributions to the team's success as well. In the last two games of the regular season, South Carolina's frontcourt accounted for 49.5 percent of the team's 51.5 points per game, thanks largely to the efforts of senior Charenee Stephens and junior

# Ashley Bruner.

Prior to the injury that held her out of the last two regular-season games, the unanticipated spark of the season was freshman forward Aleighsa Welch. Surprising head coach Dawn Staley with her consistent play and ability to absorb and apply every teaching point, the six-foot Goose Creek, S.C., product is fourth on the team with 7.7 points per game and leads the club in rebounding at 6.0 per contest, which ranks her 12th in the SEC. Her 59.2 percent field goal accuracy leads the league. In SEC action, Welch posted seven or more boards seven times in her 14 outings.

While Welch has been the most consistent catalyst in the frontcourt over the full season, Bruner had a significant hand in much of the season's early success as she spent most of the season's first month as the team's top scorer and rebounder and continues to provide solid support numbers. She accounts for 7.0 points and 5.2 rebounds per game. Her 18 rebounds against Penn State remain the second-most by an SEC player this season. Senior Charenee Stephens was a force in the last four games of the regular season, adding 7.8 points and 8.0 rebounds per game over the stretch. She is 17th in the SEC with 5.6 rebounds per league game.

# 500 on the Boards

Earlier this season, senior forward Charenee Stephens became just the 25th Gamecock to reach the 500-rebound mark in her career. Currently in 20th place all-time with 586 career boards (and needing just two to match Marsi McAlister for 19th place), Stephens reached the plateau with her six-rebound effort at Florida (Jan. 8). The last Gamecock to reach 500 rebounds was Demetress Adams, who accomplished the feat in 2008 en route to 736 boards during a career that spanned 2006-09.

For Stephens, 42.3 percent of her rebounds (248) have come on the offense glass. It is the fourth-highest percentage of offensive rebounds of the 25 members of the 500-rebound club. Annie Lester (1997-2000) holds the highest percentage with 44.3 percent of her 785 total rebounds coming on the offensive end. Jocelyn Penn (1999-2003) reeled in 43.0 percent of hers on that end, and 42.5 percent of Johnson's 557 were offensive.

# Making a Name for Herself

In December, senior guard La'Keisha Sutton etched her name among the top guards in South Carolina women's basketball history. Handing out her 300th career assist against Drexel (Dec. 28) and scoring her 1,000th career point against South Carolina State (Dec. 14), she became just the 11th Gamecock to achieve both milestones in her career. Sutton is just the sixth Gamecock to reach the mark playing any part of her career since South Carolina joined the SEC for the 1991-92 season. The last to achieve the feat was Cristina Ciocan in 2003-04.

Sutton's 1,000th career point game just 8:40 into the 100th game of her career on a trademark drive through the lane. Her effort against South Carolina State, which ended with 12 points, made her just the 27th player in school history to score at least 1,000 points. She also became the 48th player to play in 100 career games in that outing. Her 300th assist came just in time for the Gamecocks to hold off a late rally by Drexel. After driving the lane, Sutton found Ashley Bruner on the right block for a bucket that ended a four-minute scoring drought for the Gamecocks.

Sutton currently has 344 career assists, which is 12th in school history. Sutton's 1,263 career points are tied for 16th most in school history, matching Nikki Miars' (1996-99) career effort. Sutton is just the 11th Gamecock to reach the 1,000-point plateau playing any part of her career in the SEC. She stands seventh in total points on that list.

The Trenton, N.J., native became the program's 11th player to start at least 100 games in her career this season as well, reaching the mark on March 1 in the first round of the SEC Tournament.

# Wish Granted

Senior guard Markeshia Grant was named USBWA National Player of the Week and SEC Player of the Week after her 27-point performance at then-#8/8 Tennessee on Feb.

2. The Tampa, Fla., native's seven 3-pointers paced the Gamecocks in their first win at Tennessee in program history and their first over the Lady Vols in since January 1980. The effort was just Grant's exclamation point in a five-game stretch (Jan. 26-Feb. 12) that saw her shoot 21-of-34 (.618) from 3-point range and average 18.2 points. Three of her five 20-point games this season came in that span, and she made at least two 3s in each of the contests. The senior entered the stretch shooting just 20.0 percent from 3-point range in SEC games, but finished the season ranked second in the league in that category (.382) and in made 3s per conference game (2.1).

# Hard Work and Dedication

A mantra of this year's team, hard work and dedication also applies to the way senior Courtney Newton approaches community service, for which she earned a spot on the SEC Women's Basketball Community Service Team. The fifth-year senior not only is the first to join in team projects, but has also sought out and taken leadership roles in several on her own. Newton coaches a Girls on the Run team at Epworth Children's Home, was a facilitator for the Read with the Gamecocks Program while doing her practicum at H.B.

# **Scoring Differentials**

· · · ·	
Largest lead in a win	by 47 (66-19), 2nd-2:14 vs. SC State, 12/14/11
Largest deficit overcome to win	by 8 (30-38), 2nd-14:58 vs. Arkansas, 2/26/12
	by 8 (19-11), 1st-8:02 at Vanderbilt, 1/22/12
	by 8 (7-15), 1st-11:18 at Drexel, 12/28/11
Largest lead given up in a loss	by 10 (30-20), 2nd-19:21 at LSU, 1/12/12
Largest deficit in a loss	by 23 (47-24), 2nd-14:32 at Arkansas, 2/9/12
	Largest lead given up in a loss

# **Team Specialty Stats**

	South Carolina/Opponent													
		Pts.	Pts.	2nd	Fast									
		in	Off	Chance	Break									
		Paint	TOs	Pts	Pts									
11/11 at	t Ill.	26/20	27/16	18/12	4/4									
11/14 A	la. A&M	38/30	17/14	12/24	8/6									
11/17 at	t Clemson	44/36	20/6	15/6	8/6									
11/20 P	enn St.	20/26	17/8	16/3	2/4									
11/23 C	CofC	26/20	24/9	25/9	10/2									
11/27 P	resby.	20/14	16/4	7/2	4/0									
11/30 at	t Xavier	28/28	27/13	13/10	2/4									
12/4 at	t NC St.	38/24	14/10	18/12	6/6									
12/11 F	urman	44/18	35/6	20/5	16/8									
12/14 S	C State	28/8	27/2	19/4	6/0									
12/18 vs		34/26	16/7	10/5	7/6									
12/21 Sa	av. St.	36/20	21/13	16/2	10/4									
12/28 at		36/32	20/14	8/7	8/4									
1/1 A	la.	40/26	18/10	18/5	6/4									
1/5 V	/andy	46/40	17/18	16/17	16/2									
1/8 at	t Fla.	30/32	17/5	11/4	2/10									
1/12 at	t LSU	16/28	13/27	7/8	4/2									
1/15 K	Centucky	26/40	11/32	20/14	4/12									
1/19 at	t Auburn	22/34	20/14	9/11	2/10									
1/22 at	t Vandy	20/32	18/13	11/18	4/6									
1/26 C	Ole Miss	26/22	20/5	12/4	4/8									
1/29 N	/liss. St.	36/28	4/17	10/3	2/21									
2/2 at	t Tenn.	24/36	9/6	14/12	4/4									
2/9 at	t Ark.	22/34	8/26	10/12	2/8									
2/12 F	la.	22/30	16/12	14/4	12/6									
2/16 G	Georgia	20/38	13/10	15/7	4/6									
2/19 at	t Ala.	32/22	10/18	9/20	4/4									
2/23 at	t Ky.	42/30	15/15	11/7	6/8									
2/26 A	.rk.	42/18	18/18	19/12	0/6									
3/1 vs	s. Ala.	24/20	21/15	6/10	6/0									
3/2 vs	s. Georgia	28/34	10/5	7/13	2/2									
3/3 vs	s. Tenn.	20/36	11/6	16/11	4/8									

# Starters vs. Bench Points

		SC	Opp.	SC	Opp.
		Starters	Starters	Bench	Bench
11/11		35	40	36	12
11/14		33	49	27	4
	at Clemson	36	33	29	15
11/20	Penn St.	38	45	17	10
11/23	CofC	24	28	35	12
11/27	Presby.	10	19	42	5
11/30	at Xavier	28	40	39	16
12/4	at NC St.	25	49	28	6
12/11	Furman	43	9	29	24
12/14	SC State	33	10	33	11
12/18	vs. UNC	52	34	27	14
12/21	Sav. St.	27	30	38	9
	at Drexel	49	51	13	7
1/1	Ala.	27	38	41	4
1/5	Vandy	35	37	30	18
1/8	at Fla.	31	37	18	7
1/12	at LSU	22	39	26	19
1/15	Kentucky	33	33	25	33
1/19	at Auburn	23	32	26	21
1/22	at Vandy	47	58	18	2
1/26	Ole Miss	43	39	18	4
1/29	Miss. St.	47	35	22	8
2/2	at Tenn.	58	41	6	19
2/9	at Ark.	24	50	23	18
2/12	Fla.	43	24	19	34
2/16	Georgia	52	61	7	0
2/19	at Ala.	43	50	26	5
2/23	at Ky.	35	43	15	10
2/26	Ark.	30	35	23	12
3/1	vs. Ala.	27	28	30	10
3/2	vs. Georgia		48	30	7
3/3	vs. Tenn.	38	54	20	20

Rhame Elementary and was a "Big Sister." She instituted an organized Bible study for team through Fellowship of Christian Athletes and serves as the Student-Athlete Advisory Committee President, organizing community service projects for all teams to participate.

# Tough to Scout

Throughout the preseason, head coach Dawn Staley talked about the versatility of her team as a key to the season's success. While she may have been speaking more about the various ways individual players could score, it has been the Gamecocks' ability to get points from different players that has delivered the program's most wins since Staley arrived in Columbia. Seven different players have led the team in scoring – Ashley Bruner, Markeshia Grant, Tina Roy, La'Keisha Sutton, Charenee Stephens, Ieasia Walker and Aleighsa Welch. In all, eight different Gamecocks have scored in double figures at least once this season.

# Nail Biters

Seven of the Gamecocks' 16 regular-season SEC games were decided by five or fewer points, and South Carolina won four of those outings thanks to gutty play, especially from seniors, in the final five minutes.

At Florida (Jan. 8), the Gamecocks saw their 10-point lead cut to five with 4:55 left in the game. Strong defense held the margin into the final 30 seconds of the game, but the Gators twice drew within a 3-pointer in the final 30 seconds. The first time they were turned away by Charenee Stephens' offensive rebound and put back with 12 seconds to play. Leading by three with six seconds to go, La'Keisha Sutton hit both ends of a 1-and-1 opportunity to put the game out of reach.

At Vanderbilt (Jan. 22), South Carolina saw the Commodores erase a four-point deficit in the final two minute of regulation to send the game into overtime. Sutton's five points early in the OT period allowed the Gamecocks to reassert themselves and score the fivepoint win.

At Tennessee (Feb. 2), the Gamecocks trailed the Lady Vols for 7:50 of the final 10 minutes, but delivered when it counted most. South Carolina turned a sevenpoint deficit at the five-minute mark into the program's first win in Knoxville by scoring 14 of the game's final 17 points in every way imaginable – transition 3-pointer from Markeshia Grant, layup from Ashley Bruner, transition layup from Aleighsa Welch, driving layup by leasia Walker, and free throws by Walker and the final two by Sutton to make it a two-possession game with 12 seconds to play.

Against Florida (Feb. 12), South Carolina answered a 6-0 run that had tied the score with a Grant 3-pointer with 5:02 left to play. The Gators closed within a point with 2:04 to play, but Sutton delivered a left-handed scoop shot on a clear-out to put the Gamecocks up 61-58 with 32 seconds to go. Walker forced a travel on the Gators' next possession, and Welch ripped down a defensive rebound with six seconds to go. Sutton went to the line with one second remaining and made it a two-possession game and out of reach for Florida.

# **Defense Is the Difference**

How solid is the South Carolina defense this season? Just look at its performances in games against five of the nation's top 25 offenses.

In two games against Kentucky, which is currently ranked 16th in the nation in points per game, the Gamecocks held the Wildcats to 59.5 points per game – 16.5 points below their average of 76.0 points per game entering the most recent matchup (Feb. 23). South Carolina allowed Kentucky just 53 points on its home floor (Feb. 23) after the Wildcats scored 66 in Columbia (Jan. 15) when they had averaged 81.1 points per game coming into that contest.

The Gamecocks challenged Tennessee (currently 15th in scoring offense) in Knoxville (Feb. 2), limiting the Lady Vols, who entered the game scoring 75.9 points per game on the season to 60 points.

The Gamecocks limited Vanderbilt (Jan. 5) to just 55 points after the Commodores entered the game ranked ninth in the country with 80.0 points per game. South Carolina crippled the nation's top 3-point shooting team, which entered the game hitting 43.8 percent from the arc and making 6.5 3-pointers per game, allowing Vanderbilt to take just six 3-pointers in the game, making one of them. In the second meeting between the two teams, the Gamecocks were just as effective, yielding just 60 points in their overtime victory and allowing the Commodores to shoot just 17.6 percent (3-of-17) from 3-point range.

		SE	C St	and	ing	S
CONFERENCE	SE	CG	ames	C	)vera	11
	W	L	Pct.	W	L	Pct.
Kentucky	13	3	.813	25	6	.806
Tennessee	12	4	.750	24	8	.750
Georgia	11	5	.688	22	8	.733
LSU	10	6	.625	22	10	.688
Arkansas	10	6	.625	23	8	.752
South Carolina	10	6	.625	23	9	.719
Vanderbilt	9	7	.563	22	9	.710
Florida	8	8	.500	19	12	.613
Auburn	5	11	.313	13	17	.433
Mississippi St.	4	12	.250	14	16	.467
Alabama	2	14	.125	12	19	.387
Ole Miss	2	14	.125	12	18	.400

Entering its Dec. 18 game against the Gamecocks, North Carolina led the nation in scoring, pouring in 87.5 points per game. South Carolina allowed the Tar Heels just 54.9 percent of that average – 48 points – the lowest scoring output for the Tar Heels since Connecticut held them to 47 points on Jan. 9, 2010.

The first evidence of the stingy South Carolina defense came early in the season when the Gamecocks allowed Penn State, which is currently ranked 10th in the nation in scoring offense, just 55 points on Nov. 20. The Lady Lions have not scored lower than 65 points in any other game this season and have topped out at 103 in three games.

## **Record Book Rewrite**

The South Carolina defense made its mark on the program's record book just 10 games into the 2011-12 season. The Gamecocks both tied and broken the previous record for fewest points allowed in a game – holding Presbyterian to 24 to tie the mark on Nov. 27 then limiting SC State to just 21 to reset the record on Dec. 14. Presbyterian's 11 second-half points lowered that record by two, while SC State's 13 in the second stanza tied the previous low. The Lady Bulldogs became just the fifth opponent in Gamecocks history to fail to reach double figures in the first half, and they now hold the Gamecocks' record for lowest opponent field goal percentage at 12.5 (6-of-48).

# We're Back...

South Carolina returns eight letterwinners from last season's Women's NIT team. All are juniors and seniors, including three starters. Additionally, the group includes the top two in points, rebounds and assists for the season. The two seniors that departed in May provided vast leadership and experience, but did not necessarily have a significant game-to-game statistical impact.

The returning Gamecocks accounted for 74.5 percent of last season's scoring, 63.1 percent of rebounding and 81.4 percent of assists. The group of five seniors and three juniors amassed 103 starting assignments a year ago.

## **Fresh Look**

South Carolina head coach Dawn Staley added five student-athletes to her roster this season, providing depth and height on the backcourt while building a foundation for the frontcourt. As a group, the newcomers accumulated two state titles, eight all-conference selections, six all-state honors and six player of the year awards during their pre-Gamecock careers.

# **On the Horizon**

Head coach Dawn Staley inked four players in the early signing period. Below is a brief look at each of the future Gamecocks.

- Tiffany Davis (Houston, Texas/Westbury Christian) is a 5-foot-8 point guard rated the 29th in the 2012 class at that position. Before transferring to Westbury Christian, she helped Westside High to the 2011 District 20-5A championship game. Davis earned all-region and first-team all-district honors as a junior, netting 16.0 points per game.
- Asia Dozier (Columbia, S.C./Spring Valley) is a 5-foot-11 guard who helped Spring Valley to state championships in 2009 and 2011. Rated the 34th-best guard in the 2012 class and a four-star player by *ESPN Hoop/Gurlz*, Dozier averaged 17.1 ppg and 3.8 apg as a junior as the Lady Vikings went 29-0. As a freshman, her 18.3 ppg and 3.8 apg earned her Class 4A Area Player of the Year honors from *The State* newspaper. Her father, Perry, and uncle Terry Dozier also played basketball for the Gamecocks.
- Tiffany Mitchell (Charlotte, N.C./Providence Day) is a 5-foot-10 guard who is rated among the top 50 players in the 2012 class by *ESPN Hoop/Gurlz*. She earned South Charlotte player of the year honors and was an *Associated Press* All-State selection after averaging 18.4 points, 6.9 rebounds, 4.2 steals and 3.9 assists as a junior. She guided the Chargers to 21 straight wins in 2010-11, including the program's second-straight NCISAA state title.
- Khadijah Sessions (Myrtle Beach, S.C./Myrtle Beach) is a 5-foot-6 point guard rated the seventh-best in the class at her position by *ESPN Hoop/Gurlz*. The 40th-ranked player overall, she averaged 17.9 points and 5.7 assists as a junior while leading the Seahawks to their second-straight AAA state championship. A member of the all-state team, Sessions also captured all-region honors last season.

# South Carolina's Record When...

	Destessor	SEC Only All Comes
Record		SEC Only All Games
Playing a ranked opponent	1-1	
Playing at home		
Playing on the road		
Playing at neutral site		
, 8		_
Leading at half	2-0	
Trailing at half	0-1	
Tied at half	0-0	
Playing an overtime game	0-0	
0 players score in double-figures	0-0	0-10-1
1 player scores in double-figures		
2 players score in double-figures	1-0	
3 players score in double-figures		
4 players score in double-figures		
5 players score in double-figures	0-0	
Starters outscore opponent's starters	0-0	
Opponent's starters score equal/more		
- 1 1 - 1		
Bench outscores opponent's bench		
Opponent's bench scores equal/more		
- FF		
Shooting 50% or better	0-0	
Shooting between 40-49%		
Shooting between 30-39%		
Shooting less than 30%		
onooting less than 50 /0 him him him him		0 2 11111 0 3
Opponent shoots 50% or better	0-1	
Opponent shoots between 40-49%		
Opponent shoots between 30-39%		
Opponent shoots less than 30%		
Opponent shoots less than 50 /0		
Shooting better than opponent	1-0	6-1 15-1
Shooting worse than/equal to opponent	1_1	4-5 8-8
shooting worse than equal to opponent		
Having more FTs made than opponent	2-0	4-0 14-0
Having equal/less FTs made than opponent	0-1	6-6 9-9
The read of the re		, , , , , , , , , , , , , , , , , , ,
Outrebounding opponent	1-0	6-5 16-7
Having equal/less rebounds than opponent		
The run opponent in the oppone		
Having more TOs than opponent		
Having equal or less TOs than opponent		
1 min opponent		
Attempting more FT than 3FG	1-0	5-4 14-4
Attempting equal/less FT than 3FG	1_1	5_2 0_5
recompany equations i i than 510		······································
Making 5 or more 3FGs	0-1	7-3 11-5
Making less than 5 3FGs	2.0	3_3 12.4
		12-4
Attempting 15 or more 3FGs	1_1	3-5 11-7
Attempting less than 15 3FGs	1-1 1_0	7_1 12_7
Autompung less man 19 9FGs		12-2

	Postseason	SEC Only	All Games
No South Carolina players foul out	2-1	9-4	21-7
One or more South Carolina players foul out			
Having 10 or more assists	0-0	8-1	16-2
Having less than 10 assists			
Scoring more pts. in paint than opponent	1.0	5 1	16.2
Scoring equal/less pts. in paint than opponent	1-0 1_1		10-2 7-7
scoring equal/less pts. In paint than opponent			/-/
Scoring more pts. off TOs than opponent	2-1		20-5
Scoring equal/less pts. off TOs than opponent	0-0	3-4	3-4
Scoring more 2nd-chance pts	0-1	7-4	17-7
Scoring equal/less 2nd-chance pts	2-0		6-2
Scoring more fast break pts	1.0	5.0	15.0
Scoring equal/less fast break pts			
scoring equariess last break position			
Wearing white uniforms	1-0	6-2	14-3
Wearing black uniforms	1-1	4-4	9-6
Wearing garnet uniforms	0-0	0-0	0-0
Playing in tournaments/classics			
Playing on live television	2-1	/-1	12-3
Playing in November		0-0	6-1
Playing in December			
Playing in January		6-3	6-3
Playing in February			
Playing in March	2-1	0-0	2-1
Playing during the day	0.0	6.1	12.2
Playing at night			
They might m			
Playing on Sunday	0-0		10-3
Playing on Monday			
Playing on Tuesday			
Playing on Wednesday			
Playing on Thursday			
Playing on Friday Playing on Saturday			
Theying on Saturday	0-1	0-0	0-1
Margin is 5 pts. or less	1-0	4-3	6-5
Margin is between 6-10			
Margin is between 11-20			
Margin is more than 20	0-0	2-1	7-1
Having a 20-pt. scorer	0.0	4.1	61
Having a 20-pt. scorer	0-0	4-1 0.0	0.0
1 aving a 30-pt. scorei			0-0
Scoring 49 points or less	0-0	1-3	1-3
Scoring 50-59 points			
Scoring 60-69 points			
Scoring 70-79 points			
Scoring 80-89 points	0-0	0-0	0-0
Scoring 90-99 points	0-0	0-0	0-0

# The Last Time ...

	Individual		Team
Scored 50 Poi	ints	Scored 100 Po	pints
South Carolina	51, Jocelyn Penn vs. Stetson, 1/4/03	South Carolina	102 vs. North Carolina A&T, 3/21/08
)pponent	Never	Opponent	103, Clemson, 11/21/03
Scored 40 Poi		Won by 30 or	
South Carolina	51, Jocelyn Penn vs. Stetson, 1/4/03	South Carolina	79-78 (31) vs. North Carolina, 12/18/11
Opponent	46, Cornelia Gayden, LSU, 1/14/95	Opponent	66-34 (32), Georgia, 3/4/11
Scored 30 Poi			Better from the Field
South Carolina	30, Ieasia Walker vs. Clemson, 11/18/10	South Carolina	.652 (45-69) vs. East Tennessee State, 12/19/00
)pponent	32, LaQueta Ferguson, Florida International, 11/25/07	Opponent	Never
Grabbed 20 R			Better from the Field
outh Carolina	25, Kelsey Bone vs. Boston University, 12/28/09	South Carolina	.608 (31-51) vs. Jackson State, 12/7/07
Opponent	24, Courtney Paris, Oklahoma, 12/30/07	Opponent	.604 (29-48), Vanderbilt, 1/18/01
Grabbed 15 R			Better from the Field
South Carolina	18, Ashley Bruner vs. Penn State, 11/20/11	South Carolina	.556 (25-45) at Alabama, 2/19/12
Opponent	15, Stephanie Holzer, at Vanderbilt, 1/22/12	Opponent	.509 (27-53), Tennessee, 3/3/12
<b>Fwo Players w</b>	vith 20 or More Points	No Players in	Double-Figure Points
South Carolina	La'Keisha Sutton 21/Markeshia Grant 20, vs. North Carolina,	South Carolina	at Auburn, 1/19/12
Opponent	12/18/11 Angie Bjorklund 23/Shekinna Stricklen 21, Tennessee, 1/17/10	Opponent	SC State, 12/14/11
			n Double-Figure Points
	vith 10 or More Rebounds	South Carolina	vs. LSU, 1/6/11
South Carolina Opponent	Charenee Stephens 11/Kelsey Bone 10 vs. Mississippi, 3/4/10 Vicki Baugh 10/Glory Johnson 10, Tennessee, 3/3/12	Opponent	Arkansas, 2/14/10
••	0	Faced AP Top	-25 Opponent
Had 10 Assist	īs	Win	59-55 vs. No. 16 Georgia, 3/2/12
South Carolina Opponent	10, Samone Kennedy at Florida, 2/24/08 11, Marneshia Richard, Mississippi State, 1/21/07	Loss	58-74 vs. No. 13 Tennessee, 3/3/12
opponent	11, maricona rachara, mississippi state, 1/21/0/	Faced AP Top	-10 Opponent
Had Five Stea	ls	Win	64-60 at No. 8 Tennessee, 2/2/12
South Carolina	6, Ieasia Walker vs. Furman, 12/11/11	Loss	58-66 vs. No. 9 Kentucky, 1/15/12
Opponent	5, Sam Ramirez, Appalachian State, 3/16/11	EJADT	5 On an an an a
Had Five Bloo	cked Shots	Faced AP Top	70-66 vs. No. 5 Vanderbilt, 1/28/98
South Carolina	5, Demetress Adams vs. UNC Asheville, 1/3/08	Loss	60-82 at No. 4 Tennessee, 2/17/11
Opponent	5, Anne Marie Armstrong, Georgia, 2/16/12		
Had a Double	a Double	Faced AP No.	
		Win Loss	Never 48.77 vs. No. 1 UCopp. 12/29/08
South Carolina Opponent	Ashley Bruner (13 pts/11 reb) at Kentucky, 2/23/12 Glory Johnson, (23 pts/10 reb), Tennessee, 3/3/12		48-77 vs. No. 1 UConn, 12/29/08
Two Plavers h	ad a Double-Double	Overtime Gar Win	64-62 at Arkansas, 2/6/11
South Carolina	Kelsey Bone (20 pts/10 reb)/Charenee Stephens vs. Mississippi,	Loss	60-74 vs. Vanderbilt, 2/27/11
	3/4/10		
Opponent	Shekinna Stricklen (18 pts/16 reb) and Kelley Cain (11 pts/11 reb),	Double-Over	
	Tennessee, 1/20/11	Win	92-91 at Florida State, 2/4/91
Had a Triple-I	Double	Loss	92-94 at Clemson, 11/19/09
South Carolina	Iva Sliskovic (18 pts, 15 reb, 10 asst) vs. High Point, 12/20/06	South Carolir	1a Was Ranked
Opponent	Never	AP No. 1	Never
-		AP Top 10	No. 10, 2/18/02
		AP Top 25	



# 2011-12 South Carolina Basketball South Carolina Combined Team Statistics (as of Mar 13, 2012) All games



avg

10.6

	RECORD:			0\	OVERALL			ОМЕ		A	WAY		I	NEU	TR/	۱L	_					
	ALL GA	AMES				23-9			12-3		1	8-5			3	-1						
	CONFE	RENCE	=			10-6			6-2			4-4			0	-0						
	NON-C	ONFER	RENC	E		13-3			6-1			4-1			3	-1						
					Total	I	3-Poi	nt	F-Thro	w		Rebou	nds									
##	Player	gp-gs	min	avg	fg-fga	fg%	3fg-fga	3fg%	ft-fta	ft%	off	def	tot	avg	pf	dq	а	to	blk	stl	pts	
05	GRANT, Markeshia	32-32	864	27.0	127-319	.398	55-157	.350	31-45	.689	30	52	82	2.6	45	0	56	60	4	26	340	
11	SUTTON, La'Keisha	32-32	970	30.3	122-327	.373	24-88	.273	68-89	.764	32	59	91	2.8	57	3	84	100	9	40	336	
03	WALKER, leasia	32-30	946	29.6	89-288	.309	18-80	.225	52-80	.650	33	100	133	4.2	64	0	100	81	17	59	248	
24	WELCH, Aleighsa	30-2	638	21.3	90-152	.592	0-1	.000	52-90	.578	92	87	179	6.0	38	0	18	39	22	16	232	
21	BRUNER, Ashley	32-3	705	22.0	88-197	.447	0-0	.000	49-126	.389	86	80	166	5.2	65	0	35	50	22	42	225	
12	STEPHENS, Charenee	32-32	657	20.5	66-126	.524	0-0	.000	22-32	.688	72	87	159	5.0	48	1	12	29	22	24	154	
23	ROY, Tina	31-0	351	11.3	50-167	.299	29-115	.252	10-22	.455	20	28	48	1.5	17	0	8	13	1	9	139	
00		20.4	440	10.0	44 400	244	7 00	044	05 40	F04	24	<b>F</b> 4	00	0.0	40	0	20	00	7	20	100	

	••••••••••••••••								• • • •							-						
11	SUTTON, La'Keisha	32-32	970	30.3	122-327	.373	24-88	.273	68-89	.764	32	59	91	2.8	57	3	84	100	9	40	336	10.5
03	WALKER, leasia	32-30	946	29.6	89-288	.309	18-80	.225	52-80	.650	33	100	133	4.2	64	0	100	81	17	59	248	7.8
24	WELCH, Aleighsa	30-2	638	21.3	90-152	.592	0-1	.000	52-90	.578	92	87	179	6.0	38	0	18	39	22	16	232	7.7
21	BRUNER, Ashley	32-3	705	22.0	88-197	.447	0-0	.000	49-126	.389	86	80	166	5.2	65	0	35	50	22	42	225	7.0
12	STEPHENS, Charenee	32-32	657	20.5	66-126	.524	0-0	.000	22-32	.688	72	87	159	5.0	48	1	12	29	22	24	154	4.8
23	ROY, Tina	31-0	351	11.3	50-167	.299	29-115	.252	10-22	.455	20	28	48	1.5	17	0	8	13	1	9	139	4.5
20	WHITE, Sancheon	32-1	442	13.8	44-129	.341	7-29	.241	25-43	.581	31	51	82	2.6	48	0	20	28	7	30	120	3.8
33	IBIAM, Elem	22-0	175	8.0	23-54	.426	0-1	.000	18-31	.581	32	36	68	3.1	29	0	2	15	11	2	64	2.9
01	WILSON, Ebony	28-1	241	8.6	9-21	.429	1-3	.333	13-19	.684	11	18	29	1.0	26	0	6	16	3	11	32	1.1
00	SELLERS, Imani	15-0	55	3.7	6-15	.400	2-8	.250	3-9	.333	1	6	7	0.5	9	0	5	3	3	1	17	1.1
22	NEWTON, Courtney	29-27	334	11.5	6-36	.167	5-31	.161	2-3	.667	20	28	48	1.7	35	0	1	13	2	10	19	0.7
30	DECHEVA, Pamela	14-0	47	3.4	2-10	.200	1-9	.111	0-0	.000	0	2	2	0.1	6	0	1	1	0	0	5	0.4
	Team										65	58	123		2			10				
	Total	32	6425		722-1841	.392	142-522	.272	345-589	.586	525	692	1217	38.0	489	4	348	458	123	270	1931	60.3
	Opponents	32	6425		606-1619	.374	58-276	.210	345-499	.691	379	708	1087	34.0	534	-	247	579	140	217	1615	50.5

TEAM STATISTICS	SC	OPP	_	Date	Opponent		Score	Att.
SCORING	1931	1615	_	11/11/11	at Illinois	W	71-52	770
Points per game	60.3	50.5		11/14/11	ALABAMA A&M	W	60-53	2118
Scoring margin	+9.9	-		11/17/11	at Clemson	W	65-48	938
FIELD GOALS-ATT	722-1841	606-1619		11/20/11	#11/12 PENN STATE	L	50-55	2391
Field goal pct	.392	.374		11/23/11	COLL. OF CHARLESTON	W	59-40	2314
3 POINT FG-ATT	142-522	58-276		11/27/11	PRESBYTERIAN	W	52-24	1752
3-point FG pct	.272	.210		11/30/11	at Xavier	W	67-56	1032
3-pt FG made per game	4.4	1.8		12/04/11	at NC State	L	53-55	1697
FREE THROWS-ATT	345-589	345-499		12/11/11	FURMAN	W	72-33	1827
Free throw pct	.586	.691		12/14/11	SOUTH CAROLINA STATE	W	66-21	4869
F-Throws made per game	10.8	10.8	<	12/18/11	vs #18/16 North Carolina	W	79-48	2100
REBOUNDS	1217	1087		12/21/11	SAVANNAH STATE	W	65-39	3007
Rebounds per game	38.0	34.0		12/28/11	at Drexel	W	62-58	2469
Rebounding margin	+4.1	-	*	01/01/12	ALABAMA	W	68-42	3026
ASSISTS	348	247	*	01/05/12	#24/21 VANDERBILT	W	65-55	2077
Assists per game	10.9	7.7	*	01/08/12	at Florida	W	49-44	1229
TURNOVERS	458	579	*	01/12/12	at LSU	L	48-58	4676
Turnovers per game	14.3	18.1	*	01/15/12	#9/8 KENTUCKY	L	58-66	4655
Turnover margin	+3.8	-	*	01/19/12	at Auburn	L	49-53	2298
Assist/turnover ratio	0.8	0.4	*	01/22/12	at #25/22 Vanderbilt	Wot	65-60	5138
STEALS	270	217	*	01/26/12	OLE MISS	W	61-43	2198
Steals per game	8.4	6.8	*	01/29/12	MISSISSIPPI STATE	W	69-43	2279
BLOCKS	123	140	*	02/02/12	at #13/10 Tennessee	W	64-60	15021
Blocks per game	3.8	4.4	*	02/09/12	at Arkansas	L	47-68	1508
ATTENDANCE	47082	68086	*	02/12/12	FLORIDA	W	62-58	6517
Home games-Avg/Game	15-3139	13-3484	*	02/16/12	#18/15 GEORGIA	L	59-61	2835
Neutral site-Avg/Game	-	4-5698	*	02/19/12	at Alabama	W	69-55	1457
			*	02/23/12	at #13/10 Kentucky	L	50-53	7062
Score by Periods 1st		otals	*	02/26/12	ARKANSAS	W	53-47	5217
South Carolina 956		1931	٨	03/01/12	vs Alabama	W	57-38	3919
Opponents 728	883 4	1615	٨	03/02/12	vs #16/15 Georgia	W	59-55	5743
			٨	03/03/12	vs #13/10 Tennessee	L	58-74	11029

< = Carolinas Challenge (Myrtle Beach, S.C.) \* = SEC Game

^ = SEC Tournament (Nashville, Tenn.)



# 2011-12 South Carolina Basketball South Carolina Combined Team Statistics (as of Feb 26, 2012) Conference games



RECORD:	OVERALL	HOME	AWAY	NEUTRAL
ALL GAMES	10-6	6-2	4-4	0-0
CONFERENCE	10-6	6-2	4-4	0-0
NON-CONFERENCE	0-0	0-0	0-0	0-0

					Total		3-Poi	nt	F-Thro	F-Throw Rebounds												
##	Player	gp-gs	min	avg	fg-fga	fg%	3fg-fga	3fg%	ft-fta	ft%	off	def	tot	avg	pf	dq	а	to	blk	stl	pts	avg
11	SUTTON, La'Keisha	16-16	528	33.0	71-165	.430	15-38	.395	32-42	.762	18	28	46	2.9	37	2	38	58	5	18	189	11.8
05	GRANT, Markeshia	16-16	441	27.6	62-164	.378	34-89	.382	12-20	.600	12	28	40	2.5	24	0	23	40	3	10	170	10.6
24	WELCH, Aleighsa	14-2	341	24.4	48-86	.558	0-0	.000	20-40	.500	42	46	88	6.3	19	0	9	25	8	8	116	8.3
03	WALKER, leasia	16-14	504	31.5	47-160	.294	9-44	.205	26-39	.667	15	57	72	4.5	34	0	59	45	10	23	129	8.1
21	BRUNER, Ashley	16-3	344	21.5	40-96	.417	0-0	.000	24-63	.381	35	38	73	4.6	29	0	11	32	10	16	104	6.5
12	STEPHENS, Charenee	16-16	381	23.8	36-68	.529	0-0	.000	7-12	.583	36	53	89	5.6	34	1	9	18	15	15	79	4.9
20	WHITE, Sancheon	16-1	236	14.8	24-55	.436	5-11	.455	4-9	.444	14	28	42	2.6	27	0	9	19	3	14	57	3.6
23	ROY, Tina	15-0	127	8.5	17-64	.266	11-45	.244	4-10	.400	7	10	17	1.1	11	0	5	5	0	4	49	3.3
33	IBIAM, Elem	10-0	58	5.8	5-11	.455	0-0	.000	8-10	.800	9	12	21	2.1	6	0	1	3	1	0	18	1.8
00	SELLERS, Imani	5-0	14	2.8	1-5	.200	0-3	.000	2-5	.400	0	2	2	0.4	2	0	3	1	0	0	4	0.8
01	WILSON, Ebony	13-1	104	8.0	3-8	.375	0-0	.000	4-5	.800	5	8	13	1.0	10	0	1	3	1	3	10	0.8
22	NEWTON, Courtney	13-11	136	10.5	3-14	.214	2-13	.154	0-0	.000	10	9	19	1.5	16	0	1	4	0	4	8	0.6
30	DECHEVA, Pamela	5-0	11	2.2	1-3	.333	1-3	.333	0-0	.000	0	1	1	0.2	0	0	0	0	0	0	3	0.6
	Team										37	33	70		2			5				
	Total	16	3225		358-899	.398	77-246	.313	143-255	.561	240	353	593	37.1	251	3	169	258	56	115	936	58.5
	Opponents	16	3225		332-855	.388	27-145	.186	175-242	.723	197	348	545	34.1	256	-	134	269	79	127	866	54.1

TEAM STATISTICS	SC	OPP		Date	Opponent		Score	Att.
SCORING	936	866	_					
			*	01/01/12	ALABAMA	W	68-42	3026
Points per game	58.5	54.1	*	01/05/12	#24/21 VANDERBILT	W	65-55	2077
Scoring margin	+4.4	-	*	01/08/12	at Florida	W	49-44	1229
FIELD GOALS-ATT	358-899	332-855	*	01/12/12	at LSU	L	48-58	4676
Field goal pct	.398	.388	*	01/15/12	#9/8 KENTUCKY	L	58-66	4655
3 POINT FG-ATT	77-246	27-145	*	01/19/12	at Auburn	L	49-53	2298
3-point FG pct	.313	.186	*	01/22/12	at #25/22 Vanderbilt	Wot	65-60	5138
3-pt FG made per game	4.8	1.7	*	01/26/12	OLE MISS	W	61-43	2198
FREE THROWS-ATT	143-255	175-242	*	01/29/12	MISSISSIPPI STATE	W	69-43	2279
Free throw pct	.561	.723	*	02/02/12	at #8/8 Tennessee	W	64-60	15021
F-Throws made per game	8.9	10.9	*	02/09/12	at Arkansas	L	47-68	1508
REBOUNDS	593	545	*	02/12/12	FLORIDA	W	62-58	6517
Rebounds per game	37.1	34.1	*	02/16/12	#18/15 GEORGIA	L	59-61	2835
Rebounding margin	+3.0	-	*	02/19/12	at Alabama	W	69-55	1457
ASSISTS	169	134	*	02/23/12	at #13/10 Kentucky	L	50-53	7062
Assists per game	10.6	8.4	*	02/26/12	ARKANSAS	w	53-47	5217
TURNOVERŠ	258	269						
Turnovers per dame	16 1	16.8	*	Conforance				

* - Conference gam	۱e
--------------------	----

TURNOVERS			25	8 269
Turnovers per game			16.	.1 16.8
Turnover margin			+0.	.7 -
Assist/turnover ratio			0.	.7 0.5
STEALS			11	5 127
Steals per game			7.	.2 7.9
BLOCKS			5	6 79
Blocks per game			3.	.5 4.9
ATTENDANCE			2880	4 38389
Home games-Avg/Gar	me		8-360	0 8-4799
Neutral site-Avg/Game	e			- 0-0
Score by Periods	1st	2nd	ОТ	Totals
South Carolina	465	462	9	936
Opponents	390	472	4	866



# 2011-12 South Carolina Basketball South Carolina Team Game-by-Game Comparison (as of Mar 07, 2012) All games



Opponent	1st	2nd	Score	Mar	Total FG	FG Pct	3-Pointers	3FG Pct	Free Throws	FT Pct	Rebou	inds	Assist	T/Over	Block	Steal	Fouls
Illinois	31/24	40/28	71-52	+19	24-57/13-38	.421/.342	5-16/1-2	.313/.500	18-25/25-35	.720/.714	34/32	+2	14/5	14/22	2/5	9/6	21/20
ALABAMA A&M	30/24	30/29	60-53	+7	22-60/20-60	.367/.333	3-16/2-10	.188/.200	13-21/11-13	.619/.846	39/41	(2)	14/5	13/18	9/5	11/9	14/21
Clemson	43/26	22/22	65-48	+17	25-63/19-47	.397/.404	1-6/0-7	.167/.000	14-24/10-18	.583/.556	40/37	+3	11/11	12/22	1/11	14/4	19/20
#11/12 PENN STATE	22/26	28/29	50-55	(5)	19-76/21-42	.250/.500	6-29/0-6	.207/.000	6-10/13-14	.600/.929	40/39	+1	8/10	10/23	3/9	10/6	15/16
COLL. OF CHARLESTON	22/21	37/19	59-40	+19	18-58/15-45	.310/.333	3-21/3-11	.143/.273	20-31/7-15	.645/.467	47/31	+16	8/9	22/29	3/1	13/9	14/20
PRESBYTERIAN	22/13	30/11	52-24	+28	21-53/10-40	.396/.250	8-20/2-6	.400/.333	2-9/2-7	.222/.286	40/28	+12	17/5	15/19	6/0	8/7	7/9
Xavier	34/20	33/36	67-56	+11	22-50/20-49	.440/.408	2-11/4-12	.182/.333	21-38/12-18	.553/.667	34/36	(2)	9/16	15/23	8/4	11/6	19/25
NC State	18/27	35/28	53-55	(2)	22-64/20-57	.344/.351	1-15/3-7	.067/.429	8-15/12-15	.533/.800	44/41	+3	10/11	12/16	9/4	12/8	16/15
FURMAN	40/11	32/22	72-33	+39	28-63/11-44	.444/.250	3-14/1-8	.214/.125	13-24/10-13	.542/.769	38/36	+2	15/5	8/29	11/6	21/4	16/18
SOUTH CAROLINA STATE	35/8	31/13	66-21	+45	25-52/6-48	.481/.125	7-22/1-10	.318/.100	9-16/8-14	.563/.571	46/28	+18	13/2	13/15	3/0	6/5	11/16
#18/16 North Carolina	50/27	29/21	79-48	+31	33-70/18-51	.471/.353	9-21/3-10	.429/.300	4-11/9-16	.364/.563	47/30	+17	19/5	9/17	2/6	5/4	15/13
SAVANNAH STATE	33/17	32/22	65-39	+26	21-50/16-39	.420/.410	1-14/0-3	.071/.000	22-30/7-12	.733/.583	38/19	+19	9/4	18/20	2/2	11/5	12/19
Drexel	27/26	35/32	62-58	+4	23-51/22-45	.451/.489	3-17/3-8	.176/.375	13-24/11-19	.542/.579	32/28	+4	10/11	11/14	0/2	10/7	19/20
ALABAMA	27/15	41/27	68-42	+26	27-58/18-48	.466/.375	6-18/1-10	.333/.100	8-17/5-6	.471/.833	38/22	+16	12/7	15/20	4/3	6/9	10/19
#24/21 VANDERBILT	35/25	30/30	65-55	+10	23-59/21-48	.390/.438	0-4/1-6	.000/.167	19-24/12-22	.792/.545	37/33	+4	9/7	18/26	2/4	13/9	20/20
Florida	31/15	18/29	49-44	+5	21-56/20-53	.375/.377	2-11/1-10	.182/.100	5-13/3-5	.385/.600	39/37	+2	11/7	14/20	2/7	11/6	14/14
LSU	27/20	21/38	48-58	(10)	16-54/19-45	.296/.422	2-19/0-2	.105/.000	14-22/20-25	.636/.800	39/34	+5	5/6	25/21	1/5	9/15	26/20
#9/8 KENTUCKY	29/28	29/38	58-66	(8)	20-52/25-59	.385/.424	6-15/2-13	.400/.154	12-24/14-18	.500/.778	40/30	+10	9/11	29/18	5/8	10/13	20/21
Auburn	19/28	30/25	49-53	(4)	18-63/21-50	.286/.420	6-18/3-6	.333/.500	7-9/8-9	.778/.889	42/33	+9	9/13	15/16	2/10	4/7	14/15
#25/22 Vanderbilt	27/21	29/35	65-60	+5	20-60/20-58	.333/.345	8-22/3-17	.364/.176	17-24/17-20	.708/.850	41/39	+2	14/9	14/15	7/7	6/5	18/21
OLE MISS	35/16	26/27	61-43	+18	26-63/17-48	.413/.354	9-18/2-7	.500/.286	0-3/7-8	.000/.875	35/32	+3	14/6	9/19	2/4	9/4	13/6
MISSISSIPPI STATE	30/22	39/21	69-43	+26	28-57/19-62	.491/.306	5-20/0-8	.250/.000	8-14/5-9	.571/.556	34/40	(6)	17/6	11/16	5/2	9/6	13/16
#13/10 Tennessee	29/28	35/32	64-60	+4	26-66/24-58	.394/.414	7-22/1-8	.318/.125	5-14/11-15	.357/.733	36/44	(8)	12/7	4/11	2/6	7/0	15/12
Arkansas	17/33	30/35	47-68	(21)	17-48/26-54	.354/.481	4-17/2-6	.235/.333	9-18/14-23	.500/.609	34/34	-	8/13	23/14	5/6	5/15	19/18
FLORIDA	43/33	19/25	62-58	+4	24-58/23-56	.414/.411	8-13/4-15	.615/.267	6-13/8-13	.462/.615	36/36	-	11/12	13/16	5/6	7/8	11/15
#18/15 GEORGIA	31/29	28/32	59-61	(2)	21-59/25-50	.356/.500	8-23/2-7	.348/.286	9-14/9-14	.643/.643	34/32	+2	14/11	10/13	2/5	4/4	10/15
Alabama	38/26	31/29	69-55	+14	25-45/19-69	.556/.275	5-9/2-11	.556/.182	14-23/15-21	.609/.714	37/41	(4)	11/7	21/14	5/2	7/13	18/18
#13/10 Kentucky	21/23	29/30	50-53	(3)	23-52/20-51	.442/.392	0-7/1-9	.000/.111	4-10/12-14	.400/.857	35/28	+7	7/5	21/14	2/1	4/7	15/11
ARKANSAS	26/28	27/19	53-47	+6	23-49/15-46	.469/.326	1-10/2-10	.100/.200	6-13/15-20	.462/.750	36/30	+6	6/7	16/16	5/3	4/6	15/15
Alabama	32/14	25/24	57-38	+19	18-55/14-53	.327/.264	3-12/1-8	.250/.125	18-24/9-15	.750/.600	42/40	+2	9/1	16/22	7/1	5/4	14/17
#16/15 Georgia	30/26	29/29	59-55	+4	21-57/22-53	.368/.415	3-20/2-11	.150/.182	14-20/9-13	.700/.692	33/38	(5)	7/5	5/11	0/0	5/2	12/19
#13/10 Tennessee	22/28	36/46	58-74	(16)	22-63/27-53	.349/.509	7-22/5-12	.318/.417	7-12/15-20	.583/.750	30/38	(8)	6/8	7/10	1/5	4/4	14/10

Note: Game totals are displayed in the format TEAM/OPPONENT for each category



# 2011-12 South Carolina Basketball South Carolina Game-by-Game Highs (as of Mar 07, 2012) All games



Opponent	Date	Score	Points	Rebounds	Assists	Steals	Blocked shots
at Illinois	11/11/11	71-52	14-BRUNER, Ashley	WHITE, Sancheon BRUNER, Ashley SUTTON, La'Keisha		3-WILSON, Ebony BRUNER, Ashley	1-WILSON, Ebony NEWTON, Courtney
Alabama A&M	11/14/11	60-53	15-BRUNER, Ashley	9-WELCH, Aleighsa	6-GRANT, Markeshia	4-BRUNER, Ashley	3-BRUNER, Ashley
at Clemson	11/17/11	65-48	19-STEPHENS, Char	5-WELCH, Aleighsa WALKER, leasia NEWTON, Courtney STEPHENS, Charen	6-SUTTON, La'Keish	7-SUTTON, La'Keish	1-SUTTON, La'Keish
#11/12 PENN STATE	11/20/11	50-55	15-WALKER, leasia	18-BRUNER, Ashley	3-SUTTON, La'Keish	5-WALKER, leasia	2-BRUNER, Ashley
COLL. OF CHARLESTON	11/23/11	59-40	14-GRANT, Markeshi	9-WELCH, Aleighsa BRUNER, Ashley	3-WALKER, leasia	4-BRUNER, Ashley	2-BRUNER, Ashley
PRESBYTERIAN	11/27/11	52-24	15-ROY, Tina	11-BRUNER, Ashley	6-WALKER, leasia	2-SUTTON, La'Keish ROY, Tina WALKER, leasia	3-WELCH, Aleighsa
at Xavier	11/30/11	67-56	18-GRANT, Markeshi	8-WELCH, Aleighsa	5-SUTTON, La'Keish	3-BRUNER, Ashley WELCH, Aleighsa	3-IBIAM, Elem
at NC State	12/04/11	53-55	14-WELCH, Aleighsa	8-WHITE, Sancheon STEPHENS, Charen BRUNER, Ashley	3-BRUNER, Ashley WALKER, leasia SUTTON, La'Keisha	3-WHITE, Sancheon WILSON, Ebony	4-WELCH, Aleighsa
FURMAN	12/11/11	72-33	22-GRANT, Markeshi	8-GRANT, Markeshia WELCH, Aleighsa	4-WALKER, leasia	6-WALKER, leasia	2-SELLERS, Imani WELCH, Aleighsa IBIAM, Elem STEPHENS, Charen BRUNER, Ashley
SOUTH CAROLINA STATE	12/14/11	66-21	12-ROY, Tina SUTTON, La'Keisha	9-WELCH, Aleighsa	3-WILSON, Ebony SUTTON, La'Keisha GRANT, Markeshia	3-WALKER, leasia	1-WELCH, Aleighsa SUTTON, La'Keisha ROY, Tina
vs #18/16 North Carolina	12/18/11	79-48	21-SUTTON, La'Keish	6-WELCH, Aleighsa	6-WALKER, leasia	2-GRANT, Markeshia	1-WALKER, leasia STEPHENS, Charen
SAVANNAH STATE at Drexel	12/21/11 12/28/11	65-39 62-58	15-WELCH, Aleighsa 18-WALKER, leasia	7-STEPHENS, Chare 5-STEPHENS, Chare SUTTON, La'Keisha	4-BRUNER, Ashley 4-WALKER, leasia	4-WALKER, leasia 4-WALKER, leasia	2-IBIAM, Elem None
ALABAMA	01/01/12		12-WALKER, leasia	10-WELCH, Aleighsa	3-GRANT, Markeshia		2-WHITE, Sancheon
#24/21 VANDERBILT	01/05/12		19-WELCH, Aleighsa		3-GRANT, Markeshia		1-WHITE, Sancheon BRUNER, Ashley
at Florida	01/08/12	49-44	11-SUTTON, La'Keish GRANT, Markeshia	7-WHITE, Sancheon	4-SUTTON, La'Keish	2-GRANT, Markeshia BRUNER, Ashley STEPHENS, Charen	2-WELCH, Aleighsa
at LSU	01/12/12	48-58	13-WELCH, Aleighsa	8-WALKER, leasia	2-GRANT, Markeshia	2-STEPHENS, Chare WALKER, leasia GRANT, Markeshia	1-STEPHENS, Chare
#9/8 KENTUCKY	01/15/12	58-66	14-WALKER, leasia	8-STEPHENS, Chare	5-WALKER, leasia	3-WALKER, leasia	2-STEPHENS, Chare
at Auburn	01/19/12	49-53	9-GRANT, Markeshia	13-WHITE, Sancheon	4-SUTTON, La'Keish	2-WHITE, Sancheon	1-STEPHENS, Chare GRANT, Markeshia
at #25/22 Vanderbilt	01/22/12		20-SUTTON, La'Keish	, C	6-SUTTON, La'Keish	2-WALKER, leasia	2-WELCH, Aleighsa STEPHENS, Charen
OLE MISS	01/26/12	61-43	20-GRANT, Markeshi	5-GRANT, Markeshia	7-WALKER, leasia	2-WALKER, leasia WELCH, Aleighsa NEWTON, Courtney	1-WALKER, leasia IBIAM, Elem
MISSISSIPPI STATE	01/29/12	69-43	17-SUTTON, La'Keish	6-IBIAM, Elem	6-WALKER, leasia	2-BRUNER, Ashley GRANT, Markeshia SUTTON, La'Keisha STEPHENS, Charen	2-WALKER, leasia BRUNER, Ashley



# 2011-12 South Carolina Basketball South Carolina Game-by-Game Highs (as of Mar 07, 2012) All games



Opponent	Date	Score	Points	Rebounds	Assists	Steals	Blocked shots
at #13/10 Tennessee	02/02/12	64-60	27-GRANT, Markeshi	9-WELCH, Aleighsa	6-WALKER, leasia	2-WALKER, leasia BRUNER, Ashley GRANT, Markeshia	1-WELCH, Aleighsa WALKER, leasia
at Arkansas	02/09/12	47-68	11-WALKER, leasia	5-BRUNER, Ashley WELCH, Aleighsa STEPHENS, Charen	3-WALKER, leasia	2-SUTTON, La'Keish	3-STEPHENS, Chare
FLORIDA	02/12/12	62-58	20-GRANT, Markeshi	7-WELCH, Aleighsa STEPHENS, Charen	5-WALKER, leasia	3-STEPHENS, Chare	2-WELCH, Aleighsa
#18/15 GEORGIA	02/16/12	59-61	20-SUTTON, La'Keish	11-STEPHENS, Char	5-WALKER, leasia	2-STEPHENS, Chare	1-WALKER, leasia WELCH, Aleighsa
at Alabama	02/19/12	69-55	13-SUTTON, La'Keish	7-SUTTON, La'Keish	4-WALKER, leasia	3-BRUNER, Ashley	2-STEPHENS, Chare
at #13/10 Kentucky	02/23/12	50-53	14-SUTTON, La'Keish	11-BRUNER, Ashley	4-WALKER, leasia	1-WALKER, leasia STEPHENS, Charen SUTTON, La'Keisha WHITE, Sancheon	1-STEPHENS, Chare SUTTON, La'Keisha
ARKANSAS	02/26/12	53-47	16-SUTTON, La'Keish	11-STEPHENS, Char	3-SUTTON, La'Keish	2-SUTTON, La'Keish	2-STEPHENS, Chare BRUNER, Ashley
vs Alabama	03/01/12	57-38	15-SUTTON, La'Keish	5-STEPHENS, Chare WELCH, Aleighsa	2-ROY, Tina BRUNER, Ashley WHITE, Sancheon	2-GRANT, Markeshia	3-STEPHENS, Chare
vs #16/15 Georgia	03/02/12	59-55	12-BRUNER, Ashley	5-WALKER, leasia	3-SUTTON, La'Keish	3-BRUNER, Ashley	None
vs #13/10 Tennessee	03/03/12	58-74	13-GRANT, Markeshi WALKER, leasia	5-WELCH, Aleighsa	2-SUTTON, La'Keish WALKER, leasia	2-WALKER, leasia	1-WALKER, leasia



# 2011-12 South Carolina Basketball South Carolina Points-Rebounds-Assists (as of Mar 07, 2012) All games



				00	01	03	05	11	12	20
Opponent	Date	Score		SELLERS,IM	WILSON,EBO	WALKER,IEA	GRANT,MARK	SUTTON,LA'	STEPHENS,C	WHITE,SANC
at Illinois	11/11/11	71-52	W	0-1-0	4-2-1	8-5-2	11-4-3	10-2-3	4-2-0	6-3-3
ALABAMA A&M	11/14/11	60-53	W	DNP	0-1-0	13-5-1	1-2-6	13-6-4	0-1-0	0-1-0
at Clemson	11/17/11	65-48	W	0-0-0	3-2-0	6-5-2	6-2-2	5-2-6	19-5-0	1-2-0
#11/12 PENN STATE COLL. OF CHARLESTON	11/20/11 11/23/11	50-55 59-40	L	DNP 0-0-0	0-0-0 3-2-0	15-4-1 2-2-3	7-0-2 14-5-2	7-2-3 3-2-2	4-8-0 5-4-0	1-2-0 1-1-0
PRESBYTERIAN	11/27/11	52-24	W	3-0-1	0-1-0	2-6-6	6-0-0	2-2-4	0-3-0	3-3-3
at Xavier	11/30/11	67-56	W	DNP	DNP	0-2-0	18-1-2	10-1-5	0-5-0	10-3-0
at NC State	12/04/11	53-55	L	DNP	2-1-0	0-2-3	9-1-0	8-3-3	8-8-1	6-8-0
FURMAN SOUTH CAROLINA STATE	12/11/11 12/14/11	72-33 66-21	W	2-2-0 0-0-0	2-1-0 3-1-3	10-3-4 7-6-2	22-8-2 5-2-3	11-0-3 12-3-3	0-4-1 6-2-0	6-3-0 3-1-0
vs #18/16 North Carolin	12/14/11	79-48	W W	0-0-0	0-0-0	5-4-6	20-3-4	21-5-2	6-5-1	8-3-2
SAVANNAH STATE	12/21/11	65-39	W	0-0-1	3-3-0	11-0-2	6-3-1	2-3-0	8-7-0	10-3-1
at Drexel	12/28/11	62-58	W	DNP	0-0-0	18-4-4	17-4-3	10-5-3	4-5-0	4-2-0
	01/01/12	68-42	W	0-0-1	0-0-0	12-4-2	11-2-3	2-2-1	2-3-0	9-1-1
#24/21 VANDERBILT at Florida	01/05/12 01/08/12	65-55 49-44	W	0-0-0 DNP	0-2-0 2-0-0	6-3-1 2-4-3	6-2-3 11-3-0	10-1-2 11-3-4	11-8-0 7-6-1	8-2-1 0-7-1
at LSU	01/12/12	49-44	L	DNP	2-0-0	9-8-1	3-3-2	10-3-1	0-5-0	6-0-0
#9/8 KENTUCKY	01/15/12	58-66	L	DNP	0-1-0	14-6-5	0-1-1	12-4-2	0-8-0	9-3-0
at Auburn	01/19/12	49-53	L	DNP	0-3-0	8-3-2	9-3-1	4-1-4	2-2-1	7-13-1
at #25/22 Vanderbilt	01/22/12	65-60	W	DNP	0-0-0	8-6-3	10-4-1	20-2-6	9-3-0	3-6-2
OLE MISS MISSISSIPPI STATE	01/26/12 01/29/12	61-43 69-43	W	0-0-1 2-0-1	0-2-0 0-0-0	2-4-7 4-5-6	20-5-2 15-2-4	17-1-2 17-2-2	4-4-1 6-3-1	4-2-1 3-4-1
at #13/10 Tennessee	02/02/12	64-60	W	DNP	DNP	4-5-6	27-2-1	12-6-2	3-3-0	0-2-0
at Arkansas	02/09/12	47-68	L	2-2-0	0-1-0	11-2-3	9-2-0	2-0-2	2-5-0	4-0-0
FLORIDA	02/12/12	62-58	W	DNP	DNP	10-4-5	20-3-0	9-2-2	2-7-1	4-1-1
#18/15 GEORGIA	02/16/12	59-61	L	DNP	DNP	9-6-5	11-3-2	20-2-3	7-11-3	0-1-0
at Alabama at #13/10 Kentucky	02/19/12 02/23/12	69-55 50-53	W	DNP DNP	4-2-0 2-0-0	10-4-4 5-3-4	11-1-2 6-4-1	13-7-2 14-6-0	6-5-1 10-5-0	0-0-0 0-0-0
ARKANSAS	02/23/12	53-47	W	DNP	0-1-1	8-6-2	1-0-0	16-4-3	8-11-0	0-0-0
vs Alabama	03/01/12	57-38	W	6-0-0	2-2-1	0-4-1	10-3-1	15-3-0	2-5-0	4-3-2
vs #16/15 Georgia	03/02/12	59-55	W	DNP	0-0-0	9-5-2	5-4-1	8-4-3	7-4-0	0-0-0
vs #13/10 Tennessee	03/03/12	58-74	L	2-0-0	0-0-0	13-4-2	13-0-1	10-2-2	2-2-0	0-2-0
				21	22	23	24	30	33	
Opponent	Date	Score		BRUNER,ASH	NEWTON,COU	ROY,TINA	WELCH,ALEI	DECHEVA,PA	IBIAM,ELEM	
at Illinois	11/11/11	71-52	W	BRUNER,ASH 14-6-2	<b>NEWTON,COU</b> 2-1-0	<b>ROY,TINA</b> 5-0-0	WELCH,ALEI 2-3-0	<b>DECHEVA,PA</b> 0-0-0	<b>IBIAM,ELEM</b> 5-4-0	
at Illinois ALABAMA A&M	11/11/11 11/14/11	71-52 60-53	W	BRUNER,ASH 14-6-2 15-8-2	NEWTON,COU 2-1-0 6-1-0	<b>ROY,TINA</b> 5-0-0 0-1-0	WELCH,ALEI 2-3-0 12-9-1	DECHEVA,PA 0-0-0 DNP	<b>IBIAM,ELEM</b> 5-4-0 0-1-0	
at Illinois ALABAMA A&M at Clemson	11/11/11 11/14/11 11/17/11	71-52 60-53 65-48	W W	BRUNER,ASH 14-6-2	NEWTON,COU 2-1-0 6-1-0 0-5-0	<b>ROY,TINA</b> 5-0-0 0-1-0 9-2-0	WELCH,ALEI 2-3-0 12-9-1 6-5-1	DECHEVA,PA 0-0-0 DNP 0-0-0	<b>IBIAM,ELEM</b> 5-4-0 0-1-0 4-4-0	
at Illinois ALABAMA A&M at Clemson #11/12 PENN STATE COLL. OF CHARLESTON	11/11/11 11/14/11 11/17/11 11/20/11 11/23/11	71-52 60-53 65-48 50-55 59-40	W	BRUNER,ASH 14-6-2 15-8-2 6-4-0 9-18-2 13-9-1	NEWTON,COU 2-1-0 6-1-0 0-5-0 0-0-0 0-3-0	<b>ROY,TINA</b> 5-0-0 0-1-0 9-2-0 5-0-0 9-3-0	WELCH,ALEI 2-3-0 12-9-1 6-5-1 2-6-0 5-9-0	DECHEVA,PA 0-0-0 DNP 0-0-0 DNP 0-0-0	<b>IBIAM,ELEM</b> 5-4-0 0-1-0 4-4-0 DNP 4-4-0	
at Illinois ALABAMA A&M at Clemson #11/12 PENN STATE COLL. OF CHARLESTON PRESBYTERIAN	11/11/11 11/14/11 11/17/11 11/20/11 11/23/11 11/27/11	71-52 60-53 65-48 50-55 59-40 52-24	W W L W W	BRUNER,ASH 14-6-2 15-8-2 6-4-0 9-18-2 13-9-1 10-11-2	NEWTON,COU 2-1-0 6-1-0 0-5-0 0-0-0 0-3-0 0-3-0	ROY,TINA 5-0-0 0-1-0 9-2-0 5-0-0 9-3-0 15-4-0	WELCH,ALEI 2-3-0 12-9-1 6-5-1 2-6-0 5-9-0 9-3-1	DECHEVA,PA 0-0-0 DNP 0-0-0 DNP 0-0-0 0-0-0	IBIAM,ELEM 5-4-0 0-1-0 4-4-0 DNP 4-4-0 2-3-0	
at Illinois ALABAMA A&M at Clemson #11/12 PENN STATE COLL. OF CHARLESTON PRESBYTERIAN at Xavier	11/11/11 11/14/11 11/17/11 11/20/11 11/23/11 11/27/11 11/30/11	71-52 60-53 65-48 50-55 59-40 52-24 67-56	W U U W W W	BRUNER,ASH 14-6-2 15-8-2 6-4-0 9-18-2 13-9-1 10-11-2 8-2-1	NEWTON,COU 2-1-0 6-1-0 0-5-0 0-0-0 0-3-0 0-3-0 0-3-0 0-1-0	ROY,TINA 5-0-0 0-1-0 9-2-0 5-0-0 9-3-0 15-4-0 2-2-0	WELCH,ALEI 2-3-0 12-9-1 2-6-0 5-9-0 9-3-1 16-8-1	DECHEVA,PA 0-0-0 DNP 0-0-0 DNP 0-0-0 0-0-0 DNP	<b>IBIAM,ELEM</b> 5-4-0 0-1-0 4-4-0 DNP 4-4-0 2-3-0 3-6-0	
at Illinois ALABAMA A&M at Clemson #11/12 PENN STATE COLL. OF CHARLESTON PRESBYTERIAN at Xavier at NC State	11/11/11 11/14/11 11/17/11 11/20/11 11/23/11 11/27/11 11/30/11 12/04/11	71-52 60-53 65-48 50-55 59-40 52-24 67-56 53-55	W W W W W	BRUNER,ASH 14-6-2 15-8-2 6-4-0 9-18-2 13-9-1 10-11-2 8-2-1 6-8-3	NEWTON,COU 2-1-0 6-1-0 0-5-0 0-0-0 0-3-0 0-3-0 0-3-0 0-1-0 0-2-0	ROY,TINA 5-0-0 9-2-0 5-0-0 9-3-0 15-4-0 2-2-0 0-1-0	WELCH,ALEI 2-3-0 12-9-1 6-5-1 2-6-0 5-9-0 9-3-1 16-8-1 14-5-0	DECHEVA,PA 0-0-0 DNP 0-0-0 DNP 0-0-0 0-0-0 DNP DNP	<b>IBIAM,ELEM</b> 5-4-0 0-1-0 4-4-0 DNP 4-4-0 2-3-0 3-6-0 DNP	
at Illinois ALABAMA A&M at Clemson #11/12 PENN STATE COLL. OF CHARLESTON PRESBYTERIAN at Xavier	11/11/11 11/14/11 11/17/11 11/20/11 11/23/11 11/27/11 11/30/11	71-52 60-53 65-48 50-55 59-40 52-24 67-56	W U U W W W	BRUNER,ASH 14-6-2 15-8-2 6-4-0 9-18-2 13-9-1 10-11-2 8-2-1	NEWTON,COU 2-1-0 6-1-0 0-5-0 0-0-0 0-3-0 0-3-0 0-3-0 0-1-0	ROY,TINA 5-0-0 0-1-0 9-2-0 5-0-0 9-3-0 15-4-0 2-2-0	WELCH,ALEI 2-3-0 12-9-1 2-6-0 5-9-0 9-3-1 16-8-1	DECHEVA,PA 0-0-0 DNP 0-0-0 DNP 0-0-0 0-0-0 DNP	<b>IBIAM,ELEM</b> 5-4-0 0-1-0 4-4-0 DNP 4-4-0 2-3-0 3-6-0	
at Illinois ALABAMA A&M at Clemson #11/12 PENN STATE COLL. OF CHARLESTON PRESBYTERIAN at Xavier at NC State FURMAN SOUTH CAROLINA STATE vs #18/16 North Carolin	11/11/11 11/14/11 11/17/11 11/20/11 11/23/11 11/27/11 11/27/11 12/04/11 12/14/11 12/14/11 12/14/11	71-52 60-53 65-48 50-55 59-40 52-24 67-56 53-55 72-33 66-21 79-48	W W W W W W W W	BRUNER,ASH 14-6-2 15-8-2 6-4-0 9-18-2 13-9-1 10-11-2 8-2-1 6-8-3 5-3-2 4-3-0 4-4-2	NEWTON,COU 2-1-0 6-1-0 0-5-0 0-3-0 0-3-0 0-3-0 0-1-0 0-2-0 0-1-0 3-1-0 0-2-0	ROY,TINA 5-0-0 0-1-0 9-2-0 5-0-0 9-3-0 15-4-0 2-2-0 0-1-0 2-1-0 12-4-0 3-2-1	WELCH,ALEI 2-3-0 12-9-1 6-5-1 2-6-0 5-9-0 9-3-1 16-8-1 14-5-0 5-8-2 9-9-1 10-6-1	DECHEVA,PA 0-0-0 DNP 0-0-0 DNP 0-0-0 DNP DNP 0-0-1 0-0-1 0-1-0 0-0-0	<b>IBIAM,ELEM</b> 5-4-0 0-1-0 4-4-0 2-3-0 3-6-0 DNP 7-2-0 2-7-1 2-5-0	
at Illinois ALABAMA A&M at Clemson #11/12 PENN STATE COLL. OF CHARLESTON PRESBYTERIAN at Xavier at NC State FURMAN SOUTH CAROLINA STATE vs #18/16 North Carolin SAVANNAH STATE	11/11/11 11/14/11 11/17/11 11/20/11 11/23/11 11/27/11 11/27/11 12/04/11 12/14/11 12/14/11 12/14/11 12/14/11	71-52 60-53 65-48 50-55 59-40 52-24 67-56 53-55 72-33 66-21 79-48 65-39	W W W W W W W W W W	BRUNER,ASH 14-6-2 15-8-2 6-4-0 9-18-2 13-9-1 10-11-2 8-2-1 6-8-3 5-3-2 4-3-0 4-4-2 2-4-4	NEWTON,COU 2-1-0 6-1-0 0-5-0 0-3-0 0-3-0 0-3-0 0-1-0 0-2-0 0-1-0 0-1-0 0-1-0 0-1-0 0-1-0 0-1-0 0-3-0	ROY,TINA 5-0-0 0-1-0 9-2-0 5-0-0 9-3-0 15-4-0 2-2-0 0-1-0 2-1-0 12-4-0 3-2-1 2-2-0	WELCH,ALEI 2-3-0 12-9-1 6-5-1 2-6-0 5-9-0 9-3-1 16-8-1 14-5-0 5-8-2 9-9-1 10-6-1 15-5-0	DECHEVA,PA 0-0-0 DNP 0-0-0 DNP 0-0-0 DNP DNP 0-0-1 0-1-0 0-0-0 0-0-0	IBIAM,ELEM           5-4-0           0-1-0           4-4-0           DNP           4-4-0           2-3-0           3-6-0           DNP           7-2-0           2-7-1           2-5-0           6-5-0	
at Illinois ALABAMA A&M at Clemson #11/12 PENN STATE COLL. OF CHARLESTON PRESBYTERIAN at Xavier at NC State FURMAN SOUTH CAROLINA STATE vs #18/16 North Carolin SAVANNAH STATE at Drexel	11/11/11 11/14/11 11/17/11 11/20/11 11/23/11 11/27/11 11/30/11 12/04/11 12/14/11 12/14/11 12/14/11 12/21/11 12/21/11	71-52 60-53 65-48 50-55 59-40 52-24 67-56 53-55 72-33 66-21 79-48 65-39 62-58	W W W W W W W W W W W	BRUNER,ASH 14-6-2 15-8-2 6-4-0 9-18-2 13-9-1 10-11-2 8-2-1 6-8-3 5-3-2 4-3-0 4-3-0 4-4-2 2-4-4 9-2-0	NEWTON,COU 2-1-0 6-1-0 0-5-0 0-3-0 0-3-0 0-3-0 0-1-0 0-2-0 0-1-0 3-1-0 0-2-0 0-2-0 0-3-0 0-3-0 0-3-0 0-3-0 0-1-0	ROY,TINA 5-0-0 0-1-0 9-2-0 5-0-0 9-3-0 15-4-0 2-2-0 0-1-0 2-1-0 12-4-0 3-2-1 2-2-0 0-1-0	WELCH,ALEI 2-3-0 12-9-1 6-5-1 2-6-0 5-9-0 9-3-1 16-8-1 14-5-0 5-8-2 9-9-1 10-6-1 15-5-0 0-1-0	DECHEVA,PA 0-0-0 DNP 0-0-0 DNP 0-0-0 DNP DNP 0-0-1 0-0-1 0-1-0 0-0-0 0-0-0 DNP	IBIAM,ELEM           5-4-0           0-1-0           4-4-0           DNP           4-4-0           2-3-0           3-6-0           DNP           7-2-0           2-7-1           2-5-0           6-5-0           DNP	
at Illinois ALABAMA A&M at Clemson #11/12 PENN STATE COLL. OF CHARLESTON PRESBYTERIAN at Xavier at NC State FURMAN SOUTH CAROLINA STATE vs #18/16 North Carolin SAVANNAH STATE at Drexel ALABAMA	11/11/11 11/14/11 11/17/11 11/20/11 11/23/11 11/27/11 11/30/11 12/04/11 12/11/11 12/14/11 12/14/11 12/21/11 12/21/11 12/28/11 01/01/12	71-52 60-53 65-48 50-55 59-40 52-24 67-56 53-55 72-33 66-21 79-48 65-39 62-58 68-42	W W W W W W W W W W W W	BRUNER,ASH 14-6-2 15-8-2 6-4-0 9-18-2 13-9-1 10-11-2 8-2-1 6-8-3 5-3-2 4-3-0 4-3-0 4-4-2 2-4-4 9-2-0 7-5-1	NEWTON,COU 2-1-0 6-1-0 0-5-0 0-3-0 0-3-0 0-3-0 0-1-0 3-1-0 0-2-0 0-2-0 0-2-0 0-3-0 0-2-0 0-3-0 0-3-0 0-3-0 0-1-0 0-5-0	ROY,TINA 5-0-0 0-1-0 9-2-0 5-0-0 9-3-0 15-4-0 2-2-0 0-1-0 2-1-0 12-4-0 3-2-1 2-2-0 0-1-0 10-2-2	WELCH,ALEI 2-3-0 12-9-1 6-5-1 2-6-0 5-9-0 9-3-1 16-8-1 14-5-0 5-8-2 9-9-1 10-6-1 15-5-0 0-1-0 9-10-1	DECHEVA,PA 0-0-0 DNP 0-0-0 DNP 0-0-0 DNP DNP 0-0-1 0-1-0 0-1-0 0-1-0 0-0-0 0-0-0 DNP 3-0-0	IBIAM,ELEM           5-4-0           0-1-0           4-4-0           DNP           4-4-0           2-3-0           3-6-0           DNP           7-2-0           2-7-1           2-5-0           6-5-0           DNP           3-2-0	
at Illinois ALABAMA A&M at Clemson #11/12 PENN STATE COLL. OF CHARLESTON PRESBYTERIAN at Xavier at NC State FURMAN SOUTH CAROLINA STATE vs #18/16 North Carolin SAVANNAH STATE at Drexel	11/11/11 11/14/11 11/17/11 11/20/11 11/23/11 11/27/11 11/30/11 12/04/11 12/14/11 12/14/11 12/14/11 12/21/11 12/21/11	71-52 60-53 65-48 50-55 59-40 52-24 67-56 53-55 72-33 66-21 79-48 65-39 62-58	W W W W W W W W W W W	BRUNER,ASH 14-6-2 15-8-2 6-4-0 9-18-2 13-9-1 10-11-2 8-2-1 6-8-3 5-3-2 4-3-0 4-3-0 4-4-2 2-4-4 9-2-0	NEWTON,COU 2-1-0 6-1-0 0-5-0 0-3-0 0-3-0 0-3-0 0-1-0 0-2-0 0-1-0 3-1-0 0-2-0 0-2-0 0-3-0 0-3-0 0-3-0 0-3-0 0-1-0	ROY,TINA 5-0-0 0-1-0 9-2-0 5-0-0 9-3-0 15-4-0 2-2-0 0-1-0 2-1-0 12-4-0 3-2-1 2-2-0 0-1-0	WELCH,ALEI 2-3-0 12-9-1 6-5-1 2-6-0 5-9-0 9-3-1 16-8-1 14-5-0 5-8-2 9-9-1 10-6-1 15-5-0 0-1-0 9-10-1 19-7-1 10-6-0	DECHEVA,PA 0-0-0 DNP 0-0-0 DNP 0-0-0 DNP DNP 0-0-1 0-0-1 0-1-0 0-0-0 0-0-0 DNP	IBIAM,ELEM           5-4-0           0-1-0           4-4-0           DNP           4-4-0           2-3-0           3-6-0           DNP           7-2-0           2-7-1           2-5-0           6-5-0           DNP           3-2-0           0-0-0           DNP	
at Illinois ALABAMA A&M at Clemson #11/12 PENN STATE COLL. OF CHARLESTON PRESBYTERIAN at Xavier at NC State FURMAN SOUTH CAROLINA STATE vs #18/16 North Carolin SAVANNAH STATE at Drexel ALABAMA #24/21 VANDERBILT at Florida at LSU	11/11/11 11/14/11 11/17/11 11/20/11 11/23/11 11/27/11 11/27/11 12/04/11 12/14/11 12/14/11 12/14/11 12/28/11 12/28/11 01/05/12 01/05/12 01/05/12 01/12/12	71-52 60-53 65-48 50-55 59-40 52-24 67-56 53-55 53-55 53-55 72-33 66-21 79-48 65-39 62-58 68-42 65-53 64-24 48-58	W W W W W W W W W W W W W U U	BRUNER,ASH 14-6-2 15-8-2 6-4-0 9-18-2 13-9-1 10-11-2 8-2-1 6-8-3 5-3-2 4-3-0 4-4-2 2-4-4 9-2-0 7-5-1 5-4-1 1-4-1 5-1-0	NEWTON,COU 2-1-0 6-1-0 0-5-0 0-3-0 0-3-0 0-3-0 0-1-0 0-1-0 0-1-0 0-2-0 0-3-0 0-1-0 0-3-0 0-1-0 0-5-0 0-1-0 0-5-0 0-1-0 0-0-0 0-0-0	ROY,TINA 5-0-0 0-1-0 9-2-0 5-0-0 9-3-0 15-4-0 2-2-0 0-1-0 2-1-0 12-4-0 3-2-1 2-2-0 0-1-0 10-2-2 0-3-0 5-0-1 0-5-0	WELCH,ALEI 2-3-0 12-9-1 6-5-1 2-6-0 5-9-0 9-3-1 16-8-1 14-5-0 5-8-2 9-9-1 10-6-1 15-5-0 0-1-0 9-10-1 19-7-1 10-6-0 13-7-1	DECHEVA,PA 0-0-0 DNP 0-0-0 DNP 0-0-0 DNP 0-0-1 0-1-0 0-0-0 0-0-0 DNP 3-0-0 DNP 3-0-0 DNP 3-0-0 DNP	IBIAM,ELEM 5-4-0 0-1-0 4-4-0 DNP 4-4-0 2-3-0 3-6-0 DNP 7-2-0 2-7-1 2-5-0 6-5-0 DNP 3-2-0 0-0-0 DNP DNP	
at Illinois ALABAMA A&M at Clemson #11/12 PENN STATE COLL. OF CHARLESTON PRESBYTERIAN at Xavier at NC State FURMAN SOUTH CAROLINA STATE vs #18/16 North Carolin SAVANNAH STATE at Drexel ALABAMA #24/21 VANDERBILT at Florida at LSU #9/8 KENTUCKY	11/11/11 11/14/11 11/17/11 11/20/11 11/23/11 11/27/11 12/04/11 12/04/11 12/14/11 12/14/11 12/28/11 12/28/11 01/05/12 01/05/12 01/12/12	71-52 60-53 65-48 50-55 59-40 52-24 67-56 53-55 72-33 66-21 79-48 65-39 62-58 68-42 65-55 49-44 48-58 58-66	W W W W W W W W W W W W W W U U L L	BRUNER,ASH 14-6-2 15-8-2 6-4-0 9-18-2 13-9-1 10-11-2 8-2-1 6-8-3 5-3-2 4-3-0 4-4-2 2-4-4 9-2-0 7-5-1 5-4-1 5-4-1 1-4-1 5-4-1 1-4-1 5-4-1 7-4-1	NEWTON,COU 2-1-0 6-1-0 0-5-0 0-3-0 0-3-0 0-3-0 0-1-0 0-1-0 0-1-0 0-2-0 0-3-0 0-1-0 0-5-0 0-1-0 0-5-0 0-1-0 0-0-0 0-00 DNP	ROY,TINA 5-0-0 0-1-0 9-2-0 5-0-0 9-3-0 15-4-0 2-2-0 0-1-0 12-4-0 3-2-1 2-2-0 0-1-0 12-4-0 3-2-1 2-2-0 0-1-0 10-2-2 0-3-0 5-0-1 0-5-0 5-0-1 0-5-0 5-1-0	WELCH,ALEI 2-3-0 12-9-1 6-5-1 2-6-0 5-9-0 9-3-1 16-8-1 14-5-0 5-8-2 9-9-1 10-6-1 15-5-0 0-1-0 9-10-1 19-7-1 10-6-0 13-7-1 11-7-0	DECHEVA,PA 0-0-0 DNP 0-0-0 0-0-0 DNP 0-0-0 DNP 0-0-1 0-1-0 0-0-0 DNP 3-0-0 DNP 3-0-0 DNP 3-0-0 DNP 0-0-0 DNP	IBIAM,ELEM           5-4-0           0-1-0           4-4-0           DNP           4-4-0           2-3-0           3-6-0           DNP           7-2-0           2-7-1           2-5-0           6-5-0           DNP           3-2-0           0-0-0           DNP           DNP	
at Illinois ALABAMA A&M at Clemson #11/12 PENN STATE COLL. OF CHARLESTON PRESBYTERIAN at Xavier at NC State FURMAN SOUTH CAROLINA STATE vs #18/16 North Carolin SAVANNAH STATE at Drexel ALABAMA #24/21 VANDERBILT at Florida at LSU #9/8 KENTUCKY at Auburn	11/11/11 11/14/11 11/17/11 11/20/11 11/23/11 11/27/11 11/27/11 12/04/11 12/14/11 12/14/11 12/14/11 12/14/11 12/28/11 01/05/12 01/05/12 01/105/12 01/15/12 01/15/12 01/19/12	71-52 60-53 65-48 50-55 59-40 52-24 67-56 53-53 66-21 79-48 65-39 62-58 68-42 65-55 49-44 48-58 58-66 49-53	W W W W W W W W W W W W U U U L L	BRUNER,ASH 14-6-2 15-8-2 6-4-0 9-18-2 13-9-1 10-11-2 8-2-1 6-8-3 5-3-2 4-3-0 4-4-2 2-4-4 9-2-0 7-5-1 5-4-1 1-4-1 5-4-1 1-4-1 8-6-0	NEWTON,COU 2-1-0 6-1-0 0-5-0 0-3-0 0-3-0 0-3-0 0-1-0 0-2-0 0-1-0 0-2-0 0-3-0 0-2-0 0-3-0 0-1-0 0-5-0 0-1-0 0-0-0 0-0-0 DNP 0-1-0	ROY,TINA 5-0-0 0-1-0 9-2-0 5-0-0 9-3-0 15-4-0 2-2-0 0-1-0 2-1-0 12-4-0 3-2-1 2-2-0 0-1-0 10-2-2 0-3-0 5-0-1 0-5-0 5-0-1 0-5-0 5-0-0	WELCH,ALEI 2-3-0 12-9-1 6-5-1 2-6-0 5-9-0 9-3-1 16-8-1 14-5-0 5-8-2 9-9-1 10-6-1 15-5-0 0-1-0 9-10-1 19-7-1 10-6-0 13-7-1 11-7-0 4-2-0	DECHEVA,PA 0-0-0 DNP 0-0-0 DNP 0-0-0 DNP 0-0-1 0-0-1 0-0-1 0-0-0 DNP 3-0-0 DNP 3-0-0 DNP 3-0-0 DNP 3-0-0 DNP DNP DNP	IBIAM,ELEM           5-4-0           0-1-0           4-4-0           DNP           4-4-0           2-3-0           3-6-0           DNP           7-2-0           2-7-1           2-5-0           6-5-0           DNP           3-2-0           0-0-0           DNP           DNP           2-2-0	
at Illinois ALABAMA A&M at Clemson #11/12 PENN STATE COLL. OF CHARLESTON PRESBYTERIAN at Xavier at NC State FURMAN SOUTH CAROLINA STATE vs #18/16 North Carolin SAVANNAH STATE at Drexel ALABAMA #24/21 VANDERBILT at Florida at LSU #9/8 KENTUCKY at Auburn at #25/22 Vanderbilt	11/11/11 11/14/11 11/17/11 11/20/11 11/23/11 11/27/11 11/27/11 12/04/11 12/14/11 12/14/11 12/18/11 12/28/11 01/05/12 01/05/12 01/05/12 01/15/12 01/15/12 01/19/12 01/22/12	71-52 60-53 65-48 50-55 59-40 52-24 67-56 53-55 72-33 66-21 79-48 65-39 62-58 68-42 65-55 49-44 48-56 58-66 49-53 65-60	W W W W W W W W W W W W W W W W W W W	BRUNER,ASH 14-6-2 15-8-2 6-4-0 9-18-2 13-9-1 10-11-2 8-2-1 6-8-3 5-3-2 4-3-0 4-4-2 2-4-4 9-2-0 7-5-1 5-4-1 1-4-1 5-1-0 7-4-1 8-6-0 4-4-1	NEWTON,COU 2-1-0 6-1-0 0-5-0 0-3-0 0-3-0 0-3-0 0-1-0 0-2-0 0-1-0 0-2-0 0-1-0 0-2-0 0-3-0 0-1-0 0-5-0 0-1-0 0-0-0 0-0-0 DNP 0-1-0 0-1-0 0-1-0	ROY,TINA 5-0-0 0-1-0 9-2-0 5-0-0 9-3-0 15-4-0 2-2-0 0-1-0 2-1-0 12-4-0 3-2-1 2-2-0 0-1-0 10-2-2 0-3-0 5-0-1 0-5-0 5-0-1 0-5-0 5-0-1 0-5-0 DNP	WELCH,ALEI 2-3-0 12-9-1 6-5-1 2-6-0 5-9-0 9-3-1 16-8-1 14-5-0 5-8-2 9-9-1 10-6-1 15-5-0 0-1-0 9-10-1 19-7-1 10-6-0 13-7-1 11-7-0 4-2-0 11-9-1	DECHEVA,PA 0-0-0 DNP 0-0-0 DNP 0-0-0 DNP 0-0-1 0-0-1 0-0-1 0-0-1 0-0-0 0-0-0 DNP 3-0-0 DNP 3-0-0 DNP 3-0-0 DNP 3-0-0 DNP 0-0-0 DNP 0-0-0 DNP	IBIAM,ELEM           5-4-0           0-1-0           4.4-0           DNP           4-4-0           2-3-0           3-6-0           DNP           7-2-0           2-7-1           2-5-0           6-5-0           DNP           3-2-0           0-0-0           DNP           DNP           2-2-0           0-1-0	
at Illinois ALABAMA A&M at Clemson #11/12 PENN STATE COLL. OF CHARLESTON PRESBYTERIAN at Xavier at NC State FURMAN SOUTH CAROLINA STATE vs #18/16 North Carolin SAVANNAH STATE at Drexel ALABAMA #24/21 VANDERBILT at Florida at LSU #9/8 KENTUCKY at Auburn	11/11/11 11/14/11 11/17/11 11/20/11 11/23/11 11/27/11 11/27/11 12/04/11 12/04/11 12/14/11 12/14/11 12/14/11 12/28/11 01/05/12 01/05/12 01/05/12 01/05/12 01/15/12 01/15/12 01/22/12 01/22/12 01/22/12	71-52 60-53 65-48 50-55 59-40 52-24 67-56 53-55 72-33 66-21 79-48 65-39 62-58 68-42 65-55 49-44 48-58 58-65 49-53 65-60 61-43 65-43 69-43	W W W W W W W W W W W W U U U L L	BRUNER,ASH 14-6-2 15-8-2 6-4-0 9-18-2 13-9-1 10-11-2 8-2-1 6-8-3 5-3-2 4-3-0 4-3-0 4-4-2 2-4-4 9-2-0 7-5-1 5-4-1 5-4-1 5-4-1 8-6-0 4-4-1 8-3-0 5-4-2	NEWTON,COU 2-1-0 6-1-0 0-5-0 0-3-0 0-3-0 0-3-0 0-1-0 3-1-0 0-2-0 0-3-0 0-3-0 0-1-0 0-3-0 0-1-0 0-5-0 0-1-0 0-0-0 DNP 0-1-0 0-0-0 0-0	ROY,TINA 5-0-0 0-1-0 9-2-0 5-0-0 9-3-0 15-4-0 2-2-0 0-1-0 2-1-0 12-4-0 3-2-1 2-2-0 0-1-0 10-2-2 0-3-0 5-0-1 0-5-0 5-0-0 DNP 2-2-0 5-0-0 5-0-0 2-2-0 5-0-0	WELCH,ALEI 2-3-0 12-9-1 6-5-1 2-6-0 5-9-0 9-3-1 16-8-1 14-5-0 5-8-2 9-9-1 10-6-1 15-5-0 0-1-0 9-10-1 15-5-0 0-1-0 9-10-1 19-7-1 10-6-0 13-7-1 10-6-0 13-7-1 11-7-0 4-2-0 11-9-1 4-4-0 6-5-0	DECHEVA,PA 0-0-0 DNP 0-0-0 DNP 0-0-0 DNP 0-0-1 0-0-1 0-0-0 0-0-0 0-0-0 DNP 3-0-0 0-0-0 DNP 0-0-0 DNP DNP DNP DNP DNP DNP 0-0-0 0-0-0 0-0-0 0-0-0 0-0-0 0-0-0 0-0-0 0-0-0	IBIAM,ELEM           5-4-0           0-1-0           4.4-0           DNP           4-4-0           2-3-0           3-6-0           DNP           7-2-0           2-7-1           2-5-0           6-5-0           DNP           3-2-0           0-0-0           DNP           DNP           2-2-0           0-1-0           0-1-0           6-6-0	
at Illinois ALABAMA A&M at Clemson #11/12 PENN STATE COLL. OF CHARLESTON PRESBYTERIAN at Xavier at NC State FURMAN SOUTH CAROLINA STATE vs #18/16 North Carolin SAVANNAH STATE at Drexel ALABAMA #24/21 VANDERBILT at Florida at LSU #9/8 KENTUCKY at Auburn at #25/22 Vanderbilt OLE MISS MISSISSIPPI STATE at #13/10 Tennessee	11/11/11 11/14/11 11/17/11 11/20/11 11/23/11 11/23/11 11/20/11 11/30/11 12/04/11 12/14/11 12/14/11 12/21/11 12/21/11 12/21/11 01/05/12 01/05/12 01/15/12 01/15/12 01/15/12 01/25/12 01/26/12 01/26/12 01/22/12	71-52 60-53 65-48 50-55 59-40 52-24 67-55 53-55 72-33 66-21 79-48 65-39 62-58 68-42 65-55 49-44 48-58 58-66 49-53 65-60 61-43 69-43 64-60	W W W W W W W W W W U U U U U U U U U U	BRUNER,ASH 14-6-2 15-8-2 6-4-0 9-18-2 13-9-1 10-11-2 8-2-1 6-8-3 5-3-2 4-3-0 4-4-2 2-4-4 9-2-0 7-5-1 5-4-1 1-4-1 5-1-0 7-4-1 8-6-0 4-4-1 8-6-0 4-4-1 8-3-0 5-4-2 5-5-2	NEWTON,COU 2-1-0 6-1-0 0-5-0 0-3-0 0-3-0 0-3-0 0-1-0 0-1-0 0-2-0 0-3-0 0-1-0 0-5-0 0-1-0 0-5-0 0-0-0 0-0 0-0 0-0 0-0 0-0 0-0 0	ROY,TINA 5-0-0 0-1-0 9-2-0 5-0-0 9-3-0 15-4-0 2-2-0 0-1-0 2-1-0 12-4-0 3-2-1 2-2-0 0-1-0 10-2-2 0-3-0 5-0-1 0-5-0 5-0-1 0-5-0 DNP 2-2-0 5-0-0 DNP 2-2-0 5-0-0 0-1-0	WELCH,ALEI 2-3-0 12-9-1 6-5-1 2-6-0 5-9-0 9-3-1 16-8-1 14-5-0 5-8-2 9-9-1 10-6-1 15-5-0 0-1-0 9-10-1 15-5-0 0-1-0 9-10-1 19-7-1 10-6-0 13-7-1 11-7-0 4-2-0 11-9-1 4-4-0 6-5-0 6-9-1	DECHEVA,PA 0-0-0 DNP 0-0-0 DNP 0-0-0 DNP 0-0-1 0-1-0 0-0-0 0-0-0 DNP 0-0-0 DNP 0-0-0 DNP 0-0-0 DNP DNP DNP DNP DNP 0-0-0 DNP 0-0-0 DNP 0-0-0 DNP 0-0-0 DNP 0-0-0 DNP 0-0-0 DNP 0-0-0 DNP 0-0-0 DNP 0-0-0 DNP 0-0-0 DNP 0-0-0 DNP 0-0-0 DNP 0-0-0 DNP 0-0-1 0-0-0 DNP DNP DNP DNP DNP DNP DNP DNP	IBIAM,ELEM           5-4-0           0-1-0           4-4-0           DNP           4-4-0           2-3-0           3-6-0           DNP           7-2-0           2-7-1           2-5-0           6-5-0           DNP           3-2-0           0-0-0           DNP           DNP           2-2-0           0-1-0           0-1-0           0-1-0           0-1-0           0-10           0-10           0-10           0-10	
at Illinois ALABAMA A&M at Clemson #11/12 PENN STATE COLL. OF CHARLESTON PRESBYTERIAN at Xavier at NC State FURMAN SOUTH CAROLINA STATE vs #18/16 North Carolin SAVANNAH STATE at Drexel ALABAMA #24/21 VANDERBILT at Florida at LSU #9/8 KENTUCKY at Auburn at #25/22 Vanderbilt OLE MISS MISSISSIPPI STATE at #13/10 Tennessee at Arkansas	11/11/11 11/14/11 11/17/11 11/20/11 11/23/11 11/23/11 11/20/11 12/04/11 12/04/11 12/14/11 12/14/11 12/14/11 12/21/11 12/21/11 12/21/11 01/05/12 01/05/12 01/15/12 01/15/12 01/15/12 01/15/12 01/25/12 02/02/12	71-52 60-53 65-48 50-55 59-40 52-24 67-56 53-55 53-53 66-21 79-48 65-39 62-58 68-42 65-53 65-60 61-43 65-60 61-43 65-60 61-43 64-60 47-68	W W W W W W W W W W W W U U U L L L L L	BRUNER,ASH 14-6-2 15-8-2 6-4-0 9-18-2 13-9-1 10-11-2 8-2-1 6-8-3 4-3-0 4-4-2 2-4-4 9-2-0 7-5-1 5-4-1 1-4-1 5-1-0 7-4-1 8-6-0 4-4-1 8-6-0 4-4-1 8-3-0 5-4-2 5-5-2 5-5-2 5-5-0	NEWTON,COU 2-1-0 6-1-0 0-5-0 0-3-0 0-3-0 0-3-0 0-1-0 0-1-0 0-2-0 0-3-0 0-1-0 0-5-0 0-1-0 0-5-0 0-1-0 0-0-0 0-0-0 0-0-0 DNP 0-1-0 0-1-0 0-2-0 DNP DNP DNP	ROY,TINA 5-0-0 0-1-0 9-2-0 5-0-0 9-3-0 15-4-0 2-2-0 0-1-0 2-1-0 12-4-0 3-2-1 2-2-0 0-1-0 10-2-2 0-3-0 5-0-1 0-5-0 5-0-1 0-5-0 DNP 2-2-0 5-0-0 DNP 2-2-0 5-0-0 0-1-0 3-2-1	WELCH,ALEI 2-3-0 12-9-1 6-5-1 2-6-0 5-9-0 9-3-1 16-8-1 14-5-0 5-8-2 9-9-1 10-6-1 15-5-0 0-1-0 9-10-1 19-7-1 10-6-0 13-7-1 10-6-0 13-7-1 11-7-0 4-2-0 11-9-1 4-4-0 6-5-0 6-9-1 7-5-1	DECHEVA,PA 0-0-0 DNP 0-0-0 DNP 0-0-0 DNP 0-0-1 0-0-0 0-0-0 0-0-0 DNP 0-0-0 DNP 0-0-0 DNP DNP DNP DNP DNP DNP DNP 0-0-0 0-0 000000	IBIAM,ELEM 5-4-0 0-1-0 4-4-0 DNP 4-4-0 2-3-0 3-6-0 DNP 7-2-0 2-7-1 2-5-0 6-5-0 DNP 3-2-0 0-0-0 DNP DNP DNP 2-2-0 0-1-0 0-1-0 6-6-0 DNP 2-4-1	
at Illinois ALABAMA A&M at Clemson #11/12 PENN STATE COLL. OF CHARLESTON PRESBYTERIAN at Xavier at NC State FURMAN SOUTH CAROLINA STATE vs #18/16 North Carolin SAVANNAH STATE at Drexel ALABAMA #24/21 VANDERBILT at Florida at LSU #9/8 KENTUCKY at Auburn at #25/22 Vanderbilt OLE MISS MISSISSIPPI STATE at #13/10 Tennessee at Arkansas FLORIDA	11/11/11 11/14/11 11/17/11 11/20/11 11/23/11 11/27/11 11/27/11 12/04/11 12/14/11 12/14/11 12/24/11 12/24/11 12/24/11 12/24/11 12/24/11 01/05/12 01/05/12 01/05/12 01/15/12 01/15/12 01/15/12 01/15/12 01/15/12 01/22/12 01/22/12 02/02/12 02/02/12 02/12/12	71-52 60-53 65-48 50-55 59-40 52-24 67-56 53-55 72-33 66-21 79-48 65-39 62-58 68-42 65-53 65-60 61-43 65-60 61-43 65-60 61-43 65-60 61-43 65-60 61-68 62-58	W W W W W W W W W W W W W U U L L L W W W U U U U	BRUNER,ASH 14-6-2 15-8-2 6-4-0 9-18-2 13-9-1 10-11-2 8-2-1 6-8-3 1-3-2 4-3-0 4-4-2 2-4-4 9-2-0 7-5-1 5-4-1 1-4-1 5-4-1 1-4-1 5-4-1 8-6-0 4-4-1 8-3-0 5-4-2 5-5-2 5-5-0 4-4-0	NEWTON,COU 2-1-0 6-1-0 0-5-0 0-3-0 0-3-0 0-3-0 0-1-0 0-1-0 0-1-0 0-2-0 0-3-0 0-1-0 0-5-0 0-1-0 0-0-0 0-1-0 0-0-0 DNP 0-1-0 0-1-0 0-2-0 DNP 0-1-0 0-1-0 0-2-0 DNP 0-1-0 0-1-0 0-1-0 0-1-0 0-1-0 0-1-0	ROY,TINA 5-0-0 0-1-0 9-2-0 5-0-0 9-3-0 15-4-0 2-2-0 0-1-0 12-4-0 3-2-1 2-2-0 0-1-0 12-4-0 3-2-1 2-2-0 0-1-0 10-2-2 0-3-0 5-0-1 0-5-0 5-0-0 DNP 2-2-0 5-0-0 DNP 2-2-0 5-0-0 0-1-0 3-2-1 11-0-1	WELCH,ALEI 2-3-0 12-9-1 6-5-1 2-6-0 5-9-0 9-3-1 16-8-1 14-5-0 5-8-2 9-9-1 10-6-1 15-5-0 0-1-0 9-10-1 19-7-1 10-6-0 13-7-1 11-7-0 4-2-0 11-9-1 4-4-0 6-5-0 6-9-1 7-5-1 2-7-1	DECHEVA,PA 0-0-0 DNP 0-0-0 DNP 0-0-0 DNP 0-0-1 0-1-0 0-0-0 DNP 0-0-0 DNP 3-0-0 0-0-0 DNP DNP DNP DNP DNP DNP DNP DNP	IBIAM,ELEM           5-4-0           0-1-0           4-4-0           DNP           4-4-0           2-3.0           3-6-0           DNP           7-2-0           2-7-1           2-5-0           6-5-0           DNP           3-2-0           0-0-0           DNP           DNP           DNP           0-0-0           DNP           DNP           DNP           DNP           2-2-0           0-1-0           0-1-0           6-6-0           DNP           2-4-1           DNP	
at Illinois ALABAMA A&M at Clemson #11/12 PENN STATE COLL. OF CHARLESTON PRESBYTERIAN at Xavier at NC State FURMAN SOUTH CAROLINA STATE vs #18/16 North Carolin SAVANNAH STATE at Drexel ALABAMA #24/21 VANDERBILT at Florida at LSU #9/8 KENTUCKY at Auburn at #25/22 Vanderbilt OLE MISS MISSISSIPPI STATE at #13/10 Tennessee at Arkansas FLORIDA #18/15 GEORGIA	11/11/11 11/14/11 11/17/11 11/20/11 11/23/11 11/27/11 11/27/11 12/04/11 12/04/11 12/14/11 12/14/11 12/28/11 12/28/11 12/28/11 12/28/11 12/21/11 12/28/11 01/05/12 01/05/12 01/15/12 01/15/12 01/15/12 01/12/12 01/22/12 01/22/12 02/02/12 02/02/12 02/12/12 02/12/12	$\begin{array}{c} 71-52\\ 60-53\\ 65-48\\ 50-55\\ 59-40\\ 52-24\\ 67-56\\ 53-55\\ 72-33\\ 66-21\\ 79-48\\ 65-39\\ 62-58\\ 68-42\\ 65-55\\ 49-48\\ 68-42\\ 65-55\\ 49-53\\ 65-60\\ 61-43\\ 69-43\\ 65-60\\ 61-43\\ 69-43\\ 69-43\\ 65-60\\ 61-43\\ 69-43\\ 65-60\\ 61-43\\ 65-60\\ 61-68\\ 62-58\\ 59-61\\ \end{array}$	W W W W W W W W W W W W U L L L L W W W L L L	BRUNER,ASH 14-6-2 15-8-2 6-4-0 9-18-2 13-9-1 10-11-2 8-2-1 6-8-3 5-3-2 4-3-0 4-4-2 2-4-4 9-2-0 7-5-1 5-4-1 5-4-1 5-4-1 8-6-0 4-4-1 8-3-0 5-4-2 5-5-2 5-5-2 5-5-0 4-4-0 4-3-0	NEWTON,COU 2-1-0 6-10 0-5-0 0-3-0 0-3-0 0-3-0 0-1-0 0-2-0 0-1-0 0-2-0 0-1-0 0-2-0 0-3-0 0-1-0 0-5-0 0-1-0 0-0-0 0-1-0 0-1-0 0-1-0 0-1-0 0-1-0 0-1-0 0-1-0 0-1-0 0-1-0 0-1-0 0-1-0 0-1-0 0-1-0	ROY,TINA 5-0-0 0-1-0 9-2-0 5-0-0 9-3-0 15-4-0 2-2-0 0-1-0 12-4-0 3-2-1 2-2-0 0-1-0 12-4-0 3-2-1 2-2-0 0-1-0 10-2-2 0-3-0 5-0-1 0-5-0 5-1-0 5-0-0 DNP 2-2-0 5-0-0 DNP 2-2-0 5-0-0 0-1-0 3-2-1 11-0-1 3-1-0	WELCH,ALEI 2-3-0 12-9-1 6-5-1 2-6-0 5-9-0 9-3-1 16-8-1 14-5-0 5-8-2 9-9-1 10-6-1 15-5-0 0-1-0 9-10-1 19-7-1 10-6-0 13-7-1 11-7-0 4-2-0 11-9-1 4-4-0 6-5-0 6-9-1 7-5-1 2-7-1 5-5-1	DECHEVA,PA	IBIAM,ELEM           5-4-0           0-1-0           4-4-0           DNP           4-4-0           2-3-0           3-6-0           DNP           7-2-0           2-7-1           2-5-0           6-5-0           DNP           3-2-0           0-0-0           DNP           2-2-0           0-1-0           0-1-0           0-1-0           0-1-0           0-1-0           0-1-0           0-1-0           0-1-0           0-1-0           0-1-0           0-1-0	
at Illinois ALABAMA A&M at Clemson #11/12 PENN STATE COLL. OF CHARLESTON PRESBYTERIAN at Xavier at NC State FURMAN SOUTH CAROLINA STATE vs #18/16 North Carolin SAVANNAH STATE at Drexel ALABAMA #24/21 VANDERBILT at Florida at LSU #9/8 KENTUCKY at Auburn at #25/22 Vanderbilt OLE MISS MISSISSIPPI STATE at #13/10 Tennessee at Arkansas FLORIDA	11/11/11 11/14/11 11/17/11 11/20/11 11/23/11 11/27/11 11/27/11 12/04/11 12/14/11 12/14/11 12/24/11 12/24/11 12/24/11 12/24/11 12/24/11 01/05/12 01/05/12 01/05/12 01/15/12 01/15/12 01/15/12 01/15/12 01/15/12 01/22/12 01/22/12 02/02/12 02/02/12 02/12/12	71-52 60-53 65-48 50-55 59-40 52-24 67-56 53-55 72-33 66-21 79-48 65-39 62-58 68-42 65-53 65-60 61-43 65-60 61-43 65-60 61-43 65-60 61-43 65-60 61-68 62-58	W W W W W W W W W W W W W U U L L L W W W U U U U	BRUNER,ASH 14-6-2 15-8-2 6-4-0 9-18-2 13-9-1 10-11-2 8-2-1 6-8-3 1-3-2 4-3-0 4-4-2 2-4-4 9-2-0 7-5-1 5-4-1 1-4-1 5-4-1 1-4-1 5-4-1 8-6-0 4-4-1 8-3-0 5-4-2 5-5-2 5-5-0 4-4-0	NEWTON,COU 2-1-0 6-10 0-5-0 0-3-0 0-3-0 0-3-0 0-1-0 0-2-0 0-1-0 0-2-0 0-1-0 0-2-0 0-3-0 0-1-0 0-5-0 0-1-0 0-0-0 DNP 0-1-0 0-2-0 DNP DNP 0-1-0 0-1-0 0-1-0 0-1-0 0-1-0 0-1-0 0-1-0 0-1-0 0-1-0 0-1-0 0-1-0 0-2-0 0-1-0 0-2-0 0-1-0 0-2-0 0-1-0 0-2-0 0-1-0 0-2-0 0-1-0 0-2-0 0-1-0 0-2-0 0-1-	ROY,TINA 5-0-0 0-1-0 9-2-0 5-0-0 9-3-0 15-4-0 2-2-0 0-1-0 12-4-0 3-2-1 2-2-0 0-1-0 12-4-0 3-2-1 2-2-0 0-1-0 10-2-2 0-3-0 5-0-1 0-5-0 5-0-0 DNP 2-2-0 5-0-0 DNP 2-2-0 5-0-0 0-1-0 3-2-1 11-0-1	WELCH,ALEI 2-3-0 12-9-1 6-5-1 2-6-0 5-9-0 9-3-1 16-8-1 14-5-0 5-8-2 9-9-1 10-6-1 15-5-0 0-1-0 9-10-1 19-7-1 10-6-0 13-7-1 11-7-0 4-2-0 11-9-1 4-4-0 6-5-0 6-9-1 7-5-1 2-7-1 5-5-1 9-5-1 DNP	DECHEVA,PA 0-0-0 DNP 0-0-0 DNP 0-0-0 DNP 0-0-1 0-1-0 0-0-0 DNP 0-0-0 DNP 3-0-0 0-0-0 DNP DNP DNP DNP DNP DNP DNP DNP	IBIAM,ELEM           5-4-0           0-1-0           4.4-0           DNP           4.4-0           2-3-0           3.6-0           DNP           7-2-0           2-7-1           2-5-0           6-5-0           DNP           3-2-0           0-0-0           DNP           2-2-0           0-1-0           0-1-0           0-1-0           6-6-0           DNP           2-4-1           DNP           0-0-0           5-4-0           0-1-0	
at Illinois ALABAMA A&M at Clemson #11/12 PENN STATE COLL. OF CHARLESTON PRESBYTERIAN at Xavier at NC State FURMAN SOUTH CAROLINA STATE vs #18/16 North Carolin SAVANNAH STATE at Drexel ALABAMA #24/21 VANDERBILT at Florida at LSU #9/8 KENTUCKY at Auburn at #25/22 Vanderbilt OLE MISS MISSISSIPPI STATE at #13/10 Tennessee at Arkansas FLORIDA #18/15 GEORGIA at Alabama at #13/10 Kentucky ARKANSAS	11/11/11 11/14/11 11/17/11 11/20/11 11/23/11 11/27/11 11/27/11 12/04/11 12/04/11 12/14/11 12/14/11 12/18/11 12/28/11 01/05/12 01/05/12 01/05/12 01/05/12 01/05/12 01/12/12 01/12/12 01/29/12 01/29/12 02/09/12 02/10/12 02/19/12 02/12/12 02/12/12 02/12/12 02/12/12	$\begin{array}{c} 71-52\\ 60-53\\ 65-48\\ 50-55\\ 59-40\\ 52-24\\ 67-56\\ 53-55\\ 72-33\\ 66-21\\ 79-48\\ 65-39\\ 62-58\\ 68-42\\ 65-55\\ 49-44\\ 48-58\\ 68-60\\ 61-43\\ 69-53\\ 65-60\\ 61-43\\ 69-43\\ 62-58\\ 59-61\\ 61-68\\ 62-58\\ 59-65\\ 50-53\\ 53-47\\ \end{array}$	W W W W W W W W W W W W W W W W U L L W W W U L W W W W	BRUNER,ASH 14-6-2 15-8-2 6-4-0 9-18-2 13-9-1 10-11-2 8-2-1 6-8-3 5-3-2 4-3-0 4-3-0 4-4-2 2-4-4 9-2-0 7-5-1 5-4-1 1-4-1 5-1-0 7-4-1 8-3-0 4-4-2 5-5-2 5-5-0 4-4-1 8-3-0 5-4-2 5-5-2 5-5-0 4-4-0 4-3-0 8-2-1 13-11-1 15-8-0	NEWTON,COU 2-1-0 6-1-0 0-5-0 0-3-0 0-3-0 0-3-0 0-1-0 0-2-0 0-1-0 3-1-0 0-2-0 0-3-0 0-1-0 0-3-0 0-1-0 0-1-0 0-0-0 DNP 0-1-0 0-1-0 0-1-0 DNP DNP 0-1-0 0-1-0 0-1-0 0-1-0 0-1-0 0-1-0 0-1-0 0-1-0 0-2-0 DNP DNP 0-1-0 0-2-0 DNP DNP 0-1-0 0-2-0 DNP DNP 0-1-0 0-2-0 DNP DNP 0-1-0 0-2-0 DNP DNP 0-1-0 0-2-0 DNP DNP 0-1-0 0-2-0 DNP DNP 0-1-0 0-1-0 0-2-0 DNP DNP 0-1-0 0-2-0 0-2-1 0-2-0 0-2-1 0-2-0 0-2-1 0-2-0 0-2-0 0-2-0 0-2-1 0-2-0 0	ROY,TINA 5-0-0 0-1-0 9-2-0 5-0-0 9-3-0 15-4-0 2-2-0 0-1-0 2-1-0 12-4-0 3-2-1 2-2-0 0-1-0 10-2-2 0-3-0 5-0-1 0-5-0 5-0-1 0-5-0 DNP 2-2-0 5-0-0 DNP 2-2-0 5-0-0 DNP 2-2-0 5-0-0 0-1-0 3-2-1 11-0-1 3-2-1 11-0-1 3-1-0 0-0-0 0-1-0 0-1-0 0-5-0 0-1-0 0-5-0 0-5-0 0-1-0 0-5-0 0-5-0 0-1-0 0-5-0 0-1-0 0-5-0 0-1-0 0-5-0 0-1-0 0-5-0 0-1-0 0-5-0 0-1-0 0-5-0 0-1-0 0-5-0 0-1-0 0-5-0 0-1-0 0-5-0 0-1-0 0-1-0 0-5-0 0-1-0 0-1-0 0-5-0 0-1-0 0-1-0 0-5-0 0-1-0 0-1-0 0-1-0 0-5-0 0-1-0 0-1-0 0-1-0 0-1-0 0-5-0 0-1-0 0-1-0 0-5-0 0-1-0 0-1-0 0-1-0 0-5-0 0-1-0 0-1-0 0-1-0 0-5-0 0-1-0 0-1-0 0-1-0 0-5-0 0-1-0 0-1-0 0-1-0 0-1-0 0-5-0 0-1-0 0-1-0 0-1-0 0-1-0 0-1-0 0-1-0 0-1-0 0-1-0 0-1-0 0-1-0 0-1-0 0-1-0 0-1-0 0-1-0 0-1-0 0-1-0 0-1-0 0-1-0 0-0 0-0 0-	WELCH,ALEI 2-3-0 12-9-1 6-5-1 2-6-0 5-9-0 9-3-1 16-8-1 14-5-0 5-8-2 9-9-1 10-6-1 15-5-0 0-1-0 9-10-1 15-5-0 0-1-0 9-10-1 19-7-1 10-6-0 13-7-1 11-7-0 4-2-0 11-9-1 4-4-0 6-5-0 6-9-1 7-5-1 9-5-1 9-5-1 DNP DNP	DECHEVA,PA 0-0-0 DNP 0-0-0 DNP 0-0-0 DNP 0-0-1 0-1-0 0-0-0 0-0-0 DNP 0-0-0 DNP 0-0-0 DNP 0-0-0 DNP DNP DNP DNP DNP DNP DNP DNP	IBIAM,ELEM           5-4-0           0-1-0           4.4-0           DNP           4.4-0           2-3-0           3-6-0           DNP           7-2-0           2-7-1           2-5-0           6-5-0           DNP           3-2-0           0-0-0           DNP           2-2-0           0-1-0           0-1-0           0-1-0           0-1-0           0-1-0           0-1-0           5-4-0           0-1-0           5-4-0           0-1-0           5-4-0           0-1-0           0-1-0	
at Illinois ALABAMA A&M at Clemson #11/12 PENN STATE COLL. OF CHARLESTON PRESBYTERIAN at Xavier at NC State FURMAN SOUTH CAROLINA STATE vs #18/16 North Carolin SAVANNAH STATE at Drexel ALABAMA #24/21 VANDERBILT at Florida at LSU #9/8 KENTUCKY at Auburn at #25/22 Vanderbilt OLE MISS MISSISSIPPI STATE at #13/10 Tennessee at Arkansas FLORIDA #18/15 GEORGIA at Alabama at #13/10 Kentucky ARKANSAS vs Alabama	11/11/11 11/14/11 11/17/11 11/20/11 11/23/11 11/20/11 11/23/11 11/20/11 12/04/11 12/04/11 12/14/11 12/14/11 12/14/11 12/28/11 01/05/12 01/08/12 01/08/12 01/12/12 01/08/12 01/12/12 01/25/12 01/29/12 02/09/12 02/09/12 02/12/12 02/12/12 02/12/12 02/12/12 02/12/12 02/12/12 02/12/12 02/12/12 02/12/12 02/12/12 02/12/12 02/23/12 02/26/12 03/01/12	71-52 60-53 65-48 50-55 59-40 52-24 67-55 53-55 72-33 66-21 79-48 65-39 62-58 65-39 62-58 65-55 49-44 48-58 58-66 61-43 69-43 69-43 69-43 69-60 47-68 69-55 50-55 50-57 3-347 57-38	W W U W W W W W W W W W U U U U U U U U	BRUNER,ASH 14-6-2 15-8-2 6-4-0 9-18-2 13-9-1 10-11-2 8-2-1 6-8-3 5-3-2 4-3-0 4-4-2 2-4-4 9-2-0 7-5-1 5-4-1 1-4-1 5-1-0 7-4-1 8-6-0 4-4-2 5-5-2 5-5-2 5-5-2 5-5-2 5-5-0 4-4-0 4-3-0 8-2-1 13-11-1 13-11-1 15-8-0 3-4-2	NEWTON,COU 2-1-0 6-1-0 0-5-0 0-3-0 0-3-0 0-1-0 0-1-0 0-1-0 0-2-0 0-3-0 0-1-0 0-5-0 0-1-0 0-5-0 0-1-0 0-0-0 DNP 0-1-0 0-1-0 0-2-0 DNP DNP DNP DNP 0-1-0 0-1-0 0-2-0 DNP 0-1-0 0-2-0 DNP 0-1-0 0-2-	ROY,TINA 5-0-0 0-1-0 9-2-0 5-0-0 9-3-0 15-4-0 2-2-0 0-1-0 2-1-0 12-4-0 3-2-1 2-2-0 0-1-0 10-2-2 0-3-0 5-0-1 0-5-0 5-0-1 0-5-0 5-0-0 DNP 2-2-0 5-0-0 DNP 2-2-0 5-0-0 0-1-0 3-2-1 11-0-1 3-1-0 0-0 0-0	WELCH,ALEI 2-3-0 12-9-1 6-5-1 2-6-0 5-9-0 9-3-1 16-8-1 14-5-0 5-8-2 9-9-1 10-6-1 15-5-0 0-1-0 9-10-1 19-7-1 10-6-0 13-7-1 10-6-0 13-7-1 11-9-1 4-2-0 11-9-1 4-2-0 11-9-1 4-4-0 6-5-0 6-9-1 7-5-1 9-5-1 DNP DNP 0-5-0	DECHEVA,PA 0-0-0 DNP 0-0-0 DNP 0-0-0 DNP 0-0-1 0-1-0 0-0-0 0-0-0 DNP 0-0-0 DNP 0-0-0 DNP 0-0-0 DNP DNP DNP DNP DNP DNP DNP DNP	IBIAM,ELEM           5-4-0           0-1-0           4-4-0           DNP           4-4-0           2-3-0           3-6-0           DNP           7-2-0           2-7-1           2-5-0           6-5-0           DNP           3-2-0           0-0-0           DNP           2-20           0-1-0           6-6-0           DNP           2-2-10           0-1-0           6-6-0           DNP           2-2-10           0-1-0	
at Illinois ALABAMA A&M at Clemson #11/12 PENN STATE COLL. OF CHARLESTON PRESBYTERIAN at Xavier at NC State FURMAN SOUTH CAROLINA STATE vs #18/16 North Carolin SAVANNAH STATE at Drexel ALABAMA #24/21 VANDERBILT at Florida at LSU #9/8 KENTUCKY at Auburn at #25/22 Vanderbilt OLE MISS MISSISSIPPI STATE at 4rkansas FLORIDA #18/15 GEORGIA at Alabama at #13/10 Kentucky ARKANSAS	11/11/11 11/14/11 11/17/11 11/20/11 11/23/11 11/27/11 11/27/11 12/04/11 12/04/11 12/14/11 12/14/11 12/18/11 12/28/11 01/05/12 01/05/12 01/05/12 01/05/12 01/05/12 01/12/12 01/12/12 01/29/12 01/29/12 02/09/12 02/10/12 02/19/12 02/12/12 02/12/12 02/12/12 02/12/12	$\begin{array}{c} 71-52\\ 60-53\\ 65-48\\ 50-55\\ 59-40\\ 52-24\\ 67-56\\ 53-55\\ 72-33\\ 66-21\\ 79-48\\ 65-39\\ 62-58\\ 68-42\\ 65-55\\ 49-44\\ 48-58\\ 68-60\\ 61-43\\ 69-53\\ 65-60\\ 61-43\\ 69-43\\ 62-58\\ 59-61\\ 61-68\\ 62-58\\ 59-65\\ 50-53\\ 53-47\\ \end{array}$	W W W W W W W W W W W W W W W W U L L W W W U L W W W W	BRUNER,ASH 14-6-2 15-8-2 6-4-0 9-18-2 13-9-1 10-11-2 8-2-1 6-8-3 5-3-2 4-3-0 4-3-0 4-4-2 2-4-4 9-2-0 7-5-1 5-4-1 1-4-1 5-1-0 7-4-1 8-3-0 4-4-2 5-5-2 5-5-0 4-4-1 8-3-0 5-4-2 5-5-2 5-5-0 4-4-0 4-3-0 8-2-1 13-11-1 15-8-0	NEWTON,COU 2-1-0 6-1-0 0-5-0 0-3-0 0-3-0 0-3-0 0-1-0 0-2-0 0-1-0 3-1-0 0-2-0 0-3-0 0-1-0 0-3-0 0-1-0 0-1-0 0-0-0 DNP 0-1-0 0-1-0 0-1-0 DNP DNP 0-1-0 0-1-0 0-1-0 0-1-0 0-1-0 0-1-0 0-1-0 0-1-0 0-2-0 DNP DNP 0-1-0 0-2-0 DNP DNP 0-1-0 0-2-0 DNP DNP 0-1-0 0-2-0 DNP DNP 0-1-0 0-2-0 DNP DNP 0-1-0 0-2-0 DNP DNP 0-1-0 0-2-0 DNP DNP 0-1-0 0-1-0 0-2-0 DNP DNP 0-1-0 0-2-0 0-2-1 0-2-0 0-2-1 0-2-0 0-2-1 0-2-0 0-2-0 0-2-0 0-2-1 0-2-0 0	ROY,TINA 5-0-0 0-1-0 9-2-0 5-0-0 9-3-0 15-4-0 2-2-0 0-1-0 2-1-0 12-4-0 3-2-1 2-2-0 0-1-0 10-2-2 0-3-0 5-0-1 0-5-0 5-0-1 0-5-0 DNP 2-2-0 5-0-0 DNP 2-2-0 5-0-0 DNP 2-2-0 5-0-0 0-1-0 3-2-1 11-0-1 3-2-1 11-0-1 3-1-0 0-0-0 0-1-0 0-1-0 0-5-0 0-1-0 0-5-0 0-5-0 0-1-0 0-5-0 0-5-0 0-1-0 0-5-0 0-1-0 0-5-0 0-1-0 0-5-0 0-1-0 0-5-0 0-1-0 0-5-0 0-1-0 0-5-0 0-1-0 0-5-0 0-1-0 0-5-0 0-1-0 0-5-0 0-1-0 0-1-0 0-5-0 0-1-0 0-1-0 0-5-0 0-1-0 0-1-0 0-5-0 0-1-0 0-1-0 0-1-0 0-5-0 0-1-0 0-1-0 0-1-0 0-1-0 0-5-0 0-1-0 0-1-0 0-5-0 0-1-0 0-1-0 0-1-0 0-5-0 0-1-0 0-1-0 0-1-0 0-5-0 0-1-0 0-1-0 0-1-0 0-5-0 0-1-0 0-1-0 0-1-0 0-1-0 0-5-0 0-1-0 0-1-0 0-1-0 0-1-0 0-1-0 0-1-0 0-1-0 0-1-0 0-1-0 0-1-0 0-1-0 0-1-0 0-1-0 0-1-0 0-1-0 0-1-0 0-1-0 0-1-0 0-0 0-0 0-	WELCH,ALEI 2-3-0 12-9-1 6-5-1 2-6-0 5-9-0 9-3-1 16-8-1 14-5-0 5-8-2 9-9-1 10-6-1 15-5-0 0-1-0 9-10-1 15-5-0 0-1-0 9-10-1 19-7-1 10-6-0 13-7-1 11-7-0 4-2-0 11-9-1 4-4-0 6-5-0 6-9-1 7-5-1 9-5-1 9-5-1 DNP DNP	DECHEVA,PA 0-0-0 DNP 0-0-0 DNP 0-0-0 DNP 0-0-1 0-1-0 0-0-0 0-0-0 DNP 0-0-0 DNP 0-0-0 DNP 0-0-0 DNP DNP DNP DNP DNP DNP DNP DNP	IBIAM,ELEM           5-4-0           0-1-0           4.4-0           DNP           4.4-0           2-3-0           3-6-0           DNP           7-2-0           2-7-1           2-5-0           6-5-0           DNP           3-2-0           0-0-0           DNP           2-2-0           0-1-0           0-1-0           0-1-0           0-1-0           0-1-0           0-1-0           5-4-0           0-1-0           5-4-0           0-1-0           5-4-0           0-1-0           0-1-0	



# Player 11 SUTTON, La'Keisha 05 GRANT, Markeshia

 IBIAM, Elem
 BRUNER, Ashley SELLERS, Imani STEPHENS, Charer

24 WELCH, Aleighsa

TEAM STATISTICS SCORING Points per game Scoring margin

Scoring margin FIELD GOALS-ATT

Field goal pct 3 POINT FG-ATT 3-point FG pct

3-point FG pct 3-pt FG made per game FREE THROWS-ATT Free throw pct F-Throws made per game REBOUNDS Rebounds per game Rebounding margin ASSISTS

Assists per game TURNOVERS

TURNOVERS Turnovers per game Turnover margin Assist/turnover ratio STEALS Steals per game BLOCKS Blocks per game ATTENDANCE

Home games-Avg/Game Neutral site-Avg/Game

Score by Periods South Carolina Opponents

30 DECHEVA, Pamela

20 WHITE, Sancheon 01 WILSON, Ebony 22 NEWTON, Courtney Team Total...

Opponents..... 3

00 12

\_

 #
 Player
 gp-gs

 11
 SUTTON, La'Keisha
 3.3

 05
 GRANT, Markeshia
 3.3

 23
 ROY, Tina
 3.0

 03
 WALKER, leasia
 3.3

 05
 DIM
 2.0

RECORD: ALL GAMES CONFERENCE NON-CONFERENCE

2-0 3-0 2-0 3-3

3-0 1-0

3-0 3-0 3-3

3 600

# 2011-12 South Carolina Basketball South Carolina Combined Team Statistics (as of Mar 07, 2012) SEC Tournament

0-0 0-0 0-0

F-Throw

ft%

ft-fta 12-13

.091 12-13 .923 .286 6-6 1.000 .294 1-2 .500 .286 6-8 .750

Date

\* 03/01/12 \* 03/02/12 \* 03/03/12

OVERALL

2-1 0-0 2-1

3-Point

Total

24 12.0 4-8 63 21.0 5-15 9 4.5 3-3 58 19.3 5-10

 36
 13.3
 3-10

 56
 18.7
 5-10

 4
 4.0
 1-2

 24
 8.0
 1-8

 20
 6.7
 1-2

 34
 11.3
 0-0

600

SC 174

58.0 +2.3 61-175 .349 13-54 .241 4.3 39-56 .696 13.0 105 35.0 -3.7 22 7.3 28 9.3 +5.0 0.8 14 4.4 .27 0 0.8

 1st
 2nd
 Totals

 84
 90
 174

 68
 99
 167

 inia avg
 fg-fga
 fg/%
 3/g-fga
 3/g/%

 92
 30.7
 10.36
 2.78
 1.11
 0.91

 84
 28.0
 9-26
 .346
 4.14
 .286

 56
 18.7
 10-27
 .370
 5.17
 .294

 76
 25.3
 7-28
 .250
 .27
 .286

0PP 167 55.7

63-159 .396 8-31 .258 2.7 33-48 .688 11.0 116 38.7

-14 4.7 43 14.3

0.3 10 3.3 6 2.0 20691

0-0 3-6897



avg 11.0

9.3 8.7 7.3

Att

3919 5743 11029

57-38 59-55 58-74 W W

NEUTRAL

2-1 0-0 2-1

AWAY 0-0 0-0 0-0

Rebo

off def tot

Opponent

\* = Conference game ^ = SEC Tournament (Nashville, Tenn.)

vs Alabama vs #16/15 Georgia vs #13/10 Tennessee

2 7 9 3.0 3 4 7 2.3 4 4 8 2.7 5 8 13 4.3

avg 3.0 **pf dq** 

## 2011-12 South Carolina Basketball South Carolina Combined Team Statistics (as of Mar 12, 2012) Last 5



	ALL GA				OVERALL 3-2				1-0			WAY 0-1			NEU 2	-1	-	-				
	CONFE		E			1-1			1-0			0-1			0	-0						
	NON-C	ONFE	RENC	E		2-1			0-0			0-0			2	-1						
					Total		3-Poi	nt	F-Thro	w		Rebou	inds									
# Playe	er	gp-gs	min	avg	fg-fga	fg%	3fg-fga	3fg%	ft-fta	ft%	off	def	tot	avg	pf	dq	а	to	blk	stl	pts	
11 SUT	TON, La'Keisha	5-5	167	33.4	23-63	.365	1-12	.083	16-19	.842	6	13	19	3.8	7	0	8	14	1	4	63	1
21 BRUI	NER, Ashley	5-0	117	23.4	17-34	.500	0-0	.000	10-23	.435	18	12	30	6.0	10	0	4	5	3	4	44	
05 GRA	NT, Markeshia	5-5	145	29.0	12-40	.300	4-20	.200	7-8	.875	4	7	11	2.2	10	0	4	12	0	2	35	
03 WAL	KER, leasia	5-4	140	28.0	13-45	.289	2-10	.200	7-13	.538	7	15	22	4.4	8	0	11	15	3	4	35	
	PHENS, Charenee			23.6	14-24	.583	0-0	.000	1-2	.500	13	14	27	5.4	7	0	0	6	6	2	29	
	, Tina	5-0		12.4	10-27	.370	5-17	.294	1-2	.500	4	4	8	1.6	2	0	2	1	0	2	26	
	ERS, Imani	2-0	-	4.5	3-3	1.000	1-1	1.000	1-2	.500	0	0	0	0.0	1	0	0	0	1	0	8	
	VI, Elem	3-0	27		4-8	.500	0-0	.000	3-5	.600	3	4	7	2.3	5	0	0	1	1	1	11	
	CH, Aleighsa	3-0		18.7	5-10	.500	0-0	.000	1-1	1.000	8	6	14	4.7	1	0	1	2	0	0	11	
	HEVA, Pamela	1-0	4		1-2	.500	0-1	.000	0-0	.000	0	0	0	0.0	1		0	0	0	0	2	
	/TON, Courtney	5-5		15.0	2-6	.333	1-5	.200	0-0	.000	2	7	9	1.8	7	0	1	0	0	0	5	
	TE, Sancheon	5-0	39	7.8	1-11	.091	0-5	.000	2-4	.500	2	3	5	1.0	7	0	2	4	0	3	4	
	SON, Ebony	5-1	41	8.2	2-3	.667	0-0	.000	0-0	.000	1	2	3	0.6	4	0	2	4	0	0	4	
Team		-							49-79		7	14	21					1			0.00	_
		5	1000		107-276	.388	14-71	.197		.620	75	101		35.2	70	0	35	65		22	277	5
Uppo	onents	5	1000		98-256	.383	11-50	.220	60-82	.732	66	108	174	34.8	72		26	13	10	23	267	Ę
TEAM ST	TATISTICS			SC	OF	P			Date	Or	pone	ent							Sco	re		At
	0			277	26	37		-	02/23/12	at	#13/1	0 Ken	tucky				L		50-5	2	7	06
SCORIN																						
Points p	oer game		5	5.4	53			•	02/26/12	AF	RKAN	SAS	luony				W		53-4	7	5	521
Points p Scoring	per game margin		5	5.4 2.0	53	.4		•	02/26/12 03/01/12	AF vs	KAN Alaba	SAS ama	,				W W		53-4 57-3	7	5	521 391
Points p Scoring FIELD G	per game margin OALS-ATT		5 + 107-:	5.4 2.0 276	53 98-25	.4		*	02/26/12 03/01/12 03/02/12	AF vs vs	RKAN Alaba #16/1	SAS ama 15 Gei	rgia				W W W		53-4 57-3 59-5	7 18 15	5	521 91 574
Points p Scoring FIELD G Field go	per game margin OALS-ATT pal pct		5 107-1	5.4 2.0 276 388	53 98-25 .38	.4 56 33		*	02/26/12 03/01/12	AF vs vs	RKAN Alaba #16/1	SAS ama 15 Gei	,	e			W W		53-4 57-3	7 18 15	5	521 391 574
Points p Scoring FIELD G	per game margin OALS-ATT pal pct FG-ATT		5 + 107-3 14	5.4 2.0 276	53 98-25	.4 - 56 33 50		• • •	02/26/12 03/01/12 03/02/12 03/03/12	AF vs vs vs	RKAN Alaba #16/1 #13/1	SAS ama 15 Gei	rgia	e			W W W		53-4 57-3 59-5	7 18 15	5	521 391 574
Points p Scoring FIELD G Field go 3 POINT 3-point	per game margin OALS-ATT pal pct FG-ATT		5 107-: 14	5.4 2.0 276 388 -71 197 2.8	53 98-25 .38 11-5 .22 2	.4 56 33 50 20 .2		*=	02/26/12 03/01/12 03/02/12 03/03/12 Conferen	AF vs vs vs	RKAN Alaba #16/1 #13/1 e	SAS ama 15 Gei 10 Ter	orgia				W W W		53-4 57-3 59-5	7 18 15	5	521 391 574
Points p Scoring FIELD G Field go 3 POINT 3-point I 3-pt FG FREE TH	per game margin OALS-ATT pal pct FG-ATT FG pct made per game HROWS-ATT		5 + 107-: 14 	5.4 2.0 276 388 -71 197 2.8 -79	53 98-25 .38 11-5 .22 60-8	.4 56 33 50 20 .2 32		*=	02/26/12 03/01/12 03/02/12 03/03/12	AF vs vs vs	RKAN Alaba #16/1 #13/1 e	SAS ama 15 Gei 10 Ter	orgia				W W W		53-4 57-3 59-5	7 18 15	5	521 391 574
Points p Scoring FIELD G Field go 3 POINT 3-point 1 3-pt FG FREE TH Free thr	per game I margin OALS-ATT PG-ATT FG-ATT FG pct made per game HROWS-ATT row pct		5 107-: 14 14 49	5.4 2.0 276 388 -71 197 2.8 -79 620	53 98-25 .38 11-5 .22 60-8 .73	.4 56 33 50 20 .2 32 32		*=	02/26/12 03/01/12 03/02/12 03/03/12 Conferen	AF vs vs vs	RKAN Alaba #16/1 #13/1 e	SAS ama 15 Gei 10 Ter	orgia				W W W		53-4 57-3 59-5	7 18 15	5	521 391 574
Points p Scoring FIELD G Field go 3 POINT 3-point I 3-pt FG FREE TH Free thr F-Throw	per game margin OALS-ATT pal pct FG-ATT FG pct made per game HROWS-ATT vs made per game vs made per game		5 107-: 14 49	5.4 2.0 276 388 -71 197 2.8 -79 620 9.8	53 98-25 .38 11-5 .22 2 60-8 .73 .73 .12	.4 56 33 50 20 .2 32 32 .0		*=	02/26/12 03/01/12 03/02/12 03/03/12 Conferen	AF vs vs vs	RKAN Alaba #16/1 #13/1 e	SAS ama 15 Gei 10 Ter	orgia				W W W		53-4 57-3 59-5	7 18 15	5	521 391 574
Points p Scoring FIELD G Field go 3 POINT 3-pt FG FREE TH Free thr F-Throw REBOUN	per game margin OALS-ATT pal pct FG-ATT FG pct made per game HROWS-ATT row pct vs made per game NDS		5 + 107-: 14 - 49 .1	5.4 2.0 276 388 -71 197 2.8 -79 520 9.8 176	53 98-25 .38 11-5 .22 2 60-8 .73 12 12	.4 56 33 50 20 .2 32 32 32 .0 74		*=	02/26/12 03/01/12 03/02/12 03/03/12 Conferen	AF vs vs vs	RKAN Alaba #16/1 #13/1 e	SAS ama 15 Gei 10 Ter	orgia				W W W		53-4 57-3 59-5	7 18 15	5	521 391 574
Points p Scoring FIELD GI Field go 3 POINT 3-point I 3-pt FG FREE TH Free thr F-Throw REBOUN Reboun	ber game margin OALS-ATT all pct FG-ATT FG pct made per game HROWS-ATT row pct vs made per game NDS dds per game		5 + 107-: 14 - 49 .1	5.4 2.0 276 388 -71 197 2.8 -79 620 9.8	53 98-25 .38 11-5 .22 2 60-8 .73 .73 .12	.4 56 33 50 20 .2 32 32 32 .0 74		*=	02/26/12 03/01/12 03/02/12 03/03/12 Conferen	AF vs vs vs	RKAN Alaba #16/1 #13/1 e	SAS ama 15 Gei 10 Ter	orgia				W W W		53-4 57-3 59-5	7 18 15	5	521 391 574
Points p Scoring FIELD GI Field go 3 POINT 3-point I 3-pt FG FREE TH Free thr F-Throw REBOUN Reboun	ber game margin OALS-ATT bal pct FG-ATT FG-ATT FG pct imade per game HROWS-ATT row pct vs made per game NDS bds per game diding margin		5 + 107-: 14 - 49 .1	5.4 2.0 276 388 -71 197 2.8 -79 620 9.8 176 5.2	53 98-25 .38 11-5 .22 2 60-8 .73 12 12 13 34	.4 56 33 50 20 .2 32 32 32 .0 74		*=	02/26/12 03/01/12 03/02/12 03/03/12 Conferen	AF vs vs vs	RKAN Alaba #16/1 #13/1 e	SAS ama 15 Gei 10 Ter	orgia				W W W		53-4 57-3 59-5	7 18 15	5	521 391 574
Points p Scoring FIELD G/ Field go 3 POINT 3-point I 3-pt FG FREE TH- Free thr F-Throw REBOUM Reboun ASSISTS Assists	bergame margin OALS-ATT Jalpot FG-ATT FG-ATT FG-CP made pergame HROWS-ATT row pct vs made pergame NDS dds pergame dding margin S pergame		5 + 107- 14 49 .1	5.4 2.0 276 388 -71 197 2.8 -79 620 9.8 176 5.2 0.4 35 7.0	53 98-25 .38 11-5 .22 60-8 .73 12 13 34 .34 .5	.4 56 33 50 20 .2 32 32 32 32 32 32 32 32 32 32 32 32 32		*=	02/26/12 03/01/12 03/02/12 03/03/12 Conferen	AF vs vs vs	RKAN Alaba #16/1 #13/1 e	SAS ama 15 Gei 10 Ter	orgia				W W W		53-4 57-3 59-5	7 18 15	5	521 391 574
Points p Scoring FIELD G Field go 3 POINT 3-pt FG FREE TH Free thr F-Throw REBOUN Reboun Reboun ASSISTS Assists TURNOV	bergame margin OALS-ATT Jal pot FG-ATT FG pot made per game HROWS-ATT row pot HROWS-ATT row pot NDS dds per game ding margin S per game /ERS		5 + 107-: 14 - 49 .1	5.4 2.0 276 388 -71 197 2.8 -79 620 9.8 176 5.2 0.4 35 7.0 65	53 98-25 .3( 11-5 .22 2 60-6 .73 12 11 34 2 5	.4 56 53 50 20 .2 32 32 .0 74 .8 .2 6 .2 73		*=	02/26/12 03/01/12 03/02/12 03/03/12 Conferen	AF vs vs vs	RKAN Alaba #16/1 #13/1 e	SAS ama 15 Gei 10 Ter	orgia				W W W		53-4 57-3 59-5	7 18 15	5	521 391 574
Points p Scoring FIELD G Field go 3 POINT 3-point I 3-pt FG FREE TH Free thr F-Throw REBOUN Reboun ASSISTS Assists TURNOV TURNOV	bergame margin OALS-ATT Jal pot FG-ATT FG pot made pergame HROWS-ATT row pot vs made pergame US Mos pergame diding margin S pergame /ERS srs pergame		5 + 107-3 14 - 49 - - - - - - - - - - - - - - - - -	5.4 2.0 276 388 -71 197 2.8 -79 620 9.8 176 5.2 0.4 35 7.0 65 3.0	53 98-25 .38 11-5 .22 60-8 .73 12 13 34 .34 .5	.4 56 53 50 20 .2 32 32 .0 74 .8 .2 6 .2 73		*=	02/26/12 03/01/12 03/02/12 03/03/12 Conferen	AF vs vs vs	RKAN Alaba #16/1 #13/1 e	SAS ama 15 Gei 10 Ter	orgia				W W W		53-4 57-3 59-5	7 18 15	5	521 391 574
Points p Scoring FIELD G FIELD G 3 POINT 3-point 1 3-point 1 3-pt FG FREE TH Free thr F-Throw REBOUN Reboun ASSISTS URNOV TURNOV Turnove	ver game i margin OALS-ATT OALS-ATT FG-ATT FG-ATT FG-pct made per game ifROWS-ATT row pct ves made per game vDS dis per game per game /ERS srs per game are margin		5 + 107 14 - 49 - - - - - - - - - - - - - - - - -	5.4 2.0 276 388 -71 197 2.8 -79 9.8 5.2 0.4 35 7.0 65 3.0 1.6	53 98-25 11-5 2 2 60-4 7,7 12 17 34 2 5 5 7 14	.4 56 33 50 20 .2 32 32 .0 74 .8 .2 6 .2 73 .6		*=	02/26/12 03/01/12 03/02/12 03/03/12 Conferen	AF vs vs vs	RKAN Alaba #16/1 #13/1 e	SAS ama 15 Gei 10 Ter	orgia				W W W		53-4 57-3 59-5	7 18 15	5	521 391 574
Points p Scoring FIELD G Field go 3 POINT 3-point 1 3-pt FG FREE TH Free thr F-Throw REBOUN Reboun ASSISTS Assists TURNOV Turnove Assist/tu	ver game i margin OALS-ATT OALS-ATT FG-ATT FG-ATT FG-pct made per game tROWS-ATT row pct urow pct vox s made per game vox s made per game diding margin S per game /ERS srs per game er margin urnover ratio		5 + 107 14 - 49 - - - - - - - - - - - - - - - - -	5.4 2.0 276 388 -71 197 2.8 -79 9.8 5.2 0.4 35 7.0 65 3.0 1.6 0.5	53 98-25 .38 114-5 .22 2 60-8 .77 12 17 34 34 5 5 5 1 14	.4 566 333 500 20 .2 32 32 32 .0 74 .8 - .2 73 .6 - .4		*=	02/26/12 03/01/12 03/02/12 03/03/12 Conferen	AF vs vs vs	RKAN Alaba #16/1 #13/1 e	SAS ama 15 Gei 10 Ter	orgia				W W W		53-4 57-3 59-5	7 18 15	5	521 191 574 102
Points p Scoring FIELD G Field go 3 POINT 3-point 1 3-pt FG FREE TH- Free throw REBOUN Reboun Reboun ASSISTS ASSIST TURNOV Turnove Assists STEALS	ver game i margin OALS-ATT OALS-ATT FG-ATT FG-ATT FG-pct made per game tROWS-ATT row pct urow pct vox s made per game vox s made per game diding margin S per game /ERS srs per game er margin urnover ratio		5 + 107 14 49 .1 - - - - - - - - - - - - - - - - - -	5.4 2.0 276 388 -71 197 2.8 -79 9.8 5.2 0.4 35 7.0 65 3.0 1.6	53 98-25 38 11-5 2 60-6 .7 7 12 17 34 34 5 5 7 14	.4 56 33 50 20 .2 32 32 .0 74 .8 .2 6 .2 73 .6		*=	02/26/12 03/01/12 03/02/12 03/03/12 Conferen	AF vs vs vs	RKAN Alaba #16/1 #13/1 e	SAS ama 15 Gei 10 Ter	orgia				W W W		53-4 57-3 59-5	7 18 15	5	521 91 574
Points p Scoring FIELD G Field go 3 POINT 3-point 1 3-pt FG FREE TH Free thr F-Throw REBOUM Reboun ASSISTS Assists TURNOV Turnove Assist/tu STEALS Steals p BLOCKS	ver game imargin OALS-ATT val pct FG-ATT FG-ATT FG pct FG-ATT FG pct FG-ATT row pct vs made per game drag parte drag parte drag per game /ERS srs per game ar margin urnover ratio ber game 5		5 + 107-1 : : 14 - : :	5.4 2.0 276 388 -71 197 2.8 -79 520 9.8 5.2 0.4 35 7.0 65 3.0 1.6 0.5 22 4.4 15	53 98-25 .3.6 11-5 .22 2 60-4 .7.7 12 11 34 5 5 5 7 14 .14	.4 56 33 50 20 22 32 32 32 32 32 32 32 32 32 32 32 32		*=	02/26/12 03/01/12 03/02/12 03/03/12 Conferen	AF vs vs vs	RKAN Alaba #16/1 #13/1 e	SAS ama 15 Gei 10 Ter	orgia				W W W		53-4 57-3 59-5	7 18 15	5	521 91 574
Points p Scoring FIELD G Field go 3 POINT 3-point 1 3-pt FG FREE TH- Free thr F-Throw REBOUM Reboun Reboun ASSISTS Assists TURNOV Turnove Assist STEALS Steals p BLOCKS Blocks p	ver game imargin OALS-ATT Jal pct FG-ATT FG-ATT FG-ATT FG-BC MOWS-ATT own pct wor wpct wor wpct wor wpct WDS US US ber game didg per game game per game per game per game per game		5 + 107-: 14 - 49 - - - - - - - - - - - - - - - - - -	5.4 2.0 276 388 -71 197 2.8 -79 520 9.8 176 5.2 0.4 35 7.0 65 3.0 65 3.0 1.6 0.5 22 4.4 15 3.0	53 98-25 33 11-5 2 2 60-8-6 7.7 12 12 12 12 12 12 12 12 12 14 34 4 2 2 2	.4 56 33 50 20 22 23 23 20 24 23 26 27 36 - 4 23 36 - 4 23 36 0 0 0 0 0 0 0 0 0 0 0 0 0 0 0 0 0 0		*=	02/26/12 03/01/12 03/02/12 03/03/12 Conferen	AF vs vs vs	RKAN Alaba #16/1 #13/1 e	SAS ama 15 Gei 10 Ter	orgia				W W W		53-4 57-3 59-5	7 18 15	5	521 391 574
Points p Scoring FIELD Gr Field go 3 POINT 3-point 1 3-pt FG FREE TH Free thr F-Throw REBOUN Reboun ASSISTS Assists TURNOV Turnove Assistfu STEALS Steals p BLOCKS Blocks g ATTEND	ver game imargin OALS-ATT I alg bct FG-ATT FG-ATT FG-ATT FG-ATT Made per game ding margin VBC VBC VBC VBC VBC VBC VBC VBC VBC VBC		5 + 1107-1 114 - 49 - - - - - - - - - - - - - - - - -	5.4 2.0 276 388 -71 197 2.8 -79 5.2 0.4 35 7.0 65 2.0,4 35 7.0 65 3.0 65 2.2 4.4 15 3.0 217	53 98-22 .38 11-5 22 60-8 .77 12 17 34 2 5 5 7 14 0 2 2775	.4 56 53 50 50 20 22 32 32 32 32 32 32 32 32 32 32 32 32		*=	02/26/12 03/01/12 03/02/12 03/03/12 Conferen	AF vs vs vs	RKAN Alaba #16/1 #13/1 e	SAS ama 15 Gei 10 Ter	orgia				W W W		53-4 57-3 59-5	7 18 15	5	521 391 574
Points p Scoring FIELD G Field go 3 POINT 3-point 1 3-pt FG FREE TH Free thr F-Throw REBOUN Reboun Assists TURNOV Turnove Assists Steals p BLOCKS Blocks p ATTEND Home g	ver game imargin OALS-ATT All pot FG-ATT FG-ATT FG-ATT FG-ATT FG-ATT FG-ATT FG-ATT FG-ATT FG-ATT AUS Ads per game diag margin UNS Ads per game er game er game per ga		5 + 107-: 14 - 49 - - - - - - - - - - - - - - - - - -	5.4 2.0 276 388 -71 197 2.8 -79 5.2 0.4 35 7.0 65 2.0,4 35 7.0 65 3.0 65 2.2 4.4 15 3.0 217	53 98-25 33 11-5 2 2 60-8-6 7.7 12 12 12 12 12 12 12 12 12 14 34 4 2 2 2	.4 56 33 50 20 22 22 32 30 74 8 - 26 2 33 6 - 4 33 6 10 0.0 33 52		*=	02/26/12 03/01/12 03/02/12 03/03/12 Conferen	AF vs vs vs	RKAN Alaba #16/1 #13/1 e	SAS ama 15 Gei 10 Ter	orgia				W W W		53-4 57-3 59-5	7 18 15	5	521 391 574
Points p Scoring FIELD G Field go 3 POINT 3-point 1 3-pt FG FREE TI- Free thr F-Throw REBOUN Reboun Reboun ASSISTS Assists TURNOV Turnove Assists STEALS Steals p BLOCKS Blocks p ATTEND Home g Neutral	ver game imargin OALS-ATT I ala pct FG-ATT FG-ATT FG-ATT FG-ATT FG-ATT MOWS-ATT WINW-ATT WINW-ATT WOWS		5 ++ 107 14 49  3 + + 55 55 1-52	5.4 2.0 276 388 -71 197 2.8 -79 520 9.8 65 0.4 35 7.0 65 3.0 65 3.0 65 3.0 65 3.0 65 22 4.4 15 3.0 217 -79	53 98-25 .33 11-5 .22 2 60-8 .77 12 11 34 .5 5 1 34 .2 2 277 4 .2 277 1-706	.4 56 33 50 20 22 22 32 30 74 8 - 26 2 33 6 - 4 33 6 10 0.0 33 52		*=	02/26/12 03/01/12 03/02/12 03/03/12 Conferen	AF vs vs vs	RKAN Alaba #16/1 #13/1 e	SAS ama 15 Gei 10 Ter	orgia				W W W		53-4 57-3 59-5	7 18 15	5	521 591 574
Points p Scoring FIELD G 3 POINT 3-point 1 3-pt FG FREE Th Free thr F-Throw REBOUN REBOUN REBOUN REBOUN REBOUN REBOUN REBOUN REBOUN REBOUN SSISS Steals p BLOCKS ( ATTEND Home g Neutral Score by	ver game mærgin OALS-ATT Jajk oft FG-ATT FG-ATT FG-ATT FG-ATT MOWS-ATT MOWS-ATT MOWS-ATT MOWS-ATT WOWS-ATT WOWS-ATT WOWS-ATT WOWS-ATT WOWS-ATT ANO Per game per game per game per game ANCE ames-Avg(Came sis-Avg(Cam	st 2nc	5 + 107 14 - - - - - - - - - - - - -	5.4 2.0 276 388 -71 197 2.8 -79 620 9.8 620 9.8 65.2 0.4 35 7.0 65 3.0 65 3.0 65 22 4.4 15 3.0 217 -7 -7 -7 -7 -7 -7 -7 -7 -7 -7 -7 -7 -7	53 98-25 .33 11-5 .22 2 60-8 .77 12 11 34 .5 5 1 34 .2 2 277 4 .2 277 1-706	.4 56 33 50 20 22 22 32 30 74 8 - 26 2 33 6 - 4 33 6 10 0.0 33 52		*=	02/26/12 03/01/12 03/02/12 03/03/12 Conferen	AF vs vs vs	RKAN Alaba #16/1 #13/1 e	SAS ama 15 Gei 10 Ter	orgia				W W W		53-4 57-3 59-5	7 18 15	5	521 391 574
Points p Scoring FIELD G Field go 3 POINT 3-point 1 3-pt FG FREE TI- Free thr F-Throw REBOUN Reboun Reboun ASSISTS Assists TURNOV Turnove Assists STEALS Steals p BLOCKS Blocks p ATTEND Home g Neutral	ver game immergin OALS-ART FG-ART FG-ART FG-ART FG-ART FG-ART RWOWS-RWOWS-RWOWS-RWOWS-RWOWS-RWOWS-RWOWS-RWO- RWOWS-RWOWS-RWOWS-RWOWS-RWOWS-RWO- RWOWS-RWOWS-RWOWS-RWOWS-RWOWS-RWO- RWOWS-RWOWS-RWOWS-RWOWS-RWOWS-RWOWS-RWO- RWOWS-RWOWS-RWOWS-RWOWS-RWOWS-RWO- RWOWS-RWOWS-RWOWS-RWOWS-RWOWS-RWO- RWOWS-RWOWS-RWOWS-RWOWS-RWOWS-RWOWS-RWO- RWOWS-RWOWS-RWOWS-RWOWS-RWOWS-RWOWS-RWO- RWOWS-RWOWS-RWOWS-RWOWS-RWOWS-RWOWS-RWOWS-RWOWS-RWO- RWOWS-RWOWS-RWOWS-RWOWS-RWOWS-RWOWS-RWOWS-RWOWS-RWOWS-RWO- RWOWS-RWOW		5 + 107 114 - - - - - - - - - - - - -	5.4 2.0 276 388 -71 197 2.8 -79 520 9.8 65 0.4 35 7.0 65 3.0 65 3.0 65 3.0 65 3.0 65 22 4.4 15 3.0 217 -79	53 98-25 .33 11-5 .22 2 60-8 .77 12 11 34 .5 5 1 34 .2 2 277 4 .2 277 1-706	.4 56 33 50 20 22 22 32 30 74 8 - 26 2 33 6 - 4 33 6 10 0.0 33 52		*=	02/26/12 03/01/12 03/02/12 03/03/12 Conferen	AF vs vs vs	RKAN Alaba #16/1 #13/1 e	SAS ama 15 Gei 10 Ter	orgia				W W W		53-4 57-3 59-5	7 18 15	5	521 391 574

2011-12 South Carolina Basketball South Carolina Combined Team Statistics (as of Mar 03, 2012) Games won



	RECO	RD:			ov	OVERALL			OME		AWAY			NEUTRAL								
	ALL GA	MES				23-0			12-0			8-0			3	-0						
	CONFE					10-0			6-0			4-0				-0						
	NON-C	ONFE	RENC	E		13-0			6-0			4-0			3	-0						
					Total		3-Poi	nt	F-Thro	w		Rebou	inds									
##	Player	gp-gs	min	avg	fg-fga	fg%	3fg-fga	3fg%	ft-fta	ft%	off	def	tot	avg	pf	dq	а	to	blk	stl	pts	avg
05	GRANT, Markeshia	23-23	613	26.7	103-235	.438	42-106	.396	25-37	.676	24	41	65	2.8	28	0	46	35	3	20	273	11.9
11	SUTTON, La'Keisha	23-23	682	29.7	93-230	.404	18-67	.269	45-64	.703	23	45	68	3.0	36	1	64	62	6	32	249	10.8
24	WELCH, Aleighsa	22-1	447	20.3	66-106	.623	0-1	.000	42-70	.600	69	68	137	6.2	28	0	14	25	17	13	174	7.9
21	BRUNER, Ashley	23-2	493	21.4	65-145	.448	0-0	.000	37-90	.411	56	50	106	4.6	44	0	28	31	17	37	167	7.3
03	WALKER, leasia	23-21	650	28.3	58-176	.330	7-39	.179	41-64	.641	23	72	95	4.1	40	0	74	56	11	43	164	7.1
12	STEPHENS, Charenee	23-23	459	20.0	50-93	.538	0-0	.000	19-26	.731	46	59	105	4.6	32	1	7	17	14	16	119	5.2
23	ROY, Tina	22-0	275	12.5	39-120	.325	22-78	.282	8-15	.533	13	24	37	1.7	12	0	7	10	1	7	108	4.9
20	WHITE, Sancheon	23-1	314	13.7	30-88	.341	4-22	.182	23-37	.622	14	39	53	2.3	34	0	19	19	5	20	87	3.8
33	IBIAM, Elem	17-0	153	9.0	20-49	.408	0-1	.000	15-26	.577	27	32	59	3.5	25	0	1	15	11	2	55	3.2
01	WILSON, Ebony	20-1	191	9.6	8-18	.444	1-3	.333	9-15	.600	8	14	22	1.1	17	0	6	13	3	8	26	1.3
00	SELLERS, Imani	13-0	48	3.7	4-11	.364	2-7	.286	3-8	.375	1	4	5	0.4	9	0	5	3	3	1	13	1.0
22	NEWTON, Courtney	21-20	257	12.2	6-31	.194	5-26	.192	2-3	.667	18	21	39	1.9	29	0	0	12	2	9	19	0.9
30	DECHEVA, Pamela	13-0	43	3.3	2-8	.250	1-7	.143	0-0	.000	0	1	1	0.1	6	0	1	1	0	0	5	0.4
	Team										42	45	87					7				
	Total	23	4625		544-1310	.415	102-357	.286	269-455	.591	364	515	879	38.2	340	2	272	306	93	208	1459	63.4
	Opponents	23	4625		402-1158	.347	40-208	.192	228-347	.657	284	494	778	33.8	393	-	159	434	87	138	1072	46.6

TEAM STATISTICS	SC	OPP	Da	ate	Opponent		Score	Att.
SCORING	1459	1072	- 11	1/11/11	at Illinois	W	71-52	770
Points per game	63.4	46.6	11	1/14/11	ALABAMA A&M	w	60-53	2118
Scoring margin	+16.8	-	11	1/17/11	at Clemson	w	65-48	938
FIELD GOALS-ATT	544-1310	402-1158	11	1/23/11	COLL, OF CHARLESTON	w	59-40	2314
Field goal pct	.415	.347	11	1/27/11	PRESBYTERIAN	W	52-24	1752
3 POINT FG-ATT	102-357	40-208	11	1/30/11	at Xavier	w	67-56	1032
3-point FG pct	.286	.192	12	2/11/11	FURMAN	w	72-33	1827
3-pt FG made per game	4.4	1.7	12	2/14/11	SOUTH CAROLINA STATE	W	66-21	4869
FREE THROWS-ATT	269-455	228-347	12	2/18/11	vs #18/16 North Carolina	w	79-48	2100
Free throw pct	.591	.657	12	2/21/11	SAVANNAH STATE	w	65-39	3007
F-Throws made per game	11.7	9.9	12	2/28/11	at Drexel	W	62-58	2469
REBOUNDS	879	778	· 01	1/01/12	ALABAMA	w	68-42	3026
Rebounds per game	38.2	33.8	· 01	1/05/12	#24/21 VANDERBILT	w	65-55	2077
Rebounding margin	+4.4	-	· 01	1/08/12	at Florida	W	49-44	1229
ASSISTS	272	159	· 01	1/22/12	at #25/22 Vanderbilt	Wot	65-60	5138
Assists per game	11.8	6.9		1/26/12	OLE MISS	W	61-43	2198
TURNOVERS	306	434		1/29/12	MISSISSIPPI STATE	W	69-43	2279
Turnovers per game	13.3	18.9	· 02	2/02/12	at #8/8 Tennessee	W	64-60	15021
Turnover margin	+5.6	-		2/12/12	FLORIDA	W	62-58	6517
Assist/turnover ratio	0.9	0.4		2/19/12	at Alabama	W	69-55	1457
STEALS	208	138	· 02	2/26/12	ARKANSAS	W	53-47	5217
Steals per game	9.0	6.0	^ 03	3/01/12	vs ALABAMA	w	57-38	3919
BLOCKS	93	87	03	3/02/12	vs GEORGIA	W	59-55	5743
Blocks per game	4.0	3.8						
ATTENDANCE	37201	39816	* = C	onference	game			
Home games-Avg/Game	12-3100	8-3507	^ = S	EC Tourn	ament (Nashville, Tenn.)			
Neutral site-Avg/Game		3-3921						
Score by Periods 1s		otals						
South Carolina 75		1459						
Opponents 48	6 582 4	1072						

|                    |  |  |  | 0\  | OVERALL  |   
   
   |   
   
  |  | AWAY   |  | ,   | NEUTRAL   |  |  
  |   | _  
  |  |  |  |   |   |
|--------------------|--|--|--|---|--
--
---
--
--|--|--
--|---|---|--
---|---
---|--|--|--|---
---|
|                    |  |  |  |   |  |   
   
   |   
   
  |  |  |  |   |   |  |  
  |   |  
  |  |  |  |   |   |
|                    |  |  |  |   | 0-6  |   
   
   |   
   
  | 0-2  |  |  |   |   |  |  
  |   |  
  |  |  |  |   |   |
| NON-C              | ONFE   | RENC   | E  |   | 0-3  |   
   
   |   
   
  | 0-1  |  |  | 0-1   |   |  | 0  
  | -1  |  
  |  |  |  |   |   |
|                    |  |  |  | Tota  | I  | 3-Poi   
   
   | int   
   
  | F-Thro   | w  |  | Rebou   | inds  |  |  
  |   |  
  |  |  |  |   |   |
| Player             | gp-gs  | min  | avg  | fg-fga  | fg%  | 3fg-fga   
   
   | 3fg%  
   
  | ft-fta   | ft%  | off  | def   | tot   | avg  | pf   
  | dq  | а  
  | to   | blk  | stl  | pts   | avg   |
| SUTTON, La'Keisha  | 9-9  | 288  | 32.0   | 29-97   | .299   | 6-21  
   
   | .286  
   
  | 23-25  | .920   | 9  | 14  | 23  | 2.6  | 21   
  | 2   | 20   
  | 38   | 3  | 8  | 87  | 9.7   |
| VALKER, leasia     | 9-9  | 296  | 32.9   | 31-112  | .277   | 11-41   
   
   | .268  
   
  | 11-16  | .688   | 10   | 28  | 38  | 4.2  | 24   
  | 0   | 26   
  | 25   | 6  | 16   | 84  | 9.3   |
| GRANT, Markeshia   | 9-9  | 251  | 27.9   | 24-84   | .286   | 13-51   
   
   | .255  
   
  | 6-8  | .750   | 6  | 11  | 17  | 1.9  | 17   
  | 0   | 10   
  | 25   | 1  | 6  | 67  | 7.4   |
| VELCH, Aleighsa    | 8-1  | 191  | 23.9   | 24-46   | .522   | 0-0   
   
   | .000  
   
  | 10-20  | .500   | 23   | 19  | 42  | 5.3  | 10   
  | 0   | 4  
  | 14   | 5  | 3  | 58  | 7.3   |
| BRUNER, Ashlev     | 9-1  | 212  | 23.6   | 23-52   | .442   | 0-0   
   
   | .000  
   
  | 12-36  | .333   | 30   | 30  | 60  | 6.7  | 21   
  | 0   | 7  
  | 19   | 5  | 5  | 58  | 6.4   |
| STEPHENS, Charenee | 9-9  | 198  | 22.0   | 16-33   | .485   | 0-0   
   
   | .000  
   
  | 3-6  | .500   | 26   | 28  | 54  | 6.0  | 16   
  | 0   | 5  
  | 12   | 8  | 8  | 35  | 3.9   |
| WHITE, Sancheon    | 9-0  | 128  | 14.2   | 14-41   | .341   | 3-7   
   
   | .429  
   
  | 2-6  | .333   | 17   | 12  | 29  | 3.2  | 14   
  | 0   | 1  
  | 9  | 2  | 10   | 33  | 3.7   |
| ROY, Tina          | 9-0  | 76   | 8.4  | 11-47   | .234   | 7-37  
   
   | .189  
   
  | 2-7  | .286   | 7  | 4   | 11  | 1.2  | 5  
  | 0   | 1  
  | 3  | 0  | 2  | 31  | 3.4   |
| SELLERS, Imani     | 2-0  | 7  | 3.5  | 2-4   | .500   | 0-1   
   
   | .000  
   
  | 0-1  | .000   | 0  | 2   | 2   | 1.0  | 0  
  | 0   | 0  
  | 0  | 0  | 0  | 4   | 2.0   |
| BIAM, Elem         | 5-0  | 22   | 4.4  | 3-5   | .600   | 0-0   
   
   | .000  
   
  | 3-5  | .600   | 5  | 4   | 9   | 1.8  | 4  
  | 0   | 1  
  | 0  | 0  | 0  | 9   | 1.8   |
| VILSON, Ebony      | 8-0  | 50   | 6.3  | 1-3   | .333   | 0-0   
   
   | .000  
   
  | 4-4  | 1.000  | 3  | 4   | 7   | 0.9  | 9  
  | 0   | 0  
  | 3  | 0  | 3  | 6   | 0.8   |
| ECHEVA, Pamela     | 1-0  | 4  | 4.0  | 0-2   | .000   | 0-2   
   
   | .000  
   
  | 0-0  | .000   | 0  | 1   | 1   | 1.0  | 0  
  | 0   | 0  
  | 0  | 0  | 0  | 0   | 0.0   |
| NEWTON, Courtney   | 8-7  | 77   | 9.6  | 0-5   | .000   | 0-5   
   
   | .000  
   
  | 0-0  | .000   | 2  | 7   | 9   | 1.1  | 6  
  | 0   | 1  
  | 1  | 0  | 1  | 0   | 0.0   |
| Team               |  |  |  |   |  |   
   
   |   
   
  |  |  | 23   | 13  | 36  |  | 2  
  |   |  
  | 3  |  |  |   |   |
| Fotal              | 9  | 1800   |  | 178-531   | .335   | 40-165  
   
   | .242  
   
  | 76-134   | .567   | 161  | 177   | 338   | 37.6   | 149  
  | 2   | 76   
  | 152  | 30   | 62   | 472   | 52.4  |
| Opponents          | 9  | 1800   |  | 204-461   | .443   | 18-68   
   
   | .265  
   
  | 117-152  | .770   | 95   | 214   | 309   | 34.3   | 141  
  | -   | 88   
  | 145  | 53   | 79   | 543   | 60.3  |
|                    |  |  |  |   |  |   
   
   |   
   
  |  |  |  |   |   |  |  
  |   |  
  |  |  |  |   |   |
|                    |  |  |  |   |  |   
   
   | _   
   
  |  |  |  |   |   |  |  
  |   |  
  |  |  |  |   | Att.  |
|                    |  |  |  |   |  |   
   
   |   
   
  |  |  |  |   | STA'  | ΓE   |  
  |   | -  
  |  |  |  |   | 391   |
|                    |  |  |  | 60  | .3   |   
   
   |   
   
  |  |  |  | tate  |   |  |  
  |   |  
  |  |  |  |   | 697   |
|                    |  |  |  | 204.4   | -  |   
   
   |   
   
  |  |  |  |   |   |  |  
  |   | -  
  |  |  |  |   | 676   |
|                    |  |  |  |   |  |   
   
   |   
   
  |  |  |  |   | ЖΥ  |  |  
  |   |  
  |  |  |  |   | 655   |
|                    |  |  |  |   |  |   
   
   |   
   
  |  |  |  |   |   |  |  
  |   |  
  |  |  |  |   | 298   |
|                    |  |  |  |   |  |   
   
   |   
   
  |  |  |  |   |   |  |  
  |   |  
  |  |  |  |   | 508   |
|                    |  |  |  |   |  |   
   
   | •   
   
  |  |  |  |   |   |  |  
  |   | -  
  |  |  |  |   | 835   |
|                    |  |  |  |   |  |   
   
   |   
   
  |  |  |  |   |   |  |  
  |   |  
  |  |  |  |   | 062   |
|                    |  |  |  |   |  |   
   
   |   
   
  | 03/03/12   | VS   | #13/   | IU ler  | ness  | ee   |  
  |   | L  
  |  | 5ŏ-/   | 4  | 11  | 029   |
|                    | ALL 67<br>CONFE<br>NON-CO<br>International Control<br>Values and Control<br>Values and Control<br>REVEAS, Ineasia<br>REVEAS, International<br>Viet Control<br>Viet | NON-CONFE           tayer         gp-gs           UTTON, La'Keisha         9.9           VALKER, Ieasia         9.9           YALKER, Ieasia         9.9           YALKER, Ieasia         9.9           VELCH, Aleighsa         8.1           RUNER, Ashelpe         9.1           TEPHENS, Charence         9.0           VHITE, Sancheon         9.0           VELCH, Kostense         9.0           VELCH, Soncheon         9.0           VELCH, Soncheon         9.0           VELCH, Soncheon         9.0           VELUERS, Imanii         2.0           VELUERS, Imanii         2.0           VELUERS, Sonaneia         1.0           VEVTON, Courtney         8.7           eam         9           MSTATISTICS         9           MSTATISTICS         9           MSTATISTICS         9           VEATISTICS         9           VEATISTICS         10           DEGALS-ATT         9           OF CATT         9           VIT FG-ATT         9           VIT FG-ATT         10 | ALL GAMES<br>CONFERENCE           CONFERENCE           NON-CONFERENCE           NUTTON, La Keisha         9-9           MALKER, Ieasia         9-9           VALKER, Ieasia         9-9           XALKER, Ieasia         9-9           XALKER, Ieasia         9-9           KINI, Markshin         9-9           KINI, Markshin         9-9           KINI, Markshin         9-9           KINIKE, Ashing         9-1           KINIKER, Scharenee         9-0           VOV, Tina         9-0           FELLERS, Inami         2-0           VILSON, Ebony         8-0           EVELEV, Apamela         1-0           VELEVLV, Pamela         1-0           VELEVLV, Pamela         1-0           VILSON, Courtney         8-7           eam         -9           otal         -9           VILSON, ECONY         8-0           Dipponents | ALL GAMES<br>CONFERENCE           CONFERENCE           NON-CONFERENCE           NUTTON, La'Keisha         9-9         288         32.0           VALKER, leasia         9-9         288         32.0           YALKER, leasia         9-9         285         32.0           YALKER, leasia         9-9         258         32.0           YELCH, Akighsa         8-1         191         23.9           YELCH, Akighsa         9-1         122         22.6           TEPHENS, Charence         9-0         198         22.0           VHITE, Sancheon         9-0         128         14.2           VELCH, JAM, Biem         5-0         22.4         4           VILSON, Ebony         8-0         50         6.3           VELCH, VA, Pamela         1-0         4         4.0           EVEHEVA, Pamela         - | ALL GAMES           CONFERENCE         Total           NON-CONFERENCE         NON-CONFERENCE           Itayer         pp as         min         reg fig/as           UTTON, La'Kesha         9-9         288         32.0         29-97           MALKER, Isesia         9-9         258         32.0         29-97           MALKER, Isesia         9-9         251         22.9         21.41           RUNER, Aship has         1-11         231         24.46         25.6           ITEDFIENC, Charence         9-9         198         22.0         16.33           IHTE, Sancheon         9-0         176         8.4         11.47           FELLEKS, Imani         20         7         3.5         2.4           VIC/Ton         9-0         76         8.4         1.44           UEDK, Robory         8-0         20.6         3.6         3.1           VILSON, ISchory         8-7         77         9.6         0.5           earn         10         4.0         0.2         2.04-461           WISTON, Courtney         8-7         77         9.6         0.5           earn         19         1800         72 | ALL GAMES         0-9           CONFREENCE         0-6           NON-CONFERENCE         0-3           tayer         ppg a         mir arg fpd a         fpf           UTTON, La Kesha         9-9         288 32.0         29-97         299           VITTON, La Kesha         9-9         285 32.0         29-97         299           MALKER, Isesia         9-9         252 32.9         31-112         277           KANT, Marksha         9-1         212 23.2         24-64         552           KUNER, Aship ha         8-1         191 23.9         24-64         552           KUNER, Aship ha         8-1         191 23.9         24-64         552           KUNER, Aship ha         9-1         192 26         252.6         44.5         526           VOT, Tine         9-0         76 8.4         11-47         244         36.6         50           VITON, La Kohon         8-0         25.6         4.4         3.03         50         5.0         300           VILSON, Kboroy         8-0         5         5.3         1.33         333         50         31.33         335           Stopponents         9         1800         204-461 <td>ALL GAMES         0-9           CONFERENCE         0-6           NON-CONFERENCE         0-6           NON-CONFERENCE         0-6           NON-CONFERENCE         0-6           Non-CONFERENCE         0-3           tayer         gp-gs         min avg         fg/ga         fg/fs         3Po           tayer         gp-gs         min avg         fg/ga         fg/fs         3/fs           UTTON, La Keisha         9-9         286         32.0         2.99         7.27         2.14           RANT, Markshin         9-9         251         22.6         2.52         4.44         2.66         1.351           VELCH, Aleginsa         8-1         191         22.6         2.52         4.44         2.60         0.01           TEPLENS, Charence         9-9         182         2.0         1.63.3         .485         0.00         0.11           TELERS, Inami         2.0         7         3.5         2.4         5.00         0.11           RUNE Ashles         1.0         4         0.0         0.00         0.2         2.4         3.5         0.00         0.2           ELERS, Inamin         2.0         7         7<!--</td--><td>ALL GAMES         0-9           CONFERENCE         0-6           NON-CONFERENCE         0-3           tayer         gp-gs         ming         fg/gs         fg/s         fg/s           tayer         gp-gs         ming         fg/gs         fg/s         fg/s         fg/s           UTTON, La Keisha         9-9         288         32.0         29.9         7.2         29.6         6.21         2.06           NAIKER, leasia         9-9         286         32.9         31.11.2         277         11.41         268           KINIK, Markshin         9-9         128         12.2         2.42         2.60         0.000           TEDPIENS, Charence         9-9         128         12.2         14.41         341         3.7         3.2           VITTE, Sancheon         9.0         128         14.2         14.41         3.41         3.7         3.2           VIC, Tina         9.0         7         3.5         2.4         5.00         0.0         0.00           VIC, Tina         9.0         7         7.5         0.00         0.2         0.00           VIC, Tina         9.0         100         178-531         3.33</td><td>ALL GAMES         0-9         0-3           CONFREENCE         0-6         0-2           NON-CONFERENCE         0-3         0-1           tayer         pp gs         min arg fpdga         fgf3         36/4a         3/7           UTTON, La Kesha         9-9         288         32.0         29-97         299         6-21         206         2.26           MUTON, La Kesha         9-9         288         32.0         29-97         299         6-21         206         2.25           MAKER, Iseasia         9-9         258         32.9         31-112         277         11.41         268         12.56         6-8           WEICH, Alinghas         8-1         191         23.9         2446         522         0-0         000         12-36           RUNRER, Aship         9         251         2.26         2.42         46         522         0-0         000         12-36           KUNRER, Aship         9         121         22.6         2.52         44         0-0         000         35           VICTIN, La Keshinani         2.0         7         3.5         2.4         50.00         0-0         000         35</td><td>ALL GAMES         0-9         0-3           CONFREENCE         0-6         0-2           NON-CONFERENCE         0-3         0-1           tayer         ppg bit         min arg fgdgs         fgfts         fgdgds         fgfts         ffths         ffths</td><td>ALL GAMES         0-9         0-3           CONFRERNCE         0-6         0-2           NON-CONFERENCE         0-3         0-1           tiger         gpgs         min evg fpdgs         fpds         fpds/spdgs         fpds         fpds/spdgs         fpds           MUTTON, La Kesha         9-9         288         32.0         29-97         29         6-21         286         23.25         520.9         92         31.71         277         11.41         288         10         88.0         10         88.0         10         88.0         10         10.20         500.0         28         12.00         20.0         20.0         10.00         1.20         50.00         23         11.66         88.0         10         10.20         500.0         23         11.60         88.0         10.70         50.00         23         11.60         33.3         10         10.00         10.20         500.0         26         30.3         17         10.00         0.17.00         0.00         0.00         0.00         10.00         11.20         11.41         31         3.7         1.80         2.7         2.86         3.33         10         0.00         0.00         0.00</td><td>ALL GAMES         0-9         0-3         0-5           CONFERENCE         0-6         0-2         0-4           NON-CONFERENCE         0-6         0-2         0-1           tiger         gp.gs         min         stype         fg/s         3fe/ga         3fg/s         fe/fa         ff/s         3fe/ga         3fg/s         fe/fa         ff/s         3fg/s         6f/fa         ff/s         3fg/s         6f/s         50         61         11         122         123         224         6f/s         35         30         30         33         30         30</td><td>ALL GAMES         0-9         0-3         0-5           CONFERENCE         0-6         0-2         0-4           NON-CONFERENCE         0-3         0-1         0-1           tiger         gpage         min sy fpdga         fgfs         fgfs         fgfs         ffs         fffs         fffs         fffs</td><td>ALL GAMES         0-9         0-3         0-5           CONFERENCE         0-6         0-2         0-4           NON-CONFERENCE         0-3         0-1         0-1           typer         gpags         min sy fodgs         fgfs         fgfs<td>ALL GAMES         0-9         0-3         0-5         0-6           CONFERENCE         0-6         0-2         0-4         0           Interpretation         Total         3-Point         F-Throw         Rebounds           tayer         gp-gs         min         ay         fp/s         fp/s</td><td>ALL GAMES         0-9         0-3         0-5         0-1           CONFRENCE         0-6         0-2         0-4         0-0           NON-CONFERENCE         0-3         0-1         0-1         0-1           tiger         ppgs         min arg         fgfg         fgfg/sg a         fgf%         fffs         fffs         fffs         fffs         gg/sg a         fffs         fffs         fffs         fffs         fffs         gg/sg a         fffs         fffs<td>ALL GAMES         0-9         0-3         0-5         0-1           CONFREENCE         0-6         0-2         0-4         0-0           NON-CONFERENCE         0-3         0-1         0-1         0-1           tiger         ppgs         min arg fg/sg         fg/sg/sg/sg/sg/sg/sg/sg/sg/sg/sg/sg/sg/sg</td><td>ALL GAMES         0-9         0-3         0-5         0-1           CONFREENCE         0-6         0-2         0-4         0-0           NON-CONFERENCE         0-3         0-1         0-1         0-1           tiger         gpgs         min seg fsgs         fgfs         fgfs</td><td>ALL GAMES         0-9         0-3         0-5         0-1           CONFERENCE         0-6         0-2         0-4         0-0           NON-CONFERENCE         0-3         0-1         0-1         0-1           type         gpgs         min         sg fsg/s         fg/s         3fg/s         ff/s         ff/s         ff/s         3fg/s         ff/s         ff/s</td><td>ALL GAMES         0-9         0-3         0-5         0-1           CONFERENCE         0-6         0-2         0-4         0-0           NON-CONFERENCE         0-3         0-1         0-1         0-1           tiger         ppgs         min avg         fgfs         fgfs</td><td>ALL GAMES         0-9         0-3         0-5         0-1           CONFRENCE         0-6         0-2         0-4         0-0           NON-CONFERENCE         0-3         0-1         0-1         0-1           type         main         ff%         3Point         F.Throw         Rebounds           type         main         gf4ga         ff%         3Point         F.Throw         Rebounds           type         main         gf4ga         ff%         3Point         F.Throw         Rebounds           type         main         gf4ga         ff%         3Point         F.Throw         Rebounds           type         gas         a.t.         b.blk         cil         pic         a.t.         b.blk         cil         pic           VITON, La'Kesha         9.9         263         20.9         2.4.2         26         2.5.2         20.0         30.00         23.0         10.0         11.7         19.7         10.0         25.5         55.5           TEPHENCK, Anighas         3.4.1         2.7.2         2.6.3         33.0         30.6         0.6.7         10.7         19.5         5.5         55.5           TEPHENCK, Charence</td></td></td></td> | ALL GAMES         0-9           CONFERENCE         0-6           NON-CONFERENCE         0-6           NON-CONFERENCE         0-6           NON-CONFERENCE         0-6           Non-CONFERENCE         0-3           tayer         gp-gs         min avg         fg/ga         fg/fs         3Po           tayer         gp-gs         min avg         fg/ga         fg/fs         3/fs           UTTON, La Keisha         9-9         286         32.0         2.99         7.27         2.14           RANT, Markshin         9-9         251         22.6         2.52         4.44         2.66         1.351           VELCH, Aleginsa         8-1         191         22.6         2.52         4.44         2.60         0.01           TEPLENS, Charence         9-9         182         2.0         1.63.3         .485         0.00         0.11           TELERS, Inami         2.0         7         3.5         2.4         5.00         0.11           RUNE Ashles         1.0         4         0.0         0.00         0.2         2.4         3.5         0.00         0.2           ELERS, Inamin         2.0         7         7 </td <td>ALL GAMES         0-9           CONFERENCE         0-6           NON-CONFERENCE         0-3           tayer         gp-gs         ming         fg/gs         fg/s         fg/s           tayer         gp-gs         ming         fg/gs         fg/s         fg/s         fg/s           UTTON, La Keisha         9-9         288         32.0         29.9         7.2         29.6         6.21         2.06           NAIKER, leasia         9-9         286         32.9         31.11.2         277         11.41         268           KINIK, Markshin         9-9         128         12.2         2.42         2.60         0.000           TEDPIENS, Charence         9-9         128         12.2         14.41         341         3.7         3.2           VITTE, Sancheon         9.0         128         14.2         14.41         3.41         3.7         3.2           VIC, Tina         9.0         7         3.5         2.4         5.00         0.0         0.00           VIC, Tina         9.0         7         7.5         0.00         0.2         0.00           VIC, Tina         9.0         100         178-531         3.33</td> <td>ALL GAMES         0-9         0-3           CONFREENCE         0-6         0-2           NON-CONFERENCE         0-3         0-1           tayer         pp gs         min arg fpdga         fgf3         36/4a         3/7           UTTON, La Kesha         9-9         288         32.0         29-97         299         6-21         206         2.26           MUTON, La Kesha         9-9         288         32.0         29-97         299         6-21         206         2.25           MAKER, Iseasia         9-9         258         32.9         31-112         277         11.41         268         12.56         6-8           WEICH, Alinghas         8-1         191         23.9         2446         522         0-0         000         12-36           RUNRER, Aship         9         251         2.26         2.42         46         522         0-0         000         12-36           KUNRER, Aship         9         121         22.6         2.52         44         0-0         000         35           VICTIN, La Keshinani         2.0         7         3.5         2.4         50.00         0-0         000         35</td> <td>ALL GAMES         0-9         0-3           CONFREENCE         0-6         0-2           NON-CONFERENCE         0-3         0-1           tayer         ppg bit         min arg fgdgs         fgfts         fgdgds         fgfts         ffths         ffths</td> <td>ALL GAMES         0-9         0-3           CONFRERNCE         0-6         0-2           NON-CONFERENCE         0-3         0-1           tiger         gpgs         min evg fpdgs         fpds         fpds/spdgs         fpds         fpds/spdgs         fpds           MUTTON, La Kesha         9-9         288         32.0         29-97         29         6-21         286         23.25         520.9         92         31.71         277         11.41         288         10         88.0         10         88.0         10         88.0         10         10.20         500.0         28         12.00         20.0         20.0         10.00         1.20         50.00         23         11.66         88.0         10         10.20         500.0         23         11.60         88.0         10.70         50.00         23         11.60         33.3         10         10.00         10.20         500.0         26         30.3         17         10.00         0.17.00         0.00         0.00         0.00         10.00         11.20         11.41         31         3.7         1.80         2.7         2.86         3.33         10         0.00         0.00         0.00</td> <td>ALL GAMES         0-9         0-3         0-5           CONFERENCE         0-6         0-2         0-4           NON-CONFERENCE         0-6         0-2         0-1           tiger         gp.gs         min         stype         fg/s         3fe/ga         3fg/s         fe/fa         ff/s         3fe/ga         3fg/s         fe/fa         ff/s         3fg/s         6f/fa         ff/s         3fg/s         6f/s         50         61         11         122         123         224         6f/s         35         30         30         33         30         30</td> <td>ALL GAMES         0-9         0-3         0-5           CONFERENCE         0-6         0-2         0-4           NON-CONFERENCE         0-3         0-1         0-1           tiger         gpage         min sy fpdga         fgfs         fgfs         fgfs         ffs         fffs         fffs         fffs</td> <td>ALL GAMES         0-9         0-3         0-5           CONFERENCE         0-6         0-2         0-4           NON-CONFERENCE         0-3         0-1         0-1           typer         gpags         min sy fodgs         fgfs         fgfs<td>ALL GAMES         0-9         0-3         0-5         0-6           CONFERENCE         0-6         0-2         0-4         0           Interpretation         Total         3-Point         F-Throw         Rebounds           tayer         gp-gs         min         ay         fp/s         fp/s</td><td>ALL GAMES         0-9         0-3         0-5         0-1           CONFRENCE         0-6         0-2         0-4         0-0           NON-CONFERENCE         0-3         0-1         0-1         0-1           tiger         ppgs         min arg         fgfg         fgfg/sg a         fgf%         fffs         fffs         fffs         fffs         gg/sg a         fffs         fffs         fffs         fffs         fffs         gg/sg a         fffs         fffs<td>ALL GAMES         0-9         0-3         0-5         0-1           CONFREENCE         0-6         0-2         0-4         0-0           NON-CONFERENCE         0-3         0-1         0-1         0-1           tiger         ppgs         min arg fg/sg         fg/sg/sg/sg/sg/sg/sg/sg/sg/sg/sg/sg/sg/sg</td><td>ALL GAMES         0-9         0-3         0-5         0-1           CONFREENCE         0-6         0-2         0-4         0-0           NON-CONFERENCE         0-3         0-1         0-1         0-1           tiger         gpgs         min seg fsgs         fgfs         fgfs</td><td>ALL GAMES         0-9         0-3         0-5         0-1           CONFERENCE         0-6         0-2         0-4         0-0           NON-CONFERENCE         0-3         0-1         0-1         0-1           type         gpgs         min         sg fsg/s         fg/s         3fg/s         ff/s         ff/s         ff/s         3fg/s         ff/s         ff/s</td><td>ALL GAMES         0-9         0-3         0-5         0-1           CONFERENCE         0-6         0-2         0-4         0-0           NON-CONFERENCE         0-3         0-1         0-1         0-1           tiger         ppgs         min avg         fgfs         fgfs</td><td>ALL GAMES         0-9         0-3         0-5         0-1           CONFRENCE         0-6         0-2         0-4         0-0           NON-CONFERENCE         0-3         0-1         0-1         0-1           type         main         ff%         3Point         F.Throw         Rebounds           type         main         gf4ga         ff%         3Point         F.Throw         Rebounds           type         main         gf4ga         ff%         3Point         F.Throw         Rebounds           type         main         gf4ga         ff%         3Point         F.Throw         Rebounds           type         gas         a.t.         b.blk         cil         pic         a.t.         b.blk         cil         pic           VITON, La'Kesha         9.9         263         20.9         2.4.2         26         2.5.2         20.0         30.00         23.0         10.0         11.7         19.7         10.0         25.5         55.5           TEPHENCK, Anighas         3.4.1         2.7.2         2.6.3         33.0         30.6         0.6.7         10.7         19.5         5.5         55.5           TEPHENCK, Charence</td></td></td> | ALL GAMES         0-9           CONFERENCE         0-6           NON-CONFERENCE         0-3           tayer         gp-gs         ming         fg/gs         fg/s         fg/s           tayer         gp-gs         ming         fg/gs         fg/s         fg/s         fg/s           UTTON, La Keisha         9-9         288         32.0         29.9         7.2         29.6         6.21         2.06           NAIKER, leasia         9-9         286         32.9         31.11.2         277         11.41         268           KINIK, Markshin         9-9         128         12.2         2.42         2.60         0.000           TEDPIENS, Charence         9-9         128         12.2         14.41         341         3.7         3.2           VITTE, Sancheon         9.0         128         14.2         14.41         3.41         3.7         3.2           VIC, Tina         9.0         7         3.5         2.4         5.00         0.0         0.00           VIC, Tina         9.0         7         7.5         0.00         0.2         0.00           VIC, Tina         9.0         100         178-531         3.33 | ALL GAMES         0-9         0-3           CONFREENCE         0-6         0-2           NON-CONFERENCE         0-3         0-1           tayer         pp gs         min arg fpdga         fgf3         36/4a         3/7           UTTON, La Kesha         9-9         288         32.0         29-97         299         6-21         206         2.26           MUTON, La Kesha         9-9         288         32.0         29-97         299         6-21         206         2.25           MAKER, Iseasia         9-9         258         32.9         31-112         277         11.41         268         12.56         6-8           WEICH, Alinghas         8-1         191         23.9         2446         522         0-0         000         12-36           RUNRER, Aship         9         251         2.26         2.42         46         522         0-0         000         12-36           KUNRER, Aship         9         121         22.6         2.52         44         0-0         000         35           VICTIN, La Keshinani         2.0         7         3.5         2.4         50.00         0-0         000         35 | ALL GAMES         0-9         0-3           CONFREENCE         0-6         0-2           NON-CONFERENCE         0-3         0-1           tayer         ppg bit         min arg fgdgs         fgfts         fgdgds         fgfts         ffths         ffths | ALL GAMES         0-9         0-3           CONFRERNCE         0-6         0-2           NON-CONFERENCE         0-3         0-1           tiger         gpgs         min evg fpdgs         fpds         fpds/spdgs         fpds         fpds/spdgs         fpds           MUTTON, La Kesha         9-9         288         32.0         29-97         29         6-21         286         23.25         520.9         92         31.71         277         11.41         288         10         88.0         10         88.0         10         88.0         10         10.20         500.0         28         12.00         20.0         20.0         10.00         1.20         50.00         23         11.66         88.0         10         10.20         500.0         23         11.60         88.0         10.70         50.00         23         11.60         33.3         10         10.00         10.20         500.0         26         30.3         17         10.00         0.17.00         0.00         0.00         0.00         10.00         11.20         11.41         31         3.7         1.80         2.7         2.86         3.33         10         0.00         0.00         0.00 | ALL GAMES         0-9         0-3         0-5           CONFERENCE         0-6         0-2         0-4           NON-CONFERENCE         0-6         0-2         0-1           tiger         gp.gs         min         stype         fg/s         3fe/ga         3fg/s         fe/fa         ff/s         3fe/ga         3fg/s         fe/fa         ff/s         3fg/s         6f/fa         ff/s         3fg/s         6f/s         50         61         11         122         123         224         6f/s         35         30         30         33         30         30 | ALL GAMES         0-9         0-3         0-5           CONFERENCE         0-6         0-2         0-4           NON-CONFERENCE         0-3         0-1         0-1           tiger         gpage         min sy fpdga         fgfs         fgfs         fgfs         ffs         fffs         fffs         fffs | ALL GAMES         0-9         0-3         0-5           CONFERENCE         0-6         0-2         0-4           NON-CONFERENCE         0-3         0-1         0-1           typer         gpags         min sy fodgs         fgfs         fgfs <td>ALL GAMES         0-9         0-3         0-5         0-6           CONFERENCE         0-6         0-2         0-4         0           Interpretation         Total         3-Point         F-Throw         Rebounds           tayer         gp-gs         min         ay         fp/s         fp/s</td> <td>ALL GAMES         0-9         0-3         0-5         0-1           CONFRENCE         0-6         0-2         0-4         0-0           NON-CONFERENCE         0-3         0-1         0-1         0-1           tiger         ppgs         min arg         fgfg         fgfg/sg a         fgf%         fffs         fffs         fffs         fffs         gg/sg a         fffs         fffs         fffs         fffs         fffs         gg/sg a         fffs         fffs<td>ALL GAMES         0-9         0-3         0-5         0-1           CONFREENCE         0-6         0-2         0-4         0-0           NON-CONFERENCE         0-3         0-1         0-1         0-1           tiger         ppgs         min arg fg/sg         fg/sg/sg/sg/sg/sg/sg/sg/sg/sg/sg/sg/sg/sg</td><td>ALL GAMES         0-9         0-3         0-5         0-1           CONFREENCE         0-6         0-2         0-4         0-0           NON-CONFERENCE         0-3         0-1         0-1         0-1           tiger         gpgs         min seg fsgs         fgfs         fgfs</td><td>ALL GAMES         0-9         0-3         0-5         0-1           CONFERENCE         0-6         0-2         0-4         0-0           NON-CONFERENCE         0-3         0-1         0-1         0-1           type         gpgs         min         sg fsg/s         fg/s         3fg/s         ff/s         ff/s         ff/s         3fg/s         ff/s         ff/s</td><td>ALL GAMES         0-9         0-3         0-5         0-1           CONFERENCE         0-6         0-2         0-4         0-0           NON-CONFERENCE         0-3         0-1         0-1         0-1           tiger         ppgs         min avg         fgfs         fgfs</td><td>ALL GAMES         0-9         0-3         0-5         0-1           CONFRENCE         0-6         0-2         0-4         0-0           NON-CONFERENCE         0-3         0-1         0-1         0-1           type         main         ff%         3Point         F.Throw         Rebounds           type         main         gf4ga         ff%         3Point         F.Throw         Rebounds           type         main         gf4ga         ff%         3Point         F.Throw         Rebounds           type         main         gf4ga         ff%         3Point         F.Throw         Rebounds           type         gas         a.t.         b.blk         cil         pic         a.t.         b.blk         cil         pic           VITON, La'Kesha         9.9         263         20.9         2.4.2         26         2.5.2         20.0         30.00         23.0         10.0         11.7         19.7         10.0         25.5         55.5           TEPHENCK, Anighas         3.4.1         2.7.2         2.6.3         33.0         30.6         0.6.7         10.7         19.5         5.5         55.5           TEPHENCK, Charence</td></td> | ALL GAMES         0-9         0-3         0-5         0-6           CONFERENCE         0-6         0-2         0-4         0           Interpretation         Total         3-Point         F-Throw         Rebounds           tayer         gp-gs         min         ay         fp/s         fp/s | ALL GAMES         0-9         0-3         0-5         0-1           CONFRENCE         0-6         0-2         0-4         0-0           NON-CONFERENCE         0-3         0-1         0-1         0-1           tiger         ppgs         min arg         fgfg         fgfg/sg a         fgf%         fffs         fffs         fffs         fffs         gg/sg a         fffs         fffs         fffs         fffs         fffs         gg/sg a         fffs         fffs <td>ALL GAMES         0-9         0-3         0-5         0-1           CONFREENCE         0-6         0-2         0-4         0-0           NON-CONFERENCE         0-3         0-1         0-1         0-1           tiger         ppgs         min arg fg/sg         fg/sg/sg/sg/sg/sg/sg/sg/sg/sg/sg/sg/sg/sg</td> <td>ALL GAMES         0-9         0-3         0-5         0-1           CONFREENCE         0-6         0-2         0-4         0-0           NON-CONFERENCE         0-3         0-1         0-1         0-1           tiger         gpgs         min seg fsgs         fgfs         fgfs</td> <td>ALL GAMES         0-9         0-3         0-5         0-1           CONFERENCE         0-6         0-2         0-4         0-0           NON-CONFERENCE         0-3         0-1         0-1         0-1           type         gpgs         min         sg fsg/s         fg/s         3fg/s         ff/s         ff/s         ff/s         3fg/s         ff/s         ff/s</td> <td>ALL GAMES         0-9         0-3         0-5         0-1           CONFERENCE         0-6         0-2         0-4         0-0           NON-CONFERENCE         0-3         0-1         0-1         0-1           tiger         ppgs         min avg         fgfs         fgfs</td> <td>ALL GAMES         0-9         0-3         0-5         0-1           CONFRENCE         0-6         0-2         0-4         0-0           NON-CONFERENCE         0-3         0-1         0-1         0-1           type         main         ff%         3Point         F.Throw         Rebounds           type         main         gf4ga         ff%         3Point         F.Throw         Rebounds           type         main         gf4ga         ff%         3Point         F.Throw         Rebounds           type         main         gf4ga         ff%         3Point         F.Throw         Rebounds           type         gas         a.t.         b.blk         cil         pic         a.t.         b.blk         cil         pic           VITON, La'Kesha         9.9         263         20.9         2.4.2         26         2.5.2         20.0         30.00         23.0         10.0         11.7         19.7         10.0         25.5         55.5           TEPHENCK, Anighas         3.4.1         2.7.2         2.6.3         33.0         30.6         0.6.7         10.7         19.5         5.5         55.5           TEPHENCK, Charence</td> | ALL GAMES         0-9         0-3         0-5         0-1           CONFREENCE         0-6         0-2         0-4         0-0           NON-CONFERENCE         0-3         0-1         0-1         0-1           tiger         ppgs         min arg fg/sg         fg/sg/sg/sg/sg/sg/sg/sg/sg/sg/sg/sg/sg/sg | ALL GAMES         0-9         0-3         0-5         0-1           CONFREENCE         0-6         0-2         0-4         0-0           NON-CONFERENCE         0-3         0-1         0-1         0-1           tiger         gpgs         min seg fsgs         fgfs         fgfs | ALL GAMES         0-9         0-3         0-5         0-1           CONFERENCE         0-6         0-2         0-4         0-0           NON-CONFERENCE         0-3         0-1         0-1         0-1           type         gpgs         min         sg fsg/s         fg/s         3fg/s         ff/s         ff/s         ff/s         3fg/s         ff/s         ff/s | ALL GAMES         0-9         0-3         0-5         0-1           CONFERENCE         0-6         0-2         0-4         0-0           NON-CONFERENCE         0-3         0-1         0-1         0-1           tiger         ppgs         min avg         fgfs         fgfs | ALL GAMES         0-9         0-3         0-5         0-1           CONFRENCE         0-6         0-2         0-4         0-0           NON-CONFERENCE         0-3         0-1         0-1         0-1           type         main         ff%         3Point         F.Throw         Rebounds           type         main         gf4ga         ff%         3Point         F.Throw         Rebounds           type         main         gf4ga         ff%         3Point         F.Throw         Rebounds           type         main         gf4ga         ff%         3Point         F.Throw         Rebounds           type         gas         a.t.         b.blk         cil         pic         a.t.         b.blk         cil         pic           VITON, La'Kesha         9.9         263         20.9         2.4.2         26         2.5.2         20.0         30.00         23.0         10.0         11.7         19.7         10.0         25.5         55.5           TEPHENCK, Anighas         3.4.1         2.7.2         2.6.3         33.0         30.6         0.6.7         10.7         19.5         5.5         55.5           TEPHENCK, Charence |

2011-12 South Carolina Basketball

South Carolina Combined Team Statistics (as of Mar 13, 2012) Games lost

* = Conference game	
^ = SEC Tournament	(Nashville, Tenn.)

Turnovers per game Turnover margin Assist/turnover ratio STEALS Steals per game BLOCKS Blocks per game ATTENDANCE

Home games-Avg/Game Neutral site-Avg/Game

Rebounds per game Rebounding margin ASSISTS Assists per game TURNOVERS

Field goal pct 3 POINT FG-ATT 3-point FG pct 3-pt FG made per game FREE THROWS-ATT Free throw pct F-Throws made per game REBOUNDS Rebounds per game

76-134 .567 8.4 338 37.6 +3.2 76 8.4 152 16.9 -0.8 0.5 62 6.9 30 3.3 39881

3-3294

117-152 .770 13.0

309 34.3

-88 9.8 145 16.1

-0.6 79 8.8 53 5.9 28270 5-3448 1-11029

South Carolina 
 1st
 2nd
 Totals

 206
 266
 472

 242
 301
 543
 nents



 #
 Player

 11
 SUTTON, La'Keisha

 05
 GRANT, Markeshia

05 GRANT, Markeshia 03 WALKER, leasia 24 WELCH, Aleighsa

24 21 BRUNER, Astric, 23 ROY, Tina 12 STEPHENS, Charenee 20 WHITE, Sancheon "RIAM, Elem ~~urtney

01 WILSON, Ebony 00 SELLERS, Imani 30 DECHEVA, Pamela

TEAM STATISTICS SCORING Points per game Scoring margin

Scoring margin FIELD GOALS-ATT Field gool

Field goal pct 3 POINT FG-ATT 3-point FG pct

3-point FG pct 3-pt FG made per game FREE THROWS-ATT Free throw pct F-Throws made per game REBOUNDS Rebounds per game Rebounding margin ASSISTS

Assists per game TURNOVERS

TURNOVERS Turnovers per game Turnover margin Assist/turnover ratio STEALS Steals per game BLOCKS Blocks per game ATTENDANCE

Home games-Avg/Game Neutral site-Avg/Game

South Carolina

Opponents

\_

RECORD: ALL GAMES CONFERENCE NON-CONFERENCE

### 2011-12 South Carolina Basketball South Carolina Combined Team Statistics (as of Feb 26, 2012) Home games

HOME 12-3 6-2 6-1

 nt
 F-Thro

 3fg%
 ft-fta

 .311
 21-28

 .333
 13-19

 .263
 19-33

 .000
 27-44

 .000
 27-44

 .000
 21-52

 .300
 7-12

 .000
 13-17

 .214
 14-22

 .000
 10-18

 .190
 0-1

 .333
 6-11

 .167
 2-6

 .250
 0-0

 Team
 26
 24
 24
 24
 24
 24
 26
 74
 25
 74
 25
 74
 25
 74
 25
 74
 25
 74
 25
 74
 25
 74
 25
 74
 25
 74
 25
 74
 25
 74
 25
 74
 25
 74
 25
 74
 75
 75
 75
 75
 75
 75
 75
 75
 75
 75
 75
 75
 75
 75
 75
 75
 75
 75
 75
 75
 75
 75
 75
 75
 75
 75
 75
 75
 75
 75
 75
 75
 75
 75
 75
 75
 75
 75
 75
 75
 75
 75
 75
 75
 75
 75
 75
 75
 75
 75
 75
 75
 75
 75
 75
 75
 75
 75
 75
 75
 75
 75
 75
 75
 7

Date

11/14/11 11/20/11 11/23/11 11/27/11 12/14/11 12/14/11 12/14/11 12/21/11 01/05/12 01/05/12 01/15/12 01/26/12 02/12/12 02/16/12 02/26/12

\* - Conference game

Opponent

Opponent ALABAMA A&M #11/12 PENN STATE COLL OF CHARLESTON PRESBYTERIAN FURMAN SOUTH CAROLINA STATE SAVANNAH STATE ALABAMA #24/21 VANDERBILT #00 / EXTI / CV/

#24/21 VANDERBILT #9/8 KENTUCKY OLE MISS MISSISSIPPI STATE FLORIDA #18/15 GEORGIA ARKANSAS

3-Point

 .589
 0.0

 .495
 0.0

 .337
 18.60

 .472
 0.0

 .367
 3-14

 .435
 0.0

 .200
 4-21

 .200
 1-3

 .250
 1-6

 .250
 1.4

0PP 680 45.3

262-735 .356 23-130 .177

1.5 133-198 .672 8.9 477 31.8

107 7.1 297 19.8

0.4 104 6.9 58 3.9 0 0-0 0-0

F-Throw

0VERALL 12-3 6-2 6-1

Total

 gp-gs
 min
 avg
 fg-ga
 fg-fg
 3fg-fga
 3g-fga
 3g-fga
 3fg-fga
 3fg-fga
 3g-fga
 3g-f

 15-2
 341
 22.7
 46-93

 15-0
 167
 11.1
 28-83

 15-15
 283
 18.9
 25-53

 15-1
 217
 14.5
 22-60

 15-1
 217
 14.5
 22-60

 11-0
 92
 8.4
 10-23

 13-11
 154
 11.8
 5-25

 13-11
 129
 9.9
 2-10

 9-0
 34
 3.8
 2-8

 9-0
 29
 3.2
 1-4

SC 010

919 61.3 +15.9 346-867 .399 74-257 .288 4 9

4.9

153-263 .582 10.2 578 38.5 +6.7 176 11.7 220 14.7 +5.1 0.8 142 9.5 67 4.5 47082

15-3139

 1st
 2nd
 Totals

 460
 459
 919

 316
 364
 680



**NEUTRAL** 0-0 0-0 0-0

 rw
 relational
 relation
 relationa
 relational

AWAY 0-0 0-0 0-0

Reb

### 2011-12 South Carolina Basketball South Carolina Combined Team Statistics (as of Mar 13, 2012) Away/Neutral



CRANT, Markeshia         71-7         478         28.1         27.18         39.3         39.1         33.3         18.3         18.26         692         18         26         44         25           11         SUTTON, Lakesha         17.17         478         28.1         77.0         18         23.3         18.24         610.4         23.3         47.61         770         19         36         55.5         2           24         WELCH, Aleighta         16-0         33.2         28.17.79         595         0.1         0.00         25.46         5.43         84         7         85         5.3         2           23         WALKER, lessia         17-17         507         28.4         14.4         20         84.2         190         33.47         702         15         54         69.4         4.4           12         STEPHENS, Chareme         17.17         374         22.0         41.73         552         0.0         0.00         21         12         4.4         23         333         14         4.5         2.6         23         23         23         23         23         23         24         2.4         24         24.4         2	3-1 0-0 3-1 26 0 34 2 27 0 40 0 37 0 30 1 11 0 24 0 3 0 14 0 3 0 14 0 4 0 22 0 2 2 888 3 888 -	a         a           0         25           2         48           0         9           0         48           0         17           1         5           0         11	5 35 3 57 9 18 3 37 7 26 5 17 5 7 1 16 1 4 0 0 2 8 0 1	7 3 3 11 7 8 5 5 7 15 7 0 5 3	16 20 7 20 21 12 4	pts 195 183 119 123 112 91 58 59	5 1 5 1 5
NON-CONFERENCE         7-2         0-0         4-1           Total         Total         Palver         Rebounds         Rebounds           05         GRANT, Markesha         17.17         478         26.1         25.18         393         39.1         63         16-26         692         18         26         4         2.6         17.17         477         22.2         55.1         303         3.91         303         16.25         692         18         2.6         4.4         2.6         1         1.0         1.0         25.5         2.2         47.7         365         1.62.0         0.24.6         4.3         8.4         7.6         2.6         4.4         2.6         1.4         2.3         47.61         1.77         1.9         38         7.7         4.6         4.1         2         4.4         4.4         4.0         4.0         0.0         0.2         2.7         4.7         8.8         3.7         7.4         4.2         2.2         4.1         2         2.2         4.1         2.2         4.1         2.2         4.1         2.2         4.1         2.2         4.1         2.2         4.1         2.2         4.1         2.2         4	3-1 <b>pf dq</b> 26 0 34 2 27 0 40 0 37 0 30 1 11 0 24 0 14 0 14 0 14 0 22 0 2 288 3	a         a           0         25           2         48           0         9           0         48           0         17           1         5           0         17           1         5           0         11           <	5 35 3 57 9 18 3 37 7 26 5 17 5 7 1 16 1 4 0 0 2 8 0 1	5 2 7 3 8 11 7 8 5 5 7 15 7 0 5 3	16 20 7 20 21 12 4	195 183 119 123 112 91 58	5 1 5 1 5
Total         3-Point         F-Throw         Rebounds           #         Player         gp-ga         min         avg         fg/sa         fg/sa         3/g-fg         3/g-fg         3/g-fg         4/g-fg         4/g-fg <td< th=""><th>pf         dq           26         0           34         2           27         0           40         0           37         0           30         1           11         0           24         0           14         0           3         0           14         0           22         0           2         0           288         3</th><th>a         a           0         25           2         48           0         9           0         48           0         17           1         5           0         17           1         5           0         11           0         10           0         10           0         10           0         10           0         10           0         10           0         10           0         10           0         10           0         10           0         10           0         10           0         10           0         10</th><th>5 35 3 57 9 18 3 37 7 26 5 17 5 7 1 16 1 4 0 0 2 8 0 1</th><th>5 2 7 3 8 11 7 8 5 5 7 15 7 0 5 3</th><th>16 20 7 20 21 12 4</th><th>195 183 119 123 112 91 58</th><th>5 1 5 1 5</th></td<>	pf         dq           26         0           34         2           27         0           40         0           37         0           30         1           11         0           24         0           14         0           3         0           14         0           22         0           2         0           288         3	a         a           0         25           2         48           0         9           0         48           0         17           1         5           0         17           1         5           0         11           0         10           0         10           0         10           0         10           0         10           0         10           0         10           0         10           0         10           0         10           0         10           0         10           0         10           0         10	5 35 3 57 9 18 3 37 7 26 5 17 5 7 1 16 1 4 0 0 2 8 0 1	5 2 7 3 8 11 7 8 5 5 7 15 7 0 5 3	16 20 7 20 21 12 4	195 183 119 123 112 91 58	5 1 5 1 5
# Player         gp.ge         min         seg fg/ga         fg/ga         3g/ga         3g/ga         ft/se	26 0 34 2 27 0 40 0 37 0 30 1 11 0 24 0 14 0 3 0 14 0 4 0 22 0 2 288 3	2         25           2         48           2         48           3         177	5 35 3 57 9 18 3 37 7 26 5 17 5 7 1 16 1 4 0 0 2 8 0 1	5 2 7 3 8 11 7 8 5 5 7 15 7 0 5 3	16 20 7 20 21 12 4	195 183 119 123 112 91 58	5 1 5 1 5
G GANT Markesha         7,7         747         748         25,172         383         333         333         133         333         133         133         147           11         SUTTON, Larkeisha         17,71         747         747         22,63,772         366         10,43         233         14,61         270         19         36         55         32           11         SUTTON, Larkeisha         17,71         547         322         63,772         366         10,43         233         47,61         770         19         36         55         32           03         WALCA, Aleghsa         160         322         03         47,41         42         42         44         40         00         000         246         543         38         47         65         14         12           12         BRURE, Ankelw         171         374         20         41,73         562         0         000         247         47         83         37         74         43           33         BIBM, Elem         110         37         13         14         5         8         14         9         14         5         8	26 0 34 2 27 0 40 0 37 0 30 1 11 0 24 0 14 0 3 0 14 0 4 0 22 0 2 288 3	2         25           2         48           2         48           3         177	5 35 3 57 9 18 3 37 7 26 5 17 5 7 1 16 1 4 0 0 2 8 0 1	5 2 7 3 8 11 7 8 5 5 7 15 7 0 5 3	16 20 7 20 21 12 4	195 183 119 123 112 91 58	5 1 5 1 5
GRANT, Markesha         17-17         174         21         12         133         133         132         652         16         26         44         2.6           15         SUTTON, LaKeisha         17-17         573         22         53/17         366         1043         233         47-61         770         19         36         55         5.2           24         WELCH, Aleginsa         16-0         332         28         47-79         595         0.1         000         25-46         543         38         47         85         5.3         3           33         WALKER, lessia         17-17         577         28         41-144         420         404         40         00         000         26-16         503         32         75         4.4         12         257         1600         32         43         77         4.4         12         257         17.1         54         12         12         12         14         4.4         14         14         14         14         14         14         14         14         14         14         14         14         14         14         14         14         14	26 0 34 2 27 0 40 0 37 0 30 1 11 0 24 0 14 0 3 0 14 0 4 0 22 0 2 288 3	2         25           2         48           2         48           3         177	5 35 3 57 9 18 3 37 7 26 5 17 5 7 1 16 1 4 0 0 2 8 0 1	5 2 7 3 8 11 7 8 5 5 7 15 7 0 5 3	16 20 7 20 21 12 4	195 183 119 123 112 91 58	5 1 5 1 5
III SUTTON, Larkeisha         17.17         547         322         361         10.43         233         47.61         770         19         36         55         2.2           24 WELCH, Aleighsa         16.0         332         20.8         47.79         595         0.1         000         25.46         543         38         47         85         5.3         2         2         24         WELCH, Aleighsa         16.0         332         20.8         47.79         595         0.1         000         25.46         543         38         47         75         4.4         2         18.04         24.4         42.104         404         0.0         000         24.3         75         4.4         2         30.0         21         37.8         37         7.4         4.4         23         ROY, Tran         16.0         184         11.5         22.84         282         11.55         0.00         0.00         12         12.4         4.5         2.3         31.8         41.9         0.1         0.00         8.13         6.15         19         18         7.6         1.6         1.6         1.6         1.6         1.6         1.6         1.6         1.6         1.6 </td <td>34         2           27         0           40         0           37         0           30         1           11         0           24         0           14         0           3         0           14         0           22         0           22         0           288         3</td> <td>2 48 0 9 0 48 0 17 1 5 0 5 0 11 0 1 0 1 0 2 0 0 0 1 1 3 172</td> <td>3         57           9         18           3         37           7         26           5         17           5         7           1         16           1         4           0         0           2         8           0         1</td> <td>7 3 3 11 7 8 5 5 7 15 7 0 5 3</td> <td>20 7 20 21 12 4</td> <td>183 119 123 112 91 58</td> <td>8 1 8 8</td>	34         2           27         0           40         0           37         0           30         1           11         0           24         0           14         0           3         0           14         0           22         0           22         0           288         3	2 48 0 9 0 48 0 17 1 5 0 5 0 11 0 1 0 1 0 2 0 0 0 1 1 3 172	3         57           9         18           3         37           7         26           5         17           5         7           1         16           1         4           0         0           2         8           0         1	7 3 3 11 7 8 5 5 7 15 7 0 5 3	20 7 20 21 12 4	183 119 123 112 91 58	8 1 8 8
24         WELCH, Aleighes         16-0         332         20.8         47-79         595         0.1         000         25-46         54.3         38         47         85         5.3         3           03         WALKER, leasis         17-17         507         29.8         41-144         248         190         33.47         702         15         54         69         4.1           12         STEPHNER, Ashley         17-1         364         21         42.04         40         0.0         000         25-47         37.8         38         37         7.5         4.4         12         328         77         4.4         12         328         78         14         12         228         21         55.0         0.27         37.8         38         37         7.5         4.4         15         224         15.1         52.4         15.1         52.4         15.1         33.3         1         4         5         3.4         33.3         1         4         5         3.4         3.4         3.3         1         4         5         3.4         3.3         1         4         5         3.4         3.4         3.3         3.3	40 0 37 0 30 1 11 0 24 0 14 0 3 0 14 0 4 0 22 0 2 288 3	0         48           0         17           1         5           0         1           0         5           0         11           0         1	3 37 7 26 5 17 5 7 1 16 1 4 0 0 2 8 0 1	3 11 7 8 5 5 7 15 7 0 5 3	7 20 21 12 4	123 112 91 58	3
DS         MALKER, lessis         17-1         507         28.8         41-44         285         8-42         190         33-47         702         15         54         69         4.1           21         BRUNER, Ashiey         17-1         364         21.4         42-104         404         0.00         026-74         378         38         37         74         4.1           21         BRUNER, Ashiey         17-1         364         21.4         22.0         47.5         376         4.4         378         38         37         75         4.4         32         707, Tran         16-0         184         15.5         22.00         310         300         12         12         24         15.2         31         814M. Elem         11-0         83         75         14.2         52.4         34         44.2         15.2         31.4         15         14.2         500         1.0         33.3         1         4         5         0.8         14.0         93         33.4         14         9.9         34.4         10.9         30         15.2         15.2         500         1.0         2.2         10.0         0.1         1.0         1.0         <	40 0 37 0 30 1 11 0 24 0 14 0 3 0 14 0 4 0 22 0 2 288 3	0         48           0         17           1         5           0         1           0         5           0         11           0         1	3 37 7 26 5 17 5 7 1 16 1 4 0 0 2 8 0 1	7 8 5 5 7 15 7 0 5 3	20 21 12 4	123 112 91 58	3
ERUMER Ashey         17.1         364         21.4         42.104         404         0.0         000         28.74         378         38         37         75         4.4           12         STEPHENS, Charenee         17.1         374         22.0         41.73         582         0.0         000         9.74         378         38         37         75         4.4           12         STEPHENS, Charenee         17.1         374         22.0         41.73         582         0.00         09.15         600         32         37         75         4.4           12         STEPHENS, Charenee         17.0         225         132         22.64         319         415         22.64         11.5         22.4         12.3         24         15         3.3         1         4         5         0.8         10.0         10.0         0.2         10.0         0         1         1         0.2         10.0         0         0         0         1         1<0.2	37 0 30 1 11 0 24 0 14 0 3 0 14 0 4 0 22 0 2 2 288 3	0 17 1 5 0 17 1 5 0 11 0 11 0 1 0 2 0 2 0 1 0 1 0 2 0 1 1 0 2 0 1 1 1 1 1 1 1 1 1 1 1 1 1 1	7 26 5 17 5 7 1 16 1 4 0 0 2 8 0 1	6 5 7 15 7 0 6 3	21 12 4	112 91 58	
StepHetNs (Charence 17.47         374         20.2         41.73         582         0.0         0.00         9.15         600         22         43         75         4.4           23         ROY, Tina         6.0         184         11.5         22.84         282         11.55         200         3.10         300         12         12         12         44         15           23         ROY, Tina         6.0         184         11.5         22.84         282         11.55         200         3.10         300         12         12         24         15           33         BIAM, Elem         11.0         83         7.5         13         14         5         0.8         13         3.1         4         5         0.8           05         SELLERS, Imani         6.0         12         7.5         7.1         6.8         0.00         0         1         0.2         14         0.2         0.8         14         0.2         0.8         14         0.2         0.8         15         6.8         14         0.2         0.0         1.1         0.2         1.00         2.1         16         15         0.8         0.8         1.	30         1           11         0           24         0           14         0           3         0           14         0           22         0           2         0           2         2           288         3	1 5 0 11 0 11 0 1 0 2 0 2 0 1 0 1 0 1 0 2 0 1 1 0 1 1 0 2 0 1 1 0 2 0 1 1 0 1 1 0 1 1 0 1 1 0 1 1 0 1 1 0 1 1 0 1 1 0 1 1 0 1 0	5 17 5 7 1 16 1 4 0 0 2 8 0 1	7 15 7 0 6 3	12 4	91 58	
23         ROY, Tria         16-0         194         11.5         22.84         28.2         11.55         200         31.0         300         12         12         24         1.5           20         WHIFE, Sancheon         17.0         225         13.2         22.849         319         41.5         267         11.21         524         0         34         43         2.2           30         SELAN, Elem         11.0         87         13.3         14         4         5.4         3.4           00         SELLERS, Imani         6.0         21         3.5         4.7         571         1.2         500         1.3         33.3         1         4         5.0         8         0.0         8.8         6.6         8         1.6         0.9         0.00         0         0         1         0.2         2.0         1.0         0.0         0         1         1.0         2.2         1.000         9         1.5         2.4         1.5         1.5         1.5         1.5         1.5         1.5         1.5         1.5         1.5         1.5         1.5         1.5         1.5         1.5         1.5         1.5         1.5	11 0 24 0 14 0 3 0 14 0 4 0 22 0 2 288 3	5) 5 5) 11 5) 1 5) 1 5) 1 5) 1 5) 1 5) 1	5 7 1 16 1 4 0 0 2 8 0 1	7 0 5 3	4	58	
20         WHITE, Sancheom         17-0         225         132         22.669         319         415         207         11-21         524         20         34         54         2.2           30         BIAM, Elem         11-0         83         75         133         14         9         0.1         000         813         615         19         18         37         3.4           30         BIAM, Elem         11-0         83         7.5         17.3         1.4         5         0.8         17         1.4         5         0.8         17         5.4         0.8         17.5         1.6         0.0         0.00         0.8         17.6         8.8         14         0.9         0.0         0.0         0.0         0.0         0.0         0.0         0.0         0.0         0.0         0.0         0.0         0.0         0.0         0.0         1.0         0.2         1.00         9.1         1.0.2         20         0.0         1.0         1.0         0.0         2.1         0.0         0.0         0.0         0.0         0.0         0.0         0.0         0.0         1.0         0.0         2.1         0.0         0.0	24 0 14 0 3 0 14 0 4 0 22 0 2 288 3	) 11 ) 1 ) ( ) 2 ) 2 ) ( ) 1 ) 1 ] 172	1 16 1 4 0 0 2 8 0 1	5 3			
Bit RML Elem         11-0         83         7.5         13-31         419         0-1         000         8-13         615         19         18         37         3.4           00         SELLERS, Imani         6-0         21         3.5         4.7         5.71         1.2         500         1.3         3.33         1         4         5         0.8           10         WLSCN, Eborny         15-0         112         7.5         7.11         650         0.00         7.8         8.75         6         8         14         0.9         30         DECHEVA, Pamella         5-0         10.0         1.0         2.2         100         9         15         2.4         1.5         30         33         7.6         6         14         0.9         33         3.7         2.0         0.00         0.1         1.0         2.2         1.00         9         15         2.4         1.5         3.0         33         7.7         38         33         7.7         39         38         7.7         3.0         5.0         1.111         1.11         3.0         1.11         3.0         1.0         3.0         3.7         5         5.5         5.0	14 0 3 0 14 0 4 0 22 0 2 288 3	0 1 0 ( 0 2 0 ( 0 1 3 172	1 4 ) 0 2 8 ) 1				
DS         SCILLERS, Immail         6-0         21         3.5         4-7         571         1-2         500         1-3         333         1         4         5         0.8           01         WILSON, Ebory         15-0         112         7.5         7-11         6.56         0-0         000         7-8         875         6         8         14         0.9           01         WILSON, Ebory         15-0         112         7.5         7-11         6.56         0-0         000         7-8         875         6         8         14         0.9           02         NEWTON, Courtney         16-16         100         1.1         1.01         1.00         2.1         1.00         9         15         24         1.5         3           Team         7         3425         344-884         369         35-146         240         12.00         10.1         3.03         7.4         29         40         10.10         3.5         2           Team         7         3425         344-884         369         35-146         240         12.00         10.0         10.0         3.0         7.4         20         40         10.0	3 0 14 0 4 0 22 0 2 888 3	) ( ) 2 ) ( ) 1 3 172	) 0 2 8 ) 1	: 4			
UHLSON, Ebony         15.0         112         7.5         7.1         636         0.0         000         7.8         875         6         8         14         0.9           30         DECHEVA, Pamela         5.0         18         3.6         1.6         1.67         0.5         0.00         0.00         0.00         0.1         1         0.2           20         DECHEVA, Pamela         5.0         18         3.6         1.66         1.07         0.5         0.00         0.00         0.1         1         0.2         1.00         2.2         1.00         9         15         2.4         1.5         3         38         77         7         39         38         77         7         39         38         77         7         39         38         77         7         39         38         77         7         30         39         77         7         30         38         77         7         30         38         77         7         30         38         77         7         30         38         77         7         30         35         7         7         10         10.2         30         10.10	14 0 4 0 22 0 2 288 3	) 2 ) ( ) 1 3 172	28			34	
DECHEVA Pamela         5-0         18         3.6         1.6         1.67         0.5         0.00         0.00         0         1         1.0.2           22         NEWTON, Courtney         16-16         180         11.3         1.11         0.91         1.10         0.00         0         0         1         1         0.22           Team         17         3425         376-974         396         656         257         192-326         599         26         37         639         37.6         2         0.00         0.01         0.10         3.9         38         77.4         299         401         610         35.9         2           TEAM STATISTICS         SC         OPP         50.5         1111111         atteme         11111111         atteme         11111111         atteme         1111111         atteme         11111111         atteme         11111111         atteme         11111111         atteme         11111111         atteme         11111111         atteme         11111111         atteme         111101111         attaxee         111101111         attaxee         11111111         attaxee         111101111         attaxee         1111011111         attaxee         1111011111	4 0 22 0 2 88 3	0 ( 0 1 3 172	) 1		0	10	
22         NEWTON, Courtney         16-16         180         11.3         1-11         0.91         1-10         100         2-2         1.00         9         15         24         1.5         3           Teal	22 0 2 188 3	) 1 3 172				21	
Team         39         38         77           Total	2	3 172	8			2	
Total         17         342         376-974         386         682-55         257         192-36         589         266         373         633         375         2           Opponents         17         3425         344-884         389         35-146         240         212-301         704         209         401         610         35.9         2           TEAM STATISTICS         SC         OPP         Date         Opponent         SC         Opponent           SCORING         1012         393         5         55.0         11/17/11         at Clemson           Scoring margin         +374         344.884         11/17/11         at Clemson         34/484         12/14/11         vs at/16 North Carolina           3 POINT FCATT         68.265         53.146         10/18/11         at Strice         at Orexei           3 POINT FCATT         68.275         7.214         10/18/11         at Clemson         at Orexei           3 POINT FCATT         68.275         212.301         10/11/12         at Aubum         at 216         Nott Carolina           3 POINT FCATT         192.226         212.301         01/19/12         at Aubum         Aubum         at 22/22 Vandretiit         at 22	88 3			32	3	5	
Opponents			4	ļ			
TEAM STATISTICS         SC         OPP           SOORING         1012         935           Sondering         595         55.0         11/11/11         at filmois           Sondering         595         55.0         11/11/11         at filmois           Sondering         695         55.0         11/11/11         at filmois           Sondering         4.5         11/11/11         at filmois         11/12/11         at filmois           Field goal ACHT         368-374         344-84         12/18/11         at Official Activity         11/11/11         at filmois           3 point FG pdt         257         240         0.118/21/21         at Oracle         12/18/11         at Oracle           3 point FG pdt         257         240         0.018/21/21         at Flomds         12/18/11         at Usu           FREE THROWS-ATT         192-328         212/23/11         0.0119/12         at Aubum         12/21/21         at 41/210 Connessee           FEBOUNDS         639         610         0.202/91/21         at 41/210 Connessee         Rebounding margin         1.1         -         0.302/121         vs #16/10 Kontcky           ASsists per game         37.6         35.9         0.02/19/12         at	288 -	4.40	2 238	56	128	1012	2
SCORING         1012         935         1111111         at lilencia.           SCORING         5015 per game         595         55.0         1111111         at lilencia.           Scoring margin         44.5         -         1100111         at Xanier           FIELD GOALSATT         376-974         344.864         11204111         at Xosta           Field goal pct         386         389         1278111         vs HB/F Moth Carolina           3-point FG-pt         257         240         0108912         at Florida           7-Throws made per game         10.2         212.301         0119121         at Aubum           F-Throws made per game         37.6         359         610         0202912         at Athanase           Rebounding margin         +1.7         -         0221212         at #131010 Finnessee         1310101112         Vs Alabama			282	2 82	113	935	; ;
Free throw pcd         589         704         0 112212         at 2522 / anderbill           F-Throws made per game         11.3         12.5         0 20212         at 473010 Tennessee           FEBOLNDS         639         610         0 202012         at 413101 Tennessee           Rebounds per game         37.6         35.9         0 201912         at Abatema           Rebounds per game         17.7         -         0 2021212         at 31010 Kentucky           ASSISTs         17.7         40         0 301012         vs Alabama           Assists per game         10.1         8.2         40302172         vs #13101 Kentucky           TURNOVERS         238         282         4030312         vs #13101 Tennessee		v V V	v v	53-4 79-4 62-4 49-4 48-4	48 58 44 58		169 210 246 122 467
F-Throws made per game         11.3         12.5         0 2002/12         at #2.31 endocining           REBOLNOS         639         610         0 209/12         at Arkanass           Rebounds per game         37.6         35.9         0 20/19/12         at Arkanass           Rebounds per game         17.6         0 20/21/12         at #13/10 Tennessee           Rebounds per game         11.7         -         0 22/31/2         at #13/10 Kennacky           Assists per game         10.1         8.2         -         0 30/12         vs #16/15 Georgia           TURNOVERS         238         282         -         0 30/31/2         vs #10/10 Tennessee			L	49-			229
REBOLNDS         639         610         02/09/12         at Artoniasse           Rebounds per game         37.6         35.9         02/19/12         at Namase           Rebounds per game         37.6         35.9         02/19/12         at Namase           Rebounds per game         37.7         -         02/23/12         at 13/101 Kentucky           ASSISTS         172         140         A 03/01/12         vs Nabama           Assists per game         10.1         8.2         403/02/12         vs #t13/10 Tennessee           TURNOVERS         238         282         A 03/03/12         vs #t13/10 Tennessee			Vot	65-			513
Rebounds per game         37.6         35.9         0.2/19/12         at 74/anada           Rebounding margin         +1.7         -         0.2/23/12         at 73/10 Abdama           SSISTS         172         140         × 0.30/1/12         vs. Alabama           Assists per game         10.1         8.2         × 0.30/1/12         vs. #16/15 Georgia           TURNOVERS         238         282         × 0.30/2/12         vs. #16/15 Georgia           Turnovers per game         14.0         16.6		v		64-6 47-6			502 150
Rebounding margin         +1.7         -         02/23/12         at #13/10 Kentucky           ASSISTS         172         140         03/01/12         vs Nabama           Assists per game         10.1         8.2         ∧ 03/02/12         vs Nabama           TURNOVERS         238         282         ∧ 03/02/12         vs #1/01 Tennessee           Tumvors per game         14.0         16.6			L	69-			150
ASSISTS         172         140         • 0301/12         vs Alabama           Assists pergame         10.1         8.2         • 0302/12         vs #tb/15 Georgia           TURNOVERS         2.38         2.82         • 03/03/12         vs #t3/10 Tennessee           Turnovers per game         14.0         16.6         •         •			L	50-			706
Assists per game         10.1         8.2         ^ 0.3/02/12         vs#16/15 Georgia           TURNOVERS         238         282         ^ 0.3/03/12         vs#16/15 Georgia           Turnovers per game         14.0         16.6         16.6		v		57-3			391
Turnovers per game 14.0 16.6		v	v	59-			574
			L	58-	74	1	102
Turnover margin +2.6 - * = Conference game Assist/turnover ratio 0.7 0.5 ^ = SEC Tournament (Nashville Tenn.)							
Assist/turnover ratio 0.7 0.5 ^ = SEC Tournament (Nashville, Tenn.) STEALS 128 113							
Steals per game 7.5 6.6							
BLOCKS 56 82							
Blocks per game 3.3 4.8							
ATTENDANCE 0 68086							
Home games-Avg/Game         0-0         13-3484           Neutral site-Avg/Game         -         4-5698							
Score by Periods 1st 2nd OT Totals							
South Carolina 496 507 9 1012							
Opponents 412 519 4 935							

	2	1	
2	0		-
	٩.		-
		27	

2011-12 South Carolina Basketball
South Carolina Combined Team Statistics (as of Mar 13, 2012)
vs Ranked Opponents

-	_	
C I		
•		
<b>C</b>		1

Att

60-53 50-55 59-40 52-24 72-33 66-21 65-39 68-42 65-55 58-66 61-43 69-43 69-43 62-58 59-61 53-47

	RECORD: OVERALL			LL	н	OME		AWAY NEUTRAL														
	ALL GA					5-5			1-3			2-1				-1						
	CONFE					3-3			1-2			2-1				-0						
	NON-C	ONFE	RENC	E		2-2			0-1		0-0			2-1								
					Tota		3-Poi	nt	F-Thro	w		Rebou	inds									
**	Player	gp-gs	min	avg	fg-fga	fg%	3fg-fga	3fg%	ft-fta	ft%	off	def	tot	avg	pf	dq	а	to	blk	stl	pts	avg
11	SUTTON, La'Keisha	10-10	352	35.2	51-130	.392	12-37	.324	20-23	.870	12	22	34	3.4	18	1	25	30	3	10	134	13.4
05	GRANT, Markeshia	10-10	307	30.7	37-108	.343	20-61	.328	11-15	.733	6	17	23	2.3	16	0	17	17	1	7	105	10.5
03	WALKER, leasia	10-9	331	33.1	33-120	.275	11-41	.268	18-23	.783	14	31	45	4.5	27	0	35	28	6	21	95	9.5
24	WELCH, Aleighsa	9-1	219	24.3	30-55	.545	0-1	.000	15-31	.484	35	23	58	6.4	13	0	6	9	4	2	75	8.3
21	BRUNER, Ashley	10-2	229	22.9	25-61	.410	0-0	.000	14-44	.318	34	26	60	6.0	20	0	11	20	5	10	64	6.4
12	STEPHENS, Charenee	10-10	250	25.0	25-43	.581	0-0	.000	9-12	.750	23	34	57	5.7	20	1	4	7	6	7	59	5.9
23	ROY, Tina	9-0	72	8.0	13-48	.271	7-31	.226	2-3	.667	6	7	13	1.4	2	0	1	3	0	1	35	3.9
20	WHITE, Sancheon	10-1	113	11.3	9-32	.281	4-8	.500	7-10	.700	9	12	21	2.1	15	0	5	6	1	8	29	2.9
33	IBIAM, Elem	6-0	23	3.8	3-6	.500	0-0	.000	1-2	.500	6	3	9	1.5	4	0	0	0	0	0	7	1.2
00	SELLERS, Imani	3-0	6	2.0	1-2	.500	0-0	.000	0-0	.000	1	1	2	0.7	0	0	0	0	0	0	2	0.7
01	WILSON, Ebony	8-0	37	4.6	1-3	.333	0-0	.000	0-0	.000	0	3	3	0.4	8	0	0	2	0	2	2	0.3
30	DECHEVA, Pamela	2-0	3	1.5	0-1	.000	0-1	.000	0-0	.000	0	0	0	0.0	1	0	0	0	0	0	0	0.0
22	NEWTON, Courtney	8-7	83	10.4	0-5	.000	0-5	.000	0-0	.000	3	7	10	1.3	10	0	1	2	0	0	0	0.0
	Team										20	18	38					3				
	Total	10	2025		228-614	.371	54-185		97-163	.595	169	204	373	37.3	154	2	105	127	26	68	607	60.7
	Opponents	10	2025		223-523	.426	20-99	.202	121-166	.729	115	236	351	35.1	158		78	158	51	54	587	58.7

TEAM STATISTICS	SC	OPP		Date	Opponent		Score	Att.
SCORING	607	587	-	11/20/11	#11/12 PENN STATE	L	50-55	2391
Points per game	60.7	58.7		12/18/11	vs #18/16 North Carolina	W	79-48	2100
Scoring margin	+2.0	-		01/05/12	#24/21 VANDERBILT	W	65-55	2077
FIELD GOALS-ATT	228-614	223-523		01/15/12	#9/8 KENTUCKY	L	58-66	4655
Field goal pct	.371	.426		01/22/12	at #25/22 Vanderbilt	Wot	65-60	5138
3 POINT FG-ATT	54-185	20-99		02/02/12	at #13/10 Tennessee	W	64-60	15021
3-point FG pct	.292	.202		02/16/12	#18/15 GEORGIA	L	59-61	2835
3-pt FG made per game	5.4	2.0		02/23/12	at #13/10 Kentucky	L	50-53	7062
FREE THROWS-ATT	97-163	121-166			vs #16/15 Georgia	w	59-55	5743
Free throw pct	.595	.729			vs #13/10 Tennessee	ï	58-74	11029
F-Throws made per game	9.7	12.1						
REBOUNDS	373	351		= Carolinas	Challenge (Myrtle Beach, S.C.)			
Rebounds per game	37.3	35.1		= SFC Game				
Rebounding margin	+2.2		,	= SEC Tour	ament (Nashville, Tenn.)			
ASSISTS	105	78						
Assists per game	10.5	7.8						
TURNOVERŠ	127	158						
Turnovers per game	12.7	15.8						
Turnover margin	+3.1	-						
Assist/turnover ratio	0.8	0.5						
STEALS	68	54						
Steals per game	6.8	5.4						
BLOCKS	26	51						
Blocks per game	2.6	5.1						
ATTENDANCE	11958	46093						
Home games-Avg/Game	4-2990	3-9074						
Neutral site-Avg/Game		3-6291						
•								

Score by Periods South Carolina Opponents 
 1st
 2nd
 OT
 Totals

 296
 302
 9
 607

 261
 322
 4
 587

# 2011-12 Team High/ Low

South Carolina	Game High	S	Game Lows	3
POINTS	79	vs. North Carolina, 12/18/11	47	at Arkansas, 2/9/12
FIELD GOALS MADE	33	vs. North Carolina, 12/18/11	16	at LSU, 1/12/12
FIELD GOAL ATTEMPTS	76	Penn State, 11/20/11	45	at Alabama, 2/19/12
FIELD GOAL PERCENTAGE	.556 (25-45)	at Alabama, 2/19/12	.250 (19-76)	Penn State, 11/20/11
3 PT FIELD GOALS MADE	9	Ole Miss, 1/26/12	0	at Kentucky, 2/23/12
		vs. North Carolina, 12/18/11		Vanderbilt, 1/5/12
3 PT FG ATTEMPTS	29	Penn State, 11/20/11	4	Vanderbilt, 1/5/12
3 PT FG PERCENTAGE	.615 (8-13)	Florida, 2/12/12	.000 (0-7)	at Kentucky, 2/23/12
			.000 (0-4)	Vanderbilt, 1/5/12
FREE THROWS MADE	22	Savannah State, 12/21/11	0	Ole Miss, 1/26/12
FREE THROW ATTEMPTS	38	at Xavier, 11/30/11	3	Ole Miss, 1/26/12
FREE THROW PERCENTAGE	.792 (19-24)	Vanderbilt, 1/5/12	.000 (0-3)	Ole Miss, 1/26/12
REBOUNDS	47	vs. North Carolina, 12/18/11	30	vs. Tennessee, 3/3/12
ASSISTS	19	vs. North Carolina, 12/18/11	5	at LSU, 1/12/12
STEALS	21	Furman, 12/11/11	4	vs. Tennessee, 3/3/12
				Arkansas, 2/16/12
				at Kentucky, 2/23/12
				Georgia, 2/16/12
				at Auburn, 1/19/12
BLOCKED SHOTS	11	Furman, 12/11/11	0	vs. Georgia, 3/2/12
				at Drexel, 12/28/11
TURNOVERS	29	Kentucky, 1/15/12	4	at Tennessee, 2/2/12
FOULS	26	at LSU, 1/12/12	7	Presbyterian, 11/27/11

0				
Opponent	Game High		Game Lows	
POINTS	74	vs. Tennessee, 3/3/12	21	SC State, 12/14/11
FIELD GOALS MADE	27	vs. Tennessee, 3/3/12	6	SC State, 12/14/11
FIELD GOAL ATTEMPTS	69	at Alabama, 2/19/12	38	at Illinois, 11/11/11
FIELD GOAL PERCENTAGE	.509 (27-53)	vs. Tennessee, 3/3/12	.125 (6-48)	SC State 12/14/11
3 PT FIELD GOALS MADE	5	vs. Tennessee, 3/3/12	0	Mississippi State 1/29/12
				at LSU, 1/12/12
				Savannah State, 12/21/11
				Penn State, 11/20/11
				at Clemson, 11/17/11
3 PT FG ATTEMPTS	17	at Vanderbilt, 1/22/12	2	at LSU, 1/12/12
				at Illinois, 11/11/11
3 PT FG PERCENTAGE	.500 (3-6)	at Auburn, 1/19/12	.000 (0-8)	Mississippi State, 1/29/12
			.000 (0-2)	at LSU, 1/12/12
			.000 (0-3)	Savannah State, 12/21/11
			.000 (0-6)	Penn State, 11/20/11
			.000 (0-7)	at Clemson, 11/17/11
FREE THROWS MADE	25	at Illinois, 11/11/11	2	Presbyterian, 11/27/11
FREE THROW ATTEMPTS	35	at Illinois, 11/11/11	5	at Florida, 1/8/12
FREE THROW PERCENTAGE	.929 (13-14)	Penn State, 11/20/11	.286 (2-7)	Presbyterian, 11/27/11
REBOUNDS	44	at Tennessee, 2/2/12	19	Savannah State, 12/21/11
ASSISTS	16	at Xavier, 11/30/11	1	vs. Alabama, 3/1/12
STEALS	15	at Arkansas, 2/9/12	0	at Tennessee, 2/2/12
		at LSU, 1/12/12		
BLOCKED SHOTS	11	at Clemson, 11/17/11	0	vs. Georgia, 3/2/12
				SC State, 12/14/11
				Presbyterian, 11/27/11
TURNOVERS	29	Furman, 12/11/11	10	vs. Tennessee, 3/3/12
		College of Charleston, 11/23/11		
FOULS	25	at Xavier, 11/30/11	6	Ole Miss, 1/26/12



# Official Basketball Box Score -- Game Totals -- Final Statistics South Carolina vs Illinois 11/11/11 3:30 pm at Champaign, Ill.



Min

0

1 0 0

16 5 9

9 200 2

Deadball Rebounds 2,1

TΡ

0 4 2

2 3 3

0

A TO Blk Stl

1 1

Alabama A&M 53 • 0-2

# Official Basketball Box Score -- Game Totals -- Final Statistics Alabama A&M vs South Carolina 11/14/11 7 p.m. at Columbia, S.C./Colonial Life Arena

Rehounds

Total 3-Ptr



### South Carolina 71 • 1-0 Total 3-Ptr Rebounds ## Player 12 STEPHENS, Charenee 20 NEWTON, Courtney 03 WALKER, Ieasia 05 GRANT, Markeshia 11 SUTTON, La'Keisha 00 SELLERS, Imani 01 WILSON, Ebony 02 WHITE, Sancheon 23 ROY, Tina 24 WELCH, Aleighsa 30 DECHEVA, Pamela 33 IBIAM, Elem Team Team FG-FGA FG-FGA FT-FTA Off Def Tot PF 0-0 0-0 0-0 2-2 2-3 0-0 1 0 2 1 1 3 1 0-1 3-7 0-2 4-6 2-2 4-6 5 4 2 1 2 3 6 0 3 0 4 g g g 2-5 3-8 3-10 0-0 2-2 1-9 6-9 2-4 1 2 2 4 2 0 1 3 0 2 2 0-2 0-0 1-4 0-0 1-2 4-6 0-0 0-0 3-4 2-3 0-0 0 1 0 2 0 1 1 4 2 0 0

8 11 10 0 4 6 14 5 2 0 5 1-2 0-0 2-5 0-0 0-0 0-0 0-0 0-0 1-2 2 0 1 1 0 3 1 1 1 2 2 3 Team Totals 0 1 34 21 5-16 18-25 18 24-57 71 14 14 16 
 FG % 1st Half:
 9-34
 26.5%
 2nd half:
 15-23
 65.2%

 3FG % 1st Half:
 4-11
 36.4%
 2nd half:
 1-5
 20.0%

 FT % 1st Half:
 9-10
 90.0%
 2nd half:
 9-15
 60.0%
 Game: 24-57 42.1% Game: 5-16 31.3% Game: 18-25 72.0%

## Tllinois 52 • 0-1

1111	nois 52 • 0-1															
				Total	3-Ptr		Reb	oun	ds							
##	Player			FG-FGA	FG-FGA	FT-FTA	Off	Def	Tot	PF	TP	А	то	Blk	Stl	Min
00	Penn, Karisma		f	2-5	0-0	6-9	2	2	4	5	10	2	4	5	2	34
44	Magrum, Kersten		f	1-5	0-0	6-6	2	4	6	4	8	1	0	0	0	17
12	McCully, Lydia		g	3-8	0-0	7-8	4	1	5	3	13	0	3	0	2	37
22	Crawford, Ivory		g	0-6	0-1	1-2	1	3	4	2	1	0	1	0	0	26
42	Moore, Amber		g	3-3	1-1	1-2	0	4	4	1	8	2	6	0	1	31
03	Tuck, Taylor			0-1	0-0	0-0	0	1	1	0	0	0	1	0	1	8
05	Oden, Nia			1-3	0-0	0-0	1	1	2	0	2	0	0	0	0	7
11	Mitchell, Eboni			0-1	0-0	0-0	0	0	0	0	0	0	1	0	0	3
20	Burke, Alexis			3-3	0-0	0-2	1	1	2	2	6	0	2	0	0	12
21	Blinn, Macie			0-2	0-0	0-0	0	0	0	1	0	0	1	0	0	3
23	Smith, Alexis			0-1	0-0	2-4	0	0	0	1	2	0	2	0	0	14
34	Rukavina, Lana			0-0	0-0	2-2	0	1	1	1	2	0	0	0	0	8
	Team						1	2	3				1			
	Totals			13-38	1-2	25-35	12	20	32	20	52	5	22	5	6	200
FC	6 % 1st Half: 8-22	36.4%	2nc	i half: 5-	16 31.3	3% Gan	ne: 1	3-38	34	.2%					0	Deadball
3FC	6 % 1st Half: 0-1	0.0%	2nc	i half: 1	-1 100	).0 Gan	ne:	1-2	50	.0%					R	ebounds
F	5 % 1st Half: 8-11	72.7%	2nc	i half: 17	-24 70.8	3% Gan	ne: 2	5-35	71	.4%						6
Officials: Tina Napier, Felicia Grinter, Erika Herriman Technical fouls: South Carolina-None. Illinois-None. Attendance: 770 GAME ID: 1026021																
Sco	re by periods	1:	st	2nd To	otal					In	Off	F	2nd	Fa	ist	

Score by periods	1st	2nd	Total		In	Off	2nd	Fast	
South Carolina	31	40	71	Points SC	Paint	T/O 27	Chance 18	Break	Ber
Illinois	24	28	52	ILL	26 20	16	18	4	30
Last FG - SC 2nd-01:31, ILL Largest lead - SC by 30 2nd	2nd-03:05.			ILL	Sco	ore tied	12 - 3 times aed - 1 ti		

Official Basketball Box Score Game Totals Final Statistics South Carolina vs Clemson 11/17/11 7:00 PM at Clemson, SC - Littlejohn Coliseum														0	D
So	uth Carolina 65 • 3	-0													
			Total	3-Ptr			ound								
##	Player			FG-FGA			Def T		PF	TP	Α		Blk		
22	NEWTON, Courtney	f	0-1	0-0	0-0	2	3	5	1	0	0	1	0	1	15
03	WALKER, Ieasia	g	2-5	0-0	2-2	1	4	5	4	6	2	1	0	1	31
05	GRANT, Markeshia	g	3-11	0-1	0-1	1	1	2	1	6	2		0	1	24
11	SUTTON, La'Keisha	g	2-7	0-1	1-4	1	1	2 5	1	5	6	2	1	7	31
12	STEPHENS, Charene	e g	8-12	0-0	3-4	4	1	5	2	19	0	1	0	2	21
00	SELLERS, Imani		0-0	0-0	0-0	0	0	0	0	0	0	0	0	0	3
01	WILSON, Ebony		1-1	0-0	1-2	1	1	2 2 4	1	3 1	0	1	0	0	3
20	WHITE, Sancheon		0-4	0-0	1-2	0	2	2	0	1	0	1	0	1	10
21	BRUNER, Ashley		2-6	0-0	2-3	1	3		3	6	0	0	0	1	18
23	ROY, Tina		3-6	1-3	2-4	0	2	2	2	9	0	1	0	0	17
24	WELCH, Aleighsa		2-4	0-0	2-2	1	4	5	3	6	1	0	0	0	16
30	DECHEVA, Pamela		0-1	0-1	0-0	0	0	0	0	0	0	0	0	0	3
33	IBIAM, Elem		2-5	0-0	0-0	3	1	4	1	4	0	2	0	0	8
	Team					0	2	2				1			
	Totals		25-63	1-6	14-24	15	25 4	40	19	65	11	12	1	14	200
3FG	FG % 1st Half:         17-34         50.0%         2nd half:         8-29         27.6%         Game:         25-63         39.7%         Deadball           3FG % 1st Half:         1-2         50.0%         2nd half:         0-4         0.0%         Game:         1-6         16.7%         Rebounds           FT % 1st Half:         8-14         5-10         6.00%         Game:         1-64         16.7%         S														
Cle	emson 48 • 2-1		Tatal	2 Dt-		D - 4		-							

### Total 3-Ptr Rebounds Player FG-FGA FG-FGA FT-FTA Off Def Tot PF TΡ А TO Blk Stl Min Pauldo,Shaniqua 0 3 1 7 1 2 4 1 0 2 9 4 14 11 27 36 0 44 1-2 0-1 0-1 3 0 2 2 3 4 2 0 6 3 4 1 0 1 3 Mason,Lindsey Lindsay,Chelsea Dixon,Nikki 3-6 1-4 31 с 0-0 0-0 0-5 0-1 0-0 0-0 0-0 3-4 2-3 2-6 0-0 0-0 3-4 0-0 8 3 02 g g 2 2 2 6 3 6-12 2-5 1-4 4-11 37 33 14 26 1 21 3 2 5 9 3 3 3 3 3 3 14 4 2 11 2 23 Dunn,Chancie 0 g 05 Gramlich, Kelly 3 3 Pettaway,Quinyotta Ford,Natiece 1 12 34 1 1-3 0 0 2 2 16 Team Totals 0 <u>1</u> <u>1</u> 0-7 10-18 9 28 37 20 19-47 48 11 22 11 4 200 FG % 1st Half: 12-24 50.0% 2nd half: 7-23 30.4% 3FG % 1st Half: 0-4 0.0% 2nd half: 0-3 0.0% FT % 1st Half: 2-6 33.3% 2nd half: 8-12 66.7% Game: 19-47 40.4% Game: 0-7 0.0% Game: 10-18 55.6% Deadball Rebounds 2 Officials: Carla Fountain, Ed Novak, Cameron Inouye Technical fouls: South Carolina-None. Clemson-Dixon,Nikki. Attendance: 938

			Tota				ooun	ds .							
##	Player		FG-FG	A FG-FGA	FT-FTA	Off	Def	Tot	PF	TP	Α	то	Blk	Stl	Min
24	SANDERS, Jasmine	f	2-3	0-0	0-0	0	4	4	3	4	0	1	0	2	22
55	ROBERTSON, Nadra	С	5-7	0-0	0-1	5	5	10	3	10	1	3	2	1	28
14	WATKINS, Nesfayia	g	0-3	0-1	4-4	2	2	4	1	4	1	1	0	0	28
22	DAVIS, Shundray	g	5-17	1-2	0-0	2	5	7	4	11	1	2	0	3	35
23	TOBAR, Whiguitta	q	7-20		5-6	3	2	5	2	20	0	6	2	1	37
03	STRICKLAND, Alyssa	9	0-1	0-0	0-0	0	0	0	0	0	0	0	0	0	1
12	SIPPAL, Taylor		0-0	0-0	0-0	Ő	õ	õ	õ	Ő	õ	2	Ő	õ	1
20	FAUNTLEROY, Kierster	1	0-0	0-0	2-2	Ő	Ő	Ő	2	2	Ő	1	Ő	Ő	11
25	ONEAL, Danielle		1-6	0-2	0-0	2	0	2	2	2	0	1	0	2	17
33	WILLIAMS, Gabrielle		0-2	0-0	0-0	2	1	3	4	0	2	0	1	0	13
44	FARRIS, Shatavia		0-1	0-0	0-0	1	Ô	1	0	Ő	0	õ	Ô	õ	7
	Team		01			3	2	5	Ŭ	0	Ŭ	1	Ŭ	Ŭ	
_	Totals		20-6	0 2-10	11-13	20	21	41	21	53	5	18	5	9	200
					•						-		-	-	
	% 1st Half: 9-28 32.1% % 1st Half: 1-4 25.0%		d half: d half:	11-32 34.		ne: 2 ne:			.3%						Deadball ebounds
	% 1st Half: 5-7 71.4%		d half:			ne: 1									3,1
	, 10 10 CHAIN 5 7 7 11 7			00 10	0.0 00.				.0 /0						
So	uth Carolina 60 • 2-0	כ													
			Tota	3-Ptr		Rel	ooun	ds							
##	Player		FG-FG	A FG-FGA	FT-FTA	Off	Def	Tot	PF	ΤP	Α	то	Blk	Stl	Min
12	STEPHENS, Charenee	f	0-0	0-0	0-0	0	1	1	0	0	0	1	0	0	5
03	WALKER, Ieasia	g	4-7	0-1	5-8	2	3	5	3	13	1	3	2	3	34
05	GRANT, Markeshia	g	0-5	0-3	1-2	2	0	2	0	1	6	2	1	2	27
11	SUTTON, La'Keisha	g	5-15	1-5	2-2	3	3	6	3	13	4	2	0	0	36
22	NEWTON, Courtney	g	2-4	2-4	0-0	0	1	1	2	6	0	0	0	2	16
01	WILSON, Ebony		0-0	0-0	0-0	0	1	1	0	0	0	0	1	0	12
20	WHITE, Sancheon		0-4	0-2	0-0	0	1	1	1	0	0	0	0	0	8
21	BRUNER, Ashley		7-16	6 0-0	1-3	5	3	8	4	15	2	1	3	4	32
23	ROY, Tina		0-1	0-1	0-0	1	0	1	0	0	0	0	0	0	5
24	WELCH, Aleighsa		4-6	0-0	4-6	4	5	9	1	12	1	2	1	0	21
33	IBIAM, Elem		0-2	0-0	0-0	1	0	1	0	0	0	2	1	0	4
	Team					3	0	3							
	Totals		22-6	0 3-16	13-21	21	18	39	14	60	14	13	9	11	200
FC	% 1st Half: 13-36 36.1%		d half:	9-24 37.	E0/ Car	ne: 2			70/						Deadball
	% 1st Half: 3-12 25.0%		d half:			ne: 2			.8%						ebounds
	% 1st Half: 1-2 50.0%			12-19 63.		ne: 1									3,1
	ials: Dee Kantner, Denise E nical fouls: Alabama A&M-N														
	nical fouls: Alabama A&M-r ndance: 2118	uone.	Journ C		ie.										
	re by periods	1st	2nd	Total					In	0		2nd		ast	
	ama A&M	24	29	53			Point		Paint 30	T/ 1		Chanc 24	e Br	eak 6	Bench 4
Sou	th Carolina	30	30	60			SC	-	38	1		12		8	27

Last FG - AAMU 2nd-00:38, SC 2nd-03:32. Largest lead - AAMU by 3 1st-18:00, SC by 15 1st-08:17.



# Official Basketball Box Score -- Game Totals -- Final Statistics #11/12 Penn State vs South Carolina 11/20/11 3 p.m. at Columbia, S.C./Colonial Life Arena

## #11/12 Penn State 55 • 3-1

<i>m</i> <b>±</b>	1/11 / chill State 55 + 1		-												
			Total	3-Ptr		Rel	ooun	ds							
##	Player		FG-FGA	FG-FGA	FT-FTA	Off	Def	Tot	PF	TP	Α	то	Blk	Stl	Min
23	EDWARDS, Ariel	f	5-7	0-1	0-0	1	6	7	3	10	1	4	0	1	31
54	GREENE, Nikki	с	2-4	0-0	1-2	1	3	4	4	5	1	3	1	0	19
12	GRAY, Zhaque	g	1-5	0-1	4-4	0	4	4	2	6	2	1	1	1	38
20	BENTLEY, Alex	g	1-4	0-0	4-4	0	2	2	2	6	3	7	0	1	32
33	LUCAS, Maggie	g	7-13	0-4	4-4	0	2	2	2	18	2	2	0	1	38
05	EAST, Talia		3-6	0-0	0-0	1	14	15	2	6	0	3	7	1	29
25	STUDEVENT, Gizelle		0-0	0-0	0-0	0	1	1	0	0	1	2	0	1	5
40	WOLFE, Marisa		2-3	0-0	0-0	0	0	0	1	4	0	0	0	0	7
44	WALDNER, Tori		0-0	0-0	0-0	0	0	0	0	0	0	1	0	0	1
	Team					2	2	4							
	Totals		21-42	0-6	13-14	5	34	39	16	55	10	23	9	6	200
3FG	6 % 1st Half: 0-2 0.0%	2nd		-20 50.0 -4 0.0 -10 90.0	% Gan	ne: 2 ne: ne: 1	0-6	0	.0% .0% .9%						Deadball ebounds 0

# South Carolina 50 • 3-1

			Total	3-Ptr		Rel	ooun	ds							
##	Player		FG-FGA	FG-FGA	FT-FTA	Off	Def	Tot	PF	TP	А	то	Blk	Stl	Min
12	STEPHENS, Charenee	f	1-3	0-0	2-3	5	3	8	0	4	0	2	0	1	19
03	WALKER, Ieasia	g	6-20	3-9	0-0	1	3	4	1	15	1	1	0	5	38
05		g	3-12	1-8	0-0	0	0	0	3	7	2	0	0	1	33
11		g	2-17	1-4	2-2	2	0	2	1	7	3	2	1	0	30
22		g	0-1	0-1	0-0	0	0	0	1	0	0	1	0	0	10
01	WILSON, Ebony		0-0	0-0	0-0	0	0	0	2	0	0	0	0	0	1
20	WHITE, Sancheon		0-4	0-1	1-2	2	0	2	2	1	0	0	0	1	12
21	BRUNER, Ashley		4-8	0-0	1-3	9	9	18	3	9	2	2	2	1	30
23	ROY, Tina		2-7	1-6	0-0	0	0	0	0	5	0	0	0	0	7
24	WELCH, Aleighsa		1-4	0-0	0-0	6	0	6	2	2	0	0	0	1	20
	Team					0	0	0				2			
	Totals		19-76	6-29	6-10	25	15	40	15	50	8	10	3	10	200
FG	% 1st Half: 9-38 23.7% 2	nd	half: 10	-38 26.3	% Gan	ne: 1	9-76	25	.0%						Deadball
				17 23.5			6-29		.7%					R	ebounds
FT	% 1st Half: 2-3 66.7% 2	nd	half: 4	-7 57.1	.% Gan	ne:	6-10	60	.0%						2,2
Offic	ials: Beverly Roberts, Eric Brew	/to	n, Felicia	Grinter											
Tech	nical fouls: #11/12 Penn State				a-None.										
Atte	ndance: 2391														
Sco	re by periods 1s	t	2nd To	otal					In	Of	f	2nd	Fa	ast	
	/12 Penn State 26	5	29	55			Point	ts	Paint	Т/0	o c	Chanc			Bench
	th Carolina 22	2	28	50			PSU SC		26 20	8	,	3 16		4 2	10 17
		_								- '				-	

Last FG - PSU 2nd-00:23, SC 2nd-05:47. I aroest lead - PSU by 6 1st-00:50, SC by 8 2nd-06:40.

16	2	17
		d - 4 times.

Score tied - 1 time. Lead changed - 5 times.



# Official Basketball Box Score -- Game Totals -- Final Statistics Coll. of Charleston vs South Carolina 11/23/11 7 p.m. at Columbia, S.C./Colonial Life Arena



Presbyterian 24 • 2-4

PIETROWSKI, Mariah SMITH, Sherece DAVID, Dria FOTHERGILL, Devin

## Player

51

03

05

20

24

# Official Basketball Box Score -- Game Totals -- Final Statistics Presbyterian vs South Carolina 11/27/11 1 p.m. at Columbia, S.C./Colonial Life Arena

0-0

0-0

1-1 0-1

0-1

FG-FGA FG-FGA FT-FTA Off Def Tot PF

0-0

0-2 2-4 0

0-0 0 3

Rehounds

2 5 1 0 2 8

1 5

1 0

0

3

1 5 3 1 7 2 1 7 1 4 0

0 0

Total 3-Ptr

1-9 4-8

0-1

g g 3-3 0-4

g



28 28

32 27

Stl Min

1 1

 A
 TO
 Blk

 1
 2
 0

 0
 1
 0

 1
 7
 0

TP

Co	II. of Charlestor	140 • 1	-3													
				Total	3-Ptr		Ret	ooun	ds							
##	Player			FG-FGA	FG-FGA	FT-FTA	Off	Def	Tot	PF	TP	Α	то	Blk	Stl	Min
05	Cathryn Hardy		f	1-8	0-2	6-7	1	4	5	4	8	0	2	0	3	33
11	Christy Hewatt		f	2-9	1-3	0-3	3	1	4	2	5	1	3	0	1	32
55	Latisha Harris		с	2-2	0-0	1-2	1	5	6	4	5	0	3	1	1	17
22	Jillian Brown		g	0-2	0-0	0-3	0	2	2	0	0	7	8	0	2	38
32	Megan Fischer		g	4-11	2-5	0-0	1	0	1	3	10	0	4	0	1	32
02	Deidre Ramer			3-5	0-1	0-0	1	3	4	3	6	0	3	0	1	15
20	Brittany Johnson	n		2-4	0-0	0-0	1	1	2	2	4	1	2	0	0	20
30	Mikaela Hopkins			1-4	0-0	0-0	3	2	5	2	2	0	2	0	0	13
	Team						1	1	2				2			
	Totals			15-45	3-11	7-15	12	19	31	20	40	9	29	1	9	200
3F0	5 % 1st Half: 8-21 5 % 1st Half: 2-5 F % 1st Half: 3-4	40.0%	2nc	half: 1	-24 29.2 6 16.7 -11 36.4	% Gan		5-45 3-11 7-15	27	.3% .3% .7%						Deadball ebounds 5

South Carolina 59 • 4-1

aulastan 40 a 1 3

uth Carolina 59 • 4-1														
		Total	3-Ptr		Reb	oun	ds							
Player		FG-FGA	FG-FGA	FT-FTA	Off	Def	Tot	PF	TP	Α	то	Blk	Stl	Min
STEPHENS, Charenee	f	1-4	0-0	3-4	3	1	4	0	5	0	0	0	1	16
WALKER, Ieasia	g	1-4	0-2	0-0	2	0		1			7	0	3	25
GRANT, Markeshia	g	6-14	0-4	2-3				-					1	24
SUTTON, La'Keisha	g	1-10	1-6	0-0	1	1	2	0		2	2	0	1	24
NEWTON, Courtney	g	0-1	0-1	0-0				_			1		1	13
SELLERS, Imani		0-1	0-1	0-2	0	0		1		0	0	0	0	3
WILSON, Ebony		0-1	0-0	3-6	1	1		1		0	1	0	1	15
WHITE, Sancheon		0-3	0-1	1-2	1	0	1	1	1	0	1	0	0	12
BRUNER, Ashley		5-7	0-0	3-4	7	2		2	13	1	3	2	4	19
ROY, Tina		2-8	2-6	3-4	1	2		0	9	0	1	0	1	16
WELCH, Aleighsa		1-3	0-0	3-4	5	4		2	5	0	2	1	0	17
DECHEVA, Pamela		0-0	0-0	0-0	0	0	0	1	0	0	0	0	0	5
IBIAM, Elem		1-2	0-0	2-2	2	2	4	2	4	0	1	0	0	11
Team					2	1	3				1			
Totals		18-58	3-21	20-31	27	20	47	14	59	8	22	3	13	200
5 % 1st Half: 2-10 20.0% 2 7 % 1st Half: 6-9 66.7% 2 cials: Bryan Entertline, Mary Da nnical fouls: Coll. of Charleston-	nd nd	half: 1- half: 14 Melanie D	-11 9.1 -22 63.6 avis	% Gan % Gan	ne: 3	3-21	14	.3%						Deadball ebounds 5,1
	Player STEPHENS, Charenee WALKER, Ieasia GRANT, Markeshia SUTTON, La'Keisha NEWTON, Courtney SELLERS, Imani WILSON, Ebony WHITE, Sancheon BRUNER, Ashley ROY, Tina WELCH, Aleighsa DECHEVA, Pamela IBIAM, Elem Team Totals 3 % 1st Half: 7-28 25.0% 2 3 % 1st Half: 7-28 25.0% 2 3 % 1st Half: 6-9 66.7% 2 5 % 1st Half: 6-9 66.7% 2	Player STEPHENS, Charenee f WALKER, Ieasia g GRANT, Markeshia g SUTTON, La'Keisha g NEWTON, Courtney g SELLERS, Imani WILSON, Ebony WHITE, Sancheon BRUNER, Ashley ROY, Tina WELCH, Aleighsa DECHEVA, Pamela IBIAM, Elem Team Totals 5 % 1st Half: 7-28 25.0% 2nd 5 % 1st Half: 2-10 20.0% 2nd 7 % 1st Half: 2-20.0% 2nd 6 % 1st Half: 2-20.0% 2nd 7 % 1st Half: 2-2	Player         Total           Player         FG-FGA           STEPHENS, Charenee         f           1-4         WALKER, Ieasia         g           WALKER, Ieasia         g         1-4           GRANT, Markeshia         g         6-14           SUTTON, La'Keisha         g         1-10           NEWTON, Courtney         g         0-1           WHISON, Ebony         0-1         1           WHITE, Sancheon         0-3         3           BRUNER, Ashley         5-7         7           ROY, Tina         2-8         4           WELCH, Aleighsa         1-3         3           DECHEVA, Pamela         0-0         1           Totals         18-58         3           5 % 1st Half: 7-28         25.0%         20 half: 1           5 % 1st Half: 2-10         20.0%         2nd half: 1           5 % 1st Half: 2-20         20.0%         2nd half: 1           6 % 1st Half: 6-9         66.7%         2nd half: 14           cials: Bryan Entertline, Mary Day, Melanie D         Nelaye D         Nelaye D	Total         3-Ptr           Player         FG-FGA         FG-FGA           STEPHENS, Charenee         f         1-4         0-0           WALKER, Ieasia         g         1-4         0-2           GRANT, Markeshia         g         6-14         0-4           SUTTON, La'Keisha         g         1-10         1-6           NEWTON, Courtney         g         0-1         0-1           SELLERS, Imani         g         0-1         0-1           WILSON, Ebony         0-1         0-1         0-1           BRUNER, Ashley         5-7         0-0         ROY, Tina         2-8         2-6           WELCH, Aleighsa         1-3         0-0         0-0         1BAM, Elem         1-2         0-0           Team         1-2         0-0         18-58         3-21         36/: 36         36/: 1-11         9: 18 thalf: 12-10         20: 20 and half: 11-13         36.7         36/: 36 ist half: 12-10         20: 20 and half: 12-11         21: 20: 20: 20: 20: 20: 20: 20: 20: 20: 20	Total         3-Ptr           Player         FG-FGA         FG-FGA         FF-FTA           STEPHENS, Charenee         f         1-4         0-0         3-4           WALKER, Ieasia         g         1-10         1-6         0-0           GRANT, Markeshia         g         1-10         1-6         0-0           SUTTON, La'Keisha         g         1-10         1-6         0-0           SELLERS, Imani         0-1         0-1         0-1         0-2           WILSON, Ebony         0-1         0-1         0-0         3-6           WHUCH, Ashley         5-7         0-0         3-4         ROY, Tina         2-8         2-6         3-4           WELCH, Aleighsa         1-3         0-0         3-6         0-0         1-0         1-2           WELCH, Aleighsa         1-3         0-0         3-4         2-0         2-2         3-4           Totals         18-58         3-21         20-	Total         3-Ptr         Reb           Player         FG-FGA         FG-FGA	Player         Total         3-Ptr         Reboun           Player         FG-FGA         FG-FGA         FT-FTA         Off Def           STEPHENS, Charenee         f         1-4         0-0         3-4         3         1           WALKER, Ieasia         g         1-4         0-0         3-4         3         1           WALKER, Ieasia         g         1-4         0-0         3-4         3         1           WALKER, Ieasia         g         1-4         0-2         0-0         2         0           GRANT, Markeshia         g         1-10         1-6         0-0         1         1           NEWTON, Courtney         g         0-1         0-1         0-2         0         0           SELLERS, Imani         0-1         0-1         0-2         0         0         0         1-2         1         0           BRUNER, Ashley         5-7         0-0         3-4         1         2         2         2         0         0         0         0         0         0         0         0         0         0         0         0         0         0         0         0         0         0	Total         3-Ptr         Rebounds           Player         FG-FGA         FG-FGA         FG-FGA         FG-MA           STEPHENS, Charenee         f         1-4         0-0         3-4         3         1           WALKER, Ieasia         g         1-4         0-0         3-4         3         1         4           WALKER, Ieasia         g         1-4         0-2         0-0         2         0         2           GRANT, Markeshia         g         6-14         0-4         2-3         2         3         2           SUTTON, La'Keisha         g         0-1         0-4         2-3         2         3         2           SELLERS, Imani         0-1         0-1         0-0         3         3         1         4           BRUNER, Ashley         5-7         0-0         3-6         1         1         2         9           ROY, Tina         2-8         2-6         3-4         1         2         9           BCHEVA, Ashley         5-7         0-0         3-4         5         4         9           DECHEVA, Pamela         0-0         0-0         0         0         0         0 <td>Player         Total         3-Ptr         Rebounds           Player         FG-FGA         FG-FGA         FT-FTA         Off Def Tot PF           STEPHENS, Charence         f         1-4         0-0         3-4         3         1         4         0           WALKER, Ieasia         g         1-4         0-2         0-0         2         0         2         1           GRANT, Markeshia         g         6-14         0-4         2-3         2         3         5         1           SUTTON, La'Keisha         g         0-1         0-4         2-3         2         3         2           SELLERS, Imani         0-1         1         0-0         0         3         3         2           SELLERS, Imani         0-1         0-1         0-2         0         0         1         1         2         1           WHISON, Ebony         0-1         0-0         3-4         7         2         2         2         ROY, Tina         2-8         2-6         3-4         1         2         3         0           WELCH, Aleighsa         1-3         0-0         3-4         5         4         9         2</td> <td>Total         3-Ptr         Rebounds           Player         FG-FGA         FG-FGA         FT-FTA         Off Def Tot         PF         TP           STEPHENS, Charenee         f         1-4         0-0         3-4         3         1         4         0         5           WALKER, Ieasia         g         1-4         0-2         0-2         2         2         1         2           GRANT, Markeshia         g         6-14         0-4         2-3         2         3         5         1         14           SUTTON, La'Keisha         g         6-14         0-4         2-3         2         3         5         1         14           SUTTON, La'Keisha         g         0-1         0-1         0-0         1         2         3         2         0         3           SELLERS, Imani         0-1         0-1         0-2         0         0         1<!--</td--><td>Total         3-Ptr         Rebounds           Player         FG-FGA         FG-FGA         FT-FTA         Off Def Tot PF         TP         A           STEPHENS, Charence         f         1-4         0-0         3-4         3         1         4         0         5         0           WALKER, Ieasia         g         1-4         0-2         0-2         2         2         1         2         3         5         1         14         2           GRANT, Markeshia         g         6-14         0-4         2-3         2         3         5         1         14         2           SUTTON, La'Keisha         g         0-1         0-1         0-0         3         3         2         0         0         1         0         0         1         14         2         1         3         0         0         0         1         0         0         0         1         0         0         0         1         0         0         0         1         0         0         0         0         0         0         0         0         0         0         0         0         0         0         0<td>Total         3-Ptr         Rebounds           Player         FG-FGA         FG-FGA         FT-FTA         Off Def Tot PF         TP         A         TO           STEPHENS, Charenee         f         1-4         0-0         3-4         3         1         4         0         5         0         0           WALKER, Ieasia         g         1-4         0-2         0-2         2         2         1         2         3         7           GRANT, Markeshia         g         6-14         0-4         2-3         2         3         5         1         14         2         2           SUTTON, La'Keisha         g         0-1         0-1         0-0         3         3         2         0         0         1         0         0         0         1         0         0         0         0         1         0         0         0         1         0         0         0         1         0         0         0         0         1         0         0         0         0         1         0         0         0         0         1         0         0         0         1         1         0<td>Total         3-Ptr         Rebounds           Player         FG-FGA         FG-FGA         FT-FA         Off Def Tot         PF         TP         A TO Bik           STEPHENS, Charenee         f         1-4         0-0         3-4         3         1         4         0         5         0         0         0           WALKER, Ieasia         g         1-4         0-2         0-2         2         2         1         2         3         7         0           GRANT, Markeshia         g         6-14         0-4         2-3         2         3         5         1         14         2         0         2         0         3         2         0         0         1         2         0         3         2         0         0         1         0<td>Total         3-Ptr         Rebounds           Player         FG-FGA         FG-FGA         FT-FTA         Off Def Tot         PF         TP         A TO Bik Sti           STEPHENS, Charenee         f         1-4         0-0         3-4         3         1         4         0         5         0         0         0         1           WALKER, Ieasia         g         1-4         0-2         0-2         2         2         1         2         3         7         0         3           GRANT, Markeshia         g         6-14         0-4         2-3         2         3         5         1         14         2         2         0         1         2         1         2         2         0         1         0         0         3         2         0         1         0         1         0         1         0</td></td></td></td></td>	Player         Total         3-Ptr         Rebounds           Player         FG-FGA         FG-FGA         FT-FTA         Off Def Tot PF           STEPHENS, Charence         f         1-4         0-0         3-4         3         1         4         0           WALKER, Ieasia         g         1-4         0-2         0-0         2         0         2         1           GRANT, Markeshia         g         6-14         0-4         2-3         2         3         5         1           SUTTON, La'Keisha         g         0-1         0-4         2-3         2         3         2           SELLERS, Imani         0-1         1         0-0         0         3         3         2           SELLERS, Imani         0-1         0-1         0-2         0         0         1         1         2         1           WHISON, Ebony         0-1         0-0         3-4         7         2         2         2         ROY, Tina         2-8         2-6         3-4         1         2         3         0           WELCH, Aleighsa         1-3         0-0         3-4         5         4         9         2	Total         3-Ptr         Rebounds           Player         FG-FGA         FG-FGA         FT-FTA         Off Def Tot         PF         TP           STEPHENS, Charenee         f         1-4         0-0         3-4         3         1         4         0         5           WALKER, Ieasia         g         1-4         0-2         0-2         2         2         1         2           GRANT, Markeshia         g         6-14         0-4         2-3         2         3         5         1         14           SUTTON, La'Keisha         g         6-14         0-4         2-3         2         3         5         1         14           SUTTON, La'Keisha         g         0-1         0-1         0-0         1         2         3         2         0         3           SELLERS, Imani         0-1         0-1         0-2         0         0         1 </td <td>Total         3-Ptr         Rebounds           Player         FG-FGA         FG-FGA         FT-FTA         Off Def Tot PF         TP         A           STEPHENS, Charence         f         1-4         0-0         3-4         3         1         4         0         5         0           WALKER, Ieasia         g         1-4         0-2         0-2         2         2         1         2         3         5         1         14         2           GRANT, Markeshia         g         6-14         0-4         2-3         2         3         5         1         14         2           SUTTON, La'Keisha         g         0-1         0-1         0-0         3         3         2         0         0         1         0         0         1         14         2         1         3         0         0         0         1         0         0         0         1         0         0         0         1         0         0         0         1         0         0         0         0         0         0         0         0         0         0         0         0         0         0         0<td>Total         3-Ptr         Rebounds           Player         FG-FGA         FG-FGA         FT-FTA         Off Def Tot PF         TP         A         TO           STEPHENS, Charenee         f         1-4         0-0         3-4         3         1         4         0         5         0         0           WALKER, Ieasia         g         1-4         0-2         0-2         2         2         1         2         3         7           GRANT, Markeshia         g         6-14         0-4         2-3         2         3         5         1         14         2         2           SUTTON, La'Keisha         g         0-1         0-1         0-0         3         3         2         0         0         1         0         0         0         1         0         0         0         0         1         0         0         0         1         0         0         0         1         0         0         0         0         1         0         0         0         0         1         0         0         0         0         1         0         0         0         1         1         0<td>Total         3-Ptr         Rebounds           Player         FG-FGA         FG-FGA         FT-FA         Off Def Tot         PF         TP         A TO Bik           STEPHENS, Charenee         f         1-4         0-0         3-4         3         1         4         0         5         0         0         0           WALKER, Ieasia         g         1-4         0-2         0-2         2         2         1         2         3         7         0           GRANT, Markeshia         g         6-14         0-4         2-3         2         3         5         1         14         2         0         2         0         3         2         0         0         1         2         0         3         2         0         0         1         0<td>Total         3-Ptr         Rebounds           Player         FG-FGA         FG-FGA         FT-FTA         Off Def Tot         PF         TP         A TO Bik Sti           STEPHENS, Charenee         f         1-4         0-0         3-4         3         1         4         0         5         0         0         0         1           WALKER, Ieasia         g         1-4         0-2         0-2         2         2         1         2         3         7         0         3           GRANT, Markeshia         g         6-14         0-4         2-3         2         3         5         1         14         2         2         0         1         2         1         2         2         0         1         0         0         3         2         0         1         0         1         0         1         0</td></td></td></td>	Total         3-Ptr         Rebounds           Player         FG-FGA         FG-FGA         FT-FTA         Off Def Tot PF         TP         A           STEPHENS, Charence         f         1-4         0-0         3-4         3         1         4         0         5         0           WALKER, Ieasia         g         1-4         0-2         0-2         2         2         1         2         3         5         1         14         2           GRANT, Markeshia         g         6-14         0-4         2-3         2         3         5         1         14         2           SUTTON, La'Keisha         g         0-1         0-1         0-0         3         3         2         0         0         1         0         0         1         14         2         1         3         0         0         0         1         0         0         0         1         0         0         0         1         0         0         0         1         0         0         0         0         0         0         0         0         0         0         0         0         0         0         0 <td>Total         3-Ptr         Rebounds           Player         FG-FGA         FG-FGA         FT-FTA         Off Def Tot PF         TP         A         TO           STEPHENS, Charenee         f         1-4         0-0         3-4         3         1         4         0         5         0         0           WALKER, Ieasia         g         1-4         0-2         0-2         2         2         1         2         3         7           GRANT, Markeshia         g         6-14         0-4         2-3         2         3         5         1         14         2         2           SUTTON, La'Keisha         g         0-1         0-1         0-0         3         3         2         0         0         1         0         0         0         1         0         0         0         0         1         0         0         0         1         0         0         0         1         0         0         0         0         1         0         0         0         0         1         0         0         0         0         1         0         0         0         1         1         0<td>Total         3-Ptr         Rebounds           Player         FG-FGA         FG-FGA         FT-FA         Off Def Tot         PF         TP         A TO Bik           STEPHENS, Charenee         f         1-4         0-0         3-4         3         1         4         0         5         0         0         0           WALKER, Ieasia         g         1-4         0-2         0-2         2         2         1         2         3         7         0           GRANT, Markeshia         g         6-14         0-4         2-3         2         3         5         1         14         2         0         2         0         3         2         0         0         1         2         0         3         2         0         0         1         0<td>Total         3-Ptr         Rebounds           Player         FG-FGA         FG-FGA         FT-FTA         Off Def Tot         PF         TP         A TO Bik Sti           STEPHENS, Charenee         f         1-4         0-0         3-4         3         1         4         0         5         0         0         0         1           WALKER, Ieasia         g         1-4         0-2         0-2         2         2         1         2         3         7         0         3           GRANT, Markeshia         g         6-14         0-4         2-3         2         3         5         1         14         2         2         0         1         2         1         2         2         0         1         0         0         3         2         0         1         0         1         0         1         0</td></td></td>	Total         3-Ptr         Rebounds           Player         FG-FGA         FG-FGA         FT-FTA         Off Def Tot PF         TP         A         TO           STEPHENS, Charenee         f         1-4         0-0         3-4         3         1         4         0         5         0         0           WALKER, Ieasia         g         1-4         0-2         0-2         2         2         1         2         3         7           GRANT, Markeshia         g         6-14         0-4         2-3         2         3         5         1         14         2         2           SUTTON, La'Keisha         g         0-1         0-1         0-0         3         3         2         0         0         1         0         0         0         1         0         0         0         0         1         0         0         0         1         0         0         0         1         0         0         0         0         1         0         0         0         0         1         0         0         0         0         1         0         0         0         1         1         0 <td>Total         3-Ptr         Rebounds           Player         FG-FGA         FG-FGA         FT-FA         Off Def Tot         PF         TP         A TO Bik           STEPHENS, Charenee         f         1-4         0-0         3-4         3         1         4         0         5         0         0         0           WALKER, Ieasia         g         1-4         0-2         0-2         2         2         1         2         3         7         0           GRANT, Markeshia         g         6-14         0-4         2-3         2         3         5         1         14         2         0         2         0         3         2         0         0         1         2         0         3         2         0         0         1         0<td>Total         3-Ptr         Rebounds           Player         FG-FGA         FG-FGA         FT-FTA         Off Def Tot         PF         TP         A TO Bik Sti           STEPHENS, Charenee         f         1-4         0-0         3-4         3         1         4         0         5         0         0         0         1           WALKER, Ieasia         g         1-4         0-2         0-2         2         2         1         2         3         7         0         3           GRANT, Markeshia         g         6-14         0-4         2-3         2         3         5         1         14         2         2         0         1         2         1         2         2         0         1         0         0         3         2         0         1         0         1         0         1         0</td></td>	Total         3-Ptr         Rebounds           Player         FG-FGA         FG-FGA         FT-FA         Off Def Tot         PF         TP         A TO Bik           STEPHENS, Charenee         f         1-4         0-0         3-4         3         1         4         0         5         0         0         0           WALKER, Ieasia         g         1-4         0-2         0-2         2         2         1         2         3         7         0           GRANT, Markeshia         g         6-14         0-4         2-3         2         3         5         1         14         2         0         2         0         3         2         0         0         1         2         0         3         2         0         0         1         0 <td>Total         3-Ptr         Rebounds           Player         FG-FGA         FG-FGA         FT-FTA         Off Def Tot         PF         TP         A TO Bik Sti           STEPHENS, Charenee         f         1-4         0-0         3-4         3         1         4         0         5         0         0         0         1           WALKER, Ieasia         g         1-4         0-2         0-2         2         2         1         2         3         7         0         3           GRANT, Markeshia         g         6-14         0-4         2-3         2         3         5         1         14         2         2         0         1         2         1         2         2         0         1         0         0         3         2         0         1         0         1         0         1         0</td>	Total         3-Ptr         Rebounds           Player         FG-FGA         FG-FGA         FT-FTA         Off Def Tot         PF         TP         A TO Bik Sti           STEPHENS, Charenee         f         1-4         0-0         3-4         3         1         4         0         5         0         0         0         1           WALKER, Ieasia         g         1-4         0-2         0-2         2         2         1         2         3         7         0         3           GRANT, Markeshia         g         6-14         0-4         2-3         2         3         5         1         14         2         2         0         1         2         1         2         2         0         1         0         0         3         2         0         1         0         1         0         1         0

y periods 1st 2nd Total
Charleston 21 19 40 Points
arolina 22 37 <b>59</b> COFC

Official Basketball Box Score -- Game Totals -- Final Statistics South Carolina vs Xavier 11/30/11 7:00 p.m. at Cincinnati, Ohio (Cintas Center)

28 3 25 STEVENS, Kristen CARTER, Noelle 3 2 1 0 1 0 0 0 1 0 0-2 0-0 0-0 2 0 0 0 01 TAYLOR, Karlee PARKER, Chelsea BURNSIDE, Shonda 1 2 1 0 0 0 1 0 1 0 10 1-6 1 - 30-0 0 1 3 0 1 0 1 1 2 0 0 0-1 1-5 0-0 0-0 0-0 0-0 0 1 0 12 11 11 1 0 1 02 22 SCHAAF, Megan TOWERS-SOLIS, Olivia 0 0 0 0 0 23 0-1 0-0 0-0 0 0 0 0 3 3 0-0 0-0 0-0 0 õ 0 Õ 34 Team Totals 2 2 4 6 22 28 10-40 9 24 5 19 7 200 2-6 2-7 0 2nd half: 4-24 16.7% 2nd half: 1-5 20.0% 2nd half: 2-2 100.0 
 FG % 1st Half:
 6-16
 37.5%
 2nd half:

 3FG % 1st Half:
 1-1
 100.0
 2nd half:

 FT % 1st Half:
 0-5
 0.0%
 2nd half:
 Game: 10-40 25.0% Game: 2-6 33.3% Game: 2-7 28.6% Deadball Rebounds South Carolina 52 • 5-1 Total 3-Ptr Rebounds 
 ##
 Player

 12
 STEPHENS, Charenee

 03
 WALKER, Ieasia

 05
 GRANT, Markeshia

 11
 SUTTON, La'Keisha

 A
 TO
 Blk
 Stl
 Min

 0
 2
 0
 0
 11

 6
 2
 0
 2
 27

 0
 2
 0
 1
 18

 4
 4
 1
 2
 20
 FG-FGA FG-FGA FT-FTA Off Def Tot PF TP 0-2 1-7 0-0 0-0 0 6 4 0 1 0 3 2 0-0 0-2 2 0 1 0 1 0 1 0 2 1 0 0 0 0 2 6 2 1 5 3 6 0 2 3 0 0 2 1 2 0 g 2-6 1-3 2-2 0-2 0-0 0-0 0 0 g g 0 0-2 1-1 0-0 002 14 5 11 NEWTON, Courtney SELLERS, Imani 0-0 0-0 0 22 0-3 2 1 0 0 0 0 3 0 1-1 00 0-0 1-1 0-4 01 WILSON, Ebony WHITE, Sancheon 0-0 0 1 1 3 0 0 1 0 0-2 0-0 1-5 27 1 0 16 27 20 BRUNER, Ashley 5-9 4 11 21 10 1 4 3 0 3 23 ROY, Tina WELCH, Aleighsa 5-10 4-4 5-9 0-0 0-2 1-2 0 4 15 0 1 0 2 22 21 24 1 9 1 0 0 3 30 DECHEVA, Pamela 0-0 0-0 0-0 0 2 0 0 0 0 0 1 0 3 5 33 IBIAM, Elem 1-3 0-0 0-0 1 Team Totals 0 21-53 8-20 52 17 15 2-9 8 200 14 26 40 7 6 
 FG % 1st Half:
 9-29
 31.0%
 2nd half:
 12-24
 50.0%

 3FG % 1st Half:
 3-10
 30.0%
 2nd half:
 5-10
 50.0%

 FT % 1st Half:
 1-4
 25.0%
 2nd half:
 1-5
 20.0%
 Game: 21-53 39.6% Deadball Rebounds 3,1 Game: 8-20 2-9 40.0% Game: Officials: Scott Yarbrough, Kim Thebo, Dave Pitock Technical fouls: Presbyterian-None. South Carolina-None Attendance: 1752 
 1st
 2nd
 Total

 13
 11
 24

 22
 30
 52
 Score by periods 
 Off
 2nd
 Fast

 T/O
 Chance
 Break

 4
 2
 0

 16
 7
 4
 In Paint 14 20 Points PC SC Bench 5 42 Presbyterian South Carolina

Last FG - PC 2nd-03:40, SC 2nd-01:13. Largest lead - PC by 2 1st-18:58, SC by 28 2nd-01:13.

# Score tied - 2 times. Lead changed - 3 times.



		-	
6	h		
	11		
-67		- 2	1
		÷.	

So	uth Carolina 67 • 6-1														
			Total	3-Ptr		Rel	boun	ds							
##	Player		FG-FGA	FG-FGA	FT-FTA	Off	Def	Tot	PF	TP	Α	то	Blk	Stl	Min
12	STEPHENS, Charenee	f	0-2	0-0	0-0	2	3	5	0	0	0	0	1	0	16
22	NEWTON, Courtney	f	0-2	0-2	0-0	1	0	1	2	0	0	2	1	0	9
03	WALKER, Ieasia	g	0-6	0-0	0-0	0	2	2	2	0	0	1	0	1	25
05	GRANT, Markeshia	g	7-12	2-4	2-2	0	1	1	2	18	2	2	0	2	34
11	SUTTON, La'Keisha	g	4-7	0-1	2-5	0	1	1	5	10	5	5	0	1	33
20	WHITE, Sancheon		4-5	0-0	2-3	1	2	3	2	10	0	1	1	1	15
21	BRUNER, Ashley		2-5	0-0	4-11	0	2	2	3	8	1	3	0	3	22
23	ROY, Tina		1-4	0-3	0-0	0	2	2	0	2	0	0	0	0	14
24	WELCH, Aleighsa		3-4	0-0	10-15	6	2	8	1	16	1	1	2	3	23
33	IBIAM, Elem		1-3	0-1	1-2	2	4	6	2	3	0	0	3	0	9
	Team					2	1	3							
	Totals		22-50	2-11	21-38	14	20	34	19	67	9	15	8	11	200
	% 1st Half: 12-28 42.9% % 1st Half: 0-3 0.0%		i half: 10 I half: 2	-22 45.5			22-50 2-11		.0% .2%						Deadball ebounds

3FG % 1st Half: 0-3 0.0% 2nd half: 2-8 25.0% Game: 2-11 18.2% FT % 1st Half: 10-19 52.6% 2nd half: 11-19 57.9% Game: 21-38 55.3%

Total 3-Ptr

Xavier 56 • 1-4

##	Player		FG-FGA	FG-FGA	FT-FTA	Off	Def	Tot	PF	TP	Α	то	Blk	Stl	Min
02	GRAY, Amber	f	1-3	0-1	0-0	0	4	4	5	2	1	1	1	0	16
12	PACHKO, Jessica	f	1-2	0-0	2-4	1	5	6	5	4	1	4	3	1	19
00	MOSS, Tyeasha	g	5-13	2-5	0-2	0	1	1	2	12	2	8	0	0	38
03	HAWKES, Shatyra	g	5-12	2-5	6-8	3	3	6	2	18	6	3	0	4	40
10	HOLMES, Lynette	g	2-8	0-0	0-0	3	2	5	2	4	1	2	0	0	32
05	STRATMAN, Liz		4-6	0-0	0-0	1	3	4	3	8	3	2	0	1	21
13	WANNINGER, Ashley		0-1	0-1	2-2	0	1	1	2	2	1	1	0	0	11
22	JOHNSON, Sabrina		2-4	0-0	2-2	3	5	8	4	6	1	2	0	0	23
	Team					1	0	1							
	Totals		20-49	4-12	12-18	12	24	36	25	56	16	23	4	6	200
3FG	6 % 1st Half: 1-4 25.0%	2nd	i half: 11 i half: 3 i half: 11	-8 37.5	% Gan	ne: 2 ne: ne: 1	4-12	33	.8% .3% .7%						Deadball ebounds 3
	ials: Laura Morris, Bonita Sper														

Rebounds

Technical fouls: South Carolina-None. Xavier-None.

Attendance: 1032									
Score by periods	1st	2nd	Total		In	Off	2nd	Fast	
South Carolina	34	33	67	Points	Paint	T/O 27	Chance 13	Break	Benc 39
Xavier	20	36	56	SC XU	28 28	13	13	4	39 16
Last FG - SC 2nd-00:41, XU 2nd-0 Largest lead - SC by 17 2nd-04:56		y 2 1st	-18:55.				l - 1 time. nged - 1 ti		

Off Off	Sout	h Carolina	Game Totals Final Statistics vs NC State I.C. (Reynolds Coliseum)
South Carolina 53 • 6-2			
	Total	3-Ptr	Rebounds

### Rebounds FG-FGA FG-FGA FT-FTA Off Def Tot PF ## Player ΤP A TO Blk Stl Min WALKER, Ieasia GRANT, Markeshia 31 28 29 0-3 1-5 0-6 0-1 2 1 4 3 0 9 3 3 1 2 03 1 1 1 1 1 0 3 3 1 0 4-11 0-0 0 0 0 05 6 0 0 2 SUTTON, La'Keisha 2-13 0-2 4-4 0 3 3 3 8 3 0 11 3 6 1 0 0 0 0 2 0 0 3 0 0 0 0 0 0 0 0-0 0-0 2-2 0-1 3 2 1 23 23 5 9 STEPHENS, Charenee NEWTON, Courtney 8 2 1 12 4-6 0-0 5 0 8 0 2 1 2 0 0 0 2 1 0-1 0-0 0-1 22 0 2 6 6 01 WILSON, Ebony WHITE, Sancheon 0-0 0 3-9 3-7 0-1 0-0 3 8 4 8 5 4 16 29 20 BRUNER, Ashley 21 0-4 23 ROY, Tina WELCH, Aleighsa 0-4 0-3 0-0 1 0 4 1 5 0 0 6 24 6-7 0-0 2-3 4 0 1 14 24 Team Totals 9 12 200 22-64 1-15 8-15 19 25 44 16 53 10 12 FG % 1st Half: 9-32 28.1% 2nd half: 13-32 40.6% 3FG % 1st Half: 0-10 0.0% 2nd half: 1-5 20.0% FT % 1st Half: 0-2 0.0% 2nd half: 8-13 61.5% Game: 22-64 34.4% Game: 1-15 6.7% Game: 8-15 53.3% Deadball Rebounds 3 NC State 55 • 5-2 Total 3-Ptr Rebounds ## Player FG-FGA FG-FGA FT-FTA Off Def Tot PF TΡ A TO Blk Stl Min 2 0 1 0 2 1 5 0 3 2 2 1 01 M. Goodwin-Coleman 2-4 0-0 3-3 1 7 5 1 30 6 4 0 0 0 1 2 1 2 1 33 33 30 Emili Tasler Bonae Holston 2-4 9-18 1-2 1-1 0-0 1-2 11 2 2 0 1 2 4 1 20 12 22 3-3 23 Marissa Kastanek 4-13 1-3 0-0 1-1 0-0 18 15 Kody Burke 2-6 44 5 0 Krystal Barrett 0-4 12 Erica Donovan Lakeesa Daniel 1-5 0-3 0-1 0-0 1-2 2-2 11 19 21 41 3 2 0 0 0 1 0 0 0 1 52 Kiana Evans 0-0 0-0 1-2 1 0 0 0 0 11 Team Totals 20-57 3-7 12-15 14 27 8 200 41 15 55 11 16 4 FG % 1st Half: 10-29 34.5% 2nd half: 10-28 35.7% 3FG % 1st Half: 2-5 40.0% 2nd half: 1-2 50.0% FT % 1st Half: 5-6 83.3% 2nd half: 7-9 77.8% Game: 20-57 35.1% Game: 3-7 42.9% Game: 12-15 80.0% Deadball Rebounds 1 Officials: Eric Brewton, Bonita Spence, Dawn Marsh Technical fouls: South Carolina-None. NC State-None. Attendance: 1697

Last FG - SC 2nd-01:49, ST 2nd-00:06. Largest lead - SC by 4 2nd-01:49, ST by 12 2nd-17:15.

1st 2nd Total

18 35 **53** 27 28 **55** 

Score by periods

South Carolina

NC State

	In	Off	2nd	Fast	
nts	Paint	T/O	Chance	Break	Bench
	38	14	18	6	28
	24	10	12	6	6
			- 9 times		
	Lea	d chan	ged - 14 t	imes.	

Poi SC ST



# Official Basketball Box Score -- Game Totals -- Final Statistics Furman vs South Carolina 12/11/11 1 p.m. at Columbia, S.C./Colonial Life Arena



# Official Basketball Box Score -- Game Totals -- Final Statistics South Carolina State vs South Carolina 12/14/11 Noon at Columbia, S.C./Colonial Life Arena



A TO Blk Stl Min

TP

Furman 33 • 5-3		South Carolina State 21 • 3-6
	Total 3-Ptr Rebounds	Total 3-Ptr Rebounds
## Player	FG-FGA FG-FGA FT-FTA Off Def Tot PF TP A TO Blk Stl Min	## Player   FG-FGA   FT-FTA   Off Def Tot   PF
31 HODGES, Brittany f	0-0 0-0 0-0 0 2 2 3 0 0 2 0 0 8	42 FLOWERS, Tracey f 1-8 0-0 0-2 2 1 3 2
32 BOOKER, Lashana f	1-4 1-2 0-0 1 3 4 2 3 1 5 0 0 19	32 ALSTON, Paris c 0-2 0-0 0-0 1 3 4 3
14 MURPHY, Kaitlin q		03 KNOTTS, Tiara g 2-10 1-2 1-2 0 0 0 3
20 THOMPSON, Raegan g		04 DUREN,Cabriel g 0-9 0-2 2-2 2 2 4 2
33 GRISWOLD, Teshia g		15 FOX,Trinese q 0-4 0-1 0-0 1 2 3 1
04 ROBERTS, Janice		01 WILLIAMS,Kourtney 2-7 0-0 2-4 2 1 3 1
10 DURDALLER, Sarah		05 GOODWIN,Persephone 0-0 0-0 0-0 0 2 2 0
11 REIMER, Courtney		13 JOHNSON,Lauren 1-6 0-4 2-2 0 0 0
13 RANDOLPH, Ayanna		21 PETES.Alanda 0-0 0-0 0-0 0 1 1 1
15 BRYAN, Savonia	1-2 0-0 0-0 1 3 4 0 2 0 2 1 0 15	22 RICHARDSON,London 0-1 0-0 1-2 0 1 1 0
23 PETERSON, Alexis		23 PERKINS, Christiana 0-1 0-1 0-0 0 0 0
24 MORRISSEY, Brigid		34 HEMPHILL, Tiana 0-0 0-0 0-0 1 1 2 3
Team		Team 4 1 5
Totals	11-44 1-8 10-13 16 20 36 18 33 5 29 6 4 200	Totals 6-48 1-10 8-14 13 15 28 16
3FG % 1st Half: 1-4 25.0% 2n	Id half: 6-25 24.0% Game: 11-44 25.0% Deadball Id half: 0-4 0.0% Game: 1-8 12.5% Rebounds Id half: 10-13 76.9% Game: 10-13 76.9% 1,1	$ \begin{array}{c} {\sf FG} \ \ \ \ \ \ \ \ \ \ \ \ \ \ \ \ \ \ \$
South Carolina 72 • 7-2		South Carolina 66 • 8-2
	Total 3-Ptr Rebounds	Total 3-Ptr Rebounds
## Player	FG-FGA FG-FGA FT-FTA Off Def Tot PF TP A TO Blk Stl Min	## Player FG-FGA FG-FGA FT-FTA Off Def Tot PF
12 STEPHENS, Charenee f		12 STEPHENS, Charenee f 3-4 0-0 0-1 1 1 2 1
03 WALKER, Ieasia g		03 WALKER, Ieasia g 3-8 0-3 1-2 2 4 6 0
05 GRANT, Markeshia g		05 GRANT, Markeshia g 1-4 1-3 2-2 0 2 2 0
11 SUTTON, La'Keisha g		11 SUTTON, La'Keisha g 5-9 2-3 0-0 0 3 3 0
22 NEWTON, Courtney g		22 NEWTON, Courtney g 1-3 1-3 0-1 0 1 1 1
00 SELLERS, Imani	1-1 0-0 0-0 0 2 2 1 2 0 0 2 0 7	00 SELLERS, Imani 0-1 0-0 0-0 0 0 1
01 WILSON, Ebony	1-2 0-0 0-0 1 0 1 0 2 0 0 0 0 9	01 WILSON, Ebony 1-2 1-2 0-0 0 1 1 2
20 WHITE, Sancheon	2-4 0-0 2-4 1 2 3 0 6 0 1 1 2 19	20 WHITE, Sancheon 1-5 0-1 1-2 1 0 1 2
21 BRUNER, Ashley	1-6 0-0 3-6 3 0 3 3 5 2 1 2 4 19	21 BRUNER, Ashley 1-1 0-0 2-4 2 1 3 1
23 ROY, Tina	1-5 0-4 0-0 1 0 1 2 2 0 0 0 1 13	23 ROY, Tina 5-8 2-5 0-0 2 2 4 0
24 WELCH, Aleighsa	2-6 0-0 1-2 6 2 8 1 5 2 1 2 2 22	24 WELCH, Aleighsa 3-3 0-0 3-3 3 6 9 0
30 DECHEVA, Pamela	0-1 0-1 0-0 0 0 0 0 1 0 0 4	30 DECHEVA, Pamela 0-2 0-2 0-0 0 1 1 1
33 IBIAM, Elem	3-6 0-0 1-5 0 2 2 4 7 0 1 2 1 12	33 IBIAM, Elem 1-2 0-0 0-1 2 5 7 2
Team	2 0 2	Team 2 4 6
Totals	28-63 3-14 13-24 21 17 38 16 72 15 8 11 21 200	Totals   25-52   7-22   9-16   15 31 46 11
3FG % 1st Half: 3-7 42.9% 2n	ud haff: 12-31 38.7% Game: 28-63 44.4% Deadball ud haff: 0-7 0.0% Game: 3-14 21.4% Rebounds ud haff: 8-13 61.5% Game: 13-24 54.2% 4,2	FG % 1st Half:         12-23         52.2%         2nd half:         13-29         44.8%         Game:         25-52         48.1%           3FG % 1st Half:         4-8         50.0%         2nd half:         3-14         21.4%         Game:         7-22         31.8%           FT % 1st Half:         7-9         77.8%         2nd half:         2-7         28.6%         Game:         9-16         56.3%
Officials: Lisa Mattingly, Metta Robert Technical fouls: Furman-None. South Attendance: 1827		Officials: Felicia Grinter, Kylie Galloway, Angel Stanton Technical fouls: South Carolina State-None. South Carolina-None. Attendance: 4869

periods	1st	2nd	Total		In	Off	2nd	Fast	
	11	22	33	Points	Paint	T/0	Chance		Be
na	40	32	72	FUR SC	18 44	6 35	20	8 16	2

## Playel		FG-FGA	FG-FGA	FI-FIA	UII	Der	101	PF	IP	A	10	DIK	Su	MIN
42 FLOWERS, Tracey	f	1-8	0-0	0-2	2	1	3	2	2	0	1	0	0	26
32 ALSTON, Paris	с	0-2	0-0	0-0	1	3	4	3	0	0	2	0	0	26
3 KNOTTS, Tiara	q	2-10	1-2	1-2	0	0	0	3	6	1	1	0	1	37
04 DUREN,Cabriel	q	0-9	0-2	2-2	2	2	4	2	2	1	4	0	2	28
15 FOX,Trinese	q	0-4	0-1	0-0	1	2	3	1	0	0	4	0	0	19
1 WILLIAMS,Kourtney		2-7	0-0	2-4	2	1	3	1	6	0	1	0	0	14
5 GOODWIN, Persephone		0-0	0-0	0-0	0	2	2	0	0	0	0	0	0	7
3 JOHNSON, Lauren		1-6	0-4	2-2	0	0	0	0	4	0	1	0	1	18
1 PETES,Alanda		0-0	0-0	0-0	0	1	1	1	0	0	0	0	0	6
2 RICHARDSON,London		0-1	0-0	1-2	0	1	1	0	1	0	0	0	0	4
23 PERKINS, Christiana		0-1	0-1	0-0	0	0	0	0	0	0	0	0	0	2
4 HEMPHILL, Tiana		0-0	0-0	0-0	1	1	2	3	0	0	1	0	1	13
Team					4	1	5							
Totals		6-48	1-10	8-14	13	15	28	16	21	2	15	0	5	200
BFG % 1st Half:         0-5         0.0%         2           FT % 1st Half:         2-2         100.0         2	2nd	half: 1	-23 13.0 -5 20.0 -12 50.0	% Gan		6-48 1-10 8-14	10	.5% .0% .1%						eadball ebounds 2,1
South Carolina 66 • 8-2 Total 3-Ptr Rebounds														
# Player			FG-FGA	FT-FTA		Def		PF	TP	А	то	Blk	Stil	Min
2 STEPHENS, Charenee	f	3-4	0-0	0-1	1	1	2	1	6	0	0	0	0	15
3 WALKER, Ieasia		3-4	0-3	1-2	2	4	6	0	7	2	2	0	3	27
5 GRANT, Markeshia	g q	1-4	1-3	2-2	0	2	2	0	5	2	1	0	0	26
1 SUTTON, La'Keisha	q	5-9	2-3	0-0	0	3	3	0	12	3	2	1	1	23
2 NEWTON, Courtney	q	1-3	1-3	0-1	0	1	1	1	3	Ő	0	0	2	15
0 SELLERS, Imani	9	0-1	0-0	0-0	0	0	0	1	0	Ő	0	0	0	3
1 WILSON, Ebony		1-2	1-2	0-0	0	1	1	2	3	3	2	0	õ	15
0 WHITE, Sancheon		1-5	0-1	1-2	1	0	1	2	3	0	1	0	Ő	11
1 BRUNER, Ashley		1-1	0-0	2-4	2	1	3	1	4	Õ	1	Ō	õ	13
3 ROY, Tina		5-8	2-5	0-0	2	2	4	0	12	0	1	1	0	14
4 WELCH, Aleighsa		3-3	0-0	3-3	3	6	9	0	9	1	1	1	Ō	19
0 DECHEVA, Pamela		0-2	0-2	0-0	0	1	1	1	0	0	0	0	0	4
3 IBIAM, Elem		1-2	0-0	0-1	2	5	7	2	2	1	2	0	0	15
Team					2	4	6							
Totals		25-52	7-22	9-16	15	31	46	11	66	13	13	3	6	200
BFG % 1st Half: 4-8 50.0% 2 FT % 1st Half: 7-9 77.8% 2	2nd 2nd	half: 3 half: 2	-29 44.8 -14 21.4 -7 28.6	6 Gan	ne: 2 ne: ne:	7-22	31	.1% .8% .3%						eadball ebounds 3,2
Officials: Felicia Grinter, Kylie Gallo echnical fouls: South Carolina Sta Attendance: 4869				na-None.										

Last FG - SCSUW 2nd-04:16, SC 2nd-02:14. Largest lead - SCSUW None, SC by 47 2nd-04:37.

 1st
 2nd
 Total

 8
 13
 21

 35
 31
 66

In Points Paint SCSUW 8 SC 28 
 Off
 2nd
 Fast

 T/O
 Chance
 Break
 Bench

 2
 4
 0
 11

 27
 19
 6
 33
 Score tied - 0 times. Lead changed - 0 times.

# Official Basketball Box Score -- Game Totals -- Final Statistics #18/16 North Carolina vs South Carolina 12-18-11 3:00 p.m. at Myrtle Beach (SC) Convention Center



### #18/16 North Carolina 48 • 7-2 Total

# I	6/10 North Carolina 4	•	, ,-2												
			Total	3-Ptr		Ret	oun	ds							
##	Player		FG-FGA	FG-FGA	FT-FTA	Off	Def	Tot	PF	TP	А	то	Blk	Stl	Min
01	WHITE, She'la	*	2-11	1-4	2-2	0	2	2	0	7	1	2	0	1	38
10	BUTTS, Danielle	*	2-3	0-0	0-0	0	1	1	3	4	0	0	0	0	18
11	ROUNTREE, Brittany	*	0-4	0-0	1-4	1	4	5	3	1	2	5	0	1	30
20	SHEGOG, Chay	*	7-16	0-0	3-5	2	2	4	2	17	1	2	5	1	36
21	GROSS, Krista	*	1-4	0-0	3-5	2	1	3	3	5	0	2	1	0	25
03	BUCKLAND, Megan		0-1	0-0	0-0	0	0	0	0	0	0	1	0	0	4
04	WOOD, Candace		6-7	2-3	0-0	2	3	5	0	14	0	2	0	1	29
05	SMITH, Shannon		0-4	0-2	0-0	0	1	1	1	0	1	2	0	0	12
24	ADAMS, Whitney		0-1	0-1	0-0	0	2	2	1	0	0	1	0	0	8
	Team					4	3	7							
	Totals		18-51	3-10	9-16	11	19	30	13	48	5	17	6	4	200
3FG	% 1st Half: 1-3 33.3%	2nc	half: 2	-23 30.4 -7 28.6 -10 50.0	% Gan	ne: 3	8-51 3-10 9-16	30	.3% .0% .3%						Deadball ebounds 3,1

Rebounds

Total 3-Ptr

## South Carolina 79 • 9-2

##	Player	F	G-FGA	FG-FGA	FT-FTA	Off	Def	Tot	PF	TP	Α	TO	Blk	Stl	Min
03	WALKER, Ieasia *	<	2-5	1-3	0-0	1	3	4	3	5	6	0	1	0	25
05	GRANT, Markeshia *	4	8-13	3-3	1-2	1	2	3	0	20	4	1	0	2	29
11	SUTTON, La'Keisha *	< (	9-15	3-7	0-1	0	5	5	1	21	2	2	0	1	29
12	STEPHENS, Charenee *	۲	3-4	0-0	0-0	1	4	5	2	6	1	1	1	0	20
22	NEWTON, Courtney *	<	0-1	0-1	0-0	1	1	2	1	0	0	1	0	0	12
00	SELLERS, Imani		0-1	0-0	0-0	1	1	2	0	0	0	0	0	0	2
01	WILSON, Ebony		0-1	0-0	0-0	0	0	0	1	0	0	0	0	0	5
20	WHITE, Sancheon		2-5	1-1	3-4	1	2	3	1	8	2	0	0	1	17
21	BRUNER, Ashley		2-5	0-0	0-0	3	1	4	2	4	2	2	0	0	20
23	ROY, Tina		1-8	1-4	0-0	1	1	2	0	3	1	1	0	0	13
24	WELCH, Aleighsa		5-7	0-1	0-4	4	2	6	2	10	1	1	0	1	18
30	DECHEVA, Pamela		0-1	0-1	0-0	0	0	0	1	0	0	0	0	0	2
33	IBIAM, Elem		1-4	0-0	0-0	3	2	5	1	2	0	0	0	0	8
	Team					4	2	6							
	Totals	3	3-70	9-21	4-11	21	26	47	15	79	19	9	2	5	200
3FG	% 1st Half: 7-11 63.6% 2r			-34 35.3 10 20.0 -4 75.0	% Gan		3-70 9-21 4-11	42	.1% .9% .4%						eadball ebounds 3
	ials: Bryan Enterline, Mark Zent				U.S. Maria										

echnical fouls: #18/16 North Carolina-None. South Carolina-None.

Attendance: 2011 Crescent Bank Carolinas Challenge

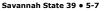
Score by periods	1st	2nd	Total		In	Off	2nd	Fast	
#18/16 North Carolina	27	21	48	Points	Paint	T/O	Chance	Break	В
South Carolina	50	29	79	NC SC	26 34	16	5 10	5	



Score by periods

South Carolina State South Carolina

# Official Basketball Box Score -- Game Totals -- Final Statistics Savannah State vs South Carolina 12/21/11 Noon at Columbia, S.C./Colonial Life Arena



			Total	3-Ptr		Ret	ooun	ds							
##	Player		FG-FGA	FG-FGA	FT-FTA	Off	Def	Tot	PF	TP	А	то	Blk	Stl	Min
20	NELSON, Alisha	f	0-0	0-0	0-0	0	1	1	3	0	0	0	0	0	24
21	KIRKLAND, Jasmine	f	6-14	0-0	1-2	1	2	3	2	13	1	4	0	3	32
24	GREENE, Charmaine	С	1-1	0-0	0-0	0	1	1	1	2	0	1	0	0	14
05	UBA,Blessing	g	2-6	0-0	1-2	0	4	4	2	5	2	1	0	1	28
23	KALU,Ezinne	g	4-8	0-0	2-2	0	0	0	3	10	1	8	0	1	35
10	POLLARD,Zadous		0-0	0-0	0-0	0	0	0	1	0	0	1	0	0	1
12	JOHNSON, Paige		1-2	0-0	0-2	0	1	1	2	2	0	0	0	0	9
13	THOMAS, Jazmin		0-1	0-1	0-0	0	1	1	1	0	0	2	0	0	14
15	SMITH,Fila		0-1	0-0	0-0	1	1	2	0	0	0	1	0	0	4
22	TAYLOR, Alexandria		0-0	0-0	0-0	0	0	0	1	0	0	0	0	0	8
33	SAMUEL, Artisma		0-0	0-0	0-0	0	0	0	0	0	0	0	0	0	1
44	CUK,Smiljana		2-5	0-2	3-4	0	1	1	2	7	0	1	1	0	19
50	GATLING, Rikiah		0-1	0-0	0-0	0	1	1	1	0	0	1	1	0	11
	Team					2	2	4							
	Totals		16-39	0-3	7-12	4	15	19	19	39	4	20	2	5	200
3FC	5 % 1st Half: 7-18 38.9% 5 % 1st Half: 0-1 0.0% 7 % 1st Half: 3-4 75.0%	2nd	d half: C	-21 42.9 )-2 0.0	0% Gan	ne:	.6-39 0-3 7-12	C	.0% 1.0% 1.3%						Deadball ebounds 3,2

## South Carolina 65 • 10-2

		Total	3-Ptr		Reb	oun	ds							
##	Player	FG-FGA	FG-FGA	FT-FTA	Off	Def	Tot	PF	TP	Α	то	Blk	Stl	Min
12	STEPHENS, Charenee	2-4	0-0	4-4	3	4	7	0	8	0	1	0	0	15
03	WALKER, Ieasia	4-8	1-2	2-4	0	0	0	0	11	2	2	0	4	27
05	GRANT, Markeshia	2-5	0-2	2-3	2	1	3	2	6	1	2	0	0	15
11	SUTTON, La'Keisha	1-6	0-2	0-0	1	2	3	1	2	0	2	0	2	19
22	NEWTON, Courtney	0-2	0-1	0-0	2	1	3	1	0	0	0	0	0	15
00	SELLERS, Imani	0-2	0-2	0-0	0	0	0	0	0	1	2	0	1	6
01	WILSON, Ebony	0-2	0-1	3-4	2	1	3	3	3	0	2	0	0	15
20	WHITE, Sancheon	3-5	0-1	4-5	0	3	3	3	10	1	1	0	2	18
21	BRUNER, Ashley	1-2	0-0	0-0	2	2	4	1	2	4	1	0	1	19
23	ROY, Tina	1-5	0-3	0-0	1	1	2	0	2	0	1	0	0	20
24	WELCH, Aleighsa	5-6	0-0	5-6	2	3	5	0	15	0	3	0	1	13
30	DECHEVA, Pamela	0-0	0-0	0-0	0	0	0	0	0	0	0	0	0	6
33	IBIAM, Elem	2-3	0-0	2-4	2	3	5	1	6	0	1	2	0	12
	Team				0	0	0							
	Totals	21-50	1-14	22-30	17	21	38	12	65	9	18	2	11	200
3FG	6 % 1st Half: 1-7 14.3% 2	nd half: 10 nd half: 0 nd half: 12	)-7 0.0	% Gan	ne: 2 ne: 1 ne: 2	1-14	7	.0% .1% .3%						Deadball ebounds 3
066.	Jaley Jennifer Dense, Billy Cmith	Dawn Mar	- de											

Officials: Jennifer Rezac, Billy Smith, Dawn Marsh Technical fouls: Savannah State-KALU, Ezinne. South Carolina-None. Attendance: 3007

 
 1st
 2nd
 Total

 17
 22
 39

 33
 32
 65
 Score by periods Savannah State South Carolina

Last FG - SSU 2nd-00:21, SC 2nd-00:43. Largest lead - SSU None, SC by 33 2nd-06:04

Points SSU SC	In Paint 20 36	Off T/O 13 21	2nd Chance 2 16	Fast Break 4 10	Bench 9 38
			- 0 times ged - 0 tii		



## Player

Team Totals

Drexel 58 • 5-5

Hale, Tyler Wootton, Taylor

Lee, Ayana Flanagan, Fiona

Totals

Score by periods

South Carolina

Drexel

Nacickaite, Kamile

Mershon, Hollie Crane, Marisa

Jones, Nicole Johnson-Allen, Renee

## Player

03

20

23

11

12

01

04 22

33 Team

12

22

03

05

11 01

20

South Carolina 62 • 11-2

STEPHENS, Charenee NEWTON, Courtney

WALKER, Ieasia GRANT, Markeshia

SUTTON, La'Keisha WILSON, Ebony

WHITE, Sancheon 20 WHITE, Sancheon 21 BRUNER, Ashley 23 ROY, Tina 24 WELCH, Aleighsa

# Official Basketball Box Score -- Game Totals -- Final Statistics South Carolina vs Drexel 12/28/11 5:00 pm at Daskalakis Athletic Center, Philadelphia

 FG-FGA
 FG-FGA
 FT-FTA
 Off
 Def
 Tot

 1-2
 0-0
 2-2
 1
 4
 5

 0-0
 0-0
 0-0
 1
 1

Rebounds

Rebounds

Game: 22-45 48.9% Game: 3-8 37.5% Game: 11-19 57.9%

Points

SC DREXEL

21 28 20

PF TP

4

18 17

Total 3-Ptr

 FG % 1st Half:
 11-25
 44.0%
 2nd half:
 12-26
 46.2%
 Game:
 23-51
 45.1%

 3FG % 1st Half:
 1-8
 12.5%
 2nd half:
 2-9
 22.2%
 Game:
 3-17
 17.6%

 FT % 1st Half:
 4-10
 40.0%
 2nd half:
 9-14
 64.3%
 Game:
 13-24
 54.2%

Total

4-8

3-6 0-1 0-1

0-0

1st 2nd Total

27 35 **62** 26 32 **58** 

22-45 3-8

f

f

g

q

 FG % 1st Half:
 11-25
 44.0%
 2nd half:
 11-20
 55.0%

 3FG % 1st Half:
 0-1
 0.0%
 2nd half:
 3-7
 42.9%

 FT % 1st Half:
 4-8
 50.0%
 2nd half:
 7-11
 63.6%

Officials: Carla Fountain, Daryl Humphrey, Angel Stanton Technical fouls: South Carolina-None. Drexel-None. Attendance:

Last FG - SC 2nd-02:12, DREXEL 2nd-00:44. Largest lead - SC by 17 2nd-09:59, DREXEL by 8 1st-11:18.

3-Ptr

0-1

1-1

0-0 0-0

0-0

0-0

 FG-FGA
 FG-FGA
 FG-FGA
 FT-FTA
 Off Def Tot

 7-10
 0-0
 0-0
 1
 3
 4

 1-4
 0-0
 0-0
 1
 1
 2

 4-12
 2-6
 4-6
 0
 5
 5

6-8

0-0

1-4 0-0 0-1

0-0

11-19

g g g



Stl Min 27

2 0 18

4 1

0 10 200

A TO Blk Stl Min

1

1 0

2 7 200

2nd Fast Chance Break 8 8 7 4

Score tied - 3 times. Lead changed - 5 times.

33 31

28 4

24 11 11

Deadball Rebounds 5,1

23 23 33

18

Deadball Rebounds

Bench 13

A TO Blk 0 1 0 0 2 0

4 0 0 3 2 0

62 10 11

0 2 1 3 0 0

1 3

0 0

0 1 0

0 0 0

58 11 14

ΤР PF

14 2 14

3 3 4

1 14 7 7 0 0 4 4 0

1

1 1 3

In Paint 36 32 Off T/O 20 14

## Official Basketball Box Score -- Game Totals -- Final Statistics Alabama vs South Carolina

01/01/12 3 p.m. at Columbia, S.C./Colonial Life Arena

# Alahama 42 • 10-5 0-1

~	10umu 42 + 10 5/ 0 1														
			Total	3-Ptr		Rel	ooun	ds							
##	Player		FG-FGA	FG-FGA	FT-FTA	Off	Def	Tot	PF	TP	Α	то	Blk	Stl	Min
21	Crosby, Kyra f	:	2-6	0-0	1-2	2	2	4	2	5	0	2	0	1	21
03	Robinson, Jasmine g	1	6-12	0-2	4-4	0	0	0	3	16	1	3	1	1	34
10	Perkins, Meghan g	]	2-5	0-0	0-0	1	1	2	4	4	0	3	1	0	22
12	Myers, Shafontaye g	,	2-7	0-1	0-0	0	3	3	3	4	2	1	0	3	28
23	Russell, Ericka g	,	4-10	1-4	0-0	0	0	0	1	9	1	3	0	3	36
01	Daniels, Aneesah		2-4	0-0	0-0	0	3	3	3	4	1	8	1	0	20
05	Farmer, Celiscia		0-1	0-1	0-0	0	1	1	3	0	0	0	0	0	5
14	Hogue, Erin		0-0	0-0	0-0	1	0	1	0	0	0	0	0	0	12
33	Merritt, Jessica		0-3	0-2	0-0	0	3	3	0	0	2	0	0	1	22
	Team					1	4	5							
	Totals		18-48	1-10	5-6	5	17	22	19	42	7	20	3	9	200
3FG	6 % 1st Half: 1-6 16.7% 2r	nd	half: 0	-24 45.8 -4 0.0 -6 83.3	% Gan	ne:	18-48 1-10 5-6	10	.5% .0% .3%						Deadball ebounds 1,1
So	uth Carolina 68 • 12-2, :	1	-0												
			Total	3-Ptr			ooun	ids							
##	Player		FG-FGA	FG-FGA	FT-FTA	Off	Def	Tot	PF	TP	Α	то	Blk	Stl	Min
12	STEPHENS, Charenee f	:	1-4	0-0	0-0	2	1	3	1	2	0	0	0	0	18
03	WALKER, Ieasia g	,	5-11	1-3	1-4	1	3	4	1	12	2	3	0	1	26

12	STEPHENS, Charenee	f	1-4	0-0	0-0	2	1	3	1	2	0	0	0	0	18
03	WALKER, Ieasia	g	5-11	1-3	1-4	1	3	4	1	12	2	3	0	1	26
05	GRANT, Markeshia	g	5-9	1-3	0-0	0	2	2	2	11	3	3	0	0	26
11	SUTTON, La'Keisha	g	1-5	0-2	0-2	1	1	2	2	2	1	3	1	1	23
22	NEWTON, Courtney	g	0-2	0-2	0-0	2	3	5	0	0	0	1	0	0	15
00	SELLERS, Imani		0-0	0-0	0-0	0	0	0	1	0	1	0	0	0	2
01	WILSON, Ebony		0-1	0-0	0-0	0	0	0	0	0	0	0	0	0	10
20	WHITE, Sancheon		4-6	1-2	0-0	0	1	1	0	9	1	3	2	2	15
21	BRUNER, Ashley		3-6	0-0	1-3	3	2	5	1	7	1	1	1	1	18
23	ROY, Tina		3-7	2-5	2-2	0	2	2	0	10	2	0	0	0	17
24	WELCH, Aleighsa		4-5	0-0	1-2	4	6	10	1	9	1	1	0	1	19
30	DECHEVA, Pamela		1-1	1-1	0-0	0	0	0	0	3	0	0	0	0	2
33	IBIAM, Elem		0-1	0-0	3-4	1	1	2	1	3	0	0	0	0	9
	Team					2	0	2							
	Totals		27-58	6-18	8-17	16	22	38	10	68	12	15	4	6	200
3FG FT Offic Tech	Totals         [27-58]         6-18         8-17         16         22         38         10         68         12         15         4         6         200           FG % 1st Half:         13-33         39.4%         2nd half:         14-25         56.0%         Game:         27-58         46.6%         Deadball         Deadball         Rebounds         F7         hst Half:         0-20.0%         2nd half:         5-8         62.5%         Game:         6-18         33.3%         6.3%         Deadball         Rebounds         6.3%         6.3%         0.3%         6.3%         0.3%         6.3%         6.3%         0.3%         6.3%														
Sco	re by periods	1st		otal					In	0		2nd	Fas		
Alat	oama	15		12			Poin UA	ts	Paint 26	T/ 1		Chance 5	Brea 4	ik	Bench 4
Sou	th Carolina	27	41 6	58			SC		40	1		18	6		41

Score by periods	1st	2nd	Total
Alabama	15	27	42
South Carolina	27	41	68

Last FG - UA 2nd-01:48, SC 2nd-00:13. Largest lead - UA by 2 1st-19:38, SC by 26 2nd-00:13.

# Official Basketball Box Score -- Game Totals -- Final Statistics #24/21 Vanderbilt vs South Carolina 01/05/12 7 p.m. at Columbia, S.C./Colonial Life Arena

## #24/21 Vanderbilt 55 • 12-2, 0-1

			Total	3-Ptr		Ret	our	ids _							
##	Player		FG-FGA	FG-FGA	FT-FTA	Off	Def	Tot	PF	TP	Α	то	Blk	Stl	Min
21	HOLZER, Stephanie	с	5-7	0-0	0-1	2	3	5	4	10	0	2	0	3	19
05	SCHRANN, Kady	g	4-8	0-1	0-0	0	1	1	2	8	0	6	1	1	39
10	FOGGIE, Christina	g	3-9	0-0	3-5	2	0	2	2	9	1	4	1	2	34
11	LISTER, Jasmine	ġ	2-9	0-2	4-6	1	1	2	1	8	4	7	0	0	34
30	BROWN, Elan	g	1-5	0-1	0-0	2	3	5	3	2	1	2	0	0	21
12	COLEMAN, Jordan		0-1	0-0	0-0	1	1	2	2	0	0	0	0	0	3
32	SMITH, Gabby		1-2	1-2	0-0	0	1	1	3	3	1	1	1	1	26
34	CLARKE, Tiffany		4-6	0-0	5-8	2	5	7	2	13	0	3	1	1	19
55	WATKINS, Clair		1-1	0-0	0-2	1	0	1	1	2	0	1	0	1	5
	Team					2	5	7							
	Totals		21-48	1-6	12-22	13	20	33	20	55	7	26	4	9	200
3FG	6 % 1st Half: 0-2 0.0% 2	2nc		-23 47.8 -4 25.0 14 50.0	% Gan	ne:	1-48 1-6 2-22	16	.8% .7% .5%						Deadball ebounds 3,1

Rebounds

### South Carolina 65 • 13-2, 2-0 Total 3-Ptr

##	Player		FG-FGA	FG-FGA	FT-FTA	Off	Def	Tot	PF	TP	А	то	Blk	Stl	Min
12	STEPHENS, Charenee	f	4-7	0-0	3-3	2	6	8	4	11	0	0	0	1	27
05	GRANT, Markeshia	g	2-9	0-1	2-2	1	1	2	1	6	3	3	0	1	29
11		g	4-10	0-2	2-3	0	1	1	3	10	2	3	0	2	34
20		g	3-5	0-0	2-2	1	1	2	2	8	1	1	1	2	18
22	NEWTON, Courtney	g	0-1	0-1	0-0	1	0	1	2	0	0	0	0	0	10
00	SELLERS, Imani		0-0	0-0	0-0	0	0	0	0	0	0	0	0	0	1
01	WILSON, Ebony		0-0	0-0	0-0	0	2	2	2	0	0	1	0	2	6
03	WALKER, Ieasia		2-12	0-0	2-2	1	2	3		6	1	5	0	4	28
21	BRUNER, Ashley		1-3	0-0	3-6	1	3	4	2	5	1	3	1	1	18
23	ROY, Tina		0-2	0-0	0-0	1	2	3	1	0	0	1	0	0	4
24	WELCH, Aleighsa		7-10	0-0	5-6	6	1	7	1	19	1	1	0	0	23
30	DECHEVA, Pamela		0-0	0-0	0-0	0	0	0	0	0	0	0	0	0	1
33	IBIAM, Elem		0-0	0-0	0-0	0	0	0	0	0	0	0	0	0	1
	Team					3	1	4							
	Totals		23-59	0-4	19-24	17	20	37	20	65	9	18	2	13	200
3FG	6 % 1st Half: 0-1 0.0% 2	nc		-31 35.5 -3 0.0	% Gan	ne: 2 ne: ne: 2	0-4	C	.0% 1.0%						Deadball ebounds 3,1
Offic	ials: Mark Zentz, Brian Hall, An	ge	lica Suffre	en											

Technical fouls: #24/21 Vanderbilt-None. South Carolina-None. Attendance: 2077

1st	2nd	Total		In	Off	2nd	Fast
25	30	55	Points	Paint	T/0	Chance	Break
35	30	65	VANDY SC	40 46	18 17	17	2
	25	25 30	25 30 <b>55</b>	25 30 55 Points VANDY	25 30 55 Points Paint VANDY 40	25 30 55 Points Paint T/O VANDY 40 18	25 30 55 Points Paint T/O Chance VANDY 40 18 17

Largest lead - VANDY by 4 1st-15:43, SC by 14 2nd-08:10.



# Official Basketball Box Score -- Game Totals -- Final Statistics South Carolina vs Florida 01/08/12 2 pm ET at Gainesville, FL \* O'Connell Center

## South Carolina 49 • 14-2, 3-0 SEC

			Total	3-Ptr		Reb	ounds	s .						
##	Player		FG-FGA	FG-FGA	FT-FTA	Off D	ef T	ot P	PF TP	Α	то	Blk	Stl	Min
12	STEPHENS, Charenee	f	3-6	0-0	1-2	3	3	6	2 7	1	2	0	2	23
22	NEWTON, Courtney	f	0-1	0-1	0-0	0	0	0	2 0	0	0	0	0	7
03	WALKER, Ieasia	g	1-6	0-1	0-0	0	4		0 2	3	3	0	1	29
05	GRANT, Markeshia	g	5-14	1-6	0-2	0	3	3	2 11	0	0	0	2	26
11	SUTTON, La'Keisha	g	4-12	0-2	3-4	2	1	3	3 11	4	2	0	1	35
01	WILSON, Ebony		1-1	0-0	0-0	0	0		0 2	0	0	0	0	4
20	WHITE, Sancheon		0-1	0-0	0-0	2	5	7	3 0	1	2	0	1	22
21	BRUNER, Ashley		0-3	0-0	1-2	3	1		0 1	1	2	0	2	18
23	ROY, Tina		2-3	1-1	0-0	0	0	0	1 5	1	0	0	1	6
24	WELCH, Aleighsa		5-9	0-0	0-3	3	3	6	1 10	0	1	2	1	30
	Team					3	3	6			2			
	Totals		21-56	2-11	5-13	16 3	23 3	39 1	4 49	11	14	2	11	200
3FG FT	i % 1st Half: 14-30 46.7% % 1st Half: 2-7 28.6% % 1st Half: 1-2 50.0% rida 44 ● 11-5, 1-2 \$	2nc 2nc	half: 0	-26 26.9 -4 0.0 -11 36.4	0% Gan		-11	37.5° 18.2° 38.5°	%					Deadball ebounds 2
			Total	3-Ptr		Reb	ounds	s						

			Iotai	3-Ptr		кес	oun	as							
##	Player		FG-FGA	FG-FGA	FT-FTA	Off	Def	Tot	PF	TP	А	то	Blk	Stl	Min
13	Stewart, Azania	f	0-3	0-0	0-1	0	2	2	4	0	2	0	1	2	21
32	George, Jennifer	f	8-10	0-0	0-0	3	8	11	1	16	0	4	6	0	35
10	Bonds, Jaterra	g	3-12	0-3	0-0	0	2	2	4	6	0	4	0	1	34
12	Allen,Deana	g	4-10	0-2	1-1	5	5	10	2	9	3	4	0	2	30
33	Jones,Jordan	g	2-9	0-3	2-3	0	1	1	2	6	2	1	0	0	34
03	Bartley,Lanita		1-2	0-0	0-0	1	5	6	0	2	0	3	0	0	15
14	Madu, Ndidi		0-4	0-0	0-0	0	1	1	1	0	0	0	0	1	14
20	Vilaro Aragones,A		0-0	0-0	0-0	0	0	0	0	0	0	0	0	0	4
23	Shine,Brittany		0-0	0-0	0-0	0	0	0	0	0	0	1	0	0	3
31	Svete,Lily		2-3	1-2	0-0	0	0	0	0	5	0	1	0	0	10
_	Team					3	1	4				2			
	Totals		20-53	1-10	3-5	12	25	37	14	44	7	20	7	6	200
3FC FT	6 % 1st Half:         7-23         30.4%           6 % 1st Half:         0-1         0.0%           6 % 1st Half:         1-2         50.0%	2nc 2nc	i half: 1 i half: 2	-30 43.3 -9 11.1 -3 66.7	% Gan % Gan	ne:	0-53 1-10 3-5	10	.7% .0% .0%						Deadball ebounds 0
	ials: Felicia Grinter, Lawson M				nell										

Technical fouls: South Carolina-None. Florida-None Attendance: 1229

Fast	2nd	Off	In		otal	2nd	1st	Score by periods
sreak	Chance	T/O	Paint	Points	19	18	31	South Carolina
10	4	17 5	30 32	SC UF	14	29	15	Florida
	4 - 3 times. ged - 1 tin		Sco	UF			:06.	Last FG - SC 2nd-00:12, UF 2nd-00 Largest lead - SC by 17 1st-00:46.

2011-12 South Carolina Women's Basketball NCAA Tournament Guide

l

<sup>26 10 5 4</sup> 40 18 18 6 41 Score tied - 3 times. Lead changed - 1 time.



# Official Basketball Box Score -- Game Totals -- Final Statistics South Carolina vs LSU 01/12/12 7:00 PM at Maravich Center (Baton Rouge, LA)



# Official Basketball Box Score -- Game Totals -- Final Statistics #9/8 Kentucky vs #24/rv South Carolina 01/15/12 3 p.m. at Columbia, S.C./Colonial Life Arena



## South Carolina 48 • 14-3 (3-1)

			Total	3-Ptr		Ret	oun	ds							
##	Player		FG-FGA	FG-FGA	FT-FTA	Off	Def	Tot	PF	TP	А	то	Blk	Stl	Min
12	STEPHENS, Charenee	f	0-0	0-0	0-0	2	3	5	3	0	0	2	1	2	23
22	NEWTON, Courtney	f	0-0	0-0	0-0	0	0	0	1	0	0	0	0	0	8
03	WALKER, Ieasia	g	4-16	1-5	0-0	1	7	8	3	9	1	2	0	2	35
05	GRANT, Markeshia	g	1-5	0-4	1-1	2	1	3	2	3	2	7	0	2	18
11	SUTTON, La'Keisha	g	2-7	1-2	5-6	2	1	3	5	10	1	8	0	0	30
01	WILSON, Ebony		0-0	0-0	2-2	1	0	1	0	2	0	0	0	0	5
20	WHITE, Sancheon		3-5	0-1	0-0	0	0	0	3	6	0	1	0	0	16
21	BRUNER, Ashley		1-3	0-0	3-7	1	0	1	3	5	0	2	0	1	17
23	ROY, Tina		0-8	0-7	0-1	3	2	5	2	0	0	0	0	1	18
24	WELCH, Aleighsa		5-10	0-0	3-5	2	5	7	2	13	1	3	0	1	30
	Team					5	1	6	2						
	Totals		16-54	2-19	14-22	19	20	39	26	48	5	25	1	9	200
3FC	6 % 1st Half:         9-25         36.0%           6 % 1st Half:         2-10         20.0%           7 % 1st Half:         7-10         70.0%	2nc	half: 0	29 24.1 -9 0.0 12 58.3	% Gan		6-54 2-19 4-22	10	.6% .5% .6%						Deadball ebounds 2

## LSU 58 • 13-3 (4-0)

			Total	3-Ptr		Reb	oun	ds							
##	Player		FG-FGA	FG-FGA	FT-FTA	Off	Def	Tot	PF	TP	Α	то	Blk	Stl	Min
22	JONES, Courtney	f	3-8	0-0	2-2	2	2	4	1	8	1	3	2	3	29
55	BARRETT, LaSondra	f	3-7	0-0	8-10	1	5	6	3	14	0	0	0	4	27
05	KENNEY, Jeanne	g	0-2	0-0	2-2	0	2	2	4	2	2	2	0	0	25
10	WEBB, Adrienne	g	2-4	0-2	0-0	0	1	1	3	4	0	2	0	0	27
20	HUGHES, Destini	g	3-4	0-0	5-6	0	1	1	4	11	2	4	0	2	24
03	LUTLEY, Bianca		3-6	0-0	1-2	0	1	1	1	7	1	2	0	1	20
12	FORTHAN, Krystal		4-12	0-0	0-1	3	9	12	1	8	0	5	0	4	26
23	McKINNEY, Shanece		0-0	0-0	0-0	0	0	0	1	0	0	0	1	0	2
24	PLAISANCE, Theresa		0-0	0-0	2-2	0	1	1	2	2	0	2	1	1	11
35	TURNBOW, Taylor		1-2	0-0	0-0	0	1	1	0	2	0	1	1	0	9
	Team					3	2	5							
	Totals		19-45	0-2	20-25	9	25	34	20	58	6	21	5	15	200
3FG FT	6 % 1st Half: 0-1 0.0% 2	nc	half: 18	-1 0.0 -23 78.3	% Gan	ne: 1 ne: ne: 2	0-2	0	.2% .0% .0%						Deadball ebounds 2
Tech	nnical fouls: South Carolina-TEA ndance: 4676														

 
 1st
 2nd
 Total

 27
 21
 48

 20
 38
 58
 In Points Paint SC 16 LSU 28 
 Off
 2nd
 Fast

 T/O
 Chance
 Break

 13
 8
 2

 27
 7
 4
 Score by periods Bench 26 19 South Carolina LSU Last FG - SC 2nd-00:08, LSU 2nd-05:05. Largest lead - SC by 10 2nd-19:21, LSU by 13 2nd-02:54. Score tied - 3 times. Lead changed - 4 times.

# Official Basketball Box Score -- Game Totals -- Final Statistics South Carolina vs Auburn 01-19-12 6 p.m. at Auburn, Ala. -- Auburn Arena

Rebounds



### South Carolina 49 • 14-5, 3-3 SEC Total 3-Ptr

			. iotai				Jouin	143							
##	Player		FG-FGA	FG-FGA	FT-FTA	Off	Def	Tot	PF	TP	Α	то	Blk	Stl	Min
12	STEPHENS, Charenee	f	1-5	0-0	0-1	2	0	2	2	2	1	1	1	0	16
03	WALKER, Ieasia	g	3-7	1-1	1-1	2	1	3	1	8	2	1	0	1	26
05	GRANT, Markeshia	g	3-14	3-9	0-0	2	1	3	0	9	1	4	1	0	30
11	SUTTON, La'Keisha	g	1-7	0-2	2-2	0	1	1	2	4	4	3	0	0	28
22	NEWTON, Courtney	g	0-1	0-1	0-0	1	0	1	1	0	0	0	0	1	15
01	WILSON, Ebony		0-1	0-0	0-0	1	2	3	1	0	0	0	0	0	6
20	WHITE, Sancheon		3-9	1-1	0-1	6	7	13	2	7	1	1	0	2	25
21	BRUNER, Ashley		2-7	0-0	4-4	1	5	6	3	8	0	2	0	0	24
23	ROY, Tina		2-5	1-4	0-0	0	0	0	0	5	0	1	0	0	8
24	WELCH, Aleighsa		2-5	0-0	0-0	1	1	2	2	4	0	2	0	0	19
33	IBIAM, Elem		1-2	0-0	0-0	1	1	2	0	2	0	0	0	0	3
	Team					6	0	6							
	Totals		18-63	6-18	7-9	23	19	42	14	49	9	15	2	4	200
3FG	6 % 1st Half: 7-29 24.1% 6 % 1st Half: 3-9 33.3% 7 % 1st Half: 2-2 100.0	2nc		-34 32.4 -9 33.3 -7 71.4	% Gan	ne:	.8-63 6-18 7-9	33	.6% .3% .8%						Deadball ebounds 0

## Auburn 53 • 10-9,2-4 SEC

			Total	3-Ptr		Ret	oun	ds							
##	Player		FG-FGA	FG-FGA	FT-FTA	Off	Def	Tot	PF	TP	Α	то	Blk	Stl	Min
00	Muhammad, Hasina	f	5-10	0-0	1-1	3	2	5	2	11	1	2	2	2	30
14	Alverson, Blanche	f	2-4	2-2	0-0	0	4	4	0	6	0	0	2	2	25
23	Hilliard, Chantel	с	2-7	0-0	2-2	1	2	3	3	6	1	3	2	0	16
03	Ouardad, Najat	g	3-8	1-2	0-0	1	2	3	4	7	6	5	0	3	30
22	Glymph, Camille	g	1-5	0-1	0-0	0	2	2	0	2	1	1	1	0	30
02	Jennings, Morgan		1-2	0-0	0-0	0	0	0	1	2	0	1	0	0	14
04	Simmons, Parrisha		2-4	0-0	0-0	3	4	7	1	4	0	1	0	0	16
25	Williams, Jassany		0-0	0-0	0-0	0	1	1	1	0	0	1	1	0	9
32	Tanner, Tyrese		5-10	0-1	5-6	1	3	4	3	15	4	2	2	0	30
	Team					1	3	4							
	Totals		21-50	3-6	8-9	10	23	33	15	53	13	16	10	7	200
3FG	6 % 1st Half: 2-4 50.0%	2nc		-22 45.5 -2 50.0 -4 100	% Gan	ne:	1-50 3-6 8-9	50	.0% .0% .9%						Deadball ebounds 1,1
Tech Atte	cials: Joe Cunningham (R), Roy nnical fouls: South Carolina-Nor ndance: 2298	ne.		lone.	Morris (l	J2)									

Score by periods	1st	2nd	Total
South Carolina	19	30	49
Auburn	28	25	53
ast FG - SC 2nd-05:31, AU 2nd-02 argest lead - SC by 3 1st-18:49, A		13 2nd	-10:20.

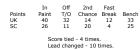
			Total	3-Ptr		Reb	oun	ds							
##	Player		FG-FGA	FG-FGA	FT-FTA	Off	Def	Tot	PF	TP	Α	то	Blk	Stl	Min
10	Henderson, Brittany	F	4-5	0-0	0-0	4	2	6	3	8	0	1	0	0	17
01	Mathies, A'dia g	3	3-8	0-0	2-4	0	2	2	4	8	3	3	3	3	29
13	Goss, Bria g	3	0-6	0-1	3-4	1	1	2	1	3	1	1	0	2	25
24	Smith, Amber g	3	1-8	0-4	7-8	2	2	4	1	9	6	5	1	1	26
32		3	2-3	1-1	0-0	4	2	6	2	5	0	2	1	1	27
03	Riley, Crystal		0-0	0-0	0-0	0	0	0	0	0	0	0	0	0	4
04	Snowden, Keyla		7-15	1-5	0-0	1	2	3	0	15	1	1	0	3	23
10	Pinkett, Bernisha		1-4	0-1	2-2	1	1	2	2	4	0	1	0	0	13
20	Conwright, Maegan		1-3	0-1	0-0	0	0	0	3	2	0	0	0	0	12
23	Walker, Samarie		4-5	0-0	0-0	0	1	1	2	8	0	1	0	2	11
50	Bishop, Azia		2-2	0-0	0-0	0	1	1	3	4	0	2	3	1	13
	Team					2	1	3				1			
	Totals		25-59	2-13	14-18	15	15	30	21	66	11	18	8	13	200
Totals         22-59         2-13         14-16         15         15         30         21         60         11         18         8         13         200           FG % 1st Half:         13-28         46.4%         2nd half:         12-31         38.7%         Game:         25-59         42.4%         Deadball           SFG % 1st Half:         0-5         0.0%         2nd half:         28-26%         Game:         2-13         15.4%         Rebounds           FT % 1st Half:         2-3         66.7%         2nd half:         12-15         80.0%         Game:         14-18         77.8%         2,3															ebounds

			Total	3-Ptr		Reb	oun	ds							
##	Player		FG-FGA	FG-FGA	FT-FTA	Off [	Def	Tot	PF	TP	Α	то	Blk	Stl	Min
12	STEPHENS, Charenee	f	0-0	0-0	0-0	4	4	8	1	0	0	0	2	0	23
21	BRUNER, Ashley	f	3-5	0-0	1-7	2	2	4	3	7	1	6	1	2	28
03	WALKER, Ieasia	g	4-13	3-6	3-3	3	3	6	4	14	5	7	1	3	38
05	GRANT, Markeshia	g	0-5	0-2	0-0	0	1	1	2	0	1	3	0	1	15
11	SUTTON, La'Keisha	g	5-9	0-1	2-2	1	3	4	5	12	2	8	1	2	34
01	WILSON, Ebony		0-1	0-0	0-0	0	1	1	1	0	0	0	0	0	7
20	WHITE, Sancheon		3-7	2-2	1-2	1	2	3	3	9	0	1	0	2	22
23	ROY, Tina		1-4	1-4	2-3	1	0	1	0	5	0	0	0	0	2
24	WELCH, Aleighsa		4-8	0-0	3-7	4	3	7	1	11	0	3	0	0	31
	Team					3	2	5				1			
	Totals		20-52	6-15	12-24	19	21	40	20	58	9	29	5	10	200
FG % 1st Half: 10-27 37.0% 2nd half: 10-25 40.0% Game: 20-52 38.5% Deadba												Deadball ebounds 7			
Offic	ials: Eric J. Brewton, Kelly Jo	hnso	n, Kevin I	Pethtel											

Umcials: Eric J. Brewton, Kelly Johnson, Kevin Pethtel Technical fouls: #9/8 Kentucky-None. #24/rv South Carolina-None. Attendance: 4655

Score by periods	1st	2nd	Total
#9/8 Kentucky	28	38	66
#24/rv South Carolina	29	29	58

Last FG - UK 2nd-03:03, SC 2nd-00:25. Largest lead - UK by 8 2nd-00:49, SC by 9 2nd-10:01.





Official Basketball Box Score -- Game Totals -- Final Statistics South Carolina vs #25/22 Vanderbilt 01/22/12 12:32 p.m. at Nashville, Tenn. (Memorial Gymnasium)



## South Carolina 65 • 15-5, 4-3 SEC

			Total	3-Ptr		Reb	oun	ds							
##	Player		FG-FGA	FG-FGA	FT-FTA	Off [	Def	Tot	PF	TP	Α	то	Blk	Stl	Min
12	STEPHENS, Charenee	f	4-6	0-0	1-1	2	1	3	5	9	0	0	2	1	29
03	WALKER, Ieasia	g	2-9	1-6	3-4	2	4	6	2	8	3	5	1	2	42
05	GRANT, Markeshia	g	2-10	2-10	4-4	1	3	4	0	10	1	1	1	0	33
11	SUTTON, La'Keisha	g	7-14	4-5	2-2	1	1	2	2	20	6	4	0	1	43
22	NEWTON, Courtney	g	0-0	0-0	0-0	1	0	1	2	0	0	0	0	0	6
01	WILSON, Ebony		0-0	0-0	0-0	0	0	0	0	0	0	0	0	0	2
20	WHITE, Sancheon		1-4	1-1	0-0	1	5	6	3	3	2	1	0	1	16
21	BRUNER, Ashley		1-8	0-0	2-6	3	1	4	1	4	1	1	1	1	22
24	WELCH, Aleighsa		3-9	0-0	5-7	4	5	9	3	11	1	2	2	0	30
33	IBIAM, Elem		0-0	0-0	0-0	1	0	1	0	0	0	0	0	0	2
	Team					2	3	5							
	Totals		20-60	8-22	17-24	18	23	41	18	65	14	14	7	6	225
	% 1st Half: 8-28 28.6% % 1st Half: 5-12 41.7%	1-6 1-3		6.7% 3.3%		Game: Game:			33.39 36.49		Deadball ebounds				
FT	% 1st Half: 6-9 66.7%	2nc	i half: 5	-7 71.4	1% OT:	6-8	7	5.0%	6	Same:	17-	24	70.8%	6	5
#2	5/22 Vanderbilt 60 •	14-	5, 2-4	SEC											
			Total	3-Ptr		Reb	oun	ds							

		Total	510			boui	143							
##	Player	FG-FGA	FG-FGA	FT-FTA	Off	Def	Tot	PF	TP	Α	то	Blk	Stl	Min
34	CLARKE, Tiffany f	5-9	0-0	5-8	4	3	7	5	15	2	3	4	0	32
21	HOLZER, Stephanie c	2-6	0-0	3-3	5	10	15	5	7	1	4	3	1	29
05	SCHRANN, Kady g	4-11	0-3	0-0	0	1	1	1	8	1	0	0	2	40
10	FOGGIE, Christina g	4-12	1-4	7-7	2	2	4	2	16	2	2	0	2	37
11	LISTER, Jasmine g	4-12	2-7	2-2	0	1	1	2	12	2	2	0	0	43
12	COLEMAN, Jordan	0-1	0-0	0-0	0	0	0	1	0	1	0	0	0	2
30	BROWN, Elan	0-2	0-1	0-0	1	1	2	3	0	0	0	0	0	21
32	SMITH, Gabby	0-2	0-2	0-0	0	2	2	1	0	0	3	0	0	17
55	WATKINS, Clair	1-3	0-0	0-0	1	0	1	1	2	0	1	0	0	4
	Team				3	3	6							
	Totals	20-58	3-17	17-20	16	23	39	21	60	9	15	7	5	225

 FG % 1st Half:
 10-25
 40.0%
 2nd half:
 9-27
 33.3%
 OT:
 1-6
 16.7%
 Game:
 20-58
 34.5%
 Deadball

 3FG % 1st Half:
 1-7
 14.3%
 2nd half:
 2-6
 33.3%
 OT:
 0-4
 0.0%
 Game:
 3-17
 17.6%
 Rebounds

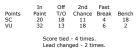
 FT % 1st Half:
 0-0
 0.0%
 2nd half:
 15-17
 88.2%
 OT:
 2-3
 66.7%
 Game:
 17-20
 85.0%
 2,1

Officials: Beverly Roberts, Mary Day, Bonita Spence Technical fouls: South Carolina-None. #25/22 Vanderbilt-None. Attendance: 5138

 
 Score by periods
 1st
 2nd
 OT
 Total

 South Carolina
 27
 29
 9
 65

 #25/22 Vanderbilt
 21
 35
 4
 60
 Last FG - SC OT-04:40, VU OT-04:22. Largest lead - SC by 9 2nd-18:32, VU by 8 1st-08:02.





## Player

22 25

03

30 32

05

11 14

15

20

21 23 42

12

03

05 11

22 00

01 20

21 23

24

30

33

12 21

03

05

11

20

23

24

11 40

25

05

10

04

13

15

21

Ole Miss 43 • 12-9, 2-6 SEC

Byrd, Nikki Marbra, Courtney

McFarland, Valencia McFarland, Valencia Hameth, Whitney Faleru, Tia Trotter, Jasmine Jenkins, Kenyotta McFerrin, Maggie Hone Pa'Sonna

Hope, Pa'Sonna Singletary, Amber

McCray, Danielle Laws, LaTosha Jackson, Monique

STEPHENS, Charenee

WALKER, Ieasia GRANT, Markeshia

SUTTON, La'Keisha

NEWTON, Courtney SELLERS, Imani

Team Totals

Player

# Official Basketball Box Score -- Game Totals -- Final Statistics Ole Miss vs South Carolina 01/26/12 7 p.m. at Columbia, S.C./Colonial Life Arena

FG-FGA FG-FGA FT-FTA Off Def Tot

3-4 0-0

2-2 0-0 2-2

0-0 0-0 0-0

0-0 0-0 0 0 0 0

0-0 0-0 0-0 0 0 0

7-8

FG-FGA FG-FGA FT-FTA Off Def Tot

0-0 0-0 0-0 0-0

0-0

Game: Game: 2-7 7-8 28.6% 87.5%

0-0 0-0

0-1 2-6 0-0

0-0 0-0 0-0

0-0 0-0

0-0 0-0 0-0

3-Ptr

0-0

0-1 4-7

5-7

0-1 0-0 0-0

0-0

Rehounds

0

4 0 0

25

Game: 17-48 35.4%

Rebounds

3 4 3

2

2

1 0 2

0

2 0 0

0

0

4 0 0 

1 32

3 0

0

0 0

0

PF TΡ

3

0 12

0 6 12

1 0 0

0

6 43

PF ΤР

4 2 1

1

0

8 0

9 0 0 0

4 0 0

4 1 7 2 2 1 0

20

17

0 0

0 0 0

0

0

302 4
2
2

0 0

0 0

0 0 3

0

6 19 4

A TO Blk Stl

3

0 0 0

A TO BIK StI

1 1

1 0

0

0 2 0

Q

2nd Fast Chance Break 4 8 12 4

A TO Blk Stl Min

4 2

A TO Blk Stl Min

> 2 3 0 26

3 0

1 1 0

0

6

0 35

0 0 0

2 0

3 0 4 0 0 0

0 0 1 0 0 0 0

1

0 2 0

7 11

32 22 38

34 38

5

26

7 200

Deadball Rebounds 5

8

40 24 17

31

10

Deadball Rebounds

0 200

9

0

1

1 2 0

9

0 1 1

3 0

1

0

Total 3-Ptr

3-10 0-0

2-8 5-10

0-0 0-1 0-1

0-0 0-2

2-6 0-0 0-0

17-48 2-7

Total

2-4 1-7 8-15 6-15

f

g g g

g 0-1 0-0

g g g 5-10

 FG % 1st Half:
 7-28
 25.0%
 2nd half:
 10-20
 50.0%

 3FG % 1st Half:
 2-4
 50.0%
 2nd half:
 0-3
 0.0%

 FT % 1st Half:
 0-0
 0.0%
 2nd half:
 7-8
 87.5%

South Carolina 61 • 16-5, 5-3 SEC



# Official Basketball Box Score -- Game Totals -- Final Statistics



Min

29 19

4 5

5 9 5

21

Min

19 15 23

14

### Mississippi State vs South Carolina 01/29/12 2 p.m. at Columbia, S.C./Colonial Life Arena Mississippi State 43 • 13-8, 3-5 SEC Total 3-Ptr Rehounds FG-FGA FG-FGA FT-FTA Off Def Tot PF Min ## Player TP A TO Blk Stl Martha Alwal Catina Bett 3-9 3-4 31 6 0-0 0-0 0-0 0-0 6 6 0 5 0 0 1 10 34 6 0 3 0 1 0-2 0-2 0-3 0-0 3-5 2-4 03 Diamber Johnson 1-11 0 34 33 36 1 2 19 1 1 0 0 0 0 0 1 3 1 1 0 g g g 1 3 1 7 3 0 1-11 8-19 0-6 0-0 0-1 0-4 0-0 0-0 0 6 04 14 Porsha Porter 4 Kendra Grant 14 Kendra Grant 01 Danielle Rector 02 Darriel Gaynor 11 Katia May 12 Candace Foster 15 Brittany Young 20 Shamia Robinson 21 Jerica James 23 Carnecia Williams 25 Ashley Brown Tame Tame 0-0 0-0 0-0 0-0 0-0 0-0 0 0 0 0 0 0 0 1 0 0 1 1 0 0 0 0 00000 0 1 0 0 6 0-0 0-0 0-0 0-0 0 0 0 0 0 0 1 28 2 6 1-3 1-1 0-2 2-2 0-1 0-0 0-0 0-0 0-0 0-0 0-0 0-0 0 1 0 2 0 0 0 0 0 0 0 0 5 3 0 6 3 1 3 2 2 0 4 1 1 0 0 0 4 0 1 1 4 200 Team Totals 5-9 17 7 40 16 23 6 200 19-62 0-8 43 6 16 2 Deadball Rebounds 2 Game: 19-62 30.6% Game: 0-8 0.0% Game: 5-9 55.6% FG % 1st Half: 11-28 39.3% 2nd half: 8-34 23.5% 3FG % 1st Half: 0-3 0.0% 2nd half: 0-5 0.0% FT % 1st Half: 0-3 0.0% 2nd half: 5-6 83.3% Deadball Rebounds 2 South Carolina 69 • 17-5, 6-3 SEC 3-Ptr Min Total Rebounds FG-FGA FG-FGA FT-FTA Off Def Tot TP ## Player PF A TO Blk Stl 17 I I 2 1 1 2 1 2 2 0 2 1 2 0 2 3 0 2 1 0 0 1 0 0 1 0 0 1 0 0 0 0 0 1 0 0 1 0 0 1 0 0 1 0 0 1 0 0 THEYET STEPHENS, Charenee BRUNER, Ashley WALKER, Ieasia GRANT, Markeshia SUTTON, La'Keisha SELLERS, Imani WILCON Ebary 30 25 32 3-3 1-5 2-5 0-0 0-0 0-1 3-7 1-3 0-0 3-5 0-0 0 2 3 6 5 4 1 2 3 4 5 2 2 0 0 4 0 5 0 6 1 2 6 4 2 0-0 0-0 2-4 0-1 0 2 0 0 15 17 6-11 8-14 1 q 7 a 0-2 0-1 1-2 2-8 3-3 00 01 0-2 0-0 0 1 2 1 WILSON, Ebony WHITE, Sancheon ROY, Tina WELCH, Aleighsa 20 0-1 1-6 0-0 1-2 0-0 0-0 20 23 24 1 0 0 20 0 0 1 1 4 0 4 0 4 3 5 6 0 6 6 25 0 1 30 DECHEVA, Pamela 0-0 2-3 0-0 0-0 0-0 2-2 0 2 0 0 0 33 IBIAM, Elem 8 Team Totals 28-57 5-20 8-14 9 200 200 27 34 13 69 17 11 FG % 1st Half: 13-30 43.3% 2nd half: 15-27 55.6% 3FG % 1st Half: 1-9 11.1% 2nd half: 4-11 36.4% FT % 1st Half: 3-5 60.0% 2nd half: 5-9 55.6% Game: Game: Game: 28-57 49.1% 5-20 25.0% 8-14 57.1% Deadball Rebounds 1,1 Rebounds 5,1 Officials: Amy Bonner, Bill Larance, Frank Steratore Technical fouls: Mississippi State-None. South Carolina-None Attendance: 2279 1st 2nd Total 22 21 43 30 39 69 Off 2nd Fast T/O Chance Break Bench 4 3 2 8 17 10 21 22 Score by periods In Paint 28 36 Points MS SC Bench Mississippi State 4 18 South Carolina

Last FG - MS 2nd-01:20, SC 2nd-02:54. Largest lead - MS by 2 1st-19:27, SC by 32 2nd-05:13.

Score tied - 1 time. Lead changed - 1 time. Official Basketball Box Score -- Game Totals -- Final Statistics #24 SOUTH CAROLINA vs Arkansas



## #24 SOUTH CAROLINA 47 • 18-6, 7-4 SEC

			Total	3-Ptr		Rel	ooun	ds							
##	Player		FG-FGA	FG-FGA	FT-FTA	Off	Def	Tot	PF	TP	Α	то	Blk	Stl	Min
12	STEPHENS, Charenee	f	1-3	0-0	0-0	1	4	5	3	2	0	3	3	0	18
22	NEWTON, Courtney	f	0-0	0-0	0-0	1	0	1	0	0	0	0	0	0	4
03	WALKER, Ieasia	g	4-13	1-7	2-3	0	2	2	3	11	3	3	1	0	31
05	GRANT, Markeshia	g	3-6	2-2	1-2	1	1	2	3	9	0	4	0	0	22
11	SUTTON, La'Keisha	g	0-3	0-0	2-2	0	0	0	2	2	2	2	0	2	31
00	SELLERS, Imani		1-3	0-1	0-1	0	2	2	0	2	0	0	0	0	4
01	WILSON, Ebony		0-0	0-0	0-0	1	0	1	1	0	0	0	0	0	9
20	WHITE, Sancheon		2-2	0-0	0-0	0	0	0	1	4	0	3	0	1	16
21	BRUNER, Ashley		2-6	0-0	1-3	2	3	5	1	5	0	3	1	0	17
23	ROY, Tina		1-6	1-5	0-3	1	1	2	3	3	1	1	0	1	16
24	WELCH, Aleighsa		3-3	0-0	1-1	3	2	5	1	7	1	4	0	1	21
30	DECHEVA, Pamela		0-2	0-2	0-0	0	1	1	0	0	0	0	0	0	4
33	IBIAM, Elem		0-1	0-0	2-3	2	2	4	1	2	1	0	0	0	7
	Team					2	2	4							
	Totals		17-48	4-17	9-18	14	20	34	19	47	8	23	5	5	200
3FC	6 % 1st Half: 6-23 26.1% 6 % 1st Half: 2-8 25.0% 7 % 1st Half: 3-8 37.5%	2nc		-25 44.0 -9 22.2 10 60.0	% Gan	ne:	.7-48 4-17 9-18	23	.4% .5% .0%						Deadball ebounds 4

02-09-12 7 p.m. at Fayetteville, Ark. (Bud Walton Arena)

## Arkansas 68 • 18-5, 7-4 SEC

			Total	3-Ptr		Ret	ooun	ds							
##	Player		FG-FGA	FG-FGA	FT-FTA	Off	Def	Tot	PF	TP	Α	то	Blk	Stl	Min
04	WATKINS, Sarah	f	4-10	0-2	1-2	0	2	2	3	9	0	2	3	0	33
12	DANIELS, Ashley	f	6-14	0-0	1-2	3	6	9	2	13	2	4	1	3	35
21	ROBINSON, Dominique	f	3-7	0-1	6-6	3	1	4	2	12	0	0	0	1	19
22	RICKETTS, C'eira	g	6-11	0-0	4-7	2	5	7	3	16	7	1	1	3	34
33	HARRIS, Lyndsay	g	0-0	0-0	0-0	1	0	1	3	0	0	2	0	0	10
01	PEAK, Keira	*	4-7	0-0	1-2	2	2	4	3	9	1	1	0	2	22
02	HATCHER, Kelsey		0-0	0-0	0-0	0	0	0	0	0	0	0	0	0	2
03	TOWNSEND, Jamesha		0-0	0-0	0-0	0	0	0	0	0	0	0	0	0	2
11	BERNA, Calli		2-3	2-3	0-2	0	0	0	1	6	2	2	0	6	30
13	INMAN, Julie		0-0	0-0	0-0	0	1	1	0	0	0	1	0	0	1
14	GATLING, Erin		1-1	0-0	1-2	0	2	2	0	3	0	0	0	0	2
24	WILLIAMS, Quistelle		0-1	0-0	0-0	0	2	2	1	0	1	1	1	0	10
	Team					1	1	2							
	Totals		26-54	2-6	14-23	12	22	34	18	68	13	14	6	15	200
3FG	6 % 1st Half: 13-23 56.5% 6 % 1st Half: 1-3 33.3%	2nd		-3 33.3	% Gan		2-6	33	.3%						Deadball ebounds
FT	% 1st Half: 6-8 75.0%	2nc	d half: 8-	15 53.3	% Gan	ne: 1	4-23	60	.9%						5
	ials: Scott Yarbrough, Camero														

Officials: Scott Yarbrough, Cameron Inouye, Roy Guibeyan Technical fouls: #24 SOUTH CAROLINA-None. Arkansas-None. Attendance: 1508 Estimated Actual Attendance: 953

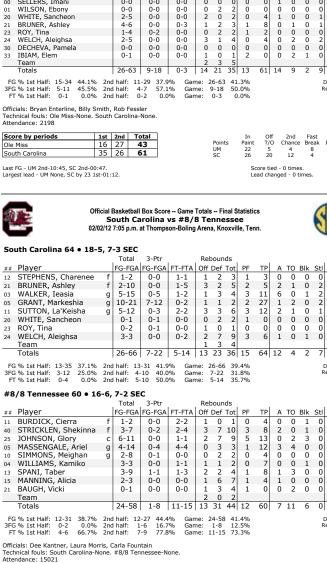
Last FG - SC 2nd-02:02, AR 2nd-01:33. Laroest lead - SC by 3 1st-18:16, AR by 23 2nd-15:47.

1st 2nd Total 17 30 **47** 33 35 **68** 

Score by periods

#24 SOUTH CAROLINA

	In	Off	2nd	Fast	
Points	Paint	T/O	Chance	Break	Bench
SC	22	8	10	2	23
AR	34	26	12	8	9
			- 0 times ged - 1 ti		



UT's

o fouls out @ 12.0/2	1st	2nd	Total		In	Off	2nd	Fast	
h Carolina	29	35	64	Points	Paint	T/O	Chance	Break	
Tennessee	28	32	60	SC UT	24 36	9 6	14 12	4 4	1
tt FG - SC 2nd-02:15, UT 2nd-03 gest lead - SC by 5 1st-16:18, U		2nd-0	15:02.				- 5 times ged - 10		



# Official Basketball Box Score -- Game Totals -- Final Statistics Florida vs #24/24 South Carolina 02/12/12 5 p.m. at Columbia, S.C./Colonial Life Arena



# Official Basketball Box Score -- Game Totals -- Final Statistics #18/15 Georgia vs #25/- South Carolina 02/16/12 7 p.m. at Columbia, S.C./Colonial Life Arena



### Florida 58 • 16-9, 6-6 Total 3-Ptr Rebounds A TO Blk 4 1 0 0 2 4 2 5 0 0 3 0 ##Player14Madu,Ndidi13Stewart,Azania FG-FGA FG-FGA FT-FTA Off Def Tot PF TΡ A TO Blk Stl 4 1 0 0 0 2 4 2 2 5 0 2 0 3 0 1 3 3 0 3 0 0 0 0 0 0 0 0 0 0 0 0 0 1 0 0 0 1 0 0 0 1 0 0 0 1 0 0 2 1 2 0 Stl Min 0 1 1 2 1 3 3 5 8 0 0 0 1-3 3-6 0-1 0-0 0-0 0-0 2 18 28 1 2 2 2 с 2 6 2 10 2 3 4 3 2 14 0 0 0 3 0 0 2 17 Bartley,Lanita Bonds,Jaterra 3-8 1-6 1-7 6-12 0-2 1-1 4-4 0-0 30 23 34 26 03 g g g 10 Jones, Jordan Allen, Deana Vilaro Aragones, A Shine, Brittany Svete, Lily 1-5 1-4 0-0 1-1 0-1 0-1 1-4 0-0 0-0 0-0 33 12 0 0 0 3 0 0 2 17 0-0 1-2 0-1 2 4 3 20 23 31 32 George, Jennifer 32 7-11 0-0 3-4 23-56 4-15 8-13 13 23 36 15 Team 58 12 16 6 8 200 Totals FG % 1st Half: 13-29 44.8% 2nd half: 10-27 37.0% Game: 23-56 41.1% 3FG % 1st Half: 2-8 25.0% 2nd half: 2-7 28.6% Game: 4-15 26.7% FT % 1st Half: 5-7 71.4% 2nd half: 3-6 50.0% Game: 8-13 61.5% Deadball Rebounds 1,1

## #24/24 South Carolina 62 • 19-6, 8-4

Total 3-Ptr Rebounds															
##	Player		FG-FGA	FG-FGA	FT-FTA	Off I	Def	Tot	PF	TP	Α	то	Blk	Stl	Min
12	STEPHENS, Charenee	f	1-5	0-0	0-0	3	4	7	0	2	1	0	0	3	27
24	WELCH, Aleighsa	f	1-4	0-0	0-2	4	3	7	1	2	1	3	2	2	28
03	WALKER, Ieasia	g	4-10	0-1	2-3	0	4	4	2	10	5	3	1	1	34
05	GRANT, Markeshia	g	7-13	5-6	1-2	1	2	3	1	20	0	0	1	0	31
11	SUTTON, La'Keisha	g	3-8	0-1	3-5	1	1	2	2	9	2	4	1	1	32
20	WHITE, Sancheon		2-4	0-0	0-0	0	1	1	2	4	1	0	0	0	10
21	BRUNER, Ashley		2-5	0-0	0-0	0	4	4	2	4	0	1	0	0	21
22	NEWTON, Courtney		0-0	0-0	0-0	0	1	1	1	0	0	1	0	0	4
23	ROY, Tina	3-5	0-1	0	0	0	0	11	1	0	0	0	13		
	Team					5	2	7				1			
	Totals		24-58	8-13	6-13	14	22	36	11	62	11	13	5	7	200
Totals           24-58         8-13           6-13           14         22         36         11         62         11         13         5         7         200           FG % 1st Half:         17-33         51.5%         2nd half:         7-25         28.0%         Game:         24-58         41.4%         Deadhall           GFG % 1st Half:         7-10         700%         2nd half:         1-3         33.3%         Game:         24-58         41.4%         Deadhall           GFG % 1st Half:         2-3         66.7%         2nd half:         4-10         33.3%         Game:         8-13         61.2%         5         7         Deadhall           Rebounds         67.7%         2nd half:         4-10         34.0%         Game:         6-13         46.2%         5         5         3.2           Officials: Beverly Roberts, Bruce Morris, Gina Cross         Technical fouls: Florida-None. #24/24 South Carolina-None.         Attendance: 6517         5 <t< td=""></t<>															
Sco	re by periods	1st	2nd To	otal					In	0	ff	2nd	Fa	st	

Score by periods	1st	2nd	Total
Florida	33	25	58
#24/24 South Carolina	43	19	62
st FG - UF 2nd-02:04, SC 2 rgest lead - UF by 2 1st-19:		.2 1st-	01:40.

I				Total	3-Ptr		Re	bour	nds							
I	##	Player		FG-FGA	FG-FGA	FT-FTA	Off	Def	Tot	PF	TP	Α	то	Blk	Stl	Min
I	03	Armstrong, Anne Marie	f	3-4	0-0	4-4	0	7	7	3	10	1	1	5	2	40
I	12	Hassell, Jasmine	f	8-13	0-0	2-2	2	5	7	2	18	0	5	0	0	33
I	01	Miller,Khaalidah	g	4-8	2-4	1-2	0	1	1	2	11	6	3	0	0	40
I	10	James, Jasmine	g	3-11	0-1	1-1	3	5	8	4	7	2	3	0	0	40
I	11	Mitchell, Meredith	g	7-14	0-2	1-5	0	4	4	4	15	2	0	0	2	40
I	23	Willis,Tamika		0-0	0-0	0-0	1	1	2	0	0	0	1	0	0	6
I	31	Ford,Erika		0-0	0-0	0-0	0	0	0	0	0	0	0	0	0	1
I		Team					2	1	3							
I		Totals		25-50	2-7	9-14	8	24	32	15	61	11	13	5	4	200
	3FC	6 % 1st Half: 2-5 40.0%	2nc		-23 56.5 -2 0.0 -8 75.0	% Gan	ne:	25-50 2-7 9-14	28	.0% .6% .3%						Deadball ebounds 2

## #25/- South Carolina 59 • 19-7, 8-5

#18/15 Georgia 61 • 20-6, 9-4

			Total	3-Ptr		Rel	bour	ds							
##	Player		FG-FGA	FG-FGA	FT-FTA	Off	Def	Tot	PF	TP	А	то	Blk	Stl	Min
12	STEPHENS, Charenee	f	3-5	0-0	1-2	4	7	11	2	7	3	1	0	2	30
24	WELCH, Aleighsa	f	2-6	0-0	1-4	4	1	5	1	5	1	2	1	0	24
03	WALKER, Ieasia	g	3-15	1-4	2-2	1	5	6	4	9	5	2	1	1	34
05	GRANT, Markeshia	g	3-10	3-10	2-3	0	3	3	1	11	2	0	0	0	37
11	SUTTON, La'Keisha	g	7-15	3-5	3-3	0	2	2	0	20	3	3	0	1	35
20	WHITE, Sancheon	-	0-0	0-0	0-0	1	0	1	1	0	0	1	0	0	8
21	BRUNER, Ashley		2-3	0-0	0-0	3	0	3	1	4	0	1	0	0	21
22	NEWTON, Courtney		0-0	0-0	0-0	0	1	1	0	0	0	0	0	0	3
23	ROY, Tina		1-5	1-4	0-0	0	1	1	0	3	0	0	0	0	7
33	IBIAM, Elem		0-0	0-0	0-0	0	0	0	0	0	0	0	0	0	1
	Team					1	0	1							
	Totals		21-59	8-23	9-14	14	20	34	10	59	14	10	2	4	200
3FC	6 % 1st Half: 12-31 38.7% 6 % 1st Half: 6-16 37.5% 7 % 1st Half: 1-1 100.0	2nc	half: 2	-28 32.1 -7 28.6 -13 61.5	6% Gan	ne:	21-59 8-23 9-14	34	.6% .8% .3%						Deadball tebounds 5

FT % 1st Half: 1-1 100.0 2nd half: 8-13 61.5% Game: 9-14 64.3%

Officials: Bob Trammell, Lisa Mattingly, Tina Napier Technical fous: #18/15 Georgia-None. #25/- South Carolina-None.

Attendance: 2835			
Score by periods	1st	2nd	Total
#18/15 Georgia	29	32	61
#25/- South Carolina	31	28	59

Points GA SC	In Paint 38 20	Off T/O 10 13	2nd Chance 7 15	Fast Break 6 4	Bench 0 7	
			- 5 times			

Last FG - GA 2nd-01:25, SC 2nd-01:37. Largest lead - GA by 8 2nd-09:25, SC by 9 1st-16:33.

#25/- South Carolina





# Official Basketball Box Score -- Game Totals -- Final Statistics South Carolina vs Alabama 02/19/12 2 p.m. at Tuscaloosa, Ala. (Foster Auditorium)



5 7 200

4

10

Deadball Rebounds 4

# Official Basketball Box Score -- Game Totals -- Final Statistics SOUTH CAROLINA vs #13/10 KENTUCKY 02/23/12 7:00 PM at Memorial Coliseum, Lexington, KY SOUTH CAROLINA 50 • 20-8, 9-6

			Total	3-Ptr		Ret	oun	ds							
##	Player		FG-FGA	FG-FGA	FT-FTA	Off	Def	Tot	PF	TP	Α	то	Blk	Stl	Min
12	STEPHENS, Charenee	f	5-8	0-0	0-0	2	3	5	2	10	0	3	1	1	29
03	WALKER, Ieasia	g	2-9	0-2	1-2	0	3	3	2	5	4	4	0	1	33
05	GRANT, Markeshia	g	3-9	0-2	0-0	1	3	4	1	6	1	4	0	0	34
11	SUTTON, La'Keisha	g	6-13	0-0	2-2	3	3	6	2	14	0	4	1	1	37
22	NEWTON, Courtney	g	0-2	0-2	0-0	0	2	2	3	0	1	0	0	0	24
01	WILSON, Ebony		1-1	0-0	0-0	0	0	0	2	2	0	1	0	0	11
20	WHITE, Sancheon		0-2	0-1	0-0	0	0	0	0	0	0	2		1	6
21	BRUNER, Ashley		6-8	0-0	1-6	6	5	11		13	1	3		0	23
23	ROY, Tina		0-0	0-0	0-0	0	0	0	0	0	0	0	0	0	0+
33	IBIAM, Elem		0-0	0-0	0-0	0	1	1	0	0	0	0	0	0	3
	Team					0	3	3							
	Totals		23-52	0-7	4-10	12	23	35	15	50	7	21	2	4	200
3FG FT	6 % 1st Half: 10-28 35.7% 6 % 1st Half: 0-4 0.0% 7 % 1st Half: 1-2 50.0%	2nc 2nc	I half: 0 I half: 3	-24 54.2 -3 0.0 -8 37.5	% Gan	ne:	:3-52 0-7 4-10	0	.2% 1.0% 1.0%						Deadball ebounds 3
#1	3/10 KENTUCKY 53 •	23	-5, 12-3	3											

			Total	3-Ptr		Reb	ooun	ds							
##	Player		FG-FGA	FG-FGA	FT-FTA	Off	Def	Tot	PF	TP	Α	то	Blk	Stl	Min
23	Walker, Samarie	f	2-7	0-0	1-2	3	2	5	4	5	0	4	1	2	32
32	Evans, Kastine	f	1-3	1-2	0-0	0	0	0	0	3	1	0	0	1	22
01	Mathies, A'dia	g	8-17	0-2	5-5	1	5	6	2	21	2	1	0	2	38
13	Goss, Bria	g	6-11	0-2	2-3	1	1	2	2	14	0	2	0	1	32
24	Smith, Amber	g	0-1	0-0	0-0	0	0	0	0	0	1	1	0	0	3
03	Riley, Crystal		0-0	0-0	0-0	0	0	0	0	0	0	0	0	0	4
04	Snowden, Keyla		0-3	0-2	0-0	0	2	2	2	0	0	0	0	0	19
10	Pinkett, Bernisha		0-0	0-0	0-0	0	1	1	1	0	0	0	0	0	9
20	Conwright, Maegan		3-9	0-1	2-2	3	4	7	0	8	0	4	0	1	34
31	Drake, Samantha		0-0	0-0	2-2	0	1	1	0	2	1	1	0	0	5
40	Henderson, Brittany		0-0	0-0	0-0	0	1	1	0	0	0	0	0	0	2
	Team					1	2	3				1			
	Totals		20-51	1-9	12-14	9	19	28	11	53	5	14	1	7	200
3FC	6 % 1st Half: 8-24 33.3% 6 % 1st Half: 1-4 25.0% 7 % 1st Half: 6-7 85.7%	2nd	i half: C	2-27 44.4 1-5 0.0	0% Gan	ne:	0-51 1-9 2-14	11	.2% .1% .7%						Deadball ebounds 1,1

Officials: Dennis Demayo, Beverly Roberts, Maj Forsberg Technical fouls: SOUTH CAROLINA-None. #13/10 KENTUCKY-TEAM. Attendance: 7062

Score by periods 1st 2n	d Total
SOUTH CAROLINA 21 29	50
#13/10 KENTUCKY 23 30	) 53

		Total	3-Ptr		Rel	oour	ids _				
##	Player	FG-FGA	FG-FGA	FT-FTA	Off	Def	Tot	PF	TP	Α	TO E
03	WALKER, Ieasia *	1-4	0-0	8-10	0	4	4	2	10	4	3
05	GRANT, Markeshia *	4-8	3-4	0-0	0	1	1	2	11	2	2
11	SUTTON, La'Keisha *	5-7	1-2	2-3	1	6	7	0	13	2	5
12	STEPHENS, Charenee *	3-4	0-0	0-2	0	5	5	2	6	1	2
22	NEWTON, Courtney *	1-2	1-2	0-0	1	1	2	2	3	0	1
01	WILSON, Ebony	1-2	0-0	2-2	1	1	2	2	4	0	1
20	WHITE, Sancheon	0-1	0-0	0-2	0	0	0	1	0	0	2
21	BRUNER, Ashley	4-7	0-0	0-2	0	2	2	3	8	1	3
23	ROY, Tina	0-1	0-1	0-0	0	0	0	1	0	0	1
24	WELCH, Aleighsa	4-6	0-0	1-1	1	4	5	2	9	1	1
33	IBIAM, Elem	2-3	0-0	1-1	1	3	4	1	5	0	0
	Team				1	4	5				
	Totals	25-45	5-9	14-23	6	31	37	18	69	11	21

 FG % 1st Half:
 15-29
 51.7%
 2nd half:
 10-16
 62.5%
 Game:
 25-45
 55.6%

 3FG % 1st Half:
 3-5
 60.0%
 2nd half:
 2-4
 50.0%
 Game:
 59
 55.6%

 FT % 1st Half:
 5-7
 71.4%
 2nd half:
 9-16
 56.3%
 Game:
 14-23
 60.9%

## Alabama 55 • 12-16, 2-12 SEC

South Carolina 69 • 20-7, 9-5 SEC

Ala	ibama 55 • 12-16, 2-1	25	EC												
			Total	3-Ptr		Reb	ooun	ds							
##	Player		FG-FGA	FG-FGA	FT-FTA	Off	Def	Tot	PF	TP	А	то	Blk	Stl	Min
03	Robinson, Jasmine	*	5-12	1-3	6-8	2	0	2	0	17	0	1	0	2	35
10	Perkins, Meghan	*	2-8	0-1	5-6	2	4	6	5	9	0	2	1	1	36
21	Crosby, Kyra	*	5-20	0-0	1-2	7	3	10	3	11	2	4	0	1	36
22	Lee, Khristin	*	3-9	0-0	1-3	6	2	8	4	7	3	5	0	4	31
33	Merritt, Jessica	*	2-6	0-0	2-2	1	4	5	2	6	1	0	1	0	28
05	Farmer, Celiscia		1-4	0-0	0-0	0	1	1	3	2	0	0	0	1	8
12	Myers, Shafontaye		1-10	1-7	0-0	2	2	4	1	3	1	2	0	4	26
	Team					2	3	5							
	Totals		19-69	2-11	15-21	22	19	41	18	55	7	14	2	13	200
3FG FT	6 % 1st Half: 11-34 32.4% 6 % 1st Half: 0-3 0.0% 7 % 1st Half: 4-5 80.0%	2nc 2nc	I half: 2 I half: 11		0% Gan	ne: 1 ne: 1 ne: 1	2-11	18	.2%						Deadball Bebounds 3
	ials: Cameron Inouye, Bruce														

Technical fouls: South Carolina-None. Alabama-None.

									ance: 1457
st	Fast	2nd	Off	In		Total	2nd	1st	ore by periods
		Chance	T/0	Paint	Points	69	31	38	uth Carolina
	4 4	9 20	10 18	32 22	SC UA	55	29	26	abama
	4	20 - 1 time.		22		55	29		Alabama Last FG - SC 2nd-00:19, UA 2nd-0

26



# Official Basketball Box Score -- Game Totals -- Final Statistics Arkansas vs South Carolina 02/26/12 2 p.m. at Columbia, S.C./Colonial Life Arena



# Official Basketball Box Score -- Game Totals -- Final Statistics Alabama vs SOUTH CAROLINA 03/01/12 9 PM CST at Bridgestone Arena-Nashville, Tenn.

			Total	3-Ptr		Rel	boun	ds							
##	Player		FG-FGA	FG-FGA	FT-FTA	Off	Def	Tot	PF	TP	А	то	Blk	Stl	Min
21	ROBINSON, Dominique	f	2-4	1-2	1-1	0	1	1	0	6	1	0	0	1	17
22	RICKETTS, C'eira	f	3-14	0-1	1-3	3	2	5	2	7	4	3	0	3	38
04	WATKINS, Sarah	С	2-6	0-1	1-2	2	4	6	5	5	1	2	2	0	24
12	DANIELS, Ashley	g	2-7	0-1	7-8	2	2	4	1	11	0	5	0	0	38
33	HARRIS, Lyndsay	g	2-7	1-4	1-2	0	1	1	5	6	1	2	0	1	27
01	PEAK, Keira		2-4	0-0	2-2	2	1	3	1	6	0	2	0	0	20
11	BERNA, Calli		0-1	0-1	0-0	1	1	2	1	0	0	2	1	0	18
13	INMAN, Julie		0-0	0-0	0-0	0	0	0	0	0	0	0	0	0	0+
24	WILLIAMS, Quistelle		2-3	0-0	2-2	5	1	6	0	6	0	0	0	1	18
	Team					1	1	2							
	Totals		15-46	2-10	15-20	16	14	30	15	47	7	16	3	6	200
3FG	% 1st Half: 1-3 33.3%	2nc	half: 1	24 20.8 -7 14.3 11 72.7	% Gan	ne: 1 ne: ne: 1	2-10	20	.6% .0% .0%						Deadball ebounds 2

## South Carolina 53 • 21-8, 10-6

			Total	3-Ptr		Reb	our	ids _							
##	Player		FG-FGA	FG-FGA	FT-FTA	Off	Def	Tot	PF	TP	Α	то	Blk	Stl	Min
12	STEPHENS, Charenee	f	4-6	0-0	0-0	6	5	11	2	8	0	2	2	0	31
01	WILSON, Ebony	g	0-0	0-0	0-0	1	0	1	0	0	1	0	0	0	10
05	GRANT, Markeshia	g	0-5	0-4	1-2	0	0	0	3	1	0	4	0	0	27
11	SUTTON, La'Keisha	ġ	7-14	0-1	2-4	1	3	4	4	16	3	4	0	2	38
22	NEWTON, Courtney	g	2-4	1-3	0-0	1	1	2	1	5	0	0	0	0	17
03	WALKER, Ieasia		4-8	0-1	0-3	2	4	6	0	8	2	4	1	0	31
20	WHITE, Sancheon		0-1	0-1	0-0	0	0	0	4	0	0	0	0	1	9
21	BRUNER, Ashley		6-11	0-0	3-4	6	2	8	1	15	0	1	2	0	31
23	ROY, Tina		0-0	0-0	0-0	0	0	0	0	0	0	0	0	1	6
	Team					1	3	4				1			
	Totals		23-49	1-10	6-13	18	18	36	15	53	6	16	5	4	200
3FG FT Offic	6 % 1st Half: 1-5 20.0%	2nc 2nc	l half: 1 Metta Rol	-5 0.0 -5 20.0 perts	% Gan		3-49 1-10 5-13	10	.9% .0% .2%						Deadball ebounds 1
	ndance: 5217		2nd To	tal					In	0	Ŧ	2nd	F	st	

Score by periods	1st	2nd	Iotai		In	Off	2nd	Fast	
Arkansas	28	19	47	Points	Paint	T/O	Chance	Break	Ben
South Carolina	26	27	53	AR SC	18 42	18 18	12	6	12 23
Last FG - AR 2nd-11:32, SC 2nd Largest lead - AR by 8 2nd-14:5		6 2nd-	02:41.				i - 4 time: 1ged - 1 ti		

Official Basketball Box Score -- Game Totals -- Final Statistics SOUTH CAROLINA vs #16/15 Georgia

03/02/12 9 p.m. at Bridgesonte Arena / Nashville, Tenn.

Alabama 38 • 12-19 Total 3-Ptr Rebounds															
##	Player	- 1	FG-FGA	FG-FGA	FT-FTA	Off	Def	Tot	PF	TP	А	то	Blk	Stl	Min
21	Crosby, Kyra	f	0-2	0-0	0-2	1	2	3	4	0	1	4	0	0	27
03	Robinson, Jasmine	g	0-2	0-0	2-2	0	1	1	0	2	0	3	1	0	16
10	Perkins, Meghan	g	1-9	0-4	0-0	0	3	3	4	2	0	1	0	1	30
22	Lee, Khristin	g	1-9	0-2	0-0	4	1	5	1	2	0	0	0	2	30
33	Merritt, Jessica	g	0-0	0-0	0-0	0	0	0	0	0	0	0	0	0	0
01	Daniels, Aneesah		3-10	0-0	0-0	1	4	5	4	6	0	1	0	0	18
02	Bush, Kristin		4-7	1-2	2-2	2	1	3	2	11	0	4	0	0	26
05	Farmer, Celiscia		1-5	0-0	3-4	1	4	5	1	5	0	6	0	0	20
15	Waters, Erika		4-9	0-0	2-5	3	5	8	1	10	0	3	0	1	33
	Team					4	3	7							
	Totals		14-53	1-8	9-15	16	24	40	17	38	1	22	1	4	200
FG % 1st Half:         6-24         25.0%         27.6%         Game:         14-52         26.4%         Deadball           3FG % 1st Half:         0-3         0.0%         2nd half:         1-5         20.0%         Game:         1-8         12.5%         Rebounds           FF % 1st Half:         2-4         50.0%         2nd half:         7-11         63.6%         Game:         9-15         60.0%         2,1															

## SOUTH CAROLINA 57 • 22-8

			-												
	Total 3-Ptr Rebounds # Plaver  FG-FGA FG-FGA FT-FTA Off Def Tot  PF TP														
##	Player		FG-FGA	FG-FGA	FT-FTA	Off	Def	Tot	PF	TP	Α	то	Blk	Stl	Min
12	STEPHENS, Charenee	f	1-2	0-0	0-0	3	2	5	0	2	0	1	3	0	17
22	NEWTON, Courtney	f	0-0	0-0	0-0	1	1	2	2	0	0	0	0	0	16
03	WALKER, Ieasia	g	0-6	0-1	0-0	1	3	4	0	0	1	3	1	0	21
05	GRANT, Markeshia	g	3-7	0-1	4-4	2	1	3	0	10	1	1	0	2	21
11	SUTTON, La'Keisha	g	4-11	0-1	7-7	0	3	3	0	15	0	3	0	0	20
00	SELLERS, Imani		2-2	1-1	1-2	0	0	0	1	6	0	0	1	0	6
01	WILSON, Ebony		1-2	0-0	0-0	0	2	2	2	2	1	3	0	0	15
20	WHITE, Sancheon		1-4	0-2	2-4	0	3	3	1	4	2	2	0	1	15
21	BRUNER, Ashley		1-4	0-0	1-2	2	2	4	3	3	2	0	1	1	18
23	ROY, Tina		2-7	2-5	1-2	2	1	3	1	7	2	0	0	0	22
24	WELCH, Aleighsa		0-2	0-0	0-0	3	2	5	1	0	0	2	0	0	9
30	DECHEVA, Pamela		1-2	0-1	0-0	0	0	0	1	2	0	0	0	0	4
33	IBIAM, Elem		2-6	0-0	2-3	1	3	4	2	6	0	1	1	1	16
	Team					0	4	4							
	Totals		18-55	3-12	18-24	15	27	42	14	57	9	16	7	5	200
FG	FG % 1st Half: 9-28 32.1% 2nd half: 9-27 33.3% Game: 18-55 32.7% Deadball														
	6 % 1st Half: 2-5 40.0%			-7 14.3			3-12		.0%					R	ebounds
FT	% 1st Half: 12-15 80.0%	2nc	i half: 6	-9 66.7	'% Gan	ne: 1	8-24	1 75	.0%						3
~~~															

Officials: BRYAN ENTERLINE, ERIC BREWTON, ROY GULBEYAN Technical fouls: Alabama-None. SOUTH CAROLINA-None. Attendance: 3919

Score by periods	1st	2nd	Total
Attendance: 3919			

Alabama	14	24	38
SOUTH CAROLINA	32	25	57

Last FG - UA 2nd-00:54, SC 2nd-00:32. Largest lead - UA by 2 1st-19:15, SC by 23 2nd-03:45.

In Off 2nd Fast Points Paint T/O Chance Break UA 20 15 10 0 SC 24 21 6 6 Bench 10 30 Score tied - 2 times. Lead changed - 1 time.

			Total	3-Ptr		Reb	oun	ds							
#	Player		FG-FGA	FG-FGA	FT-FTA	Off	Def	Tot	PF	TP	Α	то	Blk	Stl	Min
2	STEPHENS, Charenee	f	3-5	0-0	1-2	1	3	4	0	7	0	0	0	0	24
2	NEWTON, Courtney	f	0-0	0-0	0-0	0	1	1	1	0	0	0	0	0	10
3	WALKER, Ieasia	g	2-9	1-2	4-4	3	2	5	4	9	2	2	0	1	25
5	GRANT, Markeshia	g	2-7	1-4	0-0	1	3	4	4	5	1	1	0	0	29
1	SUTTON, La'Keisha	g	2-12	0-5	4-4	1	3	4	0	8	3	1	0	0	38
1	WILSON, Ebony		0-0	0-0	0-0	0	0	0	0	0	0	0	0	0	3
0	WHITE, Sancheon		0-1	0-1	0-0	0	0	0	1	0	0	0	0	0	2
1	BRUNER, Ashley		4-6	0-0	4-9	2	1	3	1	12	1	1	0	3	22
3	ROY, Tina		4-12	1-8	0-0	1	3	4	1	9	0	0	0	1	22
4	WELCH, Aleighsa		4-5	0-0	1-1	3	1	4	0	9	0	0	0	0	25
	Team					2	2	4							
	Totals		21-57	3-20	14-20	14	19	33	12	59	7	5	0	5	200
FG % 1st Half:         11-30         36.7%         2nd half:         10-27         37.0%         Game:         21-57         36.8%         Deadball           3FG % 1st Half:         1-9         11.1%         2nd half:         2-11         18.2%         Game:         3-20         15.0%         Rebounds           FF % 1st Half:         7-10         70.0%         Game:         14-20         70.0%         2,2															

#16/15 Georgia 55 • 22-8

			Total	3-Ptr		Reb	ooun	ıds							
##	Player		FG-FGA	FG-FGA	FT-FTA	Off	Def	Tot	PF	TP	А	то	Blk	Stl	Min
03	Armstrong, Anne Mar	ie t	1-10	0-2	2-2	1	6	7	2	4	1	2	0	0	37
12	Hassell, Jasmine	1	7-9	0-0	2-2	4	1	5	4	16	0	1	0	0	30
01	Miller, Khaalidah	ç	3-10	1-6	1-2	0	1	1	3	8	1	2	0	1	32
10	James, Jasmine	ç	3-7	0-1	4-7	2	8	10	4	10	1	3	0	0	40
11	Mitchell, Meredith	ç	5-12	0-1	0-0	1	2	3	2	10	2	0	0	1	35
15	Donald, Krista		0-0	0-0	0-0	0	2	2	1	0	0	1	0	0	4
23	Willis, Tamika		1-2	0-0	0-0	1	2	3	2	2	0	1	0	0	9
31	Ford,Erika		2-3	1-1	0-0	1	0	1	1	5	0	1	0	0	13
	Team					2	4	6							
	Totals		22-53	2-11	9-13	12	26	38	19	55	5	11	0	2	200
FG	% 1st Half: 11-28 39.3	% 21	nd half: 11	-25 44.0	% Gan	ne: 2	2-53	3 41	.5%					(	Deadbal
	% 1st Half: 2-6 33.3			)-5 0.0			2-11		.2%					R	ebound
FT	% 1st Half: 2-6 33.3	% 21	nd half: 7	7-7 100	).0 Gan	ne: 9	9-13	69	.2%						2

Technical fouls: SOUTH CAROLINA-None. #16/15 Georgia-None.

ttendance: 5743									
Score by periods	1st	2nd	Total		In	Off	2nd	Fast	
SOUTH CAROLINA	30	29	59	Points	Paint	T/0	Chance	Break	E
#16/15 Georgia	26	29	55	SC UGA	28 34	10	13	2	

# Official Basketball Box Score -- Game Totals -- Final Statistics SOUTH CAROLINA vs #13/10 Tennessee 03/03/12 5:30 p.m. at Bridgestone Arena / Nashville, Tenn.

# SOUTH CAROLINA 58 • 23-9 Total 3-Ptr

SO	SOUTH CAROLINA 58 • 23-9														
			Total	3-Ptr		Reb	oun	ds .							
##	Player		FG-FGA	FG-FGA	FT-FTA	Off I	Def	Tot	PF	TP	Α	то	Blk	Stl	Min
12	STEPHENS, Charenee	f	1-3	0-0	0-0	1	1	2	3	2	0	0	0	1	17
22	NEWTON, Courtney	f	0-0	0-0	0-0	0	2	2	0	0	0	0	0	0	8
03	WALKER, Ieasia	g	5-13	1-4	2-4	1	3	4	2	13	2	2	1	2	30
05	GRANT, Markeshia	g	4-12	3-9	2-2	0	0	0	2	13	1	2	0	0	34
11	SUTTON, La'Keisha	g	4-13	1-5	1-2	1	1	2	1	10	2	2	0	1	34
00	SELLERS, Imani		1-1	0-0	0-0	0	0	0	0	2	0	0	0	0	3
01	WILSON, Ebony		0-0	0-0	0-0	0	0	0	0	0	0	0	0	0	2
20	WHITE, Sancheon		0-3	0-0	0-0	2	0	2	1	0	0	0	0	0	7
21	BRUNER, Ashley		0-5	0-0	1-2	2	2	4	2	1	0	0	0	0	23
23	ROY, Tina		4-8	2-4	0-0	1	0	1	0	10	0	1	0	0	12
24	WELCH, Aleighsa		1-3	0-0	0-0	2	3	5	0	2	1	0	0	0	22
33	IBIAM, Elem		2-2	0-0	1-2	2	0	2	3	5	0	0	0	0	8
	Team					4	2	6							
	Totals		22-63	7-22	7-12	16	14	30	14	58	6	7	1	4	200
3FG	% 1st Half:         9-31         29.0%           % 1st Half:         4-15         26.7%           % 1st Half:         0-0         0.0%	2nc		-32 40.6 -7 42.9 -12 58.3	% Gan	ne: 7	2-63 7-22 7-12	31	.9% .8% .3%						Deadball Lebounds 4,1

# #13/10 Tennessee 74 • 23-8

			Total												
##	Player		FG-FGA	FG-FGA	FT-FTA	Off	Def	Tot	PF	TP	А	то	Blk	Stl	Min
15	MANNING, Alicia	f	3-5	1-1	0-0	2	4	6	2	7	2	0	0	0	27
21	BAUGH, Vicki	f	4-8	0-0	0-0	2	8	10	4	8	2	2	3	0	33
25	JOHNSON, Glory	f	7-14	0-0	9-14	5	5	10	1	23	0	0	0	0	35
01	BASS, Briana	g	0-1	0-1	0-0	0	0	0	2	0	0	1	0	1	9
40	STRICKLEN, Shekinna	g	5-10	2-4	4-4	2	3	5	1	16	0	2	1	0	34
04	WILLIAMS, Kamiko		0-0	0-0	0-0	0	0	0	0	0	0	0	0	0	5
05	MASSENGALE, Ariel		3-6	0-1	0-0	0	3	3	0	6	3	3	0	2	30
10	SIMMONS, Meighan		2-4	1-2	0-0	0	0	0	0	5	1	1	0	1	9
11	BURDICK, Cierra		1-2	1-2	2-2	2	0	2	0	5	0	1	0	0	7
13	SPANI, Taber		1-2	0-1	0-0	0	1	1	0	2	0	0	0	0	9
20	HARRISON, Isabelle		1-1	0-0	0-0	0	0	0	0	2	0	0	1	0	2
	Team					0	1	1							
	Totals		27-53	5-12	15-20	13	25	38	10	74	8	10	5	4	200
3FG FT	FG % 1st Half:         11-25         44.0%         2nd half:         16-28         57.1%         Game:         27-53         50.9%         Deadball           3FG % 1st Half:         3-8         37.5%         2nd half:         2-4         50.0%         Game:         5-12         41.7%         Rebounds           FT % 1st Half:         3-4         75.0%         2nd half:         12-16         75.0%         Game:         15-20         75.0%         3,1														
Offic	ials: Lisa Matthingly, Beverly	Rob	erts, Felic	ia Grinter											

Poin SC TN

Officials: Lisa Matthingly, Beverly Roberts, Felicia Grinter Technical fouls: SOUTH CAROLINA-None. #13/10 Tennessee-None. Attendance: 11029

Score by periods	1st	2nd	Total
SOUTH CAROLINA	22	36	58
#13/10 Tennessee	28	46	74

Last FG - SC 2nd-00:19, TN 2nd-00:36. Largest lead - SC by 2 1st-11:23, TN by 21 2nd-03:41.

nts	In Paint 20 36	Off T/O 11 6	2nd Chance 16 11	Fast Break 4 8	Bench 20 20
			- 1 time. ged - 6 tii	mes.	



# **Staley Capsule**

# Coaching Experience • 237-137 (.634) South Carolina, head coach 2008-present

- 65-57 (.533) fourth season
- One NCAA Tournament appearance, 2012

• One Women's NIT appearance, 2011 *Temple University, head coach, 2000-08* 

- 172-80 (.683) eight seasons
- Six seasons of 20 or more wins
- Four Atlantic 10 Tournament titles
- Six NCAA Tournaments (2002, 2004-08)
- One Women's NIT appearance, 2001
- WBCA Region 1 Coach of the Year, 2005
- Two-time Atlantic 10 Coach of the Year (2004-05) USA Basketball Select Team, court coach, 2010
- USA Basketball Sr. Nat'l. Team, asst. coach, 2006-08
- Beijing Olympics gold medal, 2008
- FIBA Americas Championship gold medal, 2007
- FIBA World Championship bronze medal, 2006

# Playing Experience

WNBA, 1999-2006

- Houston Comets and Charlotte Sting
- Five-time All-Star (2001-03, 2005-06)
- ABL, 1997-98
- Richmond/Philadelphia Rage
- Two-time All-Star (1997-98)
- USA Basketball, 1994-2004
- Three Olympic gold medals (1996, 2000, 2004)
  Two-time USA Basketball Female Athlet of the Year (1994, 2004)
- University of Virginia, 1989-92
- Three Kodak All-American (1990-92)
- Two-time ACC Player of the Year (1991-92)
- Sports Illustrated Player of the Year (1991)
- NCAA Tournament MOP (1991)

# DAWN STALEY Ath season at South Carolina •



# 4th season at South Carolina • 12th season overall

Three-time Olympic gold medalist Dawn Staley took the reins of the University of South Carolina women's basketball program on May 10, 2008, instantly raising the Gamecocks' presence in both the Southeastern Conference and the national stage. One of the most decorated participants in United States women's basketball history, Staley was recognized this summer as one of the WNBA's Top 15, honoring the most influential players in the league's history. That award was just the start of a summer of accolades as the Women's Basketball Hall of Fame announced that she will be part of the Class of 2012 and she is one of the final nominees for induction to the U.S. Olympic Hall of Fame.

At the helm of the Gamecocks over the last four seasons, Staley has coached six All-SEC selections, three SEC All-Freshman team selections and the Associated Press SEC Rookie of the Year en route to a 65-57 record. In 2010-11, the Gamecocks posted their highest win total (18) since 2006-07 and their best SEC finish (T-5th) since 2002-03. In her second season at South Carolina, Staley saw her team lift its SEC record from 2-12 to 7-9, the largest one-season percentage jump for the Gamecocks since the 2005-06 group turned a 2-12 mark the previous season into a 7-7 league slate. Staley's team continued that trend with an 8-8 league record in 2010-11. In 2009-10, South Carolina posted three wins over nationally-ranked teams for the first time since the 2002-03 season, during which the Gamecocks were also ranked for most of the campaign.

Staley has been a fixture in USA Basketball as well where she was a member of the women's staff from February 2006 through the Beijing Olympics in 2008, where the United States won its fourth-straight Olympic gold medal. She helped the team to a gold medal at the 2007 FIBA Americas Championship in Chile to qualify for the 2008 Olympics after the team won bronze at the FIBA World Championship in 2006. Staley served as the head coach at the 2007 Pan American Games where the U.S. won its first gold medal since 1987 and served as an assistant coach for the silver medal winning team in the Good Luck Beijing Tournament, held in Beijing, China in April 2008. Staley also served as the USA Select Team Court Coach with her former head coach Debbie Ryan in the summer of 2010.

As a player, success came early in Staley's career, beginning with being named *USA Today*'s National High School Player of the year in 1988 as a senior at Dobbins Tech. She went on to a four-year career at the University of Virginia that featured three trips to the NCAA Final Four, including a championship game appearance in 1991 after which she was named Most Outstanding Player. A two-time National Player of the Year (1991, 1992) and three-time Kodak All-American (1990, 1991, 1992), Staley was the ACC Player of the Year in 1991 and 1992 and the league's Rookie of the Year in 1989. Finishing her career as the only player in ACC history to record more than 2,000 points, 700 rebounds, 700 assists and 400 steals, Staley is one of three players at Virginia to have her jersey retired. She was named to the ACC's 50th Anniversary Women's Basketball Team in 2002 and earned a spot on ESPN.com's "Top Players of the Past 25 Years." In April 2008, she was inducted into the Virginia Sports Hall of Fame.

On the international scene, Staley made her first appearance in a USA Basketball uniform as a member of the 1989 Junior World Championship Team and 15 years later played her final international game after helping the organization to a 196-10 record. Olympic gold medals in 1996, 2000 and 2004 highlight her collection of 10 gold medals and one bronze on the world stage.

Staley was also on two FIBA World Championship gold-medal teams (1998, 2002). Twice named USA Basketball's Female Athlete of the Year (1994, 2004), Staley counts carrying the U.S. flag in front of the United States delegation in the 2004 Olympic Games Opening Ceremony among her most gratifying moments on the international stage.

Following the 1996 Olympic Games, Staley joined the Richmond Rage of the ABL, one of two women's basketball professional leagues started in the wake of USA Basketball's success on the world stage. After two all-star seasons with the organization, she switched leagues, signing with the WNBA's Charlotte Sting in 1999. Including the 2005 and 2006 seasons with the Houston Comets, Staley played in the WNBA All-Star game five times and was the first player in league history to represent both the East and West teams during her career. A member of the WNBA's All-Decade Team, as selected by a panel of national and WNBA-market media as well as the league's players and coaches, Staley twice earned the Kim Perrot Sportsmanship Award (1999, 2006) and won the WNBA Entrepreneurial Spirit Award in 1999. Following her retirement from the league, the WNBA began awarding the Dawn Staley Community Leadership Award in 2007, honoring the player who best exemplifies the characteristics of a leader in the community in which she works or lives.

# **Staley Year-by-Year**

				otaloy loal k	iy ioui
Year	School	Record	Conf. Rec.	Conf. Finish	Postseason
2000-01	Temple	19-11	11-5	2nd East	WNIT
2001-02	Temple	20-11	12-4	2nd East	A-10 Tourn. Champ./NCAA
2002-03	Temple	14-15	9-7	2nd East	
2003-04	Temple	21-10	14-2	1st East	A-10 Tourn. Champ./NCAA
2004-05	Temple	28-4	16-0	1st East*	A-10 Tourn. Champ./NCAA
2005-06	Temple	24-8	12-4	3rd	A-10 Tourn. Champ./NCAA
2006-07	Temple	25-8	13-1	2nd	NCAA
2007-08	Temple	21-13	12-2	T-1st	NCAA
2008-09	South Carolina	10-18	2-12	11th	
2009-10	South Carolina	14-15	7-9	T-7th	
2010-11	South Carolina	18-15	8-8	T-5th	WNIT
2011-12	South Carolina	23-9	10-6	T-4th	NCAA
Career	12th season	237-137	126-60		7 NCAAs, 2 WNITs, 4 Conference Tournament Titles
* indicates fit	hal season of divisiona	al play in the A	lantic 10 Confere	nce	



# **Miscellaneous Stats**

	Career Games	Team Record
Double-Double	5	2-3
10+ Points	18	12-6
10+ Rebounds	6	3-3
<b>Tm-High Points</b>	5	3-2
Tm-High Rebs.	22	10-12
Tm-High Assts.	1	0-1

# ASHLEY BRUNER



# 6-0 • Junior • Forward • Norman, Okla. • Norman

- Has played in every game this season, including three starts
- Is 20th in the SEC, second on the team, in rebounding
- · Has two double-doubles this season (Presby., at Kentucky)
- Has been the team's top rebounder six times (at Illinois, Penn State, CofC, Presby., at NC State, at Arkansas, at Kentucky) and top scorer three times (at Illinois, Ala. A&M, vs. Georgia)
- Has scored in double figures six times and has two double-figure rebound games
- Led offense with 12 points in SEC Tournament second-round win over Georgia (March 2)
- Tied for team lead in assists in first round SEC Tournament win over Alabama (March 1)
- Put back a missed free throw to help spark a 14-4 run in the second half that put the Gamecocks on top of Arkansas (Feb. 26) for good.
- Scored 10 of her 13 points and grabbed eight of her 11 rebounds in the second half at #13/10 Kentucky (Feb. 23), including a putback to bring the Gamecocks within two with 42 seconds left
- Sparked the game-winning 9-0 run in the final 3:18 at #8/8 Tennessee (Feb. 2) with a basket and a steal on the Lady Vols' next possession
- Scored three of her four points at #25/22 Vanderbilt (Jan. 22) on back-to-back possessions early in the second half to stop the Commodores' 10-2 run and preserve the team's lead
- Scored all eight of her points and pulled down five of her six boards at Auburn (Jan. 19) in the second half as the Gamecocks tried to rally back from a nine-point halftime deficit
- Drew her first start of the season against #9/8 Kentucky (Jan. 15)
   Pulled down 18 rebounds against #11/12 Penn State (Nov. 20)
- Pulled down 18 rebounds against #11/12 Penn State (Nov. 20), tying for third-most in Colonial Life Arena history

# **Career and Season Highs**

Points	
Career: 18 vs. Savannah State 12/5/10	Season: 15 vs. Alabama A&M, 11/14
Field Goals	
Career: 8 vs. Florida, 1/9/11	Season: 7 vs. Alabama A&M, 11/14
Field Goal Attempts	
Career: 16 vs. Alabama A&M, 11/14/11	Season: Same
Field Goal Percentage	
Career: 1.00 (8-8) vs. Florida, 1/9/11	Season: .750 (6-8) at Kentucky, 2/23
Free Throws	
Career: 6 vs. Charlotte, 3/20/11	Season: 4, 2x, last vs. Georgia, 3/2
Free Throw Attempts	
Career: 11 at Xavier, 11/30/11	Season: Same
Free Throw Percentage	
Career: 1.000 (4-4), 2x, last vs Auburn, 1/19/12	2 Season: 1.000(4-4) vs. Auburn, 1/19
Rebounds	
Career: 18 vs. Penn State, 11/20/11	Season: Same
Offensive Rebounds	
Career: 9 vs. Penn State, 11/20/11	Season: Same
Defensive Rebounds	
Career: 9 vs. Penn State, 11/20/11	Season: Same
Assists	
Career: 4 vs. Savannah State, 12/21/11	Season: Same
Steals	
Career: 4, 4x, last, vs. Furman, 12/11/11	Season: 4, 3x, last, vs. Furman, 12/11
Blocks	
Career: 4, 2x, last, vs. Savannah St., 12/5/10	Season: 3 vs. Alabama A&M, 11/14
2	
Minutes	
Career: 34, 2x, last, at LSU, 2/24/11	Season: 32 vs. Alabama A&M, 11/14
	,,

# 2011-12 Game-by-Game

Date	Opponent	GS	MIN	FG-A	3FG-A	FT-A	Reb	PF	A	то	В	S	ТР
11/11	at Illinois		26	6-9	0-0	2-3	6	2	2	1	0	3	14
11/14	Alabama A&M		32	7-16	0-0	1-3	8	4	2	1	3	4	15
11/17	at Clemson		18	2-6	0-0	2-3	4	3	0	0	0	1	6
11/20	#11/12 Penn State		30	4-8	0-0	1-3	18	3	2	2	2	1	9
11/23	C. of Charleston		19	5-7	0-0	3-4	9	2	1	3	2	4	13
11/27	Presbyterian		27	5-9	0-0	0-4	11	1	2	0	1	0	10
11/30	at Xavier		22	2-5	0-0	4-11	2	3	1	3	0	3	8
12/4	at NC State		29	3-7	0-0	0-4	8	2	3	0	1	1	6
12/11	Furman		19	1-6	0-0	3-6	3	3	2	1	2	4	5
12/14	SC State		13	1-1	0-0	2-4	3	1	0	1	0	0	4
12/18	vs #18/16 N. Carolin	na	20	2-5	0-0	0-0	4	2	2	2	0	0	4
12/21	Savannah State		19	1-2	0-0	0-0	4	1	4	1	0	1	2
12/28	at Drexel		24	4-5	0-0	1-5	2	3	0	2	0	0	9
1/1	Alabama*		18	3-6	0-0	1-3	5	1	1	1	1	1	7
1/5	# 24/21 Vanderbilt*		18	1-3	0-0	3-6	4	2	1	3	1	1	5
1/8	at Florida*		18	0-3	0-0	1-2	4	0	1	2	0	2	1
1/12	at LSU*		17	1-3	0-0	3-7	1	3	0	2	0	1	5
1/15	# 9/8 Kentucky*	*	28	3-5	0-0	1-7	4	3	1	6	1	2	7
1/19	at Auburn*		24	2-7	0-0	4-4	6	3	0	2	0	0	8
1/22	at #25/22 Vanderbilt	*	22	1-8	0-0	2-6	4	1	1	1	1	1	4
1/26	Ole Miss*		20	4-6	0-0	0-3	3	1	0	1	0	1	8
1/29	Mississippi State*	*	25	1-5	0-0	3-5	4	2	2	1	2	2	5
2/2	at #8/8 Tennessee*	*	22	2-10	0-0	1-5	5	2	2	1	0	2	5
2/9	at Arkansas*		17	2-6	0-0	1-3	5	1	0	3	1	0	5
2/12	Florida*		21	2-5	0-0	0-0	4	2	0	1	0	0	4
2/16	#18/15 Georgia*		21	2-3	0-0	0-0	3	1	0	1	0	0	4
2/19	at Alabama*		19	4-7	0-0	0-2	2	3	1	3	1	3	8
2/23	at #13/10 Kentucky*	ĸ	23	6-8	0-0	1-6	11	3	1	3	0	0	13
2/26	Arkansas*		31	6-11	0-0	3-4	8	1	0	1	2	0	15
3/1	vs. Alabama^		18	1-4	0-0	1-2	4	3	2	0	1	1	3
3/2	vs. #16/15 Georgia^		22	4-6	0-0	4-9	3	1	1	1	0	3	12
3/3	vs. #13/10 Tennessee		23	0-5	0-0	1-2	4	2	0	0	0	0	1
Totals		3	705	88-197	0-0	49-126		65	35	50	22	42	225
0000			22.0	.447		.389	5.2	20			10		7.0
SEC O	nly	3	344	40-96	0-0	24-63	73	29	11	32	10	16	104
		21.5	.417	_	.381	4.5							6.5

# **Career Stats at South Carolina**

Year	GP	GS	Min	Avo	FG	FGA	Pct	3FG	FGA	Pct	FT	FTA	Pct	Off	Def	Tot	Avo	PF	FO	Α	то	Bĺk	Stl	Pts	Avo
2009-10				11.3			.424						.472				2.8								25
																, -		-		-		-		- ,	2.)
2010-11	33	8	727	22.0	116	215	.540	0	0		44	88	.500	98	77	175	5.3	64	1	21	55	21	24	276	8.4
2011-12	32	3	705	.22.0	88	197	.447	0	0		49	126	.389	86	80	166	5.2	65	0	35	50	52	78	225	7.0
Career Totals	92	11	1736	18.9	229	471	.486	0	1	.000	110	250	.440	222	195	417	4.5	161	2	61	132	52	78	568	6.2







# 6-1 • Freshman • Forward • Sofia, Bulgaria

- Has come off the bench in 14 games this season, including five SEC contests
- Added late points in the first round SEC Tournament win over Alabama (March 1)
- Scored her first career points in her SEC debut, netting a 3-pointer against Alabama (Jan. 1)
- Played season-high six minutes against Savannah State (Dec. 21)
- Grabbed her first career rebound against South Carolina State (Dec. 14)
- Made her Gamecock debut in season opener at Illinois (Nov. 11)

Career and Season Highs	
Points	
Career: 3 vs. Alabama, 1/1/12	Season: Same
Field Goals	
Career: 1, 2x, last, vs. Alabama, 3/1/12	Season: Same
Field Goal Attempts	
Career: 2, 3x, last, vs. Alabama, 3/1/12	Season: Same
Field Goal Percentage	
Career: .500 (1-2) vs. Alabama, 3/1/12	Season: Same
Free Throws	
Career: 1 vs. Alabama, 1/1/12	Season: Same
Free Throw Attempts	
Career: 1 vs. Alabama, 1/1/12	Season: Same
Free Throw Percentage	
Career: —	Season: Same
Rebounds	
Career: 1, 2x, last, at Arkansas, 2/9/12	Season: Same
Offensive Rebounds	
Career: —	Season: Same
Defensive Rebounds	
Career: 1, 2x, last, at Arkansas, 2/9/12	Season: Same
Assists	
Career: 1 vs. Furman, 12/11/11	Season: Same
Steals	
Career: —	Season: Same
Blocks	
Career: —	Season: Same
Minutes	
Career: 6 vs. Savannah State, 12/21/11	Season: Same

<b>20</b> <sup>-</sup>	11-12 Game-b	y-Gam	e									
Date	Opponent	GS MIN	FG-A	3FG-A	FT-A	Reb	PF	Α	то	В	s	ТР
11/11	at Illinois	5	0-0	0-0	0-0	0	2	0	1	0	0	0
11/14	Alabama A&M			DNP	(Coach's	Deci	sion)					
11/17	at Clemson	3	0-1	0-1	0-0	0	0	0	0	0	0	0
11/20	#11/12 Penn State			DNP	(Coach's	Deci	sion)					
11/23	C. of Charleston	5	0-0	0-0	0-0	0	1	0	0	0	0	0
11/27	Presbyterian	3	0-0	0-0	0-0	0	0	0	0	0	0	0
11/30	at Xavier			DNP	(Coach's	Deci	sion)					
12/4	at NC State			DNP	(Coach's	Deci	sion)					
12/11	Furman	4	0-1	0-1	0-0	0	0	1	0	0	0	0
12/14	SC State	4	0-2	0-2	0-0	1	1	0	0	0	0	0
12/18	vs #18/16 N. Carolin	a 2	0-1	0-1	0-0	0	1	0	0	0	0	0
12/21	Savannah State	6	0-0	0-0	0-0	0	0	0	0	0	0	0
12/28	at Drexel			DNP	(Coach's		sion)					
1/1	Alabama*	2	1-1	1-1	0-0	0	0	0	0	0	0	3
1/5	#24/21 Vanderbilt*	1	0-0	0-0	0-0	0	0	0	0	0	0	0
1/8	at Florida*				(Coach's							
1/12	at LSU*			DNP	(Coach's	Deci	sion)					
1/15	#9/8 Kentucky*				(Coach's							
1/19	at Auburn*				(Coach's							
1/22	at #25/22 Vanderbilt*			Did N	ot Dres	s (Illno	ess) —					
1/26	Ole Miss*	1	0-0	0-0	0-0	0	0	0	0	0	0	0
1/29	Mississippi State*	3	0-0	0-0	0-0	0	0	0	0	0	0	0
2/2	at #8/8 Tennessee*				(Coach's	Deci	sion)					
2/9	at Arkansas*	4	0-2	0-2	0-0	1	0	0	0	0	0	0
2/12	Florida*				(Coach's							
2/16	#18/15 Georgia*				(Coach's							
2/19	at Alabama*				(Coach's							
2/23	at #13/10 Kentucky*				(Coach's							
2/26	Arkansas*				(Coach's							
3/1	vs. Alabama^	4	1-2	0-1	0-0	0	1	0	0	0	0	2
3/2	vs. #16/15 Georgia^				(Coach's							
3/3	vs. #13/10 Tennessee				(Coach's							
Totals		0 47	2-10	1-9	0-0	2	6	1	1	0	0	5
0000		3.4	.200	.111		0.1						0.4
SEC O	nly	0 11	2-2	1-3	0-0	1	0	0	0	0	0	3
		2.2	.333	.333	_	0.2						0.6

### **Career Stats at South Carolina** GP GS Min FG FGA Pct PF FO Avg 3FG FGA Pct FT FTA Pct Off Def Tot Avg A TO Blk Stl Pts Avg Year 2 10 .200 2011-12 14 0 47 9.111 2 0.1 6 0 0 0 3.4 0 2 1 1 5 0.4 1 0 0 \_\_\_\_

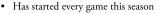


2012 All-SEC Second Team (Coaches) USBWA National Player of the Week (Feb. 7, 2012) 2010 NJCAA All-America Third Team

# Miscellaneous Stats

	Career Games	Team Record
20+ Points	5	5-0
10+ Points	25	20-5
5+ Assists	1	1-0
<b>Tm-High Points</b>	11	8-3
Tm-High Rebs.	5	4-1
Tm-High Assts.	8	6-2

# Senior • Guard • Tampa, Fla. • College of Central Florida 5-6



- Leads the team and is 21st in the SEC in scoring •
- Ranks sixth in SEC in 3-point percentage and seventh in 3-pointers made per game (1.7)
- Is second in the SEC in 3-pointers per league game (2.1) and in 3-point percentage in conference action Has been the team's top scorer eight times (CofC, at Xavier, Furman, at Florida, at Auburn, Ole Miss, at Tennessee, Florida) and has led the team in assists five times (at Illinois, Ala. A&M, SC State, Alabama, at LSU)
- Has scored in double figures 16 times this season, including five 20-point outings
- Scored eight of her 10 points against Alabama in the SEC Tournament early in 22-4 run that decided game
- Scored 11 of team's first 15 points at Alabama (Feb. 19) to key 22-point halftime lead
- Netted 5-of-6 3s against Florida (Feb. 12), including last one that broke a 54-54 tie with five minutes left to provide lead Gamecocks would not relinquish
- Earned USBWA National Player of the Week and SEC Player of the Week honors after career-high 27 points at #8/8 Tennessee (Feb. 2), including seven 3s, two shy of the school record
- Scored 12 of her 15 points and handed out three of her four assists against Mississippi State (Jan. 29) in second half as Gamecocks turned eight-point halftime lead into 20-point margin five minutes into the period
- Netted four 3s on way to hitting 20-point mark for third time this season and hauled in a team-high five rebounds in the victory against Ole Miss (Jan. 26) ... scored 11 of her points to hold off a Rebel charge in second half
- Against #18/16 North Carolina (Dec. 18), was part of Gamecocks' first game with multiple players scoring 20 or more points since Feb. 4, 2010
- Posted first career 20-point game with 22 against Furman (Dec. 11), 16 of which came in the first half
- Scored 10 of her 14 points against College of Charleston (Nov. 23) in the second half, including eight of the team's
- 10 in the first three minutes of the period to turn a one-point halftime advantage into a nine-point lead
- Handed out a career-high six assists against Alabama A&M (Nov. 14)

# **Career and Season Highs**

Points	
Career: 27 at Tennessee, 2/2/12	Season: Same
Field Goals	
Career: 10, 2x, last, at Tennessee, 2/2/12	Season: Same
Field Goal Attempts	
Career: 21 at Tennessee, 2/2/12	Season: 21 at Tennessee, 2/2
Field Goal Percentage	
Career: .769 (10-13) vs. Furman, 12/11/11	Season: Same
3-Point Field Goals	
Career: 7 at Tennessee, 2/2/12	Season: Same
3-Point Field Goal Attempts	
Career: 12 at Tennessee, 2/2/12	Season: Same
3-Point Field Goal Percentage	
Career: 1.000 (3-3) vs. UNC, 12/18/11	Season: Same
Free Throws	
Career: 4, 3x, last, vs. Alabama, 3/12/12	Season: 4, 2x, last, vs. Alabama, 3/1
Free Throw Attempts	
Career: 5 vs. Ole Miss, 3/3/11	Season: 4 at Vanderbilt 1/22
Free Throw Percentage	
Career: 1.00 (4-4), 3x, last vs. Alabama, 3/1/12	Season: 1.00 (4-4),2x, last, vs. Ala., 3/1
Rebounds	
Career: 9 vs. Ole Miss, 3/3/11	Season: 8 vs. Furman, 12/11
Offensive Rebounds	
Career: 4, 2x, last, vs. Georgia, 3/4/11	Season: 3 at Drexel, 12/28
Defensive Rebounds	
Career: 7 vs. Kentucky, 2/10/11	Season: 6 vs. Furman, 12/11
Assists	
Career: 6 vs. Alabama A&M, 11/14/11	Season: Same
Steals	
Career: 3 vs. Clemson, 11/18/10	Season: 2, 7x, last, vs. Alabama, 3/1
Minutes	
Career: 37 vs Georgia, 2/16/12	Season: Same

### 2011-12 Game-by-Game Opponent GS MIN FG-A 3FG-A FT-A Reb PF Date 11/11 at Illinois 22 3-8 3-7 2-2 4 0 11/14 Alabama A&M 27 0-5 0-3 1-2 2 0 6 2 1 2 11/17at Clemson 24 3-11 0-1 0-1 2 11/20 #11/12 Denn State 22 3 1 2 1 8 0.0 Δ

SEC O	nly	15	441 27.6	62-164 .378	34-89 .382	12-20 .600	40 2.5	24	23	40	3	10	170 10.6
Totals		32	864 27.0	127-319 .398	.350	31-45 .689	82 2.6	45	56	60	4	26	340 10.6
3/3 T : 1	vs. #13/10 Tennessee		34	4-12	3-9	2-2	0	2	1	2	0	0	13
3/2	vs. #16/15 Georgia^	*	29	2-7	1-4	0-0	4	4	1	1	0	0	5
3/1	vs. Alabama^	*	21	3-7	0-1	4-4	3	0	1	1	0	2	10
2/26	Arkansas*	*	27	0-5	0-4	1-2	0	3	0	4	0	0	1
2/23	at #13/10 Kentucky*	*	34	3-9	0-2	0-0	4	1	1	4	0	0	6
2/19	at Alabama*	*	29	4-8	3-4	0-0	1	2	2	2	0	0	11
2/16	#18/15 Georgia*	*	37	3-10	3-10	2-3	3	1	2	0	0	0	11
2/12	Florida*	*	31	7-13	5-6	1-2	3	1	0	0	1	0	20
2/9	at Arkansas*	*	22	3-6	2-2	1-2	2	3	0	4	0	0	9
2/2	at #8/8 Tennessee*	*	34	10-21	7-12	0-2	2	2	1	2	0	2	27
1/29	Mississippi State*	*	25	6-11	3-7	0-0	2	1	4	2	0	2	15
1/26	Ole Miss*	*	25	8-15	4-7	0-0	5	1	2	1	0	0	20
1/22	at #25/22 Vanderbilt*	*	33	2-10	2-10	4-4	4	0	1	1	1	0	10
1/19	at Auburn*	*	30	3-14	3-9	0-0	3	0	1	4	1	0	9
1/15	#9/8 Kentucky*	*	15	0-5	0-2	0-0	1	2	1	3	0	1	0
1/12	at LSU*	*	18	1-5	0-4	1-1	3	2	2	7	0	2	3
1/8	at Florida*	*	26	5-14	1-6	0-2	3	2	0	0	0	2	11
1/5	#24/21 Vanderbilt*	*	29	2-9	0-1	2-2	2	1	3	3	0	1	6
1/1	Alabama*	*	26	5-9	1-3	0-0	2	2	3	3	0	0	11
12/21	at Drexel	*	31	7-15	2-8	1-2	4	2	3	2	0	1	17
12/18	Savannah State	a *	15	2-5	0-2	2-3	3	2	4	2	0	0	20
12/14	vs #18/16 N. Carolin		26 29	1-4 8-13	1-5 3-3	2-2 1-2	2	0	3 4	1	0	2	20
12/11 12/14	Furman SC State	*	28 26	10-13 1-4	2-4 1-3	0-0 2-2	8 2	0 0	2 3	0 1	0 0	1 0	22 5
12/4	at NC State	*	28	4-11	1-5	0-0	1	3	0	1	0	2	9
11/30	at Xavier	*	34	7-12	2-4	2-2	1	2	2	2	0	2	18
11/27	Presbyterian	*	18	2-6	2-2	0-0	0	1	0	2	0	1	6
11/23	C. of Charleston	*	24	6-14	0-4	2-3	5	1	2	2	0	1	14
11/20	#11/12 Penn State	*	33	3-12	1-8	0-0	0	3	2	0	0	1	7

А ТО В S

0 0 0

Δ Δ 11

1

3

1 2 1 0 1 6

3

# **Career Stats at South Carolina**

Year	GP	GS	Min	Avg	FG	FGA	Pct	3FG	FGA	Pct	FT	FTA	Pct	Off	Def	Tot	Avg	PF	FO	Α	то	Blk	Stl	Pts	Avg
2010-11								32																	
2011-12	32	32	864	27.0	127	319	.398	55	157	.350	31	45	.689	30	52	82	2.6	45	0	56	60	4	26	340	10.6
Career Totals	65	34	1534	23.6	206	555	.371	87	268	.325	57	83	.687	58	118	176	2.7	88	0	99	104	6	54	556	8.6



# Miscellaneous Stats Career Games Team Record Tm-High Rebs. 1 1-0



٠



# 6-3 • Freshman • Forward • Fayetteville, Ga. • Fayette County

- · Has come off the bench in 22 games this season, including 10 SEC contests
- Has been the team's top rebounder one time (Miss. State)
- Was perfect from the floor in SEC Tournament semifinal against #13/10 Tennessee (March 3)
- Played a season-high 16 minutes in first round SEC Tournament game vs. Alabama (March 1)
  Was solid presence in middle of zone that held Alabama (Feb. 19) to just 27.7 percent shooting, the lowest by an
- SEC opponent this season • Posted six points and team-high six rebounds against Mississippi State (Jan. 29), all during her 10 minutes of
- second-half playWas solid at Auburn (Jan. 19), adding a basket and two rebounds in just three minutes of action late in the first half
- Pulled down season-high seven rebounds against SC State (Dec. 14) in 15 minutes of action
- Netted season-best seven points against Furman (Dec. 11) on 3-of-6 shooting
- Swatted away three shots at Xavier (Nov. 30)
- Made her Gamecock debut in season opener at Illinois (Nov. 11)

Season: Same
Season: Same
Season: Same
Season: Same
Season: Same
Season: Same
Season. Same
Season: Same
Jeason. Janie
Season: Same
Season, Same
Season: Same

# 2011-12 Game-by-Game

Date	Opponent	GS MIN	FG-A	3FG-A	FT-A	Reb	PF	Α	то	В	s	ΤI				
11/11	at Illinois	9	2-5	0-0	1-2	4	3	0	1	0	0	4				
11/14	Alabama A&M	4	0-2	0-0	0-0	1	0	0	2	1	0	(				
11/17	at Clemson	8	2-5	0-0	0-0	4	1	0	2	0	0	4				
11/20	#11/12 Penn State			DNP (	Coach's	Deci	sion) -									
11/23	C. of Charleston	11	1-2	0-0	2-2	4	2	0	1	0	0	4				
11/27	Presbyterian	5	1-3	0-0	0-0	3	2	0	1	1	0	2				
11/30	at Xavier	9	1-3	0-1	1-2	6	2	0	0	3	0	3				
12/1	at NC State			DNP (	Coach's	Deci	sion) -									
12/11	Furman	12	3-6	0-0	1-5	2	4	0	1	2	1	7				
12/14	SC State	15	1-2	0-0	0-1	7	2	1	2	0	0	2				
12/18	vs #18/16 N. Carolin	a 8	1-4	0-0	0-0	5	1	0	0	0	0	2				
12/21	Savannah State	12	2-3	0-0	2-4	5	1	0	1	2	0	(				
12/28	at Drexel			DNP (	Coach's	Deci	sion) -									
1/1	Alabama*	9	0-1	0-0	3-4	2	1	0	0	0	0	1				
1/5	#24/21 Vanderbilt*	1	0-0	0-0	0-0	0	0	0	0	0	0	(				
1/8	at Florida*			DNP (	Coach's	Deci	sion) -									
1/12	at LSU*	LSU* — DNP (Coach's Decision) —														
1/15	#9/8 Kentucky*			DNP (	Coach's	Deci	sion) -									
1/19	at Auburn*	3	1-2	0-0	0-0	2	0	0	0	0	0	1				
1/22	at #25/22 Vanderbilt*	2	0-0	0-0	0-0	1	0	0	0	0	0	(				
1/26	Ole Miss*	8	0-1	0-0	0-0	1	2	0	2	1	0	(				
1/29	Mississippi State*	14	2-3	0-0	2-2	6	1	0	1	0	0					
2/2	at #8/8 Tennessee*			DNP (	Coach's	Deci	sion) -									
2/9	at Arkansas*	7	0-1	0-0	2-3	4	1	1	0	0	0					
2/12	Florida*			DNP (	Coach's	Deci	sion) -									
2/16	#18/15 Georgia*	1	0-0	0-0	0-0	(	) 0	0	0	0	0	(				
2/19	at Alabama*	10	2-3	0-0	1-1	4	¥ 1	0	0	0	0					
2/23	at #13/10 Kentucky*	3	0-0	0-0	0-0	1	l 0	0	0	0	0	(				
2/26	Arkansas*			DNP (	Coach's	Deci	sion) -									
3/1	vs. Alabama^	16	2-6	0-0	2-3	4	¥ 2	0	1	1	1					
3/2	vs. #16/15 Georgia^			DNP (	Coach's	Deci	sion) -									
3/3	vs. #13/10 Tennessee/	8	2-2	0-0	1-2	2	2 3	0	0	0	0	1				
Totals		0 175	23-54	0-1	18-31	68	29	2	15	11	2	6				
		8.0	.426	.000	.581							2.				
SEC O	nly	0 58	5-11	0-0	8-10	21	6	1	3	1	0	1				
		5.8	.455		.800	2.1						1.				

### **Career Stats at South Carolina** GP GS Min Year Avg FG FGA Pct 3FG FGA Pct FT FTA Pct Off Def Tot Avg PF FO A TO Blk Stl Pts Avg 2011-12 54 .426 1 .000 22 0 175 8.0 23 0 18 31 .581 32 36 68 3.1 29 0 2 15 11 2 64 2.9



Career Highlights
2012 SEC Community Service Team

# Miscellaneous Stats Career Games

	Career Games	Team Record
10+ Points	4	3-1
5+ Assists	1	1-0
<b>Tm-High Points</b>	2	2-0
Tm-High Rebs.	3	1-2
Tm-High Assts.	5	4-1

# **Career and Season Highs**

Points	
Career: 17 vs. Buffalo, 11/17/07	Season: 6 vs. Alabama A&M, 11/14
Field Goals	
Career: 6 vs. Buffalo, 11/17/07	Season: 2 vs. Alabama A&M, 11/14
Field Goal Attempts	
Career: 11, 2x, last, at Kentucky, 2/5/09	Season: 4 vs. Alabama A&M, 11/14
Field Goal Percentage	
Career: .833 (5-6) vs. Georgia, 1/27/11	Season: .500 (2-4) vs. Ala. A&M, 11/14
3-Point Field Goals	
Career: 5 vs. Georgia, 1/27/11	Season: 2 vs. Alabama A&M, 11/14
3-Point Field Goal Attempts	
Career: 7 vs. Saint Francis, 11/9/07	Season: 4 vs. Alabama A&M, 11/14
3-Point Field Goal Percentage	
Career: 1.00 (5-5) vs. Georgia, 1/27/11	Season: .500 (2-4) vs. Ala. A&M, 11/14
Free Throws	
Career: 4, 2x, last, vs. LSU, 1/29/09	Season: 2 at Illinois, 11/11
Free Throw Attempts	
Career: 6 at Ole Miss, 1/22/09	Season: 2 at Illinois, 11/11
Free Throw Percentage	
Career: 1.00 (4-4) vs. LSU, 1/29/09	Season: 1.00 (2-2) at Illinois, 11/11
Rebounds	
Career: 7, 2x, last, at LSU, 2/24/11	Season: 5, 2x, last vs. Alabama, 1/1
Offensive Rebounds	
Career: 3, 3x, last, vs. Ole Miss, 3/3/11	Season: 2, 4x, last, vs. Alabama, 1/1
Defensive Rebounds	
Career: 7, 2x, last, at LSU, 2/24/11	Season: 3, 2x, last, vs. Alabama, 1/1
Assists	
Career: 6 vs. Saint Francis, 11/9/07	Season: —
Steals	
Career: 4, 2x, last, at Florida, 2/22/09	Season: 2, 2x, last, vs. SC State, 12/14
Minutes	
Career: 35 at Florida, 2/22/09	Season: 24 at Kentucky, 2/23
	,, <u> </u>

# **COURTNEY NEWTON** 5-9 • Senior • Forward • Flowery Branch, Ga. • Flowery Branch

- Has started 27 of the 29 games in which she has played
- Has been the team's top rebounder once (Clemson)
- Added five points on Senior Day against Arkansas (Feb. 26) with a 3-pointer and a put-back of her own miss
- Played a season-high 24 minutes at #13/10 Kentucky (Feb. 23)
- Hit a 3 to start the second half at Alabama (Feb. 19), her first in SEC play this season
- Suffered a concussion late in the first half against Ole Miss (Jan. 26) and missed the next two games
- Hit a pair of 3-pointers for season-high six points against Alabama A&M (Nov. 14)

<b>20</b> <sup>-</sup>	11-12 Game-l	)y-(	Gam	e									
Date	Opponent	GS	MIN	FG-A	3FG-A	FT-A	Reb	PF	Α	то	В	S	ТР
11/11	at Illinois	*	7	0-0	0-0	2-2	1	3	0	1	1	0	2
11/14	Alabama A&M	*	16	2-4	2-4	0-0	1	2	0	0	0	2	6
11/17	at Clemson	*	15	0-1	0-0	0-0	5	1	0	1	Ő	1	Õ
11/20	#11/12 Penn State	*	10	0-1	0-1	0-0	0	1	0	1	0	0	0
11/23	C. of Charleston	*	13	0-1	0-1	0-0	3	2	0	1	Ő	1	Õ
11/27	Presbyterian	*	14	0-3	0-2	0-0	3	0	0	0	0	0	0
11/30	at Xavier	*	9	0-2	0-2	0-0	1	2	0	2	1	0	0
12/4	at NC State	*	5	0-1	0-1	0-0	2	0	0	0	0	0	0
12/11	Furman	*	15	0-3	0-2	0-0	1	1	0	0	0	0	0
12/14	SC State	*	15	1-3	1-3	0-1	1	1	0	0	0	2	3
12/18	vs #18/16 N. Caroli	na*	12	0-1	0-1	0-0	2	1	0	1	0	0	0
12/21	Savannah State	*	15	0-2	0-1	0-0	3	1	0	0	0	0	0
12/28	at Drexel	*	18	0-0	0-0	0-0	1	1	0	2	0	0	0
1/1	Alabama*	*	15	0-2	0-2	0-0	5	0	0	1	0	0	0
1/5	#24/21 Vanderbilt*	*	10	0-1	0-1	0-0	1	2	0	0	0	0	0
1/8	at Florida*	*	7	0-1	0-1	0-0	0	2	0	0	0	0	0
1/12	at LSU*	*	8	0-0	0-0	0-0	0	1	0	0	0	0	0
1/15	#9/8 Kentucky*				DNP (	Coach's	Deci:	sion)					
1/19	at Auburn*	*	15	0-1	0-1	0-0	1	1	0	0	0	1	0
1/22	at #25/22 Vanderbilt	* *	6	0-0	0-0	0-0	1	2	0	0	0	0	2
1/26	Ole Miss*	*	7	0-1	0-1	0-0	2	1	0	1	0	2	0
1/29	Mississippi State*				DNP (	Injured	l) ——						
2/2	at #8/8 Tennessee*				DNP (	Injured	l)						
2/9	at Arkansas*	*	4	0-0	0-0	0-0	1	0	0	0	0	0	0
2/12	Florida*		4	0-0	0-0	0-0	1	1	0	1	0	0	0
2/16	#18/15 Georgia*		3	0-0	0-0	0-0	1	0	0	1	0	0	0
2/19	at Alabama*	*	16	1-2	1-2	0-0	2	2	0	1	0	1	3
2/23	at #13/10 Kentucky	* *	24	0-2	0-2	0-0	2	3	1	0	0	0	0
2/26	Arkansas*	*	17	2-4	1-3	0-0	2	1	0	0	0	0	5
3/1	vs. Alabama^	*	16	0-0	0-0	0-0	2	2	0	0	0	0	0
3/2	vs. #16/15 Georgia^	*	10	0-0	0-0	0-0	1	1	0	0	0	0	0
3/3	vs. #13/10 Tennessee	^ *	8	0-0	0-0	0-0	2	0	0	0	0	0	0
Totals		27	334	6-36	5-31	2-3	48	35	1	13	2	10	149
			11.5	.167	.161	.667	1.7						0.7
SEC O	nly	10	136	3-14	2-13	0-0	19	16	1	4	0	4	8
			10.5	.214	.154	—	1.5						0.6

# **Career Stats at South Carolina**

											<b>—</b>														
Year	GP	GS	Min	Avg	FG	FGA	Pct	3FG	FGA	Pct	FT	FTA	Pct	Off	Def	Tot	Avg	PF	FO	Α	то	Blk	Stl	Pts	Avg
2007-08	5	4	97	19.4	8	20	.400	4	12	.333	4	4	1.000	0	4	4	0.8	8	0	15	11	0	4	24	4.8
2008-09	22	8	365	16.6	19	71	.268	11	48	.229	15	20	.750	16	44	60	2.7	34	0	12	19	3	20	64	2.9
2009-10	3	0	30	10.0	1	4	.250	1	2	.500	0	1	.000	1	2	3	1.0	3	0	0	2	0	1	3	1.0
2010-11	29	16	474	16.3	22	72	.306	15	55	.273	12	24	.500	23	51	74	2.6	33	1	14	14	5	8	71	2.4
2011-12	29	27	334	11.5	6	36	.167	5	31	.161	2	3	.667	20	28	48	1.7	35	0	1	13	2	10	19	0.7
Career Totals	88	55	1300	14.8	56	203	276	36	148	243	33	52	635	60	129	189	2.2	113	1	42	59	10	43	181	2.1





2011 Farm Bureau Louisiana Miss Basketball Two-time Louisiana Class 3A MVP (2010, 2011)

Miscellaneo	Miscellaneous Stats											
	Career Games	Team Record										
10+ Points	5	4-1										
<b>Tm-High Points</b>	2	2-0										
Tm-High Assists	1	1-0										

# **Career and Season Highs**

<u> </u>	
Points	
Career: 15 vs. Presbyterian, 11/27/11	Season: Same
Field Goals	
Career: 5, 2x, last, vs. SC State, 12/14/11	Season: Same
Field Goal Attempts	
Career: 12 vs. Georgia, 3/2/12	Season: Same
Field Goal Percentage	
Career: .667 (2-3) at Florida, 1/8/12	Season: Same
3-Point Field Goals	
Career: 5 vs. Presbyterian, 11/17/11	Season: Same
3-Point Field Goal Attempts	
Career: 9 vs. Presbyterian, 11/17/11	Season: Same
3-Point Field Goal Percentage	
Career: .600 (3-5) vs. Florida, 2/12/12	Season: Same
Free Throws	
Career: 3 vs. Coll. of Charleston, 11/23/11	Season: Same
Free Throw Attempts	
Career: 4, 2x, last, vs. CofC, 11/23/11	Season: Same
Free Throw Percentage	
Career: 1.00 (2-2) vs. Alabama, 1/1/12	Season: Same
Rebounds	
Career: 5 at LSU, 1/12/12	Season: Same
Offensive Rebounds	
Career: 3 at LSU, 1/12/12	Season: Same
Defensive Rebounds	
Career: 4 vs. Presbyterian, 11/27/11	Season: Same
Assists	
Career: 2, 2x, last, vs. Alabama, 3/1/12	Season: Same
Steals	
Career: 2 vs. Presbyterian, 11/27/11	Season: Same
Minutes	
Career: 22, 3x, last, vs. Georgia, 3/2/12	Season: Same

# TINA ROY



# 5-11 • Freshman • Guard • Kaplan, La. • Kaplan

- Has played in 30 games this season
- Is second on team in 3-pointers made
- Has been the team's top scorer twice (Presby., SC State) and handed out the most assists once (vs. Alabama)
- · Has scored in double figures five times
- Was third on team with 8.7 points per game in SEC Tournament
- Hit one of her two 3s to give team an early lead in SEC Tournament semifinal against #13/10 Tennessee (March 3)
- Gave team four-point halftime lead with late 3 in SEC Tournament second round vs. #16/15 Georgia (March 2)
  Hit back-to-back 3-pointers to cap a 22-4 run in the final 10 minutes of the first half in the SEC Tournament first-round win over Alabama (March 1), while tying her career highs in assists and minutes played
- Hit 3-of-5 from 3-point range against Florida (Feb. 12), including two in the final three minutes of the first half to help build a 10-point halftime lead
- Pulled down a career-high five rebounds at LSU (Jan. 12), including three on the offensive end
- Scored 10 points in her SEC debut against Alabama (Jan. 1)
- Shot 5-of-9 from 3-point range en route to 15 points against Presbyterian (Nov. 27), playing a season-high 22 minutes

Date	Opponent	GS MIN	FG-A	3FG-A	FT-A	Reb	PF	A	то	В	S	TI
11/11	at Illinois	10	2-4	1-2	0-0	0	0	0	1	0	0	4
11/14	Alabama A&M	5	0-1	0-1	0-0	1	0	0	0	0	0	(
11/17	at Clemson	17	3-6	1-3	2-4	2	2	0	1	0	0	1
11/20	#11/12 Penn State	7	2-7	1-6	0-0	0	0	0	0	0	0	
11/23	C. of Charleston	16	2-8	2-6	3-4	3	0	0	1	0	1	
11/27	Presbyterian	22	5-10	5-9	0-2	4	0	0	1	0	2	1
11/30	at Xavier	14	1-4	0-3	0-0	2	0	0	0	0	0	
12/4	at NC State	6	0-4	0-3	0-0	1	0	0	0	0	0	
12/11	Furman	13	1-5	0-4	0-0	1	2	0	0	0	1	
12/14	SC State	14	5-8	2-5	0-0	4	0	0	1	1	0	1
12/18	vs #18/16 N. Carolina	a 13	1-8	1-4	0-0	2	0	1	1	0	0	
12/21	Savannah State	20	1-5	0-3	0-0	2	0	0	1	0	0	
12/28	at Drexel	11	0-6	0-4	0-0	1	0	0	0	0	0	
1/1	Alabama*	17	3-7	2-5	2-2	2	0	2	0	0	0	1
1/5	#24/21 Vanderbilt*	4	0-2	0-0	0-0	3	1	0	1	0	0	
1/8	at Florida*	6	2-3	1-1	0-0	0	1	1	0	0	1	
1/12	at LSU*	18	0-8	0-7	0-1	5	2	0	0	0	1	
1/15	#9/8 Kentucky*	2	1-4	1-4	2-3	1	0	0	0	0	0	
1/19	at Auburn*	8	2-5	1-4	0-0	0	0	0	1	0	0	
1/22	at #25/22 Vanderbilt*			DNP (	Coach's	Deci	sion)					
1/26	Ole Miss*	6	1-4	0-2	0-0	2	1	0	0	0	0	
1/29	Mississippi State*	15	2-8	1-6	0-0	0	2	0	1	0	0	
2/2	at #8/8 Tennessee*	5	0-2	0-1	0-0	1	0	0	0	0	0	
2/9	at Arkansas*	16	1-6	1-5	0-3	2	3	1	1	0	1	
2/12	Florida*	13	4-9	3-5	0-1	0	0	1	0	0	0	1
2/16	#18/15 Georgia*	7	1-5	1-4	0-0	0	1	0	0	0	0	
2/19	at Alabama*	4	0-1	0-1	0-0	0	1	0	1	0	0	
2/23	at #13/10 Kentukcy*	0+	0-0	0-0	0-0	0	0	0	0	0	0	
2/26	Arkansas*	6	0-0	0-0	0-0	0	0	0	0	0	1	
3/1	vs. Alabama^	22	2-7	2-5	1-2	3	1	2	0	0	0	
3/2	vs. #16/15 Georgia^	22	4-12	1-8	0-0	4	1	0	0	0	1	
3/3	vs. #13/10 Tennessee/		4-8	2-4	0-0	1	0	0	1	0	0	1
Totals		0 351		29-115		48	17	8	13	1	9	13
,		11.3	.299	.252	.455	1.5		5		-	-	4
SEC O	nly	0 121	17-64	11-45	4-10	17	11	5	5	0	4	-
	2	8.5	.266	.244	.400	1.1		-	-			3

Career Sta	ats at S	South (	Caroli	na															
Year	GP G	S Min	Avg	FG FGA	Pct	3FG FGA	Pct	FT FTA	Pct	Off Def	Tot Avg	PF	FO	A 7	го е	Blk	Stl	Pts	Avg
2011-12	31	0 351	11.3	50 167	.299	29 115 .2	252	10 22	.455	20 28	48 1.6	17	0	8	13	1	9	139	4.5







0

0

# 5-8 • Junior • Guard • Holly Hill, S.C. • Lake Marion

- · Has come off the bench in 15 games this season, including five SEC contests
- Doubled her previous career high with six points in the SEC Tournament first-round win over Alabama (March 1), playing just six minutes
- Matched her career high with a pair of rebounds at Arkansas (Feb. 9) in just four minutes on the floor
- Tied her career high with two rebounds against #18/16 North Carolina (Dec. 18) and Furman (Dec. 11)
- Tied her career high with three points against Presbyterian (Nov. 27), hitting her lone 3-point attempt of the game
- Made her season debut at Illinois (Nov. 11) •

Points		Date	Opponent
Career: 6 vs. Alabama, 3/1/12	Season: Same	11/11	
			Alabama A&M
Field Goals			at Clemson
Career: 2 vs. Alabama, 3/1/12	Season: Same		#11/12 Penn Stat
Field Goal Attempts			C. of Charleston
Career: 3 at Arkansas, 2/9/12	Season: Same		Presbyterian at Xavier
Field Goal Percentage	Season oune	12/4	at NC State
Career: 1.00 (2-2) vs. Alabama, 3/1/12	Season: Same		Furman
3-Point Field Goals	Season. Same		SC State
Career: 1, 3x, last, vs. Alabama, 3/1/12	Season: 1, 2x, last, vs. Alabama,	12/10	vs #18/16 N. Ca
	Jeason: 1, 2x, last, vs. Alabama,	12/21	Savannah State
3-Point Field Goal Attempts	<u> </u>	12/28	at Drexel
Career: 2, 2x, last, vs. Sav. St., 12/21/11	Season: 2 vs. Savannah St., 12/2	1 1/1	Alabama*
3-Point Field Goal Percentage		1/5	#24/21 Vanderbi
Career: —	Season: —	1/8	at Florida*
Free Throws		1/12	at LSU*
Career: 2 vs. Appalachian St., 3/16/11	Season: —	1/15	#9/8 Kentucky*
Free Throw Attempts		1/19	at Auburn*
Career: 2, 3x, last, vs. Alabama, 3/1/12	Season: 2, 2x, last, vs. Alabama,	3/1 1/22 1/26	at #25/22 Vander
Free Throw Percentage		1/26	Ole Miss* Mississippi State*
Career: 1.00 (2-2) vs. App. St., 3/16/11	Season: —	2/2	at #8/8 Tennessee
( , , , , , , , , , , , , , , , , , , ,		2/2	at Arkansas*
Rebounds		2/12	Florida*
Career: 2, 4x, last, at Arkansas, 2/9/12	Season: 2, 3x, last, at Arkansas, 2	2/16	#18/15 Georgia*
Offensive Rebounds	Season: 2, 5x, last, at mikansas, 2	2/19	at Alabama*
Career: 1 vs. UNC, 12/18/11	Season: Same	2/23	at #13/10 Kentue
	Season: Same	2/26	Arkansas*
Defensive Rebounds		3/1	vs. Alabama^
Career: 2, 3x, last, at Arkansas, 2/9/12	Season: 2, 2x, last, at Arkansas, 2	512	vs. #16/15 Georg
		3/3	vs. #13/10 Tenne
Blocks		Totals	
Career: 2 vs. Furman, 12/11/11	Season: Same	SEC C	<i>L</i>
Minutes		SEC C	mıy
Career: 8, 2x, last vs. Georgia, 3/4/11	Season: 7 vs. Furman, 12/11		

### e-by-Game GS MIN FG-A 3FG-A FT-A Reb PF A TO B S TP 3 0-0 0-0 0-0 1 2 0 0 0 0 - DNP (Coach's Decision) -3 0-0 0-0 0-0 0 0 0 0 0 0 0 ----- DNP (Coach's Decision) ----ate 0-1 0-2 0 1 0 0 0 0 3 0-1 n 0-0 0 1 1 0 0 0 5 1-1 1-1

		2.8	.200	.000	.400	0.4						0.8	
EC O	nly 0	14	1-5	0-3	2-5	2	2	3	1	0	0	4	
c tuis	0	3.7	.400	.250	.333	0.5	,	,	5	5	•	1.1	
otals	0	55	6-15	2-8	3-9	7	9	5	3	3	1	17	
13	vs. #13/10 Tennessee^	3	1-1	0-0	0-0	Decis 0	0	0	0	0	0	2	
/2	vs. #16/15 Georgia^	0	2-2	DNP (			-		0	1	0	0	
/1	vs. Alabama^	6	2-2	1-1	1-2	Decis 0	10n) 1	0	0	1	0	6	
125	Arkansas*			DNP (									
/23	at #13/10 Kentucky*			DNP (									
/19	at Alabama*			DNP (I			· ·						
/16	#18/15 Georgia*			DNP (									
/12	Florida*	4	-	DNP (		-			0	0	0	2	
/9	at Arkansas*	4	1-3	0-1	0-1	2	0	0	0	0	0	2	
12	at #8/8 Tennessee*	J	~ -	DNP (		-	-	-	1	0	U	2	
/20	Mississippi State*	5	0-0	0-0	2-4	0	1	1	1	0	0	2	
126	Ole Miss*	2	0-0	0-0	0-0	0	0	1	0	0	0	0	
/22	at #25/22 Vanderbilt*			DNP (									
/19	at Auburn*			DNP (									
/15	#9/8 Kentucky*			DNP (									
/12	at LSU*			DNP (									
/8	at Florida*	1		DNP (		-		0	0	0	0	0	
/5	#24/21 Vanderbilt*	1	0-0	0-0	0-0	0	0	0	0	0	0	0	
/1	Alabama*	2	0-0	0-0	0-0	0	1	1	0	0	0	0	
2/21	at Drexel	0		DNP (				-	2	0	1	U	
2/18	Savannah State	6	0-1	0-0	0-0	2	0	1	2	0	1	0	
2/14	vs #18/16 N. Carolina	2 2	0-1	0-0	0-0	2	0	0	0	0	0	0	
2/11	SC State	3	0-1	0-0	0-0	0	1	0	0	0	0	2	
2/4 2/11	Furman	7	1-1	0-0	0-0	2	10n) 1	0	0	2	0	2	
2/4	at NC State			DNP (									
1/27 1/30	Presbyterian at Xavier	5	1-1	1-1 DNP (0	0-0	0	1	1	0	0	0	3	
1/07	D 1 ·	-			0.0	0	-		ő	ő			

# **Career Stats at South Carolina**

Year	GP	GS	Min	Avg	FG	FGA	Pct	3FG	FGA	Pct	FT	FTA	Pct	Off	Def	Tot	Avg	PF	FO	Α	то	Blk	Stl	Pts	Avg
2010-11	15	0	54	3.6	2	11	.182	1	7	.143	2	5	.400	1	5	6	0.4	6	0	1	2	0	0	7	0.5
2011-12	15	0	55	3.7	6	15	.400	2	8	.250	3	9	.333	1	6	7	0.5	9	0	5	3	3	1	17	1.1
Career Totals	30	0	109	3.6	8	26	.308	3	15	.200	5	14	.357	2	11	13	0.4	15	0	6	5	3	1	24	0.8



# **Miscellaneous Stats**

Career Games	Team Record
7	4-3
1	1-0
20	13-7
14	6-8
4	4-0
33	17-16
	7 1 20 14 4

# CHARENEE STEPHENS #12

- Has started every game this season
- Became just the 25th player in school history to reach the 500-rebound plateau, reaching the mark at Florida (Jan. 8), with 42.3 percent (248) of her total rebounds (586) coming on the offensive end
- · Needs just two rebounds to move into 19th place in school history in career boards
- Is 17th in the SEC with 5.6 rebounds per conference game and is third on the team in rebounding overall
- Has led the team on the boards 11 times (at Clemson, at NC State, Savannah State, at Drexel, Vanderbilt, Kentucky, at Arkansas, Florida, Georgia, Arkansas, vs. Alabama) and been the top scorer once (at Clemson)
- Has three double-digit scoring games and two double-digit rebounds games
- Tied her career high with three blocks in the first four minutes of SEC Tournament first-round win over Alabama (March 1)
- Grabbed eight of her 11 rebounds against Arkansas (Feb. 26) in the second half, including four in the final 5:25, and swatted away a sure layup in the final 35 seconds to help preserve the victory
- Ripped down a season-high 11 rebounds against #18/15 Georgia (Feb. 16) while adding a career-high three assists
- Tied for team-high honors with seven boards against Florida (Feb. 12) and swiped a season-high three steals, including one in the final three minutes to help seal the victory
- Battled for the offensive rebound that set up Ieasia Walker's go-ahead basket with 2:15 to play at #8/8 Tennessee (Feb. 2)
  - Three of her nine points at #25/22 Vanderbilt (Jan. 22) came during final 3:00 of first half when Gamecocks turned 16-21 deficit into 27-21 halftime lead
  - Snagged a clutch offensive rebound and put it back for a bucket late in the win at Florida

2011-12 Game-by-Game

- Was outstanding against #24/21 Vanderbilt (Jan. 5) with a game-high eight rebounds to go with 11 points while battling the Commodores' taller front line
- Scored six of the team's first 10 points in the first half at Clemson (Nov. 17) and scored eight straight points to hold off a second-half rally by the Tigers

# **Career and Season Highs**

Points	
Career: 20 vs. San Diego St., 11/28/09	Season: 19 at Clemson, 11/17
Field Goals	
Career: 9 vs. San Diego St., 11/28/09	Season: 8 at Clemson, 11/17
Field Goal Attempts	
Career: 13 vs. San Diego St., 11/28/09	Season: 12 at Clemson, 11/17
Field Goal Percentage	
Career: 1.00 (6-6) vs. Butler, 12/21/10	Season: .750 (3-4), 3x, last, vs. Alabama, 2/19
Free Throws	
Career: 5 vs. Penn State, 11/22/09	Season: 4 vs. Savannah St., 12/21
Free Throw Attempts	
Career: 9, 2x, last, vs. Kentucky, 1/14/10	Season: 4, 3x, last, vs. Sav. St., 12/21
Free Throw Percentage	
Career: 1.00 (4-4), 2x, last, vs. Sav. St., 12/21/11	Season: 1.00 (4-4) vs. Sav. St., 12/21
Rebounds	
Career: 13 vs. Chas. Southern, 12/1/10	Season: 11 vs. Georgia, 2/16
Offensive Rebounds	
Career: 9 vs. Chas. Southern, 12/1/10	Season: 5, 2x, last at NC State, 12/4
Defensive Rebounds	
Career: 10 at Ole Miss, 1/22/09	Season: 7, vs. Georgia, 2/16
Assists	
Career: 3 vs. Georgia, 2/16/12	Season: Same
Steals	
Career: 3, 3x, last vs. Florida, 2/12/12	Season: 3 vs. Florida, 2/12
Blocks	
Career: 3, 3x, last vs. Alabama, 3/1/12	Season: 3, 2x, last vs. Alabama, 3/1
Minutes	
Career: 34 at Charlotte, 11/16/09	Season: 30 vs. Georgia 2/16

Date	Opponent	GS	MIN	FG-A	3FG-A	FT-A	Reb	PF	A	то	В	s	ТР
11/11	at Illinois	*	16	2-3	0-0	0-0	2	1	0	0	0	0	4
11/14	Alabama A&M	*	5	0-0	0-0	0-0	1	0	0	1	0	0	0
11/17	at Clemson	*	21	8-12	0-0	3-4	5	2	0	1	0	2	19
11/20	#11/12 Penn State	*	19	1-3	0-0	2-3	8	0	0	2	0	1	4
11/23	C. of Charleston	*	16	1-4	0-0	3-4	4	0	0	0	0	1	5
11/27	Presbyterian	*	11	0-2	0-0	0-0	3	0	0	2	0	0	0
11/30	at Xavier	*	16	0-2	0-0	0-0	5	0	0	0	1	0	0
12/4	at NC State	*	23	4-6	0-0	0-0	8	0	1	0	0	1	8
12/11	Furman	*	14	0-2	0-0	0-0	4	3	1	1	2	1	0
12/14	SC State	*	15	3-4	0-0	0-1	2	1	0	0	0	0	6
12/18	vs #18/16 N. Carolir	ia*	20	3-4	0-0	0-0	5	2	1	1	1	0	6
12/21	Savannah State	*	15	2-4	0-0	4-4	7	0	0	1	0	0	8
12/28	at Drexel	*	27	1-2	0-0	2-2	5	2	0	1	0	2	4
1/1	Alabama*	*	18	1-4	0-0	0-0	3	1	0	0	0	0	2
1/5	#24/21 Vanderbilt*	*	27	4-7	0-0	3-3	8	4	0	0	0	1	11
1/8	at Florida*	*	23	3-6	0-0	1-2	6	2	1	2	0	2	7
1/12	at LSU*	*	23	0-0	0-0	0-0	5	3	0	2	1	2	0
1/15	#9/8 Kentucky*	*	23	0-0	0-0	0-0	8	1	0	0	2	0	0
1/19	at Auburn*	*	16	1-5	0-0	0-1	2	2	1	1	1	0	2
1/22	at #25/22 Vanderbilt*	*	29	4-6	0-0	1-1	3	5	0	0	2	1	9
1/26	Ole Miss	*	17	2-4	0-0	0-0	4	4	1	1	0	1	4
1/29	Mississippi State	*	15	3-3	00	0-0	3	0	1	1	1	2	6
2/2	at #8/8 Tennessee*	*	32	1-2	0-0	1-1	3	1	0	0	0	0	3
2/9	at Arkansas*	*	18	1-3	0-0	0-0	5	3	0	3	3	0	2
2/12	Florida*	*	27	1-5	0-0	0-0	7	0	1	0	0	3	2
2/16	#18/15 Georgia*	*	30	3-5	0-0	1-2	11	2	3	1	0	2	7
2/19	at Alabama*	*	23	3-4	0-0	0-2	5	2	1	2	2	0	6
2/23	at #13/10 Kentucky*	*	29	5-8	0-0	0-0	5	2	0	3	1	1	10
2/26	Arkansas*	*	31	4-6	0-0	0-0	11	2	0	2	2	0	8
3/1	vs. Alabama^	*	17	1-2	0-0	0-0	5	0	0	1	3	0	2
3/2	vs. #16/15 Georgia^	*	24	3-5	0-0	1-2	4	0	0	0	0	0	7
3/3	vs. #13/10 Tennessee	^ *	17	1-3	0-0	0-0	2	3	0	0	0	1	2
Totals		32	657	66-126	0-0	22-32	159	<b>48</b>	12	29	22	24	154
			20.5	.524		.688	5.0						4.8
SEC O	nly	16	381	27-68	0-0	7-12	89	34	9	18	15	15	79
			23.8	.397		.583	5.6						4.9

# **Career Stats at South Carolina**

Year	GP	GS	Min	Avg	FG	FGA	Pct	3FG F	GA	Pct	FT	FTA	Pct	Off	Def	Tot	Avg	PF	FO	Α	то	Blk	Stl	Pts	Avg
2008-09	18	1	321	17.8	38	71	.535	0	0		10	18	.556	34	61	95	5.3	17	0	2	21	5	5	86	4.8
2009-10	25	2	558	22.3	88	147	.599	0	0		34	52	.654	78	101	179	7.2	44	0	2	28	8	21	210	8.4
2010-11	32	11	548	17.1	50	96	.521	0	0		23	38	.605	64	89	153	4.8	53	1	6	28	15	18	123	3.8
2011-12	32	32	657	20.5	66	126	.524	0	0		22	32	.688	72	87	159	5.0	48	1	12	29	22	24	154	4.8
Career Totals	107	46	2084	19.5	242	440	.550	0	0		89	140	.636	248	338	586	5.5	162	2	22	106	50	68	573	5.4



2012 All-SEC Second Team (Coaches) 2012 SEC All-Defensive Team (Coaches) 2009 SEC All-Freshman Team (Coaches)

# **Miscellaneous Stats**

	Career Games	Team Record
20+ Points	8	5-3
10+ Points	64	35-29
5+ Assists	23	14-9
5+ Steals	4	3-1
<b>Tm-High Points</b>	29	14-15
Tm-High Assts.	59	30-29

# **Career and Season Highs**

Points	
Career: 24, 2x, last, vs. Auburn, 2/20/11	Season: 21 vs. North Carolina, 12/18
Field Goals	
Career: 10, 2x, last, vs. Auburn, 2/20/11	Season: 9 vs. North Carolina, 12/18
Field Goal Attempts	
Career: 24 at Clemson, 11/19/09	Season: 17 vs. Penn State, 11/20
Field Goal Percentage	
Career: 1.00 (6-6) vs. Presby., 12/28/10	Season: .714 (5-7) at Alabama, 2/19
3-Point Field Goals	
Career: 5, vs. Ole Miss, 1/26/12	Season: Same
3-Point Field Goal Attempts	
Career: 7, 2x, last vs. Ole Miss, 1/26/12	Season: Same
3-Point Field Goal Percentage	
Career: 1.00 (3-3), 3x, last, vs. Tenn., 1/31/10	Season: .800 (4-5) at Vanderbilt, 1/22
Free Throws	
Career: 8 vs. USC Upstate, 12/16/08	Season: 5 vs. Furman, 12/11
Free Throw Attempts	
Career: 14 vs. USC Upstate, 12/16/08	Season: 6, 2x, last at LSU, 1/12
Free Throw Percentage	
Career: 1.000 (7-7) vs. Alabama, 3/1/12	Season: Same
Rebounds	
Career: 7, 2x, last at Alabama, 2/19/12	Season: 7 at Alabama, 2/19
Offensive Rebounds	
Career: 5 at Clemson, 11/19/09	Season: 3, 2x, last, at Kentucky, 2/23
Defensive Rebounds	
Career: 6, 2x, last at Alabama 2/19/12	Season: 6 at Alabama, 2/19
Assists	
Career: 8, 2x, last, vs. Florida, 1/9/11	Season: 6, 2x, last at Vanderbilt, 1/22
Steals	
Career: 7 at Clemson, 11/17/11	Season: Same
Minutes	
Career: 43, 2x, last at Vanderbilt, 1/22/12	Season: 43 at Vanderbilt, 1/22

# LA'KEISHA SUTTON 5-8 • Senior • Guard • Trenton, N.J. • Trenton Catholic

- Became just the 11th player in school history to record 300 assists while scoring at least 1,000 points in her career
- Is tied for 16th in career points (1,263) in school history and is 12th in career assists (34)
- Ranks 25th in SEC in scoring and is fourth in the league in free throw percentage
- Has 25th the team's top scorer a team-high 10 times (SC State, vs. UNC, at Fla., at Vandy, Miss. State, Georgia, at Alabama, at Kentucky, Arkansas, vs. Alabama) and handed out the most assists 11 times (at Illinois, at Clemson, Penn St., at Xavier, at NC State, SC State, at Fla., at Auburn, at Vandy, Arkansas, vs. Georgia)
- Has scored in double figures 20 times this season, including three 20-point games, and handed out five or more assists three times
- Hit all four of her free throws in final 3:10 to seal win over #16/15 Georgia in SEC Tournament second round (March 2)
- Was 7-of-7 in free throws, scoring 13 of her 15 points in the first half of the SEC Tournament win over Alabama (March 1)
- Tied the Arkansas game (Feb. 26) with a pull-up jumper as part of the 14-4 run that put the Gamecocks on top for good
  Hit a pair of technical-foul free throws with 3.2 seconds left at Kentucky (Feb. 23) to get team within three points
- Fit a pair of technical-four free throws with 3.2 seconds left at Kentucky (Feb. 23) to get team within three points
   Led team with 20 points against #18/15 Georgia (Feb. 16), including two free throws in the final minute to keep the Gamecocks
- within reach of the win
- Scored team's last three points to deliver win over Florida (Feb. 12) as her three-point play stretched the lead to three and her free
  throw in the final second iced it
- Hit game-sealing free throws after fighting for offensive rebound in final 12 seconds at #8/8 Tennessee
- Scored 10 of her team-high 17 points against Mississippi State in first half to help team to eight-point halftime lead
- Tallied 17 points, including a career-best five 3s, in the win over Ole Miss (Jan. 26), going 4-of-4 from 3 with 14 points in first half
- Scored five of team's nine OT points at #25/22 Vanderbilt (Jan. 22), while setting up another 14 points with team-high six assists
- Scored last of her 11 points at Florida (Jan. 8) on two free throws with five seconds left to make it a two-possession game
- Handed out her 300th career assist at Drexel (Dec. 28), setting up Ashley Bruner for a basket that ended a four-minute scoreless
  drought and slowed a late-game Dragon run
- Shot 60.0 percent (9-of-15), including three 3s, en route to 21 points in win over #18/16 North Carolina (Dec. 18)
- Scored her 1,000th career point as part of her 12 against SC State (Dec. 14)
- Picked up a career-high seven steals at Clemson (Nov. 17) while handing out six assists

# 2011-12 Game-by-Game

11/11       at Illinois       *       30       3-10       0-2       4-6       2       2       3       3       0       1         11/14       Alabama A&M       *       36       5-15       1-5       2-2       6       3       4       2       0       0         11/17       at Clemson       *       31       2-7       0-1       1-4       2       1       6       2       1       7         11/20       #11/12 Penn State       *       30       2-17       1-4       2-2       2       1       3       2       1       0         11/20       #11/12 Penn State       *       30       2-17       1-4       2-2       0       4       4       1       2         11/30       at Xavier       *       33       4-7       0-1       2-5       1       5       5       0       1         12/11       Furman       *       18       3-5       0-1       5-5       0       0       3       2       2       0       1         12/18       vs #18/16 N. Carolina*       29       9-15       3-7       0-1       5       1       2       2	Date	Opponent	GS	MIN	FG-A	3FG-A	FT-A	Reb	PF	Α	то	B	s	ТР
11/17       at Clemson       *       31       2-7       0-1       1-4       2       1       6       2       1       7         11/20       #11/12 Penn State       *       30       2-17       1-4       2-2       2       1       3       2       1       0         11/20       #11/12 Penn State       *       30       2-17       1-4       2-2       2       1       3       2       1       0         11/27       Presbyterian       *       20       1-3       0-2       0-0       2       0       4       4       1       2         11/20       at NC State       *       29       2-13       0-2       0-0       2       0       4       4       1       2       2       0       1         12/14       SC State       *       23       5-9       2-3       0-0       3       0       3       2       1       1         12/18       vs #18/16 N. Carolina*       29       9-15       3-7       0-1       5       1       2       2       0       1         12/21       Saunah State       *       23       1-5       0-2       0-2	11/11	at Illinois	*	30	3-10	0-2	4-6	2	2	3	3	0	1	10
11/10       at Clefinson       31       2-7       0-1       1-4       2-2       1       3       2       1       0         11/20       #11/12 Penn State       *       30       2-17       1-4       2-2       2       1       3       2       1       0         11/20       #11/12 Penn State       *       30       2-17       1-4       2-2       2       1       3       2       1       0         11/27       Presbyterian       *       20       1-3       0-2       0-0       2       0       4       4       1       2         11/30       at Xavier       *       33       4-7       0-1       2-5       1       5       5       5       0       1         12/14       at NC State       *       23       5-9       2-3       0-0       3       0       3       2       1       1         12/18       vs #18/16 N. Carolina*       29       9-15       3-7       0-1       5       1       2       2       0       1         12/21       Savannah State       *       19       1-6       0-2       0-2       2       2       1	11/14	Alabama A&M	*	36	5-15	1-5	2-2	6	3	4	2	0	0	13
$\begin{array}{c c c c c c c c c c c c c c c c c c c $	11/17	at Clemson	*	31	2-7	0-1	1-4	2	1	6	2	1	7	5
$\begin{array}{cccccccccccccccccccccccccccccccccccc$	11/20	#11/12 Penn State	*	30	2-17	1-4	2-2	2	1	3	2	1	0	7
11/30       at Xavier       *       33       4-7       0-1       2-5       1       5       5       5       0       1         12/4       at NC State       *       29       2-13       0-2       4-4       3       3       3       6       0       1         12/11       Furman       *       18       3-5       0-1       5-5       0       0       3       0       0       3         12/14       SC State       *       23       5-9       2-3       0-0       3       0       0       2       0       1         12/18       vs #18/16 N. Carolina*       29       9-15       3-7       0-1       5       1       2       2       0       1       1       2       1       1       1       12/21       Savannah State       *       19       1-6       0-2       0-3       4-5       5       2       3       4       0       1       1       1       1       1       1       1       1       1       1       1       1       1       1       1       1       1       1       1       1       1       1       1       1       1 </td <td>11/23</td> <td>C. of Charleston</td> <td>*</td> <td>24</td> <td>1-10</td> <td>1-6</td> <td>0-0</td> <td>2</td> <td>0</td> <td>2</td> <td>2</td> <td>0</td> <td>1</td> <td>3</td>	11/23	C. of Charleston	*	24	1-10	1-6	0-0	2	0	2	2	0	1	3
12/4       at NC State       *       29       2-13       0-2       2-44       3       3       3       6       0       1         12/11       Furman       *       18       3-5       0-1       5-5       0       0       3       0       0       3       1       1         12/14       SC State       *       23       5-9       2-3       0-0       3       0       3       2       1       1         12/14       SC State       *       29       9-15       3-7       0-1       5       1       2       2       0       1         12/21       Savannah State       *       19       1-6       0-2       0-0       3       1       0       2       0       2       0       2       1       1       1       1       1       1       1       1       1       1       1       1       1       1       1       1       1       1       1       1       1       1       1       1       1       1       1       1       1       1       1       1       1       1       1       1       1       1       1       1 <td>11/27</td> <td>Presbyterian</td> <td>*</td> <td>20</td> <td>1-3</td> <td>0-2</td> <td>0-0</td> <td>2</td> <td>0</td> <td>4</td> <td>4</td> <td>1</td> <td>2</td> <td>2</td>	11/27	Presbyterian	*	20	1-3	0-2	0-0	2	0	4	4	1	2	2
12/11       Furman       *       18       3-5       0-1       5-5       0       0       3       0       0       3         12/14       SC State       *       23       5-9       2-3       0-0       3       0       3       2       1       1         12/18       vs #18/16 N. Carolina*       29       9-15       3-7       0-1       5       1       2       2       0       1         12/21       Savannah State       *       19       1-6       0-2       0-0       3       1       0       2       2       0       1       1       2       0       1       1       2       2       0       1       1       2       0       1       1       2       0       1       1       2       2       0       1       1       1       1       1       1       1       1       1       1       1       1       1       1       1       1       1       1       1       1       1       1       1       1       1       1       1       1       1       1       1       1       1       1       1       1       1       <	11/30	at Xavier	*	33	4-7	0-1	2-5	1	5	5	5	0	1	10
12/14       SC State       *       23       5-9       2-3       0-0       3       0       3       2       1       1         12/18       vs #18/16 N. Carolina*       29       9-15       3-7       0-1       5       1       2       2       0       1         12/21       Savannah State       *       19       1-6       0-2       0-0       3       1       0       2       0       2       0       2       0       2       0       2       0       2       0       2       0       1         12/21       Savannah State       *       19       1-6       0-2       0-0       3       1       0       2       0       2       0       1         1/1       Alabama*       *       23       1-5       0-2       0-2       2       1       3       1       1       1       1       3       0       2       0       1       1       1       3       0       2       0       1       1       1       1       1       1       1       1       1       1       1       1       1       1       1       1       1       1 <td>12/4</td> <td>at NC State</td> <td>*</td> <td>29</td> <td>2-13</td> <td>0-2</td> <td>4-4</td> <td>3</td> <td>3</td> <td>3</td> <td>6</td> <td>0</td> <td>1</td> <td>8</td>	12/4	at NC State	*	29	2-13	0-2	4-4	3	3	3	6	0	1	8
12/18       vs #18/16 N. Carolina*       29       9-15       3-7       0-1       5       1       2       2       0       1         12/21       Savannah State       *       19       1-6       0-2       0-0       3       1       0       2       0       2         12/28       at Drexel       *       28       3-9       0-3       4-5       5       2       3       4       0       1         1/1       Alabama*       *       23       1-5       0-2       0-2       2       2       1       3       1       1       1       1       1       Alabama*       *       23       1-5       0-2       0-2       2       2       1       3       1       1       1       1       1       1       1       3       4       2       0       1       1       1       3       2       3       0       0       1       1       1       8       0       0       1       1       1       8       0       0       1       1       1       1       1       1       1       1       1       1       1       1       0       0 <td< td=""><td>12/11</td><td>Furman</td><td>*</td><td>18</td><td>3-5</td><td>0-1</td><td>5-5</td><td>0</td><td>0</td><td>3</td><td>0</td><td>0</td><td>3</td><td>11</td></td<>	12/11	Furman	*	18	3-5	0-1	5-5	0	0	3	0	0	3	11
$\begin{array}{cccccccccccccccccccccccccccccccccccc$	12/14	SC State	*	23	5-9	2-3	0-0	3	0	3	2	1	1	12
12/28       at Drexel       *       28       3-9       0-3       4-5       5       2       3       4       0       1         1/1       Alabama*       *       23       1-5       0-2       0-2       2       2       1       3       1       1         1/5       #24/21 Vanderbilt*       *       34       4-10       0-2       2-3       1       3       2       3       0       2         1/8       at Florida*       *       35       4-12       0-2       3-4       3       3       4       2       0       1         1/12       at LSU*       *       30       2-7       1-2       5-6       3       5       1       8       0       0         1/19       at Auburn*       *       28       1-7       0-2       2-2       1       2       4       3       0       0         1/20       at #25/22 Vanderbilt*       *       32       6-15       5-7       0-0       1       1       2       1       0       0       2       2       2       0       2       2       2       0       2       2       2       0       2<	12/18	vs #18/16 N. Carolin	1a*	29	9-15	3-7	0-1	5	1	2	2	0	1	21
12/128       at Dickel       28       3-9       0-5       4-9       0       2       2       1       3       4       0       1         1/1       Alabama*       *       23       1-5       0-2       0-2       2       2       1       3       1       1         1/5       #24/21       Vanderbilt*       *       34       4-10       0-2       2-3       1       3       2       3       0       2         1/8       at Florida*       *       35       4-12       0-2       2-3       1       3       3       4       2       0       1         1/12       at LSU*       *       30       2-7       1-2       5-6       3       5       1       8       0       0         1/15       #9/8       Kentucky*       *       34       5-9       0-1       2-2       4       5       2       8       1       0       0         1/12       at LSU*       *       32       6-15       5-7       0-0       1       1       2       1       0       0       0       1       1       1       0       0       2       2 <t< td=""><td>12/21</td><td>Savannah State</td><td>*</td><td>19</td><td>1-6</td><td>0-2</td><td>0-0</td><td>3</td><td>1</td><td>0</td><td>2</td><td>0</td><td>2</td><td>2</td></t<>	12/21	Savannah State	*	19	1-6	0-2	0-0	3	1	0	2	0	2	2
$\begin{array}{cccccccccccccccccccccccccccccccccccc$	12/28	at Drexel	*	28	3-9	0-3	4-5	5	2	3	4	0	1	10
1/8       at Florida*       *       35       4-12       0-2       3-4       3       3       4       2       0       1         1/12       at LSU*       *       30       2-7       1-2       5-6       3       5       1       8       0       0         1/15       #9/8 Kentucky*       *       34       5-9       0-1       2-2       4       5       2       8       1       2         1/19       at Auburn*       *       28       1-7       0-2       2-2       1       2       4       3       0       0         1/22       at #25/22 Vanderbilt*       *       43       7-14       4-5       2-2       2       2       6       4       0       1         1/26       Ole Miss*       *       32       6-15       5-7       0-0       1       1       3       0       2       2       2       0       2       2       1       0       0       1       2       1       0       0       2       2       2       0       2       2       2       0       2       2       2       0       2       2       1       0	1/1	Alabama*	*	23	1-5	0-2	0-2	2	2	1	3	1	1	2
1/12       at LSU*       *       30       2-7       1-2       5-6       3       5       1       8       0       0         1/15       #9/8 Kentucky*       *       34       5-9       0-1       2-2       4       5       2       8       1       2         1/19       at Auburn*       *       28       1-7       0-2       2-2       1       2       4       3       0       0         1/22       at #25/22 Vanderbilt*       *       32       6-15       5-7       0-0       1       1       2       1       0       0       1         1/26       Ole Miss*       *       32       6-15       5-7       0-0       1       1       3       0       2         2/2       at #8/8 Tennessee*       *       38       5-12       0-3       2-2       6       3       2       1       0       1         2/9       at Arkansas*       *       31       0-3       0-0       2-2       0       2       2       2       0       2         2/12       Florida*       *       32       3-8       0-1       3-5       2       2       2	1/5	#24/21 Vanderbilt*	*	34	4-10	0-2	2-3	1	-	2		0	2	10
$\begin{array}{cccccccccccccccccccccccccccccccccccc$	1/8		*	35	4-12	0-2	3-4	3	3	4	2	0	1	11
1/19       at Auburn*       *       28       1.7       0.2       2.2       1       2       4       3       0       0         1/22       at #25/22 Vanderbilt*       *       43       7-14       4-5       2.2       2       2       6       4       0       1         1/26       Ole Miss*       *       32       6-15       5-7       0-0       1       1       2       1       0       0         1/29       Mississippi State*       *       25       8-14       1-3       0-0       2       1       1       3       0       2         2/2       at #R/8 Tennessee*       *       38       5-12       0-3       2-2       6       3       2       1       0       0       2         2/12       Florida*       *       32       3-8       0-1       3-5       2       2       2       4       1       1         2/12       #lorida*       *       32       3-8       0-1       3-5       2       2       2       4       1       1         2/12       #lorida*       *       35       7-15       3-5       3-3       2       0	1/12	at LSU*	*	30	2-7	1-2	5-6	3	_	1	8	0	0	10
$\begin{array}{c ccccccccccccccccccccccccccccccccccc$	1/15	#9/8 Kentucky*	*	34	5-9	0-1	2-2	4	5	2	8	1	2	12
1/26       Ole Miss*       *       32       6-15       5-7       0-0       1       1       2       1       0       0         1/29       Mississippi State*       *       25       8-14       1-3       0-0       2       1       1       3       0       2         2/2       at #8/8 Tennessee*       *       38       5-12       0-3       2-2       6       3       2       1       0       1         2/9       at Arkansas*       *       31       0-3       0-0       2-2       0       2       2       2       0       2         2/12       Florida*       *       32       3-8       0-1       3-5       2       2       2       4       1       1         2/12       Florida*       *       32       3-5       1-3       3-0       0       2       2       2       4       1       1         2/12       Florida*       *       35       7-15       3-5       3-3       2       0       3       0       1       1       2       1       1       1       1       1       1       1       1       1       1       1 <td>1/19</td> <td>at Auburn*</td> <td>*</td> <td>28</td> <td>1-7</td> <td>0-2</td> <td>2-2</td> <td>1</td> <td>2</td> <td>4</td> <td>3</td> <td>0</td> <td>0</td> <td>4</td>	1/19	at Auburn*	*	28	1-7	0-2	2-2	1	2	4	3	0	0	4
1/29       Mississippi State*       *       25       8-14       1-3       0-0       2       1       1       3       0       2         2/2       at #8/8 Tennessee*       *       38       5-12       0-3       2-2       6       3       2       1       0       1         2/2       at Arkansas*       *       31       0-3       0-0       2-2       0       2       2       2       0       2         2/12       Florida*       *       32       3-8       0-1       3-5       2       2       2       4       1       1         2/12       Florida*       *       32       3-8       0-1       3-5       2       2       2       4       1       1         2/12       #18/15 Georgia*       *       35       7-7       1-2       2-3       7       0       2       5       1       1         2/23       at #13/10 Kentucky*       *       37       6-13       0-0       2-2       6       2       0       4       1       1         2/26       Arkansas       *       38       7-14       0-1       2-4       4       4       3<	1/22	at #25/22 Vanderbilt*	* *	43	7-14	4-5	2-2	2	2	6	4	0	1	20
$\begin{array}{cccccccccccccccccccccccccccccccccccc$	1/26	Ole Miss*	*	32	6-15	5-7	0-0	1	1	2	1	0	0	17
$\begin{array}{cccccccccccccccccccccccccccccccccccc$	1/29	Mississippi State*	*	25	8-14	1-3	0-0	2	1	1	3	0	2	17
$\begin{array}{cccccccccccccccccccccccccccccccccccc$	2/2	at #8/8 Tennessee*	*	38	5-12	0-3	2-2	6	3	2	1	0	1	12
$ \begin{array}{cccccccccccccccccccccccccccccccccccc$	2/9	at Arkansas*	*	31	0-3	0-0	2-2	0	_	2	2	0	2	2
$ \begin{array}{cccccccccccccccccccccccccccccccccccc$	2/12	Florida*	*	32	3-8	0-1	3-5	2	2	-	-	1	1	9
$\begin{array}{cccccccccccccccccccccccccccccccccccc$	2/12	#18/15 Georgia*	*	35	7-15	3-5	3-3	2	0	3		0	1	20
$\begin{array}{cccccccccccccccccccccccccccccccccccc$		at Alabama*	*	33	5-7	1-2	2-3			-	~	-	1	13
3/1       vs. Alabama^       *       20       4-11       0-1       7-7       3       0       0       3       0       0         3/2       vs. #16/15 Georgia^       *       38       2-12       0-5       4-4       4       0       3       1       0       0         3/3       vs. #13/10 Tennessee^*       34       4-13       1-5       1-2       2       1       2       2       0       1         Totals       32       970       122-327       24-88       68-89       91       57       84       100       9       40         EC Only       15       528       71-165       15-38       32-42       46       37       38       58       5       18	2/23	at #13/10 Kentucky*	*	37	6-13	0-0	2-2	6	2	0	-	1	1	14
$\begin{array}{c ccccccccccccccccccccccccccccccccccc$	2/26	Arkansas	*	38	7-14	0-1	2-4	4	4	3	4	0	2	16
3/3         vs. #13/10 Tennessee^*         34         4-13         1-5         1-2         2         1         2         2         0         1           Totals         32         970         122-327         24-88         68-89         91         57         84         100         9         40           SEC Only         15         528         773         .764         2.8         2.6           SEC Only         15         528         71-165         15         32-4         46         37         38         5         18	3/1	vs. Alabama^	*	20	4-11	0-1	7-7	3	0	0	3	0	0	15
Totals         32         970         122-327         24-88         68-89         91         57         84         100         9         40           30.3         .373         .273         .764         2.8         2.6           SEC Only         15         528         71-165         15-38         32-42         46         37         38         58         5         18	3/2	vs. #16/15 Georgia^	*	38	2-12	0-5	4-4	4	0	3	1	0	0	8
30.3         .373         .273         .764         2.8         2.6           SEC Only         15         528         71-165         15-38         32-42         46         37         38         58         5         18	3/3	vs. #13/10 Tennessee	<u>^ *</u>						-		_	0	1	10
SEC Only 15 528 71-165 15-38 32-42 46 37 38 58 5 18	Totals		32	970	122-327	24-88	68-89	-	57		100	9		336
														10.5
33 .430 .394 .761 2.8 2.3	SEC O	nly	15						37		58	5	18	189
				33	.430	.394	.761	2.8		2.3				11.8

# **Career Stats at South Carolina**

Year	GP	GS	Min	Avg	FG	FGA	Pct	3FG	FGA	Pct	FT	FTA	Pct	Off	Def	Tot	Avg	PF	FO	Α	то	Blk	Stl	Pts	Avg
2008-09	28	14	734	26.2	108	263	.411	15	36	.417	77	114	.675	21	35	56	2.0	70	2	68	107	5	36	308	11.0
2009-10	29	24	858	29.6	109	273	.399	15	37	.405	49	86	.570	30	38	68	2.3	70	1	74	82	4	25	282	9.7
2010-11	33	32	1090	33.0	128	314	.408	13	55	.236	68	112	.607	30	58	88	2.7	75	1	118	130	4	47	337	10.2
2011-12	32	32	970	30.3	122	327	.373	24	88	.273	68	89	.764	32	59	91	2.8	57	3	84	100	9	40	336	10.5
<b>Career Totals</b>	122	102	3652	29.9	467	1177	.397	67	216	.310	262	401	.653	113	190	303	2.5	272	7	344	419	22	148	1263	10.4

2011-12 South Carolina Women's Basketball NCAA Tournament Guide



2012 All-SEC Second Team (Coaches) 2011 All-SEC Second Team (Coaches) 2011 All-SEC Honorable Mention (AP)

# **Miscellaneous Stats**

	Career Games	Team Record
30+ Points	1	1-0
20+ Points	4	2-2
10+ Points	42	24-18
5+ Assists	12	9-3
5+ Steals	4	2-2
<b>Tm-High Points</b>	20	10-10
Tm-High Rebs.	8	5-3
Tm-High Assts.	26	15-11

# IEASIA WALKER



# 5-8 • Junior • Guard • Amityville, N.Y. • Copiague

- Has started 30 games this season
- Leads the team in assists and steals, ranking eighth in the SEC in assists and ninth in steals
- In SEC games, ranks fifth in assists and fourth in assist-to-turnover ratio (1.2)
- Has led the team in scoring six times this season (Penn State, at Drexel, Alabama, Kentucky, at Arkansas, vs. Tennessee) and led the team in assists a team-high 16 times (CofC, Presby., at NC State, Furman, vs. UNC, at Drexel, Kentucky, Ole Miss, Miss. State, at Tennessee, at Arkansas, Florida, Georgia, at Alabama, at Kentucky, vs. Tennessee)
- Has scored in double figures 12 times
- Has handed out five or more assists eight times and twice swiped five or more steals
- Hit game-sealing free throws in final :13 in SEC Tournament second-round win over #16/15 Georgia (March 2)
- Scored six of her eight points during the Gamecocks' 14-4 second-half run against Arkansas (Feb. 26), including the layup that gave the team the lead for the first time in the game
- Picked up eight of her 10 points at Alabama (Feb. 19) from the free throw line, tying her career high
- Scored all nine of her points against #18/15 Georgia (Feb. 16) in game's last 10 minutes, including the tying free throws 12 left
- Scored on two of last three possessions at #8/8 Tennessee (Feb. 2), including go-ahead basket, handing out six assists with no TOs
- Dished out a career high seven assists, with no turnovers, in win over Ole Miss (Jan. 26)
- Sprinted down the court to block the potential game-tying shot late in the game at #25/22 Vanderbilt (Jan. 22) and went on to hit a free throw to make it a two-possession advantage in the final 26 seconds of overtime
- Posted all eight of her points at Auburn (Jan. 19) in the second half as the Gamecocks tried to rally back from a nine-point halftime deficit
- Scored 14 points and dished out five assists in 38 minutes against #9/8 Kentucky
- Led the team with a season-high eight rebounds at LSU
- Sealed the win at Drexel (Dec. 28) by hitting both ends of a 1-and-1 in the final seven seconds to make it a two-possession game after the Dragons stormed back from a 17-point deficit ... was also crucial to the Gamecocks run late in the first half at Drexel, scoring five of the team's last seven points in the half to take a one-point lead into the locker room
- Tied her career high with six assists against both #18/16 North Carolina (Dec. 18) and Presbyterian (Nov. 27)
  Picked up a career-high six steals against Furman (Dec. 11), tied for ninth-most in Colonial Life Arena history

2011-12 Game-by-Game

# Career and Season Highs

Points	
Career: 30 vs. Clemson, 11/18/10	Season: 18 at Drexel, 12/28/11
Field Goals	
Career: 13 vs. Clemson, 11/18/10	Season: 6, 2x, last, at Drexel, 12/28
Field Goal Attempts	
Career: 23 vs. Tennessee, 1/20/11	Season: 20 vs. Penn State, 11/20
Field Goal Percentage	
Career: .750 (3-4) vs. Wake Forest, 12/17/09	Season: .600 (6-10) at Drexel, 12/28
3-Point Field Goals	
Career: 4 vs. Florida, 1/9/11	Season: 3, 2x, last vs. Kentucky, 1/15
3-Point Field Goal Attempts	
Career: 9, 2x, last, vs. Penn State, 11/20/11	Season: 9 vs. Penn State, 11/20
3-Point Field Goal Percentage	
Career: 1.00 (2-2) vs. Clemson, 11/18/10	Season: .500 (3-6) vs. Kentucky, 1/15
Free Throws	
Career: 8, 2x, last at Alabama, 2/19/12	Season: 8 at Alabama, 2/19
Free Throw Attempts	
Career: 14 vs. Ole Miss, 3/3/11	Season: 10 at Alabama, 2/19
Free Throw Percentage	
Career: 1.000 (6-6) at Tennessee, 2/17/11	Season: 1.000 (3-3), vs. Kentucky, 1/15
Rebounds	
Career: 11 at Ole Miss, 1/16/11	Season: 8, at LSU, 1/12
Offensive Rebounds	
Career: 6 vs. Tennessee, 1/20/11	Season: 3 vs. Kentucky, 1/15
Defensive Rebounds	
Career: 9 at Ole Miss, 1/16/11	Season: 7 at LSU, 1/12
Assists	
Career: 7 vs. Ole Miss 1/26/12	Season: Same
Steals	
Career: 6 vs. Furman, 12/11/11	Season: Same
Minutes	
Career: 43 at Ole Miss, 1/16/11	Season: 42 at Vanderbilt,1/22

### GS MIN FG-A 3FG-A FT-A Reb PF <u>A T</u>O Date Opponent В S TP 11/11 at Illinois 23 0-1 2-5 4-6 5 3 2 4 0 0 8 11/14 Alabama A&M 34 4-7 0-1 5-8 5 3 1 3 2 3 13 11/17at Clemson \* 31 2-5 0-0 2-2 5 2 0 4 1 1 6 11/20 #11/12 Penn State 0-0 5 15 38 6-20 3-9 4 0 1 1 1 \* 25 0 3 11/23 C. of Charleston 1-4 0-20-0 2 1 3 7 2 11/27 Presbyterian 27 1-7 0-20-0 6 0 6 2 0 2 2 11/30 at Xavier 25 0-6 0-0 0 1 1 0 0-0 2 2 0 12/4at NC State 31 0-6 0-3 0-1 2 4 3 3 2 0 1 12/11 Furman 20 3 4-9 1-2 1-2 3 4 0 6 10 1 27 3-8 1-2 12/14 SC State 0-36 0 2 2 0 3 7 12/18 vs #18/16 N. Carolina\* 25 2-5 1 - 30-0 4 3 6 0 1 0 5 12/21 Savannah State 27 4-8 1-2 2-4 0 0 2 2 0 4 11 33 12/28 at Drexel 6-10 1-1 5-8 4 2 4 0 0 4 18 Alabama\* 26 5-11 2 3 1/11-3 1-4 4 1 0 1 12 1/5 #24/21 Vanderbilt\* 28 0-0 2-2 3 5 0 4 6 2-12 2 1 29 3 1/8at Florida\* 1-6 0 - 10-0 4 0 3 0 1 2 1/12at LSU\* 35 4-16 1-5 0-0 8 3 1 2 0 2 9 #9/8 Kentucky\* 1/15 38 4-13 3-6 3-3 6 4 5 7 1 3 14 1/19at Auburn\* 26 3-7 1-1 1-1 3 1 2 1 0 1 8 at #25/22 Vanderbilt\* \* 42 2-9 3 1/22 3-4 6 2 5 2 8 1-6 1 Ole Miss\* 30 1-7 0-0 2 7 0 2 1/260 - 14 1 2 \* 1/29Mississippi State\* 20 2-5 0 - 10-0 5 3 6 0 2 1 4 2/2 at #8/8 Tennessee\* 38 5-15 0-5 1-2 4 3 6 0 1 2 11 2/9 at Arkansas\* 31 4-13 1-7 2-3 2 3 3 3 1 0 11 2/12 Florida\* 34 4-10 0-1 2-3 4 2 5 3 1 10 1 #18/15 Georgia\* 2/1634 3-15 1-4 2-2 6 4 5 2 1 1 9 at Alabama\* 2/1929 1-4 0-0 8-10 4 2 4 3 0 1 10 2/23 at #13/10 Kentucky\* 33 2-9 0-21-2 3 2 4 4 0 1 5 2/26 Arkansas 31 4-8 0 - 10-3 6 0 2 4 1 0 8 3/1 vs. Alabama^ 21 0-6 0-1 0-0 4 0 1 3 0 0 1 vs. #16/15 Georgia^ 3/225 2-9 1-2 4-4 5 4 2 2 0 1 9 vs. #13/10 Tennessee^ \* 2 3/330 5-13 1-4 2-4 4 2 2 1 2 13 Totals 30 946 89-288 18-80 52-80 133 64 100 81 59 248 17 29.6 .309 .225 .650 4.2 3.1 1.8 7.8 SEC Only 45 129 14 504 47-160 9-44 26-39 72 34 59 10 23 .667 4.5 1.4 8.1 31.5 .293 .204 3.7

# **Career Stats at South Carolina**

Year	GP	GS	Min	Ανσ	FG	FGA	Pct	3FG	FGA	Pct	FT	FTA	Pct	Off	Def	Tot	Ava	PF	FO	Δ	то	Bl₽	St1	Pts	Ανσ
2009-10	29	6	589	20.3	57	174	.328	17	47	.362	26	40	.650	31	44	75	2.6	55	0	35	58	8	26	157	5.4
2010-11	33	31	991	30.0	137	389	.352	38	132	.288	91	146	.623	37	90	127	3.8	81	2	56	82	10	79	403	12.2
2011-12	32	30	946	29.6	89	288	.309	18	80	.225	52	80	.650	33	100	133	4.2	64	0	100	81	17	59	248	7.8
<b>Career Totals</b>	94	67	2526	26.9	283	851	.333	73	259	.282	169	266	.635	101	234	335	3.6	200	2	191	221	35	164	808	8.6



2012 SEC All-Freshman Team (Coaches)

- SEC Freshman of the Week (Jan. 9, 2012)
- 2011 South Carolina Miss Basketball
- 2011 South Carolina 4A Player of the Year

# Miscellaneous Stats

	Career Games	Team Record
10+ Points	10	7-3
10+ Rebounds	1	1-0
<b>Tm-High Points</b>	4	2-2
Tm-High Rebs.	14	12-2



# 6-0 • Freshman • Forward • Goose Creek, S.C. • Goose Creek

- · Has played in 30 games, including two starts
- Leads the SEC in field goal percentage and is 12th in rebounding
- Is third on the team in scoring overall and in SEC outings
- Has pulled in six offensive rebounds fourth-most by a freshman in South Carolina history four times (Penn State, at Xavier, Furman, Vanderbilt)
- Has led the team in rebounding a team-high 13 times (Ala. A&M, at Clemson, CofC, at Xavier, Furman, SC State, vs. UNC, Alabama, at Vanderbilt, at Tennessee, at Arkansas, Florida, vs. Alabama) and been the team's top scorer four times (at NC State, Sav. State, Vanderbilt, at LSU)
- Has posted double-figure points 10 times
- Has pulled down double-digit rebounds once (Alabama)
- Turned in 4.7 rebounds and 3.7 points per SEC Tournament game after missing last two of regular season with injury
- Grabbed three of her four rebounds on offensive end in SEC Tourny second-round win over #16/15 Georgia (March 1)
- Tied for team-high rebound honors, playing nine minutes in SEC Tournament first-round win over Alabama (March 1) Earned SEC Freshman of the Week honors on Jan. 9 for her week of 14.5 points and 6.5 rebounds per game to help team defeat Vanderbilt and Florida
- Scored transition layup to pull within one inside 3:00 to go at #8/8 Tennessee (Feb. 2) while leading team in rebounds
- Led the team with nine rebounds at #25/22 Vanderbilt (Jan. 22), including two in heavy traffic in the waning seconds of overtime to help secure the victory
- Led offense with 13 points at LSU (Jan. 12), including six of the team's 21 in the second half as rest of offense faded
- Scored a season-high 19 points in win over #24/21 Vanderbilt (Jan. 5), thanks largely to six offensive rebounds against a taller Vanderbilt front line.
- Posted her first career double-digit rebound game in her SEC debut against Alabama (Jan. 1), also scoring nine points in the contest to narrowly miss her first career double-double
- Tied for third in South Carolina freshman history with four blocked shots at NC State (Dec. 4)

2011-12 Game-by-Game

Scored 16 points at Xavier (Nov. 30), hitting 10 free throws - second-most ever by a Gamecock freshman - on 15 attempts - tied for the South Carolina freshman record

# **Career and Season Highs**

Galeel allu Seasoli filylis	
Points	
Career: 19 vs. Vanderbilt, 1/5/12	Season: Same
Field Goals	
Career: 7 vs. Vanderbilt, 1/5/12	Season: Same
Field Goal Attempts	
Career: 10, 2x, last at LSU, 1/12/12	Season: Same
Field Goal Percentage	
Career: 1.00 (4-4) vs. Presby., 11/27/11	Season: Same
Free Throws	
Career: 10 at Xavier, 11/30/11	Season: Same
Free Throw Attempts	
Career: 15 at Xavier, 11/30/11	Season: Same
Free Throw Percentage	
Career: 1.00 (3-3) vs. SC State, 12/14/11	Season: Same
Rebounds	
Career: 10 vs. Alabama, 1/1/12	Season: Same
Offensive Rebounds	
Career: 6, 4x, last vs. Vanderbilt, 1/5/12	Season: Same
Defensive Rebounds	
Career: 7 at Tennessee, 2/2/12	Season: Same
Assists	
Career: 2 vs. Furman, 12/11/11	Season: Same
Steals	
Career: 3 at Xavier, 11/30/11	Season: Same
Blocks	
Career: 4 at NC State, 12/4/11	Season: Same
Minutes	
Career: 31 vs. Kentucky, 1/15/12	Season: Same

LO		<b>y</b>	aam	<u> </u>	,								
Date	Opponent	GS	MIN	FG-A	3FG-A	FT-A	Reb	PF	A	то	B	S	TP
11/11	at Illinois		16	1-2	0-0	0-0	3	2	0	1	0	0	2
11/14	Alabama A&M		21	4-6	0-0	4-6	9	1	1	2	1	0	12
11/17	at Clemson		16	2-4	0-0	2-2	5	3	1	0	0	0	6
11/20	#11/12 Penn State		20	1-4	0-0	0-0	6	2	0	0	0	1	2
11/23	C. of Charleston		17	1-3	0-0	3-4	9	2	0	2	1	0	5
11/27	Presbyterian		21	4-4	0-0	1-2	3	0	1	0	3	0	9
11/30	at Xavier		23	3-4	0-0	10-15	8	1	1	1	2	3	16
12/4	at NC State		24	6-7	0-0	2-3	5	1	0	0	4	0	14
12/11	Furman		22	2-6	0-0	1-2	8	1	2	1	2	2	5
12/14	SC State		19	3-3	0-0	3-3	9	0	1	1	1	0	9
12/18	vs #18/16 N. Carolin	a	18	5-7	0-1	0-4	6	2	1	1	0	1	10
12/21	Savannah State		13	5-6	0-0	5-6	5	0	0	3	0	1	15
12/28	at Drexel		11	0-0	0-0	0-2	1	3	0	0	0	0	0
1/1	Alabama*		19	4-5	0-0	1-2	10	1	1	1	0	1	9
1/5	#24/21 Vanderbilt*		23	7-10	0-0	5-6	7	1	1	1	0	0	19
1/8	at Florida*		30	5-9	0-0	0-3	6	1	0	1	2	1	10
1/12	at LSU*		30	5-10	0-0	3-5	7	2	1	3	0	1	13
1/15	#9/8 Kentucky*		31	4-8	0-0	3-7	7	1	0	3	0	0	11
1/19	at Auburn*		19	2-5	0-0	0-0	2	2	0	2	0	0	4
1/22	at #25/22 Vanderbilt*		30	3-9	0-0	5-7	9	3	1	2	2	0	11
1/26	Ole Miss*		25	2-5	0-0	0-0	4	0	0	2	0	2	4
1/29	Mississippi State*		23	3-3	0-0	0-0	5	0	0	0	0	0	6
2/2	at #8/8 Tennessee*		26	3-3	0-0	0-2	9	3	1	0	1	0	6
2/9	at Arkansas*		21	3-3	0-0	1-1	5	1	1	4	0	1	7
2/12	Florida*	*	28	1-4	0-0	0-2	7	1	1	3	2	2	2
2/16	#18/15 Georgia*	*	24	2-6	0-0	1-4	5	1	1	2	1	0	5
2/19	at Alabama*		12	4-6	0-0	1-1	5	2	1	1	0	0	9
2/23	at #13/10 Kentucky*				DNP (	Injury)							
2/26	Arkansas*				DNP (	Injury)							
3/1	vs. Alabama^		9	0-2	0-0	0-0	5	1	0	2	0	0	0
3/2	vs. #16/15 Georgia^		25	4-5	0-0	1-1	4	0	0	0	0	0	9
3/3	vs. #13/10 Tennessee/	^	22	1-3	0-0	0-0	5	0	1	0	0	0	2
Totals		2	638	90-152	0-1	52-90	179	38	18	39	22	16	232
			21.3	.592	.000	.578	6.0						7.7
SEC O	nly	2	341	48-86	0-0	20-40	88	19	9	25	8	8	116
			24.4	.558		.500	6.3						8.3

# **Career Stats at South Carolina**

GP GS FG FGA Pct 3FG FGA FT FTA Pct Off Def Tot Avg PF TO Blk Stl Year Min Avg Pct FO Pts Avg A 2011-12 1 .000 90.578 2 638 21.3 90 152 .592 52 87 179 22 16 232 30 0 92 6.0 38 0 18 39 7.7



# **Miscellaneous Stats**

	Career Games	Team Record
10+ Points	2	2-0
10+ Rebounds	1	0-1
Tm-High Rebs.	3	1-2
Tm-High Assts.	2	2-0

# SANCHEON WHITE



# 5-10 • Junior • Guard • Hammond, Ind. • Central Arizona College

- · Has played in every game this season, including one start
- Has scored in double figures twice
- Tied for team-high honors in assists in SEC Tournament first-round win over Alabama (March 1)
- Was a key defender against Arkansas (Feb. 26) as the Gamecocks limited leading scorer C'eira Ricketts to just seven points, all in the first half
- Was good defensively against Ole Miss and Mississippi State, helping Gamecocks hold each to just 43 points
- Hit a 3-pointer during the final three minutes of the first half when the Gamecocks turned a 16-21 deficit into a 27-21 halftime lead at #25/22 Vanderbilt (Jan. 22)
- Led team with a career-high 13 rebounds, including six offensive boards, at Auburn (Jan. 19), also adding seven points and two steals to the comeback effort
- Led team with seven rebounds at Florida, including a key offensive board late in the game to help secure the victory
- Earned her first career start against #24/21 Vanderbilt (Jan. 5), adding eight points and two steals
- Enjoyed break-out game at Xavier (Nov. 30), shooting 4-of-5 from the field after hitting just two of her first 29 shot attempts of the season

Career and Season Highs	
Points	
Career: 10, 2x, last, vs. Sav. State, 12/21/11	Season: Same
Field Goals	
Career: 4, 2x, last, vs. Alabama, 1/1/12	Season: Same
Field Goal Attempts	
Career: 9, 3x, last, at Auburn, 1/19/12	Season: Same
Field Goal Percentage	
Career: .800 (4-5) at Xavier, 11/30/11	Season: Same
3-Point Field Goals	
Career: 2 vs. Kentucky, 1/15/12	Season: Same
3-Point Field Goal Attempts	
Career: 4 at Illinois, 11/11/11	Season: Same
3-Point Field Goal Percentage	
Career: 1.00 (2-2) vs. Kentucky, 1/15/12	Season: Same
Free Throws	
Career: 4 vs. Savannah State, 12/21/11	Season: Same
Free Throw Attempts	
Career: 5 vs. Savannah State, 12/21/11	Season: Same
Free Throw Percentage	
Career: 1.0 (2-2) vs. Vanderbilt 1/5/12	Season: Same
Rebounds	
Career: 13 at Auburn, 1/19/12	Season: Same
Offensive Rebounds	
Career: 6 at Auburn, 1/19/12	Season: Same
Defensive Rebounds	
Career: 7 at Auburn, 1/19/12	Season: Same
Assists	
Career: 3, 2x, last, vs. Presby., 11/27/11	Season: Same
Steals	
Career: 3 at NC State, 12/4/11	Season: Same
Minutes	
Career: 25, at Auburn, 1/19/12	Season: Same

# 2011-12 Game-by-Game

Date	Opponent	GS MIN	FG-A	3FG-A	FT-A	Reb	PF	A	то	В	S	ТР
11/11	at Illinois	15	1-9	1-4	3-4	3	0	3	0	0	2	6
11/14	Alabama A&M	8	0-4	0-2	0-0	1	1	0	0	0	0	0
11/17	at Clemson	10	0-4	0-0	1-2	2	0	0	1	0	1	1
11/20	#11/12 Penn State	12	0-4	0-1	1-2	2	2	0	0	0	1	1
11/23	C. of Charleston	12	0-3	0-1	1-2	1	1	0	1	0	0	1
11/27	Presbyterian	16	1-5	0-2	1-1	3	2	3	1	0	1	3
11/30	at Xavier	15	4-5	0-0	2-3	3	2	0	1	1	1	10
12/4	at NC State	16	3-9	0-1	0-1	8	1	0	0	2	3	6
12/11	Furman	19	2-4	0-0	2-4	3	0	0	1	1	2	6
12/14	SC State	11	1-5	0-1	1-2	1	2	0	1	0	0	3
12/18	vs #18/16 N. Carolina	ı 17	2-5	1-1	3-4	3	1	2	0	0	1	8
12/21	Savannah State	18	3-5	0-1	4-5	3	3	1	1	0	2	10
12/28	at Drexel	13	2-4	0-1	0-0	2	3	0	0	0	1	4
1/1	Alabama*	15	4-6	1-2	0-0	1	0	1	3	2	2	9
1/5	#24/21 Vanderbilt*	* 18	3-5	0-0	2-2	2	2	1	1	1	2	8
1/8	at Florida*	22	0-1	0-0	0-0	7	3	1	2	0	1	0
1/12	at LSU*	16	3-5	0-1	0-0	0	3	0	1	0	0	6
1/15	#9/8 Kentucky*	22	3-7	2-2	1-2	3	3	0	1	0	2	9
1/19	at Auburn*	25	3-9	1-1	0-1	13	2	1	1	0	2	7
1/22	at #25/22 Vanderbilt*	16	1-4	1-1	0-0	6	3	2	1	0	1	3
1/26	Ole Miss*	20	2-5	0-0	0-0	4	0	1	0	0	1	4
1/29	Mississippi State*	19	1-2	0-1	1-2	4	1	1	1	0	0	3
2/2	at #8/8 Tennessee*	5	0-1	0-1	0-0	2	1	0	0	0	0	0
2/9	at Arkansas*	16	2-2	0-0	0-0	0	1	0	3	0	1	4
2/12	Florida*	10	2-4	0-0	0-0	1	2	1	0	0	0	4
2/16	#18/15 Georgia*	8	0-0	0-0	0-0	1	1	1	1	0	0	0
2/19	at Alabama*	9	0-1	0-0	0-2	0	1	0	2	0	0	0
2/23	at #13/10 Kentucky*	6	0-2	0-1	0-0	0	0	0	2	0	1	0
2/26	Arkansas*	9	0-1	0-1	0-0	0	4	0	0	0	1	0
3/1	vs. Alabama^	15	1-4	0-2	2-4	3	1	2	2	0	1	4
3/2	vs. #16/15 Georgia^	2	0-1	0-1	0-0	0	1	0	0	0	0	0
3/3	vs. #13/10 Tennessee^	7	0-3	0-0	0-0	2	1	0	0	0	0	0
Totals		1 442	44-129	7-29	25-43	82	48	20	28	7	30	120
		13.8	.341	.241	.581	2.6						3.8
SEC O	nly	1 236	24-55	5-11	4-9	42	27	9	19	3	14	57
		14.8	.436	.454	.444	2.6						3.5

### **Career Stats at South Carolina** GP GS Min Avg FG FGA Pct 3FG FGA Pct FT FTA Pct Off Def Tot Avg PF FO A TO Blk Stl Pts Year

Avg 2011-12 29 .241 28 32 1 442 13.8 44 129 .341 7 25 43 .581 31 51 82 2.6 48 0 20 7 30 120 3.8



# Miscellaneous Stats

	Career Games	Team Record
Tm-High Rebs.	1	0-1
Tm-High Asst.	1	1-0





# 5-8 • Senior • Guard • Newark, N.J. • Rend Lake College

- Has played in 28 games this season, including 13 SEC contests and one start
- Was a key defender against Arkansas (Feb. 26) as the Gamecocks limited leading scorer C'eira Ricketts to just seven points, all in the first half
- Was a great contributor at Alabama (Feb. 19) with a well-rounded 16 minutes, her most in SEC play this season
- Pulled down a season-best three rebounds at Auburn (Jan. 19)
- Picked up a pair of steals during a 12-0 first-half run against #24/21 Vanderbilt (Jan. 5)
- Tied for team-high honors with a career-high three assists against SC State (Dec. 14)
- Twice swiped a career-high three steals NC State (Dec. 4) and Illinois (Nov. 11)

Points	
Career: 8 vs. High Point, 12/2/09	Season: 4, 2x, last at Alabama, 2/19
Field Goals	
Career: 3 vs. High Point, 12/2/09	Season: 2 at Illinois, 11/11
Field Goal Attempts	
Career: 5 vs. High Point, 12/2/09	Season: 2, 5x, last, vs. Alabama, 3/1
Field Goal Percentage	
Career: .600 (3-5) vs. High Point, 12/2/09	Season: 1.00 (2-2) at Illinois, 11/11
Free Throws	
Career: 4 vs. NC State, 12/13/09	Season: 3, 2x, last, vs. Sav. St., 12/21
Free Throw Attempts	
Career: 4 vs. NC State, 12/13/09	Season: 6 vs. CofC, 11/23
Free Throw Percentage	
Career: 1.00 (4-4) vs. NC State, 12/13/09	Season: 1.00 (2-2), 3x, last at Alabama, 2/19
Career: 1.00 (4-4) vs. NC State, 12/13/09 Rebounds	Season: 1.00 (2-2), 3x, last at Alabama, 2/15
<b>Rebounds</b> Career: 5, 2x, last, at Penn State, 11/21/10	
<b>Rebounds</b> Career: 5, 2x, last, at Penn State, 11/21/10 <b>Offensive Rebounds</b>	Season: 3, 2x, last at Auburn, 1/19
<b>Rebounds</b> Career: 5, 2x, last, at Penn State, 11/21/10	
<b>Rebounds</b> Career: 5, 2x, last, at Penn State, 11/21/10 <b>Offensive Rebounds</b> Career: 5 at Penn State, 11/21/10	Season: 3, 2x, last at Auburn, 1/19
Rebounds Career: 5, 2x, last, at Penn State, 11/21/10 Offensive Rebounds Career: 5 at Penn State, 11/21/10 Defensive Rebounds	Season: 3, 2x, last at Auburn, 1/19 Season: 2 vs. Savannah St., 12/21
Rebounds Career: 5, 2x, last, at Penn State, 11/21/10 Offensive Rebounds Career: 5 at Penn State, 11/21/10 Defensive Rebounds Career: 3, 2x, last, vs. NC State, 12/12/10	Season: 3, 2x, last at Auburn, 1/19 Season: 2 vs. Savannah St., 12/21
Rebounds Career: 5, 2x, last, at Penn State, 11/21/10 Offensive Rebounds Career: 5 at Penn State, 11/21/10 Defensive Rebounds Career: 3, 2x, last, vs. NC State, 12/12/10 Assists	Season: 3, 2x, last at Auburn, 1/19 Season: 2 vs. Savannah St., 12/21 Season: 2, 2x, vs. Ole Miss, 1/26
Rebounds Career: 5, 2x, last, at Penn State, 11/21/10 Offensive Rebounds Career: 5 at Penn State, 11/21/10 Defensive Rebounds Career: 3, 2x, last, vs. NC State, 12/12/10 Assists Career: 3 vs. SC State, 12/14/11	Season: 3, 2x, last at Auburn, 1/19 Season: 2 vs. Savannah St., 12/21 Season: 2, 2x, vs. Ole Miss, 1/26
Rebounds Career: 5, 2x, last, at Penn State, 11/21/10 Offensive Rebounds Career: 5 at Penn State, 11/21/10 Defensive Rebounds Career: 3, 2x, last, vs. NC State, 12/12/10 Assists Career: 3 vs. SC State, 12/14/11 Steals	Season: 3, 2x, last at Auburn, 1/19 Season: 2 vs. Savannah St., 12/21 Season: 2, 2x, vs. Ole Miss, 1/26 Season: Same
Rebounds Career: 5, 2x, last, at Penn State, 11/21/10 Offensive Rebounds Career: 5 at Penn State, 11/21/10 Defensive Rebounds Career: 3, 2x, last, vs. NC State, 12/12/10 Assists Career: 3 vs. SC State, 12/14/11 Steals Career: 3, 2x, last, at NC State, 12/4/11	Season: 3, 2x, last at Auburn, 1/19 Season: 2 vs. Savannah St., 12/21 Season: 2, 2x, vs. Ole Miss, 1/26 Season: Same
Rebounds Career: 5, 2x, last, at Penn State, 11/21/10 Offensive Rebounds Career: 5 at Penn State, 11/21/10 Defensive Rebounds Career: 3, 2x, last, vs. NC State, 12/12/10 Assists Career: 3 vs. SC State, 12/14/11 Steals Career: 3, 2x, last, at NC State, 12/4/11 Blocks	Season: 3, 2x, last at Auburn, 1/19 Season: 2 vs. Savannah St., 12/21 Season: 2, 2x, vs. Ole Miss, 1/26 Season: Same Season: Same

201	11-12 Game-b	y-Gam	le									
Date	Opponent	GS MIN	FG-A	3FG-A	FT-A	Reb	PF	A	то	В	S	ТР
11/11	at Illinois	18	2-2	0-0	0-0	2	1	1	0	1	3	4
11/14	Alabama A&M	12	0-0	0-0	0-0	1	0	0	0	1	0	0
11/17	at Clemson	3	1-1	0-0	1-2	2	1	0	1	0	0	3
11/20	#11/12 Penn State	1	0-0	0-0	0-0	0	2	0	0	0	0	0
11/23	C. of Charleston	15	0-1	0-0	3-6	2	1	0	1	0	1	3
11/27	Presbyterian	11	0-0	0-0	0-0	1	0	0	2	0	0	0
11/30	at Xavier			- DNP (	Coach's	Deci	sion)					
12/4	at NC State	9	0-0	0-0	2-2	1	2	0	2	0	3	2
12/11	Furman	9	1-2	0-0	0-0	1	0	0	0	0	0	2
12/14	SC State	15	1-2	1-2	0-0	1	2	3	2	0	0	3
12/18	vs #18/16 N. Carolin	a 5	0-1	0-0	0-0	0	1	0	0	0	0	0
12/21	Savannah State	15	0-2	0-1	3-4	3	3	0	2	0	0	3
12/28	at Drexel	4	0-0	0-0	0-0	0	1	0	0	0	1	0
1/1	Alabama*	10	0-1	0-0	0-0	0	0	0	0	0	0	0
1/5	#24/21 Vanderbilt*	6	0-0	0-0	0-0	2	2	0	1	0	2	0
1/8	at Florida*	4	1-1	0-0	0-0	0	0	0	0	0	0	2
1/12	at LSU*	5	0-0	0-0	2-2	1	0	0	0	0	0	2
1/15	#9/8 Kentucky*	7	0-1	0-0	0-0	1	1	0	0	0	0	0
1/19	at Auburn*	6	0-1	0-0	0-0	3	1	0	0	0	0	0
1/22	at #25/22 Vanderbilt*	2	0-0	0-0	0-0	0	0	0	0	0	0	0
1/26	Ole Miss*	7	0-0	0-0	0-0	2	0	0	0	0	0	0
1/29	Mississippi State*	11	0-1	0-0	0-1	0	1	0	0	0	0	0
2/2	at #8/8 Tennessee*			- DNP (	Coach's	Deci	sion)					
2/9	at Arkansas	9	0-0	0-0	0-0	1	1	0	0	0	0	0
2/12	Florida*			- DNP (	Coach's	Deci	sion)					
2/16	#18/15 Georgia*			- DNP (	Coach's	Deci	sion)					
2/19	at Alabama*	16	1-2	0-0	2-2	2	2	0	1	1	1	4
2/23	at #13/10 Kentucky*	11	1-1	0-0	0-0	0	2	0	1	0	0	2
2/26	Arkansas	* 10	0-0	0-0	0-0	1	0	1	0	0	0	0
3/1	vs. Alabama^	15	1-2	0-0	0-0	2	2	1	3	0	0	2
3/2	vs. #16/15 Georgia^	3	0-0	0-0	0-0	0	0	0	0	0	0	0
3/3	vs. #13/10 Tennessee	^ 2	0-0	0-0	0-0	0	0	0	0	0	0	0
Totals		1 241	9-21	1-3	13-19	29	26	6	16	3	11	32
		8.6	.429	.333	.684	1.0						1.1
SEC O	nly	1 104	3-8	0-0	4-5	13	10	1	3	1	3	10
	-	8	.375		.800	1.0						0.8

# Career Stats at South Carolina

Year	GP	GS	Min	Avg	FG	FGA	Pct	3FG	FGA	Pct	FT	FTA	Pct	Off	Def	Tot	Ave	PF	FO	А	то	Blk	Stl	Pts	Ave
2009-10			239	9.2	12		.522		2				.786							0	8	2	5	35	1.3
2010-11	28	3	223	8.0	4	20	.200	0	5	.000	2	7	.286	15	14	29	1.0	23	0	3	9	3	11	10	0.4
2011-12	28	1	241	8.6	9	21	.429	1	3	.333	13	19	.684	11	18	29	1.0	26	0	6	16	3	11	32	1.1
<b>Career Totals</b>	82	6	703	8.6	25	64	.361	1	10	.100	26	40	.650	47	46	93	1.1	76	0	9	33	8	27	77	0.9

# South Carolina's NCAA Tournament History

Date	Opponent	Result	Score	Site	SC Points	SC Rebs.	Opp. Points	Opp. Rebs.
/23	vs. No. 12 Chattanooga		68-54	University Park, Pa.	18-Ciocan	14-Ujhelyi	18-Warfield	7-Patton
/25	at No. 4 Penn State	L K	67-77	University Park, Pa.	21-Penn	9-Penn	27-Mazzante	4-Joseph, Wright
12)	at 100. 4 Ferri State	L	0/-//	Oniversity Fark, Fa.	21-10111	9-1 enn	2/-iviazzaiite	4-joseph, whight
200	2 No. 3 Seed in Eas	t Regio	n • Elite E	ight • Head Coac	h: Susan Walvius	s • Final record:	25-7; 10-4 S	EC
Date	Opponent	Result	Score	Site	SC Points	SC Rebs.	Opp. Points	Opp. Rebs.
/16	No. 14 Liberty	W	69-61	Columbia, S.C.	19-Ujhelyi	14-Penn	19-Walker	9-Foreid
/18	No. 6 Cincinnati	W	75-56	Columbia, S.C.	21-Geter	10-Geter	13-Sharp, King	8-Wilder
3/23	vs. No. 7 Drake	W	79-65	Raleigh, N.C.	19-Penn, Gortman	8-Penn	20-Bennett	8-Anderson
8/25	vs. No. 1 Duke	L	68-77	Raleigh, N.C.	17-Gortman	9-Penn	24-Beard	7-Beard, Tillis
199	1 No. 7 Seed in Mid	least Re	egion* • F	irst Round • Hea	d Coach: Nancy V	Vilson • Final re	cord: 22-9; 1	2-2 Metro
Date	Opponent	Result	Score	Site	SC Points	SC Rebs.	Opp. Points	Opp. Rebs.
3/13	at No. 10 Vanderbilt	L	64-73	Nashville, Tenn.	27-Williams	14-Williams	24-Scholtens	16-Scholtens
199	0 No. 5 Seed in Mid	least Re	egion* • S	weet 16 • Head (	Coach: Nancy Wil	lson • Final reco	rd: 24-9; 13-1	Metro
Date	Opponent	Result	Score	Site	SC Points	SC Rebs.	Opp. Points	Opp. Rebs.
/14	No. 12 Bowling Green	W	93-50	Columbia, S.C.	22-Middleton	11-Hunt	15-Thompson	7-Bonner
8/17	at No. 4 Northwestern	W	76-67	Evanston, Ill.	21-Middleton	15-Banner	19-Savage	7-Savage, Kennel
3/22	vs. No. 1 Washington	L	61-73	Iowa City, Iowa	20-Hunt	10-Hunt	17-Deden	10-Deden
198	9 No. 6 Seed in Mid	lwest R	egion* • I	First Round • Hea	d Coach: Nancy V	Vilson • Final re	cord: 23-7; 1(	D-2 Metro
Date	Opponent	Result	Score	Site	SC Points	SC Rebs.	Opp. Points	Opp. Rebs.
3/15	No. 11 Tenn. Tech	L	73-77	Columbia, S.C.	31-Hunt	12-Hunt	23-Brown	12-Clayton
198	8 No. 8 Seed in Mid	lwest R	egion# • S	Second Round • H	ead Coach: Nanc	y Wilson • Final	record: 23-1	1; 10-2 Metro
Date	Opponent	Result	Score	Site	SC Points	SC Rebs.	Opp. Points	Opp. Rebs.
8/16	No. 9 Alabama	W	77-63	Columbia, S.C.	21-Middleton	11-Parker	22-Vaughn	12-Heard
8/20	at No. 1 Texas	L	58-77	Austin, Texas	15-Parker	10-Hawkins	19-Wimbish	9-Conwell
198	6 No. 7 Seed in Mid	least Re	eaion# ● F	irst Round ● Head	Coach: Nancy W	/ilson ● Final rec	ord: 19-11: 9	-1 Metro
Date	Opponent	Result	Score	Site	SC Points	SC Rebs.	Opp. Points	Opp. Rebs.
3/12	No. 10 Middle Tenn. St		77-78 (OT)	Columbia, S.C.	24-Southers	18-Gilmore	20-Willbanks	11-Willbanks
	2 No. 2 in Midwoot	Region	# • Secon	d Round • Head C	oach: Terry <u>Kelly</u>	• Final record:	23-8	
198	Z NU. J III WIIUWESI				,			
_				Site	SC Points	SC Rebs.	Opp. Points	Opp. Rebs.
<b>198</b> Date 3/14	<b>Opponent</b> No. 6 East Carolina	Result W	<b>Score</b> 79-54	<b>Site</b> Columbia, S.C.	SC Points 30-Southers	SC Rebs. 19-Southers, Foster	<b>Opp. Points</b> 14-Denkler	<b>Opp. Rebs.</b> 9-Chaney

# Field of 40 teams

\* Field of 48 teams

Opponents listed with regional seed, not national ranking

# South Carolina's NCAA Tournament Game-by-Game NCAA Tournament Line Scores

														REBOUNDS					
Date	Team	Site	Result	1st	2nd	OT 7	Fotal	FG-A	Pct.	3FG-A	Pct.	FT-A	Pct.	Off-Def-Tot	PF	Α	то	Blk	Stl
3/14/82	South Carolina	Н	W	34	45	-	79	33-57	.579			13-22	.591	50	21	20	25	8	7
	East Carolina			14	40	_	54	21-75	.280			12-22	.545	40	23	12	17	0	11
3/18/82	South Carolina	Ν	L	34	35	-	69	32-67	.478			5-9	.555	13-37-50	17	18	26	4	6
	Kentucky			38	35	-	73	33-74	.446			7-16	.438	13-22-35	14	17	12	0	12
3/12/86	South Carolina	Н	L (OT)	35	31	11	77	32-70	.457			13-20	.650	48	18	22	16	3	9
	Middle Tennessee S	tate		28	38	12	78	35-79	.443			8-17	.471	48	22	20	15	4	8
3/16/88	South Carolina	Н	W	34	43	-	77	24-44	.545	1-3	.333	28-45	.622	13-31-44	17	18	22		10
	Alabama			22	41	-	63	26-72	.361	2-12	.167	9-21	.429	21-22-43	31	11	19	0	14
3/20/88	South Carolina	А	L	30	28	-	58	25-65	.385	0-4	.000	8-12	.667	21-24-45	19	7	24	2	7
	Texas			34	43	-	77	32-68	.471	0-0		13-24	.542	15-21-36	15	11	13	3	13
					- /								/						
3/15/89	South Carolina	Н	L	49	24	-	73	28-58	.483	3-9	.333	14-17	.824	12-17-29	16	21	16	4	8
	Tennessee Tech			38	39	-	77	34-67	.504	1-3	.333	8-13	.615	16-24-40	15	15	21	1	9
3/14/90	South Carolina	Н	W	42	51	_	93	36-60	.600	4-7	.571	17-23	.739	8-35-43	16	23	20	3	13
5/14/50	Bowling Green	11	vv	22	28	_	50	19-65	.292	0-7	.000	12-16	.750	11-22-33	16	12	25	0	10
3/17/90	South Carolina	А	W	38	38	_	76	32-67	.478	5-5	1.000	7-12	.583	13-26-39	15	7	13	0	5
5/1//70	Northwestern	11	vv	32	35	_	67	28-60	.467	0-2	.000	11-14	.786	9-25-34	17	15	11	0	6
3/22/90	South Carolina	N	L	26	35	_	61	25-66	.378	1-6	.167	10-16	.625	18-16-34	13	8	21	0	10
5122190	Washington	1,	Ľ	29	44	_	73	32-59	.542	1-3	.333	8-10	.800	11-27-38	17	9	17	3	9
	rushington						10	52 ))	.,			0 10	.000	112, 50	17		17		
3/13/91	South Carolina	А	L	31	33	_	64	26-64	.406	4-18	.222	8-13	.615	15-25-40	20	13	14	1	4
	Vanderbilt			25	48	-	73	26-62	.419	3-14	.214	18-23	.783	13-29-42	12	16	10	5	6
3/16/02	South Carolina	Н	W	41	28	-	69	26-64	.406	4-16	.250	13-23	.565	19-28-47	16	22	19	3	10
	Liberty			29	32	-	61	24-64	.375	2-11	.182	11-15	.733	16-28-44	19	10	19	3	7
3/18/02	South Carolina	Н	W	27	48	-	75	29-66	.439	4-12	.333	13-17	.765	14-30-44	13	19	12	5	9
	Cincinnati			24	32	-	56	20-62	.323	8-19	.421	8-9	.889	13-26-39	13	9	18	2	3
3/23/02	South Carolina	Ν	W	39	40	-	79	31-66	.470	7-15	.467	10-15	.667	20-17-37	14	20	12	1	16
	Drake			23	42	-	65	24-50	.480	6-18	.333	11-14	.786	11-18-29	11	15	21	3	6
3/25/02	South Carolina	Ν	L	22	46	-	68	30-68	.441	4-10	.400	4-6	.667	11-25-36	20	13	16	1	12
	Duke			35	42	-	77	28-58	.483	3-10	.300	18-24	.750	9-26-35	9	19	14	9	7
2/22/02			11/1				(0)	2/ (1		6.00	21/	1 ( 10		10.00 (7	17	1.5			
3/23/03	South Carolina	Ν	W	35	33	-	68	24-61	.393	6-28	.214	14-18	.778	18-29-47	17	15	20	3	7
2/25/02	Chattanooga			32	22	-	54	21-60	.350	4-20	.200	8-13	.615	11-20-31	15	16	17	0	12
3/25/03	South Carolina	А	L	23	44	-	67	23-57	.404	6-18	.333	15-20	.750	13-28-41	19	15	22	3	8
	Penn State			37	40	-	77	30-60	.500	7-18	.389	10-16	.625	7-23-30	19	21	13	2	14

# South Carolina NCAA Tournament Records

South Carolina	Individual	Team
Most Points	31 by Beth Hunt vs. Tennessee Tech, 3/15/89	93 vs. Bowling Green, 3/14/90
Fewest Points		58 at Texas, 3/20/88
Margin of Victory		43 (93-50) vs. Bowling Green, 3/14/90
Margin of Defeat		19 (58-77) at Texas, 3/20/88
Field Goals Made	13 by Brantley Southers vs. East Carolina, 3/14/82	36 vs. Bowling Green, 3/14/90
Field Goal Attempts	23 by Brantley Southers vs. Middle Tennessee State, 3/12/86	70 vs. Middle Tennessee State, 3/12/86
Field Goal Percentage (Min. 10 FGA)	.800 (8-1) by Jocelyn Penn at Penn State, 3/25/03	.600 (36-60) vs. Bowling Green, 3/14/90
3-Point Field Goals Made	5 by Karen Middleton at Northwestern, 3/17/90	7 vs. Drake, 3/23/02
3-Point Field Goal Attempts	12 by Karen Middleton at Vanderbilt, 3/13/91	28 vs. Chattanooga, 3/23/03
3-Point FG Percentage (Min. 5 3FGA)	1.000 (5-5) by Karen Middleton at Northwestern, 3/17/90	1.000 (5-5) at Northwestern, 3/17/90
Free Throws Made	9 by Teresa Geter vs. Cincinnati, 3/18/02	28 vs. Alabama, 3/16/88
	9 by Beth Hunt vs. Tennessee Tech, 3/15/89	
Free Throw Attempts	13 by Martha Parker vs. Alabama, 3/16/88	45 vs. Alabama, 3/16/88
Free Throw Percentage (Min. 7 FTA)	.900 (9-10) by Teresa Geter vs. Cincinnati, 3/18/02	.824 (14-17) vs. Tennessee Tech, 3/15/89
The mow recentage (with, / 1 IA)	.900 (9-10) by Beth Hunt vs. Tennessee Tech, 3/15/89	.021 (11-1/) vo. tennessee teen, 5/1)/0)
Rebounds	19 by Sheila Foster vs. Kentucky, 3/18/82	50 vs. Kentucky, 3/18/82
acounds and a second seco	19 by Sheila Foster vs. East Carolina, 3/14/82	50 vs. East Carolina, 3/14/82
	19 by Brantley Southers vs. East Carolina, 3/14/82	70 vo. Last Galolilla, 3/17/02
Assists	9 by Martha Parker vs. Tennessee Tech, 3/15/89	23 vs. Bowling Green, 3/14/90
Blocked Shots	4 by Monica Williams vs. Alabama, 3/16/88	8 vs. East Carolina, 3/14/82
blocked shots	4 by Beth Hunt vs. Washington, 3/22/90	8 vs. East Carollila, 5/14/82
Steals	6 by Jocelyn Penn vs. Drake, 3/23/02	16 vs. Drake, 3/23/02
Stears	6 by Monica Williams vs. Alabama, 3/16/88	10 vs. Diake, 3/23/02
Opponent	Individual	Team
Most Points	29 by Valerie Still, Kentucky, 3/18/82	78 by Middle Tennessee State, 3/12/86
Fewest Points		
L CARCOL I UIIILO		50 by Bowling Green, 3/14/90
	12 by Valerie Still, Kentucky, 3/18/82	50 by Bowling Green, 3/14/90 35 by Middle Tennessee State, 3/12/86
	12 by Valerie Still, Kentucky, 3/18/82	35 by Middle Tennessee State, 3/12/86
Field Goals Made		35 by Middle Tennessee State, 3/12/86 12 by Wendy Scholtens, Vanderbilt, 3/13/91
Field Goals Made	23 by Angela Brown, Tennessee Tech, 3/15/89	35 by Middle Tennessee State, 3/12/86
Field Goals Made Field Goal Attempts	23 by Angela Brown, Tennessee Tech, 3/15/89 23 by Valerie Still, Kentucky, 3/18/82	35 by Middle Tennessee State, 3/12/86 12 by Wendy Scholtens, Vanderbilt, 3/13/91 79 by Middle Tennessee State, 3/12/86
Field Goals Made Field Goal Attempts Field Goal Percentage (Min. 10 FGA)	23 by Angela Brown, Tennessee Tech, 3/15/89 23 by Valerie Still, Kentucky, 3/18/82 .818 (9-11) Carla Bennett, Drake, 3/23/02	35 by Middle Tennessee State, 3/12/86 12 by Wendy Scholtens, Vanderbilt, 3/13/91 79 by Middle Tennessee State, 3/12/86 .542 (32-59) by Washington, 3/22/90
Field Goals Made Field Goal Attempts Field Goal Percentage (Min. 10 FGA) 3-Point Field Goals Made	23 by Angela Brown, Tennessee Tech, 3/15/89 23 by Valerie Still, Kentucky, 3/18/82 .818 (9-11) Carla Bennett, Drake, 3/23/02 4 by Kelly Mazzante, Penn State, 3/25/03	35 by Middle Tennessee State, 3/12/86 12 by Wendy Scholtens, Vanderbilt, 3/13/91 79 by Middle Tennessee State, 3/12/86 .542 (32-59) by Washington, 3/22/90 8 by Cincinnati, 3/18/02
Field Goals Made Field Goal Attempts Field Goal Percentage (Min. 10 FGA) 3-Point Field Goals Made 3-Point Field Goal Attempts	<ul> <li>23 by Angela Brown, Tennessee Tech, 3/15/89</li> <li>23 by Valerie Still, Kentucky, 3/18/82</li> <li>.818 (9-11) Carla Bennett, Drake, 3/23/02</li> <li>4 by Kelly Mazzante, Penn State, 3/25/03</li> <li>8 by Tracey Rutledge, Alabama, 3/23/86</li> </ul>	35 by Middle Tennessee State, 3/12/86         12 by Wendy Scholtens, Vanderbilt, 3/13/91         79 by Middle Tennessee State, 3/12/86         .542 (32-59) by Washington, 3/22/90         8 by Cincinnati, 3/18/02         20 by Chattanooga, 3/23/03
Field Goals Made Field Goal Attempts Field Goal Percentage (Min. 10 FGA) 3-Point Field Goals Made 3-Point Field Goal Attempts 3-Point FG Percentage (Min. 5 3FGA)	<ul> <li>23 by Angela Brown, Tennessee Tech, 3/15/89</li> <li>23 by Valerie Still, Kentucky, 3/18/82</li> <li>.818 (9-11) Carla Bennett, Drake, 3/23/02</li> <li>4 by Kelly Mazzante, Penn State, 3/25/03</li> <li>8 by Tracey Rutledge, Alabama, 3/23/86</li> <li>.600 (3-5) by Krista Gingrich, Duke, 3/25/02</li> </ul>	<ul> <li>35 by Middle Tennessee State, 3/12/86</li> <li>12 by Wendy Scholtens, Vanderbilt, 3/13/91</li> <li>79 by Middle Tennessee State, 3/12/86</li> <li>.542 (32-59) by Washington, 3/22/90</li> <li>8 by Cincinnati, 3/18/02</li> <li>20 by Chattanooga, 3/23/03</li> <li>.421 (8-19) by Cincinnati, 3/18/02</li> </ul>
Field Goals Made Field Goal Attempts Field Goal Percentage (Min. 10 FGA) 3-Point Field Goals Made 3-Point Field Goal Attempts 3-Point FG Percentage (Min. 5 3FGA)	<ul> <li>23 by Angela Brown, Tennessee Tech, 3/15/89</li> <li>23 by Valerie Still, Kentucky, 3/18/82</li> <li>.818 (9-11) Carla Bennett, Drake, 3/23/02</li> <li>4 by Kelly Mazzante, Penn State, 3/25/03</li> <li>8 by Tracey Rutledge, Alabama, 3/23/86</li> </ul>	35 by Middle Tennessee State, 3/12/86         12 by Wendy Scholtens, Vanderbilt, 3/13/91         79 by Middle Tennessee State, 3/12/86         .542 (32-59) by Washington, 3/22/90         8 by Cincinnati, 3/18/02         20 by Chattanooga, 3/23/03         .421 (8-19) by Cincinnati, 3/18/02         18 by Duke, 3/25/02
Field Goals Made Field Goal Attempts Field Goal Percentage (Min. 10 FGA) 3-Point Field Goals Made 3-Point Field Goal Attempts 3-Point FG Percentage (Min. 5 3FGA) Free Throws Made	<ul> <li>23 by Angela Brown, Tennessee Tech, 3/15/89</li> <li>23 by Valerie Still, Kentucky, 3/18/82</li> <li>.818 (9-11) Carla Bennett, Drake, 3/23/02</li> <li>4 by Kelly Mazzante, Penn State, 3/25/03</li> <li>8 by Tracey Rutledge, Alabama, 3/23/86</li> <li>.600 (3-5) by Krista Gingrich, Duke, 3/25/02</li> <li>8 by Stephanie Walker, Liberty, 3/16/02</li> </ul>	<ul> <li>35 by Middle Tennessee State, 3/12/86</li> <li>12 by Wendy Scholtens, Vanderbilt, 3/13/91</li> <li>79 by Middle Tennessee State, 3/12/86</li> <li>.542 (32-59) by Washington, 3/22/90</li> <li>8 by Cincinnati, 3/18/02</li> <li>20 by Chattanooga, 3/23/03</li> <li>.421 (8-19) by Cincinnati, 3/18/02</li> <li>18 by Duke, 3/25/02</li> <li>18 by Vanderbilt, 3/13/91</li> </ul>
Field Goals Made Field Goal Attempts Field Goal Percentage (Min. 10 FGA) 3-Point Field Goals Made 3-Point Field Goal Attempts 3-Point FG Percentage (Min. 5 3FGA) Free Throws Made	<ul> <li>23 by Angela Brown, Tennessee Tech, 3/15/89</li> <li>23 by Valerie Still, Kentucky, 3/18/82</li> <li>.818 (9-11) Carla Bennett, Drake, 3/23/02</li> <li>4 by Kelly Mazzante, Penn State, 3/25/03</li> <li>8 by Tracey Rutledge, Alabama, 3/23/86</li> <li>.600 (3-5) by Krista Gingrich, Duke, 3/25/02</li> </ul>	35 by Middle Tennessee State, 3/12/86         12 by Wendy Scholtens, Vanderbilt, 3/13/91         79 by Middle Tennessee State, 3/12/86         .542 (32-59) by Washington, 3/22/90         8 by Cincinnati, 3/18/02         20 by Chattanooga, 3/23/03         .421 (8-19) by Cincinnati, 3/18/02         18 by Duke, 3/25/02         18 by Vanderbilt, 3/13/91         24 by Duke, 3/25/02
Field Goals Made Field Goal Attempts Field Goal Percentage (Min. 10 FGA) 3-Point Field Goals Made 3-Point Field Goal Attempts 3-Point FG Percentage (Min. 5 3FGA) Free Throws Made Free Throw Attempts	23 by Angela Brown, Tennessee Tech, 3/15/89         23 by Valerie Still, Kentucky, 3/18/82         .818 (9-11) Carla Bennett, Drake, 3/23/02         4 by Kelly Mazzante, Penn State, 3/25/03         8 by Tracey Rutledge, Alabama, 3/23/86         .600 (3-5) by Krista Gingrich, Duke, 3/25/02         8 by Stephanie Walker, Liberty, 3/16/02         10 by Valerie Still, Kentucky, 3/18/82	35 by Middle Tennessee State, 3/12/86 12 by Wendy Scholtens, Vanderbilt, 3/13/91 79 by Middle Tennessee State, 3/12/86 .542 (32-59) by Washington, 3/22/90 8 by Cincinnati, 3/18/02 20 by Chattanooga, 3/23/03 .421 (8-19) by Cincinnati, 3/18/02 18 by Vanderbilt, 3/13/91 24 by Duke, 3/25/02 24 by Texas, 3/20/88
Field Goals Made Field Goal Attempts Field Goal Percentage (Min. 10 FGA) 3-Point Field Goals Made 3-Point Field Goal Attempts 3-Point FG Percentage (Min. 5 3FGA) Free Throws Made Free Throw Attempts Free Throw Percentage (Min. 7 FTA)	23 by Angela Brown, Tennessee Tech, 3/15/89         23 by Valerie Still, Kentucky, 3/18/82         .818 (9-11) Carla Bennett, Drake, 3/23/02         4 by Kelly Mazzante, Penn State, 3/25/03         8 by Tracey Rutledge, Alabama, 3/23/86         .600 (3-5) by Krista Gingrich, Duke, 3/25/02         8 by Stephanie Walker, Liberty, 3/16/02         10 by Valerie Still, Kentucky, 3/18/82         .889 (8-9) by Stephanie Walker, Liberty, 3/16/02	35 by Middle Tennessee State, 3/12/86         12 by Wendy Scholtens, Vanderbilt, 3/13/91         79 by Middle Tennessee State, 3/12/86         .542 (32-59) by Washington, 3/22/90         8 by Cincinnati, 3/18/02         20 by Chattanooga, 3/23/03         .421 (8-19) by Cincinnati, 3/18/02         18 by Vanderbilt, 3/13/91         24 by Duke, 3/25/02         18 by Vanderbilt, 3/13/91         24 by Texas, 3/20/88         .800 (8-10) by Washington, 3/22/90
Field Goals Made Field Goal Attempts Field Goal Percentage (Min. 10 FGA) 3-Point Field Goals Made 3-Point Field Goal Attempts 3-Point FG Percentage (Min. 5 3FGA) Free Throws Made Free Throw Attempts Free Throw Percentage (Min. 7 FTA) Rebounds	<ul> <li>23 by Angela Brown, Tennessee Tech, 3/15/89</li> <li>23 by Valerie Still, Kentucky, 3/18/82</li> <li>.818 (9-11) Carla Bennett, Drake, 3/23/02</li> <li>4 by Kelly Mazzante, Penn State, 3/25/03</li> <li>8 by Tracey Rutledge, Alabama, 3/23/86</li> <li>.600 (3-5) by Krista Gingrich, Duke, 3/25/02</li> <li>8 by Stephanie Walker, Liberty, 3/16/02</li> <li>10 by Valerie Still, Kentucky, 3/18/82</li> <li>.889 (8-9) by Stephanie Walker, Liberty, 3/16/02</li> <li>16 by Wendy Scholtens, Vanderbilt, 3/13/91</li> </ul>	35 by Middle Tennessee State, 3/12/86         12 by Wendy Scholtens, Vanderbilt, 3/13/91         79 by Middle Tennessee State, 3/12/86         .542 (32-59) by Washington, 3/22/90         8 by Cincinnati, 3/18/02         20 by Chattanooga, 3/23/03         .421 (8-19) by Cincinnati, 3/18/02         18 by Duke, 3/25/02         18 by Vanderbilt, 3/13/91         24 by Duke, 3/25/02         24 by Texas, 3/20/88         .800 (8-10) by Washington, 3/22/90         48 by Middle Tennessee State, 3/12/86
Field Goals Made Field Goal Attempts Field Goal Percentage (Min. 10 FGA) 3-Point Field Goals Made 3-Point Field Goal Attempts 3-Point FG Percentage (Min. 5 3FGA) Free Throws Made Free Throw Attempts Free Throw Percentage (Min. 7 FTA) Rebounds Assists	<ul> <li>23 by Angela Brown, Tennessee Tech, 3/15/89</li> <li>23 by Valerie Still, Kentucky, 3/18/82</li> <li>.818 (9-11) Carla Bennett, Drake, 3/23/02</li> <li>4 by Kelly Mazzante, Penn State, 3/25/03</li> <li>8 by Tracey Rutledge, Alabama, 3/23/86</li> <li>.600 (3-5) by Krista Gingrich, Duke, 3/25/02</li> <li>8 by Stephanie Walker, Liberty, 3/16/02</li> <li>10 by Valerie Still, Kentucky, 3/18/82</li> <li>.889 (8-9) by Stephanie Walker, Liberty, 3/16/02</li> <li>16 by Wendy Scholtens, Vanderbilt, 3/13/91</li> <li>8 by Jess Strom, Penn State, 3/25/03</li> </ul>	35 by Middle Tennessee State, 3/12/86         12 by Wendy Scholtens, Vanderbilt, 3/13/91         79 by Middle Tennessee State, 3/12/86         .542 (32-59) by Washington, 3/22/90         8 by Cincinnati, 3/18/02         20 by Chattanooga, 3/23/03         .421 (8-19) by Cincinnati, 3/18/02         18 by Duke, 3/25/02         18 by Vanderbilt, 3/13/91         24 by Texas, 3/20/88         .800 (8-10) by Washington, 3/22/90         48 by Middle Tennessee State, 3/12/86         21 by Penn State, 3/25/03
Field Goals Made Field Goal Attempts Field Goal Percentage (Min. 10 FGA) 3-Point Field Goals Made 3-Point Field Goal Attempts 3-Point FG Percentage (Min. 5 3FGA) Free Throws Made Free Throw Attempts Free Throw Percentage (Min. 7 FTA) Rebounds Assists Blocked Shots	23 by Angela Brown, Tennessee Tech, 3/15/89         23 by Valerie Still, Kentucky, 3/18/82         .818 (9-11) Carla Bennett, Drake, 3/23/02         4 by Kelly Mazzante, Penn State, 3/25/03         8 by Tracey Rutledge, Alabama, 3/23/86         .600 (3-5) by Krista Gingrich, Duke, 3/25/02         8 by Stephanie Walker, Liberty, 3/16/02         10 by Valerie Still, Kentucky, 3/18/82         .889 (8-9) by Stephanie Walker, Liberty, 3/16/02         16 by Wendy Scholtens, Vanderbilt, 3/13/91         8 by Jess Strom, Penn State, 3/25/03         4 by Michele Matyasovsky, Duke, 3/25/02	35 by Middle Tennessee State, 3/12/86         12 by Wendy Scholtens, Vanderbilt, 3/13/91         79 by Middle Tennessee State, 3/12/86         .542 (32-59) by Washington, 3/22/90         8 by Cincinnati, 3/18/02         20 by Chattanooga, 3/23/03         .421 (8-19) by Cincinnati, 3/18/02         18 by Duke, 3/25/02         18 by Duke, 3/25/02         24 by Texas, 3/20/88         .800 (8-10) by Washington, 3/22/90         48 by Middle Tennessee State, 3/12/86         21 by Penn State, 3/25/03         9 by Duke, 3/25/02
Field Goals Made Field Goal Attempts Field Goal Percentage (Min. 10 FGA) 3-Point Field Goals Made 3-Point Field Goal Attempts 3-Point FG Percentage (Min. 5 3FGA) Free Throws Made Free Throw Attempts Free Throw Percentage (Min. 7 FTA) Rebounds Assists Blocked Shots	<ul> <li>23 by Angela Brown, Tennessee Tech, 3/15/89</li> <li>23 by Valerie Still, Kentucky, 3/18/82</li> <li>.818 (9-11) Carla Bennett, Drake, 3/23/02</li> <li>4 by Kelly Mazzante, Penn State, 3/25/03</li> <li>8 by Tracey Rutledge, Alabama, 3/23/86</li> <li>.600 (3-5) by Krista Gingrich, Duke, 3/25/02</li> <li>8 by Stephanie Walker, Liberty, 3/16/02</li> <li>10 by Valerie Still, Kentucky, 3/18/82</li> <li>.889 (8-9) by Stephanie Walker, Liberty, 3/16/02</li> <li>16 by Wendy Scholtens, Vanderbilt, 3/13/91</li> <li>8 by Jess Strom, Penn State, 3/25/03</li> <li>4 by Michele Matyasovsky, Duke, 3/25/02</li> <li>5 by Tanisha Wright, Penn State, 3/25/03</li> </ul>	35 by Middle Tennessee State, 3/12/86         12 by Wendy Scholtens, Vanderbilt, 3/13/91         79 by Middle Tennessee State, 3/12/86         .542 (32-59) by Washington, 3/22/90         8 by Cincinnati, 3/18/02         20 by Chattanooga, 3/23/03         .421 (8-19) by Cincinnati, 3/18/02         18 by Duke, 3/25/02         18 by Duke, 3/25/02         24 by Texas, 3/20/88         .800 (8-10) by Washington, 3/22/90         48 by Middle Tennessee State, 3/12/86         21 by Penn State, 3/25/03         9 by Duke, 3/25/02
Field Goals Made Field Goal Attempts Field Goal Percentage (Min. 10 FGA) 3-Point Field Goals Made 3-Point Field Goal Attempts 3-Point FG Percentage (Min. 5 3FGA) Free Throws Made Free Throw Attempts Free Throw Percentage (Min. 7 FTA) Rebounds Assists Blocked Shots Steals	23 by Angela Brown, Tennessee Tech, 3/15/89         23 by Valerie Still, Kentucky, 3/18/82         .818 (9-11) Carla Bennett, Drake, 3/23/02         4 by Kelly Mazzante, Penn State, 3/25/03         8 by Tracey Rutledge, Alabama, 3/23/86         .600 (3-5) by Krista Gingrich, Duke, 3/25/02         8 by Stephanie Walker, Liberty, 3/16/02         10 by Valerie Still, Kentucky, 3/18/82         .889 (8-9) by Stephanie Walker, Liberty, 3/16/02         16 by Wendy Scholtens, Vanderbilt, 3/13/91         8 by Jess Strom, Penn State, 3/25/03         4 by Michele Matyasovsky, Duke, 3/25/02	35 by Middle Tennessee State, 3/12/86         12 by Wendy Scholtens, Vanderbilt, 3/13/91         79 by Middle Tennessee State, 3/12/86         .542 (32-59) by Washington, 3/22/90         8 by Cincinnati, 3/18/02         20 by Chattanooga, 3/23/03         .421 (8-19) by Cincinnati, 3/18/02         18 by Duke, 3/25/02         18 by Vanderbilt, 3/13/91         24 by Texas, 3/20/88         .800 (8-10) by Washington, 3/22/90         48 by Middle Tennessee State, 3/12/86         21 by Penn State, 3/25/03         9 by Duke, 3/25/02