

## **SOUTH CAROLINA BASKETBALL**

MBB CONTACT: EMILY MILES // EFEENEY@MAILBOX.SC.EDU // 803-777-7743 // @EMILYMILES\_SID

### **2016-17 SCHEDULE**

OVERALL: 19-5 | SEC: 9-2 HOME: 13-2 | AWAY: 5-2 | NEUTRAL: 1-1 NCAA RPI: 25 | ESPN BPI: 40

#### **NOVEMBER**

| 6  | Newberry +              | W, 107-89     |
|----|-------------------------|---------------|
| 11 | Louisiana Tech          | W, 85-76      |
| 13 | Holy Cross %            | W, 81-49      |
| 15 | Monmouth %              | W, 70-69 (OT) |
| 18 | SC State %              | W, 92-50      |
| 23 | No. 25/24 Michigan      | W, 61-46      |
| 26 | vs. No. 18/16 Syracuse! | W. 64-50      |

#### **DECEMBER**

| 1  | Vermont          | W, 68-50 |
|----|------------------|----------|
| 4  | FIU              | W, 70-54 |
| 12 | vs. Seton Hall & | L, 67-64 |
| 17 | at USF           | W, 77-66 |
| 21 | Clemson          | L, 62-60 |
| 27 | Lander           | W, 90-62 |
| 30 | at Memphis       | L, 70-54 |

#### **JANUARY**

| 4  | at Georgia*          | W, 67-61 |
|----|----------------------|----------|
| 7  | Texas A&M*           | W, 79-68 |
| 11 | at Tennessee*        | W, 70-60 |
| 14 | Ole Miss*            | W, 67-56 |
| 18 | No. 19/21 Florida*   | W, 57-53 |
| 21 | at No. 5/5 Kentucky* | L, 85-69 |
| 24 | Auburn*              | W, 98-69 |
| 28 | at Missouri*         | W, 63-53 |

#### **FEBRUARY**

| 1  | at LSU*               | W, 88-63        |
|----|-----------------------|-----------------|
| 4  | Georgia*              | W, 77-75        |
| 7  | Alabama*              | L, 90-86 (4OT)  |
| 11 | at Mississippi State* | 8 p.m./ESPN2    |
| 15 | Arkansas*             | 6:30 p.m./ SECN |
| 18 | at Vanderbilt*        | 8:30 p.m./ SECN |
| 21 | at Florida*           | 7 p.m./ESPN     |
| 25 | Tennesssee*           | 1 p.m./ SECN    |
| 28 | Mississippi State*    | 7 p.m./ESPNU    |

#### MARCH

| 4    | at Ole Miss*    | 8:30 p.m./ SECN |
|------|-----------------|-----------------|
| 8-12 | TBA (SEC Tourna | ment) TBA       |

All home games in **bold** | All times listed Eastern

\* indicates SEC contest | + indicates exhibition | SECN+ - SEC Network + | SECN - SEC Network | CBSSN - CBS Sports Network | % - Brooklyn Hoops Holiday Invitational (Columbia, S.C.) |! - Brooklyn Hoops Holiday Invitational (Brooklyn, N.Y.) | & - Under Armour Reunion (New York, N.Y.)







### **SOCIAL HUB**

@GAMECOCKMBB // #GAMECOCKS FACEBOOK.COM/GAMECOCKMBB

# No. 19/16 SOUTH CAROLINA (19-5, 9-2 SEC) at Mississippi State (14-9, 5-6 SEC)

SAT., FEB. 11 • HUMPHREY COLISEUM (10,575) • STARKVILLE, MISS. • 8 P.M. ET • ESPN2



## GAMECOCKS

Head Coach: Frank Martin (FIU, '93) Record At Carolina: 89-68 (5th season) Career Record: 206-122 (10th season) Record vs. Mississippi State: 4-3

Top scorer: Thornwell (20.4)
Top rebounder: Thornwell (7.7)
Top assist maker: Thornwell (2.9)
Media Relations: Emily Miles
Twitter Updates: @GamecockMBB



### ΑT

#### **BULLDOGS**

Head Coach: Ben Howland (Weber College, '79) Record At MSU: 28-26 (2nd season) Career Record: 429-232 (21st season) Record vs. S. Carolina: 1-1

Top scorer: Weatherspoon (17.3) Top rebounder: Holman (6.3) Top assist maker: Ready (4.7) Media Relations: Gregg Ellis Twitter Updates: @HailStateMBK

## **GAME 25**

Broadcast: ESPN2
Play-By-Play: Beth Mowins
Analyst: Dalen Cuff
Producer: Eric Posman

Radio: Gamecock Radio Network Play-By-Play: Derek Scott Analyst: Casey Manning Sirius: N/A; XM: N/A

Watch: WatchESPN Live Stats: GamecocksOnline.com Tickets: HailState.com

Series: Miss. State leads 19-12 Last Meeting: 68-58 MSU win on Feb. 27, 2016, in Starkville Series In Starkville: MSU leads 10-3 Series Trend: Carolina has won three of the last five

### **PROBABLE STARTERS**

| SOUTH CAROLINA                             | HT.  | WT. | YR. | HOMETOWN          | PPG  | RPG | MPG  |
|--|------|-----|-----|-------------------|------|-----|------|
| G - #0 Sindarius Thornwell                 | 6-5  | 205 | Sr. | Lancaster, S.C.   | 20.4 | 7.7 | 33.4 |
| G - #10 Duane Notice                       | 6-2  | 225 | Sr. | Toronto, Ontario  | 10.3 | 2.3 | 32.1 |
| G - #15 PJ Dozier                          | 6-6  | 205 | So. | Columbia, S.C.    | 14.4 | 4.5 | 27.9 |
| F - #21 Maik Kotsar                        | 6-10 | 245 | Fr. | Tallin, Estonia   | 6.5  | 5.4 | 23.5 |
| F - #30 Chris Silva                        | 6-9  | 223 | So. | Libreville, Gabon | 9.5  | 6.0 | 19.5 |
|  |      |     |     |                   |      |     |      |
| MISSISSIPPI STATE                          | HT.  | WT. | YR. | HOMETOWN          | PPG  | RPG | MPG  |
| G - #1 Lamar Peters                        | 6-0  | 188 | Fr. | New Orleans, La.  | 12.4 | 2.0 | 25.4 |
| G - #4 Mario Kegler                        | 6-7  | 220 | Fr. | Jackson, Miss.    | 10.1 | 5.6 | 28.0 |
| G - #11 Quindary Weatherspoon              | 6-4  | 205 | So. | Canton, Miss.     | 17.3 | 5.0 | 32.1 |
| F - #35 Aric Holman                        | 6-10 | 222 | So. | Owensboro, Ky.    | 8.8  | 6.3 | 24.5 |
| C - #34 Schnider Herard                    | 6-10 | 250 | Fr. | Plano, Texas      | 5.5  | 5.7 | 19.0 |
| *** probable starters based on previous ga | me   |     |     |                   |      |     |      |

#### **TODAY'S GAME**

South Carolina aims for its 20th win of the 2016-17 campaign and its 10th win of the SEC season on Saturday when it travels to face Mississippi State at Humphrey Coliseum in



Starkville. The Gamecocks look to rebound after suffering just their second loss of the conference season on Tuesday to Alabama in a quadruple overtime thriller at Colonial Life Arena.

#### **GAME STORYLINES**

- South Carolina is in its 109th season of varsity basketball in 2016-17.
- On the sidelines, Frank Martin is joined by associate head coach Matt Figger, assistant coaches Perry Clark and Bruce Shingler, and director of operations Andy Assaley.
- South Carolina remains in the national rankings this week, checking in at No. 19 in the AP poll and No. 16 in the Coaches Poll. South Carolina has been ranked in the AP poll for eight weeks this season and in the Coaches Poll for nine weeks.
- South Carolina looks for its 20th win of the season on Saturday in Starkville. It would mark the first time the Gamecocks have had back-to-back 20-wins seasons (25-9 during 2015-16 campaign) since the 2003-04 (23-11), the 2004-05 (20-13) and the 2005-06 (23-15) seasons when the Gamecocks posted three-straight 20-win campaigns.
- The Gamecocks are also looking for their 10th SEC win of the year on Saturday vs. the Bulldogs. It would mark just the fifth double-digit win total in SEC play for Carolina in its 26-seasons in the league. It would also be just the second time that Carolina would have back-to-back seasons with double-digit league wins, as the Gamecocks posted 11 last season. (15 SEC wins in 1997, 11 in 1998).
- South Carolina is just 3-10 in games played in Starkville after suffering a 68-58 loss at MSU last season.



# SOUTH CAROLINA GAMECOCKS Overall: 19-5; SEC: 9-2; Home: 13-2; Away: 5-2; Neutral: 1-1

|           |   | SINDARIUS THORNWELL - Sr G - 6-5 - 211 - Lancaster, S.C Scored 34 points at Kentucky/14-15 FTs/6 rebounds - 18 points, 7 rebounds, 2 assists, 3 steals in win over Georgia to take over 1st place in SEC  |
|-----------|---|---|
|           |   | MIN PTS RBS AST FG% 3FG% FT% - Record breaking 44 points, 21 rebounds and 25 free throws in 4OT game vs. Alabama  |
|           |   | 33.4 20.4 7.7 2.9 43.1 40.0 81.7 - Set SEC record for league games with 25 makes at the foul line vs. Bama - In league play, 21.5 points, 8.4 rebounds, 2.1 assists, 2.8 steals per game  |
|           |   | KORY HOLDEN - Jr G - 6-1 - 181 - Salisbury, Md Junior guard who transferred from Delaware and will have to sit out the 2016-17  |
| 1         |   | MIN PTS RBS AST FG% 3FG% FT% season due to NCAA transfer rules - Tallied 892 points in two seasons at Delaware  |
|           |   | 36.3 17.7 3.0 4.2 39.4 38.8 79.5 - Stats listed are from sophomore season at Delaware   |
|           | 100 PA 100  | - Missed the USF contest due to an ankle sprain, and the Florida game due to an   |
| 2         |   | HASSANI GRAVETT - R-50 G - 6-1 - 183 - Villa Rica, Ga. illness  |
| 2         | 1970  | MIN PTS RBS AST FG% 3FG% FT% - Returned at Kentucky, scoring seven points with a steal off the bench - 4 points with a steal in win at Mizzou   |
|           | 77  | 18.9 4.0 1.6 1.5 31.6 25.0 66.7 - 4 points with a steal in win at Mizzou  |
|           |   | RAKYM FELDER - Fr G - 5-10 - 210 - Brooklyn, N.Y.  - Seven points, 5 rebounds, 3 assists vs. Florida  |
| 4         |   | MIN PTS RBS AST FG% 3FG% FT% - Made first career start at Kentucky, tallied three points - 13 points, including 12 in the first half, with three 3s and two assists at Mizzou   |
|           |   | 14.0 5.9 1.6 1.5 41.2 45.6 65.8 - Six points with an assist in win at LSU - 7 points and two rebounds in just eight minutes in home win vs. Georgia   |
|           |   | DND us SC Sees and Mishigan due to an abdominal strain  |
| <b>5</b>  |   | - DNP in seven games due to a groin strain (Vermont through Memphis)  |
| 3         |   | 7.3 1.9 1.5 0.1 42.9 36.4 50.0 5-of-6 from the floor for a career high 12 points at Kentucky - Two points and two rebounds in career high 18 minutes at Mizzou  |
|           |   |   |
| 10        |   | DUANE NOTICE - Sr G - 6-2 - 225 - Toronto, Canada - 27 points with four rebounds, two assists and two blocks in win over Auburn - Matched Dozier with team high 17 points at LSU, hit two 3s, 5-5 from free throw line  |
| 10        | 9   | MIN PTS RBS AST FG% 3FG% FT% - 15 points, 3 assists and a steal in home win over Georgia, 4-of-7 from 3 - Has eight games this season with at least three made 3-pointers   |
|           |   | 32.1 10.3 2.3 2.3 37.4 33.8 68.8 - This eight games this season with at least three made 3-pointers - Played 54 minutes in 4OT game vs. Alabama   |
|           | 130   | KHADIM GUEYE - Fr F - 7-0 - 235 - Dakar, Senegal - Tallied first points of the season vs. SC State, scoring six points with five rebounds   |
| 12        | 100   | MIN PTS RBS BLK FG% 3FG% FT% - Four points, three rebounds and two blocks in win over Lander - Pulled down two rebounds at Memphis  |
| 14        |   | 8.0 0.5 1.0 0.3 27.3 0.0 62.5 - Pulled down two rebounds with a steal in home win vs. Ole Miss  |
|           | All Control   | - Collected an SEC season high three rebounds at LSU  - Collected an SEC season high three rebounds at LSU  - Averaged 12 points, four rebounds and four assists during senior season at Ravesn-  |
| 17        |   | croft High School   |
| 13        |   | MIN PTS RBS AST FG% 3FG% FT% 2.2 0.0 0.2 0.0 0.0 0.0 0.0 0.0 - Saw action vs. SC State, collecting a rebound  |
|           |   | 2.2 0.0 0.2 0.0 0.0 0.0 0.0 - Saw action vs. SC State, collecting a rebound   |
|           | 5.8   | PAN TUT - Jr F - 6-9 - 210 - Melbourne, Australia  - Played two seasons at Monroe College, averaging 10.4 points, 5.9 rebounds and 1.1 blocks in 21.0 minutes per game  |
| 14        |   | MIN PTS RBS AST FG% 3FG% FT% - Saw action in win at Tennessee off the bench   |
|           |   | 5.5 1.1 1.4 0.2 40.0 0.0 0.0 - Hit a jumper in win over Auburn - Scored four points off the bench in win at LSU   |
|           |   | - Missed the Kentucky game due to back spasms   |
| 15        | 36  | MIN PTS RBS AST FG% 3FG% FT% - Seven points with five rebounds at Mizzou - Matched Notice for team high 17 points at LSU, also six rebounds, four assists   |
| 13        |   | 27.9 14.4 4.5 2.8 41.6 37.4 64.7 - Big in home win vs. Georgia, team high 21 pts, 3 assists, 2 steals/10 2nd half pts - Big late vs. Alabama, tallied 21 points with four steals in 54 minutes  |
|           |   | Const. annulish 12 arism with francism and a malay Authors  |
| 20        | 36  | - Hit a 3, and pulled down three rebounds to go along with two assists at Mizzou  |
| 20        |   | MIN PTS RBS AST FG% 3FG% FT% - Hit two 3s at LSU/last 5 games, has hit 7-of-12 from deep - Hit crucial 3 with 3:17 on the clock to put Gamecocks up by 9 in home win vs. Georgia,   |
|           |   | also hit the game winning free throws with six seconds to play  |
|           |   | MAIK KOTSAR - Fr F - 6-10 - 245 - Tallin, Estonia  - 5 points, 9 rebounds in 26 minutes vs. Florida - Four points, an assist and steal at Kentucky  |
| 21        | PS  | MIN PTS RBS AST FG% 3FG% FT% - 8 points and 8 rebounds with two assists and a steal in win over Auburn  |
|           |   | 23.5 6.5 5.4 0.7 49.3 0.0 45.0 - 6 rebounds with two assists in a season high 32 minutes at Mizzou - 7 points, 7 rebounds, including six boards in 2nd half of home win vs. Georgia   |
|           |   | Annual 225 minus ( 9 mln and 47 minus annual and 48 minus annual |
| 27        | 98  | named the Daytona Beach News-Journal's Player of the Year on the hardwood   |
| <b>23</b> |   | Asia a member of the Carolina football team, playing tight end  - Also a member of the Carolina football team, playing tight end - Pulled down two rebounds in win over Auburn  |
|           | TAKE THE PARTY OF | - Scored first career points with two made free throws at LSU   |
| 04        | 19  | SEDEE KEITA - Fr F - 6-9 - 240 - Philadelphia, Pa.  - Was sidelined during preseason camp due to a wrist injury - Pulled down seven rebounds with two steals in 25 minutes at Memphis   |
| 24        |   | MIN PTS RBS BLK FG% 3FG% FT% - 5 rebounds and a block in 10 minutes in win at Tennessee   |
|           |   | 10.9 1.3 2.3 0.4 23.5 0.0 50.0 - Pulled down three rebounds with two steals at Kentucky   |
|           | A   | CHRISTIAN SCHMITT - Fr G - 6-0 - 175 - Mars, Pa Walk-on who joined the Gamecocks this fall  |
| 25        | 95  | MIN PTS RBS AST FG% 3FG% FT%  - Averaged 12.0 points, 3.0 rebounds and 5.0 assists per game during senior season at Mars Area High  |
| 20        |   | 1.7 0.0 0.0 0.0 0.0 0.0 0.0 - Saw action vs. SC State and Lander  |
|           |   | - Leads the team and is among SEC leaders with 1.6 blocks per game  |
| 70        |   | - 16 points, perfect 8-of-8 from the foul line in win vs. Auburn/11.1 ppg in SEC games  |
| <b>3U</b> | 9   | MIN PTS RBS BLK FG% 3FG% FT% - Matched career high with 16 points, while also pulling down a team high 8 rebounds at LSU - 9 points and 8 rebounds, along with two blocks in 4OT game vs. Alabama   |
|           |   | 19.5 9.5 6.0 1.6 54.9 0.0 /2.5 - In league games, 10.2 points, 5.3 rebounds, 1.1 blocks per game  |
|           |   | JARRELL HOLLIMAN - R-Jr F - 6-7 - 206 - Alpharetta, Ga.  - R-junior forward who saw action in four contests last season   |
| 31        |   | MIN PTS RBS AST FG% 3FG% FT% - Career high 14 minutes in opener vs. La Tech, scoring first points of his career, finishing with four points and an assist   |
|           |   | 6.5 0.6 0.8 0.2 42.9 0.0 1.000 - Collected a rebound vs. Holy Cross in 12 minutes off the bench   |
|           |   | JOHN RAGIN - So G - 6-2 - 177 - Eastover, S.C Saw action in four contests before an illness sidelined him for the final 11 games of   |
| 7/        | 100   | MIN DTS DRS AST EG% 3EG% ET%  |
| JT        |   | - Tallied two points in home win vs. Francis Marion (Dec. 30)   |

#### **INTERVIEW POLICIES**

All interview requests must be made in advance to SID Emily Miles in the South Carolina Media Relations Office. Beginning with the start of practice in October, Miles will release a weekly coach and student-athlete availability schedule to media on Mondays.

Post-Game Interview Policy: After each home game, the visiting coach will address the media first, followed by South Carolina student-athletes then South Carolina head coach Frank Martin. (Depending on deadline, this may be altered on a game-by-game basis).

Road Interview Policy: Interviews with Coach Martin and Gamecock student-athletes while on the road will be scheduled according to the home post-game media procedure.

All interviews are to be coordinated through the Media Relations Office. This allows the staff to arrange the interview when it best suits the student-athlete's and the reporter's schedules. Please contact the Media Relations Office in advance to make your interview requests. Media are not permitted to contact student-athletes on their own at any time.

All interviews will take place at the designated media interview site for that day as listed in the weekly availability schedule or in the Media Relations Office.

Dormitory, apartment and cell phone numbers for student-athletes will not be provided to the media. Should you need to conduct a telephone interview with a student-athlete, a call will be placed to you from the student-athlete at a mutually agreeable time.

#### **SOUTH CAROLINA MEDIA RELATIONS**

Emily Miles, primary contact Associate Director

cell: 803-727-3284

e-mail: efeeney@mailbox.sc.edu Twitter: @EmilyMiles\_SID

Website: www.GamecocksOnline.com

Facebook: www.Facebook.com/GamecockMBB

Twitter: @GamecockMBB Instagram: @GamecockMBB

#### **STAT COMPARISON**

|                                | sc    | MISS. ST. | Rank     |
|--------------------------------|-------|-----------|----------|
| Record                         | 19-5  | 14-9      | 26/110   |
| Conference Record              | 9-2   | 5-6       | -        |
| Current Streak                 | L1    | L1        | -        |
| Scoring Avg.                   | 73.2  | 74.5      | 189/163  |
| Opponent Scoring Avg.          | 62.7  | 71.2      | 15/153   |
| Scoring Margin                 | +10.5 | +3.3      | 31/144   |
| Field Goal %                   | .416  | .451      | 296/142  |
| Opponent Field Goal %          | .381  | .431      | 6/155    |
| 3-Point Field Goal %           | .355  | .366      | 168/108  |
| Opponent 3-Point Field Goal %  | .266  | .318      | 1/52     |
| 3-Point Field Goal Made PG     | 7.3   | 8.0       | 190/117  |
| 3-Point Field Goal Attempts PG | 20.4  | 21.9      | 199/163% |
| Free Throw %                   | .693  | .687      | 194/207  |
| Opponent Free Throw %          | .699  | .694      | -        |
| Rebounding Avg.                | 37.6  | 35.4      | 97/215   |
| Opponent Rebounding Avg.       | 35.8  | 37.0      | -        |
| Rebounding Margin              | +1.8  | -1.7      | 130/256  |
| Turnovers Avg.                 | 13.5  | 12.7      | 190/118  |
| Opponent Turnover Avg.         | 17.5  | 13.8      | 5/133    |
| Assists Avg.                   | 13.1  | 12.3      | 209/265  |
| Blocks Avg.                    | 4.3   | 4.2       | 73/81    |
| Steals Avg.                    | 8.3   | 7.3       | 18/60    |
| % indicates total attempts     |       |           |          |

NCAA stats games through Feb. 8

#### BY THE NUMBERS

## 6th

South Carolina ranks Carolina ranks first sixth nationally in field goal percentage defense (games through Feb. 8), allowing opponents to hit just 38.1% from the floor this season. That mark leads the

SEC as well.

## 1st

in 3-point field goal percentage defense (26.6%) nationally. Carolina held Florida to 0-17 from season. In league 3-point range in the win on Jan. 18.

## 15+

South Carolina has forced its opponent into at least 15 turnovers in every SEC game this action, Carolina forces an average of 19.3 turnovers per game.

## 44

Senior guard Sindarius Senior guard Justin Thornwell tallied a career high 44 points in the 4OT contest vs. Alabama. It marked the most points in a game by a Gamecock since Cedrick Hordges also had 44 vs. Biscayne, Dec. 1, 1979.

McKie hit the game winning free throws in Carolina's 77-75 home win vs. Georgia. It marked the first game winner of his career.

#### A SOUTH CAROLINA WIN WOULD ...

- Be the Gamecocks' third road win in a row during league games (at Mizzou, at LSU), marking the fifth road win of the league campaign, the most since the 1997 squad went 7-1 in SEC road contests
- Tie for the second-most league road wins for head coach Frank Martin (2009-10 K-State team had 6 league road wins, and the 2011-12 KSU squad had five)
- Be Carolina's first win at Humphrey Coliseum since a 74-62 victory on March 8, 2014
- Improve Frank Martin's record to 5-3 all-time vs. the Bulldogs
- Despite an historic 44-point, 21-rebound effort from senior guard Sindarius Thornwell, the Gamecocks suffered a 4OT home loss to Alabama on Tuesday. Carolina made just 3-of-30 attempts in the first half, trailing the Crimson Tide 32-16 at halftime. Propelled by Thornwell's heroics, the Gamecocks were able to regroup in the second half to force the overtime sessions. The loss was Carolina's first SEC home loss of the season.
- Senior guard Sindarius Thornwell has been named to the Naismith Trophy Top 30 list, the Atlanta Tipoff Club announced today. The list is comprised of the nation's top players who are in consideration for the 2017 Naismith Men's College Player of the Year award.
- Thornwell is just 34 points away from reaching 1,000 career SEC points (regular-season games only).
- South Carolina's backcourt has accounted for 80.8% of scoring over the course of the last five games.
- In league play, Carolina opponents are averaging 19.3 turnovers per contest. Most recently, Alabama committed 24 turnovers on Feb. 7.
- South Carolina has forced at least 15 turnovers in every SEC game this season. Texas A&M's 25 marked an opponent season high in the category, and Alabama was just behind with 24 giveaways.
- South Carolina currently leads the nation in 3-point field goal percentage defense, holding opponents to just 26.6 percent from beyond the arc this season.
- South Carolina leads the SEC in several defensive categories entering Saturday's matchup at Mississippi State. In overall games, Carolina is tops in scoring defense (62.7), FG% defense (38.1%) and 3-point FG% defense (26.6%), and is first in steals (8.3 per game). In stricly league games, Carolina is first in FG% defense (40.5%), in 3-point FG% defense (27.2%) and first in steals (8.8 per game).
- Individually in the SEC statistics, Thornwell is second in scoring (20.4), second in rebounds (7.7), first in steals (2.3) and fourth in offensive rebounds per game (2.8). Notice ranks eighth in 3-point field goal percent (33.8) and Dozier is fifth with 1.8 steals per outing.
- South Carolina is 13-2 at home this season, averaging 76.1 points per game and hitting 42.0% from the field.
- The Gamecocks are 5-2 in away games this season (4-1 in SEC games), and average 69.7 points per game and have hit 40.7% from the field.
- South Carolina head coach Frank Martin is 85-80 (.515) all-time in conference games.
- Martin is 23-32 (.418) against ranked opponents as a head coach. His teams have four wins over opponents

- ranked in the top five, and two wins over opponents who are ranked No. 1.
- South Carolina is in its 26th basketball season as a member of the Southeastern Conference. The Gamecocks are 164-255 (.391) all-time in SEC games.
- The Gamecocks currently rank 25th in the NCAA RPI (games through Feb. 9), which is third in the SEC behind Florida (7th) and Kentucky (13th).
- Eight different Gamecocks average at least 12 minutes per game, and seven different players provide at least five points per outing.
- Paced by sophomore guard PJ Dozier's seventh 20-point game of the season and four 3-pointers each from seniors Sindarius Thornwell and Duane Notice, No. 19/20 Carolina held off Georgia to register a 77-75 win last Saturday. The win completed the regular-season sweep of the Bulldogs after Georgia had won the previous three meetings between the two schools. Dozier would score five points in the final 1:52 of the game, however, senior guard Justin McKie's two free throws with just six seconds remaining proved the game
- The Gamecocks won their second straight on the road, and fifth overall in away games this season, with an 88-63 victory at LSU on Feb. 1. Four Gamecocks scored in double figures, led by PJ Dozier and Duane Notice's 17 each. Sindarius Thornwell and Chris Silva both scored 16, and Silva pulled down a team high eight rebounds. South Carolina out-scored the Tigers 42-32 in the paint, and tallied 34 points off of 22 LSU turnovers.
- Senior guard Sindarius Thornwell claimed sole possession of first place in Carolina history with his 117th career start at LSU. He passed Gamecock greats BJ McKie and Melvin Watson, who both started 116 career games, to claim the top spot.
- South Carolina posted a 63-53 road win at Missouri

## **KEY STAT**

Senior guard Sindarius Thornwell became just the third NCAA Division I player in the last 20 seasons to score 40 points and pull down 20 rebounds in a game with his 44-point, 21-rebound effort vs. Alabama. He also set a new SEC record for made free throws in a league game with 25, surpassing the previous mark of 22 set by LSU great Pete Maravich during the 1969 season vs. Florida.

#### **ASSOCIATED PRESS TOP 25**

| Feb. | 6, 2016        |        |       |
|------|----------------|--------|-------|
| Rk.  | Team           | Record | Pts.  |
| 1    | Gonzaga (59)   | 24-0   | 1,619 |
| 2    | Villanova (6)  | 22-2   | 1,565 |
| 3    | Kansas         | 20-3   | 1,446 |
| 4    | Louisville     | 19-4   | 1,411 |
| 5    | Oregon         | 21-3   | 1,263 |
| 6    | Baylor         | 20-3   | 1,255 |
| 7    | Wisconsin      | 20-3   | 1,232 |
| 8    | North Carolina | 21-4   | 1,145 |
| 9    | Arizona        | 21-3   | 1,136 |
| 10   | UCLA           | 21-3   | 1,115 |
| 11   | Cincinnati     | 21-2   | 876   |
| 12   | Virginia       | 17-5   | 875   |
| 13   | West Virginia  | 18-5   | 861   |
| 14   | Florida State  | 20-4   | 839   |
| 15   | Kentucky       | 18-5   | 741   |
| 16   | Purdue         | 19-5   | 537   |
| 17   | Florida        | 18-5   | 530   |
| 18   | Duke           | 18-5   | 514   |
| 19   | South Carolina | 19-4   | 493   |
| 20   | Saint Mary's   | 21-2   | 468   |
| 21   | Maryland       | 20-3   | 326   |
| 22   | Butler         | 18-5   | 285   |
| 23   | Creighton      | 20-4   | 207   |
| 24   | Xavier         | 17-6   | 144   |
| 25   | SMU            | 20-4   | 107   |
|      |                |        |       |

Others receiving votes: Wichita State 38, USC 35, Notre Dame 33, Northwestern 11, California 3, Iowa State 3, New Mexico State 3, Monmouth 3, VCU 3, Oklahoma State 1, Vermont 1, Kansas State 1

Dropped from rankings: Notre Dame 20, Northwestern 25

#### **ESPN/USA TODAY TOP 25**

| Feb | o. 6, 2016     |        |      |
|-----|----------------|--------|------|
| Rk  | . Team         | Record | Pts. |
| 1   | Gonzaga (28)   | 24-0   | 789  |
| 2   | Villanova (4)  | 22-2   | 766  |
| 3   | Kansas         | 20-3   | 685  |
| 4   | Louisville     | 19-4   | 669  |
| 5   | Wisconsin      | 20-3   | 627  |
| 6   | Oregon         | 21-3   | 589  |
| 7   | North Carolina | 21-4   | 581  |
| 8   | Baylor         | 20-3   | 574  |
| 9   | UCLA           | 21-3   | 562  |
| 10  | Arizona        | 21-3   | 552  |
| 11  | Cincinnati     | 21-2   | 463  |
| 12  | Kentucky       | 18-5   | 443  |
| 13  | Virginia       | 17-5   | 385  |
| 14  | West Virginia  | 18-5   | 349  |
| 15  | Florida State  | 20-4   | 335  |
| 16  | South Carolina | 19-4   | 285  |
| 17  | Florida        | 18-5   | 283  |
| 18  | Purdue         | 19-5   | 257  |
| 19  | Duke           | 18-5   | 253  |
| 20  | Saint Mary's   | 21-2   | 248  |
| 21  | Butler         | 18-5   | 162  |
| 22  | Maryland       | 20-3   | 159  |
| 23  | Creighton      | 20-4   | 90   |
| 24  | Notre Dame     | 17-7   | 84   |
| 25  | Xavier         | 17-6   | 75   |
|     |                |        |      |

Others receiving votes: SMU 41, USC 33, Northwestern 20, Wichita State 9, New Mexico State 7, Kansas State 7, Iowa State 5, Miami 4, UNC Wilmington 3, Akron 2, Oklahoma State 2, Dayton 1, Middle Tennessee 1



# SOUTHEASTERN CONFERENCE STANDINGS

As of Feb. 9

| Team              | Conference | Overall |
|-------------------|------------|---------|
| Florida           | 9-2        | 19-5    |
| Kentucky          | 9-2        | 19-5    |
| South Carolina    | 9-2        | 19-5    |
| Alabama           | 7-4        | 14-9    |
| Arkansas          | 6-5        | 17-7    |
| Tennessee         | 6-5        | 14-10   |
| Auburn            | 5-6        | 16-8    |
| Ole Miss          | 5-6        | 14-10   |
| Mississippi State | 5-6        | 14-9    |
| Texas A&M         | 5-6        | 13-10   |
| Vanderbilt        | 5-6        | 12-12   |
| Georgia           | 4-7        | 13-11   |
| LSU               | 1-10       | 9-14    |
| Missouri          | 1-10       | 6-17    |

#### **COACHES TELECONFERENCE**

The weekly SEC men's basketball coaches teleconference will be held Monday, Jan. 2 and 16; Thursday, Jan. 26; Monday, Feb. 6, 20 and March 6. Media representatives wishing to participate in the teleconference should contact the SEC Communications Department for further details. Each coach will appear on the teleconference for seven minutes, according to the following schedule:

#### ORDER OF APPEARANCE

| Au 1 imes Lasiern | All | Times | Eastern |
|-------------------|-----|-------|---------|
|-------------------|-----|-------|---------|

| Bryce Drew, Vanderbilt         |
|--------------------------------|
| Mike White, Florida            |
| . Frank Martin, South Carolina |
| Mark Fox, Georgia              |
| Johnny Jones, LSU              |
| John Calipari, Kentucky        |
| Rick Barnes, Tennessee         |
| Mike Anderson, Arkansas        |
| Avery Johnson, Alabama         |
| Bruce Pearl, Auburn            |
| Andy Kennedy, Ole Miss         |
| Ben Howland, Miss. State       |
| Kim Anderson, Missouri         |
| Billy Kennedy, Texas A&M       |
|                                |

In addition, the SEC men's basketball teams who make it to postseason will be on a teleconference on Monday, March 13 beginning at 10:00 a.m. CT.

All SEC basketball teleconferences can be listened to on the internet at www.secdigitalnetwork.com shortly after the conclsion of the teleconference.

#### **CAROLINA BENCH PRODUCTION**

| CANTE.            | oc opp | DIFF  | SC HIGH         |
|-------------------|--------|-------|-----------------|
| GAME              | SC-OPP | DIFF. | BENCH SCORER    |
| La Tech           | 18-19  | -1    | Gravett, 7      |
| Holy Cross        | 25-9   | +16   | McKie, 10       |
| Monmouth          | 12-14  | -2    | McKie, 8        |
| SC State          | 31-9   | +22   | Felder, 9       |
| Michigan          | 7-15   | -8    | McKie, 5        |
| vs. Syracuse      | 7-7    | -     | McKie, 3        |
| Vermont           | 8-18   | -10   | Keita, 4        |
| FIU               | 11-2   | +9    | Keita, 6        |
| vs. Seton Hall    | 16-13  | +3    | Gravett, 11     |
| at USF            | 13-14  | -1    | Felder, 11      |
| Clemson           | 3-29   | -26   | Gravett, 2      |
| Lander            | 37-25  | +12   | Felder, 20      |
| at Memphis        | 18-7   | +11   | Felder, 10      |
| at Georgia        | 9-8    | +1    | Gravett, 6      |
| Texas A&M         | 19-12  | +7    | Felder, 19      |
| at Tennessee      | 22-19  | +3    | Gravett, 12     |
| Ole Miss          | 12-24  | -12   | Felder, 12      |
| Florida           | 11-26  | -15   | Felder, 7       |
| at Kentucky       | 21-23  | -2    | Blanton, 12     |
| Auburn            | 23-33  | -10   | McKie, 13       |
| at Missouri       | 22-8   | +14   | Felder, 13      |
| at LSU            | 20-28  | -8    | Felder/McKie, 6 |
| Georgia           | 14-14  | -     | Felder/McKie, 7 |
| Alabama           | 5-56   | -51   | McKie, 3        |
| at Mississippi St | ate    |       |                 |
| Arkansas          |        |       |                 |
| at Vanderbilt     |        |       |                 |
| at Florida        |        |       |                 |
| Tennessee         |        |       |                 |
| Mississippi State | :      |       |                 |
| at Ole Miss       |        |       |                 |
|                   |        |       |                 |

#### **SPECIALTY STATS**

(PP) points in paint; (OT) points off turnovers; (2nd) second chance points; (FB) fast break points

#### (South Carolina-Opponent)

| La Tech         38-30         17-18         19-9         13-10           Holy Cross         30-20         12-9         13-4         14-4           Monmouth         24-26         10-13         12-17         0-10           SC State         44-12         23-9         28-4         14-4           Michigan         36-8         14-8         9-10         8-0           vs. Syracuse         30-8         11-11         9-10         8-3           Vermont         46-18         24-11         11-11         9-3           FIU         34-26         24-6         17-10         13-4           vs. Seron Hall         28-28         19-18         5-15         6-6           at USF         30-24         16-12         17-11         9-11           Clemson         36-33         10-10         18-13         6-15           at Memphis         14-32         9-13         5-6         3-10           at Georgia         38-18         18-9         13-7         8-5           Texas A&M         32-26         30-12         18-8         13-4           at Tennessee         26-22         19-21         6-11         17-6  | ,                  |       |       | ,     |       |
|--|--------------------|-------|-------|-------|-------|
| Holy Cross 30-20 12-9 13-4 14-4 Monmouth 24-26 10-13 12-17 0-10 SC State 44-12 23-9 28-4 14-4 Michigan 36-8 14-8 9-10 8-0 Versont 46-18 24-11 11-11 9-10 8-3 Vermont 46-18 24-11 11-11 9-3 FIU 34-26 24-6 17-10 13-4 Versont 36-33 10-10 18-13 6-15 6-6 at USF 30-24 16-12 17-11 9-11 Clemson 36-33 10-10 18-13 6-15 at Georgia 38-18 18-9 13-7 8-5 Texas A&M 32-26 30-12 18-8 13-4 at Georgia 38-18 18-9 13-7 8-5 Texas A&M 32-26 30-12 18-8 13-4 at Tennessee 26-22 19-21 6-11 17-6 Ole Miss 24-20 20-22 9-6 7-8 Florida 20-38 13-11 8-7 4-10 at Kentucky 38-36 18-18 14-9 12-6 Auburn 22-35 27-16 20-18 8-11 at Missouri 12-36 16-11 14-9 0-2 at LSU 42-32 34-12 13-13 4-4 Georgia 26-32 16-11 16-7 15-6 Alabama 34-44 18-16 23-7 5-17 at Mississippi State at Cle Miss SC Total 744 433 333 219 SC Average 31.0 18.0 13.9 9.1  | GAME               | PP    | OT    | 2ND   | FB    |
| Monmouth         24-26         10-13         12-17         0-10           SC State         44-12         23-9         28-4         14-4           Michigan         36-8         14-8         9-10         8-0           vs. Syracuse         30-8         11-11         9-10         8-3           vs. Syracuse         30-8         11-11         9-10         8-3           Vermont         46-18         24-11         11-11         9-3           FIU         34-26         24-6         17-10         13-4           vs. Seton Hall         28-28         19-18         5-15         6-6           at USF         30-24         16-12         17-11         9-11           Clemson         36-33         10-10         18-13         6-15           Lander         40-24         15-7         16-7         23-14           at Memphis         14-32         9-13         5-6         3-10           at Georgia         38-18         18-9         13-7         8-5           Texas A&M         32-26         30-12         18-8         13-4           at Tennessee         26-22         19-21         6-11         17-6   | La Tech            | 38-30 | 17-18 | 19-9  | 13-10 |
| SC State         44-12         23-9         28-4         14-4           Michigan         36-8         14-8         9-10         8-0           vs. Syracuse         30-8         11-11         9-10         8-3           Vermont         46-18         24-11         11-11         9-3           FIU         34-26         24-6         17-10         13-4           vs. Seton Hall         28-28         19-18         5-15         6-6           at USF         30-24         16-12         17-11         9-11           Clemson         36-33         10-10         18-13         6-15           Lander         40-24         15-7         16-7         23-14           at Memphis         14-32         9-13         5-6         3-10           at Georgia         38-18         18-9         13-7         8-5           Texas A&M         32-26         30-12         18-8         13-4           Texas A&M         32-26         30-12         18-8         13-4           Cole Miss         24-20         20-22         9-6         7-8           Florida         20-38         13-11         8-7         4-10           at Ke  | Holy Cross         | 30-20 | 12-9  | 13-4  | 14-4  |
| Michigan         36-8         14-8         9-10         8-0           vs. Syracuse         30-8         11-11         9-10         8-3           Vermont         46-18         24-11         11-11         9-3           FIU         34-26         24-6         17-10         13-4           vs. Seton Hall         28-28         19-18         5-15         6-6           at USF         30-24         16-12         17-11         9-11           Clemson         36-33         10-10         18-13         6-15           Lander         40-24         15-7         16-7         23-14           at Memphis         14-32         9-13         5-6         3-10           at Georgia         38-18         18-9         13-7         8-5           Texas A&M         32-26         30-12         18-8         13-4           at Tennessee         26-22         19-21         6-11         17-6           Ole Miss         24-20         20-22         9-6         7-8           Florida         20-38         13-11         8-7         4-10           at Kentucky         38-36         18-18         14-9         12-6 <td< td=""><td>Monmouth</td><td>24-26</td><td>10-13</td><td>12-17</td><td>0-10</td></td<>                    | Monmouth           | 24-26 | 10-13 | 12-17 | 0-10  |
| vs. Syracuse         30-8         11-11         9-10         8-3           Vermont         46-18         24-11         11-11         9-3           FIU         34-26         24-6         17-10         13-4           vs. Seton Hall         28-28         19-18         5-15         6-6           at USF         30-24         16-12         17-11         9-11           Clemson         36-33         10-10         18-13         6-15           Lander         40-24         15-7         16-7         23-14           at Memphis         14-32         9-13         5-6         3-10           at Georgia         38-18         18-9         13-7         8-5           Texas A&M         32-26         30-12         18-8         13-4           at Tennessee         26-22         19-21         6-11         17-6           Ole Miss         24-20         20-22         9-6         7-8           Florida         20-38         13-11         8-7         4-10           at Kentucky         38-36         18-18         14-9         12-6           Auburn         22-35         27-16         20-18         8-11           <  | SC State           | 44-12 | 23-9  | 28-4  | 14-4  |
| Vermont         46-18         24-11         11-11         9-3           FIU         34-26         24-6         17-10         13-4           vs. Seton Hall         28-28         19-18         5-15         6-6           at USF         30-24         16-12         17-11         9-11           Clemson         36-33         10-10         18-13         6-15           Lander         40-24         15-7         16-7         23-14           at Memphis         14-32         9-13         5-6         3-10           at Georgia         38-18         18-9         13-7         8-5           Texas A&M         32-26         30-12         18-8         13-4           at Tennessee         26-22         19-21         6-11         17-6           Ole Miss         24-20         20-22         9-6         7-8           Florida         20-38         13-11         8-7         4-10           at Kentucky         38-36         18-18         14-9         12-6           Auburn         22-35         27-16         20-18         8-11           at Mississouri         12-36         16-11         14-9         0-2   | Michigan           | 36-8  | 14-8  | 9-10  | 8-0   |
| FIU 34-26 24-6 17-10 13-4 vs. Seton Hall 28-28 19-18 5-15 6-6 at USF 30-24 16-12 17-11 9-11 Clemson 36-33 10-10 18-13 6-15 at Georgia 40-24 15-7 16-7 23-14 at Memphis 14-32 9-13 5-6 3-10 at Georgia 38-18 18-9 13-7 8-5 Texas A&M 32-26 30-12 18-8 13-4 at Tennessee 26-22 19-21 6-11 17-6 Ole Miss 24-20 20-22 9-6 7-8 Florida 20-38 13-11 8-7 4-10 at Kentucky 38-36 18-18 14-9 12-6 Auburn 22-35 27-16 20-18 8-11 at Missouri 12-36 16-11 14-9 0-2 at LSU 42-32 34-12 13-13 4-4 Georgia 26-32 16-11 16-7 15-6 Alabama 34-44 18-16 23-7 5-17 at Mississippi State Arkansas at Vanderbilt at Florida Tennessee Mississippi State at Ole Miss SC Total 744 433 333 219 SC Average 31.0 18.0 13.9 9.1   | vs. Syracuse       | 30-8  | 11-11 | 9-10  | 8-3   |
| vs. Seton Hall 28-28 19-18 5-15 6-6 at USF 30-24 16-12 17-11 9-11 Clemson 36-33 10-10 18-13 6-15 Lander 40-24 15-7 16-7 23-14 at Memphis 14-32 9-13 5-6 3-10 at Georgia 38-18 18-9 13-7 8-5 Texas A&M 32-26 30-12 18-8 13-4 at Tennessee 26-22 19-21 6-11 17-6 Ole Miss 24-20 20-22 9-6 7-8 Florida 20-38 13-11 8-7 4-10 at Kentucky 38-36 18-18 14-9 12-6 Auburn 22-35 27-16 20-18 8-11 at Missouri 12-36 16-11 14-9 0-2 at LSU 42-32 34-12 13-13 4-4 Georgia 26-32 16-11 16-7 15-6 Alabama 34-44 18-16 23-7 5-17 at Mississippi State Arkansas at Vanderbilt at Florida Tennessee Mississippi State at Ole Miss SC Total 744 433 333 219 SC Average 31.0 18.0 13.9 9.1   | Vermont            | 46-18 | 24-11 | 11-11 | 9-3   |
| at USF 30-24 16-12 17-11 9-11 Clemson 36-33 10-10 18-13 6-15 Lander 40-24 15-7 16-7 23-14 at Memphis 14-32 9-13 5-6 3-10 at Georgia 38-18 18-9 13-7 8-5 Texas A&M 32-26 30-12 18-8 13-4 at Tennessee 26-22 19-21 6-11 17-6 Ole Miss 24-20 20-22 9-6 7-8 Florida 20-38 13-11 8-7 4-10 at Kentucky 38-36 18-18 14-9 12-6 Auburn 22-35 27-16 20-18 8-11 at Missouri 12-36 16-11 14-9 0-2 at LSU 42-32 34-12 13-13 4-4 Georgia 26-32 16-11 16-7 15-6 Alabama 34-44 18-16 23-7 5-17 at Mississippi State Arkansas at Vanderbilt at Florida Tennessee Mississippi State at Ole Miss SC Total 744 433 333 219 SC Average 31.0 18.0 13.9 9.1   | FIU                | 34-26 | 24-6  | 17-10 | 13-4  |
| Clemson         36-33         10-10         18-13         6-15           Lander         40-24         15-7         16-7         23-14           at Memphis         14-32         9-13         5-6         3-10           at Georgia         38-18         18-9         13-7         8-5           Texas A&M         32-26         30-12         18-8         13-4           at Tennessee         26-22         19-21         6-11         17-6           Ole Miss         24-20         20-22         9-6         7-8           Florida         20-38         13-11         8-7         4-10           at Kentucky         38-36         18-18         14-9         12-6           Auburn         22-35         27-16         20-18         8-11           at Missouri         12-36         16-11         14-9         0-2           at LSU         42-32         34-12         13-13         4-4           Georgia         26-32         16-11         16-7         15-6           Alabama         34-44         18-16         23-7         5-17           at Mississippi State         34-44         18-16         23-7         5-17  | vs. Seton Hall     | 28-28 | 19-18 | 5-15  | 6-6   |
| Lander         40-24         15-7         16-7         23-14           at Memphis         14-32         9-13         5-6         3-10           at Georgia         38-18         18-9         13-7         8-5           Texas A&M         32-26         30-12         18-8         13-4           at Tennessee         26-22         19-21         6-11         17-6           Ole Miss         24-20         20-22         9-6         7-8           Florida         20-38         13-11         8-7         4-10           at Kentucky         38-36         18-18         14-9         12-6           Auburn         22-35         27-16         20-18         8-11           at Missouri         12-36         16-11         14-9         0-2           at LSU         42-32         34-12         13-13         4-4           Georgia         26-32         16-11         16-7         15-6           Alabama         34-44         18-16         23-7         5-17           at Mississippi State         34-44         18-16         23-7         5-17           at Vanderbilt         at Florida         74-4         433         333 <td< td=""><td>at USF</td><td>30-24</td><td>16-12</td><td>17-11</td><td>9-11</td></td<>   | at USF             | 30-24 | 16-12 | 17-11 | 9-11  |
| at Memphis 14-32 9-13 5-6 3-10 at Georgia 38-18 18-9 13-7 8-5 Texas A&M 32-26 30-12 18-8 13-4 at Tennessee 26-22 19-21 6-11 17-6 Ole Miss 24-20 20-22 9-6 7-8 Florida 20-38 13-11 8-7 4-10 at Kentucky 38-36 18-18 14-9 12-6 Auburn 22-35 27-16 20-18 8-11 at Missouri 12-36 16-11 14-9 0-2 at LSU 42-32 34-12 13-13 4-4 Georgia 26-32 16-11 16-7 15-6 Alabama 34-44 18-16 23-7 5-17 at Mississippi State Arkansas at Vanderbilt at Florida Tennessee Mississippi State at Ole Miss SC Total 744 433 333 219 SC Average 31.0 18.0 13.9 9.1   | Clemson            | 36-33 | 10-10 | 18-13 | 6-15  |
| at Georgia 38-18 18-9 13-7 8-5 Texas A&M 32-26 30-12 18-8 13-4 at Tennessee 26-22 19-21 6-11 17-6 Ole Miss 24-20 20-22 9-6 7-8 Florida 20-38 13-11 8-7 4-10 at Kentucky 38-36 18-18 14-9 12-6 Auburn 22-35 27-16 20-18 8-11 at Missouri 12-36 16-11 14-9 0-2 at LSU 42-32 34-12 13-13 4-4 Georgia 26-32 16-11 16-7 15-6 Alabama 34-44 18-16 23-7 5-17 at Missispipi State Arkansas at Vanderbilt at Florida Tennessee Mississippi State at Ole Miss SC Total 744 433 333 219 SC Average 31.0 18.0 13.9 9.1   | Lander             | 40-24 | 15-7  | 16-7  | 23-14 |
| Texas A&M         32-26         30-12         18-8         13-4           at Tennessee         26-22         19-21         6-11         17-6           Ole Miss         24-20         20-22         9-6         7-8           Florida         20-38         13-11         8-7         4-10           Florida         20-38         18-18         14-9         12-6           Auburn         22-35         27-16         20-18         8-11           at Missouri         12-36         16-11         14-9         0-2           at LSU         42-32         34-12         13-13         4-4           Georgia         26-32         16-11         16-7         15-6           Alabama         34-44         18-16         23-7         5-17           at Mississippi State         34-44         18-16         23-7         5-17           at Vanderbilt         at Florida         Tennessee         Mississippi State           Mississippi State         at Ole Miss         SC Total         744         433         333         219           SC Average         31.0         18.0         13.9         9.1  | at Memphis         | 14-32 | 9-13  | 5-6   | 3-10  |
| at Tennessee 26-22 19-21 6-11 17-6 Ole Miss 24-20 20-22 9-6 7-8 Florida 20-38 13-11 8-7 4-10 at Kentucky 38-36 18-18 14-9 12-6 Auburn 22-35 27-16 20-18 8-11 at Missouri 12-36 16-11 14-9 0-2 at LSU 42-32 34-12 13-13 4-4 Georgia 26-32 16-11 16-7 15-6 Alabama 34-44 18-16 23-7 5-17 at Mississippi State Arkansas at Vanderbilt at Florida Tennessee Mississippi State at Ole Miss SC Total 744 433 333 219 SC Average 31.0 18.0 13.9 9.1   | at Georgia         | 38-18 | 18-9  | 13-7  | 8-5   |
| Ole Miss         24-20         20-22         9-6         7-8           Florida         20-38         13-11         8-7         4-10           at Kentucky         38-36         18-18         14-9         12-6           Auburn         22-35         27-16         20-18         8-11           at Missouri         12-36         16-11         14-9         0-2           at LSU         42-32         34-12         13-13         4-4           Georgia         26-32         16-11         16-7         15-6           Alabama         34-44         18-16         23-7         5-17           at Mississippi State           Arkansas           at Vanderbilt           Tennessee           Mississippi State           at Ole Miss           SC Total         744         433         333         219           SC Average         31.0         18.0         13.9         9.1   | Texas A&M          | 32-26 | 30-12 | 18-8  | 13-4  |
| Florida 20-38 13-11 8-7 4-10 at Kentucky 38-36 18-18 14-9 12-6 Auburn 22-35 27-16 20-18 8-11 at Missouri 12-36 16-11 14-9 0-2 at LSU 42-32 34-12 13-13 4-4 Georgia 26-32 16-11 16-7 15-6 Alabama 34-44 18-16 23-7 5-17 at Mississippi State Arkansas at Vanderbilt at Florida Tennessee Mississippi State at Ole Miss SC Total 744 433 333 219 SC Average 31.0 18.0 13.9 9.1   | at Tennessee       | 26-22 | 19-21 | 6-11  | 17-6  |
| at Kentucky 38-36 18-18 14-9 12-6 Auburn 22-35 27-16 20-18 8-11 at Missouri 12-36 16-11 14-9 0-2 at LSU 42-32 34-12 13-13 4-4 Georgia 26-32 16-11 16-7 15-6 Alabama 34-44 18-16 23-7 5-17 at Mississippi State Arkansas at Vanderbilt at Florida Tennessee Mississippi State at Ole Miss SC Total 744 433 333 219 SC Average 31.0 18.0 13.9 9.1  | Ole Miss           | 24-20 | 20-22 | 9-6   | 7-8   |
| Auburn         22-35         27-16         20-18         8-11           at Missouri         12-36         16-11         14-9         0-2           at LSU         42-32         34-12         13-13         4-4           Georgia         26-32         16-11         16-7         15-6           Alabama         34-44         18-16         23-7         5-17           at Mississippi State         34-44         18-16         23-7         5-17           at Vanderbilt         at Florida         Tennessee         Mississippi State         34-44         34 | Florida            | 20-38 | 13-11 | 8-7   | 4-10  |
| at Missouri 12-36 16-11 14-9 0-2 at LSU 42-32 34-12 13-13 4-4 Georgia 26-32 16-11 16-7 15-6 Alabama 34-44 18-16 23-7 5-17 at Mississippi State Arkansas at Vanderbilt at Florida Tennessee Mississippi State at Ole Miss SC Total 744 433 333 219 SC Average 31.0 18.0 13.9 9.1  | at Kentucky        | 38-36 | 18-18 | 14-9  | 12-6  |
| at LSU 42-32 34-12 13-13 4-4 Georgia 26-32 16-11 16-7 15-6 Alabama 34-44 18-16 23-7 5-17 at Mississippi State Arkansas at Vanderbilt at Florida Tennessee Mississippi State at Ole Miss SC Total 744 433 333 219 SC Average 31.0 18.0 13.9 9.1   | Auburn             | 22-35 | 27-16 | 20-18 | 8-11  |
| Georgia         26-32         16-11         16-7         15-6           Alabama         34-44         18-16         23-7         5-17           at Mississippi State         Arkansas           at Vanderbilt         Arkansase           Tennessee           Mississippi State           at Ole Miss           SC Total         744         433         333         219           SC Average         31.0         18.0         13.9         9.1   | at Missouri        | 12-36 | 16-11 | 14-9  | 0-2   |
| Alabama 34-44 18-16 23-7 5-17 at Mississippi State Arkansas at Vanderbilt at Florida Tennessee Mississippi State at Ole Miss SC Total 744 433 333 219 SC Average 31.0 18.0 13.9 9.1  | at LSU             | 42-32 | 34-12 | 13-13 | 4-4   |
| at Mississippi State  Arkansas at Vanderbilt at Florida  Tennessee  Mississippi State at Ole Miss SC Total 744 433 333 219 SC Average 31.0 18.0 13.9 9.1   | Georgia            | 26-32 | 16-11 | 16-7  | 15-6  |
| Arkansas at Vanderbilt at Florida Tennessee Mississippi State at Ole Miss SC Total 744 433 333 219 SC Average 31.0 18.0 13.9 9.1   | Alabama            | 34-44 | 18-16 | 23-7  | 5-17  |
| at Vanderbilt at Florida Tennessee Mississippi State at Ole Miss SC Total 744 433 333 219 SC Average 31.0 18.0 13.9 9.1  | at Mississippi Sta | ite   |       |       |       |
| at Florida Tennessee Mississippi State at Ole Miss SC Total 744 433 333 219 SC Average 31.0 18.0 13.9 9.1  | Arkansas           |       |       |       |       |
| Tennessee       Mississippi State       at Ole Miss       SC Total     744     433     333     219       SC Average     31.0     18.0     13.9     9.1   | at Vanderbilt      |       |       |       |       |
| Mississippi State         at Ole Miss       333         SC Total       744       433       333       219         SC Average       31.0       18.0       13.9       9.1   | at Florida         |       |       |       |       |
| ar Ole Miss SC Total 744 433 333 219 SC Average 31.0 18.0 13.9 9.1   | Tennessee          |       |       |       |       |
| SC Total         744         433         333         219           SC Average         31.0         18.0         13.9         9.1   | Mississippi State  |       |       |       |       |
| SC Average 31.0 18.0 13.9 9.1  | at Ole Miss        |       |       |       |       |
|  | SC Total           | 744   | 433   | 333   | 219   |
| Opp Total 628 304 229 173  | SC Average         | 31.0  | 18.0  | 13.9  | 9.1   |
|  | Opp Total          | 628   | 304   | 229   | 173   |
| Opp Average 26.2 12.7 9.5 7.2  | Opp Average        | 26.2  | 12.7  | 9.5   | 7.2   |

#### UNIVERSITY INFORMATION

| Location                                   | Columbia, S.C.             |
|--|----------------------------|
| Founded                                    | 1801                       |
| Enrollment                                 |                            |
| Nickname                                   | Gamecocks                  |
| Colors                                     | Garnet (PMS 202) and Black |
| National Affiliation                       | NCAA Division I            |
| Conference                                 | Southeastern (SEC)         |
| Athletics Web Address                      | www.GamecocksOnline.com    |
| University Web Address                     | www.sc.edu                 |
| President                                  |                            |
| NCAA Representative                        | Dr. Valinda Littlefield    |
| Athletics Director                         |                            |
| Basketball Administrator/Chief Operating C | Officer Kevin O'Connell    |

#### **BASKETBALL STAFF/INFORMATION**

| Head Coach Frank Martin  |
|--|
| Alma MaterFlorida International, '93                                   |
| Record At South Carolina/Seasons                                       |
| Overall Record/Seasons   |
| Assoc. Head Coach/Recruiting CoordMatt Figger (Eastern Kentucky, '95)  |
| Assistant CoachPerry Clark (Gettysburg, '74)                           |
| Assistant Coach Bruce Shingler (St. Augustine's College, '05)          |
| Director of Basketball OperationsAndy Assaley (Cincinnati, '96)        |
| Strength & Conditioning CoachScott Greenawalt (Muskingum College, '98) |
| Athletic Trainer   |
| Video Coordinator  |
| Student-Athlete Development Doug Edwards (Florida State, '07)          |
| Student Assistant CoachBrian Steele (South Carolina, '16)              |
| Graduate Student Manager Ryan McIntyre (West Virginia, '16)            |
| Director of Social Media Dushawn Davis (Coastal Carolina, '11)         |
| Special Assistant to the Head CoachJarett Gerald (South Carolina, '11) |
| Associate Media Relations DirectorEmily Miles (Ball State, '03)        |
| Home ArenaColonial Life Arena  |
| Capacity   |
| Arena General ManagerSid Kenyon  |
| Press Row Phone Number803-777-6182                                     |

#### **BASKETBALL HISTORY**

#### **MEDIA RELATIONS**

| Associate Media Relations Director/Men's Basketball. | Emily Miles            |
|--|------------------------|
| Miles' email   | efeeney@mailbox.sc.edu |
| Miles' office phone                                  | 803-777-7743           |
| Miles' cell phone                                    |                        |
| Miles on Twitter                                     | @EmilyMiles_SID        |
| Website  | GamecocksOnline.com    |
|  |                        |

on Jan. 28 behind the ninth double-double of senior guard Sindarius Thornwell's career, as he led the squad with 16 points and 11 rebounds. The win put the Gamecocks atop the SEC standings with Kentucky. The win marked Carolina's first at Mizzou Arena. South Carolina made nine 3s, while Mizzou was held to just 1-of-17 from 3-point range, 5.9%.

- A stellar offensive performance from the home team saw Carolina post a 98-69 win over Auburn at Colonial Life Arena on Jan. 24. The Gamecocks connected on 30 shot attempts in the game, including 15 3s, which marked the most 3s ever during the Frank Martin era, while it tied for the second-most in a game by Carolina all-time. Senior guard Duane Notice matched his career high with 27 points and six 3s, classmate Sindarius Thornwell also matched his career high with five, and senior guard Justin McKie set a career high with three makes from beyond the arc.
- The Gamecocks continued their stifling defense in the win over Auburn, holding the Tigers to just 35.6% from the floor, and 14.3% from 3-point range.
- R-sophomore guard TeMarcus Blanton scored a career high 12 points at UK. It was the first double-figure game of his career.
- Carolina's win at Tennessee was the 200th of head coach Frank Martin's coaching career. He amassed a 117-54 record as head coach at Kansas State, and holds a mark of 84-66 in his fifth season at Carolina.

#### THORNWELL'S HISTORIC NIGHT VS. ALABAMA

Senior guard Sindarius Thornwell put forth an historic performance in Carolina's four-overtime loss to Alabama on Feb. 7 at Colonial Life Arena. His 44-point performance tied for the fourth-most points in a game by a Gamecock and the most in a game since 1979, while his 21-rebounds were the most by any player in the SEC this season and the most by a Gamecock since 1993. Below are some notes on his performance:

- Thornwell set the SEC record for made free throws in a game with 25 vs. the Crimson Tide. He broke a record held by LSU's Pete Maravich of 22 made free throws in a game vs. Florida in 1969.
- Thornwell's 25 made free throws and 33 attempts were both South Carolina school records.
- Thornwell's 44 points marked the first 40-point game by a Gamecock since Michael Foster had 40 in a win vs. Vanderbilt on Dec. 28, 1986, in New Orleans. That game was a double-overtime contest.
- Thornwell's 44 points marked the most in a game by a Carolina player since Cedrick Hordges had 44 vs. Biscayne on Dec. 1, 1979.
- Thornwell's 21 rebounds marked the first 20-rebound game by a Gamecock since Emmett Hall pulled down 23 vs. the College of Charleston on Dec. 22, 1993.
- The 21 rebounds by Thornwell were the most by a player in the SEC this season, and tied for the 15th-most by any player nationally (games played through Feb. 8).
- Thornwell became the first Gamecock to record two games with at least 30 points in a season since Devan Downey had six games with 30 or more points during the 2009-10 campaign.

#### **NATIONAL RANKINGS**

South Carolina remains in the national rankings this week, checking in at No. 19 in the AP poll and No. 16 in the Coaches Poll. South Carolina has been ranked in the AP poll for eight weeks this season and in the Coaches Poll for nine weeks. The Gamecocks jumped in to the national rankings on Nov. 28 for the first time this season after posting wins over two ranked opponents the previous week in No. 25/24 Michigan and No. 18/16 Syracuse. The Gamecocks checked in at No. 20 in the Associated Press poll and No. 23 in the Coaches Poll. The Gamecocks have risen to as high as 16th in the AP poll this season (Dec. 12), which was the highest rank for Carolina since the Gamecocks were ranked 14th in the final poll of the 1997-98 campaign. The Gamecocks high mark in the Coaches poll this season was at No. 15 (Dec. 12).

#### MCKIE KEY VS. GEORGIA ON FEB. 4

A huge 3 from the corner with 3:17 on the clock, and the eventual game winning free throw, solidified a career moment for senior guard Justin McKie in Carolina's home win over Georgia on Feb.

4. McKie picked up a steal and added a lay-in in the opening half vs. the Bulldogs, before collecting two steals in half two, while connecting on a huge 3 late in the game, which gave the Gamecocks a nine-point advantage. McKie hit two free throws with six seconds on the clock, which gave Carolina a four-point advantage. The makes would stand as the game winners as the Bulldogs hit a last-second lay-up just before the buzzer to make the final score 77-75. McKie is having a stellar year in 2016-17, averaging career highs in every major statistical category, including points per game (5.1). He is also dishing 1.6 assists compared to just 0.7 turnovers per outing.

### **SCOUTING MISSISSIPPI STATE**

- The Bulldogs enter Saturday's contest with a 14-9 overall record, including a 5-6 mark in SEC games. Mississippi State has lost three of its last five and five of its last seven games.
- MSU is 9-4 at home this season, including a 3-2 mark in SEC home games.
- Ben Howland leads the Bulldogs in his second season in Starkville.
- Three average double-figure points for Miss. State, led by sophomore guard Quindarry Weatherspoon's 17.3 per game. He also paces the squad in league contests with 15.7 per outing.
- Weatherspoon leads the SEC in 3-point field goal percentage, hitting 42.0 percent of his attempts this season
- Freshman guards Lamar Peters (12.4) and Mario Kegler (10.1) also average double-figures in overall games.

- Mississippi State put together a 9-3 mark in non-conference games this season, with wins over Boise State, Oregon State and Georgia State to name a few.
- The Bulldogs rank sixth in the SEC in FG % (45.1) and third in 3-PT FG% defense (31.9).

#### **UP NEXT**

South Carolina hosts Arkansas on Wed., Feb. 15, before beginning a two-game road swing at Vanderbilt on Sat., Feb. 18. Tip-off vs. the Razorbacks next Wednesday is set for 6:30 PM ET, with the matchup set to be broadcast on the SEC Network with Dave Neal (pxp) and Chris Spatola (analyst) on the call.

#### MISSISSIPPI STATE SERIES

Mississippi State leads the all-time series with South Carolina 19-12, including a 10-3 upperhand in games played in Starkville. The teams split the regular-season series in 2016, with each squad winning on its respective home court. South Carolina's last win in Starkville came in a 74-62 decision on March 8, 2014. Below is a breakdown of the all-time series and a look at the last 10 meetings between the two schools:

#### **MISSISSIPPI STATE (12-19)**

| H: 7-7; A:  | 3-10 | ); N: 2-2  |   |   |
|-------------|------|------------|---|---|
| F. 27, 2010 | Н    | 63-76      |   | L |
| M. 5, 2011  | A    | 58-60      |   | L |
| F. 29, 2012 | Н    | 67-69 (OT) |   | L |
| J. 9, 2013  | A    | 54-56      |   | L |
| M. 6, 2013  | Н    | 79-72      | W |   |
| M. 13, 2013 | N    | 59-70      |   | L |
| M. 8, 2014  | A    | 74-62      | W |   |
| F. 28, 2015 | Н    | 81-68      | W |   |
| J. 26, 2016 | Н    | 84-74      | W |   |
| F. 27, 2016 | A    | 58-68      |   | L |
|             |      |            |   |   |

# OVER THE COURSE OF THE LAST FIVE GAMES...

- The Gamecocks are 4-1 over the course of the last five games, with the lone loss in the stretch coming against Alabama on Feb. 7.
- As a team, Carolina is averaging just 39.4 percent from the field (129-327), and holding opponents to 40.3 percent (119-295).
- Senior guard Sindarius Thornwell is averaging a team best 23.2 points, 10.0 rebounds and 2.2 steals per game during the stretch.
- Thornwell is 40-of-50 (80.0%) from the free throw line during the stretch.
- The Gamecocks are forcing opponents into 19.0 turnovers, and are averaging 22.2 points off of turnovers during the stretch.
- Carolina is averaging 9.4 made 3s per game, compared to just 4.6 per game by its opponents

# SILVA EMERGING AS CONSISTENT OFFENSIVE THREAT

Sophomore forward Chris Silva has emerged as a consistent offensive threat this season. The Libreville, Gabon, native has set or matched a career high in scoring three different times this season, including in the Feb. 1 game at LSU, matching a career best with 16 points. Silva has hit 54.9 percent of his shot attempts this season (78-142), and is also hitting 72.3 percent (73-101) at the foul line. His rebounds per game average (6.0) is almost two more than his freshman season, and his 38 blocks this season are already 10 more than he had in all of 2015-16. Below is a quick breakdown of some key numbers from his rookie to sophomore campaigns:

|                  | Freshman | Sophomore | Note                                   |
|------------------|----------|-----------|--|
| FG%              | 48.2%    | 54.9%     | was 5-8 from the floor at LSU          |
| FT%              | 60.9%    | 72.3%     | was 8-of-8 from the line vs. Auburn    |
| Points per game  | 5.4      | 9.5       | 10.6 per game over the last 5 games    |
| Rebounds per gar | ne 4.5   | 6.0       | career high 11 vs. Ole Miss on Jan. 14 |
| Blocks per game  | 0.9      | 1.6       | career high 5 vs. FIU on Dec. 4        |

#### BY THE NUMBERS

- **1.6** Sophomore forward Chris Silva is averaging 1.6 blocks per game this season, which ranks tied for seventh in the SEC.
- **1.8** PJ Dozier's 1.8 steals per game is second on the team and ranks fifth in the SEC. Dozier has five games this season with at least three steals, and collected a season high four steals vs. FIU.
- **2.3** Senior guard Sindarius Thornwell is averaging 2.3 steals per game this season, which leads the SEC and ranks 11th nationally. He is also averaging a league best 2.8 steals per SEC game.
- **2.982** The Gamecocks excelled in the classroom during the fall semester, as the team posted a cumulative GPA of 2.982.
- 5+ Senior guard Sindarius Thornwell dished a team high five assists in the win over Auburn on Jan. 24, marking the 26th game of his career with five or more helpers.
- **6** South Carolina committed just six turnovers in the win vs. A&M on Jan. 7, trying for the fewest in the Frank Martin era.
- 8 South Carolina committed just eight turnovers in the home win vs. Georgia on Feb. 4. 8-8 - Sophomore forward Chris Silva was a perfect 8-of-8 from the charity stripe in the win
- **8-8** Sophomore forward Chris Silva was a perfect 8-of-8 from the charity stripe in the will over Auburn on Jan. 24.
- ${f 13}$  South Carolina's 13 steals vs. FIU on Dec. 4 marked a season high in the category, surpassing the previous high of 12 vs. Syracuse.
- 13 Senior guard Justin McKie scored a career high 13 points in the win over Auburn on Jan. 24. He hit 5-of-7 from the floor, including a career best 3-of-4 from range.
- **14-15** Senior guard Sindarius Thornwell set then-career highs when he hit 14 free throws on 15 attempts at Kentucky on Jan. 21. Thornwell missed his first free throw of the game, and went on to finish 14-14 from the line the rest of the way.
- 16 Sophomore forward Chris Silva scored a career high 16 points in Carolina's win vs. Ole Miss on Jan. 14, and matched that total in the win at LSU on Feb. 1.
- 17.5 South Carolina leads the SEC and ranks fifth nationally with 17.5 forced turnovers per game.
- 23 South Carolina dished a season high 23 assists in the Jan. 24 win over Auburn. It is the third-most ever during the Frank Martin era.
- 25 The 25 turnovers by Texas A&M were an opponent high this season. It was the most turnovers in a game by a Carolina opponent since SE Louisiana committed 26 turnovers on Dec. 21, 2011.
- **26** Freshman guard Rakym Felder's 26 3s on the year mark the most by a Carolina freshman since Sindarius Thornwell had 37 during his rookie campaign in 2013-14.
- 34 Dozier's 34 made 3s this season are 24 more than his total of 10 from his rookie campaign.
- **35-2** Over the course of the last two seasons, the Gamecocks are 35-2 in games when leading at the half. Carolina was 20-1 last season when leading at the half, and 15-1 this season when holding the edge at the break.
- **34** Senior guard Sindarius Thornwell scored a then-career high 34 points in the contest at Kentucky on Jan. 21. It marked the first 30-point game of his career.
- **34** South Carolina scored a season high 34 points off of 22 LSU turnovers in the win at the Maravich Center on Feb. 1.
- **43** South Carolina has out-scored its opponent in points in the paint in 43 of the last 58 games dating back to last season. The Gamecocks are 38-5 in those games, including a 14-2 mark this season when scoring more points in the paint than its opponent.
- **53.7%** South Carolina collects an assist on 53.7 percent of its made baskets this season (323/601).
- **62.7** South Carolina ranks 15th in the country and leads the SEC in scoring defense, as opponents are averaging just 62.7 points per game this season.
- **62** The senior trio of Sindarius Thornwell (22), Duane Notice (27) and Justin McKie (13) accounted for 62 points in the Carolina win over Auburn on Jan. 24.
- 98 South Carolina's 98 points scored vs. Auburn marked the third-most every scored in an SEC game and the most ever scored during the Frank Martin era.
- 119 Senior guard Sindarius Thornwell is the career leader at Carolina with 119 starts.
- $\bf 175$  Senior guard Sindarius Thornwell now ranks in the top 10 in career steals at Carolina with 175, including 42 this season.
- 174 South Carolina is 174-81 all-time at Colonial Life Arena, including an 13-2 mark this season.
- **300** Senior guard Duane Notice collected the 300th assist of his career at Memphis on Dec. 30.
- **500** Sophomore guard PJ Dozier tallied the 500th point of his career in the Jan. 28 win at Missouri.
- **602** Sindarius Thornwell ranks fourth among active players in the SEC with 602 career rebounds.
- **1,278** Senior guard Duane Notice ranks 22nd all-time at Carolina with 1,278 points. He is 18 points away from surpassing Jamie Watson (1,295) for 21st all-time.
- **1,646** Senior guard Sindarius Thornwell ranks sixth all-time at Carolina with 1,646 career points. He needs 100 points to surpass Jimmy Foster (1,745) for sixth all-time. Thornwell is just the sixth Gamecock to score at least 1,600 points during his career.
- **2,924** Senior guards Duane Notice and Sindarius Thornwell have combined to score 2,875 points during their time in the Garnet and Black.

#### THE DEFENSE

South Carolina is making headlines this season for its tenacious defense, which has held 14 of 24 opponents to below 40% from the floor. The Gamecocks have ranked among the top 25 in the nation in field goal percentage defense at the conclusion of the last two seasons - 13th in 2014-15 when opponents hit 38.7%, and 25th in 2015-16 when opponents hit 39.7% - while Carolina currently ranks sixth nationally (opponent field goal percent of 38.1%) in the category this season.

#### CREMINS NAMED SEC LEGEND

The Southeastern Conference released its 2017 Allstate® SEC Basketball Legends on Jan. 20, and it was announced that Gamecock great Bobby Cremins has been selected as South Carolina's representative this season. Cremins was the starting point guard for Carolina where he played from 1967-1970. He was captain of the 1969-70 team that went 25-3 and captured the ACC regular-season title with an undefeated 14-0 mark in league games. Cremins was an assistant at South Carolina for legendary head coach Frank McGuire following his playing career, before he became a college head coach at Georgia Tech, Appalachian State and College of Charleston. Cremins led his teams to 18 post-season appearances, including 11 NCAA Tournament berths.

#### CAROLINA TRENDS UNDER MARTIN

Gamecock trends under Frank Martin ...

- South Carolina is 56-34 when posting at least six made 3s in a game.
- South Carolina posted a season high 15 made 3s in the win over Auburn on Jan. 24.
- South Carolina is 71-25 when scoring more points in the paint than its opponent.
- The Gamecocks out-scored Syracuse 30-8 in points in the paint in the upset win at the Barclays Center on Nov. 26.
- South Carolina is 75-32 when holding its opponents to under 45 percent from the field.
- South Carolina held Michigan to 19.2% from the field on Nov. 23.
- South Carolina is 70-28 when out-rebounding its opponent.
- The Gamecocks out-rebounded Ole Miss  $42\mbox{-}32$  in the Jan. 14 win over the Rebels.

#### **DOZIER NUMBERS**

South Carolina sophomore guard PJ Dozier has tallied double-digit points in 16 games this season, including 21 in the Gamecock home win vs. Georgia on Feb. 4 and again the following game vs. Alabama on Feb. 7. Dozier also has 14 games with at least 15 points and he has scored 20 or more in eight games. His field goal percentage of 41.6 percent (121-291) ranks higher than last season's number of 38.1 percent (91-239) during his rookie campaign. Most notably is his accuracy from beyond the arc. Dozier connected on 10-of-47 attempts last season (21.3%), and has surpassed his mark of made 3s this season, hitting 34-of-91 attempts at 37.4 percent. He is also making a mark on the defensive end with 42 steals.

#### A LOOK BACK AT THE NON-CONFERENCE

South Carolina faced a tough non-conference slate in 2016-17, highlighted by four contests away from home, including two neutral site and two true away games. Carolina posted an 8-1 record at home during non-league action, with wins over La Tech, Holy Cross, Monmouth, SC State, Michigan, Vermont, FIU and Lander. Carolina posted a strong 64-50 neutral site win over Syracuse at the Barclays Center in Brooklyn, and also captured a road win at USF. Carolina's losses came in a three-point decision vs. Seton Hall at Madison Square Garden and a two-point home loss to Clemson before the break for the holiday. The final non-conference game of the regular season saw former Metro Conference foe Memphis post a 16-point win over Carolina at FedExForum. The Gamecocks conluded the non-conference slate at No. 50 in the NCAA RPI.

#### ALABAMA NOTABLES

- The game vs. Alabama marked the first time that South Carolina has played in a game that went to four overtimes. The Gamecocks had previously played in just one triple OT game.
- Thornwell's 25 made free throws and 33 attempts were both South Carolina school
- Thornwell's 44 points marked the first 40-point game by a Gamecock since Michael Foster had 40 in a win vs. Vanderbilt on Dec. 28, 1986 in New Orleans. That game was a double-overtime contest.
- Sophomore guard PJ Dozier scored 21 points in the second-straight game (also 21 vs. Georgia on Feb. 4). He now has eight games this season with at least 20 points after not posting any 20-point games as a rookie.
- South Carolina committed just 14 turnovers in the 300 minutes of action.
- The Gamecocks scored an SEC season high 23 second-chance points (season high 23 offensive rebounds).

#### **GEORGIA NOTABLES (FEB. 4)**

- Saturday was the first sellout for a Gamecock men's game at Colonial Life Arena this season. Carolina boasts 10 sellouts at the arena all-time, including four in the last two seasons.
- Three of the last four games between the Gamecocks and Bulldogs have been decided by two points or less. Carolina improved to 32-19 at home against Georgia with the victory this weekend.

Carolina senior guard Duane Notice has knocked down multiple 3-pointers in each of his last

- The Gamecocks have scored at least 15 points off turnovers in nine of their 10 SEC contests. Saturday marked the second time that two Gamecocks netted at least four 3-pointers in a game in SEC play this year.
- Senior guard Sindarius Thornwell has finished with at least 15 points in all but one of Carolina's SEC games this season.

## RECORD BOOK WATCH

#### GAMES STARTED

- 119, Sindarius Thornwell (2013-present)
- 116, Melvin Watson (1995-98)
- 116, BJ McKie (1996-99)
- 111, Alex English (1973-76) 108, Nate Davis (1974-77)
- 107, Mike Doyle (1977-80)
- 105, Mike Dunleavy (1973-76) 105, Jack Gilloon (1975-78)
- 102, Tre' Kelley (2003-07)
  - 102, Chuck Eidson (2000-03)
  - 102, Brad Jergenson (1981-84)

#### POINTS SCORED

- 2119, BJ McKie (1996-99)
- 1972, Alex English (1973-76)
- 1910, John Roche (1969-71)
- 1901, Devan Downey (2007-10) 1745, Jimmy Foster (1981-84)
- 1646, Sindarius Thornwell (2013-present)
- 1586, Mike Dunleavy (1973-76)
- 1541, Carlos Powell (2001-05) 1521, Jim Slaughter (1948-51)
- 10. 1505, Art Whisnant (1960-62)

#### FREE THROWS MADE

- 672, BJ McKie (1996-99)
- 578, John Roche (1969-71)
- 567, Art Whisnant (1960-62)
- 471, Sindarius Thornwell (2013-present)
- 389, Jimmy Foster (1981-84)
- 382, Lee Collins (1953-56) 382, Kevin Joyce (1971-73)

- 356, Mike Dunleavy (1973-76)
- 355, Devan Downey (2007-10)
- 10. 351, Joe Smith (1952-55)

#### 3-POINT FIELD GOALS MADE

- 264, Jamel Bradley (1999-2002)
- 215, BJ McKie (1996-99)
- 198, Duane Notice (2013-present)
- 174, Devan Downey (2007-10)
- 169, Brenton Williams (2011-14)
- 167, Tre' Kelley (2004-07) 6.
- 161, Sindarius Thornwell (2013-present)
- 152, Larry Davis (1996-97)
- 147, Brandis Raley-Ross (2006-10)
- 10. 139, Jo Jo English (1989-92)

#### 3-POINT FIELD GOALS ATTEMPTED

- 686, Jamel Bradley (1999-2002)
- 554, BJ McKie (1996-99)
- 539, Duane Notice (2013-present)
- 503, Devan Downey (2007-10) 503, Tre' Kelley (2004-07)
- 458, Sindarius Thornwell (2013-present)
- 415, Larry Davis (1996-97)
- 410, Brenton Williams (2011-14) 403, Aaron Lucas (1999-2002)
- 10. 396, Brandis Raley-Ross (2006-10)

#### 3-POINT PCT. (Min. 50 made)

- .466 (117-251), Brent Price (1988-89)
- .412 (169-410), Brenton Williams (2011-14)
- .410 (102-249), Bryce Sheldon (2006-07)
- .396 (131-330), Evaldas Baniulis (2006-10) .388 (215-554), BJ McKie (1996-99)
- .385 (264-686), Jamel Bradley (1999-2002)
- .376 (139-370), Jo Jo English (1989-92)
- .371 (147-396), Brandis Raley-Ross (2006-10)
- .367 (198-539), Duane Notice (2013-present)
- 10. .366 (152-415), Larry Davis (1996-97)

#### STEALS

- 277, Devan Downey (2007-10)
- 272, Chuck Eidson (2000-03)
- 223, Barry Manning (1988-92)
- 194, Melvin Watson (1995-98)
- 175, Sindarius Thornwell (2013-present)
- 165, BJ McKie (1996-99)
- 165, Michael Foster (1984-87)
- 152, Jamie Watson (1991-94) 142, Tarence Kinsey (2003-06)
- 10. 141, Carlos Powel (2001-05)

#### **LSU NOTABLES**

- Tonight's 25-point win was the second largest SEC road win for Carolina, and the biggest since a 94-60 victory at Tennessee on Jan. 23, 2002.
- $\dot{W}$ ith his start tonight, Thornwell is now the all-time leader in program history with 117 career starts.
- Thornwell has scored 1,584 points in his career and will likely pass Mike Dunleavy Sr. for No. 6 on the all-time scoring list in the Gamecocks home contest vs. Georgia on Saturday at Colonial Life Arena.
- Carolina has forced 173 turnovers in SEC play (19.2 avg.), forcing 15-plus turnovers in each of the team's nine conference games.
- Tonight's win marks the Gamecocks first vicotry in the Maravich Center since an 82-73 overtime win on Jan. 16, 2013. The game was head coach Frank Martin's first ever SEC-win.
- South Carolina's 8-1 start in league play is the best mid-way record in program history since the 1997 squad started conference action 11-0. That team went on to win the SEC Regular Season Championship.
- South Carolina improved to 15-1 this season when leading at halftime.

#### MISSOURI NOTABLES

- With his 116th career start tonight, Thornwell is now tied with BJ McKie (1996-99) and Melvin Watson (1995-98) for the most starts in program history.
- Thornwell is 26-for-27 (96 percent) from the free throw line in the team's last three games.
- Felder and Notice combined for six of the team's nine 3-pointers.
- Tonight's win was Carolina's first ever at Mizzou Arena.
- The Gamecocks have now held 10 opponents to 60 points or less this season.
- South Carolina improved to 14-1 this season when leading at halftime.

# THORNWELL NAMED TO PRESEASON SQUAD

Senior guard Sindarius Thornwell was named to the Preseason All-SEC First Team on Thursday by the league's coaches. Thornwell enters the season as the league's high scorer for active players with 1,278 career points. This marks the third-straight season that Thornwell has garnered preseason honors from the coaches, as he was named to the Preseason All-SEC Second Team prior to his sophomore and junior campaigns.

#### **2016-17 SCHEDULE**

South Carolina has an exciting schedule set for the 2016-17 campaign. The slate features 14 games, with 10 home contests, including one exhibition. Highlighting the non-conference portion of the schedule is the Gamecocks' participation in the Brooklyn Hoops Holiday Invitational, as well as a matchup versus Seton Hall in the Under Armour "Reunion" doubleheader at Madison Square Garden in mid-December. The Gamecocks will face eight teams that advanced to the postseason a year ago, with four of those NCAA Tournament participants, including Syracuse, which advanced to the Final Four.

# GAMECOCKS CONCLUDE HISTORIC 2015-16 REGULAR SEASON

South Carolina concluded an historic regular season on March 5, 2015, with a 76-61 win on the road at Arkansas. That victory set the school record for regular-season wins at 24. The Gamecocks began the season 15-0, their best start since the 1933-34 campaign, and the 24 wins marked the most since the 1996-97 squad also posted 24 victories. In addition, South Carolina's 11 SEC wins marked the most since 1998, match the second-most ever by a Carolina team and marked just the fourth time that the Gamecocks had double-digit SEC wins in their 25 years in the league.

## GAMECOCKS ANNOUNCE MARTIN'S MATH CLUB

The SC Education Oversight Committee (EOC) announced on Nov. 28 "Martin's Math Club," a partnership with University of South Carolina head men's basketball coach Frank Martin and the University of South Carolina Athletics Department. Martin, a former high school math educator, developed the project designed to help young people learn that math is fun and relevant in their daily lives. The inaugural "Martin's Math Club" contest will run from November 28, 2016-February 24, 2017. The contest provides the opportunity for teachers and students in grades Kindergarten through 8th grade to win two tickets to a Gamecock men's basketball home game. With assistance from SC math educators, the EOC published 18 standards-based lessons for K-8th grade that incorporate math and basketball. For more information visit helpwithmathsc.org.

## NOTICE NOMINATED FOR NABC GOOD WORKS TEAM

University of South Carolina senior guard Duane Notice has been named a nominee for the Allstate NABC Good Works Team. It was announced by the National Association of Basketball Coaches (NABC) on Nov. 30. The team honors student-athletes for their outstanding community outreach. During his time at South Carolina Notice has been extremely involved in community outreach, spending time with several organizations such as: Harvest Hope Food Bank, Special Olympics, Palmetto Health Children's Hospital, Boy Scouts, the Dorn V.A. Medical Center in town, Ronald McDonald House, the Richland County Sheriff's Department, Epworth Children's Home and Brookland Baptist Church to name a few. Also of note, Notice and his teammates spent time volunteering with the Red Cross Flood Relief during the historic flooding in Columbia in October 2015, making care packages of food and personal hygiene products for families who had been devastated by the flooding. Members of the Allstate NABC Good Works Team® will be invited by Allstate, an official corporate partner of the NCAA, to the 2017 NABC Convention and 2017 NCAA Men's Final Four® in Phoenix, where they will participate in a community service project benefitting the city. More information about the Allstate NABC Good Works Team® is available at www.nabc.org.

#### LAST SEASON VS. MISSISSIPPI STATE

#### GAME 20 - CAROLINA 84, MISS. STATE 74 JAN. 26, 2016/COLONIAL LIFE ARENA

COLUMBIA, S.C. - Senior Michael Carrera put on a sublime performance Tuesday night, scoring a career-high 34 points to go with 15 rebounds as the Gamecocks held off Mississippi State, 84-74. His 20 second-half points helped to stave off a pair of comeback attempts by the Bulldogs (8-11, 1-6 SEC) and pushed the Gamecocks up to 18-2 (5-2 SEC), the program's best 20-game start to a season since 2003-04 and the most total wins in a season since 2008-09.

With his eye-popping stat line, Carrera became the first Gamecock to reach at least 30 points with 15 rebounds in a game since the team joined the SEC in 1992.

rebounds in a game since the team joined the SEC in 1992.

The two offenses struggled from the field over the first five minutes, combining to hit just three of its first 18 attempts from the Bulldogs helped South Carolina erase a 5-1 deficit and take a 7-5 lead at the first media timeout. The lead would grow to 20-9 after Mississippi State turned the ball over six times and scored just two points from the 13:50 until the 8:11 mark.

A quick 7-0 answer from the visitors would bring a timeout from Carolina's bench just over a minute later, with the lead cut to 20-16. The Bulldogs appeared poised to grab all the momentum after a big 3-pointer and three-point play off a highlight-red dunk from Quinndary Weatherspoon cut Carolina's lead to just 25-22. The Gamecocks would play answer back with the exact same combo, getting a 3 from Duane Notice followed immediately by a three-point play from PJ Dozier to cool off MSU.

from Duane Notice followed immediately by a three-point play from P] Dozier to cool off MSU.

The Gamecocks would hold on to a comfortable two-possession lead for the final four minutes of play. Carrera sent the 12,764 fans in attendance into the halftime break happy after a buzzer-beating jumper to stake the team to a 43-34 lead at intermission. Carolina's thorough domination of the boards played a key factor in the halft, as its 26-12 advantage in rebounds led to just five second-chance points and 10 points in the paint for Mississippi State.

Out of the break, the Bulldogs were forced into an early timeout after a 5-1 start for Carolina, highlighted by a wide-open 3 from Carrera. Fouls bogged both teams early in the period - both sides were in the bonus with more than 12 minutes to play and Notice, Dozier and Chris Silva were each saddled with four fouls before ten minutes had passed in the period

with four fouls before ten minutes had passed in the period.

Mississippi State was able to work itself back into contention thanks to hot shooting from 3-point range, and used a 12-2 run in less than four minutes to bring the deficit to two, 55-53, with ten minutes to go. Carrera would be a one-man momentum killer, converting an unbelievable three-possession span that kept the encroaching Bulldogs at bay. He blocked a shot on one end, hit a contested 3 in transition on the other, added a layup on the next possession and capped the run off with a three-point play on the possession after that.

The senior's efforts pushed Carolina's lead back to 65-57, but MSU's Malik Newman was ready to counter on the other end. The freshman hit 4-of-6 3s in the second half alone and kept the Bulldogs snapping at Carolina's heels. As a team, the visitors made 8-of-15 3s in the second half but just 4-of-20 two-point field goals, a fact that hurt them down the stretch when the 3s stopped falling.

After a Mississippi State dunk with 4:40 to go made it just a 73-69 lead for Carolina, the combo of Carrera and Notice at the free throw line and a cold snap from the field put the Bulldogs away for good. Following the dunk, MSU went 2-of-10 shooting the rest of the way and the Gamecock lead swelled back into double digits and staved there for the final margin.

#### **GAME 20**



Official Basketball Box Score – Game Totals – Final Statistics

Mississippi State vs South Carolina

1/26/16 7 p.m. ET at Columbia, S.C. (Colonial Life Arena)

#### Mississippi State 74 • 8-11, 1-6 SEC

|    |                   | Total  | 3-Ptr  |        | Rel | oour | ıds |    |    |    |    |     |     |     |
|----|-------------------|--------|--------|--------|-----|------|-----|----|----|----|----|-----|-----|-----|
| ## | Player            | FG-FGA | FG-FGA | FT-FTA | Off | Def  | Tot | PF | TP | Α  | TO | Blk | Stl | Min |
| 20 | Gavin Ware f      | 1-6    | 0-0    | 4-6    | 0   | 4    | 4   | 4  | 6  | 0  | 0  | 1   | 3   | 23  |
| 11 | Q. Weatherspoon g | 7-17   | 2-6    | 3-3    | 2   | 3    | 5   | 4  | 19 | 0  | 3  | 1   | 2   | 36  |
| 14 | Malik Newman g    | 5-13   | 5-8    | 0-0    | 0   | 1    | 1   | 5  | 15 | 1  | 3  | 0   | 1   | 28  |
| 15 | I.J. Ready g      | 6-8    | 3-3    | 5-5    | 1   | 3    | 4   | 3  | 20 | 7  | 1  | 0   | 3   | 30  |
| 32 | Craig Sword g     | 3-11   | 0-2    | 4-7    | 1   | 4    | 5   | 5  | 10 | 2  | 2  | 4   | 0   | 34  |
| 01 | Fred Thomas       | 0-3    | 0-3    | 0-0    | 0   | 0    | 0   | 1  | 0  | 0  | 1  | 3   | 0   | 21  |
| 04 | Johnny Zuppardo   | 0-1    | 0-1    | 0-0    | 0   | 0    | 0   | 3  | 0  | 0  | 0  | 0   | 0   | 5   |
| 23 | Travis Daniels    | 0-0    | 0-0    | 1-2    | 3   | 1    | 4   | 3  | 1  | 1  | 2  | 1   | 1   | 13  |
| 35 | Aric Holman       | 1-2    | 1-1    | 0-0    | 1   | 1    | 2   | 4  | 3  | 0  | 0  | 2   | 0   | 10  |
|    | Team              |        |        |        | 0   | 1    | 1   |    |    |    |    |     |     |     |
|    | Totals            | 23-61  | 11-24  | 17-23  | 8   | 18   | 26  | 32 | 74 | 11 | 12 | 12  | 10  | 200 |

FG % 1st Half: 11-26 42.3% 2nd half: 12-35 34.3% Game: 23-61 37.7% Deadb: 9FG % 1st Half: 3-9 33.3% 2nd half: 8-15 53.3% Game: 11-24 45.8% Rebount Ff % 1st Half: 9-11 8.18% 2nd half: 8-12 6.67% Game: 17-23 73.9% 3,3

#### South Carolina 84 • 18-2, 5-2 SEC

|   |    |                      |   | lotal  | 3-Ptr  |        | Rei | oour | ias į |    |    |    |    |     |     |     |
|---|----|----------------------|---|--------|--------|--------|-----|------|-------|----|----|----|----|-----|-----|-----|
|   | ## | Player               |   | FG-FGA | FG-FGA | FT-FTA | Off | Def  | Tot   | PF | TP | Α  | TO | Blk | Stl | Min |
|   | 14 | CHATKEVICIUS, L.     | f | 2-4    | 0-1    | 0-0    | 0   | 2    | 2     | 3  | 4  | 0  | 2  | 1   | 0   | 14  |
|   | 24 | CARRERA, Michael     | f | 10-16  | 2-3    | 12-15  | 3   | 12   | 15    | 2  | 34 | 0  | 3  | 3   | 1   | 37  |
|   | 25 | KACINAS, Mindaugas   | f | 3-8    | 0-1    | 1-2    | 3   | 7    | 10    | 2  | 7  | 1  | 1  | 1   | 0   | 37  |
|   | 00 | THORNWELL, Sindarius | g | 4-9    | 1-1    | 6-6    | 1   | 3    | 4     | 3  | 15 | 2  | 3  | 1   | 1   | 24  |
|   | 15 | DOZIER, PJ           | g | 2-4    | 0-0    | 2-4    | 2   | 0    | 2     | 4  | 6  | 3  | 4  | 1   | 1   | 13  |
| 1 | 01 | STROMAN, Marcus      |   | 1-3    | 0-0    | 0-2    | 2   | 0    | 2     | 2  | 2  | 3  | 2  | 0   | 0   | 22  |
|   | 10 | NOTICE, Duane        |   | 3-10   | 2-8    | 5-6    | 0   | 4    | 4     | 4  | 13 | 3  | 2  | 0   | 3   | 25  |
|   | 20 | MCKIE, Justin        |   | 0-1    | 0-1    | 0-0    | 0   | 1    | 1     | 0  | 0  | 1  | 0  | 0   | 0   | 13  |
| - | 23 | COBB, Eric           |   | 0-0    | 0-0    | 0-4    | 0   | 1    | 1     | 1  | 0  | 0  | 0  | 0   | 0   | 4   |
|   | 30 | SILVA, Chris         |   | 1-3    | 0-0    | 1-2    | 3   | 2    | 5     | 4  | 3  | 0  | 1  | 0   | 0   | 11  |
|   |    | Team                 |   |        |        |        | 4   | 1    | 5     |    |    |    |    |     |     |     |
|   |    | Totals               |   | 26-58  | 5-15   | 27-41  | 18  | 33   | 51    | 25 | 84 | 13 | 18 | 7   | 6   | 200 |

FG % 1st Half: 15-35 42.9% 2nd half: 11-23 47.8% Game: 26-58 44.8% Deadd 3FG % 1st Half: 2-7 28.6% 2nd half: 3-8 37.5% Game: 5-15 33.3% Reboux FT % 1st Half: 11-16 68.8% 2nd half: 65-60.0% Game: 27-41 65.9% 7

Officials: Tim Gattis, Mark Whitehead, Roger Ayers Technical fouls: Mississippi State-Johnny Zuppardo. South Carolina-None. Attendance: 12764

| Score by periods  | 1st | 2nd | Total |
|-------------------|-----|-----|-------|
| Mississippi State | 34  | 40  | 74    |
| South Carolina    | 43  | 41  | 84    |

Last FG - MS 2nd-00:40, SC 2nd-04:26. Largest lead - MS by 4 1st-17:40, SC by 14 2nd-15:42. MS led for 04:14. SC led for 34:07. Game was tied for 01:39.

Score tied - 2 times. Lead changed - 1 time.

#### GAME 29 - MISS. STATE 68, CAROLINA 58 FEB. 27, 2016/HUMPHREY COLISEUM

**STARKVILLE, Miss.** - The South Carolina men's basketball team lost on the road at Mississippi State (13-15, 6-10 SEC) Saturday afternoon, 68-58. The Bulldogs' pressure on defense would earn them an early lead and the Gamecocks (23-6, 10-6) would not be able to recover. Sindarius Thornwell led the team in scoring with 12 points.

Mississippi State came out well-coordinated on defense from the tip, sagging to double on the post and jumping out on the passing lanes early and often. The Gamecocks were forced into three early turnovers and the Bulldogs scored off all three to take a 13-4 lead and force a timeout. Points on the next two possessions from Michael Carrera and Thornwell cut the deficit to five, but the home side reeled off a 12-1 run in just over five minutes to take its largest lead of the half at 25-9.

At the halftime break, Mississippi State held a 37-26 lead. Duane Notice led the team with eight points, but the Gamecocks made just 9-of-30 shots (30 percent) while the Bulldogs enjoyed a 56 percent success rate (15-of-27).

The double-digit advantage would continue to star the final stanza, and MSU would push ahead as far as 17 (50-33). South Carolina cut back in to single digits in the waning minutes of regulation, but would get no closer than eight the rest of the way. Thornwell scored 10 second-half points.

#### **GAME 29**



Official Basketball Box Score - Game Totals - Final Statistics South Carolina vs Mississippi State 02-27-16 1:30 p.m. at Starkville, Miss. (Humphrey Coliseum)

#### South Carolina 58 • 23-6, 10-6

|    |                      |   | Total  | 3-Ptr  | Rebounds |     |     |     |    |    |   |    |     |     |     |
|----|----------------------|---|--------|--------|----------|-----|-----|-----|----|----|---|----|-----|-----|-----|
| ## | Player               |   | FG-FGA | FG-FGA | FT-FTA   | Off | Def | Tot | PF | TP | Α | TO | Blk | Stl | Min |
| 14 | CHATKEVICIUS, L.     | f | 4-6    | 0-0    | 1-1      | 2   | 5   | 7   | 1  | 9  | 0 | 4  | 1   | 1   | 27  |
| 24 | CARRERA, Michael     | f | 1-8    | 1-4    | 3-4      | 3   | 5   | 8   | 1  | 6  | 0 | 3  | 1   | 1   | 28  |
| 25 | KACINAS, Mindaugas   | f | 4-10   | 1-4    | 0-0      | 3   | 3   | 6   | 4  | 9  | 0 | 1  | 0   | 0   | 30  |
| 00 | THORNWELL, Sindarius | g | 5-11   | 2-3    | 0-1      | 3   | 4   | 7   | 3  | 12 | 2 | 3  | 0   | 4   | 35  |
| 10 | NOTICE, Duane        | g | 4-9    | 2-7    | 0-0      | 1   | 0   | 1   | 2  | 10 | 0 | 5  | 0   | 1   | 32  |
| 01 | STROMAN, Marcus      |   | 0-3    | 0-0    | 2-2      | 0   | 1   | 1   | 2  | 2  | 1 | 0  | 0   | 0   | 5   |
| 04 | GREGORY, Jamall      |   | 0-1    | 0-0    | 0-0      | 0   | 0   | 0   | 2  | 0  | 0 | 1  | 0   | 0   | 3   |
| 15 | DOZIER, PJ           |   | 2-7    | 0-1    | 0-0      | 1   | 2   | 3   | 4  | 4  | 4 | 3  | 0   | 0   | 21  |
| 20 | MCKIE, Justin        |   | 0-0    | 0-0    | 1-2      | 1   | 0   | 1   | 0  | 1  | 0 | 0  | 0   | 0   | 6   |
| 30 | SILVA, Chris         |   | 2-5    | 0-0    | 1-2      | 1   | 2   | 3   | 0  | 5  | 0 | 1  | 1   | 0   | 13  |
|    | Team                 |   |        |        |          | 1   | 1   | 2   |    |    |   |    |     |     |     |
|    | Totals               |   | 22-60  | 6-19   | 8-12     | 16  | 23  | 39  | 19 | 58 | 7 | 21 | 3   | 7   | 200 |

FG % 1st Half: 9-30 30.0% 2nd half: 13-30 43.3% Game: 22-60 36.7% Dea 3FG % 1st Half: 3-9 33.3% 2nd half: 3-10 30.0% Game: 6-19 31.6% Reb FT % 1st Half: 5-8 62.5% 2nd half: 3-4 75.0% Game: 8-12 66.7%

#### Mississippi State 68 • 13-15, 6-10

|    |                  | lotai  | 3-Ptr  |        | . Kei | ooun | as  |    |    |    |    |     |     |     |
|----|------------------|--------|--------|--------|-------|------|-----|----|----|----|----|-----|-----|-----|
| ** | Player           | FG-FGA | FG-FGA | FT-FTA | Off   | Def  | Tot | PF | TP | Α  | TO | Blk | Stl | Min |
| 20 | Gavin Ware f     | 7-12   | 0-0    | 2-4    | 4     | 8    | 12  | 2  | 16 | 1  | 0  | 0   | 0   | 32  |
| 23 | Travis Daniels f | 1-5    | 1-2    | 0-0    | 3     | 3    | 6   | 3  | 3  | 2  | 2  | 4   | 1   | 26  |
| 11 | Q. Weatherspoon  | 5-13   | 2-5    | 2-4    | 1     | 5    | 6   | 2  | 14 | 1  | 0  | 0   | 2   | 27  |
| 15 | I.J. Ready       | 0-3    | 0-2    | 0-1    | 1     | 1    | 2   | 4  | 0  | 5  | 4  | 0   | 5   | 32  |
| 32 | Craig Sword g    | 4-6    | 2-4    | 4-8    | 0     | 1    | 1   | 3  | 14 | 5  | 4  | 1   | 4   | 34  |
| 01 | Fred Thomas      | 4-5    | 2-3    | 2-2    | 0     | 2    | 2   | 1  | 12 | 3  | 0  | 0   | 0   | 16  |
| 04 | Johnny Zuppardo  | 2-3    | 1-1    | 0-0    | 0     | 2    | 2   | 2  | 5  | 0  | 1  | 0   | 1   | 12  |
| 14 | Malik Newman     | 0-4    | 0-4    | 0-0    | 0     | 0    | 0   | 0  | 0  | 3  | 2  | 0   | 0   | 16  |
| 35 | Aric Holman      | 2-4    | 0-1    | 0-0    | 1     | 1    | 2   | 0  | 4  | 0  | 0  | 0   | 0   | 5   |
|    | Team             |        |        |        | 0     | 1    | 1   |    |    |    | 2  |     |     |     |
|    | Totals           | 25-55  | 8-22   | 10-19  | 10    | 24   | 34  | 17 | 68 | 20 | 15 | - 5 | 13  | 200 |

FG % 1st Half: 15-27 55.6% 2nd half: 10-28 35.7% Game: 25-55 45.5% Deadb. 3FG % 1st Half: 5-12 41.7% 2nd half: 3-10 30.0% Game: 8-22 36.4% Rebount Ff % 1st Half: 2-4 50.0% 2nd half: 8-15 53.3% Game: 10-19 52.6% 6

Officials: Karl Hess, Tony Henderson, Brian Shey Technical fouls: South Carolina-None. Mississippi State-None. Attendance: 7488

| Score by periods  | 1st | 2nd | Total |
|-------------------|-----|-----|-------|
| South Carolina    | 26  | 32  | 58    |
| Mississippi State | 37  | 31  | 68    |

Last FG - SC 2nd-00:09, MS 2nd-00:07. Largest lead - SC None, MS by 17 2nd-12:32. SC led for 00:00. MS led for 38:39. Game was tied for 01:21.

GAME #25 - AT MISSISSIPPI STATE - FEB. 11, 2017 - GAMECOCK BASKETBALL

Points Paint T/O Chance Break Bencl SC 30 15 16 2 12 MS 32 24 9 15 21

## **ROSTER BREAKDOWN**

#### **Returning Starters (2)**

Duane Notice Sindarius Thornwell \*based on final game of 2015-16 season

#### **Returning Letterwinners (8)**

TeMarcus Blanton PJ Dozier Jarrell Holliman Justin McKie Duane Notice John Ragin Chris Silva Sindarius Thornwell

#### Guards (12)

Tommy Corchiani Rakym Felder Evan Hinson PI Dozier John Ragin TeMarcus Blanton Hassani Gravett Kory Holden Justin McKie Duane Notice Christian Schmitt Sindarius Thornwell

#### Forwards (6)

Khadim Gueye Sedee Keita Maik Kotsar Chris Silva Ran Tut Jarrell Holliman

By Height Christian Schmitt (6-0) Rakym Felder (6-1) Tommy Corchiani (6-1) Hassani Gravett (6-1) Kory Holden (6-1) John Ragin (6-2) Duane Notice (6-2) Evan Hinson (6-4) Justin McKie (6-4) TeMarcus Blanton (6-5) Sindarius Thornwell (6-5) PJ Dozier (6-6) Jarrell Holliman (6-7) Sedee Keita (6-9) Chris Silva (6-9) Ran Tut (6-9) Maik Kotsar (6-10) Khadim Gueye (7-0)

#### 2016-17 SOUTH CAROLINA MEN'S BASKETBALL ROSTER

Alphabetical Roster

| No. | Name                | Pos. | Ht.  | Wt. | Cl.  | Exp.   | Hometown/High/Last School   |
|-----|---------------------|------|------|-----|------|--------|---|
| 5   | TeMarcus Blanton    | G    | 6-5  | 206 | R-SO | 1VL    | Locust Grove, Ga./Luella  |
| 13  | Tommy Corchiani     | G    | 6-1  | 173 | FR   | HS     | Raleigh, N.C./Ravenscroft High School                             |
| 15  | PJ Dozier           | G    | 6-6  | 205 | SO   | 1VL    | Columbia, S.C./Spring Valley                                      |
| 4   | Rakym Felder        | G    | 5-10 | 210 | FR   | HS     | Brooklyn, N.Y./Lincoln High School                                |
| 2   | Hassani Gravett     | G    | 6-1  | 183 | SO   | TR     | Villa Rica, Ga./Alexander/Pensacola State College                 |
| 12  | Khadim Gueye        | F    | 7-0  | 235 | FR   | HS     | Dakar, Senegal/Bradenton, Fla./Victory Rock Prep                  |
| 23  | Evan Hinson         | G    | 6-4  | 240 | FR   | HS     | Deltona, Fla./Deltona   |
| 1   | Kory Holden         | G    | 6-1  | 181 | JR   | 2VL/TR | Salisbury, Md./J.M. Bennett/Delaware                              |
| 31  | Jarrell Holliman    | F    | 6-7  | 206 | R-JR | 2VL    | Alpharetta, Ga./Alpharetta/Elmhurst College                       |
| 24  | Sedee Keita         | F    | 6-9  | 240 | FR   | HS     | Philadelphia, Pa/22ft Basketball Academy                          |
| 21  | Maik Kotsar         | F    | 6-10 | 245 | FR   | HS     | Tallin, Estonia/Wichita, Kan./Sunrise Christian Academy           |
| 20  | Justin McKie        | G    | 6-4  | 204 | SR   | 3VL    | Columbia, S.C./Irmo   |
| 10  | Duane Notice        | G    | 6-2  | 225 | SR   | 3VL    | Woodbridge, Canada/St. Michael's/St. Thomas More (Oakdale, Conn.) |
| 34  | John Ragin          | G    | 6-2  | 177 | SO   | 1VL    | Eastover, S.C./Cardinal Newman                                    |
| 25  | Christian Schmitt   | G    | 6-0  | 175 | FR   | HS     | Mars, Pa./Mars Area High School                                   |
| 30  | Chris Silva         | F    | 6-9  | 223 | SO   | 1VL    | Libreville, Gabon/Roselle (N.J.) Catholic                         |
| 0   | Sindarius Thornwell | G    | 6-5  | 211 | SR   | 3VL    | Lancaster, S.C./Oak Hill Academy                                  |
| 14  | Ran Tut             | F    | 6-9  | 210 | JR   | TR     | Melbourne, Australia/Edison Academy/Monroe College                |

Numerical Roster

| Num | ierical Roster      |      |      |     |      |        |   |
|-----|---------------------|------|------|-----|------|--------|---|
| No. | Name                | Pos. | Ht.  | Wt. | Cl.  | Exp.   | Hometown/High/Last School   |
| 0   | Sindarius Thornwell | G    | 6-5  | 211 | SR   | 3VL    | Lancaster, S.C./Oak Hill Academy                                  |
| 1   | Kory Holden         | G    | 6-1  | 181 | JR   | 2VL/TR | Salisbury, Md./J.M. Bennett/Delaware                              |
| 2   | Hassani Gravett     | G    | 6-1  | 183 | SO   | TR     | Villa Rica, Ga./Alexander/Pensacola State College                 |
| 4   | Rakym Felder        | G    | 5-10 | 210 | FR   | HS     | Brooklyn, N.Y./Lincoln High School                                |
| 5   | TeMarcus Blanton    | G    | 6-5  | 206 | R-SO | 1VL    | Locust Grove, Ga./Luella  |
| 10  | Duane Notice        | G    | 6-2  | 225 | SR   | 3VL    | Woodbridge, Canada/St. Michael's/St. Thomas More (Oakdale, Conn.) |
| 12  | Khadim Gueye        | F    | 7-0  | 235 | FR   | HS     | Dakar, Senegal/Bradenton, Fla./Victory Rock Prep                  |
| 13  | Tommy Corchiani     | G    | 6-1  | 173 | FR   | HS     | Raleigh, N.C./Ravenscroft High School                             |
| 14  | Ran Tut             | F    | 6-9  | 210 | JR   | TR     | Melbourne, Australia/Edison Academy/Monroe College                |
| 15  | PJ Dozier           | G    | 6-6  | 205 | SO   | 1VL    | Columbia, S.C./Spring Valley                                      |
| 20  | Justin McKie        | G    | 6-4  | 204 | SR   | 3VL    | Columbia, S.C./Irmo   |
| 21  | Maik Kotsar         | F    | 6-10 | 245 | FR   | HS     | Tallin, Estonia/Wichita, Kan./Sunrise Christian Academy           |
| 23  | Evan Hinson         | G    | 6-4  | 240 | FR   | HS     | Deltona, Fla./Deltona   |
| 24  | Sedee Keita         | F    | 6-9  | 240 | FR   | HS     | Philadelphia, Pa/22ft Basketball Academy                          |
| 25  | Christian Schmitt   | G    | 6-0  | 175 | FR   | HS     | Mars, Pa./Mars Area High School                                   |
| 30  | Chris Silva         | F    | 6-9  | 223 | SO   | 1VL    | Libreville, Gabon/Roselle (N.J.) Catholic                         |
| 31  | Jarrell Holliman    | F    | 6-7  | 206 | R-JR | 2VL    | Alpharetta, Ga./Alpharetta/Elmhurst College                       |
| 34  | John Ragin          | G    | 6-2  | 177 | SO   | 1VL    | Eastover, S.C./Cardinal Newman                                    |

Head Coach: Frank Martin (Florida International, '93)

Associate Head Coach/Recruiting Coordinator: Matt Figger (Eastern Kentucky, '95)

Assistant Coach: Perry Clark (Gettysburg, '74)

Assistant Coach: Bruce Shingler (St. Augustine's College, '05)

Director of Basketball Operations: Andy Assaley (Cincinnati, '96)

Strength & Conditioning Coach: Scott Greenawalt (Muskingum College, '98)

Athletic Trainer: Mark Rodger (Buffalo, '01)

Student-Athlete Development: Doug Edwards (Florida State, '07)

Video Coordinator: Jay Gibbons (Clayton State, '03)

Student Assistant Coach: Brian Steele (South Carolina, '16)

Graduate Student Manager: Ryan McIntyre (West Virginia, '16)

Director of Social Media: Dushawn Davis (Coastal Carolina, '11)

**Special Assistant to the Head Coach:** Jarett Gerald (South Carolina, '11)

Associate Media Relations Director: Emily Miles (Ball State, '03)

#### TOP RETURNING ...

| Scorer Thornwell,     | 14.5 ppg           |
|-----------------------|--------------------|
| Rebounder             | Thornwell, 4.8 rpg |
| Assist Maker          | Thornwell, 3.8 app |
| FG Shooter *          | Silva, 48.2 FG%    |
| 3-Point FG Shooter \$ | Notice, 39.8 3FG%  |
| FT Shooter \$         | Thornwell, 76.4%   |
| Shot Blocker          | Silva, 0.9 bpg     |
| Steal Maker           | Thornwell, 1.5 spg |

<sup>\*</sup> at least 100 attempts \$ at least 50 attempts

#### PRONUNCIATION GUIDE

RAH-kim Felder HA-deem Gaye Cee-dee K-ta Mike Coat-sar Justin MACK-ee



HEAD COACH | 10TH SEASON OVERALL | 506-122 (.627) | FIFTH SEASON AT SOUTH CAROLINA | 89-68 (.566)

#### THE MARTIN FILE

#### **COACHING**

Experience 32nd year

College Experience 17th season

College Head Coach Experience

10th season

Hire Date At Carolina

March 27, 2012

#### **PERSONAL**

Hometown

Miami, Fla.

Alma Mater

Florida International, 1993 (B.A. Physical Ed.)

Family

Wife, Anya

Children, Brandon, Amalia and Christian

#### **COACHING RESUME**

High School

Miami Senior High, 1985-93 Varsity Boys' Assistant Coach Junior Varsity Boys' Head Coach North Miami High, Head Coach, 1993-95 Miami Senior High, Head Coach, 1995-98 B.T. Washington High, Head Coach, 1999-2000

College Assistant Coach Northeastern, 2000-04 Cincinnati, 2004-06 Kansas State, 2006-07

College Head Coach Kansas State, 2007-12 South Carolina, 2012-present Frank Martin was named the head men's basketball coach at the University of South Carolina on March 27, 2012, becoming the 32nd head coach in the history of the South Carolina program, which enters its 109th season as a varsity sport in 2016-17. Martin owns a 187-117 (.600) overall record as a head coach, entering his 10th season overall, and a 70-63 (.526) record entering his fifth season at South Carolina.

In Martin's fourth season leading the Garnet and Black (2015-16), Carolina put together one of the top seasons in its history, matching a school record for wins with a 25-9 overall record on the year, while the Gamecocks reached double-digit SEC wins for just the fourth time since joining the league, posting an 11-7 mark in conference contests. The SEC finish was Carolina's highest since the league combined its East and West Divisions prior to the 2012 season. South Carolina began the season 15-0, its best start since the 1933-34 campaign and went on to post a school-record 24 regular-season wins.

The Gamecocks received votes or were ranked for 15 weeks in the USA Today Coaches Poll, rising to as high as 15th, and for a total of 14 weeks in the AP poll, rising to as high as 19th, during the season. Carolina advanced to postseason play for the first time since 2009, making their 12th appearance in the Postseason NIT as one of the top four seeds in the event. The Gamecocks posted a win over High Point in the opening round, before suffering a season-ending loss to visiting Georgia Tech on March 21.

Three Gamecocks were honored with postseason awards by the SEC coaches, with senior forward Michael Carrera earning First Team All-SEC accolades, junior guard Sindarius Thornwell was named to the All-Defensive Team and junior guard Duane Notice was named the league's Sixth Man of the Year. Carrera went on to earn honors from several organizations following the best season of his career. Carrera, Notice and Thornwell each reached the 1,000 career-point plateau during the season as well.

Prior to his appointment in Columbia, Martin spent the previous five season as the head coach at Kansas State University, leading the Wildcats to the NCAA Tournament four times, including a trip to the "Elite 8," during the 2009-10 campaign when the squad won a school record 29 contests. Martin's Wildcats won at least 21 games in each of his five seasons at the helm, as the program compiled a record of 117-54 (.684) under his direction. During that time, Kansas State posted a 50-32 (.609) record in Big 12 Conference games, finishing fifth or higher in each season, with three season finishes of third or better.

A native of Miami, Fla., Martin earned his bachelor's degree in physical education from Florida International in 1993. He and his wife, Anya, have three children, Brandon, Amalia and Christian

| MART    | IN'S CAREE     | R RECORD, YEAR-B    | Y-YEAR                           |
|---------|----------------|---------------------|----------------------------------|
| YEAR    | RECORD         | CONFERENCE (FINISH) | POSTSEASON                       |
| 2007-08 | 21-12          | 10-6 (3rd)          | 1-1; NCAA Tournament 2nd Round   |
| 2008-09 | 22-12          | 9-7 (t4th)          | 1-1; NIT                         |
| 2009-10 | 29-8           | 11-5 (t2nd)         | 3-1; NCAA Tournament Elite Eight |
| 2010-11 | 23-11          | 10-6 (t3rd)         | 1-1; NCAA Tournament Third Round |
| 2011-12 | 22-11          | 10-8 (5th)          | 1-1; NCAA Tournament Third Round |
| 2012-13 | 14-18          | 4-14 (t12th)        | -                                |
| 2013-14 | 14-20          | 5-13 (13th)         | -                                |
| 2014-15 | 17-16          | 6-12 (t11th)        | -                                |
| 2015-16 | 25-9           | 11-7 (t3rd)         | 1-1; NIT                         |
| 2016-17 | 19-5           | 9-2                 | _                                |
| Totals  | 206-122 (.627) | 85-80 (.515)        | 8-6 (.571)/4 NCAA/2 NIT          |



- SOUTH CAROLINA IS 3-1 VS. RANKED OPPONENTS THIS SEASON AND 4-2 OVER RANKED OPPONENTS OVER THE COURSE OF THE LAST TWO SEASONS
- THE GAMECOCKS ARE ON PACE FOR THEIR SECOND-STRAIGHT 20-WIN SEASON, WHICH WOULD MARK THE FIRST BACK-TO-BACK SEASONS WITH AT LEAST 20 WINS SINCE 2003-04, 2004-05 AND 2005-06
   CAROLINA HAS 11 WINS OVER TOP-100 RPI TEAMS THIS SEASON
- SOUTH CAROLINA LEADS THE NATION IN 3-POINT FIELD GOAL PERCENTAGE DEFENSE, AND RANKS SIXTH IN THE NATION IN FIELD GOAL PERCENTAGE DEFENSE

### GAMECOCK SUPERLATIVES UNDER MARTIN

#### Most Field Goals Made

- 1. 39, vs. High Point (March 15, 2016)
- 2. 37, vs. Hofstra (Nov. 22, 2015)
- 3. 35, vs. Lander (Dec. 27, 2016)
- 4. 34, vs. Lipscomb (Nov. 27, 2015) 34, vs. Marshall (Dec. 30, 2013)

#### Most Field Goals Attempted

- 1. 88, vs. Alabama (Feb. 7, 2017) 73, vs. Georgia (March 3, 2016) 72, vs. Oral Roberts (Nov. 16, 2015)
- 3. 70, vs. Texas A&M (Jan. 7, 2017)
- 4. 71, vs. SC State (Jan. 5, 2013)

#### **Highest Field Goal Percent**

- 1. 60.0 (39-65) vs. High Point (March 15, 2016)
- 2. 58.7 (27-46) vs. Holy Cross (Nov. 13, 2016)
- 3 58.3 (28-48) vs. Saint Mary's (Dec. 22, 2013)
- 4. 57.7 (30-52) vs. Arkansas (Jan. 26, 2013)
- 5. 56.4 (22-39) vs. Missouri State (Nov. 24, 2012)

#### Most 3-Point Field Goals Made

- 1. 15, vs. Auburn (Jan. 24, 2017)
- 2. 13, vs. Rider (Nov. 19, 2012)
- 3. 12, vs. Holy Cross (Nov. 13, 2016) 12, at Texas A&M (Feb. 6, 2016)
- 5. 11, vs. Georgia (Feb. 4, 2017) 11, vs. Auburn (March 12, 2014)

#### Most 3-Point Field Goals Attempted

- 1. 31, vs. Alabama (Feb. 7, 2017)
  - 31, vs. Mississippi State (March 13, 2013)
- 3. 30, at Alabama (Feb. 24, 2015)
- 4. 29, vs. USC Upstate (Dec. 19, 2013)
- 5. 27, vs. Francis Marion (Dec. 30, 2015) 27, vs. Rider (Nov. 19, 2012)

#### Highest 3-Point Field Goal Percentage (min. 10 attempts)

- 1. 73.3 (11-15) vs. Auburn (March 12, 2014)
- 2. 58.3 (7-12) vs. Arkansas (Jan. 26, 2013)
- 3. 57.7 (15-26) vs. Auburn (Jan. 24, 2017)
- 4. 57.1 (12-21) at Texas A&M (Feb. 6, 2016) 57.1 (8-14) at Georgia (Jan. 22, 2014)

#### Most Free Throws Made

- 1. 46, vs. Memphis (Jan. 2, 2016)
- 2. 35, vs. Alabama (Feb. 7, 2017)
- 3. 30, vs. Arkansas (March 13, 2014)
- 4. 29, vs. Norfolk State (Nov. 14, 2015)
- 5. 28, vs. Alabama (Jan. 30, 2016)
  - 28, vs. NC A&T (Dec. 30, 2014)
  - 28, vs. Mississippi State (March 6, 2013)
- 28, at LSU (Jan. 16, 2013)

#### Most Free Throws Attempted

- 1. 63, vs. Memphis (Jan. 2, 2016)
- 2. 50, vs. Alabama (Feb. 7, 2017)
  - 46, vs. Alabama (Jan. 30, 2016)
- 4. 42, vs. Norfolk State (Nov. 14, 2015)
- 5. 41, vs. Mississippi State (Jan. 26, 2016)
- 41, vs. Arkansas (March 13, 2014)

#### Highest Free Throw Percentage (min. 10 attempts)

- 1. 93.8 (15-16) vs. Holy Cross (Nov. 13, 2016)
- 2. 93.3 (14-15) vs. Tennessee (Jan. 20, 2015)
- 3. 92.9 (13-14) at Georgia (Feb. 17, 2015)
- 4. 92.3 (12-13) at Tennessee (March 7, 2015)
- 5. 85.2 (23-28) vs. Florida (Jan. 7, 2015)

#### Most Offensive Rebounds

- 1. 26, vs. Vanderbilt (Feb. 13, 2014)
- 2. 24, at St. John's (Nov. 29, 2012)
- 3. 23, vs. Alabama (Feb. 7, 2017)
- 4. 21, vs. Akron (Nov. 23, 2014)
  - 21, at Mississippi State (March 8, 2014)
  - 21, at Clemson (Nov. 17, 2013)

#### Most Defensive Rebounds

- 1. 38, vs. Oklahoma State (Dec. 6, 2014) 38, vs. Longwood (Nov. 9, 2013)
- 3. 35, vs. Memphis (Jan. 2, 2016)
- 4. 34, vs. Vanderbilt (jan. 9, 2016) 34, vs. Western Carolina (Nov. 30, 2015)

#### **Most Total Rebounds**

- 1. 53, vs. Memphis (Jan. 2, 2016)
- 52, vs. Alabama (Feb. 7, 2017)
- 3. 51, vs. Mississippi State (Jan. 26, 2016) 51, vs. Western Carolina (Nov. 30, 2015)
- 5. 50, vs. Alabama (Jan. 30, 2016) 50, vs. Longwood (Nov. 9, 2013)

#### **Most Personal Fouls**

- 1. 33, at Georgia (Feb. 22, 2014)
- 2. 32, vs. Marshall (Dec. 30, 2013)
- 3. 31, at Texas A&M (Jan. 15, 2014)
- 4. 30, at Memphis (Dec. 30, 2016) 30, at Auburn (Feb. 26, 2014)

#### **Most Points**

- 1. 98, vs. Auburn (Jan. 24, 2017)
- 2. 94, vs. LSU (Feb. 10, 2016)
- 94, vs. Hofstra (Nov. 22, 2015)
- 4. 92, vs. SC State (Nov. 18, 2016)
- 92, vs. Lipscomb (Nov. 27, 2015)
- 92, vs. Marshall (Dec. 30, 2013)

#### Fewest Points

- 1. 36, at Florida (Jan. 30, 2012)
- 2. 43, at Kentucky (Feb. 14, 2015) 43, vs. Kentucky (Jan. 24, 2015)
- 4. 44, vs. Tennessee (March 14, 2014)
- 5. 46, vs. Florida (March 4, 2014) 46, vs. LSU (Feb. 14, 2013)

#### **Most Assists**

- 1. 25, vs. High Point (March 15, 2016)
- 2. 24, vs. Lipscomb (Nov. 27, 2015)
- 3. 23, vs. Auburn (Jan. 24, 2017)
- 4. 22, at Texas A&M (Feb. 6, 2015) 22, vs. Rider (Nov. 19, 2012)

#### **Fewest Turnovers**

- 1. 6, vs. Texas A&M (Jan. 7, 2017) 6, vs. Kentucky (March 1, 2014)
- 3. 7, at USF (Dec. 17, 2016)
  - 7, vs. Mississippi State (Feb. 28, 2015)
  - 7, at Georgia (Feb. 17, 2015)
  - 7, vs. Georgia (Feb. 22, 2014)
  - 7, vs. Akron (Dec. 28, 2013)
  - 7, at Kentucky (Feb. 5, 2013)
  - 7, vs. Vanderbilt (Jan. 19, 2013)

#### Most Blocks

- 1. 10, vs. Lander (Dec. 27, 2016) 10, vs. High Point (March 15, 2016) 10 vs. UNC Asheville (Nov. 26, 2014)
- 4. 9, vs. SC State (Nov. 18, 2016)
  - 9, at Georgia (Feb. 2, 2016)
  - 9, vs. Drexel (Dec. 15, 2015)
  - 9, vs. Coker (Dec. 21, 2014)

#### Most Steals

- 1. 13, vs. FIU (Dec. 4, 2016)
  - 13, vs. Francis Marion (Dec. 30, 2015)
  - 13, at Marshall (Dec. 1, 2014)
- 4. 12, at Tennessee (Jan. 11, 2017)
  - 12, vs. Syracuse (Nov. 26, 2016)
  - 12, vs. USF (Dec. 5, 2015)
  - 12, vs. Lipscomb (Nov. 27, 2015)
  - 12, vs. Ole Miss (March 12, 2015)
  - 12, vs. UNC Asheville (Nov. 26, 2014)

#### Most Points By Opponent

- 1. 97, at Georgia (Jan. 22, 2014)
- 2. 90, vs. Alabama (Feb. 7, 2017)
- 90, vs. Missouri (Feb. 28, 2013)
- 4. 89, vs. Kentucky (Feb. 13, 2016) 89, at St. John's (Nov. 29, 2012)

#### **Fewest Point By Opponent**

- 1. 44, vs. Longwood (Nov. 9, 2013)
- 2. 45, vs. Akron (Dec. 28, 2013)
  - 45, vs. Cornell (Nov. 20, 2014)
- 45, vs. Clemson (Dec. 19, 2014) 5. 46, vs. Michigan (Nov. 23, 2016)

#### Most Field Goals Made By Opponent

- 1. 33, at St. John's (Nov. 29, 2012)
- 2. 32, vs. Missouri (Feb. 28, 2013)
- 3. 31, vs. Kentucky (Feb. 13, 2016)
- 4. 30, vs. Alabama (Feb. 7, 2017) 30, vs. Georgia Tech (March 21, 2016)
  - 30, vs. Arkansas (March 5, 2015)

#### Fewest Field Goals Made By Opponent

- 1. 10, vs. Michigan (Nov. 23, 2016)
- 2. 11, vs. Georgia (Jan. 31, 2015)
- 3 13, vs. Akron (Dec. 28, 2013)
- 13, vs. Longwood (Nov. 9, 2013) 5. 14, vs. Syracuse (Nov. 26, 2016)
  - 14, vs. Cornell (Nov. 20, 2014)
- 14, vs. Kentucky (March 1, 2014)

### **Highest Opponent Field Goal Percent**

- 1. 69.6 (32-46) vs. Missouri (Feb. 28, 2013)
- 2. 61.4 (27-44) at Kentucky (Feb. 5, 2013) 3. 58.5 (24-41) vs. Auburn (Jan. 12, 2013)
- 4. 58.3 (28-48) at Kentucky (Jan. 21, 2017) 5. 58.1 (25-43) vs. Georgia (Feb. 2, 2013)

- Most Rebounds By Opponent
- 1. 62, vs. Alabama (Feb. 7, 2017) 2. 49, vs. Seton Hall (Dec. 12, 2016)
- 49, vs. LSU (Feb. 14, 2013)
- 4. 47, at Georgia (Feb. 23, 2013) 5. 46, five times

### **Fewest Rebounds By Opponent**

- 1. 16, vs. Holy Cross (Nov. 13, 2016)
- 2. 20, vs. NC A&T (Dec. 30, 2014)
- 3. 22, vs. Drexel (Dec. 15, 2015)
- 22, vs. Morgan State (Nov. 16, 2012)
- 5. 23, vs. Hofstra (Nov. 22, 2015) 23, vs. Alabama (Jan. 13, 2015)
- 23, vs. Manhattan (Dec. 22, 2012)
- 23, vs. Rider (Nov. 19, 2012)

# GAMECOCKS' RECORD WHEN ...

| At home   | 13-2        |
|---|-------------|
| On the road   | 5-2         |
| At neutral sites In overtime  | 1-1<br>0-0  |
| vs. Top 25 team   | 2-0         |
| vs. Top 10 team   | 0-0         |
| vs. Top 3 team  | 0-0         |
| Leading at half   | 15-1        |
| Trailing at half  | 4-4         |
| Tied at half  | 0-0         |
| Shooting 50% or better  | 4-0         |
| Shooting between 39-49.9%   | 11-1        |
| Shooting less than 39%  | 4-4         |
| Opp. shooting 50% or better   | 1-1<br>5-3  |
| Opp. shooting between 39-49.9% Opp. shooting less than 39%            | 13-1        |
| Shooting better than opp.   | 14-1        |
| Shooting worse then/equal to opp.                                     | 5-4         |
| Starters out-score opp. starters                                      | 16-2        |
| Opp. starters score/equal more  | 3-3         |
| Bench out-scores opp. bench   | 8-2         |
| Opp. bench scores more/equals   | 11-3        |
| Having more FT attempts than opp.                                     | 8-1         |
| Having equal/less FT attempts than opp.                               | 11-4        |
| Have more TOs than opp.   | 3-1         |
| Having equal/less TOs than opp.                                       | 16-4        |
| Having more rebounds than opp.  Having equal/less rebounds than opp.  | 14-1<br>5-4 |
| Making 6 or more 3FGs   | 13-1        |
| Having 15 or more assists   | 9-0         |
| Score more points in paint than opp.                                  | 14-2        |
| Scoring equal/less points in paint than opp.                          | 5-3         |
| Scoring more points off TOs than opp.                                 | 14-2        |
| Scoring equal/less points off TOs than opp.                           | 5-3         |
| Scoring more 2nd-chance points than opp.                              | 14-3        |
| Scoring equal/less 2nd-chance points than opp.                        | 6-2         |
| Scoring more fast break points than opp.                              | 12-1        |
| Scoring equal/less fast break points than opp. Wearing white uniforms | 7-4<br>13-2 |
| Wearing Garnet uniforms   | 5-0         |
| Wearing Black uniforms  | 1-3         |
| Playing on live TV/live broadcast                                     | 19-5        |
| Playing in November   | 6-0         |
| Playing in December   | 4-3         |
| Playing in January  | 7-1         |
| Playing in February   | 2-1         |
| Playing in March  | 0-0         |
| Playing a day-game  | 5-0<br>14-5 |
| Playing a night-game<br>Playing on Sunday                             | 2-0         |
| Playing on a Monday   | 0-1         |
| Playing on a Tuesday  | 3-1         |
| Playing on a Wednesday  | 5-1         |
| Playing on a Thursday   | 1-0         |
| Playing on a Friday   | 2-1         |
| Playing on a Saturday   | 5-1         |
| Scoring margin is 5 points or less                                    | 2-3         |
| Margin is between 6-10  | 5-0         |
| Margin is between 11-20   | 7-2         |
| Margin is more than 20  | 5-0         |
| Scoring 59 points or less   | 1-1         |
| Scoring 70-79 points  | 6-3         |
| Scoring 70-79 points Scoring 80-89 points                             | 3-1         |
| Scoring 90-99 points  | 3-0         |
| Scoring 100+ points   | 0-0         |
|   |             |

#### MISCELLANEOUS

| Current streak       | L1 |
|----------------------|----|
| Home court streak    | L1 |
| Away streak          | W2 |
| Neutral court streak | L1 |

| 2016-17 SUPER (tied for team lead also included) | LATIV  | /ES     |
|--|--------|---------|
| Scoring Leaders                                  | '16-17 | Career  |
| Sindarius Thornwell                              | 11     | 44      |
|  | 9      | 10      |
| PJ Dozier  | 4      | 20      |
| Duane Notice                                     | -      |         |
| Rakym Felder                                     | 2      | 2       |
| Chris Silva                                      | 1      | 2       |
| Maik Kotsar                                      | 1      | 1       |
|  |        | _       |
| Rebounding Leaders Sindarius Thornwell           | '16-17 | Career  |
|  | 9      | 39      |
| Chris Silva                                      | 9      | 14      |
| Maik Kotsar                                      | 8      | 8       |
| PJ Dozier  | 4      | 6       |
|  |        |         |
| Assists Leaders                                  | '16-17 | Career  |
| PJ Dozier  | 12     | 18      |
| Sindarius Thornwell                              | 9      | 51      |
| Duane Notie                                      | 4      | 38      |
| Rakym Felder                                     | 4      | 4       |
| Hassani Gravett                                  | 3      | 3       |
| Justin McKie                                     | 3      | 5       |
| Maik Kotsar                                      | 2      | 2       |
|  | -      | _       |
| Blocks Leaders                                   | '16-17 | Career  |
| Chris Silva                                      | 13     | 20      |
| Sindarius Thornwell                              | 8      | 29      |
|  | 8<br>4 | 4       |
| Maik Kotsar                                      |        |         |
| Sedee Keita                                      | 2      | 2       |
| PJ Dozier  | 3      | 8       |
| Duane Notice                                     | 2      | 5       |
| Justin McKie                                     | 1      | 2       |
| Rakym Felder                                     | 1      | 1       |
| Khadim Gueye                                     | 2      | 2       |
|  |        |         |
| Steals Leaders                                   | '16-17 | Career  |
| Sindarius Thornwell                              | 11     | 48      |
| PJ Dozier  | 11     | 21      |
| Duane Notice                                     | 6      | 24      |
| Justin McKie                                     | 3      | 5       |
| Sedee Keita                                      | 2      | 2       |
| Maik Kotsar                                      | 1      | 1       |
| Hassani Gravett                                  | 1      | 1       |
| Ran Tut  | 1      | 1       |
| Maik Kotsar                                      | 1      | 1       |
| Walk Kotsai                                      | 1      | 1       |
| Double Figure Seering                            | '16-17 | Career  |
| Double-Figure Scoring                            | 18     |         |
| Sindarius Thornwell                              |        | 86      |
| PJ Dozier  | 16     | 25      |
| Chris Silva                                      | 13     | 19      |
| Duane Notice                                     | 11     | 64      |
| Maik Kotsar                                      | 7      | 7       |
| Rakym Felder                                     | 6      | 6       |
| Justin McKie                                     | 3      | 4       |
| Hassani Gravett                                  | 2      | 2       |
| TeMarcus Blanton                                 | 1      | 1       |
|  |        | _       |
| 20+ points                                       | '16-17 | Career  |
| Sindarius Thornwell                              | 9      | 24      |
| PJ Dozier  | 8      | 8       |
| Duane Notice                                     | 2      | 8       |
| Rakym Felder                                     | 1      | 1       |
| •  |        |         |
| 30+ points                                       | '16-17 | Career  |
| Sindarius Thornwell                              | 2      | 2       |
|  |        |         |
| 40+ points                                       | '16-17 | Career  |
| Sindarius Thornwell                              | 1      | 1       |
|  |        |         |
| Double-Figure Rebounding                         | '16-17 | Career  |
| Sindarius Thornwell                              | 4      | 10      |
| Chris Silva                                      | 3      | 4       |
| PJ Dozier  | 1      | 1       |
| Maik Kotsar                                      | 1      | 1       |
| aiix rootaa                                      | 1      | 1       |
| 5+ assists                                       | '16-17 | Career  |
| Sindarius Thornwell                              | 5      | 26      |
| PJ Dozier  | 5      | 8       |
|  | 2      | 6<br>16 |
| Duane Notice                                     | ∠      |         |
| D. I E.I.J.,                                     | 1      | 1       |
| Rakym Felder                                     | 1      | 1       |
| Rakym Felder<br>Hassani Gravett                  | 1<br>1 | 1       |

| 3+ steals  | '16-17        | Career |
|--|---------------|--------|
| PJ Dozier  | 7             | 11     |
| Sindarius Thornwell                                  | 6             | 21     |
| Justin McKie   | 2             | 2      |
| Duane Notice   | 2             | 8      |
| Maik Kotsar  | 1             | 1      |
| 2+ blocks  | '16-17        | Career |
| Chris Silva  | 12            | 22     |
| Sindarius Thornwell                                  | 5             | 13     |
| Maik Kotsar  | 3             | 3      |
| PJ Dozier  | 1             | 2      |
| Rakym Felder   | 1             | 1      |
| Khadim Gueye   | 1             | 1      |
| Duane Notice   | 1             | 1      |
| Double-Doubles                                       | '16-17        | Career |
| Sindarius Thornwell                                  | 4             | 10     |
| Chris Silva  | 2             | 2      |
| PJ Dozier  | 1             | 1      |
| Maik Kotsar  | 1             | 1      |
| Clutch Free Throws (under 5 r                        | nin/OT)       |        |
| Cratch Free Throws (under 5 I                        | FT-FTA        | FT%    |
| Evan Hinson  | 2-2           | 1.000  |
| Justin McKie   | 8-9           | .889   |
| Sindarius Thornwell                                  | 34-42         | .810   |
| Chris Silva  | 10-14         | .714   |
| Duane Notice   | 4-6           | .667   |
| PJ Dozier  | 14-28         | .500   |
| Maik Kotsar  | 7-13          | .538   |
| Hassani Gravett                                      | 5-10          | .500   |
| Rakym Felder   | 2-4           | .500   |
| Totals   | 86-128        | .672   |
| Dunks  | '16-17        |        |
| Chris Silva  | 20            |        |
| PJ Dozier  | 4             |        |
| Sindarius Thornwell                                  | 3             |        |
| Sedee Keita  | 2             |        |
| Maik Kotsar  | 2             |        |
| Jarrell Holliman                                     | 1             |        |
|  |               |        |
| Miscellaneous  |               |        |
| Largest Halftime Lead                                | 27 2010       |        |
| SC 37, vs. Lander (De                                |               |        |
| Opp 16, Alabama (Feb. Smallest Halftime Lead         | /, 201/)      |        |
| SC 2, at Georgia (Jan.                               | 4, 2017)      |        |
| Opp 2, Texas A&M (Ja                                 |               |        |
| Fewest Points In First Half                          |               |        |
| SC 16, Alabama (Feb.                                 | 7, 2017)      |        |
| Opp 16, Lander (Dec. 2                               | 27, 2016)     |        |
| Most Points In First Half                            |               |        |
| SC 53, vs. Lander (De                                |               |        |
| Opp 38, twice, last Geo                              | rgia (Feb. 4, | 2017)  |
| Fewest Points In Second Half                         | 20 201        |        |
| SC 26, at Memphis (I                                 |               |        |
| Opp 17, vs. Holy Cross<br>Most Points In Second Half | (1NOV. 13, 20 | 316)   |
| SC 50, vs. Auburn (Ja                                | n 24 2017)    |        |
| Opp 46, Lander (Dec. 2                               |               |        |
| Most Points in Overtime                              | 2,, 2010,     |        |
| SC 11, 2OT vs. Alaba                                 | ma (Feb. 7. 2 | 2017)  |
| Opp 9, 2OT - Alabama                                 |               |        |
| Largest Margin of Victory                            |               |        |
| SC 42, vs. SC State (N                               | Nov. 18, 2010 | 6)     |
| Opp 16, 2x, last at Ken                              |               |        |
| Smallest Margin of Victory                           | , -           |        |
| SC 1, vs. Monmouth                                   |               | 16)    |
| Opp 2, Clemson (Dec.                                 | 21, 2016)     |        |
|  |               |        |

## 2016-17 GAME BY GAME COMPARISON

|                                 | Date                                    | Result        | FG-A           | Pct          | 3FG-A        | Pct          | FT-A           | Pct          | O-D-Total            | PF       | Pts      | A  | ТО       | Blk    | Stl    | Min | Half |
|---------------------------------|---|---------------|----------------|--------------|--------------|--------------|----------------|--------------|----------------------|----------|----------|----|----------|--------|--------|-----|------|
| La Tech                         |   |               | 24-55          | .436         | 7-20         | .350         | 21-30          | .700         | 9-20-29              | 28       | 76       | 8  | 14       | 4      | 11     | 200 | 31   |
| South Carolina                  | Nov. 11, 2016                           | W, 85-76      | 30-57          | .526         | 9-18         | .500         | 16-26          | .615         | 10-25-35             | 20       | 85       | 16 | 15       | 4      | 6      | 200 | 42   |
| Holy Cross &                    |   |               | 17-45          | .378         | 5-20         | .250         | 10-15          | .667         | 5-11-16              | 16       | 49       | 12 | 9        | 0      | 3      | 200 | 32   |
| South Carolina                  | Nov. 13, 2016                           | W, 81-49      | 27-46          | .587         | 12-24        | .500         | 15-16          | .938         | 8-24-32              | 17       | 81       | 17 | 11       | 6      | 4      | 200 | 44   |
| Monmouth &                      |   |               | 20-65          | .308         | 6-28         | .214         | 23-27          | .852         | 15-26-41             | 24       | 69       | 10 | 18       | 4      | 15     | 225 | 22   |
| South Carolina                  | Nov. 15, 2016V                          | V, 70-69 (OT) | 23-68          | .338         | 7-23         | .304         | 17-25          | .680         | 16-30-46             | 22       | 70       | 15 | 20       | 5      | 7      | 225 | 29   |
| SC State &                      |   |               | 16-52          | .308         | 5-14         | .357         | 13-21          | .619         | 8-16-24              | 19       | 50       | 6  | 14       | 1      | 6      | 200 | 50   |
| South Carolina                  | Nov. 18, 2016                           | W, 92-50      | 33-65          | .508         | 8-24         | .333         | 18-21          | .857         | 17-30-47             | 17       | 92       | 17 | 13       | 9      | 6      | 200 | 92   |
| Michigan                        |   |               | 10-52          | .192         | 2-26         | .077         | 24-32          | .750         | 18-18-36             | 17       | 46       | 2  | 16       | 0      | 7      | 200 | 27   |
| U                               | Nov. 23, 2016                           | W, 61-46      | 23-53          | .434         | 4-15         | .257         | 11-18          | .611         | 15-25-40             | 24       | 61       | 10 | 13       | 6      | 5      | 200 | 33   |
| vs. Syracuse %                  |   |               | 14-44          | .318         | 6-15         | .400         | 16-26          | .615         | 9-21-30              | 19       | 50       | 9  | 17       | 2      | 6      | 200 | 26   |
| *                               | Nov. 26, 2016                           | W, 64-50      | 23-51          | .451         | 4-13         | .308         | 14-19          | .737         | 10-27-37             | 21       | 64       | 13 | 15       | 1      | 12     | 200 | 37   |
| Vermont                         | , | ,             | 18-51          | .353         | 5-20         | .250         | 9-14           | .643         | 10-21-31             | 14       | 50       | 5  | 18       | 2      | 7      | 200 | 32   |
| South Carolina                  | Dec. 1, 2016                            | W, 68-50      | 29-62          | .468         | 4-13         | .308         | 6-7            | .857         | 10-26-36             | 15       | 68       | 18 | 13       | 3      | 11     | 200 | 43   |
| FIU                             | ,                                       | ,             | 19-46          | .413         | 5-15         | .333         | 11-16          | .688         | 7-28-35              | 18       | 54       | 5  | 23       | 1      | 7      | 200 | 22   |
| South Carolina                  | Dec. 4, 2016                            | W, 70-54      | 25-61          | .410         | 8-21         | .381         | 12-19          | .632         | 11-23-34             | 17       | 70       | 15 | 9        | 6      | 13     | 200 | 36   |
| vs. Seton Hall ^                | 2010                                    | .,, , 0 3 1   | 19-55          | .345         | 3-12         | .250         | 26-36          | .722         | 18-31-49             | 18       | 67       | 6  | 17       | 2      | 6      | 200 | 27   |
| South Carolina                  | Dec. 12, 2016                           | L, 67-64      | 22-57          | .386         | 5-16         | .313         | 15-25          | .600         | 12-23-35             | 23       | 64       | 6  | 13       | 4      | 10     | 200 | 34   |
| @ USF                           | Dec. 12, 2010                           | 2, 07 01      | 21-50          | .420         | 6-11         | .545         | 18-27          | .667         | 13-28-41             | 18       | 66       | 5  | 17       | 2      | 3      | 200 | 37   |
| ~                               | Dec. 17, 2016                           | W 77-66       | 27-62          | .435         | 10-25        | .400         | 13-20          | .650         | 11-23-34             | 21       | 77       | 18 | 7        | 4      | 9      | 200 | 31   |
| Clemson                         | Dec. 17, 2010                           | w, // 00      | 21-51          | .412         | 3-16         | .188         | 17-27          | .630         | 11-25-36             | 21       | 62       | 8  | 15       | 5      | 9      | 200 | 29   |
| South Carolina                  | Dec 21 2016                             | L, 62-60      | 22-62          | .355         | 2-16         | .125         | 14-20          | .700         | 14-21-35             | 22       | 60       | 10 | 14       | 4      | 8      | 200 | 25   |
| Lander                          | Dec. 21, 2010                           | L, 02-00      | 22-62          | .355         | 5-23         | .217         | 13-19          | .684         | 10-24-34             | 17       | 62       | 12 | 13       | 4      | 7      | 200 | 16   |
|                                 | Dec. 27, 2016                           | W/ 90 62      | 35-68          | .515         | 10-22        | .455         | 10-16          | .625         | 13-32-45             | 16       | 90       | 18 | 12       | 10     | 6      | 200 | 53   |
| @ Memphis                       | Dec. 2/, 2010                           | w, 70-02      | 20-43          | .465         | 1-7          | .143         | 29-37          | .784         | 10-22-32             | 18       | 70       | 14 | 16       | 4      | 4      | 200 | 33   |
| South Carolina                  | Dec 30 2016                             | L, 70-54      | 18-57          | .316         | 9-25         | .360         | 9-15           | .600         | 17-18-35             | 30       | 54       | 12 | 19       | 2      | 6      | 200 | 28   |
| @ Georgia *                     | Dec. 50, 2010                           | L, / 0-)4     | 17-47          | .362         | 4-13         | .308         | 23-30          | .767         | 11-29-40             | 17       | 61       | 10 | 16       | 3      | 2      | 200 | 34   |
| South Carolina                  | Jan. 4, 2017                            | W, 67-61      | 26-61          | .426         | 5-17         | .294         | 10-17          | .588         | 11-23-34             | 23       | 67       | 11 | 8        | 8      | 7      | 200 | 36   |
| Texas A&M *                     | Jan. 4, 2017                            | w, 0/-01      | 27-51          | .529         | 11-19        | .579         | 3-5            | .600         | 12-25-37             | 15       | 68       | 16 | 25       | 4      | 3      | 200 | 38   |
| South Carolina                  | Jan. 7, 2017                            | W, 79-68      | 28-70          | .400         | 9-25         | .360         | 14-17          | .824         | 17-13-30             | 10       | 79       | 14 | 6        | 2      | 11     | 200 | 36   |
| at Tennessee *                  | Jan. /, 201/                            | w, / 9-00     | 17-52          | .327         | 1-11         | .091         | 25-33          | .758         | 17-13-30             | 22       | 60       | 10 | 22       | 5      | 6      | 200 | 21   |
| South Carolina                  | Jan. 11, 2017                           | W, 70-60      | 22-54          | .407         | 7-13         | .538         | 19-27          | .704         | 15-23-38             | 26       | 70       | 12 | 22       | 5      | 12     | 200 | 27   |
| Ole Miss *                      | Jan. 11, 201/                           | w, / 0-00     | 17-55          | .309         | 5-17         | .294         | 17-23          |              |                      | 23       | 56       | 8  | 21       | 3      | 9      | 200 | 20   |
| South Carolina                  | Jan. 14, 2017                           | W, 67-56      | 20-55          | .364         | 5-17         | .250         | 22-31          | .739<br>.710 | 11-21-32<br>13-29-42 | 25<br>19 | 67       | 12 | 20       | 3      | 10     | 200 | 34   |
| Florida *                       | Jan. 14, 2017                           | w, 0/-30      | 19-54          | .352         | 0-17         | .000         | 15-28          | .536         | 13-24-37             | 27       | 53       | 8  | 16       | 5      | 9      | 200 | 28   |
|                                 | I 10 2017                               | W, 57-53      | 15-54          | .294         | 4-13         | .308         | 23-34          | .676         | 12-29-41             | 28       | 57       | 8  | 15       | 6      | 7      | 200 | 20   |
|                                 | Jan. 18, 2017                           | W, 3/-33      |                |              |              |              |                |              |                      |          |          |    |          |        |        | 200 | 47   |
| at Kentucky *<br>South Carolina | I 21 2017                               | 1 05 (0       | 28-48<br>24-58 | .583<br>.414 | 8-20<br>5-20 | .400<br>.250 | 21-28<br>16-19 | .750<br>.842 | 8-24-32              | 16       | 85<br>69 | 17 | 17<br>13 | 5<br>1 | 6<br>7 | 200 | 38   |
|                                 | Jan. 21, 2017                           | L, 85-69      |                |              |              |              |                |              | 11-16-27             | 26       |          | 11 |          |        |        |     |      |
| Auburn *                        | I 2/ 2017                               | W/ 00 (0      | 21-59          | .356         | 3-21         | .143         | 24-36          | .615         | 16-21-37             | 24       | 69       | 8  | 19       | 8      | 7      | 200 | 27   |
| South Carolina                  | jan. 24, 201/                           | W, 98-69      | 30-61          | .492         | 15-26        | .577         | 23-33          | .697         | 13-25-38             | 29       | 98       | 23 | 15       | 5      | 7      | 200 | 48   |
| at Missouri *                   | I 20 2017                               | W/ (2 52      | 20-56          | .357         | 1-17         | .059         | 12-17          | .706         | 9-29-38              | 21       | 53       | 8  | 15       | 0      | 2      | 200 | 22   |
| South Carolina                  | Jan. 28, 2017                           | W, 63-53      | 20-57          | .351         | 9-25         | .360         | 14-19          | .737         | 11-32-43             | 19       | 63       | 9  | 14       | 4      | 6      | 200 | 26   |
| at LSU *                        | E. 1. 2017                              | W/ 00 (2      | 24-60          | .400         | 6-20         | .300         | 9-14           | .643         | 12-24-36             | 23       | 63       | 10 | 22       | 3      | 7      | 200 | 32   |
| South Carolina                  | Feb. 1, 2017                            | W, 88-63      | 30-61          | .492         | 7-21         | .333         | 21-31          | .677         | 11-27-38             | 17       | 88       | 10 | 14       | 1      | 10     | 200 | 50   |
| Georgia *                       | n                                       | XVI ==        | 24-49          | .490         | 5-9          | .556         | 22-28          | .786         | 9-27-36              | 20       | 75       | 12 | 15       | 5      | 6      | 200 | 38   |
| South Carolina                  | Feb. 4, 2017                            | W, 77-75      | 26-60          | .433         | 11-24        | .458         | 14-25          | .560         | 12-16-28             | 22       | 77       | 13 | 8        | 2      | 9      | 200 | 38   |
| Alabama *                       |   |               | 30-71          | .423         | 8-27         | .296         | 22-33          | .667         | 13-49-62             | 36       | 90       | 11 | 24       | 5      | 6      | 300 | 32   |
| South Carolina                  | Feb. 7, 2017 L,                         | , 90-86 (4OT) | 23-88          | .261         | 5-31         | .161         | 35-50          | .700         | 23-29-52             | 26       | 86       | 7  | 14       | 2      | 11     | 300 | 16   |

<sup>&</sup>amp; - Brooklyn Hoops Holiday Invitational (Columbia, S.C.) | % - Brooklyn Hoops Holiday Invitational (Barclays Center, Brooklyn, N.Y.) |  $^{\circ}$  - Under Armour Reunion (Madison Square Garden, New York, N.Y.) | \* - SEC contest



## **SOUTH CAROLINA GAMECOCKS**

OVERALL: 19-5; SEC: 9-2; HOME: 13-2; AWAY: 5-2; NEUTRAL: 1-1

| DATE          | OPP.                 | W/L          | SCORE I     | RECORD (SEC) | POINTS               | REBOUNDS             | ASSISTS              | BLOCKS             | STEALS A             | TTENDANCE     |
|---------------|----------------------|--------------|-------------|--------------|----------------------|----------------------|----------------------|--------------------|----------------------|---------------|
| Nov. 11, 2016 | La Tech              | W            | 85-76       | 1-0 (0-0)    | Thornwell (18)       | Thornwell (7)        | Thornwell (6)        | Silva (2)          | Dozier (2)           | 13,334 (paid) |
| Nov. 13, 2016 | Holy Cross &         | $\mathbf{W}$ | 81-49       | 2-0 (0-0)    | Thornwell (20)       | Silva (8)            | Notice/Dozier (5)    | Thornwell/Silva (2 | 2) 4 with 1          | 9,270 (paid)  |
| Nov. 15, 2016 | Monmouth &           | W            | 70-69 (OT)  | 3-0 (0-0)    | Thornwell (23)       | Silva (10)           | Thornwell/Notice (5) | Thornwell (3)      | Notice (3)           | 9,779 (paid)  |
| Nov. 18, 2016 | SC State &           | $\mathbf{W}$ | 92-50       | 4-0 (0-0)    | Thornwell (22)       | Kotsar (8)           | Dozier (6)           | Silva (3)          | Dozier (3)           | 10,159 (paid) |
| Nov. 23, 2016 | 25/24 Michigan       | W            | 61-46       | 5-0 (0-0)    | Thornwell (21)       | Thornwell (10)       | Gravett (4)          | Thornnwell (3)     | Dozier (2)           | 13,051 (paid) |
| Nov. 26, 2016 | vs. 18/16 Syracuse % | w            | 64-50       | 6-0 (0-0)    | Thornwell/Kotsar (16 | ) Dozier (10)        | Thornwell (5)        | Keita (1)          | Dozier/Thornwell (3) | 8,733         |
| Dec. 1, 2016  | Vermont              | W            | 68-50       | 7-0 (0-0)    | Dozier (21) T        | hornwell/Dozier (6   | ) Thornwell (9)      | Silva (2)          | Dozier/Thornwell (3) | 11,579 (paid) |
| Dec. 4, 2016  | FIU                  | $\mathbf{w}$ | 70-54       | 8-0 (0-0)    | Notice (27)          | Dozier/Silva (7)     | Felder (4)           | Silva (5)          | Dozier/Kotsar (4)    | 10,587 (paid) |
| Dec. 12, 2016 | vs. Seton Hall ^     | L            | 67-64       | 8-1 (0-0)    | Dozier (20)          | Silva (9)            | Dozier (3)           | Silva (4)          | 4 with 2             | 7,558         |
| Dec. 17, 2016 | at USF               | W            | 77-66       | 9-1 (0-0)    | Dozier (23)          | Kotsar (9)           | Dozier/Felder (5)    | 4 with 1           | McKie (4)            | 2,489         |
| Dec. 21, 2016 | Clemson              | L            | 62-60       | 9-2 (0-0)    | Dozier (26)          | Dozier/Kotsar (8)    | Dozier (5)           | Dozier (2)         | Dozier (4)           | 17,026 (paid) |
| Dec. 27, 2016 | Lander               | $\mathbf{W}$ | 90-62       | 10-2 (0-0)   | Felder (20)          | Silva/Kotsar (11)    | Gravett (5)          | Silva (3)          | Dozier (2)           | 10,088 (paid) |
| Dec. 30, 2016 | at Memphis           | L            | 70-54       | 10-3 (0-0)   | Dozier (13)          | Silva (8)            | 4 with 2             | Silva/Keita (1)    | Keita (2)            | 10,812        |
| Jan. 4, 2017  | at Georgia *         | W            | 67-61       | 11-3 (1-0)   | Dozier (24)          | Thornwell (11)       | Dozier (5)           | Silva/Thornwell (3 | ) Thornwell (6)      | 8,856         |
| Jan. 7, 2017  | Texas A&M *          | W            | 79-68       | 12-3 (2-0)   | Notice/Felder (19)   | Thornwell (7)        | Dozier (4)           | Kotsar/Silva (1)   | Thornwell (5)        | 14,249 (paid) |
| Jan. 11, 2017 | at Tennessee *       | W            | 70-60       | 13-3 (3-0)   | Thornwell (22)       | Kotsar (8)           | Thornwell (4)        | Silva (2)          | Thornwell (4)        | 13,794        |
| Jan. 14, 2017 | Ole Miss *           | W            | 67-56       | 14-3 (4-0)   | Dozier/Silva (16)    | Silva (11)           | 3 with 3             | Kotsar (2)         | Thornwell/Notice (2) | 15,202 (paid) |
| Jan. 18, 2017 | 19/21 Florida *      | W            | 57-53       | 15-3 (5-0)   | Thornwell (20)       | Kotsar (9)           | Felder (3)           | Silva (2)          | Thornwell/Notice (2) | 15,638 (paid) |
| Jan. 21, 2017 | at 5/5 Kentucky *    | L            | 85-69       | 15-4 (5-1)   | Thornwell (34)       | Thornwell (6)        | McKie (4)            | Thornwell (1)      | Keita (2)            | 24,389        |
| Jan. 24, 2017 | Auburn *             | W            | 98-69       | 16-4 (6-1)   | Notice (27) T        | hornwell/Kotsar (8   | ) Thornwell (5) T    | hornwell/Notice    | (2) Thornwell (2)    | 14,356 (paid) |
| Jan. 28, 2017 | at Missouri *        | W            | 63-53       | 17-4 (7-1)   | Thornwell (16)       | Thornwell (11)       | 4 with 2             | 4 with 1           | Thornwell (2)        | 6,891         |
| Feb. 1, 2017  | at LSU *             | W            | 88-63       | 18-4 (8-1)   | Notice/Dozier (17)   | Silva (8)            | Dozier (4)           | Thornwell (1)      | Thornwell/Notice (2) | 6,478         |
| Feb. 4, 2017  | Georgia *            | W            | 77-75       | 19-4 (9-1)   | Dozier (21) I        | Kotsar/Thornwell (7) | Notice/Dozier (3)    | Kotsar/Dozier (1)  | Thornwell/McKie (3)  | 18,000 (paid) |
| Feb. 7, 2017  | Alabama *            | L            | 90-86 (4OT) | 19-5 (9-2)   | Thornwell (44)       | Thornwell (21)       | Thornwell/Dozier (2) | Silva (2)          | Dozier (4)           | 14,450 (paid) |

& - Brooklyn Hoops Holiday Invitational (Columbia, S.C.) | % - Brooklyn Hoops Holiday Invitational (Barclays Center, Brooklyn, N.Y.) | ^ - Under Armour Reunion (Madison Square Garden, New York, N.Y.) | \* - indicates SEC game

| OPPONENT, RESULT  | GUARD  | GUARD     | GUARD  | FORWARD | FORWARD |
|-------------------|--------|-----------|--------|---------|---------|
| La Tech, W        | Dozier | Thornwell | Notice | Kotsar  | Silva   |
| Holy Cross, W     | Dozier | Thornwell | Notice | Kotsar  | Silva   |
| Monmouth, W       | Dozier | Thornwell | Notice | Kotsar  | Silva   |
| SC State, W       | Dozier | Thornwell | Notice | Kotsar  | Silva   |
| Michigan, W       | Dozier | Thornwell | Notice | Kotsar  | Silva   |
| vs. Syracuse, W   | Dozier | Thornwell | Notice | Kotsar  | Silva   |
| Vermont, W        | Dozier | Thornwell | Notice | Kotsar  | Silva   |
| FIU, W            | Dozier | McKie     | Notice | Kotsar  | Silva   |
| vs. Seton Hall, L | Dozier | McKie     | Notice | Kotsar  | Silva   |
| at USF, W         | Dozier | McKie     | Notice | Kotsar  | Silva   |
| Clemson, L        | Dozier | McKie     | Notice | Kotsar  | Silva   |
| Lander, W         | Dozier | McKie     | Notice | Kotsar  | Silva   |
| at Memphis, L     | Dozier | McKie     | Notice | Kotsar  | Silva   |
| at Georgia, W     | Dozier | Thornwell | Notice | Kotsar  | Silva   |
| Texas A&M, W      | Dozier | Thornwell | Notice | Kotsar  | Silva   |
| at Tennessee, W   | Dozier | Thornwell | Notice | Kotsar  | Silva   |
| Ole Miss, W       | Dozier | Thornwell | Notice | Kotsar  | Silva   |
| Florida, W        | Dozier | Thornwell | Notice | Kotsar  | Silva   |
| at Kentucky, L    | Felder | Thornwell | Notice | Kotsar  | Silva   |
| Auburn, W         | Dozier | Thornwell | Notice | Kotsar  | Silva   |
| at Missouri, W    | Dozier | Thornwell | Notice | Kotsar  | Silva   |
| at LSU, W         | Dozier | Thornwell | Notice | Kotsar  | Silva   |
| Georgia, W        | Dozier | Thornwell | Notice | Kotsar  | Silva   |
| Alabama, L        | Dozier | Thornwell | Notice | Kotsar  | Silva   |

#### EXB - SOUTH CAROLINA 107, NEWBERRY 89 NOV. 6, 2016/COLONIAL LIFE ARENA

COLUMBIA, S.C. - South Carolina opened its 2016-17 season with a 107-89 exhibition win over Newberry College on Sunday afternoon at Colonial Life Arena. Carolina shot 50.0 percent from the field in the game en route to its offensive outburst. Senior guard Sindarius Thornwell led all players with 34 points on 13-of-24 shooting. The Lancaster, S.C., native, recorded a double-double with 11 rebounds, which led the team. He also led the team with five assists and five blocks.

South Carolina jumped out to a 12-point lead in the first half with 11:23 left, but Newberry would keep the game competitive forcing 12 turnovers and knocking down 10 shots from deep. Thornwell led all scorers at the break with 16 points on 6-of-10 shooting. He also led the team with five rebounds. Carolina shot 51.5 percent from the field as they headed to halftime with a 53-46 lead.

The Gamecocks opened the second half on a 29-11 run, building their lead to 81-57. Thornwell (10 points) and sophomore guard PJ Dozier (nine points) helped fuel the scoring outburst with 26 of those points. Dozier finished tied for second on the team with 17 points. Senior guard Duane Notice, last season's SEC Sixth Man of the Year, also poured in 17 points. Notice was 4-for-9 from behind the arc.

Carolina's defense ramped up in the second half holding Newberry to a 42.1 field goal percentage. The Gamecocks forced 21 turnovers in the game and out-rebounded the Wolves 52-33. Newberry, who looked to run all game with a smaller lineup, would finish the game with 39 attempts from three-point range.

With the win, South Carolina remains unbeaten in five career exhibition contests under the direction of Head Coach Frank Martin

#### GAME 1 - SOUTH CAROLINA 85, LA TECH 76 NOV. 11, 2016/COLONIAL LIFE ARENA

COLUMBIA, S.C. - The South Carolina men's basketball team (1-0) opened the 2016-17 regular season with an 85-76 victory over Louisiana Tech (0-1) Friday night. Four Gamecock starters were in double-figures, led by senior guard Sindarius Thornwell, who poured in 18 points. The Lancaster, S.C., native filled up the stat sheet leading the team in rebounds (7) and assists (6).

Senior guard Duane Notice (17), sophomore guard PJ Dozier (17) and sophomore forward Chris Silva (11) were the other South Carolina starters in double figures. Dozier's 17 points were a new career-high.

The Gamecocks jumped out to a 7-2 lead to start the game behind five points from Dozier. The Gamecocks extended their lead to 16-6 after Thornwell hit a 3-pointer with 12:49 left in the first half.

South Carolina's half court defense was suffocating in the first 10 minutes, as they held the Bulldogs to 29 percent shooting from the field. Louisiana Tech finished half one 11-of-29 from the field (37.9 percent).

The Bulldogs closed the gap to 18-16 with 10:24 left, but Carolina pushed the lead back to nine at 36-27 with 2:36 to play in the half after back-to-back 3s from senior guard Justin McKie and sophomore guard Hassani Gravett.

Gravett ended the first half with an exclamation point as he tipped in a Notice 3-point miss at the buzzer. Carolina led 42-31 at the break as the, Villa Rica, Ga. native's, tip-in gave the team its biggest lead of the first half at 11.

Thornwell led all scorers at halftime with nine points on 4-of-8 shooting. He also had five rebounds and three assists. Junior forward Ran Tut had a nice first half off the bench, dropping four points and tying for the team lead in rebounds with five. Notice had eight points, Dozier seven and Gravett seven to round our Carolina's scoring in the opening period. Carolina out-rebounded La Tech 22-18 in half one.

In the second half, the Bulldogs cut the deficit to seven with 14:13 left after a 3-pointer by sophomore guard Derric Jean from the right wing. La Tech's Jacobi Boykins stole the ball at half court finishing with an emphatic dunk at the other end to cut the lead to 59-54. He was whistled for a technical foul after the play. Notice missed both free throws but Silvia put the Gamecocks back up by seven after a dunk on the ensuing possession off a great dish from Gravett.

La Tech's Daquan Bracy would cut the lead to four at 65-61, knocking down a 3-pointer with 7:58 left. Thornwell would answer the basket with a fast break 3 of his own from the left corner to put Carolina back up seven with 5:56 on the clock. The Bulldogs answered, but Silva increased the lead to nine with a 3-point play with 4:31 left after beating Jean to the hole for the and-one bucket.

Thornwell and Silva again halted La Tech's momentum after bringing Colonial Life Arena to its feet with two straight transition dunks, pushing the lead to 80-70 with 2:37 left, and the Gamecocks would close the nine-point win.

#### GAME 2 - SOUTH CAROLINA 81, HOLY CROSS 49 NOV. 13, 2016/COLONIAL LIFE ARENA

COLUMBIA, S.C. - South Carolina (2-0) picked up its second win of the season Sunday night at Colonial Life Arena after an 81-49 victory versus Holy Cross (0-1). The Gamecock defense limited the Crusaders to just 17 second half points and 30 percent shooting (6-20) from the field in the half. Carolina senior guard Sindarius Thornwell had 20 points to lead all scorers.

After trailing 4-3 early in the game, Carolina went on a 9-0 run after a put-back dunk by sophomore Chris Silva that put the Gamecocks up 12-4. Senior guard Justin McKie extended the early lead to 10 after a transition layup put Carolina ahead 18-8 with 11:56 to go in the first half. McKie's layup forced Crusader Head Coach Bill Carmody to take a timeout after his team started the game 2-for-11 from the field (18.1 percent).

After the timeout, freshman guard Rakym Felder hit a 3-pointer from the top of the key to put the Gamecocks up 24-13. Carolina started the game on fire from the field, hitting 10-of-14 shots, good for 71.4 percent.

Holy Cross cut the lead to five at the 7:08 mark, but Thornwell answered with a post up bucket from the left block to put the Gamecocks up 33-26. Senior guard Duane Notice then hit a 3 on the team's next possession, putting Carolina up 10, 36-26, with 3:03 left in the opening half.

Senior guard PJ Dozier hit his third 3 of the first half from the left wing with 1:29 left to put the Gamecocks up 15. Holy Cross answered with a 3-point bucket of its own. The teams exchanged 3s again on their next possessions, as Thornwell hit from deep for Carolina and Robert Champion, the Crusaders' leading scorer from a year ago, hit one for Holy Cross. Champion's 3 cut the deficit to 12 just before the half with Carolina leading 44-32.

Thornwell led all scorers at the break with 14. Dozier was the second-leading scorer on the stat sheet with 13 first-half points for the Gamecocks. Notice had four assists to lead all players. Carolina shot 58.3 percent in the opening period, including going 8-of-13 from deep. Champion, and forward Malachi Alexander, each scored 12 points for the Crusaders to account for 24 of the team's 32 first-half points.

Carolina picked up right where it left off in the second half as Thornwell hit a 3 at the 15:03 mark to give the Gamecocks a 16-point lead, 53-37. McKie tallied his eighth point with just under 12 minutes to play with a high floater in the lane, which put Carolina up by 20, 59-39.

The Gamecocks defense remained locked in during half two. Holy Cross started the second half 4-for-13, just 30.8 percent from the field. Carolina's hot shooting continued on the offensive end, as it started the second half 8-of-16 (50 percent).

Thornwell hit his fourth 3 of the game with 8:34 left to put the Gamecocks up 66-42. He finshed the night 4-for-6 from behind the arc. McKie joined Thornwell in double figures, scoring his 10th point of the night with 3:08 left after stealing the ball and taking it coast-to-coast for the lay in to give Carolina a 74-47 lead late in the game.

#### **EXHIBITION**



Official Basketball Box Score -- Game Totals -- Final Statistics

Newberry vs South Carolina

11/6/16 4:30 p.m. at Columbia, S.C. (Colonial Life Arena)

#### Newberry 89 • 0-0

|    |                   |   | Total  | 3-Ptr  |        | Rel | oour | nds |    |    |    |    |     |     |     |
|----|-------------------|---|--------|--------|--------|-----|------|-----|----|----|----|----|-----|-----|-----|
| ** | Player            |   | FG-FGA | FG-FGA | FT-FTA | Off | Def  | Tot | PF | TP | Α  | TO | Blk | Stl | Min |
| 02 | Quaman Burton     | g | 0-3    | 0-1    | 2-2    | 1   | 3    | 4   | 1  | 2  | 3  | 3  | 0   | 0   | 17  |
| 04 | Rob Valentine     | g | 3-6    | 2-4    | 0-0    | 1   | 0    | 1   | 3  | 8  | 0  | 1  | 0   | 0   | 17  |
| 15 | Xavier Hill       | g | 2-6    | 0-2    | 1-1    | 1   | 1    | 2   | 2  | 5  | 1  | 2  | 0   | 0   | 16  |
| 20 | D.J. Copeland     | g | 3-6    | 2-4    | 0-0    | 1   | 1    | 2   | 2  | 8  | 4  | 0  | 0   | 1   | 16  |
| 30 | James Stepp       | g | 5-12   | 3-8    | 0-0    | 1   | 1    | 2   | 0  | 13 | 0  | 3  | 0   | 3   | 17  |
| 00 | Gerald Evans      |   | 2-5    | 1-1    | 0-0    | 1   | 3    | 4   | 0  | 5  | 3  | 5  | 0   | 1   | 23  |
| 01 | Musah Sackor      |   | 0-2    | 0-0    | 0-0    | 1   | 0    | 1   | 2  | 0  | 0  | 1  | 1   | 1   | 4   |
| 03 | Marshall Lange    |   | 4-11   | 3-7    | 0-0    | 0   | 4    | 4   | 2  | 11 | 2  | 2  | 0   | 3   | 23  |
| 05 | Sikander Nielsen  |   | 5-8    | 2-4    | 1-1    | 0   | 2    | 2   | 3  | 13 | 2  | 2  | 0   | 0   | 23  |
| 10 | Luke Gibson       |   | 0-0    | 0-0    | 0-0    | 0   | 0    | 0   | 0  | 0  | 0  | 0  | 0   | 0   | 1   |
| 12 | Jamaal Satisfield |   | 4-5    | 1-1    | 1-3    | 1   | 4    | 5   | 3  | 10 | 0  | 1  | 0   | 0   | 13  |
| 22 | Mason Spease      |   | 4-8    | 4-8    | 0-0    | 0   | 3    | 3   | 2  | 12 | 2  | 0  | 1   | 1   | 23  |
| 23 | Amp Moore         |   | 1-3    | 0-0    | 0-0    | 0   | 1    | 1   | 2  | 2  | 1  | 1  | 0   | 1   | 7   |
|    | Team              |   |        |        |        | 1   | 1    | 2   |    |    |    |    |     |     |     |
|    | Totals            |   | 33-75  | 18-40  | 5-7    | 9   | 24   | 33  | 22 | 89 | 18 | 21 | 2   | 11  | 200 |

FG % 1st Half: 17-37 45.9% 2nd half: 16-38 42.1% Game: 33-75 44.0% Dead SFG % 1st Half: 10-22 45.5% 2nd half: 8-18 44.4% Game: 18-40 45.0% Rebo

#### South Carolina 107 • 0-0

|    |                      |   | Total  | 3-Ptr  |        | Rel | oour | ıds |    |     |    |    |     |     |     |
|----|----------------------|---|--------|--------|--------|-----|------|-----|----|-----|----|----|-----|-----|-----|
| ** | Player               |   | FG-FGA | FG-FGA | FT-FTA | Off | Def  | Tot | PF | TP  | Α  | TO | Blk | Stl | Min |
| 21 | KOTSAR, Maik         | f | 2-3    | 0-0    | 1-2    | 1   | 2    | 3   | 0  | 5   | 2  | 0  | 0   | 1   | 17  |
| 30 | SILVA, Chris         | f | 2-3    | 0-0    | 0-0    | 3   | 3    | 6   | 5  | 4   | 1  | 3  | 1   | 1   | 10  |
| 00 | THORNWELL, Sindarius | g | 13-24  | 2-8    | 6-6    | 6   | 5    | 11  | 1  | 34  | 5  | 3  | 5   | 2   | 36  |
| 10 | NOTICE, Duane        | g | 5-13   | 4-10   | 3-3    | 0   | 5    | 5   | 0  | 17  | 2  | 1  | 0   | 0   | 36  |
| 15 | DOZIER, PJ           | g | 7-16   | 0-2    | 3-3    | 1   | 3    | 4   | 0  | 17  | 3  | 3  | 0   | 3   | 27  |
| 02 | GRAVETT, Hassani     |   | 1-3    | 0-0    | 2-2    | 0   | 1    | 1   | 1  | 4   | 3  | 2  | 1   | 0   | 14  |
| 05 | BLANTON, TeMarcus    |   | 3-8    | 2-3    | 0-0    | 2   | 1    | 3   | 1  | 8   | 0  | 1  | 0   | 0   | 13  |
| 12 | GUEYE, Khadim        |   | 2-2    | 0-0    | 2-5    | 1   | 6    | 7   | 2  | 6   | 1  | 1  | 0   | 0   | 20  |
| 20 | MCKIE, Justin        |   | 3-5    | 1-2    | 2-2    | 4   | 2    | 6   | 1  | 9   | 4  | 3  | 0   | 1   | 19  |
| 31 | HOLLIMAN, Jarrell    |   | 1-1    | 0-0    | 1-2    | 1   | 2    | 3   | 0  | 3   | 0  | 1  | 0   | 1   | 8   |
|    | Team                 |   |        |        |        | 0   | 3    | 3   |    |     |    |    |     |     |     |
|    | Totals               |   | 39-78  | 9-25   | 20-25  | 19  | 33   | 52  | 11 | 107 | 21 | 18 | 7   | q   | 200 |

| FG % 1st Half: 17-33 51.5% | 2nd half: 22-45 48.9% | Game: 39-78 50.0% | Deadst | 376 % 1st Half: 5-11 45.5% | 2nd half: 4-14 28.6% | Game: 39-78 50.0% | Rebound | FT % 1st Half: 14-17 82.4% | 2nd half: 6-8 75.0% | Game: 20-25 80.0% | 1,1

Officials: Olandis Poole, Garrick Shannon, Roger Ayers Technical fouls: Newberry-None. South Carolina-None. Attendance: Exhibition contest

#### **GAME 1**



Official Basketball Box Score -- Game Totals -- Final Statistics
Louisiana Tech vs South Carolina
11/11/16 6:30 p.m. ET at Columbia. S.C. (Colonial Life Arena)

Total 3.Ptr

#### Louisiana Tech 76 • 0-1

|    |                    |   | IULdi  | 3-PU   |        | . Re | DUUI | ius . |    |    |   |    |     |     |     |
|----|--------------------|---|--------|--------|--------|------|------|-------|----|----|---|----|-----|-----|-----|
| ** | Player             |   | FG-FGA | FG-FGA | FT-FTA | Off  | Def  | Tot   | PF | TP | Α | TO | Blk | Stl | Min |
| 02 | MCCREE, Erik       | f | 1-8    | 0-4    | 6-8    | 2    | 2    | 4     | 4  | 8  | 1 | 2  | 0   | 0   | 31  |
| 24 | SHERMAN, Omar      | f | 6-9    | 0-2    | 0-0    | 0    | 7    | 7     | 2  | 12 | 0 | 1  | 2   | 0   | 32  |
| 00 | BOYKINS, Jacobi    | g | 4-7    | 2-4    | 4-7    | 1    | 1    | 2     | 5  | 14 | 0 | 1  | 0   | 3   | 20  |
| 01 | JEAN, Derric       | g | 4-11   | 2-3    | 8-9    | 3    | 2    | 5     | 4  | 18 | 1 | 4  | 0   | 1   | 33  |
| 25 | DAVIS, Qiydar      | g | 2-4    | 1-3    | 0-0    | 0    | 0    | 0     | 3  | 5  | 0 | 3  | 0   | 2   | 26  |
| 03 | HARRIS, Jalen      |   | 2-7    | 0-2    | 2-2    | 0    | 3    | 3     | 4  | 6  | 2 | 2  | 1   | 3   | 18  |
| 04 | BRACEY, DaQuan     |   | 5-7    | 2-2    | 0-2    | 0    | 1    | 1     | 5  | 12 | 2 | 0  | 0   | 0   | 23  |
| 05 | WHITE, Joniah      |   | 0-2    | 0-0    | 1-2    | 3    | 0    | 3     | 1  | 1  | 0 | 0  | 1   | 0   | 8   |
| 22 | WASHINGTON, Jy'lan |   | 0-0    | 0-0    | 0-0    | 0    | 0    | 0     | 0  | 0  | 1 | 0  | 0   | 0   | 0+  |
| 35 | POWELL, Oliver     |   | 0-0    | 0-0    | 0-0    | 0    | 4    | 4     | 0  | 0  | 1 | 0  | 0   | 2   | 9   |
|    | Team               |   |        |        |        | 0    | 0    | 0     |    |    |   | 1  |     |     |     |
|    | Totals             |   | 24-55  | 7-20   | 21-30  | 9    | 20   | 29    | 28 | 76 | 8 | 14 | 4   | 11  | 200 |
|    |                    |   |        | 26 500 |        | ٠.   |      |       |    |    |   |    |     |     |     |

FG % 1st Half: 11-29 37.9% 2nd half: 13-26 50.0% Game: 24-55 43.6% 3FG % 1st Half: 0-7 0.0% 2nd half: 7-13 53.8% Game: 7-20 35.0% FT % 1st Half: 9-14 64.3% 2nd half: 12-16 75.0% Game: 21-30 70.0%

#### South Carolina 85 • 1-0

|    |                      |   | Total  | 3-Ptr  |        | Re  | bour | ıds |    |    |    |    |     |     |     |
|----|----------------------|---|--------|--------|--------|-----|------|-----|----|----|----|----|-----|-----|-----|
| ** | Player               |   | FG-FGA | FG-FGA | FT-FTA | Off | Def  | Tot | PF | TP | Α  | TO | Blk | Stl | Min |
| 21 | KOTSAR, Maik         | f | 2-2    | 0-0    | 0-3    | 1   | 1    | 2   | 4  | 4  | 0  | 0  | 0   | 1   | 14  |
| 30 | SILVA, Chris         | f | 4-6    | 0-0    | 3-5    | 0   | 2    | 2   | 4  | 11 | 0  | 1  | 2   | 0   | 18  |
| 00 | THORNWELL, Sindarius | g | 7-16   | 2-4    | 2-2    | 1   | 6    | 7   | 4  | 18 | 6  | 6  | 1   | 1   | 32  |
| 10 | NOTICE, Duane        | g | 4-7    | 3-6    | 6-8    | 0   | 1    | 1   | 0  | 17 | 3  | 3  | 0   | 1   | 29  |
| 15 | DOZIER, PJ           | g | 5-9    | 2-3    | 5-6    | 0   | 4    | 4   | 3  | 17 | 2  | 2  | 0   | 2   | 30  |
| 02 | GRAVETT, Hassani     |   | 3-7    | 1-2    | 0-2    | 2   | 1    | 3   | 0  | 7  | 2  | 1  | 0   | 0   | 24  |
| 12 | GUEYE, Khadim        |   | 0-0    | 0-0    | 0-0    | 0   | 0    | 0   | 3  | 0  | 0  | 1  | 0   | 0   | 1   |
| 14 | TUT, Ran             |   | 2-5    | 0-1    | 0-0    | 2   | 4    | 6   | 0  | 4  | 1  | 0  | 1   | 1   | 19  |
| 20 | MCKIE, Justin        |   | 1-3    | 1-2    | 0-0    | 1   | 4    | 5   | 0  | 3  | 1  | 1  | 0   | 0   | 19  |
| 31 | HOLLIMAN, Jarrell    |   | 2-2    | 0-0    | 0-0    | 0   | 0    | 0   | 2  | 4  | 1  | 0  | 0   | 0   | 14  |
|    | Team                 |   |        |        |        | 3   | 2    | 5   |    |    |    |    |     |     |     |
|    | Totals               |   | 30-57  | 9-18   | 16-26  | 10  | 25   | 35  | 20 | 85 | 16 | 15 | 4   | 6   | 200 |

FG % 1st Half: 16-36 44.4% 2nd half: 14-21 66.7% Game: 30-57 52.6% 3FG % 1st Half: 6-13 46.2% 2nd half: 3-5 60.0% Game: 9-18 50.0% FT % 1st Half: 4-5 80.0% 2nd half: 12-21 57.1% Game: 16-26 61.5%

Officials: Tony Greene, Glenn Tuitt, Todd Austin Technical fouls: Louisiana Tech-BOYKINS, Jacobi. South Carolina-None. Attendance: 1344 2016-17 Season Opener

| Score by periods | 1st | 2nd | Total |
|------------------|-----|-----|-------|
| Louisiana Tech   | 31  | 45  | 76    |
| South Carolina   | 42  | 43  | 85    |

Last FG - TECH 2nd-00:16, SC 2nd-00:49. Largest lead - TECH by 1 1st-19:39, SC by 15 2nd-17:54. TECH led for 01:19. SC led for 38:20. Game was tied for 00:2: Points Paint T/O Chance Break Ben TECH 30 18 9 10 15 SC 38 17 19 13 18 Score tied - 0 times.

#### GAME 2



Official Basketball Box Score -- Game Totals -- Final Statistics
Holy Cross vs South Carolina
11/13/16 6 p.m. ET at Columbia, S.C. (Colonial Life Arena)

#### Holy Cross 49 ● 0-1

|    |                     | Total  | 3-PTF  |        | Kel | DOUL | IOS |    |    |    |    |     |     |     |
|----|---------------------|--------|--------|--------|-----|------|-----|----|----|----|----|-----|-----|-----|
| ** | Player              | FG-FGA | FG-FGA | FT-FTA | Off | Def  | Tot | PF | TP | Α  | TO | Blk | Stl | Min |
| 20 | Jehyve Floyd f      | 0-1    | 0-0    | 0-0    | 0   | 1    | 1   | 3  | 0  | 2  | 0  | 0   | 0   | 17  |
| 21 | Malachi Alexander f | 5-11   | 3-5    | 2-4    | 3   | 3    | 6   | 2  | 15 | 2  | 0  | 0   | 1   | 36  |
| 02 | Anthony Thompson g  | 1-4    | 0-2    | 1-3    | 1   | 1    | 2   | 2  | 3  | 1  | 2  | 0   | 0   | 37  |
| 10 | Patrick Benzan g    | 2-3    | 0-0    | 0-0    | 0   | 0    | 0   | 1  | 4  | 4  | 1  | 0   | 2   | 34  |
| 22 | Robert Champion g   | 7-15   | 2-6    | 2-2    | 1   | 3    | 4   | 4  | 18 | 0  | 5  | 0   | 0   | 34  |
| 01 | Karl Charles        | 0-4    | 0-3    | 3-4    | 0   | 1    | 1   | 2  | 3  | 3  | 0  | 0   | 0   | 20  |
| 12 | Clayton Le Sann     | 0-2    | 0-2    | 0-0    | 0   | 0    | 0   | 0  | 0  | 0  | 0  | 0   | 0   | 3   |
| 31 | Matt Zignorski      | 0-1    | 0-1    | 0-0    | 0   | 0    | 0   | 0  | 0  | 0  | 0  | 0   | 0   | 6   |
| 42 | Matt Husek          | 2-4    | 0-1    | 2-2    | 0   | 1    | 1   | 2  | 6  | 0  | 0  | 0   | 0   | 13  |
|    | Team                |        |        |        | 0   | 1    | 1   |    |    |    | 1  |     |     |     |
|    | Totals              | 17-45  | 5-20   | 10-15  | 5   | 11   | 16  | 16 | 49 | 12 | 9  | 0   | 3   | 200 |

FG % 1st Half: 11-25 44.0% 2nd half: 6-20 30.0% Game: 17-45 37.8% Deadba 3FG % 1st Half: 5-11 45.5% 2nd half: 0-9 0.0% Game: 5-20 25.0% Rebount Ff % 1st Half: 5-6 83.3% 2nd half: 5-9 55.6% Game: 10-15 66.7% 2

Total 3-Ptr

#### South Carolina 81 • 2-0

| ** | Player               |   | FG-FGA | FG-FGA | FT-FTA | Off | Def | Tot | PF | TP | Α  | TO | Blk | Stl | Min |
|----|----------------------|---|--------|--------|--------|-----|-----|-----|----|----|----|----|-----|-----|-----|
| 21 | KOTSAR, Maik         | f | 2-2    | 0-0    | 2-2    | 1   | 2   | 3   | 3  | 6  | 0  | 1  | 0   | 0   | 15  |
| 30 | SILVA, Chris         | f | 4-6    | 0-0    | 1-2    | 3   | 5   | 8   | 4  | 9  | 0  | 0  | 2   | 0   | 18  |
| 00 | THORNWELL, Sindarius | g | 5-9    | 4-6    | 6-6    | 2   | 3   | 5   | 1  | 20 | 0  | 0  | 2   | 0   | 27  |
| 10 | NOTICE, Duane        | g | 2-5    | 2-4    | 0-0    | 0   | 0   | 0   | 1  | 6  | 5  | 3  | 0   | 1   | 23  |
| 15 | DOZIER, PJ           | g | 4-7    | 3-6    | 4-4    | 0   | 3   | 3   | 3  | 15 | 5  | 2  | 0   | 1   | 28  |
| 02 | GRAVETT, Hassani     |   | 2-6    | 0-3    | 0-0    | 0   | 2   | 2   | 2  | 4  | 4  | 3  | 0   | 1   | 17  |
| 04 | FELDER, Rakym        |   | 2-2    | 2-2    | 2-2    | 0   | 1   | 1   | 0  | 8  | 3  | 1  | 0   | 0   | 14  |
| 05 | BLANTON, TeMarcus    |   | 1-1    | 1-1    | 0-0    | 0   | 1   | 1   | 0  | 3  | 0  | 0  | 0   | 0   | 3   |
| 12 | GUEYE, Khadim        |   | 0-0    | 0-0    | 0-0    | 1   | 1   | 2   | 1  | 0  | 0  | 1  | 1   | 0   | 13  |
| 14 | TUT, Ran             |   | 0-0    | 0-0    | 0-0    | 0   | 3   | 3   | 0  | 0  | 0  | 0  | 1   | 1   | 8   |
| 20 | MCKIE, Justin        |   | 5-7    | 0-2    | 0-0    | 0   | 1   | 1   | 0  | 10 | 0  | 0  | 0   | 0   | 22  |
| 31 | HOLLIMAN, Jarrell    |   | 0-1    | 0-0    | 0-0    | 1   | 0   | 1   | 2  | 0  | 0  | 0  | 0   | 0   | 12  |
|    | Team                 |   |        |        |        | 0   | 2   | 2   |    |    |    |    |     |     |     |
|    | Totals               |   | 27-46  | 12-24  | 15-16  | 8   | 24  | 32  | 17 | 81 | 17 | 11 | 6   | 4   | 200 |

FG % 1st Half: 14-24 58.3% 2nd half: 13-22 59.1% Game: 27-46 58.7% Deadba 3FG % 1st Half: 8-13 61.5% 2nd half: 4-11 36.4% Game: 12-24 50.0% Rebounc Ff % 1st Half: 8-8 10.00 2nd half: 7-8 875% Game: 15-6 93.8% L/2

Officials: Pat Adams, Joe Lindsay, Jerry Heater Technical fouls: Holy Cross-None. South Carolina-None. Attendance: 9270

 Score by periods
 1st
 2nd
 Total

 Holy Cross
 32
 17
 49

 South Carolina
 44
 37
 81

| In Off 2nd Fast | Points Paint T/O Chance Break Benn HC 20 9 4 9 9 SC 30 12 13 14 25 | Score tied - 0 times.

Last FG - HC 2nd-02:43, SC 2nd-00:32. Largest lead - HC by 1 1st-18:36, SC by 32 2nd-00:32. HC led for 01:01. SC led for 38:43. Game was tied for 00:16.

#### **GAME 3 - SOUTH CAROLINA 70, MONMOUTH 69** NOV. 15. 2016/COLONIAL LIFE ARENA

COLUMBIA, S.C. - PJ Dozier scored the game-winning jumper on a lob from Duane Notice as time expired in overtime Tuesday night at Colonial Life Arena to power South Carolina (3-0) to a 70-69 non-conference win over Monmouth (1-1). Senior guard Sindarius Thornwell led all scorers for the third-straight game with 23 points. He also had nine rebounds and five assists.

Tonight's game marks Carolina's third game in five days to open the 2016-17 s Carolina got off to a fast start, opening the game on a 13-0 run. Thornwell and Notice each hit 3s as the Gamecocks opened the game 4-of-7 from the field. Monmouth started the game 0-for-9 and didn't get its first bucket until 13:12 left in the first half.

South Carolina pushed its run to 17-2 just before the second media timeout on a Chris Silvia made free throw. The Gamecocks went 9-for-13 from the charity stripe in the first 10 minutes, after a pair of Notice free throws made the score 19-2.

The Hawks would battle back into the game, cutting the lead to 19-7 with 7:35 left in the opening period, after taking advantage of an 0-for-11 field-goal drought for Carolina that lasted over 10 minutes. Redshirt-sophomore guard TeMarcus Blanton ended the drought after knocking down a 3 to push the Carolina lead to 22-7 with 6:59 left in the half.

Monmouth went on a 6-0 run to cut the lead to nine at 22-13, but the Gamecocks remained ahead 26-13 after back-to-back buckets by senior guard Justin McKie. The Hawks scored the final two baskets of the half to make it 29-22 as the teams headed to the locker room.

Both teams struggled shooting the ball for long stretches in the first half. Monmouth finished the first half 7-for-30 (23.3 percent), while South Carolina shot 8-of-30, good for 26.7 percent.

The Gamecocks started the second half much like half one, going on an 11-0 run after knocking down 4-of-7 shots from the field (57.1 percent). They led 38-22 at the first media timeout. Thornwell (4) and Notice (5) tallied nine of the 11 points

The Hawks started half two 2-of-9 (22.2 percent) from the field, but then went on a 16-2 run, holding Carolina scoreless for nearly five minutes before a Silva reverse lay-in. McKie and Notice each hit 3s in the stretch to make it 50-46, but the Hawks got back within two at the under-eight media timeout. Monmouth took its first lead at 52-50 with 6:52 left after a put-back lay-in by big man Diago Quinn.

Thornwell scored five-straight points to put the Gamecocks back ahead, 55-52, forcing a timeout by head coach King Rice with 5:45 remaining in the second half. Monmouth then had a four-minute field goal draught before scoring four-straight to tie it up at 58-58 with 1:23 remaining. A pair of Thornwell free throws put Carolina ahead by two with 31.7 seconds left, but Micah Seaborn answered for the Hawks with

two free throws of his own to tie the score again.

The Gamecocks turned it over off an inbounds play with eight seconds left. Monmouth got a shot off from the right wing, but Thornwell skied high to block it. Carolina got the ball back with .07 seconds left. Dozier launched a half-court heave from

the left side that rimmed in-and-out and the game headed to overtime tied at 60.

Dozier, who did not score in regulation, scored six of the team's 10 points in overtime, to propel Carolina to victory. Thornwell scored the other four points from the free throw line. Nine of his 23 points came from the charity stripe Tuesday night. Notice (15) and Silva (10) joined Thornwell in double-figures. Silva tallied his first career double-double after leading the team with 10 rebounds.

The Hawks finished the game with four players in double-figures. Chris Brady led the way with 17 points and 10 rebounds. Je'Lon Hornbeak (14), Micah Seaborn (11) and Justin Robinson (11) were also in double-figures for Monmouth. The Gamecocks held Robinson, who was the unanimous selection for MAAC Preseason Player of the Year, to just 2-of-13 shooting.

#### GAME 3



Official Basketball Box Score -- Game Totals -- Final Statistics Monmouth vs South Carolina 11/15/16 6:30 p.m. ET at Columbia. S.C. (Colonial Life Arena)

|    |                    | Total  | 3-Ptr  |        | Rel | oour | ıds |    |    |    |    |     |     |     |
|----|--------------------|--------|--------|--------|-----|------|-----|----|----|----|----|-----|-----|-----|
| ** | Player             | FG-FGA | FG-FGA | FT-FTA | Off | Def  | Tot | PF | TP | Α  | TO | Blk | Stl | Min |
| 43 | Brady, Chris c     | 7-10   | 0-1    | 3-4    | 4   | 6    | 10  | 3  | 17 | 0  | 2  | 0   | 0   | 32  |
| 00 | James, Josh g      | 1-5    | 0-0    | 0-0    | 0   | 1    | 1   | 4  | 2  | 1  | 2  | 0   | 2   | 29  |
| 10 | Seaborn, Micah g   | 2-12   | 1-6    | 6-8    | 1   | 4    | 5   | 0  | 11 | 2  | 1  | 1   | 4   | 39  |
| 11 | Hornbeak, Je'lon g | 3-12   | 1-5    | 7-7    | 4   | 5    | 9   | 4  | 14 | 2  | 0  | 1   | 3   | 31  |
| 12 | Robinson, Justin g | 2-13   | 2-9    | 5-6    | 0   | 2    | 2   | 4  | 11 | 4  | 5  | 0   | 2   | 38  |
| 01 | Sarr, Pierre       | 2-2    | 0-0    | 0-0    | 0   | 2    | 2   | 2  | 4  | 0  | 1  | 0   | 1   | 5   |
| 14 | Traore, Mustapha   | 0-0    | 0-0    | 0-0    | 0   | 0    | 0   | 1  | 0  | 0  | 1  | 0   | 0   | 3   |
| 23 | Tilghman, Austin   | 0-0    | 0-0    | 0-0    | 0   | 1    | 1   | 2  | 0  | 0  | 4  | 0   | 1   | 15  |
| 30 | Stewart, Collin    | 2-8    | 2-7    | 0-0    | 0   | 0    | 0   | 1  | 6  | 1  | 1  | 0   | 2   | 20  |
| 32 | Quinn, Diago       | 1-1    | 0-0    | 2-2    | 1   | 1    | 2   | 3  | 4  | 0  | 0  | 0   | 0   | 4   |
| 44 | Ibiezugbe, Sam     | 0-2    | 0-0    | 0-0    | 3   | 3    | 6   | 0  | 0  | 0  | 1  | 2   | 0   | 9   |
|    | Team               |        |        |        | 2   | 1    | 3   |    |    |    |    |     |     |     |
|    | Totals             | 20-65  | 6-28   | 23-27  | 15  | 26   | 41  | 24 | 69 | 10 | 18 | 4   | 15  | 225 |

FG % 1st half: 7-30 23.3% 2nd half: 10-29 34.5% 0T: 3-6 50.0% Game: 20-65 30.8% Deadsal 3FG % 1st half: 2-13 15.4% 2nd half: 3-14 21.4% 0T: 1-1 100.0 Game: 6-28 21.4% Rébound 1F % 15-14 31.6% 0T: 2-3 6-7% Game: 2-27 85.2% 2-45

#### South Carolina 70 • 3-0

|    |                      |   | Total  | 3-Ptr  |        | Rel | oour | ıds |    |    |    |    |     |     |     |
|----|----------------------|---|--------|--------|--------|-----|------|-----|----|----|----|----|-----|-----|-----|
| ** | Player               |   | FG-FGA | FG-FGA | FT-FTA | Off | Def  | Tot | PF | TP | Α  | TO | Blk | Stl | Min |
| 21 | KOTSAR, Maik         | f | 2-5    | 0-0    | 0-0    | 1   | 1    | 2   | 4  | 4  | 1  | 1  | 0   | 0   | 26  |
| 30 | SILVA, Chris         | f | 3-5    | 0-0    | 4-6    | 4   | 6    | 10  | 5  | 10 | 0  | 2  | 2   | 0   | 21  |
| 00 | THORNWELL, Sindarius | g | 6-18   | 2-5    | 9-11   | 3   | 6    | 9   | 2  | 23 | 5  | 3  | 3   | 2   | 41  |
| 10 | NOTICE, Duane        | g | 5-13   | 3-8    | 2-2    | 2   | 1    | 3   | 1  | 15 | 5  | 3  | 0   | 3   | 41  |
| 15 | DOZIER, PJ           | g | 3-10   | 0-2    | 0-0    | 0   | 2    | 2   | 2  | 6  | 2  | 3  | 0   | 1   | 30  |
| 02 | GRAVETT, Hassani     |   | 0-3    | 0-0    | 0-2    | 0   | 2    | 2   | 2  | 0  | 1  | 3  | 0   | 1   | 18  |
| 04 | FELDER, Rakym        |   | 0-1    | 0-0    | 0-0    | 0   | 0    | 0   | 0  | 0  | 0  | 1  | 0   | 0   | 4   |
| 05 | BLANTON, TeMarcus    |   | 1-3    | 1-2    | 1-2    | 1   | 3    | 4   | 0  | 4  | 0  | 1  | 0   | 0   | 7   |
| 12 | GUEYE, Khadim        |   | 0-0    | 0-0    | 0-0    | 0   | 0    | 0   | 2  | 0  | 0  | 1  | 0   | 0   | 1   |
| 20 | MCKIE, Justin        |   | 3-10   | 1-6    | 1-2    | 2   | 4    | 6   | 2  | 8  | 0  | 2  | 0   | 0   | 27  |
| 31 | HOLLIMAN, Jarrell    |   | 0-0    | 0-0    | 0-0    | 1   | 1    | 2   | 2  | 0  | 1  | 0  | 0   | 0   | 9   |
|    | Team                 |   |        |        |        | 2   | 4    | 6   |    |    |    |    |     |     |     |
|    | Totals               |   | 23-68  | 7-23   | 17-25  | 16  | 30   | 46  | 22 | 70 | 15 | 20 | 5   | 7   | 225 |

FG % 1st Half: 8-30 26.7% 2nd half: 12-32 37.5% 0T: 3-6 50.0% Game: 23-68 33.8% Deadball 3FG % 1st Half: 3-10 30.0% 2nd half: 4-12 33.3% 0T: 0-1 0.0% Game: 7-23 30.4% Rebound: FT % 1st Half: 10-15 66.7% 2nd half: 3-6 50.0% 0T: 4-4 100.0 Game: 17-25 68.0% 7-2

Officials: Ted Valentine, Vladimir Voyard-Tadal, William Covington Technical fouls: Monmouth-None. South Carolina-None. Attendance: 9779

| Score by periods | 1st | 2nd | OT | Total |
|------------------|-----|-----|----|-------|
| Monmouth         | 22  | 38  | 9  | 69    |
| South Carolina   | 29  | 31  | 10 | 70    |

Last FG - MON OT-01:02, SC OT-00:00. Largest lead - MON by 2 2nd-06:52, SC by 18 2nd-15:23. MON led for 01:45. SC led for 39:22. Game was tied for 03:53.

| In Off 2nd Fast | Points | Paint T/O Chance Break Bench | MON | 26 | 13 | 17 | 10 | 14 | SC | 24 | 10 | 12 | 0 | 12

#### **GAME 4 - SOUTH CAROLINA 90, SC STATE 52** NOV. 18, 2016/COLONIAL LIFE ARENA

COLUMBIA, S.C. - South Carolina (4-0) picked up a non-conference home win Friday night after downing South Carolina State (1-2) 92-50. Senior guard Sindarius Thornwell led all scorers for the fourth-straight game with 22 points (8-of-15 from the field). It was Thornwell's third 20-point game of the season.

Carolina went to the first media timeout up 11-3, after starting the game 5-offrom the field. The Bulldogs cut the lead to 13-8 after an Edward Stephens 3. The Gamecocks then held the Bulldogs scoreless for the next 3:25 (14:44 to 11:19). Two Khadim Gueye free throws and a jumper by Maik Kotsar pushed the lead back to nine at 17-8 at the 13:44 mark in the opening period.

In the first 10 minutes, Carolina held SC State to just 29 percent shooting (4-of-14). The Gamecocks were the exact opposite, starting the game shooting 59 percent from the field (10-for-17).

Kotsar put Carolina up 25-11 after a nifty reverse layup with 8:56 left in the opening half to force Bulldogs head coach Murray Garvin to take his first timeout of the game. After the timeout, the Gamecocks went on a 10-2 run after 3s from sophomore guard PJ Dozier and r-sophomore guard Hassani Gravett.

Thornwell pushed the lead to 40-18 after knocking down a corner 3 with five minutes left to play in the opening half. The Lancaster, S.C. native, then hit another 3 with 1:46 left to push Carolina's lead to 45-23. The 3 gave him 16 first-half points, which led all scorers. The Gamecocks ended the half on a 5-0 run to take a 50-25 lead at the break. Kotsar had eight points at the break and led the team with seven rebounds. The Bulldogs did not connect for a field goal the final 2:41 of the first half and finished 9-for-28 (32 percent) from the field.

Carolina continued to build on its lead in the second half. Kotsar hit double-figures for the first time in his career with 16:54 left in the game after a put back lay-in off a Thornwell miss. The lay-in opened up a 30-point lead for the home team, 60-30.

The Gamecocks would lead by 26 or more for the rest of the night.

Kotsar, a native of Tallin, Estonia, finished the game with 15 points and eight rebounds. He was a perfect 7-of-7 from the field.

Chris Silva also was in double-figures with 11 points. He also had seven rebounds, including four on the offensive end.

Eric Eaves, the Bulldogs leading returner scorer, finished with a game-high 14 points for SC State.

#### **GAME 4**



Official Basketball Box Score -- Game Totals -- Final Statistics SC State vs South Carolina 11/18/16 6:30 p.m. ET at Columbia, S.C. (Colonial Life Arena)

#### SC State 50 • 1-2

|   |                      |   | Total  | 3-Ptr  |        | Rel | boun | ds . |    |    |   |    |     |     |    |
|---|----------------------|---|--------|--------|--------|-----|------|------|----|----|---|----|-----|-----|----|
| ø | Player               |   | FG-FGA | FG-FGA | FT-FTA | Off | Def  | Tot  | PF | TP | Α | TO | Blk | Stl | Mi |
| 2 | RILEY, Tashombe      | f | 3-8    | 0-1    | 4-6    | 1   | 1    | 2    | 3  | 10 | 0 | 0  | 0   | 0   | 2  |
| 1 | KINARD, Ian          | f | 1-5    | 0-1    | 2-5    | 1   | 5    | 6    | 4  | 4  | 0 | 3  | 0   | 0   | 2  |
| 3 | MORTIMER, Greg       | g | 1-6    | 0-1    | 2-2    | 2   | 0    | 2    | 0  | 4  | 2 | 2  | 0   | 1   | 2  |
| ) | RICHARDSON, "JJ" Jam | g | 2-11   | 1-2    | 0-0    | 1   | 3    | 4    | 1  | 5  | 0 | 3  | 0   | 1   | 2  |
| 2 | EAVES, "EJ" Eric     | g | 6-11   | 3-6    | 3-4    | 0   | 1    | 1    | 2  | 18 | 3 | 2  | 0   | 1   | 2  |
| ) | JONES, "LB" Earnest  |   | 0-0    | 0-0    | 0-0    | 0   | 0    | 0    | 0  | 0  | 0 | 0  | 0   | 0   |    |
| 1 | STEPHENS,Edward      |   | 1-4    | 1-3    | 2-2    | 0   | 3    | 3    | 1  | 5  | 1 | 2  | 0   | 1   | 2  |
| 5 | FIELDS,Ozante        |   | 0-0    | 0-0    | 0-0    | 0   | 0    | 0    | 4  | 0  | 0 | 1  | 0   | 0   |    |
| 1 | POWELL, Raynor Janai |   | 1-2    | 0-0    | 0-0    | 0   | 0    | 0    | 1  | 2  | 0 | 1  | 0   | 1   | 1  |
| 0 | WILLIAMS, Bobby      |   | 0-0    | 0-0    | 0-0    | 0   | 1    | 1    | 0  | 0  | 0 | 0  | 0   | 0   |    |
| 1 | BOTTENBERG, David    |   | 0-1    | 0-0    | 0-0    | 0   | 0    | 0    | 0  | 0  | 0 | 0  | 0   | 1   |    |
| 4 | REID, Jaylen         |   | 1-1    | 0-0    | 0-0    | 0   | 0    | 0    | 2  | 2  | 0 | 0  | 0   | 0   | 1  |
| 5 | APPLEWHITE, Damani   |   | 0-3    | 0-0    | 0-2    | 0   | 0    | 0    | 1  | 0  | 0 | 0  | 1   | 0   |    |
|   | Team                 |   |        |        |        | 3   | 2    | 5    |    |    |   |    |     |     |    |
|   | Totals               |   | 16-52  | 5-14   | 13-21  | 8   | 16   | 24   | 19 | 50 | 6 | 14 | 1   | 6   | 20 |

FG % 1st Half: 9-28 32.1% 2nd half: 7-24 29.2% Game: 16-52 30.8% 3FG % 1st Half: 3-8 37.5% 2nd half: 2-6 33.3% Game: 5-14 35.7% FT % 1st Half: 4-6 66.7% 2nd half: 9-15 60.0% Game: 13-21 61.9%

South Carolina 92 • 4-0

|    |                    |   | Total  | 3-Ptr  |        | Ret | ooun | ds . |    |    |    |    |     |     |     |
|----|--------------------|---|--------|--------|--------|-----|------|------|----|----|----|----|-----|-----|-----|
| ** | Player             |   | FG-FGA | FG-FGA | FT-FTA | Off | Def  | Tot  | PF | TP | Α  | TO | Blk | Stl | Min |
| 21 | KOTSAR, Maik       | f | 7-7    | 0-0    | 1-3    | 4   | 4    | 8    | 1  | 15 | 1  | 0  | 2   | 0   | 23  |
| 30 | SILVA, Chris       | f | 3-5    | 0-0    | 5-5    | 3   | 4    | 7    | 2  | 11 | 0  | 1  | 3   | 0   | 14  |
| 00 |                    | g | 8-15   | 2-6    | 4-4    | 2   | 3    | 5    | 2  | 22 | 1  | 2  | 0   | 1   | 25  |
| 10 | NOTICE, Duane      | g | 1-5    | 1-5    | 2-2    | 0   | 0    | 0    | 1  | 5  | 4  | 3  | 0   | 0   | 25  |
| 15 | DOZIER, PJ         | g | 2-7    | 2-4    | 2-2    | 0   | 2    | 2    | 1  | 8  | 6  | 1  | 0   | 3   | 21  |
| 02 | GRAVETT, Hassani   |   | 3-6    | 2-4    | 0-0    | 0   | 2    | 2    | 2  | 8  | 1  | 0  | 0   | 0   | 16  |
| 04 | FELDER, Rakym      |   | 4-7    | 1-2    | 0-1    | 1   | 3    | 4    | 3  | 9  | 2  | 3  | 2   | 2   | 17  |
| 12 | GUEYE, Khadim      |   | 1-3    | 0-0    | 4-4    | 2   | 3    | 5    | 0  | 6  | 0  | 0  | 2   | 0   | 17  |
| 13 | CORCHIANI, Tommy   |   | 0-0    | 0-0    | 0-0    | 0   | 1    | 1    | 2  | 0  | 0  | 0  | 0   | 0   | 3   |
| 14 | TUT, Ran           |   | 1-2    | 0-0    | 0-0    | 1   | 2    | 3    | 0  | 2  | 0  | 0  | 0   | 0   | 7   |
| 20 | MCKIE, Justin      |   | 3-6    | 0-2    | 0-0    | 1   | 3    | 4    | 1  | 6  | 2  | 0  | 0   | 0   | 21  |
| 25 | SCHMITT, Christian |   | 0-1    | 0-1    | 0-0    | 0   | 0    | 0    | 0  | 0  | 0  | 2  | 0   | 0   | 3   |
| 31 | HOLLIMAN, Jarrell  |   | 0-1    | 0-0    | 0-0    | 0   | 1    | 1    | 2  | 0  | 0  | 0  | 0   | 0   | 8   |
|    | Team               |   |        |        |        | 3   | 2    | 5    |    |    |    | 1  |     |     |     |
|    | Totals             |   | 33-65  | 8-24   | 18-21  | 17  | 30   | 47   | 17 | 92 | 17 | 13 | 9   | 6   | 200 |

FG % 1st Half: 19-34 55.9% 2nd half: 14-31 45.2% Game: 33-65 50.8% 3FG % 1st Half: 6-14 42.9% 2nd half: 2-10 20.0% Game: 8-24 33.3% FT % 1st Half: 6-8 75.0% 2nd half: 12-13 92.3% Game: 18-21 85.7%

Officials: Tim Gattis, Ray Natilli, Jason Baker Technical fouls: SC State-None. South Carolina-None.

| Score by periods | 1st | 2nd | Total |
|------------------|-----|-----|-------|
| SC State         | 25  | 25  | 50    |
| South Carolina   | 50  | 42  | 92    |

Last FG - SCSUM 2nd-06:04, SC 2nd-02:19. Largest lead - SCSUM by 3 1st-19:08, SC by 43 2nd-02:19. SCSUM led for 01:05. SC led for 38:03. Game was tied for 00:52.

| In Off 2nd Fast | Points | Paint T/O | Chance Break | SCSUM | 12 | 9 | 4 | 4 | SC | 44 | 23 | 28 | 14 |

Score tied - 0 times. Lead changed - 1 time

#### GAME 5 - SOUTH CAROLINA 61, 25/24 MICHIGAN 46 NOV. 23. 2016/COLONIAL LIFE ARENA

COLUMBIA, S.C. - South Carolina (5-0) stifled No. 25/24 Michigan (4-1) 61-46 at Colonial Life Arena Wednesday evening, handing the Wolverines their first loss o the season. The Gamecocks had four players in double figures, led by senior guard Sindarius Thornwell, who finished with 21 points and 10 rebounds. It was the Lancaster, S.C. native's fourth-straight game scoring 20-plus and his first double-double of the season.

Carolina threw the first punch Wednesday evening, jumping out to a 13-5 lead at the first media timeout with 15:42 left in the first half. Notice and Silva combined for 10 of the team's first 12 points with five apiece.

Three forced turnovers and a 6-2 advantage on the boards aided the Gamecocks solid start. The Wolverines countered with a 7-0 run to bring the score to 13-12 as Carolina vent scoreless for over four minutes.

went scoretess for over four minutes.

Michigan struggled to shoot the ball against South Carolina's stifling defense the entire first half, but was able to keep the game tight with solid shooting from the charity stripe. Eleven of the team's first 18 points came from the free throw line, as they went 11-of-12 (94 percent).

The Wolverines led 20-19 but a Thornwell 3 put the Gamecocks back in front 22-19 with 7:56 left in the first half. Thornwell started the game 4-of-6 with nine points. Michigan answered right away and the teams headed to the under eight media timeout tied at 22-22. Up to that point, the Wolverines were just 5-of-19 (26 percent)

from the field and 1-for-10 (10 percent) from behind the arc.

Senior guard Justin McKie came off the bench and scored five-straight points to put Carolina back ahead 27-23. The Gamecocks remained ahead 29-25 at the final media imeout of the half with 3:43 left. Michigan's poor shooting continued, as it was 5-for-20 (25 percent) up to that point. Notice ended the first half emphatically for Carolina with a coast-to-

tion layup with 20 seconds left. His layup put the Gamecocks up 33-27 at the half. Carolina held the Wolverines scoreless the final 3:19 of the half. Thornwell led all scorers in the first half with 11 points on 5-of-8 shooting. Michigan shot 6-of-24 (25 percent) and 1-of-12 from behind the 3-point line. Sophomore PJ Dozier did an outstanding job on the Wolverines leading scorer, Zak Irvin, as he went 2-of-8 and scored just five points.

It was much of the same story for Michigan in the second half, as they started 1-for-6 from the field. Sophomore Hassani Gravett hit a jumper from the right wing to put Carolina up 37-29 with 15:47 left in the game. A Notice layup then put Carolina up by 10 with 14:48 left. It was the Gamecocks' first double-digit lead of the game.

Michigan's Muhammad-Ali Abdur-Rahkman tallied a 3-point play on the ensuing possession to cut the lead to seven at 39-32. That would be the closest the Wolverines would get the rest of the night. Abdur-Rahkman's lay-in ended a 4:08 scoring drought.

After a timeout by Michigan head coach John Beilein, freshman Maik Kotsar scored on an aggressive dribble drive to his left with 10:54 left to put Carolina up 43-33. A pair of Thornwell free throws then pushed the lead to 45-33 with 10:06 left. An and-1 put back layup by Wolverine big man Mark Donnal ended a 6:53 scoring

draught for Michigan. He made the ensuing free throw to cut the lead to 51-40 with 7:35 left. Gravett halted the momentum with a lob to Silva he threw down a thunder-

ous dunk to push the lead back to 13 at 53-40. With 3:07 left, Kotsar slipped to the hoop again. Thornwell fed him and the freshman big man finished for his 10th point, giving Carolina its biggest lead of the game at 59-43 with 3:07 left.

A Dozier steal put the game on ice in the final 1:20. He threw an outlet pass to Thornwell, who threw it ahead to Notice. The Toronto, Ontario, native, finished to put Carolina up 61-46 with 1:14 left.

#### **GAME 5**



Official Basketball Box Score -- Game Totals -- Final Statistics Michigan vs South Carolina 11/23/16 5 p.m. ET at Columbia. S.C. (Colonial Life Arena)

Rebounds

Total 3-Ptr

#### Michigan 46 • 4-1

| ** | Player              |   | FG-FGA | FG-FGA | FT-FTA | Off | Def | Tot | PF | TP | Α | TO | Blk | Stl | Min |
|----|---------------------|---|--------|--------|--------|-----|-----|-----|----|----|---|----|-----|-----|-----|
| 05 | Wilson, DJ          | f | 1-5    | 0-2    | 0-0    | 2   | 2   | 4   | 2  | 2  | 0 | 0  | 0   | 0   | 29  |
| 13 | Wagner, Moritz      | f | 0-2    | 0-0    | 2-4    | 2   | 1   | 3   | 1  | 2  | 0 | 1  | 0   | 0   | 16  |
| 21 | Irvin, Zak          | f | 2-13   | 0-4    | 1-2    | 2   | 2   | 4   | 5  | 5  | 1 | 8  | 0   | 1   | 30  |
| 10 | Walton Jr., Derrick | g | 3-14   | 2-9    | 7-8    | 0   | 4   | 4   | 1  | 15 | 0 | 0  | 0   | 0   | 34  |
| 12 | Abdur-Rahkman, M-A  | g | 2-8    | 0-4    | 3-5    | 3   | 1   | 4   | 2  | 7  | 0 | 2  | 0   | 3   | 34  |
| 03 | Simpson, Xavier     |   | 0-1    | 0-1    | 2-2    | 0   | 1   | 1   | 2  | 2  | 1 | 1  | 0   | 0   | 8   |
| 15 | Teske, Jon          |   | 0-0    | 0-0    | 0-0    | 1   | 2   | 3   | 0  | 0  | 0 | 0  | 0   | 1   | 4   |
| 20 | Lonergan, Sean      |   | 0-0    | 0-0    | 0-0    | 0   | 0   | 0   | 0  | 0  | 0 | 0  | 0   | 0   | 2   |
| 22 | Robinson, Duncan    |   | 1-5    | 0-4    | 0-0    | 1   | 2   | 3   | 1  | 2  | 0 | 2  | 0   | 0   | 16  |
| 23 | Watson, Ibi         |   | 0-1    | 0-1    | 1-2    | 0   | 0   | 0   | 0  | 1  | 0 | 0  | 0   | 1   | 7   |
| 34 | Donnal, Mark        |   | 1-3    | 0-1    | 8-9    | 4   | 0   | 4   | 3  | 10 | 0 | 1  | 0   | 1   | 20  |
|    | Team                |   |        |        |        | 3   | 3   | 6   |    |    |   | 1  |     |     |     |
|    | Totals              |   | 10-52  | 2-26   | 24-32  | 18  | 18  | 36  | 17 | 46 | 2 | 16 | 0   | 7   | 200 |

FG % 1st Half: 6-24 25.0% 2nd half: 4-28 14.3% Game: 10-52 19.2% 3FG % 1st Half: 1-12 8.3% 2nd half: 1-14 7.1% Game: 2-26 7.7% FT % 1st Half: 14-18 77.8% 2nd half: 10-14 71.4% Game: 24-32 75.0%

South Carolina 61 • 5-0

|    |                      |   | Total  | 3-Ptr  |        | Re  | bour | ıds |    |    |    |    |     |     |     |
|----|----------------------|---|--------|--------|--------|-----|------|-----|----|----|----|----|-----|-----|-----|
| ** | Player               |   | FG-FGA | FG-FGA | FT-FTA | Off | Def  | Tot | PF | TP | Α  | TO | Blk | Stl | Min |
| 21 | KOTSAR, Maik         | f | 4-7    | 0-0    | 2-2    | 2   | 3    | 5   | 3  | 10 | 2  | 0  | 0   | 0   | 23  |
| 30 | SILVA, Chris         | f | 3-5    | 0-0    | 4-5    | 2   | 1    | 3   | 4  | 10 | 1  | 2  | 1   | 0   | 14  |
| 00 | THORNWELL, Sindarius | g | 8-12   | 2-4    | 3-5    | 1   | 9    | 10  | 1  | 21 | 3  | 4  | 3   | 1   | 32  |
| 10 | NOTICE, Duane        | g | 5-12   | 1-5    | 2-4    | 2   | 3    | 5   | 1  | 13 | 0  | 0  | 0   | 1   | 35  |
| 15 | DOZIER, PJ           | g | 0-5    | 0-1    | 0-0    | 1   | 1    | 2   | 4  | 0  | 0  | 3  | 1   | 2   | 17  |
| 02 | GRAVETT, Hassani     |   | 1-6    | 0-3    | 0-0    | 2   | 2    | 4   | 2  | 2  | 4  | 1  | 0   | 0   | 29  |
| 04 | FELDER, Rakym        |   | 0-1    | 0-0    | 0-2    | 0   | 0    | 0   | 2  | 0  | 0  | 1  | 0   | 1   | 11  |
| 12 | GUEYE, Khadim        |   | 0-2    | 0-0    | 0-0    | 1   | 1    | 2   | 2  | 0  | 0  | 0  | 0   | 0   | 13  |
| 14 | TUT, Ran             |   | 0-0    | 0-0    | 0-0    | 0   | 0    | 0   | 0  | 0  | 0  | 0  | 0   | 0   | 1   |
| 20 | MCKIE, Justin        |   | 2-3    | 1-2    | 0-0    | 0   | 4    | 4   | 3  | 5  | 0  | 0  | 1   | 0   | 17  |
| 24 | KEITA, Sedee         |   | 0-0    | 0-0    | 0-0    | 1   | 0    | 1   | 2  | 0  | 0  | 2  | 0   | 0   | 8   |
|    | Team                 |   |        |        |        | 3   | 1    | 4   |    |    |    |    |     |     |     |
|    | Totals               |   | 23-53  | 4-15   | 11-18  | 15  | 25   | 40  | 24 | 61 | 10 | 13 | 6   | 5   | 200 |

FG % 1st Half: 13-31 41.9% 2nd half: 10-22 45.5% Game: 23-53 43.4% 3FG % 1st Half: 3-7 42.9% 2nd half: 1-8 12.5% Game: 4-15 26.7% FT % 1st Half: 4-7 57.1% 2nd half: 7-11 63.6% Game: 11-18 61.1%

Officials: Doug Shows, Joe DeRosa, Joe Lindsay Technical fouls: Michigan-None. South Carolina-None. Attendance: 13051

Score by periods 1st 2nd Total 27 19 **46** 33 28 **61** Michigan South Carolina

Last FG - MICH 2nd-01:54, SC 2nd-01:14. Largest lead - MICH by 3 1st-08:40, SC by 16 2nd-03:07. MICH led for 01:48, SC led for 35:55. Game was tied for 01:45.

In Off 2nd Fast

Points Paint T/O Chance Break Bench
MICH 8 8 10 0 15

#### GAME 6 - SOUTH CAROLINA 64, #18/16 SYRACUSE NOV. 26, 2016/BROOKLYN, NY. (BARCLAYS CENTER)

BROOKLYN - The South Carolina men's basketball team picked up another top-25 victory Saturday afternoon, earning a 64-50 win over No. 18/16 Syracuse (4-1) in the Barclays Center in Brooklyn, N.Y. as part of the Brooklyn Hoops Holiday Invite. The Gamecocks (6-0) had three players score 15 points or more, and used a fierce defensive effort to hold the Orange to 36 points under their season scoring average.

The Gamecocks set the tone early against Syracuse, softening its vaunted zone defense with a pair of 3s from Sindarius Thornwell and PJ Dozier to open the game. It took Carolina just 25 seconds to earn a lead it held for the entire half -- and ultimately, the game -- and after an 8-0 run the lead grew to 20-11 and remained at least a two-possession game for the final 10 minutes of the period.

South Carolina's defense frustrated and harassed the Orange, limiting them to just eight field goals total in the half and a 34 percent success rate from the floor. Driven by 21 points combined from Thornwell and Dozier, the Gamecocks took a 37-26 lead into the halftime break. As a team, South Carolina shot 50 percent in the half, making 11-of-21 attempts on two-point field goals thanks to great dribble penetration from the point guard tandem of Dozier and Thornwell. The duo's ability to get inside Syracuse's zone paid off all afternoon, with South Carolina enjoying a 30-8 margin in points in the paint by the time the final buzzer sounded.

Syracuse made a strong push out of intermission, starting with an 8-3 run to get the Barclays Center crowd of 8,733 on their feet in a 40-34 game. A Thornwell layup off a Maik Kotsar steal broke off the momentum for a spell, but Syracuse's pressure did not let up. Freshman Sedee Keita gave South Carolina some juice off a big block on a dunk attempt, with the ensuing rebound scooped up and taken coast-to-coast by Hassani Gravett for the lay-in. After the Orange split a pair of free throws, Duane Notice relived some more pressure on a deep 3-pointer to make it a 47-39 game with 13 minutes still to play in the game.

Foul troubles would be a major hurdle early in the second half for the Gamecocks, as Syracuse went into the double bonus with 11 minutes still to play while the Gamecocks saw the Orange whistled just twice in the same span. Free throw opportunities gave Syracuse a chance stop the clock and cut into its deficit, but Frank Howard missed four straight shots at the line to keep Carolina ahead by three possessions, 51-43, at the eight-minute mark. South Carolina's defense made sure that free throws would be the best looks the opposition could get; the Gamecocks held Syracuse without a made field goal from the 15:16 mark until a 3-pointer finally broke the spell with 6:37 to play.

South Carolina's offense would not enjoy the same success as its defense, though, as a scoring drought from 10:32 to 4:37 kept it from taking advantage of Syracuse's struggles. Kotsar flipped in his tenth point of the game off a helper from Thornwell to snap the dry spell and make it 53-46 with four minutes to go. The Orange's 17th turnover of the game on the following possession helped Carolina continue what would become a key 6-0 run over a span of three and a half minutes that put the Gamecocks back ahead by double-digits, 57-46, and they would cruise to the 64-50 win thanks to a 7-of-8 success rate at the free throw line down the stretch and just one Syracuse field goal over the final three minutes.

#### **GAME 6**



Official Basketball Box Score -- Game Totals -- Final Statistics South Carolina vs Syracuse 11/26/16 2:30 p.m. at Brooklyn, N.Y. (Barclays Center)

#### South Carolina 64 • 6-0

|    |                      |   | lotal  | 3-Ptr  |        | Kel | oour | Ids |    |    |    |    |     |     |     |
|----|----------------------|---|--------|--------|--------|-----|------|-----|----|----|----|----|-----|-----|-----|
| ** | Player               |   | FG-FGA | FG-FGA | FT-FTA | Off | Def  | Tot | PF | TP | Α  | TO | Blk | Stl | Min |
| 21 | KOTSAR, Maik         | f | 7-9    | 0-0    | 2-2    | 0   | 2    | 2   | 3  | 16 | 0  | 2  | 0   | 2   | 30  |
| 30 | SILVA, Chris         | f | 1-4    | 0-0    | 1-2    | 4   | 2    | 6   | 3  | 3  | 1  | 2  | 0   | 0   | 16  |
| 00 | THORNWELL, Sindarius | g | 3-6    | 1-2    | 9-10   | 2   | 4    | 6   | 3  | 16 | 5  | 3  | 0   | 3   | 31  |
| 10 | NOTICE, Duane        | g | 2-7    | 2-4    | 1-2    | 1   | 2    | 3   | 3  | 7  | 2  | 1  | 0   | 1   | 32  |
| 15 | DOZIER, PJ           | g | 7-16   | 1-4    | 0-0    | 2   | 8    | 10  | 3  | 15 | 1  | 3  | 0   | 3   | 29  |
| 02 | GRAVETT, Hassani     |   | 1-4    | 0-2    | 0-0    | 0   | 3    | 3   | 1  | 2  | 2  | 1  | 0   | 2   | 21  |
| 04 | FELDER, Rakym        |   | 0-0    | 0-0    | 0-0    | 0   | 0    | 0   | 2  | 0  | 0  | 0  | 0   | 0   | 2   |
| 05 | BLANTON, TeMarcus    |   | 1-1    | 0-0    | 0-0    | 0   | 0    | 0   | 0  | 2  | 0  | 0  | 0   | 0   | 4   |
| 12 | GUEYE, Khadim        |   | 0-0    | 0-0    | 0-0    | 0   | 0    | 0   | 2  | 0  | 0  | 0  | 0   | 0   | 4   |
| 20 | MCKIE, Justin        |   | 1-2    | 0-1    | 1-3    | 0   | 2    | 2   | 0  | 3  | 1  | 2  | 0   | 0   | 16  |
| 24 | KEITA, Sedee         |   | 0-2    | 0-0    | 0-0    | 0   | 1    | 1   | 1  | 0  | 1  | 1  | 1   | 1   | 15  |
|    | Team                 |   |        |        |        | 1   | 3    | 4   |    |    |    |    |     |     |     |
|    | Totals               | Ī | 23-51  | 4-13   | 14-19  | 10  | 27   | 37  | 21 | 64 | 13 | 15 | 1   | 12  | 200 |

FG % 1st Half: 14-28 50.0% 2nd half: 9-23 39.1% Game: 23-51 45.1% 3FG % 1st Half: 3-7 42.9% 2nd half: 1-6 16.7% Game: 4-13 30.8% FT % 1st Half: 6-9 66.7% 2nd half: 8-10 80.0% Game: 14-19 73.7%

#### Svracuse 50 • 4-1

|    |                   |     | lotal | 3-Ptr  |        | Kel | oour | IOS . |    |    |   |    |     |     |     |
|----|-------------------|-----|-------|--------|--------|-----|------|-------|----|----|---|----|-----|-----|-----|
| ** | Player            | F   | G-FGA | FG-FGA | FT-FTA | Off | Def  | Tot   | PF | TP | Α | TO | Blk | Stl | Min |
| 20 | LYDON, Tyler      | f . | 5-12  | 3-5    | 5-6    | 0   | 7    | 7     | 2  | 18 | 0 | 6  | 0   | 1   | 35  |
| 21 | ROBERSON, Tyler   | f   | 0-3   | 0-0    | 1-2    | 3   | 3    | 6     | 2  | 1  | 0 | 2  | 0   | 0   | 21  |
| 32 | COLEMAN, DaJuan   | :   | 1-2   | 0-0    | 2-4    | 1   | 3    | 4     | 2  | 4  | 1 | 0  | 0   | 1   | 15  |
| 01 | HOWARD, Frank     | ,   | 3-7   | 1-2    | 3-7    | 0   | 0    | 0     | 3  | 10 | 3 | 1  | 0   | 2   | 24  |
| 03 | WHITE III, Andrew | 1   | 3-9   | 1-5    | 3-4    | 0   | 3    | 3     | 2  | 10 | 0 | 1  | 0   | 1   | 34  |
| 04 | GILLON, John      | П   | 1-1   | 1-1    | 0-1    | 0   | 1    | 1     | 0  | 3  | 3 | 5  | 0   | 1   | 28  |
| 12 | THOMPSON, Taurean | Т   | 1-6   | 0-1    | 2-2    | 1   | 1    | 2     | 4  | 4  | 0 | 2  | 0   | 0   | 13  |
| 13 | CHUKWU, Paschal   |     | 0-2   | 0-0    | 0-0    | 3   | 1    | 4     | 4  | 0  | 0 | 0  | 1   | 0   | 17  |
| 25 | BATTLE, Tyus      |     | 0-2   | 0-1    | 0-0    | 0   | 0    | 0     | 0  | 0  | 2 | 0  | 1   | 0   | 13  |
|    | Team              |     |       |        |        | 1   | 2    | 3     |    |    |   |    |     |     |     |
|    | Totals            | 1   | 14-44 | 6-15   | 16-26  | 9   | 21   | 30    | 19 | 50 | 9 | 17 | 2   | 6   | 200 |

FG % 1st Half: 8-23 34.8% 2nd half: 6-21 28.6% Game: 14-44 31.8% 3FG % 1st Half: 4-8 50.0% 2nd half: 2-7 28.6% Game: 6-15 40.0% FT % 1st Half: 6-9 66.7% 2nd half: 10-17 58.8% Game: 16-26 61.5%

Officials: Brent Hampton, Tony Green, Lamar Simpson Technical fouls: South Carolina-None. Syracuse-None. Attendance: 8733 Brooklyn Hoops Holiday Invitational Most Outstanding Player: Sindarius Thornwell (SC)

Score by periods

1st 2nd Total 37 27 64 26 24 50

Last FG - SC 2nd-01:25, SU 2nd-01:02. Largest lead - SC by 16 2nd-01:25, SU None. SC led for 39:35. SU led for 00:00. Game was tied for 00:25.

Score tied - 0 times. Lead changed - 0 times

#### **GAME 7 - NO. 20/23 CAROLINA 68, VERMONT 50** DEC. 1. 2016/COLONIAL LIFE ARENA

COLUMBIA, S.C. - No. 20/23 South Carolina (7-0) downed Vermont (6-3) 68-50 Thursday night to remain undefeated. Sophomore PJ Dozier tallied a new career-high 21 points to lead the way for the Gamecocks. Freshman Maik Kotsar (14), sophomore Chris Silva (12) and senior Sindarius Thornwell (11) were also in double-figures.

Carolina jumped out to a 7-3 lead at the first media timeout behind five points from Dozier. The Gamecock defense was stifling in the early goings as the Catamounts started the game 1-for-6 from the field (16.7 percent). Two free throws by Dre Willis cut the lead to 7-5 and ended a 4:09 scoreless draught for Vermont with 13:11 left in the first half.

The game then went back-and-forth the next few minutes as the teams traded baskets. A jumper by Vermont's Cam Ward cut it to 13-11 with 12:01 remaining in the first half, but five-straight points by Thornwell pushed the Gamecocks' lead to 18-11.

Vermont closed the gap, but South Carolina pushed the lead back to seven at 24-17 on a jumper from Hassani Gravett. A Vermont 3-pointer and a free throw brought the game back to three points at 24-21 before Silva scored seven-straight points to make it 31-23, giving Carolina its biggest lead of the half at the under-four media timeout. Dozier hit a 3 to make it 34-23 on the first possession out of the timeout. The made 3 marked a scorching 14-for-21 (66.7 percent) start from the field for the Gamecocks.

A Silva and-1 play made it 39-25 with 2:21 left. Vermont would close the half on a 7-4 run, as Carolina led 43-32 at the break. Dozier and Silva were both in double-figures for the Gamecocks with 12 points apiece at halftime. The duo tied for the team-lead in rebounds as well with four. Thornwell nearly broke into double-figures for Carolina, as he tallied nine points in the opening period. The Gamecocks finished half one 17-of-28 (60.7 percent) from the field.

Carolina came out firing on all cylinders in the second half. Two quick baskets by Kotsar and a transition alley hoop from Thornwell to Dozier forced Catamount head coach John Becker to take a timeout just two minutes into the half after the 6-0 run by the Gamecocks.

The run was stretched to 13-1 after a Dozier made 3 with 16:10 left in the game. South Carolina's hot first half shooting continued as they started 6-of-7 (85.7 percent) from the field after the break.

The Gamecocks led 58-37 at the under 12 media timeout with 11:09 left after pushing the run to 16-5. From there, Carolina would lead by 19 or more the rest of the game.

Kotsar exploded in the second half with 12 points to lead all scorers. Dozier added nine and tallied his first career 20-point game with 4:52 left after a made layup. Thornwell got into double-figures with a made put back late, as he finished with 11 points and led the team with nine assists, which tied a career single-game high for the senior. The Lancaster, S.C. native, has been in double-figures every game this season for South Carolina.

#### **GAME 7**



Official Basketball Box Score -- Game Totals -- Final Statistics

Vermont vs South Carolina 12/1/16 6:30 p.m. ET at Columbia, S.C. (Colonial Life Arena)

Total 3-Dtr

#### Vermont 50 • 6-3

|    |                              | · I Ocai  | . 510    |        | 100   | Jour | ius . |     |    |   |    |     |     |          |
|----|------------------------------|-----------|----------|--------|-------|------|-------|-----|----|---|----|-----|-----|----------|
| ** | Player                       | FG-FGA    | FG-FGA   | FT-FTA | Off   | Def  | Tot   | PF  | TP | Α | TO | Blk | Stl | Min      |
| 03 | Lamb, Anthony f              | 5-9       | 1-3      | 1-3    | 1     | 2    | 3     | 5   | 12 | 0 | 6  | 0   | 1   | 23       |
| 35 | Henson, Payton f             | 2-5       | 0-1      | 2-2    | 4     | 4    | 8     | 0   | 6  | 0 | 2  | 0   | 1   | 27       |
| 02 | Bell-Haynes, Trae g          | 2-5       | 0-0      | 1-2    | 0     | 0    | 0     | 0   | 5  | 0 | 3  | 0   | 4   | 15       |
| 20 | Duncan, Ernie g              | 2-9       | 2-7      | 0-0    | 0     | 3    | 3     | 2   | 6  | 1 | 0  | 0   | 0   | 33       |
| 34 | Steidl, Kurt g               | 1-7       | 1-6      | 0-0    | 0     | 3    | 3     | 0   | 3  | 0 | 1  | 0   | 0   | 24       |
| 01 | Hearlihy, Josh               | 1-3       | 0-1      | 0-0    | 1     | 0    | 1     | 1   | 2  | 1 | 0  | 1   | 0   | 17       |
| 12 | Payen, Darren                | 0-1       | 0-0      | 0-0    | 0     | 1    | 1     | 0   | 0  | 0 | 0  | 0   | 0   | 3        |
| 14 | Ward, Cam                    | 2-5       | 1-2      | 0-0    | 0     | 1    | 1     | 2   | 5  | 2 | 3  | 0   | 0   | 17       |
| 24 | Wills, Dre                   | 2-4       | 0-0      | 4-5    | 2     | 3    | 5     | 2   | 8  | 1 | 2  | 0   | 1   | 23       |
| 25 | Urquhart, Drew               | 1-3       | 0-0      | 1-2    | 1     | 2    | 3     | 2   | 3  | 0 | 1  | 1   | 0   | 18       |
|    | Team                         |           |          |        | 1     | 2    | 3     |     |    |   |    |     |     |          |
|    | Totals                       | 18-51     | 5-20     | 9-14   | 10    | 21   | 31    | 14  | 50 | 5 | 18 | 2   | 7   | 200      |
| FG | i % 1st Half: 11-27 40.7% 2n | d half: 7 | -24 29.2 | !% Gar | ne: : | 8-51 | 35    | .3% |    |   |    |     |     | )eadball |

3FG % 1st Half: 4-11 36.4% 2nd half: 1-9 11.1% Game: 5-20 25.0% FT % 1st Half: 6-7 85.7% 2nd half: 3-7 42.9% Game: 9-14 64.3% Rebounds 1.2

#### South Carolina 68 • 7-0

| ** | Player               |   | FG-FGA | FG-FGA | FT-FTA | Off | Def | Tot | PF | TP | Α  | TO | Blk | Stl | Min |
|----|----------------------|---|--------|--------|--------|-----|-----|-----|----|----|----|----|-----|-----|-----|
| 21 | KOTSAR, Maik         | f | 7-10   | 0-0    | 0-0    | 0   | 5   | 5   | 2  | 14 | 0  | 2  | 0   | 1   | 26  |
| 30 | SILVA, Chris         | f | 5-6    | 0-0    | 2-2    | 3   | 3   | 6   | 3  | 12 | 0  | 2  | 2   | 1   | 18  |
| 00 | THORNWELL, Sindarius | g | 4-10   | 1-2    | 2-2    | 3   | 2   | 5   | 1  | 11 | 9  | 1  | 0   | 3   | 29  |
| 10 | NOTICE, Duane        | g | 1-6    | 0-4    | 0-0    | 0   | 2   | 2   | 1  | 2  | 4  | 2  | 0   | 0   | 28  |
| 15 | DOZIER, PJ           | g | 9-15   | 3-5    | 0-1    | 1   | 5   | 6   | 3  | 21 | 1  | 3  | 0   | 3   | 32  |
| 02 | GRAVETT, Hassani     |   | 1-2    | 0-0    | 0-0    | 0   | 0   | 0   | 0  | 2  | 0  | 2  | 0   | 0   | 10  |
| 04 | FELDER, Rakym        |   | 0-1    | 0-0    | 0-0    | 0   | 2   | 2   | 0  | 0  | 1  | 0  | 0   | 1   | 13  |
| 12 | GUEYE, Khadim        |   | 0-1    | 0-0    | 0-0    | 0   | 0   | 0   | 2  | 0  | 0  | 0  | 0   | 0   | 6   |
| 13 | CORCHIANI, Tommy     |   | 0-0    | 0-0    | 0-0    | 0   | 0   | 0   | 0  | 0  | 0  | 0  | 0   | 0   | 1   |
| 14 | TUT, Ran             |   | 0-1    | 0-0    | 0-0    | 0   | 2   | 2   | 0  | 0  | 0  | 0  | 0   | 0   | 3   |
| 20 | MCKIE, Justin        |   | 1-6    | 0-2    | 0-0    | 1   | 2   | 3   | 1  | 2  | 3  | 0  | 0   | 2   | 20  |
| 24 | KEITA, Sedee         |   | 1-4    | 0-0    | 2-2    | 1   | 2   | 3   | 2  | 4  | 0  | 1  | 0   | 0   | 10  |
| 25 | SCHMITT, Christian   |   | 0-0    | 0-0    | 0-0    | 0   | 0   | 0   | 0  | 0  | 0  | 0  | 0   | 0   | 1   |
| 31 | HOLLIMAN, Jarrell    |   | 0-0    | 0-0    | 0-0    | 0   | 0   | 0   | 0  | 0  | 0  | 0  | 1   | 0   | 3   |
|    | Team                 |   |        |        |        | 1   | 1   | 2   |    |    |    |    |     |     |     |
|    | Totals               |   | 29-62  | 4-13   | 6-7    | 10  | 26  | 36  | 15 | 68 | 18 | 13 | 3   | 11  | 200 |
|    |                      |   |        |        |        |     |     |     |    |    |    |    |     |     |     |

FG % 1st Half: 17-28 60.7% 2nd half: 12-34 35.3% Game: 29-62 46.8% 3FG % 1st Half: 3-8 37.5% 2nd half: 1-5 20.0% Game: 4-13 30.8% FT % 1st Half: 6-7 85.7% 2nd half: 0-0 0.0% Game: 6-7 85.7%

Officials: Pat Adams, Jeffrey Clark, Michael Stephens Technical fouls: Vermont-None. South Carolina-None Attendance: 11579

 Score by periods
 1st
 2nd
 Total

 Vermont
 32
 18
 50

 South Carolina
 43
 25
 68

Last FG - VERMONT 2nd-01:12, SC 2nd-04:00. Largest lead - VERMONT None, SC by 23 2nd-16:10. VERMONT led for 00:00. SC led for 38:00. Game was tied for 02:00.

#### **GAME 8 - NO. 20/23 CAROLINA 70, FIU 54** DEC. 4, 2016/COLONIAL LIFE ARENA

COLUMBIA, S.C. - No. 20/23 South Carolina (8-0) picked up its eighthstraight win of the season after defeating FIU (3-6) 70-54 at Colonial Life Arena on Sunday afternoon. Senior guard Duane Notice tied a career-high with 27 points. He was on fire from deep, knocking down six 3s, which set a new-career high. Joining Notice in double-figures was sophomore PJ Dozier (20), who logged his second-straight 20-point game.

Carolina got off to another solid start as Dozier faked a pass to the corner and pulled up from the left wing knocking down a 3 with 17:11 remaining in the first half. The made long-ball forced a Panther time out just three minutes in as the Gamecocks opened play on a 7-0 run.

The lead was pushed to 11-5 at the first media timeout. Dozier, who came into the game fresh off a career-high 21 points in the team's win over Vermont on Thursday, remained hot from the field scoring seven of Carolina's

Freshman Rakym Felder pinpointed a long pass down the floor to Notice who laid it in to make it 15-7. FIU cut the score to 19-14 after an Anthony Boswell 3 from the corner.

The Gamecocks then went on another 7-0 run as Notice knocked down a trey ball from the right wing to move the lead to double-digits at 26-14 with 5:07 left in the first half. Another Notice 3 with 3:54 left pushed him into double-figures on the score sheet.

Freshman Maik Kotsar snagged an offensive rebound on Carolina's final offensive possession of the half and found a wide-open Notice, who was spotting up behind the arc. Notice knocked down his third 3 of the half and put the Gamecocks up 36-22 at the break. The Toronto, Ontario, native, led all scorers with 14 at halftime. Dozier joined him in double-figures with 11 (4-for-4). Carolina's stingy defense forced a season-high 14 turnovers in the first half

FIU big man Michael Kessens scored via layup to cut the Gamecocks' lead to 13 with 11:14 left, but Carolina answered with a 7-0 run to push the lead to 20 with 6:37 remaining. The Gamecocks would lead by 16 or more the rest of the way.

Notice broke 20 on the score sheet after hitting his fifth 3 of the game with 4:54 left to put the Gamecocks up 61-40. Dozier tallied his 20th point with a free throw on the ensuing possession. Notice's career-high sixth 3 came with 3:21 left. He finished 8-of-13 from the field and 6-of-10 from behind the arc. Dozier went 7-for-13 from the field, including 2-for-4 from deep. The Columbia, S.C., native, had seven rebounds which tied sophomore Chris Silva for the team lead. Felder led the team with four assists.

#### **GAME 8**



Official Basketball Box Score -- Game Totals -- Final Statistics FIU vs South Carolina 12/4/16 2 p.m. ET at Columbia, S.C. (Colonial Life Arena)

Total 3-Ptr

#### FIU 54 • 3-6

|    |                    |        |        |        |     | Journ |     |    |    |   |    |     |     |     |
|----|--------------------|--------|--------|--------|-----|-------|-----|----|----|---|----|-----|-----|-----|
| ** | Player             | FG-FGA | FG-FGA | FT-FTA | Off | Def   | Tot | PF | TP | Α | TO | Blk | Stl | Min |
| 00 | KESSENS, Michael f | 4-8    | 0-0    | 4-6    | 4   | 6     | 10  | 4  | 12 | 0 | 5  | 0   | 0   | 26  |
| 24 | SMITH, Cameron f   | 2-3    | 0-0    | 0-0    | 2   | 6     | 8   | 2  | 4  | 0 | 1  | 1   | 1   | 28  |
| 04 | WILLIAMS, Kimar g  | 2-5    | 0-1    | 2-4    | 0   | 2     | 2   | 3  | 6  | 0 | 5  | 0   | 1   | 18  |
| 11 | BOSWELL, Anthony g | 3-6    | 2-4    | 2-2    | 0   | 4     | 4   | 0  | 10 | 0 | 0  | 0   | 0   | 31  |
| 12 | NOTTAGE, Eric g    | 7-11   | 3-4    | 3-4    | 0   | 6     | 6   | 4  | 20 | 2 | 5  | 0   | 2   | 27  |
| 01 | STEPHEN, Elmo      | 0-4    | 0-3    | 0-0    | 1   | 1     | 2   | 0  | 0  | 2 | 1  | 0   | 0   | 23  |
| 05 | LOCKETT, Eric      | 0-3    | 0-0    | 0-0    | 0   | 0     | 0   | 2  | 0  | 1 | 2  | 0   | 0   | 14  |
| 20 | BIVENS, Richard    | 0-0    | 0-0    | 0-0    | 0   | 0     | 0   | 0  | 0  | 0 | 1  | 0   | 0   | 3   |
| 23 | WHITAKER, Ronald   | 1-3    | 0-1    | 0-0    | 0   | 0     | 0   | 3  | 2  | 0 | 1  | 0   | 1   | 9   |
| 31 | DOUGLAS, Michael   | 0-3    | 0-2    | 0-0    | 0   | 1     | 1   | 0  | 0  | 0 | 1  | 0   | 2   | 21  |
|    | Team               |        |        |        | 0   | 2     | 2   |    |    |   | 1  |     |     |     |
|    | Totals             | 19-46  | 5-15   | 11-16  | 7   | 28    | 35  | 18 | 54 | 5 | 23 | 1   | 7   | 200 |
|    |                    |        |        |        |     |       |     |    |    |   |    |     |     |     |

FG % 1st Half: 8-20 40.0% 2nd half: 11-26 42.3% Game: 19-46 41.3% 3FG % 1st Half: 2-7 28.6% 2nd half: 3-8 37.5% Game: 5-15 33.3% FT % 1st Half: 4-4 100.0 2nd half: 7-12 58.3% Game: 11-16 68.8%

#### South Carolina 70 • 8-0

| ** | Player            | FG-FGA | FG-FGA | FT-FTA | Off | Def | Tot | PF | TP | Α  | T0 | Blk | Stl | Min |
|----|-------------------|--------|--------|--------|-----|-----|-----|----|----|----|----|-----|-----|-----|
| 21 | KOTSAR, Maik f    | 2-5    | 0-0    | 0-0    | 5   | 1   | 6   | 2  | 4  | 3  | 3  | 0   | 4   | 25  |
| 30 | SILVA, Chris f    | 2-10   | 0-0    | 4-7    | 2   | 5   | 7   | 2  | 8  | 1  | 3  | 5   | 3   | 25  |
| 10 | NOTICE, Duane g   | 9-14   | 6-10   | 3-4    | 0   | 1   | 1   | 2  | 27 | 1  | 0  | 0   | 0   | 36  |
| 15 | DOZIER, PJ g      | 7-13   | 2-4    | 4-6    | 1   | 6   | 7   | 2  | 20 | 3  | 0  | 0   | 4   | 22  |
| 20 | MCKIE, Justin g   | 0-3    | 0-2    | 0-0    | 0   | 0   | 0   | 3  | 0  | 1  | 0  | 0   | 1   | 13  |
| 02 | GRAVETT, Hassani  | 0-5    | 0-3    | 1-2    | 0   | 3   | 3   | 3  | 1  | 2  | 1  | 0   | 0   | 24  |
| 04 | FELDER, Rakym     | 2-4    | 0-2    | 0-0    | 1   | 1   | 2   | 1  | 4  | 4  | 0  | 0   | 1   | 25  |
| 12 | GUEYE, Khadim     | 0-1    | 0-0    | 0-0    | 0   | 0   | 0   | 2  | 0  | 0  | 1  | 0   | 0   | 8   |
| 24 | KEITA, Sedee      | 3-6    | 0-0    | 0-0    | 1   | 3   | 4   | 0  | 6  | 0  | 0  | 1   | 0   | 19  |
| 31 | HOLLIMAN, Jarrell | 0-0    | 0-0    | 0-0    | 0   | 2   | 2   | 0  | 0  | 0  | 1  | 0   | 0   | 3   |
|    | Team              |        |        |        | 1   | 1   | 2   |    |    |    |    |     |     |     |
|    | Totals            | 25-61  | 8-21   | 12-19  | 11  | 23  | 34  | 17 | 70 | 15 | 9  | 6   | 13  | 200 |

FG % 1st Half: 13-31 41.9% 2nd half: 12-30 40.0% Game: 25-61 41.0% 3FG % 1st Half: 4-11 36.4% 2nd half: 4-10 40.0% Game: 8-21 38.1% FT % 1st Half: 6-10 60.0% 2nd half: 6-9 66.7% Game: 12-19 63.2%

Officials: Antinio Petty, Joe Lindsay, A.J. Desai Technical fouls: FIU-None. South Carolina-None. Attendance: 10587

Score by periods South Carolina

Off 2nd Fast T/O Chance Break Bench 6 10 4 2 24 17 13 11 Score tied - 0 times. Lead changed - 0 times

Last FG - FIU 2nd-00:52, SC 2nd-01:06. Largest lead - FIU None, SC by 23 2nd-03:21. FIU led for 00:00. SC led for 39:41. Game was tied for 00:19.

#### GAME 9 - SETON HALL 67, NO. 16/15 CAROLINA 64 DEC. 12, 2016/NEW YORK (MADISON SQUARE GARDEN)

NEW YORK - No. 16/15 South Carolina (8-1) suffered its first loss of the season Monday night, as it fell 67-64 in a hard-fought bartle with Seton Hall (8-2) at Madison Square Gar-den in the Under Armour Reunion. Sophomore guard PJ Dozier led the Gamecocks with 20 points (9-of-19), marking his third-straight 20-point outing.

The Pirates jumped out to a 2-0 lead, but Carolina answered with a 7-0 run fueled by three turnovers (two steals) and four points from senior Justin McKie, who was making his second career start.

South Carolina's stifling defense forced six turnovers in the game's opening eight minutes. Seton Hall's Myles Powell hit a 3 to end a three minute scoring draught for the Pirates, but sophomore Chris Silva answered with an offensive board and put back to give the Game-

cocks a 14-13 lead with 10:57 remaining in the opening half.

It was a physical first period, as both teams would be in the bonus with 10:17 left. Senior guard Duane Notice popped to the wing and hit Carolina's first 3 of the game with 8:29 left to make it 19-17. A Dozier steal and layup pushed it to 21-17, forcing a timeout by Seton Hall head coach Kevin Willard with 7:32 left. The steal was the Gamecocks 10th forced turnover of the half.

tuniover of the fain.

Two free throws by freshman forward Sedee Keita pushed Carolina's run to 7-0 and made the score 23-17 with 7:10 left. Dozier then drove to the hole on the Gamecocks' ensuing possession and spun away from the hoop to hit a smooth, fade away jumper, extending the run to 9-0. The made basket gave Carolina its biggest lead of the first half at 25-17 with

Contract leading scorer Khadeen Carrington hit a contested 3 with 2:31 left to cut The Printes leading scorer randocen Carrington in a contested 3 with 2.51 text to Cut Carolina's lead to 29-26. Sophomore guard Hassani Gravert answered back with a long ball of his own to push the lead back to six with 1:43 left. Dozier slashed to the hoop and scored just before the half to put the Gamecocks up 34-27 at the break.

South Carolina ended the first half with a 22-6 edge in points in the paint. The Game-

cocks held Seton Hall to just 26 percent shooting (7-of-27) in the first half after forcing 13 turnovers and notching eight steals. Dozier led all scorers at halftime with 12 points on 6-of-10 shooting.

The team's exchanged baskets early in the second half, as the Gamecocks led 40-35 at the under 16 media timeout with 15:43 on the clock. A Seton Hall dunk from Desi Rodriguez after the timeout cut it to three, but Carolina was again able to answer as Gravett knocked

Adown a jumper from the left wing.

Seton Hall then went on a 5-0 run to tie the game at 42-42 with 14:37 left. Dozier followed with a 3, however, when he took the extra pass from Notice and connected from the corner to make it 45-42. The 3 was his sixth-straight made basket. With the shot clock dwindling, Gravett then hit a deep 3 on the ensuing possession to make it 48-43 Gamecocks with 13:38 left.

The Pirates clawed back into it and took their first lead at 49-48 since midway through the first half on a made free throw by Myles Powell with 12:23 remaining. The game would be tight and back-and-forth the rest of the way.

After Seton Hall jumped ahead 57-55 after a made free throw by Delgado, Dozier made a tough hoop to tie it back up at 57-57 with 6:02 left. Delgado answered the basket with a dunk to put the Pirates back in front 59-57 with 4:32 left in the ball game. McKie came up with a huge steal and nailed a 3 from the corner to put Carolina back ahead 60-59 with 3:53 left on the clock.

Carrington knocked down another midrange jump shot to put the Pirates ahead 63-60 with 2:05 left. Rodriguez then went 1-of-2 at the charity stripe to make it 64-60 with 1:49 left. Sophomore forward Maik Kotsar made a big shot from the left wing on the ensuing possession to cut Seton Hall's lead to 64-62 with 1:34 remaining.

McKie then made another big time defensive play for the Gamecocks stealing it away

from Rodriguez with 31 seconds left. He was fouled and headed to the line with a 1-and-1 chance to tie it up. The senior was clutch, knocking down both free throws to tie it at 64-64. Rodriguez took it hard to the hole and scored a contested layup to put the Pirates ahead 66-64 with 11 seconds left. Dozier got off a solid look from 3 with 3 seconds left, but could not knock it down. Carolina fouled and Rodriguez made 1-of-2 from the line. Dozier launched a full-court heave that rattled in-and-out as time expired for the Seton Hall win.

#### **GAME 9**



ketball Box Score -- Game Totals -- Final Statistics SOUTH CAROLINA vs SETON HALL

Total 3-Ptr

#### SOUTH CAROLINA 64

| ** | Player            | FG-FGA | FG-FGA | FT-FTA | Off | Def | Tot | PF | TP | Α | T0 | Blk | Stl | Min |
|----|-------------------|--------|--------|--------|-----|-----|-----|----|----|---|----|-----|-----|-----|
| 20 | MCKIE, Justin f   | 3-6    | 1-1    | 2-2    | 0   | 1   | 1   | 2  | 9  | 1 | 0  | 0   | 2   | 23  |
| 21 | KOTSAR, Maik f    | 2-6    | 0-0    | 0-0    | 3   | 4   | 7   | 4  | 4  | 0 | 1  | 0   | 2   | 19  |
| 30 | SILVA, Chris f    | 3-5    | 0-0    | 5-8    | 4   | 5   | 9   | 5  | 11 | 0 | 3  | 4   | 1   | 29  |
| 10 | NOTICE, Duane g   | 1-10   | 1-5    | 1-4    | 2   | 2   | 4   | 0  | 4  | 2 | 3  | 0   | 2   | 36  |
| 15 | DOZIER, PJ g      | 9-19   | 1-5    | 1-3    | 0   | 5   | 5   | 2  | 20 | 3 | 2  | 0   | 2   | 34  |
| 02 | GRAVETT, Hassani  | 3-6    | 2-5    | 3-4    | 0   | 3   | 3   | 4  | 11 | 0 | 3  | 0   | 1   | 28  |
| 04 | FELDER, Rakym     | 0-0    | 0-0    | 0-0    | 0   | 0   | 0   | 0  | 0  | 0 | 1  | 0   | 0   | 9   |
| 12 | GUEYE, Khadim     | 0-0    | 0-0    | 0-0    | 0   | 0   | 0   | 2  | 0  | 0 | 0  | 0   | 0   | 2   |
| 24 | KEITA, Sedee      | 1-5    | 0-0    | 3-4    | 1   | 2   | 3   | 3  | 5  | 0 | 0  | 0   | 0   | 18  |
| 31 | HOLLIMAN, Jarrell | 0-0    | 0-0    | 0-0    | 0   | 0   | 0   | 1  | 0  | 0 | 0  | 0   | 0   | 2   |
|    | Team              |        |        |        | 2   | 1   | 3   |    |    |   |    |     |     |     |
|    | Totals            | 22-57  | 5-16   | 15-25  | 12  | 23  | 35  | 23 | 64 | 6 | 13 | 4   | 10  | 200 |

FG % 1st Half: 13-29 44.8% 2nd half: 9-28 32.1% Game: 22-57 38.6% 3FG % 1st Half: 2-7 28.6% 2nd half: 3-9 33.3% Game: 5-16 31.3% FT % 1st Half: 6-12 50.0% 2nd half: 9-13 69.2% Game: 15-25 60.0%

#### SETON HALL 67

|    |                   |   | Total  | 3-Ptr  |        | Rel | oour | ıds |    |    |   |    |     |     |     |
|----|-------------------|---|--------|--------|--------|-----|------|-----|----|----|---|----|-----|-----|-----|
| ** | Player            |   | FG-FGA | FG-FGA | FT-FTA | Off | Def  | Tot | PF | TP | Α | T0 | Blk | Stl | Min |
| 14 | SANOGO,ISMAEL     | f | 0-1    | 0-0    | 2-2    | 4   | 8    | 12  | 1  | 2  | 0 | 1  | 1   | 0   | 29  |
| 31 | DELGADO, ANGEL    | f | 4-9    | 0-0    | 5-11   | 3   | 9    | 12  | 3  | 13 | 1 | 1  | 0   | 1   | 30  |
| 00 | CARRINGTON,KHADEE | g | 5-18   | 2-6    | 9-10   | 1   | 0    | 1   | 2  | 21 | 2 | 5  | 1   | 1   | 35  |
| 20 | RODRIGUEZ,DESI    | g | 5-9    | 0-0    | 6-8    | 1   | 3    | 4   | 4  | 16 | 0 | 3  | 0   | 0   | 29  |
| 30 | JONES, MADISON    | g | 0-4    | 0-0    | 2-2    | 0   | 0    | 0   | 2  | 2  | 3 | 4  | 0   | 1   | 27  |
| 01 | NZEI,MICHAEL      |   | 1-1    | 0-0    | 0-0    | 1   | 1    | 2   | 2  | 2  | 0 | 1  | 0   | 0   | 14  |
| 13 | POWELL, MYLES     |   | 4-12   | 1-6    | 2-3    | 1   | 6    | 7   | 4  | 11 | 0 | 1  | 0   | 3   | 29  |
| 23 | CARTER, MYLES     |   | 0-1    | 0-0    | 0-0    | 0   | 0    | 0   | 0  | 0  | 0 | 0  | 0   | 0   | 7   |
|    | Team              |   |        |        |        | 7   | 4    | 11  |    |    |   | 1  |     |     |     |
|    | Totals            |   | 19-55  | 3-12   | 26-36  | 18  | 31   | 49  | 18 | 67 | 6 | 17 | 2   | 6   | 200 |

FG % 1st Half: 7-27 25.9% 2nd half: 12-28 42.9% Game: 19-55 34.5% 3FG % 1st Half: 2-8 25.0% 2nd half: 1-4 25.0% Game: 3-12 25.0% FT % 1st Half: 11-12 91.7% 2nd half: 15-24 62.5% Game: 26-36 72.2%

Officials: James Luckie, Roger Ayers, Keith Kimble Technical fouls: SOUTH CAROLINA-None. SETON HALL-None. Attendance: 7558 2016 Under Armour Reunion

| Score by periods | 1st | 2nd | Total |
|------------------|-----|-----|-------|
| SOUTH CAROLINA   | 34  | 30  | 64    |
| SETON HALL       | 27  | 40  | 67    |

Last FG - SC 2nd-01:34, SHU 2nd-00:10. Largest lead - SC by 9 2nd-19:51, SHU by 4 2nd-01:49. SC led for 25:46. SHU led for 09:53. Game was tied for 04:21.

Score tied - 13 times. Lead changed - 16 times.

#### GAME 10 - NO. 16/15 CAROLINA 77 - USF 66 DEC. 17, 2016/TAMPA, FLA/USF SUN DOME

TAMPA, Fla. - No. 16/15 South Carolina (9-1) notched its first true road win of the season, 77-66, at South Florida (5-4) on Saturday afternoon. Sophomore PJ Dozier tallied a new career-high 23 points (9-of-18), marking his fourth-straight game with 20-plus. Senior Duane Notice hit four 3-pointers in the second half and finished with 15.

Carolina won the opening tip and jumped out to a 9-6 lead after a Maik Kotsar layup with 16:36 left. The freshman from Tallin, Estonia started the game 3-for-3 from the field with six points. The Gamecocks led 9-8 at the first media timeout with 15:48 left.

The Bulls then went on a 9-0 run to take a 17-12 lead that was capped off with a 3-point play by Geno Thorpe just before the second media timeout with 11:58 left. Carolina countered with a 6-0 run to regain the lead 18-17, forcing a timeout by USF head coach Orlando Antigua with 9:53 left.

The Bulls switched to a 2-3 zone as the Gamecocks had missed seven-straight shots from behind the arc. Freshman Rakym Felder ended the draught from long range and knocked down back-to-back 3s to put South Carolina ahead 24-21, Jahmal McMurray then hit consecutive 3-pointers to put USF back in front 29-27 at the final media timeout of the first half with 3:47 left.

The Gamecocks trailed by six at the break, 37-31, as the Bulls ended the open ing period on a 14-4 run. Felder (3-for-6 from 3) and sophomore PJ Dozier (4for-9) led Carolina in half one with nine points each. Kotsar had seven points and led the team with four rebounds. McMurray led all scorers with 15 at the break (5-of-10, 2-2 from 3). USF held a 26-17 edge on the glass at halftime.

Back-to-back 3s by Notice brought the Gamecocks within two at the under-16 media timeout with 15:45 left in the second half. A Silva dunk and two Felder free throws put the Gamecocks back ahead, 48-46, with 14:47 to go. A Dozier steal and layup by senior Justin McKie then put Carolina up four, forcing a timeout by the Bulls with 12:16 left.

Dozier threw down a transition dunk after the timeout to cap a 9-0 run for the Gamecocks, which put them ahead 57-51. USF clawed back into it and pulled within one at 57-56 after consecutive 3s by McMurrav with 9:03 left. McKie answered with a 3 on the ensuing possession after an offensive board by freshman Khadim Gueye.

After a Dozier made 3 with 5:23 left, Carolina began to pull away. With the shot clock dwindling, the Gamecocks swung the ball around the perimeter and Notice hit his fourth 3 of the second half to put Carolina up nine, 72-63 with 3:05 left. The Gamecocks would lead by eight or more the rest the way en route to the 77-66 victory.

Felder and Dozier tied for the team lead with five assists, as Carolina matched a season-high 18 assists on the day. Kotsar led the way on the glass for the Gamecocks, snagging nine rebounds. McKie recorded a new career-high with four steals to lead the team.

#### **GAME 10**



Official Basketball Box Score -- Game Totals -- Final Statistics South Carolina vs USF 12/17/16 1:00 pm at Tampa, Fla. (Sun Dome)

#### South Carolina 77 • 9-1

|    |                   | Total  | 3-Ptr  |        | Re  | bour | ıds |    |    |    |    |     |     |     |
|----|-------------------|--------|--------|--------|-----|------|-----|----|----|----|----|-----|-----|-----|
| ** | Player            | FG-FGA | FG-FGA | FT-FTA | Off | Def  | Tot | PF | TP | Α  | TO | Blk | Stl | Min |
| 21 | KOTSAR, Maik f    | 5-6    | 0-0    | 1-3    | 2   | 7    | 9   | 3  | 11 | 0  | 0  | 1   | 0   | 30  |
| 30 | SILVA, Chris f    | 3-4    | 0-0    | 0-2    | 1   | 4    | 5   | 4  | 6  | 0  | 1  | 0   | 0   | 16  |
| 10 | NOTICE, Duane     | 4-12   | 4-10   | 3-4    | 0   | 2    | 2   | 1  | 15 | 4  | 1  | 0   | 1   | 37  |
| 15 | DOZIER, PJ g      | 9-18   | 2-4    | 3-5    | 1   | 4    | 5   | 4  | 23 | 5  | 2  | 0   | 3   | 28  |
| 20 | MCKIE, Justin     | 3-13   | 1-5    | 2-2    | 2   | 2    | 4   | 2  | 9  | 3  | 0  | 1   | 4   | 33  |
| 04 | FELDER, Rakym     | 3-7    | 3-6    | 2-2    | 0   | 2    | 2   | 1  | 11 | 5  | 2  | 1   | 0   | 26  |
| 12 | GUEYE, Khadim     | 0-0    | 0-0    | 0-0    | 1   | 1    | 2   | 2  | 0  | 0  | 0  | 1   | 0   | 13  |
| 14 | TUT, Ran          | 0-1    | 0-0    | 0-0    | 0   | 0    | 0   | 1  | 0  | 1  | 0  | 0   | 1   | 4   |
| 24 | KEITA, Sedee      | 0-0    | 0-0    | 0-0    | 0   | 0    | 0   | 0  | 0  | 0  | 0  | 0   | 0   | 3   |
| 31 | HOLLIMAN, Jarrell | 0-1    | 0-0    | 2-2    | 0   | 0    | 0   | 3  | 2  | 0  | 0  | 0   | 0   | 10  |
|    | Team              |        |        |        | 4   | 1    | 5   |    |    |    | 1  |     |     |     |
|    | Totals            | 27-62  | 10-25  | 13-20  | 11  | 23   | 34  | 21 | 77 | 18 | 7  | 4   | 9   | 200 |
|    |                   |        |        |        | ٠.  |      |     |    |    |    |    |     |     |     |

FG % 1st Half: 12-34 35.3% 2nd half: 15-28 53.6% Game: 27-62 43.5% 3FG % 1st Half: 4-17 23.5% 2nd half: 6-8 75.0% Game: 10-25 40.0% FT % 1st Half: 3-7 42.9% 2nd half: 10-13 76.9% Game: 13-20 65.0%

#### USF 66 • 5-4

|    |                    | Total  | 3-PTF  | -Ptr Rebounds |     |     |     |    |    |   |    |     |     |     |
|----|--------------------|--------|--------|---------------|-----|-----|-----|----|----|---|----|-----|-----|-----|
| ** | Player             | FG-FGA | FG-FGA | FT-FTA        | Off | Def | Tot | PF | TP | Α | TO | Blk | Stl | Min |
| 21 | DA SILVA, Tulio f  | 2-2    | 0-0    | 0-0           | 1   | 3   | 4   | 3  | 4  | 1 | 3  | 1   | 0   | 18  |
| 24 | FITTS, Malik f     | 4-8    | 1-2    | 3-5           | 3   | 5   | 8   | 3  | 12 | 2 | 0  | 0   | 1   | 37  |
| 33 | GUERRERO, Ruben c  | 0-0    | 0-0    | 0-0           | 0   | 0   | 0   | 3  | 0  | 0 | 1  | 0   | 0   | 10  |
| 00 | MCMURRAY, Jahmal g | 8-17   | 5-7    | 4-6           | 2   | 1   | 3   | 1  | 25 | 0 | 5  | 0   | 0   | 37  |
| 13 | THORPE, Geno g     | 3-13   | 0-1    | 5-6           | 3   | 6   | 9   | 3  | 11 | 0 | 5  | 0   | 2   | 39  |
| 01 | MANDERSON, Isaiah  | 0-1    | 0-0    | 0-0           | 0   | 0   | 0   | 1  | 0  | 0 | 0  | 0   | 0   | 3   |
| 10 | BIBBY, Michael     | 1-2    | 0-1    | 2-2           | 0   | 0   | 0   | 0  | 4  | 0 | 0  | 0   | 0   | 5   |
| 11 | BODWAY, Jake       | 0-1    | 0-0    | 0-0           | 0   | 0   | 0   | 1  | 0  | 0 | 0  | 0   | 0   | 3   |
| 35 | ZEIGLER, Bo        | 2-3    | 0-0    | 1-3           | 2   | 4   | 6   | 3  | 5  | 1 | 0  | 0   | 0   | 23  |
| 42 | SANTOS, Luis       | 1-3    | 0-0    | 3-5           | 0   | 6   | 6   | 0  | 5  | 1 | 3  | 1   | 0   | 25  |
|    | Team               |        |        |               | 2   | 3   | 5   |    |    |   |    |     |     |     |
|    | Totals             | 21-50  | 6-11   | 18-27         | 13  | 28  | 41  | 18 | 66 | 5 | 17 | 2   | 3   | 200 |

FG % 1st Half: 12-28 42.9% 2nd half: 9-22 40.9% Game: 21-50 42.0% 3FG % 1st Half: 2-4 50.0% 2nd half: 4-7 57.1% Game: 6-11 54.5% FT % 1st Half: 11-15 73.3% 2nd half: 7-12 58.3% Game: 18-27 66.7%

Officials: Steve Olson, John Hampton, Kelly Self Technical fouls: South Carolina-None. USF-None Attendance: 2489

| Score by periods | 1st | 2nd | Total |
|------------------|-----|-----|-------|
| South Carolina   | 31  | 46  | 77    |
| USF              | 37  | 29  | 66    |

Last FG - SC 2nd-02:17, USF 2nd-00:29. Largest lead - SC by 13 2nd-01:29, USF by 6 1st-01:14. SC led for 22:57. USF led for 12:47. Game was tied for 04:16.

| In Off 2nd Fast | Points | Paint | T/O Chance Break Bench | SC | 30 | 16 | 17 | 9 | 13 | USF | 24 | 12 | 11 | 11 | 14

#### GAME 11 - CLEMSON 62 - NO. 22/20 CAROLINA 60 DEC. 21, 2016/COLONIAL LIFE ARENA

COLUMBIA, S.C. - No. 22/20 South Carolina (9-2) fell at home Wednesday night to Clemson (9-2), 62-60. PJ Dozier tallied a new career-high 26 points on 10-of-22 shooting. He also had eight rebounds and led the team with five assists. Colonial Life Arena was electric from the start, as sophomore Chris Silva threw down a thunderous dunk on the game's first possession. From there, it went back-and-forth and Carolina took a 7-6 lead at the first media timeout with 15:37 left. Three different Gamecocks scored the team's first seven points.

Donte Grantham gave the Tigers a 12-10 lead with 12:29 left in the half after itting a 3 from the right wing. His made long ball ended an over four-minute field goal draught for Clemson.

The Tigers pushed the lead to 17-14 with 7:32 left after another bucket by Grantham. A Dozier layup versus contact in the lane brought Carolina within two at 21-19 with 5:48 left. The hoop was Dozier's 11th point, as he was the game's first player in double-figures.

Sophomore guard Hassani Gravett pushed the ball ahead and brought the Gamecock faithful to their feet after scoring in transition to tie the game at 25-25 with 2:04 left in the opening half. Clemson ended a 2:43 scoring draught with a pair of Elijah Thomas free throws moments later to regain the lead 27-25.

The Tigers held a 29-25 edge as the horn sounded at the end of the first half. Dozier led all scorers at the break with 13 points on 5-of-8 shooting. He was 2-for-2 from 3. Grantham and Thomas led Clemson with eight each. Carolina shot 11-for-29 (37.9 percent) in half one, while the Tigers were 11-for-26 (42.3 nercent)

The Gamecocks opened the second half on a 6-0 run to regain the lead 31-29. They pushed the run to 8-3 after a dunk by Dozier that made it 33-32 with 18:07 left, but Clemson retook the lead 37-35 at the first media timeout of the second half with 15:48 remaining.

The score would remain 37-35 for the next 3:48 as both teams ramped up their defensive pressure. Maik Kotsar's layup with 13:20 left ended the draught for both teams. Carolina held a 39-37 advantage at the next media timeout with 11:27 left. A pair of free throws snapped a 6:05 scoring draught for the Tigers and brought them within one at 40-39 with 11:03 on the clock.

Silva converted an and-1 to put the Gamecocks up 46-43 with 8:40 to go. Clemson's leading-scorer Jaron Blossomgame brought them within one again at

47-46 with 6:26 remaining.

The Gamecocks led 54-52 at the final media timeout with 3:32 remaining. Dozier made a tough, second-effort bucket to put Carolina up three, but Blossomgame made a tip in on the ensuing possession to bring the Tigers back within one. Head coach Frank Martin then took a timeout with 1:14 left, his team up 58-57.

Two free throws by Marcquise Reed put Clemson up 59-58 with 52 seconds left. Carolina got two 3-point looks, but senior Justin McKie and Gravett's shots just missed and the Gamecocks were forced to foul with 20.3 seconds left. Avry Holmes hit both to put the Tigers up three before PJ Dozier then was fouled with 9.8 seconds left and hit both to bring Carolina within one at 61-60. Holmes was fouled again with 9.2 on the game clock. He made the first and missed the second, but the Gamecocks were unable to convert on the opposite end and the Tigers held on for the 62-60 victory.

#### **GAME 11**



Official Basketball Box Score -- Game Totals -- Final Statistics Clemson vs South Carolina 12/21/16 9 p.m. ET at Colonial Life Arena (Columbia, S.C.)

#### Clemson 62 • 9-2

|    |                    |   | Total  | 3-Ptr  |        | Re  | bour | ıds į |    |    |   |    |     |     |     |
|----|--------------------|---|--------|--------|--------|-----|------|-------|----|----|---|----|-----|-----|-----|
| ** | Player             |   | FG-FGA | FG-FGA | FT-FTA | Off | Def  | Tot   | PF | TP | Α | T0 | Blk | Stl | Min |
| 05 | BLOSSOMGAME, Jaron | f | 6-15   | 0-4    | 3-5    | 3   | 7    | 10    | 3  | 15 | 2 | 2  | 1   | 2   | 34  |
| 15 | GRANTHAM, Donte    | f | 3-7    | 2-4    | 0-0    | 1   | 3    | 4     | 0  | 8  | 1 | 3  | 1   | 1   | 28  |
| 50 | DJITTE, Sidy       | С | 0-0    | 0-0    | 0-0    | 1   | 2    | 3     | 5  | 0  | 1 | 1  | 1   | 1   | 14  |
| 04 | MITCHELL, Shelton  | g | 2-8    | 0-1    | 0-0    | 0   | 1    | 1     | 4  | 4  | 1 | 7  | 1   | 0   | 24  |
| 12 | HOLMES, Avry       | g | 1-6    | 1-5    | 3-4    | 0   | 1    | 1     | 2  | 6  | 1 | 1  | 0   | 1   | 27  |
| 02 | REED, Marcquise    |   | 4-7    | 0-2    | 6-6    | 2   | 1    | 3     | 1  | 14 | 1 | 0  | 0   | 2   | 23  |
| 10 | DeVOE, Gabe        |   | 1-2    | 0-0    | 1-6    | 2   | 3    | 5     | 2  | 3  | 1 | 0  | 0   | 1   | 24  |
| 14 | THOMAS, Elijah     |   | 4-6    | 0-0    | 4-6    | 2   | 5    | 7     | 4  | 12 | 0 | 0  | 1   | 1   | 26  |
|    | Team               |   |        |        |        | 0   | 2    | 2     |    |    |   | 1  |     |     |     |
| _  | Totals             |   | 21-51  | 3-16   | 17-27  | 11  | 25   | 36    | 21 | 62 | 8 | 15 | 5   | 9   | 200 |

FG % 1st Half: 11-26 42.3% 2nd half: 10-25 40.0% Game: 21-51 41.2% 3FG % 1st Half: 2-9 22.2% 2nd half: 1-7 14.3% Game: 3-16 18.8% FT % 1st Half: 5-8 62.5% 2nd half: 12-19 63.2% Game: 17-27 63.0%

#### South Carolina 60 • 9-2

|    |                   |   | lotal  | 3-Ptr  |        | Ke  | Dour | IOS |    |    |    |    |     |     |     |
|----|-------------------|---|--------|--------|--------|-----|------|-----|----|----|----|----|-----|-----|-----|
| ** | Player            |   | FG-FGA | FG-FGA | FT-FTA | Off | Def  | Tot | PF | TP | Α  | T0 | Blk | Stl | Min |
| 21 | KOTSAR, Maik      | f | 5-13   | 0-0    | 0-1    | 6   | 2    | 8   | 2  | 10 | 0  | 0  | 0   | 2   | 27  |
| 30 | SILVA, Chris      | f | 4-5    | 0-0    | 6-7    | 1   | 3    | 4   | 5  | 14 | 1  | 1  | 1   | 0   | 22  |
| 10 | NOTICE, Duane     | g | 1-9    | 0-5    | 2-3    | 1   | 1    | 2   | 3  | 4  | 2  | 2  | 0   | 0   | 36  |
| 15 | DOZIER, PJ        | g | 10-22  | 2-5    | 4-5    | 3   | 5    | 8   | 2  | 26 | 5  | 4  | 2   | 4   | 34  |
| 20 | MCKIE, Justin     | g | 1-5    | 0-3    | 1-2    | 1   | 4    | 5   | 2  | 3  | 2  | 2  | 0   | 1   | 29  |
| 02 | GRAVETT, Hassani  |   | 1-4    | 0-2    | 0-0    | 0   | 0    | 0   | 1  | 2  | 0  | 1  | 0   | 1   | 18  |
| 04 | FELDER, Rakym     |   | 0-2    | 0-1    | 0-0    | 0   | 1    | 1   | 1  | 0  | 0  | 3  | 1   | 0   | 5   |
| 12 | GUEYE, Khadim     |   | 0-0    | 0-0    | 1-2    | 1   | 0    | 1   | 4  | 1  | 0  | 0  | 0   | 0   | 17  |
| 24 | KEITA, Sedee      |   | 0-1    | 0-0    | 0-0    | 0   | 1    | 1   | 2  | 0  | 0  | 0  | 0   | 0   | 7   |
| 31 | HOLLIMAN, Jarrell |   | 0-1    | 0-0    | 0-0    | 0   | 2    | 2   | 0  | 0  | 0  | 0  | 0   | 0   | 5   |
|    | Team              |   |        |        |        | 1   | 2    | 3   |    |    |    | 1  |     |     |     |
|    | Totals            |   | 22-62  | 2-16   | 14-20  | 14  | 21   | 35  | 22 | 60 | 10 | 14 | 4   | 8   | 200 |

FG % 1st Half: 11-29 37.9% 2nd half: 11-33 33.3% Game: 22-62 35.5% 3FG % 1st Half: 2-7 28.6% 2nd half: 0-9 0.0% Game: 2-16 12.5% FT % 1st Half: 1-3 33.3% 2nd half: 13-17 76.5% Game: 14-20 70.0%

Officials: Tony Greene, Ted Valentine, Joe Lindsay Technical fouls: Clemson-BLOSSOMGAME, Jaron. South Carolina-N Attendance: 17026

| Score by periods | 1st | 2nd | Total |
|------------------|-----|-----|-------|
| Clemson          | 29  | 33  | 62    |
| South Carolina   | 25  | 35  | 60    |

Last FG - CU 2nd-01:25, SC 2nd-01:41. Largest lead - CU by 4 1st-06:04, SC by 4 2nd-04:07. CU led for 18:05. SC led for 14:25. Game was tied for 07:30.

| In Off 2nd Fast | Points Paint T/O Chance Break Bench CU 33 10 13 15 29 | SC 36 10 18 6 3 Score tied - 12 times. Lead changed - 17 times

#### GAME 12 - NO. -/25 CAROLINA 90 - LANDER 62 DEC. 27. 2016/COLONIAL LIFE ARENA

COLUMBIA, S.C. - South Carolina (10-2) posted a 90-62 victory versus instate foe Lander (3-7) Tuesday night at Colonial Life Arena. Freshman Rakym Felder led the team with a career-high 20 points after going 5-for-7 from the 3-point line.

The Bearcats scored the game's first hoop, but Carolina went on an 11-0 run to take an 11-2 lead with 15:32 left in the opening half. Freshman Maik Kotsar had six of the team's first 11 points.

The Gamecocks pushed the run to 19-0 after a pair of Notice free throws with 12:56 remaining. A jumper by freshman Sedee Keita improved the run to 29-1, as Carolina led 29-3 with 9:48 to go in the first half. The Gamecocks' defense held Lander to 1-of-15 shooting in the first 10 minutes.

The Bearcats ended their 0-for-14 field goal draught, as Carolina was up 36-7 at the under eight media timeout. Felder hit back-to-back 3s to extend the lead to 50-14 with 1:49 on the clock. The Brooklyn, N.Y., native, then hit another 3 with 44 seconds left, as the Gamecocks led 53-16 at halftime.

Carolina shot 20-for-32 (63 percent) in the opening half, including 7-for-11 from 3. The Gamecocks held Lander to just 17 percent (5-for-30) shooting from the field and had a 25-14 edge in the rebound column. Felder led the way with 15 points, as he was 4-of-4 from behind the arc in the first half. Nine different players scored in half one for Carolina.

After the break, Felder hit his fifth 3-pointer with 12:19 to go in the game, as Carolina jumped out to its biggest lead of the night, 73-33.

Kotsar posted his first career double-double, snagging his 10th rebound and scoring his 10th point on the ensuing possession with 9:16 to go and the Gamecocks in control up 77-43.

South Carolina remained up by 30 the rest of the way, before a late Lander 3 with 18 seconds left in the game to make it 90-62.

PJ Dozier (15), Duane Notice (13) and Kotsar (10) joined Felder in double-figures. Chris Silva tied Kotsar for the team lead with 11 rebounds and Carolina tied a season-high with 18 assists on the night.

#### GAME 13 - MEMPHIS 70, -/25 CAROLINA 54 DEC. 30. 2016/FEDEXFORUM/MEMPHIS. TENN.

**MEMPHIS, Tenn.** - The South Carolina men's basketball team dropped a 70-54 decision at Memphis (10-4) Friday night in its final game of 2016. Three Gamecocks reached double figures in scoring, but a season-low shooting percentage and a season-high 30 fouls stunted the offense. PJ Dozier led the team with 13 points in 24 minutes of action.

Both teams battled self-inflicted woes in the opening 10 minutes of the game, as South Carolina (10-3) shot well from the field but were held back by foul troubles and nine turnovers, and Memphis hit just four of its first 17 attempts. A jumper by PJ Dozier made it 15-12 in the Gamecocks' favor with 11:23 to play, but the Tigers countered with an 11-0 run over the next four minutes for their first lead of the night. Following the Dozier basket, Carolina ended the half just 3-of-14 from then on, but took advantage of a Memphis scoring spell late in the period to cut what once was a 10-point deficit down to five points at the buzzer.

Memphis took a 33-28 lead into the break, powered by 11 points from Markel Crawford. The guard accounted for almost half of his team's total field goals (five out of 11), as the Tigers shot 39 percent from the floor but made up for that with 10 free throws. South Carolina was led by six points from Chris Silva and five points from Hassani Gravett and Dozier, but were unable to keep a consistent lineup on the floor thanks to 13 team fouls that saddled four different players with two fouls in the period.

The Gamecocks were able to trim the lead back to one possession, 39-38, eight minutes in to the second half thanks to a 7-1 run. Memphis struck back with an 11-3 run over the next three minutes to ward off the Gamecock momentum, using five straight missed field goals from South Carolina to maintain the lead.

Foul trouble started to weight heavily on the Gamecocks as the final period wore on. Leading rebounder Chris Silva picked up his fifth foul with six minutes to go, and leading scorer Dozier took a seat as well just two minutes later. The Tigers pulled away late from the free throw line and took its largest lead of the game to the final buzzer. 70-54.

#### **GAME 12**



Official Basketball Box Score -- Game Totals -- Final Statistics

Lander vs South Carolina

12/27/167 n.m. ET at Columbia. S.C. (Colonial Life Arena)

Rebounds

Total 3-Ptr

#### Lander 62 • 3-3

|    | Player          |   | FG-FGA | FG-FGA | FT-FTA | Off | Def | Tot | PF | TP | Α  | TO | Blk | Stl | Min |
|----|-----------------|---|--------|--------|--------|-----|-----|-----|----|----|----|----|-----|-----|-----|
| 05 | Chris Tate      | f | 2-5    | 0-0    | 0-2    | 1   | 4   | 5   | 0  | 4  | 1  | 0  | 3   | 2   | 20  |
| 22 | T] Knight       | f | 3-11   | 0-0    | 0-0    | 2   | 3   | 5   | 3  | 6  | 1  | 1  | 0   | 1   | 24  |
| 02 | Rahu Purdie     | g | 5-6    | 1-2    | 0-0    | 0   | 1   | 1   | 2  | 11 | 3  | 2  | 0   | 0   | 23  |
| 10 | JR Washington   | g | 3-13   | 2-9    | 8-9    | 1   | 4   | 5   | 1  | 16 | 1  | 3  | 0   | 3   | 31  |
| 24 | Taylor Buffkin  | q | 0-2    | 0-1    | 0-0    | 1   | 1   | 2   | 2  | 0  | 0  | 2  | 1   | 0   | 10  |
| 03 | Jarryd Coleman  |   | 1-5    | 1-5    | 0-0    | 0   | 2   | 2   | 0  | 3  | 2  | 1  | 0   | 0   | 17  |
| 12 | James Cumming   |   | 0-0    | 0-0    | 0-0    | 0   | 0   | 0   | 0  | 0  | 0  | 0  | 0   | 0   | 1   |
| 15 | Clenzo Ross     |   | 2-5    | 1-2    | 3-4    | 1   | 4   | 5   | 3  | 8  | 4  | 2  | 0   | 0   | 19  |
| 20 | Srdjan Ivic     |   | 0-2    | 0-0    | 0-0    | 1   | 2   | 3   | 4  | 0  | 0  | 0  | 0   | 0   | 14  |
| 23 | Jordan Dingle   |   | 3-8    | 0-3    | 1-2    | 0   | 3   | 3   | 1  | 7  | 0  | 0  | 0   | 0   | 19  |
| 35 | Nicklas Jonsson |   | 1-3    | 0-1    | 0-0    | 0   | 0   | 0   | 0  | 2  | 0  | 0  | 0   | 0   | 9   |
| 40 | Telvin Gabriel  |   | 2-2    | 0-0    | 1-2    | 1   | 0   | 1   | 1  | 5  | 0  | 1  | 0   | 1   | 13  |
|    | Team            |   |        |        |        | 2   | 0   | 2   |    |    |    | 1  |     |     |     |
|    | Totals          |   | 22-62  | 5-23   | 13-19  | 10  | 24  | 34  | 17 | 62 | 12 | 13 | 4   | 7   | 200 |
|    |                 |   |        |        |        |     |     |     |    |    |    |    |     |     |     |

FG % 1st half: 5-30 16.7% 2nd half: 17-32 53.1% Game: 22-62 35.5% Deadbal 3FG % 1st half: 0-9 0.0% 2nd half: 5-14 35.7% Game: 5-23 21.7% Rebound FT % 1st half: 6-8 75.0% 2nd half: 7-11 63.6% Game: 13-19 66.4% 2

#### South Carolina 90 • 10-2

|    |                    | · IULai | . J-ru |        | . nei | Juui | ius |    |    |    |    |     |     |     |
|----|--------------------|---------|--------|--------|-------|------|-----|----|----|----|----|-----|-----|-----|
| ** | Player             | FG-FGA  | FG-FGA | FT-FTA | Off   | Def  | Tot | PF | TP | Α  | TO | Blk | Stl | Min |
| 21 | KOTSAR, Maik f     | 5-10    | 0-0    | 0-2    | 4     | 7    | 11  | 2  | 10 | 0  | 0  | 2   | 0   | 24  |
| 30 | SILVA, Chris f     | 3-6     | 0-0    | 0-0    | 2     | 9    | 11  | 4  | 6  | 0  | 5  | 3   | 0   | 15  |
| 10 | NOTICE, Duane g    | 5-10    | 1-5    | 2-2    | 0     | 3    | 3   | 0  | 13 | 1  | 0  | 1   | 1   | 25  |
| 15 | DOZIER, PJ g       | 6-9     | 3-4    | 0-0    | 1     | 2    | 3   | 3  | 15 | 3  | 0  | 0   | 2   | 25  |
| 20 | MCKIE, Justin g    | 3-8     | 1-3    | 2-3    | 2     | 1    | 3   | 2  | 9  | 4  | 0  | 0   | 1   | 23  |
| 02 | GRAVETT, Hassani   | 2-6     | 0-3    | 2-2    | 0     | 2    | 2   | 1  | 6  | 5  | 1  | 1   | 1   | 24  |
| 04 | FELDER, Rakym      | 6-10    | 5-7    | 3-3    | 0     | 0    | 0   | 2  | 20 | 4  | 3  | 0   | 1   | 20  |
| 12 | GUEYE, Khadim      | 2-3     | 0-0    | 0-2    | 0     | 3    | 3   | 1  | 4  | 1  | 1  | 2   | 0   | 18  |
| 13 | CORCHIANI, Tommy   | 0-0     | 0-0    | 0-0    | 0     | 0    | 0   | 1  | 0  | 0  | 1  | 0   | 0   | 1   |
| 14 | TUT, Ran           | 0-0     | 0-0    | 0-0    | 1     | 0    | 1   | 0  | 0  | 0  | 0  | 1   | 0   | 3   |
| 24 | KEITA, Sedee       | 3-6     | 0-0    | 1-2    | 3     | 2    | 5   | 0  | 7  | 0  | 1  | 0   | 0   | 18  |
| 25 | SCHMITT, Christian | 0-0     | 0-0    | 0-0    | 0     | 0    | 0   | 0  | 0  | 0  | 0  | 0   | 0   | 1   |
| 31 | HOLLIMAN, Jarrell  | 0-0     | 0-0    | 0-0    | 0     | 0    | 0   | 0  | 0  | 0  | 0  | 0   | 0   | 3   |
|    | Team               |         |        |        | 0     | 3    | 3   |    |    |    |    |     |     |     |
|    | Totals             | 35-68   | 10-22  | 10-16  | 13    | 32   | 45  | 16 | 90 | 18 | 12 | 10  | 6   | 200 |

FG % 1st Half: 20-33 60.6% 2nd half: 15-35 42.9% Game: 35-68 51.5% Deads: 3FG % 1st Half: 7-12 58.3% 2nd half: 3-10 30.0% Game: 10-22 45.5% Reboun FT % 1st Half: 6-9 6.6.7% 2nd half: 4-7 57.3% Game: 10-16 62.5% 2.2.

Officials: Tony Henderson, Jerry Heater, Garrick Shannon Technical fouls: Lander-None. South Carolina-None. Attendance: 10088

 Score by periods
 1st
 2nd
 Total

 Lander
 16
 46
 62

 South Carolina
 53
 37
 90

Last FG - LU 2nd-00:18, SC 2nd-01:50. Largest lead - LU by 2 1st-19:18, SC by 40 2nd-12:19. LU led for 00:24. SC led for 38:36. Game was tied for 01:00. | In Off 2nd Fast | Points | Paint | T/O Chance Break | Bench | LU | 24 | 7 | 7 | 14 | 25 | 25 | 40 | 15 | 16 | 23 | 37 |

#### **GAME 13**



Official Basketball Box Score -- Game Totals -- Final Statistics
South Carolina vs Memphis
12/30/16 8:11 PM at Memphis, Tenn.

Total 3-Ptr

#### South Carolina 54 • 10-3

|    |                    |   | IULai  | J-FU   |        | . nei | ooui | ius , |    |    |    |    |     |     |     |
|----|--------------------|---|--------|--------|--------|-------|------|-------|----|----|----|----|-----|-----|-----|
| ** | Player             | J | FG-FGA | FG-FGA | FT-FTA | Off   | Def  | Tot   | PF | TP | Α  | TO | Blk | Stl | Min |
| 21 | KOTSAR, Maik       | f | 2-7    | 0-0    | 1-2    | 3     | 2    | 5     | 3  | 5  | 2  | 3  | 0   | 0   | 30  |
| 30 | SILVA, Chris       | f | 2-3    | 0-0    | 2-2    | 2     | 6    | 8     | 5  | 6  | 1  | 3  | 1   | 1   | 17  |
| 10 | NOTICE, Duane      | 9 | 0-8    | 0-7    | 2-4    | 1     | 1    | 2     | 1  | 2  | 1  | 4  | 0   | 0   | 24  |
| 15 | DOZIER, PJ         | 9 | 5-16   | 2-5    | 1-2    | 1     | 4    | 5     | 5  | 13 | 2  | 2  | 0   | 1   | 24  |
| 20 | MCKIE, Justin      | 9 | 4-8    | 2-3    | 0-0    | 1     | 0    | 1     | 2  | 10 | 2  | 2  | 0   | 0   | 21  |
| 02 | GRAVETT, Hassani   |   | 2-4    | 2-3    | 2-2    | 1     | 0    | 1     | 5  | 8  | 2  | 1  | 0   | 0   | 25  |
| 04 | FELDER, Rakym      |   | 3-8    | 3-7    | 1-3    | 1     | 1    | 2     | 2  | 10 | 1  | 2  | 0   | 1   | 24  |
| 12 | GUEYE, Khadim      | ١ | 0-0    | 0-0    | 0-0    | 0     | 2    | 2     | 2  | 0  | 0  | 0  | 0   | 1   | 8   |
| 24 | KEITA, Sedee       |   | 0-3    | 0-0    | 0-0    | 5     | 2    | 7     | 4  | 0  | 1  | 0  | 1   | 2   | 25  |
| 25 | SCHMITT, Christian | ١ | 0-0    | 0-0    | 0-0    | 0     | 0    | 0     | 1  | 0  | 0  | 0  | 0   | 0   | 1   |
| 31 | HOLLIMAN, Jarrell  |   | 0-0    | 0-0    | 0-0    | 0     | 0    | 0     | 0  | 0  | 0  | 0  | 0   | 0   | 1   |
|    | Team               | ١ |        |        |        | 2     | 0    | 2     |    |    |    | 2  |     |     |     |
|    | Totals             | Т | 18-57  | 9-25   | 9-15   | 17    | 18   | 35    | 30 | 54 | 12 | 19 | 2   | 6   | 200 |

FG % 1st Half: 9-25 36.0% 2nd half: 9-32 28.1% Game: 18-57 31.6% Deadb. 3FG % 1st Half: 4-11 36.4% 2nd half: 3-14 35.7% Game: 9-25 36.0% Reboun FT % 1st Half: 6-9 6.57% Gahalf: 3-6 50.0% Game: 9-15 60.0% 4

#### Memphis 70 • 10-4

|    |                    | · IUCAI | J-FU   |        | . ne | Duui | ius , |    |    |    |    |     |     |     |
|----|--------------------|---------|--------|--------|------|------|-------|----|----|----|----|-----|-----|-----|
| ** | Player             | FG-FGA  | FG-FGA | FT-FTA | Off  | Def  | Tot   | PF | TP | Α  | TO | Blk | Stl | Min |
| 01 | Lawson, Dedric f   | 4-9     | 0-1    | 11-13  | 4    | 11   | 15    | 4  | 19 | 8  | 4  | 2   | 1   | 37  |
| 02 | Rivers, Jimario f  | 4-7     | 0-0    | 2-2    | 1    | 1    | 2     | 4  | 10 | 0  | 2  | 1   | 1   | 25  |
| 00 | Lawson, K.J. g     | 0-6     | 0-0    | 1-4    | 2    | 2    | 4     | 2  | 1  | 1  | 1  | 0   | 1   | 29  |
| 03 | Martin, Jeremiah g | 1-4     | 0-1    | 3-3    | 1    | 1    | 2     | 3  | 5  | 2  | 3  | 1   | 0   | 32  |
| 05 | Crawford, Markel g | 9-13    | 0-2    | 10-12  | 2    | 5    | 7     | 2  | 28 | 1  | 3  | 0   | 1   | 38  |
| 04 | Clergeot, Keon     | 2-3     | 1-2    | 0-1    | 0    | 0    | 0     | 1  | 5  | 2  | 1  | 0   | 0   | 21  |
| 10 | Kessee,Christian   | 0-0     | 0-0    | 0-0    | 0    | 1    | 1     | 1  | 0  | 0  | 0  | 0   | 0   | 6   |
| 12 | Randall,Craig      | 0-1     | 0-1    | 2-2    | 0    | 0    | 0     | 1  | 2  | 0  | 2  | 0   | 0   | 9   |
| 32 | Moffatt,Alex       | 0-0     | 0-0    | 0-0    | 0    | 0    | 0     | 0  | 0  | 0  | 0  | 0   | 0   | 1   |
| 42 | McDowell,Jake      | 0-0     | 0-0    | 0-0    | 0    | 0    | 0     | 0  | 0  | 0  | 0  | 0   | 0   | 2   |
|    | Team               |         |        |        | 0    | 1    | 1     |    |    |    |    |     |     |     |
|    | Totals             | 20-43   | 1-7    | 29-37  | 10   | 22   | 32    | 18 | 70 | 14 | 16 | 4   | 4   | 200 |

FG % 1st Half: 11-28 39.3% 2nd half: 9-15 60.0% Game: 20-43 46.5% Deadba FG % 1st Half: 1-7 14.3% 2nd half: 0-0 0.0% Game: 1-7 14.3% Reboun FT % 1st Half: 10-16 62.5% 2nd half: 19-21 90.5% Game: 29-37 78.4% 3,2

Officials: Doug Shows, Mike Nance, Joe Lindsay Technical fouls: South Carolina-None. Memphis-None. Attendance: 10812

| Score by periods | 1st | 2nd | Total |
|------------------|-----|-----|-------|
|                  | 28  | 26  | 54    |
| Memphis          | 33  | 37  | 70    |

Last FG - SC 2nd-03:45, MEM 2nd-02:02. Largest lead - SC by 3 1st-19:24, MEM by 16 2nd-00:36. SC led for 07:03. MEM led for 29:23. Game was tied for 03:19. 14 9 7 0 18 32 13 6 10 7 Score tied - 3 times.

#### GAME 14 - NO. -/RV CAROLINA 67 - GEORGIA 61 JAN. 4, 2017/ATHENS, GA./STEGEMAN COLISEUM

ATHENS, Ga. - South Carolina (11-3, 1-0 SEC) kicked off SEC play with a 67-61 road win at Georgia (9-5, 1-1 SEC) on Wednesday night. Sophomore PJ Dozier led all scorers with 24 points. Senior guard Sindarius Thornwell filled up the stat sheet for his eighth career double-double with 19 points and 11 rebounds.

Both teams exchanged buckets in the early goings with the score all knotted up 7-7 with 15:46 left at the first media timeout of the game. Carolina's offense and defense were in sync early, as nine of the team's first 11 points came off Bulldog turnovers.

A Hassani Gravett 3-pointer with 11:38 left put the Gamecocks up 16-14. Mike Edwards was able to answer for Georgia, as the score was again tied, this time at 16 all, as the teams headed to the benches for the under 12 media timeout with 10:15 left.

Back-to-back hoops by sophomore Chris Silva put Carolina up by four, 24-20, marking the Gamecocks' biggest lead of the first half with 7:10 remaining on the clock. The Bulldogs clawed back to take the lead 28-26 right before a made 3 by senior Justin McKie from the left corner that put Carolina back in front. 29-28, with 4:10 left.

A J.J. Frazier made 3 gave Georgia the lead back, as they went ahead 33-31 with 1:36 remaining in the half. The Bulldogs hit a free throw to go up 34-33 with 12 seconds left, giving the Gamecocks one more chance on the offensive end before the break. Dozier fed Thornwell at the top of the key. Thornwell fed it right back to Dozier on the left wing and he pulled up as time expired. The Columbia, S.C. native knocked down the shot from deep to give Carolina a 36-34 lead at the break.

Dozier led all scorers at half with 14 points. Silva poured in eight. The backand-forth first half affair featured 11 ties and 13 lead changes. The Gamecocks were able to force eight turnovers in the opening period, which led to 11 points.

Carolina opened the second half on an 8-3 run as it jumped to a 44-37 lead at the under 16 media timeout with 15:58 remaining. The lead held firm at seven, 48-41, at the next media timeout with 11:01 on the clock. The Bulldogs opened the second half shooting just 18 percent from the field (2-of-11).

Georgia cut the Gamecock lead to two, 51-49, but Carolina answered with consecutive buckets from Dozier and Silva to push it back to six, 55-49, with 7:36 left.

In a four point game with 2:07 remaining, Silva went to the charity stripe to shoot two. He made the first, but missed the second. Gravett came up with a huge play tipping the miss to an open teammate to retain possession for the Gamecocks. Thornwell scored and Carolina went back up by six, 62-56, with 1:44 on the clock.

The Bulldogs shifted momentum back their way as leading scorer Yante Maten drilled a 3 at the top of the key with 57 seconds left to make it a one point game, 62-61. Thornwell attacked the hoop aggressively on the next possession and tipped in his own miss at the rim to put the Gamecocks up 64-61 with 36 seconds left. Georgia would get only one shot up in its final two possessions as Carolina held on for the hard-fought 67-61 conference victory on the road.

#### **GAME 14**



Official Basketball Box Score -- Game Totals -- Final Statistics
S. Carolina vs Georgia
01/07/17 7:00 PM ET at Stegeman Coliseum - Athens, Ga.

## S. Carolina 67 • 11-3, 1-0

|    |                      |   | Total  | 3-Ptr  |        |     |     |     |    |    |    |    |     |     |     |
|----|----------------------|---|--------|--------|--------|-----|-----|-----|----|----|----|----|-----|-----|-----|
| ** | Player               |   | FG-FGA | FG-FGA | FT-FTA | Off | Def | Tot | PF | TP | Α  | TO | Blk | Stl | Min |
| 21 | KOTSAR, Maik         | f | 0-2    | 0-0    | 0-1    | 0   | 1   | 1   | 4  | 0  | 0  | 0  | 0   | 0   | 16  |
| 30 | SILVA, Chris         | f | 6-7    | 0-0    | 1-2    | 1   | 2   | 3   | 4  | 13 | 0  | 0  | 3   | 0   | 26  |
| 00 | THORNWELL, Sindarius | g | 8-17   | 1-3    | 2-4    | 3   | 8   | 11  | 3  | 19 | 1  | 1  | 3   | 6   | 35  |
| 10 | NOTICE, Duane        | g | 1-7    | 0-3    | 0-2    | 3   | 1   | 4   | 2  | 2  | 2  | 2  | 0   | 0   | 29  |
| 15 | DOZIER, PJ           | g | 9-17   | 2-5    | 4-4    | 0   | 7   | 7   | 1  | 24 | 5  | 2  | 0   | 1   | 33  |
| 02 | GRAVETT, Hassani     |   | 1-2    | 1-2    | 3-4    | 1   | 0   | 1   | 1  | 6  | 1  | 1  | 0   | 0   | 13  |
| 04 | FELDER, Rakym        |   | 0-4    | 0-3    | 0-0    | 0   | 1   | 1   | 1  | 0  | 1  | 0  | 0   | 0   | 12  |
| 05 | BLANTON, TeMarcus    |   | 0-0    | 0-0    | 0-0    | 0   | 0   | 0   | 1  | 0  | 0  | 0  | 0   | 0   | 2   |
| 12 | GUEYE, Khadim        |   | 0-0    | 0-0    | 0-0    | 0   | 0   | 0   | 1  | 0  | 0  | 1  | 0   | 0   | 5   |
| 20 | MCKIE, Justin        |   | 1-4    | 1-1    | 0-0    | 3   | 2   | 5   | 3  | 3  | 1  | 0  | 0   | 0   | 16  |
| 24 | KEITA, Sedee         |   | 0-1    | 0-0    | 0-0    | 0   | 1   | 1   | 2  | 0  | 0  | 0  | 2   | 0   | 13  |
|    | Team                 |   |        |        |        | 0   | 0   | 0   |    |    |    | 1  |     |     |     |
|    | Totals               |   | 26-61  | 5-17   | 10-17  | 11  | 23  | 34  | 23 | 67 | 11 | 8  | 8   | 7   | 200 |

FG % 1st Half: 15-33 45.5% 2nd half: 11-28 93.3% Game: 26-61 42.6% Deads: 3FG % 1st Half: 4-10 40.0% 2nd half: 11 7 14.3% Game: 5-17 29.4% Rebount T% 1st Half: 2-4 50.0% 2nd half: 8-13 61.5% Game: 10-17 58.8% 2

#### Georgia 61 • 9-5, 1-1

|    |                     | . IULai | J-FU   |        | . ne | ooui | ius . |    |    |    |    |     |     |     |
|----|---------------------|---------|--------|--------|------|------|-------|----|----|----|----|-----|-----|-----|
| ** | Player              | FG-FGA  | FG-FGA | FT-FTA | Off  | Def  | Tot   | PF | TP | Α  | T0 | Blk | Stl | Min |
| 01 | Maten, Yante f      | 4-12    | 1-3    | 9-13   | 8    | 2    | 10    | 4  | 18 | 1  | 6  | 1   | 0   | 31  |
| 34 | Ogbeide, Derek f    | 2-3     | 0-0    | 0-0    | 0    | 4    | 4     | 3  | 4  | 0  | 0  | 2   | 0   | 27  |
| 02 | Harris, Jordan g    | 1-4     | 0-1    | 1-2    | 0    | 5    | 5     | 0  | 3  | 2  | 2  | 0   | 0   | 24  |
| 03 | Parker, Juwan g     | 5-8     | 2-2    | 0-0    | 1    | 5    | 6     | 3  | 12 | 2  | 1  | 0   | 0   | 31  |
| 30 | Frazier, J.J. g     | 3-10    | 1-6    | 9-10   | 0    | 5    | 5     | 3  | 16 | 4  | 6  | 0   | 2   | 34  |
| 00 | Jackson II, William | 0-3     | 0-0    | 1-2    | 0    | 1    | 1     | 0  | 1  | 0  | 0  | 0   | 0   | 8   |
| 05 | Diatta, Pape        | 1-3     | 0-0    | 1-1    | 0    | 0    | 0     | 3  | 3  | 1  | 0  | 0   | 0   | 16  |
| 24 | Kessler, Houston    | 0-1     | 0-0    | 0-0    | 0    | 0    | 0     | 0  | 0  | 0  | 0  | 0   | 0   | 3   |
| 25 | Geno, Kenny Paul    | 0-1     | 0-1    | 0-0    | 0    | 4    | 4     | 1  | 0  | 0  | 0  | 0   | 0   | 7   |
| 32 | Edwards, Mike       | 1-2     | 0-0    | 2-2    | 1    | 2    | 3     | 0  | 4  | 0  | 0  | 0   | 0   | 19  |
|    | Team                |         |        |        | 1    | 1    | 2     |    |    |    | 1  |     |     |     |
|    | Totals              | 17-47   | 4-13   | 23-30  | 11   | 29   | 40    | 17 | 61 | 10 | 16 | 3   | 2   | 200 |

FG % 1st Half: 11-26 42.3% 2nd half: 6-21 28.6% Game: 17-47 36.2% Deadt 3FG % 1st Half: 1-5 20.0% 2nd half: 3-8 37.5% Game: 41-3 30.6% Rebout FT % 1st Half: 11-14 78.6% 2nd half: 12-16 7.0% Game: 23-30 76.7%

Officials: Pat Adams, John Higgins, Anthony Jordan Technical fouls: S. Carolina-None. Georgia-None. Attendance: 8856

| Score by periods | 1st | 2nd | Total |
|------------------|-----|-----|-------|
| S. Carolina      | 36  | 31  | 67    |
| Georgia          | 34  | 27  | 61    |

Last FG - SC 2nd-00:36, UGA 2nd-00:57. Largest lead - SC by 9 2nd-12:51, UGA by 3 1st-19:44. SC led for 26:24. UGA led for 05:40. Game was tied for 07:55. 

#### GAME 15 - NO. -/RV CAROLINA 79, TEXAS A&M 68 JAN. 7. 2017/COLONIAL LIFE ARENA

COLUMBIA, S.C. - South Carolina (12-3, 2-0 SEC) posted a double-digit win in its SEC home opener Saturday afternoon, after defeating a tough Texas A&M (8-6, 0-3 SEC) team 79-68. Senior guard Duane Notice and freshman guard Rakym Felder each scored 19 points to lead Carolina. The duo combined for seven of the team's nine 3s in the game.

Carolina trailed A&M 9-7 at the first media timeout with 15:54 left in the opening half. The Gamecocks struggled to shoot the ball early after going 3-of-13 (23 percent) in the game's first five minutes. Senior Sindarius Thornwell had five of the team's first seven points.

The shooting woes (3-for-19) continued for the Gamecocks up until the next media timeout with 11:45 left as the Aggies pushed their lead to 13-9. Carolina kept the game tight on the defensive end, forcing five early turnovers.

The lead was cut to 20-17 after a couple of 3-balls from freshman Rakym Felder

The lead was cut to 20-17 after a couple of 3-balls from freshman Rakym Felder with 10:06 on the clock. Another 3-pointer tied the game with 8:55 left, as the Gamecocks swung the ball around the perimeter to Notice who was wide open on the outside.

A&M extended the lead back to the three at the next media timeout with 5:09 left. The Aggies shot the ball well in the early goings, as they were 13-for-20 (65 percent) from the floor. Sophomore Chris Silva led the Gamecocks to that point with seven points.

The Aggies pushed the lead to seven, 33-26, after a made 3 by DJ Hogg with 4:37 to go before the break, but a Notice 3 cut the deficit to 33-31 with 2:15 on the clock. Felder followed with a steal and transition layup at the opposite end and a made free throw after being fouled, which capped an 8-0 run as Carolina regained the lead for the first time since the beginning of the game.

The Gamecocks led by one, 36-35, after a pair of Notice free throws with four seconds left. Hogg was able to get off a deep 3 as time expired. The shot banked in as A&M took a 38-36 lead at the break. Notice led Carolina at halftime with 10. Silva and Felder each had nine. Hogg led all scorers at the break with 14. Carolina's defense forced a season-high 15 turnovers in the first half, leading to 16 points.

The Gamecocks opened the second half on a 7-0 run jumping out to a 43-38 lead. They led 45-40 at the first media timeout with 15:31 to go. A pair of 3s by Notice and Felder then forced Aggie head coach Billy Kennedy to take a timeout with 14:07 on the clock, as Carolina led by its biggest margin of the game, 51-43.

Texas A&M then went on a run of its own, as a Hogg jumper trimmed the lead to just two, 56-54, with 10:23 left. The score remained 56-54 until the next media timeout with 7:54 to go in the game. The Aggies then retook the lead 59-58 with seven minutes left after a made 3 from the right wing by Tonny Trocha-Morelos.

The Gamecocks quickly regained the lead 65-59 after a 7-0 run with 5:46 left. A putback by Thornwell extended the margin to 69-61 with 4:21 to go. With 3:02 left, Thronwell then threw a no-look dart to the right corner where a wide-open PJ Dozier was spotting up. Dozier knocked down the 3 to put Carolina ahead by 11, 72-61, its biggest lead of the game. Hogg answered on the ensuing possession with a 3 and Carolina led by eight, 72-64, at the final media timeout.

The Gamecocks led by nine or more the rest of the way. Thornwell put the game on ice with a pair of free throws with 34 seconds left as Carolina improved to 2-0 in SEC play. Thornwell (16) and Silva (15) joined Notice and Felder in double-figures for the Gamecocks.

#### **GAME 15**



Official Basketball Box Score -- Game Totals -- Final Statistics Texas A&M vs South Carolina 1/7/17 1:30 p.m. ET at Columbia, S.C. (Colonial Life Arena)

## Texas A&M 68 • 8-6, 0-3 SEC Total 3-Ptr

|    |                      |   | Total  | 3-Ptr  | Ptr Rebounds |     |     |     |    |    |    |    |     |     |     |
|----|----------------------|---|--------|--------|--------------|-----|-----|-----|----|----|----|----|-----|-----|-----|
| ** | Player               |   | FG-FGA | FG-FGA | FT-FTA       | Off | Def | Tot | PF | TP | Α  | T0 | Blk | Stl | Min |
| 01 | DJ Hogg              | f | 9-13   | 7-9    | 0-0          | 1   | 5   | 6   | 2  | 25 | 3  | 6  | 1   | 1   | 36  |
| 44 | Robert Williams      | f | 6-11   | 0-0    | 0-1          | 8   | 6   | 14  | 3  | 12 | 1  | 6  | 2   | 0   | 31  |
| 34 | Tyler Davis          | С | 4-8    | 0-0    | 2-2          | 1   | 4   | 5   | 3  | 10 | 1  | 3  | 1   | 0   | 23  |
| 03 | Admon Gilder         | g | 3-8    | 0-2    | 0-0          | 0   | 7   | 7   | 1  | 6  | 4  | 5  | 0   | 1   | 33  |
| 12 | Chris Collins        | g | 1-2    | 1-2    | 0-0          | 0   | 0   | 0   | 2  | 3  | 2  | 1  | 0   | 0   | 29  |
| 00 | Kobie Eubanks        |   | 0-0    | 0-0    | 0-0          | 1   | 0   | 1   | 0  | 0  | 1  | 0  | 0   | 0   | 12  |
| 05 | JC Hampton           |   | 2-4    | 1-3    | 0-0          | 0   | 0   | 0   | 1  | 5  | 3  | 1  | 0   | 0   | 11  |
| 10 | Tonny Trocha-Morelos |   | 2-5    | 2-3    | 0-0          | 0   | 0   | 0   | 3  | 6  | 1  | 3  | 0   | 1   | 17  |
| 42 | Tavario Miller       |   | 0-0    | 0-0    | 1-2          | 0   | 2   | 2   | 0  | 1  | 0  | 0  | 0   | 0   | 8   |
|    | Team                 |   |        |        |              | 1   | 1   | 2   |    |    |    |    |     |     |     |
|    | Totals               |   | 27-51  | 11-19  | 3-5          | 12  | 25  | 37  | 15 | 68 | 16 | 25 | 4   | 3   | 200 |
|    |                      |   |        |        |              |     |     |     |    |    |    |    |     |     |     |

FG % 1st half: 16-23 69.6% 2nd half: 11-28 39.3% Game: 27-51 52.9% Deadbal 3f6 % 1st half: 5-7 71.4% 2nd half: 6-12 50.0% Game: 11-19 73.9% Rebownit Ff % 1st half: 1-2 50.0% 2nd half: 2-3 66.7% Game: 3-5 60.0% 1,11

#### South Carolina 79 • 12-3, 2-0 SEC

|    |                      |   | Total  | 3-Ptr  | 3-Ptr Rebounds |     |     |     |    |    |    |    |     |     |     |
|----|----------------------|---|--------|--------|----------------|-----|-----|-----|----|----|----|----|-----|-----|-----|
| ** | Player               |   | FG-FGA | FG-FGA | FT-FTA         | Off | Def | Tot | PF | TP | Α  | T0 | Blk | Stl | Min |
| 21 | KOTSAR, Maik         | f | 1-6    | 0-0    | 0-0            | 2   | 3   | 5   | 2  | 2  | 0  | 0  | 1   | 0   | 28  |
| 30 | SILVA, Chris         | f | 6-10   | 0-0    | 3-4            | 4   | 2   | 6   | 2  | 15 | 0  | 1  | 1   | 1   | 31  |
| 00 | THORNWELL, Sindarius | g | 6-16   | 1-6    | 3-4            | 5   | 2   | 7   | 0  | 16 | 2  | 1  | 0   | 5   | 35  |
| 10 | NOTICE, Duane        | g | 6-12   | 4-9    | 3-3            | 0   | 1   | 1   | 1  | 19 | 3  | 0  | 0   | 1   | 32  |
| 15 | DOZIER, PJ           | g | 3-12   | 1-5    | 1-2            | 2   | 2   | 4   | 4  | 8  | 4  | 1  | 0   | 2   | 26  |
| 02 | GRAVETT, Hassani     |   | 0-3    | 0-2    | 0-0            | 0   | 0   | 0   | 0  | 0  | 1  | 1  | 0   | 0   | 13  |
| 04 | FELDER, Rakym        |   | 6-8    | 3-3    | 4-4            | 2   | 2   | 4   | 1  | 19 | 2  | 1  | 0   | 2   | 16  |
| 05 | BLANTON, TeMarcus    |   | 0-0    | 0-0    | 0-0            | 0   | 0   | 0   | 0  | 0  | 0  | 1  | 0   | 0   | 4   |
| 20 | MCKIE, Justin        |   | 0-2    | 0-0    | 0-0            | 0   | 0   | 0   | 0  | 0  | 2  | 0  | 0   | 0   | 11  |
| 24 | KEITA, Sedee         |   | 0-1    | 0-0    | 0-0            | 0   | 0   | 0   | 0  | 0  | 0  | 0  | 0   | 0   | 4   |
|    | Team                 |   |        |        |                | 2   | 1   | 3   |    |    |    |    |     |     |     |
|    | Totals               |   | 28-70  | 9-25   | 14-17          | 17  | 13  | 30  | 10 | 79 | 14 | 6  | 2   | 11  | 200 |

FG % 1st Half: 13-37 35.1% 2nd half: 15-33 45.5% Game: 28-70 40.0% Deadba 3FG % 1st Half: 5-13 38.5% 2nd half: 412 33.3% Game: 9.25 36.0% Reboun FT % 1st Half: 5-7 7.14% 2nd half: 91.0 90.0% Game: 14-17 82.4% 2

Officials: Tony Greene, Roger Ayers, John Hampton Technical fouls: Texas A&M-None. South Carolina-None. Attendance: 14249

| Score by periods | 1st | 2nd | Total |
|------------------|-----|-----|-------|
| Texas A&M        | 38  | 30  | 68    |
| South Carolina   | 36  | 43  | 79    |

Last FG - TAMU 2nd-00:23, SC 2nd-00:17. Largest lead - TAMU by 7 1st-10:46, SC by 11 2nd-03:21. TAMU led for 16:48. SC led for 21:30. Game was tied for 01:42. | In Off 2nd Fast | Points | Paint T/O Chance Break Bench | TAMU | 26 | 12 | 8 | 4 | 12 | SC | 32 | 30 | 18 | 13 | 19 |

Score tied - 5 times. Lead changed - 10 times.

#### GAME 16 - NO. RV/RV CAROLINA 70, TENNESSEE 60 JAN. 11. 2017/KNOXVILLE. TENN./THOMPSON BOLING

KNOXVILLE, Tenn. - South Carolina (13-3, 3-0 SEC) picked up a 70-60 road win at Tennessee (8-8, 1-3 SEC) Wednesday night, as head coach Frank Martin earned career victory No. 200. Senior Sindarius Thornwell finished with 22 points, including 16 in the second half, as the Gamecocks improved to 3-0 in league play for the first time since 1997.

A made layup by sophomore Hassani Gravett gave Carolina its first lead of the game, 8-6, with 11:56 to go in a physical first eight minutes. The Gamecock defense held the Volunteers to 20 percent shooting (3-for-15) to start the game, including an 0-for-9 field goal draught.

A 3-pointer by sophomore PJ Dozier pushed the lead to 13-7 with 10:44 on the clock. Tennessee snapped its field goal draught with 8:40 to go, as it cut the lead to 13-9. South Carolina answered with a 5-0 run to push the lead to 18-9 with 7:50 left, forcing a timeout by Vols head coach Rick Barnes.

Two layups by freshman Rakym Felder extended the lead to double-digits as the Gamecocks led 24-11 with 5:14 to go and 27-14 at the under four media timeout with 3:55 left in the half.

Tennessee responded with a 9-0 run to end the half, cutting the lead to 27-21 at the break. Gravett led the way with in the first half with seven points. Thornwell had six to lead the starters. Carolina's defense forced 14 turnovers in the first half and held the Vols to 24 percent shooting (6-for-25). The 21 points allowed marked the ninth time this season the Gamecock defense held its opponent below 30 points in the first half.

Carolina came out of halftime swinging, as senior Duane Notice hit a 3 from the right wing to cap a 7-0 run that put the Gamecocks ahead 34-21 with 18:28 to go. Tennessee answered with a 6-0 run over the next 2:15 to trim the deficit back to single-digits, 34-27, at the first media timeout of the second half with 15:45 left.

A Gravett 3-pointer in front of the South Carolina bench off an out of bounds play put the Gamecocks ahead by  $10,\,43-33,\,$  with 12.51 to go. The lead was cut to seven,  $50-43,\,$  with 8.28 on the clock after a layup by Robert Hubbs III.

Thornwell then scored his 20th point after splitting the defense for a closerange bucket to put Carolina up comfortably, 58-47 with 4:27 left in the contest. A layup by freshman Maik Kotsar made it 60-47 just before the final media timeout with 3:48 to go.

South Carolina remained ahead by nine or more the remainder of the game en route to the 70-60 victory. Gravett finished with 12 points and Notice with 11. Kotsar led the way on the glass with eight boards.

#### **GAME 16**



Official Basketball Box Score -- Game Totals -- Final Statistics
South Carolina vs Tennessee
01/11/17 6:31 p.m. at Knoxville, Tenn. (Thompson-Boling Arena)

## South Carolina 70 • 13-3, 3-0 SEC

|    |                        | IULdi  | 3-PU   |        | Rei | ooui | IUS . |    |    |    |    |     |     |     |
|----|------------------------|--------|--------|--------|-----|------|-------|----|----|----|----|-----|-----|-----|
| ,, | Player                 | FG-FGA | FG-FGA | FT-FTA | Off | Def  | Tot   | PF | TP | Α  | TO | Blk | Stl | Min |
| 21 | KOTSAR, Maik f         | 2-6    | 0-0    | 1-2    | 4   | 4    | 8     | 3  | 5  | 1  | 5  | 0   | 0   | 28  |
| 30 | SILVA, Chris f         | 2-4    | 0-0    | 0-0    | 1   | 0    | 1     | 4  | 4  | 0  | 0  | 2   | 2   | 11  |
| 0  | Thornwell, Sindarius g | 6-12   | 1-2    | 9-10   | 2   | 3    | 5     | 3  | 22 | 4  | 4  | 1   | 4   | 32  |
| 10 | NOTICE, Duane          | 3-5    | 2-4    | 3-4    | 1   | 2    | 3     | 2  | 11 | 0  | 1  | 0   | 1   | 32  |
| 15 | DOZIER, PJ g           | 2-10   | 1-1    | 1-1    | 1   | 3    | 4     | 5  | 6  | 2  | 6  | 0   | 1   | 19  |
| 12 | GUEYE, Khadim          | 0-0    | 0-0    | 0-0    | 0   | 0    | 0     | 1  | 0  | 0  | 0  | 0   | 0   | 2   |
| 14 | TUT, Ran               | 0-0    | 0-0    | 0-0    | 0   | 0    | 0     | 0  | 0  | 0  | 0  | 0   | 0   | 3   |
| 2  | Gravett, Hassani       | 4-8    | 2-4    | 2-2    | 1   | 1    | 2     | 1  | 12 | 1  | 3  | 0   | 0   | 19  |
| 20 | MCKIE, Justin          | 1-1    | 1-1    | 2-4    | 1   | 1    | 2     | 1  | 5  | 1  | 0  | 1   | 1   | 19  |
| 24 | KEITA, Sedee           | 0-0    | 0-0    | 0-1    | 0   | 5    | 5     | 2  | 0  | 0  | 0  | 1   | 0   | 10  |
| 4  | Felder, Rakym          | 2-6    | 0-1    | 1-3    | 0   | 2    | 2     | 1  | 5  | 2  | 2  | 0   | 2   | 14  |
| 5  | Blanton, Temarcus      | 0-2    | 0-0    | 0-0    | 1   | 0    | 1     | 3  | 0  | 1  | 0  | 0   | 1   | 11  |
|    | Team                   |        |        |        | 3   | 2    | 5     |    |    |    | 1  |     |     |     |
|    | Totals                 | 22-54  | 7-13   | 19-27  | 15  | 23   | 38    | 26 | 70 | 12 | 22 | 5   | 12  | 200 |
|    |                        |        |        |        |     |      |       |    |    |    |    |     |     |     |

FG % 1st Half: 11-33 33.3% 2nd half: 11-21 52.4% Game: 22-54 40.7% Deadbu 3FG % 1st Half: 3-8 37.5% 2nd half: 4-5 80.0% Game: 7-13 53.8% Reboun FT % 1st Half: 2-5 40.0% and half: 17-22 77.3% Game: 19-27 70.4% 5

## Tennessee 60 • 8-8, 1-3 SEC

|    |                     | IULai  | 3-FU   |        | rei | ooui | ius |    |    |    |    |     |     |     |
|----|---------------------|--------|--------|--------|-----|------|-----|----|----|----|----|-----|-----|-----|
| 00 | Player              | FG-FGA | FG-FGA | FT-FTA | Off | Def  | Tot | PF | TP | Α  | TO | Blk | Stl | Min |
| 11 | Alexander, Kyle f   | 1-1    | 0-0    | 1-2    | 2   | 2    | 4   | 0  | 3  | 0  | 3  | 1   | 0   | 11  |
| 2  | Williams, Grant f   | 3-8    | 0-1    | 9-12   | 5   | 1    | 6   | 4  | 15 | 0  | 2  | 3   | 0   | 32  |
| 0  | Bone, Jordan g      | 3-10   | 0-1    | 1-3    | 0   | 1    | 1   | 0  | 7  | 1  | 5  | 0   | 3   | 20  |
| 23 | Bowden, Jordan g    | 1-7    | 0-2    | 2-2    | 1   | 1    | 2   | 4  | 4  | 0  | 3  | 0   | 0   | 19  |
| 3  | Hubbs III, Robert g | 4-11   | 0-2    | 4-4    | 2   | 5    | 7   | 1  | 12 | 2  | 1  | 1   | 0   | 35  |
| 1  | Turner, Lamonte     | 2-4    | 1-2    | 7-8    | 1   | 1    | 2   | 3  | 12 | 2  | 3  | 0   | 3   | 26  |
| 12 | Parker, Kwe         | 0-0    | 0-0    | 0-0    | 0   | 2    | 2   | 1  | 0  | 1  | 2  | 0   | 0   | 4   |
| 21 | Evans, Lew          | 1-2    | 0-0    | 0-0    | 1   | 2    | 3   | 2  | 2  | 0  | 0  | 0   | 0   | 4   |
| 25 | Phillips, Shembari  | 0-4    | 0-2    | 0-0    | 0   | 2    | 2   | 3  | 0  | 1  | 1  | 0   | 0   | 19  |
| 5  | Schofield, Admiral  | 2-5    | 0-1    | 1-2    | 1   | 1    | 2   | 4  | 5  | 3  | 2  | 0   | 0   | 30  |
|    | Team                |        |        |        | 4   | 2    | 6   |    |    |    |    |     |     |     |
|    | Totals              | 17-52  | 1-11   | 25-33  | 17  | 20   | 37  | 22 | 60 | 10 | 22 | 5   | 6   | 200 |
|    |                     |        |        |        |     |      |     |    |    |    |    |     |     |     |

FG % 1st Half: 6-25 24.0% 2nd half: 11-27 40.7% Game: 17-52 32.7% Deadba 3FG % 1st Half: 0-4 0.0% 2nd half: 17-14.3% Game: 1-11 9.1% Rebount FT % 1st Half: 9-16 56.3% 2nd half: 16-17 94.1% Game: 25-33 75.8% 3

Officials: Antinio Petty, Ron Groover, Terry Oglesby Technical fouls: South Carolina-None. Tennessee-None. Attendance: 13794

| South Carolina | 27 | 43 | 70 |
|----------------|----|----|----|
| Tennessee      | 21 | 39 | 60 |
|                |    |    |    |

Coare by periods

Last FG - SC 2nd-01:10, UT 2nd-00:48. Largest lead - SC by 15 1st-04:41, UT by 2 1st-19:13. SC led for 31:52. UT led for 03:18. Game was tied for 04:50.

1st 2sd Total

Score tied - 3 times. Lead changed - 1 time

#### GAME 17 - NO. RV/RV CAROLINA 67, OLE MISS 56 JAN. 14. 2017/COLONIAL LIFE ARENA

COLUMBIA, S.C. - South Carolina (14-3, 4-0 SEC) remained unbeaten in SEC play with a 67-56 win over Ole Miss (10-7, 1-4 SEC) at Colonial Life Arena Saturday night. Four Gamecocks were in double-figures, led by sophomore Chris Silva, who recorded his second career double-double with 16 points and 10 rebounds in 28 minutes.

Carolina jumped out to a 6-0 lead thanks to six early points from sophomore PJ Dozier. The Gamecocks led 6-2 at the first media timeout with 15:56 on the clock. Freshman Maik Kotsar was efficient on the glass, pulling down three offensive rebounds early on. A 3-pointer by Cullen Neal brought the Rebels within three, 10-7, at the next media timeout with 11:31 left. Each team had shooting woes early, as Carolina started 2-for-16 (13 percent) and Ole Miss 2-for-9 (22 percent).

Rasheed Brooks brought the rebels within three again, 16-13, after a made 3 with 8:34 to go. The Gamecocks pushed the lead to six, 19-13, after Dozier scored his 10th point with 7:51 on the clock. The Columbia, S.C., native, started the game 4-of-7 from the field.

The Carolina defense was locked in to end the first half, as they held Ole Miss scoreless for the final 4:06. The Gamecocks went on a 9-0 run and took a comfortable 14-point lead, 34-20, at the break.

Dozier led all scorers with 15 (4-for-8) at halftime. Silva nearly had a double-double with nine points and eight rebounds. Carolina forced 18 turnovers in the first half and held a 24-16 edge in the rebound column, including 10 boards on the offensive end.

The Gamecocks kept the foot on the pedal to start the second half as they started 3-for-3 from the field. Senior Duane Notice hit a 3 from the corner to put Carolina ahead 20, 41-21, for the first time in the game with 18:16

The lead remained steady in double-digits, as jt was 46-28 with 11 minutes to go. The Gamecocks defense was stifling, holding Ole Miss to 3-of-17 shooting to start the second half.

Freshman Rakym Felder hit a deep 3 from the right wing to make it 56-33 with 9:23 on the clock. He then hit another 3 two possessions later to give Carolina its biggest lead of the game, 61-36 with 8:02 left in the ballgame. The Brooklyn, N.Y., native, had a stretch of nine-straight points for the Gamecocks through the middle portion of the half.

Ole Miss was able to connect on a few late shots, but the Gamecocks closed the 67-56 conference victory. Dozier finished tied with Silva for a game-high 16 points. Felder had 12, while Sindarius Thornwell posted 10 points and eight rebounds.

#### **GAME 17**



Official Basketball Box Score -- Game Totals -- Final Statistics
Ole Miss vs South Carolina
1/14/17 6:30 p.m. ET at Columbia, S.C. (Colonial Life Arena)

## Ole Miss 56 • 10-7, 1-4 SEC Total 3-Ptr

|    |                       | . 10 | ldi | 3-PU   |        | Re  | Doui | lus |    |    |   |    |     |     |     |
|----|-----------------------|------|-----|--------|--------|-----|------|-----|----|----|---|----|-----|-----|-----|
| ** | Player                | FG-  | FGA | FG-FGA | FT-FTA | Off | Def  | Tot | PF | TP | Α | TO | Blk | Stl | Min |
| 05 | Hymon, Marcanvis      | 0    | -4  | 0-0    | 0-0    | 2   | 0    | 2   | 4  | 0  | 0 | 2  | 0   | 1   | 17  |
| 11 | Saiz, Sebastian       | 3-   | 10  | 0-3    | 5-9    | 4   | 11   | 15  | 4  | 11 | 0 | 2  | 2   | 2   | 34  |
| 50 | Furmanavicius, Justas | 2    | -5  | 0-1    | 4-5    | 1   | 4    | 5   | 4  | 8  | 2 | 3  | 0   | 2   | 30  |
| 03 | Davis,Terence         | 3-   | 12  | 0-2    | 0-0    | 1   | 5    | 6   | 4  | 6  | 0 | 6  | 1   | 2   | 28  |
| 04 | Tyree,Breein          | 2    | -9  | 0-2    | 3-4    | 2   | 0    | 2   | 2  | 7  | 3 | 1  | 0   | 1   | 23  |
| 00 | Fitzpatrick-Dorsey,D  | 1    | -3  | 0-0    | 2-2    | 0   | 0    | 0   | 0  | 4  | 0 | 1  | 0   | 0   | 10  |
| 02 | Neal,Cullen           | 3    | -4  | 3-3    | 3-3    | 0   | 0    | 0   | 1  | 12 | 1 | 4  | 0   | 0   | 28  |
| 14 | Brooks,Rasheed        | 3    | -8  | 2-6    | 0-0    | 0   | 0    | 0   | 4  | 8  | 2 | 2  | 0   | 1   | 30  |
|    | Team                  |      |     |        |        | 1   | 1    | 2   |    |    |   |    |     |     |     |
|    | Totals                | 17   | -55 | 5-17   | 17-23  | 11  | 21   | 32  | 23 | 56 | 8 | 21 | 3   | 9   | 200 |
|    |                       |      |     |        |        |     |      |     |    |    |   |    |     |     |     |

FG % 1st Half: 6-23 26.1% 2nd half: 11-32 34.4% Game: 17-55 30.9% Dead 3FG % 1st Half: 1-5 20.0% 2nd half: 4-12 33.3% Game: 5-17 29.4% Rebout FT % 1st Half: 7-9 77.8% 2nd half: 10-14 71.4% Game: 17-23 73.9% 3.1

#### South Carolina 67 • 14-3, 4-0 SEC

|    |                      |   | lotal  | 3-Ptr  |        | . Ke | Dour | Ids . |    |    |    |    |     |     |     |
|----|----------------------|---|--------|--------|--------|------|------|-------|----|----|----|----|-----|-----|-----|
| ** | Player               |   | FG-FGA | FG-FGA | FT-FTA | Off  | Def  | Tot   | PF | TP | Α  | TO | Blk | Stl | Min |
| 21 | KOTSAR, Maik         | f | 3-6    | 0-0    | 0-0    | 5    | 1    | 6     | 5  | 6  | 0  | 2  | 2   | 1   | 16  |
| 30 | SILVA, Chris         | f | 5-11   | 0-0    | 6-7    | 2    | 9    | 11    | 3  | 16 | 1  | 1  | 1   | 1   | 28  |
| 00 | THORNWELL, Sindarius | g | 3-10   | 0-2    | 4-6    | 4    | 4    | 8     | 2  | 10 | 3  | 3  | 0   | 2   | 32  |
| 10 | NOTICE, Duane        | g | 2-8    | 2-7    | 1-2    | 0    | 1    | 1     | 2  | 7  | 3  | 1  | 0   | 2   | 28  |
| 15 | DOZIER, PJ           | g | 4-9    | 1-5    | 7-10   | 2    | 3    | 5     | 0  | 16 | 3  | 2  | 0   | 0   | 27  |
| 02 | GRAVETT, Hassani     |   | 0-2    | 0-1    | 0-0    | 0    | 0    | 0     | 1  | 0  | 2  | 2  | 0   | 0   | 18  |
| 04 | FELDER, Rakym        |   | 3-7    | 2-5    | 4-4    | 0    | 3    | 3     | 0  | 12 | 0  | 3  | 0   | 1   | 17  |
| 05 | BLANTON, TeMarcus    |   | 0-1    | 0-0    | 0-0    | 0    | 3    | 3     | 0  | 0  | 0  | 1  | 0   | 1   | 7   |
| 12 | GUEYE, Khadim        |   | 0-0    | 0-0    | 0-0    | 0    | 2    | 2     | 1  | 0  | 0  | 1  | 0   | 1   | 7   |
| 13 | CORCHIANI, Tommy     |   | 0-0    | 0-0    | 0-0    | 0    | 0    | 0     | 0  | 0  | 0  | 0  | 0   | 0   | 2   |
| 14 | TUT, Ran             |   | 0-0    | 0-0    | 0-0    | 0    | 0    | 0     | 1  | 0  | 0  | 1  | 0   | 0   | 5   |
| 20 | MCKIE, Justin        |   | 0-0    | 0-0    | 0-0    | 0    | 0    | 0     | 0  | 0  | 0  | 1  | 0   | 0   | 2   |
| 23 | HINSON, Evan         |   | 0-0    | 0-0    | 0-0    | 0    | 0    | 0     | 1  | 0  | 0  | 0  | 0   | 0   | 3   |
| 24 | KEITA, Sedee         |   | 0-1    | 0-0    | 0-2    | 0    | 1    | 1     | 3  | 0  | 0  | 2  | 0   | 1   | 8   |
|    | Team                 |   |        |        |        | 0    | 2    | 2     |    |    |    |    |     |     |     |
|    | Totals               |   | 20-55  | 5-20   | 22-31  | 13   | 29   | 42    | 19 | 67 | 12 | 20 | 3   | 10  | 200 |

FG % 1st Half: 10-34 29,4% 2nd half: 10-21 47,6% Game: 20-55 36,4% 3FG % 1st Half: 1-12 8.3% 2nd half: 4-8 50.0% Game: 5-20 25,0% FT % 1st Half: 13-17 76,5% 2nd half: 9-14 64,3% Game: 22-31 71,0%

Officials: Olandis Poole, Doug Sirmons, K.B. Burdett Jr. Technical fouls: Ole Miss-Brooks,Rasheed. South Carolina-None. Attendance: 15202

| Score by periods | 1st | 2nd | Total |
|------------------|-----|-----|-------|
| Ole Miss         | 20  | 36  | 56    |
| South Carolina   | 34  | 33  | 67    |

Last FG - OM 2nd-01:06, SC 2nd-03:43. Largest lead - OM None, SC by 25 2nd-08:02. OM led for 00:00. SC led for 39:33. Game was tied for 00:27. Score tied - 0 times. Lead changed - 0 times.

#### GAME 18 - 24/24 CAROLINA 57, 19/21 FLORIDA 53 JAN. 18. 2017/COLONIAL LIFE ARENA

COLUMBIA, S.C. - No. 24/24 South Carolina (15-3, 5-0 SEC) powered past No. 19/21 Florida (14-4, 5-1 SEC), 57-53, down the stretch Wednesday night in a battle of unbeaten teams in SEC play at Colonial Life Arena. Senior guard Sindarius Thornwell led all scorers with 20 points, moving into the top 10 in Carolina history in career points scored in the contest.

Both teams were scoreless at the first media timeout with 15:48 on the clock. Carolina and Florida were a combined 0-5 from the field with nine turnovers between the two squads early on. The game's first hoop came at the 14:12 mark when Florida's Kasey Hill stole the ball and laid it in on the other end. Another steal-layup by Hill on the ensuing possession put the Gators in front 4-0 with 13:55 to go.

Freshman Rakym Felder knocked down a 3 from the corner to put the Gamecocks on the board with 12:27 on the clock, and the score remained 4-3 until the next media timeout.

Right out of the media timeout, Felder connected on another 3, this one from the right wing to give the Gamecocks their first lead of the night, 6-4, with 11:32 remaining in the half. South Carolina's first three hoops came from behind the arch, as senior Justin McKie knocked down a long-ball with 10:22 left to make it 9-6.

The score was all knotted up at 13-13 at the under-eight media timeo with 7:21 to go. After the team's combined for just seven points in the first eight minutes, they combined for 19 in the next 4:30. Carolina held a 15-11 edge on the glass early.

The Gators rallied and went on 10-3 run to take a 23-16 lead at the final media timeout

with 3:44 left in the first half. The team's traded baskets the rest of the half, as Florida took a 28-21 lead at halftime. Hill led all scorers with 11 at the break. Felder had seven at the half to lead the Gamecocks. Carolina shot 7-for-30 (23 percent) and the Gators

were 12-of-31 in the opening stanza (39 percent).

The Gamecocks opened half two on a 5-1 run thanks to four points from sophomore Chris Silva to cut the deficit to three, 29-26, with 18:23 to go. Carolina pushed the run to 9-2 and tied the game 30-30 at the first media timeout of the second half with 15:47 to go. A free throw by freshman Maik Kotsar put the Gamecocks in front 31-30 with 13:35 on the clock, giving the team its first lead since the 10:22 mark of the opening half.

An and-1 transition bucket by Thornwell gave the Gamecocks their largest lead of the

game, 35-30, at the under 12 media timeout with 11:58 to go. The Carolina defense held Florida scoreless for 5:44 to that point with their last point coming at the free throw line at the 17:42 mark. The Gators were 0-for-8 to start the second half, their last field goal coming with 1:01 to go in the opening half. A Devin Robinson dunk ended the draught for Florida with 11:20 on the clock to make it 35-32.

A pair of free throws trimmed the Gamecock lead to 40-38 with 8:49 left in the game. The score remained 40-38 at the under eight media timeout with 7:59 to go. A Thornwell made 3 pushed the lead back to five, 45-40, forcing a timeout by Gator head coach

Mike White with 5:51 to go in the game. An and-1 by Silva put Carolina up six, 48-42, but Florida answered with a 4-0 run to make it 48-46 just before the final media timeout with 2:59 on the clock. Florida came within one, 52-51, but Thornwell knocked down two huge free throws on the ensuing possession to make it 54-51 with 53 seconds to go.

The Gators came within one again after a bucket by Chris Chiozza with 40 seconds

remaining. Carolina turned to Dozier to make a play on the next possession. The Columbia, S.C., native answered the bell and took it hard to the rack from the left wing and kissed in a contested left-handed layup to make it 56-53 with 22 seconds left. The Gamecocks forced a turnover on the next possession and Thornwell hit a big free throw

to make it a two-possession game, 57-53, with 16 seconds left.

Florida guard Canyon Barry attempted a 3 at the opposite end, but the shot wouldn't fall and the ball would be out of bounds to Carolina. Dozier threw a baseball pass to a wide-open Thornwell who ran out the clock, sealing the 57-53 win.

#### **GAME 18**



Official Basketball Box Score -- Game Totals -- Final Statistics Florida vs South Carolina 1/18/17 6:30 p.m. ET at Columbia, S.C. (Colonial Life Arena)

| Flo | orida 53 • 14-4, 5-1 | SEC |        |        |        |     |      |     |    |    |   |    |     |     |     |
|-----|----------------------|-----|--------|--------|--------|-----|------|-----|----|----|---|----|-----|-----|-----|
|     |                      |     | Total  | 3-Ptr  |        | Rel | bour | ıds |    |    |   |    |     |     |     |
| **  | Player               |     | FG-FGA | FG-FGA | FT-FTA | Off | Def  | Tot | PF | TP | Α | TO | Blk | Stl | Min |
| 01  | Robinson, Devin      | f   | 4-11   | 0-2    | 0-2    | 5   | 5    | 10  | 1  | 8  | 0 | 2  | 1   | 1   | 31  |
| 23  | Leon, Justin         | f   | 0-4    | 0-2    | 0-0    | 1   | 2    | 3   | 4  | 0  | 1 | 0  | 0   | 0   | 11  |
| 15  | Egbunu, John         | с   | 2-3    | 0-0    | 3-7    | 1   | 3    | 4   | 3  | 7  | 1 | 0  | 2   | 0   | 22  |
| 00  | Hill, Kasey          | g   | 5-8    | 0-0    | 1-3    | 0   | 1    | 1   | 5  | 11 | 2 | 3  | 0   | 4   | 26  |
| 05  | Allen, KeVaughn      | g   | 0-3    | 0-2    | 1-2    | 0   | 2    | 2   | 4  | 1  | 0 | 1  | 0   | 0   | 18  |
| 02  | Hester, Eric         |     | 0-0    | 0-0    | 0-0    | 0   | 0    | 0   | 0  | 0  | 0 | 0  | 0   | 0   | 1   |
| 11  | Chiozza, Chris       |     | 1-4    | 0-2    | 2-2    | 1   | 3    | 4   | 2  | 4  | 4 | 5  | 0   | 2   | 25  |
| 13  | Hayes, Kevarrius     |     | 2-3    | 0-0    | 2-2    | 1   | 1    | 2   | 1  | 6  | 0 | 0  | 1   | 1   | 15  |
| 24  | Barry, Canyon        |     | 4-13   | 0-6    | 5-5    | 0   | 0    | 0   | 2  | 13 | 0 | 2  | 0   | 0   | 25  |
| 25  | Stone, Keith         |     | 0-3    | 0-3    | 1-5    | 1   | 5    | 6   | 4  | 1  | 0 | 0  | 0   | 1   | 23  |
| 32  | Rimmer, Schuyler     |     | 1-2    | 0-0    | 0-0    | 0   | 0    | 0   | 1  | 2  | 0 | 2  | 1   | 0   | 3   |
|     | Team                 |     |        |        |        | 3   | 2    | 5   |    |    |   | 1  |     |     |     |
|     | Totals               |     | 19-54  | 0-17   | 15-28  | 13  | 24   | 37  | 27 | 53 | 8 | 16 | 5   | 9   | 200 |

FG % 1st Half: 12-31 38.7% 2nd half: 7-23 30.4% Game: 19-54 35.2% 3FG % 1st Half: 0-8 0.0% 2nd half: 0-9 0.0% Game: 0-17 0.0% FT % 1st Half: 4-8 50.0% 2nd half: 11-20 55.0% Game: 15-28 53.6%

#### South Carolina 57 • 15-3, 5-0 SEC

|    |                      |   | Total  | 3-Ptr  |        | Re  | bour | ıds |    |    |   |    |     |     |     |
|----|----------------------|---|--------|--------|--------|-----|------|-----|----|----|---|----|-----|-----|-----|
| ** | Player               |   | FG-FGA | FG-FGA | FT-FTA | Off | Def  | Tot | PF | TP | Α | TO | Blk | Stl | Min |
| 21 | KOTSAR, Maik         | f | 2-6    | 0-0    | 1-2    | 4   | 5    | 9   | 3  | 5  | 1 | 2  | 1   | 0   | 26  |
| 30 | SILVA, Chris         | f | 3-8    | 0-0    | 5-5    | 1   | 6    | 7   | 4  | 11 | 0 | 4  | 2   | 1   | 18  |
| 00 | THORNWELL, Sindarius | g | 5-11   | 1-2    | 9-13   | 2   | 3    | 5   | 3  | 20 | 1 | 1  | 0   | 2   | 32  |
| 10 | NOTICE, Duane        | g | 0-2    | 0-2    | 0-0    | 0   | 2    | 2   | 3  | 0  | 0 | 1  | 1   | 2   | 31  |
| 15 | DOZIER, PJ           | g | 2-9    | 0-3    | 6-9    | 0   | 2    | 2   | 4  | 10 | 0 | 1  | 1   | 0   | 30  |
| 04 | FELDER, Rakym        |   | 2-11   | 2-5    | 1-2    | 0   | 5    | 5   | 4  | 7  | 3 | 3  | 0   | 1   | 22  |
| 05 | BLANTON, TeMarcus    |   | 0-0    | 0-0    | 0-0    | 0   | 0    | 0   | 0  | 0  | 0 | 0  | 0   | 0   | 2   |
| 12 | GUEYE, Khadim        |   | 0-0    | 0-0    | 0-0    | 0   | 0    | 0   | 1  | 0  | 0 | 0  | 0   | 0   | 3   |
| 20 | MCKIE, Justin        |   | 1-3    | 1-1    | 0-0    | 1   | 2    | 3   | 1  | 3  | 2 | 0  | 0   | 1   | 23  |
| 24 | KEITA, Sedee         |   | 0-1    | 0-0    | 1-3    | 1   | 3    | 4   | 5  | 1  | 1 | 3  | 1   | 0   | 13  |
|    | Team                 |   |        |        |        | 3   | 1    | 4   |    |    |   |    |     |     |     |
|    | Totals               |   | 15-51  | 4-13   | 23-34  | 12  | 29   | 41  | 28 | 57 | 8 | 15 | 6   | 7   | 200 |

FG % 1st Half: 7-30 23.3% 2nd half: 8-21 38.1% Game: 15-51 29.4% 3FG % 1st Half: 3-10 30.0% 2nd half: 13-3 33.3% Game: 4-13 30.8% FT % 1st Half: 4-9 44.4% 2nd half: 19-25 76.0% Game: 23-34 67.6%

Officials: Joe Lindsay, Anthony Jordan, Ted Valentine Technical fouls: Florida-None. South Carolina-None. Attendance: 15638

| Score by periods | 1st | 2nd | Total |
|------------------|-----|-----|-------|
| Florida          | 28  | 25  | 53    |
| South Carolina   | 21  | 36  | 57    |

Last FG - UF 2nd-00:40, SC 2nd-00:22. Largest lead - UF by 8 1st-01:47, SC by 6 2nd-10:01. UF led for 13:06. SC led for 16:18. Game was tied for 10:36.

| In Off 2nd Fast | Points | Paint T/O | Chance Break | Bench | UF 38 | 11 7 10 26 | SC 20 13 8 4 11

#### GAME 19 - 5/5 KENTUCKY 85, 24/24 CAROLINA 69 JAN. 21, 2017/LEXINGTON, KY/RUPP ARENA

LEXINGTON, Ky. - No. 24/24 South Carolina (15-4, 5-1 SEC) was handed its first conference loss of the season Saturday evening at Rupp Arena, as it fell 85-69 to No. 5 Kentucky (17-2, 7-0 SEC). Senior Sindarius Thornwell led all scorers with a new career-high 34 points.

The Wildcats forced three turnovers early and jumped out to a quick 7-0 lead. They extended the lead to 10, 13-3, at the first media timeout with 15:52 left A transition hoop by Malik Monk pushed the lead to 23-6, forcing head coach Frank Martin to take a timeout with 11:26 to go. Carolina had eight turnovers and was 2-for-7 (29 percent) from the field to begin the contest. Kentucky started the game 9-for-13 (69 percent).

Redshirt sophomore Hassani Gravett came off the bench and knocked down a 3 from the right wing, trimming the deficit to 28-15 with 8:03 to go in the first half. The Villa Rica, Ga., native, continued to swing momentum back in the Gamecocks favor as he had two steals and two transition hoops to make it 30-21 with 6:43 left.

Thornwell then threw down a huge dunk to cap an 8-0 run, bringing Carolina within seven, 30-23, at the under eight media timeout with 5:46 to go. The Lancaster, S.C., native pushed the run to 12-0 after knocking down four-straight free throws to bring the Gamecocks within three, 30-27, with 4:39 on the clock. Derek Willis knocked down a 3 to end the draught for the Wildcats on the ensuing possession to bring the score to 33-27 at the final media timeout of the first half with 3:53 to go.

Kentucky pushed its lead back to double-digits, but Thornwell was able to get to the rim to make it 39-31 with just over two minutes to go in the half. The Wildcats answered immediately as Monk drew contact from behind the arc and knocked all three free throws down to make it 42-31 with 1:58 on the clock.

Monk and Thornwell then exchanged 3s as the lead remained 11 with 42 seconds left in the half. Thornwell drove to the hole and drew a foul with 0.4 seconds left. He knocked down both shots at the charity stripe as the Gamecocks trailed by nine heading to halftime, 47-38.

Thornwell led all scorers at the break with 20 points (5-of-10 from the field, 9-of-10 from the free throw line). He had 19 points over a nine-minute stretch in the opening half. Gravett had seven to lead all bench players. Carolina shot 52 percent in the opening half (13-of-25), and Kentucky shot 65 percent (17-

The Gamecocks opened the second half on a 5-0 run, forcing a timeout by Wildcat head coach John Calapari with 18:28 to go and the score 47-42. Kentucky respond with a 7-0 run to push its lead back to double-digits, 55-44,

forcing Martin to take a timeout with 16:09 remaining.

Two 3s from the left wing by sophomore TeMarcus Blanton cut the score to 60-52 with 13:40 to go, but the Wildcats pushed the lead back to 10, 64-54, at the under-12 media timeout with 11:39 on the clock.

Thornwell had a tip in put back off his own miss with 10:20 to go and made it 67-57. The basket marked his 28th point and a new career-high for the senior guard. A dunk by Edrice Adebayo put the lead back at 14, 71-57, at the next media timeout with 7:08 left in the game.

The Gamecocks got some solid looks down the stretch but were unable to breakthrough the final seven minutes, as Kentucky led by double-digits the rest of the way en route to the 85-69 victory.

#### **GAME 19**



Official Basketball Box Score -- Game Totals -- Final Statistics South Carolina vs Kentucky 01-21-17 6:00 pm at Rupp Arena - Lexington, KY

## South Carolina 69 • 15-4, 5-1 Total 3-Ptr

| ** | Player               |   | FG-FGA | FG-FGA | FT-FTA | Off | Def | Tot | PF | TP | Α  | TO | Blk | Stl | Min |
|----|----------------------|---|--------|--------|--------|-----|-----|-----|----|----|----|----|-----|-----|-----|
| 21 | KOTSAR, Maik         | f | 2-2    | 0-0    | 0-0    | 0   | 1   | 1   | 4  | 4  | 1  | 1  | 0   | 1   | 16  |
| 30 | SILVA, Chris         | f | 1-2    | 0-0    | 1-2    | 1   | 3   | 4   | 4  | 3  | 0  | 3  | 0   | 0   | 9   |
| 00 | THORNWELL, Sindarius | g | 9-23   | 2-6    | 14-15  | 3   | 3   | 6   | 2  | 34 | 1  | 3  | 1   | 1   | 37  |
| 04 | FELDER, Rakym        | g | 1-6    | 0-3    | 1-2    | 0   | 3   | 3   | 2  | 3  | 1  | 4  | 0   | 0   | 19  |
| 10 | NOTICE, Duane        | g | 2-7    | 0-4    | 0-0    | 1   | 0   | 1   | 1  | 4  | 4  | 1  | 0   | 1   | 37  |
| 02 | GRAVETT, Hassani     |   | 3-4    | 1-1    | 0-0    | 0   | 1   | 1   | 4  | 7  | 0  | 1  | 0   | 1   | 12  |
| 05 | BLANTON, TeMarcus    |   | 5-6    | 2-2    | 0-0    | 1   | 0   | 1   | 0  | 12 | 0  | 0  | 0   | 1   | 9   |
| 20 | MCKIE, Justin        |   | 1-7    | 0-4    | 0-0    | 1   | 2   | 3   | 4  | 2  | 4  | 0  | 0   | 0   | 33  |
| 23 | HINSON, Evan         |   | 0-0    | 0-0    | 0-0    | 0   | 0   | 0   | 0  | 0  | 0  | 0  | 0   | 0   | 1   |
| 24 | KEITA, Sedee         |   | 0-1    | 0-0    | 0-0    | 2   | 1   | 3   | 2  | 0  | 0  | 0  | 0   | 2   | 17  |
| 31 | HOLLIMAN, Jarrell    |   | 0-0    | 0-0    | 0-0    | 0   | 0   | 0   | 3  | 0  | 0  | 0  | 0   | 0   | 10  |
|    | Team                 |   |        |        |        | 2   | 2   | 4   |    |    |    |    |     |     |     |
|    | Totals               |   | 24-58  | 5-20   | 16-19  | 11  | 16  | 27  | 26 | 69 | 11 | 13 | 1   | 7   | 200 |
|    |                      |   |        |        |        |     |     |     |    |    |    |    |     |     |     |

FG % 1st Half: 13-25 52.0% 2nd half: 11-33 33.3% Game: 24-58 41.4% 3FG % 1st Half: 2-5 40.0% 2nd half: 3-15 20.0% Game: 5-20 25.0% FT % 1st Half: 10-12 83.3% 2nd half: 6-7 85.7% Game: 16-19 84.2%

Total 3-Ptr

#### Kentucky 85 • 17-2, 7-0

| ** | Player               |   | FG-FGA | FG-FGA | FT-FTA | Off | Def | Tot | PF | TP | Α  | TO | Blk | Stl | Min |
|----|----------------------|---|--------|--------|--------|-----|-----|-----|----|----|----|----|-----|-----|-----|
| 03 | Adebayo, Edrice      | f | 5-6    | 0-0    | 8-12   | 2   | 1   | 3   | 4  | 18 | 1  | 1  | 0   | 2   | 29  |
| 32 | Gabriel, Wenyen      | f | 4-9    | 3-8    | 0-0    | 1   | 4   | 5   | 1  | 11 | 2  | 0  | 1   | 1   | 27  |
| 00 | Fox, De'Aaron        | g | 3-3    | 0-0    | 0-1    | 0   | 1   | 1   | 0  | 6  | 1  | 0  | 0   | 0   | 8   |
| 05 | Monk, Malik          | g | 9-14   | 4-7    | 5-6    | 0   | 3   | 3   | 0  | 27 | 1  | 4  | 1   | 2   | 36  |
| 13 | Briscoe, Isaiah      | g | 0-2    | 0-1    | 0-0    | 1   | 2   | 3   | 4  | 0  | 4  | 7  | 0   | 0   | 29  |
| 01 | Killeya-Jones, Sacha |   | 0-0    | 0-0    | 0-0    | 0   | 0   | 0   | 0  | 0  | 0  | 0  | 0   | 0   | 2   |
| 14 | Wynyard, Tai         |   | 0-0    | 0-0    | 0-0    | 0   | 0   | 0   | 0  | 0  | 0  | 0  | 0   | 0   | 1   |
| 15 | Humphries, Isaac     |   | 2-2    | 0-0    | 2-2    | 2   | 2   | 4   | 3  | 6  | 0  | 1  | 2   | 0   | 10  |
| 20 | Calipari, Brad       |   | 0-0    | 0-0    | 0-0    | 0   | 0   | 0   | 0  | 0  | 0  | 0  | 0   | 0   | 1   |
| 25 | Hawkins, Dominique   |   | 1-4    | 0-1    | 3-3    | 0   | 3   | 3   | 4  | 5  | 7  | 2  | 0   | 1   | 28  |
| 35 | Willis, Derek        |   | 4-8    | 1-3    | 3-4    | 1   | 6   | 7   | 0  | 12 | 1  | 2  | 1   | 0   | 29  |
|    | Team                 |   |        |        |        | 1   | 2   | 3   |    |    |    |    |     |     |     |
|    | Totals               |   | 28-48  | 8-20   | 21-28  | 8   | 24  | 32  | 16 | 85 | 17 | 17 | 5   | 6   | 200 |

FG % 1st Half: 17-26 65.4% 2nd half: 11-22 50.0% Game: 28-48 58.3% 3FG % 1st Half: 5-12 41.7% 2nd half: 3-8 37.5% Game: 8-20 40.0% FT % 1st Half: 8-9 88.9% 2nd half: 13-19 68.4% Game: 21-28 75.0%

Officials: Karl Hess, Ron Groover, Chuck Jones Technical fouls: South Carolina-None. Kentucky-None. Attendance: 24389

| Score by periods | 1st | 2nd | Total |
|------------------|-----|-----|-------|
| South Carolina   | 38  | 31  | 69    |
| Kentucky         | 47  | 38  | 85    |

Last FG - SC 2nd-00:14, UK 2nd-01:27. Largest lead - SC None, UK by 23 2nd-01:27. SC led for 00:00. UK led for 39:50. Game was tied for 00:10.

| In Off 2nd | Points Paint T/O Chance SC 38 18 14 UK 36 18 9

#### GAME 20 - 23/24 CAROLINA 98, AUBURN 69 JAN. 24. 2017/COLONIAL LIFE ARENA

COLUMBIA, S.C. - No. 23/24 South Carolina (16-4, 6-1 SEC) collected its sixth SEC win of the season at Colonial Life Arena Tuesday night with a 98-69 win versus Auburn (13-7, 3-5 SEC). The Gamecocks made 15 3s, led by senior Duane Notice, who matched a career-high with 27 points and six 3-pointers. Senior Sindarius Thornwell tallied 22 points, also matching a career-high with five 3s in the win.

Carolina got off to a fast start and built a 9-0 lead two minutes into the game after a 3 by Thornwell from the left wing with 18:01 on the clock. The Gamecocks started 3-for-5 from the field and had an early 5-0 edge in

The Tigers went on a 6-2 run to trim the deficit to five, 13-8, just before the first media timeout of the game with 14:35 to go, but back-to-back 3s by Notice put the Gamecocks up by nine again, 21-12 with 11:15 left at the next break.

Auburn then answered with a 7-0 run to cut it to 21-19 after two free throws by Anfernee McLemore. Another Thornwell 3 put Carolina back up seven, 26-19 with 7:38 to go as the Gamecocks opened up the game 4-for-9 from deep.

South Carolina's hot shooting from deep continued, as senior Justin McKie nailed back-to-back long-balls to extend the lead to double-digits for the first time in the game. The second 3 forced a timeout by Tiger head coach Bruce Pearl with 5:02 to go, his team trailing 31-19.

The Gamecocks would make four more 3s down the stretch, as they ended the half on a 13-3 run to take a commanding 48-27 lead at halftime. Notice led the way with 15 at the break, going a perfect 4-for-4 from deep. Thornwell had 12 and went 4-for-5 from deep. Carolina shot a season-high 10of-16 (63 percent) from behind the arc in the opening half. The Gamecocks were also plus in the rebound margin, 24-16, at the break.

Carolina's defense held Auburn to just 28 percent (8-for-29) from the floor in the first half. The 27 points allowed by the Gamecocks marked the 12th time this season they've held an opponent to under 30 points in the first half.

The Tigers opened the second half on an 8-4 run trimming the deficit to 52-35 at the first media timeout of the second half with 15:59 left in the game. Carolina pushed the lead back to 20, 60-40, at the next media timeout with 11:56 to go. Sophomore Chris Silva had eight of the team's first 12 points of the second half.

The lead remained 20 at the under eight media timeout, 74-54, with 7:45 to go. The Gamecocks heated up again from deep out of the timeout, going on an 8-0 run, fueled by Notice's fifth and sixth 3s of the game. Carolina put the game on ice, extending the run to 16-2 after a pair of 3s from McKie and Thornwell made it 90-56 with five minutes left in the game. The final tally from Colonial Life Arena would be 98-69.

McKie (13) and Silva (16) joined Notice and Thornwell in double-figures. McKie went 3-for-4 from behind the arch, and his 13 points set a new career-high and Silva was perfect from the free throw line, going 8-for-8 to match a career-high.

#### **GAME 20**



Official Basketball Box Score – Game Totals – Final Statistics **Auburn vs South Carolina** 1/24/17 6:30 p.m. ET at Columbia, S.C. (Colonial Life Arena)

## Auburn 69 • 13-7, 3-5 SEC Total 3-Ptr

|    |                    |   | IULai  | 3-FU   |        |     | Journ |     |    |    |   |    |     |     |     |
|----|--------------------|---|--------|--------|--------|-----|-------|-----|----|----|---|----|-----|-----|-----|
| 00 | Player             |   | FG-FGA | FG-FGA | FT-FTA | Off | Def   | Tot | PF | TP | Α | TO | Blk | Stl | Min |
| 03 | Purifoy, Danjel    | f | 0-4    | 0-4    | 0-0    | 0   | 1     | 1   | 2  | 0  | 0 | 2  | 0   | 0   | 24  |
| 50 | Wiley, Austin      | c | 3-4    | 0-0    | 4-12   | 4   | 7     | 11  | 2  | 10 | 0 | 1  | 2   | 1   | 24  |
| 01 | Harper, Jared      | g | 4-9    | 2-5    | 2-2    | 0   | 0     | 0   | 1  | 12 | 0 | 3  | 1   | 0   | 21  |
| 04 | Dunans, T.J.       | g | 2-6    | 0-2    | 0-0    | 0   | 2     | 2   | 4  | 4  | 3 | 6  | 0   | 2   | 23  |
| 05 | Heron, Mustapha    | g | 2-10   | 1-5    | 5-6    | 3   | 2     | 5   | 3  | 10 | 2 | 1  | 2   | 2   | 27  |
| 00 | Spencer, Horace    |   | 1-2    | 0-0    | 3-8    | 1   | 1     | 2   | 3  | 5  | 2 | 1  | 2   | 1   | 12  |
| 02 | Brown, Bryce       |   | 1-5    | 0-3    | 0-0    | 1   | 1     | 2   | 2  | 2  | 1 | 1  | 0   | 0   | 20  |
| 21 | Keim, Patrick      |   | 0-1    | 0-0    | 0-0    | 0   | 1     | 1   | 0  | 0  | 0 | 0  | 0   | 0   | 1   |
| 23 | Lang, TJ           |   | 0-1    | 0-1    | 0-0    | 1   | 2     | 3   | 1  | 0  | 0 | 1  | 0   | 0   | 12  |
| 24 | McLemore, Anfernee |   | 6-9    | 0-0    | 6-7    | 4   | 2     | 6   | 4  | 18 | 0 | 1  | 1   | 0   | 16  |
| 31 | Waddell, Devin     |   | 0-0    | 0-0    | 0-0    | 0   | 0     | 0   | 0  | 0  | 0 | 0  | 0   | 0   | 1   |
| 35 | Johnson, Ronnie    |   | 2-8    | 0-1    | 4-4    | 0   | 1     | 1   | 2  | 8  | 0 | 2  | 0   | 1   | 19  |
|    | Team               |   |        |        |        | 2   | 1     | 3   |    |    |   |    |     |     |     |
|    | Totals             |   | 21-59  | 3-21   | 24-39  | 16  | 21    | 37  | 24 | 69 | 8 | 19 | 8   | 7   | 200 |

FG % 1st Half: 8-29 27.6% 2nd half: 13-30 43.3% Game: 21-59 35.6% 3FG % 1st Half: 2-10 20.0% 2nd half: 1-11 9.1% Game: 3-21 14.3% FT % 1st Half: 9-16 56.3% 2nd half: 15-23 65.2% Game: 24-39 61.5%

#### South Carolina 98 • 16-4, 6-1

| 30 | utii Carollila 30 • 10-4 | , • | -1     |        |        |     |      |     |    |    |    |    |     |     |     |
|----|--------------------------|-----|--------|--------|--------|-----|------|-----|----|----|----|----|-----|-----|-----|
|    |                          |     | Total  | 3-Ptr  |        | Reb | boun | ds  |    |    |    |    |     |     |     |
| ** | Player                   |     | FG-FGA | FG-FGA | FT-FTA | Off | Def  | Tot | PF | TP | Α  | T0 | Blk | Stl | Min |
| 21 | KOTSAR, Maik             | f   | 2-4    | 0-0    | 4-7    | 1   | 7    | 8   | 4  | 8  | 2  | 0  | 0   | 1   | 25  |
| 30 | SILVA, Chris             | f   | 4-5    | 0-0    | 8-8    | 3   | 1    | 4   | 4  | 16 | 1  | 2  | 1   | 0   | 18  |
| 00 | THORNWELL, Sindarius     | g   | 6-12   | 5-7    | 5-5    | 1   | 7    | 8   | 3  | 22 | 5  | 4  | 2   | 2   | 27  |
| 10 | NOTICE, Duane            | g   | 9-13   | 6-9    | 3-4    | 2   | 2    | 4   | 1  | 27 | 2  | 0  | 2   | 0   | 32  |
| 15 | DOZIER, PJ               | g   | 1-5    | 0-0    | 0-0    | 0   | 0    | 0   | 3  | 2  | 4  | 1  | 0   | 0   | 11  |
| 02 | GRAVETT, Hassani         |     | 1-6    | 1-3    | 1-2    | 0   | 1    | 1   | 2  | 4  | 2  | 1  | 0   | 1   | 22  |
| 04 | FELDER, Rakym            |     | 0-1    | 0-0    | 1-2    | 0   | 1    | 1   | 1  | 1  | 2  | 1  | 0   | 0   | 6   |
| 05 | BLANTON, TeMarcus        |     | 0-2    | 0-2    | 1-4    | 3   | 1    | 4   | 1  | 1  | 0  | 0  | 0   | 1   | 11  |
| 12 | GUEYE, Khadim            |     | 0-0    | 0-0    | 0-0    | 0   | 0    | 0   | 3  | 0  | 0  | 1  | 0   | 0   | 6   |
| 13 | CORCHIANI, Tommy         |     | 0-0    | 0-0    | 0-0    | 0   | 0    | 0   | 1  | 0  | 0  | 0  | 0   | 0   | 4   |
| 14 | TUT, Ran                 |     | 1-3    | 0-0    | 0-0    | 0   | 0    | 0   | 1  | 2  | 0  | 0  | 0   | 0   | 4   |
| 20 | MCKIE, Justin            |     | 5-7    | 3-4    | 0-1    | 0   | 1    | 1   | 2  | 13 | 4  | 4  | 0   | 1   | 23  |
| 23 | HINSON, Evan             |     | 0-2    | 0-1    | 0-0    | 0   | 2    | 2   | 2  | 0  | 1  | 0  | 0   | 1   | 5   |
| 24 | KEITA, Sedee             |     | 0-0    | 0-0    | 0-0    | 0   | 0    | 0   | 0  | 0  | 0  | 0  | 0   | 0   | 1   |
| 31 | HOLLIMAN, Jarrell        |     | 1-1    | 0-0    | 0-0    | 2   | 0    | 2   | 1  | 2  | 0  | 1  | 0   | 0   | 5   |
|    | Team                     |     |        |        |        | 1   | 2    | 3   |    |    |    |    |     |     |     |
|    | Totals                   |     | 30-61  | 15-26  | 23-33  | 13  | 25   | 38  | 29 | 98 | 23 | 15 | 5   | 7   | 200 |

FG % 1st Half: 15-32 46.9% 2nd half: 15-29 51.7% Game: 30-61 49.2% 3FG % 1st Half: 10-16 62.5% 2nd half: 5-10 50.0% Game: 15-26 57.7% FT % 1st Half: 8-15 53.3% 2nd half: 15-18 83.3% Game: 23-33 69.7%

Officials: Doug Shows, Pat Adams, Don Daily Technical fouls: Auburn-McLemore, Anfernee. South Carolina-None. Attendance: 14356

#### GAME 21 - 23/24 CAROLINA 63 - MIZZOU 53 JAN. 28, 2017/MIZZOU ARENA/COLUMBIA, MO.

COLUMBIA, Mo. - No. 23/24 South Carolina (17-4, 7-1 SEC) picked up its third road win in SEC play after downing Missouri (5-15, 0-8 SEC), 63-53, Saturday night. The Gamecocks are now tied atop the conference standings with No. 4 Kentucky (17-4, 7-1 SEC), Senior Sindarius Thornwell recorded his ninth career double-double with 16 points and 11 rebounds to lead the team. The 11 rebounds matched a career-high.

Carolina fell behind 7-0 after starting 0-for-5 from the field. The Gamecocks

clawed back into the game with a 10-2 run, capped by a corner 3 by senior Justin McKie with 11:33 remaining in the first half. The long-ball just after the second media timeout gave Carolina its first lead of the game, 10-9.

The teams exchanged hoops the next several minutes, as the physical game remained tight with the score knotted up 19-19 at the final media timeout of the first half with 3:15 to go.

After trailing 22-21 with 1:11 to go, the Gamecocks ended the first half on a 5-0 run. Freshman Rakym Felder hit his third 3-pointer of the half to put Carolina ahead 24-22 with 51 seconds on the clock.

On the opening half's final possession, TeMarcus Blanton missed a decent look from behind the arc. Freshman Hassani Gravett was able to corral the offensive board and hit a fade away jumper from the left baseline with three seconds left to give the Gamecocks some momentum heading into the locker room, up 26-22 at the break.

Both teams were unable to find their stroke offensively in the first half. South Carolina was 10-for-27 (37 percent) from the field and the Tigers were 7-for-21 (33 percent) from the floor. There was 20 combined turnovers, as each team had 10. The Gamecocks made five 3s and outscored Missouri's bench 19-0. Felder led all scorers at the break with 12 (4-for-7), marking his sixth time this season in double-figures.

Just before the first media timeout of the second half, Thornwell found fellow senior Duane Notice spotting up behind the arc in transition. Notice knocked down the shot to put Carolina up by seven, 31-24, with 15:38 to go. Thornwell then scored five-straight to put the Gamecocks ahead by double-digits for the first time, 38-28, with 12:56 to play.

Back-to-back 3s for South Carolina by Notice and sophomore PJ Dozier gave the Gamecocks their biggest lead of the game, 46-33, with 10:10 remaining. The lead remained 13, 48-35, at the under eight media timeout with 7:49 to go.

The Tigers cut the lead to seven, but Notice knocked down his third 3 of the game to put the lead back to 10. Missouri answered on the other end with a bucket to make it 56-48 at the final media timeout with 3:18 to go. The Tigers would come within seven once more down the stretch as Carolina held on for the 63-53 victory.

Thornwell was perfect from the free throw line for the second-straight game, as he finished 7-for-7. The team shot 14-for-19 (74 percent) at the charity stripe overall Saturday night. Felder was the only other Gamecock to join Thornwell in double-figures with 13.

#### **GAME 21**



Official Basketball Box Score -- Game Totals -- Final Statistics South Carolina vs Mizzou 1-28-17 7:31 PM at Columbia, Mo. (Mizzou Arena)

#### South Carolina 63 • 17-4, 7-1

|    |                      |   | Total  | 3-Ptr  |        | Rel | oour | ıds |    |    |   |    |     |     |     |
|----|----------------------|---|--------|--------|--------|-----|------|-----|----|----|---|----|-----|-----|-----|
| ** | Player               |   | FG-FGA | FG-FGA | FT-FTA | Off | Def  | Tot | PF | TP | Α | TO | Blk | Stl | Min |
| 21 | KOTSAR, Maik         | f | 1-5    | 0-0    | 0-0    | 2   | 4    | 6   | 2  | 2  | 2 | 1  | 0   | 1   | 32  |
| 30 | SILVA, Chris         | f | 2-4    | 0-0    | 3-4    | 3   | 3    | 6   | 4  | 7  | 0 | 1  | 0   | 0   | 16  |
| 00 | THORNWELL, Sindarius | g | 4-15   | 1-7    | 7-7    | 2   | 9    | 11  | 2  | 16 | 2 | 2  | 1   | 2   | 30  |
| 10 | NOTICE, Duane        | g | 3-6    | 3-6    | 0-0    | 0   | 2    | 2   | 2  | 9  | 0 | 3  | 1   | 0   | 29  |
| 15 | DOZIER, PJ           | g | 3-13   | 1-4    | 0-2    | 2   | 3    | 5   | 3  | 7  | 0 | 3  | 1   | 0   | 23  |
| 02 | GRAVETT, Hassani     |   | 1-3    | 0-1    | 2-2    | 1   | 0    | 1   | 2  | 4  | 0 | 1  | 0   | 1   | 9   |
| 04 | FELDER, Rakym        |   | 4-7    | 3-4    | 2-4    | 0   | 0    | 0   | 0  | 13 | 2 | 1  | 0   | 0   | 19  |
| 05 | BLANTON, TeMarcus    |   | 1-3    | 0-2    | 0-0    | 0   | 2    | 2   | 2  | 2  | 1 | 1  | 0   | 1   | 18  |
| 12 | GUEYE, Khadim        |   | 0-0    | 0-0    | 0-0    | 0   | 0    | 0   | 1  | 0  | 0 | 0  | 1   | 0   | 7   |
| 20 | MCKIE, Justin        |   | 1-1    | 1-1    | 0-0    | 0   | 3    | 3   | 1  | 3  | 2 | 1  | 0   | 1   | 17  |
|    | Team                 |   |        |        |        | 1   | 6    | 7   |    |    |   |    |     |     |     |
|    | Totals               |   | 20-57  | 9-25   | 14-19  | 11  | 32   | 43  | 19 | 63 | 9 | 14 | 4   | 6   | 200 |

FG % 1st Half: 10-27 37.0% 2nd half: 10-30 33.3% Game: 20-57 35.1% 3FG % 1st Half: 5-15 33.3% 2nd half: 4-10 40.0% Game: 9-25 36.0% FT % 1st Half: 1-2 50.0% 2nd half: 13-17 76.5% Game: 14-19 73.7%

#### Mizzou 53 • 5-15, 0-8

|    |          |     | lotai  | . 3-Ptr |        | . Kei | Jour | las |    |    |   |    |     |     |     |
|----|----------|-----|--------|---------|--------|-------|------|-----|----|----|---|----|-----|-----|-----|
| ** | Player   |     | FG-FGA | FG-FGA  | FT-FTA | Off   | Def  | Tot | PF | TP | Α | T0 | Blk | Stl | Min |
| 21 | BARNETT  | f   | 1-7    | 0-2     | 0-0    | 1     | 4    | 5   | 4  | 2  | 0 | 1  | 0   | 0   | 21  |
| 24 | PURYEAR  | f   | 3-9    | 0-2     | 1-1    | 2     | 6    | 8   | 3  | 7  | 0 | 3  | 0   | 0   | 35  |
| 25 | WOODS    | f   | 7-9    | 0-0     | 4-7    | 3     | 5    | 8   | 3  | 18 | 0 | 1  | 0   | 0   | 37  |
| 11 | WALTON   | 9   | 3-8    | 0-0     | 6-8    | 2     | 2    | 4   | 2  | 12 | 1 | 2  | 0   | 1   | 30  |
| 15 | GEIST    | 9   | 3-11   | 0-4     | 0-0    | 0     | 4    | 4   | 1  | 6  | 2 | 4  | 0   | 1   | 29  |
| 01 | PHILLIPS |     | 2-7    | 0-4     | 1-1    | 0     | 2    | 2   | 5  | 5  | 3 | 2  | 0   | 0   | 22  |
| 04 | KEMP     |     | 0-0    | 0-0     | 0-0    | 0     | 0    | 0   | 0  | 0  | 0 | 0  | 0   | 0   | 0+  |
| 14 | NIKKO    |     | 0-0    | 0-0     | 0-0    | 0     | 0    | 0   | 1  | 0  | 0 | 0  | 0   | 0   | 1   |
| 33 | VANLEER  |     | 1-5    | 1-5     | 0-0    | 0     | 3    | 3   | 2  | 3  | 2 | 1  | 0   | 0   | 25  |
|    | Team     |     |        |         |        | 1     | 3    | 4   |    |    |   | 1  |     |     |     |
|    | Totals   | - 1 | 20-56  | 1-17    | 12-17  | 9     | 29   | 38  | 21 | 53 | 8 | 15 | Λ   | 2   | 200 |

FG % 1st Half: 7-21 33.3% 2nd half: 13-35 37.1% Game: 20-56 35.7% 3FG % 1st Half: 0-6 0.0% 2nd half: 1-11 9.1% Game: 1-17 5.9% FT % 1st Half: 8-11 72.7% 2nd half: 4-6 66.7% Game: 12-17 70.6%

Officials: Jeffrey Clark, Chuck Jones, Terry Oglesby Technical fouls: South Carolina-None. Mizzou-None. Attendance: 10190 Estimated Actual: 6891

| Score by periods | 1st | 2nd | Total |
|------------------|-----|-----|-------|
| South Carolina   | 26  | 37  | 63    |
| Mizzou           | 22  | 31  | 53    |

Last FG - SC 2nd-01:54, MU-M 2nd-00:50. Largest lead - SC by 13 2nd-10:10, MU-M by 7 1st-15:19. SC led for 25:45. MU-M led for 08:49. Game was tied for

#### GAME 22 - 19/20 CAROLINA 88 - LSU 63 FEB. 1, 2017/MARAVICH CENTER/BATON ROUGE, LA.

BATON ROUGE, La. - No. 19/20 South Carolina (18-4, 8-1 SEC) led from start to finish in an 88-63 victory at LSU (9-12, 1-8 SEC) Wednesday night. With the win, the team remains tied with No. 8/6 Kentucky (18-4, 8-1 SEC) atop the SEC standings. Four Gamecocks scored in double figures, led by senior Duane Notice and sophomore PJ Dozier's 17 points.

Carolina had a textbook start on the road, opening up a 12-3 lead at the first media timeout with 15:47 to go. The Gamecocks started the game 4-for-6 from the field and 2-for-2 from behind the arc after transition 3s from Notice and Dozier.

The lead grew to 18-3 after an offensive rebound and layup by sophomore Hassani Gravett with 14:16 on the clock. The Tigers went on a 5-0 run to cut the deficit to 10, but two baskets by senior Sindarius Thornwell made it 22-8, forcing a timeout by LSU head coach Johnny Jones with 11:42 left in the opening half.

The timeout was unsuccessful in halting Carolina's momentum, as an and-1 play by Notice pushed the lead to 20 for the first time, 30-9, with 8:46 on the clock. The three-point play capped an 8-0 run for the Gamecocks, as they led 32-14 at the under eight media timeout. Carolina started 12-for-20 (60 percent) from the field and held the Tigers to 5-of-14 (36 percent) shooting, forcing eight turnovers.

Brandon Sampson scored eight-straight points for LSU to make it 40-25 with 4:18 left, but the Gamecocks answered as the lead grew went back to 19, 44-25, at the final media timeout of the first half with  $\overline{3}$ :10 to go.

Three Carolina players were in double figures at the half, as Carolina led 50-32. Dozier led the way with 14. Sophomore Chris Silva had 12 and Thornwell had 11 as the Gamecocks shot 58 percent (19-for-33) in the first half. Carolina forced 11 turnovers and outscored LSU 30-16 in the paint en route to scoring 50 points in the opening half for the first time this season in SEC-play.

The Gamecocks started the second half 1-of-7 from the floor, as the Tigers cut the lead to 12, 52-40, at the first media timeout with 15:47 left in the game. Notice hit two free throws after a technical foul on the Tigers to make it 59-40 with 14:49 to go.

South Carolina extended its run to 13-0 over a four-minute span take its biggest lead of the game, 65-40, with 11:43 remaining at the under 12 media timeout. It was 75-56 at the next media break, but a 3-pointer from the right wing by senior Justin McKie matched the Gamecocks biggest lead, 81-56, with

Carolina led 81-60 at the final media timeout with 3:09 on the clock and went on to win by 25, 88-63, marking its largest road victory of the season in conference play. The Gamecocks shot just under 50 percent (30-for-61) from the floor in the game, forcing 22 turnovers that led to 34 points. Silva and Thornwell each finished with 16 points to join Notice and Dozier in double

#### **GAME 22**



Official Basketball Box Score - Game Totals - Final Statistics
South Carolina vs LSU 02/01/17 8:00 p.m. CT at Baton Rouge, La. (Maravich Center)

#### South Carolina 88 • 18-4 (8-1)

|    |                      |   | Total  | 3-Ptr  |        | Rel | boun | ds  |    |    |    |    |     |     |     |
|----|----------------------|---|--------|--------|--------|-----|------|-----|----|----|----|----|-----|-----|-----|
| ** | Player               |   | FG-FGA | FG-FGA | FT-FTA | Off | Def  | Tot | PF | TP | Α  | TO | Blk | Stl | Min |
| 21 | KOTSAR, Maik         | f | 1-4    | 0-0    | 0-4    | 3   | 1    | 4   | 4  | 2  | 1  | 2  | 0   | 1   | 20  |
| 30 | SILVA, Chris         | f | 5-8    | 0-0    | 6-10   | 4   | 4    | 8   | 1  | 16 | 1  | 4  | 0   | 1   | 29  |
| 00 | THORNWELL, Sindarius | g | 7-11   | 1-2    | 1-1    | 1   | 2    | 3   | 1  | 16 | 0  | 4  | 1   | 2   | 31  |
| 10 | NOTICE, Duane        | g | 5-9    | 2-5    | 5-5    | 0   | 3    | 3   | 0  | 17 | 3  | 0  | 0   | 2   | 27  |
| 15 | DOZIER, PJ           | g | 6-12   | 1-5    | 4-5    | 0   | 6    | 6   | 3  | 17 | 4  | 1  | 0   | 1   | 29  |
| 02 | GRAVETT, Hassani     |   | 1-5    | 0-2    | 0-0    | 1   | 0    | 1   | 2  | 2  | 0  | 1  | 0   | 1   | 12  |
| 04 | FELDER, Rakym        |   | 1-4    | 1-4    | 3-4    | 0   | 2    | 2   | 0  | 6  | 1  | 2  | 0   | 0   | 11  |
| 05 | BLANTON, TeMarcus    |   | 0-0    | 0-0    | 0-0    | 1   | 1    | 2   | 2  | 0  | 0  | 0  | 0   | 1   | 10  |
| 12 | GUEYE, Khadim        |   | 0-1    | 0-0    | 0-0    | 1   | 2    | 3   | 2  | 0  | 0  | 0  | 0   | 0   | 11  |
| 14 | TUT, Ran             |   | 2-3    | 0-0    | 0-0    | 0   | 0    | 0   | 0  | 4  | 0  | 0  | 0   | 0   | 3   |
| 20 | MCKIE, Justin        |   | 2-3    | 2-2    | 0-0    | 0   | 1    | 1   | 2  | 6  | 0  | 0  | 0   | 0   | 14  |
| 23 | HINSON, Evan         |   | 0-1    | 0-1    | 2-2    | 0   | 1    | 1   | 0  | 2  | 0  | 0  | 0   | 1   | 3   |
|    | Team                 |   |        |        |        | 0   | 4    | 4   |    |    |    |    |     |     |     |
|    | Totals               |   | 30-61  | 7-21   | 21-31  | 11  | 27   | 38  | 17 | 88 | 10 | 14 | 1   | 10  | 200 |

FG % 1st Half: 19-33 57.6% 2nd half: 11-28 39.3% Game: 30-61 49.2% 3FG % 1st Half: 3-12 25.0% 2nd half: 4-9 44.4% Game: 7-21 33.3% FT % 1st Half: 9-13 69.2% 2nd half: 12-18 66.7% Game: 21-31 67.7%

#### LSU 63 • 9-12 (1-8)

|    |                      | · I Ocai |        |        | IVC | ooui | ius . |    |    |    |    |     |     |     |
|----|----------------------|----------|--------|--------|-----|------|-------|----|----|----|----|-----|-----|-----|
| ** | Player               | FG-FGA   | FG-FGA | FT-FTA | Off | Def  | Tot   | PF | TP | Α  | TO | Blk | Stl | Min |
| 01 | REATH, Duop f        | 2-5      | 0-1    | 0-0    | 0   | 0    | 0     | 3  | 4  | 1  | 2  | 1   | 1   | 20  |
| 21 | EPPS, Aaron f        | 0-1      | 0-0    | 0-0    | 0   | 1    | 1     | 3  | 0  | 0  | 2  | 0   | 0   | 4   |
| 00 | SAMPSON, Brandon g   | 6-10     | 2-4    | 2-2    | 1   | 2    | 3     | 2  | 16 | 0  | 4  | 0   | 1   | 26  |
| 02 | BLAKENEY, Antonio g  | 3-12     | 1-4    | 2-3    | 1   | 1    | 2     | 1  | 9  | 3  | 0  | 1   | 0   | 33  |
| 11 | PATTERSON, Jalyn g   | 2-6      | 0-3    | 2-2    | 0   | 2    | 2     | 2  | 6  | 3  | 6  | 0   | 2   | 21  |
| 03 | ROBINSON III, Elbert | 0-0      | 0-0    | 1-2    | 0   | 0    | 0     | 1  | 1  | 0  | 0  | 0   | 0   | 3   |
| 04 | MAYS, Skylar         | 4-9      | 2-3    | 1-3    | 0   | 3    | 3     | 2  | 11 | 2  | 6  | 0   | 2   | 24  |
| 05 | HAYWARD, Kieran      | 0-2      | 0-2    | 0-0    | 0   | 1    | 1     | 2  | 0  | 1  | 0  | 0   | 0   | 8   |
| 10 | JENKINS, Branden     | 0-1      | 0-1    | 0-0    | 0   | 1    | 1     | 0  | 0  | 0  | 0  | 0   | 0   | 7   |
| 20 | BRIDGEWATER, Brian   | 1-3      | 0-0    | 0-0    | 1   | 3    | 4     | 4  | 2  | 0  | 0  | 0   | 0   | 12  |
| 44 | SIMS, Wayde          | 4-8      | 0-1    | 0-0    | 4   | 7    | 11    | 1  | 8  | 0  | 2  | 1   | 1   | 31  |
| 45 | EDDLESTONE, Brandon  | 2-3      | 1-1    | 1-2    | 3   | 1    | 4     | 1  | 6  | 0  | 0  | 0   | 0   | 11  |
|    | Team                 |          |        |        | 2   | 2    | 4     | 1  |    |    |    |     |     |     |
|    | Totals               | 24-60    | 6-20   | 9-14   | 12  | 24   | 36    | 23 | 63 | 10 | 22 | 3   | 7   | 200 |

FG % 1st Half: 12-29 41.4% 2nd half: 12-31 38.7% Game: 24-60 40.0% 3FG % 1st Half: 4-10 40.0% 2nd half: 2-10 20.0% Game: 6-20 30.0% FT% 1st Half: 4-6 66.7% 2nd half: 5-8 62.5% Game: 9-14 64.3%

Officials: Tony Greene, Antinio Petty, Keith Kimble Technical fouls: South Carolina-None. LSU-TEAM. Attendance: 6478

| Score by periods | 1st | 2nd | Total |
|------------------|-----|-----|-------|
| South Carolina   | 50  | 38  | 88    |
| ISII             | 32  | 31  | 63    |

Last FG - SC 2nd-00:07, LSU 2nd-00:01. Largest lead - SC by 27 2nd-00:07, LSU None. SC led for 39:46. LSU led for 00:00. Game was tied for 00:14.

#### GAME 23 - 19/20 CAROLINA 77, GEORGIA 75 FEB. 4. 2017/COLONIAL LIFE ARENA

COLUMBIA, S.C. - Paced by sophomore guard PJ Dozier's seventh 20-point game of the season and four 3-pointers each from seniors Sindarius Thornwell and Duane Notice, No. 19/20 Carolina COLUMBIA, S.C. - Paced by sophomore guard [7] Dozier's seventh 20-point game of the season and four 3-pointers each from seniors Sindarius Thornwell and Duane Notice, No. 19/20 Carolina held off Georgia to register a 77-75 win Saturday afternoon at Colonial Life Arena. The victory improved the Gamecock's record to 19-4 and 9-1 in the SEC and kept them unbeaten at home in conference action. Georgia dropped to 13-10 overall and 4-6 in league play following the loss. Dozier finished with a game-high 21 points, including five over the final 1;52 to help Carolina Dozer finished with a game-high 21 points, including live over the final 1:52 to help Carolina hold off Georgia's alter rally. Thorwell chipped in 18 points, while Notice added 15 for a Game-cock backcourt unit that accounted for 68 of Carolina's points Saturday. The Gamecocks shot 45.8 percent from the 3-point line and knocked down 11 field goals from beyond the arc for the game. A strong defensive showing in the second half keyed Carolina's victory, as the Bulldogs were held without a field goal for a stretch of over eight minutes in the final period.

The two offenses began to get into a rhythm in a back-and-forth final 10 minutes of the half. The two offenses began to get into a rhythm in a back-and-forth final 10 minutes of the half. Notice netted his second field goal of the affermoon in style, delivering a three-point play from the right block, and Dozier's jumper answered a Georgia 3-pointer and gave the Gamecocks a 24-23 lead with just over eight minutes remaining in the half. The Bulldogs seventh-straight made field goal resulted in a three-point play and put Georgia in from 28-26 before a great drive inside from Thornwell set the guard up for a rough left-handed layup and made it 28-28 with 4:16 to play in the period. The basket put the senior in double-figures with 11 for the Gamecocks, whose backcourt provided all of Carolina's points in the opening 20 minutes.

Sparked by Dozier, the Gamecocks tallied 10 of the half's final 16 points to pull even with the Bulldogs at the break. The suphomore's layup cut the Bulldog lead to 32-30, and his fourth field goal of the half made it 35-34 Gamecocks with just over a minute left in the half. Dozier capped off the impressive stretch with a 3-pointer off a kick-out pass from redshift sophomore

need goal of the nain france it 35-34 Gamecocks with just over a minute left in the nain. Dozer capped off the impressive streeth with a 3-pointer off a kick-out pass from redshift sophomore guard Hassani Gravett to put Carolina ahead 38-36 before Bulldog guard J.J. Frazier converted a pair of free throws to send the two teams into the locker room tied at 38. Thornwell and Dozier totaled 11 points each in the half for a Carolina team that shot 7-of-13 from the 3-point line in the first period.

The Gamecock backcourt continued to answer the call from long range out of the break, and The Camecock backcourt continued to answer the call from long range out of the break, and Notice's third 3-pointer established a 44-40 Carolina lead with just over three minutes gone in the second half. The Bulldogs battled back with six-straight points to take a 46-44 lead, but Notice again delivered from the corner. The guard, who knocked in at least three 3-pointers for the eighth time this season, connected on a short from beyond the arc from the left side to put the Gamecocks back in front 47-46 with 14:29 to play. Felder brought the Carolina fans to their feet less than two

back in front 4/-40 with 14:29 to play. Feder brought the Carolina tans to their feet less than two minutes later after using a pump fake to get into the lane and bank home a nifty layup that made it 49-48 Gamecocks in the tightly contested affair.

The contest remained a one-possession game, and another Georgia free throw pulled the Bulldogs even at 51 as the teams headed into the final 10 minutes. Freshman forward Maik Kotsar displayed great rouch down low with a turnaround jumper from the left block that made it 53-51 Gamegreat rotter down low win a turnarouna jumper rom the iert notes; that made it 35-31 came-cocks and provided the start of an 8-0 Carolina run. Three Gamecock free throws over the next 90 seconds produced the largest lead of the game for Carolina at 56-51, and momentum continued to shift towards the home side when Hornwell drilled a 3-pointer to stretch the advantage to 59-51 with 7:30 to play. Thornwell supplied another big play less than two minutes later when the senior swiped the ball away and made a layup on the other end to give the Gamecocks a 61-54 cushion with just over six minutes remaining in the game.

with just over six minutes remaining in me gaine.

Georgia's points continued to come from the charity stripe, and two free throws from Frazier
cut the Gamecock lead to 62-58 with 4:37 Left. Carolina responded with two free throws from
Kotsar to push the lead to 64-58 before the Gamecocks again seized control via the 3-point line.
Senior guard Justin McKie knocked down the shor, finding the bottom of the net from the left
side to make it 67-58 late in the contest. The Bulldogs' first field goal in over eight minutes made
it 67-60, and Georgia inched closer when it converted a three-point play to cut the lead to 69-63
with the rose are non-interer emposition. The Bulldore soudd to one pump of the course to which with just over two minutes remaining. The Bulldogs would not go away, as they came to within four of the lead at 73-69 with 26 seconds to play following a jumper from Frazier and a free throw by guard William Jackson II.
The contest because

of guard within Jackson II.

The contest became a one-possession game at 74-71 when Jackson II laid it in, and Georgia
cut the Carolina advantage to 75-73 on another basket from Frazier. The Gamecocks' ensuing in-bounds pass sent the ball to McKie, who headed to the line after being fouled with just six in-bounds pass sent the ball to McKie, who headed to the line after being bouled with just six seconds remaining. The senior calmly connected on both attempts from the charity stripe to make it 77-73, and Georgia's tip-in following its missed 3-pointer with a second remaining was not enough to make up the difference.

Carolina shot 43.3 percent from the floor for the afternoon and scored 16 points off 15 Georgia turnovers. Saturday's game featured 18 lead changes, with neither team able to build a double-digit that the order of the same featured 18 lead changes, with neither team able to build a double-digit that the order of the same featured 18 lead changes, with neither team able to build a double-digit that the order of the same featured 18 lead changes with neither team able to build a double-digit that the order of the same featured 18 lead changes with neither team able to build a double-digit that the order of the same featured 18 lead changes with neither team able to build a double-digit that the order of the same featured 18 lead changes with neither team able to build a double-digit that the order of the same featured 18 lead changes with neither team able to build a double-digit that the order of the same featured 18 lead changes with neither team able to build a double-digit than the order of the same featured 18 lead changes with neither team able to build a double-digit than the order of the same featured 18 lead the order of the same featured 18 lead the order of the same featured 18 lead the order of the same featured the same featured the order of the same featured the

ead throughout the contest.

#### **GAME 23**



Official Basketball Box Score -- Game Totals -- Final Statistics Georgia vs South Carolina 2/4/17 2 p.m. ET at Columbia, S.C. (Colonial Life Arena)

### Georgia 75 • 13-10, 4-6 SEC

|    |                     | Total  | 3-Ptr  |        | Re  | bour | ıds |    |    |    |    |     |     |     |
|----|---------------------|--------|--------|--------|-----|------|-----|----|----|----|----|-----|-----|-----|
| ** | Player              | FG-FGA | FG-FGA | FT-FTA | Off | Def  | Tot | PF | TP | Α  | TO | Blk | Stl | Min |
| 01 | Maten, Yante        | 6-13   | 0-0    | 6-9    | 1   | 3    | 4   | 5  | 18 | 1  | 0  | 4   | 1   | 30  |
| 34 | Ogbeide, Derek      | 1-3    | 0-0    | 3-4    | 3   | 8    | 11  | 1  | 5  | 0  | 1  | 0   | 0   | 26  |
| 00 | Jackson II, William | 3-7    | 2-5    | 1-2    | 0   | 1    | 1   | 1  | 9  | 2  | 1  | 0   | 0   | 21  |
| 03 | Parker, Juwan       | 3-6    | 0-0    | 5-5    | 0   | 5    | 5   | 2  | 11 | 1  | 5  | 0   | 2   | 30  |
| 30 | Frazier, J.J.       | 5-11   | 1-1    | 7-8    | 0   | 3    | 3   | 4  | 18 | 5  | 5  | 0   | 2   | 36  |
| 02 | Harris, Jordan      | 3-4    | 2-3    | 0-0    | 0   | 3    | 3   | 5  | 8  | 2  | 1  | 0   | 0   | 19  |
| 05 | Diatta, Pape        | 0-1    | 0-0    | 0-0    | 1   | 0    | 1   | 0  | 0  | 1  | 1  | 0   | 0   | 14  |
| 13 | Wilridge, E'Torrion | 0-0    | 0-0    | 0-0    | 0   | 0    | 0   | 0  | 0  | 0  | 0  | 0   | 1   | 1   |
| 32 | Edwards, Mike       | 3-4    | 0-0    | 0-0    | 3   | 1    | 4   | 2  | 6  | 0  | 0  | 1   | 0   | 23  |
|    | Team                |        |        |        | 1   | 3    | 4   |    |    |    | 1  |     |     |     |
|    | Totals              | 24-49  | 5-9    | 22-28  | 9   | 27   | 36  | 20 | 75 | 12 | 15 | 5   | 6   | 200 |

FG % 1st Half: 12-25 48.0% 2nd half: 12-24 50.0% Game: 24-49 49.0% 3FG % 1st Half: 3-5 60.0% 2nd half: 2-4 50.0% Game: 5-9 55.6% FT % 1st Half: 11-13 84.6% 2nd half: 11-15 73.3% Game: 22-28 78.6%

#### South Carolina 77 • 19-4, 9-1 SEC

|    |                      |   | Total  | 3-Ptr  |        | Rel | bour | ıds |    |    |    |    |     |     |     |
|----|----------------------|---|--------|--------|--------|-----|------|-----|----|----|----|----|-----|-----|-----|
| ** | Player               |   | FG-FGA | FG-FGA | FT-FTA | Off | Def  | Tot | PF | TP | Α  | TO | Blk | Stl | Min |
| 21 | KOTSAR, Maik         | f | 2-5    | 0-0    | 3-4    | 3   | 4    | 7   | 5  | 7  | 0  | 1  | 1   | 0   | 22  |
| 30 | SILVA, Chris         | f | 1-6    | 0-0    | 0-2    | 0   | 0    | 0   | 5  | 2  | 0  | 0  | 0   | 0   | 16  |
| 00 | THORNWELL, Sindarius | g | 6-17   | 4-7    | 2-4    | 3   | 4    | 7   | 3  | 18 | 2  | 1  | 0   | 3   | 37  |
| 10 | NOTICE, Duane        | g | 5-8    | 4-7    | 1-1    | 0   | 2    | 2   | 2  | 15 | 3  | 2  | 0   | 1   | 32  |
| 15 | DOZIER, PJ           | g | 7-14   | 1-3    | 6-12   | 0   | 3    | 3   | 1  | 21 | 3  | 0  | 1   | 2   | 36  |
| 02 | GRAVETT, Hassani     |   | 0-1    | 0-1    | 0-0    | 1   | 2    | 3   | 0  | 0  | 2  | 1  | 0   | 0   | 14  |
| 04 | FELDER, Rakym        |   | 3-4    | 1-2    | 0-0    | 1   | 1    | 2   | 1  | 7  | 0  | 1  | 0   | 0   | 8   |
| 05 | BLANTON, TeMarcus    |   | 0-0    | 0-0    | 0-0    | 0   | 0    | 0   | 0  | 0  | 0  | 0  | 0   | 0   | 2   |
| 12 | GUEYE, Khadim        |   | 0-0    | 0-0    | 0-0    | 0   | 0    | 0   | 1  | 0  | 1  | 0  | 0   | 0   | 10  |
| 20 | MCKIE, Justin        |   | 2-5    | 1-4    | 2-2    | 0   | 0    | 0   | 3  | 7  | 2  | 1  | 0   | 3   | 21  |
| 24 | KEITA, Sedee         |   | 0-0    | 0-0    | 0-0    | 0   | 0    | 0   | 1  | 0  | 0  | 0  | 0   | 0   | 2   |
|    | Team                 |   |        |        |        | 4   | 0    | 4   |    |    |    | 1  |     |     |     |
|    | Totals               | Ī | 26-60  | 11-24  | 14-25  | 12  | 16   | 28  | 22 | 77 | 13 | 8  | 2   | 9   | 200 |

FG % 1st Half: 15-33 45.5% 2nd half: 11-27 40.7% Game: 26-60 43.3% BFG % 1st Half: 7-13 53.8% 2nd half: 4-11 36.4% Game: 11-24 45.8% FT % 1st Half: 1-6 16.7% 2nd half: 13-19 68.4% Game: 14-25 56.0%

Officials: John Higgins, Brian Shey, Garrick Shannon Technical fouls: Georgia-None. South Carolina-None. Attendance: 18000

| Score by periods |    |    | Total |
|------------------|----|----|-------|
| Georgia          | 38 | 37 | 75    |
| South Carolina   | 38 | 39 | 77    |
|                  |    |    |       |

Last FG - UGA 2nd-00:00, SC 2nd-01:15. Largest lead - UGA by 4 1st-16:47, SC by 9 2nd-03:17. UGA led for 11:16. SC led for 23:16. Game was tied for

| In Off 2nd Fast | Points Paint T/O Chance Break Bench UGA 32 11 7 6 14 | Sr. 26 16 16 15 14

#### GAME 24 - ALABAMA 90, 19/16 CAROLINA 86 FEB. 7, 2017/COLONIAL LIFE ARENA

COLUMBIA, S.C. - No. 19/16 South Carolina (19-5, 9-2 SEC) fell short, 90-86, in a four-overtime contest at Colonial Life Arena to Alabama (14-9, 7-4 SEC) Tuesday night. Senior Sindarius Thornwell tallied career-highs with 44 points and 21 rebounds. He also made 25 free throws, marking a new South Carolina record, and an SEC record in league contests.

The Crimson Tide took advantage of a poor shooting start for the Gamecocks (0-for-7), jumping out to a 10-2 lead at the first media timeout with 15:17 left. They extended the lead to 17-5 with 11:26 left after a 7-0 run. Carolina still couldn't buy a bucket, going 1-for-10 to that point.

Alabama started 6-for-11 (55 percent) with 10 points in the paint.

The lead remained in double-digits for the Crimson Tide, as they were in front 23-10 at the next media timeout with 7:36 left. Alabama's attack was balanced early on as seven different players scored.

The shooting woes continued for the Gamecocks, as the Crimson Tide took their biggest lead of the first half, 28-11, with 3:20 to go. Carolina was unable to breakthrough in the final three minutes of the half, and trailed 32-16 at the break.

The Gamecocks' 16 first half points were a new season-low as they were held without a field

goal the final 10:23 in the opening half. Thornwell led Carolina with 5 points after going 5-for-6 from the free throw line. Alabama had a 27-19 edge on the glass and outscored the Gamecocks 16-4 in the paint.

South Carolina trimmed the deficit to 11 with just under 17 minutes and trailed 37-24 at the first media timeout of the second half with 1547 to go. Thornwell had six of the team's first eight points of the second set. The lead remained in double-figures, 46-34, at the under 12 media timeout. Senior Duane Notice knocked down a free throw then corralled his own miss and found Thornwell, who drilled a 3 as the Gamecocks used the four-point swing to trim the deficit to

single digits, 48-40 with 10:08 to go.

The lead went back to 10, 50-40, at the under eight media timeout with 7:26 left. It remained 10, 54-44, at the final media timeout. Two free throws by Chris Silva brought Carolina within six, 55-49, with 2:30 to go. The Gamecocks continued to chip away at the lead after Thornwell spun to the hoop and scored from the right block with 1:59 left in the game, forcing Alabama head coach Avery Johnson to take a timeout, his team up 55-51.

Two Thornwell free throws made it 55-53 with 47 seconds left. Alabama's Shannon Hale missed

the front end of a 1-and-1, as Carolina got the ball with a chance to tie or take the lead with 24.5 seconds left. Thornwell slashed to the basket and made an incredible shot as he was met with contact by two Crimson Tide defenders, drawing a foul with 13.3 seconds left. He missed the ensuing free throw and Johnson took a timeout with 8.3 seconds left. Avery Johnson Jr. missed at the end of regulation, and Thornwell tipped out the rebound set. I rectly joinson! I, missed at the end of regulation, and Thornwell tipped out the rebound as the team's headed to the first of four overtime periods tied at 57-57 after the Gamecocks erased a 16-point halftime deficit.

The teams went back-and-forth in the first overtime period. Alabama took a 62-61 lead with

The ceams went observant-order in the first overturne period, Auadomat doos a 0-2-01 lead with 2-58 to go, Thornwell then got to the line on the ensuing possession and put Carolina ahead 63-62 with 2-44 to go, Hale would hit 1-of-2 to tie it up at 63-63 with 1-40 left. Each team had two chances down the stretch but was unable to capitalize as the score remained 63-8. In the second overtime, the Gamecocks jumped out to a 70-63 lead behind five points from sophomore PJ Dozier. The Crimson Tide then rartled off eight-straight points to take a 71-70 lead after a Johnson Jr. Jaupu with 48 seconds left. Thornwell then scored and Johnson Jr. answered with a 3 on the other end to put Alabama ahead 74-72 with 19 seconds left. Thornwell attacked the hoop and scored the equalizer with four seconds remaining to send the game to the third overtime tied at 74-74.

Alabama pushed out to a five point lead in the third overtime period 82-77, forcing Frank

Martin to take a timeout with 1:44 to play. Dozier nailed a huge 3 from the left wing out of the timeout to make it 82-80 with 1:26 to go. Thorwell got to the line again with 25 seconds left and made two to tie the contest at 82-82. UA's Corban Collins bid for a game-winning 3 fell short and the teams headed to the fourth extra period.

The fourth overtime went back-and-forth again as the team's exchanged buckets in the first three minutes. Dozier was called for his fifth foul, sending Riley Norris to the free throw line with 55 seconds left and the game tied 86-86. Norris hit both to make it 88-86. Notice got up two solid looks from behind the arc, but he was unable to convert at the opposite end. Norris hit another pair of free throws to make it 90-86 with 18 seconds left. Carolina missed two 3s on its final possession of the game, as the Crimson tied held on for the four-point win.

#### **GAME 24**



Official Basketball Box Score -- Game Totals -- Final Statistics
Alabama vs South Carolina 2/7/17 6:30 p.m. ET at Columbia, S.C. (Colonial Life Arena)

## Alabama 90 • 14-9, 7-4 SEC

|    |                   | Total  | 3-Ptr  |        | . Re | bour | nds |    |    |    |    |     |     |     |
|----|-------------------|--------|--------|--------|------|------|-----|----|----|----|----|-----|-----|-----|
| ** | Player            | FG-FGA | FG-FGA | FT-FTA | Off  | Def  | Tot | PF | TP | Α  | T0 | Blk | Stl | Min |
| 21 | Olaniyan, Bola f  | 1-1    | 0-0    | 0-0    | 1    | 0    | 1   | 1  | 2  | 0  | 2  | 0   | 0   | 8   |
| 25 | Key, Braxton f    | 3-6    | 0-2    | 0-3    | 1    | 5    | 6   | 5  | 6  | 2  | 4  | 0   | 0   | 26  |
| 35 | Hall, Donta f     | 3-6    | 0-0    | 2-2    | 2    | 5    | 7   | 4  | 8  | 0  | 4  | 4   | 0   | 39  |
| 01 | Norris, Riley g   | 3-9    | 0-2    | 5-5    | 2    | 12   | 14  | 3  | 11 | 4  | 0  | 0   | 0   | 46  |
| 12 | Ingram, Dazon g   | 2-4    | 0-0    | 3-6    | 1    | 4    | 5   | 5  | 7  | 1  | 6  | 0   | 1   | 30  |
| 03 | Collins, Corban   | 2-8    | 0-3    | 1-2    | 1    | 3    | 4   | 4  | 5  | 0  | 1  | 0   | 2   | 33  |
| 05 | Johnson Jr, Avery | 9-21   | 5-10   | 0-0    | 0    | 6    | 6   | 3  | 23 | 3  | 3  | 0   | 2   | 44  |
| 10 | Taylor, Jimmie    | 1-1    | 0-0    | 1-1    | 1    | 4    | 5   | 5  | 3  | 1  | 0  | 1   | 0   | 16  |
| 11 | Hale, Shannon     | 0-3    | 0-3    | 6-8    | 1    | 5    | 6   | 4  | 6  | 0  | 2  | 0   | 0   | 20  |
| 22 | Davis, Ar'Mond    | 6-12   | 3-7    | 4-6    | 0    | 2    | 2   | 2  | 19 | 0  | 2  | 0   | 1   | 38  |
|    | Team              |        |        |        | 3    | 3    | 6   |    |    |    |    |     |     |     |
|    | Totals            | 30-71  | 8-27   | 22-33  | 13   | 49   | 62  | 36 | 90 | 11 | 24 | 5   | 6   | 300 |

FG % 1st half: 11-27 40.7% 2nd half: 9-24 37.5% 0T: 10-20 50.0% Game: 30-71 42.3% Deadsal 3FG % 1st half: 3-14 21.4% 2nd half: 2-8 25.0% 0T: 3-5 60.0% Game: 8-27 29.6% Rebounds FT % 1st half: 7-8 8.75% 2nd half: 5-13 83.5% 0T: 10-12 83.3% Game: 2-23 36.6% 9

|   |    |                      |   | Total  | 3-Ptr  |        | Rel | bour | nds |    |    |   |    |     |     |     |
|---|----|----------------------|---|--------|--------|--------|-----|------|-----|----|----|---|----|-----|-----|-----|
|   | ;; | Player               |   | FG-FGA | FG-FGA | FT-FTA | Off | Def  | Tot | PF | TP | Α | TO | Blk | Stl | Min |
| 2 | 21 | KOTSAR, Maik         | f | 1-5    | 0-0    | 0-0    | 0   | 2    | 2   | 5  | 2  | 0 | 0  | 0   | 0   | 24  |
| 3 | 80 | SILVA, Chris         | f | 3-7    | 0-0    | 3-4    | 5   | 3    | 8   | 5  | 9  | 1 | 2  | 2   | 0   | 22  |
| 0 | 00 | THORNWELL, Sindarius | g | 9-25   | 1-7    | 25-33  | 10  | 11   | 21  | 4  | 44 | 2 | 6  | 0   | 2   | 56  |
| 1 | 0  | NOTICE, Duane        | g | 1-11   | 1-8    | 2-4    | 1   | 2    | 3   | 1  | 5  | 1 | 1  | 0   | 3   | 54  |
| 1 | 15 | DOZIER, PJ           | g | 8-24   | 3-8    | 2-6    | 1   | 4    | 5   | 5  | 21 | 2 | 3  | 0   | 4   | 54  |
| 0 | 12 | GRAVETT, Hassani     |   | 0-2    | 0-1    | 0-0    | 0   | 1    | 1   | 1  | 0  | 1 | 0  | 0   | 1   | 29  |
| 0 | )4 | FELDER, Rakym        |   | 0-1    | 0-0    | 0-0    | 0   | 0    | 0   | 0  | 0  | 0 | 0  | 0   | 1   | 7   |
| 0 | 15 | BLANTON, TeMarcus    |   | 0-2    | 0-2    | 2-2    | 1   | 2    | 3   | 0  | 2  | 0 | 0  | 0   | 0   | 12  |
| 1 | 2  | GUEYE, Khadim        |   | 0-0    | 0-0    | 0-0    | 0   | 0    | 0   | 1  | 0  | 0 | 0  | 0   | 0   | 4   |
| 2 | 20 | MCKIE, Justin        |   | 1-9    | 0-5    | 1-1    | 3   | 2    | 5   | 3  | 3  | 0 | 1  | 0   | 0   | 32  |
| 2 | 4  | KEITA, Sedee         |   | 0-2    | 0-0    | 0-0    | 1   | 2    | 3   | 1  | 0  | 0 | 0  | 0   | 0   | 6   |
|   |    | Team                 |   |        |        |        | 1   | 0    | 1   |    |    |   | 1  |     |     |     |
|   |    | Totals               |   | 23-88  | 5-31   | 35-50  | 23  | 29   | 52  | 26 | 86 | 7 | 14 | 2   | 11  | 300 |

FG % 1st half: 3-30 10.0% 2nd half: 11-28 39.3% 0T: 9-30 30.0% Game: 23-88 26.1% Deadbal 3FG % 1st half: 1-7 14.3% 2nd half: 2-9 22.2% 0T: 2-15 13.3% Game: 5-31 16.1% Rébounds FT % 1st half: 2-12 73.0% 2nd half: 17-2 63.0% 0T: 9-11 81.8% Game: 5-50 70.0% 63.0%

Officials: Joe DeRosa, Michael Stephens, Don Daily Technical fouls: Alabama-Hale, Shannon. South Carolina-None. Attendance: 14450

|                |    |    |   |    |   |   | Total |
|----------------|----|----|---|----|---|---|-------|
| Alabama        | 32 | 25 | 6 | 11 | 8 | 8 | 90    |
| South Carolina | 16 | 41 | 6 | 11 | 8 | 4 | 86    |

Last FG - UA OT4-03:01, SC OT4-03:25. Largest lead - UA by 17 1st-03:42, SC by 7 OT2-02:12. UA led for 43:12. SC led for 08:02. Game was tied for 08:37.



#### MCKIE'S CAREER HIGHS

**Points** 

13, vs. Auburn (Jan. 24, 2017) Career Season 13, vs. Auburn (Jan. 24, 2017)

Field Goals

Career 5, 3x, last vs. Auburn (Jan. 24, 2017) Season 5, twice, last vs. Auburn (Jan. 24, 2017)

Field Goal Attempts

Career 13, at USF (Dec. 17, 2016) 13, at USF(Dec. 17, 2016) Season

3-Point Field Goals

3, vs. Auburn (Jan. 24, 2017) Career Season 3, vs. Auburn (Jan. 24, 2017) 3-Point Field Goal Attempts

6, vs. Monmouth (Nov. 15, 2016) Career 6, vs. Monmouth (Nov. 15, 2016) Season Free Throws

Career

4, vs. Florida (Jan. 7, 2015) Season 2, 5x, last at Tennessee (Jan. 11, 2017)

Free Throw Attempts

Career 4, 4x, last at Tennessee (Jan. 11, 2017) Season 4, at Tennessee (Jan. 11, 2017)

Rebounds

Career 6, vs. Monmouth (Nov. 15, 2016) Season 6, vs. Monmouth (Nov. 15, 2016)

Assists

Career 5, vs. Lipscomb (Nov. 27, 2015) 4, 3x, last vs. Auburn (Jan. 24, 2017) Season

**Blocks** 

Career 1, 3x, last at USF (Dec. 17, 2016) Season 1, twice, last at USF (Dec. 17, 2016)

Steals

4, at USF (Dec. 17, 2016) Career 4, at USF (Dec. 17, 2016) Season

Minutes Played

Career 33, twice, last at Kentucky (Jan. 21, 2017) 33, twice, last at Kentucky (Jan. 21, 2017)

## **#20 - JUSTIN MCKIE**

SENIOR | GUARD | 6'4" | 204 | 3 LETTERS COLUMBIA, S.C./IRMO

#### SEASON NOTABLES

- Pulled down five rebounds off the bench in opening win vs. La Tech (Nov. 11)
- Posted the second double-figure scoring game of his career with 10 points on 5-of-7 shooting vs. Holy Cross (Nov. 13)
- · Led all bench scorers with eight points in 27 minutes, also collecting a career-high six rebounds in Carolina's OT win vs. Monmouth (Nov. 15)
- Scored six points, grabbed four rebounds, tallied two assists and led all bench players in minutes (21) for the third consecutive game in win vs. SC State (Nov. 18)
- Played 17 minutes off the bench and logged five points, four rebounds and one block in win vs. No. 25/24 Michigan (Nov.
- Made first career start in win vs. FIU (Dec. 4), played 13 minutes due to early foul trouble and had an assist and a steal • Had nine points, two steals, one assist and one rebound in loss vs. Seton Hall (Dec. 12) at Madison Square Garden, made second career start in the game
- Recorded nine points, four rebounds and three assists in win at USF (Dec. 17), posted career-highs for steals (4) and minutes (33) in the victory
- Started his fourth-straight game and scored three points in loss vs. Clemson (Dec. 21), had five rebounds, two assists and a
- Nine points with three rebounds and a season-high four assists in win vs. Lander (Dec. 27)
- Recorded third double-figure scoring game of his career with 10 points at Memphis (Dec. 30)
- Tied a career-high with 33 minutes in loss at No. 5/5 Kentucky (Jan. 21), matched season-high with four assists
- Scored career-high 13 points in blowout win vs. Auburn (Jan. 24), went 3-of-4 from deep as the Gamecocks made 15 3s, also tied a season-high with four assists
- Hit a clutch 3 down the stretch from the corner and made two free throws with 6 seconds left to seal win vs. Georgia (Feb. 4), finished with seven points and three steals in 21 minutes

#### 2016-17

| Opponent             | Date     | GS | Min |      |       | 3FG-FGA | Pct   | FT-FTA |       | Off | Def | Tot |     | PF | FO | A | TO | Blk | Stl | Pts | Avg |
|----------------------|----------|----|-----|------|-------|---------|-------|--------|-------|-----|-----|-----|-----|----|----|---|----|-----|-----|-----|-----|
| Louisiana Tech       | 11/11/16 |    | 19  | 1-3  | .333  | 1-2     | .500  | 0-0    | .000  | 1   | 4   | 5   | 5.0 | 0  | 0  | 1 | 1  | 0   | 0   | 3   | 3.0 |
| Holy Cross           | 11/13/16 |    | 22  | 5-7  | .714  | 0-2     | .000  | 0-0    | .000  | 0   | 1   | 1   | 3.0 | 0  | 0  | 0 | 0  | 0   | 0   | 10  | 6.5 |
| Monmouth             | 11/15/16 |    | 27  | 3-10 | .300  | 1-6     | .167  | 1-2    | .500  | 2   | 4   | 6   | 4.0 | 2  | 0  | 0 | 2  | 0   | 0   | 8   | 7.0 |
| SC State             | 11/18/16 |    | 21  | 3-6  | .500  | 0-2     | .000  | 0-0    | .000  | 1   | 3   | 4   | 4.0 | 1  | 0  | 2 | 0  | 0   | 0   | 6   | 6.8 |
| Michigan             | 11/23/16 |    | 17  | 2-3  | .666  | 1-2     | .500  | 0-0    | .000  | 0   | 4   | 4   | 4.0 | 3  | 0  | 0 | 0  | 1   | 0   | 5   | 6.4 |
| vs. Syracuse         | 11/26/16 |    | 16  | 1-2  | .500  | 0-1     | .000  | 1-3    | .333  | 0   | 2   | 2   | 3.7 | 0  | 0  | 1 | 2  | 0   | 0   | 3   | 5.8 |
| Vermont              | 12/1/16  |    | 20  | 1-6  | .167  | 0-2     | .000  | 0-0    | .000  | 1   | 2   | 3   | 3.6 | 1  | 0  | 3 | 0  | 0   | 2   | 2   | 5.3 |
| FIU                  | 12/4/16  | *  | 13  | 0-3  | .000  | 0-2     | .000  | 0-0    | .000  | 0   | 0   | 0   | 3.1 | 3  | 0  | 1 | 0  | 0   | 1   | 0   | 4.6 |
| vs. Seton Hall       | 12/12/16 | *  | 23  | 3-6  | .500  | 1-1     | 1.000 | 2-2    | 1.000 | 0   | 1   | 1   | 2.9 | 2  | 0  | 1 | 0  | 0   | 2   | 9   | 5.1 |
| at USF               | 12/17/16 | *  | 33  | 3-13 | .231  | 1-5     | .200  | 2-2    | 1.000 | 2   | 2   | 4   | 3.0 | 2  | 0  | 3 | 0  | 1   | 4   | 9   | 5.5 |
| Clemson              | 12/21/16 | *  | 29  | 1-5  | .200  | 0-3     | .000  | 1-2    | .500  | 1   | 4   | 5   | 3.2 | 2  | 0  | 2 | 2  | 0   | 1   | 3   | 5.3 |
| Lander               | 12/27/16 | *  | 23  | 3-8  | .375  | 1-3     | .333  | 2-3    | .667  | 2   | 1   | 3   | 3.2 | 2  | 0  | 4 | 0  | 0   | 1   | 9   | 5.6 |
| at Memphis           | 12/30/16 | *  | 21  | 4-8  | .500  | 2-3     | .667  | 2-2    | 1.000 | 1   | 0   | 1   | 3.0 | 2  | 0  | 2 | 2  | 0   | 0   | 10  | 5.9 |
| at Georgia           | 1/4/17   |    | 16  | 1-4  | .250  | 1-1     | 1.000 | 0-0    | .000  | 3   | 2   | 5   | 3.1 | 3  | 0  | 1 | 0  | 0   | 0   | 3   | 5.7 |
| Texas A&M            | 1/7/17   |    | 11  | 0-2  | .000  | 0-0     | .000  | 0-0    | .000  | 0   | 0   | 0   | 2.9 | 0  | 0  | 2 | 0  | 0   | 0   | 0   | 5.3 |
| at Tennessee         | 1/11/17  |    | 19  | 1-1  | 1.000 | 1-1     | 1.000 | 2-4    | .500  | 1   | 1   | 2   | 2.9 | 1  | 0  | 1 | 0  | 1   | 1   | 5   | 5.3 |
| Ole Miss             | 1/14/17  |    | 2   | 0-0  | .000  | 0-0     | .000  | 0-0    | .000  | 0   | 0   | 0   | 2.7 | 0  | 0  | 0 | 1  | 0   | 0   | 0   | 5.0 |
| Florida              | 1/18/17  |    | 23  | 1-3  | .333  | 1-1     | 1.000 | 0-0    | .000  | 1   | 2   | 3   | 2.7 | 1  | 0  | 2 | 0  | 0   | 1   | 3   | 4.9 |
| at Kentucky          | 1/21/17  |    | 33  | 1-7  | .143  | 0-4     | .000  | 0-0    | .000  | 1   | 2   | 3   | 2.7 | 4  | 0  | 4 | 0  | 0   | 0   | 2   | 4.7 |
| Auburn               | 1/24/17  |    | 23  | 5-7  | .714  | 3-4     | .750  | 0-1    | .000  | 0   | 1   | 1   | 2.7 | 2  | 0  | 4 | 4  | 0   | 1   | 13  | 5.2 |
| at Missouri          | 1/28/17  |    | 17  | 1-1  | 1.000 | 1-1     | 1.000 | 0-0    | .000  | 0   | 3   | 3   | 2.7 | 1  | 0  | 2 | 1  | 0   | 1   | 3   | 5.0 |
| at LSU               | 2/1/17   |    | 14  | 2-3  | .667  | 2-2     | 1.000 | 0-0    | .000  | 0   | 1   | 1   | 2.6 | 2  | 0  | 0 | 0  | 0   | 0   | 6   | 5.1 |
| Georgia              | 2/4/17   |    | 21  | 2-5  | .400  | 1-4     | .250  | 2-2    | 1.000 | 0   | 0   | 0   | 2.5 | 3  | 0  | 2 | 1  | 0   | 3   | 7   | 5.2 |
| Alabama              | 2/7/17   |    | 32  | 1-9  | .111  | 0-5     | .000  | 1-1    | 1.000 | 3   | 2   | 5   | 2.1 | 3  | 0  | 0 | 1  | 0   | 0   | 3   | 4.1 |
| at Mississippi State | 2/11/17  |    |     |      |       |         |       |        |       |     |     |     |     |    |    |   |    |     |     |     |     |
| Arkansas             | 2/15/17  |    |     |      |       |         |       |        |       |     |     |     |     |    |    |   |    |     |     |     |     |
| at Vanderbilt        | 2/18/17  |    |     |      |       |         |       |        |       |     |     |     |     |    |    |   |    |     |     |     |     |
| at Florida           | 2/21/17  |    |     |      |       |         |       |        |       |     |     |     |     |    |    |   |    |     |     |     |     |
| Tennessee            | 2/25/17  |    |     |      |       |         |       |        |       |     |     |     |     |    |    |   |    |     |     |     |     |
| Mississippi State    | 2/28/17  |    |     |      |       |         |       |        |       |     |     |     |     |    |    |   |    |     |     |     |     |
| at Ole Miss          | 3/4/17   |    |     |      |       |         |       |        |       |     |     |     |     |    |    |   |    |     |     |     |     |
| vs. SEC Tournament   |          |    |     |      |       |         |       |        |       |     |     |     |     |    |    |   |    |     |     |     |     |
| vs. NCAA Tourname    |          |    |     |      |       |         |       |        |       |     |     |     |     |    |    |   |    |     |     |     |     |

#### **CAREER STATISTICS**

| Season  | GP-GS | Min  | Avg  | FG | FGA | Pct  | 3FG | 3FGA | Pct  | FT | FTA | Pct  | Off | Def | Tot | Avg | PF | FO | Ast | TO | Blk | Stl | Pts | Avg |
|---------|-------|------|------|----|-----|------|-----|------|------|----|-----|------|-----|-----|-----|-----|----|----|-----|----|-----|-----|-----|-----|
| 2013-14 | 17-0  | 80   | 4.7  | 3  | 17  | .176 | 1   | 8    | .125 | 2  | 4   | .500 | 4   | 12  | 16  | 0.9 | 8  | 0  | 5   | 5  | 0   | 3   | 9   | 0.5 |
| 2014-15 | 25-0  | 282  | 11.3 | 26 | 67  | .388 | 11  | 36   | .306 | 18 | 23  | .783 | 11  | 33  | 44  | 1.8 | 20 | 0  | 8   | 11 | 3   | 9   | 81  | 3.2 |
| 2015-16 | 27-0  | 217  | 8.0  | 14 | 47  | .298 | 3   | 18   | .167 | 9  | 14  | .643 | 7   | 20  | 27  | 1.0 | 21 | 1  | 22  | 7  | 2   | 2   | 40  | 1.5 |
| 2016-17 | 24-6  | 495  | 20.6 | 45 | 122 | .369 | 18  | 57   | .316 | 14 | 22  | .636 | 20  | 42  | 62  | 2.6 | 40 | 0  | 38  | 17 | 3   | 18  | 122 | 5.1 |
| Totals  | 93-6  | 1074 | 11.5 | 88 | 253 | 348  | 33  | 119  | 277  | 43 | 63  | 683  | 42  | 107 | 149 | 1.6 | 89 | 1  | 73  | 40 | 8   | 32  | 252 | 2.7 |

| Season | GP-GS | Min | Avg  | FG | <b>FGA</b> | Pct  | 3FG | 3FGA | Pct  | FT | FTA  | Pct  | Off | Def | Tot | Avg | PF | FO | Ast | TO | Blk | Stl | Pts | Avg |
|--------|-------|-----|------|----|------------|------|-----|------|------|----|------|------|-----|-----|-----|-----|----|----|-----|----|-----|-----|-----|-----|
| 2014   | 9-0   | 56  | 6.2  | 2  | 11         | .182 | 1   | 5    | .200 | 0  | 0 .  | .000 | 1   | 9   | 10  | 1.1 | 7  | 0  | 5   | 5  | 0   | 2   | 5   | 0.6 |
| 2015   | 12-0  | 130 | 10.8 | 5  | 21         | .238 | 2   | 11   | .182 | 6  | 6 1. | .000 | 6   | 12  | 18  | 1.5 | 10 | 0  | 1   | 6  | 1   | 2   | 18  | 1.5 |
| 2016   | 12-0  | 79  | 6.6  | 4  | 14         | .286 | 0   | 3    | .000 | 3  | 6.   | .500 | 4   | 3   | 7   | 0.6 | 4  | 0  | 7   | 4  | 0   | 1   | 11  | 0.9 |
| 2017   | 11-0  | 211 | 19.2 | 15 | 42         | .357 | 10  | 23   | .435 | 5  | 8.   | .625 | 9   | 14  | 23  | 2.1 | 20 | 0  | 18  | 8  | 1   | 7   | 45  | 4.1 |
| Totals | 44-0  | 476 | 10.8 | 26 | 88         | .295 | 13  | 42   | .310 | 14 | 20 . | 700  | 20  | 38  | 58  | 1.3 | 41 | 0  | 31  | 23 | 3   | 12  | 79  | 1.8 |



#### **NOTICE'S CAREER HIGHS**

#### **Points**

Career 27, 3x, last vs. Auburn (Jan. 24, 2017) Season 27, twice, last vs. Auburn (Jan. 24, 2017)

Field Goals

Career 10, at Marshall (Dec. 1, 2014) Season 9, twice, last vs. Auburn (Jan. 24, 2017)

Field Goal Attempts

Career 18, twice, last at LSU (Jan. 28, 2015)

Season 14, vs. FIU (Dec. 4, 2016)

3-Point Field Goals

Career 6, twice, last vs. Auburn (Jan. 24, 2017) Season 6, twice, last vs. Auburn (Jan. 24, 2017)

3-Point Field Goal Attempts

Career 11, twice, last at Alabama (Feb. 24, 2015) Season 10, twice, last at USF (Dec. 17, 2016)

Free Throws

Career 12, vs. Memphis (Jan. 2, 2016) Season 6, vs. La Tech (Nov. 11, 2016)

Free Throw Attempts

Career 12, vs. Memphis (Jan. 2, 2016) Season 8, vs. La Tech (Nov. 11, 2016)

Rebounds

Career 8, vs. Auburn (March 12, 2014) Season 5, vs. Michigan (Nov. 23, 2016)

Assists

Career 8, twice, last vs. Florida (Feb. 20, 2016) Season 5, twice, last vs. Monmouth (Nov. 15, 2016)

Blocks

Career 2, vs. Auburn (Jan. 24, 2017) Season 2, vs. Auburn (Jan. 24, 2017)

Steals

Career 3, 7x, last vs. Alabama (Feb. 7, 2017) Season 3, twice, last vs. Alabama (Feb. 7, 2017)

Minutes Played

Career 54, vs. Alabama (Feb. 7, 2017) Season 54, vs. Alabama (Feb. 7, 2017)

## **#10 - DUANE NOTICE**

SENIOR | GUARD | 6'2" | 225 | 3 LETTERS
TORONTO, ONTARIO, CANADA/ST. THOMAS MORE (OAKDALE, CONN.)

#### **SEASON NOTABLES**

- Tallied 17 points, hitting four 3s in the exhibition win vs. Newberry
- 17 points with three assists and a steal in opener vs. La Tech (Nov. 11)
- Dished a team high five assists in win vs. Holy Cross (Nov. 13)
- Dished the game winning assist on PJ Dozier's jumper as time expired in OT win over Monmouth (Nov. 15)
- Scored 15 points with five assists and a team high three steals vs. the Hawks
- Led team with 35 minutes in win vs. No. 25/24 Michigan (Nov. 23), one of four Gamecocks in double figures with 13 points, also had five rebounds, which was a season-high
- Played 32 minutes, which led team, in win vs. No. 18/16 Syracuse (Nov. 26), tallied seven points, three rebounds, two assists and a steal in the victory
- Matched career-high with 27 points in win vs. FIU (Dec. 4), made 6-of-10 from behind the arc to set a new single-game career-high for 3-point field goals, led team with 36 minutes and had an assist and a rebound
- Posted four points, four rebounds, two assists and two steals in loss vs. Seton Hall (Dec. 12) at Madison Square Garden, played game-high 36 minutes
- Played team-high 37 minutes and posted 15 points, four assists, two rebounds and one steal in win at USF (Dec. 17), scored 14 points and hit four 3s in the second half
- Led team with 36 minutes in loss vs. Clemson (Dec. 21), scored four points, had two rebounds and two assists
- Tied for team lead with 19 points in win vs. Texas A&M (Jan. 7), went 4-of-9 from deep in 32 minutes, surpassed Devan Downey (174) for sole possession of third place all-time for career 3-point makes with 178
- One of three Gameoccks in double-figures after scoring 11 (3-for-5) in win at Tennessee (Jan. 11)
- Tied for team lead with 37 minutes and four assists in loss at No. 5/5 Kentucky (Jan. 21)
- Matched a career-high with 27 points to lead all scorers in blowout win vs. Auburn (Jan. 24), went 9-for-13 from the field and 6-for-9 from 3 (team made season-high 15 3s), was only player on both teams to play 30-plus minutes
- $\bullet$  Tied for the team lead with 17 points in the win at LSU (Feb. 1)
- Had 15 points and went 4-for-7 from 3 in win vs. Georgia (Feb. 4)


#### 2016-17

| Opponent             | Date     | GS | Min | FG-FGA |      | 3FG-FGA | Pct  | FT-FTA |       |   | Def | Tot | Avg | PF | FO |   | ТО | Blk | Stl | Pts | Avg  |
|----------------------|----------|----|-----|--------|------|---------|------|--------|-------|---|-----|-----|-----|----|----|---|----|-----|-----|-----|------|
| Louisiana Tech       | 11/11/16 | *  | 29  | 4-7    | .571 | 3-6     | .500 | 6-8    | .750  | 0 | 1   | 1   | 1.0 | 0  | 0  | 3 | 3  | 0   | 1   | 17  | 17.0 |
| Holy Cross           | 11/13/16 | *  | 23  | 2-5    | .400 | 2-4     | .500 | 0-0    | .000  | 0 | 0   | 0   | 0.5 | 1  | 0  | 5 | 3  | 0   | 1   | 6   | 11.5 |
| Monmouth             | 11/15/16 | *  | 41  | 5-13   | .384 | 3-8     | .375 | 2-2    | 1.000 | 2 | 1   | 3   | 1.3 | 1  | 0  | 5 | 3  | 0   | 3   | 15  | 12.7 |
| SC State             | 11/18/16 | *  | 25  | 1-5    | .200 | 1-5     | .200 | 2-2    | 1.000 | 0 | 0   | 0   | 1.0 | 1  | 0  | 4 | 3  | 0   | 0   | 5   | 10.8 |
| Michigan             | 11/23/16 | *  | 35  | 5-12   | .417 | 1-5     | .200 | 2-4    | .500  | 2 | 3   | 5   | 1.8 | 1  | 0  | 0 | 0  | 0   | 1   | 13  | 11.2 |
| vs. Syracuse         | 11/26/16 | *  | 32  | 2-7    | .286 | 2-4     | .500 | 1-2    | .500  | 1 | 2   | 3   | 2.0 | 3  | 0  | 2 | 1  | 0   | 1   | 7   | 10.5 |
| Vermont              | 12/1/16  | *  | 28  | 1-6    | .167 | 0-4     | .000 | 0-0    | .000  | 0 | 2   | 2   | 2.0 | 1  | 0  | 4 | 2  | 0   | 0   | 2   | 9.3  |
| FIU                  | 12/4/16  | *  | 36  | 9-14   | .643 | 6-10    | .600 | 3-4    | .750  | 0 | 1   | 1   | 1.9 | 2  | 0  | 1 | 0  | 0   | 0   | 27  | 11.5 |
| vs. Seton Hall       | 12/12/16 | *  | 36  | 1-10   | .100 | 1-5     | .200 | 1-4    | .250  | 2 | 2   | 4   | 2.1 | 0  | 0  | 2 | 3  | 0   | 2   | 4   | 10.7 |
| at USF               | 12/17/16 | *  | 37  | 4-12   | .333 | 4-10    | .400 | 3-4    | .750  | 0 | 2   | 2   | 2.1 | 1  | 0  | 4 | 1  | 0   | 1   | 15  | 11.1 |
| Clemson              | 12/21/16 | *  | 36  | 1-9    | .111 | 0-5     | .000 | 2-3    | .667  | 1 | 1   | 2   | 2.1 | 3  | 0  | 2 | 2  | 0   | 0   | 4   | 10.5 |
| Lander               | 12/27/16 | *  | 25  | 5-10   | .500 | 1-5     | .200 | 2-2    | 1.000 | 0 | 3   | 3   | 2.2 | 0  | 0  | 1 | 0  | 1   | 1   | 13  | 10.7 |
| at Memphis           | 12/30/16 | *  | 24  | 0-8    | .000 | 0-7     | .000 | 2-4    | .500  | 1 | 1   | 2   | 2.2 | 1  | 0  | 1 | 4  | 0   | 0   | 2   | 10.0 |
| at Georgia           | 1/4/17   | *  | 29  | 1-7    | .143 | 0-3     | .000 | 0-2    | .000  | 3 | 1   | 4   | 2.3 | 2  | 0  | 2 | 2  | 0   | 0   | 2   | 9.4  |
| Texas A&M            | 1/7/17   | *  | 32  | 6-12   | .500 | 4-9     | .444 | 3-3    | 1.000 | 0 | 1   | 1   | 2.2 | 1  | 0  | 3 | 0  | 0   | 1   | 19  | 10.1 |
| at Tennessee         | 1/11/17  | *  | 32  | 3-5    | .600 | 2-4     | .500 | 3-4    | .750  | 1 | 2   | 3   | 2.3 | 2  | 0  | 0 | 1  | 0   | 1   | 11  | 10.1 |
| Ole Miss             | 1/14/17  | *  | 28  | 2-8    | .250 | 2-7     | .286 | 1-2    | .500  | 0 | 1   | 1   | 2.2 | 2  | 0  | 3 | 1  | 0   | 2   | 7   | 9.9  |
| Florida              | 1/18/17  | *  | 31  | 0-2    | .000 | 0-2     | .000 | 0-0    | .000  | 0 | 2   | 2   | 2.2 | 3  | 0  | 0 | 1  | 1   | 2   | 0   | 9.4  |
| at Kentucky          | 1/21/17  | *  | 37  | 2-7    | .286 | 0-4     | .000 | 0-0    | .000  | 1 | 0   | 1   | 2.1 | 1  | 0  | 4 | 1  | 0   | 1   | 4   | 9.1  |
| Auburn               | 1/24/17  | *  | 32  | 9-13   | .692 | 6-9     | .667 | 3-4    | .750  | 2 | 2   | 4   | 2.2 | 1  | 0  | 2 | 0  | 2   | 0   | 27  | 10.0 |
| at Missouri          | 1/28/17  | *  | 29  | 3-6    | .500 | 3-6     | .500 | 0-0    | .000  | 0 | 2   | 2   | 2.2 | 2  | 0  | 0 | 3  | 1   | 0   | 9   | 10.0 |
| at LSU               | 2/1/17   | *  | 27  | 5-9    | .555 | 2-5     | .400 | 5-5    | 1.000 | 0 | 3   | 3   | 2.2 | 0  | 0  | 3 | 0  | 0   | 2   | 17  | 10.3 |
| Georgia              | 2/4/17   | *  | 32  | 5-8    | .625 | 4-7     | .571 | 1-1    | 1.000 | 0 | 2   | 2   | 2.2 | 2  | 0  | 3 | 2  | 0   | 1   | 15  | 10.5 |
| Alabama              | 2/7/17   | *  | 54  | 1-11   | .091 | 1-8     | .125 | 2-4    | .500  | 1 | 2   | 3   | 2.3 | 1  | 0  | 1 | 1  | 0   | 3   | 5   | 10.3 |
| at Mississippi State | 2/11/17  |    |     |        |      |         |      |        |       |   |     |     |     |    |    |   |    |     |     |     |      |
| Arkansas             | 2/15/17  |    |     |        |      |         |      |        |       |   |     |     |     |    |    |   |    |     |     |     |      |
| at Vanderbilt        | 2/18/17  |    |     |        |      |         |      |        |       |   |     |     |     |    |    |   |    |     |     |     |      |
| at Florida           | 2/21/17  |    |     |        |      |         |      |        |       |   |     |     |     |    |    |   |    |     |     |     |      |
| Tennessee            | 2/25/17  |    |     |        |      |         |      |        |       |   |     |     |     |    |    |   |    |     |     |     |      |
| Mississippi State    | 2/28/17  |    |     |        |      |         |      |        |       |   |     |     |     |    |    |   |    |     |     |     |      |
| at Ole Miss          | 3/4/17   |    |     |        |      |         |      |        |       |   |     |     |     |    |    |   |    |     |     |     |      |
| vs. SEC Tournament   | TBD      |    |     |        |      |         |      |        |       |   |     |     |     |    |    |   |    |     |     |     |      |
| vs. NCAA Tourname    | ent TBD  |    |     |        |      |         |      |        |       |   |     |     |     |    |    |   |    |     |     |     |      |

#### **CAREER STATISTICS**

|         |        |      |      | _   |      |      |     |      |      |     |     |      |     |     |     |     |     |    |     |     |     |     |      |      |
|---------|--------|------|------|-----|------|------|-----|------|------|-----|-----|------|-----|-----|-----|-----|-----|----|-----|-----|-----|-----|------|------|
| Season  | GP-GS  | Min  | Avg  | FG  | FGA  | Pct  | 3FG | 3FGA | Pct  | FT  | FTA | Pct  | Off | Def | Tot | Avg | PF  | FO | Ast | TO  | Blk | Stl | Pts  | Avg  |
| 2013-14 | 34-22  | 856  | 25.2 | 90  | 237  | .380 | 21  | 58   | .362 | 78  | 116 | .672 | 35  | 64  | 99  | 2.9 | 72  | 2  | 99  | 89  | 4   | 20  | 279  | 8.2  |
| 2014-15 | 33-33  | 987  | 29.9 | 127 | 337  | .377 | 61  | 168  | .363 | 72  | 91  | .791 | 20  | 67  | 87  | 2.6 | 61  | 0  | 89  | 60  | 4   | 29  | 387  | 11.7 |
| 2015-16 | 34-8   | 935  | 27.5 | 115 | 298  | .389 | 68  | 171  | .398 | 68  | 91  | .747 | 26  | 57  | 83  | 2.4 | 55  | 0  | 78  | 35  | 1   | 32  | 366  | 10.8 |
| 2016-17 | 24-24  | 770  | 32.1 | 77  | 206  | .374 | 48  | 142  | .338 | 44  | 64  | .688 | 17  | 37  | 54  | 2.3 | 32  | 0  | 55  | 37  | 5   | 24  | 246  | 10.3 |
| Totals  | 125-87 | 3548 | 28.4 | 409 | 1076 | .380 | 198 | 539  | .367 | 262 | 362 | .724 | 98  | 225 | 323 | 2.6 | 220 | 2  | 321 | 221 | 14  | 105 | 1278 | 10.2 |

| Season | GP-GS | Min  | Avg  | FG  | FGA | Pct  | 3FG | 3FGA | Pct  | FT  | FTA | Pct  | Off | Def | Tot | Avg | PF  | FO | Ast | TO  | Blk | Stl | Pts | Avg  |
|--------|-------|------|------|-----|-----|------|-----|------|------|-----|-----|------|-----|-----|-----|-----|-----|----|-----|-----|-----|-----|-----|------|
| 2014   | 18-14 | 516  | 28.7 | 48  | 133 | .361 | 8   | 30   | .267 | 46  | 71  | .648 | 19  | 34  | 53  | 2.9 | 41  | 1  | 50  | 58  | 1   | 11  | 150 | 8.3  |
| 2015   | 18-18 | 548  | 30.4 | 62  | 191 | .325 | 33  | 102  | .324 | 26  | 36  | .722 | 12  | 35  | 47  | 2.6 | 35  | 0  | 48  | 30  | 2   | 11  | 183 | 10.2 |
| 2016   | 18-5  | 533  | 29.6 | 63  | 153 | .412 | 40  | 97   | .412 | 22  | 33  | .667 | 15  | 31  | 46  | 2.6 | 34  | 0  | 43  | 22  | 0   | 17  | 188 | 10.4 |
| 2017   | 11-11 | 363  | 33.0 | 37  | 88  | .420 | 24  | 64   | .375 | 18  | 25  | .720 | 8   | 18  | 26  | 2.4 | 17  | 0  | 21  | 12  | 4   | 13  | 116 | 10.5 |
| Totals | 65-48 | 1960 | 30.2 | 210 | 565 | .372 | 105 | 293  | .358 | 112 | 165 | .679 | 54  | 118 | 172 | 2.6 | 127 | 1  | 162 | 122 | 7   | 52  | 637 | 9.8  |



### THORNWELL'S CAREER HIGHS

#### **Points**

44, vs. Alabama (Feb. 7, 2017) Career 44, vs. Alabama (Feb. 7, 2017 Season

#### Field Goals

Career 9, 6x, last vs. Alabama (Feb. 7, 2017) Season 9, twice, last vs. Alabama (Feb. 7, 2017)

#### Field Goal Attempts

25, vs. Alabama (Feb. 7, 2017) 25, vs. Alabama (Feb. 7, 2017) Season

#### 3-Point Field Goals

5, twice, last vs. Auburn (Jan. 24, 2017) Career

#### Season 5, vs. Auburn (Jan. 24, 2017) 3-Point Field Goal Attempts

10, twice, last vs. Charlotte (Nov. 21, 2014) Career 7, twice, last vs. Alabama (Feb. 7, 2017) Season

#### Free Throws

25, vs. Alabama (Feb. 7, 2017) Career Season 25, vs. Alabama (Feb. 7, 2017)

#### Free Throw Attempts

Career 33, vs. Alabama (Feb. 7, 2017) Season 33, vs. Alabama (Feb. 7, 2017)

#### Rebounds

Career 21, vs. Alabama (Feb. 7, 2017) 21, vs. Alabama (Feb. 7, 2017) Season

#### Assists

Career 9, 3x, last vs. Vermont (Dec. 1, 2016)

9, vs. Vermont (Dec. 1, 2016) Season

#### Blocks

Career 3, 3x, last at Georgia (Jan. 4, 2017) 3, 3x, last at Georgia (Jan. 4, 2017) Season

#### Steals

6, twice, last at Georgia (Jan. 4, 2017) Career

6, at Georgia (Jan. 4, 2017) Season

#### Minutes Played

Career 56, vs. Alabama (Feb. 7, 2017) 56, vs. Alabama (Feb. 7, 2017)

## **#0 - SINDARIUS THORNWELL**

SENIOR | GUARD | 6'5" | 211 | 3 LETTERS LANCASTER, S.C./OAK HILL ACADEMY (WILSON, VA.)

#### SEASON NOTABLES

- Led the team for the third straight game to open the season with 23 points, nine rebounds, five assists and a pair of steals to go along with a career high three blocks in the OT win over Monmouth (Nov. 15)
- Tallied third 20-point game of the season (17th of career) after leading team in points with 22 for the fourth straight game, also had five rebounds in 25 minutes played in win vs. SC State (Nov. 18)

  • Tallied fourth-straight 20-point game of the season after leading team with 21 in win vs. No. 25/24 Michigan (Nov. 23), also had 10 rebounds to
- record first double-double of the season, shot 8-of-12 (67 percent) from the field
- Tied for team-lead with 16 points in win vs. No. 18/16 Syracuse (Nov. 26), had six rebounds, team-high five assists and three steals in 31 minutes, went 9-of-10 from the free-throw line
- Scored 11 points and tied a single-game career-high with nine assists in win vs. Vermont (Dec. 1), also had five rebounds and tied for the team lead with three steals
- Recorded eighth career double-double after scoring 19 points and leading the team with 11 rebounds in win at Georgia (Jan. 7), played team-high 39 minutes and tied a career-high with six steals
- Led team with 35 minutes and seven rebounds in win vs. Texas A&M (Jan. 7), scored 11 of his 16 points in the game's final 6:23, also tallied five steals, all in the first half, to move into seventh place all-time on the career steals list (155)
- Top-scorer after pouring in 22 points in win at Tennessee (Jan. 11) for his fifth 20-point outing of the season and the 20th of his career, went
- 9-for-10 from charity stripe, also had five rebounds and led the team with four assists and four steals • Moved into the top-10 of the all-time scoring list (1,496) after leading team with 20 points in win vs. No. 19/21 Florida (Jan. 18), went 9-of-13
- from the free throw line to match a season-high, has now made nine-plus free throws in four games this season • Led all scorers after logging 34 points (9-of-23) in loss at No. 5/5 Kentucky (Jan. 21), led team with six rebounds and tied for team lead with 37 minutes played, also set career-highs with free throws (14) and free throw attempts (15)
- Had 22 points, tying a career-high with five made 3s, moved into 7th on the all-time scoring list passing Carlos Powell (1,541 points), also had
- two steals to move into fifth on the all-time steals list, passing BJ McKie and Michael Foster (164)

   Logged his ninth career double-double with 16 points and 11 rebounds in win at Mizzou (Jan. 28)

   16 points, hitting 7-of-11 from the field, along with two steals in win at LSU (Feb. 1)
- Finished with 18 points and tied for the team lead with seven rebounds in win vs. Georgia (Feb. 4)
- Set career-highs for points (44), rebounds (21) and minutes (56) in four OT loss vs. Alabama (Feb. 7), the 40-point outing was the first for a Gamecock since 1986, his 21 rebounds were the first 20-plus rebound game for a Carolina player since 1993, his 25 made free throws and 33 attempts were school single-game records, they were both SEC records for league games as well


#### 2016-17

| Opponent             | Date     | GS | Min | FG-FGA | Pct  | 3FG-FGA | Pct  | FT-FTA     | Pct   | Off | Def | Tot | Avg | PF | FO | A | то | Blk | Stl | Pts | Avg  |
|----------------------|----------|----|-----|--------|------|---------|------|------------|-------|-----|-----|-----|-----|----|----|---|----|-----|-----|-----|------|
| Louisiana Tech       | 11/11/16 | *  | 32  | 7-16   | .438 | 2-4     | .500 | 2-2        | 1.000 | 1   | 6   | 7   | 7.0 | 4  | 0  | 6 | 6  | 1   | 1   | 18  | 18.0 |
| Holy Cross           | 11/13/16 | *  | 27  | 5-9    | .555 | 4-6     | .667 | 6-6        | 1.000 | 3   | 5   | 8   | 6.0 | 1  | 0  | 0 | 0  | 2   | 0   | 20  | 19.0 |
| Monmouth             | 11/15/16 | *  | 41  | 6-18   | .333 | 2-5     | .400 | 9-11       | .818  | 3   | 6   | 9   | 7.0 | 2  | 0  | 5 | 3  | 3   | 2   | 23  | 20.3 |
| SC State             | 11/18/16 | *  | 25  | 8-15   | .533 | 2-6     | .333 | 4-4        | 1.000 | 2   | 3   | 5   | 6.5 | 2  | 0  | 1 | 2  | 0   | 1   | 22  | 20.8 |
| Michigan             | 11/23/16 | *  | 32  | 8-12   | .667 | 2-4     | .500 | 3-5        | .600  | 1   | 9   | 10  | 7.2 | 1  | 0  | 3 | 4  | 3   | 1   | 21  | 20.8 |
| vs. Syracuse         | 11/26/16 | *  | 31  | 3-6    | .500 | 1-2     | .500 | 9-10       | .900  | 2   | 4   | 6   | 7.0 | 3  | 0  | 5 | 3  | 0   | 3   | 16  | 20.0 |
| Vermont              | 12/1/16  | *  | 29  | 4-10   | .400 | 1-2     | .500 | 2-2        | 1.000 | 3   | 2   | 5   | 6.7 | 1  | 0  | 9 | 1  | 0   | 3   | 11  | 18.7 |
| FIU                  | 12/4/16  | -  | -   | -      | -    | -       | -DN  | NP - Suspe | ended | -   | -   | -   | -   | -  | -  | - | -  | -   | -   | -   | -    |
| vs. Seton Hall       | 12/12/16 | -  | -   | -      | -    | -       | -DN  | NP - Suspe | ended | -   | -   | -   | -   | -  | -  | - | -  | -   | -   | -   | -    |
| at USF               | 12/17/16 | -  | -   | -      | -    | -       | -DN  | NP - Suspe | ended | -   | -   | -   | -   | -  | -  | - | -  | -   | -   | -   | -    |
| Clemson              | 12/21/16 | -  | -   | -      | -    | -       | -DN  | NP - Suspe | ended | -   | -   | -   | -   | -  | -  | - | -  | -   | -   | -   | -    |
| Lander               | 12/27/16 | -  | -   | -      | -    | -       | -DN  | NP - Suspe | ended | -   | -   | -   | -   | -  | -  | - | -  | -   | -   | -   | -    |
| at Memphis           | 12/30/16 | -  | -   | -      | -    | -       | -DN  | NP - Suspe | ended | -   | -   | -   | -   | -  | -  | - | -  | -   | -   | -   | -    |
| at Georgia           | 1/4/17   | *  | 35  | 8-17   | .471 | 1-3     | .333 | 2-4        | .500  | 3   | 8   | 11  | 7.3 | 3  | 0  | 1 | 1  | 3   | 6   | 19  | 18.8 |
| Texas A&M            | 1/7/17   | *  | 35  | 6-16   | .375 | 1-6     | .167 | 3-4        | .750  | 5   | 2   | 7   | 7.2 | 0  | 0  | 2 | 1  | 0   | 5   | 16  | 18.4 |
| at Tennessee         | 1/11/17  | *  | 32  | 6-12   | .500 | 1-2     | .500 | 9-10       | .900  | 2   | 3   | 5   | 7.0 | 3  | 0  | 4 | 4  | 1   | 4   | 22  | 18.8 |
| Ole Miss             | 1/14/17  | *  | 32  | 3-10   | .300 | 0-2     | .000 | 4-6        | .667  | 4   | 4   | 8   | 7.1 | 2  | 0  | 3 | 3  | 0   | 2   | 10  | 18.0 |
| Florida              | 1/18/17  | *  | 32  | 5-11   | .455 | 1-2     | .500 | 9-13       | .692  | 2   | 3   | 5   | 6.9 | 3  | 0  | 1 | 1  | 0   | 2   | 20  | 18.2 |
| at Kentucky          | 1/21/17  | *  | 37  | 9-23   | .391 | 2-6     | .333 | 14-15      | .933  | 3   | 3   | 6   | 6.8 | 2  | 0  | 1 | 3  | 1   | 1   | 34  | 19.4 |
| Auburn               | 1/24/17  | *  | 27  | 6-12   | .500 | 5-7     | .714 | 5-5        | 1.000 | 1   | 7   | 8   | 6.9 | 3  | 0  | 5 | 4  | 2   | 2   | 22  | 19.6 |
| at Missouri          | 1/28/17  | *  | 31  | 4-15   | .267 | 1-7     | .143 | 7-7        | 1.000 | 2   | 9   | 11  | 7.2 | 2  | 0  | 2 | 2  | 1   | 2   | 16  | 19.3 |
| at LSU               | 2/1/17   | *  | 31  | 7-11   | .636 | 1-2     | .500 | 1-1        | 1.000 | 1   | 2   | 3   | 6.9 | 1  | 0  | 0 | 4  | 1   | 2   | 16  | 19.1 |
| Georgia              | 2/4/17   | *  | 37  | 6-17   | .353 | 4-7     | .571 | 2-4        | .500  | 3   | 4   | 7   | 6.9 | 3  | 0  | 2 | 1  | 0   | 3   | 18  | 19.1 |
| Alabama              | 2/7/17   | *  | 56  | 9-25   | .360 | 1-7     | .143 | 25-33      | .758  | 10  | 11  | 21  | 7.7 | 4  | 0  | 2 | 6  | 0   | 2   | 44  | 20.4 |
| at Mississippi State | 2/11/17  |    |     |        |      |         |      |            |       |     |     |     |     |    |    |   |    |     |     |     |      |
| Arkansas             | 2/15/17  |    |     |        |      |         |      |            |       |     |     |     |     |    |    |   |    |     |     |     |      |
| at Vanderbilt        | 2/18/17  |    |     |        |      |         |      |            |       |     |     |     |     |    |    |   |    |     |     |     |      |
| at Florida           | 2/21/17  |    |     |        |      |         |      |            |       |     |     |     |     |    |    |   |    |     |     |     |      |
| Tennessee            | 2/25/17  |    |     |        |      |         |      |            |       |     |     |     |     |    |    |   |    |     |     |     |      |
| Mississippi State    | 2/28/17  |    |     |        |      |         |      |            |       |     |     |     |     |    |    |   |    |     |     |     |      |
| at Ole Miss          | 3/4/17   |    |     |        |      |         |      |            |       |     |     |     |     |    |    |   |    |     |     |     |      |
| vs. SEC Tournamen    | t TBD    |    |     |        |      |         |      |            |       |     |     |     |     |    |    |   |    |     |     |     |      |
| vs. NCAA Tournam     | ent TBD  |    |     |        |      |         |      |            |       |     |     |     |     |    |    |   |    |     |     |     |      |

#### **CAREER STATISTICS**

|         |         |      |      | _   |      |      |     |      |      |     |     |      |     |     |     |     |     |    |     |     |     |     |      |      |
|---------|---------|------|------|-----|------|------|-----|------|------|-----|-----|------|-----|-----|-----|-----|-----|----|-----|-----|-----|-----|------|------|
| Season  | GP-GS   | Min  | Avg  | FG  | FGA  | Pct  | 3FG | 3FGA | Pct  | FT  | FTA | Pct  | Off | Def | Tot | Avg | PF  | FO | Ast | TO  | Blk | Stl | Pts  | Avg  |
| 2013-14 | 34-34   | 1007 | 29.6 | 143 | 370  | .386 | 37  | 100  | .370 | 131 | 178 | .736 | 48  | 91  | 139 | 4.1 | 100 | 2  | 101 | 106 | 21  | 40  | 454  | 13.4 |
| 2014-15 | 33-33   | 1011 | 30.6 | 114 | 335  | .340 | 38  | 142  | .268 | 101 | 141 | .716 | 50  | 111 | 161 | 4.9 | 83  | 3  | 73  | 71  | 11  | 43  | 367  | 11.1 |
| 2015-16 | 34-34   | 1125 | 33.1 | 144 | 377  | .382 | 46  | 138  | .333 | 123 | 161 | .764 | 39  | 124 | 163 | 4.8 | 66  | 0  | 130 | 77  | 16  | 50  | 457  | 13.4 |
| 2016-17 | 18-18   | 601  | 33.4 | 110 | 255  | .431 | 32  | 80   | .400 | 116 | 142 | .817 | 50  | 89  | 139 | 7.7 | 40  | 0  | 52  | 49  | 18  | 42  | 368  | 20.4 |
| Totals  | 119-119 | 3744 | 31.5 | 511 | 1337 | .382 | 153 | 460  | .333 | 471 | 622 | .757 | 187 | 415 | 602 | 5.1 | 289 | 5  | 356 | 303 | 66  | 175 | 1646 | 13.8 |

| Season | GP-GS | Min  | Avg  | FG         | FGA         | Pct  | 3FG | 3FGA | Pct  | FT  | FTA | Pct  | Off | Def | Tot | Avg | PF  | FO | Ast | TO  | Blk | Stl | Pts | Avg  |
|--------|-------|------|------|------------|-------------|------|-----|------|------|-----|-----|------|-----|-----|-----|-----|-----|----|-----|-----|-----|-----|-----|------|
| 2014   | 18-18 | 597  | 33.2 | 90         | 229         | .393 | 21  | 60   | .350 | 79  | 105 | .752 | 29  | 56  | 85  | 4.7 | 55  | 2  | 72  | 75  | 13  | 21  | 280 | 15.6 |
| 2015   | 18-18 | 578  | 32.1 | 55         | 180         | .306 | 23  | 83   | .277 | 58  | 76  | .763 | 24  | 52  | 76  | 4.2 | 47  | 2  | 39  | 44  | 3   | 19  | 191 | 10.6 |
| 2016   | 18-18 | 634  | 35.2 | 83         | 219         | .379 | 25  | 73   | .342 | 67  | 87  | .770 | 25  | 60  | 85  | 4.7 | 34  | 0  | 71  | 44  | 10  | 26  | 258 | 14.3 |
| 2017   | 11-11 | 384  | 34.9 | 69         | 169         | .408 | 18  | 51   | .353 | 81  | 102 | .794 | 36  | 56  | 92  | 8.4 | 26  | 0  | 23  | 30  | 9   | 31  | 237 | 21.5 |
| Totals | 65-65 | 2193 | 33.7 | <b>297</b> | <b>79</b> 7 | .373 | 87  | 267  | .326 | 285 | 370 | .770 | 114 | 224 | 338 | 5.2 | 162 | 4  | 205 | 193 | 35  | 97  | 966 | 14.9 |



#### **HOLLIMAN'S CAREER HIGHS**

Points

Career 4, vs. La Tech (Nov. 11, 2016) Season 4, vs. La Tech (Nov. 11, 2016)

Field Goals

Career 2, vs. La Tech (Nov. 11, 2016) Season 2, vs. La Tech (Nov. 11, 2016)

Field Goal Attempts

Career 2, vs. La Tech (Nov. 11, 2016) Season 2, vs. La Tech (Nov. 11, 2016)

3-Point Field Goals

Career Season

#### 3-Point Field Goal Attempts

Career -Season -**Free Throws** 

Career 2, at USF (Dec. 17, 2016) Season 2, at USF (Dec. 17, 2016)

Free Throw Attempts

Career 2, at USF (Dec. 17, 2016) Season 2, at USF (Dec. 17, 2016)

Rebounds

Career 2, 4x, last vs. Auburn (Jan. 24, 2017) Season 2, 4x, last vs. Auburn (Jan. 24, 2017)

Assists

Career 1, twice, last vs. Monmouth (Nov. 15, 2016) Season 1, twice, last vs. Monmouth (Nov. 15, 2016)

Blocks

Career 1, vs. Vermont (Dec. 1, 2016) Season 1, vs. Vermont (Dec. 1, 2016)

Steals
Career
Season

Minutes Played

Career 14, vs. La Tech (Nov. 11, 2016) Season 14, vs. La Tech (Nov. 11, 2016)

## **#31 JARRELL HOLLIMAN**

R-JUNIOR | FORWARD | 6'7" | 206 | 2 LETTERS
ALPHARETTA, GA./ALPHARETTA/ELMHURST COLLEGE

#### **SEASON NOTABLES**

- Tallied three points in eight minutes in the exhibition win vs. Newberry
- Scored the first points of his Gamecock career and played a career high 14 minutes in season opener vs. La Tech (Nov. 11)
- Collected a rebound in 12 minutes vs. Holy Cross (Nov. 13)
- Pulled down two rebounds in nine minutes in OT win vs. Monmouth (Nov. 15)
- $\bullet$  Played eight minutes and snagged one rebound in win vs. SC State (Nov. 18)
- Saw three minutes of action and logged one block (first of career) in win vs. Vermont (Dec. 1)
- Had two rebounds in three minutes in win vs. FIU (Dec. 4)
- Logged two minutes in loss vs. Seton Hall at Madison Square Garden (Dec. 12)
- Saw 10 minutes of action off the bench in win at USF (Dec. 17), hit two free throws (first of his career) early in the second half to log first points since season-opener
- Played five minutes off the bench and grabbed two rebounds in loss vs. Clemson (Dec. 21)
- Made SEC debut in loss at No. 5/5 Kentucky (Jan. 21), playing 10 minutes off the bench
- Had two points and two rebounds in blowout win vs. Auburn (Jan. 24)

#### 2016-17

| Opponent             | Date     | GS | Min | FG-FGA | Pct   | 3FG-FGA | Pct  | FT-FTA   | Pct    | Off    | Def | Tot | Avg | PF | FO | A | TO | Blk | Stl | Pts | Avg |
|----------------------|----------|----|-----|--------|-------|---------|------|----------|--------|--------|-----|-----|-----|----|----|---|----|-----|-----|-----|-----|
| Louisiana Tech       | 11/11/16 |    | 14  | 2-2    | 1.000 | 0-0     | .000 | 0-0      | .000   | 0      | 0   | 0   | 0.0 | 2  | 0  | 1 | 0  | 0   | 0   | 4   | 4.0 |
| Holy Cross           | 11/13/16 |    | 12  | 0-1    | .000  | 0-0     | .000 | 0-0      | .000   | 1      | 0   | 1   | 0.5 | 2  | 0  | 0 | 0  | 0   | 0   | 0   | 2.0 |
| Monmouth             | 11/15/16 |    | 9   | 0-0    | .000  | 0-0     | .000 | 0-0      | .000   | 1      | 1   | 2   | 1.0 | 2  | 0  | 1 | 0  | 0   | 0   | 0   | 1.3 |
| SC State             | 11/18/16 |    | 8   | 0-1    | .000  | 0-0     | .000 | 0-0      | .000   | 0      | 1   | 1   | 1.0 | 2  | 0  | 0 | 0  | 0   | 0   | 0   | 1.0 |
| Michigan             | 11/23/16 | -  | -   | -      | -     | -       | -DN  | P - Coac | hes De | cision | -   | -   | -   | -  | -  | - | -  | -   | -   | -   | -   |
| vs. Syracuse         | 11/26/16 | -  | -   | -      | -     | -       | -DN  | P - Coac | hes De | cision | -   | -   | -   | -  | -  | - | -  | -   | -   | -   | -   |
| Vermont              | 12/1/16  |    | 3   | 0-0    | .000  | 0-0     | .000 | 0-0      | .000   | 0      | 0   | 0   | 0.8 | 0  | 0  | 0 | 0  | 1   | 0   | 0   | 0.8 |
| FIU                  | 12/4/16  |    | 3   | 0-0    | .000  | 0-0     | .000 | 0-0      | .000   | 0      | 2   | 2   | 1.0 | 0  | 0  | 0 | 1  | 0   | 0   | 0   | 0.7 |
| vs. Seton Hall       | 12/12/16 |    | 2   | 0-0    | .000  | 0-0     | .000 | 0-0      | .000   | 0      | 0   | 0   | 0.9 | 0  | 0  | 0 | 0  | 0   | 0   | 0   | 0.6 |
| at USF               | 12/17/16 |    | 10  | 0-1    | .000  | 0-0     | .000 | 2-2      | 1.000  | 0      | 0   | 0   | 0.8 | 3  | 0  | 0 | 0  | 0   | 0   | 2   | 0.8 |
| Clemson              | 12/21/16 |    | 5   | 0-1    | .000  | 0-0     | .000 | 0-0      | .000   | 0      | 2   | 2   | 0.9 | 0  | 0  | 0 | 0  | 0   | 0   | 0   | 0.7 |
| Lander               | 12/27/16 |    | 3   | 0-0    | .000  | 0-0     | .000 | 0-0      | .000   | 0      | 0   | 0   | 0.8 | 0  | 0  | 0 | 0  | 0   | 0   | 0   | 0.6 |
| at Memphis           | 12/30/16 |    | 1   | 0-0    | .000  | 0-0     | .000 | 0-0      | .000   | 0      | 0   | 0   | 0.7 | 0  | 0  | 0 | 0  | 0   | 0   | 0   | 0.5 |
| at Georgia           | 1/4/17   | -  | -   | -      | -     | -       | -DN  | P - Coac | hes De | cision | -   | -   | -   | -  | -  | - | -  | -   | -   | -   | -   |
| Texas A&M            | 1/7/17   | -  | -   | -      | -     | -       | -DN  | P - Coac | hes De | cision | -   | -   | -   | -  | -  | - | -  | -   | -   | -   | -   |
| at Tennessee         | 1/11/17  | -  | -   | -      | -     | -       | -DN  | P - Coac | hes De | cision | -   | -   | -   | -  | -  | - | -  | -   | -   | -   | -   |
| Ole Miss             | 1/14/17  | -  | -   | -      | -     | -       | -DN  | P - Coac | hes De | cision | -   | -   | -   | -  | -  | - | -  | -   | -   | -   | -   |
| Florida              | 1/18/17  | -  | -   | -      | -     | -       | -DN  | P - Coac | hes De | cision | -   | -   | -   | -  | -  | - | -  | -   | -   | -   | -   |
| at Kentucky          | 1/21/17  |    | 10  | 0-0    | .000  | 0-0     | .000 | 0-0      | .000   | 0      | 0   | 0   | 0.7 | 3  | 0  | 0 | 0  | 0   | 0   | 0   | 0.5 |
| Auburn               | 1/24/17  |    | 5   | 1-1    | 1.000 | 0-0     | .000 | 0-0      | .000   | 2      | 0   | 2   | 0.8 | 1  | 0  | 0 | 1  | 0   | 0   | 2   | 0.6 |
| at Missouri          | 1/28/17  | -  | -   | -      | -     | -       | -DN  | P - Coac | hes De | cision | -   | -   | -   | -  | -  | - | -  | -   | -   | -   | -   |
| at LSU               | 2/1/17   | -  | -   | -      | -     | -       | -DN  | P - Coac | hes De | cision | -   | -   | -   | -  | -  | - | -  | -   | -   | -   | -   |
| Georgia              | 2/4/17   | -  | -   | -      | -     | -       | -DN  | P - Coac | hes De | cision | -   | -   | -   | -  | -  | - | -  | -   | -   | -   | -   |
| Alabama              | 2/7/17   | -  | -   | -      | -     | -       | -DN  | P - Coac | hes De | cision | -   | -   | -   | -  | -  | - | -  | -   | -   | -   | -   |
| at Mississippi State | 2/11/17  |    |     |        |       |         |      |          |        |        |     |     |     |    |    |   |    |     |     |     |     |
| Arkansas             | 2/15/17  |    |     |        |       |         |      |          |        |        |     |     |     |    |    |   |    |     |     |     |     |
| at Vanderbilt        | 2/18/17  |    |     |        |       |         |      |          |        |        |     |     |     |    |    |   |    |     |     |     |     |
| at Florida           | 2/21/17  |    |     |        |       |         |      |          |        |        |     |     |     |    |    |   |    |     |     |     |     |
| Tennessee            | 2/25/17  |    |     |        |       |         |      |          |        |        |     |     |     |    |    |   |    |     |     |     |     |
| Mississippi State    | 2/28/17  |    |     |        |       |         |      |          |        |        |     |     |     |    |    |   |    |     |     |     |     |
| at Ole Miss          | 3/4/17   |    |     |        |       |         |      |          |        |        |     |     |     |    |    |   |    |     |     |     |     |
| vs. SEC Tournament   | TBD      |    |     |        |       |         |      |          |        |        |     |     |     |    |    |   |    |     |     |     |     |
| vs. NCAA Tourname    | nt TBD   |    |     |        |       |         |      |          |        |        |     |     |     |    |    |   |    |     |     |     |     |

#### **CAREER STATISTICS**

| Season  | GP-GS | Min | Avg | FG | FGA | Pct  | 3FG | 3FGA | Pct  | FT | FTA | Pct  | Off | Def | Tot | Avg | PF | FO | Ast | TO | Blk | Stl | Pts | Avg |
|---------|-------|-----|-----|----|-----|------|-----|------|------|----|-----|------|-----|-----|-----|-----|----|----|-----|----|-----|-----|-----|-----|
| 2015-16 | 4-0   | 9   | 2.3 | 0  | 0   | .000 | 0   | 0    | .000 | 0  | 0   | .000 | 0   | 0   | 0   | 0.0 | 1  | 0  | 0   | 1  | 0   | 0   | 0   | 0.0 |
| 2016-17 | 13-0  | 85  | 6.5 | 3  | 7   | .429 | 0   | 0    | .000 | 2  | 2 1 | .000 | 4   | 6   | 10  | 0.8 | 16 | 0  | 2   | 2  | 1   | 0   | 8   | 0.6 |
| Totals  | 17-0  | 94  | 5.5 | 3  | 7   | .429 | 0   | 0    | .000 | 2  | 21  | .000 | 4   | 6   | 10  | 0.6 | 17 | 0  | 2   | 3  | 1   | 0   | 8   | 0.5 |

| Season | GP-GS | Min | Avg | FG | FGA Pct | 3FG | 3FGA | Pct  | FT | FTA | Pct  | Off | Def | Tot | Avg | PF | FO | Ast | TO | Blk | Stl | Pts | Avg |
|--------|-------|-----|-----|----|---------|-----|------|------|----|-----|------|-----|-----|-----|-----|----|----|-----|----|-----|-----|-----|-----|
| 2016   | 2-0   | 15  | 7.5 | 1  | 11.000  | 0   | 0    | .000 | 0  | 0   | .000 | 2   | 0   | 2   | 1.0 | 4  | 0  | 0   | 1  | 0   | 0   | 2   | 1.0 |



### **TUT'S SEASON HIGHS**

#### **Points**

4, twice, last at LSU (Feb. 1, 2017)

#### Field Goals

2, twice, last at LSU (Feb. 1, 2017)

#### Field Goal Attempts

5, vs. La Tech (Nov. 11, 2016)

#### 3-Point Field Goals

\_\_\_\_\_\_

#### 3-Point Field Goal Attempts

1, vs. La Tech (Nov. 11, 2016)

#### Free Throws

Free Throw Attempts

#### Rebounds

6, vs. La Tech (Nov. 11, 2016)

#### **Assists**

1, twice, last at USF (Dec. 17, 2016) **Blocks** 

#### 1 2

1, 3x, last vs. Lander (Dec. 27, 2016) **Steals** 

#### 1, twice, last at USF (Dec. 17, 2016)

utes

#### Minutes

19, vs. La Tech (Nov. 11, 2016)

## **#14 RAN TUT**

JUNIOR | FORWARD | 6'9" | 210 | TRANSFER
MELBOURNE, AUSTRALIA/EDISON ACADEMY/MONROE COLLEGE

#### **SEASON NOTABLES**

- DNP in the exhibition vs. Newberry due to a knee injury
- Scored four points off the bench, pulling down six rebounds in opener vs. La Tech (Nov. 11)
- Collected three rebounds, with a block and a steal in eight minutes off the bench vs. Holy Cross (Nov. 13)
- Recorded two points and three rebonds off the bench in win vs. SC State (Nov. 18)
- Had two rebounds in three minutes of action in win vs. Vermont (Dec. 1)
- Played four minutes off the bench and logged an assist and a steal in win at USF (Dec. 17)
- Made SEC debut in win at Tennessee (Jan. 11) and saw three minutes of action off the bench at the end of the first half
- Had two points in blowout win vs. Auburn (Jan. 24)
- Scored four points in three minutes at LSU (Feb. 1)

#### 2016-17

| Opponent             | Date     | GS | Min | FG-FGA | Pct  | 3FG-FGA | Pct  | FT-FTA    | Pct     | Off    | Def | Tot | Avg | PF | FO | A | TO | Blk | Stl | Pts | Avg |
|----------------------|----------|----|-----|--------|------|---------|------|-----------|---------|--------|-----|-----|-----|----|----|---|----|-----|-----|-----|-----|
| Louisiana Tech       | 11/11/16 |    | 19  | 2-5    | .400 | 0-1     | .000 | 0-0       | .000    | 2      | 4   | 6   | 6.0 | 0  | 0  | 1 | 0  | 1   | 1   | 4   | 4.0 |
| Holy Cross           | 11/13/16 |    | 8   | 0-0    | .000 | 0-0     | .000 | 0-0       | .000    | 0      | 3   | 3   | 4.5 | 0  | 0  | 0 | 0  | 1   | 1   | 0   | 2.0 |
| Monmouth             | 11/15/16 | -  | -   | -      | -    | -       | -DN  | P - Coacl | nes Dec | ision  | -   | -   | -   | -  | -  | - | -  | -   | -   | -   | -   |
| SC State             | 11/18/16 |    | 7   | 1-2    | .500 | 0-0     | .000 | 0-0       | .000    | 1      | 2   | 3   | 4.0 | 0  | 0  | 0 | 0  | 0   | 0   | 2   | 2.0 |
| Michigan             | 11/23/16 |    | 1   | 0-0    | .000 | 0-0     | .000 | 0-0       | .000    | 0      | 0   | 0   | 3.0 | 0  | 0  | 0 | 0  | 0   | 0   | 0   | 1.5 |
| vs. Syracuse         | 11/26/16 | -  | -   | -      | -    | -       | -DN  | P - Coacl | nes Dec | cision | -   | -   | -   | -  | -  | - | -  | -   | -   | -   | -   |
| Vermont              | 12/1/16  |    | 3   | 0-1    | .000 | 0-0     | .000 | 0-0       | .000    | 0      | 2   | 2   | 2.8 | 0  | 0  | 0 | 0  | 0   | 0   | 0   | 1.2 |
| FIU                  | 12/4/16  | -  | -   | -      | -    | -       | -DN  | P - Coacl | nes Dec | cision | -   | -   | -   | -  | -  | - | -  | -   | -   | -   | -   |
| vs. Seton Hall       | 12/12/16 | -  | -   | -      | -    | -       | -DN  | P - Coacl | nes Dec | ision  | -   | -   | -   | -  | -  | - | -  | -   | -   | -   | -   |
| at USF               | 12/17/16 |    | 4   | 0-1    | .000 | 0-0     | .000 | 0-0       | .000    | 0      | 0   | 0   | 2.3 | 1  | 0  | 1 | 0  | 0   | 1   | 0   | 1.0 |
| Clemson              | 12/21/16 | -  | -   | -      | -    | -       | -DN  | P - Coacl | nes Dec | ision  | -   | -   | -   | -  | -  | - | -  | -   | -   | -   | -   |
| Lander               | 12/27/16 |    | 3   | 0-0    | .000 | 0-0     | .000 | 0-0       | .000    | 1      | 0   | 1   | 2.1 | 0  | 0  | 0 | 0  | 1   | 0   | 0   | 0.9 |
| at Memphis           | 12/30/16 | -  | -   | -      | -    | -       | -DN  | P - Coacl | nes Dec | cision | -   | -   | -   | -  | -  | - | -  | -   | -   | -   | -   |
| at Georgia           | 1/4/17   | -  | -   | -      | -    | -       | -DN  | P - Coacl | nes Dec | ision  | -   | -   | -   | -  | -  | - | -  | -   | -   | -   | -   |
| Texas A&M            | 1/7/17   | -  | -   | -      | -    | -       | -DN  | P - Coacl | nes Dec | ision  | -   | -   | -   | -  | -  | - | -  | -   | -   | -   | -   |
| at Tennessee         | 1/11/17  |    | 3   | 0-0    | .000 | 0-0     | .000 | 0-0       | .000    | 0      | 0   | 0   | 1.9 | 0  | 0  | 0 | 0  | 0   | 0   | 0   | 0.8 |
| Ole Miss             | 1/14/17  |    | 5   | 0-0    | .000 | 0-0     | .000 | 0-0       | .000    | 0      | 0   | 0   | 1.7 | 1  | 0  | 0 | 1  | 0   | 0   | 0   | 0.7 |
| Florida              | 1/18/17  | -  | -   | -      | -    | -       | -DN  | P - Coacl | nes Dec | cision | -   | -   | -   | -  | -  | - | -  | -   | -   | -   | -   |
| at Kentucky          | 1/21/17  | -  | -   | -      | -    | -       | -DN  | P - Coacl | nes Dec | ision  | -   | -   | -   | -  | -  | - | -  | -   | -   | -   | -   |
| Auburn               | 1/24/17  |    | 4   | 1-3    | .333 | 0-0     | .000 | 0-0       | .000    | 0      | 0   | 0   | 1.5 | 1  | 0  | 0 | 0  | 0   | 0   | 2   | 0.8 |
| at Missouri          | 1/28/17  | -  | -   | -      | -    | -       | -DN  | P - Coacl | nes Dec | ision  | -   | -   | -   | -  | -  | - | -  | -   | -   | -   | -   |
| at LSU               | 2/1/17   |    | 3   | 2-3    | .667 | 0-0     | .000 | 0-0       | .000    | 0      | 0   | 0   | 1.4 | 0  | 0  | 0 | 0  | 0   | 0   | 4   | 1.1 |
| Georgia              | 2/4/17   | -  | -   | -      | -    | -       | -DN  | P - Coacl | nes Dec | cision | -   | -   | -   | -  | -  | - | -  | -   | -   | -   | -   |
| Alabama              | 2/7/17   | -  | -   | -      | -    | -       | -DN  | P - Coacl | nes Dec | cision | -   | -   | -   | -  | -  | - | -  | -   | -   | -   | -   |
| at Mississippi State | 2/11/17  |    |     |        |      |         |      |           |         |        |     |     |     |    |    |   |    |     |     |     |     |
| Arkansas             | 2/15/17  |    |     |        |      |         |      |           |         |        |     |     |     |    |    |   |    |     |     |     |     |
| at Vanderbilt        | 2/18/17  |    |     |        |      |         |      |           |         |        |     |     |     |    |    |   |    |     |     |     |     |
| at Florida           | 2/21/17  |    |     |        |      |         |      |           |         |        |     |     |     |    |    |   |    |     |     |     |     |
| Tennessee            | 2/25/17  |    |     |        |      |         |      |           |         |        |     |     |     |    |    |   |    |     |     |     |     |
| Mississippi State    | 2/28/17  |    |     |        |      |         |      |           |         |        |     |     |     |    |    |   |    |     |     |     |     |
| at Ole Miss          | 3/4/17   |    |     |        |      |         |      |           |         |        |     |     |     |    |    |   |    |     |     |     |     |
| vs. SEC Tournament   | TBD      |    |     |        |      |         |      |           |         |        |     |     |     |    |    |   |    |     |     |     |     |
| vs. NCAA Tourname    | nt TBD   |    |     |        |      |         |      |           |         |        |     |     |     |    |    |   |    |     |     |     |     |

#### **CAREER STATISTICS**

| Season  | GP-GS | Min | Avg | FG | FGA | Pct  | 3FG 3FGA | Pct  | FT | FTA | Pct  | Off | Def | Tot | Avg | PF | FO | Ast | TO | Blk | Stl | Pts | Avg |
|---------|-------|-----|-----|----|-----|------|----------|------|----|-----|------|-----|-----|-----|-----|----|----|-----|----|-----|-----|-----|-----|
| 2016-17 | 11-0  | 60  | 5.5 | 6  | 15  | .400 | 0        | .000 | 0  | 0   | .000 | 4   | 11  | 15  | 1.4 | 3  | 0  | 2   | 1  | 3   | 3   | 12  | 1.1 |

| Season | GP-GS | Min | Avg | FG | FGA | Pct  | 3FG | 3FGA | Pct  | FT | FTA | Pct  | Off | Def | Tot | Avg | PF | FO | Ast | TO | Blk | Stl | Pts | Avg |
|--------|-------|-----|-----|----|-----|------|-----|------|------|----|-----|------|-----|-----|-----|-----|----|----|-----|----|-----|-----|-----|-----|
| 2017   | 4-0   | 15  | 3.8 | 3  | 6   | .500 | 0   | 0    | .000 | 0  | 0   | .000 | 0   | 0   | 0   | 0.0 | 2  | 0  | 0   | 1  | 0   | 0   | 6   | 1.5 |



## HOLDEN'S CAREER HIGHS Points

-

Field Goals

Field Goal Attempts

3-Point Field Goals

3-Point Field Goal Attempts

Free Throws

Free Throw Attempts

Rebounds

Assists

Blocks

\_

Steals

Minutes

## **#1 KORY HOLDEN**

JUNIOR | GUARD | 6'1" | 181 | 2 LETTERS SALISBURY, MD./DELAWARE

#### **SEASON NOTABLES**

• Transfer from Delaware in the offseason, and is not eligible to play in 2016-17 due to NCAA transfer rules

## **CAREER STATISTICS (AT DELAWARE)**

| Season  | GP-GS | Min  | Avg  | FG  | FGA | Pct  | 3FG | 3FGA | Pct  | FT  | FTA | Pct  | Off | Def | Tot | Avg | PF  | FO | Ast | TO  | Blk | Stl | Pts | Avg  |
|---------|-------|------|------|-----|-----|------|-----|------|------|-----|-----|------|-----|-----|-----|-----|-----|----|-----|-----|-----|-----|-----|------|
| 2014-15 | 29-28 | 990  | 34.1 | 117 | 296 | .395 | 24  | 64   | .375 | 102 | 135 | .756 | 16  | 74  | 90  | 3.1 | 58  | 2  | 144 | 95  | 4   | 16  | 360 | 12.4 |
| 2015-16 | 30-27 | 1088 | 36.3 | 181 | 459 | .394 | 69  | 178  | .388 | 101 | 127 | .795 | 16  | 75  | 91  | 3.0 | 62  | 0  | 126 | 88  | 2   | 12  | 532 | 17.7 |
| Totale  | 50.55 | 2070 | 25.2 | 200 | 755 | 205  | 0.2 | 2/2  | 20/  | 205 | 262 | 792  | 22  | 1/0 | 101 | 2 1 | 120 | 2  | 270 | 102 | 6   | 20  | 902 | 15 1 |



#### **BLANTON'S CAREER HIGHS**

#### **Points**

Career 12, at Kentucky (Jan. 21, 2017) Season 12, at Kentucky (Jan. 21, 2017)

#### Field Goals

Career 5, at Kentucky (Jan. 21, 2017) Season 5, at Kentucky (Jan. 21, 2017)

#### Field Goal Attempts

Career 6, at Kentucky (Jan. 21, 2017) Season 6, at Kentucky (Jan. 21, 2017)

#### 3-Point Field Goals

Career 2, twice, last at Kentucky (Jan. 21, 2017)
Season 2, at Kentucky (Jan. 21, 2017)

#### 3-Point Field Goal Attempts

Career 2, 5x, last at Missouri (Jan. 28, 2017) Season 2, 4x, last at Missouri (Jan. 28, 2017)

#### Free Throws

Career 2, twice, last vs. Francis Marion (Dec. 30, 2015) Season 1, vs. Monmouth (Nov. 15, 2016)

#### Free Throw Attempts

Career 2, 3x, last vs. Monmouth (Nov. 15, 2016) Season 2, vs. Monmouth (Nov. 15, 2016)

#### Rebounds

Career 4, twice, last vs. Auburn (Jan. 24, 2017) Season 4, twice, last vs. Auburn (Jan. 24, 2017)

#### Assists

Career 1, 4x, last at Missouri (Jan. 28, 2017) Season 1, twice, last at Missouri (Jan. 28, 2017)

## Blocks

Career -Season -**Steals** 

Career 1, 8x, last at LSU (Feb. 1, 2017) Season 1, 6x, last at LSU (Feb. 1, 2017)

#### Minutes Played

Career 18, at Missouri (Jan. 28, 2017) Season 18, at Missouri (Jan. 28, 2017)

## **#5 TEMARCUS BLANTON**

R-SOPHOMORE | GUARD | 6'5" | 206 | 1 LETTER LOCUST GROVE, GA./LUELLA

#### **SEASON NOTABLES**

- Scored eight points in 13 minutes in the exhibition win vs. Newberry
- Hit a 3 off the bench in win vs. Holy Cross (Nov. 13), for his first points of the season
- Four points and four rebounds in OT win over Monmouth (Nov. 15)
- Tallied two points in four minutes in win vs. No. 18/16 Syracuse (Nov. 26)
- Played two minutes in win at Georgia (Jan. 4), was his first game action after missing seven straight contests with a groin injury
- Posted a new career-high for minutes (11) in win at Tennessee (Jan. 11), had a steal, an assist and a rebound
- Pulled down three rebounds in seven minutes in win vs. Ole Mis (Jan. 14)
- Scored career-high 12 points in just nine minutes off the bench in loss at No. 5/5 Kentucky (Jan. 21), went 5-for-6 from the field and 2-2 from the 3-point line
- $\bullet$  Grabbed four rebounds to match a career-high in blowout win vs. Auburn (Jan. 24)
- Played career-high 18 minutes in win at Mizzou (Jan. 28)

#### 2016-17

| Opponent             | Date     | GS | Min | FG-FGA | Pct   | 3FG-FGA |       | FT-FTA    |          | Off   | Def | Tot | Avg | PF | FO | A | TO | Blk | Stl | Pts | Avg |
|----------------------|----------|----|-----|--------|-------|---------|-------|-----------|----------|-------|-----|-----|-----|----|----|---|----|-----|-----|-----|-----|
|                      | 11/11/16 | -  | -   | -      | -     | -       |       | P - Coac  |          |       | -   | -   | -   | -  | -  | - | -  | -   | -   | -   | -   |
|                      | 11/13/16 |    | 3   | 1-1    | 1.000 | 1-1     | 1.000 | 0-0       | .000     | 0     | 1   | 1   | 1.0 | 0  | 0  | 0 | 0  | 0   | 0   | 3   | 3.0 |
| Monmouth             | 11/15/16 |    | 7   | 1-3    | .333  | 1-2     | .500  | 1-2       | .500     | 1     | 3   | 4   | 2.5 | 0  | 0  | 0 | 1  | 0   | 0   | 4   | 3.5 |
| SC State             | 11/18/16 | -  | -   | -      | -     | -       |       | P - Abdo  |          |       | -   | -   | -   | -  | -  | - | -  | -   | -   | -   | -   |
| Michigan             | 11/23/16 | -  | -   | -      | -     | -       |       | P - Abdo  |          | train | -   | -   | -   | -  | -  | - | -  | -   | -   | -   | -   |
| vs. Syracuse         | 11/26/16 |    | 4   | 1-1    | 1.000 | 0-0     | .000  | 0-0       | .000     | 0     | 0   | 0   | 1.7 | 0  | 0  | 0 | 0  | 0   | 0   | 2   | 3.0 |
| Vermont              | 12/1/16  | -  | -   | -      | -     | -       |       | P - Groin |          | -     | -   | -   | -   | -  | -  | - | -  | -   | -   | -   | -   |
| FIU                  | 12/4/16  | -  | -   | -      | -     | -       | -DNI  | P - Groin | 1 Strain | -     | -   | -   | -   | -  | -  | - | -  | -   | -   | -   | -   |
| vs. Seton Hall       | 12/12/16 | -  | -   | -      | -     | -       | -DNI  | P - Groin | Strain   | -     | -   | -   | -   | -  | -  | - | -  | -   | -   | -   | -   |
| at USF               | 12/17/16 | -  | -   | -      | -     | -       |       | P - Groin |          | -     | -   | -   | -   | -  | -  | - | -  | -   | -   | -   | -   |
| Clemson              | 12/21/16 | -  | -   | -      | -     | -       | -DNI  | P - Groin | Strain   | -     | -   | -   | -   | -  | -  | - | -  | -   | -   | -   | -   |
| Lander               | 12/27/16 | -  | -   | -      | -     | -       | -DNI  | P - Groin | Strain   | -     | -   | -   | -   | -  | -  | - | -  | -   | -   | -   | -   |
| at Memphis           | 12/30/16 | -  | -   | -      | -     | -       | -DNI  | P - Groin | Strain   | -     | -   | -   | -   | -  | -  | - | -  | -   | -   | -   | -   |
| at Georgia           | 1/4/17   |    | 2   | 0-0    | .000  | 0-0     | .000  | 0-0       | .000     | 0     | 0   | 0   | 1.3 | 1  | 0  | 0 | 0  | 0   | 0   | 0   | 2.3 |
| Texas A&M            | 1/7/17   |    | 4   | 0-0    | .000  | 0-0     | .000  | 0-0       | .000     | 0     | 0   | 0   | 1.0 | 0  | 0  | 0 | 1  | 0   | 0   | 0   | 1.8 |
| at Tennessee         | 1/11/17  |    | 11  | 0-2    | .000  | 0-0     | .000  | 0-0       | .000     | 1     | 0   | 1   | 1.0 | 3  | 0  | 1 | 0  | 0   | 1   | 11  | 1.5 |
| Ole Miss             | 1/14/17  |    | 7   | 0-1    | .000  | 0-0     | .000  | 0-0       | .000     | 0     | 3   | 3   | 1.3 | 0  | 0  | 0 | 1  | 0   | 1   | 0   | 1.3 |
| Florida              | 1/18/17  |    | 2   | 0-0    | .000  | 0-0     | .000  | 0-0       | .000     | 0     | 0   | 0   | 1.1 | 0  | 0  | 0 | 0  | 0   | 0   | 0   | 1.1 |
| at Kentucky          | 1/21/17  |    | 9   | 5-6    | .833  | 2-2     | 1.000 | 0-0       | .000     | 1     | 0   | 1   | 1.1 | 0  | 0  | 0 | 0  | 0   | 1   | 12  | 2.3 |
| Auburn               | 1/24/17  |    | 11  | 0-2    | .000  | 0-2     | .000  | 1-4       | .250     | 3     | 1   | 4   | 1.4 | 1  | 0  | 0 | 0  | 0   | 1   | 1   | 2.2 |
| at Missouri          | 1/28/17  |    | 18  | 1-3    | .333  | 0-2     | .000  | 0-0       | .000     | 0     | 2   | 2   | 1.5 | 2  | 0  | 1 | 1  | 0   | 1   | 2   | 2.2 |
| at LSU               | 2/1/17   |    | 10  | 0-0    | .000  | 0-0     | .000  | 0-0       | .000     | 1     | 1   | 2   | 1.5 | 2  | 0  | 0 | 0  | 0   | 1   | 0   | 2.0 |
| Georgia              | 2/4/17   |    | 2   | 0-0    | .000  | 0-0     | .000  | 0-0       | .000     | 0     | 0   | 0   | 1.4 | 0  | 0  | 0 | 0  | 0   | 0   | 0   | 1.8 |
| Alabama              | 2/7/17   |    | 12  | 0-2    | .000  | 0-2     | .000  | 2-2       | 1.000    | 1     | 2   | 3   | 1.5 | 0  | 0  | 0 | 0  | 0   | 0   | 2   | 1.9 |
| at Mississippi State | 2/11/17  |    |     |        |       |         |       |           |          |       |     |     |     |    |    |   |    |     |     |     |     |
| Arkansas             | 2/15/17  |    |     |        |       |         |       |           |          |       |     |     |     |    |    |   |    |     |     |     |     |
| at Vanderbilt        | 2/18/17  |    |     |        |       |         |       |           |          |       |     |     |     |    |    |   |    |     |     |     |     |
| at Florida           | 2/21/17  |    |     |        |       |         |       |           |          |       |     |     |     |    |    |   |    |     |     |     |     |
| Tennessee            | 2/25/17  |    |     |        |       |         |       |           |          |       |     |     |     |    |    |   |    |     |     |     |     |
| Mississippi State    | 2/28/17  |    |     |        |       |         |       |           |          |       |     |     |     |    |    |   |    |     |     |     |     |
| at Ole Miss          | 3/4/17   |    |     |        |       |         |       |           |          |       |     |     |     |    |    |   |    |     |     |     |     |
| vs. SEC Tournament   | TBD      |    |     |        |       |         |       |           |          |       |     |     |     |    |    |   |    |     |     |     |     |
| vs. NCAA Tourname    |          |    |     |        |       |         |       |           |          |       |     |     |     |    |    |   |    |     |     |     |     |

#### **CAREER STATISTICS**

| Season  | GP-GS | Min | Avg | FG | FGA | Pct  | 3FG | 3FGA | Pct  | FT | FTA | Pct  | Off | Def | Tot | Avg | PF | FO | Ast | TO | Blk | Stl | Pts | Avg |
|---------|-------|-----|-----|----|-----|------|-----|------|------|----|-----|------|-----|-----|-----|-----|----|----|-----|----|-----|-----|-----|-----|
| 2015-16 | 8-0   | 32  | 4.0 | 3  | 8   | .375 | 2   | 4    | .500 | 4  | 4 1 | .000 | 2   | 3   | 5   | 0.6 | 4  | 0  | 2   | 1  | 0   | 2   | 12  | 1.5 |
| 2016-17 | 14-0  | 102 | 7.3 | 9  | 21  | .429 | 4   | 11   | .364 | 4  | 8   | .500 | 8   | 13  | 21  | 1.5 | 9  | 0  | 2   | 4  | 0   | 6   | 26  | 1.9 |
| Totale  | 22-0  | 134 | 6.1 | 12 | 20  | 414  | 6   | 15   | 400  | Q  | 12  | 667  | 10  | 16  | 26  | 12  | 13 | 0  | 4   | 5  | Λ   | Q   | 38  | 17  |

| Season | GP-GS | Min | Avg | FG | FGA Pc  | 3FG | 3FGA | Pct  | FT | FTA | Pct  | Off | Def | Tot | Avg | PF | FO | Ast | TO | Blk | Stl | Pts | Avg |
|--------|-------|-----|-----|----|---------|-----|------|------|----|-----|------|-----|-----|-----|-----|----|----|-----|----|-----|-----|-----|-----|
| 2016   | 1-0   | 3   | 3.0 | 1  | 11.000  | 0   | 0    | .000 | 0  | 0   | .000 | 0   | 0   | 0   | 0.0 | 0  | 0  | 0   | 0  | 0   | 0   | 2   | 2.0 |
| 2017   | 11-0  | 88  | 8.0 | 6  | 16 .375 | 2   | 8    | .250 | 3  | 6   | .500 | 7   | 9   | 16  | 1.5 | 9  | 0  | 2   | 3  | 0   | 6   | 17  | 1.5 |
| Totals | 12-0  | 91  | 7.6 | 7  | 17 .412 | . 2 | 8    | .250 | 3  | 6   | .500 | 7   | 9   | 16  | 1.3 | 9  | 0  | 2   | 3  | 0   | 6   | 19  | 1.6 |



## GRAVETT'S SEASON HIGHS

13, at Tennessee (Jan. 11, 2017)

#### Field Goals

4, at Tennessee (Jan. 11, 2017)

#### Field Goal Attempts

8, at Tennessee (Jan. 11, 2017)

#### **3-Point Field Goals**

2, 4x, last at Tennessee (Jan. 11, 2017)

#### 3-Point Field Goal Attempts

5, vs. Seton Hall (Dec. 12, 2016)

#### Free Throws

3, twice, last at Georgia (Jan. 4, 2017)

#### Free Throw Attempts

3, twice, last at Georgia (Jan. 4, 2017)

#### Rebounds

4, vs. Michigan (Nov. 23, 2016)

#### Assists

5, vs. Lander (Dec. 27, 2016)

## Blocks

1, vs. Lander (Dec. 27, 2016)

#### Steals

2, vs. Syracuse (Nov. 26, 2016)

#### Minutes

29, twice, last vs. Alabama (Feb. 7, 2017)

## **#2 HASSANI GRAVETT**

R-SOPHOMORE | GUARD | 6'1" | 183 | TRANSFER VILLA RICA, GA./ALEXANDER/PENSACOLA STATE COLLEGE

#### **SEASON NOTABLES**

- Scored four points with three assists in the exhibition win vs. Newberry
- High scorer off the bench with seven points, adding a pair of assists in 24 minutes vs. La Tech in season opener (Nov. 11)
- Scored four points, dishing four assists with a steal in win vs. Holy Cross (Nov. 13)
- Collected one steal and one assist in OT win vs. Monmouth (Nov. 15)
- Had new career-high eight points in 16 minutes off bench vs. SC State (Nov. 18), also had an assist and two rebounds
- Led all bench players with 29 minutes (career-high) played in win vs. No. 25/24 Michigan, tallied two points, four rebounds and four assists, which led team
- Recorded two points, three rebounds, two assists and two steals in victory vs. No. 18/16 Syracuse (Nov. 26), his 21 minutes played off the bench led all reserves
- Scored two points in 10 minutes in win vs. Vermont (Dec. 1)
- Played 24 minutes in win vs. FIU (Dec. 4), logging one point, three rebounds and two assists
- Dropped 11 points (3-of-6) for first career game in double figures in loss vs. Seton Hall (Dec. 12) at Madison Square Garden, also had three rebounds and a steal in 28 minutes off bench
- $\bullet$  Saw 18 minutes of action off the bench, logging two points and a steal in loss vs. Clemson (Dec. 21)
- Dished a team high five assists, adding six points in win over Lander (Dec. 27)
- Scored eight points, matching season-high with two made 3s at Memphis (Dec. 30)
- Logged new career-high with 12 points in 19 minutes off the bench in win at Tennessee (Jan. 11)
- Went 3-for-4 and scored seven points in loss at No. 5/5 Kentucky (Jan. 21)

#### 2016-17

| Opponent             | Date     | GS | Min | FG-FGA | Pct  | 3FG-FGA | Pct   | FT-FTA     | Pct    | Off | Def | Tot | Avg | PF | FO | A | TO | Blk | Stl | Pts | Avg |
|----------------------|----------|----|-----|--------|------|---------|-------|------------|--------|-----|-----|-----|-----|----|----|---|----|-----|-----|-----|-----|
| Louisiana Tech       | 11/11/16 |    | 24  | 3-7    | .429 | 1-2     | .500  | 0-2        | .000   | 2   | 1   | 3   | 3.0 | 0  | 0  | 2 | 1  | 0   | 0   | 7   | 7.0 |
| Holy Cross           | 11/13/16 |    | 17  | 2-6    | .333 | 0-3     | .000  | 0-0        | .000   | 0   | 2   | 2   | 2.5 | 2  | 0  | 4 | 3  | 0   | 1   | 4   | 5.5 |
| Monmouth             | 11/15/16 |    | 18  | 0-3    | .000 | 0-0     | .000  | 0-2        | .000   | 0   | 2   | 2   | 2.3 | 2  | 0  | 1 | 3  | 0   | 1   | 0   | 3.7 |
| SC State             | 11/18/16 |    | 16  | 3-6    | .500 | 2-4     | .500  | 0-0        | .000   | 0   | 2   | 2   | 2.3 | 2  | 0  | 1 | 0  | 0   | 0   | 8   | 4.8 |
| Michigan             | 11/23/16 |    | 29  | 1-6    | .167 | 0-3     | .000  | 0-0        | .000   | 2   | 2   | 4   | 2.6 | 2  | 0  | 4 | 1  | 0   | 0   | 2   | 4.2 |
| vs. Syracuse         | 11/26/16 |    | 21  | 1-4    | .250 | 0-2     | .000  | 0-0        | .000   | 0   | 3   | 3   | 2.7 | 1  | 0  | 2 | 1  | 0   | 2   | 2   | 3.8 |
| Vermont              | 12/1/16  |    | 10  | 1-2    | .500 | 0-0     | .000  | 0-0        | .000   | 0   | 0   | 0   | 2.3 | 0  | 0  | 0 | 2  | 0   | 0   | 2   | 3.6 |
| FIU                  | 12/4/16  |    | 24  | 0-5    | .000 | 0-3     | .000  | 1-2        | .500   | 0   | 3   | 3   | 2.4 | 3  | 0  | 2 | 1  | 0   | 0   | 1   | 3.3 |
| vs. Seton Hall       | 12/12/16 |    | 28  | 3-6    | .500 | 2-5     | .400  | 3-4        | .750   | 0   | 3   | 3   | 2.4 | 4  | 0  | 0 | 3  | 0   | 1   | 11  | 4.1 |
| at USF               | 12/17/16 | -  | -   | -      | -    | -       | -DN   | JP - Ankle | Sprain |     | -   | -   | -   | -  | -  | - | -  | -   | -   | -   | -   |
| Clemson              | 12/21/16 |    | 18  | 1-4    | .250 | 0-2     | .000  | 0-0        | .000   | 0   | 0   | 0   | 2.2 | 1  | 0  | 0 | 1  | 0   | 1   | 2   | 3.9 |
| Lander               | 12/27/16 |    | 24  | 2-6    | .333 | 0-3     | .000  | 2-2        | 1.000  | 0   | 2   | 2   | 2.2 | 1  | 0  | 5 | 1  | 1   | 1   | 6   | 4.1 |
| at Memphis           | 12/30/16 |    | 25  | 2-4    | .500 | 2-3     | .667  | 2-2        | 1.000  | 1   | 0   | 1   | 2.1 | 5  | 1  | 2 | 1  | 0   | 0   | 8   | 4.4 |
| at Georgia           | 1/4/17   |    | 13  | 1-2    | .500 | 1-2     | .500  | 3-4        | .750   | 1   | 0   | 1   | 2.0 | 1  | 0  | 1 | 1  | 0   | 0   | 6   | 4.5 |
| Texas A&M            | 1/7/17   |    | 13  | 0-3    | .000 | 0-2     | .000  | 0-0        | .000   | 0   | 0   | 0   | 1.9 | 0  | 0  | 1 | 1  | 0   | 0   | 0   | 4.2 |
| at Tennessee         | 1/11/17  |    | 19  | 4-8    | .500 | 2-4     | .500  | 2-2        | 1.000  | 1   | 1   | 2   | 1.9 | 1  | 0  | 1 | 3  | 0   | 0   | 12  | 4.7 |
| Ole Miss             | 1/14/17  |    | 18  | 0-2    | .000 | 0-1     | .000  | 0-0        | .000   | 0   | 0   | 0   | 1.8 | 1  | 0  | 2 | 2  | 0   | 0   | 0   | 4.4 |
| Florida              | 1/18/17  | -  | -   | -      | -    | -       | - I   | ONP - Illn | ess -  | -   | -   | -   | -   | -  | -  | - | -  | -   | -   | -   | -   |
| at Kentucky          | 1/21/17  |    | 12  | 3-4    | .750 | 1-1     | 1.000 | 0-0        | .000   | 0   | 1   | 1   | 1.7 | 4  | 0  | 0 | 1  | 0   | 1   | 7   | 4.6 |
| Auburn               | 1/24/17  |    | 22  | 1-6    | .167 | 1-3     | .333  | 1-2        | .500   | 0   | 1   | 1   | 1.7 | 2  | 0  | 2 | 1  | 0   | 1   | 4   | 4.6 |
| at Missouri          | 1/28/17  |    | 9   | 1-3    | .666 | 0-1     | .000  | 2-2        | 1.000  | 1   | 0   | 1   | 1.6 | 2  | 0  | 0 | 1  | 0   | 1   | 4   | 4.5 |
| at LSU               | 2/1/17   |    | 12  | 1-5    | .200 | 0-2     | .000  | 0-0        | .000   | 1   | 0   | 1   | 1.6 | 2  | 0  | 0 | 1  | 0   | 1   | 2   | 4.4 |
| Georgia              | 2/4/17   |    | 14  | 0-1    | .000 | 0-1     | .000  | 0-0        | .000   | 1   | 2   | 3   | 1.7 | 0  | 0  | 2 | 1  | 0   | 0   | 0   | 4.2 |
| Alabama              | 2/7/17   |    | 29  | 0-2    | .000 | 0-1     | .000  | 0-0        | .000   | 0   | 1   | 1   | 1.6 | 1  | 0  | 1 | 0  | 0   | 1   | 0   | 4.0 |
| at Mississippi State | 2/11/17  |    |     |        |      |         |       |            |        |     |     |     |     |    |    |   |    |     |     |     |     |
| Arkansas             | 2/15/17  |    |     |        |      |         |       |            |        |     |     |     |     |    |    |   |    |     |     |     |     |
| at Vanderbilt        | 2/18/17  |    |     |        |      |         |       |            |        |     |     |     |     |    |    |   |    |     |     |     |     |
| at Florida           | 2/21/17  |    |     |        |      |         |       |            |        |     |     |     |     |    |    |   |    |     |     |     |     |
| Tennessee            | 2/25/17  |    |     |        |      |         |       |            |        |     |     |     |     |    |    |   |    |     |     |     |     |
| Mississippi State    | 2/28/17  |    |     |        |      |         |       |            |        |     |     |     |     |    |    |   |    |     |     |     |     |
| at Ole Miss          | 3/4/17   |    |     |        |      |         |       |            |        |     |     |     |     |    |    |   |    |     |     |     |     |
| vs. SEC Tournament   | TBD      |    |     |        |      |         |       |            |        |     |     |     |     |    |    |   |    |     |     |     |     |
| vs. NCAA Tourname    | nt TBD   |    |     |        |      |         |       |            |        |     |     |     |     |    |    |   |    |     |     |     |     |

vs. NCAA Tournament TBD

#### **CAREER STATISTICS**

| Season  | GP-GS | Min | Avg  | FG | FGA | Pct  | 3FG | 3FGA | Pct  | FT | FTA | Pct  | Off | Def | Tot | Avg | PF | FO | Ast | TO | Blk | Stl | Pts | Avg |
|---------|-------|-----|------|----|-----|------|-----|------|------|----|-----|------|-----|-----|-----|-----|----|----|-----|----|-----|-----|-----|-----|
| 2016-17 | 22-0  | 415 | 18.9 | 30 | 95  | .316 | 12  | 48   | .250 | 16 | 24  | .667 | 10  | 26  | 36  | 1.6 | 37 | 1  | 33  | 30 | 1   | 12  | 88  | 4.0 |

| Season | GP-GS | Min | Avg | FG | FGA | Pct | 3FG | 3FGA | Pct | FT | FTA | Pct | Off | Def | Tot | Avg | PF | FO | Ast | TO | Blk | Stl | Pts | Avg |
|--------|-------|-----|-----|----|-----|-----|-----|------|-----|----|-----|-----|-----|-----|-----|-----|----|----|-----|----|-----|-----|-----|-----|
| 2017   |       |     |     |    |     |     |     |      |     |    |     |     |     |     |     |     |    |    |     |    |     |     |     |     |



#### **DOZIER'S CAREER HIGHS**

#### **Points**

26, vs. Clemson (Dec. 21, 2016) Career 26, vs. Clemson (Dec. 21, 2016) Season

Field Goals

10, vs. Clemson (Dec. 21, 2016) Career Season 10, vs. Clemson (Dec. 21, 2016)

Field Goal Attempts

Career 24, vs. Alabama (Feb. 7, 2017) 24, vs. Alabama (Feb. 7, 2017) Season

3-Point Field Goals

3, 4x, last vs. Alabama (Feb. 7, 2017) Career 3, 4x, last vs. Alabama (Feb. 7, 2017) Season

#### 3-Point Field Goal Attempts

8, vs. Alabama (Feb. 7, 2017) Career 8, vs. Alabama (Feb. 7, 2017) Season

Free Throws

10, vs. Drexel (Dec. 15, 2015) Career Season 6, twice, last vs. Georgia (Feb. 4, 2017)

Free Throw Attempts

Career 16, vs. Drexel (Dec. 15, 2015) 12, vs. Georgia (Feb. 4, 2017) Season

Rebounds

Career 10, vs. Syracuse (Nov. 26, 2016) 10, vs. Syracuse (Nov. 26, 2016) Season

Assists

Career 6, vs. SC State (Nov. 18, 2016) 6, vs. SC State (Nov. 18, 2016) **Blocks** 

Season

Career 2, twice, last vs. Clemson (Dec. 21, 2016)

Season 2, vs. Clemson (Dec. 21, 2016)

Steals

Career 5, vs. Francis Marion (Dec. 30, 2015) 4, 3x, last vs. Alabama (Feb. 7, 2017) Season

Minutes Played

Career 54, vs. Alabama (Feb. 7, 2017) 54, vs. Alabama (Feb. 7, 2017)

## #15 PJ DOZIER

SOPHOMORE | GUARD | 6'6" | 205 | 1 LETTER COLUMBIA, S.C./SPRING VALLEY

#### SEASON NOTABLES

- Scored 17 points, with two assists and four rebounds in season opener vs. La Tech (Nov. 11)
- Hit the game-winning jumper as time expired in overtime victory over Monmouth (Nov. 15), didn't score in regulation vs. the Hawks, but scored six of Carolina's 10 points in OT to help secure win
- Poured in eight points and led the team with six assists and three steals in win vs. SC State (Nov. 18)
  Had two rebounds, two steals and one block in 17 minutes played in win vs. Michigan (Nov. 23), foul trouble limited his minutes, helped hold Wolverine leading-scorer Zak Irvin to just five points (2-of-13 shooting)
- Posted the first double-double of his career with 15 points and 10 rebounds in win vs. No. 18/16 Syracuse (Nov. 26), also had three steals and one assist in 29 minutes played
- Led all scorers with 21 points on 9-of-15 shooting in win vs. Vermont (Dec. 1), went 3-for-5 from behind the arc, also had six boards, three steals and one assists in 32 minutes played (career-high)
- Had second-straight 20-point game after going 7-for-13 from the field and 2-for-4 from 3 in win vs. FIU (Dec. 4), tied for team lead with seven rebounds and four steals, also had three assists in just 22 minutes played

  • Tallied third-straight 20-point performance after leading team with 20 points in loss vs. Seton Hall (Dec. 12) at Madison Square Garden, posted
- five rebounds, three assists and two steals in 34 minutes, recorded career-highs for minutes (34) and field goal attempts (19)
- Despite foul trouble, scored 23 points in win at USF (Dec. 17), led team with three steals and tied for the team lead with five assists, also had four rebounds, game marked his fourth-straight contest with 20-plus points
- Posted his fifth-straight 20-point game in loss vs. Clemson (Dec. 21) after leading all scorers with a new career-high 26 points (10-for-22), tied for team lead with eight rebounds and led team with five assists, four steals and two blocks in 34 minutes
- Scored 15 points, with three assists, three rebounds and two steals in win over Lander (Dec. 27)
- Led the team with 13 points, also five rebounds and two assists in loss at Memphis (Dec. 30)
- Had 24 points to lead all scorers in win at Georgia (Jan. 4), also had seven rebounds and led team with five assists
- Tied for team lead with 16 points (15 in the first half) in win vs. Ole Miss (Jan. 14), also had five rebounds and three assists
   Scored 10 points in win vs. No. 19/21 Florida (Jan. 18), logged season-highs for free throws (6) and free throw attempts (9)
   Tied for team lead with 17 points in win at LSU (Feb. 1), also had team-high four assists and pulled down six rebounds
- Logged 21 points to lead team in win vs. Georiga (Feb. 4), also had three rebounds, three assists and two steals in 36 minutes
- Played career-high 54 minutes and scored 21 points for the second-straight game in four OT loss vs. Alabama (Feb. 7), also tallied five rebounds and matched season-high with four steals

#### 2016-17

| Opponent             | Date     | GS | Min | FG-FGA | Pct  | 3FG-FGA | Pct   | FT-FTA    | Pct    | Off | Def | Tot | Avg | PF | FO | A | TO | Blk | Stl | Pts | Avg  |
|----------------------|----------|----|-----|--------|------|---------|-------|-----------|--------|-----|-----|-----|-----|----|----|---|----|-----|-----|-----|------|
| Louisiana Tech       | 11/11/16 | *  | 30  | 5-9    | .556 | 2-3     | .667  | 5-6       | .833   | 0   | 4   | 4   | 4.0 | 3  | 0  | 2 | 2  | 0   | 2   | 17  | 17.0 |
| Holy Cross           | 11/13/16 | *  | 28  | 4-7    | .571 | 3-6     | .500  | 4-4       | 1.000  | 0   | 3   | 3   | 3.5 | 3  | 0  | 5 | 2  | 0   | 1   | 15  | 16.0 |
| Monmouth             | 11/15/16 | *  | 30  | 3-10   | .300 | 0-2     | .000  | 0-0       | .000   | 0   | 2   | 2   | 3.0 | 2  | 0  | 2 | 3  | 0   | 1   | 6   | 12.7 |
| SC State             | 11/18/16 | *  | 21  | 2-7    | .286 | 2-4     | .500  | 2-2       | 1.000  | 0   | 2   | 2   | 2.8 | 1  | 0  | 6 | 1  | 0   | 3   | 8   | 11.5 |
| Michigan             | 11/23/16 | *  | 17  | 0-5    | .000 | 0-1     | .000  | 0-0       | .000   | 1   | 1   | 2   | 2.6 | 4  | 0  | 0 | 3  | 1   | 2   | 0   | 9.2  |
| vs. Syracuse         | 11/26/16 | *  | 29  | 7-16   | .438 | 1-4     | .250  | 0-0       | .000   | 2   | 8   | 10  | 3.8 | 3  | 0  | 1 | 3  | 0   | 3   | 15  | 10.2 |
| Vermont              | 12/1/16  | *  | 32  | 9-15   | .600 | 3-5     | .600  | 0-1       | .000   | 1   | 5   | 6   | 4.1 | 3  | 0  | 1 | 3  | 0   | 3   | 21  | 11.7 |
| FIU                  | 12/4/16  | *  | 22  | 7-13   | .538 | 2-4     | .500  | 4-6       | .667   | 1   | 6   | 7   | 4.8 | 2  | 0  | 3 | 0  | 0   | 4   | 20  | 12.8 |
| vs. Seton Hall       | 12/12/16 | *  | 34  | 9-19   | .474 | 1-5     | .200  | 1-3       | .333   | 0   | 5   | 5   | 4.6 | 2  | 0  | 3 | 2  | 0   | 2   | 20  | 13.6 |
| at USF               | 12/17/16 | *  | 28  | 9-18   | .500 | 2-4     | .500  | 3-5       | .600   | 1   | 4   | 5   | 4.6 | 4  | 0  | 5 | 2  | 0   | 3   | 23  | 14.5 |
| Clemson              | 12/21/16 | *  | 34  | 10-22  | .455 | 2-5     | .400  | 4-5       | .800   | 3   | 5   | 8   | 4.9 | 2  | 0  | 5 | 4  | 2   | 4   | 26  | 15.5 |
| Lander               | 12/27/16 | *  | 25  | 6-9    | .667 | 3-4     | .750  | 0-0       | .000   | 1   | 2   | 3   | 4.8 | 3  | 0  | 3 | 0  | 0   | 2   | 15  | 15.5 |
| at Memphis           | 12/30/16 | *  | 24  | 5-16   | .312 | 2-5     | .400  | 1-2       | .500   | 1   | 4   | 5   | 4.8 | 5  | 1  | 2 | 2  | 0   | 1   | 13  | 15.3 |
| at Georgia           | 1/4/17   | *  | 33  | 9-17   | .529 | 2-5     | .400  | 4-4       | 1.000  | 0   | 7   | 7   | 4.9 | 1  | 0  | 5 | 2  | 0   | 1   | 24  | 15.9 |
| Texas A&M            | 1/7/17   | *  | 26  | 3-12   | .250 | 1-5     | .200  | 1-2       | .500   | 2   | 2   | 4   | 4.9 | 4  | 0  | 4 | 1  | 0   | 2   | 8   | 15.4 |
| at Tennessee         | 1/11/17  | *  | 19  | 2-10   | .200 | 1-1     | 1.000 | 1-1       | 1.000  | 1   | 3   | 4   | 4.8 | 5  | 1  | 2 | 6  | 0   | 1   | 6   | 14.8 |
| Ole Miss             | 1/14/17  | *  | 27  | 4-9    | .444 | 1-5     | .200  | 7-10      | .700   | 2   | 3   | 5   | 4.8 | 0  | 0  | 3 | 2  | 0   | 0   | 16  | 14.9 |
| Florida              | 1/18/17  | *  | 30  | 2-9    | .222 | 0-3     | .000  | 6-9       | .667   | 0   | 2   | 2   | 4.7 | 4  | 0  | 0 | 1  | 1   | 0   | 10  | 14.6 |
| at Kentucky          | 1/21/17  | -  | -   | -      | -    | -       | -DN   | IP - Back | Spasms | -   | -   | -   | -   | -  | -  | - | -  | -   | -   | -   | -    |
| Auburn               | 1/24/17  | *  | 11  | 1-5    | .200 | 0-0     | .000  | 0-0       | .000   | 0   | 0   | 0   | 4.4 | 3  | 0  | 4 | 1  | 0   | 0   | 2   | 13.9 |
| at Missouri          | 1/28/17  | *  | 23  | 3-13   | .231 | 1-4     | .250  | 0-2       | .000   | 2   | 3   | 5   | 4.5 | 3  | 0  | 0 | 3  | 1   | 0   | 7   | 13.6 |
| at LSU               | 2/1/17   | *  | 29  | 6-12   | .500 | 1-5     | .200  | 4-5       | .800   | 0   | 6   | 6   | 4.5 | 3  | 0  | 4 | 1  | 0   | 1   | 17  | 13.8 |
| Georgia              | 2/4/17   | *  | 36  | 7-14   | .500 | 1-3     | .333  | 6-12      | .500   | 0   | 3   | 3   | 4.5 | 1  | 0  | 3 | 0  | 1   | 2   | 21  | 14.1 |
| Alabama              | 2/7/17   | *  | 54  | 8-24   | .333 | 3-8     | .375  | 2-6       | .333   | 1   | 4   | 5   | 4.5 | 5  | 1  | 2 | 3  | 0   | 4   | 21  | 14.4 |
| at Mississippi State | 2/11/17  |    |     |        |      |         |       |           |        |     |     |     |     |    |    |   |    |     |     |     |      |
| Arkansas             | 2/15/17  |    |     |        |      |         |       |           |        |     |     |     |     |    |    |   |    |     |     |     |      |
| at Vanderbilt        | 2/18/17  |    |     |        |      |         |       |           |        |     |     |     |     |    |    |   |    |     |     |     |      |
| at Florida           | 2/21/17  |    |     |        |      |         |       |           |        |     |     |     |     |    |    |   |    |     |     |     |      |
| Tennessee            | 2/25/17  |    |     |        |      |         |       |           |        |     |     |     |     |    |    |   |    |     |     |     |      |
| Mississippi State    | 2/28/17  |    |     |        |      |         |       |           |        |     |     |     |     |    |    |   |    |     |     |     |      |
| at Ole Miss          | 3/4/17   |    |     |        |      |         |       |           |        |     |     |     |     |    |    |   |    |     |     |     |      |
| vs. SEC Tournament   | TBD      |    |     |        |      |         |       |           |        |     |     |     |     |    |    |   |    |     |     |     |      |
| vs. NCAA Tourname    | ent TBD  |    |     |        |      |         |       |           |        |     |     |     |     |    |    |   |    |     |     |     |      |

#### **CAREER STATISTICS**

| Season  | GP-GS | Min  | Avg  | FG  | FGA | Pct  | 3FG | 3FGA | Pct  | FT | FTA | Pct  | Off | Def | Tot | Avg | PF  | FO | Ast | TO  | Blk | Stl | Pts | Avg  |
|---------|-------|------|------|-----|-----|------|-----|------|------|----|-----|------|-----|-----|-----|-----|-----|----|-----|-----|-----|-----|-----|------|
| 2015-16 | 34-28 | 647  | 19.0 | 91  | 239 | .381 | 10  | 47   | .213 | 37 | 68  | .544 | 27  | 74  | 101 | 3.0 | 84  | 1  | 70  | 90  | 13  | 34  | 229 | 6.7  |
| 2016-17 | 23-23 | 642  | 27.9 | 121 | 291 | .416 | 34  | 91   | .374 | 55 | 85  | .647 | 19  | 84  | 103 | 4.5 | 66  | 3  | 65  | 47  | 6   | 42  | 331 | 14.4 |
| Totals  | 57-51 | 1289 | 22.6 | 212 | 530 | .400 | 44  | 138  | .319 | 92 | 153 | .601 | 46  | 158 | 204 | 3.6 | 150 | 4  | 135 | 137 | 19  | 76  | 560 | 9.8  |

| Season | GP-GS | Min | Avg  | FG | FGA | Pct  | 3FG | 3FGA | Pct  | FT | FTA | Pct  | Off | Def | Tot | Avg | PF | FO | Ast | TO | Blk | Stl | Pts | Avg  |
|--------|-------|-----|------|----|-----|------|-----|------|------|----|-----|------|-----|-----|-----|-----|----|----|-----|----|-----|-----|-----|------|
| 2016   | 18-14 | 332 | 18.4 | 42 | 121 | .347 | 1   | 21   | .048 | 18 | 30  | .600 | 16  | 33  | 49  | 2.7 | 48 | 1  | 40  | 56 | 5   | 12  | 103 | 5.7  |
| 2017   | 10-10 | 288 | 28.8 | 45 | 125 | .360 | 11  | 39   | .282 | 31 | 51  | .608 | 8   | 33  | 41  | 4.1 | 29 | 2  | 27  | 20 | 3   | 11  | 132 | 13.2 |
| Totals | 28-24 | 620 | 22.1 | 97 | 246 | 354  | 12  | 60   | 200  | 49 | 21  | 605  | 24  | 66  | 90  | 3 2 | 77 | 3  | 67  | 76 | Q   | 23  | 235 | 8 /1 |



## **#21 JOHN RAGIN**

SOPHOMORE | GUARD | 6'2" | 177 | 1 LETTER EASTOVER, S.C./CARDINAL NEWMAN

### **SEASON NOTABLES**

### **RAGIN'S CAREER HIGHS**

Points

Career 2, vs. Francis Marion (Dec. 30, 2015)

Field Goals

Career 1, vs. Francis Marion (Dec. 30, 2015)

Season

Field Goal Attempts

Career 1, 3x, last vs. Francis Marion (Dec. 30, 2015)

Season

3-Point Field Goals

Career

Season

3-Point Field Goal Attempts

Career 1, vs. USF (Dec. 5, 2015)

Season

Free Throws

Career Season

Free Throw Attempts

Career Season

Rebounds

Career 1, vs. Western Carolina (Nov. 30, 2015)

Assists

Career

Season

Blocks

Career

Season **Steals** 

Career

Season

Minutes Played

Career 2, 4x, last at Alabama (Jan. 13, 2016)

Season

#### 2016-17

| Opponent             | Date     | GS | Min | FG-FGA | Pct | 3FG-FGA |      | T-FTA 1                     |          | Def | Tot | Avg | PF | FO | A | TO | Blk | Stl | Pts | Avg |
|----------------------|----------|----|-----|--------|-----|---------|------|-----------------------------|----------|-----|-----|-----|----|----|---|----|-----|-----|-----|-----|
| Louisiana Tech       | 11/11/16 | -  | -   | -      | -   | -       | -DNP | <ul> <li>Coaches</li> </ul> | Decision | -   | -   | -   | -  | -  | - | -  | -   | -   | -   | -   |
| Holy Cross           | 11/13/16 | -  | -   | -      | -   | -       | -DNP | <ul> <li>Coaches</li> </ul> | Decision | -   | -   | -   | -  | -  | - | -  | -   | -   | -   | -   |
| Monmouth             | 11/15/16 | -  | -   | -      | -   | -       | -DNP | <ul> <li>Coaches</li> </ul> | Decision | -   | -   | -   | -  | -  | - | -  | -   | -   | -   | -   |
| SC State             | 11/18/16 | -  | -   | -      | -   | -       | -DNP | <ul> <li>Coaches</li> </ul> | Decision | -   | -   | -   | -  | -  | - | -  | -   | -   | -   | -   |
| Michigan             | 11/23/16 | -  | -   | -      | -   | -       | -DNP | <ul> <li>Coaches</li> </ul> | Decision | -   | -   | -   | -  | -  | - | -  | -   | -   | -   | -   |
| vs. Syracuse         | 11/26/16 | -  | -   | -      | -   | -       | -DNP | - Coaches                   | Decision | -   | -   | -   | -  | -  | - | -  | -   | -   | -   | -   |
| Vermont              | 12/1/16  | -  | -   | -      | -   | -       | -DNP | <ul> <li>Coaches</li> </ul> | Decision | -   | -   | -   | -  | -  | - | -  | -   | -   | -   | -   |
| FIU                  | 12/4/16  | -  | -   | -      | -   | -       | -DNP | - Coaches                   | Decision | -   | -   | -   | -  | -  | - | -  | -   | -   | -   | -   |
| vs. Seton Hall       | 12/12/16 | -  | -   | -      | -   | -       | -DNP | - Coaches                   | Decision | -   | -   | -   | -  | -  | - | -  | -   | -   | -   | -   |
| at USF               | 12/17/16 | -  | -   | -      | -   | -       | -DNP | - Coaches                   | Decision | -   | -   | -   | -  | -  | - | -  | -   | -   | -   | -   |
| Clemson              | 12/21/16 | -  | -   | -      | -   | -       | -DNP | - Coaches                   | Decision | -   | -   | -   | -  | -  | - | -  | -   | -   | -   | -   |
| Lander               | 12/27/16 | -  | -   | -      | -   | -       | -DNP | - Coaches                   | Decision | -   | -   | -   | -  | -  | - | -  | -   | -   | -   | -   |
| at Memphis           | 12/30/16 | -  | -   | -      | -   | -       | -DNP | - Coaches                   | Decision | -   | -   | -   | -  | -  | - | -  | -   | -   | -   | -   |
| at Georgia           | 1/4/17   | -  | -   | -      | -   | -       | -DNP | - Coaches                   | Decision | -   | -   | -   | -  | -  | - | -  | -   | -   | -   | -   |
| Texas A&M            | 1/7/17   | -  | -   | -      | -   | -       | -DNP | - Coaches                   | Decision | -   | -   | -   | -  | -  | - | -  | -   | -   | -   | -   |
| at Tennessee         | 1/11/17  | -  | -   | -      | -   | -       | -DNP | - Coaches                   | Decision | -   | -   | -   | -  | -  | - | -  | -   | -   | -   | -   |
| Ole Miss             | 1/14/17  | -  | -   | -      | -   | -       | -DNP | - Coaches                   | Decision | -   | -   | -   | -  | -  | - | -  | -   | -   | -   | -   |
| Florida              | 1/18/17  | -  | -   | -      | -   | -       | -DNP | - Coaches                   | Decision | -   | -   | -   | -  | -  | - | -  | -   | -   | -   | -   |
| at Kentucky          | 1/21/17  | -  | -   | -      | -   | -       | -DNP | <ul> <li>Coaches</li> </ul> | Decision | -   | -   | -   | -  | -  | - | -  | -   | -   | -   | -   |
| Auburn               | 1/24/17  | -  | -   | -      | -   | -       | -DNP | - Coaches                   | Decision | -   | -   | -   | -  | -  | - | -  | -   | -   | -   | -   |
| at Missouri          | 1/28/17  | -  | -   | -      | -   | -       | -DNP | <ul> <li>Coaches</li> </ul> | Decision | -   | -   | -   | -  | -  | - | -  | -   | -   | -   | -   |
| at LSU               | 2/1/17   | -  | -   | -      | -   | -       | -DNP | <ul> <li>Coaches</li> </ul> | Decision | -   | -   | -   | -  | -  | - | -  | -   | -   | -   | -   |
| Georgia              | 2/4/17   | -  | -   | -      | -   | -       | -DNP | - Coaches                   | Decision | -   | -   | -   | -  | -  | - | -  | -   | -   | -   | -   |
| Alabama              | 2/7/17   | -  | -   | -      | -   | -       | -DNP | - Coaches                   | Decision | -   | -   | -   | -  | -  | - | -  | -   | -   | -   | -   |
| at Mississippi State | 2/11/17  |    |     |        |     |         |      |                             |          |     |     |     |    |    |   |    |     |     |     |     |
| Arkansas             | 2/15/17  |    |     |        |     |         |      |                             |          |     |     |     |    |    |   |    |     |     |     |     |
| at Vanderbilt        | 2/18/17  |    |     |        |     |         |      |                             |          |     |     |     |    |    |   |    |     |     |     |     |
| at Florida           | 2/21/17  |    |     |        |     |         |      |                             |          |     |     |     |    |    |   |    |     |     |     |     |
| Tennessee            | 2/25/17  |    |     |        |     |         |      |                             |          |     |     |     |    |    |   |    |     |     |     |     |
| Mississippi State    | 2/28/17  |    |     |        |     |         |      |                             |          |     |     |     |    |    |   |    |     |     |     |     |
| at Ole Miss          | 3/4/17   |    |     |        |     |         |      |                             |          |     |     |     |    |    |   |    |     |     |     |     |
| vs. SEC Tournament   | TBD      |    |     |        |     |         |      |                             |          |     |     |     |    |    |   |    |     |     |     |     |
| vs. NCAA Tourname    | nt TBD   |    |     |        |     |         |      |                             |          |     |     |     |    |    |   |    |     |     |     |     |

#### **CAREER STATISTICS**

| Season  | GP-GS | Min | Avg | FG | FGA | Pct  | 3FG | 3FGA | Pct  | FT | FTA | Pct  | Off | Def | Tot | Avg | PF | FO | Ast | TO | Blk | Stl | Pts | Avg |
|---------|-------|-----|-----|----|-----|------|-----|------|------|----|-----|------|-----|-----|-----|-----|----|----|-----|----|-----|-----|-----|-----|
| 2015-16 | 4-0   | 8   | 2.0 | 1  | 3   | .333 | 0   | 1    | .000 | 0  | 0   | .000 | 0   | 1   | 1   | 0.3 | 0  | 0  | 0   | 0  | 0   | 0   | 2   | 0.5 |
| 2016-17 |       |     |     |    |     |      |     |      |      |    |     |      |     |     |     |     |    |    |     |    |     |     |     |     |

Totals

| Season | GP-GS | Min | Avg | FG | FGA | Pct  | 3FG | 3FGA | Pct  | FT | FTA | Pct  | Off | Def | Tot | Avg | PF | FO | Ast | TO | Blk | Stl | Pts | Avg |
|--------|-------|-----|-----|----|-----|------|-----|------|------|----|-----|------|-----|-----|-----|-----|----|----|-----|----|-----|-----|-----|-----|
| 2016   | 1-0   | 2   | 2.0 | 0  | 0   | .000 | 0   | 0    | .000 | 0  | 0   | .000 | 0   | 0   | 0   | 0.0 | 0  | 0  | 0   | 0  | 0   | 0   | 0   | 0.0 |



#### SILVA'S CAREER HIGHS

**Points** 

16, twice, last at LSU (Feb. 1, 2017) Career

16, twice, last (Feb. 1, 2017) Season

Field Goals

6, two times, last vs. Texas A&M (Jan. 7, 2017) Career

Season 6, two times, last vs. Texas A&M (Jan. 7, 2017)

Field Goal Attempts

Career 11, vs. Ole Miss (Jan. 14, 2017)

Season 11, vs. Ole Miss (Jan. 14, 2017)

3-Point Field Goals

Career Season

3-Point Field Goal Attempts

Career Season Free Throws

8, twice, last vs. Auburn (Jan. 24, 2017) Career

Season 8, vs. Auburn (Jan. 24, 2017)

Free Throw Attempts

12, vs. Norfolk State (Nov. 14, 2015) Career Season 8, twice, last vs. Auburn (Jan. 24, 2017)

Rebounds

Career 11, 3x, last vs. Ole Miss (Jan. 14, 2017)

Season 11, twice, last vs. Ole Miss (Jan. 14, 2017)

Assists

Career 1, 12x, last vs. Alabama (Feb. 7, 2017)

1, 8x, last vs. Alabama (Feb. 7, 2017) Season

**Blocks** 

Career 5, vs. FIU (Dec. 4, 2016) 5, vs. FIU (Dec. 4, 2016)

Season Steals

3, twice, last vs. FIU (Dec. 4, 2016) Career

3, twice, last vs. FIU (Dec. 4, 2016) Season

Minutes Played

Career 31, vs. Texas A&M (Jan. 7, 2017) Season 31, vs. Texas A&M (Jan. 7, 2017)

## **#30 CHRIS SILVA**

SOPHOMORE | FORWARD | 6'9" | 223 | 1 LETTER LIBREVILLE, GABON/ROSELLE (N.J.)

#### SEASON NOTABLES

- Foul trouble early, but returned to score 11 points with two rebounds and two blocks in season opener vs. La Tech (Nov. 11)
   Scored nine points with a team high eight rebounds and two blocks in win vs. Holy Cross (Nov. 13)
- Collected first career double-double with 10 points and game high 10 rebounds in OT win over Monmouth (Nov. 15)
- Had 11 points, seven rebounds and led team with three blocks in win vs. SC State (Nov. 18), went 5-for-5 from the charity stripe
   One of four Gamecocks in double figures after scoring 10 points in just 14 minutes in win vs. No. 25/24 Michigan (Nov. 23), played limited minutes due to foul trouble
- Recorded three points, six rebounds and one assist in 16 minutes in win vs. No. 18/16 Syracuse (Nov. 26)
- One of four Gamecocks in double-figures with a season-high 12 points (5-of-6 from the field) in win vs. Vermont (Dec. 1), tied for team lead with six rebounds, also had two blocks and a steal
- Posted eight points and tied for team-lead with seven rebounds in season-high 25 minutes played in win vs. FIU (Dec. 4), set a new career-high with team-leading five blocks and tied a career-high with three steals
- Was one of three players in double figures after scoring 11 points in loss vs. Seton Hall (Dec. 12) at Madison Square Garden, led team with nine rebounds and four blocks, also had a steal, logged season-high 29 minutes
- Fouled out late in the game with new career-high 14 points in loss vs. Clemson (Dec. 21) on 4-of-5 shooting, went 6-of-7 from the free throw line and had four rebounds in 22 minutes
- Pulled down a team-high eight rebounds to go along with six points at Memphis (Dec. 30)
- Tallied 13 points (6-of-7) in win at Georgia (Jan. 4), also had three rebounds and tied for team lead with three blocks, his six made field goals were
- Went 6-of-10 from the field en route to scoring 15 points in win vs. Texas A&M (Jan. 7), also had six rebounds, one block and one steal while logging new career-high 31 minutes
- Recorded second career double-double with 16 points and 10 rebounds in win vs. Ole Miss (Jan. 14)
- Logged 11 points and seven rebounds in win vs. No. 19/21 Florida (Jan. 18), went 5-of-5 at free throw line and posted his 11th game of the season with two-plus blocks
- Recorded new career-high 16 points in blowout win vs. Auburn (Jan. 24), went 4-for-5 from the field and 8-for-8 at the free throw line, also had
- Matched career high with 16 points, hitting 5-of-8 attempts from the floor, while also pulling down a team best eight rebounds in win at LSU
- Saw 22 minutes of action and fouled out with nine points and eight rebounds in four OT loss vs. Alabama (Feb. 7)

#### 2016-17

| Louisiana Tech   11/    Holy Cross   11/    Holy Cross   11/    Monmouth   11/    SC State   11/    Michigan   11/    vs. Syracuse   11/    Vermont   12/    FIU   12/    vs. Seton Hall   12/    at USF   12/   | Date /11/16 /13/16 /15/16 /15/16 /18/16 /23/16 /26/16 /2/1/16 /12/16 /12/16 /2/1/16 /2/1/16 /2/1/16 /2/1/16 | * * * * * * * * * * * | Min 18 18 21 14 14 16 18 25 29 16            | FG-FGA<br>4-6<br>4-6<br>3-5<br>3-5<br>3-5<br>1-4<br>5-6<br>2-10<br>3-5 | .667<br>.667<br>.600<br>.600<br>.600<br>.250<br>.833<br>.200 | 3FG-FGA<br>0-0<br>0-0<br>0-0<br>0-0<br>0-0<br>0-0<br>0-0 | Pct<br>.000<br>.000<br>.000<br>.000<br>.000 | 3-5<br>1-2<br>4-6<br>5-5<br>4-5<br>1-2 | .600<br>.500<br>.667<br>1.000<br>.800 | 0<br>3<br>4<br>3<br>2 | Def 2 5 6 4 1 | 2<br>8<br>10<br>7<br>3 | 2.0<br>5.0<br>6.7<br>6.8<br>6.0 | 4 4 5       | 0<br>0<br>1<br>0 | 0<br>0<br>0<br>0<br>0 | 1<br>0<br>2<br>1<br>2 | 2<br>2<br>2<br>2<br>3<br>1 | 0<br>0<br>0<br>0<br>0 | Pts<br>11<br>9<br>10<br>11<br>10 | Avg<br>11.0<br>10.0<br>10.0<br>10.3<br>10.2 |
|--|---|-----------------------|--|--|--|--|---|--|---------------------------------------|-----------------------|---------------|------------------------|---------------------------------|-------------|------------------|-----------------------|-----------------------|----------------------------|-----------------------|----------------------------------|---|
| Holy Cross   11/2   Monmouth   11/2   SC State   11/2   Michigan   11/2   vs. Syracuse   11/2   Vermont   12/2   FIU   12/2   vs. Seton Hall   12/2   at USF   12/2   12 | /13/16<br>/15/16<br>/18/16<br>/23/16<br>/26/16<br>2/1/16<br>2/4/16<br>/12/16<br>/17/16                      | * * * * * * * * *     | 18<br>21<br>14<br>14<br>16<br>18<br>25<br>29 | 4-6<br>3-5<br>3-5<br>3-5<br>1-4<br>5-6<br>2-10                         | .667<br>.600<br>.600<br>.600<br>.250<br>.833<br>.200         | 0-0<br>0-0<br>0-0<br>0-0<br>0-0<br>0-0                   | .000<br>.000<br>.000<br>.000                | 1-2<br>4-6<br>5-5<br>4-5               | .500<br>.667<br>1.000<br>.800         | 3<br>4<br>3<br>2      | 5<br>6<br>4   | 8<br>10<br>7           | 5.0<br>6.7<br>6.8               | 4<br>5<br>2 | 0<br>1<br>0      | 0                     | 0 2 1 2               | 2<br>2<br>3                | 0 0 0 0               | 9<br>10<br>11<br>10              | 10.0<br>10.0<br>10.3<br>10.2                |
| Monmouth         11/2           SC State         11/2           Michigan         11/2           vs. Syracuse         11/2           Vermont         12/2           FIU         12/2           vs. Seton Hall         12/2           at USF         12/2  | /15/16<br>/18/16<br>/23/16<br>/26/16<br>2/1/16<br>2/4/16<br>/12/16<br>/17/16                                | * * * * * * * *       | 21<br>14<br>14<br>16<br>18<br>25<br>29       | 3-5<br>3-5<br>3-5<br>1-4<br>5-6<br>2-10                                | .600<br>.600<br>.600<br>.250<br>.833<br>.200                 | 0-0<br>0-0<br>0-0<br>0-0<br>0-0                          | .000<br>.000<br>.000                        | 4-6<br>5-5<br>4-5                      | .667<br>1.000<br>.800                 | 4<br>3<br>2           | 6             | 10<br>7                | 6.7<br>6.8                      | 5           | 1                | 0                     | 2<br>1<br>2           | 2                          | 0<br>0<br>0           | 11<br>10                         | 10.0<br>10.3<br>10.2                        |
| SC State         11/2           Michigan         11/2           vs. Syracuse         11/2           Vermont         12/2           FIU         12/2           vs. Seton Hall         12/2           at USF         12/2  | /18/16<br>/23/16<br>/26/16<br>2/1/16<br>2/4/16<br>/12/16<br>/17/16<br>/21/16                                | * * * * * *           | 14<br>14<br>16<br>18<br>25<br>29             | 3-5<br>3-5<br>1-4<br>5-6<br>2-10                                       | .600<br>.600<br>.250<br>.833<br>.200                         | 0-0<br>0-0<br>0-0<br>0-0                                 | .000<br>.000                                | 5-5<br>4-5                             | 1.000<br>.800                         | 3 2                   | 4             | 7                      | 6.8                             | 2           | 0                |                       | 1 2                   | 3                          | 0                     | 11<br>10                         | 10.3<br>10.2                                |
| Michigan         11/2           vs. Syracuse         11/2           Vermont         12/2           FIU         12/2           vs. Seton Hall         12/2           at USF         12/2  | /23/16<br>/26/16<br>2/1/16<br>2/4/16<br>/12/16<br>/17/16<br>/21/16  | * * * * *             | 14<br>16<br>18<br>25<br>29                   | 3-5<br>1-4<br>5-6<br>2-10  | .600<br>.250<br>.833<br>.200                                 | 0-0<br>0-0<br>0-0  | .000  | 4-5                                    | .800                                  | 2                     |               | 3                      |                                 |             |                  | 1                     |                       | -                          | 0                     | 10                               | 10.2  |
| vs. Syracuse 11/2 Vermont 12/ FIU 12/ vs. Seton Hall 12/: at USF 12/:  | /26/16<br>2/1/16<br>2/4/16<br>/12/16<br>/17/16<br>/21/16  | * * *                 | 18<br>25<br>29                               | 5-6<br>2-10  | .833   | 0-0  |   |  | 500                                   |                       |               |                        |                                 |             |                  |                       |                       |                            |                       | _                                |   |
| Vermont         12/           FIU         12/           vs. Seton Hall         12/           at USF         12/  | 2/1/16<br>2/4/16<br>/12/16<br>/17/16<br>/21/16  | * *                   | 25<br>29                                     | 2-10   | .200   |  | 000   |  |                                       | 4                     | 2             | 6                      | 6.0                             | 3           | 0                | 1                     | 2                     | 0                          | 0                     | 3                                | 9.0   |
| vs. Seton Hall 12/1<br>at USF 12/1   | /12/16<br>/17/16<br>/21/16  | *                     | 29   |  | .200   | 0.0  |   | 2-2                                    | 1.000                                 | 3                     | 3             | 6                      | 6.0                             | 3           | 0                | 0                     | 2                     | 2                          | 1                     | 12                               | 9.4   |
| at USF 12/2  | /17/16<br>/21/16  | *                     |  | 3-5  |  | 0-0  | .000  | 4-7                                    | .571                                  | 2                     | 5             | 7                      | 6.1                             | 1           | 0                | 1                     | 3                     | 5                          | 3                     | 8                                | 9.3   |
| at USF 12/2  | /17/16<br>/21/16  |                       |  |  | .600   | 0-0  | .000  | 5-8                                    | .625                                  | 4                     | 5             | 9                      | 6.4                             | 5           | 1                | 0                     | 3                     | 4                          | 1                     | 11                               | 9.4   |
|  | /21/16  |                       |  | 3-4  | .750   | 0-0  | .000  | 0-2                                    | .000                                  | 1                     | 4             | 5                      | 6.3                             | 4           | 0                | 0                     | 1                     | 0                          | 0                     | 6                                | 9.1   |
|  |   | *                     | 14   | 4-5  | .800   | 0-0  | .000  | 6-7                                    | .857                                  | 1                     | 3             | 4                      | 6.1                             | 5           | 1                | 1                     | 1                     | 1                          | 0                     | 14                               | 9.5   |
| Lander 12/2  |   | *                     | 15   | 3-6  | .500   | 0-0  | .000  | 0-0                                    | .000                                  | 2                     | 9             | 11                     | 6.5                             | 4           | 0                | 0                     | 5                     | 3                          | 0                     | 6                                | 9.3   |
|  | /30/16  | *                     | 17   | 2-3  | .667   | 0-0  | .000  | 2-2                                    | 1.000                                 | 2                     | 6             | 8                      | 6.6                             | 5           | 1                | 1                     | 3                     | 1                          | 1                     | 6                                | 9.0   |
|  | /4/17   | *                     | 26   | 6-7  | .857   | 0-0  | .000  | 1-2                                    | .500                                  | 1                     | 2             | 3                      | 6.4                             | 4           | 0                | 0                     | 0                     | 3                          | 0                     | 13                               | 9.3   |
|  | /7/17   | *                     | 31   | 6-10   | .600   | 0-0  | .000  | 3-4                                    | .750                                  | 4                     | 2             | 6                      | 6.3                             | 2           | 0                | 0                     | 1                     | 1                          | 1                     | 15                               | 9.7   |
| at Tennessee 1/1   | 11/17   | *                     | 11   | 2-4  | .500   | 0-0  | .000  | 0-0                                    | .000                                  | 1                     | 0             | 1                      | 6.0                             | 4           | 0                | 0                     | 0                     | 2                          | 2                     | 4                                | 9.3   |
|  | 14/17   | *                     | 28   | 5-11   | .455   | 0-0  | .000  | 6-7                                    | .857                                  | 2                     | 9             | 11                     | 6.3                             | 3           | 0                | 1                     | 1                     | 1                          | 1                     | 16                               | 9.7   |
|  | 18/17   | *                     | 18   | 3-8  | .375   | 0-0  | .000  | 5-5                                    | 1.000                                 | 1                     | 6             | 7                      | 6.3                             | 4           | 0                | 0                     | 4                     | 2                          | 1                     | 11                               | 9.8   |
|  | 21/17   | *                     | 9  | 1-2  | .500   | 0-0  | .000  | 1-2                                    | .500                                  | 1                     | 3             | 4                      | 6.2                             | 4           | 0                | 0                     | 3                     | 0                          | 0                     | 3                                | 9.4   |
|  | 24/17   | *                     | 18   | 4-5  | .800   | 0-0  | .000  | 8-8                                    | 1.000                                 | 3                     | 1             | 4                      | 6.1                             | 4           | 0                | 1                     | 2                     | 1                          | 0                     | 16                               | 9.8   |
| at Missouri 1/2  | 28/17   | *                     | 16   | 2-4  | .500   | 0-0  | .000  | 3-4                                    | .750                                  | 3                     | 3             | 6                      | 6.1                             | 4           | 0                | 0                     | 1                     | 0                          | 0                     | 7                                | 9.6   |
| at LSU 2/1   | /1/17   | *                     | 29   | 5-8  | .625   | 0-0  | .000  | 6-10                                   | .600                                  | 4                     | 4             | 8                      | 6.2                             | 1           | 0                | 1                     | 4                     | 0                          | 1                     | 16                               | 9.9   |
| Georgia 2/4  | /4/17   | *                     | 16   | 1-6  | .166   | 0-0  | .000  | 0-2                                    | .000                                  | 0                     | 0             | 0                      | 5.9                             | 5           | 1                | 0                     | 0                     | 0                          | 0                     | 2                                | 9.6   |
|  | /7/17   | *                     | 22   | 3-7  | .429   | 0-0  | .000  | 3-4                                    | .750                                  | 5                     | 3             | 8                      | 6.0                             | 5           | 1                | 1                     | 2                     | 2                          | 0                     | 9                                | 9.5   |
| at Mississippi State 2/1   | 11/17   |                       |  |  |  |  |   |  |                                       |                       |               |                        |                                 |             |                  |                       |                       |                            |                       |                                  |   |
|  | 15/17   |                       |  |  |  |  |   |  |                                       |                       |               |                        |                                 |             |                  |                       |                       |                            |                       |                                  |   |
| at Vanderbilt 2/1  | 18/17   |                       |  |  |  |  |   |  |                                       |                       |               |                        |                                 |             |                  |                       |                       |                            |                       |                                  |   |
| at Florida 2/2   | 21/17   |                       |  |  |  |  |   |  |                                       |                       |               |                        |                                 |             |                  |                       |                       |                            |                       |                                  |   |
| Tennessee 2/2  | 25/17   |                       |  |  |  |  |   |  |                                       |                       |               |                        |                                 |             |                  |                       |                       |                            |                       |                                  |   |
| Mississippi State 2/2  | 28/17   |                       |  |  |  |  |   |  |                                       |                       |               |                        |                                 |             |                  |                       |                       |                            |                       |                                  |   |
|  | /4/17   |                       |  |  |  |  |   |  |                                       |                       |               |                        |                                 |             |                  |                       |                       |                            |                       |                                  |   |
| vs. SEC Tournament T   | ГВО   |                       |  |  |  |  |   |  |                                       |                       |               |                        |                                 |             |                  |                       |                       |                            |                       |                                  |   |
| vs. NCAA Tournament T  | ГВО   |                       |  |  |  |  |   |  |                                       |                       |               |                        |                                 |             |                  |                       |                       |                            |                       |                                  |   |

#### CAREER STATISTICS

| Season  | GP-GS | Min | Avg  | FG  | FGA | Pct  | 3FG 3FG | A Pct | FT  | FTA | Pct  | Off | Def | Tot | Avg | PF  | FO | Ast | TO | Blk | Stl | Pts | Avg |
|---------|-------|-----|------|-----|-----|------|---------|-------|-----|-----|------|-----|-----|-----|-----|-----|----|-----|----|-----|-----|-----|-----|
| 2015-16 | 32-6  | 425 | 13.3 | 53  | 110 | .482 | 0       | 0.000 | 67  | 110 | .609 | 56  | 87  | 143 | 4.5 | 100 | 3  | 6   | 34 | 28  | 14  | 173 | 5.4 |
| 2016-17 | 24-24 | 467 | 19.5 | 78  | 142 | .549 | 0       | 0.000 | 73  | 101 | .723 | 56  | 88  | 144 | 6.0 | 90  | 6  | 9   | 44 | 38  | 12  | 229 | 9.5 |
| Totals  | 56-30 | 892 | 15.9 | 131 | 252 | 520  | 0       | 0.000 | 140 | 211 | 664  | 112 | 175 | 287 | 5.1 | 190 | 9  | 15  | 78 | 66  | 26  | 402 | 7.2 |

| Season | GP-GS | Min | Avg  | FG | FGA | Pct  | 3FG | 3FGA | Pct  | FT | FTA | Pct  | Off | Def | Tot | Avg | PF | FO | Ast | TO | Blk | Stl | Pts | Avg  |
|--------|-------|-----|------|----|-----|------|-----|------|------|----|-----|------|-----|-----|-----|-----|----|----|-----|----|-----|-----|-----|------|
| 2016   | 18-6  | 221 | 12.3 | 30 | 54  | .556 | 0   | 0    | .000 | 27 | 47  | .574 | 27  | 46  | 73  | 4.1 | 57 | 2  | 3   | 15 | 10  | 6   | 87  | 4.8  |
| 2017   | 11-11 | 224 | 20.4 | 38 | 72  | .528 | 0   | 0    | .000 | 36 | 48  | .750 | 25  | 33  | 58  | 5.3 | 40 | 2  | 4   | 18 | 12  | 6   | 112 | 10.2 |
| Totals | 29-17 | 445 | 15.3 | 68 | 126 | .540 | 0   | 0    | .000 | 63 | 95  | .663 | 52  | 79  | 131 | 4.5 | 97 | 4  | 7   | 33 | 22  | 12  | 199 | 6.9  |



## CORCHIANI'S SEASON HIGHS

-

**Points** 

Field Goals

Field Goal Attempts

3-Point Field Goals

3-Point Field Goal Attempts

Free Throws

Free Throw Attempts

Rebounds

1, vs. SC State (Nov. 18, 2016)

**Assists** 

**Blocks** 

Steals

Minutes

4, vs. Auburn (Jan. 24, 2017)

## **#13 TOMMY CORCHIANI**

FRESHMAN | GUARD | 6'1" | HS RALEIGH, N.C./RAVENSCROFT

#### **SEASON NOTABLES**

- Made Gamecock debut in win vs. SC State (Nov. 18), played three minutes and collected first career rebound on defensive end
- Saw one minute of action off the bench in win vs. Vermont (Dec. 1)
- Made SEC debut playing two minutes in win vs. Ole Miss (Jan. 14)


## 2016-17

| Opponent             | Date     | GS | Min | FG-FGA | Pct  | 3FG-FGA | Pct  | FT-FTA   | Pct    | Off    | Def | Tot | Avg | PF | FO | A | TO | Blk | Stl | Pts | Avg |
|----------------------|----------|----|-----|--------|------|---------|------|----------|--------|--------|-----|-----|-----|----|----|---|----|-----|-----|-----|-----|
| Louisiana Tech       | 11/11/16 | -  | -   | -      | -    | -       | -DN  | P - Coac | hes De | ision  | -   | -   | -   | -  | -  | - | -  | -   | -   | -   | -   |
| Holy Cross           | 11/13/16 | -  | -   | -      | -    | -       | -DN  | P - Coac | hes De | cision | -   | -   | -   | -  | -  | - | -  | -   | -   | -   | -   |
| Monmouth             | 11/15/16 | -  | -   | -      | -    | -       | -DN  | P - Coac | hes De | ision  | -   | -   | -   | -  | -  | - | -  | -   | -   | -   | -   |
| SC State             | 11/18/16 |    | 3   | 0-0    | .000 | 0-0     | .000 | 0-0      | .000   | 0      | 1   | 1   | 1.0 | 2  | 0  | 0 | 0  | 0   | 0   | 0   | 0.0 |
| Michigan             | 11/23/16 | -  | -   | -      | -    | -       | -DN  | P - Coac | hes De | ision  | -   | -   | -   | -  | -  | - | -  | -   | -   | -   | -   |
| vs. Syracuse         | 11/26/16 | -  | -   | -      | -    | -       | -DN  | P - Coac | hes De | cision | -   | -   | -   | -  | -  | - | -  | -   | -   | -   | -   |
| Vermont              | 12/1/16  |    | 1   | 0-0    | .000 | 0-0     | .000 | 0-0      | .000   | 0      | 0   | 0   | 0.5 | 0  | 0  | 0 | 0  | 0   | 0   | 0   | 0.0 |
| FIU                  | 12/4/16  | -  | -   | -      | -    | -       | -DN  | P - Coac | hes De | cision | -   | -   | -   | -  | -  | - | -  | -   | -   | -   | -   |
| vs. Seton Hall       | 12/12/16 | -  | -   | -      | -    | -       | -DN  | P - Coac | hes De | ision  | -   | -   | -   | -  | -  | - | -  | -   | -   | -   | -   |
| at USF               | 12/17/16 | -  | -   | -      | -    | -       | -DN  | P - Coac | hes De | ision  | -   | -   | -   | -  | -  | - | -  | -   | -   | -   | -   |
| Clemson              | 12/21/16 | -  | -   | -      | -    | -       | -DN  | P - Coac | hes De | ision  | -   | -   | -   | -  | -  | - | -  | -   | -   | -   | -   |
| Lander               | 12/27/16 |    | 1   | 0-0    | .000 | 0-0     | .000 | 0-0      | .000   | 0      | 0   | 0   | 0.3 | 1  | 0  | 0 | 1  | 0   | 0   | 0   | 0.0 |
| at Memphis           | 12/30/16 | -  | -   | -      | -    | -       | -DN  | P - Coac | hes De | ision  | -   | -   | -   | -  | -  | - | -  | -   | -   | -   | -   |
| at Georgia           | 1/4/17   | -  | -   | -      | -    | -       | -DN  | P - Coac | hes De | cision | -   | -   | -   | -  | -  | - | -  | -   | -   | -   | -   |
| Texas A&M            | 1/7/17   | -  | -   | -      | -    | -       | -DN  | P - Coac | hes De | ision  | -   | -   | -   | -  | -  | - | -  | -   | -   | -   | -   |
| at Tennessee         | 1/11/17  | -  | -   | -      | -    | -       | -DN  | P - Coac | hes De | ision  | -   | -   | -   | -  | -  | - | -  | -   | -   | -   | -   |
| Ole Miss             | 1/14/17  |    | 2   | 0-0    | .000 | 0-0     | .000 | 0-0      | .000   | 0      | 0   | 0   | 0.3 | 0  | 0  | 0 | 0  | 0   | 0   | 0   | 0.0 |
| Florida              | 1/18/17  | -  | -   | -      | -    | -       | -DN  | P - Coac | hes De | cision | -   | -   | -   | -  | -  | - | -  | -   | -   | -   | -   |
| at Kentucky          | 1/21/17  | -  | -   | -      | -    | -       | -DN  | P - Coac | hes De | ision  | -   | -   | -   | -  | -  | - | -  | -   | -   | -   | -   |
| Auburn               | 1/24/17  |    | 4   | 0-0    | .000 | 0-0     | .000 | 0-0      | .000   | 0      | 0   | 0   | 0.2 | 1  | 0  | 0 | 0  | 0   | 0   | 0   | 0.0 |
| at Missouri          | 1/28/17  | -  | -   | -      | -    | -       | -DN  | P - Coac | hes De | ision  | -   | -   | -   | -  | -  | - | -  | -   | -   | -   | -   |
| at LSU               | 2/1/17   | -  | -   | -      | -    | -       | -DN  | P - Coac | hes De | cision | -   | -   | -   | -  | -  | - | -  | -   | -   | -   | -   |
| Georgia              | 2/4/17   | -  | -   | -      | -    | -       | -DN  | P - Coac | hes De | ision  | -   | -   | -   | -  | -  | - | -  | -   | -   | -   | -   |
| Alabama              | 2/7/17   | -  | -   | -      | -    | -       | -DN  | P - Coac | hes De | ision  | -   | -   | -   | -  | -  | - | -  | -   | -   | -   | -   |
| at Mississippi State | 2/11/17  |    |     |        |      |         |      |          |        |        |     |     |     |    |    |   |    |     |     |     |     |
| Arkansas             | 2/15/17  |    |     |        |      |         |      |          |        |        |     |     |     |    |    |   |    |     |     |     |     |
| at Vanderbilt        | 2/18/17  |    |     |        |      |         |      |          |        |        |     |     |     |    |    |   |    |     |     |     |     |
| at Florida           | 2/21/17  |    |     |        |      |         |      |          |        |        |     |     |     |    |    |   |    |     |     |     |     |
| Tennessee            | 2/25/17  |    |     |        |      |         |      |          |        |        |     |     |     |    |    |   |    |     |     |     |     |
| Mississippi State    | 2/28/17  |    |     |        |      |         |      |          |        |        |     |     |     |    |    |   |    |     |     |     |     |
| at Ole Miss          | 3/4/17   |    |     |        |      |         |      |          |        |        |     |     |     |    |    |   |    |     |     |     |     |
| vs. SEC Tournament   | TBD      |    |     |        |      |         |      |          |        |        |     |     |     |    |    |   |    |     |     |     |     |
| vs. NCAA Tourname    | ent TBD  |    |     |        |      |         |      |          |        |        |     |     |     |    |    |   |    |     |     |     |     |

### **CAREER STATISTICS**

| Season  | GP-GS | Min | Avg | FG | FGA | Pct  | 3FG 3FC | A Pct  | FT | FTA | Pct  | Off | Def | Tot | Avg | PF | FO | Ast | TO | Blk | Stl | Pts | Avg |
|---------|-------|-----|-----|----|-----|------|---------|--------|----|-----|------|-----|-----|-----|-----|----|----|-----|----|-----|-----|-----|-----|
| 2016-17 | 5-0   | 11  | 2.2 | 0  | 0   | .000 | 0       | 0 .000 | 0  | 0   | .000 | 0   | 1   | 1   | 0.2 | 4  | 0  | 0   | 1  | 0   | 0   | 0   | 0.0 |

| Season | GP-GS | Min | Avg | FG | FGA | Pct  | 3FG 3FG | A Pct | FT | FTA | Pct  | Off | Def | Tot | Avg | PF | FO | Ast | TO | Blk | Stl | Pts | Avg |
|--------|-------|-----|-----|----|-----|------|---------|-------|----|-----|------|-----|-----|-----|-----|----|----|-----|----|-----|-----|-----|-----|
| 2017   | 2-0   | 6   | 3.0 | 0  | 0   | .000 | 0       | 000.0 | 0  | 0   | .000 | 0   | 0   | 0   | 0.0 | 1  | 0  | 0   | 0  | 0   | 0   | 0   | 0.0 |



### **FELDER'S SEASON HIGHS**

**Points** 

20, vs. Lander (Dec. 27, 2016)

Field Goals

6, twice, last vs. Texas A&M (Jan. 7, 2017)

Field Goal Attempts

11, vs. Florida (Jan. 18, 2017)

3-Point Field Goals

5, vs. Lander (Dec. 27, 2016)

3-Point Field Goal Attempts

7, vs. Lander (Dec. 27, 2016)

Free Throws

4, vs. Texas A&M (Jan. 7, 2017)

Free Throw Attempts

4, 3x, last at LSU (Feb. 1, 2017)

Rebounds

5, vs. Florida (Jan. 18, 2017)

Assists

5, at USF (Dec. 17, 2016)

Blocks

2, vs. SC State (Nov. 18, 2016)

Steals

2, 3x, last at Tennessee (Jan. 11, 2017)

Minutes

26, at USF (Dec. 17, 2016)

### #4 RAKYM FELDER

FRESHMAN | GUARD | 5'10" | HS BROOKLYN, N.Y./LINCOLN

### **SEASON NOTABLES**

- Made season debut vs. Holy Cross (Nov. 13), scoring eight points with three assists and a rebound
- Played 17 minutes off the bench, logging nine points, four rebounds, two assists, two steals and two blocks in win vs. SC State (Nov. 18)
- Led all bench players with 25 minutes in win vs. FIU (Dec. 4), had four points, two rebounds and led the team with four assists
- Logged new career-highs in minutes (26) and assists (5) in win at USF (Dec. 17), scored 11 points and knocked down three 3-pointers in the first half
- Breakout game, scoring a season high 20 points, hitting 6-of-10 from the field, including 5-of-7 from 3-point range, in win over Lander; also dished four assists
- Second straight double-figure scoring game with 10 points on three 3s and a free throw in loss at Memphis (Dec. 30)
- Tied for team lead with 19 points in just 16 minutes off the bench in win vs. Texas A&M (Jan. 7), went 6-of-8 (75 percent) from the field and a perfect 3-for-3 from behind the arc, also had four rebounds, two assists and two steals
- Scored 12 points (2-for-5 from deep) in 17 minuntes off the bench in win vs. Ole Miss (Jan. 14)
- Tallied career-high five rebounds in win vs. No. 19/21 Florida (Jan. 18), played 22 minutes and scored seven points (2-for-5) from behind the arc
- Made first career start in loss at No. 5/5 Kentucky (Jan. 21), tallying three points and three rebounds
- Recorded 13 points (12 in the first half) in 19 minutes in win at Mizzou (Jan. 28), went 3-for-4 from 3-point land and also had two assists
- •Had seven points and two rebounds in just eight minutes in win vs. Georgia (Feb. 4)

#### 2016-17

| Opponent             | Date     | GS | Min | FG-FGA | Pct   | 3FG-FGA | Pct   | FT-FTA    |       |        | Def | Tot | Avg | PF | FO | A | ТО | Blk | Stl | Pts | Avg |
|----------------------|----------|----|-----|--------|-------|---------|-------|-----------|-------|--------|-----|-----|-----|----|----|---|----|-----|-----|-----|-----|
| Louisiana Tech       | 11/11/16 | -  | -   | -      | -     | -       |       | IP - Coac |       | cision | -   | -   | -   | -  | -  | - | -  | -   | -   | -   | -   |
| Holy Cross           | 11/13/16 |    | 14  | 2-2    | 1.000 | 2-2     | 1.000 | 2-2       | 1.000 | 0      | 1   | 1   | 1.0 | 0  | 0  | 3 | 1  | 0   | 0   | 8   | 8.0 |
| Monmouth             | 11/15/16 |    | 4   | 0-1    | .000  | 0-0     | .000  | 0-0       | .000  | 0      | 0   | 0   | 0.5 | 0  | 0  | 0 | 0  | 0   | 0   | 0   | 4.0 |
| SC State             | 11/18/16 |    | 17  | 4-7    | .571  | 1-2     | .500  | 0-1       | .000  | 1      | 3   | 4   | 1.7 | 3  | 0  | 2 | 3  | 2   | 2   | 9   | 5.7 |
| Michigan             | 11/23/16 |    | 11  | 0-1    | .000  | 0-0     | .000  | 0-2       | .000  | 0      | 0   | 0   | 1.3 | 2  | 0  | 0 | 1  | 0   | 1   | 0   | 4.3 |
| vs. Syracuse         | 11/26/16 |    | 2   | 0-0    | .000  | 0-0     | .000  | 0-0       | .000  | 0      | 0   | 0   | 1.0 | 2  | 0  | 0 | 0  | 0   | 0   | 0   | 3.4 |
| Vermont              | 12/1/16  |    | 13  | 0-1    | .000  | 0-0     | .000  | 0-0       | .000  | 0      | 2   | 2   | 1.2 | 0  | 0  | 1 | 0  | 0   | 1   | 0   | 2.8 |
| FIU                  | 12/4/16  |    | 25  | 2-4    | .500  | 0-2     | .000  | 0-0       | .000  | 1      | 1   | 2   | 1.7 | 1  | 0  | 4 | 0  | 0   | 1   | 4   | 3.0 |
| vs. Seton Hall       | 12/12/16 |    | 9   | 0-0    | .000  | 0-0     | .000  | 0-0       | .000  | 0      | 0   | 0   | 1.1 | 0  | 0  | 0 | 1  | 0   | 0   | 0   | 2.6 |
| at USF               | 12/17/16 |    | 26  | 3-7    | .429  | 3-6     | .500  | 2-2       | 1.000 | 0      | 2   | 2   | 1.2 | 1  | 0  | 5 | 2  | 1   | 0   | 11  | 3.6 |
| Clemson              | 12/21/16 |    | 5   | 0-2    | .000  | 0-1     | .000  | 0-0       | .000  | 0      | 1   | 1   | 1.2 | 1  | 0  | 0 | 3  | 1   | 0   | 0   | 3.2 |
| Lander               | 12/27/16 |    | 20  | 6-10   | .600  | 5-7     | .714  | 3-3       | 1.000 | 0      | 0   | 0   | 1.1 | 2  | 0  | 4 | 3  | 0   | 1   | 20  | 4.7 |
| at Memphis           | 12/30/16 |    | 24  | 3-8    | .375  | 3-7     | .428  | 1-3       | .333  | 1      | 1   | 2   | 1.2 | 2  | 0  | 1 | 2  | 0   | 1   | 10  | 5.2 |
| at Georgia           | 1/4/17   |    | 12  | 0-4    | .000  | 0-3     | .000  | 0-0       | .000  | 0      | 1   | 1   | 1.2 | 1  | 0  | 1 | 0  | 0   | 0   | 0   | 4.8 |
| Texas A&M            | 1/7/17   |    | 16  | 6-8    | .750  | 3-3     | 1.000 | 4-4       | 1.000 | 2      | 2   | 4   | 1.4 | 1  | 0  | 2 | 1  | 0   | 2   | 19  | 5.8 |
| at Tennessee         | 1/11/17  |    | 14  | 2-6    | .333  | 0-1     | .000  | 1-3       | .333  | 0      | 2   | 2   | 1.4 | 1  | 0  | 2 | 2  | 0   | 2   | 5   | 5.7 |
| Ole Miss             | 1/14/17  |    | 17  | 3-7    | .429  | 2-5     | .400  | 4-4       | 1.000 | 0      | 3   | 3   | 1.5 | 0  | 0  | 0 | 3  | 0   | 1   | 12  | 6.1 |
| Florida              | 1/18/17  |    | 22  | 2-11   | .182  | 2-5     | .400  | 1-2       | .500  | 0      | 5   | 5   | 1.7 | 4  | 0  | 3 | 3  | 0   | 1   | 7   | 6.2 |
| at Kentucky          | 1/21/17  | *  | 19  | 1-6    | .167  | 0-3     | .000  | 1-2       | .500  | 0      | 3   | 3   | 1.8 | 2  | 0  | 1 | 4  | 0   | 0   | 3   | 6.0 |
| Auburn               | 1/24/17  |    | 6   | 0-1    | .000  | 0-0     | .000  | 1-2       | .500  | 0      | 1   | 1   | 1.7 | 1  | 0  | 2 | 1  | 0   | 0   | 1   | 5.7 |
| at Missouri          | 1/28/17  |    | 19  | 4-7    | .571  | 3-4     | .750  | 2-4       | .500  | 0      | 0   | 0   | 1.7 | 0  | 0  | 2 | 1  | 0   | 0   | 13  | 6.1 |
| at LSU               | 2/1/17   |    | 11  | 1-4    | .250  | 1-4     | .250  | 3-4       | .750  | 0      | 2   | 2   | 1.7 | 0  | 0  | 1 | 2  | 0   | 0   | 6   | 6.1 |
| Georgia              | 2/4/17   |    | 8   | 3-4    | .750  | 1-2     | .500  | 0-0       | .000  | 1      | 1   | 2   | 1.7 | 0  | 0  | 0 | 1  | 0   | 0   | 7   | 6.1 |
| Alabama              | 2/7/17   |    | 7   | 0-1    | .000  | 0-0     | .000  | 0-0       | .000  | 0      | 0   | 0   | 1.6 | 0  | 0  | 0 | 0  | 0   | 1   | 0   | 5.9 |
| at Mississippi State | 2/11/17  |    |     |        |       |         |       |           |       |        |     |     |     |    |    |   |    |     |     |     |     |
| Arkansas             | 2/15/17  |    |     |        |       |         |       |           |       |        |     |     |     |    |    |   |    |     |     |     |     |
| at Vanderbilt        | 2/18/17  |    |     |        |       |         |       |           |       |        |     |     |     |    |    |   |    |     |     |     |     |
| at Florida           | 2/21/17  |    |     |        |       |         |       |           |       |        |     |     |     |    |    |   |    |     |     |     |     |
| Tennessee            | 2/25/17  |    |     |        |       |         |       |           |       |        |     |     |     |    |    |   |    |     |     |     |     |
| Mississippi State    | 2/28/17  |    |     |        |       |         |       |           |       |        |     |     |     |    |    |   |    |     |     |     |     |
| at Ole Miss          | 3/4/17   |    |     |        |       |         |       |           |       |        |     |     |     |    |    |   |    |     |     |     |     |
| vs. SEC Tournament   | TBD      |    |     |        |       |         |       |           |       |        |     |     |     |    |    |   |    |     |     |     |     |
| vs. NCAA Tourname    |          |    |     |        |       |         |       |           |       |        |     |     |     |    |    |   |    |     |     |     |     |

#### **CAREER STATISTICS**

| Season | GP-GS | Min | Avg | FG | FGA | Pct | 3FG 3FGA | Pct | FT | FTA | Pct | Off | Def | Tot | Avg | PF | FO | Ast | TO | Blk | Stl | Pts | Avg |
|--------|-------|-----|-----|----|-----|-----|----------|-----|----|-----|-----|-----|-----|-----|-----|----|----|-----|----|-----|-----|-----|-----|
|        |       |     |     |    |     |     | 26 57    |     |    |     |     |     |     |     |     |    |    |     |    |     |     |     |     |

| Season | GP-GS | Min | Avg  | FG | FGA | Pct  | 3FG 3F | FGA | Pct  | FT | FTA | Pct  | Off | Def | Tot | Avg | PF | FO | Ast | TO | Blk | Stl | Pts | Avg |
|--------|-------|-----|------|----|-----|------|--------|-----|------|----|-----|------|-----|-----|-----|-----|----|----|-----|----|-----|-----|-----|-----|
| 2017   | 11-1  | 151 | 13.7 | 22 | 59  | .373 | 12     | 30  | .400 | 17 | 25  | .680 | 3   | 20  | 23  | 2.1 | 11 | 0  | 14  | 18 | 0   | 7   | 73  | 6.6 |



### **GUEYE'S SEASON HIGHS**

**Points** 

6, vs. SC State (Nov. 18, 2016)

Field Goals

2, vs. Lander (Dec. 27, 2016)

Field Goal Attempts

3, twice, last vs. Lander (Dec. 27, 2016)

3-Point Field Goals

3-Point Field Goal Attempts

Free Throws

4, vs. SC State (Nov. 18, 2016)

Free Throw Attempts

4, vs. SC State (Nov. 18, 2016)

Rebounds

5, vs. SC State (Nov. 18, 2016)

Assists

1, twice, last vs. Georgia (Feb. 4, 2017)

**Blocks** 

2, twice, last vs. Lander (Dec. 27, 2016)

Steals

1, twice, last vs. Ole Miss (Jan. 14, 2017)

**Minutes** 

18, vs. Lander (Dec. 27, 2016)

## **#12 KHADIM GUEYE**

FRESHMAN | FORWARD | 7'0" | HS DAKAR, SENEGAL/VICTORY ROCK PREP

### **SEASON NOTABLES**

- Scored six points with seven rebounds in the exhibition win vs. Newberry
- Collected two rebounds in win vs. Holy Cross (Nov. 13)
- Played 17 minutes off the bench and scored first career points after going 4-for-4 from the free throw line in win vs. SC State (Nov. 18), also had new single-game high five rebounds
- Snagged two rebounds in 13 minutes off the bench in win vs. No. 25/24 Michigan (Nov. 23)
- Recorded four minutes in victory over No. 18/16 Syracuse (Nov. 26)
- Saw six minutes of action off the bench in win vs. Vermont (Dec. 1)
- Played eight minutes in win vs. FIU (Dec. 4)
- Logged two minutes in loss vs. Seton Hall (Dec. 12) at Madison Square Garden
- Posted two rebounds and a block in 13 minutes off the bench in win at USF (Dec. 17)
- Matched a career-high with 17 minutes playing in a reserve role in loss vs. Clemson (Dec. 21), had one point and a rebound, his free throw in second half was his first points since SC State (Nov. 18)
- Blocked two shots, and added four points in win over Lander (Dec. 27)

### 2016-17

| Opponent             | Date     | GS | Min | FG-FGA | Pct  | 3FG-FGA | Pct  | FT-FTA     |         | Off   | Def | Tot | Avg |   | FO | A | TO | Blk | Stl | Pts | Avg |
|----------------------|----------|----|-----|--------|------|---------|------|------------|---------|-------|-----|-----|-----|---|----|---|----|-----|-----|-----|-----|
| Louisiana Tech       | 11/11/16 |    | 1   | 0-0    | .000 | 0-0     | .000 | 0-0        | .000    | 0     | 0   | 0   | 0.0 | 3 | 0  | 0 | 1  | 0   | 0   | 0   | 0.0 |
| Holy Cross           | 11/13/16 |    | 13  | 0-0    | .000 | 0-0     | .000 | 0-0        | .000    | 1     | 1   | 2   | 1.0 | 1 | 0  | 0 | 1  | 1   | 0   | 0   | 0.0 |
| Monmouth             | 11/15/16 |    | 1   | 0-0    | .000 | 0-0     | .000 | 0-0        | .000    | 0     | 0   | 0   | 0.7 | 2 | 0  | 0 | 1  | 0   | 0   | 0   | 0.0 |
| SC State             | 11/18/16 |    | 17  | 1-3    | .333 | 0-0     | .000 | 4-4        | 1.000   | 2     | 3   | 5   | 1.8 | 0 | 0  | 0 | 0  | 2   | 0   | 6   | 1.5 |
| Michigan             | 11/23/16 |    | 13  | 0-2    | .000 | 0-0     | .000 | 0-0        | .000    | 1     | 1   | 2   | 1.8 | 2 | 0  | 0 | 0  | 0   | 0   | 0   | 1.2 |
| vs. Syracuse         | 11/26/16 |    | 4   | 0-0    | .000 | 0-0     | .000 | 0-0        | .000    | 0     | 0   | 0   | 1.5 | 2 | 0  | 0 | 0  | 0   | 0   | 0   | 1.0 |
| Vermont              | 12/1/16  |    | 6   | 0-1    | .000 | 0-0     | .000 | 0-0        | .000    | 0     | 0   | 0   | 1.3 | 2 | 0  | 0 | 0  | 0   | 0   | 0   | 0.9 |
| FIU                  | 12/4/16  |    | 8   | 0-1    | .000 | 0-0     | .000 | 0-0        | .000    | 0     | 0   | 0   | 1.1 | 2 | 0  | 0 | 1  | 0   | 0   | 0   | 0.8 |
| vs. Seton Hall       | 12/12/16 |    | 2   | 0-0    | .000 | 0-0     | .000 | 0-0        | .000    | 0     | 0   | 0   | 1.0 | 2 | 0  | 0 | 0  | 0   | 0   | 0   | 0.7 |
| at USF               | 12/17/16 |    | 13  | 0-0    | .000 | 0-0     | .000 | 0-0        | .000    | 1     | 1   | 2   | 1.1 | 2 | 0  | 0 | 0  | 1   | 0   | 0   | 0.6 |
| Clemson              | 12/21/16 |    | 17  | 0-0    | .000 | 0-0     | .000 | 1-2        | .500    | 1     | 0   | 1   | 1.1 | 4 | 0  | 0 | 0  | 0   | 0   | 1   | 0.6 |
| Lander               | 12/27/16 |    | 18  | 2-3    | .667 | 0-0     | .000 | 0-2        | .000    | 0     | 3   | 3   | 1.3 | 1 | 0  | 1 | 1  | 2   | 0   | 4   | 0.9 |
| at Memphis           | 12/30/16 |    | 8   | 0-0    | .000 | 0-0     | .000 | 0-0        | .000    | 0     | 2   | 2   | 1.3 | 2 | 0  | 0 | 0  | 0   | 1   | 0   | 0.8 |
| at Georgia           | 1/4/17   |    | 5   | 0-0    | .000 | 0-0     | .000 | 0-0        | .000    | 0     | 0   | 0   | 1.2 | 1 | 0  | 0 | 1  | 0   | 0   | 0   | 0.8 |
| Texas A&M            | 1/7/17   | -  | -   | -      | -    | -       | -DN  | IP - Coacl | hes Dec | ision | -   | -   | -   | - | -  | - | -  | -   | -   | -   | -   |
| at Tennessee         | 1/11/17  |    | 2   | 0-0    | .000 | 0-0     | .000 | 0-0        | .000    | 0     | 0   | 0   | 1.1 | 1 | 0  | 0 | 0  | 0   | 0   | 0   | 0.7 |
| Ole Miss             | 1/14/17  |    | 7   | 0-0    | .000 | 0-0     | .000 | 0-0        | .000    | 0     | 2   | 2   | 1.2 | 1 | 0  | 0 | 1  | 0   | 1   | 0   | 0.7 |
| Florida              | 1/18/17  |    | 3   | 0-0    | .000 | 0-0     | .000 | 0-0        | .000    | 0     | 0   | 0   | 1.1 | 1 | 0  | 0 | 0  | 0   | 0   | 0   | 0.6 |
| at Kentucky          | 1/21/17  | -  | -   | -      | -    | -       | -DN  | IP - Coacl | hes Dec | ision | -   | -   | -   | - | -  | - | -  | -   | -   | -   | -   |
| Auburn               | 1/24/17  |    | 6   | 0-0    | .000 | 0-0     | .000 | 0-0        | .000    | 0     | 0   | 0   | 1.1 | 3 | 0  | 0 | 1  | 0   | 0   | 0   | 0.6 |
| at Missouri          | 1/28/17  |    | 7   | 0-0    | .000 | 0-0     | .000 | 0-0        | .000    | 0     | 0   | 0   | 1.0 | 1 | 0  | 0 | 0  | 1   | 0   | 0   | 0.6 |
| at LSU               | 2/1/17   |    | 11  | 0-1    | .000 | 0-0     | .000 | 0-0        | .000    | 1     | 2   | 3   | 1.1 | 2 | 0  | 0 | 0  | 0   | 0   | 0   | 0.6 |
| Georgia              | 2/4/17   |    | 10  | 0-0    | .000 | 0-0     | .000 | 0-0        | .000    | 0     | 0   | 0   | 1.0 | 1 | 0  | 1 | 0  | 0   | 0   | 0   | 0.5 |
| Alabama              | 2/7/17   |    | 4   | 0-0    | .000 | 0-0     | .000 | 0-0        | .000    | 0     | 0   | 0   | 1.0 | 1 | 0  | 0 | 0  | 0   | 0   | 0   | 0.5 |
| at Mississippi State | 2/11/17  |    |     |        |      |         |      |            |         |       |     |     |     |   |    |   |    |     |     |     |     |
| Arkansas             | 2/15/17  |    |     |        |      |         |      |            |         |       |     |     |     |   |    |   |    |     |     |     |     |
| at Vanderbilt        | 2/18/17  |    |     |        |      |         |      |            |         |       |     |     |     |   |    |   |    |     |     |     |     |
| at Florida           | 2/21/17  |    |     |        |      |         |      |            |         |       |     |     |     |   |    |   |    |     |     |     |     |
| Tennessee            | 2/25/17  |    |     |        |      |         |      |            |         |       |     |     |     |   |    |   |    |     |     |     |     |
| Mississippi State    | 2/28/17  |    |     |        |      |         |      |            |         |       |     |     |     |   |    |   |    |     |     |     |     |
| at Ole Miss          | 3/4/17   |    |     |        |      |         |      |            |         |       |     |     |     |   |    |   |    |     |     |     |     |
| vs. SEC Tournament   |          |    |     |        |      |         |      |            |         |       |     |     |     |   |    |   |    |     |     |     |     |
| vs. NCAA Tourname    | nt TBD   |    |     |        |      |         |      |            |         |       |     |     |     |   |    |   |    |     |     |     |     |

#### **CAREER STATISTICS**

| Season  | GP-GS | Min | Avg | FG | FGA | Pct  | 3FG | 3FGA | Pct  | FT | FTA | Pct  | Off | Def | Tot | Avg | PF | FO | Ast | TO | Blk | Stl | Pts | Avg |
|---------|-------|-----|-----|----|-----|------|-----|------|------|----|-----|------|-----|-----|-----|-----|----|----|-----|----|-----|-----|-----|-----|
| 2016-17 | 22-0  | 176 | 8.0 | 3  | 11  | .273 | 0   | 0    | .000 | 5  | 8   | .625 | 7   | 15  | 22  | 1.0 | 37 | 0  | 2   | 8  | 7   | 2   | 11  | 0.5 |

| Season | GP-GS | Min | Avg | FG | FGA | Pct  | 3FG 3FGA | Pct  | FT | FTA | Pct  | Off | Def | Tot | Avg | PF | FO | Ast | TO | Blk | Stl | Pts | Avg |
|--------|-------|-----|-----|----|-----|------|----------|------|----|-----|------|-----|-----|-----|-----|----|----|-----|----|-----|-----|-----|-----|
| 2017   | 9-0   | 55  | 6.1 | 0  | 1   | .000 | 0 (      | .000 | 0  | 0   | .000 | 1   | 4   | 5   | 0.6 | 12 | 0  | 1   | 3  | 1   | 1   | 0   | 0.0 |



### **HINSON'S SEASON HIGHS**

**Points** 

2, at LSU (Feb. 1, 2017)

Field Goals

Field Goal Attempts

2, vs. Auburn (Jan. 24, 2017)

3-Point Field Goals

3-Point Field Goal Attempts

1, twice, last at LSU (Feb. 1, 2017)

Free Throws

2, at LSU (Feb. 1, 2017)

Free Throw Attempts

2, at LSU (Feb. 1, 2017)

Rebounds

2, vs. Auburn (Jan. 24, 2017)

**Assists** 

1, vs. Auburn (Jan. 24, 2017)

Blocks

Steals

1, twice, last at LSU (Feb. 1, 2017)

Minutes

5, vs. Auburn (Jan. 24, 2017)

## **#23 EVAN HINSON**

FRESHMAN | GUARD | 6'4" | HS DELTONA, FLA./DELTONA

### **SEASON NOTABLES**

- Also a member of the Carolina football team. Joined the basketball squad at the conclusion of the football season
- Made Gamecock debut in win vs. Ole Miss (Jan. 14)
- Had two rebounds, an assist and a steal in blowout win vs. Auburn (Jan. 24)
- Scored first career points with two makes at the foul line at LSU (Feb. 1)

### 2016-17

| Opponent             | Date     | GS | Min | FG-FGA | Pct  | 3FG-FGA | Pct  | FT-FTA  | Pct    | Off    | Def | Tot | Avg | PF | FO | A | TO | Blk | Stl | Pts | Avg |
|----------------------|----------|----|-----|--------|------|---------|------|---------|--------|--------|-----|-----|-----|----|----|---|----|-----|-----|-----|-----|
| Louisiana Tech       | 11/11/16 | -  | -   | -      | -    | -       | Dì   | NP Foo  | tball  | -      | -   | -   | -   | -  |    | - | -  | -   | -   | -   | -   |
| Holy Cross           | 11/13/16 | -  | -   | -      | -    | -       | Dì   | NP Foor | tball  | -      | -   | -   | -   | -  |    | - | -  | -   | -   | -   | -   |
| Monmouth             | 11/15/16 | -  | -   | -      | -    | -       | Dì   | NP Foor | tball  | -      | -   | -   | -   | -  |    | - | -  | -   | -   | -   | -   |
| SC State             | 11/18/16 | -  | -   | -      | -    | -       | Dì   | NP Foor | tball  | -      | -   | -   | -   | -  |    | - | -  | -   | -   | -   | -   |
| Michigan             | 11/23/16 | -  | -   | -      | -    | -       | Dì   | NP Foo  | tball  | -      | -   | -   | -   | -  |    | - | -  | -   | -   | -   | -   |
| vs. Syracuse         | 11/26/16 | -  | -   | -      | -    | -       | Dì   | NP Foor | tball  | -      | -   | -   | -   | -  |    | - | -  | -   | -   | -   | -   |
| Vermont              | 12/1/16  | -  | -   | -      | -    | -       | Dì   | NP Foo  | tball  | -      | -   | -   | -   | -  |    | - | -  | -   | -   | -   | -   |
| FIU                  | 12/4/16  | -  | -   | -      | -    | -       | Dì   | NP Foor | tball  | -      | -   | -   | -   | -  |    | - | -  | -   | -   | -   | -   |
| vs. Seton Hall       | 12/12/16 | -  | -   | -      | -    | -       | Dì   | NP Foor | tball  | -      | -   | -   | -   | -  |    | - | -  | -   | -   | -   | -   |
| at USF               | 12/17/16 | -  | -   | -      | -    | -       | Dì   | NP Foor | tball  | -      | -   | -   | -   | -  |    | - | -  | -   | -   | -   | -   |
| Clemson              | 12/21/16 | -  | -   | -      | -    | -       | Dì   | NP Foor | tball  | -      | -   | -   | -   | -  |    | - | -  | -   | -   | -   | -   |
| Lander               | 12/27/16 | -  | -   | -      | -    | -       | Dì   | NP Foor | tball  | -      | -   | -   | -   | -  |    | - | -  | -   | -   | -   | -   |
| at Memphis           | 12/30/16 | -  | -   | -      | -    | -       | Dì   | NP Foor | tball  | -      | -   | -   | -   | -  |    | - | -  | -   | -   | -   | -   |
| at Georgia           | 1/4/17   | -  | -   | -      | -    | -       | -DNP | - Coac  | hes De | cision | -   | -   | -   | -  | -  | - | -  | -   | -   | -   | -   |
| Texas A&M            | 1/7/17   | -  | -   | -      | -    | -       | -DNP | - Coac  | hes De | ision  | -   | -   | -   | -  | -  | - | -  | -   | -   | -   | -   |
| at Tennessee         | 1/11/17  | -  | -   | -      | -    | -       | -DNP | - Coac  | hes De | ision  | -   | -   | -   | -  | -  | - | -  | -   | -   | -   | -   |
| Ole Miss             | 1/14/17  |    | 3   | 0-0    | .000 | 0-0     | .000 | 0-0     | .000   | 0      | 0   | 0   | 0.0 | 0  | 0  | 0 | 0  | 0   | 0   | 0   | 0.0 |
| Florida              | 1/18/17  | -  | -   | -      | -    | -       | -DNP | - Coac  | hes De | cision | -   | -   | -   | -  | -  | - | -  | -   | -   | -   | -   |
| at Kentucky          | 1/21/17  |    | 1   | 0-0    | .000 | 0-0     | .000 | 0-0     | .000   | 0      | 0   | 0   | 0.0 | 0  | 0  | 0 | 0  | 0   | 0   | 0   | 0.0 |
| Auburn               | 1/24/17  |    | 5   | 0-2    | .000 | 0-1     | .000 | 0-0     | .000   | 0      | 2   | 2   | 0.7 | 2  | 0  | 1 | 0  | 0   | 1   | 0   | 0.0 |
| at Missouri          | 1/28/17  | -  | -   | -      | -    | -       | -DNP | - Coac  | hes De | ision  | -   | -   | -   | -  | -  | - | -  | -   | -   | -   | -   |
| at LSU               | 2/1/17   |    | 3   | 0-1    | .000 | 0-1     | .000 | 2-2     | 1.000  | 0      | 1   | 1   | 0.8 | 0  | 0  | 0 | 0  | 0   | 1   | 2   | 0.5 |
| Georgia              | 2/4/17   | -  | -   | -      | -    | -       | -DNP | - Coac  | hes De | cision | -   | -   | -   | -  | -  | - | -  | -   | -   | -   | -   |
| Alabama              | 2/7/17   | -  | -   | -      | -    | -       | -DNP | - Coac  | hes De | ision  | -   | -   | -   | -  | -  | - | -  | -   | -   | -   | -   |
| at Mississippi State | 2/11/17  |    |     |        |      |         |      |         |        |        |     |     |     |    |    |   |    |     |     |     |     |
| Arkansas             | 2/15/17  |    |     |        |      |         |      |         |        |        |     |     |     |    |    |   |    |     |     |     |     |
| at Vanderbilt        | 2/18/17  |    |     |        |      |         |      |         |        |        |     |     |     |    |    |   |    |     |     |     |     |
| at Florida           | 2/21/17  |    |     |        |      |         |      |         |        |        |     |     |     |    |    |   |    |     |     |     |     |
| Tennessee            | 2/25/17  |    |     |        |      |         |      |         |        |        |     |     |     |    |    |   |    |     |     |     |     |
| Mississippi State    | 2/28/17  |    |     |        |      |         |      |         |        |        |     |     |     |    |    |   |    |     |     |     |     |
| at Ole Miss          | 3/4/17   |    |     |        |      |         |      |         |        |        |     |     |     |    |    |   |    |     |     |     |     |
| vs. SEC Tournament   | TBD      |    |     |        |      |         |      |         |        |        |     |     |     |    |    |   |    |     |     |     |     |
| vs. NCAA Tourname    | nt TBD   |    |     |        |      |         |      |         |        |        |     |     |     |    |    |   |    |     |     |     |     |

#### **CAREER STATISTICS**

| Season  | GP-GS | Min | Avg | FG | FGA | Pct  | 3FG 3FGA | Pct  | FT | FTA P  | ct Off | Def | Tot | Avg | PF | FO | Ast | TO | Blk | Stl | Pts | Avg |
|---------|-------|-----|-----|----|-----|------|----------|------|----|--------|--------|-----|-----|-----|----|----|-----|----|-----|-----|-----|-----|
| 2016-17 | 4-0   | 12  | 3.0 | 0  | 3   | .000 | 0 2      | .000 | 2  | 2 1.00 | 0 0    | 3   | 3   | 0.8 | 3  | 0  | 1   | 0  | 0   | 2   | 2   | 0.5 |

| Season | GP-GS | Min | Avg | FG | FGA | Pct | 3FG 3FGA | Pct | FT | FTA P | ct Off | Def | Tot | Avg | PF | FO | Ast | TO | Blk | Stl | Pts | Avg |
|--------|-------|-----|-----|----|-----|-----|----------|-----|----|-------|--------|-----|-----|-----|----|----|-----|----|-----|-----|-----|-----|
|        |       |     |     |    |     |     | 0 2      |     |    |       |        |     |     |     |    |    |     |    |     | 2   | 2   | 0.5 |



## KEITA'S SEASON HIGHS

7, vs. Lander (Dec. 27, 2016)

#### Field Goals

3, twice, last vs. Lander (Dec. 27, 2016)

#### Field Goal Attempts

6, twice, last vs. Lander (Dec. 27, 2016)

#### 3-Point Field Goals

3-Point Field Goal Attempts

#### Free Throws

3, vs. Seton Hall (Dec. 12, 2016)

#### Free Throw Attempts

3, vs. Seton Hall (Dec. 12, 2016)

#### Rebounds

7, vs. Memphis (Dec. 30, 2016)

#### Assists

1, vs. Syracuse (Nov. 26, 2016)

#### **Blocks**

1, 3x, last at Tennessee (Jan. 11, 2017)

#### Steals

2, at Kentucky (Jan. 21, 2017)

#### Minutes

19, vs. FIU (Dec. 4, 2016)

## **#24 SEDEE KEITA**

FRESHMAN | FORWARD | 6'9" | HS PHILADELPHIA, PA./22FT BASKETBALL ACADEMY

### **SEASON NOTABLES**

- Made South Carolina debut in win vs. No. 24/25 Michigan after missing the first four games with a wrist injury, played eight minutes off bench and recorded one rebound on the offensive end
- Led all big men with 15 minutes off the bench in win vs. No. 18/16 Syracuse (Nov. 26), tallied one rebound, one assist, one block and one steal
- Scored first career points (4) in win vs. Vermont (Dec. 1), also recorded three rebounds in 10 minutes off the bench
- Played 19 minutes and logged six points and four rebounds in win vs. FIU (Dec. 4)
- Logged 18 minutes off the bench, recording five points and three rebounds in loss vs. Seton Hall (Dec. 12) at Madison Square Garden
- Saw three minutes of action but did not record any stats in win at USF (Dec. 17)
- Played seven minutes and gathered two rebounds in loss vs. Clemson (Dec. 21)
- Scored a career-high seven points, while pulling down five rebounds in win over Lander (Dec. 27)
- Played a season-high 25 minutes off the bench, pulling down career-high seven rebounds with two steals at Memphis (Dec. 30)
- Pulled down five rebounds in win at Tennessee in 10 minutes of action off the bench (Jan. 11)
- Grabbed four rebounds and blocked a shot in win vs. No. 19/21 Florida (Jan. 18)
- Had three rebounds and career-high two steals in loss at No. 5/5 Kentucky (Jan. 21)

### 2016-17


| Opponent             | Date     | GS | Min | FG-FGA | Pct  | 3FG-FGA | Pct  | FT-FTA     | Pct    | Off   | Def | Tot | Avg | PF | FO | A | TO | Blk | Stl | Pts | Avg |
|----------------------|----------|----|-----|--------|------|---------|------|------------|--------|-------|-----|-----|-----|----|----|---|----|-----|-----|-----|-----|
| Louisiana Tech       | 11/11/16 | -  | -   | -      | -    | -       | -DN  | IP - wrist | injury | -     | -   | -   | -   | -  | -  | - | -  | -   | -   | -   | -   |
| Holy Cross           | 11/13/16 | -  | -   | -      | -    | -       | -DN  | √P - wrist | injury | -     | -   | -   | -   | -  | -  | - | -  | -   | -   | -   | -   |
| Monmouth             | 11/15/16 | -  | -   | -      | -    | -       | -DN  | √P - wrist | injury | -     | -   | -   | -   | -  | -  | - | -  | -   | -   | -   | -   |
| SC State             | 11/18/16 | -  | -   | -      | -    | -       | -DN  | IP - wrist | injury | -     | -   | -   | -   | -  | -  | - | -  | -   | -   | -   | -   |
| Michigan             | 11/23/16 |    | 8   | 0-0    | .000 | 0-0     | .000 | 0-0        | .000   | 1     | 0   | 1   | 1.0 | 2  | 0  | 0 | 2  | 0   | 0   | 0   | 0.0 |
| vs. Syracuse         | 11/26/16 |    | 15  | 0-2    | .000 | 0-0     | .000 | 0-0        | .000   | 0     | 1   | 1   | 1.0 | 1  | 0  | 1 | 1  | 1   | 1   | 0   | 0.0 |
| Vermont              | 12/1/16  |    | 10  | 1-4    | .250 | 0-0     | .000 | 2-2        | 1.000  | 1     | 2   | 3   | 1.7 | 2  | 0  | 0 | 1  | 0   | 0   | 4   | 1.3 |
| FIU                  | 12/4/16  |    | 19  | 3-6    | .500 | 0-0     | .000 | 0-0        | .000   | 1     | 3   | 4   | 2.3 | 0  | 0  | 0 | 0  | 1   | 0   | 6   | 2.5 |
| vs. Seton Hall       | 12/12/16 |    | 18  | 1-5    | .200 | 0-0     | .000 | 3-4        | .750   | 1     | 2   | 3   | 2.4 | 3  | 0  | 0 | 0  | 0   | 0   | 5   | 3.0 |
| at USF               | 12/17/16 |    | 3   | 0-0    | .000 | 0-0     | .000 | 0-0        | .000   | 0     | 0   | 0   | 2.0 | 0  | 0  | 0 | 0  | 0   | 0   | 0   | 2.5 |
| Clemson              | 12/21/16 |    | 7   | 0-1    | .000 | 0-0     | .000 | 00-0       | .000   | 0     | 1   | 1   | 1.9 | 2  | 0  | 0 | 0  | 0   | 0   | 0   | 2.1 |
| Lander               | 12/27/16 |    | 18  | 3-6    | .500 | 0-0     | .000 | 1-2        | .500   | 3     | 2   | 5   | 2.3 | 0  | 0  | 0 | 1  | 0   | 0   | 7   | 2.8 |
| at Memphis           | 12/30/16 |    | 25  | 0-3    | .000 | 0-0     | .000 | 0-0        | .000   | 5     | 2   | 7   | 2.8 | 4  | 0  | 1 | 0  | 1   | 2   | 0   | 2.4 |
| at Georgia           | 1/4/17   |    | 13  | 0-1    | .000 | 0-0     | .000 | 0-0        | .000   | 0     | 1   | 1   | 2.6 | 2  | 0  | 0 | 0  | 2   | 0   | 0   | 2.2 |
| Texas A&M            | 1/7/17   |    | 4   | 0-1    | .000 | 0-0     | .000 | 0-0        | .000   | 0     | 0   | 0   | 2.4 | 0  | 0  | 0 | 0  | 0   | 0   | 0   | 2.0 |
| at Tennessee         | 1/11/17  |    | 10  | 0-0    | .000 | 0-0     | .000 | 0-0        | .000   | 0     | 5   | 5   | 2.6 | 2  | 0  | 0 | 0  | 1   | 0   | 0   | 1.8 |
| Ole Miss             | 1/14/17  |    | 8   | 0-1    | .000 | 0-0     | .000 | 0-2        | .000   | 0     | 1   | 1   | 2.5 | 3  | 0  | 0 | 2  | 0   | 1   | 0   | 1.7 |
| Florida              | 1/18/17  |    | 13  | 0-1    | .000 | 0-0     | .000 | 1-3        | .333   | 1     | 3   | 4   | 2.6 | 5  | 1  | 1 | 3  | 1   | 0   | 1   | 1.6 |
| at Kentucky          | 1/21/17  |    | 17  | 0-1    | .000 | 0-0     | .000 | 0-0        | .000   | 2     | 1   | 2   | 2.6 | 2  | 0  | 0 | 0  | 0   | 2   | 0   | 1.5 |
| Auburn               | 1/24/17  |    | 1   | 0-0    | .000 | 0-0     | .000 | 0-0        | .000   | 0     | 0   | 0   | 2.4 | 0  | 0  | 0 | 0  | 0   | 0   | 0   | 1.4 |
| at Missouri          | 1/28/17  | -  | -   | -      | -    | -       |      | NP - Coac  |        |       | -   | -   | -   | -  | -  | - | -  | -   | -   | -   | -   |
| at LSU               | 2/1/17   | -  | -   | -      | -    | -       |      | NP - Coac  |        | ision | -   | -   | -   | -  | -  | - | -  | -   | -   | -   | -   |
| Georgia              | 2/4/17   |    | 2   | 0-0    | .000 | 0-0     | .000 | 0-0        | .000   | 0     | 0   | 0   | 2.3 | 1  | 0  | 0 | 0  | 0   | 0   | 0   | 1.4 |
| Alabama              | 2/7/17   |    | 6   | 0-2    | .000 | 0-0     | .000 | 0-0        | .000   | 1     | 2   | 3   | 2.3 | 1  | 0  | 0 | 0  | 0   | 0   | 0   | 1.3 |
| at Mississippi State | 2/11/17  |    |     |        |      |         |      |            |        |       |     |     |     |    |    |   |    |     |     |     |     |
| Arkansas             | 2/15/17  |    |     |        |      |         |      |            |        |       |     |     |     |    |    |   |    |     |     |     |     |
| at Vanderbilt        | 2/18/17  |    |     |        |      |         |      |            |        |       |     |     |     |    |    |   |    |     |     |     |     |
| at Florida           | 2/21/17  |    |     |        |      |         |      |            |        |       |     |     |     |    |    |   |    |     |     |     |     |
| Tennessee            | 2/25/17  |    |     |        |      |         |      |            |        |       |     |     |     |    |    |   |    |     |     |     |     |
| Mississippi State    | 2/28/17  |    |     |        |      |         |      |            |        |       |     |     |     |    |    |   |    |     |     |     |     |
| at Ole Miss          | 3/4/17   |    |     |        |      |         |      |            |        |       |     |     |     |    |    |   |    |     |     |     |     |
| vs. SEC Tournament   | TBD      |    |     |        |      |         |      |            |        |       |     |     |     |    |    |   |    |     |     |     |     |
| vs. NCAA Tourname    | ent TBD  |    |     |        |      |         |      |            |        |       |     |     |     |    |    |   |    |     |     |     |     |

vs. NCAA Tournament TBD

#### **CAREER STATISTICS**

| Season | GP-GS | Min | Avg | FG | FGA | Pct | 3FG 3FGA | Pct | FT | FTA | Pct | Off | Def | Tot | Avg | PF | FO | Ast | TO | Blk | Stl | Pts | Avg |
|--------|-------|-----|-----|----|-----|-----|----------|-----|----|-----|-----|-----|-----|-----|-----|----|----|-----|----|-----|-----|-----|-----|
|        |       |     |     |    |     |     | 0 0      |     |    |     |     |     |     |     |     |    |    |     |    |     |     |     |     |

| Season | GP-GS | Min | Avg | FG | FGA | Pct  | 3FG 3FG | A Pct | FT | FTA | Pct  | Off | Def | Tot | Avg | PF | FO | Ast | TO | Blk | Stl | Pts | Avg |
|--------|-------|-----|-----|----|-----|------|---------|-------|----|-----|------|-----|-----|-----|-----|----|----|-----|----|-----|-----|-----|-----|
| 2017   | 9-0   | 74  | 8.2 | 0  | 7   | .000 | 0       | 000.  | 1  | 6   | .167 | 4   | 13  | 17  | 1.9 | 16 | 1  | 1   | 5  | 4   | 3   | 1   | 0.1 |



### KOTSAR'S SEASON HIGHS

**Points** 

16, vs. Syracuse (Nov. 26, 2016)

Field Goals

7, 3x, last vs. Vermont (Dec. 1, 2016)

Field Goal Attempts

13, vs. Clemson (Dec. 16, 2016)

3-Point Field Goals

3-Point Field Goal Attempts

Free Throws

4, vs. Auburn (Jan. 24, 2017)

Free Throw Attempts

7, vs. Auburn (Jan. 24, 2017)

Rebounds

11, vs. Lander (Dec. 27, 2016)

2 ,

3, vs. FIU (Dec. 4, 2016)

Blocks

2, 3x, last vs. Ole Miss (Jan. 14, 2017)

Steals

4, vs. FIU (Dec. 4, 2016)

Minutes

32, last at Missouri (Jan. 28, 2017)

### **#21 MAIK KOTSAR**

FRESHMAN | FORWARD | 6'10" | HS
TALLIN, ESTONIA/SUNRISE CHRISTIAN ACADEMY

### **SEASON NOTABLES**

- Started first career game and scored four points with a pair of rebounds and a steal in opener vs. La Tech (Nov. 11)
- Scored in double figures (15 points) for the first time in his career in win vs. SC State (Nov. 18) after going a perfect 7-for-7 from the field, also led team with eight rebounds
- Posted 10 points and five rebounds in 23 minutes in win vs. No. 25/24 Michigan (Nov. 23), scored in double figures for the second straight game
- Finished tied for team-lead with career-high 16 points (7-of-9 shooting) in victory over No. 18/16 Syracuse (Nov. 26), had two steals and two rebounds in 30 minutes, which was new career-high for minutes played
- Tallied 14 points, including 12 in the second half, on 7-of-10 shooting in win vs. Vermont (Dec.1 ) for his fourth-straight game in double-figures, also had five rebounds and a steal in 26 minutes
- Posted cour points, six rebounds and set new career-highs with three assists and four steals in win vs. FIU (Dec. 4), five of six rebounds came on offensive glass
- Recorded four points, seven rebounds and two steals in loss vs. Seton Hall (Dec. 12) at Madison Square Garden, played only 19 minutes due to foul trouble
- Tallied 11 points (5-of-6) and led the team with nine rebounds (career-high) in win at USF (Dec. 17), played 30 minutes to match a career-high
- One of three Gamecocks in double-figures with 10 points (5-of-13) in loss vs. Clemson (Dec. 21), tied for team lead with eight rebounds, also had two steals in 27 minutes
- Collected first double-double of his career with 10 points, and 11 rebounds which matched a team high in win over Lander (Dec. 27)
- Five points and five rebounds with two assists in loss at Memphis (Dec. 30)
- Grabbed eight rebounds to lead team in win at Tennessee (Jan. 11)
- Led team after pulling down nine rebounds in win vs. No. 19/21 Florida (Jan. 18), also had five points an assist and a block
- Tied for team lead with eight rebounds in blowout win vs. Auburn (Jan. 24), also had eight points
- $\bullet$  Set new career-high for minutes (32), which led the team in win at Mizzou (Jan. 28)
- Had seven points and tied for the team lead with seven rebounds in win vs. Georgia (Feb. 4)

#### 2016-17

| Opponent             | Date     | GS | Min | FG-FGA |       | 3FG-FGA | Pct  | FT-FTA |       | Off | Def | Tot | Avg |   | FO | A | TO | Blk | Stl | Pts | Avg |
|----------------------|----------|----|-----|--------|-------|---------|------|--------|-------|-----|-----|-----|-----|---|----|---|----|-----|-----|-----|-----|
| Louisiana Tech       | 11/11/16 | *  | 14  | 2-2    | 1.000 | 0-0     | .000 | 0-3    | .000  | 1   | 1   | 2   | 2.0 | 4 | 0  | 0 | 0  | 0   | 1   | 4   | 4.0 |
| Holy Cross           | 11/13/16 | *  | 15  | 2-2    | 1.000 | 0-0     | .000 | 2-2    | 1.000 | 1   | 2   | 3   | 2.5 | 3 | 0  | 0 | 1  | 0   | 0   | 6   | 5.0 |
| Monmouth             | 11/15/16 | *  | 26  | 2-5    | .400  | 0-0     | .000 | 0-0    | .000  | 1   | 1   | 2   | 2.3 | 4 | 0  | 1 | 1  | 0   | 0   | 4   | 4.7 |
| SC State             | 11/18/16 | *  | 23  | 7-7    | 1.000 | 0-0     | .000 | 1-3    | .333  | 4   | 4   | 8   | 3.8 | 1 | 0  | 1 | 0  | 2   | 0   | 15  | 7.3 |
| Michigan             | 11/23/16 | *  | 23  | 4-7    | .571  | 0-0     | .000 | 2-2    | 1.000 | 2   | 3   | 5   | 4.0 | 3 | 0  | 2 | 0  | 0   | 0   | 10  | 7.8 |
| vs. Syracuse         | 11/26/16 | *  | 30  | 7-9    | .778  | 0-0     | .000 | 2-2    | 1.000 | 0   | 2   | 2   | 3.7 | 3 | 0  | 0 | 2  | 0   | 2   | 16  | 9.2 |
| Vermont              | 12/1/16  | *  | 26  | 7-10   | .700  | 0-0     | .000 | 0-0    | .000  | 0   | 5   | 5   | 3.9 | 2 | 0  | 0 | 2  | 0   | 1   | 14  | 9.9 |
| FIU                  | 12/4/16  | *  | 25  | 2-5    | .400  | 0-0     | .000 | 0-0    | .000  | 5   | 1   | 6   | 4.1 | 2 | 0  | 3 | 3  | 0   | 4   | 4   | 9.1 |
| vs. Seton Hall       | 12/12/16 | *  | 19  | 2-6    | .333  | 0-0     | .000 | 0-0    | .000  | 3   | 4   | 7   | 4.4 | 4 | 0  | 0 | 1  | 0   | 2   | 4   | 8.6 |
| at USF               | 12/17/16 | *  | 30  | 5-6    | .833  | 0-0     | .000 | 1-3    | .333  | 2   | 7   | 9   | 4.9 | 3 | 0  | 0 | 0  | 1   | 0   | 11  | 8.8 |
| Clemson              | 12/21/16 | *  | 27  | 5-13   | .385  | 0-0     | .000 | 0-1    | .000  | 6   | 2   | 8   | 5.2 | 2 | 0  | 0 | 0  | 0   | 2   | 10  | 8.9 |
| Lander               | 12/27/16 | *  | 24  | 5-10   | .500  | 0-0     | .000 | 0-2    | .000  | 4   | 7   | 11  | 5.7 | 2 | 0  | 0 | 0  | 2   | 0   | 10  | 9.0 |
| at Memphis           | 12/30/16 | *  | 30  | 2-7    | .285  | 0-0     | .000 | 1-2    | .500  | 3   | 2   | 5   | 5.6 | 3 | 0  | 2 | 3  | 0   | 0   | 5   | 8.7 |
| at Georgia           | 1/4/17   | *  | 16  | 0-2    | .000  | 0-0     | .000 | 0-1    | .000  | 0   | 1   | 1   | 5.3 | 4 | 0  | 0 | 0  | 0   | 0   | 0   | 8.1 |
| Texas A&M            | 1/7/17   | *  | 28  | 1-6    | .167  | 0-0     | .000 | 0-0    | .000  | 2   | 3   | 5   | 5.3 | 2 | 0  | 0 | 0  | 1   | 0   | 2   | 7.7 |
| at Tennessee         | 1/11/17  | *  | 28  | 2-6    | .333  | 0-0     | .000 | 1-2    | .500  | 4   | 4   | 8   | 5.4 | 3 | 0  | 1 | 5  | 0   | 0   | 5   | 7.5 |
| Ole Miss             | 1/14/17  | *  | 16  | 3-6    | .500  | 0-0     | .000 | 0-0    | .000  | 5   | 1   | 6   | 5.5 | 5 | 1  | 0 | 2  | 2   | 1   | 6   | 7.4 |
| Florida              | 1/18/17  | *  | 26  | 2-6    | .333  | 0-0     | .000 | 1-2    | .500  | 4   | 5   | 9   | 5.7 | 3 | 0  | 1 | 2  | 1   | 0   | 5   | 7.3 |
| at Kentucky          | 1/21/17  | *  | 16  | 2-2    | 1.000 | 0-0     | .000 | 0-0    | .000  | 0   | 1   | 1   | 5.4 | 4 | 0  | 1 | 1  | 0   | 1   | 4   | 7.1 |
| Auburn               | 1/24/17  | *  | 25  | 2-4    | .500  | 0-0     | .000 | 4-7    | .571  | 1   | 7   | 8   | 5.6 | 4 | 0  | 2 | 0  | 0   | 1   | 8   | 7.2 |
| at Missouri          | 1/28/17  | *  | 32  | 1-5    | .200  | 0-0     | .000 | 0-0    | .000  | 2   | 4   | 6   | 5.6 | 2 | 0  | 2 | 1  | 0   | 1   | 2   | 6.9 |
| at LSU               | 2/1/17   | *  | 20  | 1-4    | .250  | 0-0     | .000 | 0-4    | .000  | 3   | 1   | 4   | 5.5 | 4 | 0  | 1 | 2  | 0   | 1   | 2   | 6.7 |
| Georgia              | 2/4/17   | *  | 22  | 2-5    | .400  | 0-0     | .000 | 3-4    | .750  | 3   | 4   | 7   | 5.6 | 5 | 1  | 0 | 1  | 1   | 0   | 7   | 6.7 |
| Alabama              | 2/7/17   | *  | 24  | 1-5    | .200  | 0-0     | .000 | 0-0    | .000  | 0   | 2   | 2   | 5.4 | 5 | 1  | 0 | 0  | 0   | 0   | 2   | 6.5 |
| at Mississippi State | 2/11/17  |    |     |        |       |         |      |        |       |     |     |     |     |   |    |   |    |     |     |     |     |
| Arkansas             | 2/15/17  |    |     |        |       |         |      |        |       |     |     |     |     |   |    |   |    |     |     |     |     |
| at Vanderbilt        | 2/18/17  |    |     |        |       |         |      |        |       |     |     |     |     |   |    |   |    |     |     |     |     |
| at Florida           | 2/21/17  |    |     |        |       |         |      |        |       |     |     |     |     |   |    |   |    |     |     |     |     |
| Tennessee            | 2/25/17  |    |     |        |       |         |      |        |       |     |     |     |     |   |    |   |    |     |     |     |     |
| Mississippi State    | 2/28/17  |    |     |        |       |         |      |        |       |     |     |     |     |   |    |   |    |     |     |     |     |
| at Ole Miss          | 3/4/17   |    |     |        |       |         |      |        |       |     |     |     |     |   |    |   |    |     |     |     |     |
| vs. SEC Tournament   | TBD      |    |     |        |       |         |      |        |       |     |     |     |     |   |    |   |    |     |     |     |     |
| vs. NCAA Tourname    | nt TRD   |    |     |        |       |         |      |        |       |     |     |     |     |   |    |   |    |     |     |     |     |

#### **CAREER STATISTICS**

| Season  | GP-GS | Min | Avg  | FG | FGA | Pct  | 3FG 3FGA | Pct  | FT | FTA | Pct  | Off | Def | Tot | Avg | PF | FO | Ast | TO | Blk | Stl | Pts | Avg |
|---------|-------|-----|------|----|-----|------|----------|------|----|-----|------|-----|-----|-----|-----|----|----|-----|----|-----|-----|-----|-----|
| 2016-17 | 24-24 | 565 | 23.5 | 69 | 140 | .493 | 0 0      | .000 | 18 | 40  | .450 | 56  | 74  | 130 | 5.4 | 77 | 3  | 17  | 27 | 10  | 17  | 156 | 6.5 |

| Season | GP-GS | Min | Avg | FG | FGA | Pct | 3FG 3FGA | Pct | FT | FTA | Pct | Off | Def | Tot | Avg | PF | FO | Ast | TO | Blk | Stl | Pts | Avg |
|--------|-------|-----|-----|----|-----|-----|----------|-----|----|-----|-----|-----|-----|-----|-----|----|----|-----|----|-----|-----|-----|-----|
|        |       |     |     |    |     |     | 0 0      |     |    |     |     |     |     |     |     |    |    |     |    |     |     |     |     |



# SCHMITT'S SEASON HIGHS Points

Field Goals

Field Goal Attempts

1, vs. SC State (Nov. 18, 2016)

3-Point Field Goals

3-Point Field Goal Attempts

1, vs. SC State (Nov. 18, 2016)

Free Throws

Free Throw Attempts

Rebounds

Assists

Blocks

-

Steals

Minutes

3, vs. SC State (Nov. 18, 2016)

## **#25 CHRISTIAN SCHMITT**

FRESHMAN | GUARD | 6'0" | HS MARS, PA. | MARS AREA HIGH SCHOOL

### **SEASON NOTABLES**

- Made South Carolina debut in win vs. SC State (Nov. 18), played three minutes and attempted one 3
- Played one minute off the bench in win vs. Vermont (Dec. 1)
- Saw action vs. Lander (Dec. 27)

### 2016-17

| Opponent             | Date     | GS | Min | FG-FGA | Pct  | 3FG-FGA |      | FT-FTA   |         |       | Def | Tot | Avg | PF | FO | A | TO | Blk | Stl | Pts | Avg |
|----------------------|----------|----|-----|--------|------|---------|------|----------|---------|-------|-----|-----|-----|----|----|---|----|-----|-----|-----|-----|
| Louisiana Tech       | 11/11/16 | -  | -   | -      | -    | -       | -DN  | P - Coac | hes De  | ision | -   | -   | -   | -  | -  | - | -  | -   | -   | -   | -   |
| Holy Cross           | 11/13/16 | -  | -   | -      | -    | -       | -DN  | P - Coac | hes De  | ision | -   | -   | -   | -  | -  | - | -  | -   | -   | -   | -   |
| Monmouth             | 11/15/16 | -  | -   | -      | -    | -       | -DN  | P - Coac | hes De  | ision | -   | -   | -   | -  | -  | - | -  | -   | -   | -   | -   |
| SC State             | 11/18/16 |    | 3   | 0-1    | .000 | 0-1     | .000 | 0-0      | .000    | 0     | 0   | 0   | 0   | 0  | 0  | 0 | 2  | 0   | 0   | 0   | 0.0 |
| Michigan             | 11/23/16 | -  | -   | -      | -    | -       | -DN  | P - Coac | hes De  | ision | -   | -   | -   | -  | -  | - | -  | -   | -   | -   | -   |
| vs. Syracuse         | 11/26/16 | -  | -   | -      | -    | -       | -DN  | P - Coac | hes De  | ision | -   | -   | -   | -  | -  | - | -  | -   | -   | -   | -   |
| Vermont              | 12/1/16  |    | 1   | 0-0    | .000 | 0-0     | .000 | 0-0      | .000    | 0     | 0   | 0   | 0   | 0  | 0  | 0 | 0  | 0   | 0   | 0   | 0.0 |
| FIU                  | 12/4/16  | -  | -   | -      | -    | -       | -DN  | P - Coac | hes De  | ision | -   | -   | -   | -  | -  | - | -  | -   | -   | -   | -   |
| vs. Seton Hall       | 12/12/16 | -  | -   | -      | -    | -       | -DN  | P - Coac | hes De  | ision | -   | -   | -   | -  | -  | - | -  | -   | -   | -   | -   |
| at USF               | 12/17/16 | -  | -   | -      | -    | -       | -DN  | P - Coac | hes Dec | ision | -   | -   | -   | -  | -  | - | -  | -   | -   | -   | -   |
| Clemson              | 12/21/16 | -  | -   | -      | -    | -       | -DN  | P - Coac | hes De  | ision | -   | -   | -   | -  | -  | - | -  | -   | -   | -   | -   |
| Lander               | 12/27/16 |    | 1   | 0-0    | .000 | 0-0     | .000 | 0-0      | .000    | 0     | 0   | 0   | 0.0 | 0  | 0  | 0 | 0  | 0   | 0   | 0   | 0.0 |
| at Memphis           | 12/30/16 |    | 1   | 0-0    | .000 | 0-0     | .000 | 0-0      | .000    | 0     | 0   | 0   | 0.0 | 1  | 0  | 0 | 0  | 0   | 0   | 0   | 0.0 |
| at Georgia           | 1/4/17   | -  | -   | -      | -    | -       | -DN  | P - Coac | hes De  | ision | -   | -   | -   | -  | -  | - | -  | -   | -   | -   | -   |
| Texas A&M            | 1/7/17   | -  | -   | -      | -    | -       | -DN  | P - Coac | hes De  | ision | -   | -   | -   | -  | -  | - | -  | -   | -   | -   | -   |
| at Tennessee         | 1/11/17  | -  | -   | -      | -    | -       | -DN  | P - Coac | hes Dec | ision | -   | -   | -   | -  | -  | - | -  | -   | -   | -   | -   |
| Ole Miss             | 1/14/17  | -  | -   | -      | -    | -       | -DN  | P - Coac | hes De  | ision | -   | -   | -   | -  | -  | - | -  | -   | -   | -   | -   |
| Florida              | 1/18/17  | -  | -   | -      | -    | -       | -DN  | P - Coac | hes De  | ision | -   | -   | -   | -  | -  | - | -  | -   | -   | -   | -   |
| at Kentucky          | 1/21/17  | -  | -   | -      | -    | -       | -DN  | P - Coac | hes De  | ision | -   | -   | -   | -  | -  | - | -  | -   | -   | -   | -   |
| Auburn               | 1/24/17  | -  | -   | -      | -    | -       | -DN  | P - Coac | hes De  | ision | -   | -   | -   | -  | -  | - | -  | -   | -   | -   | -   |
| at Missouri          | 1/28/17  | -  | -   | -      | -    | -       | -DN  | P - Coac | hes De  | ision | -   | -   | -   | -  | -  | - | -  | -   | -   | -   | -   |
| at LSU               | 2/1/17   | -  | -   | -      | -    | -       | -DN  | P - Coac | hes De  | ision | -   | -   | -   | -  | -  | - | -  | -   | -   | -   | -   |
| Georgia              | 2/4/17   | -  | -   | -      | -    | -       | -DN  | P - Coac | hes De  | ision | -   | -   | -   | -  | -  | - | -  | -   | -   | -   | -   |
| Alabama              | 2/7/17   | -  | -   | -      | -    | -       | -DN  | P - Coac | hes De  | ision | -   | -   | -   | -  | -  | - | -  | -   | -   | -   | -   |
| at Mississippi State | 2/11/17  |    |     |        |      |         |      |          |         |       |     |     |     |    |    |   |    |     |     |     |     |
| Arkansas             | 2/15/17  |    |     |        |      |         |      |          |         |       |     |     |     |    |    |   |    |     |     |     |     |
| at Vanderbilt        | 2/18/17  |    |     |        |      |         |      |          |         |       |     |     |     |    |    |   |    |     |     |     |     |
| at Florida           | 2/21/17  |    |     |        |      |         |      |          |         |       |     |     |     |    |    |   |    |     |     |     |     |
| Tennessee            | 2/25/17  |    |     |        |      |         |      |          |         |       |     |     |     |    |    |   |    |     |     |     |     |
| Mississippi State    | 2/28/17  |    |     |        |      |         |      |          |         |       |     |     |     |    |    |   |    |     |     |     |     |
| at Ole Miss          | 3/4/17   |    |     |        |      |         |      |          |         |       |     |     |     |    |    |   |    |     |     |     |     |
| vs. SEC Tournament   | TBD      |    |     |        |      |         |      |          |         |       |     |     |     |    |    |   |    |     |     |     |     |
| vs. NCAA Tourname    | nt TBD   |    |     |        |      |         |      |          |         |       |     |     |     |    |    |   |    |     |     |     |     |

### CAREER STATISTICS

Season GP-GS Min Avg FG FGA Pct 3FG 3FGA Pct FT FTA Pct Off Def Tot Avg PF FO Pts Avg 2016-17 4-0 1 .000 1 .000 0 0 .000 6 1.5 0 0 0 0 0.0 1 0 0.0

#### **CAREER SEC STATISTICS**

Season GP-GS Min Avg FG FGA Pct 3FG 3FGA Pct FT FTA Pct Off Def Tot Avg PF FO Ast TO Blk Stl Pts Avg 2017

### THE LAST TIME...

#### AN INDIVIDUAL ...

| Scored 20 or more points:                                      | South Carolina: Sindarius Thornwell (44) & PJ Dozier (21) vs. Alabama, Feb. 7, 2017, in Columbia, S.C.  |
|--|---|
| Scored 30 or more points:                                      | Opponent: Avery Johnson Jr. (23), vs. Alabama, Feb. 7, 2017, in Columbia, S.C. South Carolina: Sindarius Thornwell (44) vs. Alabama, Feb. 7, 2017, in Columbia, S.C.        |
| Scored 35 or more points.                                      | Opponent: Kevin Punter (36), Tennessee, Jan. 23, 2016 in Knoxville, Tenn.   |
| Scored 35 or more points:                                      | South Carolina: Sindarius Thornwell (44) vs. Alabama, Feb. 7, 2017, in Columbia, S.C.<br>Opponent: Kevin Punter (36), Tennessee, Jan. 23, 2016 in Knoxville, Tenn.          |
| Scored 40 or more points:                                      | South Carolina: Sindarius Thornwell (44) vs. Alabama, Feb. 7, 2017, in Columbia, S.C.   |
| 1  | Opponent: Austin Carr (43), Notre Dame, Dec. 30, 1969 in New Orleans, La.   |
| Collected 20 or more rebounds:                                 | South Carolina: Sindarius Thornwell (21) vs. Alabama, Feb. 7, 2017, in Columbia, S.C.   |
|  | Opponent: Ekpe Udoh (20), Baylor , Jan. 2, 2010 in Columbia, S.C.   |
| Collected 15 or more rebounds:                                 | South Carolina: Sindarius Thornwell (21) vs. Alabama, Feb. 7, 2017, in Columbia, S.C.   |
|  | Opponent: Sebastian Saiz (15), Ole Miss, Jan. 14, 2017, in Columbia, S.C.   |
| Made 12 or more field goals:                                   | South Carolina: Laimonas Chatkevicius (15), vs. High Point, March 15, 2016, in Columbia, S.C.   |
| M. J. 10   | Opponent: Michael Frazier II (12), Florida, March 4, 2014 in Columbia, S.C.   |
| Made 10 or more field goals:                                   | South Carolina: PJ Dozier (10), vs. Clemson, Dec. 21, 2016, in Columbia, S.C.   |
| Attempted 20 or more field goals:                              | Opponent: Wes Clark (10), Missouri, Jan. 16, 2016, in Columbia, S.C. South Carolina: Sindarius Thornwell (25) & PJ Dozier (24) vs. Alabama, Feb. 7, 2017, in Columbia, S.C. |
| Attempted 20 of more near goals.                               | Opponent: Avery Johnson Jr. (21), Alabama, Feb. 7, 2017, in Columbia, S.C.  |
| Attempted 25 or more field goals:                              | South Carolina: Sindarius Thornwell, 25, vs. Alabama, Feb. 7, 2017 in Columbia, S.C.  |
| recomplete 25 of more need goulds                              | Opponent: Kemmy Burgess (Alaska-Anchorage), 26, Nov. 24, 2005 in Anchorage, Alaska  |
| Dished 10 or more assists:                                     | South Carolina: Devan Downey, 11, vs. LSU, March 13, 2008 in Atlanta, Ga.   |
|  | Opponent: 11, Jabril Durham, Arkansas, March 5, 2016 in Fayetteville, Ark.  |
| Swiped 5 or more steals:                                       | South Carolina: Sindarius Thornwell, 5, vs. Texas A&M, Jan. 7, 2017 in Columbia, S.C.   |
| •  | Opponent: 5, Allen Payne, Auburn, Feb. 26, 2014 in Auburn, Ala.   |
| Blocked 5 or more shots:                                       | South Carolina: Chris Silva (5), vs. FIU, Dec. 4, 2016 in Columbia, S.C.  |
|  | Opponent: Avry Holmes (5), Clemson, Dec. 18, 2015 in Greenville, S.C.   |
| Made 5 or more 3-point field goals:                            | South Carolina: Duane Notice (6) & Sindarius Thornwell (5), vs. Auburn, Jan. 24, 2017, in Columbia, S.C.  |
|  | Opponent: Avery Johnson Jr. (5), Alabama, Feb. 7, 2017, in Columbia, S.C.   |
| Attempted 8 or more 3-point field goals:                       | South Carolina: Duane Notice (8) & PJ Dozier (8), vs. Alabama, Feb. 7, 2017, in Columbia, S.C.  |
|  | Opponent: Avery Johnson Jr. (10), Alabama, Feb. 7, 2017, in Columbia, S.C.  |
| Made 10 or more free throws:                                   | South Carolina: Sindarius Thornwell (25), vs. Alabama, Feb. 7, 2017, in Columbia, S.C.  |
| A. 115 C. 1  | Opponent: Dedric Lawson (11) and Markel Crawford (10), Memphis, Dec. 30, 2015, in Memphis, Tenn.  |
| Attempted 15 or more free throws:                              | South Carolina: Sindarius Thornwell (33), vs. Alabama, Feb. 7, 2017, in Columbia, S.C.  |
| Played all 40 minutes of regulation:                           | Opponent: Ryan Rosburg (17), at Tennessee, Feb. 16, 2016 in Columbia, Mo. South Carolina: Duane Notice, vs. Texas A&M, Feb. 21, 2015 in Columbia, S.C.                      |
| rayed an 40 influtes of regulation:                            | Opponent: Frank Sullivan, Auburn, Jan. 12, 2013 in Columbia, S.C.   |
| A player hit a last-second shot (within 3 seconds) to win a ga |   |
| Ti piayet me a mot occome onot (wining occomas) to win a ga    | Opponent: JJ Frazier (Free Throws), Georgia, March 11, 2016 in Nashville, Tenn.   |
| A player had a double-double:                                  | South Carolina: Sindarius Thornwell (44 points, 21 rebounds), vs. Alabama, Feb. 7, 2017, in Columbia, S.C.  |
| 1 7  | Opponent: Riley Norris (11 points, 14 rebounds), Alabama, Feb. 7, 2017, in Columbia, S.C.   |
| Two or more players had a double-double: S. Carolina: Michael  | Carrera (11 points, 10 rebounds), Sindarius Thornwell (18 points, 11 rebounds), at Georgia, Feb. 2, 2016, in Athens, Ga.  |
| Opponent: Alex Oriakh  | ii (18 points, 11 rebounds), Earnest Ross (21 points, 10 rebounds) Missouri, Jan. 22, 2013 in Columbia, Mo.   |
| A player had a triple-double: South                            | h Carolina: Sam Muldrow (16 points, 14 rebounds, 10 blocks) vs. Vanderbilt, Jan. 8, 2011 in Columbia, S.C.  |
| *** Only second triple-double in South (                       | Carolina history (Chuck Eidson (25 points, 10 rebounds, 10 assists) vs. SC State, Nov. 29, 2002 in Columbia, S.C.   |
| Opponents  | : Daniel Hackett (Southern California - 22 points, 10 rebounds, 10 assists), Nov. 17, 2007 in Columbia, S.C.  |
| Scored 30 or more points in back-to-back games:                | South Carolina: Devan Downey, 30 vs. Kentucky, Jan. 26, 2010 in Columbia, S.C.  |
|  | 33 vs. Georgia, Jan. 30, 2010, in Columbia, S.C.  |
| Scored 25 or more points in back-to-back games:                | South Carolina: Devan Downey, 33 vs. Georgia, Jan. 30, 2010, in Columbia, S.C.  |
|  | 26 at Tennessee, Feb. 6, 2010 in Knoxville, Tenn.   |

### A TEAM ...

| Scored 100 or more points:           | South Carolina: 103 vs. The Citadel, Nov. 12, 2007 in Columbia, S.C.        |
|--------------------------------------|---|
|                                      | Opponent: 107, Vanderbilt, Feb. 17, 1996 in Nashville, Tenn.                |
| Scored 50 points or less:            | South Carolina: 46, vs. Florida, March 4, 2014 in Columbia S.C.             |
|                                      | Opponent: 50, Vermont, Dec. 1, 2016 in Columbia, S.C.                       |
| Scored 50 points in a half:          | South Carolina: 50 (1st half), at LSU, Feb. 1, 2017, in Baton Rouge, La.    |
|                                      | Opponent: 52 (2nd half), Georgia Jan. 22, 2014 in Athens, Ga.               |
| Failed to score 25 points in a half: | South Carolina: 16 (1st half), vs. Alabama, Feb. 7, 2017, in Columbia, S.C. |
|                                      | Opponent: 22 (1st half), Missouri, Jan. 28, 2017, in Columbia, Mo.          |

| Collected 50 or more rebounds:                                | South Carolina: 52, vs. Alabama, Feb. 7, 2017, in Columbia, S.C.   |
|---|--|
| Shot 60% or better from the field:                            | Opponent: 62, Alabama, Feb. 7, 2017, in Columbia, S.C. South Carolina: 60.0% (39-65), vs. High Point, March 15, 2016, in Columbia, S.C.                    |
| Shot 50% or better from the field:                            | Opponent: 69.6% (32-46) Missouri, Feb. 28, 2013, in Columbia, S.C. South Carolina: 52.9% (27-51), vs. Texas A&M, Jan. 7, 2017, in Columbia, S.C.           |
|   | Opponent: 50.8% (30-59), Georgia Tech, March 21, 2016, in Columbia, S.C.   |
| Shot less than 30% from the field:                            | South Carolina: 26.1% (23-88), vs. Alabama, Feb. 7, 2017, in Columbia, S.C. Opponent: 19.2% (10-52), Michigan, Nov. 23, 2016, in Columbia, S.C.            |
| Shot 50% or better from 3-point range (at least 10 attempts): | South Carolina: 57.7% (15-26), vs. Auburn, Jan. 24, 2017, in Columbia, S.C.  |
| Shot 20% or less from 3-point range (at least 10 attempts):   | Opponent: 58.3% (28-48), Kentucky, Jan. 21, 2017, in Lexington, Ky. South Carolina: 16.1% (5-32), vs. Alabama, Feb. 7, 2017, in Columbia, S.C.             |
| Shot 20% of less from 3-point range (at least 10 attempts):   | Opponent: 5.9% (1-17), Missouri, Jan. 28, 2017, in Columbia, Mo.   |
| Dished 20 or more assists:                                    | South Carolina: 23, vs. Auburn, Jan. 24, 2017, in Columbia, S.C.   |
| Made 35 or more shots:  | Opponent: 20, Mississippi State, Feb. 27, 2016, in Starkville, Miss. South Carolina: 35, vs. Lander, Dec. 27, 2016, in Columbia, S.C.                      |
|   | Opponent: 35, vs. Tennessee, March 5, 2009, in Columbia, S.C.  |
| Attempted 80 or more shots:                                   | South Carolina: 88 vs. Alabama, Feb. 7, 2017, in Columbia, S.C. Opponent: 83, LSU, Feb. 10, 1996, in Columbia, S.C.  |
| Attempted 70 or more shots:                                   | South Carolina: 70, vs. Texas A&M, Jan. 7, 2017, in Columbia, S.C.   |
| W. J. 10  | Opponent: 71, Alabama, Feb. 7, 2017, in Columbia, S.C.   |
| Made 10 or more 3-pointers:                                   | South Carolina: 15, vs. Auburn, Jan. 24, 2017, in Columbia, S.C. Opponent: 11, Texas A&M, Jan. 7, 2017, in Columbia, S.C.                                  |
| Did not make a 3-pointer:                                     | South Carolina: vs. Milwaukee, Nov. 11, 2012, in Columbia, S.C.  |
| Attempted 30 or more 3-pointers:                              | Opponent: Florida, Jan. 18, 2017, in Columbia, S.C. South Carolina: 31, vs. Alabama, Feb. 7, 2017, in Columbia, S.C.                                       |
| Attempted 30 of more 3-pointers:                              | Opponent: 30, High Point, March 15, 2016, in Columbia, S.C.  |
| Attempted 25 or more 3-pointers:                              | South Carolina: 25, at Missouri, Jan. 28, 2017, in Columbia, Mo.   |
| Made 30 or more free throws:                                  | Opponent: 27, Alabama, Feb. 7, 2017, in Columbia, S.C. South Carolina: 35, vs. Alabama, Feb. 7, 2017, in Columbia, S.C.                                    |
|   | Opponent: 30, Tennessee, Jan. 23, 2016, in Knoxville, Tenn.  |
| Attempted 40 or more free throws:                             | South Carolina: 50, vs. Alabama, Feb. 7, 2017, in Columbia, S.C.   |
| Swiped 15 or more steals:                                     | Opponent: 42, Kentucky, March 1, 2014, in Columbia, S.C. South Carolina: 15 vs. Vanderbilt, Jan. 16, 2010, in Columbia, S.C.                               |
|   | Opponent: 15, Monmouth, Nov. 15, 2016, in Columbia, S.C.   |
| Blocked 12 or more shots:                                     | South Carolina: 12, vs. Vanderbilt, Jan. 8, 2011, in Columbia, S.C. Opponent: 12, Mississippi State, Jan. 26, 2016, in Columbia, S.C.                      |
| Blocked 8 or more shots:                                      | South Carolina: 8, at Georgia, Jan. 4, 2017, in Athens, Ga.  |
| Won by 30 or more points:                                     | Opponent: 8, Auburn, Jan. 24, 2017, in Columbia, S.C. South Carolina: 42, vs. SC State, Nov. 18, 2016, in Columbia, S.C.                                   |
| won by 50 of more points:                                     | Opponent: 34, Kentucky, Feb. 14, 2015, in Lexington, Ky.   |
| Won by 20 or more points:                                     | South Carolina: 25, at LSU, Feb. 1, 2017, in Baton Rouge, La.  |
| Played a single overtime game:                                | Opponent: 27, Kentucky, Feb. 13, 2016, in Columbia, S.C. Win: 70-69, vs. Monmouth, Nov. 15, 2016, in Columbia, S.C.  |
|   | Loss: 62-54 at Georgia, Feb. 23, 2013, in Athens, Ga.  |
| Played a double overtime game:                                | Win: 87-85 vs. WKU, Nov. 27, 2010, in Bowling Green, Ky.<br>Loss: 98-88 vs. Louisville, Feb. 20, 1988, in Columbia, S.C.                                   |
| South Carolina played a No. 1 Team in the country:            | Win: 68-62 vs. Kentucky, Jan. 26, 2010, in Columbia, S.C.  |
|   | Loss: 77-43 loss at Kentucky, Feb. 14, 2015, in Lexington, Ky.   |
| South Carolina played a top-5 opponent:                       | Win: 68-62 vs. No. 1/1 Kentucky, Jan. 26, 2010, in Columbia, S.C. Loss: 85-69 loss to No. 5/5 Kentucky, Jan. 21, 2017, in Lexington, Ky.                   |
| South Carolina played a top-10 opponent:                      | Win: 81-78 at No. 8/8 Texas A&M, Feb. 6, 2016, in College Station, Texas   |
| South Carolina played a top-25 opponent:                      | Loss: 58-43 loss vs. Kentucky, Jan. 24, 2015, in Columbia, S.C. Win: 57-53 vs. No. 19/21 Florida, Jan. 18, 2017, in Columbia, S.C.                         |
| count caromac payer a top 25 opponents                        | Loss: 89-62 loss vs. No. 22/21 Kentucky, Feb. 13, 2016, in Columbia, S.C.  |
| South Carolina defeated a ranked opponent:                    | Home: 57-53 win vs. No. 19/21 Florida, Jan. 18, 2017, in Columbia, S.C.  |
|   | Away: 77-73 at No. 13/19 Vanderbilt, March 6, 2010, in Nashville, Tenn.<br>Neutral: 64-50 vs. No. 18/16 Syracuse, Nov. 26, 2016, in Brooklyn, N.Y.         |
|   | SEC Home: 57-53 win vs. No. 19/21 Florida, Jan. 18, 2017, in Columbia, S.C.  |
|   | SEC Away: 81-78 at No. 8/8 Texas A&M, Feb. 6, 2016, in College Station, Texas Non-conference away: 85-84 at No. 19/20 Baylor, Jan. 2, 2009, in Waco, Texas |
| South Carolina defeated a top 10 opponent:                    | Home: Win: 68-62 win vs. No. 1/1 Kentucky, Jan. 26, 2010, in Columbia, S.C.  |
|   | Away: 81-78 at No. 8/8 Texas A&M, Feb. 6, 2016, in College Station, Texas  |
| A South Carolina win opened the season:                       | Neutral: 64-60 vs. No. 9/9 Iowa State, Jan. 3, 2015, in Brooklyn, N.Y.<br>Home: 85-76 win vs. La Tech on Nov. 11, 2016, in Columbia, S.C.                  |
| -   | Away: 81-63 win at Western Carolina, Nov. 12, 2005, in Cullowhee, N.C.   |
| South Carolina opened SEC play:                               | Neutral: 74-61 win vs. Chaminade, Nov. 19, 2001, in Maui, Hawaii (Maui Invite)<br>Home: 79-68 win vs. Texas A&M, Jan. 7, 2017, in Columbia, S.C.           |
| -r  | Away: 67-61 win at Georgia, Jan. 4, 2017, in Athens, Ga.   |
|   |  |



### 2016-17 South Carolina Basketball South Carolina Combined Team Statistics (as of Feb 07, 2017) All games

Overall record: 19-5 Conf: 9-2 Home: 13-2 Away: 5-2 Neutral: 1-1

|     |                                     |       |          |             | Total         |      | 3-Poir  | nt   | F-Thro              | W      |                | Rebou   | ınds     |         |        |       |        |     |              |     |      |            |
|-----|-------------------------------------|-------|----------|-------------|---------------|------|---------|------|---------------------|--------|----------------|---------|----------|---------|--------|-------|--------|-----|--------------|-----|------|------------|
| ##  | Player                              | gp-gs | min      | avg         | fg-fga        |      | 3fg-fga | 3fg% | ft-fta              | ft%    | off            | def     | tot      | avg     | pf     | dq    | а      | to  | blk          | stl | pts  | avg        |
| 00  | THORNWELL, Sindari                  | 18-18 | 601      |             | 110-255       | .431 | 32-80   |      | 116-142             | .817   | 50             | 89      | 139      | 7.7     | 40     | 0     | 52     | 49  |              |     | 368  | 20.4       |
| 15  | DOZIER, PJ                          | 23-23 | 642      |             | 121-291       | .416 | 34-91   | .374 | 55-85               | .647   | 19             | 84      | 103      | 4.5     | 66     | 3     | 65     | 47  |              |     |      | 14.4       |
| 10  | NOTICE, Duane                       | 24-24 |          |             | 77-206        | .374 |         | .338 | 44-64               | .688   | 17             | 37      | 54       | 2.3     | 32     | 0     | 55     | 37  | 5            | 24  | 246  | 10.3       |
| 30  | SILVA, Chris                        | 24-24 |          |             | 78-142        | .549 | 0-0     | .000 |                     | .723   | 56             | 88      | 144      | 6.0     | 90     | 6     | 9      | 44  |              | 12  |      | 9.5        |
| 21  | KOTSAR, Maik                        | 24-24 |          |             | 69-140        | .493 | 0-0     | .000 | 18-40               | .450   | 56             | 74      | 130      | 5.4     | 77     | 3     | 17     | 27  |              | 17  | 156  | 6.5        |
| 04  | FELDER, Rakym                       | 23-1  |          |             | 42-102        | .412 | 26-57   | .456 | 25-38               | .658   | 6              | 31      | 37       | 1.6     | 25     | 0     | 34     | 35  |              | 14  | 135  | 5.9        |
| 20  | MCKIE, Justin                       | 24-6  |          | 20.6        |               | .369 | 18-57   | .316 | 14-22               | .636   | 20             | 42      | 62       | 2.6     | 40     | 0     | 38     | 17  | 3            | 18  | 122  | 5.1        |
| 02  | GRAVETT, Hassani                    | 22-0  |          | 18.9        |               | .316 | 12-48   | .250 | 16-24               | .667   | 10             | 26      | 36       | 1.6     | 37     | 1     | 33     | 30  |              | 12  | 88   | 4.0        |
| 05  | BLANTON, TeMarcus                   | 14-0  | 102      |             | 9-21          | .429 | 4-11    | .364 | 4-8                 | .500   | 8              | 13      | 21       | 1.5     | 9      | 0     | 2      | 4   | 0            | 6   | 26   | 1.9        |
|     | KEITA, Sedee                        | 18-0  |          | 10.9        | 8-34          | .235 | 0-0     | .000 | 7-14                | .500   | 16             | 26      | 42       | 2.3     | 30     | 1     | 3      | 10  | 7            | 6   | 23   | 1.3        |
| 24  |                                     |       |          |             |               |      |         |      |                     |        |                |         |          |         |        |       |        |     |              |     |      |            |
| 14  | TUT, Ran                            | 11-0  | 60       |             | 6-15          | .400 | 0-1     | .000 | 0-0                 | .000   | 4              | 11      | 15       | 1.4     | 3      | 0     | 2      | 1   | 3            | 3   | 12   | 1.1        |
| 31  | HOLLIMAN, Jarrell                   | 13-0  | 85       | 6.5         | 3-7           | .429 | 0-0     | .000 | 2-2                 | 1.000  | 4              | 6       | 10       | 0.8     | 16     | 0     | 2      | 2   | 1            | 0   | 8    | 0.6        |
| 12  | GUEYE, Khadim                       | 22-0  | 176      | 8.0         | 3-11          | .273 | 0-0     | .000 | 5-8                 | .625   | 7              | 15      | 22       | 1.0     | 37     | 0     | 2      | 8   | 7            | 2   | 11   | 0.5        |
| 23  | HINSON, Evan                        | 4-0   | 12       |             | 0-3           | .000 | 0-2     | .000 | 2-2                 | 1.000  | 0              | 3       | 3        | 0.8     | 3      | 0     | 1      | 0   | 0            | 2   | 2    | 0.5        |
| 13  | CORCHIANI, Tommy                    | 5-0   | 11       | 2.2         | 0-0           | .000 | 0-0     | .000 | 0-0                 | .000   | 0              | 1       | 1        | 0.2     | 4      | 0     | 0      | 1   | 0            | 0   | 0    | 0.0        |
| 25  | SCHMITT, Christian                  | 4-0   | 6        | 1.5         | 0-1           | .000 | 0-1     | .000 | 0-0                 | .000   | 0              | 0       | 0        | 0.0     | 1      | 0     | 0      | 2   | 0            | 0   | 0    | 0.0        |
|     | Team                                |       |          |             |               |      |         |      |                     |        | 40             | 43      | 83       |         |        |       |        | 9   |              |     |      |            |
|     | Total                               | 24    | 4925     |             | 601-1445      | .416 | 174-490 | .355 | 381-550             | .693   | 313            | 589     | 902      | 37.6    | 510    | 14    | 315    | 323 | 103          | 200 | 1757 | 73.2       |
|     | Opponents                           | 24    | 4925     |             | 485-1273      | .381 | 111-418 | .266 | 423-605             | .699   | 274            | 584     | 858      | 35.8    | 491    | 12    | 220    | 419 | 77           | 154 | 1504 | 62.7       |
|     |                                     |       |          |             |               |      |         |      |                     |        |                |         |          |         |        |       |        |     |              |     |      |            |
|     | AM STATISTICS                       |       |          | SC          | OP            |      |         |      | Date                | 0      | ppone          | ent     |          |         |        |       |        |     | Scor         | e   |      | Att.       |
|     | ORING                               |       |          | 757         | 150           |      |         |      | 11/11/16            | L      | OUISI          | ana t   | ECH      |         |        |       | W      |     | 85-7         | 6   |      | 344        |
|     | oints per game                      |       |          | 73.2        | 62            | ./   |         | ^    | 11/13/16            |        |                | CROS    |          |         |        |       | W      |     | 81-4         |     |      | 270        |
|     | coring margin                       |       |          | 10.5        | 40F 10F       | -    |         | ^    | 11/15/16            |        |                | HTUC    |          |         |        |       | Wo     |     | 70-6         |     |      | 779        |
|     | ELD GOALS-ATT                       |       | 601-1    |             | 485-127       |      |         | ^    | 11/18/16            |        | C STA          |         |          |         |        |       | W      |     | 92-5         |     |      | 159        |
|     | ield goal pct<br>POINT FG-ATT       |       | <br>174- | 416<br>400  | .38<br>111-41 |      |         |      | 11/23/16            |        | ICHIG          |         |          |         |        |       | W      |     | 61-4         |     |      | 051        |
|     | point FG pct                        |       |          | 355         | .26           |      |         | \$   | 11/26/16<br>12/1/16 |        | s Syra<br>ERMC |         |          |         |        |       | W      |     | 64-5<br>68-5 |     |      | 733<br>579 |
|     | pt FG made per game                 |       |          | 7.3         |               | .6   |         |      | 12/1/16             | v<br>F |                | )IN I   |          |         |        |       | W      |     | 70-5         |     |      | 587        |
|     | EE THROWS-ATT                       |       | 381-     |             | 423-60        |      |         |      | 12/12/16            |        |                | ON HA   | AI I     |         |        |       | L VV   |     | 64-6         |     |      | 558        |
| Fi  | ree throw pct                       |       |          | 693         | .69           | 99   |         |      | 12/17/16            |        | USF            | 011111  |          |         |        |       | W      |     | 77-6         |     |      | 489        |
| F-  | Throws made per game                |       | 1        | 15.9        | 17            | .6   |         |      | 12/21/16            |        | LEMS           | ON      |          |         |        |       | L      |     | 60-6         |     |      | 026        |
| RE  | BOUNDS                              |       |          | 902         | 85            |      |         |      | 12/27/16            | L      | ANDE           | R       |          |         |        |       | W      |     | 90-6         | 2   | 10   | 880        |
|     | ebounds per game                    |       |          | 37.6        | 35            | .8   |         |      | 12/30/16            | at     | Mem            | phis    |          |         |        |       | L      |     | 54-7         | 0   |      | 812        |
|     | ebounding margin                    |       |          | 1.8         | 0.0           | -    |         | *    | 01/04/17            |        | Geor           |         |          |         |        |       | W      |     | 67-6         |     |      | 856        |
|     | SISTS                               |       |          | 315         | 22            |      |         | *    | 1/7/17              |        | EXAS           |         |          |         |        |       | W      |     | 79-6         |     |      | 249        |
|     | ssists per game<br>RNOVERS          |       |          | 13.1<br>323 | 9<br>41       | .2   |         | *    | 01/11/17            |        |                | essee   |          |         |        |       | W      |     | 70-6         |     |      | 794        |
|     | urnovers per game                   |       |          | 323<br>13.5 | 17            |      |         | *    | 1/14/17             |        | LE MI          |         |          |         |        |       | W      |     | 67-5         |     |      | 202        |
|     | urnovers per game<br>urnover margin |       |          | +4.0        | 17            | .5   |         | *    | 1/18/17<br>01-21-17 |        | LORIE<br>Kentu |         |          |         |        |       | W      |     | 57-5<br>69-8 |     |      | 638<br>389 |
|     | ssist/turnover ratio                |       |          | 1.0         | 0             | .5   |         | *    | 1/24/17             |        | UBUR           |         |          |         |        |       | L<br>W |     | 98-6         |     |      | 356        |
|     | EALS                                |       |          | 200         | 15            |      |         | *    | 1-28-17             |        | Mizzo          |         |          |         |        |       | W      |     | 63-5         |     |      | 190        |
| S   | teals per game                      |       |          | 8.3         | 6             | .4   |         | *    | 02/01/17            |        | LSU            | Ju      |          |         |        |       | W      |     | 88-6         |     |      | 478        |
| BL  | OCKS                                |       |          | 103         |               | 77   |         | *    | 2/4/17              |        | EORG           | SIA     |          |         |        |       | W      |     | 77-7         |     |      | 000        |
|     | locks per game                      |       |          | 4.3         |               | .2   |         | *    | 2/7/17              |        | LABAI          |         |          |         |        |       | Lo     |     | 86-9         |     |      | 450        |
|     | TENDANCE                            |       | 196      |             | 9329          |      |         |      |                     |        |                |         |          |         |        |       |        |     |              |     |      |            |
|     | ome games-Avg/Game                  |       | 15-13    | 119         | 7-1100        |      |         |      | Brooklyn            |        |                |         |          |         |        |       |        |     |              |     |      |            |
| N   | eutral site-Avg/Game                |       |          | -           | 2-814         | 16   |         |      | Brooklyn            |        |                | day Inv | /itatior | nal (Br | ooklyı | n, N. | Y.)    |     |              |     |      |            |
| Scr | ore by Periods 1                    | st 2n | d 0      | т от        | 2 OT3 (       | )T₄  | Totals  | * =  | Conferen            | ce gar | ne             |         |          |         |        |       |        |     |              |     |      |            |
|     |                                     | 55 86 |          |             |               | 4    | 1757    |      |                     |        |                |         |          |         |        |       |        |     |              |     |      |            |
|     |                                     | 98 76 |          |             |               | 8    | 1504    |      |                     |        |                |         |          |         |        |       |        |     |              |     |      |            |

15 11

1504

698 764

Opponents



### 2016-17 South Carolina Basketball South Carolina Combined Team Statistics (as of Feb 07, 2017) Conference games

| RECORD:        | OVERALL | HOME            | AWAY     | NEUTRAL |
|----------------|---------|-----------------|----------|---------|
| ALL GAMES      | 9-2     | 5-1             | 4-1      | 0-0     |
| CONFERENCE     | 9-2     | 5-1             | 4-1      | 0-0     |
| NON-CONFERENCE | 0-0     | 0-0             | 0-0      | 0-0     |
|                |         |                 |          |         |
|                | Total   | 3-Point F-Throw | Rebounds |         |

|    |                    |       |      |      | TUlai   |       | 3-201   | H    | F-11110 | VV    |     | Rebut | iiius |      |     |    |     |     |     |     |     |      |
|----|--------------------|-------|------|------|---------|-------|---------|------|---------|-------|-----|-------|-------|------|-----|----|-----|-----|-----|-----|-----|------|
| ## | Player             | gp-gs | min  | avg  | fg-fga  | fg%   | 3fg-fga | 3fg% | ft-fta  | ft%   | off | def   | tot   | avg  | pf  | dq | а   | to  | blk | stl | pts | avg  |
| 00 | THORNWELL, Sindari | 11-11 | 384  | 34.9 | 69-169  | .408  | 18-51   | .353 | 81-102  | .794  | 36  | 56    | 92    | 8.4  | 26  | 0  | 23  | 30  | 9   | 31  | 237 | 21.5 |
| 15 | DOZIER, PJ         | 10-10 | 288  | 28.8 | 45-125  | .360  | 11-39   | .282 | 31-51   | .608  | 8   | 33    | 41    | 4.1  | 29  | 2  | 27  | 20  | 3   | 11  | 132 | 13.2 |
| 10 | NOTICE, Duane      | 11-11 | 363  | 33.0 | 37-88   | .420  | 24-64   | .375 | 18-25   | .720  | 8   | 18    | 26    | 2.4  | 17  | 0  | 21  | 12  | 4   | 13  | 116 | 10.5 |
| 30 | SILVA, Chris       | 11-11 | 224  | 20.4 | 38-72   | .528  | 0-0     | .000 | 36-48   | .750  | 25  | 33    | 58    | 5.3  | 40  | 2  | 4   | 18  | 12  | 6   | 112 | 10.2 |
| 04 | FELDER, Rakym      | 11-1  | 151  | 13.7 | 22-59   | .373  | 12-30   | .400 | 17-25   | .680  | 3   | 20    | 23    | 2.1  | 11  | 0  | 14  | 18  | 0   | 7   | 73  | 6.6  |
| 20 | MCKIE, Justin      | 11-0  | 211  | 19.2 | 15-42   | .357  | 10-23   | .435 | 5-8     | .625  | 9   | 14    | 23    | 2.1  | 20  | 0  | 18  | 8   | 1   | 7   | 45  | 4.1  |
| 21 | KOTSAR, Maik       | 11-11 | 253  | 23.0 | 17-51   | .333  | 0-0     | .000 | 9-20    | .450  | 24  | 33    | 57    | 5.2  | 41  | 3  | 8   | 14  | 5   | 5   | 43  | 3.9  |
| 02 | GRAVETT, Hassani   | 10-0  | 161  | 16.1 | 11-36   | .306  | 5-18    | .278 | 8-10    | .800  | 5   | 6     | 11    | 1.1  | 14  | 0  | 10  | 12  | 0   | 5   | 35  | 3.5  |
| 05 | BLANTON, TeMarcus  | 11-0  | 88   | 8.0  | 6-16    | .375  | 2-8     | .250 | 3-6     | .500  | 7   | 9     | 16    | 1.5  | 9   | 0  | 2   | 3   | 0   | 6   | 17  | 1.5  |
| 14 | TUT, Ran           | 4-0   | 15   | 3.8  | 3-6     | .500  | 0-0     | .000 | 0-0     | .000  | 0   | 0     | 0     | 0.0  | 2   | 0  | 0   | 1   | 0   | 0   | 6   | 1.5  |
| 31 | HOLLIMAN, Jarrell  | 2-0   | 15   | 7.5  | 1-1     | 1.000 | 0-0     | .000 | 0-0     | .000  | 2   | 0     | 2     | 1.0  | 4   | 0  | 0   | 1   | 0   | 0   | 2   | 1.0  |
| 23 | HINSON, Evan       | 4-0   | 12   | 3.0  | 0-3     | .000  | 0-2     | .000 | 2-2     | 1.000 | 0   | 3     | 3     | 8.0  | 3   | 0  | 1   | 0   | 0   | 2   | 2   | 0.5  |
| 24 | KEITA, Sedee       | 9-0   | 74   | 8.2  | 0-7     | .000  | 0-0     | .000 | 1-6     | .167  | 4   | 13    | 17    | 1.9  | 16  | 1  | 1   | 5   | 4   | 3   | 1   | 0.1  |
| 13 | CORCHIANI, Tommy   | 2-0   | 6    | 3.0  | 0-0     | .000  | 0-0     | .000 | 0-0     | .000  | 0   | 0     | 0     | 0.0  | 1   | 0  | 0   | 0   | 0   | 0   | 0   | 0.0  |
| 12 | GUEYE, Khadim      | 9-0   | 55   | 6.1  | 0-1     | .000  | 0-0     | .000 | 0-0     | .000  | 1   | 4     | 5     | 0.6  | 12  | 0  | 1   | 3   | 1   | 1   | 0   | 0.0  |
|    | Team               |       |      |      |         |       |         |      |         |       | 17  | 20    | 37    |      |     |    |     | 4   |     |     |     |      |
|    | Total              | 11    | 2300 |      | 264-676 | .391  | 82-235  | .349 | 211-303 | .696  | 149 | 262   | 411   | 37.4 | 245 | 8  | 130 | 149 | 39  | 97  | 821 | 74.6 |
|    | Opponents          | 11    | 2300 |      | 244-602 | .405  | 52-191  | .272 | 193-278 | .694  | 131 | 293   | 424   | 38.5 | 244 | 7  | 118 | 212 | 46  | 63  | 733 | 66.6 |

| TEAM STATISTICS        | SC      | OPP     |
|------------------------|---------|---------|
| SCORING                | 821     | 733     |
| Points per game        | 74.6    | 66.6    |
| Scoring margin         | +8.0    | -       |
| FIELD GOALS-ATT        | 264-676 | 244-602 |
| Field goal pct         | .391    | .405    |
| 3 POINT FG-ATT         | 82-235  | 52-191  |
| 3-point FG pct         | .349    | .272    |
| 3-pt FG made per game  | 7.5     | 4.7     |
| FREE THROWS-ATT        | 211-303 | 193-278 |
| Free throw pct         | .696    | .694    |
| F-Throws made per game | 19.2    | 17.5    |
| REBOUNDS               | 411     | 424     |
| Rebounds per game      | 37.4    | 38.5    |
| Rebounding margin      | -1.2    | -       |
| ASSISTS                | 130     | 118     |
| Assists per game       | 11.8    | 10.7    |
| TURNOVERS              | 149     | 212     |
| Turnovers per game     | 13.5    | 19.3    |
| Turnover margin        | +5.7    | -       |
| Assist/turnover ratio  | 0.9     | 0.6     |
| STEALS                 | 97      | 63      |
| Steals per game        | 8.8     | 5.7     |
| BLOCKS                 | 39      | 46      |
| Blocks per game        | 3.5     | 4.2     |
| ATTENDANCE             | 91895   | 63707   |
| Home games-Avg/Game    | 6-15316 | 5-12741 |
| Neutral site-Avg/Game  | -       | 0-0     |

| Score by Periods | 1st | 2nd | ОТ | OT2 | OT3 | OT4 | Totals |
|------------------|-----|-----|----|-----|-----|-----|--------|
| South Carolina   | 370 | 422 | 6  | 11  | 8   | 4   | 821    |
| Opponents        | 339 | 361 | 6  | 11  | 8   | 8   | 733    |

|   | Date     | Opponent     |     | Score | Att.  |
|---|----------|--------------|-----|-------|-------|
| * | 01/04/17 | at Georgia   | W   | 67-61 | 8856  |
| * | 1/7/17   | TEXAS A&M    | W   | 79-68 | 14249 |
| * | 01/11/17 | at Tennessee | W   | 70-60 | 13794 |
| * | 1/14/17  | OLE MISS     | W   | 67-56 | 15202 |
| * | 1/18/17  | FLORIDA      | W   | 57-53 | 15638 |
| * | 01-21-17 | at Kentucky  | L   | 69-85 | 24389 |
| * | 1/24/17  | AUBURN       | W   | 98-69 | 14356 |
| * | 1-28-17  | at Mizzou    | W   | 63-53 | 10190 |
| * | 02/01/17 | at LSU       | W   | 88-63 | 6478  |
| * | 2/4/17   | GEORGIA      | W   | 77-75 | 18000 |
| * | 2/7/17   | ALABAMA      | Lo4 | 86-90 | 14450 |
|   |          |              |     |       |       |

<sup>^ =</sup> Brooklyn Hoops Holiday Invitational (Columbia, S.C.) \$ = Brooklyn Hoops Holiday Invitational (Brooklyn, N.Y.) \* = Conference game



### 2016-17 South Carolina Basketball South Carolina Team Game-by-Game Comparison (as of Feb 10, 2017) All games

| Opponent       | 1st 2n     | d Sco  | e Mar  | Total FG    | FG Pct    | 3-Pointers | 3FG Pct   | Free Throws | FT Pct    | Rebo  | unds | Assist | T/Over | Block | Steal | Fouls |
|----------------|------------|--------|--------|-------------|-----------|------------|-----------|-------------|-----------|-------|------|--------|--------|-------|-------|-------|
| LOUISIANA TECH | 42/31 43/  | 5 85-7 | 6 +9   | 30-57/24-55 | .526/.436 | 9-18/7-20  | .500/.350 | 16-26/21-30 | .615/.700 | 35/29 | +6   | 16/8   | 15/14  | 4/4   | 6/11  | 20/28 |
| HOLY CROSS     | 44/32 37/  | 7 81-4 | 9 +32  | 27-46/17-45 | .587/.378 | 12-24/5-20 | .500/.250 | 15-16/10-15 | .938/.667 | 32/16 | +16  | 17/12  | 11/9   | 6/0   | 4/3   | 17/16 |
| MONMOUTH       | 29/22 31/  | 8 70-6 | 9 +1   | 23-68/20-65 | .338/.308 | 7-23/6-28  | .304/.214 | 17-25/23-27 | .680/.852 | 46/41 | +5   | 15/10  | 20/18  | 5/4   | 7/15  | 22/24 |
| SC STATE       | 50/25 42/  | 5 92-5 | 0 +42  | 33-65/16-52 | .508/.308 | 8-24/5-14  | .333/.357 | 18-21/13-21 | .857/.619 | 47/24 | +23  | 17/6   | 13/14  | 9/1   | 6/6   | 17/19 |
| MICHIGAN       | 33/27 28/  | 9 61-4 | 6 +15  | 23-53/10-52 | .434/.192 | 4-15/2-26  | .267/.077 | 11-18/24-32 | .611/.750 | 40/36 | +4   | 10/2   | 13/16  | 6/0   | 5/7   | 24/17 |
| Syracuse       | 37/26 27/  | 4 64-5 | 0 +14  | 23-51/14-44 | .451/.318 | 4-13/6-15  | .308/.400 | 14-19/16-26 | .737/.615 | 37/30 | +7   | 13/9   | 15/17  | 1/2   | 12/6  | 21/19 |
| VERMONT        | 43/32 25/  | 8 68-5 | 0 +18  | 29-62/18-51 | .468/.353 | 4-13/5-20  | .308/.250 | 6-7/9-14    | .857/.643 | 36/31 | +5   | 18/5   | 13/18  | 3/2   | 11/7  | 15/14 |
| FIU            | 36/22 34/  | 2 70-5 | 4 +16  | 25-61/19-46 | .410/.413 | 8-21/5-15  | .381/.333 | 12-19/11-16 | .632/.688 | 34/35 | (1)  | 15/5   | 9/23   | 6/1   | 13/7  | 17/18 |
| SETON HALL     | 34/27 30/  | 0 64-6 | 7 (3)  | 22-57/19-55 | .386/.345 | 5-16/3-12  | .313/.250 | 15-25/26-36 | .600/.722 | 35/49 | (14) | 6/6    | 13/17  | 4/2   | 10/6  | 23/18 |
| USF            | 31/37 46/  | 9 77-6 | 6 +11  | 27-62/21-50 | .435/.420 | 10-25/6-11 | .400/.545 | 13-20/18-27 | .650/.667 | 34/41 | (7)  | 18/5   | 7/17   | 4/2   | 9/3   | 21/18 |
| CLEMSON        | 25/29 35/  | 3 60-6 | 2 (2)  | 22-62/21-51 | .355/.412 | 2-16/3-16  | .125/.188 | 14-20/17-27 | .700/.630 | 35/36 | (1)  | 10/8   | 14/15  | 4/5   | 8/9   | 22/21 |
| LANDER         | 53/16 37/  | 6 90-6 | 2 +28  | 35-68/22-62 | .515/.355 | 10-22/5-23 | .455/.217 | 10-16/13-19 | .625/.684 | 45/34 | +11  | 18/12  | 12/13  | 10/4  | 6/7   | 16/17 |
| Memphis        | 28/33 26/  | 7 54-7 | 0 (16) | 18-57/20-43 | .316/.465 | 9-25/1-7   | .360/.143 | 9-15/29-37  | .600/.784 | 35/32 | +3   | 12/14  | 19/16  | 2/4   | 6/4   | 30/18 |
| Georgia        | 36/34 31/  | 7 67-6 | 1 +6   | 26-61/17-47 | .426/.362 | 5-17/4-13  | .294/.308 | 10-17/23-30 | .588/.767 | 34/40 | (6)  | 11/10  | 8/16   | 8/3   | 7/2   | 23/17 |
| TEXAS A&M      | 36/38 43/  | 0 79-6 | 8 +11  | 28-70/27-51 | .400/.529 | 9-25/11-19 | .360/.579 | 14-17/3-5   | .824/.600 | 30/37 | (7)  | 14/16  | 6/25   | 2/4   | 11/3  | 10/15 |
| Tennessee      | 27/21 43/  | 9 70-6 | 0 +10  | 22-54/17-52 | .407/.327 | 7-13/1-11  | .538/.091 | 19-27/25-33 | .704/.758 | 38/37 | +1   | 12/10  | 22/22  | 5/5   | 12/6  | 26/22 |
| OLE MISS       | 34/20 33/  | 6 67-5 | 6 +11  | 20-55/17-55 | .364/.309 | 5-20/5-17  | .250/.294 | 22-31/17-23 | .710/.739 | 42/32 | +10  | 12/8   | 20/21  | 3/3   | 10/9  | 19/23 |
| FLORIDA        | 21/28 36/  | 5 57-5 | 3 +4   | 15-51/19-54 | .294/.352 | 4-13/0-17  | .308/.000 | 23-34/15-28 | .676/.536 | 41/37 | +4   | 8/8    | 15/16  | 6/5   | 7/9   | 28/27 |
| Kentucky       | 38/47 31/  | 8 69-8 | 5 (16) | 24-58/28-48 | .414/.583 | 5-20/8-20  | .250/.400 | 16-19/21-28 | .842/.750 | 27/32 | (5)  | 11/17  | 13/17  | 1/5   | 7/6   | 26/16 |
| AUBURN         | 48/27 50/- | 2 98-6 | 9 +29  | 30-61/21-59 | .492/.356 | 15-26/3-21 | .577/.143 | 23-33/24-39 | .697/.615 | 38/37 | +1   | 23/8   | 15/19  | 5/8   | 7/7   | 29/24 |
| Mizzou         | 26/22 37/  | 1 63-5 | 3 +10  | 20-57/20-56 | .351/.357 | 9-25/1-17  | .360/.059 | 14-19/12-17 | .737/.706 | 43/38 | +5   | 9/8    | 14/15  | 4/0   | 6/2   | 19/21 |
| LSU            | 50/32 38/  | 1 88-6 | 3 +25  | 30-61/24-60 | .492/.400 | 7-21/6-20  | .333/.300 | 21-31/9-14  | .677/.643 | 38/36 | +2   | 10/10  | 14/22  | 1/3   | 10/7  | 17/23 |
| GEORGIA        | 38/38 39/  | 77-7   | 5 +2   | 26-60/24-49 | .433/.490 | 11-24/5-9  | .458/.556 | 14-25/22-28 | .560/.786 | 28/36 | (8)  | 13/12  | 8/15   | 2/5   | 9/6   | 22/20 |
| ALABAMA        | 16/32 41/  | 5 86-9 | 0 (4)  | 23-88/30-71 | .261/.423 | 5-31/8-27  | .161/.296 | 35-50/22-33 | .700/.667 | 52/62 | (10) | 7/11   | 14/24  | 2/5   | 11/6  | 26/36 |

Note: Game totals are displayed in the format TEAM/OPPONENT for each category



### 2016-17 South Carolina Basketball South Carolina Category Leaders (as of Feb 10, 2017) All games

| Points               | G            | Pts     | Pts/G        | Scoring Average      | G              | Pts  | Avg/G  |
|----------------------|--------------|---------|--------------|----------------------|----------------|------|--------|
| THORNWELL, Sindarius | <u>G</u><br> | 368     | 20.4         | THORNWELL, Sindarius | <u>.</u><br>18 | 368  | 20.4   |
| DOZIER, PJ           | 23           | 331     | 14.4         | DOZIER, PJ           | 23             | 331  | 14.4   |
| NOTICE, Duane        | 24           | 246     | 10.3         | NOTICE, Duane        | 24             | 246  | 10.3   |
| SILVA, Chris         | 24           | 229     | 9.5          | SILVA, Chris         | 24             | 229  | 9.5    |
| KOTSAR, Maik         | 24           | 156     | 6.5          | KOTSAR, Maik         | 24             | 156  | 6.5    |
| FELDER, Rakym        | 23           | 135     | 5.9          | FELDER, Rakym        | 23             | 135  | 5.9    |
| MCKIE, Justin        | 23<br>24     | 122     | 5.9          | MCKIE, Justin        | 23<br>24       | 122  | 5.9    |
| GRAVETT, Hassani     | 22           | 88      | 4.0          | GRAVETT, Hassani     | 22             | 88   | 4.0    |
| BLANTON, TeMarcus    |              | 26      | 1.9          | BLANTON, TeMarcus    | 14             | 26   | 1.9    |
| KEITA, Sedee         | 14<br>18     | 23      | 1.9          | KEITA, Sedee         | 18             | 23   | 1.9    |
| TUT, Ran             |              |         |              |                      |                |      |        |
|                      | 11           | 12      | 1.1          | TUT, Ran             | 11             | 12   | 1.1    |
| GUEYE, Khadim        | 22           | 11      | 0.5          | HOLLIMAN, Jarrell    | 13             | 8    | 0.6    |
| FG Percentage        | FG           | Att     | Pct          | Field Goal Attempts  | G              | Att  | Att/G  |
| SILVA, Chris         | 78           | 142     | .549         | DOZIER, PJ           | 23             | 291  | 12.7   |
| KOTSAR, Maik         | 69           | 140     | .493         | THORNWELL, Sindarius | 18             | 255  | 14.2   |
| THORNWELL, Sindarius | 110          | 255     | .431         | NOTICE, Duane        | 24             | 206  | 8.6    |
| HOLLIMAN, Jarrell    | 3            | 7       | .429         | SILVA, Chris         | 24             | 142  | 5.9    |
| BLANTON, TeMarcus    | 9            | 21      | .429         | KOTSAR, Maik         | 24             | 140  | 5.8    |
| DOZIER, PJ           | 121          | 291     | .416         | , ,                  |                |      |        |
| FELDER, Rakym        | 42           | 102     | .412         | Field Goals Made     | G              | Made | Made/G |
| TUT, Ran             | 6            | 15      | .400         | DOZIER, PJ           | 23             | 121  | 5.3    |
| NOTICE, Duane        | 77           | 206     | .374         | THORNWELL, Sindarius | 18             | 110  | 6.1    |
| MCKIE, Justin        | 45           | 122     | .369         | SILVA, Chris         | 24             | 78   | 3.3    |
| GRAVETT, Hassani     | 30           | 95      | .316         | NOTICE, Duane        | 24             | 77   | 3.2    |
| GUEYE, Khadim        | 30           | 11      | .273         | KOTSAR, Maik         | 24             | 69   | 2.9    |
| GOLTE, KHAUIIII      | 3            | 11      | .273         | NOTSAK, IVIAIK       | 24             | 09   | 2.9    |
| 3-Point Percentage   | 3FG          | Att     | Pct          | 3-Point FG Attempts  | G              | Att  | Att/G  |
| FELDER, Rakym        | 26           | 57      | .456         | NOTICE, Duane        | 24             | 142  | 5.9    |
| THORNWELL, Sindarius | 32           | 80      | .400         | DOZIER, PJ           | 23             | 91   | 4.0    |
| DOZIER, PJ           | 34           | 91      | .374         | THORNWELL, Sindarius | 18             | 80   | 4.4    |
| BLANTON, TeMarcus    | 4            | 11      | .364         | FELDER, Rakym        | 23             | 57   | 2.5    |
| NOTICE, Duane        | 48           | 142     | .338         | MCKIE, Justin        | 24             | 57   | 2.4    |
| MCKIE, Justin        | 18           | 57      | .316         |                      |                |      |        |
| GRAVETT, Hassani     | 12           | 48      | .250         | 3-Point FG Made      | G              | Made | Made/G |
| TUT, Ran             | 0            | 1       | .000         | NOTICE, Duane        | 24             | 48   | 2.0    |
| SCHMITT, Christian   | 0            | 1       | .000         | DOZIER, PJ           | 23             | 34   | 1.5    |
| HINSON, Evan         | 0            | 2       | .000         | THORNWELL, Sindarius | 18             | 32   | 1.8    |
|                      |              | _       |              | FELDER, Rakym        | 23             | 26   | 1.1    |
|                      |              |         |              | MCKIE, Justin        | 24             | 18   | 0.8    |
|                      |              |         |              | WORL, Justin         | 27             | 10   | 0.0    |
| Free Throw Percent   | FG           | Att     | Pct          | Free Throw Attempts  | G              | Att  | Att/G  |
| HOLLIMAN, Jarrell    | 2            | 2       | 1.000        | THORNWELL, Sindarius | 18             | 142  | 7.9    |
| HINSON, Evan         | 2            | 2       | 1.000        | SILVA, Chris         | 24             | 101  | 4.2    |
| THORNWELL, Sindarius | 116          | 142     | .817         | DOZIER, PJ           | 23             | 85   | 3.7    |
| SILVA, Chris         | 73           | 101     | .723         | NOTICE, Duane        | 24             | 64   | 2.7    |
| NOTICE, Duane        | 44           | 64      | .688         | KOTSAR, Maik         | 24             | 40   | 1.7    |
| GRAVETT, Hassani     | 16           | 24      | .667         |                      |                |      |        |
| FELDER, Rakym        | 25           | 38      | .658         | Free Throws Made     | G              | Made | Made/G |
| DOZIER, PJ           | 55           | 85      | .647         | THORNWELL, Sindarius | 18             | 116  | 6.4    |
| MCKIE, Justin        |              |         |              | SILVA, Chris         | 24             | 73   | 3.0    |
|                      | 14           | 22      | .030         |                      |                | /    |        |
|                      | 14<br>5      | 22<br>8 | .636<br>.625 |                      |                |      |        |
| GUEYE, Khadim        | 5            | 8       | .625         | DOZIER, PJ           | 23             | 55   | 2.4    |
|                      |              |         |              |                      |                |      |        |



### 2016-17 South Carolina Basketball South Carolina Category Leaders (as of Feb 10, 2017) All games

| Rebounds             | G        | Reb | Reb/G | Assists              | G  | No. | Ast/G |
|----------------------|----------|-----|-------|----------------------|----|-----|-------|
| SILVA, Chris         | 24       | 144 | 6.0   | DOZIER, PJ           | 23 | 65  | 2.8   |
| THORNWELL, Sindarius | 18       | 139 | 7.7   | NOTICE, Duane        | 24 | 55  | 2.3   |
| KOTSAR, Maik         | 24       | 130 | 5.4   | THORNWELL, Sindarius | 18 | 52  | 2.9   |
| DOZIER, PJ           | 23       | 103 | 4.5   | MCKIE, Justin        | 24 | 38  | 1.6   |
| MCKIE, Justin        | 24       | 62  | 2.6   | FELDER, Rakym        | 23 | 34  | 1.5   |
| Workie, sastin       | - '      | 02  | 2.0   | r EEBER, Rangm       | 20 | 0.  | 1.0   |
| Rebound Average      | G        | Reb | Avg/G | <u>Steals</u>        | G  | No. | StI/G |
| THORNWELL, Sindarius | 18       | 139 | 7.7   | THORNWELL, Sindarius | 18 | 42  | 2.3   |
| SILVA, Chris         | 24       | 144 | 6.0   | DOZIER, PJ           | 23 | 42  | 1.8   |
| KOTSAR, Maik         | 24       | 130 | 5.4   | NOTICE, Duane        | 24 | 24  | 1.0   |
| DOZIER, PJ           | 23       | 103 | 4.5   | MCKIE, Justin        | 24 | 18  | 0.8   |
| MCKIE, Justin        | 24       | 62  | 2.6   | KOTSAR, Maik         | 24 | 17  | 0.7   |
|                      |          |     |       |                      |    |     |       |
| Offensive Rebounds   | G        | No. | Avg/G | Blocked Shots        | G  | No. | Blk/G |
| KOTSAR, Maik         | 24       | 56  | 2.3   | SILVA, Chris         | 24 | 38  | 1.6   |
| SILVA, Chris         | 24       | 56  | 2.3   | THORNWELL, Sindarius | 18 | 18  | 1.0   |
| THORNWELL, Sindarius | 18       | 50  | 2.8   | KOTSAR, Maik         | 24 | 10  | 0.4   |
| MCKIE, Justin        | 24       | 20  | 0.8   | GUEYE, Khadim        | 22 | 7   | 0.3   |
| DOZIER, PJ           | 23       | 19  | 0.8   | KEITA, Sedee         | 18 | 7   | 0.4   |
|                      |          |     |       |                      |    |     |       |
| Defensive Rebounds   | G        | No. | Avg/G | Minutes              | G  | No. | Min/G |
| THORNWELL, Sindarius | 18       | 89  | 4.9   | NOTICE, Duane        | 24 | 770 | 32.1  |
| SILVA, Chris         | 24       | 88  | 3.7   | DOZIER, PJ           | 23 | 642 | 27.9  |
| DOZIER, PJ           | 23       | 84  | 3.7   | THORNWELL, Sindarius | 18 | 601 | 33.4  |
| KOTSAR, Maik         | 24       | 74  | 3.1   | KOTSAR, Maik         | 24 | 565 | 23.5  |
| MCKIE, Justin        | 24       | 42  | 1.8   | MCKIE, Justin        | 24 | 495 | 20.6  |
|                      |          |     |       |                      |    |     |       |
| Fouls                | G        | No. | Per/G | Turnovers            | G  | No. | TO/G  |
| SILVA, Chris         | 24       | 90  | 3.8   | THORNWELL, Sindarius | 18 | 49  | 2.7   |
| KOTSAR, Maik         | 24       | 77  | 3.2   | DOZIER, PJ           | 23 | 47  | 2.0   |
| DOZIER, PJ           | 23       | 66  | 2.9   | SILVA, Chris         | 24 | 44  | 1.8   |
| MCKIE, Justin        | 24       | 40  | 1.7   | NOTICE, Duane        | 24 | 37  | 1.5   |
| THORNWELL, Sindarius | 18       | 40  | 2.2   | FELDER, Rakym        | 23 | 35  | 1.5   |
| Faulauta             | _        | NIa |       |                      |    |     |       |
| Foulouts             | <u>G</u> | No. |       |                      |    |     |       |
| SILVA, Chris         | 24       | 6   |       |                      |    |     |       |
| KOTSAR, Maik         | 24       | 3   |       |                      |    |     |       |
| DOZIER, PJ           | 23       | 3   |       |                      |    |     |       |
| GRAVETT, Hassani     | 22       | 1   |       |                      |    |     |       |
| KEITA, Sedee         | 18       | 1   |       |                      |    |     |       |



### 2016-17 South Carolina Basketball South Carolina Team High/Low Analysis (as of Feb 10, 2017) All games

### South Carolina - TEAM GAME HIGHS

| POINTS                | 98   |         | AUBURN (1/24/17)          |
|-----------------------|------|---------|---------------------------|
|                       | 92   |         | SC STATE (11/18/16)       |
|                       | 90   |         | LANDER (12/27/16)         |
|                       | 88   |         | at LSU (02/01/17)         |
|                       | 86   |         | ALABAMA (2/7/17)          |
| FIELD GOALS MADE      | 35   |         | LANDER (12/27/16)         |
|                       | 33   |         | SC STATE (11/18/16)       |
| FIELD GOAL ATTEMPTS   | 88   |         | ALABAMA (2/7/17)          |
|                       | 70   |         | TEXAS A&M (1/7/17)        |
| FIELD GOAL PERCENTAGE | .587 | (27-46) | HOLY CROSS (11/13/16)     |
|                       | .526 | (30-57) | LOUISIANA TECH (11/11/16) |
| 3 PT FIELD GOALS MADE | 15   | ` ′     | AUBURN (1/24/17)          |
|                       | 12   |         | HOLY CROSS (11/13/16)     |
| 3 PT FG ATTEMPTS      | 31   |         | ALABAMA (2/7/17)          |
|                       | 26   |         | AUBURN (1/24/17)          |
| 3 PT FG PERCENTAGE    | .577 | (15-26) | AUBURN (1/24/17)          |
|                       | .538 | (7-13)  | at Tennessee (01/11/17)   |
| FREE THROWS MADE      | 35   | ` ,     | ALABAMA (2/7/17)          |
|                       | 23   |         | AUBURN (1/24/17)          |
|                       | 23   |         | FLORIDA (1/18/17)         |
| FREE THROW ATTEMPTS   | 50   |         | ALABAMA (2/7/17)          |
|                       | 34   |         | FLORIDA (1/18/17)         |
| FREE THROW PERCENTAGE | .938 | (15-16) | HOLY CROSS (11/13/16)     |
|                       | .857 | (18-21) | SC STATE (11/18/16)       |
|                       | .857 | (6-7)   | VERMONT (12/1/16)         |
| REBOUNDS              | 52   | ` '     | ALABAMA (2/7/17)          |
|                       | 47   |         | SC STATE (11/18/16)       |
| ASSISTS               | 23   |         | AUBURN (1/24/17)          |
|                       | 18   |         | LANDER (12/27/16)         |
|                       | 18   |         | at USF (12/17/16)         |
|                       | 18   |         | VERMONT (12/1/16)         |
| STEALS                | 13   |         | FIU (12/4/16)             |
|                       | 12   |         | at Tennessee (01/11/17)   |
|                       | 12   |         | vs Syracuse (11/26/16)    |
| BLOCKED SHOTS         | 10   |         | LANDER (12/27/16)         |
|                       | 9    |         | SC STATE (11/18/16)       |
| TURNOVERS             | 22   |         | at Tennessee (01/11/17)   |
|                       | 20   |         | OLE MISS (1/14/17)        |
|                       | 20   |         | MONMOUTH (11/15/16)       |
| FOULS                 | 30   |         | at Memphis (12/30/16)     |
|                       | 29   |         | AUBURN (1/24/17)          |
|                       |      |         |                           |



### 2016-17 South Carolina Basketball South Carolina High/Low Analysis (as of Feb 10, 2017) All games

### Opponent - GAME HIGHS

| POINTS                | 90   |         | ALABAMA (2/7/17)          |
|-----------------------|------|---------|---------------------------|
|                       | 85   |         | at Kentucky (01-21-17)    |
|                       | 76   |         | LOUISIANA TECH (11/11/16) |
|                       | 75   |         | GEORGIA (2/4/17)          |
|                       | 70   |         | at Memphis (12/30/16)     |
| FIELD GOALS MADE      | 30   |         | ALABAMA (2/7/17)          |
|                       | 28   |         | at Kentucky (01-21-17)    |
| FIELD GOAL ATTEMPTS   | 71   |         | ALABAMA (2/7/17)          |
|                       | 65   |         | MONMOUTH (11/15/16)       |
| FIELD GOAL PERCENTAGE | .583 | (28-48) | at Kentucky (01-21-17)    |
|                       | .529 | (27-51) | TEXAS A&M (1/7/17)        |
| 3 PT FIELD GOALS MADE | 11   |         | TEXAS A&M (1/7/17)        |
|                       | 8    |         | ALABAMA (2/7/17)          |
|                       | 8    |         | at Kentucky (01-21-17)    |
| 3 PT FG ATTEMPTS      | 28   |         | MONMOUTH (11/15/16)       |
|                       | 27   |         | ALABAMA (2/7/17)          |
| 3 PT FG PERCENTAGE    | .579 | (11-19) | TEXAS A&M (1/7/17)        |
|                       | .556 | (5-9)   | GEORGIA (2/4/17)          |
| FREE THROWS MADE      | 29   |         | at Memphis (12/30/16)     |
|                       | 26   |         | vs SETON HALL (12/12/16)  |
| FREE THROW ATTEMPTS   | 39   |         | AUBURN (1/24/17)          |
|                       | 37   |         | at Memphis (12/30/16)     |
| FREE THROW PERCENTAGE | .852 | (23-27) | MONMOUTH (11/15/16)       |
|                       | .786 | (22-28) | GEORGIA (2/4/17)          |
| REBOUNDS              | 62   |         | ALABAMA (2/7/17)          |
|                       | 49   |         | vs SETON HALL (12/12/16)  |
| ASSISTS               | 17   |         | at Kentucky (01-21-17)    |
|                       | 16   |         | TEXAS A&M (1/7/17)        |
| STEALS                | 15   |         | MONMOUTH (11/15/16)       |
|                       | 11   |         | LOUISIANA TECH (11/11/16) |
| BLOCKED SHOTS         | 8    |         | AUBURN (1/24/17)          |
|                       | 5    |         | ALABAMA (2/7/17)          |
|                       | 5    |         | GEORGIA (2/4/17)          |
|                       | 5    |         | at Kentucky (01-21-17)    |
|                       | 5    |         | FLORIDA (1/18/17)         |
|                       | 5    |         | at Tennessee (01/11/17)   |
|                       | 5    |         | CLEMSON (12/21/16)        |
| TURNOVERS             | 25   |         | TEXAS A&M (1/7/17)        |
| FOLU 0                | 24   |         | ALABAMA (2/7/17)          |
| FOULS                 | 36   |         | ALABAMA (2/7/17)          |
|                       | 28   |         | LOUISIANA TECH (11/11/16) |



### 2016-17 South Carolina Basketball South Carolina High/Low Analysis (as of Feb 10, 2017) All games

### South Carolina - GAME LOWS

| POINTS                | 54   |         | at Memphis (12/30/16)    |
|-----------------------|------|---------|--------------------------|
|                       | 57   |         | FLORIDA (1/18/17)        |
|                       | 60   |         | CLEMSON (12/21/16)       |
|                       | 61   |         | MICHIGAN (11/23/16)      |
|                       | 63   |         | at Mizzou (1-28-17)      |
| FIELD GOALS MADE      | 15   |         | FLORIDA (1/18/17)        |
|                       | 18   |         | at Memphis (12/30/16)    |
| FIELD GOAL ATTEMPTS   | 46   |         | HOLY CROSS (11/13/16)    |
|                       | 51   |         | vs Syracuse (11/26/16)   |
|                       | 51   |         | FLORIDA (1/18/17)        |
| FIELD GOAL PERCENTAGE | .261 | (23-88) | ALABAMA (2/7/17)         |
|                       | .294 | (15-51) | FLORIDA (1/18/17)        |
| 3 PT FIELD GOALS MADE | 2    | (.00.)  | CLEMSON (12/21/16)       |
| 0                     | 4    |         | MICHIGAN (11/23/16)      |
|                       | 4    |         | vs Syracuse (11/26/16)   |
|                       | 4    |         | VERMONT (12/1/16)        |
|                       | 4    |         | FLORIDA (1/18/17)        |
| 3 PT FG ATTEMPTS      | 13   |         | vs Syracuse (11/26/16)   |
| 5 6                   | 13   |         | VERMONT (12/1/16)        |
|                       | 13   |         | at Tennessee (01/11/17)  |
|                       | 13   |         | FLORIDA (1/18/17)        |
| 3 PT FG PERCENTAGE    | .125 | (2-16)  | CLEMSON (12/21/16)       |
| 5 6 . 2.1.02.11.7.102 | .161 | (5-31)  | ALABAMA (2/7/17)         |
| FREE THROWS MADE      | 6    | (0 0.)  | VERMONT (12/1/16)        |
|                       | 9    |         | at Memphis (12/30/16)    |
| FREE THROW ATTEMPTS   | 7    |         | VERMONT (12/1/16)        |
|                       | 15   |         | at Memphis (12/30/16)    |
| FREE THROW PERCENTAGE | .560 | (14-25) | GEORGIA (2/4/17)         |
|                       | .588 | (10-17) | at Georgia (01/04/17)    |
| REBOUNDS              | 27   | ,       | at Kentucky (01-21-17)   |
|                       | 28   |         | GEORGIA (2/4/17)         |
| ASSISTS               | 6    |         | vs SETON HALL (12/12/16) |
|                       | 7    |         | ALABAMA (2/7/17)         |
| STEALS                | 4    |         | HOLY CROSS (11/13/16)    |
|                       | 5    |         | MICHIGAN (11/23/16)      |
| BLOCKED SHOTS         | 1    |         | vs Syracuse (11/26/16)   |
|                       | 1    |         | at Kentucky (01-21-17)   |
|                       | 1    |         | at LSU (02/01/17)        |
| TURNOVERS             | 6    |         | TEXAS A&M (1/7/17)       |
|                       | 7    |         | at USF (12/17/16)        |
| FOULS                 | 10   |         | TEXAS A&M (1/7/17)       |
|                       | 15   |         | VERMONT (12/1/16)        |
|                       |      |         |                          |



### 2016-17 South Carolina Basketball South Carolina High/Low Analysis (as of Feb 10, 2017) All games

### Opponent - GAME LOWS

| POINTS                | 46   |         | MICHIGAN (11/23/16)     |
|-----------------------|------|---------|-------------------------|
|                       | 49   |         | HOLY CROSS (11/13/16)   |
|                       | 50   |         | SC STATE (11/18/16)     |
|                       | 50   |         | vs Syracuse (11/26/16)  |
|                       | 50   |         | VERMONT (12/1/16)       |
| FIELD GOALS MADE      | 10   |         | MICHIGAN (11/23/16)     |
|                       | 14   |         | vs Syracuse (11/26/16)  |
| FIELD GOAL ATTEMPTS   | 43   |         | at Memphis (12/30/16)   |
|                       | 44   |         | vs Syracuse (11/26/16)  |
| FIELD GOAL PERCENTAGE | .192 | (10-52) | MICHIGAN (11/23/16)     |
|                       | .308 | (16-52) | SC STATE (11/18/16)     |
|                       | .308 | (20-65) | MONMOUTH (11/15/16)     |
| 3 PT FIELD GOALS MADE | 0    |         | FLORIDA (1/18/17)       |
|                       | 1    |         | at Memphis (12/30/16)   |
|                       | 1    |         | at Tennessee (01/11/17) |
|                       | 1    |         | at Mizzou (1-28-17)     |
| 3 PT FG ATTEMPTS      | 7    |         | at Memphis (12/30/16)   |
|                       | 9    |         | GEORGIA (2/4/17)        |
| 3 PT FG PERCENTAGE    | .000 | (0-17)  | FLORIDA (1/18/17)       |
|                       | .059 | (1-17)  | at Mizzou (1-28-17)     |
| FREE THROWS MADE      | 3    |         | TEXAS A&M (1/7/17)      |
|                       | 9    |         | VERMONT (12/1/16)       |
|                       | 9    |         | at LSU (02/01/17)       |
| FREE THROW ATTEMPTS   | 5    |         | TEXAS A&M (1/7/17)      |
|                       | 14   |         | VERMONT (12/1/16)       |
|                       | 14   |         | at LSU (02/01/17)       |
| FREE THROW PERCENTAGE | .536 | (15-28) | FLORIDA (1/18/17)       |
|                       | .600 | (3-5)   | TEXAS A&M (1/7/17)      |
| REBOUNDS              | 16   |         | HOLY CROSS (11/13/16)   |
|                       | 24   |         | SC STATE (11/18/16)     |
| ASSISTS               | 2    |         | MICHIGAN (11/23/16)     |
|                       | 5    |         | VERMONT (12/1/16)       |
|                       | 5    |         | FIU (12/4/16)           |
|                       | 5    |         | at USF (12/17/16)       |
| STEALS                | 2    |         | at Georgia (01/04/17)   |
|                       | 2    |         | at Mizzou (1-28-17)     |
| BLOCKED SHOTS         | 0    |         | HOLY CROSS (11/13/16)   |
|                       | 0    |         | MICHIGAN (11/23/16)     |
| TURNOVERO             | 0    |         | at Mizzou (1-28-17)     |
| TURNOVERS             | 9    |         | HOLY CROSS (11/13/16)   |
| 50.11.0               | 13   |         | LANDER (12/27/16)       |
| FOULS                 | 14   |         | VERMONT (12/1/16)       |
|                       | 15   |         | TEXAS A&M (1/7/17)      |



### 2016-17 South Carolina Basketball South Carolina Player High/Low Analysis (as of Feb 10, 2017) All games

### South Carolina - INDIVIDUAL GAME HIGHS

| Points                   | 44    |       | THORNWELL, Sindarius vs Alabama (2/7/17)      |
|--------------------------|-------|-------|---|
|                          | 34    |       | THORNWELL, Sindarius at Kentucky (01-21-17)   |
|                          | 27    |       | NOTICE, Duane vs Auburn (1/24/17)             |
|                          | 27    |       | NOTICE, Duane vs FIU (12/4/16)                |
|                          | 26    |       | DOZIER, PJ vs Clemson (12/21/16)              |
| Field Goals Made         | 10    |       | DOZIER, PJ vs Clemson (12/21/16)              |
|                          | 9     |       | THORNWELL, Sindarius vs Alabama (2/7/17)      |
|                          | 9     |       | NOTICE, Duane vs Auburn (1/24/17)             |
|                          | 9     |       | THORNWELL, Sindarius at Kentucky (01-21-17)   |
|                          | 9     |       | DOZIER, PJ at Georgia (01/04/17)              |
|                          | 9     |       | DOZIER, PJ at USF (12/17/16)                  |
|                          | 9     |       | DOZIER, PJ vs SETON HALL (12/12/16)           |
|                          | 9     |       | NOTICE, Duane vs FIU (12/4/16)                |
|                          | 9     |       | DOZIER, PJ vs Vermont (12/1/16)               |
| Field Goal Att.          | 25    |       | THORNWELL, Sindarius vs Alabama (2/7/17)      |
|                          | 24    |       | DOZIER, PJ vs Alabama (2/7/17)                |
| FG Pct (min 5 made)      | 1.000 | (7-7) | KOTSAR, Maik vs SC State (11/18/16)           |
|                          | .857  | (6-7) | SILVA, Chris at Georgia (01/04/17)            |
| 3-Point FG Made          | 6     |       | NOTICE, Duane vs Auburn (1/24/17)             |
|                          | 6     |       | NOTICE, Duane vs FIU (12/4/16)                |
| 3-Point FG Att.          | 10    |       | NOTICE, Duane at USF (12/17/16)               |
|                          | 10    |       | NOTICE, Duane vs FIU (12/4/16)                |
| 3-Pt FG Pct (min 2 made) | 1.000 | (3-3) | FELDER, Rakym vs Texas A&M (1/7/17)           |
|                          | 1.000 | (2-2) | MCKIE, Justin at LSU (02/01/17)               |
|                          | 1.000 | (2-2) | BLANTON, TeMarcus at Kentucky (01-21-17)      |
|                          | 1.000 | (2-2) | FELDER, Rakym vs Holy Cross (11/13/16)        |
| Free Throws Made         | 25    |       | THORNWELL, Sindarius vs Alabama (2/7/17)      |
|                          | 14    |       | THORNWELL, Sindarius at Kentucky (01-21-17)   |
| Free Throw Att.          | 33    |       | THORNWELL, Sindarius vs Alabama (2/7/17)      |
|                          | 15    |       | THORNWELL, Sindarius at Kentucky (01-21-17)   |
| FT Pct (min 3 made)      | 1.000 | (8-8) | SILVA, Chris vs Auburn (1/24/17)              |
|                          | 1.000 | (7-7) | THORNWELL, Sindarius at Mizzou (1-28-17)      |
|                          | 1.000 | (6-6) | THORNWELL, Sindarius vs Holy Cross (11/13/16) |
|                          | 1.000 | (5-5) | NOTICE, Duane at LSU (02/01/17)               |
|                          | 1.000 | (5-5) | THORNWELL, Sindarius vs Auburn (1/24/17)      |
|                          | 1.000 | (5-5) | SILVA, Chris vs Florida (1/18/17)             |
|                          | 1.000 | (5-5) | SILVA, Chris vs SC State (11/18/16)           |
|                          | 1.000 | (4-4) | FELDER, Rakym vs Ole Miss (1/14/17)           |
|                          | 1.000 | (4-4) | FELDER, Rakym vs Texas A&M (1/7/17)           |
|                          | 1.000 | (4-4) | DOZIER, PJ at Georgia (01/04/17)              |
|                          | 1.000 | (4-4) | GUEYE, Khadim vs SC State (11/18/16)          |
|                          | 1.000 | (4-4) | THORNWELL, Sindarius vs SC State (11/18/16)   |
|                          | 1.000 | (4-4) | DOZIER, PJ vs Holy Cross (11/13/16)           |
|                          | 1.000 | (3-3) | NOTICE, Duane vs Texas A&M (1/7/17)           |
|                          | 1.000 | (3-3) | FELDER, Rakym vs Lander (12/27/16)            |
| Rebounds                 | 21    |       | THORNWELL, Sindarius vs Alabama (2/7/17)      |
|                          | 11    |       | THORNWELL, Sindarius at Mizzou (1-28-17)      |
|                          | 11    |       | SILVA, Chris vs Ole Miss (1/14/17)            |
|                          | 11    |       | THORNWELL, Sindarius at Georgia (01/04/17)    |
|                          | 11    |       | SILVA, Chris vs Lander (12/27/16)             |
|                          | 11    |       | KOTSAR, Maik vs Lander (12/27/16)             |
| Assists                  | 9     |       | THORNWELL, Sindarius vs Vermont (12/1/16)     |
|                          | 6     |       | DOZIER, PJ vs SC State (11/18/16)             |

|               | 6  | THORNWELL, Sindarius vs Louisiana Tech (11/11/16) |
|---------------|----|---|
| Steals        | 6  | THORNWELL, Sindarius at Georgia (01/04/17)        |
|               | 5  | THORNWELL, Sindarius vs Texas A&M (1/7/17)        |
| Blocked Shots | 5  | SILVA, Chris vs FIU (12/4/16)                     |
|               | 4  | SILVA, Chris vs SETON HALL (12/12/16)             |
| Turnovers     | 6  | THORNWELL, Sindarius vs Alabama (2/7/17)          |
|               | 6  | DOZIER, PJ at Tennessee (01/11/17)                |
|               | 6  | THORNWELL, Sindarius vs Louisiana Tech (11/11/16) |
| Fouls         | 5  | KOTSAR, Maik vs Alabama (2/7/17)                  |
|               | 5  | SILVA, Chris vs Alabama (2/7/17)                  |
|               | 5  | DOZIER, PJ vs Alabama (2/7/17)                    |
|               | 5  | KOTSAR, Maik vs Georgia (2/4/17)                  |
|               | 5  | SILVA, Chris vs Georgia (2/4/17)                  |
|               | 5  | KEITA, Sedee vs Florida (1/18/17)                 |
|               | 5  | KOTSAR, Maik vs Ole Miss (1/14/17)                |
|               | 5  | DOZIER, PJ at Tennessee (01/11/17)                |
|               | 5  | SILVA, Chris at Memphis (12/30/16)                |
|               | 5  | DOZIER, PJ at Memphis (12/30/16)                  |
|               | 5  | GRAVETT, Hassani at Memphis (12/30/16)            |
|               | 5  | SILVA, Chris vs Clemson (12/21/16)                |
|               | 5  | SILVA, Chris vs SETON HALL (12/12/16)             |
|               | 5  | SILVA, Chris vs Monmouth (11/15/16)               |
| Minutes       | 56 | THORNWELL, Sindarius vs Alabama (2/7/17)          |
|               | 54 | DOZIER, PJ vs Alabama (2/7/17)                    |
|               | 54 | NOTICE, Duane vs Alabama (2/7/17)                 |
|               | 41 | NOTICE, Duane vs Monmouth (11/15/16)              |
|               | 41 | THORNWELL, Sindarius vs Monmouth (11/15/16)       |
|               |    |   |



### 2016-17 South Carolina Basketball South Carolina Opponent High/Low Analysis (as of Feb 10, 2017) All games

### OPPONENT INDIVIDUAL GAME HIGHS

| Points                   | 28    |       | Crawford, Markel at Memphis (12/30/16)       |
|--------------------------|-------|-------|--|
|                          | 27    |       | Monk, Malik at Kentucky (01-21-17)           |
|                          | 25    |       | DJ Hogg vs Texas A&M (1/7/17)                |
|                          | 25    |       | MCMURRAY, Jahmal at USF (12/17/16)           |
|                          | 23    |       | Johnson Jr, Avery vs Alabama (2/7/17)        |
| Field Goals Made         | 9     |       | Johnson Jr, Avery vs Alabama (2/7/17)        |
|                          | 9     |       | Monk, Malik at Kentucky (01-21-17)           |
|                          | 9     |       | DJ Hogg vs Texas A&M (1/7/17)                |
|                          | 9     |       | Crawford, Markel at Memphis (12/30/16)       |
| Field Goal Att.          | 21    |       | Johnson Jr, Avery vs Alabama (2/7/17)        |
|                          | 18    |       | CARRINGTON, KHADEEN vs SETON HALL (12/12/16) |
| FG Pct (min 5 made)      | .833  | (5-6) | Adebayo, Edrice at Kentucky (01-21-17)       |
| , ,                      | .833  | (5-6) | Rahu Purdie vs Lander (12/27/16)             |
| 3-Point FG Made          | 7     | , ,   | DJ Hogg vs Texas A&M (1/7/17)                |
|                          | 5     |       | Johnson Jr, Avery vs Alabama (2/7/17)        |
|                          | 5     |       | MCMURRAY, Jahmal at USF (12/17/16)           |
| 3-Point FG Att.          | 10    |       | Johnson Jr, Avery vs Alabama (2/7/17)        |
|                          | 9     |       | DJ Hogg vs Texas A&M (1/7/17)                |
|                          | 9     |       | JR Washington vs Lander (12/27/16)           |
|                          | 9     |       | Walton Jr., Derrick vs Michigan (11/23/16)   |
|                          | 9     |       | Robinson, Justin vs Monmouth (11/15/16)      |
| 3-Pt FG Pct (min 2 made) | 1.000 | (3-3) | Neal, Cullen vs Ole Miss (1/14/17)           |
| ·                        | 1.000 | (2-2) | Parker, Juwan at Georgia (01/04/17)          |
|                          | 1.000 | (2-2) | BRACEY, DaQuan vs Louisiana Tech (11/11/16)  |
| Free Throws Made         | 11    | , ,   | Lawson, Dedric at Memphis (12/30/16)         |
|                          | 10    |       | Crawford, Markel at Memphis (12/30/16)       |
| Free Throw Att.          | 13    |       | Maten, Yante at Georgia (01/04/17)           |
|                          | 13    |       | Lawson, Dedric at Memphis (12/30/16)         |
| FT Pct (min 3 made)      | 1.000 | (7-7) | Hornbeak, Je'lon vs Monmouth (11/15/16)      |
|                          | 1.000 | (6-6) | REED, Marcquise vs Clemson (12/21/16)        |
|                          | 1.000 | (5-5) | Norris, Riley vs Alabama (2/7/17)            |
|                          | 1.000 | (5-5) | Parker, Juwan vs Georgia (2/4/17)            |
|                          | 1.000 | (5-5) | Barry, Canyon vs Florida (1/18/17)           |
|                          | 1.000 | (4-4) | Johnson, Ronnie vs Auburn (1/24/17)          |
|                          | 1.000 | (4-4) | Hubbs III, Robert at Tennessee (01/11/17)    |
|                          | 1.000 | (3-3) | Hawkins, Dominique at Kentucky (01-21-17)    |
|                          | 1.000 | (3-3) | Neal, Cullen vs Ole Miss (1/14/17)           |
|                          | 1.000 | (3-3) | Martin, Jeremiah at Memphis (12/30/16)       |
| Rebounds                 | 15    |       | Saiz, Sebastian vs Ole Miss (1/14/17)        |
|                          | 15    |       | Lawson, Dedric at Memphis (12/30/16)         |
| Assists                  | 8     |       | Lawson, Dedric at Memphis (12/30/16)         |
|                          | 7     |       | Hawkins, Dominique at Kentucky (01-21-17)    |
| Steals                   | 4     |       | Hill, Kasey vs Florida (1/18/17)             |
|                          | 4     |       | Bell-Haynes, Trae vs Vermont (12/1/16)       |
|                          | 4     |       | Seaborn, Micah vs Monmouth (11/15/16)        |
| Blocked Shots            | 4     |       | Hall, Donta vs Alabama (2/7/17)              |
|                          | 4     |       | Maten, Yante vs Georgia (2/4/17)             |
| Turnovers                | 8     |       | Irvin, Zak vs Michigan (11/23/16)            |
|                          | 7     |       | Briscoe, Isaiah at Kentucky (01-21-17)       |
|                          | 7     |       | MITCHELL, Shelton vs Clemson (12/21/16)      |
| Fouls                    | 5     |       | Ingram, Dazon vs Alabama (2/7/17)            |
|                          | 5     |       | Key, Braxton vs Alabama (2/7/17)             |
|                          | 5     |       | Taylor, Jimmie vs Alabama (2/7/17)           |

| 5 | Maten, Yante vs Georgia (2/4/17)             |
|---|--|
| 5 | Harris, Jordan vs Georgia (2/4/17)           |
| 5 | PHILLIPS at Mizzou (1-28-17)                 |
| 5 | Hill, Kasey vs Florida (1/18/17)             |
| 5 | DJITTE, Sidy vs Clemson (12/21/16)           |
| 5 | Lamb, Anthony vs Vermont (12/1/16)           |
| 5 | Irvin, Zak vs Michigan (11/23/16)            |
| 5 | BOYKINS, Jacobi vs Louisiana Tech (11/11/16) |
| 5 | BRACEY, DaQuan vs Louisiana Tech (11/11/16)  |