

FEBRUARY

19 20

21

23

24

26

27 28

MARCH

1

4

5

20

21

IUNE

**2016 SOUTH CAROLINA SCHEDULE** 

Appalachian State (SEC Network +)

Albany (SEC Network +)

Albany (SEC Network +)

Albany (SEC Network +)

Winthrop (SEC Network +)

Penn State (SEC Network +)

Penn State (SEC Network +)

Penn State (SEC Network +)

Clemson (SEC Network +)

vs. Clemson (Fluor Field)

at The Citadel

# SOUTH CAROLINA BASEBALL

THE PENN STATE SERIES

February 26 - 4 p.m.; February 27 - 2 p.m.; February 28 - 1:30 p.m.

Columbia, S.C. - Founders Park

South Carolina Baseball Contact: Andrew Kitick - (803) 777-5257 - kitick@mailbox.sc.edu

# South Carolina (5-0) vs. Penn State (2-2)

# LIVE COVERAGE

W, 10-1

W, 6-2

W, 8-1

W, 5-0

W, 16-4

4 p.m.

2 p.m.

7 p.m.

7 p.m.

8 p.m.

3 p.m.

TBA

TBA

TBA

TBA

FIELDING **Fielding Percentage** 

.978

.954

1:30 p.m.

Gamecock Radio Network/flagship 107.5 FM "The Game" (Andy Demetra, Brad Muller & Tommy Moody) Radio: SEC Network Plus (Derek Scott & Trey Dyson) Broadcast:

Additional coverage on Instagram & Twitter @GamecockBasebll Internet:





Penn State

South Carolina

Assistant C		ooutin Carolinia			of I ellif State			
Student As	lead Coach: Je Joach: Sa Assistant: B	chad Holbroc erry Meyers ammy Esposi rian Buscher ared Martin,	ito	Head Coa Assistant Assistant Assistant	Coach: Coach:		Rob Coo Brian An Ross Oec Andre Bu	derson ler
Overall Rec Southeaster Current Stre Last 5 Gam Last 10 Gar	n Conference Rec eak: es:		5-0 0-0 W5 5-0 0-0	Overall Re Southeaste Current St Last 5 Gar Last 10 Ga	ern Confe treak: nes:	rence Reco	rd:	4-0 0-0 W4 0-0 0-0
PROBABL	E PITCHING	ROTATIO	N					
Date Friday	<b>Teams</b> South Carolin Penn State		<b>Pitcher</b> Clarke Schm Taylor Lehm			1-0, 1.	50 ERA,	<b>, ERA, IP, BB, SO)</b> 6.0 IP, 4 BB, 6 SO 6.0 IP, 2 BB, 5 SO
Saturday	South Carolin Penn State	ıa	Braden Webb Sal Biasi (So.					5.0 IP, 3 BB, 5 SO 6.0 IP, 1 BB, 8 SO
Sunday	lay South Carolina Taylor Wider Penn State Justin Hagen		-				5.0 IP, 0 BB, 6 SO 7.0 IP, 0 BB, 6 SO	
TALE OF THE TAPE (2016 Stats)					SERIES	ніято	RY	
HITTIN	G	sc	PSU	Ove	rall: SC	leads 3-1		
Batting A	verage	.313	.250				6	
Runs Sco	red	45		Date		Winner	Score	
Hits		51			/2015 )/2015	SC SC	13-3 3-0	
Doubles		6			1912	PSU	3-0 8-7	
Triples		0			1912	SC	11-7	
Home Ru Runs Batt		3 41		11,51	1/12	50	11-/	Columbia
		.405						
Walks	Percentage	.405						
Hit by Pi	tch	13						
Strikeouts		26						
On Base Percentage .440								
	ses/Attempts	9-11						
PITCHI	NG							
		1.20	2.00	EO		WON	SOCI	AL MEDIA
		45.0	36.0	гU			3001	
Earned R		24	26			~ ∭		
	wed	29			$\sim$	7	1	ا ہے /
Earned R Innings P		24	8 10		- 3	) ] ((	ו תכ	251
Earned R Innings P Hits Allow Runs Allo					Ł	7   6	୬ମ	러진
Earned R Innings P Hits Allow Runs Allo	owed	8	5 8		E		୬	
Earned R Innings P Hits Allov Runs Allo Earned R	owed uns Allowed	8	6 8 9	@G	E	) [@ ockBas	シー   ebl1 //	」 / #Gamecock

#### 2:30 p.m. 6 at Clemson 2 p.m 8 Wofford (SEC Network +) 7 p.m. 9 Furman (SEC Network +) 7 p.m. Charleston Southern (SEC Network +) 7 p.m. 11 Charleston Southern (SEC Network +))4 p.m. 12 Charleston Southern(SEC Network +) 1:30 p.m. 13 15 at USC Upstate (Fluor Field) 7 p.m. 7 p.m. 16 Davidson (SEC Network +) Arkansas\* (Bases Loaded/SEC Network +) 18 7:30 p.m. 4 p.m. 19 Arkansas\*(SEC Network +) Arkansas\* (SEC Network +) 1:30 p.m. 20 at Ole Miss\* (SEC Network +) at Ole Miss\* (SEC Network +) 24 7:30 p.m. 25 7:30 p.m. at Ole Miss (SEC Network) 26 3 p.m. College of Charleston (SEC Network +)7 p.m. 29 at Vanderbilt\* (ESPNU) 31 8 p.m. APRIL at Vanderbilt\* (SEC Network +) 7:30 p.m. 1 2 at Vanderbilt\* (SEC Network) 3 p.m. 5 Coastal Carolina (SEC Network) 7 p.m. Tennessee\* (SEC Network +) 7 **p.m.** 8 Tennessee\* (SEC Network +) 9 4 p.m. Tennessee\* (SEC Network +) 10 1:30 p.m. 12 vs. North Carolina (BB&T Park) (SEC Network) 7 p.m. 15 at Georgia\* (SEC Network +) 7 p.m. at Georgia\* (SEC Network +) 2 p.m. 16 at Georgia\* (SEC Network +) 17 1 p.m. at Furman (Fluor Field) 20 7 p.m. Missouri\* (SEC Network +) 22 7 **p.m.** 23 Missouri\* (SEC Network +) 4 p.m. Missouri\* (SEC Network +) 24 1:30 p.m. 29 Florida\* (SEC Network +) 7 p.m. Florida\* (SEC Network +) 30 4 p.m. MAY Florida\* (SEC Network +) 1 1:30 p.m. 4 USC Upstate (SEC Network) 7 p.m. at Kentucky\* (SEC Network +) 6 6:30 p.m. at Kentucky\* (SEC Network +) 6:30 p.m. at Kentucky\* (SEC Network +) 8 3 p.m. 10 Presbyterian (SEC Network +) 7 **p.m.** Texas A&M\* (SEC Network +) 13 7 p.m. Texas A&M\* (SEC Network) 14 7:30 p.m. Texas A&M\* (SEC Network) 15 4 p.m. The Citadel (SEC Network +) 17 7 p.m. at Alabama\* (SEC Network +) 19 8 p.m.

at Alabama\* (SEC Network +) at Alabama\* (SEC Network +)

24-29 at SEC Tournament (Hoover, Ala.)

18-29 College World Series (Omaha, Neb.)


All times Eastern. Dates and times subject to change

3-6 NCAA Regionals

\* denotes SEC game

10-13 NCAA Super Regionals

() denotes TV or Neutral Site game



www.GamecocksOnline.com

# SOUTH CAROLINA QUICK FACTS

### GENERAL INFORMATION

Location	Columbia, S.C.
Enrollment	
Founded	
University President	Dr. Harris Pastides
Athletics Director	Ray Tanner
Faculty Representative	Dr. Valinda Littlefield
Conference	Southeastern
Nickname	Gamecocks
Colors	Garnet & Black
Mascot	Cocky

# TEAM INFORMATION

Head Coach	Chad Holbrook
Alma Mater	North Carolina, 1994
Record at South Carolina	124-63 (.663) (4th year)
Career Record	124-63 (.663) (4th year)
Associate Head Coach	Jerry Meyers
Assistant Coach	Sammy Esposito
Volunteer Assistant	Brian Buscher
Student Assistants	Jared Martin & Matt Price
Administrative Assistant	Katherine Brown
Director of Operations	Tyson Lusk
Director of Sport Performance	e Billy Anderson
Associate Athletics Trainer	Brainard Cooper
Academic Advisor	Alise Svihla

# 2015 SEASON IN REVIEW/2016 OUTLOOK

2015 Overall Record	32-25
2015 SEC Record/Finish 13-17/5th East/TS	th Overall
2015 Postseason Finish	N/A
Position Starters Returning/Lost	5/4
Pitchers Returning/Lost	
Players Returning/Lost	22/13

#### PROGRAM HISTORY

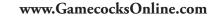
First Year of Baseball
First Year in SEC
All-Time Record2,487-1,490-17 (.625)
All-Time SEC Record
SEC Championships
SEC Conference Tournament Titles1 (2004)
SEC East Titles6 (1999, 2000, 2002, 2003, 2011, 2012)
National Championships2 (2010, 2011)
NCAA Appearances/Last
NCAA Tournament Record128-64
College World Series Appearances/Last11/2012
College World Series Record

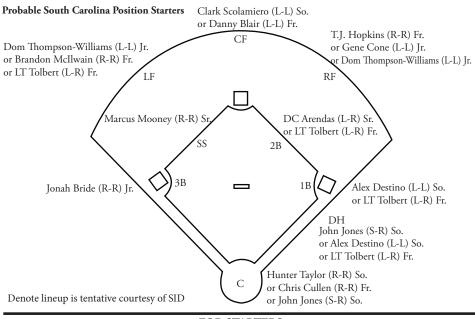
# FACILITY INFORMATION

Stadium (Dimensions)	Founders Park
(L-325, C-	-400, R-325, A-375)
Capacity6,400 permanent 8,242 s	standing-room only)
Press Box Phone	803-777-6648

# MEDIA INFORMATION

Assistant Athletics Director/Media Relations Steve Fink
Associate MR Director/Baseball Contact Andrew Kitick
Media Relations Main Phone803-777-5204
Media Relations Fax
Kitick Office Phone803-777-5257
Kitick Cell Phone803-240-4150
Kitick E-mailkitick@mailbox.sc.edu
Official Athletics Web Sitewww.gamecocksonline.com
Official Baseball Twitter@GamecockBasebll
Media Relations Address
University of South Carolina Athletics
Rice Athletics Center
Columbia, SC 29208





# FOR STARTERS

The Gamecocks (5-0) return to action on Friday hosting a three-game series vs. Penn State (2-2) at Founders Park. First pitch on Friday is 4 p.m. with Saturday's game at 2 p.m. and Sunday's series finale at 1:30 p.m.

All three games will be broadcast on SEC Network Plus and can be heard on the Gamecock IMG Network including flagship station, 107.5 FM, "The Game."

# RANKINGS

South Carolina is ranked No. 15 by D1Baseball, No. 20 in the NCBWA poll and No. 23 in the USA TODAY coaches poll.

# THAT WAS OFFENSIVE

South Carolina jumped out to a six-run lead in the first inning and belted out 15 hits on the way to a 16-4 victory over Winthrop on Wednesday at Founders Park. The 16 runs is a season high for Carolina and tied the fifth-highest in the Chad Holbrook era.

Five Gamecocks finished with multi-hit games. Alex Destino went 3-for-4 with Dom Thompson-Williams, John Jones, LT Tolbert and TJ Hopkins with two hits apiece also. Destino and Hopkins both had four RBIs. Tolbert drove in three runs with Chris Cullen adding two RBI as well.

# HILL MAKES DEBUT

Freshman right-hander Adam Hill was impressive in his first career start on Tuesday for the Gamecocks as he pitched six scoreless innings with just two hits allowed, no walks and 11 strikeouts in Carolina's 5-0 victory over the Mountaineers. Hill, Josh Reagan and Colton Provey combined for the Gamecocks' first shutout of the year and struck out a combined 16 batters.

# **MR. JONES**

Sophomore catcher John Jones had a great first weekend in the Gamecock uniform. The junior college transfer hit .600 (6-for-10) with a double, a homer and nine RBI. His nine RBI is the highest three-game series RBI total since LB Dantzler drove in 10 runs, ironically, vs. Albany in 2013. He also walked twice and scored four runs. His on-base percentage for the weekend was .667 with a 1.000 slugging mark. Jones' average tied for the third-best among SEC players for the first weekend, as did his RBI total. Five of Jones' nine RBI came with two outs. Jones hit safely in all three games and had three multi-RBI games as well.

Jones leads the Gamecocks with a .421 average (8-for-17) with seven runs scored and nine RBI as well as a .500 on-base percentage and a .632 slugging mark.

# SCHMIDT OFF TO GOOD START

Sophomore right-hander Clarke Schmidt picked up the win on Opening Day allowing one run on three hits with six strikeouts and four walks in six innings of work as Carolina defeated Albany 10-1.

# DTW

Junior outfielder Dom Thompson-Williams had a stellar weekend at the plate in his debut as well. Thompson-Williams hit .400 (4-for-10) with a homer, four RBI and four runs scored vs. Albany. Thompson-Williams also had four walks and finished with a .571 on-base percentage.

Thompson-Williams is hitting .353 (6-for-17) with four RBI and six runs scored.

# SOUTH CAROLINA BY THE NUMBERS

# South Carolina's 2016 Record

Overall:	5-0
Non-Conference Record:	
SEC Record: (denotes conference games only)	
At Home:	
On Road:	
Neutral:	
At Home (SEC):	0-0
On Road (SEC):	
At Home (Non-Conference):	5-0
On Road (Non-Conference):	0-0
Neutral Site (Non-Conference):	0-0
In Extra Inning Games:	0-0
Vs. Top 25 Teams:	0-0
In February:	5-0
In March:	0-0
In April:	0-0
In May:	0-0
In June:	
Playing a day game:	5-0
Playing a night game:	0-0
In one-run game:	
In two-run game:	
In games decided by three runs or less:	
In five + run game:	
When Scoring First:	
When Opponent Scores First:	
When Leading Entering the 7th Inn.:	
When Trailing Entering the 7th Inn.:	
When Tied Entering the 7th Inn.:	
When Scoring 10+ Runs:	
When Allowing 10+ Runs:	
When Scoring 5 runs or less:	
When Allowing 5 runs or less:	
When Scoring 6 runs or more:	
When out-hitting opponent:	
When matching opponent with hits:	
When out-hit by opponent:	
When recording double-digit hits:	
When hitting at least one home run:	
vs. Starting LHP:	
vs. Starting RHP:	
On Monday:	
On Tuesday:	
On Wednesday:	
On Thursday: On Friday:	
On Saturday:	
On Sunday: Wearing white uniforms/black trim:	
Wearing white uniforms/black trim:	
Wearing white uniforms/garnet trim:	
Wearning black jersey/white:	
Wearing black jersey/grey:	
Wearing garnet "Gamecocks" jersey/white:	
Wearing garnet "Gamecocks" jersey/grey:	0-0
Wearing grey uniforms/black trim:	
Wearing grey pinstripes/garnet trim:	

# CAROLINA BASEBALL SUPERLATIVE LEADERS

HITTING	'16 SEC Rank'16 NCAA Rank
Batting Average	
John Jones42	21N/AN/A
Games Played	
Eight Players	5N/AN/A
At Bats	
Alex Destino 2	21T1stN/A
Runs	
Jonah Bride	8N/A
Hits	
	8N/A
Doubles	
	2N/A
Triples	
	AN/AN/A
Home Runs	
•	1N/A
Runs Batted In	9N/A
	9IN/A
Slugging Percentage	82N/AN/A
Walks	52 IN/A IN/A
	.5
Hit By Pitch	.)
	6 1st N/A
On Base Percentage	0
0	66N/A
Stolen Bases	······································
	2N/A
Johan Dirac, Marcus Mooney	
PITCHING	
Earned Run Average	
	00N/A
Wins	
Five Players	4T1stN/A
Losses	
N/AN/	AN/AN/A
Appearances	
Tyler Johnson	3N/A
Games Started	
Five Players	1 T1st N/A
Saves	
Josh Reagan	1N/A
Innings Pitched	
Adam Hill/Clarke Schmidt6	.0T11thN/A
Walks	
	4N/AN/A
Strikeouts	
	1N/A
Opposing Batting Average	
Braden Webb06	53N/A

bold denotes SEC leader

# www.GamecocksOnline.com

# CAROLINA BASEBALL HITTING STREAKS

# SEASON

Current Gamecock Hitting Streaks
CULLEN, Chris
WILLIAMS, Matt2
DESTINO, Alex1
HOPKINS, TJ1
JONES, John1
SCOLAMIERO, Clark1
THOMPSON-WILLIAMS, Dom1
TOLBERT, LT1
WILLIAMS, Jared1

Longest Player Hitting Streaks - 2016
ARENDAS, DCN/A
BLAIR, Danny1
BRIDE, Jonah4
CULLEN, Chris
CONE, Gene1
DESTINO, Alex 1
GROSVENOR, Ross1
HOPKINS, TJ 1
JONES, John
MCILWAIN, BrandonN/A
MOONEY, Marcus2
SCOLAMIERO, Clark 1
STOKES, MadisonN/A
TAYLOR, HunterN/A
THOMPSON-WILLIAMS, Dom 1
TOLBERT, LT 1
WHITENTON, CalebN/A
WILLIAMS, Jared 1
WILLIAMS, Matt 2

# CAREER

Longest Player Hitting Streaks	
ARENDAS, DC8	
CONE, Gene12	
MOONEY, Marcus9	
SCOLAMIERO, Clark	
STOKES, Madison	
TAYLOR, Hunter2	
WILLIAMS, Matt 2	

note - newcomers longest hitting streaks are noted in 2016

# BOLD = CURRENT

DYNAMIC DESTINO Sophomore first baseman Alex Destino tied a career-high with four RBI in Wednesday's win vs. Winthrop, the fourth time he has reached the mark. Destino finished the game 3-for-4 tying his careerhigh for hits in a game as well.

# WEBB WITH A WIN

Freshman right-hander Braden Webb allowed two runs on one hit with three walks and five strikeouts to earn his first win as a Gamecock in Saturday's 6-2 win.

# MOONEY IN THE MIDDLE

Senior infielder Marcus Mooney had the team's second-highest on-base percentage of the Albany weekend with a .636 mark and hit .333 (2-for-6) as well. Mooney doubled twice, drove in a run and scored four runs. He also tallied two sacrifice hits and stole two bases. Mooney reached base in all four plate appearances and scored three runs in Sunday's 8-1 win.

Mooney has six runs scored and a .500 on-base percentage after five games and is tied with Thompson-Williams for the team lead with five walks.

# WIDENER SOLID IN FIRST START

Junior right-hander Taylor Widener allowed only one unearned run on two hits with no walks and six strikeouts in five innings of work in Sunday's victory over Albany. Widener's six strikeouts were one short of his career-high.

# JONAH WITH A JOLT

Sophomore infielder Jonah Bride leads the Gamecocks with a .636 on-base percentage. Bride is hitting .333 (4-for-12) and leads the Gamecocks with eight runs scored. He has walked four times and leads the team and the SEC with six hit by pitches.

# JOHNSON MAKES AN APPEARANCE

Sophomore right-hander Tyler Johnson has a team-high three relief appearances through the first six games. Johnson has struck out five batters in 2.1 innings pitched.

# AN ASSIST & A RECORD TO TJ

Freshman outfielder TJ Hopkins tied a single-game school record with two outfield assists on Opening Day. vs. Albany He also hit his first career homer, a three-run shot, in Wednesday's 16-4 win over Winthrop. Hopkins is hitting .400 (4-for-10) with five RBI in four starts.

# **REAGAN FROM THE LEFT**

Junior left-hander Josh Reagan tallied his first career save with 1.2 perfect innings of relief in Saturday's 6-2 win over Albany. He struck out four batters in the outing. He added a strikeout in one perfect inning of relief in the 5-0 win over Appalachian State.

# CULLEN CATCHING ON

Freshman catcher Chris Cullen is hitting .385 (5-for-13) with a pair of runs scored and four RBI in three starts. Three of Cullen's four RBI have come with two outs.

# **GREAT SCOTT**

Junior right-hander Reed Scott pitched 2.1 perfect innings of relief retiring all seven batters he faced in a 6-2 win vs. Albany, his first appearance of the year.

# **BOWERS BRINGS IT**

Junior right-hander Colie Bowers won his first career game with the Gamecocks after pitching 1.1 scoreless innings of relief with two strikeouts in the 8-1 win over Albany.

# LT

Freshman infielder LT Tolbert went 3-for-4 with two runs scored and a double in Sunday's 8-1 win over Albany. He also went 2-for-3 with three RBI in the 16-4 win over Winthrop. Tolbert has two starts at second base and two as a designated hitter.

# **CENTER FIELD**

Three different Gamecocks have started in center field in the first five games. Sophomore Clark Scolamiero has three of the five starts and is hitting .333 (3-for-9) with a run scored and three RBI.

Junior Gene Cone has seen action in four games with two starts, one in center, and is hitting .375 (3-for-8) with three runs and d a pair of RBI.

Freshman Danny Blair also has a start and seen action in three games. He has a hit, RBI and a run scored and owns a .333 on-base percentage.

# @GamecockBasebll - #Gamecocks

# **CAREER-HIGH FOR CROPPER**

Sophomore right-hander Canaan Cropper made his second career start, pitched a career-high 3.2 innings and struck out a career-high eight batters in Wednesday's 16-4 win over Winthrop.

# SCOUTING PENN STATE

Penn State comes to Columbia after a 2-2 start last week hosting a tournament at the USA Baseball Complex in Cary, N.C. The Nittany Lions fell 3-1 to Monmouth in the season opener, swept a double-header on day two vs. Army, 5-4 and 11-0 and fell 3-1 to Bryant on the final day.

Head coach Rob Cooper is in his third year at the helm of Penn State. Cooper does have a connection to the South Carolina program as he coached current Gamecock Alex Destino on USA Baseball's 2013 18U National Team that won a gold medal at the IBAF U18 World Cup.

Junior shortstop Jim Haley leads Penn State with a .471 average (8-for-17) through the first four games with a pair of runs scored and four RBI. Junior outfielder Nick Riotto also has a .444 (4-for-9) average and a .706 on-base percentage as he leads the team with six walks and two hit by pitches. Freshman right-hander Justin Hagenman won his first career start last week with seven scoreless innings and just four hits allowed. Sophomore right-hander Sal Biasi also picked up a win with eight strikeouts in six innings pitched and just one run allowed.

Senior right-hander Jack Anderson is on the NCBWA Preseason Stopper of the Year Watch List after a team-high 29 relief appearances last year. He won four games in 2015 and tallied five saves.

# SERIES HISTORY

South Carolina is 3-1 vs. Penn State in series history including a pair of wins in a midweek series last year in Columbia.

Game one of the series saw Josh Reagan work 6.2 scoreless innings allowing just one hit as Carolina defeated the Nittany Lions 3-0. After a tight contest in game one, the Gamecocks belted out 15 hits en route to a 13-3 win in game two. Six different Gamecocks recorded multi-hit games including Alex Destino who had three hits as well as four RBI.

# **TO ARMS**

South Carolina pitchers lead the SEC with a team ERA of 1.20 as well as an opponents batting average of .153 in the first five contests. The pitchers have 59 strikeouts to 14 walks in 45.0 innings. Carolina has allowed eight runs, six earned, on 24 hits as well.

# THE BULLPEN

South Carolina's bullpen did not allow a run in 11 innings of work in the Albany series and struck out 13 batters. The bullpen allowed just four singles and four walks.

# AT THE PLATE AND ON THE FIELD

South Carolina is hitting .313 (51-for-163) as a team with 41 RBI and 45 runs scored. The Gamecocks have a .405 slugging percentage and a .440 on-base percentage. The Gamecocks are also fielding .978 with just four errors. The Gamecocks have not committed an error in three of five games.

# THE ALBANY SERIES

South Carolina hit .323 (31-for-96) for the Albany weekend with a .446 on base percentage. The Gamecocks also walked 16 times to 12 strikeouts and were hit by pitch seven times. Carolina committed just two errors and fielded .983 for the weekend with two error-less games for the series.

# A NEW NAME

Founders Federal Credit Union and the University of South Carolina announced a partnership awarding naming rights of Carolina Stadium to Founders Federal Credit Union. Carolina Stadium officially became Founders Park on October 22, 2015.

Unveiled in 2009, the \$35-plus million facility has a capacity of 8,242 fans and is the crown jewel among baseball stadiums across the nations. South Carolina has ranked among the top three in the nation in total attendance in five consecutive years, including a mark of 250,057 last season as well as a season-high 6,049 season tickets sold last year.

Founders Park will be officially dedicated on Sat., April 23 before game two of the Missouri series. South Carolina totaled 22,480 in attendance the first weekend for an average of 7,493 per contest at Founders Park.

# **RECRUITING CLASS RANKED NO. 2 IN THE NATION**

South Carolina's newcomers have been ranked the No. 2 recruiting class in the country by Collegiate Baseball. This year's crop features seven players previously selected in the MLB Draft.

# HONOR ROLL

The Gamecocks had 29 players in the fall semester with a GPA of 3.0 or better.

# BASEBALL AT FOUNDERS PARK

HOME RECORD

HC	DME RECORI	J
Year	Record	Pct.
2009	26-9	.743
2010	30-6	.833
2011	36-4	.900
2012	32-7	.821
2013	31-6	.838
2014	34-7	.829
2015	25-11	.694
2016	5-0	1.000
TOTAL	219-50	.814
ном	E ATTENDAI	NCE
Year	Total	Avg.
2009	231,360	6,804
2010	241,582	6,710
2011	297,279	7,431
2012	295,389	7,574
2012	260,605	7,445
2013	305,564	7,452
2015	250,057	7,354
2015	35,426	7,085
TOTAL	1,910,839	7,103
TOTIL	1,710,037	7,105
SEASO	N TICKETS S	OLD
Year	Total	
2009	4,745	
2010	4,585	
2011	4,989	
2012	5,590	
2013	5,835	
2014	5,957	
2015	6,049	
	C SCHOOLS	
RANKED BY		
	ME (2009 to 2	· · · · · · · · · · · · · · · · · · ·
School	Record	Winning Pct.
LSU	229-52-1	.814
South Carolina	214-50	.811
Vanderbilt	197-57	.776
Florida	204-62	.767
Texas A&M	195-70	.736
Arkansas	175-67	.723
Ole Miss	166-68	.709
Alabama	154-69	.691
Mississippi State	163-79	.674
Kentucky	142-70	.670
Auburn	159-88	.644
Missouri	110-82	.573
Tennessee	128-97	.569
Georgia	122-101	.547
COLLE		EDALI

# COLLEGE BASEBALL 2010 to 2015

#### Top 10 NCAA Division I Schools by Victories (2010 to 2015)

School	Record
Virginia	293-97-1
Vanderbilt	291-114
LSU	281-99
Florida State	278-111
South Carolina	277-113
Louisville	271-114
Florida	268-127
TCU	265-116
North Carolina	263-117
Oregon	259-130-1

# A LOOK CLOSER AT THIS YEAR'S SCHEDULE

South Carolina's schedule this year includes 35 home games at Founders Park.

#### Chris Cullen

Rated No. 85 best freshman in the nation by D1Baseball

#### Wil Crowe

Rated No. 38 best college prospect in the nation for 2016 by D1Baseball Rated No. 16 best prospect in the SEC for 2016 by D1Baseball Rated No. 20 best prospect in the SEC for 2016 by Baseball America Rated No. 29 best prospect in the SEC for 2016 by Perfect Game

South Carolina Honor Roll

# Alex Destino

Preseason All-SEC by Perfect Game

Rated No. 24 best college prospect in the nation for 2017 by D1Baseball Rated No. 9 best prospect in the SEC for 2017 by D1Baseball Rated No. 13 best prospect in the SEC for 2017 by Perfect Game

## **Brandon McIlwain**

Rated No. 5 best freshman in the nation by D1Baseball Rated No. 4 best prospect in the SEC for 2018 by Perfect Game

#### **Brandon Murray**

Rated No. 73 best college prospect in the nation for 2017 by D1Baseball Rated No. 19 best prospect in the SEC for 2017 by D1Baseball

#### **Clarke Schmidt**

Rated No. 40 best college prospect in the nation for 2017 by D1Baseball Rated No. 7 best prospect in the SEC for 2017 by Baseball America Rated No. 14 best prospect in the SEC for 2017 by Perfect Game Rated No. 15 best prospect in the SEC for 2017 by D1Baseball

#### **Dom Thompson-Williams**

Rated No. 95 best college prospect in the nation for 2016 by D1Baseball

# LT Tolbert

Rated No. 39 best freshman in the nation by D1Baseball Rated No. 17 best prospect in the SEC for 2017 by Perfect Game Rated No. 17 impact freshman in the SEC by D1Baseball

## Matt Vogel

Rated No. 288 best college prospect in the nation for 2016 by D1Baseball

#### Braden Webb

Rated No. 29 best freshman in the nation by D1Baseball Rated No. 67 best college prospect in the nation for 2016 by D1Baseball Rated No. 4 impact freshman in the SEC by D1Baseball

#### **Taylor Widener**

Rated No. 198 best college prospect in the nation for 2016 by D1Baseball

South Carolina and Clemson will meet in a unique three-game setting for a seventh consecutive year. The series opens in Columbia on Friday, Mar. 4 vs. Clemson with first pitch set for 7 p.m. The series shifts to the Reedy River Rivalry game at Fluor Field, home of the Greenville Drive, a minor league affiliate of the Boston Red Sox, on Saturday, and concludes in Clemson on Sunday afternoon.

The Gamecocks will play three times at Fluor Field with contests vs. USC Upstate (March 15) and Furman (April 20) as well. In addition, the Gamecocks will also face North Carolina on April 12 at BB&T Ballpark, home of the Charlotte Knights, a minor league affiliate of the Chicago White Sox.

Additional in-state contests for the Gamecocks include Charleston Southern, Coastal Carolina, College of Charleston, Presbyterian, The Citadel, Winthrop and Wofford. Other non-conference opponents include Appalachian State, Penn State and Davidson.

South Carolina's 30-game SEC slate begins Friday, Mar. 18, with Carolina hosting Arkansas. South Carolina also hosts Tennessee (April 8-10), Missouri (April 22-24), Florida (April 29-May 1) and Texas A&M (May 13-15). SEC three-game series opponents on the road are Ole Miss (Mar. 24-26), Vanderbilt (Mar. 31-April 2), Georgia (April 15-17), Kentucky (May 6-8) and Alabama (May 19-21).

South Carolina has ranked among the top three in the nation in total attendance in five consecutive years including a mark of 250,057 last season.

#### **TOP PROSPECTS**

D1Baseball.com recently recognized several South Carolina players among the top prospects in the nation for the MLB Draft. The 2016 top 300 includes RHP Wil Crowe (No. 38), RHP Braden Webb (No. 66), OF Dom Thompson-Williams (NO. 94), RHP Taylor Widener (No. 197) and RHP Matt Vogel (No. 287). The 2017 top 100 list included 1B/LHP Alex Destino (No. 24), RHP Clarke Schmidt (No. 40) and RHP Brandon Murray (No. 73). The 2018 top 100 freshman list features OF Brandon McIlwain (No. 5), RHP Braden Webb (No. 29), INF LT Tolbert (No. 39) and C Chris Cullen (No. 85).

# A LOOK AT THE 2016 SEASON

Date	Opponent	Result	Pitcher of Record (W/L)	Notable Game Note
2-19	Albany	W, 10-1	Schmidt (W. 1-0)	Gamecocks tally 10 runs on 10 hits to win season opener
2-20	Albany	W, 6-2	Webb (W, 1-0)	Jones 3-for-4 with 3R & 3RBI as well as a homer
2-21	Albany	W, 8-1	Bowers (W, 1-0)	4-run 6th inning breaks a 1-1 tie
2-23	Appalachian State	W, 5-0	Hill (W, 1-0)	Hill 11 strikeouts in 6.0 innings of work in Gamecock debut
2-24	Winthrop	W, 16-4	Haswell (W, 1-0)	6-run first inning/16 hits, Destino & Hopkins 4 RBI apiece
2-26	Penn State			
2-27	Penn State			
2-28	Penn State			
3-1	at The Citadel			
3-4	Clemson			
3-5	vs. Clemson			
3-6	at Clemson			
3-8	Wofford			
3-9	Furman			
3-11	Charleston Southern			
3-12	Charleston Southern			
3-13	Charleston Southern			
3-15	at USC Upstate			
3-16	Davidson			
3-18	Arkansas			
3-19	Arkansas			
3-20	Arkansas			
3-24	at Ole Miss			
3-25	at Ole Miss			
3-26 3-29	at Ole Miss			
3-29 3-31	College of Charleston at Vanderbilt			
3-31 4-1	at Vanderbilt			
4-2	at Vanderbilt			
4-5	Coastal Carolina			
4-8	Tennessee			
4-9	Tennessee			
4-10	Tennessee			
4-12	vs. North Carolina			
4-15	at Georgia			
4-16	at Georgia			
4-17	at Georgia			
4-20	at Furman			
4-22	Missouri			
4-23	Missouri			
4-24	Missouri			
4-29	Florida			
4-30	Florida			
5-1	Florida			
5-4	USC Upstate			
5-6	at Kentucky			
5-7	at Kentucky			
5-8	at Kentucky			
5-10	Presbyterian			
5-13	Texas A&M			
5-14	Texas A&M			
5-15	Texas A&M			
5-17	The Citadel			
5-19	at Alabama			
5-20	at Alabama			

5-20 at Alabama5-21 at Alabama

# www.GamecocksOnline.com

# FORMER SOUTH CAROLINA PLAYERS IN PROFESSIONAL BASEBALL (AS OF THE END OF THE 2015 SEASON)

MAJOR LEAGUE B	ASEBALL			
Player	Pos.	Organization	Years at SC	
Jackie Bradley Jr.	OF	Boston Red Sox	2009-11	
Sam Dyson	RHP	Texas Rangers	2008-10	
Steve Pearce	1B	Baltimore Orioles	2004-05	
Justin Smoak	1B	Toronto Blue Jays	2006-08	
Christian Walker	1B	Baltimore Orioles	2010-12	
MINOR LEAGUES				
TRIPLE-A				
Player	Pos.	Team	Organization	Years at SC
Blake Cooper	RHP	Iowa	Chicago Cubs	2007-10
Bryan Harper	LHP	Syracuse	Washington Nationals	2011
Whit Merrifield	OF	Ómaha	Kansas City Royals	2008-10
Michael Roth	LHP	Columbus	Cleveland Indians	2009-12
Steve Tolleson	INF	Buffalo	Toronto Blue Jays	2003-05
Tyler Webb	LHP	Scranton/Wilkes-Barr	re New York Yankees	2010-13
DOUBLE-A				
Player	Pos.	Team	Organization	Years at SC
Evan Marzilli	OF	Mobil	Arizona Diamondbacks	2010-12
HIGH-A				
Player	Pos.	Team	Organization	Years at SC
Evan Beal	RHP	Wilmington	Kansas City Royals	2012-14
LB Dantzler	1B	Dunedin	Toronto Blue Jays	2012-13
Grayson Greiner	C	Lakeland	Detroit Tigers	2012-14
Jordan Montgomery	LHP	Tampa	New York Yankees	2012-14
Joel Seddon	RHP	Stockton	Oakland A's	2012-14
L OWE A				
LOW-A	D	Team		V C
Player	Pos. OF		<b>Organization</b> Minnesota Twins	Years at SC
Tanner English	1B	Cedar Rapids Lakewood		2012-14
Kyle Martin	ID		Philadelphia Phillies	2012-15 2012-14
Joey Pankake	IINF	West Michigan	Detroit Tigers	2012-14
ROOKIE/SHORT-S	EASON			
Player	Pos.	Team	Organization	Years at SC
Max Schrock	INF	Auburn	Washington Nationals	2013-15
Jack Wynkoop	LHP	Boise	Colorado Rockies	2013-15

CURRENT GAMECOCKS & THE DRAFT

Wil Crowe 2013 (31st round/Cleveland Indians)

**Chris Cullen** 2015 (38th round/Oakland A's)

Adam Hill 2015 (39th round/San Diego Padres)

John Jones 2014 (39th round/Minnesota Twins)

**Cody Morris** 2015 (32nd round/Baltimore Orioles)

**Brandon Murray** 2014 (30th round/Philadelphia Phillies)

Madison Stokes 2014 (40th round/New York Yankees)

**Dom Thompson-Williams** 2014 (19th round/St. Louis Cardinals)

LT Tolbert 2015 (34th round/New York Yankees)

Matt Vogel 2013 (36th round/Arizona Diamondbacks)

Braden Webb 2015 (38th round/Cleveland Indians)

# @GamecockBasebll - #Gamecocks

# GAMECOCKS IN THE RANKINGS

Dates	BA	CB	D1	NCBWA	PG	UST
Preseason	NR	35	17	24	NR	23
February 22	NR	NR	15	20	NR	No poll
February 29						
March 7						
March 14						
March 21						
March 28						
April 4						
April 11						
April 18						
April 25						
May 2						
May 9						
May 16						
May 23						

BA - Baseball America; CB - Collegiate Baseball; D1 - D1Baseball; NCBWA - National Collegiate Baseball Writers Association; PG - Perfect Game USA; UST - USA TODAY Coaches Poll;

# THE GAMECOCK RADIO NETWORK

All 56 regular season games will be available on the Gamecock Radio Network. Flagship station, 107.5 FM, "The Game," is the home of the Gamecocks and will broadcast all games. In the event of a conflict with basketball in Columbia, the baseball games can be heard on sister station WISW, 1320 AM. All games can also be heard on the All Access channel on GamecocksOnline.

For local affiliates, please check your local listings for the latest schedule. Additional affiliates include:

2016 Network Affiliates							
Aiken/Edgefield	WKSX	92.7 FM					
Allendale	WDOG	93.5 FM					
Camden	WCAM	1590 AM					
Charleston	WWIK	98.9 FM					
Charleston	WTMZ	910 AM					
Chesterfield	WVSZ	107.3 FM					
Columbia	WNKT	107.5 FM					
Florence	WHYM	1260 AM					
Florence	WOLH	1230 AM					
Florence	WOLH	98.9 FM					
Greenville	WGVL	1440 AM					
Kingstree	WDKD	1310 AM					
Myrtle Beach	WHSC	1050 AM					
Rock Hill/Lancaster	WRHM	107.1 FM					
Seneca	WSNW	1150 AM					
Seneca	WSNW	94.1 FM					
Spartanburg	WSPG	1400 AM					
Sumter	WDXY	1240 AM					

Live Gamecock Baseball broadcasts are also available for free this season on the TuneIn App (Android/iOS). Live Gamecock Baseball will also be available for free on the South Carolina Gameday App (Android/ iOS) via a link out to TuneIn. Users who do not already have the TuneIn app downloaded will be prompted to download the app. Upon successful completion of the download, users will be easily redirected from the Gameday App to TuneIn anytime they select the Live Audio option in the Gameday App.

During the overlap of basketball and baseball seasons, a basketball broadcast (men's or women's) will take priority over baseball. For example if a basketball game is scheduled at the same time as a baseball game, the basketball game broadcast would be on TuneIn, while the baseball game would not. You can also search "Gamecock IMG Sports Network" on the TuneIn app to find the Gamecock IMG Sports Network.

# LARGEST SINGLE GAME CROWDS AT FOUNDERS PARK

#### C 11 ute at Foundane Dank (42 all the

Single-Gan	ne Sellouts at Founders Park (43 all-time)	)
8,242	vs. LSU	May 16, 2015 (L, 8-1)
8,242	vs. LSU	May 15, 2015 (L, 9-2)
8,242	vs. Vanderbilt	April 18, 2015 (W, 3-2)
8,242	vs. Georgia	
8,242	vs. Clemson	March 2, 2015 (L, 11-4)
8,242	vs. Alabama	April 26, 2014 (L, 2-1)
8,242	vs. Alabama	April 25, 2014 (W, 9-3)
8,242	vs. Florida	April 13, 2014 (L, 6-5)
8,242	vs. FloridaAp	oril 12, 2014 (L, 4-3, 13 inn.)
8,242	vs. Florida	April 11, 2014 (W, 4-1)
8,242	vs. Tennessee	
8,242	vs. Clemson	February 28, 2014 (W, 9-6)
8,242	vs. Eastern Kentucky	February 22, 2014 (W, 2-0)
8,242	vs. Georgia	May 11, 2013 (W, 8-3)
8,242	vs. Texas A&M	March 30, 2013 (W, 6-3)
8,242	vs. Clemson	March 3, 2013 (W, 8-0)
8,242	vs. Liberty	February 15, 2013 (W, 4-3)
8,242	vs. Oklahoma (NCAA Super Regional)	June 10-11, 2012 (W, 5-1)
8,242	vs. Oklahoma (NCAA Super Regional)	June 9, 2012 (W, 5-0)
8,242	vs. Clemson (NCAA Regional)	
8,242	vs. Clemson (NCAA Regional)Ju	
8,242	vs. LSU M	
8,242	vs. LSU	May 18, 2012 (W, 5-4)
8,242	vs. Alabama	
8,242	vs. Alabama	
8,242	vs. Mississippi State	
8,242	vs. Tennessee	April 6, 2012 (L, 5-4)
8,242	vs. Florida	· · · · · ·
8,242	vs. Florida	
8,242	vs. Florida	
8,242	vs. Clemson	
8,242	vs. VMI	
8,242	vs. Connecticut (NCAA Super Regional)	
8,242	vs. Connecticut (NCAA Super Regional)	
8,242	vs. Auburn	
8,242	vs. Vanderbilt	1
8.242	vs. Vanderbilt	1
8,242	vs. Vanderbilt	1
8,242	vs. Kentucky Aj	
8,242	vs. Clemson	
8,242	vs. Santa Clara	
8,242	vs. Santa Clara	
8,242	vs. Florida	
South Caro	olina All-Time record in sellouts at Found	ters Park (30-13 (.698))

## **TOP 10 THREE-GAME SERIES ATTENDANCE MARKS** AT FOUNDERS

24,726	vs. Florida (all three sellouts)	April 11-13, 2014
24,726	vs. Florida (all three sellouts)	
24,726	vs. Vanderbilt (all three sellouts)	April 15-17, 2011
24,558	vs. Alabama (two sellouts)	April 25-27, 2014
24,398	vs. LSU (two sellouts)	
24,278	vs. Auburn (one sellout)	April 29-May 1, 2011
24,204	vs. Alabama	April 30-May 2, 2010
24,186	vs. Georgia	
23,991	vs. LSU (two sellouts)	May 14-16, 2015
23,953	vs. Florida (one sellout)	

2016 SEASON												
HITTING												
	G	AVG.	AB	R	Н	2B	3B	HR	RBI	BB	K	SB
All Games	5	.313	163	45	51	6	0	3	41	27	26	9-11
SEC Games												
Non-Conference	5	.313	163	45	51	6	0	3	41	27	26	9-11
Wins	5	.313	163	45	51	6	0	3	41	27	26	9-11
Losses												
Home	5	.313	163	45	51	6	0	3	41	27	26	9-11
Road												
Netutral												
Day	5	.313	163	45	51	6	0	3	41	27	26	9-11
Night												
PITCHING												
	G	W	L	SV	ERA	IP	Н	R	ER	BB	К	CG
All Games	5	5	0	1	1.20	45.0	24	8	6	14	59	0
SEC Games												
Non-Conference	5	5	0	1	1.20	45.0	24	8	6	14	59	0
Wins	5	5	0	1	1.20	45.0	24	8	6	14	59	0
Losses												
Home	5	5	0	1	1.20	45.0	24	8	6	14	59	0
Road												
Neutral												
Day	5	5	0	1	1.20	45.0	24	8	6	14	59	0
Night												

					2010	5 SEAS	ON					
SOUTH CAROLIN	A SERIES	HITTING	STATISTIC	CS								
	G	AVG.	AB	R	Н	2B	3B	HR	RBI	BB	К	SB
NON-CONFERENCE Albany Appalachian State Winthrop Penn State The Citadel Clemson Wofford Furman Charleston Southern USC Upstate Davidson College of Charleston Coastal Carolina North Carolina Presbyterian CONFERENCE Arkansas Ole Miss Vanderbilt Tennessee Georgia	CE 3 1 1	.323 .179 .385	96 28 39	24 5 16	31 5 15	5 0 1	0 0 0 0	2 0 1	24 4 13	16 3 8	12 8 6	3-4 3-3 3-4
Missouri Florida Kentucky Texas A&M Alabama SOUTH CAROLINA	G	PITCHING W	G STATIST L	ICS SV	ERA	IP	н	R	ER	BB	К	CG
Albany Appalachian State Winthrop Penn State The Citadel Clemson Wofford Furman Charleston Southern USC Upstate Davidson College of Charleston Coastal Carolina North Carolina Presbyterian <b>CONFERENCE</b> Arkansas Ole Miss Vanderbilt Tennessee Georgia Missouri Florida Kentucky Texas A&M	3 1 1	3 1 1	0 0 0	1 0 0	1.00 0.00 3.00	27.0 9.0 9.0	10 4 10	4 0 4	3 0 3	11 0 3	30 16 13	0000

DC Arendas (19) 02/15/14 Bucknell (3) 03/08/14 Brown Game 1 (3) 03/08/14 Brown Game 2 (2) 03/22/14 Kentucky (2) 03/26/14 Coastal Carolina (2) 03/30/14 Tennessee (2) 04/12/14 Florida (2) 04/19/14 Auburn (2) 04/22/14 Davidson (2) 04/27/14 Alabama (2) 05/07/14 Wofford (2) 05/10/14 Missouri (3) 05/31/14 Maryland (2) 03/04/15 High Point (2) 03/22/15 Missouri (2) 04/02/15 Mississippi State (2) 04/08/15 The Citadel (2) 04/26/15 Tennessee (2) 05/14/15 LSU (2) Gene Cone (17) 04/19/14 Auburn (Game 2) (3) 04/23/14 USC Upstate (2) 05/30/14 Campbell (2) 02/21/14 Northeastern (Game 1) (2) 02/21/15 Northeastern (Game 2) (3) 02/22/15 Northeastern (2) 03/03/15 Charleston Southern (3) 03/11/15 Penn State (2)

03/11/15 Penn State (2) 03/22/15 Missouri (2) 03/27/15 Georgia (2) 03/28/15 Georgia (3) 03/29/15 Georgia (3) 04/07/15 Appalachian State (3) 04/21/15 Furman (2) 04/25/15 Tennessee (2) 05/19/15 Missouri (3) 02/23/16 Appalachian State (3)

Chris Cullen (1)

02/20/16 Albany (3)

Alex Destino (12)

02/14/15 Coll. of Charleston (Game 2) (2) 02/21/15 Northeastern (Game 1) (3) 02/22/15 Northeastern (3) 03/04/15 High Point (3) 03/17/15 Winthrop (2) 04/07/15 Appalachian State (2) 04/18/15 Vanderbilt (2) 05/06/15 Wofford (3) 05/09/15 Texas A&M (3) 02/19/16 Albany (2) 02/24/16 Winthrop (3)

TJ Hopkins (1) 02/20/16 Albany (2)

John Jones (2) 02/20/16 Albany (3) 02/21/16 Albany (2)

02/21/16 Albany (2) 02/24/16 Winthrop (2)

Marcus Mooney (20) 02/15/14 Bucknell (Game 1) (2) 02/16/14 Bucknell (2) 02/28/14 Clemson (2) 03/04/14 Stetson (2) 03/05/14 Stetson (2) 03/08/14 Brown (Game 2) (2) 03/09/14 Brown (2) 03/15/14 Ole Miss (Game 1) (2) 03/30/14 Tennessee (2) 04/04/14 Arkansas (Game 1) (2) 04/08/14 Furman (3) 04/27/14 Alabama (3) 05/13/14 The Citadel (2) 05/17/14 Vanderbilt (3) 05/30/14 Campbell (3) 06/01/14 Campbell (2) 02/21/15 Northeastern (3) 03/04/15 High Point (2) 05/09/15 Texas A&M (4) 05/10/15 Texas A&M (2) Clark Scolamiero (2) 05/09/15 Texas A&M (4) 05/12/15 USC Upstate (3) Madison Stokes (3) 04/04/15 Mississippi State (2) 04/14/15 Presbyterian (2) 05/12/15 USC Upstate (3) Hunter Taylor (7) 02/21/15 Northeastern (2) 03/11/15 Penn State (2) 03/29/15 Georgia (2) 04/07/15 Appalachian State (2) 05/09/15 Texas A&M (2) 05/12/15 USC Upstate (2) 05/14/15 LSU(2) Dom Thompson-Williams (2) 02/19/16 Albany (3) 02/24/16 Winthrop (2) LT Tolbert (2) 02/21/16 Albany (3)

02/24/16 Winthrop (2) Taylor Widener (1)

04/26/14 Alabama (2)

denotes career-high

# @GamecockBasebll - #Gamecocks

## DC Arendas (13) 02/15/14 Bucknell (3) 02/23/14 Eastern Kentucky (2) 03/08/14 Brown (5) 05/07/14 Wofford (2) 05/13/14 The Citadel (2) 05/13/14 The Citadel (2) 05/17/14 Vanderbilt (2) 05/31/14 Maryland (2) 04/04/15 Mississippi State (3) 04/07/15 Appalachian State (2) 04/17/15 Florida (2) 04/17/15 Vanderbilt (2) 05/09/15 Texas A&M (2) 05/14/15 LSU (3) Chris Cullen (2)

# 02/20/16 Albany (2)

02/24/16 Winthrop (2)

# Gene Cone (10)

04/19/14 Auburn (Game 2) (2) 04/25/14 Alabama (3) 04/27/14 Alabama (2) 05/09/14 Wofford (2) 05/09/14 Missouri (3) 02/21/15 Northeastern (Game 1) (2) 03/03/15 Charleston Southern (3) 03/22/15 Missouri (2) 04/07/15 Appalachian State (3) 02/21/16 Albany (2)

# Alex Destino (11)

 02/14/15
 Coll. of Charleston (Game 2) (2)

 02/22/15
 Northeastern (3)

 03/03/15
 Charleston Southern (4)

 03/04/15
 High Point (2)

 03/11/15
 Penn State (4)

 03/14/15
 Kentucky (2)

 04/03/15
 Mississippi State (2)

 05/06/15
 Wofford (2)

 05/12/15
 USC Upstate (4)

 02/24/16
 Winthrop (4)

TJ Hopkins (1) 02/24/16 Winthrop (4)

# John Jones (3) 02/19/16 Albany (3) 02/20/16 Albany (3)

02/21/16 Albany (3)

# Marcus Mooney (9) 03/01/14 Clemson (3) 03/02/14 Clemson (2) 03/08/14 Brown (4) 03/26/14 Coastal Carolina (2) 05/07/14 Wofford (2) 05/30/14 Campbell (2) 04/04/15 Mississippi State (2) 05/08/15 Texas A&M (3) 02/23/16 Appalachian State (2)

Clark Scolamiero (2) 05/09/15 Texas A&M (2) 02/19/16 Albany (2)

 Madison Stokes (3)

 02/14/15
 Coll. of Charleston (Game 2) (2)

 03/29/15
 Georgia (2)

 05/12/15
 USC Upstate (2)

# CAREER MULTI-RBI GAMES

 Hunter Taylor (4)

 03/29/15
 Georgia (2)

 05/09/15
 Texas A&M (3)

 05/12/15
 USC Upstate (3)

 05/14/15
 LSU (3)

LT Tolbert (1) 02/24/16 Winthrop (3)

Dom Thompson-Williams (2) 02/19/16 Albany (2) 02/21/16 Albany (2)

denotes career-high

# SOUTH CAROLINA LINEUPS BY POSITION

GAME (No./time)	С	1B	2B	SS	3B	LF	CF	RF	DH
2-19 UALB (1/1)	Jones	Destino	Arendas	Mooney	Bride	Thompson-Williams	s Scolamiero	Hopkins	Tolbert
2-20 UALB (2/1)	Cullen	Destino	Arendas	Mooney	Bride	Thompson-Williams	s Scolamiero	Hopkins	Jones
2-21 UALB (3/1)	Cullen	Destino	Tolbert	Mooney	Bride	Thompson-Williams	s Blair	Hopkins	Jones
2-23 ASU (4/1)	Jones	Destino	Arendas	Mooney	Bride	Thompson-Williams	s Scolamiero	Cone	Tolbert
2-24 WU (5/1)	Cullen	Destino	Tolbert	Mooney	Bride	Thompson-Williams		Hopkins	Jones
2-26 PSU				,		1		1	5
2-27 PSU									
2-28 PSU									
3-1 CIT									
3-4 CU									
3-4 CU 3-5 CU									
3-6 CU									
3-8 WOF									
3-9 FUR									
3-11 CSU									
3-12 CSU									
3-13 CSU									
3-15 UPST									
3-16 DAV									
3-18 ARK									
3-19 ARK									
3-20 ARK									
3-24 OM									
3-25 OM									
3-26 OM									
3-29 COC									
3-31 VU									
4-1 VU									
4-2 VU									
4-5 CCU									
4-8 UT									
4-9 UT									
4-10 UT									
4-12 UNC									
4-15 UGA									
4-16 UGA									
4-17 UGA									
4-20 FUR									
4-22 MIZ									
4-23 MIZ									
4-24 MIZ									
4-29 UF									
4-30 UF									
5-1 UF									
5-4 UPST									
5-6 UK									
5-7 UK									
5-8 UK									
5-10 PC									
5-13 TAM									
5-14 TAM									
5-15 TAM									
5-17 CIT									
5-19 ALA									
5-20 ALA									
5-21 ALA									
Totals									
1011115									

# @GamecockBasebll - #Gamecocks

3-12 CSU 3-13 CSU 3-15 UPST 3-16 DAV 3-18 ARK 3-19 ARK 3-20 ARK 3-24 OM 3-25 OM 3-26 OM 3-29 COC 3-31 VU 4-1 VU 4-2 VU 4-5 CCU 4-8 UT 4-9 UT 4-10 UT 4-12 UNC 4-15 UGA 4-16 UGA 4-17 UGA 4-20 FUR 4-22 MIZ 4-23 MIZ 4-24 MIZ 4-29 UF 4-30 UF 5-1 UF 5-4 UPST 5-6 UK 5-7 UK 5-8 UK 5-10 PC 5-13 TAM 5-14 TAM 5-15 TAM 5-17 CIT 5-19 ALA 5-20 ALA 5-21 ALA Totals

# SOUTH CAROLINA LINEUPS BY BATTING ORDER

GAME (No./time) 2-19 UALB (1/1) 2-20 UALB (2/1) 2-21 UALB (3/1) 2-23 ASU (4/1) 2-24 WU (5/1) 2-26 PSU 2-27 PSU 2-27 PSU 2-28 PSU 3-1 CIT 3-4 CU 3-5 CU 3-6 CU 3-8 WOF 3-9 FUR	<b>1</b> Mooney Mooney Tolbert Mooney	2 3 Thompson-Williams De Thompson-Williams Jon Thompson-Williams Jon Thompson-Williams Jon	estino Brido nes Brido nes Dest	e J e J tino I	Destino Bride	<b>6</b> Jones Hopkins Tolbert Cone Cullen	7 Arendas Arendas Cullen Arendas Tolbert	<b>8</b> Hopkins Cullen Hopkins Mooney Hopkins	9 Scolamiero Scolamiero Mooney Scolamiero Cone
3-11 CSU									

# #40 Colie Bowers - Jr. LHP

2016 SEA	SON									
Date	Opponent	GS	IP	Н	R	ER	BB	SO	W-L	S
2-21-16	Albany		1.1	0	0	0	2	2	1-0	0

# #32 Canaan Cropper - SO. RHP

I

Date	Opponent GS	IP	Н	R	ER	BB	SO	W-L	SV	
3-3-15	Charleston Southern	0.1	2	0	0	1	0	0-0	0	
3-7-15	Miami (Ohio)	0.1	0	0	0	0	0	0-0	0	
3-11-15	Penn State	0.1	0	0	0	0	0	0-0	0	
3-17-15	Winthrop	0.0	1	0	0	1	0	0-0	0	
4-7-15	Appalachian State	2.0	2	0	0	1	0	0-0	0	
4-14-15	Presbyterian	2.0	2	0	0	1	2	0-0	0	
4-16-15	Vanderbilt	2.1	4	3	1	1	2	0-0	0	
5-2-15	Auburn	0.2	0	0	0	0	0	0-0	0	
5-12-15	USC Upstate *	3.0	3	0	0	1	3	0-0	0	
5-16-15	LSU	1.1	0	0	0	1	0	0-0	0	
2016 SEA	SON									
Date	Opponent GS	IP	Η	R	ER	BB	SO	W-L	S	
2-21-16	Albany	0.1	1	0	0	0	0	0-0	0	
2-24-16	Winthrop *	3.2	3	1	1	2	8	0-0	0	

# #37 Wil Crowe - Jr. RHP

2014 SEA	SON									
Date	Opponent (	GS	IP	Н	R	ER	BB	SO	W-L	SV
2-16-14	Bucknell	*	6.1	0	0	0	1	5	1-0	0
2-23-14	Eastern Kentucky	*	6.1	4	0	0	1	5	<b>2</b> -0	0
3-2-14	at Clemson	*	6.2	8	3	3	0	2	2-0	0
3-9-14	Brown	*	8.0	4	0	0	1	9	<b>3</b> -0	0
3-15-14	Ole Miss	*	5.1	6	1	1	1	2	<b>4</b> -0	0
3-23-14	at Kentucky	*	6.0	4	3	3	2	2	5-0	0
3-30-14	Tennessee	*	7.1	8	0	0	0	3	<b>6</b> -0	0
4-5-14	at Arkansas	*	1.2	5	5	4	3	1	6-1	0
4-13-14	Florida	*	7.1	10	5	2	1	4	6-2	0
4-20-14	at Auburn	*	5.2	6	3	3	2	6	6-2	0
4-27-14	Alabama	*	5.0	5	3	3	4	3	6-2	0
5-4-14	at Georgia	*	3.0	4	5	5	2	0	6-3	0
5-11-14	Missouri	*	7.0	4	1	1	1	4	6-3	0
5-17-14	at Vanderbilt	*	7.0	4	3	3	0	9	7-3	0
6-1-14	Campbell	*	9.0	4	0	0	0	4	<b>8</b> -3	0
2015 SEA	SON									
Date	Opponent (	GS	IP	Н	R	ER	BB	SO	W-L	SV
2-21-15	Coll. of Charlesto	n *	6.1	4	1	1	3	10	1-0	0
2-21-15	Northeastern	*	4.0	4	0	0	0	7	1-0	0
2-27-15	at Clemson	*	6.0	11	9	8	1	6	1-1	0
3-6-15	Miami (Ohio)	*	7.0	5	0	0	3	8	<b>2</b> -1	0
3-13-15	Kentucky	*	7.0	1	1	0	3	10	<b>3</b> -1	0
3-20-15	at Missouri	*	8.0	6	3	2	2	6	3- <b>2</b>	0
3-27-15	Georgia	*	6.0	6	3	3	2	7	3-2	0
4-2-15	at Mississippi Stat	e*	2.2	8	8	7	2	2	3- <b>3</b>	0
4-10-15	at Florida	*	4.1	7	7	7	3	3	3-4	0

# #24 Alex Destino - So. LHP

2015 SE	ASON									
Date	Opponent	GS	IP	Н	R	ER	BB	SO	W-L	SV
3-4-15	High Point		0.2	1	1	0	3	1	0-0	0

# #23 Vince Fiori - Sr. LHP

	-								
2012 SEA		TD		D	ED	DD	60	<b>W7 T</b>	<b>C1</b> 7
<b>Date</b> 2-26-12	<b>Opponent GS</b> Elon	<b>IP</b> 0.1	<b>H</b> 0	<b>R</b> 0	<b>ER</b> 0	<b>BB</b> 0	<b>SO</b> 0	<b>W-L</b> 0-0	<b>SV</b> 0
3-7-12	UNC Asheville	0.1	1	1	1	2	0	0-0	0
- ,									
2013 SEA	SON								
Date	Opponent GS	IP	H	R	ER	BB	SO	W-L	SV
3-5-13	Ball State	1.0	0	0	0	0	2	0-0	0
3-8-13 3-13-13	Rider Davidson	0.0 1.2	0 1	0	0 0	1 0	0 1	0-0 0-0	0 0
3-19-13	at The Citadel	0.1	0	0	0	0	1	0-0	0
3-26-13	at Coll. of Charleston		0	0	0	0	1	0-0	0
4-2-13	Charleston Southern	3.2	4	1	1	0	4	0-0	0
4-9-13	The Citadel	4.1	2	0	0	2	2	0-0	0
4-13-13	at Florida	0.0	3	4	4	0	0	0-0	0
4-16-13	Coll. of Charleston	2.1	2	1	0	0	2	1-0	0
4-20-13	Kentucky	0.1	1	1	1	0	1	1-0	0
4-23-13	Gardner-Webb Vanderbilt	2.2 2.2	3 4	1	1	1 0	1 4	1-0 1-0	0 0
5-4-13 5-18-13	at Mississippi State	0.1	4	1	1	0	4	1-0	0
6-1-13	Liberty	1.0	1	0	0	0	1	1-0	0
2014 SEA									
Date	Opponent GS	IP	H	R	ER	BB	SO	W-L	SV
2-15-14	Bucknell	1.0	0	0	0	0	3	0-0	0
2-22-14 2-23-14	Eastern Kentucky	0.1 0.1	0 1	0	0 0	0 1	0 1	0-0 0-0	0 0
2-23-14 3-2-14	Eastern Kentucky at Clemson	0.1	1	0	0	0	0	0-0	0
3-5-14	Stetson	3.2	5	0	0	1	3	0-0	0
3-14-14	Ole Miss	2.2	2	0	0	1	2	0-0	0
3-25-14	Coll. of Charleston	0.2	0	0	0	1	1	0-0	0
3-26-14	Coastal Carolina	1.0	0	0	0	0	0	0-0	0
3-29-14	Tennessee	1.2	0	2	0	2	3	0-0	0
4-1-14	Appalachian State	1.1	0	0	0	0	2	1-0	0
4-5-14 4-13-14	at Arkansas Florida	1.1 1.2	1 1	0	0 0	0 0	2 1	1-0 1-0	0 0
4-16-14	at The Citadel	0.0	0	0	0	1	0	1-0	0
5-7-14	Wofford	1.0	0	0	0	1	2	1-0	0
5-13-14	The Citadel	1.1	1	0	0	2	1	1-0	0
5-25-14	vs. Mississippi State	0.0	2	2	2	1	0	1-0	0
6-1-14	Maryland	1.1	0	1	1	0	0	1-0	0
2015 SEA	SON								
Date Date	Opponent GS	IP	н	R	ER	BB	so	W-L	SV
2-14-15	Coll. of Charleston	2.2	0	0	0	1	0	0-0	0
2-21-15	Northeastern	2.0	2	0	0	0	1	1-0	0
2-22-15	Northeastern	0.0	0	0	0	1	0	1-0	0
2-27-15	at Clemson	0.0	0	1	1	1	0	1-0	0
3-2-15	Clemson	1.2	0	0	0	1	0	1-0	0
3-3-15 3-6-15	Charleston Southern Miami (Ohio)	1.2 1.2	1 0	0 0	0 0	0 0	5 2	1-0 1-0	<b>1</b> 1
3-8-15	Miami (Ohio)	3.1	1	1	0	1	4	<b>2</b> -0	1
3-15-15	Kentucky	1.0	1	0	0	0	0	2-0	1
3-17-15	Winthrop	2.0	2	0	0	0	4	2-0	1
3-21-15	Missouri	0.0	1	0	0	0	0	2-0	1
3-22-15	at Missouri	2.0	1	1	1	2	2	2-0	2
3-24-15	at Coastal Carolina	0.1	1	0	0	1	0	2-0	2
3-27-15	Georgia	1.0	2	2	2	1	3	2-0	2
3-29-15 4-3-15	Georgia at Mississippi State	0.1 0.1	0 0	0 0	0 0	1 2	0 0	2-0 2-0	2 2
4-3-15 4-8-15	at Mississippi State The Citadel	0.1 1.1	0	0	0	2	2	2-0 <b>3</b> -0	2
4-10-15	at Florida	0.0	1	1	1	0	0	3-0	2
4-12-15	at Florida	0.2	2	1	1	0	1	3-0	2
4-16-15	Vanderbilt *	5.1	2	2	1	3	5	3-1	2
4-25-15	at Tennessee *	2.0	2	2	2	1	0	3-1	2
5-2-15	Auburn	1.0	1	2	2	1	2	3-1	2
5-3-15	Auburn	0.0	0	0	0	1	0	3-1	2
5-9-15 5-15-15	at Texas A&M LSU	0.0 0.2	1 3	1 2	1 2	0 1	0 1	3-1 3-1	2 2
J-1J-1J	100	0.2	5	2	2	1	1	5-1	4

# FIORI CONTINUED

2016 SEASON											
Date	Opponent	GS	IP	Н	R	ER	BB	SO	W-L	SV	
2-21-16	Albany		0.1	0	0	0	0	0	0-0	0	
2-24-16	Winthrop		0.1	1	0	0	0	0	0-0	0	

# #18 Tyler Haswell - Fr. RHP

# 2015 SEASON

Date	Opponent	GS	IP	Н	R	ER	BB	SO	W-L	SV
2-14-15	Coll of Charlest	on	0.0	0	0	0	2	0	0-0	0
2-21-15	Northeastern		1.0	0	0	0	0	0	0-0	0
3-3-15	Charleston Sout	hern <sup>3</sup>	* 3.1	4	3	2	1	5	0-0	0
3-31-15	at The Citadel		4.0	1	0	0	3	3	0-0	0
4-16-15	Vanderbilt		0.1	1	2	2	1	2	0-0	0
2016 SEA	SON									
Date	Opponent	GS	IP	н	R	ER	BB	SO	W-L	SV
2-19-16	Albany		0.2	0	0	0	0	1	0-0	0
2-24-16	Winthrop		3.0	2	1	0	0	1	1-0	0

# #15 Adam Hill - Fr. RHP

2016 SEA	SON									
Date	Opponent	GS	IP	Η	R	ER	BB	SO	W-L	S
2-23-16	Appalachian St.	*	6.0	2	0	0	0	11	1-0	0

# #21 Tyler Johnson - Fr. RHP

# 2015 SEASON

Date	Opponent	GS	IP	Н	R	ER	BB	SO	W-L	SV
2-21-15	Northeastern		1.0	0	0	0	1	0	0-0	0
3-4-15	High Point		1.0	1	0	0	0	0	0-0	0
3-11-15	Penn State		0.2	0	0	0	0	2	0-0	0
4-10-15	at Florida		1.1	1	0	0	0	2	0-0	0
4-11-15	at Florida		1.0	1	1	1	0	0	0-0	0
4-14-15	Presbyterian		1.2	5	4	3	0	2	0-0	0
5-12-15	USC Upstate		1.0	0	0	0	0	2	0-0	0
2016 SEA	SON									
Date	Opponent	GS	IP	Η	R	ER	BB	SO	W-L	SV
2-19-16	Albany		1.0	0	0	0	0	2	0-0	0
2-21-16	Albany		1.0	1	0	0	0	2	0-0	0
2-24-16	Winthrop		0.1	1	2	2	1	1	0-0	0

# **#9 Brandon Murray - So. RHP**

				•					
2015 SEA	SON								
Date	Opponent GS	IP	Н	R	ER	BB	SO	W-L	SV
2-14-15	Coll. of Charleston	0.2	1	0	0	0	0	1-0	0
2-17-15	Furman	1.2	2	0	0	0	1	1-0	1
3-2-15	Clemson	1.2	1	2	1	0	0	1-0	1
3-10-15	Penn State	1.1	1	0	0	0	3	1-0	1
3-17-15	Winthrop	2.0	3	1	0	1	2	1-0	1
3-22-15	at Missouri	5.1	1	1	1	2	2	<b>2</b> -0	1
3-27-15	Georgia	1.0	0	0	0	0	0	2-0	1
3-29-15	Georgia	1.1	0	0	0	0	1	<b>3</b> -0	1
4-2-15	at Mississippi State	0.1	0	0	0	0	1	3-0	1
4-4-15	at Misssissppi State	5.2	4	2	2	2	0	<b>4</b> -0	1
4-8-15	The Citadel	0.2	1	0	0	0	0	4-0	1
4-12-15	at Florida	1.2	3	3	3	1	1	4-0	1
4-14-15	Presbyterian	0.1	0	0	0	2	0	4-0	1
4-16-15	Vanderbilt	0.1	2	2	2	1	0	4-0	1
4-26-15	at Tennessee	0.2	4	3	3	0	1	4-0	1
5-2-15	Auburn	1.0	1	1	1	0	0	4-0	1
5-6-16	Wofford	3.0	2	1	1	1	3	5-0	1
5-9-15	at Texas A&M	0.1	1	0	0	0	0	5-0	1
5-10-15	at Texas A&M	2.2	3	1	1	1	2	5-0	2
5-14-15	LSU	0.2	1	0	0	1	0	5-0	2
5-19-15	vs. Missouri	1.0	2	1	1	0	0	5-0	2
2016 SEA	SON								
Date	Opponent GS	IP	н	R	ER	BB	so	W-L	SV
2-21-16	Albany	1.0	0	0	0	0	0	0-0	0
2-24-16	Winthrop	0.2	3	0	0	0	1	0-0	0

# #28 John Parke - Jr. LHP

# 2014 SEASON

Date	Opponent	GS	IP	Н	R	ER	BB	SO	W-L	SV
3-4-14	Stetson		1.0	0	0	0	1	0	0-0	0
3-8-14	Brown		1.0	0	0	0	0	1	0-0	0
4-8-14	at Furman		1.0	1	0	0	1	1	0-0	0
4-22-14	Davidson		0.1	0	0	0	0	1	0-0	0

2015 SEASON									
Date	Opponent GS	IP	Н	R	ER	BB	SO	W-L	SV
2-13-15	Coll. of Charleston	0.1	0	0	0	1	1	0-0	0
2-27-15	at Clemson	1.1	0	0	0	1	2	0-0	0
3-2-15	Clemson	1.0	0	0	0	0	2	0-0	0
3-3-15	Charleston Southern	1.1	0	0	0	2	1	1-0	0
3-7-15	Miami (Ohio)	0.2	0	0	0	0	0	1-0	0
3-11-15	Penn State	0.2	1	1	0	1	0	1-0	0
3-17-15	Winthrop	0.1	0	0	0	0	1	1-0	0
3-24-15	at Coastal Carolina	0.0	1	0	0	2	0	1-0	0
5-2-15	Auburn	0.0	1	1	0	0	0	1-0	0
5-12-15	USC Upstate	3.1	2	0	0	2	3	<b>2</b> -0	0
5-16-15	LSU	0.1	0	0	0	1	0	2-0	0

# #13 Colton Provey - Jr. LHP

2016 SEASON										
Date	Opponent	GS	IP	Н	R	ER	BB	SO	W-L	S
2-19-16	Albany		1.1	1	0	0	1	2	0-0	0
2-23-16	Appalachian St.		2.0	2	0	0	0	4	0-0	0

# #47 Josh Reagan - Jr. LHP

			_						
2014 SEA	SON								
Date	Opponent GS	IP	Н	R	ER	BB	SO	W-L	SV
2-15-14	Bucknell	0.2	1	0	0	0	1	0-0	0
2-18-14	Presbyterian	2.1	1	0	0	0	2	1-0	0
2-23-14	Eastern Kentucky	0.2	2	0	0	0	0	1-0	0
3-4-14	Stetson *	5.0	6	1	0	0	6	<b>2</b> -0	0
3-11-14	Furman	2.2	2	0	0	0	2	2-0	0
3-25-14	Coll. of Charleston	4.0	2	1	1	1	3	<b>3</b> -0	0
4-1-14	Appalachian State	1.0	1	1	0	0	2	3-0	0
4-5-14	at Arkansas	1.1	2	0	0	1	3	3-0	0
4-15-14	Charleston Southern	2.2	3	0	0	0	1	3-0	0
4-16-14	at The Citadel	0.1	0	0	0	1	0	3-0	0
4-22-14	Davidson	1.0	1	0	0	0	0	3-0	0
5-4-14	at Georgia	2.2	2	0	0	1	0	3-0	0
5-9-14	Missouri	0.2	1	0	0	0	1	3-0	0
6-1-14	Maryland	0.1	1	0	0	0	0	3-0	0
2015 SEA	ASON								
Date	Opponent GS	IP	Η	R	ER	BB	SO	W-L	SV
2-14-15	Coll. of Charleston *	5.2	7	3	3	1	4	0-0	0
2-22-15	Northeastern *	4.0	7	2	2	0	2	0-0	0
3-2-15	Clemson *	3.0	5	2	1	0	0	0-1	0
3-10-15	Penn State *	6.2	1	0	0	3	4	1-1	0
3-17-15	Winthrop	0.2	2	1	1	0	0	1-1	0
3-24-15	at Coastal Carolina*	3.0	3	4	4	2	0	1-1	0
4-2-15	at Mississippi State	0.1	0	0	0	1	0	1-1	0
4-10-15	at Florida	1.1	3	2	2	0	2	1-1	0
4-14-15	Presbyterian	2.1	2	0	0	1	3	1-1	0
4-21-15	at Furman	3.3	3	0	0	0	6	1-1	0
4-26-15	at Tennessee *	5.0	7	5	5	1	3	1- <b>2</b>	0
5-2-15	Auburn	0.1	1	1	0	0	0	1-2	0
5-6-15	Wofford *	4.2	6	2	2	0	4	1-2	0
5-10-15	at Texas A&M	3.1	3	4	4	1	2	<b>2</b> -2	0
5-16-15	LSU	3.2	4	1	1	0	4	2-2	0
2016 SEA									
Date	Opponent GS	IP	Н	R	ER	BB	SO	W-L	SV
2-20-16	Albany	1.2	0	0	0	0	4	0-0	1
2-23-16	Appalachian St.	1.0	0	0	0	0	1	0-0	1

# #6 Clarke Schmidt - Fr. RHP

2015 SEA	SON									
Date	Opponent	GS	IP	Η	R	ER	BB	SO	W-L	SV
2-13-15	College of Charle	ston	1.0	0	0	0	0	1	0-0	0
2-17-15	Furman		4.2	4	0	0	0	3	1-0	0
2-22-15	Northeastern		2.1	5	1	1	0	3	<b>2</b> -0	0
2-28-15	vs. Clemson		1.0	2	0	0	0	1	2-0	0
3-2-15	Clemson		1.2	5	3	3	0	2	2-0	0
3-8-15	Miami (Ohio)	*	4.2	2	2	0	2	4	2-0	0
3-15-15	Kentucky	*	6.2	4	2	2	2	7	2-0	0
3-22-15	at Missouri	*	1.2	1	3	0	4	1	2-0	0
3-29-15	Georgia	*	5.0	5	4	4	3	8	2-0	0
4-4-15	at Mississippi Sta	te*	0.1	2	2	2	2	0	2-0	0
4-8-15	The Citadel	*	4.0	3	2	2	0	7	2-0	0
4-11-15	at Florida		1.1	1	1	1	0	0	2-0	0
4-14-15	Presbyterian		1.0	1	0	0	0	0	2-0	0
4-18-15	Vanderbilt	*	3.1	7	2	2	1	4	2-0	0
4-25-15	at Tennessee		4.2	3	1	1	2	2	2-0	0
5-3-15	Auburn	*	5.1	10	3	3	0	6	2-1	0
5-9-15	at Texas A&M	*	4.0	5	6	6	2	4	2-1	0
5-15-15	LSU	*	5.1	10	5	4	2	2	2- <b>2</b>	0
2016 SEA	SON									
Date	Opponent	GS	IP	Н	R	ER	BB	SO	W-L	SV
2-19-16	Albany	*	6.0	3	1	1	4	6	1-0	0

# #39 Reed Scott - Jr. RHP

2014 SEA	SON								
Date	Opponent GS	IP	Н	R	ER	BB	SO	W-L	SV
2-15-14	Bucknell	0.2	0	0	0	0	1	0-0	0
3-8-14	Brown	1.2	0	0	0	0	2	0-0	0
3-11-14	Furman	1.0	0	0	0	1	1	0-0	0
3-15-14	Ole Miss	6.0	3	0	0	0	6	0-0	0
3-26-14	Coastal Carolina	1.0	0	0	0	0	1	0-0	0
3-29-14	Tennessee	6.0	4	0	0	2	3	1-0	0
4-5-14	at Arkansas	2.2	3	2	2	2	1	1-0	0
4-15-14	Charleston Southern	n 4.0	4	1	1	0	2	1-0	0
4-22-14	Davidson *	4.0	5	0	0	1	1	1-0	0
5-4-14	at Georgia	1.2	2	0	0	0	1	1-0	0
5-7-14	Wofford *	4.0	2	0	0	2	4	1-0	0
5-13-14	The Citadel *	7.0	4	1	0	0	7	<b>2</b> -0	0
5-21-14	vs. Mississippi State	0.2	3	3	3	0	0	2-0	0
6-1-14	Maryland	1.1	4	4	3	0	1	2-0	0
2015 SEA	SON								
Date	Opponent GS	IP	н	R	ER	BB	so	W-L	SV
2-13-15	Coll. of Charleston	2.2	6	2	2	1	0	0-0	0
2-21-15	Northeastern	2.0	0	0	0	1	1	0-0	0
2-22-15	Northeastern	1.0	1	0	0	0	0	0-0	0
2-27-15	at Clemson	0.2	1	1	1	0	1	0-0	0
3-3-15	Charleston Southern		3	1	0	2	2	0-0	0
3-11-15	Penn State *	4.0	1	0	0	2	4	0-0	0
3-17-15	Winthrop *		2	1	1	2	1	0-0	0
3-24-15	at Coastal Carolina	4.0	2	2	2	0	2	0-0	0
3-28-15	Georgia *		7	4	2	3	6	0-1	0
4-3-15	at Mississippi State	0.1	0	0	0	2	0	0-1	0
4-7-15	Appalachian State	5.0	4	0	0	3	6	1-1	0
4-16-15	Vanderbilt	0.1	3	3	1	0	0	1-1	0
4-21-15	at Furman *	4.1	5	2	2	1	2	1-2	0
4-25-15	at Tennessee	1.1	2	1	1	0	0	1-3	0
4-26-15	at Tennessee	0.2	1	0	0	0	1	1-3	0
5-1-15	Auburn	1.0	0	0	0	0	1	1-3	0
5-3-15	Auburn	3.2	0	0	0	1	1	1-3	0
5-6-15	Wofford	1.1	0	0	0	0	2	1-3	1
5-8-15	at Texas A&M	1.0	0	0	0	0	0	1-3	2
5-9-15	at Texas A&M	2.0	5	4	4	0	2	1-3	2
5-14-15	LSU	3.0	3	1	1	1	1	<b>2</b> -3	2
5-16-15	LSU	0.0	2	1	1	0	0	2-3	2
2016 SEA	SON								
Date	Opponent GS	IP	н	R	ER	BB	so	W-L	SV
2-20-16	Albany	2.1	0	0	0	0	0	0-0	0
		2.1	5	~	5	5	5	0.0	0

# #26 Matt Vogel - Jr. RHP

2014 SEA	SON									
Date	Opponent	GS	IP	Н	R	ER	BB	SO	W-L	SV
2-15-14	Bucknell		1.2	4	4	4	2	3	0-0	0
3-14-14	Stetson		2.0	1	0	0	0	2	0-0	0
3-8-14	Brown		1.0	0	0	0	0	0	0-0	0
3-21-14	at Kentucky		3.2	3	3	3	2	4	0-0	0
4-5-14	at Arkansas		1.0	0	0	0	1	1	0-0	0
4-16-14	at The Citadel	*	2.1	3	5	4	2	2	0-1	0
4-23-14	USC Upstate	*	1.2	1	1	0	4	1	0-1	0
5-7-14	Wofford		1.0	0	0	0	0	2	0-1	0
2015 SEA	SON									
Date	Opponent	GS	IP	Н	R	ER	BB	SO	W-L	SV
2-17-15	Furman	*	2.2	4	2	1	1	2	0-0	0
3-4-15	High Point	*	3.2	1	2	1	3	4	0-0	0
3-11-15	Penn State		1.0	1	0	0	0	3	0-0	0
3-17-15	Winthrop		2.0	0	0	0	1	3	0-0	0
3-24-15	at Coastal Caro	lina	0.0	0	2	2	2	0	0-0	0
4-2-15	at Mississippi S	tate	2.0	0	2	2	2	1	0-0	0
4-8-15	The Citadel		1.0	1	0	0	0	1	0-0	0
4-11-15	at Florida		0.0	0	1	1	2	0	0-0	0
4-26-15	at Tennessee		1.0	0	0	0	1	1	0-0	0
5-10-15	at Texas A&M	*	3.0	3	2	2	4	1	0-0	0
5-16-15	LSU		0.2	1	2	2	2	0	0-0	0
2016 SEA	SON									
Date	Opponent	GS	IP	Н	R	ER	BB	SO	W-L	SV
2-20-16	Albany		0.0	1	0	0	1	0	0-0	0
2-24-16	Winthrop		1.0	0	0	0	0	2	0-0	0

# #30 Braden Webb - Fr. RHP

2016 SEASON										
Date	Opponent	GS	IP	Н	R	ER	BB	SO	W-L	S
2-20-16	Albany	*	5.0	1	2	2	3	5	1-0	0

# #17 Taylor Widener - Jr. RHP

2014 SEA	SON									
Date	Opponent	GS	IP	н	R	ER	BB	so	W-L	SV
2-15-14	Bucknell	63	2.0	2	0	0	0	2	0-0	0
3-4-14	Stetson		1.0	0	0	0	0	1	0-0	0
3-8-14	Brown		1.0	2	0	0	0	3	0-0	0
3-11-14	Furman	3.1	1	0	0	2	0	1-0	0	
3-14-14	Ole Miss	0.1	0	0	0	0	0	1-0	0	
3-21-14	at Kentucky		2.1	1	1	0	0	3	1-0	0
3-25-14	Coll. of Charles	ton*	2.1 3.0	1	0	0	1	2	1-0	0
4-1-14	Appalachian Sta		1.1	2	0	0	1	1	1-0	0
4-1-14	at Arkansas	le	1.1	0	0	0	0	1	1-0	0
4-4-14	at Furman		4.2	1	0	0	1	4	<b>2</b> -0	0
4-12-14	Florida		0.2	0	0	0	0	0	2-0	0
4-12-14	Florida		0.2	2	1	1	0	0	2-0	0
4-15-14	at The Citadel		1.2	3	2	2	3	4	2-0	0
4-10-14	Davidson		3.0	0	0	0	0	4	<b>3</b> -0	0
4-22-14 4-26-14	Alabama		2.2	0	0	0	1	4	3-0	0
4-20-14 5-4-14	at Georgia		0.2	0	0	0	0	2	3-0	0
5-7-14	Wofford		1.0	0	0	0	0	2	3-0	0
5-10-14	Missouri		0.2	1	0	0	1	2	3-0	0
5-16-14	at Vanderbilt		0.2	3	2	2	1	1	3-0	0
5-21-14		tata	2.1	3	2 3	3	0	0	3-0	0
5-31-14 5-31-14	vs. Mississippi S Maryland	late	6.1	2	0	0	4	6	3-0	0
)-31-14	Maryland		0.1	Z	0	0	4	0	3-0	0
2015 654										
2015 SEA	ISON									
2015 SEA Date		GS	IP	н	R	ER	BB	so	W-L	sv
<b>Date</b> 2-14-15	<b>Opponent</b> Coll. of Charlest		<b>IP</b> 2.2	<b>H</b> 0	<b>R</b> 0	<b>ER</b> 0	<b>BB</b> 3	<b>SO</b> 6	<b>W-L</b> 0-0	SV 1
Date	Opponent									
<b>Date</b> 2-14-15	<b>Opponent</b> Coll. of Charles		2.2	0	0	0	3	6 2	0-0	1
<b>Date</b> 2-14-15 2-22-15	<b>Opponent</b> Coll. of Charless Northeastern		2.2 1.2	0 2	0 1	0 1	3 0	6	0-0 0-0	1 2
<b>Date</b> 2-14-15 2-22-15 2-28-15	<b>Opponent</b> Coll. of Charless Northeastern vs. Clemson		2.2 1.2 2.0	0 2 0	0 1 0	0 1 0	3 0 1	6 2 5	0-0 0-0 0-0	1 2 3
Date 2-14-15 2-22-15 2-28-15 3-6-15	<b>Opponent</b> Coll. of Charlest Northeastern vs. Clemson Miami (Ohio)		2.2 1.2 2.0 0.1	0 2 0 0	0 1 0 0	0 1 0 0	3 0 1 0	6 2 5 1	0-0 0-0 0-0 0-0	1 2 3 4
Date 2-14-15 2-22-15 2-28-15 3-6-15 3-8-15	<b>Opponent</b> Coll. of Charlest Northeastern vs. Clemson Miami (Ohio) Miami (Ohio)		2.2 1.2 2.0 0.1 1.0	0 2 0 0 0	0 1 0 0 0	0 1 0 0 0	3 0 1 0 0	6 2 5 1 1	0-0 0-0 0-0 0-0 0-0	1 2 3 4 5
Date 2-14-15 2-22-15 2-28-15 3-6-15 3-8-15 3-14-15	<b>Opponent</b> Coll. of Charless Northeastern vs. Clemson Miami (Ohio) Miami (Ohio) Kentucky		2.2 1.2 2.0 0.1 1.0 1.2	0 2 0 0 0 2	0 1 0 0 1	0 1 0 0 0 1	3 0 1 0 0 0	6 2 5 1 1 2	0-0 0-0 0-0 0-0 0-0 0-0	1 2 3 4 5 6
Date 2-14-15 2-22-15 2-28-15 3-6-15 3-8-15 3-14-15 3-15-15	<b>Opponent</b> Coll. of Charless Northeastern vs. Clemson Miami (Ohio) Miami (Ohio) Kentucky Kentucky	ton	2.2 1.2 2.0 0.1 1.0 1.2 1.1	0 2 0 0 0 2 3	0 1 0 0 1 1	0 1 0 0 0 1 1	3 0 1 0 0 0 2	6 2 5 1 1 2 1	0-0 0-0 0-0 0-0 0-0 0-0 <b>1</b> -0	1 2 3 4 5 6 6
Date 2-14-15 2-22-15 2-28-15 3-6-15 3-8-15 3-14-15 3-15-15 3-21-15	<b>Opponent</b> Coll. of Charless Northeastern vs. Clemson Miami (Ohio) Miami (Ohio) Kentucky Kentucky at Missouri	ton	2.2 1.2 2.0 0.1 1.0 1.2 1.1 2.1	0 2 0 0 0 2 3 6	0 1 0 0 1 1 2	0 1 0 0 0 1 1 2	3 0 1 0 0 0 2 2	6 2 5 1 1 2 1 3	0-0 0-0 0-0 0-0 0-0 0-0 1-0 1-1	1 2 3 4 5 6 6 6 6
Date 2-14-15 2-22-15 2-28-15 3-6-15 3-8-15 3-14-15 3-15-15 3-21-15 3-24-15	<b>Opponent</b> Coll. of Charless Northeastern vs. Clemson Miami (Ohio) Miami (Ohio) Kentucky Kentucky at Missouri at Coastal Carol at The Citadel	ina	2.2 1.2 2.0 0.1 1.0 1.2 1.1 2.1 1.2	0 2 0 0 0 2 3 6 0	0 1 0 0 1 1 2 1	0 1 0 0 1 1 2 1	3 0 1 0 0 0 2 2 1	6 2 5 1 1 2 1 3 1	0-0 0-0 0-0 0-0 0-0 0-0 <b>1</b> -0 1-1 1-2	1 2 3 4 5 6 6 6 6 6
Date 2-14-15 2-22-15 2-28-15 3-6-15 3-8-15 3-14-15 3-21-15 3-21-15 3-24-15 3-31-15 4-4-15	<b>Opponent</b> Coll. of Charless Northeastern vs. Clemson Miami (Ohio) Miami (Ohio) Kentucky Kentucky at Missouri at Coastal Carol	ina	2.2 1.2 2.0 0.1 1.0 1.2 1.1 2.1 1.2 1.0	0 2 0 0 2 3 6 0 0	0 1 0 0 1 1 2 1 0	0 1 0 0 1 1 2 1 0	3 0 1 0 0 0 2 2 1 0	6 2 5 1 1 2 1 3 1 2	0-0 0-0 0-0 0-0 0-0 0-0 <b>1</b> -0 <b>1</b> -1 1-2 1-2	1 2 3 4 5 6 6 6 6 7
Date 2-14-15 2-22-15 2-28-15 3-6-15 3-8-15 3-14-15 3-15-15 3-21-15 3-24-15 3-31-15	<b>Opponent</b> Coll. of Charless Northeastern vs. Clemson Miami (Ohio) Miami (Ohio) Kentucky Kentucky at Missouri at Coastal Carol at The Citadel at Mississippi St	ina	2.2 1.2 2.0 0.1 1.0 1.2 1.1 2.1 1.2 1.0 1.0	0 2 0 0 2 3 6 0 0 1	0 1 0 0 1 1 2 1 0 1	0 1 0 0 1 1 2 1 0 0	3 0 1 0 0 0 2 2 1 0 0	6 2 5 1 1 2 1 3 1 2 1	0-0 0-0 0-0 0-0 0-0 <b>1</b> -0 <b>1</b> -1 <b>1</b> -2 1-2 1-2	1 2 3 4 5 6 6 6 6 7 7
Date 2-14-15 2-22-15 2-28-15 3-6-15 3-8-15 3-14-15 3-21-15 3-21-15 3-24-15 3-31-15 4-4-15 4-8-15	<b>Opponent</b> Coll. of Charless Northeastern vs. Clemson Miami (Ohio) Miami (Ohio) Kentucky Kentucky at Missouri at Coastal Carol at The Citadel at Mississippi St The Citadel	ina ate	2.2 1.2 2.0 0.1 1.0 1.2 1.1 2.1 1.2 1.0 1.0 1.0	0 2 0 0 2 3 6 0 0 1 2	0 1 0 0 1 1 2 1 0 1 0	0 1 0 0 1 1 1 2 1 0 0 0	3 0 1 0 0 0 2 2 1 0 0 1	6 2 5 1 1 2 1 3 1 2 1 2	0-0 0-0 0-0 0-0 0-0 1-0 1-1 1-2 1-2 1-2 1-2	1 2 3 4 5 6 6 6 6 6 7 7 8
Date 2-14-15 2-22-15 3-6-15 3-8-15 3-14-15 3-15-15 3-21-15 3-24-15 3-31-15 4-4-15 4-8-15 4-12-15	<b>Opponent</b> Coll. of Charless Northeastern vs. Clemson Miami (Ohio) Miami (Ohio) Kentucky Kentucky at Missouri at Coastal Carol at The Citadel at Mississippi St The Citadel at Florida	ina ate	$\begin{array}{c} 2.2 \\ 1.2 \\ 2.0 \\ 0.1 \\ 1.0 \\ 1.2 \\ 1.1 \\ 2.1 \\ 1.2 \\ 1.0 \\ 1.0 \\ 1.0 \\ 3.1 \end{array}$	0 2 0 0 2 3 6 0 0 1 2 6	0 1 0 0 1 1 2 1 0 1 0 5	$\begin{array}{c} 0 \\ 1 \\ 0 \\ 0 \\ 0 \\ 1 \\ 1 \\ 2 \\ 1 \\ 0 \\ 0 \\ 0 \\ 4 \end{array}$	3 0 1 0 0 0 2 2 1 0 0 1 4	6 2 5 1 1 2 1 3 1 2 1 2 3	0-0 0-0 0-0 0-0 0-0 1-0 1-1 1-2 1-2 1-2 1-2 1-3	1 2 3 4 5 6 6 6 6 6 6 7 7 <b>8</b> 8
$\begin{array}{c} \textbf{Date} \\ 2\text{-}14\text{-}15 \\ 2\text{-}22\text{-}15 \\ 2\text{-}28\text{-}15 \\ 3\text{-}6\text{-}15 \\ 3\text{-}8\text{-}15 \\ 3\text{-}14\text{-}15 \\ 3\text{-}15\text{-}15 \\ 3\text{-}24\text{-}15 \\ 3\text{-}31\text{-}15 \\ 4\text{-}4\text{-}15 \\ 4\text{-}8\text{-}15 \\ 4\text{-}12\text{-}15 \\ 4\text{-}18\text{-}15 \end{array}$	<b>Opponent</b> Coll. of Charless Northeastern vs. Clemson Miami (Ohio) Miami (Ohio) Kentucky at Missouri at Coastal Carol at The Citadel at Mississippi St The Citadel at Florida Vanderbilt	ina ate	$\begin{array}{c} 2.2 \\ 1.2 \\ 2.0 \\ 0.1 \\ 1.0 \\ 1.2 \\ 1.1 \\ 2.1 \\ 1.2 \\ 1.0 \\ 1.0 \\ 1.0 \\ 3.1 \\ 2.2 \end{array}$	$\begin{array}{c} 0 \\ 2 \\ 0 \\ 0 \\ 0 \\ 2 \\ 3 \\ 6 \\ 0 \\ 1 \\ 2 \\ 6 \\ 0 \\ 0 \\ \end{array}$	$\begin{array}{c} 0 \\ 1 \\ 0 \\ 0 \\ 1 \\ 1 \\ 2 \\ 1 \\ 0 \\ 1 \\ 0 \\ 5 \\ 0 \end{array}$	$\begin{array}{c} 0 \\ 1 \\ 0 \\ 0 \\ 0 \\ 1 \\ 1 \\ 2 \\ 1 \\ 0 \\ 0 \\ 0 \\ 4 \\ 0 \end{array}$	$     \begin{array}{r}       3 \\       0 \\       1 \\       0 \\       0 \\       2 \\       2 \\       1 \\       0 \\       0 \\       1 \\       4 \\       1     \end{array} $	6 2 5 1 1 2 1 3 1 2 1 2 3 4	0-0 0-0 0-0 0-0 1-0 1-1 1-2 1-2 1-2 1-2 1-2 1-3 1-3	1 2 3 4 5 6 6 6 6 6 6 6 6 7 7 8 8 8 9
$\begin{array}{c} \textbf{Date} \\ 2\text{-}14\text{-}15 \\ 2\text{-}22\text{-}15 \\ 2\text{-}28\text{-}15 \\ 3\text{-}6\text{-}15 \\ 3\text{-}8\text{-}15 \\ 3\text{-}8\text{-}15 \\ 3\text{-}15\text{-}15 \\ 3\text{-}15\text{-}15 \\ 3\text{-}21\text{-}15 \\ 3\text{-}21\text{-}15 \\ 3\text{-}31\text{-}15 \\ 4\text{-}41\text{-}15 \\ 4\text{-}8\text{-}15 \\ 4\text{-}12\text{-}15 \\ 4\text{-}18\text{-}15 \\ 4\text{-}25\text{-}15 \end{array}$	<b>Opponent</b> Coll. of Charless Northeastern vs. Clemson Miami (Ohio) Miami (Ohio) Kentucky at Missouri at Coastal Carol at The Citadel at Mississippi St The Citadel at Florida Vanderbilt at Tennessee	ina ate *	$\begin{array}{c} 2.2 \\ 1.2 \\ 2.0 \\ 0.1 \\ 1.0 \\ 1.2 \\ 1.1 \\ 2.1 \\ 1.2 \\ 1.0 \\ 1.0 \\ 1.0 \\ 3.1 \\ 2.2 \\ 0.0 \end{array}$	0 2 0 0 2 3 6 0 1 2 6 0 2	0 1 0 0 1 1 1 2 1 0 1 0 5 0 0	$\begin{array}{c} 0 \\ 1 \\ 0 \\ 0 \\ 0 \\ 1 \\ 1 \\ 2 \\ 1 \\ 0 \\ 0 \\ 0 \\ 4 \\ 0 \\ 0 \\ 0 \\ 0 \\ \end{array}$	$     \begin{array}{r}       3 \\       0 \\       1 \\       0 \\       0 \\       2 \\       2 \\       1 \\       0 \\       0 \\       1 \\       4 \\       1 \\       1     \end{array} $	6 2 5 1 1 2 1 3 1 2 1 2 3 4 0	0-0 0-0 0-0 0-0 1-0 1-1 1-2 1-2 1-2 1-2 1-2 1-3 1-3 1-3	1 2 3 4 5 6 6 6 6 6 6 6 6 6 7 7 <b>8</b> 8 9 9
$\begin{array}{c} \textbf{Date} \\ 2-14-15 \\ 2-22-15 \\ 2-28-15 \\ 3-6-15 \\ 3-8-15 \\ 3-14-15 \\ 3-15-15 \\ 3-24-15 \\ 3-24-15 \\ 3-24-15 \\ 4-4-15 \\ 4-8-15 \\ 4-12-15 \\ 4-12-15 \\ 4-12-15 \\ 4-25-15 \\ 5-2-15 \\ 5-2-15 \\ 5-8-15 \end{array}$	<b>Opponent</b> Coll. of Charless Northeastern vs. Clemson Miami (Ohio) Miami (Ohio) Kentucky at Missouri at Coastal Carol at The Citadel at Mississippi St The Citadel at Florida Vanderbilt at Tennessee Auburn	ina ate *	$\begin{array}{c} 2.2 \\ 1.2 \\ 2.0 \\ 0.1 \\ 1.0 \\ 1.2 \\ 1.1 \\ 2.1 \\ 1.2 \\ 1.0 \\ 1.0 \\ 1.0 \\ 3.1 \\ 2.2 \\ 0.0 \\ 5.0 \end{array}$	$\begin{array}{c} 0 \\ 2 \\ 0 \\ 0 \\ 2 \\ 3 \\ 6 \\ 0 \\ 1 \\ 2 \\ 6 \\ 0 \\ 2 \\ 1 \end{array}$	0 1 0 0 1 1 2 1 0 1 0 5 0 0 0	$\begin{array}{c} 0 \\ 1 \\ 0 \\ 0 \\ 0 \\ 1 \\ 1 \\ 2 \\ 1 \\ 0 \\ 0 \\ 0 \\ 4 \\ 0 \\ 0 \\ 0 \\ 0 \\ 0 \\ 0$	$ \begin{array}{c} 3 \\ 0 \\ 1 \\ 0 \\ 0 \\ 2 \\ 2 \\ 1 \\ 0 \\ 0 \\ 1 \\ 4 \\ 1 \\ 2 \\ \end{array} $	6 2 5 1 1 2 1 3 1 2 3 4 0 7	0-0 0-0 0-0 0-0 0-0 1-1 1-2 1-2 1-2 1-2 1-2 1-3 1-3 1-3 1-3	1 2 3 4 5 6 6 6 6 6 6 6 6 7 7 <b>8</b> 8 9 9 9 9
$\begin{array}{c} \textbf{Date} \\ 2-14-15 \\ 2-22-15 \\ 2-28-15 \\ 3-6-15 \\ 3-8-15 \\ 3-14-15 \\ 3-15-15 \\ 3-21-15 \\ 3-21-15 \\ 3-24-15 \\ 4-4-15 \\ 4-8-15 \\ 4-8-15 \\ 4-12-15 \\ 4-15-15 \\ 4-25-15 \\ 5-2-15 \end{array}$	<b>Opponent</b> Coll. of Charless Northeastern vs. Clemson Miami (Ohio) Miami (Ohio) Kentucky at Missouri at Coastal Carol at The Citadel at Mississippi St The Citadel at Florida Vanderbilt at Tennessee Auburn at Texas A&M	ina ate *	$\begin{array}{c} 2.2 \\ 1.2 \\ 2.0 \\ 0.1 \\ 1.0 \\ 1.2 \\ 1.1 \\ 2.1 \\ 1.2 \\ 1.0 \\ 1.0 \\ 1.0 \\ 3.1 \\ 2.2 \\ 0.0 \\ 5.0 \\ 0.0 \end{array}$	0 2 0 0 2 3 6 0 1 2 6 0 2 1 2 1 2	0 1 0 0 1 1 2 1 0 1 0 5 0 0 0 1	0 1 0 0 0 1 1 2 1 0 0 0 4 0 0 0 1	3 0 1 0 0 0 2 2 1 0 0 0 2 2 1 0 0 1 4 1 1 2 0	6 2 5 1 1 2 1 2 1 2 3 4 0 7 0	0-0 0-0 0-0 0-0 0-0 1-1 1-2 1-2 1-2 1-2 1-2 1-3 1-3 1-3 1-3 1-3	<b>1 2 3 4 5 6 6 6 6 7 7 8 8 9 9 9 9 9 9</b>
$\begin{array}{c} \textbf{Date} \\ 2-14-15 \\ 2-22-15 \\ 2-28-15 \\ 3-6-15 \\ 3-8-15 \\ 3-14-15 \\ 3-15-15 \\ 3-24-15 \\ 3-24-15 \\ 3-31-15 \\ 4-4-15 \\ 4-4-15 \\ 4-4-15 \\ 4-8-15 \\ 4-25-15 \\ 5-2-15 \\ 5-2-15 \\ 5-9-15 \\ 5-16-15 \end{array}$	<b>Opponent</b> Coll. of Charless Northeastern vs. Clemson Miami (Ohio) Miami (Ohio) Kentucky at Missouri at Coastal Carol at The Citadel at Mississippi St The Citadel at Florida Vanderbilt at Tennessee Auburn at Texas A&M at Texas A&M LSU	ina ate *	$\begin{array}{c} 2.2 \\ 1.2 \\ 2.0 \\ 0.1 \\ 1.0 \\ 1.2 \\ 1.1 \\ 1.2 \\ 1.0 \\ 1.0 \\ 1.0 \\ 3.1 \\ 2.2 \\ 0.0 \\ 5.0 \\ 0.0 \\ 0.1 \end{array}$	0 2 0 0 0 2 3 6 0 0 1 2 6 0 2 1 2 2	0 1 0 0 1 1 2 1 0 1 0 5 0 0 0 1 2	0 1 0 0 0 1 1 2 1 0 0 0 4 0 0 0 1 2	3 0 1 0 0 0 2 2 1 0 0 1 4 1 1 2 0 1	6 2 5 1 1 2 1 3 1 2 1 3 1 2 3 4 0 7 0 0 0	0-0 0-0 0-0 0-0 1-0 1-1 1-2 1-2 1-2 1-2 1-3 1-3 1-3 1-3 1-3 1-4	<b>1 2 3 4 5 6 6 6 6 6 7 7 8 8 9 9 9 9 9 9 9 9 9 9</b>
Date 2-14-15 2-22-15 2-28-15 3-6-15 3-8-15 3-14-15 3-15-15 3-24-15 3-24-15 4-4-15 4-4-15 4-4-15 4-425-15 5-2-15 5-2-15 5-2-15 5-9-15 5-16-15	<b>Opponent</b> Coll. of Charless Northeastern vs. Clemson Miami (Ohio) Miami (Ohio) Kentucky at Missouri at Coastal Carol at The Citadel at Mississippi St The Citadel at Florida Vanderbilt at Tennessee Auburn at Texas A&M at Texas A&M LSU	ina ate * *	$\begin{array}{c} 2.2\\ 1.2\\ 2.0\\ 0.1\\ 1.0\\ 1.2\\ 1.1\\ 2.1\\ 1.0\\ 1.0\\ 1.0\\ 3.1\\ 2.2\\ 0.0\\ 5.0\\ 0.0\\ 0.1\\ 3.0\\ \end{array}$	0 2 0 0 0 2 3 6 0 0 1 2 6 0 2 1 2 2 4	$\begin{array}{c} 0 \\ 1 \\ 0 \\ 0 \\ 1 \\ 1 \\ 2 \\ 1 \\ 0 \\ 1 \\ 0 \\ 5 \\ 0 \\ 0 \\ 1 \\ 2 \\ 4 \end{array}$	$\begin{array}{c} 0 \\ 1 \\ 0 \\ 0 \\ 0 \\ 1 \\ 1 \\ 2 \\ 1 \\ 0 \\ 0 \\ 0 \\ 0 \\ 1 \\ 2 \\ 4 \end{array}$	3 0 1 0 0 2 2 1 0 0 2 2 1 0 0 1 4 1 1 2 0 1 0	6 2 5 1 1 2 1 3 1 2 1 3 1 2 3 4 0 7 7 0 0 3	0-0 0-0 0-0 0-0 1-0 1-1 1-2 1-2 1-2 1-2 1-2 1-3 1-3 1-3 1-3 1-3 1-3 1-4 1-5	<b>1 2 3 4 5 6 6 6 6 6 7 7 8 8 9 9 9 9 9 9 9 9 9 9</b>
$\begin{array}{c} \textbf{Date} \\ 2-14-15 \\ 2-22-15 \\ 2-28-15 \\ 3-6-15 \\ 3-8-15 \\ 3-14-15 \\ 3-15-15 \\ 3-24-15 \\ 3-24-15 \\ 3-31-15 \\ 4-4-15 \\ 4-4-15 \\ 4-4-15 \\ 4-8-15 \\ 4-25-15 \\ 5-2-15 \\ 5-2-15 \\ 5-9-15 \\ 5-16-15 \end{array}$	<b>Opponent</b> Coll. of Charless Northeastern vs. Clemson Miami (Ohio) Miami (Ohio) Kentucky at Missouri at Coastal Carol at The Citadel at Mississippi St The Citadel at Florida Vanderbilt at Tennessee Auburn at Texas A&M at Texas A&M LSU	ina ate *	$\begin{array}{c} 2.2 \\ 1.2 \\ 2.0 \\ 0.1 \\ 1.0 \\ 1.2 \\ 1.1 \\ 1.2 \\ 1.0 \\ 1.0 \\ 1.0 \\ 3.1 \\ 2.2 \\ 0.0 \\ 5.0 \\ 0.0 \\ 0.1 \end{array}$	0 2 0 0 0 2 3 6 0 0 1 2 6 0 2 1 2 2	0 1 0 0 1 1 2 1 0 1 0 5 0 0 0 1 2	0 1 0 0 0 1 1 2 1 0 0 0 4 0 0 0 1 2	3 0 1 0 0 0 2 2 1 0 0 1 4 1 1 2 0 1	6 2 5 1 1 2 1 3 1 2 1 3 1 2 3 4 0 7 0 0 0	0-0 0-0 0-0 0-0 1-0 1-1 1-2 1-2 1-2 1-2 1-3 1-3 1-3 1-3 1-3 1-4	<b>1 2 3 4 5 6 6 6 6 6 7 7 8 8 9 9 9 9 9 9 9 9 9 9</b>

# CAREER RECORD BREAKDOWN FOR PITCHERS (WINS-LOSSES)

Name	Career Rec.	Home Rec.	Road Rec.	Neutral Rec.	SEC Rec.	Non-Conf Rec.
Colie Bowers	1-0	1-0	0-0	0-0	0-0	1-0
Wil Crowe	11-7	9-1	2-6	0-0	5-6	6-1
Vince Fiori	5-1	5-1	0-0	0-0	0-1	5-0
Tyler Haswell	1-0	1-0	0-0	0-0	0-0	1-0
Adam Hill	1-0	1-0	0-0	0-0	0-0	1-0
Brandon Murray	5-0	3-0	2-0	0-0	3-0	2-0
John Parke	2-0	2-0	0-0	0-0	0-0	2-0
Josh Reagan	5-2	4-1	1-1	0-0	1-1	4-1
Clarke Schmidt	3-2	3-2	0-0	0-0	0-2	3-0
Reed Scott	4-3	4-1	0-2	0-0	2-2	2-1
Matt Vogel	0-1	0-0	0-1	0-0	0-0	0-1
Braden Webb	1-0	1-0	0-0	0-0	0-0	1-0
Taylor Widener	4-5	3-1	1-4	0-0	1-4	3-1
TOTALS	43-21 (.672)	37-7 (.841)	6-14 (.300)	0-0 (.000)	12-16 (.429)	31-5 (.861)

# PLEASE NOTE

SEC RECORD DENOTES CONFERENCE GAMES ONLY ... POSTSEASON CONTESTS INCLUDING SEC TOURNAMENT AND NCAA TOURNAMENT ARE CALCULATED IN NON-CONFERENCE RECORD

# SOUTH CAROLINA BY THE NUMBERS - ALL GAMES

# SOUTH CAROLINA TEAM SUPERLATIVES 2016 SEASON

BATTING

At-Bats (most) At-Bats (least) Runs (most) Runs (least) Hits (most) Hits (least) RBIs Doubles Triples Home Runs Total Bases Walks (most) Walks (least)

Strikeouts (most) Strikeouts (least) Sac Hits Sac Flies Stolen Bases

Hit By Pitch

# FIELDING

Putouts Assists Errors

Passed Balls DPs turned

# PITCHING

Innings Pitched Runs Allowed (Most) Earned Runs (Most) Runs Allowed (Least) Walks Allowed (Most) Walks Allowed (Least) Strikeouts Hits Allowed (most) Hits Allowed (most) Hits Allowed (least) Doubles Allowed Triples Allowed Homers Allowed Wild Pitches: Hit Batters

39, vs. Winthrop (2/24/16) 28, vs. Appalachian State (2/23/16) 16, vs. Winthrop (2/24/16) 5, vs. Appalachian State (2/23/16) 15, vs. Winthrop (2/24/16) 5, vs. Appalachian State (2/23/16) 10, vs. Albany (2/19/16) 3, vs. Albany (2/20/16) N/A 1, three times, last vs. Winthrop (2/24/16) 19, vs. Winthrop (2/24/16) 9, vs. Albany (2/19/16) 3, vs. Albany (2/20/16) 3, vs. Appalachian State (2/23/16) 8, vs. Appalachian State (2/23/16) 3, vs. Albany (2/21/16) 2, vs. Albany (2/20/16) 1, four times, last vs. Winthrop (2/24/16) 3, vs. Appalachian State (2/23/16) 3, vs. Winthrop (2/24/16) 4, vs. Albany (2/21/16)

27, five times, last vs. Winthrop (2/24/16) 12, vs. Albany (2/20/16) 2, vs. Albany (2/21/16) 2, vs. Winthrop (2/24/16) N/A 2, vs. Albany (2/19/16)

9.0, five times, last vs. Winthrop (2/24/16)
4, vs. Winthrop (2/24/16)
3, vs. Winthrop (2/24/16)
0, vs. Appalachian State (2/23/16)
5, vs. Albany (2/19/16)
0, vs. Appalachian State (2/23/16)
16, vs. Appalachian State (2/23/16)
10, vs. Winthrop (2/24/16)
2, vs. Albany (2/20/16)
1, twice, last vs. Winthrop (2/24/16)
N/A
1, vs. Albany (2/20/16)
1, twice, last vs. Winthrop (2/24/16)

# SOUTH CAROLINA INDIVIDUAL SUPERLATIVES 2016 SEASON

BATTING

BALLING	
At-Bats	5, five times
Runs Scored	3, Dom Thompson-Williams vs. Albany (2/19/16)
	3, John Jones vs. Albany (2/20/16)
	3, Marcus Mooney vs. Albany (2/21/16)
	3, Jonah Bride vs. Winthrop (2/24/16)
	3, John Jones vs. Winthrop (2/24/16)
Hits	3, Dom Thompson-Williams vs. Albany (2/19/16)
11105	3, Chris Cullen vs. Albany (2/19/16)
	3, John Jones vs. Albany (2/20/16)
	3, LT Tolbert vs. Albany (2/21/16)
	3, Gene Cone vs. Appalachian State (2/23/16)
	3, Alex Destino vs. Winthrop (2/24/16)
RBIs	4, Alex Destino vs. Winthrop (2/24/16)
	4, TJ Hopkins vs. Winthrop (2/24/16)
Doubles	2, Marcus Mooney vs. Albany (2/20/16)
Triples	N/A
Home Runs	1, three times
Total Bases	6, Dom Thompson-Williams vs. Albany (2/19/16)
	6, John Jones vs. Albany (2/20/16)
Walks	2, six times
Strikeouts	
Sac Flies	2, six times
	1, four times
Stolen Bases	1, nine times
Hit By Pitch	2, Jonah Bride vs. Albany (2/21/16)
	2, Jonah Bride vs. Winthrop (2/24/16)
FIELDING (TEAN	
Putouts	12, John Jones vs. Appalachian State (2/23/16)
Assists	4, DC Arendas vs. Albany (2/19/16)
	4, DC Arendas vs. Albany (2/20/16)
	4, Marcus Mooney vs. Albany (2/21/16)
	4, LT Tolbert vs. Winthrop (2/24/16)
Errors	1, four times
Passed Balls	N/A
PITCHING (TEAL	M GAME HIGHS)
Innings Pitched	6.0, Clarke Schmidt vs. Albany (2/19/16)
e	6.0, Adam Hill vs. Appalachian State (2/23/16)
Runs Allowed	2, Braden Webb vs. Albany (2/20/16)
	2, Tyler Johnson vs. Winthrop (2/24/16)
Earned Runs	2, Braden Webb vs. Albany (2/20/16)
Larned Runs	2, Tyler Johnson vs. Winthrop (2/24/16)
Walks Allowed	
	4, Clarke Schmidt vs. Albany $(2/19/16)$
Strikeouts	11, Adam Hill vs. Appalachian State (2/23/16)
Hits Allowed	3, Clarke Schmidt vs. Albany (2/19/16)
	3, Canaan Cropper vs. Winthrop (2/24/16)
	3, Brandon Murray vs. Winthrop (2/24/16)
Doubles Allowed	1, Taylor Widener vs. Albany (2/21/16)
	1, Canaan Cropper vs. Winthrop (2/24/16)
Triples Allowed	N/A
Homers Allowed	1 D I W(1) All (2/20/1)
	1, Braden Webb vs. Albany (2/20/16)
Wild Pitches	
Wild Pitches	1, Matt Vogel vs. Albany (2/20/16)
	1, Matt Vogel vs. Albany (2/20/16) 1, Canaan Cropper vs. Winthrop (2/24/16)
Wild Pitches Hit Batters	1, Matt Vogel vs. Albany (2/20/16) 1, Canaan Cropper vs. Winthrop (2/24/16) 1, Adam Hill vs. Appalachian State (2/23/16)
	1, Matt Vogel vs. Albany (2/20/16) 1, Canaan Cropper vs. Winthrop (2/24/16)

# No. 35 Kyle Anderson LHP - Evans, Ga. (Evans HS)

2016 -

		ANDERS	ON'S	SING	LE GAME (	CAREE	R HIGH	S						
Innings	o <b>ry</b> s Pitched . uts													
								ANI	DERS	ON'S	CAR	EER S	STATI	STICS
<b>Year</b> 2016	ERA	W-L	G	GS	CG SHO	SV	IP	Η	R	ER	BB	so	2B	3B

# No. 7 DC Arendas INF - Greensboro, N.C. (Northern Guilford HS)

SO 2B 3B HR

AVG WP HBP

2016 - Reached base three times with two walks and a hit by pitch, scored a run and added a RBI in 10-1 win over Albany (2/19).

2015 - Played in 54 games with 47 starts, hit .215 (31-for-144) with 22 runs scored, 21 RBI, six doubles, three homers ... .388 on-base percentage with 38 walks, fielded .950 with only six errors ... 2-for-3 with a two-run homer and three RBI in 10-7 win over LSU (5/14) ... 2-for-4 with a run scored in 10-4 loss at Tennessee (4/26) ... 1-for-3 with a two-run home run, two RBI and two walks in 5-2 win against Vanderbilt (4/17) ... 1-for-3 with two RBI in 12-5 loss at Florida (4/11) ... 2-for-3 in 4-2 win vs. The Citadel (4/8) ... Tied single game school record with two sacrifice flies in 11-1 win vs. Appalachian State (4/7) ... 1-for-4 with a two-run single and a season-high three RBI in 13-7 win at Mississippi State (4/4) ... 2-for-3 with two doubles in 13-2 loss at Mississippi State (4/2) ... 2-for-5 with a run scored in 7-5 win at Missouri (3/22) ... 1-for-2 with a double, two walks and a run scored in 10-1 win over Kentucky (3/13) ... 2-for-2 with a double, a hit by pitch and two runs scored in 11-3 win over High Point (3/4) ... Reached base all four plate appearances with three walks and a hit by pitch, also scored a run in 10-4 win over Charleston Southern (3/3) ... 1-for-3 with two runs in 10-1 win over Northeastern (2/21) ... Twice hit by a pitch and scored a run in 7-1 win over College of Charleston (2/14).

2014 - Played in 55 games with 50 starts, hit .271 (48-for-177) with 32 runs scored, 29 RBI, six doubles and four homers, also fielded .973 with six errors at second, short and third ... Named to NCAA Regional All-Tournament Team ... 2-for-2 with a pair of RBI and a double in 4-3 loss vs. Maryland in NCAA Regional (5/30) ... Key two-run single in 6-3 win at Vanderbilt (5/18) ... Hit .500 (5-for-10) in Missouri series ... 3-for-4 with a double in 3-1 win over Missouri (5/10) ... 2-for-3 with two runs scored, two RBI and two walks in 15-1 win over Wofford (5/7) ... 2-for-4 with two runs scored and a RBI in 9-3 win over Alabama (4/27) ... 1-for-2 with two runs scored, two walks and a RBI in 9-3 win over Alabama (4/25) ... 2-for-4 with a RBI and a run scored in 8-0 win vs. Davidson (4/22) ... 1-for-4 with two runs scored in 4-3 win at Auburn (4/20) ... Reached base five times with a solo homer, three walks and a hit by pitch with two runs scored in 10-8 loss at The Citadel (4/16) ... 1-for-4 with a double and a run scored in 2-1 win at Arkansas (4/4) ... 2-for-4 with two runs scored in 8-0 win over Tennessee (3/30) ... 2-for-4 with a RBI and a run scored in 4-0 win over Coastal Carolina (3/26) ... 1-for-2 with a solo homer and two runs scored in 8-3 win at Kentucky (3/23) ... 2-for-4 with a solo homer in 8-0 win over Brown (3/8) ... 3-for-6 with career-high five RBI in 13-0 win over Brown (3/8) ... RBI and a run scored in 10-2 win vs. Clemson (3/1) ... A pair of RBI on a two-run single in 6-0 win over Eastern Kentucky (2/22) ... 3-for-4 with first career homer and three RBI in 17-4 win over Bucknell (2/15).

2013 - Played in 13 games with a start, hit .071 (1-for-14) with two runs scored and a double ... Also fielded 1.000 with seven putouts and 13 assists ... First career start at shortstop in 9-5 win over Charleston Southern (4/2), walked twice and scored a run ... First career hit with a double and a run scored in 5-2 win over Furman (2/26) ... Saw action in all three games vs. Albany with seven assists in the field.

ARENDAS' SINGLE GAME CAREER HIGHS	ARENDAS' SINGLE GAME SEASON HIGHS
Category Career High	Category Season High
At-Bats	At-Bats
Runs 2, 11 times, last vs. Kentucky (3/13/15)	Runs
Hits	Hits
Doubles	Doubles
TriplesN/A	Triples
Home Runs 1, seven times, last vs. LSU (5/1415)	Home Runs
Runs Batted In 5, vs. Brown (3/8/14)	Runs Batted In 1, vs. Albany (2/19)

# ARENDAS' CAREER STATISTICS

Year	Avg.	GP-GS	AB	R	H	2B	3B	HR	RBI	TB	SLG	BB I	HBP	so e	GDP	OBP	SF	SH .	SB-A	PO	A	E	FLD
2013	.071	13-1	14	2	1	1	0	0	0	2	.143	2	0	8	0	.188	0	1	0-0	7	13	0	1.000
2014	.271	55-50	177	32	48	6	0	4	29	66	.373	26	4	27	0	.373	2	2	1-1	85	134	6	.973
2015	.215	54-47	144	22	31	6	0	3	21	46	.319	38	7	49	2	.388	7	4	5-8	24	89	6	.950
2016	.000	5-3	8	1	0	0	0	0	1	0	.000	3	1	5	0	.333	0	0	0-0	6	10	0	1.000
Totals	.233	127-101	343	57	80	13	0	7	51	114	.332	69	12	89	2	.372	9	7	6-9	122	246	12	.968

# No. 4 Danny Blair OF - Bel Air, Md. (IMG Academy (Fla.))

2016 - 1-for-3 with a RBI and a run scored in first career start in 8-1 win over Albany (2/21).

BLAIR'S SINGLE GAM	E CAREER HIGHS
Category	Career High
At-Bats	
Runs	1, vs. Albany (2/21/16)
Hits	1, vs. Albany (2/21/16)
Doubles	
Triples	
Home Runs	
Runs Batted In	1, vs. Albany (2/21/16)

# BLAIR'S CAREER STATISTICS

Year	Avg. (	GP-GS	AB	R	H	2B	3B	HR	RBI	ТВ	SLG	BB H	BP	SO GI	DP	OBP	SF	SH	SB-A	PO	$\boldsymbol{A}$	E	FLD
2016	.200	3-1	5	1	1	0	0	0	1	1	.200	0	1	0	0	.333	0	0	0-0	2	0	0	1.000

# No. 40 Colie Bowers

RHP - Lexington, S.C. (USC Sumter)

2016 - Earned first career with 1.1 scoreless innings of relief with two walks and two strikeouts in 8-1 win over Albany (2/21).

BOWERS	' SINGLE GAME CAREER HIGHS	
Category Innings Pitched Strikeouts		
	BOWERS' CAL	DEED STAT

# BOWERS' CAREER STATISTICS

Year	ERA	W-L	G	GS	CG SI	HO	SV	IP	H	R	ER	BB	so	2B	3B	HR	AVG	WP H	IBP
2016	0.00	1-0	1	0	0	0	0	1.1	0	0	0	2	2	0	0	0	.000	0	0

## No. 20 Jonah Bride INF - Owasso, Okla. (Owasso HS)

**2016** - Walked twice, hit by pitch twice and scored three runs in 16-4 win over Winthrop  $(2/24) \dots 1$ -for-2 with a RBI and two runs scored in 5-0 win over Appalachian State  $(2/23) \dots 1$ -for-2 with a pair of hit by pitches in 8-1 win over Albany  $(2/21) \dots 1$ -for-3 with a double, a RBI and two runs scored in 10-1 win over Albany (2/19).

BRIDE	'S SINGLE GAME CAREER HIGHS
Category	
At-Bats	
Hits	
Doubles	
Triples	
Home Runs	
Runs Batted In	1, twice, last vs. Appalachian State (2/23/16)

#### BRIDE'S CAREER STATISTICS

Year	Avg. (	GP-GS	AB	R	H	2B	3B	HR	RBI	TB	SLG	BB H	IBP	SO G	DP	OBP	SF	SH	SB-A	PO	$\boldsymbol{A}$	E	FLD
2016	.333	5-5	12	8	4	1	0	0	2	5	.417	4	6	2	0	.636	0	0	2-2	3	6	0	1.000

# No. 19 Gene Cone OF - Columbia, S.C. (Spring Valley HS)

2016 - Tied career-high in hits with 3-for-4 day at the plate with two runs in 5-0 win over Appalachian State (2/23) ... A run scored and two RBI in 8-1 win over Albany (2/21).

2015 - Started 57 games, hit .257 (55-for-214) with 48 runs scored, four doubles, two triples, two homers and 12 RBI ... Walked 35 times and was hit by pitch seven times as well, .377 on-base percentage, also stole 13 bags ... 3-for-4 in 5-1 loss vs. Missouri at SEC Tournament (5/19) ... 1-for-1 with two walks and two runs scored as well as two stolen bases in 17-0 win over USC Upstate (5/12) ... 1-for-4 with two runs scored in 8-7 win over Texas A&M (5/10) ... 2-for-5 with a double in 4-3 loss at Tennessee (4/25) ... 2-for-4 with a triple and run scored in 2-1 loss at Furman (4/21) ... Two runs along with an RBI and a walk in a 5-2 win over Vanderbilt (4/17) ... Solo homer in 12-2 loss at Florida (4/12) ... Tied career-high in hits and runs batted in going 3-for-3 with a run scored and three RBI in 11-1 win over Appalachian State (4/7) ... Reached base four times and scored four runs in 13-7 win at Mississippi State (4/4) ... 8-for-13 (.615) in the Georgia series with four runs scored ... 3-for-5 with a double and two runs in 8-5 win over Georgia (3/29) ... 3-for-4 with a RBI and a run scored in 4-3 loss to Georgia (3/28) ... 2-for-4 with a run scored in 6-5 loss vs. Georgia (3/27) ... 2-for-4 with two RBI including a RBI triple in 7-5 win at Missouri (3/22) ... 1-for-3 with two runs scored in 10-1 win over Kentucky (3/13) ... 2-for-3 with two runs scored in 13-3 win over Penn State (3/11) ... Two walks and two runs scored in 5-3 win over Miami (Ohio) (3/8) ... Three walks and three runs scored in 11-3 win over High Point (3/4) ... 3-for-5 tying career-high with in hits and also scoring a career-high three runs in 10-4 win over Charleston Southern (3/3) ... Solid series vs. Northeastern batting .583 (7-for-12) with two runs scored, a homer and two RBI ... 2-for-5 with a run scored in 6-4 win over Northeastern (2/22) ... 3-for-3 tying career-high in hits in 6-0 win over Northeastern (2/21) ... 2-for-4 with a run scored, two RBI and first career homer in 10-1 win over Northeastern (2/21) ... 1-for-3 with two runs scored in 5-2 win over Furman (2/17) ... 1-for-5 with a RBI and a run scored in 7-1 win over College of Charleston (2/14).

2014 - Played in 45 games with 30 starts, hit .221 (23-for-104) with a .371 on-base percentage, tallied three doubles, a team-high two triples, drove in 18 runs and scored 22 runs as well ... 2-for-3 in 5-2 win over Campbell (5/30) ... 1-for-3 with team-leading second triple in 7-2 loss vs. Florida at SEC Tournament (5/22) ... 1-for-2 with a walk, two sac bunts and a run scored in 6-3 win over Vanderbilt (5/17) ... 1-for-3 with a run scored in 4-3 win over Vanderbilt (5/15) ... Three-run double and a run scored in 8-2 win over Missouri (5/9) ... Two runs scored and two RBI in 15-1 win over Wofford (5/7) ... Key two-out two-run single in 9-3 win vs. Alabama (4/27) ... Reached base four times with three walks and a three-run triple in 9-3 win over Alabama (4/25) ... 3-for-5 with two runs scored and a RBI in 6-1 win over USC Upstate (4/23) ... RBI and a run scored in 8-0 win vs. Davidson (4/22) ... 1-for-3 with game-winning sac fly in 4-3 win at Auburn (4/20) ... 3-for-4 with a double and two RBI in 3-2 win at Auburn (4/19) ... 1-for-4 with first career double and a walk in 4-3 loss to Florida (4/12) ... First career start in 8-3 win at Kentucky (3/23) ... A walk and a run scored in 13-0 win over Brown (3/8) ... 1-for-2 with a run scored in 7-1 win over Stetson (3/4) ... First career run scored in 12-2 win over Bucknell (2/15) ... First career RBI in 17-4 win over Bucknell (2/15).

CONE'S' SIN	IGLE GAME CAREER HIGHS	C	ONE'S SINGLE GAME SEASON HIGHS
	Career High		Season High
Runs		Runs	
Hits	3, eight times, last vs. Appalachian State (2/23/16)	Hits	
Doubles		Doubles	
Triples			
Home Runs	1, twice, last at Florida (4/12/15)	Home Runs	
		Runs Batted In	
	CONE'S CARE	EER STATISTICS	

CONE'S CA	AREER ST	TATISTICS
-----------	----------	-----------

Year	Avg.	GP-GS	AB	R	H	2B	3B	HR	RBI	TB	SLG	BB 1	HBP	so c	GDP	OBP	SF	SH SB-A	PO	$\boldsymbol{A}$	Ε	FLD
2014	.221	45-30	104	22	23	3	2	0	18	30	.288	26	0	26	1	.371	2	4 4-5	53	3	1	.982
2015	.257	57-57	214	48	55	4	2	2	12	69	.322	35	7	32	1	.377	1	413-14	78	5	1	.976
2016	.375	4-2	8	3	3	0	0	0	2	3	.375	1	0	1	0	.400	1	0 1-1	3	0	0	1.000
Totals	.248	106-89	326	73	81	7	4	2	32	102	.313	62	7	59	2	.376	4	818-20	201	6	2	.990

# No. 32 Canaan Cropper RHP - Salisbury, Md. (James M. Bennett HS)

2016 - Career-high 3.2 innings with one run allowed on three hits and a career-high eight strikeouts in 16-4 win over Winthrop (2/24) ... 0.1 scoreless innings in 8-1 win over Albany (2/21).

2015 - Appeared in 10 games with a start, compiled a 1.46 ERA struck out seven and walked seven in 12.1 innings with four runs allowed, two earned, on 14 hits ... 1.1 scoreless innings in 8-1 loss vs. LSU (5/16) ... Three scoreless innings in first career start with just three hits allowed, one walk and a career-high three strikeouts in 17-0 win over USC Upstate (5/12) ... 0.2 scoreless in 6-2 loss vs. Auburn (5/2) ... Two scoreless innings of relief with just two hits allowed, a walk and first two career strikeouts in 7-4 loss to Presbyterian (4/14) ... Two innings of relief in 11-1 win over Appalachian State (4/7); allowed one run on two hits with a walk ... Retired lone batter he faced in 13-3 win over Penn State (3/11) ... Retired lone batter he faced in 7-0 win over Miami (Ohio) (3/7) ... First career appearance in 10-4 win over Charleston Southern (3/3); 0.1 scoreless inning of relief.

2014 - Underwent Tommy John surgery and received a medical redshirt.

		CROPP																	
Catego	)rv								C	reer	Hioh								
	•										•								
ounico								0, 10. 11.		(2,2	1, 10)								
CROPPER'S CAREER STATISTICS																			
Year	ERA	W-L	G	GS	CG S	но	SV	IP	Η	R	ER	BB	so	2B	3B	HR	AVG	WP I	HBP
2015	1.46	0-0	10	1	0	0	0	12.1	14	4	2	7	7	1	0	0	.286	4	3
2016	2.25	0-0	2	1	0	0	0	4.0	4	1	1	2	8	1	0	0	.250	1	1
2010																			

# 2 NCAA Championships, 3 SEC Championships, 6 SEC East Titles, 30 NCAA Appearances

# No. 33 Chris Cullen

C - Cumming, Ga. (West Forsyth HS)

2016 - 1-for-5 with a pair of RBI in 16-4 win over Winthrop (2/24) ... 3-for-4 with a run scored and a pair of two-out RBI singles in first career start, a 6-2 win over Albany (2/20).

	CULLEN'S SINGLE GAME CAREER HIGHS
Category	Career High
At-Bats	
Runs	
Hits	
Doubles	·
Triples	
Home Runs	
Runs Batted In	

DESTINO'S SINGLE GAME CAREER HIGHS

#### CULLEN'S CAREER STATISTICS

Year	Avg. (	GP-GS	AB	R	H	2B	3B	HR	RBI	TB	SLG	BB H	BP	SO GI	DP	OBP	SF	SH	SB-A	PO	A	E	FLD
2016	.385	5-3	13	2	5	0	0	0	4	5	.385	1	0	3	0	.429	0	0	0-0	33	3	1	.973

# No. 24 Alex Destino

LHP/1B - Weaverville, N.C. (North Buncombe HS)

2016 - 3-for-4 with a pair of runs and four RBI in 16-4 win over Winthrop (2/24) ... 2-for-5 with two runs scored in 10-1 win over Albany (2/19).

**2015** - Played in 48 games with 42 starts at designated hitter, hit .251 (42-for-167) with 15 runs scored, six doubles, six homers and 35 RBI ... Made one appearance on the mound with 0.2 innings ... 1-for-3 with a RBI and a run scored in 10-7 win over LSU (5/14) ... A three-run homer and four RBI in 17-0 win over USC Upstate (5/12) ... 3-for-6 with a homer and three runs scored in 15-14 loss at Texas A&M (5/9) ... 3-for-4 with a pair of RBI in 5-3 win over Wofford (5/6) ... 2-for-4 with a RBI single in 3-2 win over Vanderbilt (4/18) ... 2-for-4 with a run scored and a RBI in 11-1 win over Appalachian State (4/7) ... A pair of RBI in 7-5 loss at Mississippi State (4/3) ... 2-for-5 with a double and a RBI single in 7-5 loss to Winthrop (3/17) ... Two-run homer in 4-3 win over Kentucky (3/14) ... 3-for-4 with a run scored, three-run double and four RBI in 13-3 win over Penn State (3/11) ... 3-for-5 with a run scored and two RBI in 11-3 win over High Point (3/4); also pitched 0.2 innings in first appearance on the mound ... Grand slam in 10-4 win over Charleston Southern (3/3) ... Strong series vs. Northeastern, hit .583 (7-for-12) ... 3-for-4 with a three-run homer in 6-4 win over Northeastern (2/22) ... 3-for-4 with a three-run homer in 6-4 win over Northeastern (2/22) ... 3-for-4 with a three-run homer in 2-1 win over College of Charleston (2/14).

DESTINO'S SINGLE GAME CAREER HIGHS	DESTINO'S SINGLE GAME SEASON HIGHS
Category       Career High         Innings Pitched       0.2, vs. High Point (3/4/15)         Strikeouts       1, vs. High Point (3/4/15)	CategorySeason High Innings Pitched Strikeouts

DESTINO'S SINGLE GAME SEASON HIGHS

#### Category ...... Season High Category ...... Career High Doubles .....1, six times, last at Texas A&M (5/8/15) Doubles ..... Triples.....N/A Triples..... Home Runs......1, six times, last vs. USC Upstate (5/12/15) Home Runs..... Runs Batted In ...... 4, four times, last vs. Winthrop (2/24/16)

# DESTINO'S CAREER STATISTICS

<b>Year</b> 2015	<b>ERA</b> 0.00	<b>W-L</b> 0-0	<b>G</b>	<b>GS</b> 0	CG 3	<b>SHO</b> 0	<b>SV</b> 0		IP .	H .	<b>R</b> ER 1 0	<b>BB</b> 3	<i>so</i>	<b>2B</b> 0	<b>3B</b> 0	<b>HR</b> 0	AVG	<b>WP</b> 0	<b>HBP</b> 0					
										DECT					-									
										DEST	'INO'S	CARE	ERSI	ATTS	TICS									
Year	Avg.	GP-GS	AB	R	H	2B	3B	HR	RBI	TB	SLG	BB	HBP	so	GDP	OBP	SF	SH	SB-A	PO	A	E	FLD	
2015	.251	48-42	167	15	42	6	0	6	35	66	.395	9	0	41	4	.288	1	0	0-0	0	0	0	.000	
2016	.238	5-5	21	5	5	0	0	0	4	5	.238	2	0	2	1	.304	0	0	1-1	37	1	1	.974	
Totals	.250	53-47	188	20	47	6	0	6	39	71	.378	11	0	43	5	.290	1	0	1-1	37	1	1	.974	

# No. 23 Vince Fiori LHP - Ramsey, N.J. (Ramsey HS)

2016 - 0.1 scoreless innings in 16-4 win over Winthrop (2/24) ... Retired lone batter he faced in 8-1 win over Albany (2/21).

**2015** - Made 25 appearances with two starts, 3-1 with a 4.02 ERA in 31.1 innings, allowed 16 runs, 14 earned on 25 hits with 21 walks and 32 strikeouts, opponents hit .227 against him ... 5.1 innings pitched, striking out five and allowing only one earned run off two hits in a 12-0 loss to Vanderbilt (4/16) ... 1.1 scoreless innings of relief with two walks and two strikeouts to earn a win in 4-2 victory vs. The Citadel (4/8) ... Earned a save with two innings of work allowing one run on one hit with two walks and two strikeouts in 7-5 win at Missouri (3/22) ... Two scoreless innings of relief in 5-3 victory over Miami (Ohio) (3/8); allowed one run, unearned, on one hit with one walk and four strikeouts ... 1.2 perfect innings of relief with two strikeouts in 2-0 win over Miami (Ohio) (3/6) ... First career save with 1.2 scoreless innings of relief and career-high five strikeouts in 10-4 win over Charleston Southern (3/3) ... 1.2 scoreless innings of relief in 7-0 loss to Clemson (3/2) ... Two scoreless innings of relief with a strikeout to earn win in 6-0 victory vs. Northeastern (2/21) ... 2.2 scoreless with no hits allowed and just a walk in 7-1 win over College of Charleston (2/14).

**2014** - Made 17 relief appearances, 1-0 with a 1.37 ERA in 19.2 innings, allowed five runs, three earned, on 14 hits with 10 walks and 18 strikeouts, opponents hit .197 against him ...1.1 scoreless with a strikeout in 10-1 win at The Citadel (5/13) ... One scoreless inning of relief with two strikeouts in 15-1 win over Wofford (5/7) ... 1.2 scoreless innings with one hit allowed and a strikeout in 6-5 loss to Florida (4/13) ... 1.1 scoreless inning of relief in 4-0 win over Coastal Carolina (3/26) ... 0.1 perfect innings of relief with two strikeouts in 6-4 loss to Ole Miss (3/14) ... 3.2 scoreless with a strikeout in 4-2 win over Stetson (3/5) ... 0.1 scoreless in 5-3 win at Clemson (3/2) ... 0.1 scoreless with a strikeout in 6-0 win over Eastern Kentucky (2/23) ... Retired lone batter he faced in 2-0 win over Eastern Kentucky (2/22) ... Struck out all three batters he faced in one perfect inning of relief in 12-2 win over Bucknell (2/15)

**2013** - Made 14 relief appearances, went 1-0 with a 3.92 ERA in 20.2 innings pitched with 21 strikeouts and just four walks ... One scoreless inning of relief in 19-3 win over Liberty in NCAA Regional (6/1) ... Allowed one run on four hits in 2.2 innings with four strikeouts in 5-2 loss to Vanderbilt (5/4) ... Allowed one run on three hits in 2.2 innings with a walk and a strikeout in 7-6 loss to Gardner-Webb (4/23) ... First career win in 10-6 victory over College of Charleston (4/16); allowed just one run, unearned, on two hits with no walks and two strikeouts in 2.1 innings of work ... 4.1 innings of relief in 6-5 win over The Citadel (4/9); did not allow a run and limited the Bulldogs to just two hits and two walks while striking out a pair of batters ... 3.2 innings in 9-5 win over Charleston Southern (4/2); allowed one run on four hits with no walks and four strikeouts ... Struck out lone batter he faced in 3-1 win at College of Charleston (3/26) ... Struck out lone batter he faced in 9-5 win over The Citadel (3/19) ... 1.2 scoreless innings of relief with just one hit allowed and a strikeout in 12-4 win over Davidson (3/13) ... One perfect inning of relief with two strikeouts in 10-0 win over Ball State (3/5).

2012 - Made two relief appearances with 0.2 innings pitched and one run allowed on one hit ... Retired lone batter he faced in 6-0 win vs. Elon (2/26).

	FIORI'S SINGLE GAME CAREER HIGHS															Fl	ORI'S S	SINGL	E GAN	ME SEASON HIGHS
Inning	Category Career Hig Innings Pitched							6/15)		Inn	ings Pi	tched					Season High			
										FIOR	I'S CA	AREE	R STA	TIST	ICS					
Year	ERA	W-L	G	GS	CG S	SHO	SV	IP	H	R	ER	BB	so	2B	3B	HR	AVG	WP	HBP	
2012	13.50	0-0	2	0	0	0	0	0.2	1	1	1	2	0	0	0	0	.333	0	0	
2013	3.92	1-0	14	0	0	0	0	20.2	22	10	9	4	21	4	0	1	.272	1	5	
2014	1.37	1-0	17	0	0	0	0	19.2	14	5	3	10	18	2	0	0	.197	2	3	
2015	4.02	3-1	25	2	0	0	2	31.1	25	16	14	21	32	8	0	2	.227	7	7	
2016	0.00	0-0	2	0	0	0	0	0.2	1	0	0	0	0	0	0	0	.250	0	0	
Totals	3.33	5-1	60	2	0	0	2	73.0	63	32	27	37	71	14	0	3	.234	10	15	

#### No. 25 Ross Grosvenor 1B - Franklin, Tenn. (Walters State CC)

2016 - Pinch-hit single in first career plate appearance in 8-1 win over Albany (2/21).

# GROSVENOR'S SINGLE GAME CAREER HIGHS

Category Career High
At-Bats
Runs
Hits1, twice, last vs. Winthrop (2/24/16)
Doubles
Triples
Home Runs
Runs Batted In

# GROSVENOR'S CAREER STATISTICS

Year	Avg. (	GP-GS	AB	R	H	2B	3B	HR	RBI	ТВ	SLG	BB H	IBP	SO G	DP	OBP	SF	SH .	SB-A	PO	$\boldsymbol{A}$	Ε	FLD
2016	.500	2-0	2	0	1	0	0	0	0	1	.500	0	0	0	0	.500	0	0	0-0	1	0	0	1.000

# No. 18 Tyler Haswell RHP - Lawrenceville, Ga. (Peachtree Ridge HS)

2016 - Earned first career win with three innings of relief allowing one run, unearned, on two hits with a strikeout in 16-4 win over Winthrop (2/24) ... 0.2 perfect innings with a strikeout in 10-1 win over Albany (2/19).

**2015** - Pitched in five games with two starts, 4.15 ERA in 8.2 innings with five runs allowed, four earned, on six hits with seven walks and nine strikeouts ... Four scoreless innings with just one hit allowed, three walks and three strikeouts in 2-0 win at The Citadel (3/31) ... First career start in 10-4 win over Charleston Southern (3/3); allowed three runs, two earned, on four hits in 3.1 innings with a walk and five strikeouts ... One perfect inning of relief in 6-0 win over Northeastern (2/21) ... First career appearance vs. College of Charleston (2/14).

# 2014 - Redshirt season.

HASWELL'S SINGLE GAME CAREER HIGHS	HASWELL'S SINGLE GAME SEASON HIGHS
Category	Category

# HASWELL'S CAREER STATISTICS

Year	ERA	W-L	G	GS	CG S.	HO	SV	IP	H	R	ER	BB	so	2B	3B	HR	AVG	WP F	IBP
2015	4.15	0-0	5	2	0	0	0	8.2	6	5	4	7	9	3	0	1	.200	1	0
2016	0.00	0-0	2	0	0	0	0	3.2	2	1	0	0	2	0	0	0	.154	0	0
Totals	2.92	0-0	7	2	0	0	0	12.1	8	6	4	7	11	3	0	1	.186	1	0

No. 15 Adam Hill RHP - Anderson, S.C. (T.L. Hanna HS)

2016 - Earned first career win in first career start with six scoreless innings and just two hits allowed with no walks and 11 strikeouts in 5-0 win over Appalachian State (2/23).

Н	HILL'S SINGLE GAME CAREER HIGHS									
Category Innings Pitched Strikeouts	Career High 									

# HILL'S CAREER STATISTICS

Year	ERA	W-L	G	GS	CG S	HO	SV	IP	H	R	ER	BB	SO	2B	3B	HR	AVG	WP H	IBP
2016	0.00	1-0	1	1	0	0	0	6.0	2	0	0	0	11	0	0	0	.105	0	1

No. 46 Dillon Hodge

LHP - Lexington, S.C. (USC Sumter)

2016 -

	HODGE'S SINGLE GAME CAREER HIGHS
Category Innings Pitched Strikeouts	Career High
	HODOF'S OF

# HODGE'S CAREER STATISTICS

YearERAW-LGGSCGSHOSVIPHRERBBSO2B3BHRAVGWPHBP2016

27

# No. 5 TJ Hopkins

OF - Summerville, S.C. (Summerville HS)

2016 - 2-for-3 with first career homer and four RBI in 16-4 win over Winthrop (2/24) ... 2-for-4 in 6-2 win over Albany (2/20) ... Tallied first career RBI and tied single-game school record for assists by an outfielder with two in 10-1 win over Albany (2/19).

HOPKIN	IS' SINGLE GAME CAREER HIGHS
Category	
Runs	
Hits	
Doubles	-
Triples	
Home Runs	
	•

#### HOPKINS' CAREER STATISTICS

Year	Avg.	GP-GS	AB	R	H	2B	3B	HR	RBI	TB	SLG	BB I	HBP	SO G	DP	OBP	SF	SH	SB-A	PO	A	Ε	FLD
2016	.400	4-4	10	1	4	0	0	1	5	7	.700	3	0	3	0	.538	0	1	0-2	7	2	0	1.000

No. 21 Tyler Johnson RHP - Midlothian, Va. (Trinity Episcopal HS)

2016 - One scoreless inning of relief with a pair of strikeouts in 8-1 win over Albany (2/21) ... One perfect inning of relief with a pair of strikeouts in 10-1 win over Albany (2/19).

**2015** - Seven relief appearances with a start, 4.70 ERA in 7.2 innings with five runs allowed, four earned, on eight hits with a walk and eight strikeouts ... One perfect inning of relief with two strikeouts in 17-0 win over USC Upstate (5/12) ... 1.1 scoreless innings with two strikeouts in 14-3 loss at Florida (4/10) ... Struck out both batters he faced in 13-3 win over Penn State (3/11) ... One scoreless inning of relief in 11-3 win over High Point (3/4) ... One scoreless inning of relief in 10-1 win over Northeastern (2/21).

JOHNSON'S SINGLE GAME CAREER HIGHS	JOHNSON'S SINGLE GAME SEASON HIGHS										
Category       Career High         Innings Pitched       1.2, vs. Presbyterian (4/14/15)         Strikeouts       2, six times, last vs. Albany (2/21/16)	Category										
SEASON STATISTICS											

Year	ERA	W-L	G	GS	CG S.	CG SHO		IP	H	R	ER	BB	so	2B	3B	HR	AVG	WP F	HBP
2015	4.70	0-0	7	1	0	0	0	7.2	8	5	4	1	8	1	0	2	.286	0	0
2016	7.71	0-0	3	0	0	0	0	2.1	2	2	2	1	5	0	0	0	.222	0	0
Totals	5.40	0-0	10	1	0	0	0	10.0	10	7	6	2	13	1	0	2	.270	0	0

# No. 22 John Jones C - Orlando, Fla. (State College of Florida)

2016 - 2-for-5 with three runs scored in 16-4 win over Winthrop (2/24) ... Hit .600 (6-for-10) in first series vs. Albany with a double, homer, four runs scored and nine RBI ... 2-for-4 with three RBI in 8-1 win over Albany (2/21) ... 3-for-4 with a homer, three runs and three RBI in 6-2 win over Albany (2/20) ... 1-for-2 with a run scored and a bases-clearing double for three RBI in 10-1 win over Albany (2/19).

JONES' SINGLE GAME CAREER HIGHS													
Category	Career High												
Runs													
Hits													
Triples													
Home Runs													
Runs Batted In	3, three times, last vs. Albany (2/21/16)												

# JONES' CAREER STATISTICS

Year	Avg. (	GP-GS	AB	R	H	2B	3B	HR	RBI	TB	SLG	BB H	BP	SO GDP	OBP	SF	SH S	SB-A	PO	$\boldsymbol{A}$	Ε	FLD
2016	.421	5-5	19	7	8	1	0	1	9	12	.632	3	0	3 0	.500	0	0	0-0	19	1	0	1.000

L

# No. 44 Brandon McIlwain OF - Newtown, Pa. (Council Rock North HS)

2016 -

MCILWAIN'S SINGLE GAME CAREER HIGHS													
Category	Career High												
At-Bats													
Runs	-												
Hits													
Doubles													
Triples													
Home Runs													
Runs Batted In.													

# MCILWAIN'S' CAREER STATISTICS

Year	Avg.	GP-GS	AB	R	H	2B	3B	HR	RBI	TB	SLG	BB H	IBP	SO G	DP	OBP	SF	SH	SB-A	PO	A	E	FLD
2016	.000	4-0	4	0	0	0	0	0	0	0	.000	0	0	0	0	.000	0	0	0-0	0	0	0	.000

#### No. 8 Marcus Mooney INF - Loxahatchee, Fla. (Palm Beach State College)

2016 - 1-for-3 with a pair of RBI in 5-0 win over Appalachian State (2/23) ... Reached base in all four plate appearances with a double, two walks and a hit by pitch and scored three runs in 8-1 win over Albany (2/21).

2015 - Played in 34 games with 32 starts, hit .213 (23-for-108) with 19 runs scored, six doubles, a homer and 12 RBI ... Fielded .966 with just five errors ... 1-for-2 with a run scored and a RBI in 17-0 win over USC Upstate (5/12) ... SEC Player of the Week after hitting .700 (7-for-10) in Texas A&M series with three runs scored, two doubles, a homer and five RBI, at one point reached base in nine consecutive plate appearances ... Went 2-for-3 with a double and a RBI in 8-7 win over Texas A&M (5/10) ... 4-for-4 with two walks, two runs scored, a RBI and a double in 15-14 loss at Texas A&M (5/9) ... First career homer, a three-run homer in 9-7 win at Texas A&M (5/8) ... 1-for-2 with two runs in 11-1 win over Appalachian State (4/7) ... 1-for-5 with a two-run double and two runs scored in 13-7 win at Mississippi State (4/4) ... 2-for-3 with two runs scored and a sac fly in 11-3 win over High Point (3/4) ... 3-for-4 with two doubles and two runs scored in 6-0 win over Northeastern (2/21) ... 1-for-4 with a double and a run scored in 8-3 win over College of Charleston (2/14).

2014 - Played 58 games with 57 starts, hit .274 (59-for-215) with 32 runs scored, 10 doubles, a triple and 22 RBI, also a .380 on-base percentage ... 3-for-4 with two runs scored in 6-3 win at Vanderbilt (5/17) ... 2-for-5 with a run scored in 9-0 win over Campbell (6/1) ... 3-for-4 with a run scored and two RBI in 5-2 win over Campbell (5/30) ... 2-for-4 with two doubles and three runs scored in 10-1 win over The Citadel (5/13) ... A run scored and two RBI in 15-1 win over Wofford (5/7) ... 3-for-6 with a RBI and a run scored in 9-3 win over Alabama (4/27) ... 1-for-3 with a RBI double and two walks in 8-0 win vs. Davidson (4/22) ... 1-for-4 with a hit by pitch and a run scored in 4-3 win at Auburn (4/20) ... 1-for-3 with a double, RBI and a run scored in 4-1 win over Florida (4/11) ... 3-for-4 with a run scored in 9-2 win at Furman (4/8) ... 2-for-3 with game-winning RBI single in 2-1 win at Arkansas (4/4) ... 2-for-4 with a run scored in 8-0 win over Tennessee (3/30) ... Two-run double in 4-0 win over Coastal Carolina (3/26) ... 2-for-5 with a triple and four RBI in 8-0 win over Brown (3/8) ... 2-for-3 in 4-2 win over Stetson (3/5) ... 2-for-5 with a run scored in 7-1 win over Stetson (3/4) ... Game-tying two-out two-run single in top of the ninth inning in a 5-3 win at Clemson (3/2) ... 1-for-4 with three RBI in 10-2 win vs. Clemson (3/1) ... 2-for-4 in 9-6 win vs. Clemson (2/28) ... 1-for-1 with a run scored in 6-0 win over Eastern Kentucky (2/23) ... 2-for-5 with a run scored in 12-0 win over Bucknell (2/16) ... 2-for-3 with a double and three runs scored in 17-4 win over Bucknell (2/15).

MOONEY	''S SINGLE GAME CAREER HIGHS
Category	
At-Bats	
Runs	
Hits	
Doubles	
Triples	
Home Runs	
Runs Batted In	

М	OONEY'S SINGLE GAME SEASON HIGHS
Category	
At-Bats	
Runs	
Hits	
Doubles	
Triples	·
Home Runs	
Runs Batted In	

#### SEASON STATISTICS

Year	Avg.	GP-GS	AB	R	H	2B	3B	HR	RBI	TB	SLG	BB I	HBP	SO G	<b>DP</b>	OBP	SF	SH S	SB-A	PO	A	E	FLD
2014	.274	58-57	215	32	59	10	1	0	22	71	.330	28	10	30	5	.380	2	7	2-6	85	153	11	.956
2015	.213	34-32	108	19	23	6	0	1	12	32	.296	7	3	13	3	.275	2	4	2-4	47	95	5	.966
2016	.231	5-5	13	6	3	2	0	0	3	5	.385	5	2	1	0	.500	0	3	2-2	7	10	1	.944
Totals	.253	97-94	336	57	85	18	1	1	37	108	.321	40	15	44	8	.354	4	14	6-12	139	260	17	.959

# No. 9 Brandon Murray RHP - Hobart, Ind. (Hobart HS)

**2016** - One perfect inning of relief in 8-1 win over Albany (2/21).

**2015** - Made 20 relief appearances, went 5-0 with two saves and a 4.36 ERA in 33.0 innings, allowed 18 runs, 16 earned, on 32 hits with 11 walks and 18 strikeouts ... 0.2 scoreless in 10-7 win over LSU (5/14) ... Allowed one run on three hits in 2.2 innings with a walk and two strikeouts to earn a save in 9-7 win over Texas A&M (5/10) ... Improved to 5-0 with win in relief in 5-3 victory over Wofford (5/6); allowed one run on two hits in three innings with a walk and three strikeouts ... Career-high 5.2 innings to earn win in 13-7 victory at Mississippi State (4/4); allowed two runs on four hits with a walk and a strikeout ... 1.1 scoreless inning of relief with a strikeout to earn win in 8-5 victory over Georgia (3/29) ... One perfect inning of relief in 6-5 loss to Georgia (3/27) ... 5.1 innings, allowed just one run on one hit with two walks and two strikeouts to earn victory in 7-5 win at Missouri (3/22) ... Two innings of relief, allowed one run, unearned, on three hits with a walk and two strikeouts in 7-5 loss to Winthrop (3/17) ... 1.1 scoreless innings of relief with three strikeouts in 3-0 win over Penn State (3/10) ... 1.2 scoreless innings with just two hits allowed and a strikeout for first career save in 5-2 win over Furman (2/17) ... Earned first career win in first career appearance with 0.2 scoreless innings of work in 8-3 win over College of Charleston (2/14).

MURRAY'S SINGLE GAME CAREER HIGHS	MURRAY'S SINGLE GAME SEASON HIGHS
Category       Career High         Innings Pitched       5.2 at Mississippi State (4/4/15)         Strikeouts       3, twice, last vs. Wofford (5/6/15)	Category

MURRAY'S CAREER STATISTICS

Year	ERA	W-L	G	GS	CG S	но	SV	IP	H	R	ER	BB	so	2B	3B	HR	AVG	WP F	<b>HBP</b>
2015	4.36	5-0	20	0	0	0	2	33.0	22	18	16	11	18	6	1	1	.258	5	5
2016	0.00	0-0	2	0	0	0	0	1.2	3	0	0	0	1	0	0	0	.375	0	0
Totals	4.15	5-0	22	0	0	0	2	34.2	35	18	16	11	19	6	1	1	.265	5	5

No. 13 Colton Provey RHP - Columbia, Tenn. (Walters State CC)

2016 - Two scoreless innings of relief with four strikeouts in 5-0 win over Appalachian State (2/23) ... 1.1 scoreless innings with a pair of strikeouts in 10-1 win over Albany (2/19).

# PROVEY'S SINGLE GAME CAREER HIGHS

Category	Career High
Innings Pitched	
Strikeouts	4, vs. Appalachian State (2/23)

# PROVEY'S CAREER STATISTICS

Year	ERA	W-L	G	GS	CG S	но	SV	IP	H	R	ER	BB	SO	2B	3B	HR	AVG	WP H	IBP
2016	0.00	0-0	2	0	0	0	0	3.1	3	0	0	1	6	0	0	0	.250	0	0

Totals

3.13

5-2

31

# SOUTH CAROLINA PLAYER PROFILES

## No. 47 Josh Reagan LHP - Lexington, S.C. (Lexington HS)

2016 - One perfect inning of relief with a strikeout in 5-0 win over Appalachian State (2/23) ... 1.2 perfect innings of relief with four strikeouts for first career save in 6-2 win over Albany (2/20).

**2015** - Pitched in 15 games with seven starts, went 2-2 with a 4.72 ERA in 47.2 innings, allowed 27 runs, 25 earned, on 33 hits with 19 walks and 44 strikeouts ... 3.2 innings of relief allowing one run on four hits with no walks and four strikeouts in 8-1 loss at LSU (5/16) ... Earned a win in relief in 8-7 victory over Texas A&M (5/10); allowed four runs on three hits in 3.1 innings with a walk and two strikeouts ... Allowed two runs on six hits in 4.2 innings with no walks and four strikeouts in 5-3 victory over Wofford (5/6) ... 3.2 scoreless innings of relief and tied career-high with six strikeouts in 2-1 loss at Furman (4/21) ... 2.1 scoreless innings of relief with three strikeouts in 7-4 loss to Presbyterian (4/14) ... Carried no-hitter into 7th inning and pitched 6.2 scoreless innings with just one hit allowed, three walks and four strikeouts to earn win in 3-0 victory over Penn State (3/10) ... No-decision in first start of the year, an 8-3 victory over College of Charleston (2/14); worked 5.2 innings and allowed three runs on seven hits with a walk and four strikeouts.

**2014** - Pitched 14 games with a start, 3-0 with a 0.36 ERA in 25.1 innings, allowed three runs, one earned, on 25 hits with four walks and 21 strikeouts ... Did not allow a run in 11 of 14 appearances ... 0.1 scoreless in 10-1 loss vs. Maryland in NCAA Regional (6/1) ... 2.2 scoreless with just two hits allowed and a walk in 5-3 loss at Georgia (5/4) ... One scoreless inning of relief in 8-0 win vs. Davidson (4/22) ... 2.2 scoreless innings of relief with just three hits allowed in 4-1 loss to Charleston Southern (4/15) ... 1.1 score-less innings with two hits allowed, a walk and three strikeouts in 7-0 loss at Arkansas (4/5) ... Improved to 3-0 with a win vs. College of Charleston (3/25); pitched four innings of relief with one run allowed on two hits ... 2.2 scoreless innings of relief with two strikeouts in 5-0 win over Furman (3/11) ... Improved to 2-0 with win in 7-1 victory over Stetson (3/4); allowed one run, unearned, on six hits in five innings with no walks and six strikeouts ... 0.2 scoreless innings in 6-0 win over Eastern Kentucky (2/23) ... 2.1 scoreless innings of relief with just one hit allowed and two strikeouts to pick up first career win in 4-0 victory over Presbyterian (2/18) ... 0.2 scoreless innings of relief with a strikeout in 12-0 win over Bucknell (2/16).

		REAG	AN'S SI	NGL	E GAM	1E CA	REER	HIGHS	5							RE	AGAN'S	SING	LE GA	AME SEASON HIGHS
Inr	<b>tegory</b> nings Pitched ikeouts						6.2	2, vs. Pen	n Stat	e (3/1	0/15)		Inni	ings Pi	tched					Season High 
									R	EAGA	N'S (	CARE	ER ST	ATIST	FICS					
Year	· ERA	W-L	G	GS	CG S	SHO	SV	IP	H	R	ER	BB	so	2B	3B	HR	AVG	WP I	HBP	
2014	4 0.36	0	25.1	25	3	1	4	21	1	0	0	.248	0	3						
201	5 4.72	0	47.2	54	27	25	10	34	8	1	6	.289	3	3						
2010	6 0.00	1	2.2	0	0	0	0	5	0	0	0	.000	0	0						

# No. 6 Clarke Schmidt RHP - Acworth, Ga. (Allatoona HS)

.270

3 6

2016 - Allowed one run on three hits in six innings of work with four walks and six strikeouts to earn first win of the season in 10-1 victory over Albany (2/19).

**2015** - Made 18 appearances with 10 starts, went 2-2 with a 4.81 ERA in 58.0 innings, allowed 37 runs, 31 earned, on 70 hits with 20 walks and 55 strikeouts ... Allowed two runs on seven hits in 3.1 innings while striking out four and walking one in 3-2 win over Vanderbilt (4/18) ... One scoreless inning of relief in 7-4 loss to Presbyterian (4/14) ... Allowed two runs on four hits with no walks and seven strikeouts in four innings in 4-2 win vs. The Citadel (4/8) ... Worked five-plus innings and allowed four runs on five hits with three walks and a career-high eight strikeouts in 8-5 win over Georgia (3/29) ... Career-high 6.2 innings and seven strikeouts, allowed two runs on four hits in 6-4 win over Kentucky (3/15) ... First career start in 5-3 win over Miami (Ohio) (3/8); allowed two runs, both unearned, on two hits in 4.2 innings with two walks and four strikeouts in 6-4 win over Northeastern (2/22) ... First career win with 4.2 scoreless innings of relief in 5-2 win over Furman (2/17); allowed just four hits and no walks with three strikeouts ... One perfect inning of relief with a strikeout in 6-3 loss to College of Charleston (2/13).

SCHMIDT'S SINGLE GAME CAREER HIGHS	SCHMIDT'S SINGLE GAME SEASON HIGHS
Category	Category       Season High         Innings Pitched       6.0, vs. Albany (2/19)         Strikeouts       6, vs. Albany (2/19)
SCHMIDT'S (	AREER STATISTICS
Year ERA W-L G GS CG SHO SV IP H R ER	BB SO 2B 3B HR AVG WP HBP

Year	ERA	W-L	G	GS	CG S	HO	SV	IP	H	R	ER	BB	SO	2B	3B	HR	AVG	WP F	HBP
2015	4.81	2-2	18	10	0	0	0	58.0	70	37	31	20	55	16	0	5	.303	5	9
2016	1.50	1-0	1	1	0	0	0	6.0	3	1	1	4	6	0	0	0	.167	0	0
Totals	4.50	3-2	19	11	0	0	0	64.0	73	38	32	24	61	16	0	5	.293	5	9

75.2

79 30 26 14 60

## No. 10 Clark Scolamiero OF - Simpsonville, S.C. (Greenville HS)

2016 - 1-for-1 with a stolen base and a run scored in 8-1 win over Albany (2/21) ... 1-for-3 with two RBI in 10-1 win over Albany (2/19).

2015 - Played in 36 games with 13 starts, hit .214 (12-for-56) with nine runs scored, a double and six RBI, also stole four bases ... 1-for-3 with a run scored in 5-1 loss vs. Missouri at SEC Tournament (5/19) ... 3-for-5 with two runs scored and a RBI in 17-0 win over USC Upstate (5/12) ... 4-for-5 with a run scored and two RBI and first career double in 15-14 loss at Texas A&M (5/9) ... 1-for-1 with a walk in 3-0 loss to Auburn (5/3) ... 1-for-2 with first career hit as well as a run scored in 5-2 win over Vanderbilt (4/17) ... First career start in 8-5 win over Georgia (3/29); RBI sacrifice fly in the victory ... Pinch-runner, scored a run in 9-8 loss at Coastal Carolina (3/24) ... Walked and scored a run in 7-5 win at Missouri (3/22) ... First career RBI, stolen base and run scored in 10-1 win over Northeastern (2/21) ... Entered as pinch-runner and scored a run in 8-3 win over College of Charleston (2/14).

SCOLAMIERO'S SINGLE GAME SEASON HIGHS
Category Season High
At-Bats
Runs
Hits
Doubles
Triples
Home Runs
Runs Batted In2, vs. Albany (2/21)

# SCOLAMIERO'S CAREER STATISTICS

Year	Avg.	GP-GS	AB	R	H	2B	3B	HR	RBI	TB	SLG	BB F	<b>HBP</b>	SO G	DP	OBP	SF	SH S	SB-A	PO	A	Ε	FLD
2015	.214	36-13	56	9	12	1	0	0	6	13	.232	5	0	8	1	.274	1	2	4-4	33	0	2	.943
2016	.333	5-3	9	1	3	0	0	0	3	3	.333	0	1	2	0	.333	2	0	1-1	9	0	0	1.000
Totals	.231	41-16	65	10	15	1	0	0	9	16	.246	5	1	10	1	.284	3	2	5-5	42	0	2	.955

No. 39 Reed Scott RHP - Marietta, Ga. (Blessed Trinity School)

2016 - 2.1 perfect innings of relief retiring all seven batters he faced in 6-2 win over Albany (2/20).

2015 - Made 22 appearances with five starts, 2-3 with a 3.20 ERA in 50.2 innings, allowed 23 runs, 18 earned, on 48 hits with 19 walks and 35 strikeouts ... Earned win in relief in 10-7 victory over LSU (5/14); allowed one run on three hits with a walk and a strikeout ... One perfect inning of relief with two strikeouts for a save in 9-7 win over Texas A&M (5/8) ... First career save with 1.1 perfect innings of relief with two strikeouts in 5-3 win over Wofford (5/6) ... 3.2 scoreless innings with no hits allowed and just one walk while striking out a batter in 3-0 loss to Auburn (5/3) ... One perfect inning of relief in 10-1 win over Auburn (5/1) ... Five scoreless innings allowing just four hits and three walks with six strikeouts to earn win in 11-1 win over Appalachian State (4/7) ... Allowed four runs, two earned, on seven hits, tied career-high seven innings pitched, struck out six and walked three in 4-3 loss to Georgia (3/28) ... Allowed two runs on four hits in four innings of relief with two walks in 9-8 loss at Coastal Carolina (3/24) ... Allowed one run on three hits in three innings with two walks and a strikeout in 7-5 loss to Winthrop (3/17) ... Four scoreless innings in first start of the year with just one hit allowed, two walks and four strikeouts in 13-3 win over Penn State (3/11) ... 2.1 innings of relief, allowed just one run, unearned, on three hits with two walks and two strikeouts in 10-4 win over Charleston Southern (3/3) ... One scoreless inning of relief in 6-4 win over Northeastern (2/22) ... Two scoreless innings of relief with a strikeout in 6-0 win over Northeastern (2/21).

2014 - Made 14 appearances with three starts, 2-0 with a 1.94 ERA in 41.2 innings, allowed 11 runs, nine earned, on 34 hits with eight walks and 31 strikeouts ... Did not allow a run in nine of 14 appearances ... Career-high seven innings, allowed just one unearned run and struck out career-high seven to earn win in 10-1 victory over The Citadel (5/13) ... Four scoreless innings in second career start with just two hits and two walks allowed and four strikeouts in 15-1 win over Wofford (5/7) ... 1.2 scoreless with just two hits allowed in 5-3 loss at Georgia (5/4) ... Four scoreless innings in first career start with five hits allowed and a walk and a strikeout in 8-0 win over Davidson (4/22) ... Allowed one run on four hits in four innings of relief in a 4-1 loss to Charleston Southern (4/15) ... First career win with six scoreless innings of relief with just four hits allowed, two walks and three strikeouts in 9-6 win over Tennessee (3/29) ... One perfect inning of relief in 4-0 win over Coastal Carolina (3/26) ... Six innings of scoreless relief with no walks and six strikeouts in 5-4 win over Ole Miss (3/15) ... One scoreless inning of relief in 5-0 win over Furman (3/11) ... 1.2 perfect innings with two strikeouts in 13-0 win over Brown (3/8) ... 0.2 perfect innings with a strikeout in 12-2 win over Bucknell (2/15).

SCOTT'S SINGLE GAME CAREER HIGHS	SCOTT'S SINGLE GAME SEASON HIGHS
Category	Category
SCOTT'S CAR	EER STATISTICS

Year	ERA	W-L	G	GS	CG S	но	SV	IP	H	R	ER	BB	so	2B	3B	HR	AVG	WP I	HBP
2014	1.94	2-0	14	3	0	0	0	41.2	34	11	9	8	31	2	0	0	.224	0	2
2015	3.20	2-3	22	5	0	0	2	50.2	48	23	18	19	35	7	0	5	.258	0	4
2016	0.00	0-0	1	0	0	0	0	2.1	0	0	0	0	0	0	0	0	.000	0	0
Totals	2.57	4-3	37	8	0	0	2	94.2	82	34	27	27	66	9	0	5	.238	0	6

# No. 14 Madison Stokes

INF - Columbia, S.C. (A.C. Flora HS)

**2015** - Played in 25 games with 21 starts, hit .207 (17-for-82) with six runs scored, four doubles and nine RBI ... 3-for-5 with two runs scored and two RBI in 17-0 win over USC Upstate (5/12) ... 2-for-5 with a run scored in 7-4 loss to Presbyterian (4/14) ... 2-for-5 with a run scored in 13-7 win at Mississippi State (4/4) ... Two-run double in 8-5 win over Georgia (3/29) ... 1-for-4 with a double and a run scored in 5-3 win over Miami (Ohio) (3/8) ... 1-for-4 with a two-run single in 8-3 win over College of Charleston (2/14).

STOK	ES' SINGLE GAME CAREER HIGHS		STOKES' SINGLE GAME SEASON HIGHS
Category	Career High	Cat	tegorySeason High
At-Bats			Bats
		Rur	ns
Hits		Hits	3
Doubles		Dot	ubles
Triples		Trip	ples
Home Runs		Hoi	me Runs
Runs Batted In		Rur	ns Batted In

#### STOKES' CAREER STATISTICS

Year	Avg. GP-GS	AB	R	H	2B	3B	HR	RBI	ТВ	SLG	BB H	IBP	SO G	DP	OBP	SF	SH SB-	A	PO	$\boldsymbol{A}$	E	FLD
2015	.207 25-21	82	6	17	4	0	0	9	21	.256	3	0	24	1	.233	1	0 0-	0	15	25	4	.909

No. 38 Hunter Taylor C - Onley, Va. (Nandua HS)

**2015** - Played in 32 games with 26 starts, hit .238 (19-for-80) with 11 runs scored, two doubles, two homers and 15 RBI ... 2-for-3 with a run scored, a double and three RBI in 10-7 win vs. LSU (5/14) ... 2-for-4 with a run scored, a double and three RBI in 17-0 win over USC Upstate (5/12) ... 2-for-6 with a three-run homer in 15-14 loss at Texas A&CM (5/9) ... 2-for-4 with two runs scored and a RBI in 11-1 win over Appalachian State (4/7) ... 2-for-3 with first career homer and a sacrifice fly in 8-5 win over Georgia (3/29) ... 2-for-4 with a run scored and a RBI in 13-3 win over Penn State (3/11) ... 2-for-4 with a RBI single and run scored in 6-0 win over Northeastern (2/21) ... First career start behind the plate in 8-3 win over College of Charleston (2/14).

		TAYL	OR'S SI	NGLE	E GAN	IE CAI	REER	HIG	HS							TAYL	OR'S	SING	GLE GA	ME SEA	SON	HIGH	łS	
At-Bat Runs . Hits Doubl Triples Home	es Runs				2, si	x times 1, tv	2, vs , last . 1, tw vice, l	6, at Appal vs. US vice, l ast at	Texas A lachian SC Up ast vs. Texas A	A&M ( State ( state (5 LSU (5 A&M (	(5/9/15) (4/7/15) 5/12/15) 5/14/15) N/A (5/9/15)		At-l Run Hit Don Trip Hor	Bats 1s s ubles oles me Ru	1115					1	, twice	e, last	vs. Winth	
										TAY	LOR'S C	CAREF	RST	ATIS	TICS									
<b>Year</b> 2015 2016	<i>Avg.</i> .238 .000	<b>GP-GS</b> 32-26 2-0	<b>AB</b> 80 2	<b>R</b> 11 0	<b>H</b> 19 0	<b>2B</b> 2 0	<b>3B</b> 0 0	<b>HR</b> 2 0	<b>RBI</b> 15 0	<b>TB</b> 27 0	<i>SLG</i> .338 .000	<b>BB</b> 11 0	HBP 1 0	<b>SO</b> 25 0	<b>GDP</b> 1 0	<b>OBP</b> .333 .000	<b>SF</b> 1 0	<b>SH</b> 0 0	<b>SB-A</b> 1-1 0-0	<b>PO</b> 166 4	A 24 0	<b>E</b> 3 0	<i>FLD</i> .984 1.000	

No. 42 Dom Thompson-Williams

1 25 1

11

27

.329

1-1

170 24

.326

1 0

.985

3

OF - Sioux City, Iowa (Iowa Western CC)

2016 - 2-for-4 with a double and two runs in 16-4 win over Winthrop (2/24) ... Two-run single in 8-1 win over Albany (2/21) ... 3-for-4 with a homer, two RBI and three runs scored in 10-1 win over Albany (2/19).

THOMPSON-W	ILLIAMS' SINGLE GAME CAREER HIGHS
Category	
At-Bats	
Runs	
Hits	
Doubles	
Triples	
Runs Batted In	
	· · · · · · · · · · · · · · · · · · ·

2 0 2 15

Totals

.232

34-26

82 11 19

# THOMPSON-WILLIAMS' CAREER STATISTICS

Year	Avg. C	GP-GS	AB	R	H	2B	3B	HR	RBI	ТВ	SLG	BB H	BP	SO GD	P C	OBP	SF	SH S	SB-A	PO	$\boldsymbol{A}$	Ε	FLD
2016	.353	5-5	17	6	6	1	0	1	4	10	.588	5	1	2	0.	.522	0	0	1-1	4	0	0	1.000

No. 11 LT Tolbert

INF - Piedmont, S.C. (IMG Academy (Fla.))

2016 - 2-for-3 with two runs and three RBI in 16-4 win over Winthrop (2/24) ... 3-for-4 with a double and two runs scored in 8-1 win over Albany (2/21).

	TOLBERT'S SINGLE GAME CAREER HIGHS
Category	Career High
At-Bats	
Runs	
Doubles	
Triples	
Home Runs	

#### TOLBERT'S CAREER STATISTICS

Year	Avg.	GP-GS	AB	R	H	2B	3B	HR	RBI	TB	SLG	BB H	IBP	SO G	DP	OBP	SF	SH	SB-A	PO	A	E	FLD
2016	.313	4-4	16	4	5	1	0	0	3	6	.375	0	1	1	0	.333	1	0	1-1	0	5	0	1.000

#### No. 26 Matt Vogel RHP - Medford, N.Y. (Patchogue-Medford HS)

2016 - One perfect inning of relief with two strikeouts in 16-4 win over Winthrop (2/24).

2015 - Made 11 appearances with three starts and a 5.82 ERA, allowed 13 runs, 11 earned, on 11 hits in 17.0 innings with 18 walks and 16 strikeouts ... Allowed two runs on three hits in three-plus innings with four walks and a strikeout in 8-7 win over Texas A&M (5/10) ... One scoreless inning in 10-4 loss at Tennessee (4/26) ... One scoreless inning with a strikeout in 4-2 win vs. The Citadel (4/8) ... Two scoreless innings with three strikeouts in 7-5 loss to Winthrop (3/17) ... Struck out three of four batters he faced in a scoreless inning of work in 13-3 win over Penn State (3/11) ... Worked 3.2 innings and allowed two runs, one earned, on one hit with three walks and four strikeouts in 11-3 win over High Point (3/4) ... 2.2 innings in first start of the year, a 5-2 win over Furman (2/17); allowed two runs, one earned, on four hits with a walk and two strikeouts.

2014 - Made eight appearances with two starts, 0-1 with a 6.91 ERA, allowed 13 runs, 11 earned on 12 hits in 14.1 innings with 11 walks and 15 strikeouts ... One scoreless inning of relief with two strikeouts in 15-1 win over Wofford (5/7) ... One scoreless inning of relief with a strikeout in 7-0 loss at Arkansas (4/5) ... Season-high 3.2 innings in 13-5 loss at Kentucky (3/21); allowed three runs on three hits with two walks and four strikeouts ... One perfect inning of relief in 13-0 win over Brown (3/8) ... Two scoreless innings of relief with just one hit allowed and a pair of strikeouts in 7-1 win over Stetson (3/4) ... Allowed four runs on four hits in 1.2 innings with three strikeouts in 17-4 win over Bucknell (2/15).

		VOGI	EL'S SII	NGLE	GAM	E CA	REER	HIGHS									voo	GEL'S	SINGI	LE GAME SEASON HIGHS
Inning	gory									(4/15)		Inn	ings Pi	itched						
									١	/OGI	EĽS C	AREF	R STA	ATIST	ICS					
<b>Year</b> 2014	<b>ERA</b> 6.91	<b>W-L</b> 0-1	<b>G</b> 8	<b>GS</b> 2	<b>CG</b> S	<b>ЭНО</b> 0		<i>IP</i> 14.1	<b>H</b> 12	<b>R</b> 13						<b>HR</b> 1		<b>WP</b> 2	<b>HBP</b> 4	

24	26	22	30	33	4	1
	1	No. 30	Brad	en We	ebb	
DI		<b>`</b>	01			TTC)

33 4 1 2 .183

.200

200

5 0

8 4

WP HBP 0 0

0 1

#### RHP - Owasso, Okla. (Owasso HS)

2016 - Earned first career win in first career start after hurling five innings and allowing two runs on one hit with three walks and five strikeouts in 6-2 win over Albany (2/20).

		WEB	B'S SIN	IGLE	GAME	E CAI	REER H	HIGHS									
Inning	s Pitched.							5.0,	vs. Alt	oany (	2/20)						
									V	WEBI	B'S C	AREE	R STA	TIST	ICS		
Year	ERA	W-L	G	GS	CG S	но	SV	IP	H	R	ER	BB	so	2B	3B	HR	AVG
2016	3.60	1-0	1	1	0	0	0	5.0	1	2	2	3	5	0	0	1	.063

17.0

1.0

32.1

0

11 13 11 18 16 3 0 1

1

0 0 1 2 0 0 0

2015

2016

Totals

5.82

0.00

6.12

0-0

0-0

0-1

11 3 0 0 0

2 0 0 0 0

20

0 0

5

# No. 45 Caleb Whitenton 1B - Alto, Ga. (Gainesville HS)

2016 -

Totals

2.91

4-5

	WHITENTON'	'S SINGLE G	AME CAREER	HIGHS	
At-Bats					
Hits					
Doubles					
Triples					
	l				

# WHITENTON'S CAREER STATISTICS

Year Avg. GP-GS AB R H 2B 3B HR RBI TB SLG BB HBP SO GDP OBP SF SH SB-A PO A E FLD 2016

# No. 17 Taylor Widener RHP - Aiken, S.C. (South Aiken HS)

2016 - Allowed one unearned run on two hits with no walks and six strikeouts in five innings of work in 8-1 win over Albany (2/21).

77.1

59 29 25 34 88

**2015** - NCBWA Stopper of the Year Midseason Watch List ... Made 19 appearances with three starts, went 1-5 with a 4.78 ERA and nine saves, allowed 19 runs, 17 earned, on 33 hits in 32.0 innings with 19 walks and 44 strikeouts ... Five-plus scoreless innings in second start of the year, allowed just one hit and two walks while striking out a career-high seven batters in 6-2 loss to Auburn (5/2) ... 2.2 scoreless innings of relief with one walk and four strikeouts for a save in 3-2 win over Vanderbilt (4/18) ... One scoreless inning of relief with two strikeouts for eighth save of the year in 4-2 win vs. The Citadel (4/8) ... One inning of relief in 13-7 win at Mississippi State (4/4); allowed one run, unearned, on one hit with a strikeout ... One perfect inning of relief with two strikeouts to earn a save in 2-0 win at The Citadel (3/31) ... Allowed one run on three hits in 1.1 innings with two walks and a strikeout for a win in 6-4 win over Kentucky (3/15) ... Allowed one run on two hits in 1.2 innings with two strikeouts for sixth save of the year in 4-3 win over Kentucky (3/14) ... One perfect inning of relief with a strikeout for fifth save of the year in 5-3 win over Miami (Ohio) (3/8) ... Retired lone batter he faced with a strikeout for fourth save of the year in 2-0 win over Miami (Ohio) (3/2) ... Two scoreless innings of relief with just one walk, no hits and five strikeouts to earn a save in 4-1 win over Clemson (2/28) ... Earned a save with 1.2 innings of relief in 6-4 win over Northeastern (2/22); allowed one run on two hits with two strikeouts ... First career save with 2.2 scoreless innings, no hits allowed and six strikeouts in 8-3 win over College of Charleston (2/14).

**2014** - Made 21 appearances with a pair of starts, went 3-0 with a 1.79 ERA in 40.1 innings with nine runs allowed, eight earned, on 24 hits with 15 walks and 38 strikeouts, opponents hit just .170 against him ... Did not allow a run in 17 of 21 appearances ... Also saw action as position player, hit .191 (9-for-47) in 18 games with 12 starts, scored six runs and tallied a pair of RBI ... Career-high 6.1 innings of relief, did not allow a run and allowed just two hits and four walks with six strikeouts in 4-3 loss vs. Maryland in NCAA Regional (5/31) ... 1-for-3 with two walks and two runs scored in 10-1 win over The Citadel (5/13) ... One perfect inning of relief with two strikeouts in 15-1 win over Wofford (5/7) ... Struck out both batters he faced, singled and scored in 5-3 at Georgia (5/4) ... 2.2 scoreless innings of relief and 2-for-4 at the plate in 2-1 loss vs. Alabama (4/26) ... Three perfect innings of relief with four strikeouts to earn a win in 8-0 victory vs. Davidson (4/22) ... Starting designated hitter, tallied a RBI base hit and a run scored in 6-5 loss to Florida (4/13) ... 4.1 scoreless innings of relief with just one hit allowed and four strikeouts to pick up a win in 9-2 win at Furman (4/8) ... 1.2 scoreless innings with no hits allowed and a strikeout (3/25) ... Starting designated hitter with a RBI in 8-3 win at Kentucky (3/23) ... 2.1 innings of relief in 13-5 loss at Kentucky (3/21); allowed one run, unearned, on en hit with no walks and three strikeouts in 8-0 win over Brown (3/8) ... 2.1 innings of relief with a strikeout in 7-1 win over Furman (3/11) ... One scoreless inning of relief with three strikeouts in 8-0 win over Brown (3/8) ... Perfect inning of relief with a strikeout in 7-1 win over Stesson (3/4) ... 1-for-3 as starting DH in 12-0 win over Bucknell (2/16) ... Two scoreless innings with two strikeouts in 17-4 win over Bucknell (2/15).

		WIDEN	NER'S S	SINGI	LE GAN	ME C	AREEF	RHIGH	s								WIDE	NER'S	SING	GLE GAME SEASON HIGHS
Inning	Category Career I Innings Pitched									1/14)		Inni	ings Pi	tched						
									WI	DEN	ER'S	CARI	EER S'	TATIS	TICS	5				
Year	ERA	W-L	G	GS	CG S	SHO	SV	IP	H	R	ER	BB	so	2B	3B	HR	AVG	WP I	HBP	
2014	1.79	3-0	21	2	0	0	0	40.1	24	9	8	15	38	2	1	2	.170	0	2	
2015	4.78	1-5	19	3	0	0	9	32.0	33	19	17	19	44	6	0	3	.264	4	3	
2016	0.00	0-0	1	1	0	0	0	5.0	2	1	0	0	6	1	0	0	.111	0	0	

9

5

.208

4 5

# No. 3 Jared Williams OF - Gilbert, S.C. (Gilbert HS)

2016 - First career hit in 16-4 win over Winthrop (2/24)

J. WII	LIAMS' SINGLE GAME CAREER HIGHS
Category	Career High
Runs	-
Hits	
Doubles	-
Triples	
Home Runs	
Runs Batted In	

# J. WILLIAMS' CAREER STATISTICS

Year	Avg. (	GP-GS	AB	R	H	2B	3B	HR	RBI	TB	SLG	BB H	IBP	SO G	DP	OBP	SF	SH	SB-A	PO	$\boldsymbol{A}$	Ε	FLD
2016	.500	3-1	2	0	1	0	0	0	0	1	.500	0	0	0	0	.500	0	0	0-0	0	0	1	.000

## No. 48 Matt Williams INF - Honea Path, S.C. (Belton-Honea Path HS)

2016 - Pinch-hit single in 16-4 win over Winthrop (2/24) ... Pinch-hit single in 10-1 win over Albany (2/19).

2015 - Played in 10 games with a start, hit .111 (1-for-9) ... First career start in 5-1 loss vs. Missouri at SEC Tournament (5/19) ... First career hit in 5-3 victory over Wofford (5/6) ... First career at-bat and appearance in 11-3 win over High Point (3/4).

# M. WILLIAMS' SINGLE GAME CAREER HIGHS

Category	
At-Bats	
Runs	
Hits	
Doubles	N/A
Triples	N/A
Home Runs	N/A
Runs Batted In	

#### M. WILLIAMS' SINGLE GAME SEASON HIGHS

Category	Season High
At-Bats	
Runs	-
Hits	
Doubles	-
Triples	
Home Runs	
Runs Batted In	

# M. WILLIAMS' CAREER STATISTICS

Year	Avg.	GP-GS	AB	R	H	2B	3B	HR	RBI	TB	SLG	BB F	<i>IBP</i>	SO G	DP	OBP	SF	SH	SB-A	PO	A	Ε	FLD
2015	.111	10-1	9	0	1	0	0	0	0	1	.111	1	0	2	0	.200	0	0	0-0	6	4	0	1.000
2016	1.000	3-0	2	0	2	0	0	0	0	2	1.000	0	0	0	0	1.000	0	0	0-0	0	1	0	1.000
Totals	.273	13-1	11	0	3	0	0	0	0	3	.273	1	0	2	0	.333	0	0	0-0	6	5	0	1.000



# Head Coach Chad Holbrook

Chad Holbrook is in his fourth year as head coach of the South Carolina program and has spent over 20 seasons in college baseball including two national championship staffs with five national championship series appearances, six College World Series trips and 16 NCAA Regionals.

Holbrook was named head baseball coach for the University of South Carolina on July 16, 2012. He was promoted to the top spot by athletics director Ray Tanner after four seasons as associate head coach and recruiting coordinator for the Gamecocks. Holbrook came to South Carolina in July 2008 as associate head coach. Along with his recruiting coordinator duties, he served as hitting instructor, oversaw the Gamecock offense, including base running and the short game and was the third base coach. He also worked with the outfielders. Holbrook came to the Gamecock program after serving 15 seasons as a member of the University of North Carolina coaching staff. Holbrook was the 2011 ABCA/Baseball America Assistant Coach of the Year after the Gamecocks won a second consecutive national championship.

A tremendous evaluator of talent, Holbrook was named the No. 10 best recruiter in all of college sports by ESPNU & ESPN The Magazine in the publication's 2011 January edition. The list was put together in conjunction with three-dozen experts who were asked the question: Who are the top 20 recruiters in college sports? Holbrook was the only baseball coach on the list.

Holbrook's 2015 team was highlighted by first-team All-America first baseman Kyle Martin, who led the Gamecocks in all three Triple Crown categories with a .350 average, 14 homers and 56 RBI. Martin earned first-team All-SEC honors as well and was selected in the fourth round of the 2015 MLB Draft. Junior second baseman Max Schrock also received All-SEC honors and was an 11th round MLB Draft choice by the Washington Nationals. Junior left-handed pitcher Jack Wynkoop would be selected in the sixth round of the MLB Draft as well by the Colorado Rockies after going 8-5 with a 3.27 ERA in 104.1 innings. The 2015 Gamecocks set a school record as well with over 6,000 season tickets sold. Carolina would finish third in the nation in total attendance with 250,057 fans flocking to watch the Gamecocks play at home.

The 2014 team finished 44-18 and finished ranked as high as No. 22 by the USA Today coaches' poll. South Carolina went 18-12 in the SEC and was one of only two schools in the conference to finish among the top four teams in the league in both 2013 and 2014 and one of four schools in the SEC to win at least 40 games in both 2013 and 2014. South Carolina was also one of only nine schools in the nation to host a NCAA Regional in 2013 and 2014.

Among the highlights in 2014 included a series sweep of instate rival Clemson. Holbrook's team would claim six SEC series including a pair of wins at eventual national champion Vanderbilt as well as a series victory vs. CWS participant Ole Miss. South Carolina hosted a NCAA Regional for the fifth-straight year marking the Gamecocks as one of only two schools in the nation to claim that distinction. South Carolina set a total attendance record at 305,564 in 2014, the first time South Carolina eclipsed the 300,000-plus mark.

The 2014 Gamecocks led the SEC with a 2.43 earned run average that ranked ninth in the nation. The pitching staff was among the best in the country with 13 shutouts, fifth-highest in the nation, a strikeout-to-walk ratio of 3.03, sixth-best in the country and a 1.12 WHIP that was eighth overall. South Carolina hit .281 as a team with a .361 team on-base percentage and fielded .975 as well.

South Carolina would have seven players selected in the 2014 MLB Draft including five players in the first 11 rounds. Highlighting that group was junior catcher Grayson Greiner, who was a third round pick and the No. 99 overall selection by the Detroit Tigers. Greiner was a second-team All-America honoree by Baseball America and Perfect Game and was named the 2013-14 USC Co-Male Student-Athlete of the Year alongside Gamecock football/basketball standout Bruce Ellington. He would also be a semi-finalist for the Johnny Bench Award for the top catcher in college baseball and a member of the SEC All-Defensive team. Greiner played in 60 games with 58 starts, hit .311 (66-for-212) with 39 runs scored, 50 RBI, 13 doubles and eight homers, also a .389 on-base percentage and a .486 slugging mark. Greiner hit a team-best .327 (37-for-113) in league games with four homers and 24 RBI vs. SEC teams. Junior left-handed pitcher Jordan Montgomery was a 4th round selection by the New York Yankees after leading the pitching staff with an 8-5 record and a 3.42 ERA in a team-high 100 innings with 95 strikeouts. Montgomery became the 22nd pitcher in school history to reach the 20win total as well. Junior infielder Joey Pankake was a seventh round pick by the Tigers. He became the 26th player in school history to tally 200 or more hits with a double in the second inning of the Florida game at the SEC Tournament on May 22. He finished his career with 204 hits in the Garnet & Black. He started 58 games and hit .303 (67for-221) with a team-high 52 runs scored. Junior outfielder Tanner English went in the 11th round to the Minnesota Twins after manning the center field position the entre year with 62 starts and being named to the SEC All-Defensive team. Joel Seddon also

was selected in the 11th round after earning second-team All-America honors from the National Collegiate Baseball Writers Association with 14 saves. He was a second-team All-SEC choice. Junior first baseman Kyle Martin was South Carolina's best hitter with a .336 average (82-for-244) and would be picked in the 20th round but chose to return to school for the 2015 season. Right-handed pitcher Evan Beal rounded out the group as a 21st round choice by the Royals. A Gamecock newcomer also found success as freshman right-handed pitcher Wil Crowe earned Freshman All-America honors as announced by Collegiate Baseball on Wednesday morning. In his first season, Crowe went 8-3 in 15 starts with a 2.75 ERA in 91.2 innings pitched. Crowe allowed just 32 runs, 28 earned, on 76 hits with 19 walks and 59 strikeouts. Crowe was strong in his last start with the Garnet and Black as he pitched four-hit complete game shutout in a 9-0 win vs. Campbell in the NCAA Regional that earned him All-Tournament Team honors. Crowe earned SEC Pitcher of the Week and SEC Freshman of the Week also.

The Gamecocks also shined off the field as Greiner continued a streak of a Gamecock making the Capital One Academic All-America teams to four years, following LB Dantzler's Academic All-America Division I Baseball Player of the Year nod in 2013 and Michael Roth's two selections to the first team in 2011-12.

Holbrook's first season as head coach in 2013 saw the Gamecocks compile a 43-20 record and the school's 11th NCAA Super Regional appearance. Holbrook directed the 2013 squad to a final national ranking of No. 12 in the USA Today Baseball Coaches Poll along with No. 13 by Collegiate Baseball and Perfect Game and No. 14 by Baseball America.

The 2013 highlights was a series victory against Clemson, four sweeps of SEC teams and six SEC series victories including a pair of wins at LSU, making the Gamecocks the only team to go into Baton Rouge in 2013 and claim a three-game set. South Carolina hosted a NCAA Regional for the fourth straight year with the Gamecocks going undefeated in three games and continuing a run of 27 straight postseason wins at home including a 16-0 mark at Carolina Stadium. South Carolina ended the 2013 season with a total attendance of 260,605, third highest in the country.

The 2013 team raised its season batting average 19 batting points to .284 with a .375 on-base percentage and a .419 slugging clip. South Carolina led the SEC and ranked 18th in the nation with 52 homers. The 2013 pitching staff was among the best in the nation with a 3.02 earned run average to go along with a strikeout-to-walk ratio of 3.3 that ranked third best in the nation. South Carolina pitchers averaged 7.8 strikeouts per nine innings while walking just 2.36 batters per contest.

2013 featured third-team All-America designated hitter LB Dantzler. The senior ranked third in the SEC in homers (15) slugging percentage (.617) and walks (42) as well as fifth in total bases (132) sixth in on-base percentage (.444). Dantzler led Carolina in hitting with a .322 average (69-for-214) and was drafted by the Toronto Blue Jays. Senior left-hander Tyler Webb, earned third-team All-America honors from Collegiate Baseball and the National Collegiate Baseball Writers Association and second-team All-SEC honors after anchoring a bullpen with 17 saves. That mark is fifth highest in school history and ranked second in the league and seventh in the nation. Webb struck out 60 batters in 43.0 innings and pitched in 32 games on his way to setting a school record for career appearances with 110 on the mound with the Garnet & Black. Webb was selected in the 10th round by the New York Yankees. Greiner was tabbed second-team All-SEC at catcher as a sophomore and made USA Baseball's Collegiate National Team. He hit .298 (61-for-205) with 10 doubles and 38 RBI. Sophomore shortstop Joey Pankake continued his rise with a .311 average (69-for-214) with 11 homers and 42 RBI. Two Gamecock newcomers recruited by Holbrook garnered Freshman All-America honors. Max Schrock started 61 games at second base and hit .282 with six homers and 49 RBI with 36 walks to just 23 strikeouts and was second-team choice by Baseball America, the NCBWA and Perfect Game. Jack Wynkoop went 7-3 with a 3.09 ERA in 64.0 innings pitched on his way to recognition by Collegiate Baseball.

Holbrook's team succeeded off the field logging its highest cumulative GPA in school history with a 3.201 in the Fall 2012 semester. The Gamecocks maintained a high mark in the Spring of 2013 with a 3.050 GPA. The baseball team had 16 players named to the 2013 SEC Spring Academic Honor Roll. Among those were Dantzler, who was named 2013 CoSIDA Baseball Academic All-American of the Year. Dantzler was a finalist for the Senior CLASS Award. Senior right-hander Patrick Sullivan was South Carolina's male nominee for the 2012-13 Brad Davis SEC Community Service Scholarship.

Holbrook is the only head coach in South Carolina history to have led a team to the NCAA Regionals in his first two years as head coach. His overall winning percentage of .696 is the second-highest of any South Carolina coach in his first two seasons at the helm of the program.

# SUPERLATIVES UNDER CHAD HOLBROOK

	SUPI
HITTING	-
Runs Scor	ed
1.	19, vs. Liberty (6/1/13)
	19, at Tennessee (4/7/13)
3.	17, vs. USC Upstate (5/12/15)
	17, vs. Bucknell (2/16/13)
5.	16, vs. Winthrop (2/24/16)
Hits	
1.	21, at Texas A&M (5/9/15)
	21, at Tennessee (4/7/13)
3.	19, vs. Liberty (6/1/13)
4.	18, vs. USC Upstate (5/12/15)
	18, vs. Brown (3/8/14)
Singles	
1.	16, at Tennessee (4/7/13)
2.	15, vs. USC Upstate (5/12/15)
	15, vs. Alabama (4/27/14)
4.	14, at Texas A&M (5/9/15)
	14, vs. Liberty (6/1/13)
Doubles	
1.	7, at Tennessee (4/6/13)
2.	5, vs. Brown (3/8/14)
2.	5, vs. Bucknell (2/15/14)
	5, vs. USC Upstate (3/12/13)
5.	4, vs. Ole Miss (3/15/14)
<i>J</i> .	4, vs. Kentucky (4/20/13)
	4, at College of Charleston (3/26)
	4, vs. Clemson (3/2/13)
	4, vs. Albany (2/24/13)
Triples	
1.	2, at LSU (4/27/13)
	2, vs. USC Upstate (3/12/13)
Home Ru	15
1.	4, at Texas A&M (5/9/15)
2.	3, vs. Bucknell (2/16/14)
	3, vs. Liberty (6/1/13)
	3, vs. College of Charleston (4/16/13)
	3, vs. Texas A&M (3/30/13)
	3, at The Citadel (3/19/13)
Runs Batte	ed In
1.	18, vs. Liberty (6/1/13)
2.	17, vs. USC Upstate (5/12/15)
	17, vs. College of Charleston (4/16/13)
4.	14, vs. Albany (2/24/13)
5.	13, vs. Winthrop (2/24/16)
	13, at Texas A&M (5/9/15)
	13, vs. Brown (3/8/14)
	13, vs. Bucknell (2/15/14)
	13, vs. Rider (3/9/13)
	13, vs. Ball State (3/6/13)
	-2, 2an oute (0,0112)
PITCHIN	G

Auburn		
Ball State		
Brown		
Bucknell		
Campbell		
Charleston Southern		
Clemson	6-3	
Coastal Carolina		
College of Charleston		
Davidson		
Eastern Kentucky		
Florida		
Furman		
Gardner-Webb	0-1	
Georgia		
High Point		
Kentucky		
Liberty		
LSU		
Maryland	0-2	
Miami (Ohio)		
Mississippi State		
Missouri		
North Carolina		
Northeastern		
Ole Miss		
Penn State		
Presbyterian		
Rider		
Saint Louis		
Stetson	1-0	
Tennessee		
Texas A&M		
The Citadel		
USC Upstate		
r		

#### 

HOLBROOK AT SOUTH CAROLINA VS. ALL OPPONENTS

Appalachian State......1.000 

Wofford	 
TOTALS	 663
Vs. SEC	 
Vs. Non-Conference	 817

# PITCHING

Strikeouts by Pitching Staff							
1.	17, vs. Texas A&M (3/28/13)						
2.	16, vs. Appalachian State (2/23/16)						
3.	15, vs. Georgia (3/27/15)						
	15, vs. Clemson (2/28/14)						
5.	14 vs. The Citadel (4/8/15)						
	14, vs. Kentucky (4/20/13)						

# LARGEST MARGIN OF VICTORIES

1.	17 runs	17-0 vs. USC Upstate (5/12/15)
	17 runs:	19-2 at Tennessee (4/7/13)
3.	16 runs:	19-3 vs. Liberty (6/1/13)
4.	14 runs:	15-1 vs. Wofford (5/7/14)
5.	13 runs:	13-0 vs. Brown (3/8/14)
	13 runs:	17-4 vs. Bucknell (2/15/14)
	13 runs:	14-1 vs. Albany (2/24/13)

# CHAD HOLBROOK CAREER RECORD

Year	School	W	L	Т	Pct.
2013	South Carolina	43	20	0	.683
2014	South Carolina	44	18	0	.710
2015	South Carolina	32	25	0	.561
2016	South Carolina	5	0	0	1.000
TOTAL		124	63	0	.663

# HOLBROOK CAREER MILESTONE

Career Victories		
ictory	Opponent	Result
No. 1	vs. Liberty (2/15/2013)	4-3
No. 50	vs. Eastern Kentucky (2/23/2014)	6-0
No. 100	vs. Penn State (3/10/2015)	3-0

2 NCAA Championships, 3 SEC Championships, 6 SEC East Titles, 30 NCAA Appearances

V N



# South Carolina Spring 2016 Numerical Roster



# ACTIVE ROSTER

3 ared Williams OF R.R. 5-10 180 FrHS Gilbert HS Bel Air, M. (Mathematric, S.C. Galbert HS T) Hopkins OF R.R. 6-1 180 FrHS Summerville, S.C. Summerville, HS C. Alter Schmidt, RHP R.R. 6-1 195 So1L Acvorth, G.a. Allatoona HS Maraus Mooney INF R.R. 5-9 160 So1L Acvorth, G.a. Allatona HS Maraus Mooney INF R.R. 5-9 160 Sr2L Lozaharchee, Fla. Palm Beach Sure College 9 Brandon Murray RHP R.R. 6-2 200 So1L Hobart, Ind. C. Morther Galliford HS OCARC OF L-L 6-60 FrHS Pielmont, S.C. Greenville HS 10 Clark Schmidt INF R.R. 5-9 160 Sr2L Lozaharchee, Fla. C. Morther Galliford HS College 10 So1L Simposville, S.C. Greenville HS 10 Clark Schmidt INF R.R. 6-2 180 FrHS Pielmont, S.C. M.G.C. Morther (Fla.) 11 LT Tablert INF R.R. 6-2 180 FrHS Pielmont, S.C. M.C. Flore HS 11 Galaxier State CC 110 JrJC Columbia, Tean. Walters State CC 14 Madison Stokes INF R.R. 6-2 200 So1L Lozaharchee, S.C. T.L. Hanna HS 15 Adam Hill RHP R.R. 6-5 180 FrHS Anderson, S.C. T.L. Hanna HS 19 Gree Cone OF L-L 6-0 170 Jr2L Aiken, S.C. Sc. Tu.L. Hanna HS 19 Gree Cone OF L-L 6-0 170 Jr2L Columbia, Tean. Walters State CC 15. So1L Simposon, S.C. Spring Villey HS 20 Jonab Bride INF R.R. 6-2 200 So1L Lozaharchee, S.G. Spring Villey HS 20 Jonab Bride INF R.R. 6-2 100 To Jr2L Columbia, S.C. Spring Villey HS 20 Jonab Bride INF R.R. 6-10 170 SoJC Ovason, Oka. Noosho CC (Kan, Jr. Tyley Flohsson RHP R.R. 6-2 200 So1L Waltersville, N.C. North Buncombe HS 21 John Jones C S.R. 5-11 190 SoJC Ovason, Oka. Noosho CC (Kan, Jr. Triniy Episopi HS 21 John Jones C S.R. 5-11 190 SoJC Ovason, Oka. Noosho CC (Kan, Jr. 710) Jr2L Columbia, S.C. Spring Villey HS 22 Ros Grovenor IB R.R. 6-4 270 Frief Julley IN So2L Ovason, Oka. Noosho CC (Kan, Jr. 710) Jr2L Columbia, S.C. Spring Villey HS 25 Ros Grovenor IB R.R. 6-1 200 FrHS Ovason, Oka. Noosho CC (Kan, Jr. 710) SoJC Ovason, Oka. Noosho CC (Kan, Jr. 710) SoJC Ovason, Oka. Noosho CC (Kan, Jr. 710) SoJC Ovatandor, N.Y. Parchogue-Mediford HS JS	No.	Name	Pos.	<i>B-T</i>	Ht.	Wt.	ClExp.	Hometown	Previous School
5TJ HopkinsOFR.R6-1190FrHSSummerville, S.C.Summerville HS6Clarke SchmidtRIPR.R6-1195So1LAccordth, Ga.Allstoom HS8Marcus MooneyINFR.R6-1195Sr3LGreensboro, N.C.Northern Guilford HS8Marcus MooneyINFR.R6-2200So1LHolbart, Ind.Holbart HS10Clark ScolamieroOFL.L6-0175So1LSimpsonville, S.C.Greensville HS11LT ToblertINFR.R6-1210JrICColumbia, S.C.Alcademy (Fa),13Colon ProveyRHPR.R6-1210JrICColumbia, S.C.Alcademy (Fa),14Madios StokesINFR.R6-2200So1LColumbia, S.C.Alcademy (Fa),15Adam HillRHPR.R6-5180FrHSAnderson, S.C.Alcademy (Fa),15Adam HillRHPR.R6-0170Jr2LColumbia, S.C.South Alker HS19Gene ConeOFL.L6-0170Jr2LColumbia, S.C.South Alker HS20Jonah BrideINFR.R6-2200So1LMaltochian, Va,Trainity Episcopal HS21John JonesCS.R5-11180So3LRamsey, NJ,Ramsey, NJ,22John JonesCS.R5-1180So3L <td>3</td> <td>Jared Williams</td> <td>OF</td> <td>R-R</td> <td>5-10</td> <td>180</td> <td>FrRS</td> <td>Gilbert, S.C.</td> <td>Gilbert HS</td>	3	Jared Williams	OF	R-R	5-10	180	FrRS	Gilbert, S.C.	Gilbert HS
6Clark Schmidt Carked Schwarz Norther Gallacona HS7.CArenda: Norther Gallacona HS8.6.1195So1L St3L Genemboro N.C. Genemboro N.C. Norther Gallacot HSAllacona HS8Marcus MooneyINFR.R5-9160Sr2LLoxahatchee, Fla. Hohar, Ind.Palm Beach State College9Brandon MurrayRHPR.R6-2200So1LHohar, Ind.Hohar, Ind.10Clark ScolamieroOFL.L6-0175So1LSimpsonville, S.C.Greenville HS11El ToibertINFL.R6-2180FrHSPiedmont, S.C.M.G. Academy (Ha)13Colon ProveyRHPR.R6-1210Jr1CColumbia, IEnn.Walers State CC14Madison StokesINFR.R6-2200So1LColumbia, S.C.A.C. Flora HS15Adam HillRHPR.R6-0210Jr2LAiden, S.C.South Ailen HS16Tayler HaswellRHPR.R6-10170Jr2LColumbia, S.C.South Ailen HS19Gene ConeOF1.L6-0180So1COvaraso, OklaNorther Ridge HS20Jonah BrideINFR.R6-2200So1LMidothian, Va.Trinity Episcopal HS21Tyler JohnsonRHPR.R6-2200So1LMidothian, Va.Trinity Episcopal HS22JohnsonRHPR.R6-2 <td>4</td> <td>Danny Blair</td> <td>OF</td> <td>L-L</td> <td>5-10</td> <td>185</td> <td>FrHS</td> <td>Bel Air, Md.</td> <td>IMG Academy (Fla.)</td>	4	Danny Blair	OF	L-L	5-10	185	FrHS	Bel Air, Md.	IMG Academy (Fla.)
$ \begin{array}{c c c c c c c c c c c c c c c c c c c $	5	TJ Hopkins	OF	R-R	6-1	180	FrHS	Summerville, S.C.	Summerville HS
8         Marcus Monopy         INF         R.R.         5-9         160         Sr-21.         Loxaharchee, Fla.         Palm Beach Stare College           9         Brandon Murray         RHP         R.R.         6-2         200         So-1L         Simpsonville, S.C.         Greenville HS           11         LT/Tobert         INF         L.R.         6-2         180         FrHS         Piedmont, S.C.         IMG Academy (Fla.)           13         Golton Provey         RHP         R.R.         6-2         200         So-1L         Columbia, S.C.         A.C.         A.C. Flora HS           14         Madison Stokes         INF         R.R         6-2         200         So-1L         Adken, S.C.         A.C.         A.C.           17         Taylor Widener         RHP         R.R         5-11         180         So-1L         Lawrenceville, Ga.         Peachtree Ridge HS           20         Jonah Bride         INF         R.R         5-11         180         So-1L         Midohian, Va.         Traing Piazper Hawell         Neosho CC (Kan.)           21         Jyler Johnson         RHP         R.R         5-10         190         So-JC         Orlando, Fla.         Stare College of Florida      <	6	Clarke Schmidt	RHP	R-R	6-1	195	So1L	Acworth, Ga.	Allatoona HS
9         Brandon Murráv         RHP         R.R         6-2         200         SoIL         Hokart, Ind.         Hokart, SC           10         Clark Scolamiero         OF         I.L         6-0         175         SoIL         Hokart, Ind.         Greenville, SC.         Greenville, SI.           11         LT Tolbert         INF         I.A         6-2         180         FrHS         Predmont, S.C.         IMG Academy (Ha)           13         Colton Provey         RHP         R.R         6-1         210         JrJC.         Columbia, SC.         A.C. Flora HS           14         Madison Stokes         INF         R         6-2         200         SoIL         Columbia, SC.         TL, Hanna HS           15         Adam Hill         RHP         R.R         6-5         180         FrHS         Anderson, SC.         TL, Hanna HS           16         Tyler Irhaswell         RHP         R.R         6-0         210         Jr2L         Columbia, SC.         Spring Valley HS           12         John Jones         C         S11         190         So1C         Orlando, Ha         State College of Florida           23         Vince Fiori         LHP         L-L	7	DC Arendas	INF	L-R	6-1	195	Sr3L	Greensboro, N.C.	Northern Guilford HS
10         Clark Scolamino         OF         L.L         6-0         175         So1L         Simpsonville, S.C.         Greenville HS           11         LT Tolbert         INF         I.A         6-2         180         Fr.HS         Piedmont, S.C.         IMG Academy (Fla.)           13         Colton Provey         RHP         R.R         6-1         210         JrJC         Columbia, Ten         Walters State CC           14         Madison Stokes         INF         R.R         6-2         200         So1L         Columbia, S.C.         A.C. Flora HS           15         Adam Hill         RHP         R.R         6-5         180         Fr.HS         Anderson, S.C.         TL Hanna HS           17         Taylor Widener         RHP         R.R         6-0         170         Jr2L         Columbia, S.C.         South Aiken HS           10         Gene Cone         OF         L-L         6-0         170         Jr2L         Columbia, S.C.         Spring Valley HS           20         Jonah Bride         INF         R-R         5-10         190         SoJC         Outmobia, S.C.         Nater College of Florida           21         John Jones         C         S-R	8	Marcus Mooney	INF	R-R	5-9	160	Sr2L	Loxahatchee, Fla.	Palm Beach State College
11       LT Tolbert       INF       I.R       6-2       180       Fre-HS       Predmont, S.C.       IMG Academy (Fla.)         13       Colton Provey       RHP       R-R       6-1       210       So1L       Columbia, SC.       A.C. Flora HS         14       Madison Stokes       INF       R-R       6-2       200       So1L       Columbia, SC.       A.C. Flora HS         15       Adam Hill       RHP       R-R       6-0       210       Jr2L       Aikerson, SC.       TL Hanna HS         18       Tyler Haswell       RHP       R-R       6-0       170       Js1C       Columbia, SC.       South Aiker HS         19       Gene Cone       OF       L-L       6-0       170       Js1C       Columbia, SC.       Spring Valey HS         20       Jonah Bride       INF       R-R       6-10       190       So1C       Orlando, Fla.       State College Florida         21       John Jones       C       S-7       So1L       Waterson, V.J.       Ramsey, HS         22       John Jones       C       S-8       State College Florida       State College Florida         23       Vince Fiori       LHP       L-L       6-0       180 </td <td>9</td> <td>Brandon Murray</td> <td>RHP</td> <td>R-R</td> <td>6-2</td> <td>200</td> <td>So1L</td> <td>Hobart, Ind.</td> <td>Hobart HS</td>	9	Brandon Murray	RHP	R-R	6-2	200	So1L	Hobart, Ind.	Hobart HS
11IT TolbertINFI.R $6.2$ $180$ FrHSPiedmont, S.C.IMG Academy (Fla.)13Colum ProveyRHPR.R $6.1$ $210$ $JrJC$ Columbia, Tenn.Walters State CC14Madison StokesINFR.R $6.2$ $200$ So1LColumbia, S.C.A.C. Flora HS15Adam HillRHPR.R $6.62$ $200$ $JrJC$ Aiken, S.C.T.L. Hanna HS17Taylor WidenerRHPI.R.R $6.0$ $210$ $JrJC$ Aiken, S.C.South Aiken HS18Tyler HaswellRHPR.R $6.0$ $210$ $JrJC$ Columbia, S.C.Spring Valey HS20Jonah BrideINFR.R $5.10$ $190$ SoJCOvasso, Okla.Neesho CC (Kan.)21Tyler JohnsonRHPR.R $6.21$ $200$ So1LWeavenue, N.J.Ramsey HS23John JonesCS. F11 $190$ SoJCOrlando, Fla.State College Florida23Vince FioriLHPI.L.L $6.0$ $180$ Sr3LWeavenue, N.J.Ramsey HS24Alex DestinoLHP/1BI.L.L $6.2$ $255$ So1LWeavenue, N.J.Ramsey HS25Ross Grosvenor1BR.R $6.4$ $270$ $JrJC$ Franklin, Tenn.Walters State CC26Mart VogelRHPR.R $6.2$ $255$ $501L$ Weavenue, N.A.Owason Obs32Canaan Copoper<	10	Clark Scolamiero	OF	L-L	6-0	175	So1L	Simpsonville, S.C.	Greenville HS
13       Colton Provey       RHP       R-R       6-1       210       Jr-JC       Columbia, SC.       Madiens         14       Madison Stokes       INF       R-R       6-2       200       So1L       Columbia, S.C.       A.C. Flora HS         15       Adam Hill       RHP       R-R       6-5       180       FrHS       Anderson, S.C.       T.L. Hanna HS         17       Taylor Widener       RHP       R-R       6-0       100       Jr2L       Anker, S.C.       South Aiken HS         18       Tyler Haswell       RHP       R-R       5-10       190       So1C       Columbia, S.C.       Spring Valley HS         20       Jonah Bride       INF       R-R       5-10       190       SoJC       Ownson, Okla.       Neosho CC (Kn)         21       Tyler Johnson       RHP       R-R       6-2       200       So1L       Midothian, Va.       Trinity Episcopal HS         22       John Jones       C       S-R       S-11       190       So2C       Orlando, Fla.       State College of Florida         23       Vince Fiori<	11	LT Tolbert	INF	L-R	6-2	180	FrHS	Piedmont, S.C.	IMG Academy (Fla.)
15       Adam Hill       RHP       R-R       6-5       180       FrHS       Anderson, S.C.       TL, Hanna HS         17       Taylor Widener       RHP       R-R       6-0       210       Jr2L       Aiken, S.C.       South Aiken HS         18       Tyler Haswell       RHP       R-R       5-11       180       So1L       Lavernceville, Ga.       Peachtree Ridge HS         20       Jonah Bride       NF       R-R       5-10       190       So7C       Ovarso, Okla.       Neosho CC (Kan.)         21       Tyler Johnson       RHP       R-R       6-2       200       So1L       Midlothian, Va.       Trinity Episcopal HS         22       John Jones       C       S-R       5-11       190       So7C       Ovarso, Okla.       North Buncombe HS         23       Vince Fiori       LHP       L-L       6-0       180       Sr3L       Ramsey, NJ.       Ramsey HS         24       Alex Destino       LHP/1B       L-L       6-0       185       Jr2L       Medford, NY.       Pachogue-Medford HS         25       Ross Grosvenor       HB       R-R       6-5       200       FrHS       Ovaraso, Okla.       Ovaraso         30 <td>13</td> <td>Colton Provey</td> <td>RHP</td> <td></td> <td>6-1</td> <td>210</td> <td>JrJC</td> <td>Columbia, Tenn.</td> <td>Walters State CC</td>	13	Colton Provey	RHP		6-1	210	JrJC	Columbia, Tenn.	Walters State CC
17       Taylor Widener       RHP       L-R       6-0       210       Jr2L       Aiken, S.C.       South Aiken HS         18       Tyler Haswell       RHP       R.R       5-11       180       So1L       Lawrenceville, Ga.       Peachtree Ridge HS         20       Jonah Bride       INF       R.R       5-10       190       SoJC       Owaso, Okla.       Neosho CC (Kan)         21       Tyler Johnson       RHP       R.R       6-2       200       SoJC       Owaso, Okla.       Neosho CC (Kan)         22       John Jones       C       S.R       5-11       190       SoJC       Orlando, Fla.       State College of Florida         23       Vince Fiori       LHP       L-L       6-0       180       Sr3L       Ramsey, NJ.       Ramsey HS         24       Alex Destino       LHP/1B       L-L       6-2       225       So1L       Weaverville, N.C.       North Buncombe HS         25       Ross Grosvenor       1B       R.R       6-4       17JL       Headerderderderderderderderderderderderderd	14	Madison Stokes	INF	R-R	6-2	200	So1L	Columbia, S.C.	A.C. Flora HS
18         Tyler Haswell         RHP         R-R         5-11         180         So1L         Lawrenceville, Ga.         Peachtree Ridge HS           19         Gene Cone         OF         L-L         6-0         170         JrZL.         Columbia, S.C.         Spring Valley HS           20         Jonah Bride         INF         R-R         5-10         190         SoJC.         Owasso, Okla.         Neosho CC (Kan.)           21         Tyler Johnson         RHP         R-R         6-2         200         So1L         Midlothian, Va.         Trinity Episcopal HS           22         John Jones         C         S-R         5-11         190         SoJC         Ovasso, Okla.         Neosho CC (Kan.)           24         Alex Destino         LHP/1B         L-L         6-0         180         Sr3L         Ramsey, NJ.         Ramsey           25         Ross Grovenor         1B         R-R         6-4         270         JrZL         Medford, N.Y.         Patchogue-Medford HS           30         Braden Webb         RHP         R-R         6-2         195         FrHS         Owasso, Okla.         Owasso HS           31         Chric Culleadon Kant Vogel         RHP         R-R	15	Adam Hill	RHP	R-R	6-5	180	FrHS	Anderson, S.C.	T.L. Hanna HS
19Gene ConeOFI.L6-0170Jr2LColumbia, S.C.Spring Valley Hs20Jonah BrideINFR-R5-10190SoJCOwasso, Okla.Neosho CC (Kan.)21Tyler JohnsonRHPR-R6-2200SoILMidlothian, Va.Trinity Episcopal HS22John JonesCS-R5-11190SoJCOrlando, Fla.State College of Florida23Vince FioriLHPI.L6-0180Sr3LRamsey, NJ.Ramsey HS24Alex DestinoLHP/1BI.L6-2225So1LWeaverville, NC.North Buncombe HS25Ross Grosvenor1BR-R6-4270Jr2CFranklin, Tenn.Walters State CC26Matt VogelRHPR-R6-2195FrHSOwasso, Okla.Owasso HS30Braden WebbRHPR-R6-2195FrHSOwasso, Okla.Owasso HS33Chris CullenCR-R6-1190So1LSalisbury, Md.James M. Bennett HS34Hunter TaylorCR-R5-11190So1LOnley, Va.Nandua HS35Kyle AndersonLHPI.L5-11180FrHSEvans, Ga.Evans HS36Cotie BowersRHPR-R6-1185JrJCMarietra, Ga.Blessed Trinity School40Colie BowersRHPR-R6-1190JrJ	17	Taylor Widener	RHP	L-R	6-0	210	Jr2L	Aiken, S.C.	South Aiken HS
20         Jonah Bride         INF         R-R         5-10         190         SoJC         Owaso, Okla.         Neosh CC (Kan.)           21         Tyler Johnson         RHP         R-R         6-2         200         SoIL         Midlothian, Va.         Trinity Episcopal HS           21         John Jones         C         S-R         5-11         190         SoJC         Orlando, Fla.         State College of Florid           23         Vince Fiori         LHP         L-L         6-0         180         Sr3L         Ramsey, NJ.         Ramsey HS           24         Alex Destino         LHP/IB         L-L         6-2         225         SoIL         Weavervile, NC.         North Buncombe HS           25         Ross Grosvenor         IB         R-R         6-4         270         JrJL         Medford, N.Y.         Patchogue-Medford HS           30         Braden Webb         RHP         R-R         6-1         185         Jr2L         Medford, N.Y.         Patchogue-Medford HS           32         Canaan Cropper         RHP         R-R         5-11         190         So1L         Soluty, Wald         James M. Bennett HS           33         Chris Cullen         C	18	Tyler Haswell	RHP	R-R	5-11	180	So1L	Lawrenceville, Ga.	Peachtree Ridge HS
20         Jonah Bride         INF         R.R         5-10         190         SoJC         Owasso, Okla.         Neshborc (Can).           21         Tyler Johnson         RHP         R-R         6-2         200         SoIL         Midlothian, Va.         Trinity Episcopal HS           21         John Jones         C         S-R         5-11         190         SoJC         Orlando, Fla.         State College of Florid           23         Vince Fiori         LHP         L-L         6-0         180         Sr3L         Ramsey, NJ.         Ramsey HS           24         Alex Destino         LHP/1B         L-L         6-2         225         SoIL         Weaverville, N.C.         North Buncombe HS           25         Ross Grosvenor         1B         R-R         6-4         270         JrJL         Medford, N.Y.         Patchogue-Medford HS           30         Braden Webb         RHP         R-R         6-1         195         FrHS         Owasso, Okla.         Owasso HS           32         Canaan Cropper         RHP         R-R         5-11         190         So1L         Soluty, Wald.         James M. Bennett HS           33         Chris Cullen         C         R-R <td>19</td> <td>Gene Cone</td> <td>OF</td> <td>L-L</td> <td>6-0</td> <td>170</td> <td>Jr2L</td> <td>Columbia, S.C.</td> <td>Spring Valley HS</td>	19	Gene Cone	OF	L-L	6-0	170	Jr2L	Columbia, S.C.	Spring Valley HS
22John JonesCS-R5-11190SoJCOrlando, Fla.State College of Florida23Vince FioriLHPLL6-0180Sr3LRamsey, NJ.Ramsey HS24Alex DestinoLHP/1BLL6-2225So1LWeaverville, N.C.North Buncombe HS25Ross Grosvenor1BR-R6-4270JrJCFranklin, Tenn.Walters State CC26Matt VogelRHPR-R6-0185Jr2LMedford, N.Y.Patchogue-Medford HS30Braden WebbRHPR-R6-2195FrLSOwasso, Okla.Owasso HS32Canaan CropperRHPR-R6-5200FrHSCumming, Ga.West Forsyth HS33Chris CullenCR-R6-5200FrHSEvans, Ga.Evans HS35Kyle AndersonLHPL-L5-11180FrHSEvans, Ga.Evans HS39Reed ScottRHPR-R6-0185Jr2LMarietta, Ga.Blesed Trinity School40Colie BowersRHPR-R6-11175JrJCLexington, S.C.USC Sumter44Brandon McllwainOFR-R6-1200FrHSNewtown, Pa.Council Rock North HS45Caleb Whitenton1BR-R6-2260FrHSNetrown, Pa.Council Rock North HS46Dilon HodgeLHPL-L6-1170 <t< td=""><td>20</td><td>Jonah Bride</td><td>INF</td><td>R-R</td><td>5-10</td><td>190</td><td>SoJC</td><td>Owasso, Okla.</td><td></td></t<>	20	Jonah Bride	INF	R-R	5-10	190	SoJC	Owasso, Okla.	
23       Vince Fiori       LHP       L-L       6-0       180       Sr3L       Ramsey, N.J.       Ramsey HS         24       Alex Destino       LHP/1B       L-L       6-2       225       So1L       Weaverville, N.C.       North Buncombe HS         25       Ross Grosvenor       1B       R-R       6-4       270       JrJC       Franklin, Tenn.       Walters State CC         26       Matt Vogel       RHP       R-R       6-0       185       Jr2L       Medford, N.Y.       Patchogue-Medford HS         30       Braden Webb       RHP       R-R       6-2       195       FrHS       Owasso, Okla.       Owasso HS         32       Canaan Cropper       RHP       R-R       6-5       200       FrHS       Cumming, Ga.       West Forsyth HS         35       Kyle Anderson       LHP       L-L       5-11       180       FrHS       Evans, Ga.       Evans HS         38       Hunter Taylor       C       R-R       5-11       172L       Marietta, Ga.       Blessed Trinity School         40       Colie Bowers       RHP       R-R       6-1       185       JrJC       Lexington, S.C.       USC Sumter         42       Dom Thompso	21	Tyler Johnson	RHP	R-R	6-2	200	So1L	Midlothian, Va.	Trinity Episcopal HS
24Alex DestinoLHP/1BL-L $6-2$ $225$ So1LWeaverville, N.C.North Buncombe HS25Ross Grovenor1BR-R $6-4$ $270$ $JrJC$ Franklin, Tenn.Walters State CC26Matt VogelRHPR-R $6-0$ 185 $Jr2L$ Medford, N.Y.Patchogue-Medford HS30Braden WebbRHPR-R $6-2$ 195 $FrHS$ Owasso, Okla.Owasso HS32Canaan CropperRHPR-R $5-11$ 190So1LSalisbury, Md.James M. Bennett HS33Chris CullenCR-R $6-5$ 200 $FrHS$ Cumming, Ga.West Forsyth HS35Kyle AndersonLHPL-L $5-11$ 180 $FrHS$ Evans, Ga.Evans HS38Hunter TaylorCR-R $6-11$ 125So1LOnley, Va.Nandua HS39Reed ScottRHPR-R $5-11$ 175JrJCLexington, S.C.USC Sumter42Dom Thompson-WilliamsOFL-L $6-0$ 185JrJCSioux City, IowaIowa Western CC44Brandon McIlwainOFL-L $6-0$ 185JrJCSioux City, IowaIowa Western CC45Caleb Whitenton1BR-R $6-2$ 260FrHSAlto, Ga.Gainesville HS46Dillon HodgeLHPL-L $5-10$ 190JrJCSioux City, IowaGouncil Rock North HS46Dillon Hodge	22	John Jones	С	S-R	5-11	190	SoJC	Orlando, Fla.	State College of Florida
25Ross Grosvenor1BR-R $6-4$ $270$ JrJCFranklin, Tenn.Walters State CC26Matt VogelRHPR-R $6-0$ 185Jr2LMedford, N.Y.Patchogue-Medford HS30Braden WebbRHPR-R $6-2$ 195FrHSOwasso, Okla.Owasso, HS32Canaan CropperRHPR-R $6-2$ 195FrHSOwasso, Okla.Owasso, HS33Chris CullenCR-R $6-5$ 200FrHSCumming, Ga.West Forsyth HS35Kyle AndersonLHPL.L $5-11$ 180FrHSEvans, Ga.Evans HS38Hunter TaylorCR-R $5-11$ 215So1LOnley, Va.Nandua HS39Reed ScottRHPR-R $5-11$ 175JrJCLexington, S.C.USC Sumter40Colie BowersRHPR-R $5-11$ 175JrJCSioux City, IowaIowa Western CC44Brandon MCIlwainOFL-L $6-0$ 185JrJCSioux City, IowaIowa Western CC45Caleb Whitenton1BR-R $6-2$ 260FrHSNewtown, Pa.Council Rock North HS46Dillon HodgeLHPL-L $5-10$ 190JrRSLexington, S.C.USC Sumter47Josh ReaganLHPL-L $6-1$ 170Jr2LLexington, S.C.USC Sumter48Matt WilliamsINFL-R $6-0$ <td>23</td> <td>Vince Fiori</td> <td>LHP</td> <td>L-L</td> <td>6-0</td> <td>180</td> <td>Sr3L</td> <td>Ramsey, N.J.</td> <td>Ramsey HS</td>	23	Vince Fiori	LHP	L-L	6-0	180	Sr3L	Ramsey, N.J.	Ramsey HS
26Matt VogelRHPR-R6-0185 $\mathbf{j}$ r2LMedford, N.Y.Patchogue-Medford HS30Braden WebbRHPR-R6-2195FrHSOwasso, Okla.Owasso HS32Canaan CropperRHPR-R5-11190So1LSalisbury, Md.James M. Bennett HS33Chris CullenCR-R6-5200FrHSCurming, Ga.West Forsyth HS35Kyle AndersonLHPL-L5-11180FrHSEvans, Ga.Evans HS38Hunter TaylorCR-R5-11215So1LOnley, Va.Nandua HS39Reed ScottRHPR-R6-0185Jr2LMarietta, Ga.Blessed Trinity School40Colie BowersRHPR-R5-11175JrJCLexington, S.C.USC Sumter42Dom Thompson-WilliamsOFL-L6-0185JrJCSioux City, IowaIowa Western CC44Brandon McIlwainOFR-R6-1200FrHSNewtown, Pa.Council Rock North HS45Caleb Whitenton1BR-R6-2260FrHSNewtown, Pa.Council Rock North HS45Caleb Whitenton1BR-R6-2260FrHSAlto, Ga.Gainesville HS46Dillon HodgeLHPL-L6-1190JrRSLexington, S.C.USC Sumter47Josh ReaganLHPL-L6-1	24	Alex Destino	LHP/1B	L-L	6-2	225	So1L	Weaverville, N.C.	North Buncombe HS
30Braden WebbRHPR-R $6-2$ $195$ FrHSOwasso, Okla.Owasso HS32Canaan CropperRHPR-R $5-11$ $190$ So1LSalisbury, Md.James M. Bennett HS33Chris CullenCR-R $6-5$ 200FrHSCumming, Ga.West Forsyth HS35Kyle AndersonLHPL-L $5-11$ 180FrHSEvans, Ga.Evans HS38Hunter TaylorCR-R $5-11$ 215So1LOnley, Va.Nandua HS39Reed ScottRHPR-R $6-0$ 185JrJCLexington, S.C.USC Sumter40Colie BowersRHPR-R $6-1$ 200FrHSNewtown, Pa.Council Rock North HS41Brandon McIlwainOFR-R $6-1$ 200FrHSNewtown, Pa.Council Rock North HS45Caleb Whitenton1BR-R $6-2$ 260FrHSAlto, Ga.Gainesville HS46Dillon HodgeLHPL-L $6-1$ 170Jr2LLexington, S.C.Usc Sumter47Josh ReaganLHPL-L $6-1$ 170Jr2LLexington, S.C.Usc Sumter48Matt WilliamsINFL-R $6-0$ 215So1LHometownPrevious School16Harrison SmithRHPR-R $5-9$ 155FrHSMt. Pleasant, S.C.Spartanburg Methodist College28John ParkeLHPL-L <td< td=""><td>25</td><td>Ross Grosvenor</td><td>1B</td><td>R-R</td><td>6-4</td><td>270</td><td>JrJC</td><td>Franklin, Tenn.</td><td>Walters State CC</td></td<>	25	Ross Grosvenor	1B	R-R	6-4	270	JrJC	Franklin, Tenn.	Walters State CC
32Canaan CropperRHPR-R $5-11$ $190$ So1LSalisbury, Md.James M. Bennett HS $33$ Chris CullenCR-R $6-5$ $200$ FrHSCumming, Ga.West Forsyth HS $35$ Kyle AndersonLHPL-L $5-11$ $180$ FrHSEvans, Ga.Evans HS $38$ Hunter TaylorCR-R $5-11$ $215$ So1LOnley, Va.Nandua HS $39$ Reed ScottRHPR-R $6-0$ $185$ Jr2LMarietta, Ga.Blessed Trinity School $40$ Colie BowersRHPR-R $5-11$ $175$ JrJCLexington, S.C.USC Sumter $42$ Dom Thompson-WilliamsOFL-L $6-0$ $185$ JrJCSioux City, IowaIowa Western CC $44$ Brandon McIlwainOFR-R $6-1$ $200$ FrHSNewtown, Pa.Council Rock North HS $45$ Caleb WhitentonIBR-R $6-2$ $260$ FrHSAltro, Ga.Gainesville HS $46$ Dillon HodgeLHPL-L $5-10$ $190$ JrRSLexington, S.C.USC Sumter $47$ Josh ReaganLHPL-L $6-1$ $170$ Jr2LLexington, S.C.Lexington HS $48$ Matt WilliamsINFL-R $6-0$ $215$ So1LHone Path, S.C.Belton-Honea Path HS $7$ HokeePos.B-THt.Wt.CL-Exp.HometounPrevious School $16$	26	Matt Vogel	RHP	R-R	6-0	185	Jr2L	Medford, N.Y.	Patchogue-Medford HS
33Chris CullenCR-R $6-5$ $200$ FrHSCumming, Ga.West Forsyth HS35Kyle AndersonLHPL-L $5-11$ 180FrHSEvans, Ga.Evans, HS38Hunter TaylorCR-R $5-11$ 215So1LOnley, Va.Nandua HS39Reed ScottRHPR-R $6-0$ 185Jr2LMarietta, Ga.Blessed Trinity School40Colie BowersRHPR-R $6-0$ 185JrJCLexington, S.C.USC Sumter42Dom Thompson-WilliamsOFL-L $6-0$ 185JrJCSioux City, IowaIowa Western CC44Brandon McIlwainOFR-R $6-1$ 200FrHSNewtown, Pa.Council Rock North HS45Caleb Whitenton1BR-R $6-2$ 260FrHSAlto, Ga.Gainesville HS46Dillon HodgeLHPL-L $5-10$ 190JrRSLexington, S.C.USC Sumter47Josh ReaganLHPL-L $6-1$ 170Jr2LLexington, S.C.Belton-Honea Path HSINACTTIVE ROSTERNo.NamePos.B-THt.Wt.CL-Exp.HometownPrevious School16Harrison SmithRHPR-R $5-9$ 155FrHSMt. Pleasant, S.C.Spartanburg Methodist College28John ParkeLHPL-L $6-3$ 215Jr2LGreenville, S.C.Spartanburg Methodist Col	30	Braden Webb	RHP	R-R	6-2	195	FrHS	Owasso, Okla.	
35Kyle AndersonLHPL-L5-11180FrHSEvans, Ga.Evans, HS38Hunter TaylorCR-R5-11215So1LOnley, Va.Nandua HS39Reed ScottRHPR-R6-0185Jr2LMarietta, Ga.Blessed Trinity School40Colie BowersRHPR-R5-11175JrJCLexington, S.C.USC Sumter42Dom Thompson-WilliamsOFL-L6-0185JrJCSioux City, IowaIowa Western CC44Brandon McIlwainOFR-R6-1200FrHSNewtown, Pa.Council Rock North HS45Caleb Whitenton1BR-R6-2260FrHSAlto, Ga.Gainesville HS46Dillon HodgeLHPL-L5-10190JrSLLexington, S.C.USC Sumter47Josh ReaganLHPL-L6-1170Jr2LLexington, S.C.Belton-Honea Path HS48Matt WilliamsINFL-R6-0215So1LHonea Path, S.C.Belton-Honea Path HSINACTIVE ROSTERNo.NamePos.B-THt.Wt.CL-Exp.HometownPrevious School16Harison SmithRHPR-R5-9155FrHSMt. Pleasant, S.C.Spartanburg Methodist College28John ParkeLHPL-L6-3215JrJCSummerville, S.C.Spartanburg Methodist Colle	32	Canaan Cropper	RHP	R-R	5-11	190	So1L	Salisbury, Md.	James M. Bennett HS
38Hunter TaylorCR-R5-11215So1LOnley, Va.Nandua HS39Reed ScottRHPR-R6-0185Jr2LMarietta, Ga.Blessed Trinity School40Colie BowersRHPR-R5-11175JrJCLexington, S.C.USC Sumter42Dom Thompson-WilliamsOFI-L6-0185JrJCSioux City, IowaIowa Western CC44Brandon McllwainOFR-R6-1200FrHSNewtown, Pa.Council Rock North HS45Caleb Whitenton1BR-R6-2260FrHSAlto, Ga.Gainesville HS46Dillon HodgeLHPI-L5-10190JrSLexington, S.C.USC Sumter48Matt WilliamsINFL-R6-0215So1LHonea Path, S.C.Belton-Honea Path HSINACTTVE ROSTERNo.NamePos.B-THt.Wt.CL-Exp.HometownPrevious School16Harrison SmithRHPR-R5-9155FrHSMt. Pleasant, S.C.Spartanburg Methodist College28John ParkeLHPI-L6-3215JrJCSummerville, S.C.Spartanburg Methodist College27Hayden HeflinRHPR-R5-9160JrJCSummerville, S.C.Spartanburg Methodist College28John ParkeLHPI-L6-3215Jr2LGreenville, S.C.<	33	Chris Cullen	С	R-R	6-5	200	FrHS	Cumming, Ga.	West Forsyth HS
39Reed ScottRHPR-R $6-0$ $185$ $Jr2L$ Marieta, Ga.Blessed Trinity School40Colie BowersRHPR-R $5-11$ $175$ $JrJC$ Lexington, S.C.USC Sumter42Dom Thompson-WilliamsOFL-L $6-0$ $185$ $JrJC$ Sioux City, IowaIowa Western CC44Brandon McIlwainOFR-R $6-1$ $200$ $FrHS$ Newtown, Pa.Council Rock North HS45Caleb Whitenton1BR-R $6-2$ $260$ $FrHS$ Alto, Ga.Gainesville HS46Dillon HodgeLHPL-L $5-10$ $190$ $JrRS$ Lexington, S.C.USC Sumter47Josh ReaganLHPL-L $6-1$ $170$ $Jr2L$ Lexington, S.C.USC Sumter48Matt WilliamsINFL-R $6-0$ $215$ $So1L$ Honea Path, S.C.Belton-Honea Path HSINACTIVE ROSTERNo.NamePos.B-THt.Wt.ClExp.HometownPrevious School16Harrison SmithRHPR-R $5-9$ $160$ $JrJC$ Summerville, S.C.Spartanburg Methodist College28John ParkeLHPL-L $6-3$ $215$ $Jr2L$ Greenville, S.C.Greenville HS37Wil CroweRHPR-R $6-2$ $250$ $Jr2L$ Greenville, S.C.Greenville HS37Wil CroweRHPR-R $6-4$ $210$	35	Kyle Anderson	LHP	L-L	5-11	180	FrHS	Evans, Ga.	Evans HS
40Colie BowersRHPR-R5-11175JrJCLexington, S.C.USC Sumter42Dom Thompson-WilliamsOFL-L6-0185JrJCSioux City, IowaIowa Western CC44Brandon McIlwainOFR-R6-1200FrHSNewtown, Pa.Council Rock North HS45Caleb Whitenton1BR-R6-2260FrHSAlto, Ga.Gainesville HS46Dillon HodgeLHPL-L5-10190JrRSLexington, S.C.USC Sumter47Josh ReaganLHPL-L6-1170Jr2LLexington, S.C.USC Sumter48Matt WilliamsINFL-R6-0215So1LHonea Path, S.C.Belton-Honea Path HSINACTIVE ROSTERNo.NamePos.B-THt.Wt.CL-Exp.HometownPrevious School16Harrison SmithRHPR-R5-9155FrHSMt. Pleasant, S.C.Wando HS27Hayden HeflinRHPR-R5-9160JrJCSummerville, S.C.Spartanburg Methodist College28John ParkeLHPL-L6-3215Jr2LGreenville, S.C.Greenville HS37Wil CroweRHPR-R6-2250Jr2LSevierville, Tenn.Pigeon Forge HS49Cody MorrisRHPR-R6-2250Jr2LSevierville, Tenn.Pigeon Forge HS <td>38</td> <td>Hunter Taylor</td> <td>С</td> <td>R-R</td> <td>5-11</td> <td>215</td> <td>So1L</td> <td>Onley, Va.</td> <td>Nandua HS</td>	38	Hunter Taylor	С	R-R	5-11	215	So1L	Onley, Va.	Nandua HS
42Dom Thompson-WilliamsOFL-L6-0185JrJCSioux City, IowaIowa Western CC44Brandon McIlwainOFR-R6-1200FrHSNewtown, Pa.Council Rock North HS45Caleb Whitenton1BR-R6-2260FrHSAlto, Ga.Gainesville HS46Dillon HodgeLHPL-L5-10190JrRSLexington, S.C.USC Sumter47Josh ReaganLHPL-L6-1170Jr2LLexington, S.C.Lexington HS48Matt WilliamsINFL-R6-0215So1LHonea Path, S.C.Belton-Honea Path HSINACTIVE ROSTERNo.NamePos.B-THt.Wt.CL-Exp.HometownPrevious School16Harrison SmithRHPR-R5-9155FrHSMt. Pleasant, S.C.Spartanburg Methodist College28John ParkeLHPL-L6-3215Jr2LGreenville, S.C.Spartanburg Methodist College28John ParkeLHPL-L6-3215Jr2LGreenville, S.C.Greenville HS37Wil CroweRHPR-R6-2250Jr2LSevierville, Tenn.Pigeon Forge HS49Cody MorrisRHPR-R6-4210FrHSLaurel, Md.Reservoir HS	39	Reed Scott	RHP	R-R	6-0	185	Jr2L	Marietta, Ga.	Blessed Trinity School
44Brandon McIlwainOFR-R6-1200FrHSNewtown, Pa.Council Rock North HS45Caleb Whitenton1BR-R6-2260FrHSAlto, Ga.Gainesville HS46Dillon HodgeLHPL-L5-10190JrRSLexington, S.C.USC Sumter47Josh ReaganLHPL-L6-1170Jr2LLexington, S.C.Lexington HS48Matt WilliamsINFL-R6-0215So1LHonea Path, S.C.Belton-Honea Path HSINACTIVE ROSTERNo.NamePos.B-THt.Wt.CL-Exp.HometownPrevious School16Harrison SmithRHPR-R5-9155FrHSMt. Pleasant, S.C.Spartanburg Methodist College28John ParkeLHPL-L6-3215Jr2LGreenville, S.C.Spartanburg Methodist College28John ParkeLHPL-L6-3215Jr2LGreenville, S.C.Greenville HS37Wil CroweRHPR-R6-2250Jr2LSevierville, Tenn.Pigeon Forge HS49Cody MorrisRHPR-R6-4210FrHSLaurel, Md.Reservoir HS	40	Colie Bowers	RHP	R-R	5-11	175	JrJC	Lexington, S.C.	USC Sumter
45Caleb Whitenton1BR-R6-2260FrHSAlto, Ga.Gainesville HS46Dillon HodgeLHPL-L5-10190JrRSLexington, S.C.USC Sumter47Josh ReaganLHPL-L6-1170Jr2LLexington, S.C.Lexington HS48Matt WilliamsINFL-R6-0215So1LHonea Path, S.C.Belton-Honea Path HSINACTIVE ROSTERNo.NamePos.B-THt.Wt.CL-Exp.HometownPrevious School16Harrison SmithRHPR-R5-9155FrHSMt. Pleasant, S.C.Spartanburg Methodist College28John ParkeLHPL-L6-3215Jr2LGreenville, S.C.Spartanburg Methodist College28John ParkeLHPL-L6-3215Jr2LGreenville, S.C.Greenville HS37Wil CroweRHPR-R6-2250Jr2LSevierville, Tenn.Pigeon Forge HS49Cody MorrisRHPR-R6-4210FrHSLaurel, Md.Reservoir HS	42	Dom Thompson-Williams	s OF	L-L	6-0	185	JrJC	Sioux City, Iowa	Iowa Western CC
46Dillon HodgeLHPL-L5-10190JrRSLexington, S.C.USC Sumter47Josh ReaganLHPL-L6-1170Jr2LLexington, S.C.Lexington HS48Matt WilliamsINFL-R6-0215So1LHonea Path, S.C.Belton-Honea Path HSINACTIVE ROSTERNo.NamePos.B-THt.Wt.CL-Exp.HometownPrevious School16Harrison SmithRHPR-R5-9155FrHSMt. Pleasant, S.C.Spartanburg Methodist College28John ParkeLHPL-L6-3215Jr2LGreenville, S.C.Spartanburg Methodist College28John ParkeLHPL-L6-3215Jr2LGreenville, S.C.Greenville HS37Wil CroweRHPR-R6-2250Jr2LSevierville, Tenn.Pigeon Forge HS49Cody MorrisRHPR-R6-4210FrHSLaurel, Md.Reservoir HS	44	Brandon McIlwain	OF	R-R	6-1	200	FrHS	Newtown, Pa.	Council Rock North HS
47Josh Reagan Matt WilliamsLHP INFL-L L-R6-1 6-0170 215Jr2L So1LLexington, S.C. Honea Path, S.C.Lexington HS Belton-Honea Path HS1000NamePos.B-T Ht.Ht.Wt.ClExp. So1LHometownPrevious School16Harrison SmithRHP RHPR-R5-9155FrHSMt. Pleasant, S.C.Wando HS27Hayden HeflinRHP RHPR-R5-9160JrJCSummerville, S.C.Spartanburg Methodist College28John ParkeLHP L-LL-L6-3215Jr2LGreenville, S.C.Greenville HS37Wil CroweRHP RHPR-R6-2250Jr2LSevierville, Tenn.Pigeon Forge HS49Cody MorrisRHPR-R6-4210FrHSLaurel, Md.Reservoir HS	45	Caleb Whitenton	1B	R-R	6-2	260	FrHS	Alto, Ga.	Gainesville HS
48Matt WilliamsINFL-R6-0215So1LHonea Path, S.C.Belton-Honea Path HSINACTIVE ROSTERNo.NamePos.B-THt.Wt.ClExp.HometownPrevious School16Harrison SmithRHPR-R5-9155FrHSMt. Pleasant, S.C.Wando HS27Hayden HeflinRHPR-R5-9160JrJCSummerville, S.C.Spartanburg Methodist College28John ParkeLHPL-L6-3215Jr2LGreenville, S.C.Greenville HS37Wil CroweRHPR-R6-2250Jr2LSevierville, Tenn.Pigeon Forge HS49Cody MorrisRHPR-R6-4210FrHSLaurel, Md.Reservoir HS	46	Dillon Hodge	LHP	L-L	5-10	190	JrRS	Lexington, S.C.	USC Sumter
INACTIVE ROSTERNo.NamePos.B-THt.Wt.ClExp.HometownPrevious School16Harrison SmithRHPR-R5-9155FrHSMt. Pleasant, S.C.Wando HS27Hayden HeflinRHPR-R5-9160JrJCSummerville, S.C.Spartanburg Methodist College28John ParkeLHPL-L6-3215Jr2LGreenville, S.C.Greenville HS37Wil CroweRHPR-R6-2250Jr2LSevierville, Tenn.Pigeon Forge HS49Cody MorrisRHPR-R6-4210FrHSLaurel, Md.Reservoir HS	47	Josh Reagan	LHP	L-L	6-1	170	Jr2L	Lexington, S.C.	Lexington HS
No.NamePos.B-THt.Wt.ClExp.HometownPrevious School16Harrison SmithRHPR-R5-9155FrHSMt. Pleasant, S.C.Wando HS27Hayden HeflinRHPR-R5-9160JrJCSummerville, S.C.Spartanburg Methodist College28John ParkeLHPL-L6-3215Jr2LGreenville, S.C.Greenville HS37Wil CroweRHPR-R6-2250Jr2LSevierville, Tenn.Pigeon Forge HS49Cody MorrisRHPR-R6-4210FrHSLaurel, Md.Reservoir HS	48	Matt Williams	INF	L-R	6-0	215	So1L	Honea Path, S.C.	Belton-Honea Path HS
No.NamePos.B-THt.Wt.ClExp.HometownPrevious School16Harrison SmithRHPR-R5-9155FrHSMt. Pleasant, S.C.Wando HS27Hayden HeflinRHPR-R5-9160JrJCSummerville, S.C.Spartanburg Methodist College28John ParkeLHPL-L6-3215Jr2LGreenville, S.C.Greenville HS37Wil CroweRHPR-R6-2250Jr2LSevierville, Tenn.Pigeon Forge HS49Cody MorrisRHPR-R6-4210FrHSLaurel, Md.Reservoir HS	INAC7	TVE ROSTER							
16Harrison SmithRHPR-R5-9155FrHSMt. Pleasant, S.C.Wando HS27Hayden HeflinRHPR-R5-9160JrJCSummerville, S.C.Spartanburg Methodist College28John ParkeLHPL-L6-3215Jr2LGreenville, S.C.Greenville HS37Wil CroweRHPR-R6-2250Jr2LSevierville, Tenn.Pigeon Forge HS49Cody MorrisRHPR-R6-4210FrHSLaurel, Md.Reservoir HS			Pos.	B-T	Ht.	Wt.	ClExp.	Hometown	Previous School
27Hayden HeflinRHPR-R5-9160JrJCSummerville, S.C.Spartanburg Methodist College28John ParkeLHPL-L6-3215Jr2LGreenville, S.C.Greenville HS37Wil CroweRHPR-R6-2250Jr2LSevierville, Tenn.Pigeon Forge HS49Cody MorrisRHPR-R6-4210FrHSLaurel, Md.Reservoir HS									
28John ParkeLHPL-L6-3215Jr2LGreenville, S.C.Greenville HS37Wil CroweRHPR-R6-2250Jr2LSevierville, Tenn.Pigeon Forge HS49Cody MorrisRHPR-R6-4210FrHSLaurel, Md.Reservoir HS								,	
37Wil CroweRHPR-R6-2250Jr2LSevierville, Tenn.Pigeon Forge HS49Cody MorrisRHPR-R6-4210FrHSLaurel, Md.Reservoir HS		,							
49 Cody Morris RHP R-R 6-4 210 FrHS Laurel, Md. Reservoir HS		2					2	· · · · · · · · · · · · · · · · · · ·	
JU Halk INCHORS LEFT L-L $U-J$ $ZUJ$ FI,-FIG GREENVILE, S.C. I.L. WARD FIG	50	Hank Nichols	LHP	L-L	6-3	205	FrHS	Greenville, S.C.	J.L. Mann HS

# **Coaching Staff**

- 2 Chad Holbrook (4th season as head coach/8th season at SC) (North Carolina, 1994)
- 12 Jerry Meyers (6th/14th season) (Iowa State, 1987)
- 41 Sammy Esposito (9th season) (NC State, 2005)
- 55 Brian Buscher (5th/6th season) (South Carolina, 2011)
  Jared Martin Matt Price
  Billy Anderson
  Brainard Cooper
  Tyson Lusk
  Lora Lee Fuhrmann
  John Panchella
  Matt Clark, Blaire Epting, Anthony Steenvoorden, Ben Vermeil, Ryan West
  Joel Curry, Kasey Hancock, Talley Young

# Pronunciations

CANAAN Cropper K-Nen Alex DESTINO Deh-stee-no Vince FIORI Fee-or-e Ross GROSVENOR Grove-ner Clark SCOLAMIERO Skull-uh-marrow

ASSOCIATE ATHLETIC TRAINER

DIRECTOR OF OPERATIONS

DIRECTOR OF SPORT PERFORMANCE

GRADUATE ASSISTANT ATHLETIC TRAINER

HEAD COACH

ASSISTANT COACH

ASSOCIATE HEAD COACH

VOLUNTEER ASSISTANT

STUDENT ASSISTANT

STUDENT ASSISTANT

**BULLPEN CATCHER** 

STUDENT MANAGERS