



2011-12 SOUTH CAROLINA BASKETBALL

SOUTH CAROLINA

GAMECOCKS

(10-15, 2-9 SEC)

OPENING TIP

GAME 26

Date: Saturday, February 18, 2012

Tipoff: 1:47 p.m. ET Location: Columbia, S.C. Arena: Colonial Life Arena (18,000) Series: South Carolina leads 14-11 Television: SEC Network (check local listings)

Talent: Dave Lamont (pxp), Kara Lawson (analyst) Radio: Andy Demetra (pxp), Casey Manning (analyst)

Gamecock Radio Network

Į			
	2011-12	SCHEDULE	
	DATE	OPPONENT (TV)	TIME/RESULT
	Nov. 3	Kentucky Wesleyan& (SS)	W, 69-59
		Western Carolina (SS)	W, 75-50
	Nov. 11		
	Nov. 15	at Elon (SS)	L, 58-53
		0 " 117" 1 1/ 1 " "	,
		Continental Tire Las Vegas Invitation	onal
	Nov. 20	Tennessee State (SS)	L, 64-63
	Nov. 22	Mississippi Valley State (SS)	W, 61-57
	Nov. 25	No. 1 North Carolina (ESPN2)	Ĺ, 87-62
	Nov. 26	Southern California (ESPN3.com)	L, 63-60
	1107. 20	Southern Camornia (ESI NS.COM)	L, 03-00
		Big East/SEC Challenge	
	Dec. 1	Providence (ESPNU)	L, 76-67
	Dec. 4	at Clemson (ESPNU)	W, 58-55
	Dec. 13	Presbyterian (SS)	W, 66-58
	Dec. 17	No. 2 Ohio State (ESPN)	L, 74-66
	Dec. 21	Southeastern Louisiana (SS)	W, 62-43
		Western (OCC)	
	Dec. 28	Wofford (CSS)	W, 57-45
	Dec. 31	USC Upstate (SS)	W, 72-66
	Jan. 3	SC State	W, 79-51
	Jan. 7	at No. 2 Kentucky* (SECN)	L, 79-64
	Jan. 10	Vanderbilt* (ESPNU)	L, 67-57
	Jan. 14	No. 19/19 Florida* (CSS)	L, 79-65
	Jan. 21	at Auburn* (SECN)	L, 63-52
	Jan. 25	Alabama* (SECN)	W, 56-54
	Jan. 28	at Ole Miss* (FSN)	L, 66-62
	0an. 20	at Ole Wilss (1 Olv)	L, 00 02
	Feb. 2	at No. 12/11 Florida* (ESPN2)	L, 74-66
	Feb. 4	No. 1/1 Kentucky* (ESPN)	L, 86-52
	Feb. 8	at Tennessee* (SECN)	L, 69-57
	Feb. 11	at Arkansas* (SECN)	L, 76-65
	Feb. 15	Georgia* (CSS)	W, 57-56
	Feb. 18	LSU* (SECN)	1:47 p.m.
	Feb. 22	at Vanderbilt* (SECN)	8 p.m.
	Feb. 25	Tennessee* (FSN)	8 p.m.
	Feb. 29	Mississippi State* (SECN)	8 p.m.
	March 3	at Georgia* (SECN)	1:30 p.m.
		SEC Tournament (New Orleans, La	·
	March 8	First Round (SECN)	TBA
	March 9	Quarterfinals (SECN)	TBA
	March 10	Semifinals (ABC)	TBA
	March 11	Finals (ABC)	TBA
		- \ /	, .

All home games in **bold** | All times listed Eastern

SECN-SEC Network | CSS-CharterSports SE

* indicates SEC contest | & indicates exhibition | SS-SportSouth |

Ranking: AP/Coaches (-/-) Last Five: 1-4 Head Coach: Darrin Horn Record at SC: 60-57 (4th) Career Rec.: 171-105 (9th) vs. LSU: 2-1

SID: Emily Feeney

Stat Leaders (per game): Points: Cooke (12.2) Rebounds: Harris (5.5) Assists: Ellington (2.8) Blocks: Harris (2.4)

Steals: Cooke (1.8)

vs. SC: 1-2 SID: Kent Lowe

Ranking: AP/Coaches (-/-) Stat Leaders (per game): Points: Hamilton (13.7) Head Coach: Trent Johnson Rebounds: Hamilton (7.3) Record at LSU: 64-59 (4th) Assists: Hickey (3.8) Career Rec.: 223-180 (13th) Blocks: Hamilton (1.4) Steals: Hickey (2.1)



Last Five: 3-2



PROBABLE STARTERS (BASE	ON PR	EVIOUS GAME)					
South Carolina	Ht.	Wt.	Yr.	Hometown	PPG	RPG	MPG
G - #23, Bruce Ellington	5-9	197	So.	Moncks Corner, S.C.	10.4	2.1	27.6
G - #32, Damien Leonard	6-4	192	Fr.	Greenville, S.C.	6.6	1.2	19.2
F - #33, RJ Slawson	6-8	207	So.	Charleston, S.C.	5.1	4.0	18.3
F - #15, Malik Cooke	6-6	215	R-Sr.	Charlotte, N.C.	12.2	4.8	31.5
F - #24, Damontre Harris	6-9	226	So.	Fayetteville, N.C.	7.0	5.5	25.7
LSU	Ht.	Wt.	Yr.	Hometown	PPG	RPG	MPG
F - #2, Johnny O'Bryant III	6-9	262	Fr.	Cleveland, Miss.	8.1	6.5	20.7
C - #41, Justin Hamilton	7-0	260	Jr.	Alpine, Utah	13.7	7.3	29.8
G - #1, Anthony Hickey	5-11	182	Fr.	Hopkinsville, Ky.	9.6	3.6	30.8
G - #10, Andre Stringer	5-9	178	So.	Jackson, Miss.	10.2	2.1	31.9
G - #22, Ralston Turner	6-6	205	So.	Muscle Shoals, Ala.	9.1	2.9	29.1

CAROLINA QUICK HITS

- South Carolina is in its 104th season of basketball.
- The Gamecocks are led by fourth-year head coach Darrin Horn.
- The Gamecocks are in their 21st season of competition in the Southeastern Conference in 2012. Carolina owns a 129-202 all-time record in SEC play.
- Playing just its fifth home game of the SEC season on Wednesday, the Gamecocks earned a thrilling 57-56 victory over visiting Georgia on a jumper by senior forward Malik Cooke with just 20 seconds remaining in the contest. Cooke led Carolina with 13 points in the win. The victory snapped a five-game losing streak for South Carolina.
- Cooke needs just six points to reach the 1,000 point plateau for his career, which includes two seasons at Nevada. To date, Cooke has scored 587 points as a Gamecock, including 304 this season to pace the team.
- South Carolina's 93.3 percent (14-15) from the free throw line vs. Georgia marked the best percentage under the direction of Darrin Horn for games where South Carolina had at least 10 attempts from the charity stripe.
- The Gamecocks will play three of the last five games of the regular season in Columbia.
- In strictly SEC games, South Carolina ranks third in the SEC in steals (6.7) and blocks (4.5) per game.
- The Gamecocks had one of the toughest starts to SEC play this season, as the squad played Kentucky (currently 1st in the SEC) and Florida (second in the SEC) twice, and Vanderbilt (third in the SEC) once, in the first eight games of the league season.
- In the SEC statistical standings South Carolina ranks second in rebounding defense (32.8), fifth in steals per game (6.9), fifth in turnover margin (+1.0) and is third in the SEC in offensive rebounding (12.8).
- Senior forward Malik Cooke ranks fourth in the SEC (all games) with 1.8 steals per game.
- Darrin Horn-led teams are 80-57 all-time in league play.
- South Carolina ranks fourth in the SEC and is among the nation's top 30 with 5.1 blocks per game. Sophomore forward Damontre Harris ranks 33rd nationally with 2.4 blocks per game, which is fifth in the SEC.
- In games it has won in 2011-12, South Carolina holds a +10.8 scoring margin over its opponents. To compare, in games it has lost, Gamecock opponents score 11.3 more points per game.
- South Carolina is 430-437-1 all-time in the month of February.
- South Carolina has scored more points in the paint than its opponent 12 times, and has scored more points off turnovers 14 times this season. The Gamecocks average 25.9 points in the paint and average 14.9 points off turnovers
- When South Carolina played No. 1 Kentucky on Feb. 4, it marked the fourth top-two opponent the Gamecocks faced this season, as the squad had previously played then-No. 1 North Carolina, then-No. 2 Ohio State and the Wildcats when they were ranked No. 2 in early January. Those three teams have an average RPI of 5.3, with Ohio State the highest at 4 (as of Feb. 6 RPI report).



SOUTH CAROLINA GAMECOCKS

OVERALL: 10-15; SEC: 2-9; HOME: 9-6; AWAY: 1-7; NEUTRAL: 0-2

					Junior college transfer from Santa Fe College Country to the same state of				
1		MIN 14.1	<u>PTS</u> 6.1	RBS 0.8	AST 0.5	FG% 37.2	3FG % 34.6	FT% 80.8	 Scored an impressive nine points, hitting three 3s, including two from several steps back from the line, vs. Florida on Jan. 14 Played 16 minutes off the bench vs. Alabama; blocked one shot Posted season high with 15 points, hitting three 3s at Ole Miss; also 3 steals
2		MIN 13.3	PTS 3.4	RDSON - <u>RBS</u> 1.1	So G AST 0.5	- 6-4 - 171 FG% 30.0	- Wilson, 3FG% 23.2	N.C. <u>FT%</u> 80.0	Tallied a season high 12 points vs. Southern Cal on Nov. 26 Matched career high with two steals vs. Presbyterian on Dec. 13 Was 2-of-3 from 3-point range vs. Vanderbilt Earned first start of season vs. Florida on Jan. 14, scored seven points Tallied five points at Florida on Feb. 2
		ERIC S	MITH -	So G -	5-11 - 210) - Mullins	s. S.C.		Sophomore point guard who has started 13 contests in 2011-12
5	1	MIN 16.5	PTS 4.9	RBS 1.0	AST 1.5	FG% 42.6	3FG% 41.7	FT% 50.0	Scored with 25.9 seconds on the clock, crucial shot in victory at Clemson Top game of the season, scored career high 18 points vs. Tenn State Five games with at least eight points this season, including two double-digit scoring games (vs. Tennessee State and Providence)
10		ANTHO	NY GILI	- Fr F	- 6-8 - 23	35 - Charlo	otte, N.C.		Freshman forward second on the team with 4.8 rebounds per game Key contributor in win at Clemson; scoring five points in final five minutes
13		MIN 25.1	PTS 7.9	<u>RBS</u> 4.8	AST 1.2	FG% 45.5	3FG % 40.0	FT% 66.7	Solid in win vs. Alabama; collected nine rebounds, 3 assists Scored 11 points at Florida on Feb. 2 Was a perfect 5-of-5 from the free throw line in win vs. Georgia
1 -		MALIK	COOKE	- R-Sr	F - 6-6 -	215 - Cha	rlotte, N.C		Career high 24 pts. vs. USC Upstate; also 10 rbs. for 3rd career double-double Led team with 18 points in win vs. Alabama, while adding 2 assists and 2 steals
15		MIN 31.5	<u>PTS</u> 12.2	<u>RBS</u> 4.8	<u>AST</u> 1.8	FG% 41.2	3FG% 28.6	FT% 80.8	Leads team in overall games with 12.2 points per game; 11.0 in SEC play Needs just 6 points to reach 1,000 for his career Has led or shared team lead in scoring 10 times and in steals 14 times
00		BRUCE ELLINGTON - So G - 5-9 - 197 - Moncks Corner, S.C.				9 - 197 - M	oncks Cor	Hit winning free throws vs. Clemson with 13.0 seconds on the clock Posted a season high 20 points vs. Vanderbilt	
23		MIN 27.6	<u>PTS</u> 10.4	<u>RBS</u> 2.1	<u>AST</u> 2.8	FG% 36.2	3FG% 34.1	FT% 69.6	Earned first start of season vs. Florida on Jan. 14, led team in scoring with 17 Leads team, averaging 11.0 points per game in league play Scored with 1.3 seconds left on clock for game winner vs. Alabama; 12 points
0.4		DAMONTRE HARRIS - So F - 6-9 - 226 - Fayetteville, N.C.					Collected first-career double-double with 11 points and a game high 10 rebounds vs. Vanderbilt: also blocked one shot and collected one steal		
24		MIN 25.7	PTS 7.0	<u>RBS</u> 5.5	<u>BLK</u> 2.4	FG% 53.9	3FG% 0.0	FT% 80.0	Blocked a career high six shots at Auburn, again at Florida on Feb. 2 Averaging 6.1 rebounds per game in league play Collected five blocks and a team high eight rebounds in win vs. UGA on Wed.
20		LAKEEI	M JACK	SON - J	r F - 6-5	i - 238 - C	harlotte, N	l.C.	Experienced junior who saw time early at the point guard position while Ellington was competing with the football team
3U		MIN 18.5	<u>PTS</u> 3.8	<u>RBS</u> 3.0	<u>AST</u> 1.6	FG% 50.6	3FG% 0.0	FT% 35.7	 Posted six points vs. #2 Ohio State Solid in win over Wofford; six points, four assists Collected three steals, while adding six points at Arkansas on Feb. 11
20		DAMIE	N LEON/	ARD - Fr	G - 6-4	- 192 - G	reenville,	S.C.	Top game of the season came in 16-point effort vs. MVSU, followed by a 15-point performance vs. top-ranked North Carolina
32		MIN 19.2	<u>PTS</u> 6.6	RBS 1.2	AST 0.5	FG% 316	3FG% 33.1	FT% 61.9	 Tallied team high 15 points, hitting three 3s at No. 2 UK, first career SEC game Posted a season high 19 points, hitting 7-of-16; four 3s vs. No. 1 UK on Feb. 4
20		RJ SLA	WSON -	So F -	6-8 - 207	7 - Charles	ston, S.C.		Collected first career double-double with 13 points and 14 rebounds vs. UNC Five points, six rebounds, one assist, one steal and one block at No. 2 Ken-
33		MIN 18.3	PTS 5.1	RBS 4.0	<u>BLK</u> 0.7	FG% 45.6	3FG% 31.4	FT% 62.5	Collected 9 rebounds, including 6 offensive in just 15 minutes vs. Alabama Earned first start of his career at Tennessee, scored 9 points, 5 rebounds
45	CARLTON GEATHERS - R-Fr 6-10 - 250 - Georgetown, S.C.					Has played well defensively, blocking an average of 0.6 shots per game; with season highs of three blocks vs. Mississippi Valley State and Providence			
45		MIN 7.1	<u>PTS</u> 1.0	RBS 1.6	BLK 0.6	FG% 42.1	3FG% 0.0	FT% 75.0	Blocked one shot vs. #2 Ohio State Scored four points and collected four rebounds vs. SE La. on Dec. 21 Played an SEC season high 13 minutes vs. Ole Miss, 2 points, 2 rebounds

INTERVIEW POLICIES

All interview requests must be made in advance to SID Emily Feeney in the South Carolina Media Relations Office. Beginning with the start of practice in October, Feeney will release a weekly coach and player availability schedule to media no later than 9 a.m. each Monday morning during the season.

Post-Game Interview Policy: After each home game, the visiting coach will address the media first, followed by South Carolina head coach Darrin Horn and then South Carolina players. (Depending on deadline and during non-conference season, this may be altered on a game-by-game basis)

Road Interview Policy: Interviews with Coach Horn while on the road will be scheduled according to the home post-game media procedure. No player interviews are allowed until after the game once the team leaves Columbia.

All interviews are to be coordinated through the Media Relations Office. This allows the staff to arrange the interview when it best suits the student-athlete's and the reporter's schedules. Please contact the Media Relations Office in advance to make your interview requests. Media are not permitted to contact student-athletes on their own at any time.

All interviews will take place at the designated media interview site for that day as listed in the weekly availability schedule or in the Media Relations Office.

Dormitory, apartment and cell phone numbers for studentathletes will not be provided to the media. Should you need to conduct a telephone interview with a student-athlete, a call will be placed to you from the student-athlete at a mutually agreeable time.

SOUTH CAROLINA MEDIA RELATIONS

Emily Feeney, primary contact

Assistant Director **cell**: 803-727-3284

e-mail: efeeney@mailbox.sc.edu

Website: www.GamecocksOnline.com

Facebook: www.Facebook.com/gamecocksonline

Twitter: @GamecockMBB

2011-12 STAT COMPARISON

	SC	LSU
Record	10-15	15-10
Conference Record	2-9	5-6
Current Streak	W1	W2
Scoring Avg.	62.2	66.5
Opponent Scoring Avg.	64.6	63.4
Scoring Margin	-2.5	+3.1
Field Goal %	.409	.409
Opponent Field Goal %	.446	.411
3-Point Field Goal %	.325	.316
Opponent 3-Point Field Goal %	.388	.317
3-Point Field Goal Made PG	6.5	5.2
3-Point Field Goal Attempts PG	19.9	16.3
Free Throw %	.700	.711
Opponent Free Throw %	.680	.684
Rebounding Avg.	31.7	37.4
Opponent Rebounding Avg.	32.8	37.0
Rebounding Margin	-1.1	+0.4
Turnovers Avg.	13.1	12.6
Opponent Turnover Avg.	14.1	15.6
Assists Avg.	10.1	12.5
Blocks Avg.	5.1	4.0
Steals Avg.	6.9	7.4

WEEKLY MEDIA AVAILABILITY (FEB. 12-18)

SUNDAY Feb. 12	MONDAY Feb. 13	TUESDAY Feb. 14	WEDNESDAY Feb. 15	THURSDAY Feb. 16	FRIDAY Feb. 17	SATURDAY Feb. 18
No Availabil	SEC Teleconf. Horn at 11:14 am ET	Availability 2:30 p.m. Colonial Life Arena	vs. Georgia W, 57-56	No Availability	Availability 12:30 p.m. Practice Facility	vs. LSU 1:30 p.m. ET SEC Network
• All practices	11:14 am ET	Arena	r all media requests		Practic	e Facility

A SOUTH CAROLINA WIN WOULD ...

- Be the Gamecocks' third straight over LSU and the fourth Carolina win in the last four games vs. the Tigers
- Be the 10th win at Colonial Life Arena this season
- · Be the second-straight win for the Gamecocks

BY THE NUMBERS

8 in 1 - With 3:05 remaining in the first half vs. Georgia, sophomore guard Brenton Williams single-handidly gave South Carolina a five point advantage, hitting a jumper and two 3s on consecutive possessions in just a one minute, two second span. Williams scored 10 points off the bench vs. the Bulldogs, marking the sixth game in a row where Williams had led the Carolina bench in scoring.

5-of-5 - Freshman forward Anthony Gill was instrumental in South Carolina's victory vs. Georgia on Wednesday. The Charlotte, N.C., native was a perfect 5-of-5 from the free throw line, and collected six rebounds. Gill had struggled of late from the line, hitting just seven of his last 18 attempts (38.9%) over the course of the last five games. Gill's free throws with 2:35 on the clock on Wednesday broke the 10th tie of the game, and helped propel the Gamecocks to victory.

- **5** Sophomore forward Damontre Harris blocked five shots vs. Georgia on Wednesday, it marked the sixth game this season in which Harris has blocked at least five shots. Harris blocked two of those shots in the final five minutes of play, including his final one of the night with 16 seconds remaining on a layup attempt by UGA's Robinson to preserve the Carolina lead. Harris was also the team leader with eight rebounds in the victory.
- **3** Freshman guard Damien Leonard hit just one shot vs. Georgia, but it was a huge 3 with just over three minutes to play in the game. The shot broke one of 10 ties in the contest, giving the Gamecocks a 53-50 upperhand with 3:11 remaining.

SCOUTING LSU

LSU has won two-straight and three of its last four entering Saturday's game in Columbia ... The Tigers most recently earned a 69-67 overtime victory vs. No. 23 Mississippi State on Tuesday after trailing by as many as 17 points ... Junior center Justin Hamilton paces the squad with 13.7 points per game, while his 7.3 rebounds per outing are also a team best ... Sophomore guard Andre Stringer adds 10.2 points per outing ... LSU has not won an SEC game on the road this season, but the Tigers did win three non-conference contests on the road - at Houston, at Rutgers and at North Texas.

LSU SERIES INFORMATION

- South Carolina owns a 14-11 upperhand in the all-time series vs. LSU, including a 6-5 advantage in games played in Columbia.
- South Carolina's longest winning streak in the series was six games dating from March 1, 1995 through Jan. 10, 1998.
- The Gamecocks have won three of the last four games vs. the Tigers.

UP NEXT

South Carolina travels to Vanderbilt next Wednesday for an 8 p.m. ET contest against the Commodores. The game will mark the second this season for the two squads, as Vandy earned a 67-57 win earlier this season in Columbia. The game will be televised on the SEC Network.

COOKE LEADS BY EXAMPLE

■ Senior forward Malik Cooke has been one of Carolina's most consistent players in several statistical columns in 2011-12. The Charlotte, N.C., native has tallied 17 double-figure scoring games, 15 games with at least two assists, 12 games with at least five rebounds and 15 games with at least two steals. He leads the Gamecocks in points, scoring average, field goal attempts, free throw attempts and free throws made, in steals and in minutes per game.

STATISTICAL TRENDS, WINS AND LOSSES

■ Below is a breakdown of some key statistical categories in South Carolina wins and losses:

Wins		Losses
64.3	Scoring Avg.	60.7
42.9	FG Percent	39.7
38.4	FG Percent Defense	48.7
35.2	3FG Percent	31.0
31.3	3FG Percent Defense	44.1
+1.2	Rebounding Margin	-2.6
17.6	Free Throw Attempts/game	13.6
11.2	Assists/game	9.3

QUOTABLE

"It probably goes without saying, this was a really big win for our team, an important game, and as I said yesterday before the game, we needed to get one. Our team would continue to play hard and really compete, and come ready to play and do a lot of good things, but just have stretches that eliminated our opportunity to win. I think tonight we didn't have those stretches and there were a couple of times we had a few careless turnovers and they got some run outs in both halves where it looked like it could happen, and our guys just didn't let it happen."

- South Carolina head coach Darrin Horn following Wednesday's win vs. Georgia

DISTRIBUTION IN THE NUMBERS

■ South Carolina has several players making a significant impact in several various categories. Only senior forward Malik Cooke (12.2) and sophomore guard Bruce Ellington (10.4) average double-digit points, but three others average at least 6.6 points per game. Similarly, sophomore forward Damontre Harris leads the team with 5.5 rebounds per game, but three others average at least 4.0 boards per outing. Same with assists, as five have tallied at least 32 this season, led by Ellington's 50 (2.8 per game).

►ASSOCIATED PRESS TOP 25

Feb. 13, 2012						
Team	Record	Pts.				
Kentucky (63)	25-1	1,623				
Syracuse (2)	25-1	1,559				
Missouri	23-2	1,498				
Kansas	20-5	1,356				
Duke	21-4	1,336				
Ohio State	21-4	1,284				
Michigan State	20-5	1,283				
North Carolina	21-4	1,227				
Baylor	21-4	1,064				
Georgetown	19-5	983				
UNLV	22-4	976				
Marquette	21-5	810				
San Diego State	20-4	688				
Florida	19-6	675				
Wisconsin	19-6	635				
Murray State	24-1	600				
Michigan	19-7	562				
Indiana	19-6	430				
Louisville	20-5	421				
Florida State	17-7	406				
Saint Mary's	23-3	377				
Virginia	19-5	337				
Notre Dame	17-8	231				
Gonzaga	20-4	221				
Wichita State	22-4	221				
	Team Kentucky (63) Syracuse (2) Missouri Kansas Duke Ohio State Michigan State North Carolina Baylor Georgetown UNLV Marquette San Diego State Florida Wisconsin Murray State Michigan Indiana Louisville Florida State Saint Mary's Virginia Notre Dame Gonzaga	Team Record Kentucky (63) 25-1 Syracuse (2) 25-1 Missouri 23-2 Kansas 20-5 Duke 21-4 Ohio State 21-4 Michigan State 20-5 North Carolina 21-4 Baylor 21-4 Georgetown 19-5 UNLV 22-4 Marquette 21-5 San Diego State 20-4 Florida 19-6 Wisconsin 19-6 Murray State 24-1 Michigan 19-7 Indiana 19-6 Louisville 20-5 Florida State 17-7 Saint Mary's 23-3 Virginia 19-5 Notre Dame 17-8 Gonzaga 20-4				

Others receiving votes: Temple 122, Mississippi State 108, Creighton 20, Brigham Young 12, New Mexico 12, Long Beach State 12, Iowa State 10, Southern Miss 7, Harvard 6, Saint Louis 5, California 3, Vanderbilt 2, Virginia Commonwealth 2, Memphis 1

Dropped from rankings: Creighton 17, Mississippi State 20, Harvard 25

►ESPN/USA TODAY TOP 25

Feb	Feb. 13, 2012							
Rk.	Team	Record	Pts.					
1	Kentucky (31)	25-1	775					
2	Syracuse	25-1	744					
3	Missouri	23-2	713					
4	Duke	21-4	649					
5	Kansas	20-5	628					
6	Ohio State	21-4	618					
7	North Carolina	21-4	592					
8	Michigan State	20-5	588					
9	Georgetown	19-5	476					
10	Baylor	21-4	464					
11	UNLV	22-4	455					
12	Florida	19-6	388					
13	Marquette	21-5	386					
14	Murray State	24-1	359					
15	San Diego State	20-4	284					
16	Saint Mary's	23-3	274					
17	Wisconsin	19-6	255					
18	Louisville	20-5	236					
19	Michigan	19-7	190					
20	Indiana	19-6	188					
21	Florida State	17-7	145					
22	Virginia	19-5	134					
23	Mississippi State	19-6	95					
24	Gonzaga	20-4	84					
25	Notre Dame	17-8	76					

Others receiving votes: Wichita State 63, Temple 48, Creighton 30, Harvard 22, Nevada 21, New Mexico 17, Long Beach State 17, California 15, Southern Miss 12, Drexel 11, Middle Tennessee 8, Iowa State 7, Saint Louis 4, Virginia Commonwealth 3, Texas-Arlington 1

Dropped from rankings: Creighton 15, Harvard 21



SOUTHEASTERN CONFERENCE STANDINGS

Team	Conference	Overall
Kentucky	11-0	25-1
Florida	8-3	20-6
Vanderbilt	7-4	18-8
Mississippi State	6-5	19-7
Tennessee	6-5	14-12
Alabama	5-6	16-9
Arkansas	5-6	17-9
LSU	5-6	15-10
Ole Miss	5-6	15-10
Auburn	3-8	13-12
Georgia	3-8	12-13
South Carolina	2-9	10-15

COACHES TELECONFERENCE

The weekly SEC men's basketball coaches teleconference is scheduled for every Monday Jan. 4 - March 5.

The 12 Southeastern Conference men's head basketball coaches will be featured from 10:00 - 11:17 a.m. (CT).

Media representatives wishing to participate in the teleconference should contact the SEC Media Relations Department for further details. Each coach will appear on the teleconference for seven minutes, according to the following schedule:

Order of Appearance (All Times Central)

10:00 a.m. Kevin Stallings, Vanderbilt 10:07 a.m. Billy Donovan, Florida 10:14 a.m. Darrin Horn, South Carolina

10:21 a.m. Mark Fox, Georgia 10:28 a.m. Trent Johnson, LSU

10:35 a.m. John Calipari, Kentucky

10:42 a.m. Cuonzo Martin, Tennessee

10:49 a.m. Mike Anderson, Arkansas

10:56 a.m. Anthony Grant, Alabama

11:03 a.m. Tony Barbee, Auburn

11:10 a.m. Andy Kennedy, Ole Miss

11:17 a.m. Rick Stansbury, Miss. State

In addition, the SEC men's basketball teams who make it to postseason will be on a teleconference on Monday, March 15 beginning at 10:00 a.m. CT.

All SEC basketball teleconferences can be listened to on the internet at www.secsports.com starting at 1:00 p.m. CT

SOUTH CAROLINA BENCH PRODUCTION

GAME	SC-OPP	DIFF.	SC HIGH BENCH SCORER
Western Car.	38-16	+22	Williams (13)
at Elon	15-16	-1	Smith (6)
Tenn. State	29-22	<u>.</u> 7	Smith (18)
Miss. Val. St.	7-11	-4	Slawson (4)
vs. UNC	19-30	-11	Slawson (14)
vs. SoCal	25-4	+21	Richardson (12)
Providence	23-10	+13	Slawson (8)
at Clemson	20-16	+4	Richardson/Ellington (9)
Presbyterian	27-9	+18	Ellington (15)
Ohio State	19-11	+8	Ellington (8)
SE Louisiana	18-23	-5	Leonard (8)
Wofford	40-2	+38	Ellington (17)
USC Upstate	30-16	+14	Williams (11)
SC State	37-10	+27	Ellington/Leonard/Slawson (9)
at Kentucky	28-11	+17	Leonard (15)
Vandy	26-19	+7.0	Ellington (20)
Florida	14-14	-	Williams (9)
at Auburn	20-20	-	Williams/Leonard (6)
Alabama	6-20	-14	Slawson (4)
at Ole Miss	17-15	+2	Williams (15)
at Florida	16-11	+5	Williams (8)
Kentucky	10-19	-9	Williams (3)
at Tennessee	14-15	-1	Williams (11)
at Arkansas	23-51	-28	Williams (8)
Georgia	19-14	+5	Williams (10)
LSU			
at Vandy			
Tennessee			
Miss. State			
at Georgia			

SPECIALTY STATS

(PP) points in paint; (OT) points off turnovers; (2nd) second chance points; (FB) fast break points

(South Carolina-Opponent)

	(South Carolina-Opponent)					
GAME	PP	ОТ	2ND	FB		
Western Car.	46-18	22-15	20-9	19-10		
at Elon	26-10	8-2	10-7	6-0		
Tenn. State	24-14	15-14	9-11	11-6		
Miss. Val. St.	22-18	17-15	14-3	13-8		
vs. UNC	20-44	8-28	16-16	0-16		
vs. SoCal	24-26	12-18	9-17	2-4		
Providence	36-34	14-19	21-11	4-16		
at Clemson	26-22	13-9	9-8	0-4		
Presbyterian	34-26	20-10	12-10	19-4		
Ohio State	28-38	16-15	11-19	4-8		
SE Louisiana	22-16	30-6	15-10	3-3		
Wofford	18-18	11-18	8-8	2-6		
USC Upstate	32-28	10-19	16-17	6-8		
SC State	32-16	19-7	6-12	6-6		
at Kentucky	26-48	16-10	15-4	0-12		
Vandy	24-14	14-9	14-12	2-8		
Florida	24-26	11-22	16-14	12-13		
at Auburn	20-24	19-28	14-13	2-10		
Alabama	32-34	10-8	13-13	6-8		
at Ole Miss	28-30	19-16	14-12	12-10		
at Florida	30-30	17-21	14-17	2-2		
Kentucky	14-42	1-8	8-19	10-9		
at Tennessee	8-12	18-12	11-13	5-2		
at Arkansas	30-46	23-25	17-12	6-11		
Georgia	22-20	10-12	8-9	5-10		
LSU						
at Vandy						
Tennessee						
Miss. State						
at Georgia						
SC Total	648	373	320	157		
SC Average	25.9	14.9	12.8	6.3		
Opp Total	634	366	296	194		
Opp Average	26.2	14.6	11.8	7.8		

UNIVERSITY INFORMATION

Location	Columbia, S.C.
Founded	1801
Enrollment	29,957
Nickname	Gamecocks
Colors	Garnet (PMS 202) and Black
National Affiliation	NCAA Division I
Conference	Southeastern (SEC)
Athletics Web Address	www.GamecocksOnline.com
University Web Address	www.sc.edu
President	Dr. Harris Pastides
NCAA Representative	Dr. Zach Kelehear
Athletics Director	Eric Hyman
Basketball Administrator/Executive Associ	iate AD Kevin O'Connell

BASKETBALL STAFF/INFORMATION

Head Coach

Alma Mater Western Kentucky, '95 Record At South Carolina/Seasons 60-57 (.512), 22-36 SEC/4th season 171-105 (.619)/9th season Overall Record/Seasons **Assistant Coaches** Neill Berry (Southeastern Louisiana, '03) Michael Boynton Jr. (South Carolina, '04) Cypheus Bunton (Western Kentucky, '95) Director of Basketball Operations Justin Phelps (Kent State, '06) Strength & Conditioning Coach Irele Oderinde (Western Kentucky, '03) Athletic Trainer Mark Rodger (Buffalo, '01) Home Arena Colonial Life Arena Capacity 18.000 Arena General Manager Lexie Boone Press Row Phone Number 803-777-6182

BASKETBALL HISTORY

First Year of Basketball	1908
All-Time Record	1,296-1,144-1 (.530)
Overall Postseason Record	25-18
NCAA Tournament Appearances 1971, 19	972, 1973, 1974, 1989, 1997, 1998, 2004
NCAA Tournament Record	4-9
Last NCAA Tournament Appearance	2004, L vs. Memphis, 59-43
NIT Appearances 19	969, 1975, 1978, 1983, 1991, 1996,
	2001, 2002, 2005, 2006, 2009
NUT D	04.0

NIT Record 21-9
Last NIT Appearance 2009, L vs. Davidson, 70-63
Conference Championships 1970 ACC, 1997 SEC, 2009 SEC East Co-Champs
Conference Tournament Titles 1934 SoCon, 1971 ACC

TEAM INFORMATION

2010-11 Record		14-16
Southeastern Conference	Record/Finish	5-11/6th SEC East
Postseason		NA
Letterwinners Returning/Los	st	7/4
Starters Returning/Lost		4/1
Newcomers		3
Roster Breakdown	1 senior, 1 junior, 6 s	ophomores, 3 freshmen
Returning Scoring		1,285 of 2,027 (63.3%)
Returning Field Goals		468 of 741 (63.1%)
Returning Rebounding		720 of 1,144 (69.0%)
Returning Assists		259 of 327 (79.2%)

4,128 of 6,100 (67.6%)

MEDIA RELATIONS

Returning Minutes

Asst. Media Relations Director/Men's Basketball Contact Emily Feeney Feeney's email efeeney@mailbox.sc.edu Feeney's office phone 803-777-7743 Website GamecocksOnline.com

2011-12 SOUTH CAROLINA ROSTER

No.	Name	Pos.	Ht.	Wt.	CI.	Ехр.	Hometown (High/Last School)
1	Brenton Williams	G	5-11	172	SO	JC	Kissimmee, Fla. (Osceola High School)
2	Brian Richardson	G	6-4	171	SO	1VL	Wilson, N.C. (Greenfield School)
5	Eric Smith	G	5-11	210	SO	1VL	Mullins, S.C. (Christ School)
12	Shane Phillips*	G	5-10	170	JR	HS	Wheeling, W. Va. (Wheeling Central)
13	Anthony Gill	F	6-8	235	FR	HS	Charlotte, N.C. (Charlotte Christian School)
15	Malik Cooke	F	6-6	215	RS SR	3VL	Charlotte, N.C. (Christ School)
23	Bruce Ellington	G	5-9	197	SO	1VL	Moncks Corner, S.C. (Berkeley)
24	Damontre Harris	F	6-9	226	SO	1VL	Fayetteville, N.C. (Trinity Christian)
30	Lakeem Jackson	SF	6-5	238	JR	2VL	Charlotte, N.C. (Christ School)
32	Damien Leonard	G	6-4	192	FR	HS	Greenville, S.C. (J.L. Mann)
33	RJ Slawson	F	6-8	207	SO	1VL	Charleston, S.C. (Fort Dorchester)
35	Alex Irwin*	F	6-4	170	JR	HS	Richmond, Va. (Woodberry Forest)
45	Carlton Geathers	F	6-10	250	RS FR	HS	Georgetown, S.C. (Carvers Bay)
* der	notes walk-on						

Head Coach: Darrin Horn | Assistant Coaches: Neill Berry, Mike Boynton Jr., Cypheus Bunton | Director of Basketball Operations: Justin Phelps | Strength & Conditioning Coach: Irele Oderinde | Athletic Trainer: Mark Rodger

TREND SETTING

Darrin Horn

Gamecock trends under Darrin Horn ...

- South Carolina is 22-11 when collecting at least 10 steals in a contest.
- South Carolina collected a season high 12 steals vs. Ole Miss on Jan. 28.
- The Gamecocks are 24-17 when blocking at least seven shots in a game.
- The Gamecocks average 5.1 blocks per game this season; Carolina blocked eight shots on Wednesday vs. Georgia, one shy of matching the season high of nine.
- South Carolina is 56-16 when holding its opponents under 45% shooting from the field.
- South Carolina has held 12 opponents to under 45% shooting from the field in 2011-12.
- Carolina is 32-13 when out-rebounding its opponent.
- The Gamecocks have out-rebounded 12 of 24 opponents this season, including a 43-35 mark vs. UNC.

SEASON NOTABLES

- Behind freshman forward Anthony Gill's 14-point performance, the Gamecocks earned a 69-59 victory over D-II powerhouse Kentucky Wesleyan in the lone exhibition of the season on Nov. 3. Senior forward Malik Cooke chipped in 11 points and sophomore forward RJ Slawson added 10, while collecting a team-best nine rebounds.
- South Carolina earned a 75-50 victory over Western Carolina in the season opener on Nov. 11. Freshman forward Anthony Gill paced Carolina with 14 points, while sophomore guard Brenton Williams impressed, scoring 13 points on 5-of-8 shooting from the floor, while collecting five steals.
- South Carolina first-year players (Gill, Leonard, Williams, Geathers) accounted for 36 points vs. Western Carolina on Nov. 11. Gill paced the group with 14 points.
- Carolina's 12 3-point field goal attempts versus Western Carolina ranked as the second-fewest in the Darrin Horn era. The Gamecocks have attempted just 12 on six occassions, with the previous time in a 74-61 win over Delaware State on Dec. 1, 2010. Under Horn, the fewest attempts by Carolina in a game is 10, which has happened three times.
- South Carolina sophomore guard Eric Smith tallied a career high 18 points in just 18 minutes vs. Tennessee State on Nov. 20. The Mullins, S.C., native hit 6-of-10 from the floor, including a stellar 5-of-7 from 3-point range. Smith's previous career high was nine points.
- Senior forward Malik Cooke paced the Gamecocks with 18 points against Mississippi Valley State on Nov. 22, including a stellar 10-of-12 mark from the free throw line. Both his free throws made and attempted were career highs for the Charlotte, N.C., native.
- South Carolina rallied from an 11-point deficit with 6:36 to go against MVSU, out-scoring the Delta Devils 22-7 over the final minutes for the win. The Gamecocks converted on six MVSU turnovers for 12 points down the stretch, using solid half-court pressure to force the giveaways.
- Sophomore forward RJ Slawson had a career night against top-ranked North Carolina on Nov. 25, posting career highs with 13 points, 14 rebounds and four blocks. It was the most rebounds in a game for South Carolina since Sam Muldrow collected 14 vs. Vanderbilt on Jan. 8, 2011.
- South Carolina concluded play in the Continental Tire Las Vegas Invitational with a 63-60 loss to Southern California on Nov. 26. Sophomore forward Damontre Harris led the Gamecocks with a career high 15 points in the contest
- Three Gamecocks registered season highs competing in Las Vegas. Slawson's career high 13 points vs. UNC, sophomore guard Brian Richardson's season high 12 points vs. Southern Cal, and sophomore forward Damontre Harris' career high 15 points against the Trojans.
- R-senior forward Malik Cooke tallied a game-high 21 points vs. Providence on Dec. 1, just one point shy of matching his career high.
- Sophomore guard Bruce Ellington posted the winning point on two clutch free throws with 13.0 seconds on the clock, and R-senior forward Malik Cooke sealed the win with a pair of free throws with 6.7 on the clock in a 58-55 victory at Clemson on Dec. 4. Sophomore guard Eric Smith also sank a crucial jumper with 25.9 on the clock to propel the Gamecocks to their first win at Clemson since the 2003 campaign.
- South Carolina earned its second-consecutive win with a 66-58 victory over Presbyterian on Dec. 13 at

Colonial Life Arena. Sophomore guard Bruce Ellington led three Gamecocks in double figures with 15 points on the night. It marked his best all-around performance since his return to the court from the football field, as Ellington also dished three assists and collected one steal.

- South Carolina used 54.2 percent shooting in the opening half to hold a 33-29 lead over No. 2 Ohio State at halftime on Dec. 17 at Colonial Life Arena, however, the Buckeyes rallied around a 20-point second-half effort from Deshaun Thomas to rally for a 74-66 win over the Gamecocks.
- South Carolina senior forward Malik Cooke battled through an eye injury versus No. 2 Ohio State to match a then-season high with 21 points, including an impressive 9-of-10 effort from the charity stripe in the contest. Despite only playing 13 minutes in the second half due to lengthy breaks to tend to a cut above his eye, Cooke matched freshman forward Anthony Gill for a team-best 11 points in the set, including a 7-of-8 performance from the free throw line.
- Senior forward Malik Cooke and freshman forward Anthony Gill led the Gamecocks with 14 points each in a 62-43 win over SE Louisiana on Dec. 21 in the final game before the break for the holiday. Cooke also posted team highs with three assists, two blocks and four steals.
- SE Louisiana's 26 turnovers on Dec. 21 marked the second-most by a Gamecock opponent under the direction of Darrin Horn. The most opponent giveaways under Horn was 34 by NC Central on Dec. 16, 2008. It also marked a South Carolina opponent record for turnovers in a contest.
- Paced by Bruce Ellington's season high 17 points and Damien Leonards 14 points in 16 minutes, South Carolina earned a 57-45 victory over intrastate rival Wofford on Dec. 28 at Colonial Life Arena in the first game following the break for the holiday. South Carolina hit a season high 11 3s in the contest, including five by Ellington and four from Leonard.
- Sophomore foward Damontre Harris matched his career high with five blocks vs. Wofford. At the time, his season total of 26 blocks in 12 games (2.2 per game) matches his total from last season, which he posted in 29 games (0.9 per game).
- Paced by Malik Cooke's double-double and career high 24 points, the Gamecocks earned a 72-66 victory versus intrastate foe USC Upstate on Saturday. South Carolina, without Bruce Ellington in the contest as he prepared for the Capital One Bowl in Orlando, surpassed the 70-point plateau for the first time since a 75-point performance vs. Western Carolina in the season opener.
- Sophomore guard Brenton Williams, who has played sparingly since a left knee injury on Nov. 20 vs. Tennessee State, stepped into the lineup vs. USC Upstate, playing 20 minutes and scoring 11 points vs. the Spartans. The 20 minutes for Williams marked a season high.
- South Carolina scored a season high 79 points vs. SC State on Han. 3, with redshirt-senior Malik Cooke and sophomore Damontre Harris leading the way with 11 points each. Four other Gamecocks registered at least eight points in the win, including sophomore RJ Slawson with nine points and a team high nine rebounds.
- South Carolina shot just 25% in the first half, which allowed Kentucky to hold a 34-18 lead at halftime, as the second-ranked Wildcats earned a 79-64 victory in the SEC opener for both schools at Rupp Arena on Jan. 7. Freshman guard Damien Leonard led Carolina in scoring for the first time in his career, posting 15 points, including 12 in the second half. UK's Terrence Jones led all scorers with 20 points, while Wildcat freshman forward Anthony Davis added 12 points, 10 rebounds and seven blocks.
- Another poor shooting performance in the first half for the Gamecocks, as the squad hit just 19 percent from the floor, led to Vanderbilt holding a halftime lead that it would not relinquish in the second half, as Carolina fell to 0-2 in the SEC after a 67-57 loss to the Commodores on Tuesday. Sophomore guard Bruce Ellington tallied a season high 20 points, including 18 in the second half, to lead the Gamecocks.
- Sophomore forward Damontre Harris collected the first double-double of his career with 11 points and 10 rebounds against Vanderbilt. Harris had two previous double-figure rebounding games in his career and three double-figure point games, but had never put up double-figures in the categories in the same game.
- South Carolina suffered a 79-65 loss in Columbia to No. 19 Florida on Jan. 14. The Gators had six reach double-digit points in the contest, while the Gamecocks inside duo of Anthony Gill and Damontre Harris both struggled with foul trouble throughout the game. The teams hit a combined 21 3-point baskets in the contest, with UF guard Kenny Boynton and South Carolina point guard Bruce Ellington both hitting four from beyond the arc.
- South Carolina suffered a 63-52 loss at Auburn on Jan. 21. The Gamecocks held a 28-24 lead at halftime, but poor shooting until the later part of the second half and 23 turnovers in the contest saw the Gamecocks drop the road contest. Auburn scored 28 points off of South Carolina turnovers. Sophomore forward Damontre Harris blocked a career high six shots in the game.
- South Carolina earned its first SEC victory of the season when it snapped a four-game losing streak with a 56-54 victory over Alabama at Colonial Life Arena on Wednesday. Sophomore guard Bruce Ellington's layup with 1.3 seconds on the clock propelled the Gamecocks to victory. Fifth-year senior forward Malik Cooke paced the Gamecocks with 18 points, marking the eighth time this season he has led, or shared the team lead, in scoring this season. Sophomore forward Damontre Harris and Ellington both contributed 12 points each in the win.
- Despite a game high 17 points from senior forward Malik Cooke, South Carolina suffered

- a 66-62 loss at Ole Miss last Saturday. The game was close throughout, as neither team led by more than seven points in the second half. Ole Miss' Terrance Henry hit a 3 with 17.5 on the clock which gave the Rebels the deciding four-point advantage. Sophomore forward Damontre Harris played just 16 minutes due to foul trouble.
- South Carolina's 12 steals vs. Ole Miss marked a season high.
- South Carolina was unable to overcome a first-half double-digit deficit in a 74-66 loss at No. 12/11 Florida on Thursday night in Gainesville. Sophomore forward Damontre Harris had an impressive night, matching a career high with six blocks, while adding 12 points and a team-best nine rebounds. Sophomore guard Bruce Ellington led Carolina with 15 points.
- South Carolina suffered an 86-52 loss to No. 1/1 Kentucky last Saturday. It was the second contest between the two schools this SEC season. Freshman guard Damien Leonard led the Gamecocks with a season high 19 points, hitting seven shots, including four from 3-point range. Sophomore forward Damontre Harris, in foul trouble early with three in the first nine minutes, blocked four shots, while senior forward Malik Cooke tallied three. Freshman forward Anthony Davis paced the Wildcats with 22 points and eight blocks.
- The Gamecocks suffered a 69-57 loss at Tennessee on Wednesday in SEC play. Sophomore forward RJ Slawson earned the first start of his career in the contest. Slawson posted 11 points, while the squad was led by sophomore guard Bruce Ellington's 12 points, season high six assists and two steals. South Carolina struggled from the floor, hitting just 33.9 percent of its attempts, however, the Gamecocks were solid from 3-point range, hitting 7-of-16 (43.8%).
- South Carolina suffered a 76-65 loss at Arkansas last Saturday in the final game of a stretch where Carolina played four out of five games on the road. A near eight-minute scoring drought that spanned the end of the first half and beginning of the second saw the Gamecocks trail by as many as 23 in the contest. However, a late 16-0 run with under six minutes to play saw Carolina climb to within seven points of the Razorbacks lead, but Arkansas closed the contest with solid free throw shooting to claim the win. Sophomore forward Damontre Harris led Carolina with 12 points.

HEAD COACH DARRIN HORN

Darrin Horn is in his fourth season in Columbia with a career record of 171-105, including a 60-57 mark at South Carolina. Darrin Horn-led teams are 80-57 all-time in league play. Horn led Carolina to a 10-6 record in SEC action during his first year in Columbia, a 6-10 mark in his second and one of the youngest teams in the nation to a 5-11 mark in 2011. Horn led Carolina to one of the most celebrated seasons of its 21-year participation in the SEC during the 2009 campaign, as the squad captured the 2009 SEC Eastern Division Co-Championship and won double-digit league games for the first time since the 1998 campaign. His 2010 squad earned upset wins over No. 1 Kentucky and No. 13/19 Vanderbilt.

COOKE PARTICIPATES IN DECEMBER GRADUATION

University of South Carolina redshirt-senior forward Malik Cooke took part in December graduation ceremonies on Dec. 12 at Colonial Life Arena, earning his degree in sociology. Cooke, a native of Charlotte, N.C., joins a list of student-athletes with academic success under head coach Darrin Horn, as every player who has completed his eligibility under Horn, both at South Carolina and Western Kentucky, has earned his degree.

NON-CONFERENCE SCHEDULE

Contests against at least five teams that competed in the 2011 NCAA Tournament highlight the 2011-12 South Carolina men's basketball non-conference schedule. South Carolina will host 11 non-conference contests at Colonial Life Arena, including one exhibition, the first two rounds of the Las Vegas Invitational, Providence in the Big East/SEC Challenge and Big Ten powerhouse Ohio State. The Gamecocks will face at least six teams that compiled 18 or more wins last season, including North Carolina, Southern California or UNLV, Clemson, Ohio State and Wofford, which all advanced to the NCAA Tournament. South Carolina is slated to face five BCS schools during the coming non-conference portion of the schedule

HAUGHTON SIGNS WITH GAMECOCKS

South Carolina head men's basketball coach Darrin Horn announced on Nov. 9 the signing of Tyrone Haughton to a National Letter of Intent to attend South Carolina and join the men's basketball squad beginning with the 2012-13 season. Below is his bio information:

Tyrone Haughton - 6-10 - 195 - Miami, Fla. - Dr. Michael M. Krop High School

Solid under the basket, physical presence defensively ... Excellent shot blocker and rebounder ... Rated the No. 24 center according to ESPN.com ... Averaged 11 points, 12 rebounds and six blocks per game as a junior for coach Shakey Rodriguez at Dr. Krop High School, a Florida high school basketball powerhouse Shot 62 percent from the field as a junior ... Named an All-Miami City honoree following 2010-11 campaign ... Chose South Carolina over UCONN, Alabama and Virginia Tech among others.

LAST SEASON VS. LSU

GAME 20 - SOUTH CAROLINA 64 - LSU 56

BATON ROUGE, LA. - FEB. 2, 2011

BATON ROUGE, La. - (AP) Bruce Ellington scored 20 points and South Carolina snapped a two-game skid with a 64-56 victory over LSU on Wednesday night that sent the Tigers to their fifth straight loss.

Malik Cooke added 12 points for the Gamecocks (13-7, 4-3 Southeastern Conference), who never trailed and led by as many as 13 before holding off a late LSU comeback bid by allowing only three points over the final 3:52.

Andre Stringer scored 19 points for LSU (10-12, 2-5), while Garrett Green added 12 points and nine rebounds. Malcolm White added 10 points, but the Tigers shot only 35.3 percent (18 of 51) and had six shots blocked, including four by Sam Muldrow

South Carolina led by only four points at halftime but quickly widened the margin to 36-27 when Ellington opened the second half with a 3 and Ramon Galloway added a jumper.

The lead hovered around double digits for much of the second half and grew to 57-44 after Galloway's 3 from the right wing was followed by Damontre Harris' follow-up dunk with 7:23 to go.

LSU made one last bid to get back into it with a 9-0 run ignited by White's inside basket as he was fouled. Ralston Turner added a jumper and Aaron Dotson a 3-pointer from the corner during the surge. Then Stringer's driving layup, set up by a flamboyant crossover dribble, capped the surge that pulled LSU to 57-53 and brought the crowd to its feet with 3:52 left in the game.

Soon after, however, Turner fouled out and South Carolina began to pull away again when Ellington hit a clutch pull-up jumper and Muldrow scored inside to make it 61-53 with 2 minutes to play. LSU never threatened after that.

South Carolina led by as many as nine in the first half when Brian Richardson hit a 3 with 3:56 to go. Stringer responded with a 3, then Dotson hit a jumper and Stringer added a free throw to pull LSU as close as 26-23, but the first of Ellington's three 3-pointers put the Gamecocks back up by six.

LSU closed the half with Green's free throws to pull to 31-27, but would not get closer than four points for the rest of the way.

Official Basketball Box Score -- Game Totals -- Final Statistics South Carolina vs LSU 02/02/11 7:00 PM at PMAC (Baton Rouge, LA) South Carolina 64 · 13-7 (4-3) Rebounds A TO Blk Player FG-FGA FG-FGA FT-FTA Off Def Tot PF TP HARRIS, Damontre JACKSON, Lakeem 0-0 0 4 1 0 0 1-6 MULDROW, Sam 2-6 0-0 2-2 2 3 26 GALLOWAY, Ramon 4-7 1-3 0-0 5 27 ELLINGTON, Bruce 6-17 2 RICHARDSON, Brian 3-5 2-4 0-0 0 0 0 2 0 0 1 0 15 SMITH, Eric 0-0 0-0 0-0 0 0 0 3 0 0 0 11 COOKE, Malik 2 4-5 0-1 0-0 JEFFERSON, Johndre 0-0 0-0 2 0 0 0 0 0 0 0 33 SLAWSON, RJ 0-0 0-0 0-0 1 Team 22-50 6-16 34 21 200 2nd half: 13-28 Game: 22-50 Game: 3FG % 1st Half: 2-7 28.6% FT % 1st Half: 11-12 91.7% 4-9 3-5 6-16 14-17 2nd half: 60.0% Game: 82.4% LSU 56 · 10-12 (2-5) 3-Ptr Rebounds FG-FGA FG-FGA FT-FTA Off Def Tot PF TP Player A TO Blk Stl GREEN, Garrett 0 WHITE Malcolm 5-11 0-0 0-1 10 0 DERENBECKER, Matt 0-0 STRINGER, Andre 2 TURNER, Ralston 1-5 0-1 0-0 0 2 2 0 0 16 0 2 0 0 0 BASS, Chris 0-1 0-0 0-0 1 15 6 LUDWIG, Eddie 0-0 3 1-3 0-0 0 0 0 19 3 0 WARREN, Storm 0-0 0-1 0-0 1 0 0 DOTSON, Aaron 3-8 1-3 3 4 2 3 0 31 Team 18-51 200 19 33 18 56 5 14 2nd half: 10-26 3FG % 1st Half: 2-9 22.2% 2nd half: 3-9 33.3% Game: 5-18 FT % 1st Half: 9-14 64.3% 2nd half: 6-8 Officials: J.B. Caldwell, Ron Groover, Karl Hess Technical fouls: South Carolina-None. LSU-None. Attendance: 7311 1st 2nd Total Score by periods South Carolina 31 33

ast FG - SC 2nd-02:00, LSU 2nd-04:14. argest lead - SC by 13 2nd-07:23, LSU None

HORN VS. RANKED OPPONENTS

■ Following South Carolina's loss to No. 1 Kentucky on Feb. 4, 2012, South Carolina head coach Darrin Horn holds a 7-23 overall record in his career against ranked opponents. Horn is 6-19 in games against ranked opponents at the helm of the Gamecock program. His victory over Drake and loss to UCLA both came during Western Kentucky's Sweet 16 run in the NCAA Tournament during the 2007-08 season.

Opponent	Date	Result
No. 1 Florida	Nov. 24, 2006	L, 68-101
No. 14 Gonzaga	Nov. 22, 2007	L, 71-74
No. 11 Tennessee	Dec. 15, 2007	L, 82-88
No. 14 Drake	March 21, 2008	W, 101-99
No. 3 UCLA	March 27, 2008	L, 78-88
No. 20 Clemson	Dec. 30, 2008	L, 87-98
No. 19 Baylor	Jan. 2, 2009	W, 85-84
No. 24 Tennessee	Jan. 17, 2009	L, 79-82
No. 24 Florida	Jan. 21, 2009	W, 70-69
No. 24 Kentucky	Jan. 31, 2009	W, 78-77
No. 18 Clemson	Dec. 6, 2009	L, 72-61
No. 22 Ole Miss	Jan. 20, 2010	L, 57-66
No. 1 Kentucky	Jan. 26, 2010	W, 68-62
No. 14 Tennessee	Feb. 6, 2010	L, 53-79
No. 20/18 Tennessee	Feb. 20, 2010	L, 55-63
No. 2 Kentucky	Feb. 25, 2010	L, 61-82
No. 13/19 Vanderbilt	March 6, 2010	W, 77-73
No. 2/2 Michigan State	Nov. 16, 2010	L, 73-82
No. 2/2 Ohio State	Dec. 18, 2010	L, 57-79
No. 22/24 Vanderbilt	Jan. 8, 2011	W, 83-75 (OT)
No. 12/12 Kentucky	Jan. 22, 2011	L, 58-67
No. 23/24 Vanderbilt	Feb. 5, 2011	L, 60-78
No. 17/19 Florida	Feb. 9, 2011	L, 60-79
No. 22/22 Kentucky	Feb. 19, 2011	L, 59-90
No. 1/1 North Carolina	Nov. 25, 2011	L, 62-87
No. 2/2 Ohio State	Dec. 17, 2011	L, 74-66
No. 2/2 Kentucky	Jan. 7, 2012	L, 79-64
No. 19/19 Florida	Jan. 14, 2012	L, 79-65
No. 12/11 Florida	Feb. 2, 2012	L, 74-66
No. 1/1 Kentucky	Feb. 4, 2012	L, 86-52
Totals		7-23

TV/RADIO SPOT CHART



#1

BRENTON
WILLIAMS
So. - G - 5-11 - 172
Kissimmee, Fla.
Santa Fe College



BRIAN
RICHARDSON
So. - G - 6-4 - 171
Wilson, N.C.
Greenfield School




ERIC SMITH So. - G - 5-11 - 210 Mullins, S.C. Christ School



#13 ANTHONY
GILL
Fr. - F - 6-8 - 235
Charlotte, N.C.
Charlotte Christian



#15 MALIK COOKE
R-Sr. - F - 6-6 - 215
Charlotte, N.C.
Nevada



BRUCE ELLINGTON So. - G - 5-9 - 197 Moncks Corner, S.C. Berkeley



DAMONTRE HARRIS
So. - F - 6-9 - 226
Fayetteville, N.C.
Trinity Christian



JACKSON
Jr. - F - 6-5 - 238
Charlotte, N.C.
Christ School



#32 DAMIEN LEONARD Fr. - G - 6-4 - 192 Greenville, S.C. J.L. Mann



#33

RJ SLAWSON So. - F - 6-8 - 207 Charleston, S.C. Fort Dorchester



#45 CARLTON GEATHERS
R-Fr. - F - 6-10 - 250
Georgetown, S.C.
Carvers Bay



DARRIN HORN Head Coach



NEILL BERRYAssistant Coach



MIKE BOYNTON JR. Assistant Coach



CYPHEUS BUNTONAssistant Coach



JUSTIN PHELPSDirector of Operations

At home 9-6 On the road 1-7 At neutral sites 0-2 In overtime 0-0 vs. Top 25 team 0-6 vs. Top 10 team 0-4 vs. Top 3 team 0-4 Leading at half 7-3 Trailing at half 7-3 Trailing at half 0-0 Shooting 50% or better 3-1 Shooting between 39-49% 4-9 Shooting between 39-49% 4-9 Shooting best than 39% 3-5 Opp. shooting both even 39-49% 4-7 Opp. shooting less than 39% 3-5 Opp. shooting best than 39% 3-5 Opp. shooting best han 39% 3-5 Opp. shooting best than 39% 3-5 Opp. shooting best han 39% 3-6 Opp. shooting best han 39% 3-7 Opp. shooting best han 39% 3-6 Opp. shooting best han 39% 3-7 Opp. bench scores/equals more 3-14 Bench out-scores opp. bench 3-9 Opp. bench scores/equals more 3-14 Bench out-scores opp. bench 3-9 Opp. bench scores/equals more 3-6 Having acqual/less Tos than opp. 3-6 Unique acqual/less Tos than opp. 3-7 Having equal/less Tos than opp. 3-7 Having equal/less fos than opp. 3-7 Having equal/less points off TOs than opp. 3-7 Having equal/less points off TOs than opp. 3-8 Scoring equal/less points off TOs than opp. 3-8 Scoring equal/less points off TOs than opp. 3-10 Scoring more points in paint than opp. 3-8 Scoring equal/less points off TOs than opp. 3-10 Scoring more points in paint than opp. 3-8 Scoring equal/less for beak points than opp. 3-7 Scoring more points off TOs than opp. 3-7 Scoring equal/less for beak points than opp. 3-7 Scoring equal/less for beak points than opp. 3-7 Scoring equal/less for beak points than opp. 3-9 Scoring equal/less for beak points of than opp. 3-10 Scorin	GAMECOCKS RECORD WHEN	
On the road 1.7 At neutral sites 0.2 In overtime 0.0 vs. Top 25 team 0.6 vs. Top 10 team 0.4 vs. Top 10 team 0.4 Leading at half 7.3 Trailing at half 3-12 Tied at half 0.0 Shooting 50% or better 3-1 Shooting between 39-49% 4-9 Shooting less than 39% 3-5 Opp. shooting between 39-49% 4-7 Opp. shoting sever then/equal to opp. 7-2 Shooting worse then/equal to opp. 3-13 Starters out-score opp. starters 5-1 Opp. starters score/equal more 5-14 Bench out-scores opp. bench 7-9 Opp. bench scores/equals more 3-6 Having equal/less For Stan opp. 6-2	GAMEGOORS RECORD WHEN	
At neutral sites	At home	9-6
In overtime	On the road	
vs. Top 25 team 0-6 vs. Top 10 team 0-4 vs. Top 3 team 0-4 Leading at half 7-3 Trailing at half 3-12 Tida thalf 0-0 Shooting 50% or better 3-1 Shooting between 39-49% 4-9 Shooting between 39-49% 4-9 Opp. shooting between 39-49% 4-7 Opp. shooting between 39-49% 4-7 Opp. shooting between 39-49% 4-7 Opp. shooting betwer an 39-49% 4-7 Opp. shooting betwer an 39-49% 4-7 Opp. shooting betwer than opp. 7-2 Shooting worse then/equal to opp. 7-2 Shooting worse then/equal to opp. 3-13 Starters out-score opp. starters 5-1 Opp. starters score/equal more 5-14 Bench out-scores opp. bench 7-9 Opp. bench scores/equals more 3-6 Having more FTs than opp. 4-13 Having equal/less To than opp. 3-6 Having equal/less To sthan opp. 5-7 Having equal/less To sthan opp		
vs. Top 10 team 0-4 vs. Top 3 team 0-4 Leading at half 7-3 Trailing at half 3-12 Trailing at half 3-12 Trailing at half 0-0 Shooting 50% or better 3-1 Shooting less than 39% 3-5 Opp. shooting less than 39% 4-7 Opp. shooting less than 39% 4-7 Opp. shooting less than 39% 6-0 Shooting better than opp. 7-2 Shooting better than opp. 7-2 Shooting better than opp. 3-13 Starters core opp. starters 5-1 Opp. starters score/equal more 5-1 Dpp. starters score/equal more 3-6 Having equal/less FTs than opp. 4-13 Having equal/less FTs than opp. 4-13 Having equal/less FTs than opp. 4-13 Having equal/less For than opp. 5-8 Having equal/less For than opp. 5-8 Having equal/less rebounds than opp. 5-8 Having 15 or more assists 1-1 Having 16 or more assists		
vs. Top 3 team 0-4 Leading at half 7-3 Trailing at half 3-12 Tied at half 0-0 Shooting 50% or better 3-1 Shooting less than 39% 4-9 Shooting less than 39% 3-5 Opp. shooting between 39-49% 4-7 Opp. shooting better than opp. 7-2 Shooting worse then/equal to opp. 3-13 Starters out-score opp. starters 5-1 Opp. starters score/equal more 5-14 Bench out-scores opp. bench 7-9 Opp. bench scores/equals more 3-6 Having equal/less Tos than opp. 4-2 Having equal/less Tos than opp. 4-2 Having equal/less Tos than opp. 8-7 Having equal/less Tos than opp. 5-7 Having equal/less Tos than opp. 5-8 Making 6 or more 3FGs 4-12 Having less than 15 assists 9-14 Scoring		
Leading at half 7-3 Trailing at half 3-12 Tied at half 0-0 Shooting 50% or better 3-1 Shooting between 39-49% 4-9 Shooting best han 39% 3-5 Opp. shooting between 39-49% 4-7 Opp. shooting between 39-49% 4-7 Opp. shooting between 39-49% 4-7 Opp. shooting betwer han opp. 7-2 Shooting worse then/equal to opp. 3-13 Starters out-score opp. starters 5-1 Opp. starters score/equal more 5-14 Bench out-scores opp. bench 7-9 Opp. bench scores/equals more 3-6 Having equal/less FTs than opp. 4-2 Having equal/less FTs than opp. 4-3 Having equal/less FTs than opp. 2-3 Having equal/less FTs than opp. 5-7 Having equal/less rebounds than opp. 5-7 Having equal/less rebounds than opp. 5-8 Making 6 or more 3FGs 4-12 Having 15 or more assists 1-1 Having equal/less points in paint than opp. 5-8	vs. 10p 10 team	
Trailing at half 3-12 Tied at half 0-0 Shooting 50% or better 3-1 Shooting between 39-49% 4-9 Shooting less than 39% 3-5 Opp. shooting between 39-49% 4-7 Opp. shooting between 39-49% 4-7 Opp. shooting less than 39% 6-0 Shooting better than opp. 7-2 Shooting better than opp. 7-2 Shooting better than opp. 3-13 Starters core-copp. starters 5-1 Opp. starters score/equal more 5-14 Bench out-scores opp. bench 7-9 Opp. bench scores/equals more 3-6 Having equal/less FTs than opp. 6-2 Having equal/less FTs than opp. 8-7 Having equal/less FTs than opp. 5-7 Having equal/less TOs than opp. 5-7 Having equal/less TOs than opp. 5-8 Making 6 or more 3FGs 4-12 Having less than 15 assists 9-1 Scoring equal/less points in paint than opp. 7-6 Scoring equal/less points off TOs than opp. 7-6		
Tied at half 0-0 Shooting 50% or better 3-1 Shooting between 39-49% 4-9 Shooting less than 39% 3-5 Opp. shooting 50% or better 0-8 Opp. shooting between 39-49% 4-7 Opp. shooting better than opp. 7-2 Shooting better than opp. 7-2 Shooting worse then/equal to opp. 3-13 Starters out-score opp. starters 5-1 Opp. starters score/equal more 5-14 Bench out-scores opp. bench 7-9 Opp. bench scores/equals more 3-6 Having more FTs than opp. 4-2 Having equal/less FTs than opp. 4-13 Have more TOs than opp. 2-8 Having equal/less FTs than opp. 5-7 Having equal/less rebounds than opp. 5-7 Having equal/less rebounds than opp. 5-8 Making 6 or more 3FGs 4-12 Having equal/less promote assists 1-1 Having 15 or more assists 1-1 Having 15 or more assists 9-1 Scoring equal/less points off TOs than opp. <t< td=""><td></td><td></td></t<>		
Shooting between 39-49% 3-5 Shooting less than 39% 3-5 Opp. shooting 50% or better 0-8 Opp. shooting between 39-49% 4-7 Opp. shooting between 39-49% 6-0 Shooting better than opp. 7-2 Shooting better than opp. 3-13 Starters out-score opp. starters 5-1 Opp. starters score/equal more 5-14 Bench out-scores opp. bench 7-9 Opp. bench scores/equal more 3-6 Having equal/less FTs than opp. 6-2 Having equal/less FTs than opp. 4-13 Have more TOs than opp. 2-8 Having equal/less TOs than opp. 3-7 Having equal/less TOs than opp. 3-7 Having equal/less TOs than opp. 3-7 Having equal/less rebounds than opp. 5-7 Having equal/less rebounds than opp. 5-7 Having equal/less rebounds than opp. 5-8 Making 6 or more 3FGs 4-12 Having less than 15 assists 9-14 Scoring equal/less points in paint than opp. 8-4 Scoring equal/less points in paint than opp. 3-10 Scoring equal/less points off TOs than opp. 3-10 Scoring more Points off TOs than opp. 3-10 Scoring more Points off TOs than opp. 3-5 Scoring equal/less 2nd-chance points than opp. 5-8 Scoring equal/less fast break points than opp. 3-5 Scoring equal/less fast break points than opp. 3-5 Scoring equal/less fast break points than opp. 3-5 Scoring more fast break points than opp. 3-5 Scoring more fast break points than opp. 3-5 Playing in November 2-4 Playing in November 2-4 Playing in January 2-5 Playing in January 3-7 Playing on Sunday 1-1 Playing on Tebruary 1-4 Playing on Sunday 1-1 Playing on Tebruary 1-4 Playing on Sunday 1-1 Playing on Tebruary 1-4 Playing on Tebruary 1-4 Playing on Sunday 1-1 Playing on Tebruary 1-4 Playing on Tebruary 1-4 Playing on Tebruary 1-4 Playing on Tebruary 1-4 Playing on Sunday 1-1 Playing on Tebruary 1-4 Pla		0-0
Shooting less than 39% 3-5 Opp. shooting 50% or better 0-8 Opp. shooting between 39-49% 4-7 Opp. shooting between 39-49% 6-0 Shooting better than opp. 7-2 Shooting worse then/equal to opp. 3-13 Starters out-score opp. starters 5-1 Opp. starters score/equal more 5-14 Bench out-scores opp. bench 7-9 Opp. bench scores/equal more 3-6 Having equal/less FTs than opp. 6-2 Having equal/less FTs than opp. 4-13 Have more TOs than opp. 2-8 Having equal/less TOs than opp. 3-7 Having more rebounds than opp. 3-7 Having more rebounds than opp. 5-7 Having equal/less rebounds than opp. 5-7 Having equal/less rebounds than opp. 5-8 Making 6 or more 3FGs 4-12 Having less than 15 assists 9-14 Score more points in paint than opp. 8-4 Scoring equal/less points off TOs than opp. 7-6 Scoring equal/less points off TOs than opp. 7-6 Scoring equal/less 2nd-chance points than opp. 5-8 Scoring equal/less 2nd-chance points than opp. 5-7 Scoring equal/less 2nd-chance points than opp. 5-8 Scoring equal/less 2nd-chance points than opp. 5-7 Scoring more 2nd-chance points than opp. 5-8 Scoring equal/less fast break points than opp. 5-7 Scoring more fast break points than opp. 5-7 Scoring more fast break points than opp. 5-7 Scoring more fast break points than opp. 3-5 Scoring equal/less fast break points than opp. 3-5 Scoring opp. 3-5 Scoring opp. 4-2 Playing in November 2-4 Playing in November 2-4 Playing in January 2-5 Playing in February 1-4 Playing in March 0-0 Playing on a Wednesday 1-1 Playing on a Wednesday 1-1 Playing on a Truesday 1-2 Playing on a Truesday 1-1 Playing on a Tousday 1-1 Playing on a Sourday 1-1 Playing on a Firiday 1-1 Playing on a Tousday 1-1 Playing on a Firiday 1-1 Playing		
Opp. shooting 50% or better 0-8 Opp. shooting between 39-49% 4-7 Opp. shooting less than 39% 6-0 Shooting better than opp. 7-2 Shooting worse then/equal to opp. 3-13 Starters out-score opp. starters 5-1 Opp. starters score/equal more 5-14 Bench out-scores opp. bench 7-9 Opp. bench scores/equals more 3-6 Having equal/less FTs than opp. 4-13 Having equal/less FTs than opp. 4-13 Having equal/less FTs than opp. 2-8 Having equal/less Tob than opp. 5-7 Having equal/less rebounds than opp. 5-7 Having equal/less rebounds than opp. 5-8 Making 6 or more 3FGs 4-12 Having 15 or more assists 1-1 Having less than 15 assists 9-14 Scoring equal/less points in paint than opp. 2-12 Scoring equal/less points off TOs than opp. 7-6 Scoring equal/less points off TOs than opp. 7-6 Scoring equal/less fast break points than opp. 5-7 Scoring equal/less fast break points		
Opp. shooting between 39-49% 4-7 Opp. shooting less than 39% 6-0 Shooting better than opp. 3-13 Starters out-score opp. starters 5-1 Opp. starters score/equal more 5-14 Bench out-scores opp. bench 7-9 Opp. bench scores/equals more 3-6 Having more FTs than opp. 6-2 Having equal/less FTs than opp. 4-13 Have more TOs than opp. 8-7 Having equal/less TOs than opp. 8-7 Having equal/less TOs than opp. 5-7 Having equal/less rebounds than opp. 5-8 Making 6 or more 3FGs 4-12 Having less than 15 assists 9-14 Scoring equal/less points in paint than opp. 8-4 Scoring equal/less points in paint than opp. 8-4 Scoring equal/less points off TOs than opp. 7-6 Scoring equal/less 2nd-chance points than opp. 5-8 Scoring equal/less 2nd-chance points than opp. 5-7 Scoring equal/less 2nd-chance points than opp. 5-7 Scoring equal/less fast break points than opp. 5-7 Scoring equal/less fast break points than opp. 5-7		
Opp. shooting less than 39% Shooting better than opp. 7-2 Shooting worse then/equal to opp. 3-13 Starters out-score opp. starters 5-1 Opp. starters score/equal more 5-14 Bench out-scores opp. bench 7-9 Opp. bench scores/equals more Having equal/less FTs than opp. 6-2 Having equal/less FTs than opp. 4-13 Have more TOs than opp. 4-14 Having equal/less TOs than opp. 8-7 Having equal/less rebounds than opp. 5-7 Having equal/less rebounds than opp. 5-8 Making 6 or more 3FGs 4-12 Having less than 15 assists 9-14 Score more points in paint than opp. 8-4 Scoring equal/less points off TOs than opp. 8-5 Scoring equal/less points off TOs than opp. 8-6 Scoring equal/less 2nd-chance points than opp. 8-7 Scoring equal/less 2nd-chance points than opp. 8-8 Scoring equal/less 2nd-chance points than opp. 8-7 Scoring equal/less fast break points than opp. 8-8 Scoring equal/less fast break points than opp. 8-9 Scoring equal/less fast break points than opp. 8-7 Scoring equal/less fast break points than opp. 8-8 Scoring equal/less fast break points than opp. 8-9 Scoring equal/less f		
Shooting better than opp. Shooting worse then/equal to opp. 3-13 Starters out-score opp. starters Opp. starters score/equal more 5-14 Bench out-scores opp. bench 7-9 Opp. bench scores/equals more Having more FTs than opp. 4-13 Have more TOs than opp. 4-13 Have more TOs than opp. 4-14 Having equal/less TOs than opp. 4-15 Having equal/less TOs than opp. 5-7 Having equal/less rebounds than opp. 5-8 Making 6 or more 3FGs 4-12 Having 15 or more assists 1-1 Having less than 15 assists 9-14 Score more points in paint than opp. 8-4 Scoring equal/less points off TOs than opp. 7-6 Scoring equal/less points off TOs than opp. 7-6 Scoring equal/less 2nd-chance points than opp. 5-8 Scoring equal/less fast break points than opp. 5-8 Scoring equal/less fast break points than opp. 5-7 Scoring equal/less fast break points than opp. 7-10 Wearing Garnet uniforms 9-4 Wearing Garnet uniforms 0-4 Wearing Gary Uniforms 1-4 Wearing Gray Uniforms 1-4 Playing in November Playing in November Playing a night-game Playing on live TV Playing in February Playing in February Playing an afford Playing on a Monday Playing on a Monday Playing on a Truesday 1-1 Playing on a Truesday 1-2 Playing on a Saturday 3-2 Playing in between 11-20 4-2 Margin is between 11-20 4-2 Scoring 90-99 points 5-0 Scoring 90-99 points 0-0 Scoring 90-99 points 0-0		
Shooting worse then/equal to opp. 3-13 Starters out-score opp. starters 5-1 Opp. starters score/equal more 5-14 Bench out-scores opp. bench 7-9 Opp. bench scores/equals more 3-6 Having more FTs than opp. 6-2 Having equal/less FTs than opp. 4-13 Have more TOs than opp. 2-8 Having equal/less TOs than opp. 3-7 Having equal/less TOs than opp. 5-7 Having equal/less TOs than opp. 5-7 Having equal/less rebounds than opp. 5-7 Having equal/less rebounds than opp. 5-7 Having equal/less rebounds than opp. 5-8 Making 6 or more 3FGs 4-12 Having 15 or more assists 1-1 Having less than 15 assists 9-14 Scoring equal/less points in paint than opp. 8-4 Scoring equal/less points in paint than opp. 7-6 Scoring equal/less points off TOs than opp. 7-6 Scoring equal/less points off TOs than opp. 3-10 Scoring equal/less points off TOs than opp. 5-7 Scoring equal/less 2nd-chance points than opp. 5-7 Scoring equal/less 2nd-chance points than opp. 5-7 Scoring equal/less 2nd-chance points than opp. 5-7 Scoring equal/less fast break points than opp. 7-10 Wearing White uniforms 9-4 Wearing Garnet uniforms 9-4 Wearing Garnet uniforms 9-4 Wearing Gary Uniforms 1-4 Wearing In January 9-15 Playing in November 9-1 Playing in January 9-15 Playing in February 1-1 Playing in March 0-0 Playing a day-game 8-10 Playing on a Wednesday 1-1 Playing on a Tuesday 1-1 Playing in between 11-20 2-5 Margin is between 6-10 1-4 Margin is between 6-10 1-4 Margin is between 11-20 2-5 Scoring 90-99 points 0-0 Scoring 90-99 points 0-0		
Starters out-score opp. starters Opp. starters score/equal more 5-14 Bench out-scores opp. bench Opp. bench scores/equals more 3-6 Having more FTs than opp. 6-2 Having equal/less FTs than opp. 4-13 Have more TOs than opp. 4-13 Having equal/less TOs than opp. 5-7 Having equal/less TOs than opp. 5-8 Having equal/less rebounds than opp. 5-8 Having equal/less rebounds than opp. 5-8 Having equal/less rebounds than opp. 5-9 Having equal/less rebounds than opp. 5-1 Having equal/less rebounds than opp. 5-8 Having equal/less rebounds than opp. 5-9 Having equal/less rebounds than opp. 5-1 Having equal/less rebounds than opp. 5-8 Having equal/less rebounds than opp. 5-9 Having equal/less presses equal than opp. 5-9 Scoring equal/less points in paint than opp. 5-1 Scoring equal/less points off TOs than opp. 5-1 Scoring equal/less points off TOs than opp. 5-7 Scoring equal/less points off TOs than opp. 5-7 Scoring equal/less 2nd-chance points than opp. 5-7 Scoring equal/less 2nd-chance points than opp. 5-7 Scoring equal/less fast break points than opp. 5-7 Scoring equal/less fast break points than opp. 5-7 Scoring equal/less fast break points than opp. 7-10 Wearing March poly Haying on live TV Playing in Informs 1-4 Wearing Gray Uniforms 1-4 Playing in December Playing in January 1-5 Playing in January 1-6 Playing a day-game 1-7 Playing on a Monday 1-1 Playing on a Monday 1-1 Playing on a Tuesday 1-1 Playing on a Tuesday 1-1 Playing on a Thursday 1-2 Playing on a Friday 1-1 Playing on a Saturday 3-2 Playing on a Friday 1-1 Playing in between 6-10 1-4 Margin is between 6-10 1-6 1-7 Scoring 90-99 points 1-0 S		
Opp. starters score/equal more 5-14 Bench out-scores opp. bench 7-9 Opp. bench scores/equals more 3-6 Having more FTs than opp. 6-2 Having equal/less FTs than opp. 2-8 Having equal/less TOs than opp. 8-7 Having more rebounds than opp. 5-7 Having equal/less rebounds than opp. 5-8 Making 6 or more 3FGs 4-12 Having less than 15 assists 9-14 Scor more points in paint than opp. 8-4 Scoring equal/less points in paint than opp. 8-4 Scoring equal/less points off TOs than opp. 7-6 Scoring more points off TOs than opp. 7-6 Scoring more 2nd-chance points than opp. 5-8 Scoring equal/less points off TOs than opp. 5-8 Scoring equal/less start break points than opp. 5-7 Scoring equal/less tast break points than opp. 5-7 Scoring equal/less fast break points than opp. 3-5 Scoring garaet uniforms 9-4 Wearing Black uniforms 9-4 Wearing Black uniforms 0-4 Wearing Black uniforms 0-3 Playing in No		
Opp. bench scores/equals more3-6Having more FTs than opp.6-2Having equal/less FTs than opp.4-13Have more TOs than opp.2-8Having equal/less TOs than opp.5-7Having equal/less rebounds than opp.5-7Having more rebounds than opp.5-8Making 6 or more 3FGs4-12Having 15 or more assists1-1Having less than 15 assists9-14Score more points in paint than opp.8-4Scoring equal/less points in paint than opp.2-12Scoring more Points off TOs than opp.7-6Scoring equal/less points off TOs than opp.3-10Scoring equal/less 2nd-chance points than opp.5-8Scoring equal/less 2nd-chance points than opp.5-7Scoring equal/less fast break points than opp.3-5Scoring equal/less fast break points than opp.3-5Scoring equal/less fast break points than opp.3-6Wearing Black uniforms0-4Wearing Garnet uniforms0-4Wearing Gray Uniforms0-3Playing in November2-4Playing in January2-5Playing in January2-5Playing in February1-4Playing on Sunday1-1Playing on Sunday1-1Playing on a Wednesday4-1Playing on a Thursday0-0Playing on a Friday1-1Playing on a Saturday1-8Scoring 59 points or less4-4Margin is between 6-101-4Margin is between 6-101-		5-14
Having more FTs than opp. Having equal/less FTs than opp. Having equal/less FTs than opp. Having equal/less TOs than opp. Having equal/less TOs than opp. Having equal/less TOs than opp. F-7 Having equal/less TOs than opp. Making 6 or more 3FGs Having equal/less rebounds than opp. F-8 Making 6 or more 3FGs Having less than 15 assists J-1 Having less than 15 assists Scoring equal/less points in paint than opp. Scoring equal/less points off TOs than opp. T-6 Scoring equal/less points off TOs than opp. Scoring equal/less 2nd-chance points than opp. Scoring equal/less fast break points than opp. T-7 Scoring equal/less fast break points than opp. Scoring equal/less fast break points than opp. T-10 Wearing White uniforms Wearing Garnet uniforms Uearing Gray Uniforms J-4 Wearing Gray Uniforms J-4 Wearing In December Playing in November Playing in November Playing in February Playing in February Playing in February Playing on Sunday J-1 Playing on Sunday J-1 Playing on a Touesday Playing on a Touesday Playing on a Thursday J-1 Playing on a Friday Playing on a Friday Playing in sebtween 6-10 Margin is between 6-10 Margin is between 6-10 Margin is between 11-20 Margin is more than 20 Scoring 90-99 points J-8 Scoring 90-99 points J-8 Scoring 90-99 points J-8 Scoring 90-99 points	Bench out-scores opp. bench	
Having equal/less FTs than opp. Having equal/less TOs than opp. Having equal/less TOs than opp. Having equal/less Tos than opp. 5-7 Having equal/less rebounds than opp. 5-8 Making 6 or more 3FGs 4-12 Having 15 or more assists 1-1 Having less than 15 assists 9-14 Score more points in paint than opp. 8-4 Scoring equal/less points in paint than opp. 7-6 Scoring equal/less points off TOs than opp. 7-6 Scoring equal/less points off TOs than opp. 7-6 Scoring equal/less 2nd-chance points than opp. 5-8 Scoring equal/less 2nd-chance points than opp. 5-7 Scoring equal/less 2nd-chance points than opp. 5-7 Scoring equal/less 2nd-chance points than opp. 5-7 Scoring equal/less fast break points than opp. 7-10 Wearing Walte uniforms 9-4 Wearing Black uniforms 0-4 Wearing Black uniforms 0-3 Playing on live TV 9-15 Playing in November Playing in November Playing in Pebruary 1-4 Playing in March Playing an ight-game 8-10 Playing on Sunday 1-1 Playing on a Monday 1-2 Playing on a Wednesday 1-1 Playing on a Thursday 0-2 Playing on a Friday Playing on a Friday Playing in sebtween 6-10 Margin is between 6-10 Margin is between 6-10 Margin is between 11-20 Scoring 80-89 points Scoring 90-99 points 0-0 Scoring 90-99 points 0-0		
Have more TOs than opp. 2-8 Having equal/less TOs than opp. 8-7 Having more rebounds than opp. 5-7 Having equal/less rebounds than opp. 5-8 Making 6 or more 3FGs 4-12 Having 15 or more assists 1-1 Having less than 15 assists 9-14 Score more points in paint than opp. 8-4 Scoring equal/less points in paint than opp. 7-6 Scoring equal/less points off TOs than opp. 7-6 Scoring equal/less 2nd-chance points than opp. 7-7 Scoring more 2nd-chance points than opp. 7-7 Scoring equal/less 2nd-chance points than opp. 7-10 Wearing more fast break points than opp. 7-10 Wearing Wearing Garnet uniforms 9-4 Wearing Garnet uniforms 9-4 Wearing Gray Uniforms 1-4 Wearing Gray Uniforms 9-3 Playing on live TV 9-15 Playing in November 2-4 Playing in December Playing in January 2-5 Playing in January 1-4 Playing a day-game 1-4 Playing a na Monday 1-1 Playing on a Monday 1-1 Playing on a Tuesday 1-1 Playing on a Tuesday 1-1 Playing on a Turesday 1-1 Playing on a Friday 1-1 Playing in between 6-10 1-4 Margin is between 6-10 1-4 Margin is between 11-20 Margin is nore than 20 Scoring 80-89 points 3-0 Scoring 90-99 points 0-0		
Having equal/less TOs than opp. Having more rebounds than opp. 5-7 Having equal/less rebounds than opp. 5-8 Making 6 or more 3FGs Having 15 or more assists 1-1 Having less than 15 assists 9-14 Score more points in paint than opp. 8-4 Scoring equal/less points in paint than opp. 8-4 Scoring equal/less points off TOs than opp. 7-6 Scoring equal/less points off TOs than opp. 8-7 Scoring equal/less points off TOs than opp. 8-8 Scoring equal/less points off TOs than opp. 8-9 Scoring equal/less points off TOs than opp. 8-9 Scoring equal/less as the ak points than opp. 8-7 Scoring equal/less as the points than opp. 8-7 Scoring equal/less fast break points than opp. 8-7 Scoring Black uniforms 9-4 Wearing Garnet uniforms 9-4 Wearing Black uniforms 9-4 Playing on live TV 9-15 Playing in November 2-4 Playing in November 2-4 Playing in January 2-5 Playing in January 2-5 Playing in February 1-4 Playing in March 0-0 Playing a day-game 8-10 Playing an a Monday 1-1 Playing on a Monday 1-1 Playing on a Thursday 1-1 Playing on a Thursday 1-1 Playing on a Saturday 3-2 Playing on a Saturday 3-2 Playing on a Saturday 1-1 Margin is between 6-10 1-4 Margin is between 6-10 1-4 Margin is between 6-10 1-4 Margin is between 11-20 2-5 Margin is more than 20 2-2 Scoring 59 points or less 4-5 Scoring 80-89 points 3-10 Scoring 90-99 points		
Having more rebounds than opp. 5-7 Having equal/less rebounds than opp. 5-8 Making 6 or more 3FGs 4-12 Having 15 or more assists 1-1 Having less than 15 assists 9-14 Score more points in paint than opp. 8-4 Scoring equal/less points in paint than opp. 7-6 Scoring equal/less points off TOs than opp. 7-6 Scoring equal/less 2nd-chance points than opp. 7-7 Scoring equal/less 2nd-chance points than opp. 7-7 Scoring equal/less 2nd-chance points than opp. 7-10 Wearing white uniforms 9-4 Wearing Garnet uniforms 9-4 Wearing Garnet uniforms 9-4 Wearing Gray Uniforms 1-4 Wearing Gray Uniforms 9-1 Playing in November 1-4 Playing in December 4-2 Playing in January 1-4 Playing in February Playing a night-game 8-10 Playing on Sunday 1-1 Playing on Sunday 1-1 Playing on a Wednesday 1-1 Playing on a Thursday 0-2 Playing on a Friday Playing on a Folday 1-1 Playing on a Saturday 1-1 Margin is between 6-10 1-4 Margin is between 6-10 Margin is more than 20 2-2 Scoring 80-89 points 3-0 Scoring 90-99 points 0-0		
Having equal/less rebounds than opp. Making 6 or more 3FGs 4-12 Having 15 or more assists 1-1 Having less than 15 assists 9-14 Score more points in paint than opp. 8-4 Scoring equal/less points in paint than opp. 2-12 Scoring more points off TOs than opp. 3-10 Scoring equal/less points off TOs than opp. 3-10 Scoring equal/less points off TOs than opp. 3-10 Scoring equal/less 2nd-chance points than opp. 3-5 Scoring equal/less 2nd-chance points than opp. 3-5 Scoring equal/less fast break points than opp. 3-5 Scoring equal/less fast break points than opp. 3-5 Scoring equal/less fast break points than opp. 3-7 Seoring equal/less fast break points than opp. 3-8 Seoring equal/less and points than opp. 3-9 Seoring in equal/less and points than opp. 3-10 Seoring on sunday 3-1 Playing in November 3-2 Playing in November 3-3 Playing in December 3-4 Playing in January 3-2 Playing in January 3-2 Playing in January 3-2 Playing a night-game 3-10 Playing on Sunday 3-2 Playing on a Monday 3-2 Playing on a Thursday 3-2 Playing on a Thursday 3-2 Playing on a Friday 1-1 Playing on a Friday 1-1 Playing on a Friday 1-1 Playing on a Saturday 3-2 Playing in seore than 20 3-2 Scoring 59 points or less 4-5 Scoring 60-69 points 3-10 Scoring 70-79 points 3-0 Scoring 90-99 points 3-0 Scoring 90-99 points 0-0	Having more rehounds than one	
Making 6 or more 3FGs 4-12 Having 15 or more assists 1-1 Having less than 15 assists 9-14 Score more points in paint than opp. 8-4 Scoring equal/less points off TOs than opp. 7-6 Scoring equal/less points off TOs than opp. 3-10 Scoring equal/less points off TOs than opp. 5-8 Scoring equal/less 2nd-chance points than opp. 5-7 Scoring more 2nd-chance points than opp. 5-7 Scoring equal/less 2nd-chance points than opp. 3-5 Scoring equal/less fast break points than opp. 7-10 Wearing Garnet uniforms 9-4 Wearing Garnet uniforms 0-4 Wearing Gray Uniforms 1-4 Wearing Gray Uniforms 0-3 Playing on live TV 9-15 Playing in November 1-2 Playing in December 4-2 Playing in January 2-5 Playing in February 1-4 Playing a day-game 2-5 Playing an ight-game 8-10 Playing on a Monday 0-0 Playing on a Tuesday 1-1 Playing on a Tuesday 1-1 Playing on a Tursday 1-8 Scoring Boethead 1-2 Margin is between 6-10 1-4 Margin is between 6-10 1-4 Margin is between 11-20 2-5 Margin is more than 20 2-2 Scoring 60-69 points 3-0 Scoring 90-99 points 0-0 Scoring 90-99 points 0-0		
Having 15 or more assists Having less than 15 assists Score more points in paint than opp. Scoring equal/less points of paint than opp. Scoring equal/less points off TOs than opp. Scoring equal/less points off TOs than opp. Scoring equal/less points off TOs than opp. Scoring equal/less 2nd-chance points than opp. Scoring equal/less fast break points than opp. Scoring equal/less fast break points than opp. 7-10 Wearing white uniforms 9-4 Wearing Black uniforms 0-4 Wearing Black uniforms 1-4 Wearing Gray Uniforms 0-3 Playing on live TV 9-15 Playing in December 2-4 Playing in December 4-2 Playing in January 2-5 Playing in February 1-4 Playing a day-game 8-10 Playing on Sunday 1-1 Playing on a Wednesday 1-1 Playing on a Tuesday 1-2 Playing on a Tuesday 1-3 Playing on a Friday Playing on a Friday Playing on a Saturday 3-2 Playing in sbetween 6-10 1-4 Margin is between 6-10 Margin is between 6-10 Margin is more than 20 Scoring 60-69 points Scoring 80-89 points 0-0 Scoring 90-99 points 0-0 Scoring 90-99 points 0-0		
Score more points in paint than opp. Scoring equal/less points in paint than opp. 2-12 Scoring more points off TOs than opp. 7-6 Scoring equal/less points off TOs than opp. 3-10 Scoring equal/less points off TOs than opp. 5-8 Scoring equal/less 2nd-chance points than opp. 5-7 Scoring equal/less 2nd-chance points than opp. 5-7 Scoring equal/less 2nd-chance points than opp. 5-7 Scoring equal/less fast break points than opp. 3-5 Scoring equal/less fast break points than opp. 7-10 Wearing White uniforms 9-4 Wearing Garnet uniforms 0-4 Wearing Black uniforms 1-4 Wearing Gray Uniforms 1-4 Playing on live TV 9-15 Playing in November 2-4 Playing in December 4-2 Playing in January 2-5 Playing in February 1-4 Playing a night-game 1-1 Playing on Sunday 1-1 Playing on Sunday 1-1 Playing on a Monday 1-2 Playing on a Wednesday 4-1 Playing on a Thursday 0-2 Playing on a Friday 1-4 Margin is between 6-10 Margin is between 6-10 Margin is more than 20 2-5 Scoring 60-69 points 3-0 Scoring 80-89 points 0-0 Scoring 90-99 points 0-0		1-1
Scoring equal/less points in paint than opp. 7-6 Scoring more points off TOs than opp. 7-6 Scoring equal/less points off TOs than opp. 3-10 Scoring equal/less points off TOs than opp. 5-8 Scoring equal/less 2nd-chance points than opp. 5-7 Scoring more 2nd-chance points than opp. 3-5 Scoring equal/less 2nd-chance points than opp. 3-5 Scoring equal/less fast break points than opp. 7-10 Wearing white uniforms 9-4 Wearing Garnet uniforms 0-4 Wearing Black uniforms 1-4 Wearing Gray Uniforms 0-3 Playing on live TV 9-15 Playing in November 2-4 Playing in December 4-2 Playing in December 4-2 Playing in February 1-4 Playing in March 0-0 Playing a night-game 8-10 Playing on Sunday 1-1 Playing on Sunday 1-1 Playing on a Monday 0-0 Playing on a Tuesday 1-1 Playing on a Wednesday 4-1 Playing on a Friday 1-1 Playing on a Saturday 1-1 Playing on a Saturday 1-8 Scoring margin is 5 points or less 4-4 Margin is between 6-10 1-4 Margin is more than 20 2-2 Scoring 59 points or less 4-5 Scoring 60-69 points 3-0 Scoring 80-89 points 0-0	Having less than 15 assists	
Scoring more points off TOs than opp. 7-6 Scoring equal/less points off TOs than opp. 3-10 Scoring more 2nd-chance points than opp. 5-8 Scoring equal/less 2nd-chance points than opp. 5-7 Scoring more fast break points than opp. 3-5 Scoring equal/less fast break points than opp. 3-5 Scoring equal/less fast break points than opp. 7-10 Wearing white uniforms 9-4 Wearing Garnet uniforms 0-4 Wearing Black uniforms 1-4 Wearing Gray Uniforms 0-3 Playing on live TV 9-15 Playing in November 2-4 Playing in December 4-2 Playing in December 4-2 Playing in January 2-5 Playing in February 1-4 Playing a day-game 2-5 Playing a night-game 8-10 Playing on Sunday 1-1 Playing on Sunday 1-1 Playing on a Thursday 0-0 Playing on a Thursday 0-2 Playing on a Friday 1-1 Playing on a Friday 1-1 Playing on a Saturday 1-1 Playing on a Saturday 1-8 Scoring margin is 5 points or less 4-4 Margin is between 6-10 1-4 Margin is more than 20 2-2 Scoring 59 points 0-0 Scoring 90-99 points 0-0		
Scoring equal/less points off TOs than opp. 5-8 Scoring more 2nd-chance points than opp. 5-8 Scoring equal/less 2nd-chance points than opp. 5-7 Scoring equal/less 2nd-chance points than opp. 3-5 Scoring equal/less fast break points than opp. 7-10 Wearing more fast break points than opp. 7-10 Wearing Garnet uniforms 9-4 Wearing Black uniforms 0-4 Wearing Black uniforms 1-4 Wearing Gray Uniforms 0-3 Playing on live TV 9-15 Playing in November 2-4 Playing in December 4-2 Playing in December 4-2 Playing in January 2-5 Playing in February 1-4 Playing a day-game 2-5 Playing a night-game 8-10 Playing on Sunday 1-1 Playing on a Monday 0-0 Playing on a Tuesday 1-1 Playing on a Turesday 1-1 Playing on a Friday 1-1 Playing on a Friday 1-1 Playing on a Saturday 1-1 Margin is between 6-10 1-4 Margin is between 6-10 1-4 Margin is more than 20 2-5 Scoring 60-69 points 3-0 Scoring 80-89 points 0-0 Scoring 90-99 points 0-0		
Scoring more 2nd-chance points than opp. 5-8 Scoring equal/less 2nd-chance points than opp. 5-7 Scoring more fast break points than opp. 3-5 Scoring equal/less fast break points than opp. 7-10 Wearing equal/less fast break points than opp. 7-10 Wearing darnet uniforms 9-4 Wearing Garnet uniforms 0-4 Wearing Black uniforms 1-4 Wearing Gray Uniforms 0-3 Playing on live TV 9-15 Playing in November 2-4 Playing in December 4-2 Playing in January 2-5 Playing in February 1-4 Playing in March 0-0 Playing a day-game 2-5 Playing a night-game 8-10 Playing on Sunday 1-1 Playing on a Monday 0-0 Playing on a Tuesday 3-2 Playing on a Tuesday 1-1 Playing on a Friday 1-1 Playing on a Friday 1-1 Playing on a Saturday 1-1 Margin is between 6-10 1-4 Margin is between 6-10 1-4 Margin is more than 20 2-2 Scoring 60-69 points 3-10 Scoring 70-79 points 3-0 Scoring 80-89 points 0-0		
Scoring equal/less 2nd-chance points than opp. 5-7 Scoring more fast break points than opp. 3-5 Scoring equal/less fast break points than opp. 7-10 Wearing White uniforms 9-4 Wearing Garnet uniforms 0-4 Wearing Black uniforms 1-4 Wearing Gray Uniforms 0-3 Playing on live TV 9-15 Playing in November 2-4 Playing in December 4-2 Playing in January 2-5 Playing in February 1-4 Playing a day-game 2-5 Playing a night-game 8-10 Playing on Sunday 1-1 Playing on a Monday 0-0 Playing on a Tuesday 0-0 Playing on a Wednesday 4-1 Playing on a Saturday 0-2 Playing on a Saturday 1-1 Scoring margin is 5 points or less 4-4 Margin is between 6-10 1-4 Margin is more than 20 2-2 Scoring 60-69 points or less 4-5 Scoring 60-69 points 3-10		
Scoring more fast break points than opp. 3-5 Scoring equal/less fast break points than opp. 7-10 Wearing white uniforms 9-4 Wearing Garnet uniforms 0-4 Wearing Black uniforms 1-4 Wearing Gray Uniforms 0-3 Playing on live TV 9-15 Playing in November 2-4 Playing in December 4-2 Playing in January 2-5 Playing in February 1-4 Playing in March 0-0 Playing a day-game 2-5 Playing an ight-game 8-10 Playing on Sunday 1-1 Playing on a Monday 0-0 Playing on a Wednesday 4-1 Playing on a Friday 1-1 Playing on a Friday 1-1 Playing on a Saturday 1-8 Scoring margin is 5 points or less 4-4 Margin is between 6-10 1-4 Margin is between than 20 2-2 Scoring 60-69 points 3-10 Scoring 60-69 points 3-10 Scoring 9		
Scoring equal/less fast break points than opp. 7-10 Wearing white uniforms 9-4 Wearing Garnet uniforms 0-4 Wearing Black uniforms 1-4 Wearing Gray Uniforms 0-3 Playing on live TV 9-15 Playing in November 2-4 Playing in December 4-2 Playing in January 2-5 Playing in February 1-4 Playing a day-game 2-5 Playing a night-game 8-10 Playing on Sunday 1-1 Playing on a Monday 0-0 Playing on a Tuesday 3-2 Playing on a Thursday 0-2 Playing on a Friday 1-1 Playing on a Fiday 1-1 Playing on a Saturday 1-8 Scoring margin is 5 points or less 4-4 Margin is between 6-10 1-4 Margin is more than 20 2-2 Scoring 59 points or less 4-5 Scoring 60-69 points 3-10 Scoring 80-89 points 0-0 Scoring 90-99 points		
Wearing Garnet uniforms 0-4 Wearing Black uniforms 1-4 Wearing Gray Uniforms 0-3 Playing on live TV 9-15 Playing in November 2-4 Playing in December 4-2 Playing in January 2-5 Playing in February 1-4 Playing a night-game 2-5 Playing a night-game 8-10 Playing on Sunday 1-1 Playing on a Unday 0-0 Playing on a Wednesday 4-1 Playing on a Thursday 0-2 Playing on a Friday 1-1 Playing on a Saturday 1-1 Scoring margin is 5 points or less 4-4 Margin is between 6-10 1-4 Margin is more than 20 2-2 Scoring 60-69 points or less 4-5 Scoring 60-69 points or less 3-10 Scoring 80-89 points 0-0 Scoring 90-99 points 0-0		7-10
Wearing Black uniforms 1-4 Wearing Gray Uniforms 0-3 Playing on live TV 9-15 Playing in November 2-4 Playing in December 4-2 Playing in January 2-5 Playing in February 1-4 Playing a night-game 2-5 Playing a night-game 8-10 Playing on Sunday 1-1 Playing on a Unday 0-0 Playing on a Tuesday 3-2 Playing on a Wednesday 4-1 Playing on a Friday 1-1 Playing on a Friday 1-1 Playing on a Saturday 1-8 Scoring margin is 5 points or less 4-4 Margin is between 6-10 1-4 Margin is more than 20 2-5 Scoring 59 points or less 4-5 Scoring 60-69 points 3-10 Scoring 80-89 points 0-0 Scoring 90-99 points 0-0		
Wearing Gray Uniforms 0-3 Playing on live TV 9-15 Playing in November 2-4 Playing in December 4-2 Playing in December 4-2 Playing in February 1-4 Playing in March 0-0 Playing in March 0-0 Playing a day-game 2-5 Playing an sunday 1-1 Playing on Sunday 1-1 Playing on a Monday 0-0 Playing on a Tuesday 3-2 Playing on a Wednesday 4-1 Playing on a Friday 1-1 Playing on a Saturday 1-8 Scoring margin is 5 points or less 4-4 Margin is between 6-10 1-4 Margin is between 11-20 2-5 Margin is more than 20 2-2 Scoring 59 points or less 4-5 Scoring 60-69 points 3-10 Scoring 80-89 points 0-0 Scoring 90-99 points 0-0		
Playing on live TV 9-15 Playing in November 2-4 Playing in December 4-2 Playing in January 2-5 Playing in February 1-4 Playing in March 0-0 Playing a day-game 2-5 Playing a night-game 8-10 Playing on Sunday 1-1 Playing on a Monday 0-0 Playing on a Tuesday 3-2 Playing on a Wednesday 4-1 Playing on a Friday 1-1 Playing on a Saturday 1-8 Scoring margin is 5 points or less 4-4 Margin is between 6-10 1-4 Margin is between 11-20 2-5 Margin is more than 20 2-2 Scoring 59 points or less 4-5 Scoring 60-69 points 3-10 Scoring 80-89 points 0-0 Scoring 90-99 points 0-0		
Playing in November 2-4 Playing in December 4-2 Playing in January 2-5 Playing in February 1-4 Playing in March 0-0 Playing a day-game 2-5 Playing a night-game 8-10 Playing on Sunday 1-1 Playing on a Monday 0-0 Playing on a Tuesday 3-2 Playing on a Wednesday 4-1 Playing on a Friday 1-1 Playing on a Saturday 1-8 Scoring margin is 5 points or less 4-4 Margin is between 6-10 1-4 Margin is more than 20 2-5 Margin go-60-69 points 3-10 Scoring 60-69 points 3-10 Scoring 80-89 points 0-0 Scoring 90-99 points 0-0		
Playing in December 4-2 Playing in January 2-5 Playing in February 1-4 Playing in March 0-0 Playing a day-game 2-5 Playing a night-game 8-10 Playing on Sunday 1-1 Playing on a Monday 0-0 Playing on a Tuesday 3-2 Playing on a Wednesday 4-1 Playing on a Friday 1-1 Playing on a Facturday 1-8 Scoring margin is 5 points or less 4-4 Margin is between 6-10 1-4 Margin is more than 20 2-5 Margin is more than 20 2-2 Scoring 60-69 points or less 4-5 Scoring 60-69 points 3-10 Scoring 80-89 points 0-0 Scoring 90-99 points 0-0 Scoring 90-99 points 0-0		
Playing in January 2-5 Playing in February 1-4 Playing in March 0-0 Playing a day-game 2-5 Playing an ight-game 8-10 Playing on Sunday 1-1 Playing on a Monday 0-0 Playing on a Tuesday 3-2 Playing on a Tursday 0-2 Playing on a Friday 1-1 Playing on a Friday 1-1 Playing on a Saturday 1-8 Scoring margin is 5 points or less 4-4 Margin is between 6-10 1-4 Margin is between 11-20 2-5 Margin is more than 20 2-2 Scoring 50-90 points or less 4-5 Scoring 60-69 points 3-10 Scoring 80-89 points 0-0 Scoring 90-99 points 0-0 Scoring 90-99 points 0-0		
Playing in February 1-4 Playing in March 0-0 Playing a day-game 2-5 Playing an sight-game 8-10 Playing on Sunday 1-1 Playing on a Monday 0-0 Playing on a Tuesday 3-2 Playing on a Wednesday 4-1 Playing on a Friday 1-1 Playing on a Friday 1-1 Playing on a Saturday 1-8 Scoring margin is 5 points or less 4-4 Margin is between 6-10 1-4 Margin is more than 20 2-5 Margin is more than 20 2-2 Scoring 50-9 points or less 4-5 Scoring 60-69 points 3-10 Scoring 80-89 points 0-0 Scoring 90-99 points 0-0		
Playing a day-game 2-5 Playing a night-game 8-10 Playing on Sunday 1-1 Playing on a Monday 0-0 Playing on a Tuesday 3-2 Playing on a Wednesday 4-1 Playing on a Thursday 0-2 Playing on a Friday 1-1 Playing on a Saturday 1-8 Scoring margin is 5 points or less 4-4 Margin is between 6-10 1-4 Margin is between 11-20 2-5 Margin is more than 20 2-2 Scoring 59 points or less 4-5 Scoring 60-69 points 3-10 Scoring 70-79 points 3-0 Scoring 80-89 points 0-0 Scoring 90-99 points 0-0		
Playing a day-game 2-5 Playing a night-game 8-10 Playing on Sunday 1-1 Playing on a Monday 0-0 Playing on a Tuesday 3-2 Playing on a Wednesday 4-1 Playing on a Thursday 0-2 Playing on a Friday 1-1 Playing on a Saturday 1-8 Scoring margin is 5 points or less 4-4 Margin is between 6-10 1-4 Margin is between 11-20 2-5 Margin is more than 20 2-2 Scoring 59 points or less 4-5 Scoring 60-69 points 3-10 Scoring 70-79 points 3-0 Scoring 80-89 points 0-0 Scoring 90-99 points 0-0	Playing in March	0-0
Playing on Sunday 1-1 Playing on a Monday 0-0 Playing on a Tuesday 3-2 Playing on a Wednesday 4-1 Playing on a Friday 1-1 Playing on a Friday 1-8 Scoring margin is 5 points or less 4-4 Margin is between 6-10 1-4 Margin is more than 20 2-5 Margin 59 points or less 4-5 Scoring 60-69 points 3-10 Scoring 80-89 points 0-0 Scoring 90-99 points 0-0 Scoring 90-99 points 0-0		
Playing on a Monday 0-0 Playing on a Tuesday 3-2 Playing on a Wednesday 4-1 Playing on a Friday 1-1 Playing on a Friday 1-8 Scoring margin is 5 points or less 4-4 Margin is between 6-10 1-4 Margin is between 11-20 2-5 Margin is more than 20 2-2 Scoring 59 points or less 4-5 Scoring 60-69 points 3-10 Scoring 80-89 points 0-0 Scoring 90-99 points 0-0 Scoring 90-99 points 0-0		
Playing on a Tuesday 3-2 Playing on a Wednesday 4-1 Playing on a Thursday 0-2 Playing on a Friday 1-1 Playing on a Saturday 1-8 Scoring margin is 5 points or less 4-4 Margin is between 6-10 1-4 Margin is more than 20 2-5 Margin is more than 20 2-2 Scoring 59 points or less 4-5 Scoring 60-69 points 3-10 Scoring 70-79 points 3-0 Scoring 80-89 points 0-0 Scoring 90-99 points 0-0		
Playing on a Wednesday 4-1 Playing on a Thursday 0-2 Playing on a Friday 1-1 Playing on a Saturday 1-8 Scoring margin is 5 points or less 4-4 Margin is between 6-10 1-4 Margin is more than 20 2-5 Margin is more than 20 2-2 Scoring 59 points or less 4-5 Scoring 60-69 points 3-10 Scoring 70-79 points 3-0 Scoring 80-89 points 0-0 Scoring 90-99 points 0-0		
Playing on a Thursday 0-2 Playing on a Friday 1-1 Playing on a Saturday 1-8 Scoring margin is 5 points or less 4-4 Margin is between 6-10 1-4 Margin is between 11-20 2-5 Margin is more than 20 2-2 Scoring 59 points or less 4-5 Scoring 60-69 points 3-10 Scoring 70-79 points 3-0 Scoring 80-89 points 0-0 Scoring 90-99 points 0-0		
Playing on a Friday 1-1 Playing on a Saturday 1-8 Scoring margin is 5 points or less 4-4 Margin is between 6-10 1-4 Margin is between 11-20 2-5 Margin is more than 20 2-2 Scoring 59 points or less 4-5 Scoring 60-69 points 3-10 Scoring 70-79 points 3-0 Scoring 80-89 points 0-0 Scoring 90-99 points 0-0		
Playing on a Saturday 1-8 Scoring margin is 5 points or less 4-4 Margin is between 6-10 1-4 Margin is between 11-20 2-5 Margin is more than 20 2-2 Scoring 59 points or less 4-5 Scoring 60-69 points 3-10 Scoring 70-79 points 3-0 Scoring 80-89 points 0-0 Scoring 90-99 points 0-0		
Margin is between 6-10 1-4 Margin is between 11-20 2-5 Margin is more than 20 2-2 Scoring 59 points or less 4-5 Scoring 60-69 points 3-10 Scoring 70-79 points 3-0 Scoring 80-89 points 0-0 Scoring 90-99 points 0-0		
Margin is between 11-20 2-5 Margin is more than 20 2-2 Scoring 59 points or less 4-5 Scoring 60-69 points 3-10 Scoring 70-79 points 3-0 Scoring 80-89 points 0-0 Scoring 90-99 points 0-0		
Margin is more than 20 2-2 Scoring 59 points or less 4-5 Scoring 60-69 points 3-10 Scoring 70-79 points 3-0 Scoring 80-89 points 0-0 Scoring 90-99 points 0-0		
Scoring 59 points or less 4-5 Scoring 60-69 points 3-10 Scoring 70-79 points 3-0 Scoring 80-89 points 0-0 Scoring 90-99 points 0-0		
Scoring 60-69 points 3-10 Scoring 70-79 points 3-0 Scoring 80-89 points 0-0 Scoring 90-99 points 0-0		
Scoring 70-79 points 3-0 Scoring 80-89 points 0-0 Scoring 90-99 points 0-0		
Scoring 80-89 points 0-0 Scoring 90-99 points 0-0		
Scoring 90-99 points 0-0		

MISCELLANEOUS

Current streak	W1
Home court streak	W1
Away streak	L6
Neutral court streak	L2

2011-12 SUPERLATIVES

(tied for team lead also included)

Scoring Leaders	'11-12	Career
Anthony Gill	5	5
Malik Cooke	10	16*
Eric Smith	1	1
RJ Slawson	1	1
Damontre Harris	4	4
Bruce Ellington	7	17
Damien Leonard	2	2
Rebounding Leaders	'11-12	Career
Lakeem Jackson	1	16
Damontre Harris	10	10
Anthony Gill	7	7
RJ Slawson	4	5
Malik Cooke	5	15*
Assists Leaders	'11-12	Career
Lakeem Jackson	6	23
Eric Smith	2	6
Damien Leonard	1	1
Anthony Gill	2	2
Malik Cooke	6	6*
Bruce Ellington	11	30
RJ Slawson	1	1
The Glamoon		·
Blocks Leaders	'11-12	Career
Damontre Harris	16	22
Anthony Gill	3	3
Malik Cooke	5	9*
Carlton Geathers	5	5
RJ Slawson	2	3
Bruce Ellington	1	1
Lakeem Jackson	1	3
Steals Leaders	'11-12	Career
Brenton Williams	2	2
Damontre Harris	5	9
Lakeem Jackson	4	16
Damien Leonard	2	2
Malik Cooke	14	27*
Anthony Gill	2	2
Brian Richardson	1	7
RJ Slawson	2	3
Bruce Ellington	3	12
Double-Figure Scoring	'11-12	Career
Anthony Gill	10	10
Malik Cooke	17	32*
Brenton Williams	5	5
Lakeem Jackson	1	18
Eric Smith	2	2
Damien Leonard	6	6
RJ Slawson	2	3
Damontre Harris	8	9
Bruce Ellington	7	24
20+ points	'11-12	Career
Malik Cooke	3	4*
Bruce Ellington	1	8
30+ points	'11-12	Career
p		34.141.

Double-Figure Rebounding	'11-12	Career
Lakeem Jackson	1	6
Damontre Harris	2	3
RJ Slawson	1	1
Malik Cooke	1	5

5+ assists	'11-12	Career
Lakeem Jackson	1	6
Bruce Ellington	2	8
3+ steals	'11-12	Career
Brenton Williams	2	2
Lakeem Jackson	2	7
Malik Cooke	6	11*
RJ Slawson	1	1
Anthony Gill	1	1
Damontre Harris	1	1
2+ blocks	'11-12	Career
Damontre Harris	13	20
Malik Cooke	8	8*
Carlton Geathers	2	2
RJ Slawson	2	2
Anthony Gill	2	2 2 2
Lakeem Jackson	1	4
Double-Doubles	'11-12	Career
Double-Doubles RJ Slawson	1	1
RJ Slawson	1	1
RJ Slawson Malik Cooke Damontre Harris	1 1 1	1 2*
RJ Slawson Malik Cooke Damontre Harris Clutch Free Throws (under 5 mi	1 1 1 n/OT)	1 2* 1
RJ Slawson Malik Cooke Damontre Harris Clutch Free Throws (under 5 mi Anthony Gill	1 1 1 1 n/OT) 16-21	1 2* 1
RJ Slawson Malik Cooke Damontre Harris Clutch Free Throws (under 5 mi Anthony Gill RJ Slawson	1 1 1 (n/OT) 16-21 2-4	1 2* 1 .762 .500
RJ Slawson Malik Cooke Damontre Harris Clutch Free Throws (under 5 mi Anthony Gill RJ Slawson Malik Cooke	1 1 1 1 16-21 2-4 26-34	1 2* 1 .762 .500 .765
RJ Slawson Malik Cooke Damontre Harris Clutch Free Throws (under 5 mi Anthony Gill RJ Slawson Malik Cooke Damien Leonard	1 1 1 1 n/OT) 16-21 2-4 26-34 4-4	.762 .500 .765 1.000
RJ Slawson Malik Cooke Damontre Harris Clutch Free Throws (under 5 mi Anthony Gill RJ Slawson Malik Cooke Damien Leonard Damontre Harris	1 1 1 1 16-21 2-4 26-34 4-4 3-3	1 2* 1 .762 .500 .765 1.000 1.000
RJ Slawson Malik Cooke Damontre Harris Clutch Free Throws (under 5 mi Anthony Gill RJ Slawson Malik Cooke Damien Leonard Damontre Harris Brenton Williams	1 1 1 16-21 2-4 26-34 4-4 3-3 3-4	1 2* 1 .762 .500 .765 1.000 1.000
RJ Slawson Malik Cooke Damontre Harris Clutch Free Throws (under 5 mi Anthony Gill RJ Slawson Malik Cooke Damien Leonard Damontre Harris Brenton Williams Bruce Ellington	1 1 1 1 16-21 2-4 26-34 4-4 3-3 3-4 5-8	1 2* 1 .762 .500 .765 1.000 1.000 1.000
RJ Slawson Malik Cooke Damontre Harris Clutch Free Throws (under 5 mi Anthony Gill RJ Slawson Malik Cooke Damien Leonard Damontre Harris Brenton Williams Bruce Ellington Shane Phillips	1 1 1 16-21 2-4 26-34 4-4 3-3 3-4 5-8 1-2	1 2* 1 .762 .500 .765 1.000 1.000 1.000 .625
RJ Slawson Malik Cooke Damontre Harris Clutch Free Throws (under 5 mi Anthony Gill RJ Slawson Malik Cooke Damien Leonard Damontre Harris Brenton Williams Bruce Ellington Shane Phillips Carlton Geathers	1 1 1 1 16-21 2-4 26-34 4-4 3-3 3-4 5-8 1-2 2-2	1 2* 1 .762 .500 .765 1.000 1.000 .625 .500 1.000
RJ Slawson Malik Cooke Damontre Harris Clutch Free Throws (under 5 mi Anthony Gill RJ Slawson Malik Cooke Damien Leonard Damontre Harris Brenton Williams Bruce Ellington Shane Phillips	1 1 1 16-21 2-4 26-34 4-4 3-3 3-4 5-8 1-2	1 2* 1 .762 .500 .765 1.000 1.000 1.000 .625

^{*} indicates at South Carolina

Miscellaneous	
Largest Halftime Lead	
SČ	22, SC State
Орр	27, Kentucky (Feb. 4)
Smallest Halftime Lead	
SC	1, vs. Florida (Jan. 14)
Opp 2,	Alabama, Georgia (Feb. 15)
Fewest Points In First Half	- , , ,
SC	12, vs. Vanderbilt
Opp	16, SE Louisiana
Most Points In First Half	
SC	45, SC State
Орр	52, Kentucky (Feb. 4)
Most Points In Second Half	
SC	47, vs. Presbyterian
Opp 45, Ohio	State, Kentucky (Feb. 4), Vandy
Fewest Points In Second H	alf
SC	24, at Auburn
Opp 24	l, Elon, vs. Florida (Jan. 14)
Largest Margin of Victory	
SC	28, vs. SC State
Орр	34, Kentucky (Feb. 4)
Smallest Margin of Victory	
SC	1, Georgia (Feb. 15)
Орр	1, Tennessee State

2011-12 GAME BY GAME COMPARISON

	Date	Result	FG-A	Pct	3FG-A	Pct	FT-A	Pct	O-D-Total	PF	Pts	Α	TO	Blk	Stl	Min	Half
Western Carolina			17-47	.362	6-18	.333	10-16	.625	13-16-29	17	50	10	19	4	8	200	25
South Carolina	Nov. 11	W, 75-50	30-59	.508	5-12	.417	10-17	.588	18-19-37	14	75	14	12	5	11	200	35
Elon			16-40	.400	6-16	.375	20-28	.714	8-30-38	18	58	9	14	3	1	200	34
South Carolina	Nov. 15	L, 58-53	20-64	.313	3-27	.111	10-17	.588	18-22-40	24	53	6	7	2	9	200	23
Tennessee State			21-47	.447	10-22	.455	12-21	.571	6-22-28	23	64	15	13	1	9	200	33
South Carolina	Nov. 20	L, 64-63	22-55	.400	7-26	.269	12-20	.600	12-21-33	21	63	13	16	7	5	200	19
Miss Valley State			20-49	.408	7-17	.412	10-16	.625	7-23-30	24	57	12	14	5	8	200	26
South Carolina	Nov. 22	W, 61-57	19-48	.396	6-18	.333	17-25	.680	12-24-36	17	61	9	13	7	7	200	30
North Carolina			31-67	.463	8-16	.500	17-30	.567	15-20-35	15	87	22	10	3	11	200	45
South Carolina	Nov. 25	L, 87-62	23-55	.418	9-23	.391	7-12	.583	14-29-43	25	62	12	25	7	5	200	30
Southern California			24-48	.500	7-11	.636	8-12	.667	14-14-28	13	63	7	10	1	6	200	30
South Carolina	Nov. 26	L, 63-60	22-42	.524	8-17	.471	8-8	1.000	6-12-18	16	60	10	13	4	4	200	26
Providence		,	24-50	.480	6-11	.545	22-27	.815	7-27-34	10	76	16	15	10	4	200	34
South Carolina	Dec. 1	L, 76-67	26-72	.361	6-30	.200	9-10	.900	20-20-40	19	67	9	13	7	9	200	27
Clemson		,	19-50	.380	5-18	.278	12-16	.750	11-22-33	15	55	13	11	1	3	200	35
South Carolina	Dec. 4	W, 58-55	21-50	.420	5-15	.333	11-17	.647	10-23-33	16	58	8	8	5	6	200	28
Presbyterian	D 00. 1	11, 00 00	21-45	.467	7-18	.389	9-13	.692	7-17-24	13	58	13	18	2	3	200	25
South Carolina	Dec. 13	W, 66-58	26-56	.464	5-11	.455	9-11	.818	12-21-33	15	66	14	13	7	7	200	19
Ohio State	D00. 10	11, 00 00	27-54	.500	5-16	.313	15-20	.750	15-19-34	19	74	16	12	3	7	200	29
South Carolina	Dec. 17	L, 74-66	23-48	.479	6-15	.400	14-18	.778	7-12-19	18	66	9	15	4	3	200	33
SE Louisiana	DC0. 17	L, 74 00	15-43	.349	6-22	.273	7-13	.538	15-20-35	17	43	9	26	5	3	200	16
South Carolina	Dec. 21	W. 62-43	20-55	.364	6-18	.333	16-24	.667	17-17-34	18	62	9	10	4	11	200	25
Wofford	Dec. 21	VV, 02-43	18-50	.360	5-19	.263	4-10	.400	14-20-34	13	45	10	15	1	4	200	21
South Carolina	Dec. 28	W. 57-45	20-45	.444	11-20	.550	6-10	.600	6-20-26	9	4 3	14	13	7	6	200	29
USC Upstate	Dec. 20	VV, 37-43	25-63	.397	8-20	.400	8-15	.533	16-15-31	24	66	12	8	2	10	200	31
South Carolina	Dog 21	W, 72-66	23-63	.597 .511	6-20 4-11	.364	22-32	.688	11-26-37	18	72	9	o 14	6	4	200	40
SC State	Dec. 31	VV, 72-00							15-19-34		51		17	5	5	200	23
	lam O	W 70 F1	18-52	.346	3-15	.200	12-23	.522		13		11					
South Carolina	Jan. 3	W, 79-51	28-56	.500	11-23	.478	12-16	.750	10-26-36	20	79	17	13	6	11	200	45
Kentucky	1 7	1 70 04	29-49	.592	5-11	.455	16-22	.727	7-23-30	11	79	13	15	8	4	200	34
South Carolina	Jan. 7	L, 79-64	25-64	.391	6-22	.273	8-10	.800	16-16-32	18	64	10	12	3	8	200	18
Vanderbilt	1 40		23-40	.575	13-22	.591	8-8	1.000	7-20-27	15	67	19	18	2	4	200	22
South Carolina	Jan. 10	L, 67-57	22-53	.415	4-13	.308	9-11	.818	12-9-21	11	57	4	9	2	9	200	12
Florida			25-47	.532	12-24	.500	17-21	.810	7-18-25	17	79	19	10	3	4	200	40
South Carolina	Jan. 14	L, 79-65	23-55	.418	9-24	.375	10-14	.714	14-16-30	22	65	7	12	1	4	200	41
Auburn			22-50	.440	7-18	.389	12-18	.667	12-16-28	13	63	14	14	6	7	200	24
South Carolina	Jan. 21	L, 63-52	20-49	.408	6-18	.333	6-8	.750	12-17-29	15	52	8	23	7	10	200	28
Alabama			21-49	.429	4-18	.222	8-12	.667	11-28-39	14	54	11	15	6	4	200	29
South Carolina	Jan. 25	W, 56-54	22-68	.324	5-31	.161	7-9	.778	19-18-37	10	56	8	9	4	6	200	27
Ole Miss			24-49	.490	5-13	.385	13-24	.542	14-24-38	12	66	15	18	6	11	200	31
South Carolina	Jan. 28	L, 66-62	24-60	.400	8-21	.381	6-7	.857	12-16-28	17	62	15	13	2	12	200	28
Florida			22-59	.373	7-28	.250	23-32	.719	20-22-42	11	74	12	13	3	6	200	37
South Carolina	Feb. 2	L, 74-66	25-56	.446	6-21	.286	10-14	.714	10-20-30	28	66	8	15	7	4	200	28
Kentucky			32-62	.516	6-14	.429	16-21	.762	15-26-41	13	86	17	3	10	6	200	52
South Carolina	Feb. 4	L, 86-52	18-59	.305	9-20	.450	7-15	.467	13-17-30	16	52	10	8	9	0	200	25
Tennessee			19-38	.500	10-20	.500	21-26	.808	9-25-34	18	69	14	14	4	4	200	35
South Carolina	Feb. 8	L, 69-57	19-56	.339	7-16	.438	12-19	.632	16-14-30	21	57	12	7	2	4	200	27
Arkansas			30-59	.508	5-13	.385	11-14	.786	10-22-32	18	76	16	17	5	13	200	38
South Carolina	Feb. 11	L, 76-65	23-55	.418	5-25	.200	14-21	.667	13-17-30	18	65	7	21	5	9	200	27
Georgia			20-57	.351	6-17	.353	10-14	.714	15-22-37	16	56	14	13	2	5	200	26
~	Feb. 15	W, 57-56	19-49	.388	5-20	.250	14-15	.933	8-21-29	14	57	10	14	8	8	200	28

2011-12 RESULTS: OVERALL, 10-15; HOME, 9-6; AWAY, 1-7; NEUTRAL, 0-2; SEC, 2-9

Date	Opponent	W/L	Score	Record	Points	Rebounds	Assists	Steals	Attendance
Nov. 11	Western Carolina	W	75-50	1-0	Gill (14)	Jackson (10)	Jackson (10)	Williams (5)	9,330 (paid)
Nov. 15	at Elon	L	58-53	1-1	Gill/Cooke (9)	Harris (10)	Leonard/Smith (2)	Harris/Jackson/Leonard (2)	1,589
Nov. 20	Tennessee State	L	64-63	1-2	Smith (18)	Harris (7)	Gill/Jackson (3)	Cooke/Leonard (2)	9,045 (paid)
Nov. 22	Miss Valley State	W	61-57	2-2	Cooke (18)	Gill (8)	Cooke (3)	Cooke (3)	6,723 (paid)
Nov. 25	vs. #1 North Carolina	L	87-62	2-3	Leonard (15)	Slawson (14)	Cooke (4)	Cooke (2)	5,567
Nov. 26	vs. Southern California	L	63-60	2-4	Harris (15)	Harris (6)	Jackson (4)	Gill (2)	1,798
Dec. 1	Providence	L	76-67	2-5	Cooke (21)	Slawson (8)	Cooke (3)	Cooke (4)	7,476 (paid)
Dec. 4	at Clemson	W	58-55	3-5	Gill/Harris (10)	Cooke (8)	Smith (3)	Cooke (4)	7,238
Dec. 13	Presbyterian	W	66-58	4-5	Ellington (15)	Gill (8)	Jackson/Ellington (3) 3 with 2	7,003 (paid)
Dec. 17	#2 Ohio State	L	74-66	4-6	Cooke (21)	Gill (4)	Cooke (3)	Cooke (2)	13,654 (paid)
Dec. 21	SE Louisiana	W	62-43	5-6	Cooke/Gill (14)	Harris (7)	Cooke (3)	Cooke (4)	7,972 (paid)
Dec. 28	Wofford	W	57-45	6-6	Ellington (17)	Gill (8)	Jackson (4)	Cooke/Harris (2)	8,152 (paid)
Dec. 31	USC Upstate	W	72-66	7-6	Cooke (24)	Cooke (10)	Cooke (3)	Harris (2)	6,876 (paid)
Jan.3	SC State	W	79-51	8-6	Cooke/Harris (11)	Slawson (9)	Jackson/Slawson (3) Slawson (3)	6,557 (paid)
Jan. 7	at #2 Kentucky	L	79-64	8-7	Leonard (15)	Gill (7)	Ellington (4)	Gill (3)	24,219
Jan. 10	Vanderbilt	L	67-57	8-8	Ellington (20)	Harris (10)	Ellington (3)	Cooke (3)	8,353 (paid)
Jan. 14	#19 Florida	L	79-65	8-9	Ellington (17)	Cooke (7)	Ellington (3)	Cooke (2)	11,308 (paid)
Jan. 21	at Auburn	L	63-52	8-10	Gill/Ellington (9)	Harris (7)	Ellington (4)	Harris/Ellington/Jackson (2) 8,329
Jan. 25	Alabama	W	56-54	9-10	Cooke (18)	Slawson/Gill (9)	Gill (3)	Cooke (2)	7,807 (paid)
Jan. 28	at Ole Miss	L	66-62	9-11	Cooke (17)	Cooke (7)	Ellington (5)	Cooke/Williams (3)	7,396
Feb. 2	at # 12/11 Florida	L	74-66	9-12	Ellington (15)	Harris (9)	Ellington (3)	Harris (3)	10,003
Feb. 4	vs. #1 Kentucky	L	86-52	9-13	Leonard (19)	Harris (6)	Ellington (3)	-	16,527 (paid)
Feb. 8	at Tennessee	L	69-57	9-14	Ellington (12)	Harris/Slawson (5)	Ellington (6)	Ellington (2)	14,784
Feb. 11	at Arkansas	L	76-65	9-15	Harris (12)	Cooke (8)	Ellington (3)	Jackson (3)	16,100
Feb. 15	Georgia	W	57-56	10-15	Cooke (13)	Harris (8)	Ellington (4)	Cooke/Slawson/Ellington (2)	7,569 (paid)

2011-12 STARTING LINEUPS

Guard	Guard	Forward	Forward	Forward	2011-12	Games	
Jackson	Leonard	Gill	Harris	Cooke	1-2	3	
Smith	Leonard	Gill	Harris	Cooke	1-3	4	
Smith	Jackson	Gill	Harris	Cooke	6-3	9	
Ellington	Richardson	Gill	Harris	Cooke	0-2	2	
Ellington	Leonard	Gill	Harris	Cooke	1-3	4	
Ellington	Leonard	Slawson	Harris	Cooke	1-2	3	



DARRIN HORN FILE

Born December 24, 1972, in Glasgow, Ky. High School Tates Creek, Lexington, Ky., 1991 Western Kentucky University, 1995 College

(BA, allied language arts)

College Athletics Four-year letterman, All-Sun Belt Conference,

Academic All-America

Wife Carla (Walker) Children Caroline and Walker

COACHING EXPERIENCE

- Western Kentucky, assistant coach, 1995-97
- Morehead State, assistant coach, 1997-99
- Marquette, assistant coach, 1999-03
- Western Kentucky, head coach, 2003-08
- · South Carolina, head coach, 2008-present

HEAD COACHING CAREER

WESTERN KENTUCKY (2003-2008)

AA Tournament Sweet 16
C Tournament 1st Round
NIT 1st Round
NIT 2nd Round
Tournament 2nd Round

SOUTH CAROLINA (2008-PRESENT)

Career Total	171-105 (.619)	
4 years	60-57 (.512)	
2011-12	10-15	
2010-11	14-16	-
2009-10	15-16	-
2008-09	21-10	NIT 1st Round
OOOTH OMITOEINA	(E000 I HEOLNI)	

2008-09 (SOUTH CAROLINA)

Record: 21-10

Home: 16-3; Away: 5-6; Neutral: 0-1

SEC: t-1st East

Record: 10-6 (Home: 7-1; Away: 3-5)

2009-10 (SOUTH CAROLINA)

Record: 15-16

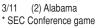
Home: 11-5; Away: 2-9; Neutral: 2-2

SEC: 5th East

3/6

Record: 6-10 (Home: 4-4; Away: 2-6)

11/13	Alabama A&M	W, 88-50
11/16	Georgia Southern	W, 90-66
11/19	(1) vs. La Salle	W, 78-68
11/20	(1) vs. USF	W, 69-66
11/22	(1) vs. Miami (Fla.)	L, 70-85
11/27	Jacksonville	W, 97-93
12/2	Western Kentucky	W, 74-56
12/6	at Clemson	L, 61-72
12/16	Richmond	W, 76-58
12/19	at Wofford	L, 61-68
12/21	Furman	W, 81-57
12/30	at Boston College	L, 76-85
1/2	Baylor	L, 74-85
1/5	Longwood	W, 88-58
1/9	at Auburn*	W, 80-71
1/13	LSU*	W, 67-58
1/16	Vanderbilt*	L, 79-89
1/20	at Ole Miss*	L, 57-66
1/23	at Florida*	L, 56-58
1/26	Kentucky*	W, 68-62
1/30	Georgia*	W, 78-77
2/6	at Tennessee*	L, 53-79
2/10	Florida*	W, 77-71
2/13	at Georgia*	L, 61-66
2/17	at Arkansas*	L, 79-92
2/20	Tennessee*	L, 55-63
2/25	at Kentucky*	L, 61-82
2/27	Mississippi State*	L, 63-76
3/3	Alabama*	L, 70-79
3/6	at Vanderbilt*	W, 77-73



(1) Charleston Classic, Charleston, S.C. -(2) SEC Tournament, Nashville, Tenn.

L. 63-68

2010-11 (SOUTH CAROLINA)

Record: 14-16

Home: 11-6; Away: 3-5; Neutral: 0-1

SEC: 6th East

Record: 5-11 (Home: 3-5; Away: 2-6)

		1
11/12	Elon	W, 94-79
11/16	at Michigan State	L, 73-82
11/19	Radford	W, 85-56
11/23	USC Upstate	W, 57-41
11/27	at WKU	W, 87-85
12/1	Delaware State	W, 74-61
12/5	Clemson	W, 64-60
12/11	Wofford	W, 64-53
12/18	at Ohio State	L, 57-79
12/22	at Furman	L, 75-91
12/29	Jacksonville State	W, 56-49
1/1	Boston College	L, 70-85
1/4	SC State	W, 91-56
1/8	Vanderbilt*	W, 83-75
1/12	at Alabama*	L, 47-57
1/15	at Florida*	W, 72-69
1/19	Arkansas*	W, 81-74
1/22	Kentucky*	L, 58-67
1/29	Auburn*	L, 64-79
2/2	at LSU*	W, 64-56
2/5	at Vanderbilt*	L, 60-78
2/9	Florida*	L, 60-79
2/12	Georgia*	L, 56-60
2/16	at Tennesee*	L, 67-73
2/19	at Kentucky*	L, 59-90
2/22	Ole Miss*	W, 79-73
2/26	at Georgia*	L, 48-64
3/3	Tennessee*	L, 69-73
3/5	at Mississippi State*	L, 58-60
3/10	(1) vs. Ole Miss	L, 55-66
* SEC	Conference game	

(1) SEC Tournament, Atlanta, Ga.

2011-12 (SOUTH CAROLINA)

Record: 10-15

Home: 9-6; Away: 1-6; Neutral: 0-2

SEC: -Record: 2-9

		_
11/11	Western Carolina	W, 75-5
11/15	at Elon	L, 53-58
11/20	Tennessee State	L, 63-64
11/22	Miss Valley State	W, 61-57
11/25	vs. North Carolina	L, 62-87
11/26	vs. Southern California	L, 60-63
12/1	Providence	L, 67-76
12/4	at Clemson	W, 58-55
12/13	Presbyterian	W, 66-58
12/17	Ohio State	L, 66-74
12/21	SE Louisiana	W, 62-43
12/28	Wofford	W, 57-45
12/31	USC Upstate	W, 72-66
1/3	SC State	W, 79-51
1/7	at Kentucky	L, 64-79
1/10	Vanderbilt	L, 67-57
1/14	Florida	L, 65-79
1/21	at Auburn	L, 52-63
1/25	Alabama	W, 56-54
1/28	at Ole Miss	L, 62-66
2/2	at Florida	L, 74-66
2/4	Kentucky	L, 52-86
2/8	at Tennessee	L, 57-69
2/11	at Arkansas	L, 65-76
2/15	Georgia	W, 57-56

SOUTH CAROLINA SUPERLATIVES UNDER HORN

Most Field Goals Made

- 1. 36, at Florida, Feb. 3, 2009
- 2. 35. vs. Elon. Nov. 12. 2010 35, vs. Jacksonville, Nov. 27, 2009
- 4. 34, at Vanderbilt, Feb. 28, 2009
- 34, at Baylor, Jan. 2, 2009 34, vs. Jacksonville State, Nov. 14, 2008

Most Field Goals Attempted

- 1. 83, at WKU, Nov. 27, 2010 83, vs. Baylor, Jan. 2, 2010
- 3. 81, at Vanderbilt, Feb. 28, 2009
- 4. 76, vs. Miami (Fla.), Nov. 22, 2009 76, vs. Mississippi State, March 13, 2009 76, at Kentucky, Jan. 31, 2009

Highest Field Goal Percent

- 1. 58.1% (32-55), vs. Presbyterian, Dec. 23, 2008
- 57.3% (35-61), vs. Jacksonville, Nov. 27, 2009
- 3. 54.2% (32-59), at Princeton, Dec. 2, 2008
- 4. 53.9% (34-63), at Baylor, Jan. 2, 2009
- 5. 53.2% (33-62), vs. SC State, Jan. 4, 2011

Most 3-Point Field Goals Made

- 1. 12. at Furman, Dec. 22, 2010
- 2. 11, vs. SC State, Jan. 3, 2012
- 11, vs. Wofford, Dec. 28, 2011
- 11, vs. Radford, Nov. 19, 2010
- 11, at Michigan State, Nov. 16, 2010
- 11, at Arkansas, Feb. 17, 2010
- 11, vs. LSU, Jan. 13, 2010
- 11, at Auburn, Jan. 9, 2010
- 11, vs. Miami (Fla.), Nov. 22, 2009
- 11, at Florida, Feb. 3, 2009

Most 3-Point Field Goals Attempted

- 1. 35, at Vanderbilt, Feb. 28, 2009
- 2. 34, vs. Miami (Fla.), Nov. 22, 2009
- 3. 33, vs. Auburn, Jan. 29, 2011
- 4. 32, at Tennessee, Feb. 16, 2011 32, at Georgia, Feb. 13, 2010 32, vs. LSU, Jan. 13, 2010

Highest 3-Point Field Goal Percentage (min. 10 attempts)

- 1. 66.7% (8-12), at College of Charleston, Nov. 28, 2008
- 2. 57.1% (8-14), at Baylor, Jan. 2, 2009
- 3. 56.3% (9-16), vs. Elon, Nov. 12, 2010 56.3% (9-16), at Georgia, March 7, 2009
- 5. 55.0% (11-20), vs. Wofford, Dec. 28, 2011

Most Free Throws Made

- 1. 32, vs. Vanderbilt, Jan. 28, 2009
- 2. 28, vs. Georgia Southern, Nov. 16, 2009 28, vs. The Citadel, Dec. 20, 2008
- 4. 23, vs. Alabama A&M, Nov. 13, 2009 23, vs. Furman, Dec. 5, 2008

Most Free Throws Attempted

- 1. 49, vs. Vanderbilt, Jan. 28, 2009
- 2. 44, vs. Georgia Southern, Nov. 16, 2009
- 3. 34, vs. Furman, Dec. 5, 2008
- 4. 33, vs. The Citadel, Dec. 20, 2008
- 5. 32, vs. USC Upstate, Dec. 31, 2011 32, vs. Alabama A&M, Nov. 13, 2009

Highest Free Throw Percentage (min. 10 attempts)

- 1. 93.3% (14-15), vs. Georgia, Feb. 15, 2012
- 2. 92.3% (12-13), vs. Tennessee, March 3, 2011
- 3. 90.9% (20-22), vs. Ole Miss, Feb. 22, 2011
- 4. 84.8% (28-33), vs. The Citadel, Dec. 20, 2008
- 5. 82.4% (14-17), at LSU, Feb. 2, 2011

Most Offensive Rebounds

- 1. 23, vs. Winthrop, Nov. 16, 2008
- 2. 22, vs. Baylor, Jan. 2, 2010
- 3. 21, vs. USC Upstate, Nov. 23, 2010
 - 21, vs. Radford, Nov. 19, 2010
 - 21, at Michigan State, Nov. 16, 2010
 - 21, vs. Richmond, Dec. 16, 2009

Most Defensive Rebounds

- 1. 36, at WKU, Nov. 27, 2010
- 2. 34, vs. USC Upstate, Nov. 23, 2010
- 3. 33, vs. Gardner-Webb, Nov. 25, 2008
- 4. 31, vs. Georgia Southern, Nov. 16, 2009 31, at Georgia, March 7, 2009

Most Total Rebounds

- 1. 55, vs. USC Upstate, Nov. 23, 2010
- 2. 53, at WKU, Nov. 27, 2010
- 52, vs. Gardner-Webb, Nov. 25, 2008
- 4. 51, vs. Radford, Nov. 19, 2010
- 5. 48, vs. Vanderbilt, Jan. 8, 2011 48, vs. Winthrop, Nov. 16, 2008

Most Personal Fouls

- 1. 30, at Arkansas, Feb. 17, 2010 30, at Florida, Feb. 3, 2009
- 27, vs. Davidson, March 17, 2009
- 26, vs. Auburn, Jan. 29, 2011 26, at Vanderbilt, Feb. 28, 2009 26, at LSU, Jan. 14, 2009

Most Points

- 1. 97, vs. Jacksonville, Nov. 27, 2009
- 2. 94, vs. Elon, Nov. 12, 2010
- 3. 93, at Florida, Feb. 3, 2009
- 4. 91, vs. SC State, Jan. 4, 2011
- 5. 90, vs. Georgia Southern, Nov. 16, 2009 90, vs. NC Central, Dec. 16, 2008

Fewest Points

- 1. 47, at Alabama, Jan. 12, 2011
- 48, at Georgia, Feb. 26, 2011
- 52, vs. Kentucky, Feb. 4, 2012 52, at Auburn, Jan. 21, 2012
- 53. at Elon. Nov. 15. 2011
- 53, at Tennessee, Feb. 6, 2010
- 7. 55, vs. Tennessee, Feb. 20, 2010
 - 55, vs. Ole Miss, March 10, 2011

Most Assists

- 1. 23, vs. Elon, Nov. 12, 2010
- 2. 20, vs. NC Central, Dec. 16, 2008
- 3. 18, vs. Georgia Southern, Nov. 16, 2009
- 4. 17, vs. SC State, Jan. 3, 2012
 - 17, vs. SC State, Jan. 4, 2011
 - 17, vs. Georgia, Feb. 7, 2009
- 17, vs. Jacksonville State, Nov. 14, 2008

Fewest Turnovers

- 1. 5, vs. Mississippi State, March 13, 2009
- 2. 6, vs. Florida, Feb. 10, 2010
 - 6, vs. Baylor, Jan.. 2, 2010
 - 6, vs. Wofford, Jan. 5, 2009
- 5. 7, at Tennessee, Feb. 8, 2012 7, vs. Tennesse State, Nov. 20, 2011
 - 7, at Elon, Nov. 15, 2011
 - 7, vs. Florida, Feb. 23, 2010
 - 7, at Georgia, Feb. 13, 2010
 - 7, vs. Boston College, Jan. 1, 2010

Most Blocks

- 1. 16, vs. Kentucky, Feb. 25, 2009
- 2. 15, vs. SC State, Jan. 4, 2011
- 3. 12, vs. Vanderbilt, Jan. 8, 2011 12, vs. Georgia Southern, Nov. 16, 2009
- 11, vs. Auburn, Jan. 29, 2011
 - 11, vs. Richmond, Dec. 16, 2009

Most Steals

- 1. 18, at Princeton, Dec. 2, 2008
- 2. 16, vs. Furman, Dec. 21, 2009
- 3. 15, vs. Vanderbilt, Jan. 16, 2008
 - 15, vs. NC Central, Dec. 16, 2008
- 14, vs. Baylor, Jan. 2, 2010
- 14, at Clemson, Dec. 6, 2009
- 14, vs. USC Upstate, Nov. 22, 2008

Most Points At Halftime

- 1. 52, vs. Alabama, A&M, Nov. 13, 2009
- 2. 49, vs. Radford, Nov. 19, 2010
 - 49, vs. Jacksonville, Nov. 27, 2009
- 4. 47, vs. Longwood, Jan. 5, 2010
 - 47, vs. USC Upstate, Nov. 22, 2008 47, vs. Jacksonville State, Nov. 14, 2008

Most Points By Opponent

- 1. 98, Clemson, Dec. 30, 2008
- 2. 97, Florida, Feb. 3, 2009
- 3. 96, Vanderbilt, Feb. 28, 2009
- 4. 93, Jacksonville, Nov. 27, 2009
- 5. 92, Arkansas, Feb. 17, 2010

Fewest Points By Opponent

- 1. 41, USC Upstate, Nov. 23, 2010
- 2. 42, SE Louisiana, Dec. 21, 2011
- 3. 43, NC Central, Dec. 16, 2008
- 4. 45, Wofford, Dec. 28, 2011
- 5. 48, Furman, Dec. 5, 2008

Most Field Goals Made By Opponent

- 1. 36, Clemson, Dec. 30, 2008
- 2. 35, Tennessee, March 5, 2009
- 3. 33, Boston College, Jan. 1, 2011
- 33. Vanderbilt, Jan. 16, 2010
- 5. 32, Kentucky, Feb. 4, 2012
 - 32, WKU, Nov. 27, 2010 32, Kentucky, Feb. 25, 2010

- **Fewest Field Goals Made By Opponent**
- 1. 15, SE Louisiana, Dec. 21, 2011
- 15. USC Upstate, Nov. 23, 2010
- 3. 16, at Elon, Nov. 15, 2011
- 16, Furman, Dec. 5, 2008 5. 17, Western Carolina, Nov. 11, 2011

 - 17, Wofford, Dec. 11, 2010 17, NC Central, Dec. 16, 2008

Most Rebounds By Opponent

- 1. 57, Miami (Fla.), Nov. 22, 2009
- 2. 52, WKU, Nov. 27, 2010
- 52, Baylor, Jan. 2, 2010 4. 50, Mississippi State, March 13, 2009
- 5. 49, Alabama, March 3, 2010 49, Georgia, March 7, 2009

Fewest Rebounds By Opponent

- 1. 25, Florida, January 14, 2012
- 27, Vanderbilt, January 10, 2012 27, Tennessee, March 3, 2011
- 4. 28, Southern California, Nov. 26, 2011
 - 28, Tennessee State, Nov. 20, 2011
 - 28, Vanderbilt, March 6, 2010
 - 28, Presbyterian, Dec. 23, 2008 28, Furman, Dec. 5, 2008

GAME 1 - SOUTH CAROLINA, 75, WESTERN CAROLINA 50 COLUMBIA, S.C. - NOV. 11, 2011

COLUMBIA, S.C. - Freshman Anthony Gill and sophomore Brenton Williams scored 14 and 13 points, respectively, to lead the South Carolina men's basketball team to a season-opening 75-50 victory over Western Carolina on Friday night at Colonial Life Arena.

Gill was 6-of-7 from the floor, including 1-for-1 from 3-point range, while Williams was 5-for-8 on the night. Williams also led a solid defensive effort, collecting five of the Gamecocks' 11 steals. Senior Malik Cooke added 10 points and seven rebounds, and junior Lakeem Jackson filled the stat sheet with five points, five assists, 10 rebounds and three steals.

With the win, the Gamecocks (1-0) claim their 11th straight season opener, including a 4-0 mark under head coach Darrin Horn.

South Carolina dominated nearly every statistical category as it shot 50.8 percent from the floor (30-of-59) and held the Catamounts to 36.2 percent shooting (17-of-47). The Gamecocks also held a decisive advantage in points in the paint (46-18), second chance points (20-9), bench points (38-16) and points off turnovers (22-15) and they controlled the boards with a 37-29 edge, including 18 offensive boards.

The Gamecocks used their defensive pressure to break an 8-8 tie early on with an 8-0 run, including six straight points off turnovers. Williams made a transition layup off a steal by Brian Richardson to cap the run and give South Carolina a 16-8 lead at the 10:40 mark.

Western Carolina (0-1) scrapped back with back-to-back 3-pointers and a dunk by Brandon Boggs to knot the game at 16-16, but South Carolina scored the next nine points to build a lead it would not relinquish. Williams gave the Gamecocks their biggest lead of the half at 33-22 by converting a layup off a steal by Jackson, one of five South Carolina had in the half. Williams, who paced the Gamecocks with 11 points in the half, sank a pair of free throws with less than a minute remaining to give South Carolina a 35-25 advantage heading into the locker room.

The Gamecocks outscored Western Carolina 40-25 in the second half as they held the Catamounts to just 32 percent shooting. Gill drained a 3-pointer at the 17:00 mark to give South Carolina a 43-29 lead. After Boggs knocked down a jumper to trim the Gamecocks' lead to 43-33 with 15:06 remaining, South Carolina outscored Western Carolina 26-10 over the next 10 minutes to pull away for the win.

Sophomore Eric Smith chipped in a career-high nine points and four assists for the Gamecocks

Trey Sumler and Harouna Mutombo netted 11 points apiece to lead Western Carolina.

Official Basketball Box Score -- Game Totals -- Final Statistics Western Carolina vs South Carolina 11/11/11 7 p.m. at Columbia, S.C. (Colonial Life Arena)

Western Carolina 50 ● 0-1

			Total	3-Ptr		Rel	oour	ds .							
##	Player		FG-FGA	FG-FGA	FT-FTA	Off	Def	Tot	PF	TP	Α	TO	Blk	Stl	Min
32	KING, Tawaski	f	2-5	0-0	0-1	1	1	2	5	4	1	1	0	1	29
40	ROSS, Preston	f	0-2	0-2	1-2	0	0	0	1	1	0	1	0	0	12
05	SUMLER, Trey	9	2-5	2-3	5-6	1	3	4	2	11	4	5	0	1	35
22	MUTOMBO, Harouna	9	4-9	0-1	3-5	3	5	8	2	11	1	3	0	0	30
24	BOGGS, Brandon	9	3-8	1-4	0-0	2	1	3	2	7	1	3	2	1	28
00	TANKELEWICZ, Tom		2-5	1-2	1-2	2	2	4	1	6	0	0	0	1	14
01	HALL, Kenny		0-0	0-0	0-0	0	1	1	1	0	0	0	0	0	4
02	DUNFORD, Dillon		0-0	0-0	0-0	0	0	0	0	0	0	1	0	0	1
04	COLE, Keaton		3-9	2-6	0-0	0	1	1	0	8	3	5	0	3	28
25	SINCLAIR, James		1-1	0-0	0-0	0	0	0	0	2	0	0	0	0	3
33	HOLLIS, Ishmael		0-1	0-0	0-0	0	1	1	2	0	0	0	0	1	10
44	SMITHSON, Sam		0-2	0-0	0-0	1	0	1	1	0	0	0	2	0	6
	Team					3	1	4							
_	Totals	T	17-47	6-18	10-16	13	16	29	17	50	10	19	4	8	200

FG % 1st Half: 9-22 40.9% 2nd half: 8-25 32.0% Game: 17-47 36.2% 3FG % 1st Half: 2-8 25.0% 2nd half: 4-10 40.0% Game: 6-18 33.3% FT % 1st Half: 5-9 55.6% 2nd half: 5-7 71.4% Game: 10-16 62.5%

Deadball Rebounds 3,1

South Carolina 75 • 1-0

			Total	3-Ptr		Reb	oun	ds							
##	Player		FG-FGA	FG-FGA	FT-FTA	Off	Def	Tot	PF	TP	Α	TO	Blk	Stl	Min
13	GILL, Anthony	f	6-7	1-1	1-2	2	2	4	2	14	1	1	0	0	23
15	COOKE, Malik	f	3-8	0-0	4-6	5	2	7	0	10	1	3	0	0	23
24	HARRIS, Damontre	f	1-4	0-0	1-2	1	0	1	4	3	0	1	2	0	19
30	JACKSON, Lakeem	g	2-4	0-0	1-1	2	8	10	2	5	5	0	0	3	21
32	LEONARD, Damien	g	2-10	1-5	0-0	1	0	1	1	5	0	1	1	1	22
01	WILLIAMS, Brenton		5-8	1-1	2-2	0	2	2	1	13	1	4	0	5	17
02	RICHARDSON, Brian		2-4	1-3	0-0	1	0	1	1	5	1	0	1	1	19
05	SMITH, Eric		4-6	1-2	0-2	0	0	0	0	9	4	1	0	0	19
33	SLAWSON, RJ		3-4	0-0	1-2	3	0	3	3	7	1	0	0	1	21
45	GEATHERS, Carlton		2-4	0-0	0-0	1	5	6	0	4	0	0	1	0	16
	Team					2	0	2				1			
	Totals		30-59	5-12	10-17	18	19	37	14	75	14	12	- 5	11	200

FG % 1st Half: 15-30 50.0% 2nd half: 15-29 51.7% Game: 30-59 50.8% 3FG % 1st Half: 1-4 25.0% 2nd half: 4-8 50.0% Game: 5-12 41.7% FT % 1st Half: 4-6 66.7% 2nd half: 6-11 54.5% Game: 10-17 58.8%

Deadball Rebounds 1,2

Officials: Mike Kitts, Brian Shey, Carlos Gonzalez Technical fouls: Western Carolina-None. South Carolina-None. Attendance: 9330 2011-12 Season Opener

Score by periods	1st	2nd	Total
Western Carolina	25	25	50
South Carolina	35	40	75

| In Off 2nd Fast | Points | Paint T/O Chance Break Bench | WCU 18 15 9 10 16 | SC 46 22 20 19 38 |

Last FG - WCU 2nd-00:33, SC 2nd-01:11. Largest lead - WCU by 3 1st-13:26, SC by 27 2nd-01:11.

Score tied - 5 times. Lead changed - 3 times.

GAME 2 - SOUTH CAROLINA 53, ELON 58

ELON, N.C. - NOV. 15, 2011

ELON, N.C. - The South Carolina men's basketball team (1-1) suffered a 58-53 non-conference loss at Elon (1-1) on Tuesday. Freshman forward Anthony Gill and senior Malik Cooke led the Gamecocks with nine points each.

The team's combined for 42 fouls in the game, with the Gamecocks called for 24 and Elon 18.

South Carolina shot just 31.3 percent (20-64) in the contest, including an 11.1 percent (3-27) mark from 3-point range.

Elon was led by Lucas Troutman with 16 points on 5-of-8 shooting from the field and a 6-of-6 effort from the free throw line. Freshman guard Austin Hamilton chipped in 12 points and two assists

Back and forth play was the story of the first part of the opening half. Two Troutman free throws gave Elon a 13-10 lead with 10:52 remaining in the first half.

The teams traded layups to follow, before consecutive dunks by sophomore guard Brian Richardson followed by a jumper by sophomore guard Eric Smith gave the Gamecocks their first lead of the game at 20-19 with just over four minutes remaining before halftime.

Elon regained the lead on two Kevin Blake free throws at the 3:52 mark and the Phoenix capitalized during the final minutes of the half to hold an 11-point lead at 34-23 at the break.

South Carolina used a 15-6 run through the first eight minutes of the second half to pull within two at 40-38. Foul trouble plagued the Gamecocks during the later portion of the contest, however, as both Cooke and junior guard Lakeem Jackson fouled out of the game.

Elon held the lead for the remainder of the second half and Ryley Beaumont hit four free throws with under 30 seconds remaining to close the win for the Phoenix.

Official Basketball Box Score -- Game Totals -- Final Statistics South Carolina vs Elon

11/15/11 7:00 p.m. at Elon, N.C. (Alumni Gym)

South Carolina 53 • 1-1

			Total	3-Ptr		Rel	oour	ds							
##	Player		FG-FGA	FG-FGA	FT-FTA	Off	Def	Tot	PF	TP	Α	TO	Blk	Stl	Min
13	GILL, Anthony	f	4-5	0-0	1-3	2	7	9	4	9	0	2	1	0	28
15	COOKE, Malik	f	3-10	1-3	2-2	2	3	5	5	9	1	0	0	0	26
24	HARRIS, Damontre	f	2-6	0-0	4-7	6	4	10	1	8	0	1	1	2	26
30	JACKSON, Lakeem	g	2-4	0-0	1-2	3	1	4	5	5	1	2	0	2	26
32	LEONARD, Damien	g	2-17	1-11	2-2	2	0	2	2	7	2	0	0	2	27
01	WILLIAMS, Brenton		1-3	1-3	0-0	0	1	1	1	3	0	1	0	0	13
02	RICHARDSON, Brian		2-9	0-6	0-0	0	0	0	0	4	0	0	0	1	21
05	SMITH, Eric		3-5	0-2	0-1	0	1	1	2	6	2	1	0	1	14
33	SLAWSON, RJ		1-5	0-2	0-0	1	2	3	2	2	0	0	0	1	11
45	GEATHERS, Carlton		0-0	0-0	0-0	0	1	1	2	0	0	0	0	0	8
	Team					2	2	4							
	Totals		20-64	3-27	10-17	18	22	40	24	53	6	7	2	9	200

FG % 1st Half: 8-32 25.0% 2nd half: 12-32 37.5% Game: 20-64 31.3% 3FG % 1st Half: 0-12 0.0% 2nd half: 3-15 20.0% Game: 3-27 11.1% FT % 1st Half: 7-11 63.6% 2nd half: 3-6 50.0% Game: 10-17 58.8%

Rebounds 3

Elon 58 • 1-1

			lotai	3-Ptr		. Kei	oour	ıas .							
##	Player		FG-FGA	FG-FGA	FT-FTA	Off	Def	Tot	PF	TP	Α	TO	Blk	Stl	Min
21	BEAUMONT, Ryley	f	1-2	1-1	3-4	0	5	5	3	6	0	1	0	0	20
31	TROUTMAN, Lucas	f	5-8	0-0	6-6	2	3	5	4	16	2	2	2	0	25
01	SPRADLIN, Drew	g	2-5	2-4	0-0	1	4	5	1	6	2	4	0	0	25
10	HAMILTON, Austin	g	4-7	0-1	4-8	0	3	3	2	12	2	1	0	0	32
24	KOCH, Sebastian	g	0-5	0-4	2-2	1	2	3	2	2	1	1	0	0	27
00	BONNEY, Josh		0-2	0-0	0-0	0	2	2	1	0	0	1	0	1	7
11	BLAKE, Kevin		0-3	0-2	3-6	1	5	6	0	3	0	0	1	0	28
12	DUGAS, Roger		1-1	0-0	0-0	0	0	0	0	2	0	1	0	0	5
23	EDOMWONYI, Egheosa		0-2	0-0	2-2	1	1	2	5	2	1	3	0	0	17
44	ERVIN, Brett		3-5	3-4	0-0	2	4	6	0	9	1	0	0	0	14
	Team					0	1	1							
	Totals		16-40	6-16	20-28	8	30	38	18	58	9	14	3	1	200

FG % 1st Half: 8-19 42.1% 2nd half: 8-21 38.1% Game: 16-40 40.0% 3FG % 1st Half: 5-8 62.5% 2nd half: 1-8 12.5% Game: 6-16 37.5% FT % 1st Half: 13-16 81.3% 2nd half: 7-12 58.3% Game: 20-28 71.4%

Rebounds

Officials: John Hampton, Lee Cassell, John Heatly Technical fouls: South Carolina-None. Elon-None. Attendance: 1589

Score by periods	1st	2nd	Total
South Carolina	23	30	53
Elon	34	24	58

| In Off 2nd Fast | Points Paint T/O Chance Break Bench | SC 26 8 10 6 15 | ELON 10 2 7 0 16

Last FG - SC 2nd-00:01, ELON 2nd-04:58. Largest lead - SC by 1 1st-04:38, ELON by 11 1st-00:16. Score tied - 4 times. Lead changed - 2 times.

GAME 3 - SOUTH CAROLINA 63, TENNESSEE STATE 64 COLUMBIA, S.C. - NOV. 20, 2011

COLUMBIA, S.C. - The South Carolina Gamecocks (1-2) suffered a 64-63 defeat against Tennessee State (2-2) on Sunday night at Colonial Life Arena competing in the Continental Tire Las Vegas Invitational. Sophomore guard Eric Smith led the Gamecocks with 18 points, doubling a career high.

Tennessee State started a run as the game passed the 10-minute mark and held a 15-9 lead with just over eight minutes left in the opening half. Carolina gained new life 30 seconds later after senior Malik Cooke poked the ball free from a Tiger guard and Lakeem Jackson collected the loose ball to take it down the floor and slam home a two-handed dunk.

Tennessee State's Robert Covington would hit a 3 at the other end, but Cooke would follow with a free throw and Damien Leonard hit a 3 from the corner to pull the Gamecocks to within three points of the Tigers with 5:31 left in the stanza. Following the under-four minute media timeout, Tennessee State's Jordan Cyphers buried two 3s and added three free throws, as the Tigers took a 33-19 lead into the locker room at halftime.

Sophomore forward Damontre Harris would convert a three-point play and Smith would hit a pair of 3s from the left wing to bring the Garnet and Black scratching back in the second half. With 10:07 left, Smith drove to the hole and dished a pass to RJ Slawson who finished the possession with a layup to near the score at 49-38.

The Tigers took a timeout to halt the momentum, but the Gamecocks' run wasn't over, as right off the break solid defense set up Cooke for a mid-range jumper followed by a 3 from the wing to pull within six points of the Tiger lead with 8:46 remaining.

Following the under-eight minute media timeout, Carolina pressed the Tigers off the break and Slawson came up with a steal at mid-court to set up a deep 3 from Smith at the top of the key to pull the Gamecocks to within two points with 7:20 left on the clock.

With 3:17 remaining, Tennessee State's Wil Peters hit a 3 to push the lead to 63-56 Tigers, but Smith would respond with two more 3s to pull the lead back to two with 1:19 remaining in the contest.

A steal by Leonard gave the ball to Carolina with under a minute left. Slawson would be fouled under the basket with a chance to tie, as the score stood at 64-62 with seven seconds remaining. Slawson would hit one of the two attempts from the line, and the Tigers would miss the front end of a bonus shot from the line at the other end, but Tennessee State held on to earn the 64-63 win.

The Gamecocks held the advantage in the paint, outscoring the Tigers 24-14 and holding the rebounding advantage

Smith posted a career high with 18 points, while Jackson would add 12, and Cooke and Slawson contributed 10 apiece.

Official Basketball Box Score -- Game Totals -- Final Statistics Tennessee State vs South Carolina 11/20/11 6 p.m. at Columbia, S.C. (Colonial Life Arena)

Tennessee State 64 ● 2-2

			rotai	3-Ptr		Kei	ooun	ıas .							
##	Player		FG-FGA	FG-FGA	FT-FTA	Off	Def	Tot	PF	TP	Α	TO	Blk	Stl	Min
31	MOORE, Kenny	f	2-7	0-3	3-6	0	4	4	2	7	2	1	0	1	22
33	COVINGTON, Robert	f	5-12	3-7	3-4	1	8	9	2	16	3	1	0	1	37
34	RHETT, M.J.	f	0-1	0-0	0-0	0	2	2	4	0	1	1	0	1	15
02	MILLER, Patrick	g	4-8	1-1	2-5	0	1	1	3	11	6	2	0	3	32
10	PETERS, Wil	g	3-7	2-5	0-0	0	1	1	2	8	0	4	0	3	34
03	BUTCHER, Kharon		1-1	1-1	0-0	0	2	2	1	3	2	0	0	0	15
12	BAWA, Muniru		0-1	0-0	0-0	0	0	0	0	0	0	0	0	0	4
21	THORNTON, Kellen		3-3	0-0	1-2	1	1	2	5	7	1	1	0	0	18
44	GREEN, Michael		0-0	0-0	0-0	0	0	0	2	0	0	2	0	0	7
45	CYPHERS, Jordan		3-7	3-5	3-4	1	1	2	2	12	0	1	1	0	16
	Team					3	2	5							
	Totals		21-47	10-22	12-21	6	22	28	23	64	15	13	1	9	200

FG % 1st Half: 10-26 38.5% 2nd half: 11-21 52.4% Game: 21-47 44.7% 3FG % 1st Half: 6-13 46.2% 2nd half: 4-9 44.4% Game: 10-22 45.5% FT % 1st Half: 7-14 50.0% 2nd half: 5-7 71.4% Game: 12-21 57.1%

Deadball Rebounds 6,2

Deadball Rebounds 4,2

South Carolina 63 • 1-2

1			Total			. IXCI	Jour	ius							
##	Player		FG-FGA	FG-FGA	FT-FTA	Off	Def	Tot	PF	TP	Α	TO	Blk	Stl	Min
13	GILL, Anthony	f	1-3	0-0	0-0	1	1	2	2	2	3	0	0	0	21
15	COOKE, Malik	f	4-12	1-6	1-2	1	5	6	4	10	2	4	3	2	36
24	HARRIS, Damontre	f	2-2	0-0	1-1	0	7	7	2	5	0	0	2	0	16
30	JACKSON, Lakeem	g	5-6	0-0	2-4	0	2	2	1	12	3	4	0	0	26
32	LEONARD, Damien	g	1-5	1-5	2-4	1	0	1	3	5	2	2	0	2	24
01	WILLIAMS, Brenton		0-1	0-1	1-2	0	0	0	0	1	0	0	0	0	2
02	RICHARDSON, Brian		0-8	0-5	0-0	1	0	1	3	0	2	0	0	0	16
05	SMITH, Eric		6-10	5-7	1-1	0	2	2	2	18	1	4	0	0	18
33	SLAWSON, RJ		3-7	0-2	4-6	3	3	6	3	10	0	2	1	1	28
45	GEATHERS, Carlton		0-1	0-0	0-0	1	1	2	1	0	0	0	1	0	13
	Team					4	0	4							
	Totals	1	22-55	7-26	12-20	12	21	33	21	63	13	16	7	5	200

Rehounds

FG % 1st Half: 5-22 22.7% 2nd half: 17-33 51.5% Game: 22-55 40.0% 3FG % 1st Half: 1-8 12.5% 2nd half: 6-18 33.3% Game: 7-26 26.9% FT % 1st Half: 8-15 53.3% 2nd half: 4-5 80.0% Game: 12-20 60.0%

Officials: Bill Covington Jr., Ron Tyburski, Sean Casady Technical fouls: Tennessee State-None. South Carolina-None. Attendance: 9045

Score by periods	1st	2nd	Total
Tennessee State	33	31	64
0 11 0 11	10	4.4	

Las Vegas Invitational

core by periods	1st	2nd	Total		In	Off	2nd	Fast	
ennessee State	33	31	64	Points	Paint	T/0	Chance	Break	Bench
outh Carolina	19	44	63	TSU SC	24	15	9	11	22

Last FG - TSU 2nd-03:17, SC 2nd-01:19. Largest lead - TSU by 22 2nd-14:49, SC by 4 1st-16:50.

Lead changed - 3 times.

GAME 4 - SOUTH CAROLINA 61, MISS VALLEY STATE 57 COLUMBIA, S.C. - NOV. 22, 2011

COLUMBIA, S.C. - The South Carolina Gamecocks (2-2) rallied for a 61-57 victory over Mississippi Valley State (0-4) on Tuesday night at Colonial Life Arena competing in the second game of the Continental Tire Las Vegas Invitational. Senior forward Malik Cooke led the Gamecocks with 18 points, and freshman guard Damien Leonard scored a career-high 16 points for the Gamecocks. Freshman forward Anthony Gill corralled a game-leading seven rebounds, and redshirt freshman Carlton Geathers blocked a career high three shots.

Mississippi Valley State was led by junior guard Terrance Joyner with 22 points and senior forward Falando Jones who tallied 11 points in the contest. The Delta Devil's senior guard Cor-J Cox pulled down a game-leading seven rebounds. Senior center Paul Crosby and freshman guard Luca Pajkovic added six boards for MVSU.

After giving up the first basket to Mississippi Valley State, the Gamecocks went on a 23-7 run to start the game. Leonard led the charge during the Gamecocks' surge with 12 points on a 4-of-5 performance from behind the arc. The run gave the Gamecocks a 14-point lead, their largest of the game, at the 8:16 mark in the first half.

Mississippi Valley State found a rhythm and went on a run of their own. The Delta Devils outscored the Gamecocks 14 to 5 over the last 6:59 of the first half to pull within four points at the break. Geathers blocked Amos Studivant's jumper in the lane that would have tied the game at 28. Cooke was fouled on the subsequent rebound and knocked down two free throws with 21 seconds left in the half to give the Gamecocks a 30-26 advantage at the break.

Mississippi Valley State took the lead early coming out of the locker room on back-to-back transition layups to begin the second half by Kevin Burwell and Terrance Joyner. Joyner drew sophomore forward Damontre Harris' third foul and converted a three-point play that gave the Delta Devils a 31-30 lead, their first lead of the game since the opening basket.

South Carolina, who had begun to chip away at the MVSU lead since the 6:36 mark in the second half, then began a feverish comeback that was ignited by the Gamecocks defense. Sophomore forward R.J. Slawson stole the ball at midcourt due to the South Carolina press. Sophomore guard Eric Smith drained a three-pointer, which was assisted by Slawson on a crosscourt pass, to cut the lead to five at 48-53 with 3:19 remaining. South Carolina continued to apply the press and forced another turnover, which resulted in two Leonard free throws to bring the Gamecocks to within three. A third consecutive steal, this time on an inbounds pass created a Leonard fast break layup to cut the MVSU lead to one at 52-53.

Gill drew a charge on Crosby to give the Gamecocks a chance to take the lead. Slawson drained a jumper with just 2:00 minutes remaining to take the lead at 54-53. Cooke put back a Slawson miss to extend the Gamecocks' lead to three Cooke collected a loose ball and hit two free throws to make the score 58-53 with 55.7 to go in the game.

The Delta Devils cut the Gamecocks' lead to one at a score of 58-57 on shots by Cox and freshman guard Brent Arrington with just 24 seconds remaining, but Cooke extended the Gamecock lead to 61-57 on two trips to the line.

Official Basketball Box Score -- Game Totals -- Final Statistics Miss. Valley State vs South Carolina 11/22/11 7 p.m. at Columbia, S.C. (Colonial Life Arena)

Miss. Valley State 57 • 0-4

			Total	3-Ptr	i	Rel	oour	ıds							
##	Player		FG-FGA	FG-FGA	FT-FTA	Off	Def	Tot	PF	TP	Α	TO	Blk	Stl	Min
12	STUDIVANT, Amos	f	1-3	0-0	1-4	0	2	2	4	3	0	1	0	0	22
23	JONES,Falando	f	3-7	1-2	4-4	0	2	2	5	11	6	1	1	3	32
32	CROSBY,Paul	С	2-7	0-1	1-1	2	4	6	3	5	0	4	2	1	32
03	JOYNER, Terrence	g	8-13	4-5	2-4	0	1	1	5	22	2	3	1	2	37
25	BURWELL, Kevin	g	2-7	1-4	0-0	1	1	2	3	5	3	1	0	0	35
05	PAJKOVIC,Luka		0-0	0-0	0-0	0	0	0	0	0	0	0	0	0	1
11	ARRINGTON, Brent		1-5	0-3	2-3	2	4	6	2	4	1	2	0	2	16
21	COX,Cor-J		3-7	1-2	0-0	1	7	8	2	7	0	2	1	0	25
	Team					1	2	3							
	Totals		20-49	7-17	10-16	7	23	30	24	57	12	14	5	8	200

FG % 1st Half: 7-24 29.2% 2nd half: 13-25 52.0% Game: 20-49 40.8% Deadhall 3FG % 1st Half: 4-11 36.4% 2nd half: 50.0% Game: 7-17 FT % 1st Half: 8-12 66.7% 2nd half: 2-4 50.0% Game: 10-16 62.5%

South Carolina 61 • 2-2

		Total	3-Ptr		Rel	oour	ıds							
##	Player	FG-FGA	FG-FGA	FT-FTA	Off	Def	Tot	PF	TP	Α	TO	Blk	Stl	Min
13	GILL, Anthony f	3-6	0-0	2-3	3	5	8	3	8	1	2	0	0	29
15	COOKE, Malik f	4-8	0-3	10-12	1	3	4	1	18	3	1	2	3	32
24	HARRIS, Damontre f	1-3	0-0	2-2	2	1	3	2	4	0	1	1	0	19
05	SMITH, Eric g	3-6	2-3	0-1	1	2	3	2	8	2	4	0	2	31
32	LEONARD, Damien	5-12	4-9	2-2	0	3	3	2	16	0	3	0	1	32
02	RICHARDSON, Brian	1-5	0-3	0-0	0	2	2	1	2	1	1	0	0	11
30	JACKSON, Lakeem	0-2	0-0	1-3	2	1	3	1	1	0	1	0	0	19
33	SLAWSON, RJ	2-6	0-0	0-2	1	2	3	4	4	2	0	1	1	16
45	GEATHERS, Carlton	0-0	0-0	0-0	0	3	3	1	0	0	0	3	0	11
	Team				2	2	4							
	Totals	19-48	6-18	17-25	12	24	36	17	61	9	13	7	7	200

FG % 1st Half: 10-21 47.6% 2nd half: 9-27 33.3% Game: 19-48 39.6% 3FG % 1st Half: 5-10 50.0% 2nd half: 1-8 12.5% Game: 6-18 33.3% FT % 1st Half: 5-10 50.0% 2nd half: 12-15 80.0% Game: 17-25 68.0%

Deadhall Rebounds 2,1

Officials: Alan Spainhour, Matt Potter, Tim Haddix Technical fouls: Miss. Valley State-None. South Carolina-None. Attendance: 6723

Las Vegas Invitational

Score by periods 1st 2nd Total Miss. Valley State 26 31 **57** South Carolina 30 | 31 | **61**

Last FG - MVSUM 2nd-00:24, SC 2nd-01:19. Largest lead - MVSUM by 11 2nd-06:36, SC by 14 1st-08:16.

T/O Chance Break Bench 15 3 8 11 17 14 13 7 Points

Lead changed - 5 times.

GAME 5 - SOUTH CAROLINA, 62, #1 NORTH CAROLINA 87 LAS VEGAS, NEV. - NOV. 25, 2011

LAS VEGAS. - The South Carolina men's basketball team (2-3) suffered an 87-62 loss to No. 1 North Carolina (5-0) on Friday in the Continental Tire Las Vegas Invitational, held at the Orleans Arena in Las Vegas. Sophomore forward RJ Slawson had an impressive game for South Carolina, posting career highs with 13 points, 14 rebounds and four blocks in the loss.

The Gamecocks had four reach double figures in the game, with freshman guard Damien Leonard leading the way with 15 points, followed by Slawson with 13, senior forward Malik Cooke with 12 and freshman forward Anthony Gill with 10. Slawson's 14 rebounds were a game high.

The top-ranked Tar Heels were led by Harrison Barnes with 21 points, while John Henson added 18 and P.J. Hairston tallied 19. Sophomore guard Kendall Marshall collected 14 assists and six steals.

North Carolina jumped out to a 27-10 lead midway through the first half, but sparked by Slawson's play, the Gamecocks battled back before halftime, where the Tar Heels would hold a 45-32 advantage.

Leonard hit two early 3s in the second half to pull Carolina within 11 at 51-40 with 16 minutes to go in the half.

The teams would trade buckets, but UNC would use a late run to push the final score to 87-62.

South Carolina shot 41.8 percent from the floor, hitting a season high nine 3s in the contest, paced by Leonard's season high five 3s.

Official Basketball Box Score -- Game Totals -- Final Statistics SC vs NC 11/25/11 7:00pm at The Orleans

SC 62 • 2-3

l				Total	3-Ptr		Rel	oun	ds							
l	##	Player		FG-FGA	FG-FGA	FT-FTA	Off	Def	Tot	PF	TP	Α	TO	Blk	Stl	Min
l	05	SMITH, Eric	*	2-6	2-5	0-0	0	0	0	1	6	3	3	0	0	27
ı	13	GILL, Anthony	*	3-7	0-0	4-6	3	3	6	5	10	2	3	0	1	23
ı	15	COOKE, Malik	*	4-9	2-2	2-4	2	3	5	3	12	4	3	2	2	29
ı	24	HARRIS, Damontre	*	0-2	0-0	0-0	2	3	5	3	0	0	0	1	1	19
ı	32	LEONARD, Damien	*	5-12	5-11	0-0	0	1	1	3	15	0	5	0	0	36
ı	02	RICHARDSON, Brian		2-6	0-4	0-0	0	3	3	4	4	2	3	0	0	19
ı	30	JACKSON, Lakeem		1-2	0-0	0-0	0	2	2	0	2	1	4	0	0	13
ı	33	SLAWSON, RJ		6-10	0-1	1-2	4	10	14	4	13	0	4	4	1	31
ı	45	GEATHERS, Carlton		0-1	0-0	0-0	0	2	2	2	0	0	0	0	0	3
ı		Team					3	2	5							
ı		Totals		23-55	9-23	7-12	14	29	43	25	62	12	25	7	5	200
	3FG	6 % 1st Half: 12-25 48.0% 6 % 1st Half: 3-9 33.3% 6 % 1st Half: 5-9 55.6%	2nd		-30 36.7 -14 42.9 -3 66.7	% Gan		23-55 9-23 7-12	39	.8% .1% .3%						eadball ebounds 3

NC 87 • 5-0

			Total	3-Ptr		Rel	oour	ıds ˌ							
##	Player		FG-FGA	FG-FGA	FT-FTA	Off	Def	Tot	PF	TP	Α	TO	Blk	Stl	Min
01	Dexter Strickland	*	1-3	0-0	0-0	0	3	3	2	2	1	2	0	0	32
05	Kendall Marshall	*	2-3	0-0	0-0	0	2	2	1	4	14	1	0	6	32
31	John Henson	*	8-15	0-0	2-6	2	6	8	2	18	1	2	1	0	29
40	Harrison Barnes	*	6-10	2-3	7-10	2	3	5	2	21	0	3	0	1	24
44	Tyler Zeller	*	4-12	0-0	4-6	4	1	5	4	12	1	1	1	2	20
11	Stilman White		1-1	1-1	0-0	0	0	0	0	3	1	0	0	0	3
14	Desmond Hubert		0-0	0-0	0-0	0	0	0	0	0	0	0	0	0	1
15	P.J. Hairston		5-8	5-8	4-6	1	1	2	1	19	0	0	0	1	15
21	Jackson Simmons		0-0	0-0	0-0	1	0	1	0	0	0	1	0	0	1
22	David Dupont		0-1	0-1	0-0	0	0	0	0	0	0	0	0	0	1
24	Justin Watts		1-4	0-1	0-0	0	1	1	1	2	0	0	0	1	8
30	Patrick Crouch		0-0	0-0	0-0	0	0	0	0	0	1	0	0	0	1
34	Stewart Cooper		0-0	0-0	0-0	0	0	0	0	0	0	0	0	0	1
35	Reggie Bullock		0-4	0-2	0-0	3	2	5	0	0	3	0	0	0	13
43	James Michael McAdoo		3-6	0-0	0-2	0	1	1	2	6	0	0	1	0	19
	Team					2	0	2							
	Totals		31-67	8-16	17-30	15	20	35	15	87	22	10	3	11	200

FG % 1st Half: 16-35 45.7% 2nd half: 15-32 46.9% Game: 31-67 46.3% 3F6 % 1st Half: 3-7 42.9% 2nd half: 5-9 55.6% Game: 8-16 50.0% FT % 1st Half: 10-15 66.7% 2nd half: 7-15 46.7% Game: 17-30 56.7% Officials: Oneil, Stigliano, Schnur Technical fouls: SC-RICHARDSON, Brian; COOKE, Malik. NC-None.

core by periods	1st	2nd	Total		In	Off	2nd	Fast	
С	32	30	62	Points	Paint	T/O	Chance	Break	Bencl
	45	42	87	SC NC	20 44	28	16 16	16	30
G - SC 2nd-00:30, NC	2nd-00:52.				Sco	ore tied	- 0 times	i.	

Lead changed - 0 times

GAME 6 - SOUTH CAROLINA 60, SOUTHERN CALIFORNIA 63 LAS VEGAS, NEV. - NOV. 16, 2011

LAS VEGAS - The South Carolina men's basketball team (2-4) suffered a 63-60 loss to Southern California (3-4) in the final round of the Continental Tire Las Vegas Invitational at the Orleans Arena on Saturday night in Las Vegas. Sophomore forward Damontre Harris led the Gamecocks with a season high 15 points, while the Trojans were paced by sophomore guard Maurice Jones with a game high 28 points.

Led by Harris' 15, three Gamecocks registered double-digit points, as senior forward Malik Cooke added 10 and sophomore guard Brian Richardson contributed a season high 12 points on 4-of-7 shooting from 3-point range. Harris collected a team high six rebounds. The Gamecocks were out-rebounded in the contest for the first time this season.

Jones led all scorers with 28 points, hitting a perfect 7-of-7 from beyond the arc, while adding two layups and three from the foul line. He played 39 minutes in the contest. Sophomore forward Dewayne Dedmon chipped in 15 points and junior forward Aaron Fuller led the Trojans with 10 rebounds.

A Richardson 3 gave South Carolina a 26-23 upperhand with just under four minutes remaining in the first half, but the Trojans would connect on three layups before halftime to hold a 30-26 advantage at the break.

Back-to-back layups by Harris and Cooke to open the second half knotted the score at 30-30 with 18:48 remaining.

The teams would trade baskets through the middle of the half, with neither team holding more than a five-point advantage. A 3 by Cooke with 8:39 remaining gave the Gamecocks a 48-44 edge, but Jones would bury three 3s over the next five minutes to give Southern California a 58-53 lead with 3:09 remaining.

The score stayed close during the final minutes of play. The Gamecocks found themselves down three with 43 seconds to go, but another clutch jumper by Cooke would pull Carolina within one at 60-61 with 33 seconds remaining.

A Gamecock foul would give Jones a one-and-one opportunity with 25 seconds to go. Jones scored both at the line and the Gamecocks were unable to connect on a 3 late in the set, as Southern California won 63-60.

Official Basketball Box Score -- Game Totals -- Final Statistics Southern Cal vs South Carolina 11/26/11 4:30pm at The Orleans

Total 2 Dtv

Southern Cal 63 • 3-4

			rotai	3-Ptr		Ket	oour	ıas							
##	Player		FG-FGA	FG-FGA	FT-FTA	Off	Def	Tot	PF	TP	Α	TO	Blk	Stl	Min
02	ALLEN, G	k	1-4	0-3	0-0	0	1	1	1	2	3	0	0	0	32
10	Jones, Maurice	k	9-15	7-7	3-5	0	1	1	2	28	2	3	0	2	39
14	DEDMON, D	k	6-8	0-0	3-3	5	3	8	3	15	0	2	1	3	35
21	Fuller, Aaron	k	2-6	0-0	2-4	6	4	10	2	6	2	2	0	1	35
25	WESLEY, B	k	4-7	0-0	0-0	1	1	2	3	8	0	2	0	0	35
03	Moore, Alexis		0-2	0-0	0-0	0	1	1	1	0	0	1	0	0	13
24	Munoz, Daniel		0-1	0-0	0-0	1	0	1	0	0	0	0	0	0	0
31	Blasczyk, James		0-1	0-0	0-0	0	2	2	0	0	0	0	0	0	5
33	JACKSON, G		2-4	0-1	0-0	0	1	1	1	4	0	0	0	0	6
	Team					1	0	1							
	Totals	T	24-48	7-11	8-12	14	14	28	13	63	7	10	1	6	200

FG % 1st Half: 12-28 42.9% 2nd half: 12-20 60.0% Game: 24-48 50.0% Deadball 3FG % 1st Half: 2-5 40.0% 2nd half: 5-6 83.3% Game: 7-11 63.6% Rebound: FT % 1st Half: 4-6 66.7% 2nd half: 4-6 66.7% Game: 8-12 66.7% 2nd half: 4-6 66.7% Game: 8-12 66.7%

Rebounds

South Carolina 60 ● 2-4

##	Player		FG-FGA	FG-FGA	FT-FTA	Off	Def	Tot	PF	TP	Α	TO	Blk	Stl	Min
05	SMITH, Eric	*	1-1	1-1	0-0	0	0	0	4	3	1	3	0	1	20
13	GILL, Anthony	*	2-3	0-0	3-3	2	0	2	2	7	2	0	0	2	18
15	COOKE, Malik	*	4-5	1-2	1-1	0	2	2	2	10	0	3	0	1	30
24	HARRIS, Damontre	*	7-11	0-0	1-1	3	3	6	1	15	0	0	2	0	30
32	LEONARD, Damien	*	0-6	0-4	0-0	0	0	0	2	0	0	1	0	0	23
02	RICHARDSON, Brian		4-9	4-7	0-0	0	2	2	2	12	1	2	0	0	27
30	JACKSON, Lakeem		1-1	0-0	2-2	0	1	1	1	4	4	3	1	0	20
33	SLAWSON, RJ		3-6	2-3	1-1	0	3	3	1	9	2	1	1	0	29
45	GEATHERS, Carlton		0-0	0-0	0-0	0	0	0	1	0	0	0	0	0	3
	Team					1	1	2							
	Totals		22-42	8-17	8-8	6	12	18	16	60	10	13	4	4	200

FG % 1st Half: 10-22 45.5% 2nd half: 12-20 60.0% Game: 22-42 52.4% 3FG % 1st Half: 4-10 40.0% 2nd half: 4-7 57.1% Game: 8-17 47.1% FT % 1st Half: 2-2 100.0 2nd half: 6-6 100.0 Game: 8-8 100.0

Total 3-Ptr

Officials: Darren George, Jeb Hartness, Mark Schur Technical fouls: Southern Cal-None. South Carolina-None.

Score by periods	1st	2nd	Total
Southern Cal	30	33	63
South Carolina	26	34	60

Points Paint T/O Chance Break Bench USC 26 18 17 4 4 SC 24 12 9 2 25

Last FG - USC 2nd-00:43, SC 2nd-00:33. Largest lead - USC by 5 2nd-16:52, SC by 4 1st-09:48. Score tied - 9 times. Lead changed - 9 times. Deadball

Largest lead - SC None, NC by 27 2nd-00:52

GAME 7 - SOUTH CAROLINA 67, PROVIDENCE 76

COLUMBIA, S.C. - DEC. 1, 2011

COLUMBIA, S.C. - Despite a late rally, South Carolina (2-5) could not overcome a 14-point deficit and suffered a 76-67 defeat to Providence (6-2) at Colonial Life Arena on Thursday night as a part of the Big East/SEC Challenge. Senior forward Malik Cooke led the Gamecock offense, shooting 8-of-12 from the field and scoring a season-high 21 points. Sophomore guard Eric Smith also added

Sophomore forward R.J. Slawson's eight rebounds paced South Carolina in holding a 40-34 advantage in the rebounding category, and freshman forward Carlton Geathers tied a career-high with three blocks on the night.

The Friars found themselves with a 15-8 lead as the game crossed the 11:00 mark in the first half, but a 3-point basket from Cooke from the top of the key and a tough layup brought the Gamecocks to within two at the halfway point of the first half. Providence would maintain the lead though near the end of the half and went into the break leading the game 34-27.

Carolina would fight back in the second half with a 7-0 run started by a Lakeem Jackson dunk with 11:50 left to play. Cooke would follow with two free throws and sophomore guard Brian Richardson capped off the run with a three-point play to make the game 51-47 Friars with 8:58 left to go.

Providence answered with a pair of free throws by Gerard Coleman and staved off the Gamecock rally to open their lead back up to 10 with five and a half minutes left.

South Carolina staged a late comeback as Cooke hit his third 3 of the night and sophomore Bruce Ellington finished off an acrobatic layup with 3:34 remaining. Cooke would hit another jumper to cut the Friar lead to seven, but Providence would answer with solid free throw shooting to close out the game

Official Basketball Box Score -- Game Totals -- Final Statistics **Providence College vs South Carolina** 12/1/11 7 p.m. at Columbia, S.C. (Colonial Life Arena)

Providence College 76 ● 6-2

			Total 3-Ptr Rebou					Ias							
##	Player		FG-FGA	FG-FGA	FT-FTA	Off	Def	Tot	PF	TP	Α	TO	Blk	Stl	Min
23	HENTON, LaDontae	f	6-9	3-3	3-3	3	5	8	1	18	2	2	0	0	40-
34	GIPLAYE, Ron	f	0-2	0-0	1-2	0	3	3	3	1	0	0	2	0	13
01	COLEMAN, Gerard	g	4-9	0-1	10-13	0	4	4	0	18	4	3	0	1	40
11	COTTON, Bryce	g	3-8	2-4	5-5	2	4	6	2	13	4	3	0	1	39
32		g	7-14	1-3	1-2	0	0	0	2	16	6	5	1	2	39
13	KOFANE, Brice		0-1	0-0	0-0	0	2	2	1	0	0	0	0	0	5
21	GOLDSBROUGH, Lee		0-0	0-0	0-0	0	0	0	0	0	0	0	0	0	2
42	DIXON, Bilal		4-7	0-0	2-2	2	5	7	1	10	0	2	7	0	22
l	Team					0	4	4							
	Totals		24-50	6-11	22-27	7	27	34	10	76	16	15	10	4	200
1															

FG % 1st Half: 13-28 46.4% 2nd half: 11-22 50.0% Game: 24-50 48.0% 3FG % 1st Half: 3-5 60.0% 2nd half: 3-6 50.0% Game: 6-11 54.5% FT % 1st Half: 5-7 71.4% 2nd half: 17-20 85.0% Game: 22-27 81.5% Deadball Rebounds

South Carolina 67 • 2-5

			Total	3-Ptr		oour	ıds								
##	Player	ı	FG-FGA	FG-FGA	FT-FTA	Off	Def	Tot	PF	TP	Α	TO	Blk	Stl	Min
13	GILL, Anthony	f	3-6	0-0	1-1	2	1	З	0	7	2	1	0	0	17
15	COOKE, Malik	f	8-12	3-5	2-2	2	1	3	2	21	3	4	2	4	33
24	HARRIS, Damontre	f	0-1	0-0	0-0	1	1	2	1	0	0	0	1	0	15
05	SMITH, Eric	9	6-13	3-8	1-2	1	2	3	2	16	1	0	0	2	28
32	LEONARD, Damien	9	0-5	0-5	0-0	0	2	2	1	0	0	1	0	0	9
02	RICHARDSON, Brian		2-12	0-6	1-1	2	2	4	3	5	0	0	0	0	17
23	ELLINGTON, Bruce		3-11	0-4	0-0	1	1	2	3	6	1	2	0	0	27
30	JACKSON, Lakeem		2-4	0-1	0-0	5	1	6	2	4	1	2	0	1	24
33	SLAWSON, RJ		2-8	0-1	4-4	4	4	8	4	8	1	2	1	2	22
45	GEATHERS, Carlton		0-0	0-0	0-0	0	3	3	1	0	0	1	3	0	8
	Team					2	2	4							
	Totals	1	26-72	6-30	9-10	20	20	40	19	67	9	13	7	9	200

FG % 1st Half: 12-39 30.8% 2nd half: 14-33 42.4% Game: 26-72 36.1% 3FG % 1st Half: 2-14 14.3% 2nd half: 4-16 25.0% Game: 6-30 20.0% FT % 1st Half: 1-2 50.0% 2nd half: 8-8 100.0 Game: 9-10 90.0% Deadball Rebounds

Officials: Doug Sirmons, Karl Hess, Mike Roberts Technical fouls: Providence College-None. South Carolina-None.

Attendance: 7476

Big East/SEC Challenge

Score by periods	1st	2nd	Total
Providence College	34	42	76
South Carolina	27	40	67

Last FG - PC 2nd-01:36, SC 2nd-00:35. Largest lead - PC by 14 2nd-04:04, SC by 2 1st-19:09.

Off 2nd Fast T/O Chance Break Bench 19 11 16 10 14 21 4 23 Score tied - 1 time

Lead changed - 1 time

GAME 8 - SOUTH CAROLINA 58, CLEMSON 55

CLEMSON, S.C. - DEC. 4, 2011

CLEMSON, S.C. - Malik Cooke hit two free throws with 6.7 seconds remaining to seal a 58-55 South Carolina victory over Clemson on Sunday at Littlejohn Coliseum. The Gamecocks improve to 3-5 on the year, while Clemson falls to 4-3. The victory was South Carolina's first at Clemson since the 2003 campaign, while it was Carolina's second straight victory over the Tigers.

Sophomore forward Damontre Harris contributed 10 points, six rebounds and a career-high five blocks to pace the Gamecocks, and Cooke sealed the win with two free throws in the final seven seconds en route to six points, eight rebounds and four steals in the game. In just his second game back with the basketball team, sophomore guard Bruce Ellington contributed nine points, including two key free throws with 13 seconds

Both teams traded baskets to start the contest before Clemson extended its lead to 22-16 with 8:31 remaining in the opening half. Sophomore guard Eric Smith responded for Carolina with a driving layup, but Clemson's Andre Young connected on a 3 for a 25-18 Tiger advantage with 5:44 on the clock.

Both team's had their offensive chances the remainder of the half. Young hit a layup, and a 3 by Tanner Smith pushed the Tiger lead to 35-25 with just seconds remaining before halftime, but Ellington stepped to the 3-point line and hit a jumper with 1.9 seconds on the clock to pull the Gamecocks within seven at the break, 35-28.

Both teams started slow on the offensive end to open the second half. Junior forward Lakeem Jackson hit a bank shot with 18:42 on the clock and Cooke connected on a jumper 30 seconds later, as the Tiger lead was just three points at the 16-minute mark.

A putback by Harris with 4:36 on the clock knotted the score at 47-47, before a layup by freshman forward Anthony Gill with just over three minutes remaining gave the Gamecocks a 49-47 advantage.

Clemson responded to tie the score at 49 before Gill gave the Gamecocks a 52-49 advantage on a 3 from the wing with 1:19 on the clock.

Clemson's Devin Booker made two free throws to pull within one at 52-51 with 58.1 on the clock, before Smith hit a crucial shot for the Gamecocks, connecting on a jumper assisted by Ellington with 25.9 seconds remaining, pushing the Carolina advantage to 54-51.

Ellington and Cooke both connected on free throw opportunities down the stretch, and Clemson's Smith was unable to tie the score on three free throw attempts, as the Gamecock earned the 58-55 victory.

Official Basketball Box Score -- Game Totals -- Final Statistics South Carolina vs Clemson 12/4/11 3:30 PM at Clemson, SC (Littlejohn Coliseum)

South Carolina 58 • 3-5

		Total 3-Ptr Rebour					ıds							
##	Player	FG-FGA	FG-FGA	FT-FTA	Off	Def	Tot	PF	TP	Α	TO	Blk	Stl	Min
13	GILL, Anthony f	3-7	2-3	2-4	0	6	6	4	10	0	0	0	0	24
15	COOKE, Malik f	2-10	0-2	2-4	5	3	8	2	6	1	1	0	4	35
24	HARRIS, Damontre f	4-9	0-0	2-2	3	3	6	2	10	0	1	5	1	35
30	JACKSON, Lakeem f	4-5	0-1	0-1	1	3	4	1	8	2	2	0	0	25
05	SMITH, Eric	2-3	0-1	0-0	0	2	2	2	4	3	1	0	0	22
02	RICHARDSON, Brian	3-4	2-3	1-2	1	2	3	0	9	0	0	0	0	22
23	ELLINGTON, Bruce	2-8	1-4	4-4	0	0	0	3	9	2	2	0	1	23
32	LEONARD, Damien	1-3	0-1	0-0	0	0	0	0	2	0	0	0	0	5
33	SLAWSON, RJ	0-0	0-0	0-0	0	1	1	2	0	0	0	0	0	6
45	GEATHERS, Carlton	0-1	0-0	0-0	0	0	0	0	0	0	0	0	0	3
	Team				0	3	3				1			
	Totals	21-50	5-15	11-17	10	23	33	16	58	8	8	5	6	200

FG % 1st Half: 12-26 46.2% 2nd half: 9-24 37.5% Game: 21-50 42.0% 3FG % 1st Half: 4-10 40.0% 2nd half: 1-5 20.0% Game: 5-15 33.3% FT % 1st Half: 0-0 0.0% 2nd half: 11-17 64.7% Game: 11-17 64.7%

Clemson 55 • 4-3

		lota	H	3-Ptr		Rei	oour	ıas							
##	Player	FG-F	GΑ	FG-FGA	FT-FTA	Off	Def	Tot	PF	TP	Α	TO	Blk	Stl	Min
24	Jennings, Milton f	3-8	3	0-1	1-2	2	2	4	1	7	1	5	0	0	31
31	Booker, Devin f	2-7	,	0-0	2-2	4	5	9	2	6	2	2	0	1	31
04	Hall, Rod	2-2	2	1-1	1-2	0	0	0	5	6	3	0	0	0	34
05	Smith, Tanner	2-7	7	2-5	6-7	0	6	6	1	12	5	0	0	1	36
11	Young, Andre	3-1	1	2-9	0-0	2	5	7	1	8	2	0	0	0	35
01	Sapp, T.J.	1-3	3	0-1	0-0	0	0	0	1	2	0	1	0	1	12
10	Baciu, Catalin	4-4	ŀ	0-0	2-3	1	2	3	2	10	0	0	1	0	9
21	Narcisse, Bryan	2-8	3	0-1	0-0	2	0	2	1	4	0	2	0	0	8
22	Sullivan, Bernard	0-0)	0-0	0-0	0	1	1	1	0	0	0	0	0	2
32	McDaniels, K.J.	0-0)	0-0	0-0	0	0	0	0	0	0	0	0	0	2
	Team					0	1	1				1			
_	Totals	19-5	0	5-18	12-16	11	22	33	15	55	13	11	1	3	200

FG % 1st Half: 12-26 46.2% 2nd half: 7-24 29.2% Game: 19-50 38.0% 3FG % 1st Half: 5-11 45.5% 2nd half: 0-7 0.0% Game: 5-18 27.8% FT % 1st Half: 6-9 66.7% 2nd half: 6-7 85.7% Game: 12-16 75.0%

Officials: Roger Ayers, Tony Greene, Gary Maxwell Technical fouls: South Carolina-None. Clemson-None. Attendance: 7238

l	Score by periods	1st	2nd	Total
l	South Carolina	28	30	58
l	Clemson	35	20	55

Last FG - SC 2nd-00:29, CU 2nd-00:17. Largest lead - SC by 5 1st-17:48, CU by 10 1st-00:24.

Off 2nd Fast T/O Chance Break Bench 13 9 0 20 CU 22 9 8 Score tied - 4 times

Lead changed - 8 times

Points

GAME 9 - SOUTH CAROLINA, 66, PRESBYTERIAN 58

COLUMBIA, S.C. - DEC. 13, 2011

COLUMBIA, S.C. - Bruce Ellington tallied a season high 15 points to lead South Carolina (4-5) to its second straight win with a 66-58 victory over Presbyterian (4-5) Tuesday night at the Colonial Life Arena.

Ellington, who has increased his scoring output in all three games that he has played since returning to the team, also hit his season high marks with three assists and a steal. Malik Cooke was nearly perfect in his 14-point night, going 5-for-7 from the field and 3-for-3 from the charity stripe. He also made his lone attempt from 3-point range.

Freshman Anthony Gill put together a 10-point, 8-rebound effort, and sophomore Damontre Harris matched his career high with five blocks in the game.

After beginning the night cold from the field and falling behind 20-10 midway through the first half, South Carolina used a 12-0 run over a two-minute period in the second half to turn the tide.

Trailing 30-28, Ellington's free throw on the backend of a three-point play with 15:37 remaining in the game gave the Gamecocks their first lead of the game at 31-30. Brian Richardson added two on Carolina's next possession, and Cooke finished a reverse layup in transition to push the lead to 35-30.

Following a timeout, Cooke responded with five more unanswered points to give the Gamecocks a double-digit lead before the Blue Hose ended the bleeding with a bucket with 13:41 remaining in the game.

Presbyterian was unable to pull within four points for the remainder of the contest with South Carolina swelling its lead to as many as 14 points. The Gamecocks shot 70.4 percent from the field in the second half after only hitting 7-of-29 shots in the first half.

Official Basketball Box Score -- Game Totals -- Final Statistics Presbyterian vs South Carolina 12/13/11 7 p.m. at Columbia, S.C. (Colonial Life Arena)

Total 2 Dtr

Presbyterian 58 • 4-5

			Total 3-Ptr Rebounds													
##	Player		FG-FGA	FG-FGA	FT-FTA	Off	Def	Tot	PF	TP	Α	TO	Blk	Stl	Min	
34	COLEMAN, Al'Lonzo	f	4-9	0-0	2-4	1	5	6	5	10	3	3	0	1	31	
44	REYNOLDS, Jay	f	4-7	0-0	1-2	3	1	4	1	9	0	2	0	0	32	
11	JOHNSON, Josh	g	4-8	3-7	2-2	0	5	5	1	13	1	0	1	1	33	
24	MUTAKABBIR, Khalid	g	6-11	3-4	0-0	0	2	2	4	15	1	3	0	1	37	
33	WASHINGTON, Eric	g	0-3	0-2	2-2	2	3	5	1	2	6	6	0	0	23	
01	CLYBURN, Joshua		0-0	0-0	0-0	0	0	0	1	0	1	2	0	0	11	
02	DEIHL, Tyler		0-0	0-0	0-0	0	0	0	0	0	0	0	0	0	1	
03	MILLER, Pierre		3-6	1-4	1-1	0	0	0	0	8	1	2	0	0	23	
05	HARGRAVE, Ryan		0-1	0-1	0-0	0	0	0	0	0	0	0	0	0	3	
13	TRUSS, William		0-0	0-0	0-0	0	0	0	0	0	0	0	0	0	3	
20	McTAVISH, Ryan		0-0	0-0	1-2	0	0	0	0	1	0	0	1	0	3	
	Team					1	1	2								
Totals 21-45 7-18 9-13 7 17 24 13 58 13 18 2 3														3	200	
FC	6 % 1st Half: 10-20 50.0% 2	nd	half: 11	-25 44.0	ı% Gan	ne: 2	1-45	5 46	.7%					[Deadball	

25.0%

Game: 7-18 38 9%

Game: 9-13 69.2%

South Carolina 66 • 4-5

5-10 50.0% 2nd half:

0.0% 2nd half: 9-13 69.2%

3FG % 1st Half

FT % 1st Half: 0-0

			Total	3-Ptr		Rel	oun	ıds							
##	Player		FG-FGA	FG-FGA	FT-FTA	Off	Def	Tot	PF	TP	Α	TO	Blk	Stl	Min
13	GILL, Anthony	f	3-6	1-1	3-3	4	4	8	2	10	2	5	0	0	33
15	COOKE, Malik	f	5-7	1-1	3-3	1	3	4	1	14	2	1	0	2	27
24	HARRIS, Damontre	f	4-6	0-0	1-1	0	3	3	4	9	2	1	5	0	26
05	SMITH, Eric	g	0-4	0-1	0-0	0	3	3	1	0	2	0	0	0	19
30	JACKSON, Lakeem	g	3-4	0-0	0-0	1	1	2	0	6	3	0	0	2	20
01	WILLIAMS, Brenton		0-3	0-2	0-0	0	0	0	0	0	0	0	0	0	5
02	RICHARDSON, Brian		1-4	0-1	0-0	1	2	3	1	2	0	2	0	2	14
23	ELLINGTON, Bruce		6-14	1-3	2-4	2	1	3	1	15	3	2	0	1	25
32	LEONARD, Damien		3-5	2-2	0-0	0	0	0	2	8	0	2	0	0	10
33	SLAWSON, RJ		1-3	0-0	0-0	1	3	4	2	2	0	0	2	0	17
45	GEATHERS, Carlton		0-0	0-0	0-0	0	1	1	1	0	0	0	0	0	4
	Team					2	0	2							
	Totals		26-56	5-11	9-11	12	21	33	15	66	14	13	7	7	200

FG % 1st Half: 7-29 24.1% 2nd half: 19-27 70.4% BFG % 1st Half: 1-5 20.0% 2nd half: 4-6 66.7% FT % 1st Half: 4-4 100.0 2nd half: 5-7 71.4% Game: 26-56 46.4% Game: 5-11 45.5% Deadball Rebounds

Officials: John Cahill, J.B. Caldwell, Mike Kitts Technical fouls: Presbyterian-None. South Carolina-None. Attendance: 7003

ore by periods	1st	2nd	Total		In	Off	2nd	Fast	
resbyterian	25	33	58	Points	Paint	T/0	Chance	Break	E
South Carolina	19	47	66	PRESB SC	26 34	10 20	10 12	19	
ast FG - PRESB 2nd-02:53, SC 2 argest lead - PRESB by 10 1st-0			2nd-07:07.				l - 1 time. iged - 1 ti		

GAME 10 - SOUTH CAROLINA 66, #2 OHIO STATE 74

COLUMBIA, S.C. - DEC. 17, 2011

COLUMBIA, S.C - South Carolina gave No. 2/2 Ohio State a scare, but the Buckeyes were able to hold on late for a 74-66 win Saturday afternoon at Colonial Life Arena. Ohio State improves to 10-1, and South Carolina falls to 4-6.

Ohio State's Deshaun Thomas posted a career-high 30 points in the absence of Jared Sullinger to lead the Buckeyes to their smallest margin of victory against an unranked opponent. William Buford added 17 points, and Lenzelle Smith Jr. had nine points and nine rebounds for the Buckeyes.

Malik Cooke hit a season-high 21 points and added three assists and two steals for South Carolina. Anthony Gill contributed 11 points and a team-high four rebounds.

Ohio State only got six minutes out of Sullinger, the Preseason Player of the Year who left the court in the first half after injuring his foot. The sophomore had three points, two rebounds and a block before leaving the building on crutches.

The Gamecocks took a 33-29 lead into the half courtesy of Cooke's 10 points and an all-around effort that saw eight players score in the half. The Buckeyes jumped out to a seven-point lead midway through the opening half before the Gamecocks evened the score at 22 with a 3-pointer by Eric Smith with five minutes remaining in the period.

South Carolina took its first lead at 27-26 when Damien Leonard popped a 3-pointer from the baseline, and the team solidified the halftime advantage with Damontre Harris and Cooke scoring the final four points of the half.

Two minutes into the second half, Cooke left the game with an injury, and the Buckeyes took advantage with a 17-6 run to reclaim the lead and momentum before Cooke returned with 12 minutes to go in the

Ohio State pushed its advantage to as many as 13 points in the final five minutes before the Gamecocks fought back in the closing minutes. Trailing 73-66 with 32 seconds remaining, South Carolina had an opportunity to turn it into a two-possession game, but Ohio State forced a turnover and hit a free throw to seal the victory.

Official Basketball Box Score -- Game Totals -- Final Statistics Ohio State vs South Carolina

12/17/11 12 p.m. at Columbia, S.C. (Colonial Life Arena)

Ohio State 74 • 10-1

		Total	3-Ptr		Rel	ooun	ıds							
##	Player	FG-FGA	FG-FGA	FT-FTA	Off	Def	Tot	PF	TP	Α	TO	Blk	Stl	Min
00	Sullinger,Jared f	1-2	0-0	1-1	1	1	2	1	3	0	1	1	0	6
01	Thomas, Deshaun f	13-16	2-5	2-3	5	1	6	2	30	3	5	0	0	40
04	Craft,Aaron g	1-3	0-1	2-5	1	2	3	3	4	4	1	0	2	38
32	Smith Jr.,Lenzelle g	2-6	1-1	4-4	4	5	9	3	9	3	3	0	0	33
44	Buford,William g	5-14	2-6	5-5	0	5	5	2	17	5	1	0	2	40
02	Sibert, Jordan	0-2	0-2	0-0	0	1	1	0	0	1	0	0	1	7
03	Scott,Shannon	0-0	0-0	0-0	0	0	0	1	0	0	0	0	0	2
12	Thompson,Sam	0-0	0-0	0-0	0	0	0	0	0	0	0	0	0	1
23	Williams,Amir	3-5	0-0	0-0	1	3	4	3	6	0	0	2	0	15
30	Ravenel,Evan	2-5	0-0	1-2	2	1	3	4	5	0	2	0	2	18
	Team				0	0	0							
	Totals	27-53	5-15	15-20	14	19	33	19	74	16	13	3	7	200

FG % 1st Half: 12-26 46.2% 2nd half: 15-27 55.6% BFG % 1st Half: 1-7 14.3% 2nd half: 4-8 50.0% FT % 1st Half: 4-5 80.0% 2nd half: 11-15 73.3% Game: 27-53 50.9% Game: 5-15 33.3% 3FG % 1st Half: Game: 15-20 75.0%

South Carolina 66 • 4-6

Rebounds

0.2

			TOLAI	ai 3-Pir Ki				ius .							
##	Player		FG-FGA	FG-FGA	FT-FTA	Off	Def	Tot	PF	TP	Α	TO	Blk	Stl	Min
13	GILL, Anthony	f	4-6	0-0	3-3	2	2	4	2	11	2	4	1	0	18
15	COOKE, Malik	f	6-10	0-1	9-10	2	2	4	2	21	3	2	1	2	31
24	HARRIS, Damontre	f	2-4	0-0	0-0	0	2	2	0	4	1	0	0	1	28
05	SMITH, Eric	g	2-5	1-2	0-0	1	0	1	0	5	1	2	0	0	23
30	JACKSON, Lakeem	g	3-7	0-0	0-1	1	1	2	4	6	0	1	0	0	28
02	RICHARDSON, Brian		0-1	0-0	0-0	0	0	0	0	0	1	1	0	0	3
23	ELLINGTON, Bruce		3-8	2-5	0-0	0	1	1	4	8	1	1	1	0	23
32	LEONARD, Damien		2-6	2-6	1-2	1	2	3	3	7	0	2	0	0	22
33	SLAWSON, RJ		1-2	1-2	0-0	0	0	0	3	3	0	1	0	0	16
45	GEATHERS, Carlton		0-0	0-0	1-2	1	2	3	0	1	0	0	1	0	8
	Team					0	0	0							
	Totals		23-49	6-16	14-18	8	12	20	18	66	9	14	4	3	200

FG % 1st Half: 13-24 54.2% 2nd half: 10-25 40.0% Game: 23-49 46.9% 3FG % 1st Half: 4-7 57.1% 2nd half: 2-9 22.2% Game: 6-16 37.5% FT % 1st Half: 3-5 60.0% 2nd half: 11-13 84.6% Game: 14-18 77.8%

Deadball Rebounds 3,1

Officials: Tony Greene, Mike Eades, Mark Whitehead Technical fouls: Ohio State-Williams,Amir. South Carolina-None Attendance: 13654

Score by periods	1st	2nd	Total
Ohio State	29	45	74
South Carolina	33	33	66

T/O Chance Break Bench 28 17 12 19

Last FG - OSU 2nd-00:49, SC 2nd-00:35. Largest lead - OSU by 13 2nd-04:46, SC by 6 2nd-18:33. Score tied - 5 times Lead changed - 6 times

GAME 11 - SOUTH CAROLINA 62, SE LOUISIANA 43

COLUMBIA, S.C. - DEC. 21, 2011

COLUMBIA, S.C. - South Carolina (5-6) coasted to a 62-43 victory over Southeastern Louisiana (5-5) Wednesday night in the final match before the Christmas holiday behind 14-point efforts from Malik Cooke and Anthony Gill.

Gill's 14 points matched his career high on what was a balanced scoring night for the Gamecocks. Cooke added three assists, two blocks and a season high four steals to his 14 points in another solid outing for the lone senior.

It was a strong defensive outing for South Carolina with season best marks of 11 steals and 26 forced turnovers. The 43 points scored by Southeastern Louisiana was a season-low for the Lions, who never led in the contest.

Leading 14-13, South Carolina closed out the first half on an 11-0 run in a nineminute span and increased the lead with another 11-0 run over a two-minute span to push the score to 38-19.

The Gamecocks pushed their lead to as many as 25 points to coast to the victory. The Lions never came closer than 12 points in the final 10 minutes of the game.

Official Basketball Box Score -- Game Totals -- Final Statistics SE Louisiana vs South Carolina 12/21/11 7 p.m. at Columbia, S.C. (Colonial Life Arena)

Total 3-Ptr

SE Louisiana 43 • 5-5

##	Player		FG-FGA	FG-FGA	FT-FTA	Off	Def	Tot	PF	TP	Α	TO	Blk	Stl	Min
11	Benton, Antonnio	f	0-0	0-0	0-0	0	0	0	0	0	0	1	0	0	4
21	Bailey, Elgin	С	5-8	0-0	5-8	3	3	6	4	15	1	4	2	0	24
12	Populist, Daron	g	1-5	1-4	0-0	0	0	0	0	3	1	3	0	0	28
20	Patterson, DeShawn	g	0-4	0-2	0-0	0	0	0	1	0	1	3	0	1	23
33	Ochie, Onochie	g	1-4	0-2	0-0	0	1	1	4	2	1	1	1	0	14
01	Nelson, Todd		4-11	4-9	0-0	1	2	3	1	12	2	3	1	0	28
04	Ross, Donovan		0-0	0-0	0-0	0	1	1	0	0	0	1	0	0	8
10	Johnson, Roosevelt		1-2	0-0	0-2	2	3	5	4	2	0	2	0	1	21
22	Campbell, Jeremy		2-5	0-1	0-1	0	3	3	2	4	2	4	0	1	21
25	Petrovcic, Jan		0-2	0-2	0-0	4	5	9	1	0	0	3	1	0	23
32	Cooper, Quin		1-2	1-2	2-2	0	0	0	0	5	1	0	0	0	6
	Team					5	2	7				1			
	Totals		15-43	6-22	7-13	15	20	35	17	43	9	26	5	3	200
F	G % 1st Half: 7-23 30.4%	2nc	half: 8-	20 40.0	1% Gan	ne: 1	15-43	34	.9%						Deadball

Rebounds

Rebounds

3FG % 1st Half: 2-10 20.0% 2nd half: 4-12 33.3% Game: 6-22 27.3% 0.0% 2nd half: 7-9 77.8% Game: 7-13 53.8%

Total 3-Ptr

Rebounds

South Carolina 62 ● 5-6

		· · · · · · ·				J								
##	Player	FG-FGA	FG-FGA	FT-FTA	Off	Def	Tot	PF	TP	Α	TO	Blk	Stl	Min
13	GILL, Anthony f	4-9	2-2	4-6	2	3	5	0	14	1	1	1	1	27
15	COOKE, Malik f	3-8	1-2	7-8	1	2	3	2	14	3	2	2	4	32
24	HARRIS, Damontre f	1-2	0-0	1-2	3	4	7	4	3	0	2	1	2	22
30	JACKSON, Lakeem f	3-8	0-0	0-0	3	3	6	1	6	2	0	0	2	22
05	SMITH, Eric g	2-4	1-2	2-4	0	0	0	0	7	1	0	0	2	19
01	WILLIAMS, Brenton	1-3	0-1	0-0	0	0	0	0	2	0	0	0	0	12
02	RICHARDSON, Brian	0-1	0-1	0-0	0	0	0	2	0	1	0	0	0	8
23	ELLINGTON, Bruce	1-7	0-3	0-0	0	2	2	2	2	1	2	0	0	21
32	LEONARD, Damien	3-6	2-5	0-2	0	2	2	0	8	0	0	0	0	14
33	SLAWSON, RJ	1-4	0-2	0-0	1	0	1	5	2	0	2	0	0	12
45	GEATHERS, Carlton	1-3	0-0	2-2	4	0	4	2	4	0	1	0	0	11
	Team				3	1	4							
	Totals	20-55	6-18	16-24	17	17	34	18	62	9	10	4	11	200

FG % 1st Half: 7-26 26.9% 2nd half: 13-29 44.8% Game: 20-55 36.4% BFG % 1st Half: 1-7 14.3% 2nd half: 5-11 45.5% Game: 6-18 33.3% FT % 1st Half: 10-18 55.6% 2nd half: 6-6 100.0 Game: 16-24 66.7%

Deadball Rebounds

Officials: Gary Maxwell, Michael Stephens, Ron Groover Technical fouls: SE Louisiana-TEAM. South Carolina-None. Attendance: 7972

Score by periods	1st	2nd	Total
SE Louisiana	16	27	43
South Carolina	25	37	62

Off 2nd T/O Chance 6 10 30 15

Last FG - SLU 2nd-00:25, SC 2nd-01:21. Largest lead - SLU None, SC by 25 2nd-01:21. Lead changed - 0 times

GAME 12 - SOUTH CAROLINA 57, WOFFORD 45

COLUMBIA, S.C. - DEC. 28, 2011

COLUMBIA, S.C. - South Carolina continued its winning ways after the holiday break with a 57-45 win against in-state foe Wofford (7-6) Wednesday night at the Colonial Life Arena. Bruce Ellington scored a season high 17 points behind a 5-for-6 effort from beyond the arc to pace the Gamecocks (6-6).

Freshman Damien Leonard scored 14 points in 16 minutes of action courtesy of shooting 4-for-6 from 3-point range, and R.J. Slawson added two more 3's as South Carolina had its best outside shooting effort of the season at 55 percent with 11 made 3-pointers.

Sophomore Damontre Harris tied his career high with five blocks. Anthony Gill led all players with eight rebounds on the night, seven on the defensive end.

Despite a first half disadvantage in rebounding with Wofford controlling a 19-9 edge on the boards in the opening 20 minutes, South Carolina used timely shooting from beyond the arc to build and reclaim the lead in the first half. Trailing 19-16 with five minutes remaining in the half, the Gamecocks closed out the break on a 13-2 run highlighted by three consecutive 3's to race to a 29-21 halftime lead.

Wofford closed to within five points twice in the second half and threatened the match at 46-41 with 5:06 remaining, but Leonard and Ellington closed out the game on an 11-2 run to seal the victory. Leonard hit two consecutive 3's followed by a third by Ellington before Leonard hit two free throws for the final points of the game.

Official Basketball Box Score -- Game Totals -- Final Statistics Wofford vs South Carolina

Total 3-Dtr

12/28/11 7 p.m. at Columbia, S.C. (Colonial Life Arena)

Wofford 45 • 7-6

1			iotai	J-FU		LCI	Jour	ius .							
##	Player		FG-FGA	FG-FGA	FT-FTA	Off	Def	Tot	PF	TP	Α	TO	Blk	Stl	Min
14	SMITH, Aerris	f	2-5	0-0	0-0	1	2	3	1	4	0	2	0	1	17
21	CROWELL, Drew	f	4-8	0-0	1-2	4	3	7	2	9	2	2	0	0	31
02	COCHRAN, Karl	g	5-10	2-6	0-0	1	2	3	4	12	1	2	0	2	30
10	GILTNER, Kevin	g	4-14	2-10	0-0	2	3	5	0	10	1	1	0	0	40
35	LOESING, Brad	g	3-6	1-2	1-2	1	3	4	2	8	5	4	1	0	40
05	BYRD, Jarell		0-1	0-1	0-0	0	1	1	0	0	1	0	0	0	7
13	WAGENER, Taylor		0-0	0-0	0-0	0	0	0	0	0	0	2	0	0	2
34	SKINNER, Lee		0-6	0-0	2-6	2	3	5	3	2	0	1	0	0	24
53	RINKSALIS, Domas		0-0	0-0	0-0	0	3	3	1	0	0	0	0	1	9
	Team					3	0	3				1			
	Totals		18-50	5-19	4-10	14	20	34	13	45	10	15	1	4	200

FG % 1st Half: 8-22 36.4% 2nd half: 10-28 35.7% Game: 18-50 36.0% 3FG % 1st Half: 2-9 22.2% 2nd half: FT % 1st Half: 3-6 50.0% 2nd half: 22.2% 2nd half: 3-10 30.0% Game: 5-19 26.3% 1-4 25.0% Game: 4-10 40.0%

Total 2 Dtr

Rebounds 3.1

South Carolina 57 • 6-6

			TOLdI	3-Ptf		Rei	Jour	ius į							
##	Player		FG-FGA	FG-FGA	FT-FTA	Off	Def	Tot	PF	TP	Α	TO	Blk	Stl	Min
13	GILL, Anthony	f	1-5	0-1	0-0	1	7	8	1	2	3	3	0	1	30
15	COOKE, Malik	f	1-9	0-2	1-1	1	1	2	2	3	0	1	1	2	34
24	HARRIS, Damontre	f	3-6	0-0	0-0	2	5	7	1	6	3	2	5	2	29
30	JACKSON, Lakeem	f	3-4	0-0	0-3	0	2	2	1	6	4	1	0	0	24
05	SMITH, Eric	9	0-3	0-2	0-0	0	0	0	0	0	1	2	0	0	17
02	RICHARDSON, Brian		0-0	0-0	0-0	0	0	0	0	0	0	0	0	0	4
23	ELLINGTON, Bruce		5-7	5-6	2-2	0	3	3	2	17	1	2	0	0	25
32	LEONARD, Damien		4-7	4-6	2-2	0	0	0	0	14	0	2	0	0	16
33	SLAWSON, RJ		2-3	2-3	1-2	1	0	1	2	7	2	0	1	1	16
45	GEATHERS, Carlton		1-1	0-0	0-0	0	0	0	0	2	0	0	0	0	5
	Team					1	2	3							
	Totals	T	20-45	11-20	6-10	6	20	26	9	57	14	13	7	6	200

FG % 1st Half: 11-25 44.0% 2nd half: 9-20 45.0% Game: 20-45 44.4% 3FG % 1st Half: 6-12 50.0% 2nd half: 5-8 62.5% Game: 11-20 55.0% FT % 1st Half: 1-2 50.0% 2nd half: 5-8 62.5% Game:

Rebounds

Officials: Doug Sirmons, Ed Corbett, Don Daily

Technical fouls: Wofford-None. South Carolina-HARRIS, Damontre. Attendance: 8152

Score by periods	1st	2nd	Total
Wofford	21	24	45
South Carolina	29	28	57

Off 2nd Fast T/O Chance Break Bench 18 18 18 11 8

Last FG - WOF 2nd-01:46, SC 2nd-02:05. Largest lead - WOF by 4 1st-06:41, SC by 12 2nd-02:05.

Score tied - 1 time Lead changed - 4 times

GAME 13 - SOUTH CAROLINA 72, USC UPSTATE 66

COLUMBIA, S.C. - DEC. 31, 2011

COLUMBIA, S.C. - Malik Cooke had his first double-double of the season and scored a careerhigh 24 points as South Carolina held on to defeat USC Upstate, 72-66, Saturday afternoon in New Years Eve action at the Colonial Life Arena. The win improves the Gamecocks to 7-6 heading into 2012, and the Spartans, in the midst of a seven-game road trip, fall to 8-6.

Cooke added a season-high 10 rebounds to his 24 points and also added three assists to give the Gamecocks three straight wins to close out 2011. It was his second double-double as a Gamecock after transferring from Nevada, besting his 11-point, 11-rebound effort against Arkansas on January 19, 2011.

Sophomore guard Brenton Williams hit double-digits for the first time since the season opener, adding 11 points for the Gamecocks off the back of an 8-for-8 effort from the free throw line. R.J. Slawson continued his strong form with 10 points and eight rebounds on the day. As a team, South Carolina shot 51.1 percent from the field, topping the .500 mark for the third time this season.

The teams traded baskets to start the game with USC Upstate leading 12-11 six minutes in before the Gamecocks raced out on a 15-4 run to put distance between the two teams. The Spartans were not able to cut the deficit for the remainder of the half with the Gamecocks leading by as many as 12 points before taking a 40-31 advantage into the break.

Upstate reclaimed the lead at 47-46 with 12:58 remaining in the game amidst a rash of Gamecock turnovers and missed outside shots. The Gamecocks quickly took the lead back with a pair of free throws by Cooke, and the team never relinquished the lead again. South Carolina stretched its lead to as many as seven points with three minutes remaining, but the Spartans mounted comebacks each time the lead threatened to swell.

After a free throw cut Carolina's lead to two, a tip-in by Damontre Harris with 25 seconds remaining put the Gamecocks ahead 70-66. South Carolina sealed the victory after the Spartans missed a 3-point attempt on their next possession that Cooke rebounded to secure the double-double

Official Basketball Box Score -- Game Totals -- Final Statistics **USC Upstate vs South Carolina** 12/31/11 12 p.m. at Columbia, S.C. (Colonial Life Arena)

Total 2 Dtr

USC Upstate 66 • 8-6

ı				Total	3-Ptr		Ket	oun	as .							
I	##	Player		FG-FGA	FG-FGA	FT-FTA	Off	Def	Tot	PF	TP	Α	TO	Blk	Stl	Min
I	32	ROGERS, Chalmers	f	1-2	0-0	1-2	1	1	2	4	3	1	1	0	0	16
I	05	GREENE, Ty	g	4-10	3-8	0-0	1	0	1	0	11	2	1	0	1	35
I	12	GLENN, Ricardo	g	3-11	0-1	1-4	5	3	8	3	7	3	0	0	0	24
I	23	CRAIG, Torrey	g	7-13	4-8	2-3	1	3	4	4	20	2	2	0	1	32
I	31		g	3-7	1-3	2-2	1	3	4	3	9	2	0	0	2	27
I	13	MILLER, Fred		0-1	0-0	0-0	0	0	0	1	0	0	0	0	0	4
I	15	RODGERS, Adrian		3-6	0-0	1-3	0	1	1	2	7	0	1	0	1	21
I	24	MAXEY, Jodd		4-10	0-0	1-1	4	3	7	5	9	2	2	1	4	21
I	30	ELAM, Rob		0-0	0-0	0-0	0	0	0	2	0	0	0	0	0	2
I	33	COOK, Carter		0-0	0-0	0-0	0	0	0	0	0	0	0	0	0	2
I	34	OLUMUYIWA, Babatund		0-3	0-0	0-0	0	1	1	0	0	0	1	1	1	16
I		Team					3	0	3							
I		Totals		25-63	8-20	8-15	16	15	31	24	66	12	8	2	10	200
I	3FG	% 1st Half: 3-8 37.5% 2	nc		-30 36.7 -12 41.7 -13 61.5	% Gan		:5-63 8-20 8-15	40	.7% .0% .3%						eadball ebounds 3,1

South Carolina 72 ● 7-6

			Total	3-Ptr		Rel	our	ıds į							
##	Player		FG-FGA	FG-FGA	FT-FTA	Off	Def	Tot	PF	TP	Α	TO	Blk	Stl	Min
13	GILL, Anthony	f	3-7	0-1	2-4	0	1	1	2	8	1	3	0	0	23
15	COOKE, Malik	f	8-15	0-2	8-11	4	6	10	1	24	3	1	1	0	37
24	HARRIS, Damontre	f	1-4	0-0	0-0	1	4	5	4	2	2	0	3	2	28
30	JACKSON, Lakeem	f	1-1	0-0	1-4	0	2	2	0	3	1	3	0	1	15
05	SMITH, Eric	g	2-4	0-1	1-1	0	0	0	5	5	1	4	0	0	19
01	WILLIAMS, Brenton		1-6	1-3	8-8	0	0	0	1	11	1	2	0	1	20
02	RICHARDSON, Brian		2-2	2-2	0-0	0	1	1	1	6	0	0	0	0	18
32	LEONARD, Damien		0-0	0-0	1-2	0	3	3	1	1	0	0	0	0	12
33	SLAWSON, RJ		4-5	1-2	1-2	3	5	8	3	10	0	1	2	0	25
45	GEATHERS, Carlton		1-1	0-0	0-0	1	1	2	0	2	0	0	0	0	3
	Team					2	3	5							
_	Totals		23-45	4-11	22-32	11	26	37	18	72	9	14	6	4	200

FG % 1st Half: 15-25 60.0% 2nd half: 8-20 40.0% Game: 23-45 51.1% FG % 1st Half: 2-7 28.6% 2nd half: 2-4 50.0% Game: 4-11 36.4% FT % 1st Half: 8-11 72.7% 2nd half: 14-21 66.7% Game: 22-32 68.8% 3FG % 1st Half:

Officials: Joe Lindsay, Mike Nance, Les Jones Technical fouls: USC Upstate-None. South Carolina-None. Attendance: 6876

Score by periods	1st	2nd	Total		In	Off	2nd	Fast	
USC Upstate	31	35	66	Points	Paint	T/O	Chance	Break	Е
South Carolina	40	32	72	UPST SC	28 32	19 10	17 16	6	

Last FG - UPST 2nd-02:46, SC 2nd-00:25. Largest lead - UPST by 3 1st-19:06, SC by 12 1st-04:00.

Score tied - 6 times. Lead changed - 7 times

Deadball

Rebounds

GAME 14 - SOUTH CAROLINA 79, SC STATE 51

COLUMBIA, S.C. - JAN. 3, 3012

COLUMBIA, S.C - South Carolina continued its dominance over in-state foe South Carolina State with a season high 79 points in a 79-51 victory Tuesday night at the Colonial Life Arena. The Gamecocks (8-6) improve to 18-0 alltime against the Bulldogs (4-10) and conclude non-conference play with four straight victories.

All 12 Gamecocks to play in the game scored with Malik Cooke and Damontre Harris leading the team with 11 points each. For the second straight game, RJ Slawson came slightly short of a double-double with his nine-point, ninerebound effort to go along with career highs of three assists and three steals.

S.C. State freshman Luka Radovic led all scorers with 15 points, but the Gamecocks were able to limit the Bulldogs to 34.6 percent from the field, marking the best defensive effort of the season.

South Carolina raced out to a quick 20-point lead and never looked back. The Gamecocks used balanced scoring in the first half with seven players scoring at least four points and none hitting double-digits as the team coasted to a 45-23 halftime lead on the back of a 58.6 percent shooting effort. The team went 7-of-13 from beyond the arc, the most 3-pointers made in a single half this season, and scored 20 more points in the paint.

The Bulldogs never came closer than 18 points for the remainder of the game as South Carolina stretched its lead to as many as 30 with a 78-48 lead in the final two minutes of the game.

Official Basketball Box Score -- Game Totals -- Final Statistics SC State vs South Carolina

1/3/12 7 p.m. at Columbia, S.C. (Colonial Life Arena)

SC State 51 • 4-10

		Total	3-Ptr		Rel	oour	ıds							
##	Player	FG-FGA	FG-FGA	FT-FTA	Off	Def	Tot	PF	TP	Α	TO	Blk	Stl	Min
05	SANDERS, Omar f	1-4	0-1	2-6	1	2	3	4	4	0	3	1	3	27
33	RADOVIC, Luka f	6-10	0-0	3-4	3	1	4	2	15	0	0	0	0	34
01	TOOMBS, Khalif g	3-8	0-1	3-4	0	1	1	1	9	4	2	0	1	36
02	RILEY, Brandon g	2-10	0-2	0-0	0	0	0	0	4	2	4	0	0	22
23	MARTIN, Aaron g	3-7	2-6	1-4	3	6	9	2	9	1	3	0	1	35
00	IKHINMWIN, Joe	0-1	0-0	0-0	0	0	0	2	0	0	2	0	0	12
14	BARBER, Shaquil	0-2	0-0	2-2	1	1	2	1	2	0	1	1	0	7
15	JOINT, Denim	3-10	1-5	1-3	5	5	10	1	8	4	2	3	0	27
	Team				2	3	5							
	Totals	18-52	3-15	12-23	15	19	34	13	51	11	17	5	5	200

FG % 1st Half: 10-26 38.5% 2nd half: 8-26 30.8% Game: 18-52 34.6% 3FG % 1st Half: 0-2 0.0% 2nd half: FT % 1st Half: 3-9 33.3% 2nd half: 3-13 23.1% Game: 3-15 20.0% Game: 12-23 52.2% 9-14 64.3%

Total 3-Ptr

Rebounds 4.1

South Carolina 79 • 8-6

		· I Ottai				Journ	ius							
##	Player	FG-FGA	FG-FGA	FT-FTA	Off	Def	Tot	PF	TP	Α	TO	Blk	Stl	Min
13	GILL, Anthony f	2-3	0-0	2-2	1	4	5	4	6	1	2	2	1	20
15	COOKE, Malik f	3-6	1-1	4-4	2	2	4	3	11	2	0	0	2	21
24	HARRIS, Damontre f	4-9	0-0	3-3	1	5	6	4	11	0	3	1	0	21
30	JACKSON, Lakeem f	3-4	0-0	0-1	2	3	5	2	6	3	1	2	2	32
05	SMITH, Eric g	3-5	2-3	0-0	0	2	2	1	8	2	2	0	0	16
01	WILLIAMS, Brenton	1-3	0-2	1-2	0	0	0	0	3	2	0	0	1	11
02	RICHARDSON, Brian	1-4	0-2	0-0	0	0	0	0	2	0	2	0	1	11
12	PHILLIPS, Shane	0-3	0-2	1-2	0	0	0	0	1	0	1	0	0	2
23	ELLINGTON, Bruce	3-5	3-3	0-0	0	0	0	0	9	1	0	0	0	13
32	LEONARD, Damien	3-6	3-6	0-0	0	1	1	1	9	2	1	0	1	17
33	SLAWSON, RJ	3-5	2-4	1-2	2	7	9	1	9	3	0	0	3	24
45	GEATHERS, Carlton	2-3	0-0	0-0	1	1	2	4	4	1	1	1	0	12
	Team				1	1	2							
	Totals	28-56	11-23	12-16	10	26	36	20	79	17	13	6	11	200

Rebounds

FG % 1st Half: 17-29 58.6% 2nd half: 11-27 40.7% 3FG % 1st Half: 7-13 53.8% 2nd half: 4-10 40.0% Game: 28-56 50.0% Game: 11-23 47.8% FT % 1st Half: 4-6 66.7% 2nd half: 8-10 80.0% Game: 12-16 75.0%

Officials: Doug Shows, Michael Stephens, Mike Roberts Technical fouls: SC State-RADOVIC, Luka. South Carolina-HARRIS, Damontre. Attendance: 6557

Score by periods	1st	2nd	Total
SC State	23	28	51
South Carolina	45	34	79

2nd T/O Chance Break Bench Paint SCSU 16 12 19 32 6 6 37

Last FG - SCSU 2nd-02:26, SC 2nd-01:42. Largest lead - SCSU None, SC by 30 2nd-01:42. Score tied - 1 time Lead changed - 0 times

GAME 15 - SOUTH CAROLINA 64, #2 KENTUCKY 79

LEXINGTON, KY. - JAN. 7, 2012

LEXINGTON, Ky. - A strong second half wasn't enough for South Carolina to offset a cold shooting effort in the first half as No. 2 Kentucky took the SEC opener for both teams, 79-64, at Rupp Arena on Saturday.

South Carolina (8-7, 0-1 SEC) was led by freshman guard Damien Leonard's 15 points, while freshman forward Anthony Gill tallied 10, senior forward Malik Cooke added 11 and sophomore forward Damontre Harris contributed 10. Gill also pulled down a team-high seven rebounds, while Cooke and sophomore forward RJ Slawson both collected six.

Kentucky's (15-1, 1-0 SEC) Terrence Jones led all scorers with 20 points, while freshman forward Anthony Davis tallied 12 points and 10 rebounds for a double-double. The game was the third this season for South Carolina against an opponent ranked in the top two in the nation, as the Gamecocks also faced then-No. 1 North Carolina and then-No. 2 Ohio State.

South Carolina out-rebounded the Wildcats, 32-30, including a 16-7 advantage on the offensive glass, which led to 15 second-chance points for the Gamecocks. South Carolina's bench contributed 28 points, and the Gamecocks tallied 16 points off of Kentucky turnovers.

Despite a cold shooting effort in the first half, South Carolina collected 10 offensive rebounds in the set. The Gamecocks jumped out to a quick 4-0 lead on a dunk by Harris and layup by Gill, but UK would outscore the Gamecocks 9-3 over the course of the next five minutes to hold a 9-7 lead with 14:38 remaining in the opening half.

With a 21-17 lead, Kentucky ended the first half on a 13-1 run to push the advantage into double digits at 34-18 at the halftime break. South Carolina hit just 25 percent from the floor (8-32) in the first half.

The Gamecocks found an offensive rhythm in the second half, eventually holding a 46-45 advantage during the set, hitting 53.1 percent (17-32). Leonard scored all but three of his points in the half, connecting on four shots, including two 3s and a pair of free throws.

Kentucky lengthened its lead to open the half, but Slawson hit a 3 with 11:58 on the clock, and Leonard added two from 3-point range over the course of the next two minutes to pull the Gamecocks within 13 at 58-45.

UK's Kidd-Gilchrist would add a dunk and two free throws, but a 3 by sophomore guard Bruce Ellington and a jumper by Leonard pulled the Gamecocks within 12 with just under eight minutes remaining in the contest.

The Gamecocks followed with a turnover and missed shots, which allowed the Wildcats to hold the lead and close the 79-64 victory.

Official Basketball Box Score -- Game Totals -- Final Statistics South Carolina vs Kentucky 01/07/12 4:00 pm at Rupp Arena - Lexington, KY

South Carolina 64 ● 8-7, 0-1

			Total	3-Ptr		. Kei	ooun	105							
##	Player		FG-FGA	FG-FGA	FT-FTA	Off	Def	Tot	PF	TP	Α	TO	Blk	Stl	Min
13	GILL, Anthony	f	4-11	0-1	2-2	3	4	7	4	10	0	2	0	3	30
15	COOKE, Malik	f	5-14	0-2	1-2	2	4	6	1	11	3	1	0	1	38
24	HARRIS, Damontre	f	4-5	0-0	2-2	2	1	3	4	10	1	0	2	1	23
30	JACKSON, Lakeem	f	1-3	0-0	0-0	3	0	3	0	2	0	1	0	0	15
05	SMITH, Eric	g	1-4	1-2	0-0	0	3	3	0	3	1	1	0	0	12
02	RICHARDSON, Brian		0-2	0-2	0-0	0	0	0	1	0	0	0	0	1	5
23	ELLINGTON, Bruce		3-13	1-8	1-2	1	1	2	1	8	4	0	0	1	29
32	LEONARD, Damien		5-8	3-6	2-2	0	2	2	3	15	0	3	0	0	24
33	SLAWSON, RJ		2-4	1-1	0-0	5	1	6	4	5	1	1	1	1	19
45	GEATHERS, Carlton		0-0	0-0	0-0	0	0	0	0	0	0	1	0	0	5
	Team					0	0	0				2			
	Totals		25-64	6-22	8-10	16	16	32	18	64	10	12	3	8	200
1															

FG % 1st Half: 8-32 25.0% 2nd half: 17-32 53.1% Game: 25-64 39.1% 3FG % 1st Half: 1-10 10.0% 2nd half: 5-12 41.7% Game: 6-22 27.3% FT % 1st Half: 1-2 50.0% 2nd half: 7-8 87.5% Game: 8-10 80.0%

Deadball Rebounds 1.1

Kentucky 79 • 15-1, 1-0

l			Total	3-Ptr		Rel	oun	ds							
l	##	Player	FG-FGA	FG-FGA	FT-FTA	Off	Def	Tot	PF	TP	Α	TO	Blk	Stl	Min
	03	Jones, Terrence f	8-9	1-2	3-5	2	1	3	2	20	1	4	0	0	32
	14	Kidd-Gilchrist, M. f	3-5	0-1	3-4	2	4	6	0	9	2	3	1	0	37
	23	Davis, Anthony f	5-10	0-0	2-2	2	8	10	2	12	0	1	7	2	30
	20	Lamb, Doron g	3-5	2-3	2-2	0	3	3	2	10	2	1	0	0	28
	25	Teague, Marquis g	6-10	1-1	4-5	0	3	3	1	17	4	2	0	1	36
	01	Miller, Darius	1-6	0-2	2-2	0	1	1	3	4	4	3	0	0	19
	30	Vargas, Eloy	1-1	0-0	0-2	0	0	0	0	2	0	0	0	1	10
	33	Wiltjer, Kyle	2-3	1-2	0-0	0	1	1	1	5	0	1	0	0	8
		Team				1	2	3							
١		Totals	29-49	5-11	16-22	7	23	30	11	79	13	15	8	4	200

FG % 1st Half: 13-23 56.5% 2nd half: 16-26 61.5% Game: 29-49 59.2% 3FG % 1st Half: 2-5 40.0% 2nd half: 3-6 50.0% Game: 5-11 45.5% FT % 1st Half: 6-9 66.7% 2nd half: 10-13 76.9% Game: 16-22 72.7%

Deadball Rebounds 2.1

Officials: Joe Lindsay, Tom Eades, Patrick Evans Technical fouls: South Carolina-None. Kentucky-None. Attendance: 24219

Score by periods	1st	2nd	Total		In
South Carolina	18	46	64	Points	Paint
Kentucky	34	45	79] SC UK	26 48

Last FG - SC 2nd-00:19, UK 2nd-01:27. Largest lead - SC by 4 1st-18:38, UK by 21 2nd-12:53. Score tied - 1 time. Lead changed - 1 time.

 Off
 2nd
 Fast

 T/O
 Chance
 Break
 Bench

 16
 15
 0
 28

 10
 4
 12
 11

GAME 16 - SOUTH CAROLINA 57, VANDERBILT 67

COLUMBIA, S.C. - JAN. 10, 2012

COLUMBIA, S.C. - South Carolina sophomore Damontre Harris earned his first career double-double, but it wasn't enough to offset a cold first half from the field for the Gamecocks as South Carolina (8-8, 0-2 SEC) dropped a 67-57 decision to Vanderbilt (12-4, 2-0 SEC) Tuesday at Colonial Life Arena.

Harris tied his career high 10 rebounds to go with 11 points to earn his first double-double as a Gamecock. Classmate Bruce Ellington added a game-high and season-high 20 points. Senior Malik Cooke contributed nine points, and Anthony Gill put up eight points in the effort.

South Carolina was held to 5-of-26 from the field in the opening period, but rebounded to shoot 17-of-27 in the second half, a .629 clip.

It was a slow first half for both teams in a game that was nationally televised live on ESPNU. Midway through the period, the teams were deadlocked at 8-8 before the Commodores took a 14-4 run over the final 10 minutes to head into the break with a 22-12 lead, the first double-digit margin of the game for either team.

With the lead remaining constant to the start the second half, Vanderbilt hit four 3's in a row in a three-minute span to stretch the lead out to 46-25. The teams proceeded to rotate buckets as Vanderbilt pushed its lead to 67-43 before the Gamecocks went on an 14-0 run over the final four minutes of the game highlighted by three consecutive 3's courtesy of Ellington and Brian Richardson.

Official Basketball Box Score -- Game Totals -- Final Statistics Vanderbilt vs South Carolina 1/10/12 9 p.m. at Columbia, S.C. (Colonial Life Arena)

Vanderbilt 67 • 12-4, 2-0

			Total	3-Ptr		Rel	oour	ıds							
##	Player		FG-FGA	FG-FGA	FT-FTA	Off	Def	Tot	PF	TP	Α	TO	Blk	Stl	Min
03	EZELI, Festus	С	1-1	0-0	0-0	1	1	2	5	2	1	1	1	0	18
01	TINSLEY, Brad	g	4-5	3-4	2-2	0	0	0	1	13	9	2	0	0	29
05	GOULBOURNE, Lance	g	2-6	0-1	4-4	3	7	10	3	8	0	2	1	1	21
23	JENKINS, John	g	5-10	4-8	0-0	1	2	3	0	14	3	4	0	1	30
44	TAYLOR, Jeffery	g	4-6	3-4	0-0	0	3	3	2	11	3	4	0	1	32
02	JOHNSON, Kedren		0-3	0-1	0-0	0	2	2	0	0	0	0	0	0	11
11	FULLER, Kyle		0-1	0-0	0-0	0	1	1	0	0	0	2	0	0	3
24	PARKER, Dai-Jon		1-1	1-1	0-0	0	1	1	0	3	2	0	0	0	15
33	TCHIENGANG, Steve		4-5	0-1	2-2	0	1	1	3	10	0	1	0	1	19
34	MOATS, Shelby		0-0	0-0	0-0	0	0	0	0	0	0	0	0	0	3
45	ODOM, Rod		2-2	2-2	0-0	0	0	0	1	6	1	1	0	0	19
	Team					2	2	4				1			
	Totals		23-40	13-22	8-8	7	20	27	15	67	19	18	2	4	200

FG % 1st Half: 8-15 53.3% 2nd half: 15-25 60.0% Game: 23-20 57.5% 3FG % 1st Half: 47 57.1% 2nd half: 915 60.0% Game: 13-22 59.1% FT % 1st Half: 2-2 100.0 2nd half: 6-6 100.0 Game: 8-8 100.0

Deadball Rebounds

South Carolina 57 ● 8-8, 0-2 Total 3-Ptr

							· · · ·								
##	Player		FG-FGA	FG-FGA	FT-FTA	Off I	Def	Tot	PF	TP	Α	TO	Blk	Stl	Min
13	GILL, Anthony	f	3-7	0-2	2-2	2	2	4	0	8	0	1	0	0	28
15	COOKE, Malik	f	4-11	1-2	0-0	1	2	3	2	9	0	2	1	3	35
24	HARRIS, Damontre	f	4-7	0-0	3-4	7	3	10	2	11	0	3	1	1	31
30	JACKSON, Lakeem	f	1-5	0-0	1-2	1	1	2	1	3	0	1	0	0	18
05	SMITH, Eric	g	0-4	0-2	0-0	0	0	0	0	0	1	1	0	0	16
01	WILLIAMS, Brenton		0-0	0-0	0-0	0	0	0	0	0	0	0	0	0	3
02	RICHARDSON, Brian		2-3	2-3	0-0	0	0	0	2	6	0	0	0	0	10
23	ELLINGTON, Bruce		8-12	1-2	3-3	0	0	0	2	20	3	0	0	0	24
32	LEONARD, Damien		0-4	0-2	0-0	0	0	0	0	0	0	1	0	1	13
33	SLAWSON, RJ		0-0	0-0	0-0	0	1	1	2	0	0	0	0	2	19
45	GEATHERS, Carlton		0-0	0-0	0-0	0	0	0	0	0	0	0	0	2	3
	Team					1	0	1							
	Totals		22-53	4-13	9-11	12	9	21	11	57	4	9	2	9	200

Rebounds

FG % 1st Half: 5-26 19.2% 2nd half: 17-27 63.0% Game: 22-53 41.5% 3FG % 1st Half: 0-8 0.0% 2nd half: 4-5 80.0% Game: 4-13 30.8% FT % 1st Half: 2-4 50.0% 2nd half: 7-7 100.0 Game: 9-11 81.8%

Rebounds 1,1

Officials: Antinio Petty, Jamie Luckie, Ed Corbett Technical fouls: Vanderbilt-None. South Carolina-None. Attendance: 8353

Score by periods	1st	2nd	Total
Vanderbilt	22	45	67
South Carolina	12	45	57

Last FG - VANDY 2nd-03:49, SC 2nd-00:10.

Score tied - 2 times.

Largest lead - VANDY by 24 2nd-03:49, SC by 2 1st-19:32.

Lead changed - 3 times.

GAME 17 - SOUTH CAROLINA 65, NO. 19/19 FLORIDA 79 COLUMBIA, S.C. - JAN. 14, 2012

COLUMBIA, S.C. - South Carolina dropped a 79-65 decision to No. 19 Florida in SEC action at the Colonial Life Arena Saturday night. South Carolina falls to 8-9 (0-3 SEC) while Florida improves to 14-4 (2-1 SEC).

South Carolina sophomore Bruce Ellington knocked down a game-high 17 points in his first start of the season, and Malik Cooke added 10 points and seven rebounds. Six of the seven Gators to score on the night hit double figures scoring in the game.

The two teams played to a near even first half that saw South Carolina shoot 60 percent and Florida shoot 54.5 percent from the field. The Gators made six 3's in the opening 10 minutes of the game to push out to a 26-18 lead, but the Gamecocks fought back with an 11-4 run to cut the score to 30-29 with five minutes remaining.

The teams swapped leads for the remainder of the half until Brenton William's threepointer with 46 seconds remaining gave the Gamecocks a four-point lead en route to a 41-40 advantage going into the break.

Florida opened the second half on an 18-3 run with South Carolina having difficulty finding the shooting touch that helped it gain the lead in the first half. After hitting 15-of-24 shots in the first half, the Gamecocks were held to 8-of-31 (25.8 percent) in the second half. Florida pushed its lead to as many as 17 points with a 71-54 lead before South Carolina shot its way back for the second consecutive game, but the Gamecocks couldn't push the game closer than 10 as Florida took the 79-65 victory.

Official Basketball Box Score -- Game Totals -- Final Statistics Florida vs South Carolina 1/14/12 7 p.m. at Columbia, S.C. (Colonial Life Arena)

Florida 79 • 14-4, 2-1 SEC

		Total	3-Ptr		Rel	oour	nds							
##	Player	FG-FGA	FG-FGA	FT-FTA	Off	Def	Tot	PF	TP	Α	TO	Blk	Stl	Min
15	Yeguete, Will	6-6	0-0	2-4	4	4	8	2	14	2	0	1	0	30
33	Murphy, Erik 1	3-7	1-3	4-4	0	2	2	4	11	4	2	1	1	30
01	Boynton, Kenny	5-13	4-7	1-2	1	2	3	0	15	3	1	0	1	34
11	Walker, Erving	3-5	3-4	2-2	0	0	0	2	11	7	2	0	0	33
23	Beal, Bradley	3-7	2-5	6-7	0	4	4	3	14	1	0	0	1	31
03	Rosario, Mike	3-6	2-4	2-2	0	2	2	1	10	2	3	0	1	19
04	Young, Patric	2-2	0-0	0-0	1	2	3	4	4	0	0	1	0	13
05	Wilbekin, Scottie	0-1	0-1	0-0	0	2	2	1	0	0	0	0	0	5
24	Prather, Casey	0-0	0-0	0-0	0	0	0	0	0	0	2	0	0	2
34	Larson, Cody	0-0	0-0	0-0	0	0	0	0	0	0	0	0	0	3
	Team				1	0	1							
	Totals	25-47	12-24	17-21	7	18	25	17	79	19	10	3	4	200

FG % 1st Half: 12-22 54.5% 2nd half: 13-25 52.0% Game: 25-47 53.2% 3FG % 1st Half: 8-14 57.1% 2nd half: 4-10 40.0% Game: 12-24 50.0% FT % 1st Half: 8-10 80.0% 2nd half: 9-11 81.8% Game: 17-21 81.0%

Rebounds 3,2

South Carolina 65 • 8-9, 0-3 SEC

##	Player	FG-FGA	FG-FGA	FT-FTA	Off	Def	Tot	PF	TP	Α	TO	Blk	Stl	Min
13	GILL, Anthony f	2-5	1-4	3-4	1	2	3	4	8	0	3	0	0	20
15	COOKE, Malik f	4-10	0-2	2-3	5	2	7	3	10	2	2	0	2	37
24	HARRIS, Damontre f	3-3	0-0	3-4	3	3	6	4	9	1	2	0	1	23
02	RICHARDSON, Brian	3-8	1-4	0-0	1	0	1	2	7	0	1	0	0	21
23	ELLINGTON, Bruce	6-14	4-6	1-2	2	1	3	3	17	3	1	0	0	28
01	WILLIAMS, Brenton	3-8	3-7	0-0	1	1	2	1	9	0	1	0	0	14
05	SMITH, Eric	0-0	0-0	0-0	0	0	0	0	0	1	1	0	0	2
30	JACKSON, Lakeem	0-1	0-0	0-0	0	2	2	2	0	0	0	0	0	8
32	LEONARD, Damien	0-1	0-0	0-0	0	1	1	0	0	0	0	0	0	13
33	SLAWSON, RJ	2-4	0-1	1-1	1	2	3	2	5	0	1	0	1	23
45	GEATHERS, Carlton	0-1	0-0	0-0	0	0	0	1	0	0	0	1	0	11
	Team				0	2	2							
	Totals	23-55	9-24	10-14	14	16	30	22	65	7	12	1	4	200

Rebounds

FG % 1st Half: 15-24 62.5% 2nd half: 8-31 25.8% Game: 23-55 41.8% 3FG % 1st Half: 6-11 54.5% 2nd half: 3-13 23.1% Game: 9-24 37.5% FT % 1st Half: 5-5 100.0 2nd half: 5-9 55.6% Game: 10-14 71.4%

Deadball Rebounds

Officials: Joe Lindsay, Mark Whitehead, Ron Groover Technical fouls: Florida-None. South Carolina-None. Attendance: 11308

Score by periods	1st	2nd	Total
Florida	40	39	79
South Carolina	41	24	65

Last FG - UF 2nd-00:30, SC 2nd-00:14. Largest lead - UF by 17 2nd-02:55, SC by 4 1st-00:46. | In Off 2nd Fast | Points | Paint T/O | Chance Break | Bench | UF | 26 | 22 | 14 | 13 | 14 | SC | 24 | 11 | 16 | 12 | 14 |

Score tied - 3 times. Lead changed - 6 times.

GAME 18 - SOUTH CAROLINA 52, AUBURN 63

AUBURN, ALA. - JAN.21, 3012

AUBURN, Ala. - The South Carolina men's basketball team suffered a 63-52 loss at Auburn on Saturday in SEC action. South Carolina falls to 8-10, 0-4 SEC, while Auburn improves to 12-7, 2-3 in conference play.

Freshman forward Anthony Gill and sophomore guard Bruce Ellington led the Gamecocks with nine points each, while sophomore forward Damontre Harris contributed six points, a team high seven rebounds and a career high six blocks.

The Gamecocks shot 40.8 percent overall in the game, hitting 20-of-49 attempts, while Auburn hit 44 percent (22-50) of its attempts. Junior guard Frankie Sullivan led the Tigers with a game high 22 points, while senior forward Kenny Gabriel added 16 and four blocks.

Turnovers plagued the Gamecocks in the contest, as the squad committed 23 against just 14 by Auburn. The Tigers scored 28 points off of turnovers in the contest.

South Carolina was down 6-2 early in the opening half, but battled back with just under 11 minutes remaining before halftime to take a14-12 lead on a 3 by freshman guard Damien Leonard. The team's traded baskets through the middle part of the set, before the Gamecocks extended their lead to 26-21 on a layup by Ellington with 1:37 remaining.

Sullivan sank a 3 with 21 seconds remaining before half, but RJ Slawson answered for South Carolina on the opposite end, hitting a jumper as time expired to send Carolina into the locker room with a 28-24 advantage at the half.

Sullivan hit two free throws to open the second half, before South Carolina freshman forward Anthony Gill, who played just eight minutes in the first half due to foul trouble, followed with a layup to push the score to 30-26 South Carolina with 18:54 remaining.

Gabriel scored the next six Auburn points over the next four minutes, as the Tigers regained the lead at 32-30 with 15:42 on the clock. Auburn would never give up the lead the remainder of the half and the Tigers outscored the Gamecocks 39-24 in the set to close the 63-52 victory.

Official Basketball Box Score -- Game Totals -- Final Statistics South Carolina vs Auburn 01/21/12 12:30 p.m. at Auburn, Ala.

South Carolina 52 • 8-10, 0-4

			Total	3-Ptr		Rel	oour	ıds							
##	Player	F	FG-FGA	FG-FGA	FT-FTA	Off	Def	Tot	PF	TP	Α	TO	Blk	Stl	Min
13	GILL, Anthony	f	4-9	0-1	1-1	1	2	3	3	9	0	3	0	0	21
15	COOKE, Malik	f	2-7	0-3	2-3	2	3	5	4	6	1	6	1	1	33
24	HARRIS, Damontre	f	3-5	0-0	0-0	3	4	7	1	6	0	5	6	2	37
02	RICHARDSON, Brian	g	0-1	0-1	2-2	0	1	1	1	2	0	1	0	0	17
23	ELLINGTON, Bruce	g	4-14	1-5	0-0	0	3	3	2	9	4	5	0	2	37
01	WILLIAMS, Brenton		2-4	2-3	0-0	1	0	1	2	6	0	0	0	1	9
05	SMITH, Eric		0-0	0-0	0-0	0	0	0	0	0	0	0	0	0	1
30	JACKSON, Lakeem		1-3	0-0	0-0	1	0	1	1	2	3	0	0	2	13
32	LEONARD, Damien		2-3	2-3	0-0	1	1	2	1	6	0	1	0	1	15
33	SLAWSON, RJ		2-3	1-2	0-0	0	0	0	0	5	0	2	0	1	14
45	GEATHERS, Carlton		0-0	0-0	1-2	0	1	1	0	1	0	0	0	0	3
	Team					3	2	5							
_	Totals	Т	20-49	6-18	6-8	12	17	29	15	52	8	23	7	10	200

FG % 1st Half: 10-23 43.5% 2nd half: 10-26 38.5% Game: 20-49 40.8% 3FG % 1st Half: 3-6 50.0% 2nd half: 3-12 25.0% Game: 6-18 33.3% FT % 1st Half: 5-6 83.3% 2nd half: 1-2 50.0% Game: 6-8 75.0%

3_Dtr

Deadball Rebounds 3.1

Auburn 63 • 12-7, 2-3

		· IULai	J-FU		. Kei	Jour	ius							
##	Player	FG-FGA	FG-FGA	FT-FTA	Off	Def	Tot	PF	TP	Α	TO	Blk	Stl	Min
22	Gabriel, Kenny f	7-15	1-3	1-4	2	5	7	2	16	1	0	4	0	32
41	Chubb, Rob	0-2	0-0	1-2	4	3	7	2	1	3	2	0	0	28
00	Langford, Josh	0-4	0-1	0-0	1	0	1	3	0	1	0	0	0	21
11	Wallace, Josh	1-2	0-0	2-2	0	0	0	1	4	3	1	0	1	22
23	Sullivan, Frankie	6-15	4-11	6-6	2	2	4	0	22	2	3	0	0	33
01	Ward, Varez	3-4	1-2	1-2	0	3	3	2	8	2	4	1	2	20
02	Payne, Allen	1-1	0-0	0-0	0	1	1	0	2	0	0	0	3	11
03	Denson, Chris	3-5	1-1	0-0	0	0	0	0	7	2	2	0	1	19
45	Forbes, Adrian	1-2	0-0	1-2	2	2	4	3	3	0	2	1	0	11
50	Kouassi, Willy	0-0	0-0	0-0	0	0	0	0	0	0	0	0	0	3
	Team				1	0	1							
	Totals	22-50	7-18	12-18	12	16	28	13	63	14	14	6	7	200
	10000	00	, 20									_	•	

FG % 1st Half: 9-21 42.9% 2nd half: 13-29 44.8% Game: 22-50 44.0% 3FG % 1st Half: 5-10 50.0% 2nd half: 2-8 25.0% Game: 7-18 38.9% FT % 1st Half: 1-4 25.0% 2nd half: 11-14 78.6% Game: 12-18 65.7%

Deadball Rebounds 4

Officials: Ted Valentine, Bruce Benedict, Tracy Woodson Technical fouls: South Carolina-None. Auburn-None. Attendance: 8329 *AU's Frankie Sullivan ties his season-hi with 22 pts.

Score by periods	1st	2nd	Total
South Carolina	28	24	52
Auburn	24	39	63

Last FG - SC 2nd-00:33, AU 2nd-04:28. Largest lead - SC by 6 1st-06:08, AU by 17 2nd-04:28.

oints Paint T/O Chance Break Bench C 20 19 14 2 20 J 24 28 13 10 20 Score tied - 4 times. Lead changed - 6 times.

GAME 19 - SOUTH CAROLINA 56, ALABAMA 54

COLUMBIA, S.C. - JAN. 25, 2012

COLUMBIA, S.C.. - The South Carolina men's basketball team earned their first conference victory of the season over Alabama, 56-54, in SEC action on Wednesday night at Colonial Life Arena. The grinding game featured 13 ties and 11 lead changes. The final lead change occurred when Bruce Ellington broke a 54-54 tie on a driving layup with one second to go to give the Gamecocks the win.

The Gamecocks (9-10, 1-4) were led by three players in double figures. Senior forward Malik Cooke netted 18 points and pulled in five rebounds. Sophomore guard Bruce Ellington and sophomore forward Damontre Harris both added 12 points to the winning effort. Freshman forward Anthony Gill tied a season and career high with nine rebounds. Sophomore forward R.J. Slawson also grabbed nine boards.

The Crimson Tide (13-7, 2-4) also had three players in double figures - freshman guard Levi Randolph with 12, junior forward Tony Mitchell with 11, and freshman forward Nick Jacobs with 10. Mitchell came down with 8 rebounds, as did junior guard Andrew Steele.

Alabama rushed out to an early 5-0 lead, but Cooke scored the next eight points to give South Carolina an early 8-5 lead. After gaining the upper hand, the Gamecocks stayed ahead for a long stretch of the first half. Twice, the Gamecocks built a lead of four during the middle stretch, one time after back-to-back Ellington three pointers, but could not pull ahead by more. The close action saw the lead change three times in the last 4:19 of the first half. The first time, Alabama's Randolph drained a three pointer to make the score 24-23. Ellington reclaimed the advantage for the Gamecocks with a driving layup and Cooke extended the margin to three with a pair of free throws. The final lead change gave the Crimson Tide a 29-27 advantage going into the locker room after another Randolph three-pointer and two free throws by Green.

The second half featured more back and forth action. Again with neither team able to build a lead. Again, the Gamecocks built a four point margin, but could not pull away. Throughout the game, Alabama made an effort to work the shot clock down to the final seconds on many possessions.

After scoring only two points after his initial run to begin the game, Cooke went on another offensive burst scoring three straight South Carolina baskets midway through the second half.

The pivotal play occurred with under a minute to play and the score knotted at 54 apiece. Ellington tipped the ball away from Alabama and to Cooke with 26 seconds remaining to set up a shot to take the lead. Ellington drove to the basket and laid the ball in with one second on the clock to put the Gamecocks up 56-54. Alabama got the ball to senior forward JaMychal Green on the inbounds pass, but his jumper fell short at the buzzer.

Official Basketball Box Score -- Game Totals -- Final Statistics Alabama vs South Carolina 1/25/12 8 p.m. at Columbia, S.C. (Colonial Life Arena)

Alabama 54 • 13-7, 2-4 SEC

			lotai	3-Ptr		Rei	ooun	as .							
##	Player	FG	G-FGA	FG-FGA	FT-FTA	Off	Def	Tot	PF	TP	Α	TO	Blk	Stl	Min
01	Green, JaMychal	f .	2-4	0-0	2-2	0	4	4	3	6	1	2	3	0	22
05	Mitchell, Tony	f 5	5-12	1-4	0-0	3	5	8	4	11	2	4	1	0	27
15	Jacobs, Nick	f .	4-6	0-0	2-3	0	2	2	0	10	0	0	1	0	22
03	Lacey, Trevor	9	1-6	1-5	2-2	0	2	2	0	5	3	3	0	0	28
12	Releford, Trevor	9	1-5	0-2	0-0	0	4	4	4	2	3	2	1	3	32
10	Eblen, Ben		0-0	0-0	0-0	0	1	1	1	0	0	0	0	0	3
14	Gueye, Moussa		1-4	0-0	0-0	3	1	4	1	2	1	2	0	0	10
20	Randolph, Levi		5-8	2-5	0-2	1	3	4	1	12	1	1	0	1	28
21	Cooper, Rodney		0-1	0-1	0-0	0	0	0	0	0	0	0	0	0	3
22	Steele, Andrew		2-3	0-1	2-3	3	5	8	0	6	0	1	0	0	25
	Team					1	1	2							
	Totals	2	1-49	4-18	8-12	11	28	39	14	54	11	15	6	4	200

FG % 1st Half: 1-27 40.7% 2nd half: 10-22 45.5% Game: 21-49 42.9% 3FG % 1st Half: 2-9 22.2% 2nd half: 2-9 22.2% Game: 4-18 22.2% FT % 1st Half: 5-5 100.0 2nd half: 3-7 42.9% Game: 8-12 66.7%

Rebounds

Bench

South Carolina 56 • 9-10, 1-4 SEC

		lotal	3-Ptr		. Rei	oour	ıds							
##	Player	FG-FGA	FG-FGA	FT-FTA	Off	Def	Tot	PF	TP	Α	TO	Blk	Stl	Min
13	GILL, Anthony f	1-8	0-3	0-0	4	5	9	1	2	3	0	0	0	33
15	COOKE, Malik f	6-11	1-4	5-5	1	4	5	2	18	2	4	0	2	34
24	HARRIS, Damontre f	5-11	0-0	2-3	3	0	3	3	12	0	0	2	0	29
23	ELLINGTON, Bruce g	5-14	2-7	0-0	0	2	2	0	12	2	1	0	0	31
32	LEONARD, Damien g	2-11	2-10	0-0	0	2	2	0	6	1	1	0	1	30
01	WILLIAMS, Brenton	0-5	0-4	0-0	0	0	0	0	0	0	2	1	0	16
30	JACKSON, Lakeem	1-2	0-0	0-1	1	0	1	0	2	0	0	0	1	9
33	SLAWSON, RJ	2-6	0-3	0-0	6	3	9	4	4	0	1	0	1	15
45	GEATHERS, Carlton	0-0	0-0	0-0	0	1	1	0	0	0	0	1	1	3
	Team				4	1	5							
	Totals	22-68	5-31	7-9	19	18	37	10	56	8	9	4	6	200

FG % 1st Half: 10-36 27.8% 2nd half: 12-32 37.5% Game: 22-68 32.4% 3FG % 1st Half: 3-16 18.8% 2nd half: 2-15 13.3% Game: 5-31 16.1% FT % 1st Half: 4-6 66.7% 2nd half: 3-3 100.0 Game: 7-9 77.8% Rebounds 1,2

Officials: Ted Valentine, Mike Kitts, Mark Whitehead Technical fouls: Alabama-None. South Carolina-None. Attendance: 7807

Score by periods 1st 2nd Total]] In	In Off	In Off 2nd
Alabama 29 25 54		Points			
South Carolina 27 29 56		UA SC			

Last FG - UA 2nd-01:03, SC 2nd-00:01. Largest lead - UA by 5 1st-19:11, SC by 4 1st-15:46.

Score tied - 13 times Lead changed - 11 times

GAME 20 - SOUTH CAROLINA 62, OLE MISS 66

OXFORD, MISS. - JAN. 28, 2012

OXFORD, Miss. - The South Carolina men's basketball team suffered a 66-62 loss at Ole Miss on Saturday in SEC action. Senior forward Malik Cooke led the Gamecocks with 17 points, while sophomore guard Brenton Williams added 15.

South Carolina (9-11, 1-5 SEC) hit 40 percent (24-60) of its shot attempts in the contest, including eight made 3s in the game. Ole Miss (14-7, 4-3 SEC) hit 49 percent (24-49) from the field, but struggled from the free throw line, hitting just 13-of-24 attempts (54.2%).

South Carolina forced 18 Rebel turnovers, collecting 12 steals and posting 19 points off of takeaways. To compare, Ole Miss scored 16 points off of 13 Gamecock turnovers in the contest. Ole Miss held a 38-28 upperhand in rebounds as well.

Senior forward Terrance Henry led the Rebels with 15 points, including a 6-of-6 effort from the free throw line, while junior forward Murphy Holloway collected a double-double with 14 points and 11 rebounds, while also collecting a team high three steals.

After trading baskets to start the contest, Ole Miss took an 18-9 lead on a layup by Demarco Cox with 10:19 remaining in the first half. The Rebels extended their lead to as many as 11 before the Gamecocks used a 15-7 run over the last 7:25 to pull within three at halftime. A 3 by Williams began the run, which included two layups by freshman forward Anthony Gill and a 3 from sophomore guard

Both teams committed nine turnovers in the opening half, with the Gamecocks dishing eight assists, including three from freshman guard Damien Leonard, while Ole Miss collected eight steals with the Gamecocks earning five.

South Carolina took its first lead since early in the contest less than a minute into the second half on a layup by Cooke. The teams would trade possessions through the under-16 minute media timeout before the Rebels would extend a lead to six at 43-37 on a made jumper by Nick Williams with 15:17

The Gamecocks would battle back to take a one-point lead using an 8-1 run over the course of the next two minutes on a 3 by Cooke and a layup and 3 by Williams, but solid free throw shooting down the stretch gave the Rebels a lead they wouldn't give up the remainder of the game.

Neither team led by more than seven points in the second half. Two free throws by Williams put the Gamecocks behind by one point, 63-62, but a 3 by Henry with 17.5 seconds remaining sealed the game for the Rebels.

Cooke collected a team high seven rebounds for Carolina, while he and Williams both collected three steals. Gill tallied 10 points, two assists and two steals, and Ellington dished a season high

Official Basketball Box Score -- Game Totals -- Final Statistics South Carolina vs Ole Miss 01/28/12 6:00 pm at Oxford, Miss. (Tad Smith Coliseum)

South Carolina 62 ● 9-11, 1-5

		Total	3-Ptr		Rel	ooun	ds .							
##	Player	FG-FGA	FG-FGA	FT-FTA	Off	Def	Tot	PF	TP	Α	TO	Blk	Stl	Min
13	GILL, Anthony f	4-5	0-0	2-2	1	1	2	3	10	2	2	0	2	33
15	COOKE, Malik f	6-14	3-3	2-3	3	4	7	3	17	2	4	0	3	30
24	HARRIS, Damontre f	3-3	0-0	0-0	2	1	3	5	6	0	0	1	2	16
23	ELLINGTON, Bruce g	4-16	1-5	0-0	0	1	1	1	9	5	4	0	1	36
32	LEONARD, Damien g	1-8	1-7	0-0	1	0	1	0	3	3	1	0	0	17
01	WILLIAMS, Brenton	5-9	3-6	2-2	0	0	0	2	15	1	1	0	3	27
30	JACKSON, Lakeem	0-2	0-0	0-0	2	1	3	0	0	1	0	0	0	10
33	SLAWSON, RJ	0-2	0-0	0-0	0	3	3	2	0	1	1	0	0	18
45	GEATHERS, Carlton	1-1	0-0	0-0	1	1	2	1	2	0	0	1	1	13
	Team				2	4	6							
	Totals	24-60	8-21	6-7	12	16	28	17	62	15	13	2	12	200

Deadball Rebounds

Ole Miss 66 • 14-7, 4-3

		Total	3-Ptr		Rel	ooun	ıds ˌ							
##	Player	FG-FGA	FG-FGA	FT-FTA	Off	Def	Tot	PF	TP	Α	TO	Blk	Stl	Min
01	Henry,Terrance f	4-6	1-2	6-6	2	3	5	3	15	2	7	0	2	35
23	Buckner,Reginald f	3-6	0-0	1-2	4	2	6	1	7	1	1	3	1	34
31	Holloway, Murphy f	4-7	0-0	6-13	4	7	11	2	14	4	3	0	3	33
20	Williams, Nick g	5-14	2-6	0-1	1	0	1	1	12	2	1	1	0	37
32	Summers, Jarvis g	1-3	1-1	0-0	2	2	4	3	3	5	2	0	2	19
04	Cox,Demarco	1-1	0-0	0-2	1	4	5	0	2	0	0	2	0	13
10	White,LaDarius	1-2	0-1	0-0	0	2	2	0	2	0	0	0	0	4
12	Aniefiok, Maurice	0-1	0-0	0-0	0	0	0	0	0	0	0	0	1	2
45	Kendrick,Jelan	5-9	1-3	0-0	0	1	1	2	11	1	4	0	2	23
	Team				0	3	3							
	Totals	24-49	5-13	13-24	14	24	38	12	66	15	18	6	11	200

FG % 1st Half: 13-26 50.0% 2nd half: 11-23 47.8% Game: 24-49 49.0% 3FG % 1st Half: 2-7 28.6% 2nd half: 3-6 50.0% Game: 5-13 38.5% FT % 1st Half: 3-7 42.9% 2nd half: 10-17 58.8% Game: 13-24 54.2%

Deadball

Officials: Antinio Petty, Patrick Evans, Ron Groover Technical fouls: South Carolina-None, Ole Miss-None, Attendance: 7396

Score by periods	1:	st	2nd	Total
South Carolina	2	8	34	62
Ole Miss	3	1	35	66

Last FG - SC 2nd-01:24, UM 2nd-00:18. Largest lead - SC by 2 1st-17:08, UM by 11 1st-07:57.

Paint T/O Chance Break Bench 28 19 14 12 17 30 16 12 10 15 Score tied - 5 times Lead changed - 8 times.

Points

GAME 21 - SOUTH CAROLINA 66, NO. 12/11 FLORIDA 74 GAINESVILLE, FLA. - FEB. 2, 2012

GAINESVILLE, Fla. - The Gamecocks pulled within six points, but solid free throw shooting down the stretch saw No. 12/11 Florida escape with a 74-66 win in SEC action at the Stephen C. O'Connell Center in Gainesville on Thursday night. The Gamecocks fall to 9-12, 1-6 SEC with the loss, while Florida improves to 18-4, 6-1 in league play.

Sophomore forwarrd Damontre Harris had an impressive night for the Gamecocks with a near double-double, scoring 12 points, collecting nine rebounds and matching a career high with six blocks. Sophomore guard Bruce Ellington added 15 points and three assists.

Florida was led by junior guard Kenny Boynton with 24 points, while senior guard Irving Walker added 14 and freshman Bradley Beal added 17 and 11 rebounds.

After trailing by as many as 17 midway through the first half, the Gamecocks used a 9-1 run over the final 3:52 to pull within nine at the halftime break. Ellington led the Gamecocks with eight points in the set, with Harris adding six and four blocks.

The Gators held a five-point advantage at the under-16 minute media timeout and extended their lead to 10 points at 18-8 with 13:16 remaining. The Gamecocks continued to battle, as Harris was solid from the free throw line, and Cooke hit back-to-back jumpers late in the half.

Florida's Beal hit the only Gator point in the final minutes of the half on a free throw with 57 seconds remaining on the clock, and a layup by RJ Slawson at the buzzer put the score at 37-28 Florida at the break.

The teams traded baskets through the first part of the second half before the Gators took a timeout with 10:53 remaining after a 7-2 South Carolina run over the previous 3:23.

The Florida lead hovered around 10 points midway through the half. A layup by Cooke with 6:43 remaining pulled the Gamecocks within eight at 54-46. Following a missed 3 by Cooke, a tip-in by Gill saw the Gator lead at just six with 4:11 remaining.

Twice in the final three minutes the Gamecocks pulled within six. After a layup by Boynton with 55 seconds on the clock, sophomore guard Brenton Williams sank a 3 from the near corner for Carolina to bring the score to 67-62, but solid free throw shooting in the final minute by Florida saw the Gators escape with the 74-66 victory.

Official Basketball Box Score -- Game Totals -- Final Statistics South Carolina vs Florida 2/2/12 9 p.m. at Stephen C. O'Connell Center

South Carolina 66 • 9-12, 1-6 SEC

		Total	3-Ptr		Rel	oour	ıds ˌ							
##	Player	FG-FGA	FG-FGA	FT-FTA	Off	Def	Tot	PF	TP	Α	TO	Blk	Stl	Min
13	GILL, Anthony f	5-7	1-2	0-0	3	2	5	5	11	1	0	0	0	25
15	COOKE, Malik f	5-12	0-3	2-2	1	3	4	4	12	2	3	0	1	28
24	HARRIS, Damontre f	4-5	0-0	4-4	2	7	9	3	12	0	1	6	3	37
23	ELLINGTON, Bruce	6-14	3-7	0-2	0	1	1	4	15	3	4	0	0	37
32	LEONARD, Damien	0-1	0-1	0-0	0	0	0	3	0	0	2	0	0	8
01	WILLIAMS, Brenton	2-9	1-5	3-4	0	4	4	3	8	1	2	1	0	22
02	RICHARDSON, Brian	2-6	1-3	0-0	1	1	2	2	5	0	1	0	0	12
30	JACKSON, Lakeem	0-0	0-0	1-2	0	1	1	3	1	1	1	0	0	15
33	SLAWSON, RJ	1-2	0-0	0-0	1	1	2	1	2	0	1	0	0	13
45	GEATHERS, Carlton	0-0	0-0	0-0	0	0	0	0	0	0	0	0	0	3
	Team				2	0	2							
	Totals	25-56	6-21	10-14	10	20	30	28	66	8	15	7	4	200

FG % 1st Half: 10-22 45.5% 2nd half: 15-34 44.1% Game: 25-56 44.6% FG % 1st Half: 3-9 33.3% 2nd half: 3-12 25.0% Game: 6-21 28.6% FT % 1st Half: 5-5 100.0 2nd half: 5-9 55.6% Game: 10-14 71.4% 3FG % 1st Half:

Total 3-Ptr

Deadball Rebounds

Florida 74 • 18-4, 6-1 SEC

tl Min
1 28
1 28
0 28
2 33
0 35
0 8
1 25
1 15
6 200

Rebounds

FG % 1st Half: 13-33 93.4% 2nd half: 9-26 34.6% Game: 22-59 37.3% 3FG % 1st Half: 6-15 40.0% 2nd half: 1-13 7.7% Game: 7-28 25.0% FT % 1st Half: 5-11 45.5% 2nd half: 18-21 85.7% Game: 23-32 71.9%

Deadball Rebounds

Officials: Mike Stuart, John Cahill, Doug Sirmons Technical fouls: South Carolina-None. Florida-None. Attendance: 10003

USC #13 fouled out at :09 of second half

Score by periods	1st	2nd	Total
South Carolina	28	38	66
Florida	37	37	74

Last FG - SC 2nd-00:13 LIE 2nd-00:53 Largest lead - SC by 1 1st-19:08, UF by 17 1st-09:55.

 Off
 2nd
 Fast

 T/O
 Chance
 Break
 Bench

 17
 14
 2
 16

 21
 17
 2
 11
 30 30

> Score tied - 0 times Lead changed - 2 times

GAME 22 - SOUTH CAROLINA 52, NO. 1/1 KENTUCKY 86 **COLUMBIA, S.C. - FEB. 4, 2012**

AUBURN, Ala. - The South Carolina men's basketball team suffered a 63-52 loss at Auburn on Saturday in SEC action. South Carolina falls to 8-10, 0-4 SEC, while Auburn improves to 12-7, 2-3 in conference play.

Freshman forward Anthony Gill and sophomore guard Bruce Ellington led the Gamecocks with nine points each, while sophomore forward Damontre Harris contributed six points, a team high seven rebounds and a career high six blocks.

The Gamecocks shot 40.8 percent overall in the game, hitting 20-of-49 attempts, while Auburn hit 44 percent (22-50) of its attempts. Junior guard Frankie Sullivan led the Tigers with a game high 22 points, while senior forward Kenny Gabriel added 16 and four blocks.

Turnovers plaqued the Gamecocks in the contest, as the squad committed 23 against just 14 by Auburn. The Tigers scored 28 points off of turnovers in the contest.

South Carolina was down 6-2 early in the opening half, but battled back with just under 11 minutes remaining before halftime to take a14-12 lead on a 3 by freshman guard Damien Leonard. The team's traded baskets through the middle part of the set, before the Gamecocks extended their lead to 26-21 on a layup by Ellington with 1:37 remaining.

Sullivan sank a 3 with 21 seconds remaining before half, but RJ Slawson answered for South Carolina on the opposite end, hitting a jumper as time expired to send Carolina into the locker room with a 28-24 advantage at the half.

Sullivan hit two free throws to open the second half, before South Carolina freshman forward Anthony Gill, who played just eight minutes in the first half due to foul trouble, followed with a layup to push the score to 30-26 South Carolina with 18:54 remaining.

Gabriel scored the next six Auburn points over the next four minutes, as the Tigers regained the lead at 32-30 with 15:42 on the clock. Auburn would never give up the lead the remainder of the half and the Tigers outscored the Gamecocks 39-24 in the set to close the 63-52 victory.

Official Basketball Box Score -- Game Totals -- Final Statistics Kentucky vs South Carolina

2/4/12 6 p.m. ET at Columbia, S.C. (Colonial Life Arena)

Kentucky 86 • 23-1, 9-0

		Lotal	3-Ptr		Ret	oour	ıds							
##	Player	FG-FGA	FG-FGA	FT-FTA	Off	Def	Tot	PF	TP	Α	TO	Blk	Stl	Min
03	Jones, Terrence f	5-10	0-1	6-7	1	5	6	1	16	4	0	1	2	27
14	Kidd-Gilchrist, M. f	2-7	0-1	3-6	3	2	5	2	7	3	0	1	0	30
23	Davis, Anthony f	9-10	0-0	4-5	3	5	8	3	22	1	0	8	2	28
20	Lamb, Doron g	6-7	3-3	3-3	1	3	4	2	18	1	0	0	1	28
25	Teague, Marquis g	2-6	0-2	0-0	0	0	0	1	4	3	2	1	1	28
01	Miller, Darius	2-5	1-3	0-0	1	1	2	2	5	4	1	0	0	20
10	Beckham, Twany	0-1	0-0	0-0	1	1	2	0	0	0	0	0	0	9
30	Vargas, Eloy	1-2	0-0	0-0	0	1	1	1	2	0	0	0	0	12
33	Wiltjer, Kyle	5-14	2-4	0-0	2	2	4	1	12	1	0	0	0	18
	Team				3	6	9							
	Totals	32-62	6-14	16-21	15	26	41	13	86	17	3	11	6	200

FG % 1st Half: 17-29 58.6% 2nd half: 15-33 45.5% Game: 32-62 51.6% 3FG % 1st Half: 3-6 50.0% 2nd half: 3-8 37.5% Game: 6-14 42.9% FT % 1st Half: 15-18 83.3% 2nd half: 1-3 33.3% Game: 16-21 76.2%

Rebounds 3,3

South Carolina 52 • 9-13, 1-7

			Total	3-Ptr		Reb	ooun	ıds							
##	Player		FG-FGA	FG-FGA	FT-FTA	Off	Def	Tot	PF	TP	Α	TO	Blk	Stl	Min
13	GILL, Anthony	f	3-8	2-2	2-6	1	2	3	2	10	2	2	0	0	35
15	COOKE, Malik	f	2-9	1-4	0-0	1	3	4	3	5	1	2	3	0	29
24	HARRIS, Damontre	f	2-4	0-0	1-2	2	4	6	3	5	0	0	4	0	27
23	ELLINGTON, Bruce	g	1-9	1-5	0-0	1	1	2	2	3	3	2	0	0	25
32	LEONARD, Damien	g	7-16	4-8	1-3	1	0	1	1	19	0	1	0	0	28
01	WILLIAMS, Brenton		1-2	1-1	0-0	0	0	0	0	3	0	1	0	0	12
02	RICHARDSON, Brian		0-1	0-0	0-0	0	0	0	0	0	1	0	0	0	3
05	SMITH, Eric		1-3	0-0	0-0	0	1	1	0	2	2	0	0	0	12
30	JACKSON, Lakeem		1-4	0-0	0-0	1	3	4	0	2	1	0	0	0	11
33	SLAWSON, RJ		0-1	0-0	1-2	1	0	1	4	1	0	0	2	0	8
45	GEATHERS, Carlton		0-2	0-0	2-2	2	1	3	1	2	0	0	0	0	10
	Team					3	2	5							
	Totals		18-59	9-20	7-15	13	17	30	16	52	10	8	9	0	200

FG % 1st Half: 9-34 26.5% 2nd half: 9-25 36.0% Game: 18-59 30.5% 3FG % 1st Half: 4-9 44.4% 2nd half: 5-11 45.5% Game: 9-20 45.0% FT % 1st Half: 3-5 60.0% 2nd half: 4-10 40.0% Game: 7-15 46.7%

Officials: Joe Lindsay, Bert Smith, Willi Washington Technical fouls: Kentucky-None. South Carolina-None. Attendance: 16527

Score by periods	1st	2nd	Total
Kentucky	52	34	86
South Carolina	25	27	52

Off 2nd Fast T/O Chance Break Bench Points 19 10 14 1 8 10

Last FG - LIK 2nd-00:42 SC 2nd-00:24 Largest lead - UK by 41 2nd-10:14, SC None Score tied - 0 times Lead changed - 0 times

GAME 23 - SOUTH CAROLINA 57, TENNESSEE 69

KNOXVILLE, TENN. - FEB. 8, 2012

KNOXVILLE, Tenn. - The South Carolina men's basketball team suffered a 69-57 loss at Tennessee on Wednesday in SEC action in Knoxville. Sophomore guard Bruce Ellington led South Carolina with 12 points, while freshman guard Damien Leonard and sophomore guard Brenton Williams both added 11.

Ellington dished a season high six assists in the game, while also collecting two steals.

Junior guard Skylar McBee led the Volunteers with 18 points, while Jeronne Maymon added 12 and Trae Golden 14. Golden and Cameron Tatum both collected four assists. UT hit 50.0 percent (19-38) from the field, while the Gamecocks hit 33.9 percent (19-56).

South Carolina (9-14, 1-8 SEC) hit 10 shots against 11 by the Volunteers (12-12, 4-5 SEC) in the opening 20 minutes of play, but seven made 3s by Tennessee saw the Gamecocks trail at the half. UT also held an advantage on the boards, collecting 20 rebounds compared to 12 by Carolina.

After the teams traded baskets to open the game, a 3 by Ellington with 13:57 on the clock gave the Gamecocks a 12-7 advantage. Gill hit a free throw, but two 3s by UT's Jordan McRae midway through the half knotted the score at 13-13.

Again the teams traded baskets and the Volunteers added four points from the free throw line towards the end of the half. With the contest tied at 27 with 1:31 remaining in the set, paced by three 3s, Tennessee used an 8-0 run to take a 35-27 upperhand into the locker room at halftime. McBee hit two 3s and Tatum added another during the stretch.

Tennessee pushed its lead to 45-32 with a 10-5 run to open the half, but following three straight UT turnovers midway through the half, South Carolina's Brenton Williams' hit consecutive 3s to pull the Gamecocks within seven at 51-44.

South Carolina followed with a run of its own, pulling within four at 54-50 with 6:36 remaining after a free throw by Cooke. The Gamecocks continued to chip away at the UT lead when Ellington hit a layup and free throw following a foul by Golden to put the score at 58-55 Volunteers at the 4:07 mark.

The Gamecocks were unable to overcome the lead, however, and two three-point plays and solid free throw shooting by Tennessee in the final minutes saw the Volunteers take the 69-57 victory.

Official Basketball Box Score -- Game Totals -- Final Statistics South Carolina vs Tennessee

02/08/12 8:00 p.m. at Knoxville, Tenn. (Thompson-Boling Arena)

South Carolina 57 • 9-14, 1-8 SEC

			Total	3-Ptr		Rel	ooun	ds							
##	Player		FG-FGA	FG-FGA	FT-FTA	Off	Def	Tot	PF	TP	Α	TO	Blk	Stl	Min
15	COOKE, Malik	f	2-6	0-1	5-6	3	1	4	3	9	1	0	0	1	33
24	HARRIS, Damontre	f	1-7	0-0	0-0	2	3	5	4	2	0	0	1	1	21
33	SLAWSON, RJ	f	3-5	1-3	2-3	1	4	5	4	9	0	2	1	0	23
23	ELLINGTON, Bruce	g	5-16	1-5	1-1	3	1	4	3	12	6	2	0	2	34
32	LEONARD, Damien	g	4-7	3-4	0-0	0	0	0	1	11	1	0	0	0	22
01	WILLIAMS, Brenton		3-6	2-2	3-5	1	0	1	1	11	1	0	0	0	16
02	RICHARDSON, Brian		0-0	0-0	0-0	0	0	0	0	0	0	0	0	0	1
05	SMITH, Eric		0-1	0-0	0-0	0	0	0	0	0	0	0	0	0	6
13	GILL, Anthony		0-6	0-1	1-4	2	2	4	4	1	2	3	0	0	26
30	JACKSON, Lakeem		1-2	0-0	0-0	0	2	2	1	2	1	0	0	0	13
45	GEATHERS, Carlton		0-0	0-0	0-0	0	0	0	0	0	0	0	0	0	5
	Team					4	1	5							
	Totals		19-56	7-16	12-19	16	14	30	21	57	12	7	2	4	200

 FG % 1st Half:
 10-27
 37.0%
 2nd half:
 9-29
 31.0%
 Game:
 19-56
 33.9%
 Deadball

 3FG % 1st Half:
 4-7
 57.1%
 2nd half:
 3-9
 33.3%
 Game:
 7-16
 43.8%
 Rebounds

 FT % 1st Half:
 3-5
 60.0%
 2nd half:
 9-14
 64.3%
 Game:
 12-19
 63.2%
 3

Tennessee 69 • 12-12, 4-5 SEC

		Total	3-Ptr		. Ket	oun	as .							
##	Player	FG-FGA	FG-FGA	FT-FTA	Off	Def	Tot	PF	TP	Α	TO	Blk	Stl	Min
20	Hall, Kenny f	1-2	0-0	2-5	5	5	10	1	4	0	1	3	1	32
34	Maymon, Jeronne f	3-6	0-0	6-7	0	6	6	4	12	3	3	0	1	35
11	Golden, Trae g	3-8	1-4	7-7	0	3	3	2	14	4	2	0	0	36
13	McBee, Skylar g	4-7	4-7	6-6	0	0	0	0	18	0	0	0	1	31
23	Tatum, Cameron g	2-4	2-3	0-1	3	2	5	2	6	4	3	0	1	27
00	Makanjuola, Yemi	0-1	0-0	0-0	0	0	0	2	0	0	0	0	0	1
01	Richardson, Josh	3-3	1-1	0-0	1	2	3	1	7	0	1	0	0	14
03	Woolridge, Renaldo	0-0	0-0	0-0	0	0	0	2	0	0	1	0	0	3
52	McRae, Jordan	3-7	2-5	0-0	0	5	5	4	8	3	3	1	0	21
	Team				0	2	2							
	Totals	19-38	10-20	21-26	9	25	34	18	69	14	14	4	4	200

 FG % 1st Half:
 11-23
 47.8%
 2nd half:
 8-15
 53.3%
 Game:
 19-38
 50.0%
 Deadball

 3FG % 1st Half:
 7-13
 53.8%
 2nd half:
 3-7
 42.9%
 Game:
 10-20
 50.0%
 Rebounds

 FT % 1st Half:
 6-7
 85.7%
 2nd half:
 15-19
 78.9%
 Game:
 21-26
 80.8%
 1

Officials: Anthony Jordan, Mike Nance, Ron Groover Technical fouls: South Carolina-None. Tennessee-None. Attendance: 14784

SC 8 18	Chance Brea	Daniel D
SC 8 18	11 5	break b
Tennessee 35 34 69 UT 12 12	11 5	2

Last FG - SC 2nd-04:07, UT 2nd-02:20. Score tied - 6 times. Largest lead - SC by 5 1st-13:57, UT by 15 2nd-13:44. Lead changed - 6 times

GAME 24 - SOUTH CAROLINA 65, ARKANSAS 76

FAYETTEVILLE, ARK. - FEB. 11, 2012

FAYETTEVILLE, Ark. - The South Carolina men's basketball team suffered a 76-65 loss on the road at Arkansas at Bud Walton Arena in Fayetteville, Ark., on Saturday in SEC play. Sophomore forward Damontre Harris led South Carolina with 12 points in the contest.

Senior forward Malik Cooke led the Gamecocks (9-15, 1-9 SEC) with eight rebounds, while adding 11 points and two steals, while junior forward Lakeem Jackson added six points and three steals.

Arkansas (17-8, 5-5 SEC) was led by freshman guard BJ Young with 27 points, while freshman forward Devonta Abron added 10. The Razorbacks held a 32-30 rebounding advantage in the game.

The Gamecocks struggled with turnovers in the contest, committing 21. South Carolina hit 41.8 percent (23-55) from the floor, while Arkansas hit 50.8 percent (30-59). Both team's hit five 3s in the contest.

Both teams struggled offensively through the first media timeout of the game. A layup by South Carolina's Brenton Williams and a made free throw following the shot saw the contest tied at 12-12 with 11:11 on the clock. The teams would trade baskets midway through the half, but the Razorbacks would make a run capped by a Young layup to take a 25-17 lead with 7:01 on the clock.

The Gamecocks would battle back, however, paced by a pair of steals by Jackson and Eric Smith, South Carolina answered with a 10-2 run to tie the score again at 27-27 at the 4:07 mark. The Gamecocks struggled with turnovers and failed to score during the final minutes of the half, and a 3 from Young would put the score at 38-27 Razorbacks at halftime.

Arkansas extended its lead to open the half, but a dunk by Harris at the 15:59 mark saw the Gamecocks score after Cooke collected a loose ball at the opposite end.

South Carolina again struggled with turnovers on consecutive possessions under the 10-minute mark, allowing Arkansas to extend its lead to as many as 23, but the Gamecocks continued to battle, scoring 16 unanswered points, the last on a layup by Ellington with 2:39 remaining. Ellington turned in two layups, and Williams hit a long 3 to highlight the run.

Arkansas was able to close the win with solid free throw shooting during the final minutes of play.

Official Basketball Box Score -- Game Totals -- Final Statistics SC vs Arkansas

02-11-12 12:30 pm at Bud Walton Arena, Fayetteville AR

SC 65 • 9-15, 1-9

		Total	3-Ptr		Rel	oour	ıds							
##	Player	FG-FGA	FG-FGA	FT-FTA	Off	Def	Tot	PF	TP	Α	TO	Blk	Stl	Min
15	COOKE, Malik f	3-11	0-3	5-6	4	4	8	1	11	0	6	2	1	34
24	HARRIS, Damontre f	4-4	0-0	4-4	4	3	7	2	12	0	1	1	2	28
33	SLAWSON, RJ f	2-4	0-2	0-1	1	1	2	2	4	1	2	0	0	16
23	ELLINGTON, Bruce g	4-6	1-2	0-0	1	3	4	2	9	3	4	0	0	23
32	LEONARD, Damien g	2-9	2-8	0-0	0	1	1	2	6	0	1	0	0	17
01	WILLIAMS, Brenton	3-9	1-7	1-1	0	1	1	5	8	0	2	0	0	23
05	SMITH, Eric	2-5	1-3	2-2	0	1	1	1	7	2	3	0	2	17
13	GILL, Anthony	0-2	0-0	2-6	2	2	4	1	2	0	1	2	1	17
30	JACKSON, Lakeem	3-5	0-0	0-1	0	1	1	2	6	1	1	0	3	25
	Team				1	0	1							
	Totals	23-55	5-25	14-21	13	17	30	18	65	7	21	5	9	200

 FG % 1st Half:
 10-26
 38.5%
 2nd half:
 13-29
 44.8%
 Game:
 23-55
 41.8%
 Deadball

 3FG % 1st Half:
 2-11
 18.2%
 2nd half:
 3-14
 21.4%
 Game:
 5-25
 20.0%
 Rebound:

 FT % 1st Half:
 5-9
 55.6%
 2nd half:
 9-12
 75.0%
 Game:
 14-21
 66.7%
 3,2

Dohoundo

Total 2 Dtr

Arkansas 76 • 17-8, 5-5

			rotai	3-Ptr		. Kei	ooun	as .							
##	Player		FG-FGA	FG-FGA	FT-FTA	Off	Def	Tot	PF	TP	Α	TO	Blk	Stl	Min
04	ABRON, Devonta	-	5-7	0-0	0-0	3	3	6	3	10	1	3	0	2	25
22	WAITHE, Marvell	1	1-5	0-1	0-0	0	3	3	1	2	2	2	2	2	24
01	WADE, Mardracus	9	1-3	0-2	2-2	0	1	1	4	4	2	3	0	2	23
03	SCOTT, Rickey	9	0-4	0-1	0-0	0	1	1	1	0	1	2	0	0	11
23	NOBLES, Julysses	9	4-6	1-2	0-0	0	0	0	3	9	2	2	0	4	30
00	MADDEN, Rashad		1-3	0-2	0-0	1	6	7	1	2	4	1	0	1	23
11	YOUNG, BJ		8-15	3-4	8-8	2	3	5	0	27	4	1	0	1	29
20	HAYDAR, Kikko		1-1	1-1	0-0	0	0	0	1	3	0	0	0	0	5
21	MICKELSON, Hunter		5-8	0-0	1-2	2	2	4	2	11	0	0	2	0	14
25	MITCHELL, Brandon		4-7	0-0	0-2	1	3	4	2	8	0	3	1	1	16
	Team					1	0	1							
	Totals		30-59	5-13	11-14	10	22	32	18	76	16	17	5	13	200

FG % 1st Half: 14-27 51.9% 2nd half: 16-32 50.0% Game: 30-59 50.8% 3FG % 1st Half: 3-6 50.0% 2nd half: 2-7 28.6% Game: 5-13 38.5% FT % 1st Half: 7-10 70.0% 2nd half: 4-4 100.0 Game: 11-14 78.6%

Deadball Rebounds 3,1

Officials: Doug Shows, Ed Corbett, Bruce Benedict Technical fouls: SC-None. Arkansas-None.

Attendance: 16100
Fouled Out: SC #1 B. Williams at 0:36.3 in 2nd Half

Last FG - SC 2nd-00:19, AR 2nd-01:57. Largest lead - SC by 3 1st-18:23, AR by 23 2nd-06:09.

Score by p	periods	1st	2nd	Total
SC		27	38	65
Arkansas		38	38	76

Lead changed - 1 time

GAME 25 - SOUTH CAROLINA 57, GEORGIA 56

COLUMBIA, S.C.. - FEB. 15, 2012

COLUMBIA, S.C. - Senior Malik Cooke led all scorers with 13 points, but it was his go-ahead layup with 20 seconds remaining that sealed a 57-56 South Carolina victory over Georgia Wednesday night at the Colonial Life Arena.

The Bulldogs (12-13, 3-8 SEC) had one final desperation attempt in the final second of play, but the Gamecocks (10-15, 2-9 SEC) held on for their second conference victory of the season to end Georgia's win streak.

Cooke's 13 points were followed by Brenton Williams's 10-point effort. Damontre Harris posted a stat line of nine points, eight rebounds and five blocks. Georgia was led by Gerald Robinson's 11 points.

Both teams got off to a slow start in the game, shooting a combined 7-for-27 in the opening eight minutes with the Gamecocks holding a 9-8 lead into the second media timeout. Georgia then proceeded to try and separate themselves by hitting three of four shots in an 8-0 run to take the largest lead of the half for either team, 16-9, but South Carolina quickly responded by making the next three shots of the game to even the score at 16-16 with 6:23 remaining in the half.

Trailing 19-18, Brenton Williams put the Gamecocks on his back with eight consecutive points in a one minute span to give South Carolina its biggest lead of the half, 26-21, with two minutes remaining before the break. After trading jumpers with Georgia's Ken Caldwell-Pope, Williams hit back-to-back 3's sandwiched around a Georgia turnover to get the Gamecock crowd back into the game.

The teams headed into halftime with the Gamecocks holding a 28-26 lead with both teams hitting nine field goals in the half and South Carolina going a perfect 7-for-7 from the charity stripe.

An even second half was threatened to open up when Georgia fought to take a 46-39 lead with 9:10 remaining, but South Carolina again immediately shot its way back into the contest with a jumper by Malik Cooke preceding a Bruce Ellington three-pointer to make it a one possession game.

The Gamecocks reclaimed the lead at 50-48 in the waning five minutes with a six consecutive points coming at the hands of Cooke and Ellington before the teams entered the final media timeout tied at 53-53 on the back of consecutive 3's from South Carolina's Damien Leonard and Georgia's Caldwell-Pope.

Georgia's Gerald Robinson hit a 3 to give the Bulldogs a 56-55 advantage with 42 seconds remaining, but Cooke hit the go-ahead layup at the 20 second mark to put Carolina ahead 57-56. On the next possession, Damontre Harris rejected Robinson's shot in the paint, and Ellington collected the rebound, forcing Georgia to foul for the 1-and-1. Ellington missed the free throw, and Caldwell-Pope gave the Bulldogs a look for the win, but South Carolina escaped for their second conference victory.

Official Basketball Box Score -- Game Totals -- Final Statistics Georgia vs South Carolina 2/15/12 7 p.m. at Columbia, S.C. (Colonial Life Arena)

Georgia 56 • 12-13, 3-8

		Total	3-Ptr		Rebounds									
##	Player	FG-FGA	FG-FGA	FT-FTA	Off	Def	Tot	PF	TP	Α	TO	Blk	Stl	Min
02	Thornton, Marcus f	2-8	0-1	3-4	5	3	8	3	7	0	1	0	2	29
15	Williams, Donte' f	3-8	0-0	1-2	3	1	4	2	7	0	2	1	0	23
01	Caldwell-Pope, Ken.	3-12	1-7	2-2	1	4	5	4	9	1	3	1	2	35
03	Ware, Dustin	3-6	2-4	0-0	1	3	4	2	8	5	0	0	1	32
22	Robinson, Gerald	4-8	1-1	2-2	2	5	7	0	11	6	3	0	0	31
11	Williams, Vincent	0-1	0-1	0-0	0	0	0	2	0	1	1	0	0	6
12	Bucklin, Matt	0-0	0-0	0-0	0	0	0	0	0	0	0	0	0	0+
20	Nolte, Connor	0-1	0-1	0-0	0	1	1	1	0	0	0	0	0	5
23	Brantley, Sherrard	2-2	2-2	0-0	0	0	0	0	6	0	2	0	0	10
32	Florveus, John	1-4	0-0	1-2	0	1	1	0	3	0	0	0	0	14
42	Djurisic, Nemanja	2-7	0-0	1-2	3	2	5	2	5	1	1	0	0	15
	Team				0	2	2							
	Totals	20-57	6-17	10-14	15	22	37	16	56	14	13	2	5	200

FG % 1st Halfr. 9-29 31.0% 2nd halfr. 11-28 39.3% Game: 20-57 35.1% Deadd 3FG % 1st Halfr. 2-9 22.2% 2nd halfr. 4-8 50.0% Game: 6-17 35.3% Rebour FT % 1st Halfr. 6-8 75.0% 2nd halfr. 4-6 66.7% Game: 10-14 71.4%

Rehounds

South Carolina 57 • 10-15,2-9

		· IULai	J-FU		. IVE	Doui	ius							
##	Player	FG-FGA	FG-FGA	FT-FTA	Off	Def	Tot	PF	TP	Α	TO	Blk	Stl	Min
15	COOKE, Malik f	4-11	1-4	4-4	0	1	1	2	13	2	2	2	2	30
24	HARRIS, Damontre f	4-5	0-0	1-1	3	5	8	2	9	0	3	5	0	38
33	SLAWSON, RJ f	2-4	0-1	2-2	1	2	3	3	6	0	0	0	2	16
23	ELLINGTON, Bruce g	2-8	1-5	2-3	1	4	5	1	7	4	4	0	2	35
32	LEONARD, Damien g	1-6	1-5	0-0	0	0	0	2	3	1	1	1	1	23
01	WILLIAMS, Brenton	4-7	2-4	0-0	0	1	1	1	10	2	0	0	0	17
05	SMITH, Eric	0-2	0-1	0-0	0	0	0	1	0	0	0	0	0	5
13	GILL, Anthony	2-6	0-0	5-5	2	4	6	2	9	0	1	0	0	25
30	JACKSON, Lakeem	0-0	0-0	0-0	1	2	3	0	0	1	3	0	1	11
	Team				0	2	2							
	Totals	19-49	5-20	14-15	8	21	29	14	57	10	14	8	8	200

 FG % 1st Half:
 9-26
 34.6%
 2nd half:
 10-23
 43.5%
 Game:
 19-49
 38.8%
 Deadba

 3FG % 1st Half:
 3-11
 27.3%
 2nd half:
 2-9
 22.2%
 Game:
 5-20
 25.0%
 Rebound

 FT % 1st Half:
 7-7
 100.0
 2nd half:
 7-8
 87.5%
 Game:
 14-15
 93.3%
 1,1

Officials: Joe Lindsay, Lee Cassell, Mark Whitehead Technical fouls: Georgia-None. South Carolina-None. Attendance: 7569

Score by periods	1st	2nd	Total
Georgia	26	30	56
South Carolina	28	29	57

Last FG - UGA 2nd-00:42, SC 2nd-00:20. Largest lead - UGA by 7 1st-09:01, SC by 5 1st-02:03. Score tied - 10 times. Lead changed - 14 times. 19



#15 - MALIK COOKE

R-SENIOR - FORWARD 6'5 - 215 - 3 LETTERS

CHARLOTTE, N.C. - CHRIST SCHOOL/NEVADA

COOKE'S CAREER HIGHS

POINTS

24, vs. USC Upstate (Dec. 31, 2011)

FIELD GOALS

8, 3 times, last vs. USC Upstate (Dec. 31, 2011)

FIELD GOAL ATTEMPTS

15, twice, last vs. USC Upstate (Dec. 31, 2011)

3-POINT FIELD GOALS

3, 4 times, last at Ole Miss (Jan. 28, 2012)

3-POINT FIFED GOAL ATTEMPTS

7, at Michigan State (Nov. 16, 2010)

FREE THROWS

10, vs. Miss. Valley State (Nov. 22, 2011)

FREE THROW ATTEMPTS

12, vs. Miss. Valley State (Nov. 22, 2011)

REBOUNDS

13, vs. Vanderbilt (Jan. 8, 2011)

ASSISTS

5, twice, last vs. Sonoma State (12/9/08)

BLOCKS

3, twice, last last vs. Kentucky (Feb. 4, 2012)

STEALS

6, twice, last vs. Utah State (3/14/09)

MINUTES PLAYED

38, at Kentucky (Jan. 7, 2012)

COOKE'S SEASON HIGHS

POINTS

24, vs. USC Upstate (Dec. 31, 2011)

FIELD GOALS

8, twice, last vs. USC Upstate (Dec. 31, 2011)

FIELD GOAL ATTEMPTS

15, vs. USC Upstate (Dec. 31, 2011)

3-POINT FIELD GOALS

3, twice, last at Ole Miss (Jan. 28, 2012)

3-POINT FIELD GOAL ATTEMPTS

6, vs. Tenn. State (Nov. 20, 2011)

FREE THROWS

10, vs. Miss. Valley State (Nov. 22, 2011)

FREE THROW ATTEMPTS

12, vs. Miss. Valley State (Nov. 22, 2011)

REBOUNDS

10, vs. USC Upstate (Dec. 31, 2011)

ASSISTS

4, vs. North Carolina (Nov. 25, 2011)

BLOCKS

3, twice, last vs. Kentucky (Feb. 4, 2012)

3,

4, 3 times, last vs. SE Louisiana (Dec. 21, 2011)

MINUTES PLAYED

38, at Kentucky (Jan. 7, 2012)

-	-	•	4	- 4	
-,				_ 1	-,

Opponent	Date	GS	Min	FG-FGA	Pct 3	FG-FGA	Pct	FT-FTA	Pct	Off	Def	Tot	Avg	PF	FO	Α	то	Blk	Stl	Pts	Avg
Western Carolina	Nov. 11	*	23	3-8	.375	0-0	.000	4-6	.667	5	2	7	7.0	0	0	1	3	0	0	10	10.0
at Elon	Nov. 15	*	26	3-10	.333	1-3	.333	2-2	.750	2	3	5	6.0	5	1	1	0	0	0	9	9.5
Tenn State	Nov. 20	*	36	4-12	.333	1-6	.222	1-2	.700	1	5	6	6.0	4	0	2	4	3	2	10	9.7
Miss Valley State	Nov. 22	*	32	4-8	.368	0-3	.167	10-12	.773	1	3	4	5.5	1	0	3	1	2	3	18	11.8
UNC	Nov. 25	*	29	4-9	.383	2-2	.286	2-4	.731	2	3	5	5.4	3	0	4	3	2	2	12	11.8
So. California	Nov. 26	*	30	4-5	.426	1-2	.313	1-1	.741	0	2	2	4.8	2	0	0	3	0	1	10	11.5
Providence	Dec. 1	*	33	8-12	.469	3-5	.381	2-2	.759	2	1	3	4.6	2	0	3	4	2	4	21	12.9
at Clemson	Dec. 4	*	35	2-10	.432	0-2	.348	2-4	.727	5	3	8	5.0	2	0	1	1	0	4	6	12.0
Presbyterian	Dec. 13	*	27	5-7	.457	1-1	.375	3-3	.750	1	3	4	4.9	1	0	2	1	0	2	14	12.2
Ohio State	Dec. 17	*	31	6-10	.473	0-1	.360	9-10	.783	1	2	3	4.7	2	0	3	2	1	2	21	13.1
SE Louisiana	Dec. 21	*	32	3-8	.465	1-2	.370	7-8	.796	1	2	3	4.6	2	0	3	2	2	4	14	13.2
Wofford	Dec. 28	*	34	1-9	.435	0-2	.345	1-1	.800	1	1	2	4.4	2	0	0	1	1	2	3	12.3
USC Upstate	Dec. 31	*	37	8-15	.447	0-2	.323	8-11	.788	4	6	10	4.8	1	0	3	1	1	0	24	13.2
SC State	Jan. 3	*	21	3-6	.450	1-1	.344	4-4	.800	2	2	4	4.6	3	0	2	0	0	2	11	13.1
at Kentucky	Jan. 7	*	38	5-14	.441	0-2	.324	1-2	.792	2	4	6	4.9	1	0	3	1	0	1	11	12.9
Vanderbilt	Jan. 10	*	35	4-11	.435	1-2	.333	0-0	.792	1	2	3	4.8	2	0	0	2	1	3	9	12.7
Florida	Jan. 14	*	37	4-10	.433	0-2	.316	2-3	.787	5	2	7	4.9	3	0	2	2	0	2	10	12.5
at Auburn	Jan. 21	*	33	2-7	.427	0-3	.293	2-3	.782	2	3	5	4.9	4	0	1	6	1	1	6	12.2
Alabama	Jan. 25	*	34	6-11	.434	1-4	.289	5-5	.795	1	4	5	4.9	2	0	2	4	0	2	18	12.5
at Ole Miss	Jan. 28	*	30	6-14	.434	3-3	.333	2-3	.791	3	4	7	5.0	3	0	2	4	0	3	17	12.7
at Florida	Feb. 2	*	28	5-12	.433	0-3	.314	2-2	.795	1	3	4	5.0	4	0	2	3	0	1	12	12.7
Kentucky	Feb. 4	*	29	2-9	.424	1-4	.309	0-0	.795	1	3	4	4.9	3	0	1	2	3	0	5	12.3
at Tennessee	Feb. 8	*	33	2-6	.422	0-1	.304	5-6	.798	3	1	4	4.9	3	0	1	0	0	1	9	12.2
at Arkansas	Feb. 11	*	34	3-11	.415	0-3	.288	5-6	.800	4	4	8	5.0	1	0	0	6	2	1	11	12.1
Georgia	Feb. 15	*	30	4-11	.412	1-4	.286	4-4	.808	0	1	1	4.8	2	0	2	2	2	2	13	12.2
LSU	Feb. 18																				
at Vanderbilt	Feb. 22																				
Tennessee	Feb. 25																				
Mississippi State	Feb. 29																				
at Georgia	March 3																				

SEASON NOTES

Played a team-high 23 minutes in season opener vs. Western Carolina (Nov. 11), scoring 10 points . Matched teammate Anthony Gill for a team high nine points in loss at Elon (Nov. 15) ... Posted 10 points, six rebounds, two asissts, a career high three blocks and two steals vs. Tennessee State (Nov. 20) ... Also matched career high with 36 minutes vs. the Tigers ... Posted a season high 18 points in win against Mississippi Valley State (Nov. 22) ... Also had career highs with 10 free throws made and 12 attempted against the Delta Devils ... Tallied 12 points and team highs with four assists and two steals vs. #1 North Carolina (Nov. 25) ... Posted 10 points, two rebounds and one steal vs. Southern Cal (Nov. 26) ... Led Gamecocks in scoring with 21 points vs. Providence (Dec. 1), also posted team highs with three assists and four steals vs. the Friars ... Was solid in road win at Clemson (Dec. 4), posting six points, eight rebounds and four steals . Hit two free throws with 6.7 seconds remaining on the clock vs. the Tigers to seal win ... Solid in win vs. Presbyterian (Dec. 13), scoring 14 points, while dishing two assists and collecting two steals ... Played with tremendous heart and team leadership vs. No. 2 Ohio State (Dec. 17), twice coming back from a cut above his eye to post a team-high 21 points ... Was a stellar 9-of-10 from the free throw line vs. the Buckeyes Continued solid play vs. SE Louisiana (Dec. 21), posting team highs with 14 points, three assists, two blocks and four steals ... Struggled from the floor vs. Wofford (Dec. 28), hitting just 1-of-9 attempts, but still played a team high 34 minutes ... Career night vs. USC Upstate, posting a career best 24 points, hitting 8-of-15 attempts, while collecting 10 rebounds, a season high, for his third career double-double ... Matched Damontre Harris for team lead with 11 points in victory over SC State (Jan. 3) ... Played a career high 38 minutes at No. 2 Kentucky (Jan. 7), scoring 11 points, and posting three assists and one steal ... Collected a team best three steals vs. Vanderbilt (Jan. 10) ... Tallied 10 points and a team high seven rebounds vs. No. 19 Florida (Jan. 14) ... Scored six points, but also committed six turnovers in loss at Auburn (Jan. 21) ... Tallied a team high 18 points, while adding two assists and two steals in win vs. Alabama (Jan. 25) ... Led the team at Ole Miss (Jan. 28) with 17 points and seven rebounds; was 3-of-3 from 3-point range to match career high for 3s made in a game ... Tallied 12 points and two assists at Florida (Feb. 2) ... Matched career high with three blocks vs. UK (Feb. 4, 2012) ... Posted nine points at Tennesssee (Feb. 8) ... Tallied 11 points and a team high eight rebounds in loss at Arkansas (Feb. 11) ... Scored game winner in victory over Georgia (Feb. 15), hitting jumper with 20 seconds on the clock; scored team high 13 points, two assists, two blocks and two steals

CAREE	R VS.	LSU (1	GAME)						
MIN	<u>PTS</u>	RBS	<u>AST</u>	<u>BLK</u>	<u>STL</u>	FG%	3FG%	FT%	
23.0	12.0	2.0	0.0	1.0	1.0	80.0	0.0	1.000	

CAREER STATISTICS

Season	GP-GS	Min	Avg	FG	FGA	Pct	3FG	3FGA	Pct	FT	FTA	Pct	Off	Def	Tot	Avg	PF	FO	Ast	TO	Blk	StI	Pts	Avg
2007-08*	33-1	377	11.4	26	54	.481	2	12	.167	25	38	.658	32	64	96	2.9	39	0	17	24	13	12	79	2.4
2008-09*	34-34	934	27.5	116	218	.532	13	29	.448	83	114	.728	95	117	212	6.2	82	1	29	46	20	62	328	9.6
2010-11	30-17	773	25.8	99	221	.448	14	47	.298	71	89	.798	87	104	191	6.4	86	4	21	48	16	44	283	9.4
2011-12	25-25	787	31.5	101	245	.412	18	63	.286	84	104	.808	52	69	121	4.8	58	1	44	58	23	45	304	12.2
Total	122-77	2871	23.5	342	738	.463	47	151	.311	263	345	.762	266	354	620	5.1	265	6	111	176	72	163	994	8.1

CAREER SEC STATISTICS

* at Nevada

Season	GP-GS	Min	Avg	FG	FGA	Pct	3FG	3FGA	Pct	FT	FTA	Pct	Off	Def	Tot	Avg	PF	FO	Ast	TO	Blk	StI	Pts	Avg
2011	16-6	433	27.1	54	116	.466	8	22	.364	51	58	.879	44	56	100	6.3	47	3	8	21	8	26	167	10.4
2012	11-11	361	32.8	43	116	.371	7	31	.226	28	34	.824	23	31	54	4.9	28	0	16	32	9	17	121	11.0
Total	27-17	794	29.4	97	232	.418	15	53	.283	74	92	.804	67	87	154	5.7	75	3	24	53	17	43	288	10.7



#30 - LAKEEM JACKSON

JUNIOR - FORWARD 6'5 - 238 - 2 LETTERS CHARLOTTE, N.C. - CHRIST SCHOOL

JACKSON'S CAREER HIGHS

PHINTS

19 vs. Baylor (1/2/10)

FIELD GOALS

9 vs. Baylor (1/2/10)

FIELD GOAL ATTEMPTS

17 vs. Baylor (1/2/10)

3-POINT FIELD GOALS

1, three times, last vs. Vanderbilt (Jan. 8, 2011)

3-POINT FIELD GOAL ATTEMPTS

4 Alabama A&M (11/13/09)

FREE THROWS

5 vs. Furman (12/21/09)

FREE THROW ATTEMPTS

9, twice, last vs. Baylor (1/2/10)

REBOUNDS

14 vs. Alabama (3/11/10)

ASSISTS

7, at Vanderbilt (Feb. 5, 2011)

BLOCKS

3 vs. Baylor (1/2/10)

STEALS

6 vs. Baylor (1/2/10)

MINUTES PLAYED

44, vs. WKU (Nov. 27, 2010)

JACKSON'S SEASON HIGHS

POINT:

12, vs. Tenn. State (Nov. 20, 2011)

FIELD GOALS

5, vs. Tenn. State (Nov. 20, 2011)

FIELD GOAL ATTEMPTS

8, vs. SE Louisiana (Dec. 21, 2011)

3-POINT FIELD GOALS

III TILLD GG

3-POINT FIELD GOAL ATTEMPTS

1, twice, last at Clemson (Dec. 4, 2011)

FREE THROWS

2, twice, last vs. Southern Cal (Nov. 26, 2011)

FREE THROW ATTEMPTS

4, twice, last vs. USC Upstate (Dec. 31, 2011)

ROUNDS

10, vs. Western Carolina (Nov. 11, 2011)

ASSISTS

5, vs. Western Carolina (Nov. 11, 2011)

BLOCKS

2, vs. SC State (Jan. 3, 2012)

STEALS

3, twice, last at Arkansas (Feb. 11, 2012)

MINUTES PLAYED

32, vs. SC State (Jan. 3, 2012)

2011-12

Date	us	Min	FG-FGA	Pct 3	BFG-FGA	Pct	FT-FTA	Pct	Off	Def	Tot	Avg	PF	F0	Α	TO	Blk	Stl	Pts	Avg
Nov. 11	*	21	2-4	.500	0-0	.000	1-1	1.000	2	8	10	10.0	2	0	5	0	0	3	5	5.0
Nov. 15	*	26	2-4	.500	0-0	.000	1-2	.667	3	1	4	7.0	5	1	1	2	0	2	5	5.0
Nov. 20	*	26	5-6	.643	0-0	.000	2-4	.571	0	2	2	5.3	1	0	3	4	0	0	12	7.3
Nov. 22		19	0-2	.563	0-0	.000	1-3	.500	2	1	3	4.8	1	0	0	1	0	0	1	5.8
Nov. 25		13	1-2	.556	0-0	.000	0-0	.500	0	2	2	4.2	0	0	1	4	0	0	2	5.0
Nov. 26		20	1-1	.579	0-0	.000	2-2	.583	0	1	1	3.7	1	0	4	3	1	0	4	4.8
Dec. 1		24	2-4	.565	0-1	.000	0-0	.583	5	1	6	4.0	2	0	1	2	0	1	4	4.7
Dec. 4	*	25	4-5	.607	0-1	.000	0-1	.538	1	3	4	4.0	1	0	2	2	0	0	8	5.1
Dec. 13	*	20	3-4	.625	0-0	.000	0-0	.538	1	1	2	3.8	0	0	3	0	0	2	6	5.2
Dec. 17	*	28	3-7	.590	0-0	.000	0-1	.500	1	1	2	3.6	4	0	0	1	0	0	6	5.3
Dec. 21	*	22	3-8	.553	0-0	.000	0-0	.500	3	3	6	3.8	1	0	2	0	0	2	6	5.4
Dec. 28	*	24	3-4	.569	0-0	.000	0-3	.412	0	2	2	3.7	1	0	4	1	0	0	6	5.4
Dec. 31	*	15	1-1	.577	0-0	.000	1-4	.381	0	2	2	3.5	0	0	1	3	0	1	3	5.2
Jan. 3	*	32	3-4	.589	0-0	.000	0-1	.364	2	3	5	3.6	2	0	3	1	2	2	6	5.3
Jan. 7	*	15	1-3	.576	0-0	.000	0-0	.364	3	0	3	3.6	0	0	0	1	0	0	3	5.1
Jan. 10	*	18	1-5	.547	0-0	.000	1-2	.375	1	1	2	3.5	1	0	0	1	0	0	3	4.9
Jan. 14		8	0-1	.538	0-0	.000	0-0	.375	0	2	2	3.4	2	0	0	0	0	0	0	4.6
Jan. 21		13	1-3	.529	0-0	.000	0-0	.375	1	0	1	3.3	1	0	3	0	0	2	2	4.5
Jan. 25		9	1-2	.529	0-0	.000	0-1	.360	1	0	1	3.2	0	0	0	0	0	1	2	4.4
Jan. 28		10	0-2	.514	0-0	.000	0-0	.360	2	1	3	3.2	0	0	1	0	0	0	0	4.2
Feb. 2		15	0-0	.514	0-0	.000	1-2	.370	0	1	1	3.0	3	0	1	1	0	0	1	4.0
Feb. 4		11	1-4	.500	0-0	.000	0-0	.370	1	3	4	3.1	0	0	1	0	0	0	2	3.9
Feb. 8		13	1-2	.500	0-0	.000	0-0	.370	0	2	2	3.0	1	0	1	0	0	0	2	3.8
Feb. 11		25	3-5	.506	0-0	.000	0-1	.357	0	1	1	3.0	2	0	1	1	0	3	6	3.9
Feb. 15		30	0-0	.506	0-0	.000	0-0	.357	1	2	2	3.0	0	0	1	3	0	1	0	3.8
Feb. 18																				
Feb. 22																				
Feb. 25																				
Feb. 29																				
March 3																				
	Nov. 11 Nov. 15 Nov. 20 Nov. 22 Nov. 26 Dec. 1 Dec. 4 Dec. 13 Dec. 17 Dec. 28 Dec. 31 Jan. 3 Jan. 10 Jan. 10 Jan. 10 Jan. 10 Jeb. 4 Feb. 4 Feb. 4 Feb. 4 Feb. 5 Feb. 11 Feb. 15 Feb. 12 Feb. 25 Feb. 25	Nov. 11 * Nov. 15 * Nov. 20 * Nov. 20 * Nov. 25 * Nov. 26 Dec. 1 Dec. 4 * Dec. 13 * Dec. 17 * Dec. 21 * Dec. 21 * Dec. 21 * Dec. 21 * Jan. 3 * Jan. 10 Jan. 10 Jan. 10 Jan. 12 Jan. 25 Jeb. 25 Feb. 4 Feb. 8 Feb. 11 Feb. 15 Feb. 18 Feb. 22 Feb. 25 Feb. 29	Nov. 11 * 21 24 .500 0-0 .000 1-1 1.000 2 8 Nov. 15 * 26 2-4 .500 0-0 .000 1-2 .667 3 1 Nov. 20 * 26 5-6 .643 0-0 .000 2-4 .571 0 2 Nov. 25 13 1-2 .556 0-0 .000 1-3 .500 2 1 Nov. 26 20 1-1 .579 0-0 .000 -0 .503 0 1 Dec. 1 24 24 .565 0-1 .000 0-0 .583 0 1 Dec. 17 * 28 .45 .607 0-1 .000 0-1 .538 1 1 Dec. 17 * 28 .45 .607 0-1 .000 0-1 .533 1 1 Dec. 17 * 28 .45 .669 0-0 .000 0-1 .500	Nov. 11	Nov. 11 * 21 24 500 0-0 .000 1-1 1.000 2 8 10 10 Nov. 15 * 26 24 .500 0-0 .000 1-1 1.000 2 8 10 10 Nov. 20 * 26 5-6 .643 0-0 .000 2-4 .571 0 2 2 2 3 Nov. 25 13 1-2 .556 0-0 .000 0-0 .500 2 2 2 2 2 Nov. 26 20 1-1 .579 0-0 .000 2-2 .583 0 1 3 7 Dec. 1 24 24 .565 0-1 .000 0-0 .583 5 1 6 4 0 Dec. 17 28 4.5 .607 0-1 .000 0-1 .538 1 1 3 4 4 4 Dec. 1 22	Nov. 11 * 21 24 500 0-0 .000 1-1 1.000 2 8 10 10 0 Nov. 15 * 26 2-4 500 0-0 .000 1-2 .667 3 1 4 7.0 5 Nov. 20 * 26 5-6 .643 0-0 .000 24 .571 0 2 2 5.3 1 Nov. 25 13 1-2 .556 0-0 .000 0-0 .500 0 1 3 .42 2	Nov. 11 * 21													

SEASON NOTES

Dished five assists, committing zero turnovers, while grabbing a game-best 10 rebounds in season opener win over Western Carolina (Nov. 11) ... Posted five points and collected two steals vs. Elon (Nov. 15) ... Tallied first double-figure scoring game of the season with 12 points on 5-of-6 shooting from the floor and two free throws vs. Tennessee State (Nov. 20) ... Added two points and one assist vs. #1 North Carolina (Nov. 25) ... Dished four assists vs. Southern Cal (Nov. 26) ... Contributed four points and six rebounds in 24 minutes vs. Providence (Dec. 1) ... Tallied eight points and dished two assists in victory at Clemson (Dec. 4) ... Dished a team high three assists vs. Presbyterian (Dec. 13) ... Posted six points vs. No. 2 Ohio State (Dec. 17) ... Posted six points, two assists and two steals with no turnovers vs. SE Louisiana (Dec. 21) ... Solid vs. Wofford (Dec. 28), dishing four assists while adding six points ... Three points vs. USC Upstate (Dec. 31) ... Played a season high 32 minutes, scoring six points and dishing three assists, blocking two shots and collecting two steals in victory over SC State (Jan. 3) ... Collected three rebounds, all on the offensive glass, at No. 2 Kentucky (Jan. 7) ... Saw action vs. No. 19 Florida (Jan. 14), collecting two rebounds ... Dished three assists at Auburn (Jan. 21) ... Collected one steal vs. Alabama (Jan. 25) ... Collected three rebounds at Ole Miss (Jan. 28) ... Saw action at Florida (Feb. 2) ... Collected four rebounds vs. No. 1 Kentucky (Feb. 4) ... Collected two rebounds and two points at Tennessee (Feb. 8) ... Solid in game at Arkansas (Feb. 11), posting six points and matching a season high with three steals ... Three rebounds and one steal in win vs. Georgia (Feb. 15) ...


CAREER VS. LSU (2 GAMES)

MIN	PTS	RBS	<u>AST</u>	<u>BLK</u>	<u>STL</u>	FG%	3FG%	FT%	
27.0	6.0	8.0	2.5	0.0	0.3	45.5	0.0	25.0	

CAREER STATISTICS

Season	GP-GS	Min	Avg	FG	FGA	Pct	3FG	3FGA	Pct	FT	FTA	Pct	Off	Def	Tot	Avg	PF	FO	Ast	TO	Blk	Stl	Pts	Avg
2009-10	31-30	827	26.7	104	206	.505	0	8	.000	16	59	.271	63	91	154	5.0	66	0	59	35	19	47	224	7.2
2010-11	26-25	731	28.1	87	182	.478	3	10	.300	26	62	.419	71	75	146	5.6	40	0	66	46	5	24	203	7.8
2011-12	25-12	463	18.5	42	83	.506	0	2	.000	10	28	.357	30	44	74	3.0	31	1	39	31	3	20	94	3.8
Totale	82-67	2021	24.6	233	471	494	3	20	150	52	149	340	164	210	374	46	137	1	164	112	27	Q1	521	6.4

Season	GP-GS	Min	Avg	FG	FGA	Pct	3FG	3FGA	Pct	FT	FTA	Pct	Off	Def	Tot	Avg	PF	FO	Ast	TO	Blk	Stl	Pts	Avg
2010	16-15	454	28.4	54	101	.535	0	0	.000	3	22	.136	33	48	81	5.1	41	0	32	19	5	21	111	6.9
2011	12-11	335	27.9	33	74	.446	1	3	.333	6	2	.273	30	28	58	4.8	17	0	25	22	1	4	73	6.1
2012	11-2	148	13.5	9	27	.333	0	0	.000	2	6	.333	10	13	23	2.1	10	0	9	7	0	7	20	1.8
Totals	39-28	937	24.0	96	202	.475	1	3	.333	11	30	.366	73	89	162	4.2	68	0	66	48	6	32	204	5.2



#23 - BRUCE ELLINGTON

SOPHOMORE - GUARD 5'9 - 197 - 1 LETTER **MONCKS CORNER, S.C. - BERKELEY**

ELLINGTON'S CAREER HIGHS

31, at Furman (Dec. 22, 2010)

FIFLD GOALS

11, at Furman (Dec. 22, 2010)

FIELD GOAL ATTEMPTS

23, at Furman (Dec. 22, 2010)

3-POINT FIELD GOALS

6, twice, last vs. Vanderbilt (Jan. 8, 2011)

3-POINT FIFI D GOAL ATTEMPTS

13, twice, last vs. Tennessee (Feb. 16, 2011)

FREE THROWS

7, vs. Arkansas (Jan. 19, 2011)

FREE THROW ATTEMPTS

11, vs. Arkansas (Jan. 19, 2011)

REBOUNDS

8, vs. WKU (Nov. 27, 2010)

ASSISTS

8, vs. WKU (Nov. 27, 2010)

BLOCKS

1, vs. Ohio State (Dec. 17, 2011)

4, at Michigan State (Nov. 16, 2010)

MINUTES PLAYED

46, vs. WKU (Nov. 27, 2010)

ELLINGTON'S SEASON HIGHS

20, vs. Vanderbilt (Jan. 10, 2012)

FIELD GOALS

8, vs. Vanderbilt (Jan. 10, 2012)

FIELD GOAL ATTEMPTS

16, twice, last at Tennessee (Feb. 8, 2012)

3-POINT FIELD GOALS

5, vs. Wofford (Dec. 28, 2011)

3-POINT FIELD GOAL ATTEMPTS

8, at Kentucky (Jan. 7, 2012)

FREE THROWS

4, at Clemson (Dec. 4, 2011)

FREE THROW ATTEMPTS

4, twice, last vs. Presbyterian (Dec. 13, 2011)

REBOUNDS 5, vs. Georgia (Feb. 15, 2012)

ASSISTS

6, at Tennessee (Feb. 8, 2012)

BLOCKS 1, vs. Ohio State (Dec. 17, 2011)

2, twice, last vs. Georgia (Feb. 15, 2012)

MINUTES PLAYED

37, twice, last at Florida (Feb. 2, 2012)

2011-12

Opponent	Date	GS	Min	FG-FGA	Pct :	3FG-FGA	Pct	FT-FTA	Pct	Off	Def	Tot	Avg	PF	F0	Α	TO	Blk	Stl	Pts	Avg
Western Carolina	Nov. 11	-	-	-	-	-	-	DNF	- Foo	tball	-		-	-	-	-	-	-	-	-	-
at Elon	Nov. 15	-				-		DNF	- Foo	tball	-	-	-	-	-	-	-	-	-	-	-
Tenn State	Nov. 20	-				-		DNF	- Foo	tball	-	-	-	-	-	-	-	-	-	-	-
Miss Valley State	Nov. 22	-				-		DNF	- Foo	tball	-	-	-	-	-	-	-	-	-	-	-
UNC	Nov. 25	-		-				DNF	- Foo	tball		-	-		-	-	-	-	-	-	
So. California	Nov. 26	-				-		DNF	- Foo	tball	-	-	-	-	-	-	-	-	-	-	-
Providence	Dec. 1		27	3-11	.273	0-4	.000	0-0	.000	1	1	2	2.0	3	0	1	2	0	0	6	6.0
at Clemson	Dec. 4		23	2-8	.263	1-4	.125	4-4	1.000	0	0	0	1.0	3	0	2	2	0	1	9	7.5
Presbyterian	Dec. 13		25	6-14	.333	1-3	.182	2-4	.750	2	1	3	1.7	1	0	3	2	0	1	15	10.0
Ohio State	Dec. 17		23	3-7	.350	2-4	.267	0-0	.750	0	1	1	1.5	4	0	1	1	1	1	8	9.5
SE Louisiana	Dec. 21		21	1-7	.313	0-3	.211	0-0	.750	0	2	2	1.6	2	0	1	2	0	0	2	8.0
Wofford	Dec. 28		25	5-7	.364	5-6	.360	2-2	.800	0	3	3	1.8	2	0	1	2	0	0	17	9.5
USC Upstate	Dec. 31	-		-				DNF	- Foo	tball		-	-		-	-	-	-	-	-	
SC State	Jan. 3		13	3-5	.383	3-3	.429	0-0	.800	0	0	0	1.6	0	0	1	0	0	0	9	9.4
at Kentucky	Jan. 7		29	3-13	.356	1-8	.361	1-2	.750	1	1	2	1.6	1	0	4	0	0	1	8	9.3
Vanderbilt	Jan. 10		24	8-12	.400	1-2	.368	3-3	.800	0	0	0	1.4	2	0	3	0	0	0	20	10.4
Florida	Jan. 14	*	28	6-14	.404	4-6	.409	1-2	.765	2	1	3	1.6	3	0	3	1	0	0	17	11.1
at Auburn	Jan. 21	*	37	4-14	.389	1-5	.388	0-0	.765	0	3	3	1.7	2	0	4	5	0	2	9	10.9
Alabama	Jan. 25	*	31	5-14	.386	2-7	.375	0-0	.765	0	2	2	1.8	0	0	2	1	0	0	12	11.0
at Ole Miss	Jan. 28	*	36	4-16	.371	1-5	.361	0-0	.765	0	1	1	1.7	1	0	5	4	0	1	9	10.8
at Florida	Feb. 2	*	37	6-14	.376	3-7	.368	0-2	.684	0	1	1	1.6	4	0	3	4	0	0	15	11.1
Kentucky	Feb. 4	*	25	1-9	.361	1-5	.356	0-0	.684	1	1	2	1.7	2	0	3	2	0	0	3	10.6
at Tennessee	Feb. 8	*	34	5-16	.357	1-5	.346	1-1	.700	3	1	4	1.8	3	0	6	2	0	2	12	10.7
at Arkansas	Feb. 11	*	23	4-6	.367	1-2	.350	0-0	.700	1	3	4	1.9	2	0	3	4	0	0	9	10.6
Georgia	Feb. 15	*	35	2-8	.362	1-5	.341	2-3	.696	1	4	5	2.1	1	0	4	4	0	2	7	10.4
LSU	Feb. 18																				
at Vanderbilt	Feb. 22																				
Tennessee	Feb. 25																				
Mississippi State	Feb. 29																				
at Georgia	March 3																				

SEASON NOTES

Returned to South Carolina basketball team on Monday, Nov. 28, after competing with the Gamecock football team, where he posted two touchdowns on the year ... Named to the SEC All-Freshman football team ... Posted 707 all-purpose yards in 2011 ... (BASKETBALL) In first game of the season vs. Providence (Dec. 1), tallied six points and one assist in 27 minutes off the bench ... Tallied nine points, including the game-winning free throw, in 58-55 victory at Clemson (Dec. 4) ... Posted a season high 15 points, while adding three assists in win over Presbyterian (Dec. 13) ... Tallied eight points vs. No. 2 Ohio State (Dec. 17) ... Posted two points vs. SE Louisiana (Dec. 21) ... Season highs with 17 points and five made shots from beyond the arc in win over Wofford (Dec. 28) ... Will miss the USC Upstate contest while he competes with the South Carolina football team in Orlando for the Capital One Bowl ... Returned to basketball team, hitting a perfect 3-of-3 from 3-point range to score nine points off the bench vs. SC State (Jan. 3) ... Struggled from the floor at No. 2 Kentucky (Jan. 7), hitting just 3-of-13 ... Tallied eight points and a season high four assists vs. the Wildcats ... Tallied a season and team best 20 points, including 18 in the second half in loss vs. Vanderbilt (Jan. 10) ... Tallied a team high 17 points, while adding three assists in loss to No. 19 Florida (Jan. 14) ... Started for the first time this season vs. the Gators ... Tallied nine points and four assists, but had five turnovers in loss at Auburn (Jan. 21) ... Hit the first "last second" game winner of his career, scoring on a layup with 1.3 seconds left on the clock to give the Gamecocks their first SEC win, a 56-54 victory over Alabama (Jan. 25); contributed 12 points and two assists vs. the Crimson Tide ... Posted nine points and a season high five assists in loss at Ole Miss (Jan. 28) ... Led the team with 15 points and three assists at No. 12/11 Florida (Feb. 2) ... Struggled from the floor vs. No. 1 UK (Feb. 4), posted just three points ... Led team with 12 points at Tennessee (Feb. 8) ... Was in foul trouble early in the first half at Arkansas (Feb. 11), scored nine points and posted three assists ... Tallied seven points and four assists in win vs. Georgia (Feb. 15) ...

CAREE	R VS. I	LSU (1	GAME)						
MIN	PTS	RBS	<u>AST</u>	<u>BLK</u>	STL	FG%	3FG%	FT%	
36.0	20.0	2.0	0.0	0.0	1.0	35.3	37.5	83.3	

CAREER STATISTICS

Season	GP-GS	Min	Avg	FG	FGA	Pct	3FG	3FGA	Pct	FT	FTA	Pct	Off	Def	Tot	Avg	PF	FO	Ast	TO	Blk	Stl	Pts	Avg
2010-11	30-30	928	30.9	138	423	.326	61	198	.308	47	74	.635	25	75	100	3.3	75	0	97	87	0	31	384	12.8
2011-12	18-9	496	27.6	71	196	.362	29	85	.341	16	23	.696	12	26	38	2.1	36	0	50	38	1	10	187	10.4
Totals	48-39	1424	29.7	209	619	337	90	283	318	63	97	649	37	101	138	2.9	111	0	147	125	1	41	571	11.9

Season	GP-GS	Min	Avg	FG	FGA	Pct	3FG	3FGA	Pct	FT	FTA	Pct	Off	Def	Tot	Avg	PF	FO	Ast	TO	Blk	StI	Pts	Avg
2011	16-16	500	31.3	69	237	.291	31	122	.254	23	35	.657	18	32	50	3.1	41	0	42	43	0	14	192	12.0
2012	11-9	339	30.8	48	136	.353	17	57	.298	8	13	.615	9	18	27	2.5	21	0	40	27	0	8	121	11.0
Totals	27-25	839	31.1	117	373	.313	48	179	.268	31	48	.645	27	50	77	2.9	62	0	82	70	0	22	313	11.6



#24 - DAMONTRE HARRIS

SOPHOMORE - FORWARD 6'9 - 226 - 1 LETTER **FAYETTEVILLE. N.C. - TRINITY CHRISTIAN**

HARRIS' CAREER HIGHS

15, vs. Southern Cal (Nov. 26, 2011)

FIFI D GOALS

7, vs. Southern Cal (Nov. 26, 2011)

FIELD GOAL ATTEMPTS

11, twice, last vs. Alabama (Jan. 25, 2012)

3-POINT FIELD GOALS

3-POINT FIFI D GOAL ATTEMPTS

1, twice, last vs. Tennessee (March 3, 2011)

FREE THROWS

4, twice, last at Florida (Feb. 2, 2012)

FREE THROW ATTEMPTS

7, vs. Elon (Nov. 15, 2011)

REBOUNDS

10, 3 times, last vs. Vanderbilt (Jan. 10, 2012)

ASSISTS

3, twice, last vs. Wofford (Dec. 28, 2011) BLOCKS

6, twice, last at Florida (Feb. 2, 2012)

STEALS

3, at Florida (Feb. 2, 2012)

MINUTES PLAYED

38, vs. Georgia (Feb. 15, 2012)

HARRIS' SEASON HIGHS

15, vs. Southern Cal (Nov. 26, 2011)

FIFI D GOALS

7, vs. Southern Cal (Nov. 26, 2011)

FIELD GOAL ATTEMPTS

11, twice, last vs. Alabama (Jan. 25, 2012)

3-POINT FIELD GOALS

3-POINT FIELD GOAL ATTEMPTS

FREE THROWS

4, 3 times, last at Arkansas (Feb. 11, 2012)

FREE THROW ATTEMPTS

7, vs. Elon (Nov. 15, 2011)

REBOUNDS

10, twice, last vs. Vanderbilt (Jan. 10, 2012) ASSISTS

3, vs. Wofford (Dec. 28, 2011)

BLOCKS

6, twice, last at Florida (Feb. 2, 2012)

3, at Florida (Feb. 2, 2012)

MINUTES PLAYED

38, vs. Georgia (Feb. 15, 2012)

201	1-12
Oppone	nt

Opponent	Date	GS	Min	FG-FGA	Pct 3	BFG-FGA	Pct	FT-FTA	Pct	Off	Def	Tot	Avg	PF	F0	Α	TO	Blk	Stl	Pts	Avg
Western Carolina	Nov. 11	*	19	1-4	.250	0-0	.000	1-2	.500	1	0	1	1.0	4	0	0	1	2	0	3	3.0
at Elon	Nov. 15	*	26	2-4	.300	0-0	.000	4-7	.556	6	4	10	5.5	1	0	0	1	1	2	8	5.5
Tenn State	Nov. 20	*	16	2-2	.417	0-0	.000	1-1	.600	0	7	7	6.0	2	0	0	0	2	0	5	5.3
Miss Valley State	Nov. 22	*	19	1-3	.400	0-0	.000	2-2	.667	2	1	3	5.3	2	0	0	1	1	0	4	5.0
UNC	Nov. 25	*	19	0-2	.353	0-0	.000	0-0	.667	2	3	5	5.2	3	0	0	0	1	1	0	4.0
So. California	Nov. 26	*	30	7-11	.464	0-0	.000	1-1	.692	3	3	6	5.3	1	0	0	0	2	0	15	5.8
Providence	Dec. 1	*	15	0-1	.448	0-0	.000	0-0	.692	1	1	2	4.9	1	0	0	0	1	0	0	5.0
at Clemson	Dec. 4	*	35	4-9	.447	0-0	.000	2-2	.733	3	3	6	5.0	2	0	0	1	5	1	10	5.6
Presbyterian	Dec. 13	*	26	4-6	.477	0-0	.000	1-1	.750	0	3	3	4.8	4	0	2	1	5	0	9	6.0
Ohio State	Dec. 17	*	28	2-4	.479	0-0	.000	0-0	.750	0	2	2	4.5	0	0	1	0	0	1	4	5.8
SE Louisiana	Dec. 21	*	22	1-2	.480	0-0	.000	1-2	.722	3	4	7	4.7	4	0	0	2	1	2	3	5.5
Wofford	Dec. 28	*	29	3-6	.482	0-0	.000	0-0	.722	2	5	7	4.9	1	0	3	2	5	2	6	5.6
USC Upstate	Dec. 31	*	28	1-4	.467	0-0	.000	0-0	.722	1	4	5	4.9	4	0	2	0	3	2	2	5.3
SC State	Jan. 3	*	21	4-9	.464	0-0	.000	3-3	.762	1	5	6	5.0	4	0	0	3	1	0	11	5.7
at Kentucky	Jan. 7	*	23	4-5	.486	0-0	.000	2-2	.783	2	1	3	4.9	4	0	1	0	2	1	10	6.0
Vanderbilt	Jan. 10	*	31	4-7	.494	0-0	.000	3-4	.778	7	3	10	5.2	2	0	0	3	1	1	11	6.3
Florida	Jan. 14	*	23	3-3	.512	0-0	.000	3-4	.774	3	3	6	5.2	4	0	1	2	0	1	9	6.5
at Auburn	Jan. 21	*	37	3-5	.517	0-0	.000	0-0	.774	3	4	7	5.3	1	0	0	5	6	2	6	6.4
Alabama	Jan. 25	*	29	5-11	.510	0-0	.000	2-3	.765	3	0	3	5.2	3	0	0	0	2	0	12	6.7
at Ole Miss	Jan. 28	*	16	3-3	.524	0-0	.000	0-0	.765	2	1	3	5.1	5	1	0	0	1	2	6	6.7
at Florida	Feb. 2	*	37	4-5	.537	0-0	.000	4-4	.789	2	7	9	5.3	3	0	0	1	6	3	12	7.0
Kentucky	Feb. 4	*	27	2-4	.536	0-0	.000	1-2	.775	2	4	6	5.3	3	0	0	0	4	0	5	6.9
at Tennessee	Feb. 8	*	21	1-7	.513	0-0	.000	0-0	.775	2	3	5	5.3	4	0	0	0	1	1	2	6.7
at Arkansas	Feb. 11	*	28	4-4	.528	0-0	.000	4-4	.795	4	3	7	5.4	2	0	0	1	1	2	12	6.9
Georgia	Feb. 15	*	38	4-5	.539	0-0	.000	1-1	.800	3	5	8	5.5	2	0	0	3	5	0	9	7.0
LSU	Feb. 18																				
at Vanderbilt	Feb. 22																				
Tennessee	Feb. 25																				
Mississippi State	Feb. 29																				
at Georgia	March 3																				

SEASON NOTES

Blocked two shots in season opener vs. Western Carolina (Nov. 11), but collected just one rebound and tallied three points ... Just two points away from first-career double-double with eight points and 10 rebounds vs. Elon (Nov. 15) ... Collected seven rebounds in just 16 minutes vs. Tennessee State (Nov. 20) ... Went 2-for-2 from the line against Mississippi Valley State (Nov. 22) and collected three rebounds with one block ... Collected five rebounds vs. #1 North Carolina (Nov. 25) ... Tallied a career high 15 points on 7-of-11 shooting from the field vs. Southern Cal (Nov. 26) ... One block vs. Providence (Dec. 1) ... Matched career high with five blocks, in a career high 35 minutes, while adding 10 points in win at Clemson (Dec. 4) ... Matched career high for second straight game with five blocks in win vs. Presbyterian (Dec. 13) ... Posted four points, one assist and one steal vs. No. 2 Ohio State (Dec. 17) ... Collected a team high seven rebounds vs. SE Louisiana (Dec. 21) ... Stellar numbers in win over Wofford (Dec. 28), matching career high with five blocks, while adding six points, seven rebounds, three assists and two steals in just 29 minutes ... Dished two assists and matched season high with two steals in 28 minutes vs. USC Upstate (Dec. 31) ... Matched Malik Cooke for a team high 11 points vs. SC State (Jan. 3) ... Tallied 10 points and two blocks at No. 2 Kentucky (Jan. 7) ... Collected first career double-double with 11 points and 10 rebounds vs. Vanderbilt (Jan. 10) ... Was in foul trouble vs. No. 19 Florida (Jan. 14), but scored nine points ... Blocked a career high six shots, while matching career high with two steals in loss at Auburn (Jan. 21) ... Tallied 12 points and blocked two shots in SEC victory vs. Alabama (Jan. 25) ... Fouled out in just 16 minutes played at Ole Miss (Jan. 28), contributed six points and two steals ... Career night at No. 12 Florida (Feb. 2), with six blocks, three steals and 12 points ... Was in foul trouble early vs. No. 1 UK (Feb. 4) with three fouls in the first nine minutes against the Wildcats ... Blocked four shots vs. UK ... Struggled from the floor at Tennessee (Feb. 8), hitting just 1 of 7 attempts for two points ... Led team with 12 points at Arkansas (Feb. 11) ... Scored nine points,

CAREER VS. LSU (1 GAME) **RBS AST BLK** MIN **PTS** STL FG% 3FG% FT% 22.0 5.0 6.0 1.0 0.0 1.0 50.0 0.0 50.0

collecte eight rebounds and five blocks in win over Georgia (Feb. 15); tipped attempted in-bounds

pass with .2 on the clock to secure win for Gamecocks ...

CAREER STATISTICS

Season	GP-GS	Min	Avg	FG	FGA	Pct	3FG	3FGA	Pct	FT	FTA	Pct	Off	Def	Tot	Avg	PF	FO	Ast	TO	Blk	StI	Pts	Avg
2010-11	29-19	491	16.9	47	82	.573	0	2	.000	13	22	.591	48	56	104	3.6	61	1	13	21	26	14	107	3.7
2011-12	25-25	643	25.7	69	128	.539	0	0	.000	36	45	.800	58	79	137	5.5	66	1	10	27	59	24	174	7.0
Totals	54-44	1134	21.0	116	210	.552	0	2	.000	49	67	.731	106	135	241	4.5	127	2	23	48	85	38	281	5.2

Season	GP-GS	Min	Avg	FG	FGA	Pct	3FG	3FGA	Pct	FT	FTA	Pct	Off	Def	Tot	Avg	PF	FO	Ast	TO	Blk	StI	Pts	Avg
2011	16-15	293	18.3	28	49	.571	0	2	.000	7	10	.700	28	27	55	3.4	40	1	6	9	12	9	63	3.9
2012	11-11	310	28.2	37	59	.627	0	0	.000	20	24	.833	33	34	67	6.1	33	1	2	15	29	13	94	8.5
Totals	27-26	603	22.3	65	108	.601	0	2	.000	27	34	.794	61	61	122	4.5	73	2	8	24	41	22	157	5.8



#2 - BRIAN RICHARDSON

SOPHOMORE - GUARD 6'4 - 171 - 1 LETTER

WILSON, N.C. - GREENFIELD SCHOOL

RICHARDSON'S CAREER HIGHS

POINTS

17, vs. SC State (Jan. 4, 2011)

FIELD GOALS

6, vs. SC State (Jan. 4, 2011)

FIELD GOAL ATTEMPTS

12, vs. Providence (Dec. 1, 2011)

3-POINT FIELD GOALS

5, vs. SC State (Jan. 4, 2011)

3-POINT FIELD GOAL ATTEMPTS

9, 3 times, last vs. Southern Cal (Nov. 26, 2011)

F THROWS

7, vs. Delaware State (12/1/10)

FREE THROW ATTEMPTS

8, vs. Delaware State (12/1/10)

REBOUNDS

5, vs. USC Upstate (Nov. 23, 2010)

SSISTS

3, twice, last vs. Delaware State (12/1/10)

BLOCKS

1, 7 times, last vs. West. Carolina (Nov. 11, 2011)

STEALS

2, five times, last vs. Presbyterian (Dec. 13, 2011)

MINUTES PLAYED

33, at Furman (Dec. 22, 2010)

RICHARDSON'S SEASON HIGHS

POINTS

12, vs. Southern Cal (Nov. 26, 2011)

FIELD GOALS

4, vs. Southern Cal (Nov. 26, 2011)

FIELD GOAL ATTEMPTS

12. vs. Providence (Dec. 1, 2011)

3-POINT FIELD GOALS

4, vs. Southern Cal (Nov. 26, 2011)

3-POINT FIELD GOAL ATTEMPTS

9, vs. Southern Cal (Nov. 26, 2011)

FREE THROWS

2, at Auburn (Jan. 21, 2012)

FREE THROW ATTEMPTS

2, twice, last at Auburn (Jan. 21, 2012)

REBOUNDS

4, vs. Providence (Dec. 1, 2011)

ASSISTS

2, twice, last vs. North Carolina (Nov. 25, 2011)

BLOCKS

1, vs. Western Carolina (Nov. 11, 2011)

STEALS

2, vs. Presbyterian (Dec. 13, 2011)

MINUTES PLAYED

27, vs. Southern Cal (Nov. 26, 2011)

2011-12																				
Opponent	Date	GS Min	FG-FGA	Pct 3	FG-FGA	Pct	FT-FTA	Pct	Off	Def	Tot	Avg	PF	F0	Α	то	Blk	Stl	Pts	Avg
Western Carolina	Nov. 11	19	2-4	.500	1-3	.333	0-0	.000	1	0	1	1.0	1	0	1	0	1	1	5	5.0
at Elon	Nov. 15	21	2-9	.308	0-6	.111	0-0	.000	0	0	0	0.5	0	0	0	0	0	1	4	4.5
Tenn State	Nov. 20	16	0-8	.190	0-5	.071	0-0	.000	1	0	1	0.7	3	0	2	0	0	0	0	3.0

Western Carolina	Nov. 11		19	2-4	.500	1-3	.333	0-0	.000	1	0	1	1.0	1	0	1	0	1	1	5	5.0	
at Elon	Nov. 15		21	2-9	.308	0-6	.111	0-0	.000	0	0	0	0.5	0	0	0	0	0	1	4	4.5	
Tenn State	Nov. 20		16	0-8	.190	0-5	.071	0-0	.000	1	0	1	0.7	3	0	2	0	0	0	0	3.0	
Miss Valley State	Nov. 22		11	1-5	.192	0-3	.059	0-0	.000	0	2	2	1.0	1	0	1	1	0	0	2	2.8	
UNC	Nov. 25		19	2-6	.219	0-4	.048	0-0	.000	0	3	3	1.4	4	0	2	3	0	0	4	3.0	
So. California	Nov. 26		27	4-9	.268	4-7	.179	0-0	.000	0	2	2	1.5	2	0	1	2	0	0	12	4.5	
Providence	Dec. 1		17	2-12	.245	0-6	.147	1-1	1.000	2	2	4	1.9	3	0	0	0	0	0	5	4.6	
at Clemson	Dec. 4		20	3-4	.281	2-3	.189	1-2	.667	1	2	3	2.0	0	0	0	0	0	0	9	5.1	
Presbyterian	Dec. 13		14	1-4	.279	0-1	.184	0-0	.667	1	2	3	2.1	1	0	0	2	0	2	2	4.8	
Ohio State	Dec. 17		3	0-1	.274	0-0	.184	0-0	.667	0	0	0	1.9	0	0	1	1	0	0	0	4.3	
SE Louisiana	Dec. 21		8	0-1	.270	0-1	.179	0-0	.667	0	0	0	1.7	2	0	1	0	0	0	0	3.9	
Wofford	Dec. 28		4	0-0	.270	0-0	.179	0-0	.667	0	0	0	1.6	0	0	0	0	0	0	0	3.6	
USC Upstate	Dec. 31		18	2-2	.292	2-2	.220	0-0	.667	0	1	1	1.5	1	0	0	0	0	0	6	3.8	
SC State	Jan. 3		11	1-4	.290	0-2	.209	0-0	.667	0	0	0	1.4	0	0	0	2	0	1	2	3.6	
at Kentucky	Jan. 7		5	0-2	.282	0-2	.200	0-0	.667	0	0	0	1.3	1	0	0	0	0	1	0	3.4	
Vanderbilt	Jan. 10		10	2-3	.297	2-3	.229	0-0	.667	0	0	0	1.3	2	0	0	0	0	0	6	3.6	
Florida	Jan. 14	*	21	3-8	.305	1-4	.231	0-0	.667	1	0	1	1.2	2	0	0	1	0	0	7	3.8	
at Auburn	Jan. 21	*	17	0-1	.301	0-1	.226	2-2	.800	0	1	1	1.2	1	0	0	1	0	0	2	3.7	
Alabama	Jan. 25	-	-	-	-	-	-	-	DNP	-	-	-	-	-		-	-		-	-		
at Ole Miss	Jan. 28	-	-	-	-	-	-	-	DNP	-	-	-	-	-	-	-	-	-	-	-	-	
at Florida	Feb. 2		12	2-6	.303	1-3	.232	0-0	.800	1	1	2	1.3	2	0	0	1	0	0	5	3.7	
Kentucky	Feb. 4		3	0-1	.300	0-0	.232	0-0	.800	0	0	0	1.2	0	0	1	0	0	0	0	3.6	
at Tennessee	Feb. 8		1	0-0	.300	0-0	.292	0-0	.800	0	0	0	1.1	0	0	0	0	0	0	0	3.4	
at Arkansas	Feb. 11	-	-	-	-	-	-	-	DNP	-	-	-	-	-		-	-		-	-		
Georgia	Feb. 15	-	-	-	-	-	-	-	DNP	-	-	-	-	-	-	-	-	-	-	-	-	
LSU	Feb. 18																					
at Vanderbilt	Feb. 22																					
Tennessee	Feb. 25																					
Mississippi State	Feb. 29																					
at Georgia	March 3																					

SEASON NOTES

Was solid in season opener win over Western Carolina (Nov. 11), posting five points, dishing one assist, one block and one steal ... Struggled from the floor vs. Elon (Nov. 15), hitting 2-of-9 attempts overall ... Dished two assists vs. Tennessee State (Nov. 20) ... Grabbed two rebounds and scored two points in 11 minutes against Mississippi Valley State (Nov. 22) ... Tallied four points and dished two assists vs. #1 North Carolina (Nov. 25) ... Breakout game with 12 points on 4-of-7 shooting vs. Southern Cal (Nov. 26) ... Tallied five points and collected four rebounds vs. Providence (Dec. 1) ... Solid in win at Clemson (Dec. 4), providing nine points and three rebounds ... Matched career high with two steals vs. Presbyterian (Dec. 13) ... One assist vs. No. 2 Ohio State (Dec. 17) ... Saw action vs. SE Louisiana (Dec. 21) ... Played vs. Wofford (Dec. 28) ... A perfect 2-of-2 from 3-point range in win over USC Upstate (Dec. 31) ... Contributed two points and one steal vs. SC State (Jan. 3) ... Saw action at No. 2 Kentucky (Jan. 7) ... Hit two of three attempts from 3-point range in loss to Vanderbilt (Jan. 10) ... Earned first start of the season vs. No. 19 Florida (Jan. 14), posting seven points ... Tallied two points and one rebound at Auburn (Jan. 21) ... Saw action at No. 12 Florida (Feb. 2), scored five points ... Saw action vs. No. 1 Kentucky (Feb. 4) ...

CAREER VS. LSU (1 GAME) MIN **PTS RBS AST BLK** <u>STL</u> FG% 3FG% FT% 15.0 8.0 0.0 0.0 1.0 0.0 60.0 50.0 0.0

CARE	ER ST <i>i</i>	\TIS	rics																					
Season	GP-GS	Min	Avg	FG	FGA	Pct	3FG	3FGA	Pct	FT	FTA	Pct	Off	Def	Tot	Avg	PF	FO	Ast	TO	Blk	StI	Pts	Avg
2010-11	30-24	582	19.4	53	158	.335	41	122	.336	30	44	.682	5	43	48	1.6	57	1	16	29	6	20	177	5.9
2011-12	21-2	279	13.3	27	90	.300	13	56	.232	4	5	.800	8	16	24	1.1	26	0	10	14	1	6	71	3.4
Totals	51-26	861	16.9	80	248	.322	54	178	.303	34	49	.694	13	59	72	1.4	83	1	26	43	7	26	248	4.8
CARE			ATIS		_																			
Season	GP-GS	Min	Avg	FG	FGA	Pct	3FG	3FGA	Pct	FT	FTA	Pct	Off	Def	Tot	Avg	PF	FO	Ast	TO	Blk	Stl	Pts	Avg
2011	16-11	258	16.1	19	68	.276	16	50	.320	10	18	.556	4	18	22	1.4	31	1	3	15	3	11	64	4.0
2011																								
2012	7-2	69	9.9	7	21	.333	4	13	.308	2	2	1.000	2	2	4	0.6	8	0	1	3	0	1	20	2.9



#33 - RJ SLAWSON

SOPHOMORE - FORWARD 6'8 - 207 - 1 LETTER **CHARLESTON. S.C. - FORT DORCHESTER**

SLAWSON'S CAREER HIGHS

POINTS

13. vs. North Carolina (Nov. 25, 2011)

FIELD GOALS

6, vs. North Carolina (Nov. 25, 2011)

FIELD GOAL ATTEMPTS

10, vs. North Carolina (Nov. 25, 2011)

3-POINT FIELD GOALS

2, 4 times, last vs. SC State (Jan. 3, 2012)

3-POINT FIELD GOAL ATTEMPTS

4, vs. SC State (Jan. 3, 2012)

4, 3 times, last vs. Providence (Dec. 1, 2011)

FREE THROW ATTEMPTS

6, vs. Tenn. State (Nov. 20, 2011)

REROLINDS

14, vs. North Carolina (Nov. 25, 2011)

ASSISTS

3, vs. SC State (Jan. 3, 2012)

4, vs. North Carolina (Nov. 25, 2011)

STEALS

3, vs. SC State (Jan. 3, 2012)

MINUTES PLAYED

31, vs. North Carolina (Nov. 25, 2011)

SLAWSON'S SEASON HIGHS

13, vs. North Carolina (Nov. 25, 2011)

FIFI D GOALS

6, vs. North Carolina (Nov. 25, 2011)

FIELD GOAL ATTEMPTS

10, vs. North Carolina (Nov. 25, 2011)

3-POINT FIELD GOALS

2, 3 times, last vs. SC State (Jan. 3, 2012)

3-POINT FIELD GOAL ATTEMPTS

4, vs. SC State (Jan. 3, 2012)

FREE THROWS

4, twice, last vs. Providence (Dec. 1, 2011)

FREE THROW ATTEMPTS

6, vs. Tenn. State (Nov. 20, 2011)

REBOUNDS

14, vs. North Carolina (Nov. 25, 2011) ASSISTS

3, vs. SC State (Jan. 3, 2012)

BLOCKS

4, vs. North Carolina (Nov. 25, 2011)

3, vs. SC State (Jan. 3, 2012)

MINUTES PLAYED

31, vs. North Carolina (Nov. 25, 2011)

201	1-12
Opponer	nt
147 .	0 1

Date	GS	Min	FG-FGA	Pct 3	BFG-FGA	Pct	FT-FTA	Pct	Off	Def	Tot	Avg	PF	F0	Α	TO	Blk	Stl	Pts	Avg
Nov. 11		21	3-4	.750	0-0	.000	1-2	.500	3	0	3	3.0	3	0	1	0	0	1	7	7.0
Nov. 15		11	1-5	.444	0-2	.000	0-0	.500	1	2	3	3.0	2	0	0	0	0	1	2	4.5
Nov. 20		28	2-7	.438	0-2	.000	4-6	.625	3	3	6	4.0	3	0	0	2	1	1	10	6.3
Nov. 22		16	2-6	.409	0-0	.000	0-2	.500	1	2	3	3.8	4	0	2	0	1	1	4	5.8
Nov. 25		31	6-10	.469	0-1	.000	1-2	.500	4	10	14	5.8	4	0	0	4	4	1	13	7.2
Nov. 26		29	3-6	.474	2-3	.250	1-1	538	0	3	3	5.3	1	0	2	1	1	0	9	7.5
Dec. 1		22	2-8	.435	0-1	.222	4-4	.647	4	4	8	5.7	4	0	1	2	1	2	8	7.6
Dec. 4		6	0-0	.435	0-0	.222	0-0	.647	0	1	1	5.1	2	0	0	0	0	0	0	6.6
Dec. 13		17	1-3	.429	0-0	.222	0-0	.647	1	3	4	5.0	2	0	0	0	2	0	2	6.1
Dec. 17		16	1-2	.431	1-2	.273	0-0	.647	0	0	0	4.5	3	0	0	1	0	0	3	5.8
Dec. 21		12	1-4	.418	0-2	.231	0-0	.647	1	0	1	4.2	5	1	0	2	0	0	2	5.5
Dec. 28		16	2-3	.431	2-3	.313	1-2	.632	1	0	1	3.9	2	0	2	0	1	1	7	5.6
Dec. 31		25	4-5	.460	1-2	.333	1-2	.619	3	5	8	4.2	3	0	0	1	2	0	10	5.9
Jan. 3		24	3-5	.471	2-4	.364	1-2	.609	2	7	9	4.6	1	0	3	0	0	3	9	6.1
Jan. 7		19	2-4	.472	1-1	.391	0-0	.609	5	1	6	4.7	4	0	1	1	1	1	5	6.1
Jan. 10		19	0-0	.472	0-0	.391	0-0	.609	0	1	1	4.4	2	0	0	0	0	2	0	5.7
Jan. 14		23	2-4	.474	0-1	.375	1-1	.625	1	2	3	4.4	2	0	0	1	0	1	5	5.6
Jan. 21		14	2-3	.481	1-2	.385	0-0	.625	0	0	0	4.1	0	0	0	2	0	1	5	5.6
Jan. 25		15	2-6	.471	0-3	.345	0-0	.625	6	3	9	4.4	4	0	0	1	0	1	4	5.5
Jan. 28		18	0-2	.460	0-0	.345	0-0	.625	0	3	3	4.3	2	0	1	1	0	0	0	5.3
Feb. 2		13	1-2	.461	0-0	.345	0-0	.625	1	1	2	4.2	1	0	0	1	0	0	2	5.1
Feb. 4		8	0-1	.456	0-0	.345	1-2	.615	1	0	1	4.0	4	0	0	0	2	0	1	4.9
Feb. 8	*	23	3-5	.463	1-3	.344	2-3	.621	1	4	5	4.1	4	0	0	2	1	0	9	5.1
Feb. 11	*	16	2-4	.465	0-2	.324	0-1	.600	1	1	2	4.0	2	0	1	2	0	0	4	5.0
Feb. 15	*	16	2-4	.466	0-1	.314	2-2	.625	1	2	3	4.0	3	0	0	0	0	2	6	5.1
Feb. 18																				
Feb. 22																				
Feb. 25																				
Feb. 29																				
March 3																				
	Nov. 11 Nov. 15 Nov. 20 Nov. 22 Nov. 25 Nov. 25 Nov. 25 Nov. 25 Nov. 26 Dec. 17 Dec. 4 Dec. 13 Jan. 3 Jan. 7 Jan. 14 Jan. 25 Feb. 4 Feb. 8 Feb. 11 Feb. 15 Feb. 29	Nov. 15 Nov. 20 Nov. 22 Nov. 22 Nov. 25 Dec. 1 Dec. 4 Dec. 13 Dec. 17 Dec. 21 Dec. 28 Dec. 31 Jan. 3 Jan. 7 Jan. 10 Jan. 14 Jan. 25 Jan. 28 Feb. 4 Feb. 8 Feb. 11 Feb. 15 Feb. 15 Feb. 12 Feb. 25 Feb. 29	Nov. 11 21 Nov. 15 11 Nov. 20 28 Nov. 22 16 Nov. 25 31 Nov. 26 29 Dec. 1 22 Dec. 4 6 Dec. 13 17 Dec. 17 16 Dec. 21 12 Dec. 28 16 Dec. 31 25 Jan. 3 24 Jan. 7 19 Jan. 10 19 Jan. 14 23 Jan. 25 15 Jan. 28 18 Feb. 8 2 3 Feb. 18 Feb. 8 2 3 Feb. 11 16 Feb. 18 Feb. 25 Feb. 29	Nov. 11 21 3-4 Nov. 15 11 1-5 Nov. 20 28 2-7 Nov. 22 16 2-6 Nov. 25 31 6-10 Nov. 26 29 3-6 Dec. 1 22 2-8 Dec. 4 6 0-0 Dec. 13 17 1-3 Dec. 17 16 1-2 Dec. 21 12 1-4 Dec. 28 16 2-3 Dec. 31 25 4-5 Jan. 3 24 3-5 Jan. 3 24 3-5 Jan. 7 19 2-4 Jan. 10 19 0-0 Jan. 14 23 2-4 Jan. 21 14 2-3 Jan. 25 15 2-6 Jan. 25 15 2-6 Jan. 28 18 0-2 Feb. 4 8 0-1 Feb. 8 23 3-5 Feb. 11 16 2-4 Feb. 18 Feb. 18 Feb. 29	Nov. 11 21 3.4 .750 Nov. 15 11 1.5 .444 Nov. 20 28 2-7 .438 Nov. 22 16 2-6 .409 Nov. 25 31 6-10 .469 Nov. 26 29 3-6 .474 Dec. 1 22 2-8 .435 Dec. 13 17 1.3 .429 Dec. 17 16 1-2 .431 Dec. 21 12 1-4 .418 Dec. 28 16 2-3 .431 Dec. 21 12 1-4 .418 Dec. 28 16 2-3 .431 Dec. 31 25 4-5 .460 Jan. 3 24 3-5 .471 Jan. 7 19 0-0 .472 Jan. 10 19 0-0 .472 Jan. 10 19 0-0 .472 Jan. 21 14 2-3 .481 Jan. 25 15 2-6 .471 Jan. 28 18 0-2 .460 Feb. 2 13 1-2 .461 Feb. 4 8 0-1 .456 Feb. 6 2 3 3-5 .463 Feb. 15 16 2-4 .466 Feb. 18 Feb. 25 Feb. 25 Feb. 25 Feb. 25	Nov. 11 21 3.4 .750 0.0 Nov. 15 11 1.5 .444 0.2 Nov. 20 28 2.7 .438 0.2 Nov. 22 16 2-6 .409 0.0 Nov. 25 31 6-10 .469 0.1 Nov. 26 29 3.6 .474 2.3 Dec. 1 22 2.8 .435 0.1 Dec. 1 17 1.3 .429 0.0 Dec. 13 17 1.3 .429 0.0 Dec. 13 17 1.3 .429 0.0 Dec. 13 17 1.3 .429 0.0 Dec. 14 6 0.0 .435 0.0 Dec. 15 12 1.4 .418 0.2 Dec. 21 12 1.4 .418 0.2 Dec. 28 16 2.3 .431 2.3 Dec. 31 25 4.5 .460 1.2 Jan. 3 24 3.5 .471 2.4 Jan. 7 19 2.4 .472 1.1 Jan. 10 19 0.0 .472 0.0 Jan. 14 23 2.4 .474 0.1 Jan. 21 14 2.3 .481 1.2 Jan. 25 15 2.6 .471 0.3 Jan. 28 18 0.2 .460 0.0 Feb. 2 13 1.2 .460 0.0 Feb. 8 2 3 3.5 .463 1.3 Feb. 11 1 16 2.4 .466 0.1 Feb. 18 Feb. 25 Feb. 25 Feb. 25 Feb. 25	Nov. 11 21 3.4 .750 0-0 .000 1-2 .500 3 0 Nov. 15 11 1-5 .444 0-2 .000 0-0 .500 1 2 Nov. 20 28 2-7 .438 0-2 .000 0-6 .625 3 3 Nov. 25 31 6-10 .469 0-1 .000 1-2 .500 1 2 Nov. 25 31 6-10 .469 0-1 .000 1-2 .500 1 2 Nov. 26 29 3-6 .474 2-3 .250 1-1 538 0 3 Dec. 1 22 2-8 .435 0-1 .222 4-4 .647 4 4 Dec. 11 12 .431 .429 .00 .222 .00 .647 0 1 Dec. 17 16 2-3 .431 1-2 .231 .00 .647	Nov. 11	Nov. 11	Nov. 11	Nov. 11	Nov.11	Nov. 11	Nov. 11	Nov.11	Nov. 11				

SEASON NOTES

Was 3-of-4 from the floor with seven points in season opener vs. Western Carolina (Nov. 11) ... Tallied two points vs. Elon (Nov. 15) ... Posted or matched several career highs with 10 points, including a 4-of-6 effort from the charity stripe, while playing a career high 28 minutes vs. Tennessee State (Nov. 20) ... Tied his career highs with two assists, one block and one steal vs. Mississippi Valley State (Nov. 22) ... Posted a career night vs. #1 North Carolina (Nov. 25), posting career highs with 13 points, 14 rebounds and four blocks ... Named to the Las Vegas Invitational All-Tournament team after finishing tournament play with nine points vs. Southern Cal (Nov. 26) ... Collected a team best eight rebounds vs. Providence (Dec. 1) ... Suffered from right foot strain following Providence contest, however, was available for contest at Clemson (Dec. 4) ... Blocked two shots vs. Presbyterian (Dec. 13) ... Posted three points vs. No. 2 Ohio State (Dec. 17) ... Saw action vs. SE Louisiana (Dec. 21) ... Tallied seven points, hitting two 3s in win vs. Wofford (Dec. 28) ... Tallied 10 points and collected eight rebounds and two blocks in win over USC Upstate (Dec. 31) for best game since UNC contest ... Career game vs. SC State (Jan. 3), nine points, nine rebounds and a career high three assists and three steals ... Solid at No. 2 Kentucky (Jan. 7), posting five points, six rebounds, and one block, assist and steal ... Two steals in loss vs. Vanderbilt (Jan. 10) ... Contributed five points vs. No. 19 Florida (Jan. 14) ... Tallied five points in contest at Auburn (Jan. 21) ... Collected an SEC career high nine rebounds, including six offensive, in 56-54 victory vs. Alabama (Jan. 25) ... Collected three rebounds and one assists at Ole Miss (Jan. 28) ... Saw action at No. 12 Florida (Feb. 2), scoring two points and collecting two rebounds ... Posted two blocks vs. No. 1 Kentucky (Feb. 4) ... Earned first career start at Tennessee (Feb. 8), scored nine points and collected five rebounds ... Posted four points and one assist at Arkansas (Feb. 11) ... Posted six points and two steals in win vs. Georgia (Feb. 15) ...

MIN	<u>PTS</u>	<u>RBS</u>	<u>AST</u>	<u>BLK</u>	<u>STL</u>	FG%	3FG%	FT%	
3.0	0.0	0.0	0.0	0.0	0.0	0.0	0.0	0.0	

CAREER STATISTICS

Season	GP-GS	Min	Avg	FG	FGA	Pct	3FG	3FGA	Pct	FT	FTA	Pct	Off	Def	Tot	Avg	PF	FO	Ast	TO	Blk	Stl	Pts	Avg
2010-11	28-0	252	9.0	24	58	.414	6	19	.316	9	11	.818	22	37	59	2.1	40	1	4	14	5	7	63	2.3
2011-12	25-3	458	18.3	48	103	.466	11	35	.314	20	32	.625	41	58	99	4.0	67	1	14	24	17	19	127	5.1
Totals	53-3	710	13.4	72	161	447	17	54	314	29	43	674	63	95	158	3.0	107	2	18	38	22	26	190	3.6

Season	GP-GS	Min	Avg	FG	FGA	Pct	3FG	3FGA	Pct	FT	FTA	Pct	Off	Def	Tot	Avg	PF	FO	Ast	TO	Blk	StI	Pts	Avg
2011	15-0	153	10.2	11	32	.344	4	11	.364	4	4	1.000	11	20	31	2.1	27	1	0	4	2	4	30	2.0
2012	11-3	184	16.7	16	35	.457	3	13	.231	6	9	.667	17	18	35	3.2	28	0	3	11	4	8	41	3.7
Totals	26-3	337	12.9	27	67	.402	7	24	.291	10	13	.769	28	38	66	2.5	55	1	3	16	6	12	71	2.7



#5 - ERIC SMITH

SOPHOMORE - GUARD 5'11 - 210 - 1 LETTER

MULLINS. S.C. - CHRIST SCHOOL

SMITH'S CAREER HIGHS

POINTS

18, vs. Tenn. State (Nov. 20, 2011)

FIELD GOALS

6, twice, last vs. Providence (Dec. 1, 2011)

FIELD GOAL ATTEMPTS

13, vs. Providence (Dec. 1, 2011)

3-POINT FIELD GOALS

5, vs. Tenn. State (Nov. 20, 2011)

3-POINT FIELD GOAL ATTEMPTS

8, vs. Providence (Dec. 1, 2011)

3, vs. Kentucky (Jan. 22, 2011)

FREE THROW ATTEMPTS

4, vs. Radford (Nov. 19, 2010)

REBOUNDS

3, 7 times, last at Kentucky (Jan. 7, 2012)

7, vs. Ole Miss (Feb. 22, 2011)

BLOCKS

STEALS

2, 4 times, last vs. SE Louisiana (Dec. 21, 2011)

MINUTES PLAYED

31, vs. Miss. Valley State (Nov. 2, 2011)

SMITH'S SEASON HIGHS

18, vs. Tenn. State (Nov. 20, 2011)

FIFI D GOALS

6, twice, last vs. Providence (Dec. 1, 2011)

FIELD GOAL ATTEMPTS

13. vs. Providence (Dec. 1, 2011)

3-POINT FIELD GOALS

5, vs. Tenn. State (Nov. 20, 2011)

3-POINT FIELD GOAL ATTEMPTS

8, vs. Providence (Dec. 1, 2011)

FREE THROWS

2, at Arkansas (Feb. 11, 2012)

FREE THROW ATTEMPTS

2, 3 times, last at Arkansas (Feb. 11, 2012)

3, 4 times, last at Kentucky (Jan. 7, 2012)

ASSISTS

4, vs. Western Carolina (Nov. 11, 2011) BLOCKS

2, 4 times, last at Arkansas (Feb. 11, 2012)

MINUTES PLAYED

31, vs. Miss. Valley State (Nov. 2, 2011)

2	N1	1-	12

Opponent	Date	GS	Min	FG-FGA	Pct :	BFG-FGA	Pct	FT-FTA	Pct	Off	Def	Tot	Avg	PF	FO	Α	то	Blk	Stl	Pts	Ανς
Western Carolina	Nov. 11		19	4-6	.667	1-2	.500	0-2	.000	0	0	0	0.0	0	0	4	1	0	0	9	9.0
at Elon	Nov. 15		14	3-5	.636	0-2	.250	0-1	.000	0	1	1	0.5	2	0	2	1	0	1	6	7.5
Tenn State	Nov. 20		18	6-10	.619	5-7	.545	1-1	.250	0	2	2	1.0	2	0	1	4	0	0	18	11.0
Miss Valley State	Nov. 22	*	31	3-6	.593	2-3	.572	0-1	.200	1	2	3	1.5	2	0	2	4	0	2	8	10.3
UNC	Nov. 25	*	27	2-6	.545	2-5	.526	0-0	.200	0	0	0	1.2	1	0	3	3	0	0	6	9.4
So. California	Nov. 26	*	20	1-1	.559	1-1	.550	0-0	.200	0	0	0	1.0	4	0	1	3	0	1	3	8.3
Providence	Dec. 1	*	28	6-13	.532	3-8	.500	1-2	.286	1	2	3	1.3	2	0	1	0	0	2	16	9.4
at Clemson	Dec. 4	*	22	2-3	.540	0-1	.483	0-0	.286	0	2	2	1.4	2	0	3	1	0	0	4	8.8
Presbyterian	Dec. 13	*	19	0-4	.500	0-1	.467	0-0	.286	0	3	3	1.6	1	0	2	0	0	0	0	7.8
Ohio State	Dec. 17	*	23	2-5	.492	1-2	.469	0-0	.286	1	0	1	1.5	0	0	1	2	0	0	5	7.5
SE Louisiana	Dec. 21	*	19	2-4	.492	1-2	.471	2-4	.364	0	0	0	1.4	0	0	1	0	0	2	7	7.5
Wofford	Dec. 28	*	17	0-3	.470	0-2	.444	0-0	.364	0	0	0	1.3	0	0	1	2	0	0	0	6.8
USC Upstate	Dec. 31	*	19	2-4	.471	0-1	.432	1-1	.417	0	0	0	1.2	5	1	1	4	0	0	5	6.
SC State	Jan. 3	*	16	3-5	.480	2-3	.450	0-0	.417	0	2	2	1.2	1	0	2	2	0	0	8	6.
at Kentucky	Jan. 7	*	12	1-4	.468	1-2	.452	0-0	.417	0	3	3	1.3	0	0	1	1	0	0	3	6.5
Vanderbilt	Jan. 10	*	16	0-4	.446	0-2	.432	0-0	.417	0	0	0	1.3	0	0	1	1	0	0	0	6.
Florida	Jan. 14		2	0-0	.446	0-0	.432	0-0	.417	0	0	0	1.2	0	0	1	1	0	0	0	5.8
at Auburn	Jan. 21		1	0-0	.446	0-0	.432	0-0	.417	0	0	0	1.1	0	0	0	0	0	0	0	5.6
Alabama	Jan. 25	-				-		-	DNP	-	-	-	-	-	-	-	-	-	-		
at Ole Miss	Jan. 28	-				-	-	-	DNP	-	-	-	-	-	-	-	-	-	-	-	
at Florida	Feb. 2	-				-		-	DNP	-	-	-	-	-	-	-	-	-	-		
Kentucky	Feb. 4		12	1-3	.442	0-0	.432	0-0	.417	0	1	1	1.1	0	0	2	0	0	0	2	5.3
at Tennessee	Feb. 8		6	0-1	.437	0-0	.432	0-0	.417	0	0	0	1.1	0	0	0	0	0	0	0	5.0
at Arkansas	Feb. 11		17	2-5	.435	1-3	.426	2-2	.500	0	1	1	1.0	1	0	2	3	0	2	7	5.
Georgia	Feb. 15		5	0-2	.426	0-1	.417	0-0	.500	0	0	0	1.0	1	0	0	0	0	0	0	4.
LSU	Feb. 18																				
at Vanderbilt	Feb. 22																				
Tennessee	Feb. 25																				
Mississippi State	Feb. 29																				
at Georgia	March 3																				

SEASON NOTES

Dished four assists with just one turnover, while adding a career high nine points in season opener vs. Western Carolina (Nov. 11) ... Dished two assists and added six points at Elon (Nov. 15) ... Doubled career high with 18 points on 6-of-10 shooting, including a 5-of-7 mark from 3-point range vs. Tennessee State (Nov. 20) ... Earned first career start against Mississippi Valley State (Nov. 22), posting eight points while getting career highs with three rebounds, two steals and 31 minutes played ... Collected three assists vs. #1 North Carolina (Nov. 25) ... Was solid in contest vs. Providence (Dec, 1), scoring 16 points, hitting 6-of-13 attempts from the field ... Hit crucial show with 25.9 seconds remaining in Clemson contest (Dec. 4), which pushed the Carolina lead to three points ... Dished three assists vs. the Tigers ... Tallied two assists vs. Presbyterian (Dec. 13) ... Posted five points and one assist vs. No. 2 Ohio State (Dec. 17) ... Matched career high with two steals vs. SE Louisiana (Dec. 21) ... One assist vs. Wofford (Dec. 28) ... Five points and one assist vs. USC Upstate (Dec. 31) ... Tallied eight points and two assists vs. SC State (Jan. 3) ... Matched career high with three rebounds at No. 2 Kentucky (Jan. 7) ... Posted one assist vs. No. 19 Florida (Jan. 14) ... Posted two assists vs. No. 1 Kentucky (Feb. 4) ... Saw action at Tennessee (Feb. 8) ... Played an SEC season high 17 minutes at Arkansas (Feb. 11), scoring seven points, and posting two assists and two steals ... Saw action in win vs. Georgia (Feb. 15) ...


CAREER VS. LSU (1 GAME)

MIN	<u>PTS</u>	<u>RBS</u>	<u>AST</u>	<u>BLK</u>	<u>STL</u>	FG%	3FG%	FT%	
11.0	0.0	0.0	0.0	0.0	0.0	0.0	0.0	0.0	

CAREER STATISTICS

Season	GP-GS	Min	Avg	FG	FGA	Pct	3FG	3FGA	Pct	FT	FTA	Pct	Off	Def	Tot	Avg	PF	FO	Ast	TO	Blk	Stl	Pts	Avg
2010-11	28-0	371	13.3	20	66	.303	8	35	.229	20	32	.625	6	16	22	0.8	29	0	42	25	0	6	68	2.4
2011-12	22-13	363	16.5	40	94	.426	20	48	.417	7	14	.500	3	19	22	1.0	24	1	32	33	0	10	107	4.9
Totals	50-13	734	14.7	60	160	.375	28	83	.337	27	46	.586	9	35	44	0.9	52	1	74	58	0	16	175	3.5

Season	GP-GS	Min	Avg	FG	FGA	Pct	3FG	3FGA	Pct	FT	FTA	Pct	Off	Def	Tot	Avg	PF	FO	Ast	TO	Blk	Stl	Pts	Avg
2011	16-0	260	16.3	15	49	.306	6	24	.250	13	17	.765	6	7	13	0.8	18	0	23	15	0	4	49	3.1
2012	8-2	71	8.9	4	19	.211	2	8	.250	2	2	1.000	0	5	5	0.6	2	0	7	6	0	2	12	1.5
Totals	24-2	331	13.8	19	68	.279	8	32	.250	15	19	.789	6	12	18	0.8	19	0	30	21	0	6	61	2.5



#45 - CARLTON GEATHERS

R-FRESHMAN - FORWARD 6'10 - 250 - HS GEORGETOWN, S.C. - CARVERS BAY

GEATHERS' SEASON HIGHS

POINTS

4, 3 times, last vs. SC State (Jan. 3, 2012)

FIELD GOALS

2, twice, last vs. SC State (Jan. 3, 2012)

FIELD GOAL ATTEMPTS

4, vs. Western Carolina (Nov. 11, 2011)

3-POINT FIELD GOALS

PUINI FIELD GUAL

3-POINT FIELD GOAL ATTEMPTS

FREE THROWS

2, twice last vs. Kentucky (Feb. 4, 2012)

FREE THROW ATTEMPTS

2, 4, last vs. Kentucky (Feb. 4, 2012)

REBOUNDS

6, vs. Western Carolina (Nov. 11, 2011)

ASSISTS

1, vs. SC State (Jan. 3, 2012)

BLOCKS

3, twice, last vs. Providence (Dec. 1, 2011)

STEALS

2, vs. Vanderbilt (Jan. 10, 2012)

MINUTES PLAYED

16, vs. Western Carolina (Nov. 11, 2011)

Opponent	Date	GS Mi	r FG-FGA	Pct :	3FG-FGA	Pct	FT-FTA	Pct	Off	Def	Tot	Avg	PF	F0	Α	TO	Blk	Stl	Pts	Αv
Western Carolina	Nov. 11	16	2-4	.500	0-0	.000	0-0	.000	1	5	6	6.0	0	0	0	0	1	0	4	4
at Elon	Nov. 15	8	0-0	.500	0-0	.000	0-0	.000	0	1	1	3.5	2	0	0	0	0	0	0	2
Tenn State	Nov. 20	13	0-1	.400	0-0	.000	0-0	.000	1	1	2	3.0	1	0	0	0	1	0	0	1
Miss Valley State	Nov. 22	11	0-0	.000	0-0	.000	0-0	.000	0	3	3	3.0	1	0	0	0	3	0	0	1
UNC	Nov. 25	3	0-1	.333	0-0	.000	0-0	.000	0	2	2	2.8	2	0	0	0	0	0	0	0
So. California	Nov. 26	3	0-0	.333	0-0	.000	0-0	.000	0	0	0	2.3	1	0	0	0	0	0	0	0
Providence	Dec. 1	8	0-0	.333	0-0	.000	0-0	.000	0	3	3	2.4	1	0	0	1	3	0	0	0
at Clemson	Dec. 4	3	0-1	.286	0-0	.000	0-0	.000	0	0	0	2.1	0	0	0	0	0	0	0	0
Presbyterian	Dec. 13	4	0-0	.286	0-0	.000	0-0	.000	0	1	1	2.0	1	0	0	0	0	0	0	0
Ohio State	Dec. 17	8	0-0	.286	0-0	.000	1-2	.500	1	2	3	2.1	0	0	0	0	1	0	1	0
SE Louisiana	Dec. 21	11	1-3	.300	0-0	.000	2-2	.750	4	0	4	2.3	2	0	0	1	0	0	4	0
Wofford	Dec. 28	5	1-1	.364	0-0	.000	0-0	.750	0	0	0	2.1	0	0	0	0	0	0	2	0
USC Upstate	Dec. 31	3	1-1	.417	0-0	.000	0-0	.750	1	1	2	2.1	0	0	0	0	0	0	2	1
SC State	Jan. 3	12	2-3	.467	0-0	.000	0-0	.750	1	1	2	2.1	4	0	1	1	1	0	4	1
at Kentucky	Jan. 7	5	0-0	.467	0-0	.000	0-0	.750	0	0	0	1.9	0	0	0	1	0	0	0	1
Vanderbilt	Jan. 10	3	0-0	.467	0-0	.000	0-0	.750	0	0	0	1.8	0	0	0	0	0	2	0	1
Florida	Jan. 14	11	0-1	.438	0-0	.000	0-0	.750	0	0	0	1.7	1	0	0	0	1	0	0	1
at Auburn	Jan. 21	3	0-0	.438	0-0	.000	1-2	.667	0	1	1	1.7	0	0	0	0	0	0	1	1
Alabama	Jan. 25	3	0-0	.438	0-0	.000	0-0	.667	0	1	1	1.6	0	0	0	0	1	1	0	0
at Ole Miss	Jan. 28	13	1-1	.471	0-0	.000	0-0	.667	1	1	2	1.7	1	0	0	0	1	1	2	1
at Florida	Feb. 2	3	0-0	.471	0-0	.000	0-0	.667	0	0	0	1.6	0	0	0	0	0	0	0	1
Kentucky	Feb. 4	5	0-2	.421	0-0	.000	2-2	.750	2	1	3	1.6	0	0	0	0	0	0	2	1
at Tennessee	Feb. 8		-	-				DNP	-		-	-	-	-	-	-	-		-	
at Arkansas	Feb. 11		-			-		DNP	-	-	-	-	-	-	-	-	-	-	-	
Georgia	Feb. 15																			
LSU	Feb. 18																			
at Vanderbilt	Feb. 22																			
Tennessee	Feb. 25																			
Mississippi State	Feb. 29																			
at Georgia	March 3																			

SEASON NOTES

In first career contest, collected six rebounds and tallied four points in season opener vs. Western Carolina (Nov. 11) ... Saw action vs. Elon (Nov. 15), collecting one rebound ... Earned a block vs. Tennessee State (Nov. 20) ... Swatted a game-high and career high three blocks against Mississippi Valley State (Nov. 22) ... Blocked three shots vs. Providence (Dec. 1), matching a season high ... Tallied one block vs. No. 2 Ohio State (Dec. 17) ... Matched season high with four points vs. SE Louisiana (Dec. 21) ... Contributed two points in win over Wofford (Dec. 28) ... Posted two points vs. USC Upstate (Dec. 31) ... Tallied four points, two rebounds and dished his first career assist in win over SC State (Jan. 3) ... Saw action at No. 2 Kentucky (Jan. 7) ... Collected first two steals of his career vs. Vanderbilt (Jan. 10) ... Tallied the lone South Carolina block in the contest vs. No. 19 Florida ... Saw action in contest at Auburn (Jan. 21) ... Blocked one shots, and collected one steal in victory vs. Alabama (Jan. 25)... Posted two points, two rebounds, a block and one steal at Ole Miss (Jan. 28); played an SEC season high 13 minutes ... Posted two points and collected three rebounds vs. No. 1 Kentucky (Feb. 4) ...

CAREER VS. LSU

MIN PTS RBS AST BLK STL FG% 3FG% FT% N/A

CAREER STATISTICS

Season	GP-GS	Min	Avg	FG	FGA	PCt	3FG	3FGA	PCt	FI	FIA	PCt	Off	Det	lot	Avg	PF	FO	Ast	10	BIK	Sti	Pts	Avg	
2011-12	23-0	164	7.1	8	19	.421	0	0	.000	6	8	.750	12	24	36	1.6	18	0	1	4	13	4	22	1.0	

Season	GP-GS	Min	Avg	FG	FGA	Pct	3FG	3FGA	Pct	FT	FTA	Pct	Off	Def	Tot	Avg	PF	FO	Ast	TO	Blk	Stl	Pts	Avg
2012	9-0	56	6.2	1	4	.250	0	0	.000	3	4	.750	3	4	7	0.8	3	0	0	1	3	4	5	0.6



#13 - ANTHONY GILL

FRESHMAN - FORWARD 6'8 - 235 - HS CHARLOTTE. N.C. - CHARLOTTE CHRISTIAN

GILL'S SEASON HIGHS

POINTS

14, twice, last vs. SE Louisiana (Dec. 21, 2011)

FIFI D GOALS

6, vs. Western Carolina (Nov. 11, 2011)

FIELD GOAL ATTEMPTS

11, at Kentucky (Jan. 7, 2012)

3-POINT FIELD GOALS

2, 3 times, last vs. Kentucky (Feb. 4, 2012)

3-POINT FIELD GOAL ATTEMPTS

4, vs. Kentucky (Jan. 14, 2011)

FREE THROWS

5, vs. Georgia (Feb. 15, 2012)

FREE THROW ATTEMPTS

6, 3 times, last last vs. Kentucky (Feb. 4, 2012)

EBOUNDS

9, twice, last vs. Alabama (Jan. 25, 2012)

ASSISTS

3, 3 times, last vs. Alabama (Jan. 25, 2012)

BLOCKS

2, vs. SC State (Jan. 3, 2012)

STEALS

3, at Kentucky (Jan. 7, 2012)

MINUTES PLAYED

35, last vs. Kentucky (Feb. 4, 2012)

Opponent	Date	GS	Min	FG-FGA	Pct :	3FG-FGA	Pct	FT-FTA	Pct	Off	Def	Tot	Avg	PF	F0	Α	TO	Blk	Stl	Pts	Avg
Western Carolina	Nov. 11	*	23	6-7	.857	1-1	1.000	1-2	.500	2	2	4	4.0	2	0	1	1	0	0	14	14.0
at Elon	Nov. 15	*	28	4-5	.833	0-0	1.000	1-3	.400	2	7	9	6.5	4	0	0	2	1	0	9	11.5
Tenn State	Nov. 20	*	21	1-3	.733	0-0	1.000	0-0	.400	1	1	2	5.0	2	0	3	0	0	0	2	8.3
Miss Valley State	Nov. 22	*	29	3-6	.667	0-0	1.000	2-3	.500	3	5	8	5.8	3	0	1	2	0	0	8	8.3
UNC	Nov. 25	*	23	3-7	.607	0-0	1.000	4-6	.571	3	3	6	5.8	5	1	2	3	0	1	10	8.6
So. California	Nov. 26	*	18	2-3	.613	0-0	1.000	3-3	.647	2	0	2	5.2	2	0	2	0	0	2	7	8.3
Providence	Dec. 1	*	17	3-6	.595	0-0	1.000	1-1	.667	2	1	3	4.9	0	0	2	1	0	0	7	8.1
at Clemson	Dec. 4	*	24	3-7	.568	2-3	.750	2-4	.636	0	6	6	5.0	4	0	0	0	0	0	10	8.4
Presbyterian	Dec. 13	*	33	3-6	.560	1-1	.800	3-3	.680	4	4	8	5.3	2	0	2	5	0	0	10	8.6
Ohio State	Dec. 17	*	18	4-6	.571	0-0	.800	3-3	.714	2	2	4	5.2	2	0	2	4	1	0	11	8.8
SE Louisiana	Dec. 21	*	27	4-9	.554	2-2	.857	4-6	.706	2	3	5	5.2	0	0	1	1	1	1	14	9.3
Wofford	Dec. 28	*	30	1-5	.529	0-1	.750	0-0	.706	1	7	8	5.4	1	0	3	3	0	1	2	8.7
USC Upstate	Dec. 31	*	23	3-7	.519	0-1	.667	2-4	.684	0	1	1	5.1	2	0	1	3	0	0	8	8.6
SC State	Jan. 3	*	20	2-3	.525	0-0	.667	2-2	.700	1	4	5	5.1	4	0	1	2	2	1	6	8.4
at Kentucky	Jan. 7	*	30	4-11	.505	0-1	.600	2-2	.714	3	4	7	5.2	4	0	0	2	0	3	10	8.5
Vanderbilt	Jan. 10	*	28	3-7	.500	0-2	.500	2-2	.727	2	2	4	5.1	0	0	0	1	0	0	8	8.5
Florida	Jan. 14	*	20	2-5	.495	1-4	.438	3-4	.729	1	2	3	5.0	4	1	0	3	0	0	8	8.5
at Auburn	Jan. 21	*	21	4-9	.491	0-1	.412	1-1	.735	1	2	3	4.9	3	0	0	3	0	0	9	8.5
Alabama	Jan. 25	*	33	1-8	.467	0-3	.350	0-0	.735	4	5	9	5.1	1	0	3	0	0	0	2	8.2
at Ole Miss	Jan. 28	*	33	4-5	.480	0-0	.350	2-2	.745	1	1	2	5.0	3	0	2	2	0	2	10	8.3
at Florida	Feb. 2	*	25	5-7	.492	1-2	.364	0-0	.745	3	2	5	5.0	5	1	1	0	0	0	11	8.4
Kentucky	Feb. 4	*	35	3-8	.486	2-2	.417	2-6	.702	1	2	3	4.9	2	0	2	2	0	0	10	8.5
at Tennessee	Feb. 8		26	0-6	.466	0-1	.400	1-4	.672	2	2	4	4.8	4	0	2	3	0	0	1	8.1
at Arkansas	Feb. 11		17	0-2	.459	0-0	.400	2-6	.642	2	2	4	4.8	1	0	0	1	2	1	2	7.9
Georgia	Feb. 15		25	2-6	.455	0-0	.400	5-5	.667	2	4	6	4.9	2	0	0	1	0	0	9	7.9
LSU	Feb. 18																				
at Vanderbilt	Feb. 22																				
Tennessee	Feb. 25																				
Mississippi State	Feb. 29																				
at Georgia	March 3																				

SEASON NOTES

Tallied a game-high 14 points in college debut on 6-of-7 shooting from the floor to lead Gamecocks past Western Carolina (Nov. 11) in season opener ... Led team for second-straight contest with nine points, just one rebound away from double-double with nine as well at Elon (Nov. 15) ... Was in foul trouble early vs. Tennessee State (Nov. 20); collected two assists ... Went 3-of-6 shooting from the floor in an eight-point, eight-rebound effort against Mississippi Valley State (Nov. 22) ... Collected six rebounds and posted five points before fouling out vs. #1 North Carolina (Nov. 25) ... Collected two steals vs. Southern Cal (Nov. 26) ... Added seven points and collected three rebounds vs. Providence (Dec. 1) ... Big part of Gamecock win at Clemson (Dec. 4), hit a huge 3 with 1:19 left in the contest to push the Carolina lead to three points ... Tallied 10 points and collected six rebounds vs. the Tigers ... Played a season high 33 minutes vs. Presbyterian (Dec. 13), collecting a team high eight rebounds ... After early foul trouble forced him to play just two minutes in the first half vs. No. 2 Ohio State (Dec. 17), responded with 11 points and four rebounds in the second half ... Solid performance vs. SE Louisiana (Dec. 21), posting a team high 14 points, while adding one assist, one block and one steal ... Collected team high seven rebounds, and matched season high with three assists in win over Wofford (Dec. 28) ... Tallied eight points vs. USC Upstate (Dec. 31) ... Blocked a season high two shots, while scoring six points and collecting five rebounds in win over SC State (Jan. 3) ... Collected a team high seven rebounds at No. 2 Kentucky (Jan. 7); added 10 points and a season high three steals ... Posted eight points vs. Vanderbilt (Jan. 10) ... Was in foul trouble vs. No. 19 Florida (Jan. 14), but scored eight points and collected three rebounds ... Tallied nine points at Auburn (Jan. 21) ... Stayed out of foul trouble to match season high with 33 minutes played vs. Alabama (Jan. 25); scored two points, but collected nine rebounds ... Posted 10 points, two assists and two steals, hitting season high for second-straight game with 33 minutes played at Ole Miss (Jan. 28) ... Hit double figures with 11 points at No. 12 Florida (Feb. 2) ... Played a season high 35 minutes vs. No. 1 Kentucky (Feb. 4), posting 10 points and three rebounds ... Was a perfect 5-of-5 from the free throw line, en route to nine points and six rebounds in win vs. Georgia (Feb. 15) ...

ı	CAREE	R VS.	LSU							
	MIN	PTS	<u>RBS</u>	<u>AST</u>	<u>BLK</u>	<u>STL</u>	FG%	3FG%	FT%	
	N/A									

CAREER STATISTICS

Season	GP-GS	Min	Avg	FG	FGA	Pct	3FG	3FGA	Pct	FT	FTA	Pct	Off	Def	Tot	Avg	PF	FO	Ast	TO	Blk	Stl	Pts	Avg	
2011-12	25-22	627	25.1	70	154	455	10	25	400	48	72	667	47	74	121	4.8	62	2	31	45	7	12	198	79	

Season	GP-GS	Min	Avg	FG	FGA	Pct	3FG	3FGA	Pct	FT	FTA	Pct	Off	Def	Tot	Avg	PF	FO	Ast	TO	Blk	StI	Pts	Avg
2012	11-8	293	26.6	28	74	.378	4	16	.250	20	32	.625	22	28	50	4.5	29	1	10	18	2	6	80	7.3



#32 - DAMIEN LEONARD

FRESHMAN - GUARD 6'4 - 187 - HS Greenville, S.C. - J.L. Mann

LEONARD'S SEASON HIGHS

POINTS

19, vs. Kentucky (Feb. 4, 2012)

FIELD GOALS

7, vs. Kentucky (Feb. 4, 2012)

FIELD GOAL ATTEMPTS

17, vs. Elon (Nov. 15, 2011)

3-POINT FIELD GOALS

5, vs. North Carolina (Nov. 25, 2011)

3-POINT FIELD GOAL ATTEMPTS

11, twice, last vs. North Carolina (Nov. 25, 2011)

FREE THROWS

2, 4 times, last at Kentucky (Jan. 7, 2012)

FREE THROW ATTEMPTS

4, vs. Tenn. State (Nov. 20, 2011)

REBOUNDS

3, 3 times, last vs. USC Upstate (Dec. 31, 2011)

ASSISTS

3, last at Ole Miss (Jan. 28, 2012)

BLOCKS

1, twice, last vs. Georgia (Feb. 15, 2012)

STEALS

2, twice, last vs. Tenn. State (Nov. 20, 2011)

MINUTES PLAYED

36, vs. North Carolina (Nov. 25, 2011)

Opponent	Date	GS	Min	FG-FGA	Pct 3	3FG-FGA	Pct	FT-FTA	Pct	Off	Def	Tot	Avg	PF	FO	Α	TO	Blk	Stl	Pts	Ανς
Western Carolina	Nov. 11	*	22	2-10	.200	1-5	.200	0-0	.000	1	0	1	1.0	1	0	0	1	1	1	5	5.0
at Elon	Nov. 15	*	27	2-17	.148	1-11	.125	2-2	1.000	2	0	2	1.5	2	0	2	0	0	2	7	6.0
Tenn State	Nov. 20	*	24	1-5	.156	1-5	.143	2-4	.667	1	0	1	1.3	3	0	2	2	0	2	5	5.7
Miss Valley State	Nov. 22	*	32	5-12	.227	4-9	.233	2-2	.750	0	3	3	1.8	2	0	0	3	0	1	16	8.3
UNC	Nov. 25	*	36	5-12	.268	5-11	.293	0-0	.750	0	1	1	1.5	3	0	0	5	0	0	15	9.6
So. California	Nov. 26	*	23	0-6	.242	0-4	.267	0-0	.750	0	0	0	1.3	2	0	0	1	0	0	0	8.0
Providence	Dec. 1	*	9	0-5	.224	0-5	.240	0-0	.750	0	2	2	1.4	1	0	0	1	0	0	0	6.9
at Clemson	Dec. 4		5	1-3	.229	0-1	.235	0-0	.750	0	0	0	1.3	0	0	0	0	0	0	2	6.3
Presbyterian	Dec. 13		10	3-5	.253	2-2	.264	0-0	.750	0	0	0	1.1	2	0	0	2	0	0	10	6.4
Ohio State	Dec. 17		22	2-6	.259	2-6	.271	1-2	.700	1	2	3	1.3	3	0	0	2	0	0	7	6.5
SE Louisiana	Dec. 21		14	3-6	.276	2-5	.281	0-2	.583	0	2	2	1.4	0	0	0	0	0	0	8	6.6
Wofford	Dec. 28		16	4-7	.298	4-6	.314	2-2	.643	0	0	0	1.3	0	0	0	2	0	0	14	7.3
USC Upstate	Dec. 31		12	0-0	.298	0-0	.314	1-2	.625	0	3	3	1.4	1	0	0	0	0	0	1	6.8
SC State	Jan. 3		17	3-6	.310	3-6	.329	0-0	.625	0	1	1	1.4	1	0	2	1	0	1	9	6.9
at Kentucky	Jan. 7		24	5-8	.333	3-6	.341	2-2	.667	0	2	2	1.4	3	0	0	3	0	0	15	7.5
Vanderbilt	Jan. 10		13	0-4	.321	0-2	.333	0-0	.667	0	0	0	1.3	0	0	0	1	0	1	0	7.0
Florida	Jan. 14		13	0-1	.319	0-0	.333	0-0	.667	0	1	1	1.3	0	0	0	0	0	0	0	6.6
at Auburn	Jan. 21		15	2-3	.328	2-3	.345	0-0	.667	1	1	2	1.3	0	0	0	1	0	1	6	6.6
Alabama	Jan. 25	*	30	2-11	.315	2-10	.330	0-0	.667	0	2	2	1.4	0	0	1	1	0	1	6	6.5
at Ole Miss	Jan. 28	*	17	1-8	.304	1-7	.317	0-0	.667	1	0	1	1.4	0	0	3	1	0	0	3	6.4
at Florida	Feb. 2	*	8	0-1	.301	0-1	.314	0-0	.667	0	0	0	1.3	3	0	0	2	0	0	0	6.0
Kentucky	Feb. 4	*	28	7-16	.316	4-8	.327	1-3	.619	1	0	1	1.3	1	0	0	1	0	0	19	6.6
at Tennessee	Feb. 8	*	22	4-7	.627	3-4	.342	0-0	.619	0	0	0	1.2	1	0	1	0	0	0	11	6.8
at Arkansas	Feb. 11	*	17	2-9	.321	2-8	.336	0-0	.619	0	1	1	1.2	2	0	0	1	0	0	6	6.8
Georgia	Feb. 15	*	23	1-6	.316	1-5	.331	0-0	.619	0	0	0	1.2	2	0	1	1	1	1	3	6.6
LSU	Feb. 18																				
at Vanderbilt	Feb. 22																				
Tennessee	Feb. 25																				
Mississippi State	Feb. 29																				
at Georgia	March 3																				

SEASON NOTES

Struggled from the floor in college debut vs. Western Carolina (Nov. 11), hitting just 2-of-10 attempts, including a 1-of-5 mark from 3-point range ... Struggled from the floor hitting just 2-of-17 attempts, including a 1-of-11 mark from 3-point range at Elon (Nov. 15) ... Collected two steals and two assists vs. Tennessee State (Nov. 20) ... Breakout effort against Mississippi Valley State (Nov. 22), going 5-of-12 from the field and 4-of-9 from 3-point range for a career high 16 points with three rebounds ... Tallied 15 points on 5-of-11 shooting from 3-point range vs. #1 North Carolina (Nov. 25) ... Collected two rebounds vs. Providence (Dec. 1) ... Posted eight points in 10 minutes vs. Presbyterian (Dec. 13) ... Tallied seven points and matched season high with three rebounds vs. No. 2 Ohio State (Dec. 17) ... Posted eight points vs. SE Louisiana (Dec. 21) to lead all scorers off the bench for the Gamecocks ... Posted 14 points in 16 minutes, hitting 4-of-6 attempts from beyond the arc in won over Wofford (Dec. 28) ... Matched season high with three rebounds vs. USC Upstate (Dec. 31) ... Tallied nine points, hitting three 3s, in victory over SC State (Jan. 3) ... Led the team with 15 points at No. 2 Kentucky (Jan. 7), scoring 12 points in the second half ... Saw action vs. Vanderbilt (Jan. 10), collecting one steal ... Saw action vs. No. 19 Florida (Jan. 14) ... Posted six points and collected two rebounds in contest at Auburn (Jan. 21) ... Tallied six points and one assists in SEC win vs. Alabama (Jan. 25) ... Dished a season high three assists at Ole Miss (Jan. 28) ... Posted a season high 19 points, hitting seven shots, in just 28 minutes played vs. No. 1 Kentucky (Feb. 4) ... Was 4-of-7 from the floor, posting 11 points at Tennessee (Feb. 8) ... Hit just 1-of-5 from 3-point range in win vs. Georgia (Feb. 15), but made basket was crucial late in second half ...

CAREER VS. LSU MIN PTS RBS AST BLK STL FG% 3FG% FT% N/A

CAREER STATISTICS

Season	GP-GS	win	Avg	FG	FGA	PCT	3FG	3FGA	PCT	FI	FIA	PCT	Off	Det	IOT	Avg	٢	FU	AST	10	BIK	Sti	Pts	Avg	
2011-12	25-14	479	19.2	55	174	.316	43	130	.331	13	21	.619	8	21	29	1.2	34	0	12	32	2	11	166	6.6	

Season	GP-GS	Min	Avg	FG	FGA	Pct	3FG	3FGA	Pct	FT	FTA	Pct	Off	Def	Tot	Avg	PF	FO	Ast	TO	Blk	StI	Pts	Avg
2012	11-7	210	19.1	24	74	.324	18	54	.333	3	5	.600	3	7	10	0.9	13	0	6	12	1	4	69	6.3



#1 - Brenton Williams

SOPHOMORE - GUARD 5'11 - 172 - JC KISSIMMEE, FLA. - OSCEOLA/ SANTA FE COLLEGE

WILLIAMS' SEASON HIGHS

POINTS

15, last at Ole Miss (Jan. 28, 2012)

FIELD GOALS

5, twice, last last at Ole Miss (Jan. 28, 2012)

FIELD GOAL ATTEMPTS

9, 3 times, last at Arkansas (Feb. 11, 2012)

3-POINT FIELD GOALS

3, twice, last last at Ole Miss (Jan. 28, 2012)

3-POINT FIFI D GOAL ATTEMPTS

7, twice, last at Arkansas (Feb. 11, 2012)

FREE THROWS

8, vs. USC Upstate (Dec. 31, 2011)

FREE THROW ATTEMPTS

8, vs. USC Upstate (Dec. 31, 2011)

REBOUNDS

4, at Florida (Feb. 2, 2012)

ASSISTS

2, twice, last vs. Georgia (Feb. 15, 2012)

LOCKS

1, at Florida (Feb. 2, 2012)

STEALS

5, vs. Western Carolina (Nov. 11, 2011)

MINUTES PLAYED

27, last at Ole Miss (Jan. 28, 2012)

Opponent	Date	GS	Min	FG-FGA	Pct :	3FG-FGA	Pct	FT-FT/	A Pct	Off	Def	Tot	Avg	PF	F0	Α	TO	Blk	Stl	Pts	Αv
Western Carolina	Nov. 11		17	5-8	.625	1-1	1.000	2-2	1.000	0	2	2	2.0	1	0	1	4	0	5	13	13
at Elon	Nov. 15		13	1-3	.545	1-3	.500	0-0	1.000	0	1	1	1.5	1	0	0	1	0	0	3	8
Tenn State	Nov. 20		2	0-1	.500	0-1	.400	1-2	.750	0	0	0	1.0	0	0	0	0	0	0	0	5
Miss Valley State	Nov. 22	-	-	-		-	-	-	INJURED		-	-	-	-		-	-	-	-	-	
UNC	Nov. 25	-	-	-		-	-	-	INJURED	-	-	-	-	-	-	-	-	-	-	-	
So. California	Nov. 26	-	-	-		-	-	-	INJURED		-	-	-	-		-	-	-	-	-	
Providence	Dec. 1	-	-	-		-	-	-	INJURED		-	-	-	-		-	-	-	-	-	
at Clemson	Dec. 4	-	-			-	-	-	INJURED	-		-	-	-		-	-	-	-	-	
Presbyterian	Dec. 13		5	0-3	.400	0-2	.286	0-0	.750	0	0	0	0.8	0	0	0	0	0	0	0	4
Ohio State	Dec. 17	-	-			-	-	-	DNP	-	-	-	-	-	-	-	-	-	-	-	
SE Louisiana	Dec. 21		12	1-3	.389	0-1	.250	0-0	.750	0	0	0	0.6	0	0	0	0	0	0	2	3
Wofford	Dec. 28	-	-			-	-	-	DNP	-	-	-	-	-	-	-	-	-	-	-	
USC Upstate	Dec. 31		20	1-6	.333	1-3	.273	8-8	.917	0	0	0	0.5	1	0	1	2	0	1	11	5
SC State	Jan. 3		11	1-3	.333	0-2	.231	1-2	.857	0	0	0	0.4	0	0	2	0	0	1	3	4
at Kentucky	Jan. 7	-		-		-	-	-	DNP			-	-			-					
Vanderbilt	Jan. 10		3	0-0	.333	0-0	.231	0-0	.857	0	0	0	0.4	0	0	0	0	0	0	0	4
Florida	Jan. 14		14	3-8	.343	3-7	.300	0-0	.857	1	1	2	0.6	1	0	0	1	0	0	9	4
at Auburn	Jan. 21		9	2-4	.359	2-3	.348	0-0	.857	1	0	1	0.6	1	0	3	0	0	2	6	4
Alabama	Jan. 25		16	0-5	.318	0-4	.296	0-0	.857	0	0	0	0.5	0	0	0	2	1	0	0	4
at Ole Miss	Jan. 28		27	5-9	.358	3-6	.333	2-2	.875	0	0	0	0.5	2	0	1	1	0	3	15	5
at Florida	Feb. 2		22	2-9	.339	1-5	.316	3-4	.850	0	4	4	0.8	3	0	1	2	1	0	8	5
Kentucky	Feb. 4		12	1-2	.344	1-1	.333	0-0	.850	0	0	0	0.7	0	0	0	1	0	0	3	5
at Tennessee	Feb. 8		16	3-6	.357	2-2	.366	3-5	.800	1	0	1	0.7	1	0	1	0	0	0	11	5
at Arkansas	Feb. 11		23	3-9	.354	1-7	.333	1-1	.808	0	1	1	0.8	5	1	0	2	0	0	8	5
Georgia	Feb. 15		17	4-7	.372	2-4	.346	0-0	.808	0	1	1	0.8	1	0	2	0	0	0	10	6
LSU	Feb. 18																				
at Vanderbilt	Feb. 22																				
Tennessee	Feb. 25																				
Mississippi State	Feb. 29																				
at Georgia	March 3																				

SEASON NOTES

Impressed on both ends of the court in season debut vs. Western Carolina (Nov. 11), posting 13 points on 5-of-8 shooting, while swiping a game high five steals ... Tallied three points at Elon (Nov. 15) ... Suffered knee injury early in first half vs. Tennessee State (Nov. 20) ... Returned to game action vs. Presbyterian (Dec. 13), after missing previous five games due to a left knee sprain suffered against Tennessee State on Nov. 20 ... Continues to return from left knee injury; posted two points vs. SE Louisiana (Dec. 21) ... Played a season high 20 minutes, posting 11 points, including 8-of-8 from the free throw line, in win over USC Upstate (Dec. 31) ... Posted a season high two assists vs. SC State (Jan. 3) ... Had to join the team in Lexington, Ky., prior to the game at No. 2 Kentucky after attending funeral for his grandmother in Florida ... Saw action vs. Vanderbilt (Jan. 10) ... Tallied nine points. all from 3-point range, vs. No. 19 Florida (Jan. 14) ... Hit two 3s in contest at Auburn (Jan. 21) ... Saw action vs. Alabama (Jan. 25) ... Posted a season high 15 points, in a season high 27 minutes, while also collecting three steals at Ole Miss (Jan. 28) ... Tallied eight points off the bench, adding one assist and one blocked shot at No. 12 Florida (Feb. 2) ... Posted three points vs. No. 1 Kentucky (Feb. 4) ... Posted 11 points, hitting 3-of-6 from the floor, including 2-of-2 from 3-point range at Tennessee (Feb. 8) ... Scored eight points at Arkansas (Feb. 11) ... Scored 10 points, including eight in a one-minute span during the first half, in win vs. Georgia (Feb. 15) ...

CAREER VS. LSU

MIN PTS RBS AST BLK STL FG% 3FG% FT%

N/A

CAREER STATISTICS

Season	GP-GS	Min	Avg	FG	FGA	Pct	3FG	3FGA	Pct	FT	FTA	Pct	Off	Def	Tot	Avg	PF	FO	Ast	TO	Blk	Stl	Pts	Avg	
2011-12	17-0	239	14 1	32	86	372	18	52	346	21	26	808	3	10	13	0.8	18	1	9	16	2	11	103	6.1	

CAREER SEC STATISTICS

Season	GP-GS	Min	Avg	FG	FGA	Pct	3FG	3FGA	Pct	FT	FTA	Pct	Off	Def	Tot	Avg	PF	FO	Ast	TO	Blk	Stl	Pts	Avg
2012	10-0	159	15.9	23	59	.390	15	39	.385	9	12	.750	3	7	10	1.0	15	1	5	9	2	4	70	7.3

THE LAST TIME IN SOUTH CAROLINA BASKETBALL...

THE LAST TIME AN INDIVIDUAL PLAYER...

Scored 20 or more points:	South Carolina: Bruce Ellington (20) vs. Vanderbilt, Jan. 10, 2012 in Columbia, S.C.
Scored 30 or more points:	Opponent: BJ Young (Arkansas), 27 points, Feb. 11, 2012 in Fayetteville, Ark. South Carolina: Bruce Ellington, 31, at Furman, Dec. 22, 2010 in Greenville, S.C.
	Opponent: Deshaun Thomas, 30, Ohio State, Dec. 17, 2011 in Columbia, S.C.
Scored 35 or more points:	South Carolina: Devan Downey, 36 at Florida, Jan. 23, 2010 in Gainesville, Fla.
	Opponent: Joe Crawford (Kentucky), 35, March 5, 2008 in Columbia
Scored 40 or more points:	South Carolina: N/A thru 1992-93 season
	Opponent: Austin Carr (Notre Dame), 43, Dec. 30, 1969 in New Orleans, La.
Collected 20 or more rebounds:	South Carolina: Emmett Hall, 23 vs. College of Charleston, Dec. 22, 1993 in Columbia
	Opponent: Ekpe Udoh (Baylor), 20, Jan. 2, 2010 in Columbia
Collected 15 or more rebounds:	South Carolina: Sam Muldrow, 16 at Tennessee, Feb. 6, 2010 in Knoxville, Tenn.
	Opponent: Jared Sullinger (Ohio State), 19, Dec. 18, 2010 in Columbus, Ohio
Made 12 or more field goals:	South Carolina: Devan Downey, 12 vs. Georgia, Jan. 30, 2010 in Columbia
	Opponent: Deshaun Thomas, 13, Ohio State, Dec. 17, 2011 in Columbia, S.C.
Made 10 or more field goals:	South Carolina: Bruce Ellington, 11 vs. Furman, Dec. 22, 2010 in Greenville, S.C.
	Opponent: Deshaun Thomas, 13, Ohio State, Dec. 17, 2011 in Columbia, S.C.
Attempted 20 or more field goals:	South Carolina: Bruce Ellington (20) at Mississippi State, March 5, 2011 in Starkville, Miss.
	Opponent: Zach Graham (20), Ole Miss, Feb. 22, 2011 in Columbia
Attempted 25 or more field goals:	South Carolina: Devan Downey, 25, at Kentucky, Feb. 25, 2010 in Lexington, Ky.
	Opponent: Kemmy Burgess (Alaska-Anchorage), 26, Nov. 24, 2005 in Anchorage, AK
Dished 10 or more assists:	South Carolina: Devan Downey, 11, vs. LSU, March 13, 2008 in Atlanta, Ga.
	Opponent: 14, Kendall Marshall, North Carolina, Nov. 25, 2011, in Las Vegas, Nevada
Swiped 5 or more steals:	South Carolina: Brenton Williams, 5, vs. Western Carolina, Nov. 11, 2011 in Columbia
	Opponent: 6, Kendall Marshall, North Carolina, Nov. 25, 2011 in Las Vegas, Nevada
Blocked 5 or more shots:	South Carolina: Damontre Harris, 5, vs. Georgia, Feb. 15, 2012 in Columbia, S.C.
	Opponent: Anthony Davis (Kentucky), 8, Feb. 4, 2012, in Columbia, S.C.
Made 5 or more 3-point field goals:	South Carolina: Bruce Ellington (5) vs. Wofford, Dec. 28, 2011 in Columbia, S.C.
All and All an	Opponent: Maurice Jones (7) Southern Cal, Nov. 26, 2011 in Las Vegas, Nevada
Attempted 8 or more 3-point field goals:	South Carolina: Damien Leonard (8), vs. Arkansas, Feb. 11, 2012 in Fayetteville, Ark.
Made 40 an many five thousand	Opponent: Kenny Boynton (8), Florida, Feb. 2, 2012 in Gainesville, Fla.
Made 10 or more free throws:	South Carolina: Malik Cooke, 10, vs. Miss Valley State, Nov. 22, 2011 in Columbia, S.C.
Attempted 15 or more free through	Opponent: Gerard Coleman (10), Providence, Dec. 1, 2011 in Columbia, S.C. South Carolina: Mike Boynton (19) vs. Arkansas, March 11, 2004 in Atlanta, Ga.
Attempted 15 or more free throws:	Opponent: Amu Saaka (Furman), 14, Dec. 22, 2010 in Greenville, S.C.
Played all 40 minutes of regulations	South Carolina: Devan Downey, 40, vs. Tennessee, March 14, 2008 in Atlanta, Ga.
Played all 40 minutes of regulation:	Opponent: Brad Loesing & Kevin Giltner, Wofford, Dec. 28, 2011 in Columbia, S.C.
A player hit a last-second shot to win a game:	South Carolina: Bruce Ellington vs. Alabama (Jan. 25, 2012) in Columbia, S.C.
A player lift a last second shot to will a game.	Opponent: Chandler Parsons (Florida), Jan. 23, 2010 in Gainesville, Fla.
A player had a double-double:	South Carolina: Damontre Harris (11 points, 10 rebounds) vs. Vanderbilt, Jan. 10, 2012 in Columbia, S.C.
7. player flad a dealer dealer.	Opponent: Bradley Beal (17 points, 11 rebounds), Florida, Feb. 2, 2012 in Gainesville, Fla.
Two or more players had a double-double:	South Carolina: Dominique Archie (12 points, 10 rebounds) &
	Mike Holmes (14 points, 13 rebounds) vs. Winthrop, Nov. 16, 2008 in Columbia
Opponent: Renardo Sidney (13 points.	12 rebounds), Kodi Augustus (15 points, 10 rebounds), Mississippi State, March 5, 2011 in Starkville, Miss.
A player had a triple-double:	South Carolina: Sam Muldrow (16 points, 14 rebounds, 10 blocks) vs. Vanderbilt, Jan. 8, 2011 in Columbia
	arolina history (Chuck Eidson (25 points, 10 rebounds, 10 assists, vs. SC State, Nov. 29, 2002 in Columbia)
•	onent: Daniel Hackett (Southern California - 22 points, 10 rebounds, 10 assists), Nov. 17, 2007 in Columbia
Scored 30 or more points in back-to-back games:	South Carolina: Devan Downey, 30 vs. Kentucky (Jan. 26, 2010) in Columbia
	33 vs. Georgia (Jan. 30, 2010) in Columbia
Scored 25 or more points in back-to-back games:	South Carolina: Devan Downey, 33 vs. Georgia (Jan. 30, 2010) in Columbia
	26 at Tennessee (Feb. 6, 2010) in Knoxville, Tenn.
	, , , , , , , , , , , , , , , , ,

THE LAST TIME A TEAM...

Scored 100 or more points:	South Carolina: 103 vs. The Citadel (Nov. 12, 2007) in Columbia
	Opponent: 107, Vanderbilt (Feb. 17, 1996) in Nashville, Tenn.
Scored 50 points or less:	South Carolina: 48 at Georgia, Feb. 26, 2011 in Athens, Ga.
Occupation and the best of the second	Opponent: 45, Wofford, Dec. 28, 2011 in Columbia, S.C.
Scored 50 points in a half:	South Carolina: 51 (2nd half; Nov. 12, 2010) vs. Elon in Columbia
Failed to seem OF points in a helf.	Opponent: 52 (1st half), Kentucky, Feb. 4, 2012, in Columbia, S.C.
Failed to score 25 points in a half:	South Carolina: 24 (2nd half) at Auburn, Jan. 21, 2012 in Auburn, Ala.
Collected 50 or more rebounds:	Opponent: 24 (1st half), Auburn, Jan. 21, 2012, in Auburn, Ala.
Collected 50 or more rebounds:	South Carolina: 53 vs. WKU, Nov. 27, 2010 in Bowling Green, Ky.
Shot 60% or better from the field:	Opponent: 52, WKU, Nov. 27, 2010 in Bowling Green, Ky. South Carolina: 60.8% (31-51) at Western Carolina (Nov. 18, 2005) in Cullowhee, N.C.
Shot 60% of better from the field.	
Shot 50% or better from the field:	Opponent: 61.1% (33-54), Vanderbilt (Jan. 16, 2010) in Columbia South Carolina: 50.0% (28-56) vs. SC State, Jan. 3, 2012 in Columbia, S.C.
Shot 50 % of better from the field.	Opponent: 50.8 (30-59), Arkansas, Feb. 11, 2012 in Fayetteville, Ark.
Shot less than 30% from the field:	South Carolina: 29.9% (20-67) vs. Ole Miss, March 10, 2011 in Atlanta, Ga.
Shot less than 30 % from the netd.	Opponent: 25.9% (15-58), USC Upstate (Nov. 23, 2010) in Columbia
Shot 50% or better from 3-point range (at least 10 attempts):	South Carolina: 55.0% (11-20) vs. Wofford, Dec. 28, 2011
Shot 30 % of better from 3-point range (at least 10 attempts).	Opponent: 50.0% (10-20), Tennessee, Feb. 8, 2012 in Knoxville, Tenn.
Shot 20% or less from 3-point range (at least 10 attempts):	South Carolina: 20.0% (5-25), at Arkansas, Feb. 11, 2012 in Fayetteville, Ark.
Shot 20 % of less from 5-point range (at least to attempts).	Opponent: 20.0% (3-15), SC State, Jan. 3, 2012 in Columbia, S.C.
Dished 20 or more assists:	South Carolina: 23 vs. Elon (Nov. 12, 2010) in Columbia
District 20 of more assists.	Opponent: 22, vs. North Carolina, Nov. 25, 2011 in Las Vegas, Nevada
Made 35 or more shots:	South Carolina: 35 vs. Elon (Nov. 19, 2010) in Columbia
made 60 of filolo sticks.	Opponent: 35, Tennessee (March 5, 2009) in Columbia
Attempted 80 or more shots:	South Carolina: 83 vs. WKU (Nov. 27, 2010) in Bowling Green, Ky.
And the second s	Opponent: 83, LSU (Feb. 10, 1996) in Columbia
Attempted 70 or more shots:	South Carolina: 72, vs. Providence, Dec. 1, 2011 in Columbia
	Opponent: 79, WKU (Nov. 27, 2010) in Bowling Green, Ky.
Made 10 or more 3-pointers:	South Carolina: 11, vs. SC State, Jan. 3, 2012 in Columbia, S.C.
·	Opponent: 10, Tennessee, Feb. 8, 2012 in Knoxville, Tenn.
Did not make a 3-pointer:	South Carolina: 0, vs. Mississippi State (March 2, 2002) in Columbia
	Opponent: 0, Alabama (Jan. 12, 2011) in Tuscaloosa, Ala.
Attempted 30 or more 3-pointers:	South Carolina: 31 vs. Alabama, Jan. 25, 2012 in Columbia, S.C.
	Opponent: 32, Boston College (Jan. 1, 2011) in Columbia, S.C.
Attempted 25 or more 3-pointers:	South Carolina: 25, at Arkansas, Feb. 11, 2012 in Fayetteville, Ark.
	Opponent: 28, Florida, Feb. 2, 2012 in Gainesville, Fla.
Made 30 or more free throws:	South Carolina: 32 vs. Vanderbilt (Jan. 28, 2009) in Columbia
	Opponent: 31, Florida (Feb. 3, 2009) in Gainesville, Fla.
Attempted 40 or more free throws:	South Carolina: 44 vs. Georgia Southern (Nov. 16, 2009) in Columbia
	Opponent: 40, Florida (Feb. 3, 2009) in Gainesville, Fla.
Swiped 15 or more steals:	South Carolina: 15 vs. Vanderbilt (Jan. 16, 2010) in Columbia
	Opponent: 17, Indiana (Nov. 8, 1998) in Indianapolis, Ind.
Blocked 12 or more shots:	South Carolina: 12, vs. Vanderbilt, Jan. 8, 2011 in Columbia
	Opponent: 13, Syracuse (Jan. 21, 1999) in Syracuse, N.Y.
Blocked 8 or more shots:	South Carolina: 8, vs. Georgia, Feb. 15, 2012 in Columbia, S.C.
	Opponent: 10. Kentucky, Feb. 4, 2012, in Columbia, S.C.
Won by 30 or more points:	South Carolina: 35 vs. SC State (91-56), Jan. 4, 2011 in Columbia
Waltana	Opponent: 34, 86-52, Kentucky, Feb. 4, 2012, in Columbia, S.C.
Won by 20 or more points:	South Carolina: 28 vs. SC State, Jan. 3, 2012 in Columbia, S.C.
Bloods della service	Opponent: 34, 86-52, Kentucky, Feb. 4, 2012, in Columbia, S.C.
Played a single overtime game:	Win: 81-74 vs. Arkansas (81-74), Jan. 19, 2011 in Columbia
Dland a double constant of the	Loss: 82-80 vs. College of Charleston (Nov. 28, 2008) in Charleston, S.C.
Played a double overtime game:	Win: 87-85 vs. WKU (Nov. 27, 2010) in Bowling Green, Ky.
	Loss: 98-88 vs. Louisville (Feb. 20, 1988) in Columbia

South Carolina played a No. 1 Team in the country:	Win: 68-62 vs. Kentucky (Jan. 26, 2010) in Columbia
	Loss: 86-52 loss vs. No. 1/1 Kentucky, Feb. 4, 2012, in Columbia, S.C.
South Carolina played a top-5 opponent:	Win: 68-62 vs. No. 1/1 Kentucky (Jan. 26, 2010) in Columbia
	Loss: 86-52 loss vs. No. 1/1 Kentucky, Feb. 4, 2012, in Columbia, S.C.
South Carolina played a top-10 opponent:	Win: 68-62 vs. No. 1/1 Kentucky (Jan. 26, 2010) in Columbia
	Loss: 86-52 loss vs. No. 1/1 Kentucky, Feb. 4, 2012, in Columbia, S.C.
South Carolina played a top-25 opponent:	Win: 83-75 (OT) win over No. 22/24 Vanderbilt, Jan. 8, 2011 in Columbia
	Loss: 86-52 loss vs. No. 1/1 Kentucky, Feb. 4, 2012, in Columbia, S.C.
South Carolina defeated a ranked opponent:	Home: 83-75 vs. No. 22/24 Vanderbilt (Jan. 8, 2011) in Columbia
	Away: 77-73 at No. 13/19 Vanderbilt (March 6, 2010) in Nashville, Tenn.
	SEC Home: 83-75 vs. No. 22/24 Vanderbilt (Jan. 8, 2011) in Columbia
	SEC Away: 77-73 at No. 13/19 Vanderbilt (March 6, 2010) in Nashville, Tenn.
	Non-conference away: 85-84 at No. 19/20 Baylor (Jan. 2, 2009) in Waco, Texas
A South Carolina win opened up the season:	Home: 75-50 win over Western Carolina (Nov. 11, 2011) in Columbia
A could carolina will opened up the couldn't	Away: 81-63 win at Western Carolina (Nov. 12, 2005) in Cullowhee, N.C.
	Neutral: 74-61 win vs. Chaminade (Nov. 19, 2001) in Maui, Hawaii (Maui Invite)
South Carolina opened up SEC play:	Home: 83-75 win vs. No. 22/24 Vanderbilt (Jan. 8, 2011) in Columbia
	Away: 79-64 loss vs. No. 2/2 Kentucky (Jan. 7, 2012) in Lexington, Ky.

2011-12 South Carolina Basketball South Carolina Combined Team Statistics (as of Feb 15, 2012) All games

RECORD:	OVERALL	HOME	AWAY	NEUTRAL
ALL GAMES	10-15	9-6	1-7	0-2
CONFERENCE	2-9	2-3	0-6	0-0
NON-CONFERENCE	8-6	7-3	1-1	0-2

					Total		3-Poir	nt	F-Thro	w		Rebou	ınds									
##	Player	qp-qs	min	avg	fg-fga	fg%		3fg%	ft-fta	ft%	off	def	tot	avg	pf	da	а	to	blk	stl	pts	avg
15	COOKE, Malik	25-25	787	31.5	101-245	.412	18-63		84-104	.808	52	69	121	4.8	58	1	44	58	23	45	304	12.2
23	ELLINGTON, Bruce	18-9	496	27.6	71-196	.362	29-85	.341	16-23	.696	12	26	38	2.1	36	0	50	38	1	10	187	10.4
13	GILL, Anthony	25-22	627	25.1	70-154	.455	10-25	.400	48-72	.667	47	74	121	4.8	62	2	31	45	7	12	198	7.9
24	HARRIS, Damontre	25-25	643	25.7	69-128	.539	0-0	.000	36-45	.800	58	79	137	5.5	66	1	10	27	59	24	174	7.0
32	LEONARD, Damien	25-14	479	19.2	55-174	.316	43-130	.331	13-21	.619	8	21	29	1.2	34	0	12	32	2	11	166	6.6
01	WILLIAMS, Brenton	17-0	239	14.1	32-86	.372	18-52	.346	21-26	.808	3	10	13	8.0	18	1	9	16	2	11	103	6.1
33	SLAWSON, RJ	25-3	458	18.3	48-103	.466	11-35	.314	20-32	.625	41	58	99	4.0	67	1	14	24	17	19	127	5.1
05	SMITH, Eric	22-13	363	16.5	40-94	.426	20-48	.417	7-14	.500	3	19	22	1.0	24	1	32	33	0	10	107	4.9
30	JACKSON, Lakeem	25-12	463	18.5	42-83	.506	0-2	.000	10-28	.357	30	44	74	3.0	31	1	39	31	3	20	94	3.8
02	RICHARDSON, Brian	21-2	279	13.3	27-90	.300	13-56	.232	4-5	.800	8	16	24	1.1	26	0	10	14	1	6	71	3.4
12	PHILLIPS, Shane	1-0	2	2.0	0-3	.000	0-2	.000	1-2	.500	0	0	0	0.0	0	0	0	1	0	0	1	1.0
45	GEATHERS, Carlton	23-0	164	7.1	8-19	.421	0-0	.000	6-8	.750	12	24	36	1.6	18	0	1	4	13	4	22	1.0
	Team										45	33	78					4				
	Total	25	5000		563-1375	.409	162-498	.325	266-380	.700	319	473	792	31.7	440	8	252	327	128	172	1554	62.2
	Opponents	25	5000		563-1263	.446	169-436	.388	321-472	.680	289	530	819	32.8	392	-	339	353	102	150	1616	64.6

TEAM STATISTICS	SC	OPP
SCORING	1554	1616
Points per game	62.2	64.6
Scoring margin	-2.5	-
FIELD ĞOALŠ-ATT	563-1375	563-1263
Field goal pct	.409	.446
3 POINT FG-ATT	162-498	169-436
3-point FG pct	.325	.388
3-pt FG made per game	6.5	6.8
FREE THROWS-ATT	266-380	321-472
Free throw pct	.700	.680
F-Throws made per game	10.6	12.8
REBOUNDS	792	819
Rebounds per game	31.7	32.8
Rebounding margin	-1.1	-
ASSISTS	252	339
Assists per game	10.1	13.6
TURNOVERS	327	353
Turnovers per game	13.1	14.1
Turnover margin	+1.0	-
Assist/turnover ratio	0.8	1.0
STEALS	172	150
Steals per game	6.9	6.0
BLOCKS	128	102
Blocks per game	5.1	4.1
ATTENDANCE	134352	97023
Home games-Avg/Game	15-8957	8-11207
Neutral site-Avg/Game	-	2-3682

Score by Periods	1st	2nd	Totals
South Carolina	700	854	1554
Opponents	775	841	1616

	Б.			•	
_	Date	Opponent		Score	Att.
	11/11/11	WESTERN CAROLINA	W	75-50	9330
	11/15/11	at Elon	L	53-58	1589
ļ	11/20/11	TENNESSEE STATE	L	63-64	9045
ļ	11/22/11	MISS. VALLEY STATE	W	61-57	6723
&	11/25/11	vs NC	L	62-87	5567
&	11/26/11	vs Southern Cal	L	60-63	1798
٨	12/1/11	PROVIDENCE COLLEGE	L	67-76	7476
	12/4/11	at Clemson	W	58-55	7238
	12/13/11	PRESBYTERIAN	W	66-58	7003
	12/17/11	OHIO STATE	L	66-74	13654
	12/21/11	SE LOUISIANA	W	62-43	7972
	12/28/11	WOFFORD	W	57-45	8152
	12/31/11	USC UPSTATE	W	72-66	6876
	1/3/12	SC STATE	W	79-51	6557
*	01/07/12	at Kentucky	L	64-79	24219
*	1/10/12	VANDERBÍLT	L	57-67	8353
*	1/14/12	FLORIDA	L	65-79	11308
*	01/21/12	at Auburn	L	52-63	8329
*	1/25/12	ALABAMA	W	56-54	7807
*	01/28/12	at Ole Miss	L	62-66	7396
*	2/2/12	at Florida	L	66-74	10003
*	2/4/12	KENTUCKY	L	52-86	16527
*	02/08/12	at Tennessee	L	57-69	14784
*	02-11-12	at Arkansas	L	65-76	16100
*	2/15/12	GEORGIA	W	57-56	7569
	<u> </u>			2. 00	. 007

^{! =} Continental Tire Las Vegas Invitational (Columbia, S.C.) & = Continental Tire Las Vegas Invitational (Las Vegas, Nev.) ^ = Big East/SEC Challenge (Columbia, S.C.) * = Conference game

2011-12 South Carolina Basketball South Carolina Combined Team Statistics (as of Feb 15, 2012) Conference games

RECORD:	OVERALL	HOME	AWAY	NEUTRAL
ALL GAMES	2-9	2-3	0-6	0-0
CONFERENCE	2-9	2-3	0-6	0-0
NON-CONFERENCE	0-0	0-0	0-0	0-0

					Total		3-Poi	nt	F-Thro	W		Rebou	ınds									
##	Player	gp-gs	min	avg	fg-fga	fg%	3fg-fga	3fg%	ft-fta	ft%	off	def	tot	avg	pf	dq	a	to	blk	stl	pts	avg
23	ELLINGTON, Bruce	11-9	339	30.8	48-136	.353	17-57	.298	8-13	.615	9	18	27	2.5	21	0	40	27	0	8	121	11.0
15	COOKE, Malik	11-11	361	32.8	43-116	.371	7-31	.226	28-34	.824	23	31	54	4.9	28	0	16	32	9	17	121	11.0
24	HARRIS, Damontre	11-11	310	28.2	37-59	.627	0-0	.000	20-24	.833	33	34	67	6.1	33	1	2	15	29	13	94	8.5
13	GILL, Anthony	11-8	293	26.6	28-74	.378	4-16	.250	20-32	.625	22	28	50	4.5	29	1	10	18	2	6	80	7.3
01	WILLIAMS, Brenton	10-0	159	15.9	23-59	.390	15-39	.385	9-12	.750	3	7	10	1.0	15	1	5	9	2	4	70	7.0
32	LEONARD, Damien	11-7	210	19.1	24-74	.324	18-54	.333	3-5	.600	3	7	10	0.9	13	0	6	12	1	4	69	6.3
33	SLAWSON, RJ	11-3	184	16.7	16-35	.457	3-13	.231	6-9	.667	17	18	35	3.2	28	0	3	11	4	8	41	3.7
02	RICHARDSON, Brian	7-2	69	9.9	7-21	.333	4-13	.308	2-2	1.000	2	2	4	0.6	8	0	1	3	0	1	20	2.9
30	JACKSON, Lakeem	11-2	148	13.5	9-27	.333	0-0	.000	2-6	.333	10	13	23	2.1	10	0	9	7	0	7	20	1.8
05	SMITH, Eric	8-2	71	8.9	4-19	.211	2-8	.250	2-2	1.000	0	5	5	0.6	2	0	7	6	0	2	12	1.5
45	GEATHERS, Carlton	9-0	56	6.2	1-4	.250	0-0	.000	3-4	.750	3	4	7	8.0	3	0	0	1	3	4	5	0.6
	Team										20	14	34					2				
	Total	11	2200		240-624	.385	70-231	.303	103-143	.720	145	181	326	29.6	190	3	99	143	50	74	653	59.4
	Opponents	11	2200		267-559	.478	80-198	.404	155-212	.731	127	246	373	33.9	158	-	164	150	56	68	769	69.9

TEAM STATISTICS	SC	OPP
SCORING	653	769
Points per game	59.4	69.9
Scoring margin	-10.5	-
FIELD GOALS-ATT	240-624	267-559
Field goal pct	.385	.478
3 POINT FG-ATT	70-231	80-198
3-point FG pct	.303	.404
3-pt FG made per game	6.4	7.3
FREE THROWS-ATT	103-143	155-212
Free throw pct	.720	.731
F-Throws made per game	9.4	14.1
REBOUNDS	326	373
Rebounds per game	29.6	33.9
Rebounding margin	-4.3	-
ASSISTS	99	164
Assists per game	9.0	14.9
TURNOVERS	143	150
Turnovers per game	13.0	13.6
Turnover margin	+0.6	-
Assist/turnover ratio	0.7	1.1
STEALS	74	68
Steals per game	6.7	6.2
BLOCKS	50	56
Blocks per game	4.5	5.1
ATTENDANCE	51564	80831
Home games-Avg/Game	5-10313	6-13472
Neutral site-Avg/Game	-	0-0

Score by Periods	1st	2nd	Totals
South Carolina	289	364	653
Opponents	368	401	769

	Date	Opponent		Score	Att.
*	01/07/12	at Kentucky	L	64-79	24219
*	1/10/12	VANDERBILT	L	57-67	8353
*	1/14/12	FLORIDA	L	65-79	11308
*	01/21/12	at Auburn	L	52-63	8329
*	1/25/12	ALABAMA	W	56-54	7807
*	01/28/12	at Ole Miss	L	62-66	7396
*	2/2/12	at Florida	L	66-74	10003
*	2/4/12	KENTUCKY	L	52-86	16527
*	02/08/12	at Tennessee	L	57-69	14784
*	02-11-12	at Arkansas	L	65-76	16100
*	2/15/12	GEORGIA	W	57-56	7569

^{! =} Continental Tire Las Vegas Invitational (Columbia, S.C.) & = Continental Tire Las Vegas Invitational (Las Vegas, Nev.) ^ = Big East/SEC Challenge (Columbia, S.C.) * = Conference game

2011-12 South Carolina Basketball South Carolina Team Game-by-Game Comparison (as of Feb 17, 2012) All games

Opponent	1st 2nd	Score	Mar	Total FG	FG Pct	3-Pointers	3FG Pct	Free Throws	FT Pct	Rebo	unds	Assist	T/Over	Block	Steal	Fouls
WESTERN CAROLINA	35/25 40/25	75-50	+25	30-59/17-47	.508/.362	5-12/6-18	.417/.333	10-17/10-16	.588/.625	37/29	+8	14/10	12/19	5/4	11/8	14/17
Elon	23/34 30/24	53-58	(5)	20-64/16-40	.313/.400	3-27/6-16	.111/.375	10-17/20-28	.588/.714	40/38	+2	6/9	7/14	2/3	9/1	24/18
TENNESSEE STATE	19/33 44/31	63-64	(1)	22-55/21-47	.400/.447	7-26/10-22	.269/.455	12-20/12-21	.600/.571	33/28	+5	13/15	16/13	7/1	5/9	21/23
MISS. VALLEY STATE	30/26 31/31	61-57	+4	19-48/20-49	.396/.408	6-18/7-17	.333/.412	17-25/10-16	.680/.625	36/30	+6	9/12	13/14	7/5	7/8	17/24
NC	32/45 30/42	62-87	(25)	23-55/31-67	.418/.463	9-23/8-16	.391/.500	7-12/17-30	.583/.567	43/35	+8	12/22	25/10	7/3	5/11	25/15
Southern Cal	26/30 34/33	60-63	(3)	22-42/24-48	.524/.500	8-17/7-11	.471/.636	8-8/8-12	1000/.667	18/28	(10)	10/7	13/10	4/1	4/6	16/13
PROVIDENCE COLLEGE	27/34 40/42	67-76	(9)	26-72/24-50	.361/.480	6-30/6-11	.200/.545	9-10/22-27	.900/.815	40/34	+6	9/16	13/15	7/10	9/4	19/10
Clemson	28/35 30/20	58-55	+3	21-50/19-50	.420/.380	5-15/5-18	.333/.278	11-17/12-16	.647/.750	33/33	-	8/13	8/11	5/1	6/3	16/15
PRESBYTERIAN	19/25 47/33	66-58	+8	26-56/21-45	.464/.467	5-11/7-18	.455/.389	9-11/9-13	.818/.692	33/24	+9	14/13	13/18	7/2	7/3	15/13
OHIO STATE	33/29 33/45	66-74	(8)	23-49/27-53	.469/.509	6-16/5-15	.375/.333	14-18/15-20	.778/.750	20/33	(13)	9/16	14/13	4/3	3/7	18/19
SE LOUISIANA	25/16 37/27	62-43	+19	20-55/15-43	.364/.349	6-18/6-22	.333/.273	16-24/7-13	.667/.538	34/35	(1)	9/9	10/26	4/5	11/3	18/17
WOFFORD	29/21 28/24	57-45	+12	20-45/18-50	.444/.360	11-20/5-19	.550/.263	6-10/4-10	.600/.400	26/34	(8)	14/10	13/15	7/1	6/4	9/13
USC UPSTATE	40/31 32/35	72-66	+6	23-45/25-63	.511/.397	4-11/8-20	.364/.400	22-32/8-15	.688/.533	37/31	+6	9/12	14/8	6/2	4/10	18/24
SC STATE	45/23 34/28	79-51	+28	28-56/18-52	.500/.346	11-23/3-15	.478/.200	12-16/12-23	.750/.522	36/34	+2	17/11	13/17	6/5	11/5	20/13
Kentucky	18/34 46/45	64-79	(15)	25-64/29-49	.391/.592	6-22/5-11	.273/.455	8-10/16-22	.800/.727	32/30	+2	10/13	12/15	3/8	8/4	18/11
VANDERBILT	12/22 45/45	57-67	(10)	22-53/23-40	.415/.575	4-13/13-22	.308/.591	9-11/8-8	.818/1000	21/27	(6)	4/19	9/18	2/2	9/4	11/15
FLORIDA	41/40 24/39	65-79	(14)	23-55/25-47	.418/.532	9-24/12-24	.375/.500	10-14/17-21	.714/.810	30/25	+5	7/19	12/10	1/3	4/4	22/17
Auburn	28/24 24/39	52-63	(11)	20-49/22-50	.408/.440	6-18/7-18	.333/.389	6-8/12-18	.750/.667	29/28	+1	8/14	23/14	7/6	10/7	15/13
ALABAMA	27/29 29/25	56-54	+2	22-68/21-49	.324/.429	5-31/4-18	.161/.222	7-9/8-12	.778/.667	37/39	(2)	8/11	9/15	4/6	6/4	10/14
Ole Miss	28/31 34/35	62-66	(4)	24-60/24-49	.400/.490	8-21/5-13	.381/.385	6-7/13-24	.857/.542	28/38	(10)	15/15	13/18	2/6	12/11	17/12
Florida	28/37 38/37	66-74	(8)	25-56/22-59	.446/.373	6-21/7-28	.286/.250	10-14/23-32	.714/.719	30/42	(12)	8/12	15/13	7/3	4/6	28/11
KENTUCKY	25/52 27/34	52-86	(34)	18-59/32-62	.305/.516	9-20/6-14	.450/.429	7-15/16-21	.467/.762	30/41	(11)	10/17	8/3	9/11	0/6	16/13
Tennessee	27/35 30/34	57-69	(12)	19-56/19-38	.339/.500	7-16/10-20	.438/.500	12-19/21-26	.632/.808	30/34	(4)	12/14	7/14	2/4	4/4	21/18
Arkansas	27/38 38/38	65-76	(11)	23-55/30-59	.418/.508	5-25/5-13	.200/.385	14-21/11-14	.667/.786	30/32	(2)	7/16	21/17	5/5	9/13	18/18
GEORGIA	28/26 29/30	57-56	+1	19-49/20-57	.388/.351	5-20/6-17	.250/.353	14-15/10-14	.933/.714	29/37	(8)	10/14	14/13	8/2	8/5	14/16

Note: Game totals are displayed in the format TEAM/OPPONENT for each category

2011-12 South Carolina Basketball South Carolina Category Leaders (as of Feb 17, 2012) All games

Points	G	Pts	Pts/G	Scoring Average	G	Pts	Avg/G
COOKE, Malik	25	304	12.2	COOKE, Malik	25	304	12.2
GILL, Anthony	25	198	7.9	ELLINGTON, Bruce	18	187	10.4
ELLINGTON, Bruce	18	187	10.4	GILL, Anthony	25	198	7.9
HARRIS, Damontre	25	174	7.0	HARRIS, Damontre	25	174	7.0
LEONARD, Damien	25	166	6.6	LEONARD, Damien	25	166	6.6
SLAWSON, RJ	25	127	5.1	WILLIAMS, Brenton	17	103	6.1
SMITH, Eric	22	107	4.9	SLAWSON, RJ	25	127	5.1
WILLIAMS, Brenton	17	103	6.1	SMITH, Eric	22	107	4.9
JACKSON, Lakeem	25	94	3.8	JACKSON, Lakeem	25	94	3.8
RICHARDSON, Brian	21	71	3.4	RICHARDSON, Brian	21	71	3.4
GEATHERS, Carlton	23	22	1.0	PHILLIPS, Shane	1	1	1.0
PHILLIPS, Shane	1	1	1.0	GEATHERS, Carlton	23	22	1.0
FG Percentage	FG	Att	Pct	Field Goal Attempts	G	Att	Att/G
HARRIS, Damontre	69	128	.539	COOKE, Malik	25	245	9.8
JACKSON, Lakeem	42	83	.506	ELLINGTON, Bruce	18	196	10.9
SLAWSON, RJ	48	103	.466	LEONARD, Damien	25	174	7.0
GILL, Anthony	70	154	.455	GILL, Anthony	25	154	6.2
SMITH, Eric	40	94	.426	HARRIS, Damontre	25	128	5.1
GEATHERS, Carlton	8	19	.420	HARRIS, Damontie	23	120	5.1
COOKE, Malik	101	245	.412	Field Goals Made	G	Made	Made/G
WILLIAMS, Brenton	32	86	.372	COOKE, Malik	25	101	4.0
ELLINGTON, Bruce	71	196	.362	ELLINGTON, Bruce	18	71	3.9
LEONARD, Damien	55	174	.316	GILL, Anthony	25	70	2.8
RICHARDSON, Brian	27	90	.300	HARRIS, Damontre	25	69	2.8
PHILLIPS, Shane	0	3	.000	LEONARD, Damien	25	55	2.2
2 Daint Dansantons	250	A ++	Det	2 Daint FC Attangate	_	A ++	A ++ /C
3-Point Percentage	3FG	Att	Pct 417	3-Point FG Attempts	G	Att	Att/G
SMITH, Eric	20	48	.417	LEONARD, Damien	25	130	5.2
SMITH, Eric GILL, Anthony	20 10	48 25	.417 .400	LEONARD, Damien ELLINGTON, Bruce	25 18	130 85	5.2 4.7
SMITH, Eric GILL, Anthony WILLIAMS, Brenton	20 10 18	48 25 52	.417 .400 .346	LEONARD, Damien ELLINGTON, Bruce COOKE, Malik	25 18 25	130 85 63	5.2 4.7 2.5
SMITH, Eric GILL, Anthony WILLIAMS, Brenton ELLINGTON, Bruce	20 10 18 29	48 25 52 85	.417 .400 .346 .341	LEONARD, Damien ELLINGTON, Bruce COOKE, Malik RICHARDSON, Brian	25 18 25 21	130 85 63 56	5.2 4.7 2.5 2.7
SMITH, Eric GILL, Anthony WILLIAMS, Brenton ELLINGTON, Bruce LEONARD, Damien	20 10 18 29 43	48 25 52 85 130	.417 .400 .346 .341	LEONARD, Damien ELLINGTON, Bruce COOKE, Malik	25 18 25	130 85 63	5.2 4.7 2.5
SMITH, Eric GILL, Anthony WILLIAMS, Brenton ELLINGTON, Bruce LEONARD, Damien SLAWSON, RJ	20 10 18 29 43 11	48 25 52 85 130 35	.417 .400 .346 .341 .331	LEONARD, Damien ELLINGTON, Bruce COOKE, Malik RICHARDSON, Brian WILLIAMS, Brenton	25 18 25 21 17	130 85 63 56 52	5.2 4.7 2.5 2.7 3.1
SMITH, Eric GILL, Anthony WILLIAMS, Brenton ELLINGTON, Bruce LEONARD, Damien SLAWSON, RJ COOKE, Malik	20 10 18 29 43 11	48 25 52 85 130 35 63	.417 .400 .346 .341 .331 .314	LEONARD, Damien ELLINGTON, Bruce COOKE, Malik RICHARDSON, Brian WILLIAMS, Brenton 3-Point FG Made	25 18 25 21 17	130 85 63 56 52 Made	5.2 4.7 2.5 2.7 3.1 Made/G
SMITH, Eric GILL, Anthony WILLIAMS, Brenton ELLINGTON, Bruce LEONARD, Damien SLAWSON, RJ COOKE, Malik RICHARDSON, Brian	20 10 18 29 43 11 18 13	48 25 52 85 130 35 63 56	.417 .400 .346 .341 .331 .314 .286	LEONARD, Damien ELLINGTON, Bruce COOKE, Malik RICHARDSON, Brian WILLIAMS, Brenton 3-Point FG Made LEONARD, Damien	25 18 25 21 17 G	130 85 63 56 52 Made	5.2 4.7 2.5 2.7 3.1 Made/G 1.7
SMITH, Eric GILL, Anthony WILLIAMS, Brenton ELLINGTON, Bruce LEONARD, Damien SLAWSON, RJ COOKE, Malik RICHARDSON, Brian PHILLIPS, Shane	20 10 18 29 43 11 18 13	48 25 52 85 130 35 63 56	.417 .400 .346 .341 .331 .314 .286 .232	LEONARD, Damien ELLINGTON, Bruce COOKE, Malik RICHARDSON, Brian WILLIAMS, Brenton 3-Point FG Made LEONARD, Damien ELLINGTON, Bruce	25 18 25 21 17 G 25 18	130 85 63 56 52 Made 43 29	5.2 4.7 2.5 2.7 3.1 Made/G 1.7 1.6
SMITH, Eric GILL, Anthony WILLIAMS, Brenton ELLINGTON, Bruce LEONARD, Damien SLAWSON, RJ COOKE, Malik RICHARDSON, Brian	20 10 18 29 43 11 18 13	48 25 52 85 130 35 63 56	.417 .400 .346 .341 .331 .314 .286	LEONARD, Damien ELLINGTON, Bruce COOKE, Malik RICHARDSON, Brian WILLIAMS, Brenton 3-Point FG Made LEONARD, Damien ELLINGTON, Bruce SMITH, Eric	25 18 25 21 17 G 25 18 22	130 85 63 56 52 Made 43 29 20	5.2 4.7 2.5 2.7 3.1 Made/G 1.7 1.6 0.9
SMITH, Eric GILL, Anthony WILLIAMS, Brenton ELLINGTON, Bruce LEONARD, Damien SLAWSON, RJ COOKE, Malik RICHARDSON, Brian PHILLIPS, Shane	20 10 18 29 43 11 18 13	48 25 52 85 130 35 63 56	.417 .400 .346 .341 .331 .314 .286 .232	LEONARD, Damien ELLINGTON, Bruce COOKE, Malik RICHARDSON, Brian WILLIAMS, Brenton 3-Point FG Made LEONARD, Damien ELLINGTON, Bruce SMITH, Eric WILLIAMS, Brenton	25 18 25 21 17 G 25 18 22 17	130 85 63 56 52 Made 43 29 20 18	5.2 4.7 2.5 2.7 3.1 Made/G 1.7 1.6 0.9 1.1
SMITH, Eric GILL, Anthony WILLIAMS, Brenton ELLINGTON, Bruce LEONARD, Damien SLAWSON, RJ COOKE, Malik RICHARDSON, Brian PHILLIPS, Shane	20 10 18 29 43 11 18 13	48 25 52 85 130 35 63 56	.417 .400 .346 .341 .331 .314 .286 .232	LEONARD, Damien ELLINGTON, Bruce COOKE, Malik RICHARDSON, Brian WILLIAMS, Brenton 3-Point FG Made LEONARD, Damien ELLINGTON, Bruce SMITH, Eric	25 18 25 21 17 G 25 18 22	130 85 63 56 52 Made 43 29 20	5.2 4.7 2.5 2.7 3.1 Made/G 1.7 1.6 0.9
SMITH, Eric GILL, Anthony WILLIAMS, Brenton ELLINGTON, Bruce LEONARD, Damien SLAWSON, RJ COOKE, Malik RICHARDSON, Brian PHILLIPS, Shane	20 10 18 29 43 11 18 13	48 25 52 85 130 35 63 56 2 2	.417 .400 .346 .341 .331 .314 .286 .232 .000	LEONARD, Damien ELLINGTON, Bruce COOKE, Malik RICHARDSON, Brian WILLIAMS, Brenton 3-Point FG Made LEONARD, Damien ELLINGTON, Bruce SMITH, Eric WILLIAMS, Brenton COOKE, Malik Free Throw Attempts	25 18 25 21 17 G 25 18 22 17 25 G	130 85 63 56 52 <u>Made</u> 43 29 20 18 18 Att	5.2 4.7 2.5 2.7 3.1 Made/G 1.7 1.6 0.9 1.1
SMITH, Eric GILL, Anthony WILLIAMS, Brenton ELLINGTON, Bruce LEONARD, Damien SLAWSON, RJ COOKE, Malik RICHARDSON, Brian PHILLIPS, Shane JACKSON, Lakeem	20 10 18 29 43 11 18 13 0	48 25 52 85 130 35 63 56 2	.417 .400 .346 .341 .331 .314 .286 .232 .000	LEONARD, Damien ELLINGTON, Bruce COOKE, Malik RICHARDSON, Brian WILLIAMS, Brenton 3-Point FG Made LEONARD, Damien ELLINGTON, Bruce SMITH, Eric WILLIAMS, Brenton COOKE, Malik	25 18 25 21 17 G 25 18 22 17 25	130 85 63 56 52 Made 43 29 20 18 18	5.2 4.7 2.5 2.7 3.1 Made/G 1.7 1.6 0.9 1.1 0.7
SMITH, Eric GILL, Anthony WILLIAMS, Brenton ELLINGTON, Bruce LEONARD, Damien SLAWSON, RJ COOKE, Malik RICHARDSON, Brian PHILLIPS, Shane JACKSON, Lakeem	20 10 18 29 43 11 18 13 0	48 25 52 85 130 35 63 56 2 2	.417 .400 .346 .341 .331 .314 .286 .232 .000	LEONARD, Damien ELLINGTON, Bruce COOKE, Malik RICHARDSON, Brian WILLIAMS, Brenton 3-Point FG Made LEONARD, Damien ELLINGTON, Bruce SMITH, Eric WILLIAMS, Brenton COOKE, Malik Free Throw Attempts	25 18 25 21 17 G 25 18 22 17 25 G	130 85 63 56 52 <u>Made</u> 43 29 20 18 18 Att	5.2 4.7 2.5 2.7 3.1 Made/G 1.7 1.6 0.9 1.1 0.7
SMITH, Eric GILL, Anthony WILLIAMS, Brenton ELLINGTON, Bruce LEONARD, Damien SLAWSON, RJ COOKE, Malik RICHARDSON, Brian PHILLIPS, Shane JACKSON, Lakeem Free Throw Percent COOKE, Malik	20 10 18 29 43 11 18 13 0 0	48 25 52 85 130 35 63 56 2 2	.417 .400 .346 .341 .331 .314 .286 .232 .000 .000	LEONARD, Damien ELLINGTON, Bruce COOKE, Malik RICHARDSON, Brian WILLIAMS, Brenton 3-Point FG Made LEONARD, Damien ELLINGTON, Bruce SMITH, Eric WILLIAMS, Brenton COOKE, Malik Free Throw Attempts COOKE, Malik	25 18 25 21 17 G 25 18 22 17 25 G	130 85 63 56 52 Made 43 29 20 18 18 4tt	5.2 4.7 2.5 2.7 3.1 Made/G 1.7 1.6 0.9 1.1 0.7 Att/G 4.2
SMITH, Eric GILL, Anthony WILLIAMS, Brenton ELLINGTON, Bruce LEONARD, Damien SLAWSON, RJ COOKE, Malik RICHARDSON, Brian PHILLIPS, Shane JACKSON, Lakeem Free Throw Percent COOKE, Malik WILLIAMS, Brenton	20 10 18 29 43 11 18 13 0 0	48 25 52 85 130 35 63 56 2 2	.417 .400 .346 .341 .331 .314 .286 .232 .000 .000	LEONARD, Damien ELLINGTON, Bruce COOKE, Malik RICHARDSON, Brian WILLIAMS, Brenton 3-Point FG Made LEONARD, Damien ELLINGTON, Bruce SMITH, Eric WILLIAMS, Brenton COOKE, Malik Free Throw Attempts COOKE, Malik GILL, Anthony	25 18 25 21 17 G 25 18 22 17 25 G	130 85 63 56 52 Made 43 29 20 18 18 18 Att 104 72	5.2 4.7 2.5 2.7 3.1 Made/G 1.7 1.6 0.9 1.1 0.7 Att/G 4.2 2.9
SMITH, Eric GILL, Anthony WILLIAMS, Brenton ELLINGTON, Bruce LEONARD, Damien SLAWSON, RJ COOKE, Malik RICHARDSON, Brian PHILLIPS, Shane JACKSON, Lakeem Free Throw Percent COOKE, Malik WILLIAMS, Brenton RICHARDSON, Brian	20 10 18 29 43 11 18 13 0 0	48 25 52 85 130 35 63 56 2 2 2 Att 104 26 5	.417 .400 .346 .341 .331 .314 .286 .232 .000 .000	LEONARD, Damien ELLINGTON, Bruce COOKE, Malik RICHARDSON, Brian WILLIAMS, Brenton 3-Point FG Made LEONARD, Damien ELLINGTON, Bruce SMITH, Eric WILLIAMS, Brenton COOKE, Malik Free Throw Attempts COOKE, Malik GILL, Anthony HARRIS, Damontre	25 18 25 21 17 G 25 18 22 17 25 G 25 25 25	130 85 63 56 52 Made 43 29 20 18 18 18 Att 104 72 45	5.2 4.7 2.5 2.7 3.1 Made/G 1.7 1.6 0.9 1.1 0.7 Att/G 4.2 2.9 1.8
SMITH, Eric GILL, Anthony WILLIAMS, Brenton ELLINGTON, Bruce LEONARD, Damien SLAWSON, RJ COOKE, Malik RICHARDSON, Brian PHILLIPS, Shane JACKSON, Lakeem Free Throw Percent COOKE, Malik WILLIAMS, Brenton RICHARDSON, Brian HARRIS, Damontre	20 10 18 29 43 11 18 13 0 0	48 25 52 85 130 35 63 56 2 2 2 Att 104 26 5 45	.417 .400 .346 .341 .331 .314 .286 .232 .000 .000	LEONARD, Damien ELLINGTON, Bruce COOKE, Malik RICHARDSON, Brian WILLIAMS, Brenton 3-Point FG Made LEONARD, Damien ELLINGTON, Bruce SMITH, Eric WILLIAMS, Brenton COOKE, Malik Free Throw Attempts COOKE, Malik GILL, Anthony HARRIS, Damontre SLAWSON, RJ	25 18 25 21 17 G 25 18 22 17 25 G 25 25 25 25	130 85 63 56 52 Made 43 29 20 18 18 18 Att 104 72 45 32	5.2 4.7 2.5 2.7 3.1 Made/G 1.7 1.6 0.9 1.1 0.7 Att/G 4.2 2.9 1.8 1.3
SMITH, Eric GILL, Anthony WILLIAMS, Brenton ELLINGTON, Bruce LEONARD, Damien SLAWSON, RJ COOKE, Malik RICHARDSON, Brian PHILLIPS, Shane JACKSON, Lakeem Free Throw Percent COOKE, Malik WILLIAMS, Brenton RICHARDSON, Brian HARRIS, Damontre GEATHERS, Carlton	20 10 18 29 43 11 18 13 0 0 0 FG 84 21 4 36 6	48 25 52 85 130 35 63 56 2 2 2 Att 104 26 5 45 8	.417 .400 .346 .341 .331 .314 .286 .232 .000 .000	LEONARD, Damien ELLINGTON, Bruce COOKE, Malik RICHARDSON, Brian WILLIAMS, Brenton 3-Point FG Made LEONARD, Damien ELLINGTON, Bruce SMITH, Eric WILLIAMS, Brenton COOKE, Malik Free Throw Attempts COOKE, Malik GILL, Anthony HARRIS, Damontre SLAWSON, RJ	25 18 25 21 17 G 25 18 22 17 25 G 25 25 25 25	130 85 63 56 52 Made 43 29 20 18 18 14 72 45 32 28	5.2 4.7 2.5 2.7 3.1 Made/G 1.7 1.6 0.9 1.1 0.7 Att/G 4.2 2.9 1.8 1.3
SMITH, Eric GILL, Anthony WILLIAMS, Brenton ELLINGTON, Bruce LEONARD, Damien SLAWSON, RJ COOKE, Malik RICHARDSON, Brian PHILLIPS, Shane JACKSON, Lakeem Free Throw Percent COOKE, Malik WILLIAMS, Brenton RICHARDSON, Brian HARRIS, Damontre GEATHERS, Carlton ELLINGTON, Bruce	20 10 18 29 43 11 18 13 0 0 0 FG 84 21 4 36 6 16	48 25 52 85 130 35 63 56 2 2 2 Att 104 26 5 45 8 23	.417 .400 .346 .341 .331 .314 .286 .232 .000 .000 .000	LEONARD, Damien ELLINGTON, Bruce COOKE, Malik RICHARDSON, Brian WILLIAMS, Brenton 3-Point FG Made LEONARD, Damien ELLINGTON, Bruce SMITH, Eric WILLIAMS, Brenton COOKE, Malik Free Throw Attempts COOKE, Malik GILL, Anthony HARRIS, Damontre SLAWSON, RJ JACKSON, Lakeem	25 18 25 21 17 G 25 18 22 17 25 G 25 25 25 25 25	130 85 63 56 52 Made 43 29 20 18 18 14 72 45 32 28	5.2 4.7 2.5 2.7 3.1 Made/G 1.7 1.6 0.9 1.1 0.7 Att/G 4.2 2.9 1.8 1.3 1.1
SMITH, Eric GILL, Anthony WILLIAMS, Brenton ELLINGTON, Bruce LEONARD, Damien SLAWSON, RJ COOKE, Malik RICHARDSON, Brian PHILLIPS, Shane JACKSON, Lakeem Free Throw Percent COOKE, Malik WILLIAMS, Brenton RICHARDSON, Brian HARRIS, Damontre GEATHERS, Carlton ELLINGTON, Bruce GILL, Anthony	20 10 18 29 43 11 18 13 0 0 0 FG 84 21 4 36 6 16 48	48 25 52 85 130 35 63 56 2 2 2 Att 104 26 5 45 8 23 72	.417 .400 .346 .341 .331 .314 .286 .232 .000 .000 .000	LEONARD, Damien ELLINGTON, Bruce COOKE, Malik RICHARDSON, Brian WILLIAMS, Brenton 3-Point FG Made LEONARD, Damien ELLINGTON, Bruce SMITH, Eric WILLIAMS, Brenton COOKE, Malik Free Throw Attempts COOKE, Malik GILL, Anthony HARRIS, Damontre SLAWSON, RJ JACKSON, Lakeem	25 18 25 21 17 G 25 18 22 17 25 G 25 25 25 25 25	130 85 63 56 52 Made 43 29 20 18 18 18 Att 104 72 45 32 28 Made	5.2 4.7 2.5 2.7 3.1 Made/G 1.7 1.6 0.9 1.1 0.7 Att/G 4.2 2.9 1.8 1.3 1.1
SMITH, Eric GILL, Anthony WILLIAMS, Brenton ELLINGTON, Bruce LEONARD, Damien SLAWSON, RJ COOKE, Malik RICHARDSON, Brian PHILLIPS, Shane JACKSON, Lakeem Free Throw Percent COOKE, Malik WILLIAMS, Brenton RICHARDSON, Brian HARRIS, Damontre GEATHERS, Carlton ELLINGTON, Bruce GILL, Anthony SLAWSON, RJ LEONARD, Damien SMITH, Eric	20 10 18 29 43 11 18 13 0 0 0 FG 84 21 4 36 6 16 48 20	48 25 52 85 130 35 63 56 2 2 2 Att 104 26 5 45 8 23 72 32 21 14	.417 .400 .346 .341 .331 .314 .286 .232 .000 .000 .000 .000	LEONARD, Damien ELLINGTON, Bruce COOKE, Malik RICHARDSON, Brian WILLIAMS, Brenton 3-Point FG Made LEONARD, Damien ELLINGTON, Bruce SMITH, Eric WILLIAMS, Brenton COOKE, Malik Free Throw Attempts COOKE, Malik GILL, Anthony HARRIS, Damontre SLAWSON, RJ JACKSON, Lakeem Free Throws Made COOKE, Malik GILL, Anthony HARRIS, Damontre	25 18 25 21 17 6 25 18 22 17 25 25 25 25 25 25 25 25 25 25 25	130 85 63 56 52 Made 43 29 20 18 18 18 Att 104 72 45 32 28 Made 84 48 36	5.2 4.7 2.5 2.7 3.1 Made/G 1.7 1.6 0.9 1.1 0.7 Att/G 4.2 2.9 1.8 1.3 1.1
SMITH, Eric GILL, Anthony WILLIAMS, Brenton ELLINGTON, Bruce LEONARD, Damien SLAWSON, RJ COOKE, Malik RICHARDSON, Brian PHILLIPS, Shane JACKSON, Lakeem Free Throw Percent COOKE, Malik WILLIAMS, Brenton RICHARDSON, Brian HARRIS, Damontre GEATHERS, Carlton ELLINGTON, Bruce GILL, Anthony SLAWSON, RJ LEONARD, Damien	20 10 18 29 43 11 18 13 0 0 0 FG 84 21 4 36 6 16 48 20 13	48 25 52 85 130 35 63 56 2 2 2 Att 104 26 5 45 8 23 72 32 21	.417 .400 .346 .341 .331 .314 .286 .232 .000 .000 .000	LEONARD, Damien ELLINGTON, Bruce COOKE, Malik RICHARDSON, Brian WILLIAMS, Brenton 3-Point FG Made LEONARD, Damien ELLINGTON, Bruce SMITH, Eric WILLIAMS, Brenton COOKE, Malik Free Throw Attempts COOKE, Malik GILL, Anthony HARRIS, Damontre SLAWSON, RJ JACKSON, Lakeem Free Throws Made COOKE, Malik GILL, Anthony	25 18 25 21 17 G 25 18 22 17 25 25 25 25 25 25 25 25	130 85 63 56 52 Made 43 29 20 18 18 18 Att 104 72 45 32 28 Made	5.2 4.7 2.5 2.7 3.1 Made/G 1.7 1.6 0.9 1.1 0.7 Att/G 4.2 2.9 1.8 1.3 1.1 Made/G 3.4 1.9

2011-12 South Carolina Basketball South Carolina Category Leaders (as of Feb 17, 2012) All games

Rebounds	G	Reb	Reb/G	Assists	G	No.	Ast/G
HARRIS, Damontre	25	137	5.5	ELLINGTON, Bruce	18	50	2.8
GILL, Anthony	25	121	4.8	COOKE, Malik	25	44	1.8
COOKE, Malik	25	121	4.8	JACKSON, Lakeem	25	39	1.6
SLAWSON, RJ	25	99	4.0	SMITH, Eric	22	32	1.5
JACKSON, Lakeem	25	74	3.0	GILL, Anthony	25	31	1.2
Rebound Average	G	Reb	Avg/G	Steals	G	No.	StI/G
HARRIS, Damontre	25	137	5.5	COOKE, Malik	25	45	1.8
GILL, Anthony	25	121	4.8	HARRIS, Damontre	25	24	1.0
COOKE, Malik	25	121	4.8	JACKSON, Lakeem	25	20	0.8
SLAWSON, RJ	25	99	4.0	SLAWSON, RJ	25	19	0.8
JACKSON, Lakeem	25	74	3.0	GILL, Anthony	25	12	0.5
Offensive Rebounds	G	No.	Avg/G	Blocked Shots	G	No.	Blk/G
HARRIS, Damontre	25	58	2.3	HARRIS, Damontre	25	59	2.4
COOKE, Malik	25	52	2.1	COOKE, Malik	25	23	0.9
GILL, Anthony	25	47	1.9	SLAWSON, RJ	25	17	0.7
SLAWSON, RJ	25	41	1.6	GEATHERS, Carlton	23	13	0.6
JACKSON, Lakeem	25	30	1.2	GILL, Anthony	25	7	0.3
Defensive Rebounds	G	No.	Avg/G	Minutes	G	No.	Min/G
HARRIS, Damontre	25	79	3.2	COOKE, Malik	25	787	31.5
GILL, Anthony	25	74	3.0	HARRIS, Damontre	25	643	25.7
COOKE, Malik	25	69	2.8	GILL, Anthony	25	627	25.1
SLAWSON, RJ	25	58	2.3	ELLINGTON, Bruce	18	496	27.6
JACKSON, Lakeem	25	44	1.8	LEONARD, Damien	25	479	19.2
Fouls	G	No.	Per/G	Turnovers	G	No.	TO/G
SLAWSON, RJ	25	67	2.7	COOKE, Malik	25	58	2.3
HARRIS, Damontre	25	66	2.6	GILL, Anthony	25	45	1.8
GILL, Anthony	25	62	2.5	ELLINGTON, Bruce	18	38	2.1
COOKE, Malik	25	58	2.3	SMITH, Eric	22	33	1.5
ELLINGTON, Bruce	18	36	2.0	LEONARD, Damien	25	32	1.3
222			2.0			32	
Foulouts	G	No.					
GILL, Anthony	25	2					
HARRIS, Damontre	25	1					
COOKE, Malik	25	1					
WILLIAMS, Brenton	17	1					
SMITH, Eric	22	1					
JACKSON, Lakeem	25	1					
SLAWSON, RJ	25	1					

2011-12 South Carolina Basketball South Carolina Team High/Low Analysis (as of Feb 17, 2012) All games

South Carolina - TEAM GAME HIGHS

POINTS	79		SC STATE (1/3/12)
	75		WESTERN CAROLINA (11/11/11)
	72		USC UPSTATE (12/31/11)
	67		PROVIDENCE COLLEGE (12/1/11)
	66		at Florida (2/2/12)
	66		OHIO STATE (12/17/11)
	66		PRESBYTERIAN (12/13/11)
FIELD GOALS MADE	30		WESTERN CAROLINA (11/11/11)
	28		SC STATE (1/3/12)
FIELD GOAL ATTEMPTS	72		PROVIDENCE COLLEGE (12/1/11)
	68		ALABAMA (1/25/12)
FIELD GOAL PERCENTAGE	.524	(22-42)	vs Southern Cal (11/26/11)
	.511	(23-45)	USC UPSTATE (12/31/11)
3 PT FIELD GOALS MADE	11	,	SC STATE (1/3/12)
	11		WOFFORD (12/28/11)
3 PT FG ATTEMPTS	31		ALABAMA (1/25/12)
	30		PROVIDENCE COLLEGE (12/1/11)
3 PT FG PERCENTAGE	.550	(11-20)	WOFFORD (12/28/11)
	.478	(11-23)	SC STATE (1/3/12)
FREE THROWS MADE	22		USC UPSTATE (12/31/11)
	17		MISS. VALLEY STATE (11/22/11)
FREE THROW ATTEMPTS	32		USC UPSTATE (12/31/11)
	25		MISS. VALLEY STATE (11/22/11)
FREE THROW PERCENTAGE	1.000	(8-8)	vs Southern Cal (11/26/11)
	.933	(14-15)	GEORGIA (2/15/12)
REBOUNDS	43		vs NC (11/25/11)
	40		PROVIDENCE COLLEGE (12/1/11)
	40		at Elon (11/15/11)
ASSISTS	17		SC STATE (1/3/12)
	15		at Ole Miss (01/28/12)
STEALS	12		at Ole Miss (01/28/12)
	11		SC STATE (1/3/12)
	11		SE LOUISIANA (12/21/11)
	11		WESTERN CAROLINA (11/11/11)
BLOCKED SHOTS	9		KENTUCKY (2/4/12)
	8		GEORGIA (2/15/12)
TURNOVERS	25		vs NC (11/25/11)
	23		at Auburn (01/21/12)
FOULS	28		at Florida (2/2/12)
	25		vs NC (11/25/11)

2011-12 South Carolina Basketball South Carolina High/Low Analysis (as of Feb 17, 2012) All games

Opponent - GAME HIGHS

POINTS	87		vs NC (11/25/11)
	86		KENTUCKY (2/4/12)
	79		FLORIDA (1/14/12)
	79		at Kentucky (01/07/12)
	76		at Arkansas (02-11-12)
	76		PROVIDENCE COLLEGE (12/1/11)
FIELD GOALS MADE	32		KENTUCKY (2/4/12)
	31		vs NC (11/25/11)
FIELD GOAL ATTEMPTS	67		vs NC (11/25/11)
	63		USC UPSTATE (12/31/11)
FIELD GOAL PERCENTAGE	.592	(29-49)	at Kentucky (01/07/12)
	.575	(23-40)	VANDERBILT (1/10/12)
3 PT FIELD GOALS MADE	13		VANDERBILT (1/10/12)
	12		FLORIDA (1/14/12)
3 PT FG ATTEMPTS	28		at Florida (2/2/12)
	24		FLORIDA (1/14/12)
3 PT FG PERCENTAGE	.636	(7-11)	vs Southern Cal (11/26/11)
	.591	(13-22)	VANDERBILT (1/10/12)
FREE THROWS MADE	23		at Florida (2/2/12)
	22		PROVIDENCE COLLEGE (12/1/11)
FREE THROW ATTEMPTS	32		at Florida (2/2/12)
	30		vs NC (11/25/11)
FREE THROW PERCENTAGE	1.000	(8-8)	VANDERBILT (1/10/12)
	.815	(22-27)	PROVIDENCE COLLEGE (12/1/11)
REBOUNDS	42		at Florida (2/2/12)
	41		KENTUCKY (2/4/12)
ASSISTS	22		vs NC (11/25/11)
	19		FLORIDA (1/14/12)
	19		VANDERBILT (1/10/12)
STEALS	13		at Arkansas (02-11-12)
	11		at Ole Miss (01/28/12)
	11		vs NC (11/25/11)
BLOCKED SHOTS	11		KENTUCKY (2/4/12)
	10		PROVIDENCE COLLEGE (12/1/11)
TURNOVERS	26		SE LOUISIANA (12/21/11)
	19		WESTERN CAROLINA (11/11/11)
FOULS	24		USC UPSTATE (12/31/11)
	24		MISS. VALLEY STATE (11/22/11)

2011-12 South Carolina Basketball South Carolina High/Low Analysis (as of Feb 17, 2012) All games

South Carolina - GAME LOWS

POINTS	52		at Auburn (01/21/12)
	52		KENTUCKY (2/4/12)
	53		at Elon (11/15/11)
	56		ALABAMA (1/25/12)
	57		WOFFORD (12/28/11)
	57		VANDERBILT (1/10/12)
	57		at Tennessee (02/08/12)
FIELD COALS MADE	57		GEORGIA (2/15/12)
FIELD GOALS MADE	18 19		KENTUCKY (2/4/12) MISS. VALLEY STATE (11/22/11)
	19		at Tennessee (02/08/12)
	19		GEORGIA (2/15/12)
FIELD GOAL ATTEMPTS	42		vs Southern Cal (11/26/11)
	45		WOFFORD (12/28/11)
	45		USC UPSTATE (12/31/11)
FIELD GOAL PERCENTAGE	.305	(18-59)	KENTUCKY (2/4/12)
	.313	(20-64)	at Elon (11/15/11)
3 PT FIELD GOALS MADE	3		at Elon (11/15/11)
	4		USC UPSTATE (12/31/11)
	4		VANDERBILT (1/10/12)
3 PT FG ATTEMPTS	11 11		PRESBYTERIAN (12/13/11)
3 PT FG PERCENTAGE	.111	(3-27)	USC UPSTATE (12/31/11) at Elon (11/15/11)
3 FTT G FERCENTAGE	.161	(5-31)	ALABAMA (1/25/12)
FREE THROWS MADE	6	(5 51)	WOFFORD (12/28/11)
THEE THING WE WINDE	6		at Auburn (01/21/12)
	6		at Ole Miss (01/28/12)
FREE THROW ATTEMPTS	7		at Ole Miss (01/28/12)
	8		vs Southern Cal (11/26/11)
	8		at Auburn (01/21/12)
FREE THROW PERCENTAGE	.467	(7-15)	KENTUCKY (2/4/12)
DEDOLINDO	.583	(7-12)	vs NC (11/25/11)
REBOUNDS	18		vs Southern Cal (11/26/11)
ASSISTS	20		OHIO STATE (12/17/11) VANDERBILT (1/10/12)
A331313	4		at Elon (11/15/11)
STEALS	0		KENTUCKY (2/4/12)
	3		OHIO STATE (12/17/11)
BLOCKED SHOTS	1		FLORIDA (1/14/12)
	2		at Elon (11/15/11)
	2		VANDERBILT (1/10/12)
	2		at Ole Miss (01/28/12)
	2		at Tennessee (02/08/12)
TURNOVERS	7		at Elon (11/15/11)
FOLU C	7		at Tennessee (02/08/12)
FOULS	9		WOFFORD (12/28/11)
	10		ALABAMA (1/25/12)

2011-12 South Carolina Basketball South Carolina High/Low Analysis (as of Feb 17, 2012) All games

Opponent - GAME LOWS

45 WOFFORD (12/28/11) 50 WESTERN CAROLINA (11/11/11) 51 SC STATE (1/3/12) 54 ALABAMA (1/25/12) FIELD GOALS MADE 15 SE LOUISIANA (12/21/11) 16 at Elon (11/15/11) FIELD GOAL ATTEMPTS 38 at Tennessee (02/08/12) 40 at Elon (11/15/11)
51 SC STATE (1/3/12) 54 ALABAMA (1/25/12) FIELD GOALS MADE 15 SE LOUISIANA (12/21/11) 16 at Elon (11/15/11) FIELD GOAL ATTEMPTS 38 at Tennessee (02/08/12) 40 at Elon (11/15/11)
54 ALABAMA (1/25/12) FIELD GOALS MADE 15 SE LOUISIANA (12/21/11) 16 at Elon (11/15/11) FIELD GOAL ATTEMPTS 38 at Tennessee (02/08/12) 40 at Elon (11/15/11)
FIELD GOALS MADE 15 SE LOUISIANA (12/21/11) 16 at Elon (11/15/11) FIELD GOAL ATTEMPTS 38 at Tennessee (02/08/12) 40 at Elon (11/15/11)
16 at Elon (11/15/11) FIELD GOAL ATTEMPTS 38 at Tennessee (02/08/12) 40 at Elon (11/15/11)
FIELD GOAL ATTEMPTS 38 at Tennessee (02/08/12) 40 at Elon (11/15/11)
40 at Elon (11/15/11)
40 VANDERBILT (1/10/12)
FIELD GOAL PERCENTAGE .346 (18-52) SC STATE (1/3/12)
.349 (15-43) SE LOUISIANA (12/21/11)
3 PT FIELD GOALS MADE 3 SC STATE (1/3/12)
4 ALABAMA (1/25/12)
3 PT FG ATTEMPTS 11 vs Southern Cal (11/26/11)
11 PROVIDENCE COLLEGE (12/1/11)
11 at Kentucky (01/07/12)
3 PT FG PERCENTAGE .200 (3-15) SC STATE (1/3/12)
.222 (4-18) ALABAMA (1/25/12)
FREE THROWS MADE 4 WOFFORD (12/28/11)
7 SE LOUISIANA (12/21/11)
FREE THROW ATTEMPTS 8 VANDERBILT (1/10/12)
10 WOFFORD (12/28/11)
FREE THROW PERCENTAGE .400 (4-10) WOFFORD (12/28/11)
.522 (12-23) SC STATE (1/3/12)
REBOUNDS 24 PRESBYTERIAN (12/13/11)
25 FLORIDA (1/14/12)
ASSISTS 7 vs Southern Cal (11/26/11)
9 at Elon (11/15/11)
9 SE LOUISIANA (12/21/11)
STEALS 1 at Elon (11/15/11)
3 at Clemson (12/4/11)
3 PRESBYTERIAN (12/13/11)
3 SE LOUISIANA (12/21/11)
BLOCKED SHOTS 1 TENNESSEE STATE (11/20/11)
1 vs Southern Cal (11/26/11)
1 at Clemson (12/4/11)
1 WOFFORD (12/28/11)
TURNOVERS 3 KENTUCKY (2/4/12)
8 USC UPSTATE (12/31/11)
FOULS 10 PROVIDENCE COLLEGE (12/1/11)
11 at Kentucky (01/07/12)
11 at Florida (2/2/12)

2011-12 South Carolina Basketball South Carolina Player High/Low Analysis (as of Feb 17, 2012) All games

South Carolina - INDIVIDUAL GAME HIGHS

Points	24		COOKE, Malik vs USC Upstate (12/31/11)
	21		COOKE, Malik vs Ohio State (12/17/11)
	21		COOKE, Malik vs Providence College (12/1/11)
	20		ELLINGTON, Bruce vs Vanderbilt (1/10/12)
	19		LEONARD, Damien vs Kentucky (2/4/12)
Field Goals Made	8		ELLINGTON, Bruce vs Vanderbilt (1/10/12)
	8		COOKE, Malik vs USC Upstate (12/31/11)
	8		COOKE, Malik vs Providence College (12/1/11)
Field Goal Att.	17		LEONARD, Damien at Elon (11/15/11)
	16		ELLINGTON, Bruce at Tennessee (02/08/12)
	16		LEONARD, Damien vs Kentucky (2/4/12)
	16		ELLINGTON, Bruce at Ole Miss (01/28/12)
FG Pct (min 5 made)	.857	(6-7)	GILL, Anthony vs Western Carolina (11/11/11)
. 5 : 5: (5)	.833	(5-6)	JACKSON, Lakeem vs Tennessee State (11/20/11)
3-Point FG Made	5	(0 0)	ELLINGTON, Bruce vs Wofford (12/28/11)
o i omi i o mado	5		LEONARD, Damien vs NC (11/25/11)
	5		SMITH, Eric vs Tennessee State (11/20/11)
3-Point FG Att.	11		LEONARD, Damien vs NC (11/25/11)
o rome rome.	11		LEONARD, Damien at Elon (11/15/11)
3-Pt FG Pct (min 2 made)	1.000	(3-3)	COOKE, Malik at Ole Miss (01/28/12)
o i i i o i ci (i i i i z i i i ace)	1.000	(3-3)	ELLINGTON, Bruce vs SC State (1/3/12)
	1.000	(2-2)	WILLIAMS, Brenton at Tennessee (02/08/12)
	1.000	(2-2)	GILL, Anthony vs Kentucky (2/4/12)
	1.000	(2-2)	RICHARDSON, Brian vs USC Upstate (12/31/11)
	1.000	(2-2)	GILL, Anthony vs SE Louisiana (12/21/11)
	1.000	(2-2)	LEONARD, Damien vs Presbyterian (12/13/11)
	1.000	(2-2)	COOKE, Malik vs NC (11/25/11)
Free Throws Made	10	(2 2)	COOKE, Malik vs Miss. Valley State (11/22/11)
Tree Throws Made	9		COOKE, Malik vs Ohio State (12/17/11)
Free Throw Att.	12		COOKE, Malik vs Miss. Valley State (11/22/11)
	11		COOKE, Malik vs USC Upstate (12/31/11)
FT Pct (min 3 made)	1.000	(8-8)	WILLIAMS, Brenton vs USC Upstate (12/31/11)
or (oado)	1.000	(5-5)	GILL, Anthony vs Georgia (2/15/12)
	1.000	(5-5)	COOKE, Malik vs Alabama (1/25/12)
	1.000	(4-4)	COOKE, Malik vs Georgia (2/15/12)
	1.000	(4-4)	HARRIS, Damontre at Arkansas (02-11-12)
	1.000	(4-4)	HARRIS, Damontre at Florida (2/2/12)
	1.000	(4-4)	COOKE, Malik vs SC State (1/3/12)
	1.000	(4-4)	ELLINGTON, Bruce at Clemson (12/4/11)
	1.000	(4-4)	SLAWSON, RJ vs Providence College (12/1/11)
	1.000	(3-3)	ELLINGTON, Bruce vs Vanderbilt (1/10/12)
	1.000	(3-3)	HARRIS, Damontre vs SC State (1/3/12)
	1.000	(3-3)	GILL, Anthony vs Ohio State (12/17/11)
	1.000	(3-3)	COOKE, Malik vs Presbyterian (12/13/11)
	1.000	(3-3)	GILL, Anthony vs Presbyterian (12/13/11)
	1.000	(3-3)	GILL, Anthony vs Southern Cal (11/26/11)
Rebounds	14	()	SLAWSON, RJ vs NC (11/25/11)
	10		HARRIS, Damontre vs Vanderbilt (1/10/12)
	10		COOKE, Malik vs USC Upstate (12/31/11)
	10		HARRIS, Damontre at Elon (11/15/11)
	10		JACKSON, Lakeem vs Western Carolina (11/11/11)
Assists	6		ELLINGTON, Bruce at Tennessee (02/08/12)
	5		ELLINGTON, Bruce at Ole Miss (01/28/12)

	5	JACKSON, Lakeem vs Western Carolina (11/11/11)
Steals	5	WILLIAMS, Brenton vs Western Carolina (11/11/11)
	4	COOKE, Malik vs SE Louisiana (12/21/11)
	4	COOKE, Malik at Clemson (12/4/11)
	4	COOKE, Malik vs Providence College (12/1/11)
Blocked Shots	6	HARRIS, Damontre at Florida (2/2/12)
	6	HARRIS, Damontre at Auburn (01/21/12)
Turnovers	6	COOKE, Malik at Arkansas (02-11-12)
	6	COOKE, Malik at Auburn (01/21/12)
Fouls	5	WILLIAMS, Brenton at Arkansas (02-11-12)
	5	GILL, Anthony at Florida (2/2/12)
	5	HARRIS, Damontre at Ole Miss (01/28/12)
	5	SMITH, Eric vs USC Upstate (12/31/11)
	5	SLAWSON, RJ vs SE Louisiana (12/21/11)
	5	GILL, Anthony vs NC (11/25/11)
	5	COOKE, Malik at Elon (11/15/11)
	5	JACKSON, Lakeem at Elon (11/15/11)

2011-12 South Carolina Basketball South Carolina Opponent High/Low Analysis (as of Feb 17, 2012) All games

OPPONENT INDIVIDUAL GAME HIGHS

28	Points	30		Thomas, Deshaun vs Ohio State (12/17/11)
27	Tomics			
Boynton, Kenny at Florida (2/2/12) Davis, Anthony vs Kentucky (2/4/12) Sullivan, Frankie at Auburn (01/21/12) Davis, Anthony vs Kentucky (2/4/12) Davis, Maurice vs Southern Cal (11/26/11) Davis, Dav				
Davis, Anthony vs Kentucky (2/4/12)				·
Sullivan, Frankie at Auburn (01/21/12)				
Field Goals Made				
Field Goals Made 13 Thomas, Deshaun vs Ohio State (12/17/11) Pavis, Anthony vs Kentucky (2/4/12) Jones, Maurice vs Southern Cal (11/26/11) Field Goal Att. 16 Thomas, Deshaun vs Ohio State (12/17/11) Field Goal Att. 15 YOUNG, Bu at Arkanass (02-11-12) 15 Sullivan, Frankie at Auburn (01/21/12) 15 Jones, Maurice vs Southern Cal (11/26/11) Jones, Maurice vs Southe				
Paylor P	Field Goals Made			- · · · · · · · · · · · · · · · · · · ·
Field Goal Att.	Tiera Coars Made			
Field Goal Att. 16 Thomas, Deshaun vs Ohlo State (12/17/11) 15 YOUNG, BJ at Arkansas (02-11-12) 15 Sullivan, Frankie at Auburn (01/21/12) 15 Gabriel, Kenny at Auburn (01/21/12) 15 Jones, Maurice vs Southern Cal (11/26/11) 15 Jones, Maurice vs Southern Cal (11/26/11) 16 John Henson vs NC (11/25/11) 17 Yeguete, Will vs Florida (1/14/12) 18 John Henson vs NC (11/25/11) 19 John Henson vs NC (11/25/11) 29 Jones, Maurice vs Southern Cal (11/26/11) 29 Jones, Maurice vs Southern Cal (11/26/11) 3-Point FG Made 7 Jones, Maurice vs Southern Cal (11/26/11) 3-Point FG Att. 11 Sullivan, Frankie at Auburn (01/21/12) 3-Point FG Att. 11 Sullivan, Frankie at Auburn (01/21/12) 3-Pt FG Pct (min 2 made) 1,000 (7-7) Jones, Maurice vs Southern Cal (11/26/11) 3-Pt FG Pct (min 2 made) 1,000 (7-7) Jones, Maurice vs Southern Cal (11/26/11) 3-Pt FG Pct (min 2 made) 1,000 (3-3) Lamb, Doron vs Kentucky (2/4/12) 1,000 (3-3) Lamb, Doron vs Kentucky (2/4/12) 1,000 (2-2) Brantiey, Sherrard vs Georgia (2/15/12) 1,000 (2-2) Brantiey, Sherrard vs Georgia (2/15/12) 5-Free Throws Made 10 COLEMAN, Gerard vs Providence College (12/1/11) 5-Free Throw Att. 13 Holloway, Murphy at Ole Miss (01/28/12) 5-Free Throw Att. 13 Holloway, Murphy at Ole Miss (01/28/12) 5-Free Throw Att. 13 Holloway, Murphy at Ole Miss (01/28/12) 5-Free Throw Att. 13 Holloway, Murphy at Ole Miss (01/28/12) 5-Free Throw Att. 15 Holloway, Murphy at Ole Miss (01/28/12) 6-Free Throw Att. 16 Holloway, Murphy at Ole Miss (01/28/12) 6-Free Throw Att. 17 Holloway, Murphy at Ole Miss (01/28/12) 7-Free Throw Att. 18 Holloway, Murphy at Ole Miss (01/28/12) 7-Free Throw Att. 19 Holloway, Murphy at Ole Miss (01/28/12) 7-Free Throw Att. 19 Holloway, Murphy at Ole Miss (01/28/12) 7-Free Throw Att. 19 Holloway, Murphy at Ole Miss (01/28/12) 7-Free Throw Att. 19 Holloway, Murphy at Ole Miss (01/28/12) 7-Free Throw Att. 19 Holloway, Murphy at Ole Miss (01/28/12) 7-Free Throw Att. 19 Holloway, Murphy at Ole Miss (01/28/12) 7-Free Throw Att. 19 Holloway, Murphy at Ole Miss (01/28/12) 7-Free Throw Att.				
15	Field Goal Att			·
15				·
15				
15				
15				
FG Pct (min 5 made) 1.000 (6-6) Yeguete, Will vs Florida (1/14/12) 3-Point FG Made 7 Jones, Maurice vs Southern Cal (11/26/11) 3-Point FG Att. 11 Sullivan, Frankle at Auburn (01/21/12) 3-Point FG Att. 11 Sullivan, Frankle at Auburn (01/21/12) 10 GILTNER, Kevin vs Wofford (12/28/11) 3-Pt FG Pct (min 2 made) 1.000 (7-7) Jones, Maurice vs Southern Cal (11/26/11) 1.000 (3-3) Lamb, Doron vs Kentucky (2/4/12) 1.000 (3-3) Lamb, Doron vs Kentucky (2/4/12) 1.000 (2-2) Brantley, Sherrard vs Georgia (2/15/12) 1.000 (2-2) Brantley, Sherrard vs Georgia (2/15/12) 1.000 (2-2) DDOM, Rod vs Vanderbilt (1/10/12) 5-Free Throws Made 10 COLEMAN, Gerard vs Providence College (12/1/11) 1.000 (2-2) Boynton, Kenny at Florida (2/2/12) 5-Free Throw Att. 13 Holloway, Murphy at Ole Miss (01/28/12) 1.000 (6-6) McBee, Skylar at Tennessee (02/08/12) 1.000 (6-6) Henry, Terrance at Ole Miss (01/28/12) 1.000 (6-6) Henry, Terrance at Ole Miss (01/28/12) 1.000 (6-6) Sullivan, Frankle at Auburn (01/21/12) 1.000 (5-5) Buford, William vs Ohio State (12/17/11) 1.000 (5-5) COTTON, Bryce vs Providence College (12/1/11) 1.000 (4-4) Murphy, Erik vs Florida (1/14/12) 1.000 (4-4) Smith Jr., Lenzelle vs Ohio State (12/17/11) 1.000 (3-3) Lamb, Doron vs Kentucky (2/4/12) 1.000 (3-3) Lamb, Doron vs Kentucky (2/4/12) 1.000 (3-3) HENTON, Labontae vs Providence College (12/17/11) 1.000 (5-5) HENTON, Labontae vs Providence College (12/1/11) 1.000 (4-4) Smith Jr., Lenzelle vs Ohio State (12/17/11) 1.000 (3-3) Lamb, Doron vs Kentucky (2/4/12) 1.000 (3-3) Lamb, Doron vs Kentucky (2/4/12) 1.000 (3-3) HENTON, Labontae vs Providence College (12/1/11) 1.000 (4-4) Holloway, Murphy at Ole Miss (01/28/12) 1.000 (3-3) HENTON, Labontae vs Providence College (12/1/11) 1.000 (3-3) HENTON, Labontae vs Providence College (12/1/11) 1.000 (5-5) COTTON, Bryce vs Providence College (12/1/11) 1.000 (5-5) COTTON, Bryce vs Providence College (12/1/11) 1.000 (5-5) COTTON, Bryce vs Providence College (12/1/11) 1.000 (5-6) COTTON, Bryce vs Providence College (12/1/11) 1.000 (5-6) COTTON, Br				
3-Point FG Made 7 Jones, Maurice vs Southern Cal (11/26/11) 5 P.J. Hairston vs NC (11/25/11) 3-Point FG Att. 11 Sullivan, Frankie at Auburn (01/21/12) 3-Pt FG Pct (min 2 made) 1.000 (7-7) Jones, Maurice vs Southern Cal (11/26/11) 3-Pt FG Pct (min 2 made) 1.000 (7-7) Jones, Maurice vs Southern Cal (11/26/11) 1.000 (3-3) Lamb, Doron vs Kentucky (2/4/12) 1.000 (2-2) Brantley, Sherrard vs Georgia (2/16/12) 1.000 (2-2) Brantley, Sherrard vs Georgia (2/15/12) 1.000 (2-2) Brantley, Sherrard vs Georgia (2/15/12) 1.000 (2-2) DODM, Rod vs Vanderbilt (1/10/12) Free Throws Made 10 COLEMAN, Gerard vs Providence College (12/1/11) 8 YOUNG, BJ at Arkansas (02-11-12) 8 Boynton, Kenny at Florida (2/2/12) Free Throw Att. 13 Holloway, Murphy at Ole Miss (01/28/12) FTP Ct (min 3 made) 1.000 (8-8) YOUNG, BJ at Arkansas (02-11-12) 1.000 (6-6) McBee, Skylar at Tennessee (02/08/12) 1.000 (6-6) McBee, Skylar at Tennessee (02/08/12) 1.000 (6-6) Henry, Terrance at Ole Miss (01/28/12) 1.000 (6-6) TROUTMAN, Lucas at Elon (11/15/11) 1.000 (5-5) Buford, William vs Ohio State (12/17/11) 1.000 (5-5) Buford, William vs Ohio State (12/17/11) 1.000 (4-4) Smith Jr., Lenzelle vs Ohio State (12/17/11) 1.000 (3-3) HENTON, LaDontae vs Providence College (12/1/11) Rebounds 11 Holloway, Murphy at Ole Miss (01/28/12) Steals 6 Kendall Marshall vs NC (11/25/11) Steals 6 Kendall Marshall vs NC (11/25/11)	EG Pct (min 5 made)		(6-6)	
3-Point FG Made 7	. 5 : 5: (5			g · · · · ·
S-Point FG Att.	3-Point FG Made		(7 10)	
3-Point FG Att. 11				
10	3-Point FG Att			•
3-Pt FG Pct (min 2 made) 1.000 (7-7) Jones, Maurice vs Southern Cal (11/26/11) 1.000 (3-3) Lamb, Doron vs Kentucky (2/4/12) 1.000 (2-2) Brantley, Sherrard vs Georgia (2/15/12) 1.000 (2-2) DDM, Rod vs Vanderbilt (1/10/12) Free Throws Made 10 COLEMAN, Gerard vs Providence College (12/1/11) 8 Poynton, But a frakansas (02-11-12) 8 Poynton, Kenny at Florida (2/2/12) Free Throw Att. 13 Holloway, Murphy at Ole Miss (01/28/12) COLEMAN, Gerard vs Providence College (12/1/11) FT Pct (min 3 made) 1.000 (8-8) YOUNG, But a frakansas (02-11-12) 1.000 (7-7) Golden, Trae at Tennessee (02/08/12) 1.000 (6-6) McBee, Skylar at Tennessee (02/08/12) 1.000 (6-6) Henry, Terrance at Ole Miss (01/28/12) 1.000 (6-6) Henry, Terrance at Ole Miss (01/28/12) 1.000 (6-6) TROUTMAN, Lucas at Elon (11/15/11) 1.000 (5-5) Buford, William vs Ohio State (12/17/11) 1.000 (5-5) COTTON, Bryce vs Providence College (12/1/11) 1.000 (4-4) Murphy, Erik vs Florida (1/14/12) 1.000 (4-4) Smith Jr., Lenzelle vs Ohio State (12/17/11) 1.000 (3-3) Lamb, Doron vs Kentucky (2/4/12) 1.000 (3-3) Lamb, Doron vs Kentucky (2/4/12) Rebounds 11 Beal, Bradley at Florida (2/2/12) Steals 6 Kendall Marshall vs NC (11/25/11)				
1.000 (3-3)	3-Pt FG Pct (min 2 made)		(7-7)	· · · · · · · · · · · · · · · · · · ·
1.000 (3-3)	5 5 . 5 . (<u>2</u> aus)			
1.000 (2-2) Brantley, Sherrard vs Georgia (2/15/12)				3 · · · ·
1.000 (2-2) ODOM, Rod vs Vanderbilt (1/10/12)				
Free Throws Made 10 COLEMAN, Gerard vs Providence College (12/1/11) 8 YOUNG, BJ at Arkansas (02-11-12) 8 Boynton, Kenny at Florida (2/2/12) Free Throw Att. 13 Holloway, Murphy at Ole Miss (01/28/12) 13 COLEMAN, Gerard vs Providence College (12/1/11) FT Pct (min 3 made) 1.000 (8-8) YOUNG, BJ at Arkansas (02-11-12) 1.000 (7-7) Golden, Trae at Tennessee (02/08/12) 1.000 (6-6) McBee, Skylar at Tennessee (02/08/12) 1.000 (6-6) Henry, Terrance at Ole Miss (01/28/12) 1.000 (6-6) Sullivan, Frankie at Auburn (01/21/12) 1.000 (6-6) TROUTMAN, Lucas at Elon (11/15/11) 1.000 (5-5) Buford, William vs Ohio State (12/17/11) 1.000 (5-5) COTTON, Bryce vs Providence College (12/1/11) 1.000 (4-4) Murphy, Erik vs Florida (1/14/12) 1.000 (4-4) GOULBOURNE, Lance vs Vanderbilt (1/10/12) 1.000 (4-4) Smith Jr., Lenzelle vs Ohio State (12/17/11) 1.000 (3-3) Lamb, Doron vs Kentucky (2/4/12)				
8 YOUNG, BJ at Arkansas (02-11-12) 8 Boynton, Kenny at Florida (2/2/12) Free Throw Att. 13 Holloway, Murphy at Ole Miss (01/28/12) FT Pct (min 3 made) 1.000 (8-8) YOUNG, BJ at Arkansas (02-11-12) 1.000 (7-7) Golden, Trae at Tennessee (02/08/12) 1.000 (6-6) McBee, Skylar at Tennessee (02/08/12) 1.000 (6-6) Henry, Terrance at Ole Miss (01/28/12) 1.000 (6-6) Sullivan, Frankie at Auburn (01/21/12) 1.000 (5-5) Buford, William vs Ohio State (12/17/11) 1.000 (5-5) COTTON, Bryce vs Providence College (12/1/11) 1.000 (4-4) Murphy, Erik vs Florida (1/14/12) 1.000 (4-4) GOULBOURNE, Lance vs Vanderbilt (1/10/12) 1.000 (4-4) Smith Jr., Lenzelle vs Ohio State (12/17/11) 1.000 (3-3) Lamb, Doron vs Kentucky (2/4/12) 1.000 (3-3) HENTON, LaDontae vs Providence College (12/1/11) Rebounds 11 Beal, Bradley at Florida (2/2/12) Assists 14 Kendall Marshall vs NC (11/25/11) Steals 6 Kendall Marshall vs NC (11/25/11)	Free Throws Made		,	
Separation Sep				
Free Throw Att. 13 Holloway, Murphy at Ole Miss (01/28/12) FT Pct (min 3 made) 1.000 (8-8) YOUNG, BJ at Arkansas (02-11-12) 1.000 (7-7) Golden, Trae at Tennessee (02/08/12) 1.000 (6-6) McBee, Skylar at Tennessee (02/08/12) 1.000 (6-6) Henry, Terrance at Ole Miss (01/28/12) 1.000 (6-6) Sullivan, Frankie at Auburn (01/21/12) 1.000 (6-6) TROUTMAN, Lucas at Elon (11/15/11) 1.000 (5-5) Buford, William vs Ohio State (12/17/11) 1.000 (4-4) Murphy, Erik vs Florida (1/14/12) 1.000 (4-4) Murphy, Erik vs Florida (1/14/12) 1.000 (4-4) Smith Jr., Lenzelle vs Ohio State (12/17/11) 1.000 (4-4) JONES, Falando vs Miss. Valley State (11/22/11) 1.000 (3-3) Lamb, Doron vs Kentucky (2/4/12) 1.000 (3-3) HENTON, LaDontae vs Providence College (12/1/11) Rebounds 11 Helloway, Murphy at Ole Miss (01/28/12) Assists 14 Kendall Marshall vs NC (11/25/11) Steals 6 Kendall Marshall vs NC (11/25/11)		8		
13	Free Throw Att.	13		
FT Pct (min 3 made) 1.000 (8-8) YOUNG, BJ at Arkansas (02-11-12) 1.000 (7-7) Golden, Trae at Tennessee (02/08/12) 1.000 (6-6) McBee, Skylar at Tennessee (02/08/12) 1.000 (6-6) Henry, Terrance at Ole Miss (01/28/12) 1.000 (6-6) Sullivan, Frankie at Auburn (01/21/12) 1.000 (6-6) TROUTMAN, Lucas at Elon (11/15/11) 1.000 (5-5) Buford, William vs Ohio State (12/17/11) 1.000 (5-5) Buford, William vs Providence College (12/1/11) 1.000 (4-4) Murphy, Erik vs Florida (1/14/12) 1.000 (4-4) GOULBOURNE, Lance vs Vanderbilt (1/10/12) 1.000 (4-4) Smith Jr., Lenzelle vs Ohio State (12/17/11) 1.000 (3-3) Lamb, Doron vs Kentucky (2/4/12) 1.000 (3-3) HENTON, LaDontae vs Providence College (12/1/11) 1.000 (3-3) DEDMON, D vs Southern Cal (11/26/11) Rebounds 11 Beal, Bradley at Florida (2/2/12) Assists 14 Kendall Marshall vs NC (11/25/11) Steals 6 Kendall Marshall vs NC (11/25/11)		13		
1.000 (7-7) Golden, Trae at Tennessee (02/08/12) 1.000 (6-6) McBee, Skylar at Tennessee (02/08/12) 1.000 (6-6) Henry, Terrance at Ole Miss (01/28/12) 1.000 (6-6) Sullivan, Frankie at Auburn (01/21/12) 1.000 (6-6) TROUTMAN, Lucas at Elon (11/15/11) 1.000 (5-5) Buford, William vs Ohio State (12/17/11) 1.000 (5-5) COTTON, Bryce vs Providence College (12/1/11) 1.000 (4-4) Murphy, Erik vs Florida (1/14/12) 1.000 (4-4) GOULBOURNE, Lance vs Vanderbilt (1/10/12) 1.000 (4-4) Smith Jr., Lenzelle vs Ohio State (12/17/11) 1.000 (4-4) JONES, Falando vs Miss. Valley State (11/22/11) 1.000 (3-3) Lamb, Doron vs Kentucky (2/4/12) 1.000 (3-3) HENTON, LaDontae vs Providence College (12/1/11) 1.000 (3-3) DEDMON, D vs Southern Cal (11/26/11) Rebounds 11 Beal, Bradley at Florida (2/2/12) 4ssists 14 Kendall Marshall vs NC (11/25/11) TINSLEY, Brad vs Vanderbilt (1/10/12) Steals 6 Kendall Marshall vs NC (11/25/11)	FT Pct (min 3 made)	1.000	(8-8)	-
1.000 (6-6) Henry,Terrance at Ole Miss (01/28/12) 1.000 (6-6) Sullivan, Frankie at Auburn (01/21/12) 1.000 (6-6) TROUTMAN, Lucas at Elon (11/15/11) 1.000 (5-5) Buford,William vs Ohio State (12/17/11) 1.000 (5-5) COTTON, Bryce vs Providence College (12/1/11) 1.000 (4-4) Murphy, Erik vs Florida (1/14/12) 1.000 (4-4) GOULBOURNE, Lance vs Vanderbilt (1/10/12) 1.000 (4-4) Smith Jr.,Lenzelle vs Ohio State (12/17/11) 1.000 (4-4) JONES,Falando vs Miss. Valley State (11/22/11) 1.000 (3-3) Lamb, Doron vs Kentucky (2/4/12) 1.000 (3-3) HENTON, LaDontae vs Providence College (12/1/11) 1.000 (3-3) DEDMON, D vs Southern Cal (11/26/11) Rebounds 11 Beal, Bradley at Florida (2/2/12) Holloway,Murphy at Ole Miss (01/28/12) Assists 14 Kendall Marshall vs NC (11/25/11) Steals 6 Kendall Marshall vs NC (11/25/11)		1.000	(7-7)	Golden, Trae at Tennessee (02/08/12)
1.000 (6-6) Sullivan, Frankie at Auburn (01/21/12) 1.000 (6-6) TROUTMAN, Lucas at Elon (11/15/11) 1.000 (5-5) Buford, William vs Ohio State (12/17/11) 1.000 (5-5) COTTON, Bryce vs Providence College (12/1/11) 1.000 (4-4) Murphy, Erik vs Florida (1/14/12) 1.000 (4-4) GOULBOURNE, Lance vs Vanderbilt (1/10/12) 1.000 (4-4) Smith Jr., Lenzelle vs Ohio State (12/17/11) 1.000 (4-4) JONES, Falando vs Miss. Valley State (11/22/11) 1.000 (3-3) Lamb, Doron vs Kentucky (2/4/12) 1.000 (3-3) HENTON, LaDontae vs Providence College (12/1/11) 1.000 (3-3) DEDMON, D vs Southern Cal (11/26/11) Rebounds 11 Beal, Bradley at Florida (2/2/12) Holloway, Murphy at Ole Miss (01/28/12) Assists 14 Kendall Marshall vs NC (11/25/11) Steals 6 Kendall Marshall vs NC (11/25/11)		1.000	(6-6)	McBee, Skylar at Tennessee (02/08/12)
1.000 (6-6) TROUTMAN, Lucas at Elon (11/15/11) 1.000 (5-5) Buford, William vs Ohio State (12/17/11) 1.000 (5-5) COTTON, Bryce vs Providence College (12/1/11) 1.000 (4-4) Murphy, Erik vs Florida (1/14/12) 1.000 (4-4) GOULBOURNE, Lance vs Vanderbilt (1/10/12) 1.000 (4-4) Smith Jr., Lenzelle vs Ohio State (12/17/11) 1.000 (4-4) JONES, Falando vs Miss. Valley State (11/22/11) 1.000 (3-3) Lamb, Doron vs Kentucky (2/4/12) 1.000 (3-3) HENTON, LaDontae vs Providence College (12/1/11) 1.000 (3-3) DEDMON, D vs Southern Cal (11/26/11) Rebounds 11 Beal, Bradley at Florida (2/2/12) Holloway, Murphy at Ole Miss (01/28/12) Assists 14 Kendall Marshall vs NC (11/25/11) Steals 6 Kendall Marshall vs NC (11/25/11)		1.000	(6-6)	Henry, Terrance at Ole Miss (01/28/12)
1.000 (5-5) Buford, William vs Ohio State (12/17/11) 1.000 (5-5) COTTON, Bryce vs Providence College (12/1/11) 1.000 (4-4) Murphy, Erik vs Florida (1/14/12) 1.000 (4-4) GOULBOURNE, Lance vs Vanderbilt (1/10/12) 1.000 (4-4) Smith Jr., Lenzelle vs Ohio State (12/17/11) 1.000 (4-4) JONES, Falando vs Miss. Valley State (11/22/11) 1.000 (3-3) Lamb, Doron vs Kentucky (2/4/12) 1.000 (3-3) HENTON, LaDontae vs Providence College (12/1/11) 1.000 (3-3) DEDMON, D vs Southern Cal (11/26/11) Rebounds 11 Beal, Bradley at Florida (2/2/12) 11 Holloway, Murphy at Ole Miss (01/28/12) Assists 14 Kendall Marshall vs NC (11/25/11) Steals 6 Kendall Marshall vs NC (11/25/11)		1.000	(6-6)	Sullivan, Frankie at Auburn (01/21/12)
1.000 (5-5) COTTON, Bryce vs Providence College (12/1/11) 1.000 (4-4) Murphy, Erik vs Florida (1/14/12) 1.000 (4-4) GOULBOURNE, Lance vs Vanderbilt (1/10/12) 1.000 (4-4) Smith Jr., Lenzelle vs Ohio State (12/17/11) 1.000 (4-4) JONES, Falando vs Miss. Valley State (11/22/11) 1.000 (3-3) Lamb, Doron vs Kentucky (2/4/12) 1.000 (3-3) HENTON, LaDontae vs Providence College (12/1/11) 1.000 (3-3) DEDMON, D vs Southern Cal (11/26/11) Rebounds 11 Beal, Bradley at Florida (2/2/12) Holloway, Murphy at Ole Miss (01/28/12) Assists 14 Kendall Marshall vs NC (11/25/11) TINSLEY, Brad vs Vanderbilt (1/10/12) Steals 6 Kendall Marshall vs NC (11/25/11)		1.000	(6-6)	TROUTMAN, Lucas at Elon (11/15/11)
1.000 (4-4) Murphy, Erik vs Florida (1/14/12) 1.000 (4-4) GOULBOURNE, Lance vs Vanderbilt (1/10/12) 1.000 (4-4) Smith Jr., Lenzelle vs Ohio State (12/17/11) 1.000 (4-4) JONES, Falando vs Miss. Valley State (11/22/11) 1.000 (3-3) Lamb, Doron vs Kentucky (2/4/12) 1.000 (3-3) HENTON, LaDontae vs Providence College (12/1/11) 1.000 (3-3) DEDMON, D vs Southern Cal (11/26/11) Rebounds 11 Beal, Bradley at Florida (2/2/12) Holloway, Murphy at Ole Miss (01/28/12) Assists 14 Kendall Marshall vs NC (11/25/11) Steals 6 Kendall Marshall vs NC (11/25/11)		1.000	(5-5)	Buford, William vs Ohio State (12/17/11)
1.000 (4-4) GOULBOURNE, Lance vs Vanderbilt (1/10/12) 1.000 (4-4) Smith Jr., Lenzelle vs Ohio State (12/17/11) 1.000 (4-4) JONES, Falando vs Miss. Valley State (11/22/11) 1.000 (3-3) Lamb, Doron vs Kentucky (2/4/12) 1.000 (3-3) HENTON, LaDontae vs Providence College (12/1/11) 1.000 (3-3) DEDMON, D vs Southern Cal (11/26/11) Rebounds 11 Beal, Bradley at Florida (2/2/12) Holloway, Murphy at Ole Miss (01/28/12) Assists 14 Kendall Marshall vs NC (11/25/11) Steals 6 Kendall Marshall vs NC (11/25/11)		1.000	(5-5)	COTTON, Bryce vs Providence College (12/1/11)
1.000 (4-4) Smith Jr., Lenzelle vs Ohio State (12/17/11) 1.000 (4-4) JONES, Falando vs Miss. Valley State (11/22/11) 1.000 (3-3) Lamb, Doron vs Kentucky (2/4/12) 1.000 (3-3) HENTON, LaDontae vs Providence College (12/1/11) 1.000 (3-3) DEDMON, D vs Southern Cal (11/26/11) Rebounds 11 Beal, Bradley at Florida (2/2/12) Holloway, Murphy at Ole Miss (01/28/12) Assists 14 Kendall Marshall vs NC (11/25/11) 9 TINSLEY, Brad vs Vanderbilt (1/10/12) Steals 6 Kendall Marshall vs NC (11/25/11)		1.000	(4-4)	Murphy, Erik vs Florida (1/14/12)
1.000 (4-4) JONES,Falando vs Miss. Valley State (11/22/11) 1.000 (3-3) Lamb, Doron vs Kentucky (2/4/12) 1.000 (3-3) HENTON, LaDontae vs Providence College (12/1/11) 1.000 (3-3) DEDMON, D vs Southern Cal (11/26/11) Rebounds 11 Beal, Bradley at Florida (2/2/12) Holloway,Murphy at Ole Miss (01/28/12) Holloway,Murphy at Ole Miss (01/25/11) Assists 14 Kendall Marshall vs NC (11/25/11) Steals 6 Kendall Marshall vs NC (11/25/11)		1.000	(4-4)	GOULBOURNE, Lance vs Vanderbilt (1/10/12)
1.000 (3-3) Lamb, Doron vs Kentucky (2/4/12) 1.000 (3-3) HENTON, LaDontae vs Providence College (12/1/11) 1.000 (3-3) DEDMON, D vs Southern Cal (11/26/11) Rebounds 11 Beal, Bradley at Florida (2/2/12) Holloway, Murphy at Ole Miss (01/28/12) Assists 14 Kendall Marshall vs NC (11/25/11) 9 TINSLEY, Brad vs Vanderbilt (1/10/12) Steals 6 Kendall Marshall vs NC (11/25/11)		1.000	(4-4)	Smith Jr., Lenzelle vs Ohio State (12/17/11)
1.000 (3-3) HENTON, LaDontae vs Providence College (12/1/11) 1.000 (3-3) DEDMON, D vs Southern Cal (11/26/11) Rebounds 11 Beal, Bradley at Florida (2/2/12) Holloway, Murphy at Ole Miss (01/28/12) Holloway, Murphy at Ole Miss (01/28/12) Assists 14 Kendall Marshall vs NC (11/25/11) 9 TINSLEY, Brad vs Vanderbilt (1/10/12) Steals 6 Kendall Marshall vs NC (11/25/11)		1.000	(4-4)	JONES, Falando vs Miss. Valley State (11/22/11)
1.000 (3-3) DEDMON, D vs Southern Cal (11/26/11) Rebounds 11 Beal, Bradley at Florida (2/2/12) 11 Holloway, Murphy at Ole Miss (01/28/12) Assists 14 Kendall Marshall vs NC (11/25/11) 9 TINSLEY, Brad vs Vanderbilt (1/10/12) Steals 6 Kendall Marshall vs NC (11/25/11)		1.000	(3-3)	Lamb, Doron vs Kentucky (2/4/12)
Rebounds 11 Beal, Bradley at Florida (2/2/12) 11 Holloway, Murphy at Ole Miss (01/28/12) Assists 14 Kendall Marshall vs NC (11/25/11) 9 TINSLEY, Brad vs Vanderbilt (1/10/12) Steals 6 Kendall Marshall vs NC (11/25/11)		1.000	(3-3)	HENTON, LaDontae vs Providence College (12/1/11)
11 Holloway, Murphy at Ole Miss (01/28/12) Assists 14 Kendall Marshall vs NC (11/25/11) 9 TINSLEY, Brad vs Vanderbilt (1/10/12) Steals 6 Kendall Marshall vs NC (11/25/11)		1.000	(3-3)	DEDMON, D vs Southern Cal (11/26/11)
Assists 14 Kendall Marshall vs NC (11/25/11) 9 TINSLEY, Brad vs Vanderbilt (1/10/12) Steals 6 Kendall Marshall vs NC (11/25/11)	Rebounds	11		Beal, Bradley at Florida (2/2/12)
9 TINSLEY, Brad vs Vanderbilt (1/10/12) Steals 6 Kendall Marshall vs NC (11/25/11)		11		Holloway, Murphy at Ole Miss (01/28/12)
Steals 6 Kendall Marshall vs NC (11/25/11)	Assists	14		Kendall Marshall vs NC (11/25/11)
• ,		9		TINSLEY, Brad vs Vanderbilt (1/10/12)
4 NOBLES, Julysses at Arkansas (02-11-12)	Steals	6		Kendall Marshall vs NC (11/25/11)
		4		NOBLES, Julysses at Arkansas (02-11-12)

	4	MAXEY, Jodd vs USC Upstate (12/31/11)
Blocked Shots	8	Davis, Anthony vs Kentucky (2/4/12)
	7	Davis, Anthony at Kentucky (01/07/12)
	7	DIXON, Bilal vs Providence College (12/1/11)
Turnovers	7	Henry, Terrance at Ole Miss (01/28/12)
	6	WASHINGTON, Eric vs Presbyterian (12/13/11)
Fouls	5	EZELI, Festus vs Vanderbilt (1/10/12)
	5	MAXEY, Jodd vs USC Upstate (12/31/11)
	5	COLEMAN, Al'Lonzo vs Presbyterian (12/13/11)
	5	Hall, Rod at Clemson (12/4/11)
	5	JOYNER, Terrence vs Miss. Valley State (11/22/11)
	5	JONES, Falando vs Miss. Valley State (11/22/11)
	5	THORNTON, Kellen vs Tennessee State (11/20/11)
	5	EDOMWONYI, Egheosa at Elon (11/15/11)
	5	KING, Tawaski vs Western Carolina (11/11/11)