

## **SOUTH CAROLINA BASKETBALL**

MBB CONTACT: EMILY MILES // EFEENEY@MAILBOX.SC.EDU // 803-777-7743 // @EMILYMILES\_SID

**VS** 

### **2016-17 SCHEDULE**

**OVERALL**: 9-1 | **SEC**: 0-0

#### **NOVEMBER**

6	Newberry +	W, 107-89
11	Louisiana Tech	W, 85-76
13	Holy Cross %	W, 81-49
15	Monmouth %	W, 70-69 (OT)
18	SC State %	W, 92-50
23	No. 25/24 Michigan	W, 61-46
26	vs. No. 18/16 Syracuse!	W, 64-50

#### **DECEMBER**

1	Vermont	W, 68-50
4	FIU	W, 70-54
12	vs. Seton Hall &	L, 67-64
17	at USF	W, 77-66
21	Clemson	9 p.m./ESPNU
27	Lander	7 p.m./SECN
30	at Memphis	9 p.m./ESPNU

#### **JANUARY**

4	at Georgia*	7 p.m./ESPNU
7	Texas A&M*	1:30/4:30 p.m./CBS
11	at Tennessee*	6:30 p.m./ SECN
14	Ole Miss*	6:30 p.m./ESPNU
18	Florida*	6:30 p.m./ SECN
21	at Kentucky*	4-8 p.m./ESPN/2
24	Auburn*	6:30 p.m./ SECN
28	at Missouri*	8:30 p.m. SECN

#### **FEBRUARY**

1	at LSU*	9 p.m./ SECN
4	Georgia*	2 p.m./ESPN/2
7	Alabama*	6:30 p.m./ SECN
11	at Mississippi State*	8 p.m./ESPN2
15	Arkansas*	6:30 p.m./ SECN
18	at Vanderbilt*	8:30 p.m./ SECN
21	at Florida*	7 p.m./ESPN
25	Tennesssee*	1 p.m./ SECN
28	Mississippi State*	7 p.m./ESPNU

#### **MARCH**

4	at Ole Miss*	8:30	p.m./	SECN
8-12	TBA (SEC Tournamen	t)		TBA

All home games in **bold** | All times listed Eastern
\* indicates SEC contest | + indicates exhibition | **SECN+** SEC Network + | **SECN** - SEC Network | **CBSSN** - CBS
Sports Network | % - Brooklyn Hoops Holiday Invitational
(Columbia, S.C.) |! - Brooklyn Hoops Holiday Invitational
(Brooklyn, N.Y.) | & - Under Armour Reunion (New York, N.Y.)







#### **SOCIAL HUB**

@GAMECOCKMBB // #GAMECOCKS FACEBOOK.COM/GAMECOCKMBB

# No. 22/20 SOUTH CAROLINA (9-1) vs. Clemson (8-2)

WED., DEC. 21 • COLONIAL LIFE ARENA (18,000) • COLUMBIA, S.C. • 9 P.M. • ESPNU





Head Coach: Frank Martin (FIU, '93) Record At Carolina: 79-64 (5th season) Career Record: 196-118 (10th season) Record vs. Clemson: 2-2

Top scorer: Thornwell (18.7)
Top rebounder: Thornwell (6.7)
Top assist maker: Thornwell (4.1)
Media Relations: Emily Miles
Twitter Updates: @GamecockMBB



TIGER

Head Coach: Brad Brownell (DePauw, '91) Record At Clemson: 115-89 (7th season) Career Record: 282-174 (15th season) Record vs. S. Carolina: 2-4

Top scorer: Blossomgame (17.6)
Top rebounder: Djitte (10.0)
Top assist maker: DeVoe (3.4)
Media Relations: Philip Sikes
Twitter Updates: @ClemsonMBB

### **GAME 11**

Broadcast: ESPNU Play-By-Play: Kevin Fitzgerald Analyst: Chris Spatola

Radio: Gamecock Radio Network Play-By-Play: Derek Scott Analyst: Casey Manning Sirius: N/A; XM: N/A

Watch: WatchESPN App Live Stats: GamecocksOnline.com Tickets: GamecocksOnline.com

Series: South Carolina leads 90-76 Last Meeting: SC win 65-59 on Dec. 18, 2015, in Greenville, S.C. Series In Columbia: SC leads 54-28

PROBABLE S	IAKIEKS	
SOUTH CAROLIN	IΔ H	1

SOUTH CAROLINA	HT.	WT.	YR.	HOMETOWN	PPG	RPG	MP
G - #10 Duane Notice	6-2	225	Sr.	Toronto, Ontario	11.1	2.1	32.2
G - #15 PJ Dozier	6-6	205	So.	Columbia, S.C.	14.5	4.6	27.1
G - #20 Justin McKie	6-4	204	Sr.	Columbia, S.C.	5.5	3.0	21.1
F - #21 Maik Kotsar	6-10	245	Fr.	Tallin, Estonia	8.8	4.9	23.1
F - #30 Chris Silva	6-9	223	So.	Libreville, Gabon	9.1	6.3	18.9
CLEMSON	HT.	WT.	YR.	HOMETOWN	PPG	RPG	MPG
G - #4 Shelton Mitchell	6-3	195	R-So.	Waxhaw, N.C.	10.7	2.3	22.7
G - #12 Avry Holmes	6-2	195	R-Gr.	Salem, Ore.	11.2	2.8	29.2
F - #5 Jaron Blossomgame	6-7	220	R-Sr.	Alpharetta, Ga.	17.6	5.5	32.8
F - #15 Donte Grantham	6-8	215	Jr.	Martinsburg, W.Va.	10.8	5.7	31.7
C - #50 Sidy Djitte	6-10	240	Sr.	Dakar, Senegal	8.7	10.0	27.6
*** starters based on previous game							

#### **TODAY'S GAME**

Nationally-ranked South Carolina will host Clemson at Colonial Life Arena in the 167th meeting all-time between the two schools on the hardwood. The Gamecocks look to extend their win streak to three in the series in Wednesday's nationally broadcast matchup on ESPNU.

#### PALMETTO SERIES

The winner of Wednesday's game will earn that school another point in the Certified SC Grown Palmetto Series between South Carolina and Clemson. The 2016-17 series is currently tied at 5-5 after the Gamecock women's basketball team posted an 83-61 win over the Tigers in Columbia last Thursday. In the inaugural Palmetto Series (2015-16), the Gamecocks took the title, 10-5.



#### **GAME STORYLINES**

- South Carolina is in its 109th season of varsity basketball in 2016-17.
- On the sidelines, Frank Martin is joined by associate head coach Matt Figger, assistant coaches Perry Clark and Bruce Shingler, and director of operations Andy Assaley.
- The Gamecocks are ranked No. 22 in this week's AP poll and 20th in the USA Today Coaches Poll after splitting a pair of games last week, suffering a neutral site loss to Seton Hall before posting an 11-point win on the road at USF. The Gamecocks have risen to as high as 15th in the AP poll this season, which was the highest rank for Carolina since the Gamecocks were ranked 14th in the final poll of the 1997-98 campaign.



		NDARIUS THORNWELL - Sr G - 6-5 - 211 - Lancaster, S.C Named the SEC Player of the Week on Nov. 28 after leading Carolina with 16 points, six
O		rebounds, five assists and three steals in upset win over Syracuse - Named the Brooklyn Hoops Holiday Invite MVP - Matched career high with nine assists in win over Vermont; also 11 points, 3 steals
		ORY HOLDEN - Jr G - 6-1 - 181 - Salisbury, Md.  - Junior guard who transfered from Delaware and will have to sit out the 2016-17
1		season due to NCAA transfer rules - Tallied 892 points in two seasons at Delaware
		36.3 17.7 3.0 4.2 39.4 38.8 79.5 - Stats listed are from sophomore season at Delaware
2		ASSANI GRAVETT - R-So G - 6-1 - 183 - Villa Rica, Ga.  Four rebounds and a team high four assists in win vs. Michigan, playing a season high 29 minutes
2	(25)	MIN PTS RBS AST FG% 3FG% FT% - Breakout game vs. Seton Hall, tallied a season high 11 points, to go along with three rebounds in 28 minutes
		- Missed the USF contest due to an ankle sprain  - Tallied eight points in season debut vs. Holy Cross, hitting a pair of 3s in the win
4	1	Nine points, two assists, two blocks and two steals in 1/ minutes vs. SC State  - Nine points, two assists, two blocks and two steals in 1/ minutes vs. SC State  - Dished a team high four assists in the win over FIU
		13.4 3.6 1.2 1.7 47.8 50.0 57.1 - Season high 11 points, connecting for three 3s, along with a season best five assists in win at USF
		EMARCUS BLANTON - R-So G - 6-5 - 206 - Locust Grove, Ga Made season debut vs. Holy Cross, hitting a 3 off the bench - Played 7 minutes off the bench in win vs. Monmouth, hitting a clutch 3
5		MIN     PTS     RBS     AST     FG%     3FG%     FT%     - DNP vs. SC State and Michigan due to an abdominal strain       4.7     3.0     1.7     0.0     66.7     50.0     - Hit a jumper in return to the court in upset win vs. Syracuse
		- DNP vs. Vermont, FIU, Seton Hall and USF due to a strained groin  - Assist on game-winner in OT victory vs. Monmouth: 15 points, 5 assists 3 steals vs. Hawks
10		UANE NOTICE - Sr G - 6-2 - 225 - Toronto, Canada - 13 points and five rebounds in win vs. Michigan - 13 points and five rebounds in win vs. Michigan - Seven points with two assists in upset win over Syracuse
10	VA	32.2 11.1 2.1 3.0 37.4 37.7 66.7 Breakout game vs. FIU, matched career high with 27 points, hitting a career high six 3s - Struggled in the 1st half, but tallied 14 points, hitting four 3s, in 2nd half vs. USF
	1	HADIM GUEYE - Fr F - 7-0 - 235 - Dakar, Senegal - Labeled as a strong and physical center who runs the floor well
12		AVERAGE Prep  Averaged 9.3 points, 9.5 rebounds and 1.2 blocks per game last season at Victory  Rock Prep
		7.8 0.6 1.1 0.4 14.3 0.0 1.000 - Tallied first points of the season vs. SC State, scoring six points with five rebounds
17	Man.	- Averaged 12 points, four rebounds and four assists during senior season at Ravesn- roft High School Son of former NC State standaut Chris Corchiani
13		MIN         PTS         RBS         AST         FG%         3FG%         FT%         - Son of former NC State standout Chris Corchiani           2.0         0.0         0.5         0.0         0.0         0.0         - Saw action vs. SC State, collecting a rebound
		AN TUT - Jr F - 6-9 - 210 - Melbourne, Australia - Played two seasons at Monroe College, averaging 10.4 points, 5.9 rebounds and 1.1
14		blocks in 21.0 minutes per game  Prior to time at Monroe, attended Victory Rock Prep in Bradenton, Fla.
		7.0 1.0 2.3 0.3 33.3 0.0 0.0 - Valuable minutes off the bench in opener vs. La Tech, 4 points, 6 rebounds
15		J DOZIER - So G - 6-6 - 205 - Columbia, S.C.  - Second straight 20-point game with 20 vs. FIU, also 7 rebounds, 3 assists, 4 steals - Dec. 5, SEC Player of the Week
15		MIN PTS RBS AST FG% 3FG% FT% - Team high 20 points, with 5 rebounds, 3 assists and a pair of steals vs. Seton Hall - 27.1 14.5 4.6 2.8 46.2 42.1 70.4 - Career high 23 points, to go along with five rebounds, five assists and three steals in road control of the property o
		win at USF; has hit at least 20 points in four straight games  JSTIN MCKIE - Sr G - 6-4 - 204 - Columbia, S.C.  - First careeer start in win over FIU
20	125	HIN PTS RBS AST FG% 3FG% FT%  Big vs. Seton Hall, hit two clutch free throws with 31 seconds on the clock to tie th game; scored 9 points with 2 steals, converting both steals into points
20		21.1 5.5 3.0 1.2 37.3 20.0 66.7 - Team high four steals, along with three assists and nine points in road win at USF
		AIK KOTSAR - Fr F - 6-10 - 245 - Tallin, Estonia  - Tied for the team lead with 16 points, adding two rebounds and two steals in upset win over Syracuse; was 7-of-9 from the field vs. the Orange
21	1	MIN PTS RBS AST FG% 3FG% FT% -Tallied 14 points, including 12 in the second half, to go along with five rebounds in win vs. Vermont
		- 11 points and nine rebounds in road win at USF, playing in season high 30 minutes
27	98	ANN HINSON - Fr G - 6-4 - 238 - Deltona, Fla.  - Averaged 23.5 points, 6.8 rebounds and 4.7 assists per game as a junior when he wanted the Daytona Beach News-Journal's Player of the Year on the hardwood
<b>Z</b> 3	48	MIN PTS RBS AST FG% 3FG% FT% - Also a member of the Carolina football team, playing tight end
		- Was sidelined during preseason camp due to a wrist injury
24	96	- Was sidelined during preseason camp due to a wrist injury  - Saw action vs. Syracuse, collecting a rebound, an assist, a block and a steal - Six points and four rebounds in win over FIU
<u>-</u> -T		2.2 2.5 2.0 0.3 29.4 0.0 83.3 - Five points with three rebounds vs. Seton Hall
0=		HRISTIAN SCHMITT - Fr G - 6-0 - 175 - Mars, Pa.  - Walk-on who joined the Gamecocks this fall - Averaged 12.0 points, 3.0 rebounds and 5.0 assists per game during senior season at
<b>25</b>		MIN PTS RBS AST FG% 3FG% FT%  2.0 0.0 0.0 0.0 0.0 0.0 0.0 0.0 0.0 - Averaged 12.0 points, 5.0 rebounds and 5.0 assists per game during senior season at Mars Area High  - Saw action vs. SC State
		- 12 points six rebounds and two blocks in win over Vermont
30		HRIS SILVA - So F - 6-9 - 223 - Libreville, Gabon  - Blocked a career high five shots in the win over FIU  - Blocked a career high five shots in the win over FIU  - 11 points and 9 rebounds vs. Seton Hall before fouling out; also four blocks
JU		18.9 9.1 6.3 2.1 55.4 0.0 65.9 - Has 9 blocks in the last two games/4th in the SEC with 2.3 blocks per game - Foul trouble at USF, scored six points with five rebounds
		ARRELL HOLLIMAN - R-Jr F - 6-7 - 206 - Alpharetta, Ga R-junior forward who saw action in four contests last season
MIN PTS RBS AST FG	IN PTS RBS AST FG% 3FG% FT% - Career high 14 minutes in opener vs. La Tech, scoring first points of his career, finishing with four points and an assist	
		7.6 0.8 0.8 0.3 40.0 0.0 1.000 - Collected a rebound vs. Holy Cross in 12 minutes off the bench
<u> </u>	A STATE OF THE STA	
71		DHN RAGIN - So G - 6-2 - 177 - Eastover, S.C.  Saw action in four contests before an illness sidelined him for the final 11 games of the season  Third are a size in base of the season  Third are a size in base of the season

#### **INTERVIEW POLICIES**

All interview requests must be made in advance to SID Emily Miles in the South Carolina Media Relations Office. Beginning with the start of practice in October, Miles will release a weekly coach and student-athlete availability schedule to media on Mondays.

Post-Game Interview Policy: After each home game, the visiting coach will address the media first, followed by South Carolina student-athletes then South Carolina head coach Frank Martin. (Depending on deadline, this may be altered on a game-by-game basis).

Road Interview Policy: Interviews with Coach Martin and Gamecock student-athletes while on the road will be scheduled according to the home post-game media procedure.

All interviews are to be coordinated through the Media Relations Office. This allows the staff to arrange the interview when it best suits the student-athlete's and the reporter's schedules. Please contact the Media Relations Office in advance to make your interview requests. Media are not permitted to contact student-athletes on their own at any time.

All interviews will take place at the designated media interview site for that day as listed in the weekly availability schedule or in the Media Relations Office.

Dormitory, apartment and cell phone numbers for student-athletes will not be provided to the media. Should you need to conduct a telephone interview with a student-athlete, a call will be placed to you from the student-athlete at a mutually agreeable time.

#### **SOUTH CAROLINA MEDIA RELATIONS**

Emily Miles, primary contact Associate Director

cell: 803-727-3284

e-mail: efeeney@mailbox.sc.edu Twitter: @EmilyMiles\_SID

Website: www.GamecocksOnline.com

Facebook: www.Facebook.com/GamecockMBB

Twitter: @GamecockMBB Instagram: @GamecockMBB

#### **STAT COMPARISON**

	sc	CLEMSON	NCAA Rank
Record	9-1	8-2	20/51
Conference Record	-	-	-
Current Streak	W1	W6	-
Scoring Avg.	73.2	78.8	202/82
Opponent Scoring Avg.	57.7	63.6	4/38
Scoring Margin	+15.5	+15.2	28/34
Field Goal %	.450	.441	163/37
Opponent Field Goal %	.346	.413	3/108
3-Point Field Goal %	.370	.352	110/170
Opponent 3-Point Field Goal %	.276	.323	10/98
3-Point Field Goal Made PG	7.1	8.6	202/92
3-Point Field Goal Attempts PG	19.2	24.4	275/115%
Free Throw %	.699	.753	153/37
Opponent Free Throw %	.701	.759	-
Rebounding Avg.	37.6	36.6	128/172
Opponent Rebounding Avg.	33.2	36.1	-
Rebounding Margin	+4.4	+0.5	86/198
Turnovers Avg.	12.9	10.2	117/10
Opponent Turnover Avg.	16.3	16.5	37/33
Assists Avg.	14.5	13.7	138/184
Blocks Avg.	4.8	4.5	55/73
Steals Avg.	8.3	8.1	38/41
0/:			

% indicates total attempts

NCAA stats games through Dec. 18

#### BY THE NUMBERS

### 3rd

South Carolina ranks **third** nationally in field goal percentage defense (games through Dec. 18), allowing opponents to hit just 34.6% from the floor this season.

### >40%

Just three of South Carolina's 10 opponents this season have hit better than 40% from the field and just five have hit better than 35%.

### 19

South Carolina ranks 19th in the NCAA RPI (games through Dec. 18), which is third in the SEC behind Florida (4th), and Kentucky (9th).

### 20+

Sophomore guard PJ Dozier has scored at least 20 points in each of the last four games, including a career high 23 in the road win at USF. Dozier is averaging 14.5 points per game this season.

#### A SOUTH CAROLINA WIN WOULD ...

- Improve Frank Martin's all-time record vs. Clemson to 3-2.
- Be the Gamecocks' third-straight in the series vs. the Tigers, and fifth in the last seven meetings.
- Be Carolina's first win over a current ACC opponent since posting a 64-50 win over No. 18 Syracuse on Nov. 26, at the Brooklyn Hoops Holiday Invitational in Brooklyn, N.Y.
- Be the Gamecocks' eighth home win of the season, and 24th in the last 27 at Colonial Life Arena.
- The Gamecocks rebounded from their first loss of the season with an 11-point road win at USF last Saturday. Trailing by six at halftime, the duo of senior guard Duane Notice and sophomore guard PJ Dozier recorded 28 of Carolina's 46 second-half points to help the Gamecocks earn the road win. Carolina committed a season low seven turnovers in the contest, forcing 17 by the Bulls, and collecting nine steals and posting 16 points off of turnovers.
- Sophomore guard PJ Dozier has recorded fourstraight games with at least 20 points entering Wednesday's game vs. Clemson, posting a career high 23 in the win at USF.
- Rookie guard Rakym Felder had one of his top performances of the season at USF, scoring a season high 11 points, hitting three 3s, dishing five assists and playing a season high 26 minutes.
- South Carolina enters Wednesday's matchup ranked in the top five in the country in both scoring defense (fourth, 57.7) and field goal percentage defense (third, 34.6%) (NCAA stats games through Dec. 18).
- South Carolina suffered its first loss of the season on Dec. 12 in a 67-64 decision to Seton Hall at Madison Square Garden in the Under Armour Reunion. Carolina held the Pirates to just 34.5% from the floor, but Seton Hall was solid at the free throw line, hitting 26-of-36 attempts on the night, while also holding a 49-35 upperhand on the boards in the win.
- South Carolina pushed its win streak to eight with a 70-54 home win over FIU on Dec. 4. Senior guard Duane Notice matched his career high with 27 points, while setting a new career mark with six made 3s in the game. Sophomore guard PJ Dozier marked the scoreboard for 20, his second-consecutive 20-point outing, while he also tied for the team lead in rebounds (7) and steals (4).
- For his play vs. Vermont and FIU, Dozier was named the Dec. 5, SEC Player of the Week.
- -A career night from sophomore guard PJ Dozier led the Gamecocks to a 68-50 win over visiting Vermont on Dec 1. Dozier was 9-of-15 from the field, which included three 3s, en route to a then-career high 21 points on the night. He also collected six rebounds and three steals to match teammate Sindarius Thornwell for the team high in both categories. The South Carolina defense continued to play strong, holding the Catamounts to just 35.3% from the field, with

- 18 made baskets.
- The Gamecocks were credited for 18 assists in the win over Vermont, with senior guard Sindarius Thornwell matching his career high with nine.
- The Gamecocks jumped in to the national rankings on Nov. 28 for the first time this season after posting wins over two ranked opponents the previous week in No. 25/24 Michigan and No. 18/16 Syracuse. The Gamecocks checked in at No. 20 in the Associated Press poll and No. 23 in the Coaches Poll.
- South Carolina returns two starters and eight letterwinners from last season's squad that posted a 25-9 overall record, matching the Carolina record for total wins.
- Those returning starters feature the only backcourt in the SEC with two 1,000-point scorers, in senior guards Sindarius Thornwell and Duane Notice. The duo accounted for 24.2 points and 6.1 assists per game last season.
- Thornwell was named to the SEC All-Defensive Team last March, while Notice was named the league's Sixth Man Of the Year.
- The Gamecocks began the 2015-16 season 15-0, their best start since the 1933-34 campaign.
- Carolina welcomes 10 newcomers to the squad this season in Tommy Corchiani, Rakym Felder, Hassani Gravett, Khadim Gueye, Evan Hinson, Kory Holden, Sedee Keita, Maik Kotsar, Christian Schmitt and Ran Tut.

### **KEY STAT**

South Carolina is averaging 14.5 assists per game this season, compared to just 6.8 per game from its opponents. The Gamecock defense is also forcing 16.3 turnovers per game, which ranks 37th in the country.

#### **ASSOCIATED PRESS TOP 25**

Dec	. 19, 2016		
Rk.	Team	Record	Pts.
1	Villanova (56)	11-0	1,614
2	UCLA (3)	12-0	1,514
3	Kansas	10-1	1,450
4	Baylor (6)	11-0	1,439
5	Duke	10-1	1,385
6	Kentucky	10-1	1,337
7	Gonzaga	11-0	1,211
8	North Carolina	10-2	1,170
9	Creighton	11-0	1,058
10	Louisville	10-1	1,044
11	West Virginia	9-1	937
12	Virginia	9-1	886
13	Butler	10-1	821
14	Wisconsin	10-2	781
15	Purdue	9-2	754
16	Indiana	8-2	719
17	Xavier	9-2	542
18	Arizona	10-2	501
19	Saint Mary's	8-1	389
20	Oregon	10-2	299
21	Florida State	11-1	290
22	South Carolina	9-1	218
23	USC	10-0	212
24	Cincinnati	9-2	202
25	Notre Dame	9-2	188

Others receiving votes: Florida 48, Virginia Tech 40, Maryland 27, Seton Hall 15, Oklahoma State 8, Valparaiso 7, Minnesota 6, Miami 5, Northwestern 4, Iowa State 1, Clemson 1, Kansas State 1, Loyola (CHI) 1

#### **ESPN/USA TODAY TOP 25**

Dec	. 19, 2016		
Rk.	Team	Record	Pts.
1	Villanova (28)	11-0	796
2	UCLA (2)	12-0	755
3	Kansas (1)	10-1	712
4	Duke (1)	10-1	688
5	Kentucky	10-1	667
6	Baylor	11-0	658
7	Gonzaga	11-0	611
8	North Carolina	10-2	563
9	Creighton	11-0	539
10	Virginia	9-1	476
11	Louisville	10-1	469
12	West Virginia	9-1	460
13	Butler	10-1	388
14	Wisconsin	10-2	366
15	Purdue	9-2	337
16	Indiana	8-2	319
17	Xavier	9-2	295
18	Arizona	10-2	229
19	Saint Mary's	8-1	197
20	South Carolina	9-1	180
21	Oregon	10-2	145
22	Florida State	11-1	111
23	Cincinnati	9-2	108
24	Notre Dame	9-2	92
25	USC	10-0	88

Others receiving votes: Florida 30, Oklahoma State 21, Maryland 20, Arkansas 15, Miami 13, Virginia Tech 8, California 7, Middle Tennessee 7, Wichita St 7, Seton Hall 7, TCU 6, Texas Tech 3, Nevada 2, Colorado 2, Michigan State 1, Minnesota 1, Valparaiso 1



## SOUTHEASTERN CONFERENCE STANDINGS

As of Dec. 20

Team	Conference	Overall
Kentucky	0-0	10-1
Arkansas	0-0	9-1
South Carolina	0-0	9-1
Auburn	0-0	8-2
LSU	0-0	8-2
Texas A&M	0-0	7-3
Florida	0-0	8-3
Ole Miss	0-0	8-3
Georgia	0-0	7-3
Misissippi State	0-0	7-3
Tennessee	0-0	6-5
Alabama	0-0	5-5
Missouri	0-0	5-5
Vanderbilt	0-0	5-5

#### **COACHES TELECONFERENCE**

The weekly SEC men's basketball coaches teleconference will be held Monday, Jan. 2 and 16; Thursday, Jan. 26; Monday, Feb. 6, 20 and March 6. Media representatives wishing to participate in the teleconference should contact the SEC Communications Department for further details. Each coach will appear on the teleconference for seven minutes, according to the following schedule:

#### ORDER OF APPEARANCE

(All Times Eastern)

(Au Times Easiern)	
11:00 a.m	Bryce Drew, Vanderbilt
11:07 a.m	Mike White, Florida
11:14 a.m	Frank Martin, South Carolina
11:21 a.m	Mark Fox, Georgia
11:28 a.m	Johnny Jones, LSU
	John Calipari, Kentucky
11:42 a.m	Rick Barnes, Tennessee
11:49 a.m	Mike Anderson, Arkansas
11:56 a.m	Avery Johnson, Alabama
12:03 a.m	Bruce Pearl, Auburn
12:10 a.m	Andy Kennedy, Ole Miss
12:17 a.m	Ben Howland, Miss. State
12:24 a.m	Kim Anderson, Missouri
12:31 a.m	Billy Kennedy, Texas A&M
	•

In addition, the SEC men's basketball teams who make it to postseason will be on a teleconference on Monday, March 13 beginning at 10:00 a.m. CT.

All SEC basketball teleconferences can be listened to on the internet at www.secdigitalnetwork.com shortly after the conclsion of the teleconference.

#### **CAROLINA BENCH PRODUCTION**

			SC HIGH
GAME	SC-OPP	DIFF.	BENCH SCORER
La Tech	18-19	-1	Gravett, 7
Holy Cross	25-9	+16	McKie, 10
Monmouth	12-14	-2	McKie, 8
SC State	31-9	+22	Felder, 9
Michigan	7-15	-8	McKie, 5
vs. Syracuse	7-7	-	McKie, 3
Vermont	8-18	-10	Keita, 4
FIU	11-2	+9	Keita, 6
vs. Seton Hall	16-13	+3	Gravett, 11
at USF	13-14	-1	Felder, 11
Clemson			
Lander			
at Memphis			
at Georgia			
Texas A&M			
at Tennessee			
Ole Miss			
Florida			
at Kentucky			
Auburn			
at Missouri			
at LSU			
Georgia			
Alabama			
at Mississippi Star	te		
Arkansas			
at Vanderbilt			
at Florida			
Tennessee			
Mississippi State			
at Ole Miss			

#### **SPECIALTY STATS**

(PP) points in paint; (OT) points off turnovers; (2nd) second chance points; (FB) fast break points

#### (South Carolina-Opponent)

GAME	PP	OT	2ND	FB
La Tech	38-30	17-18	19-9	13-10
Holy Cross	30-20	12-9	13-4	14-4
Monmouth	24-26	10-13	12-17	0-10
SC State	44-12	23-9	28-4	14-4
Michigan	36-8	14-8	9-10	8-0
vs. Syracuse	30-8	11-11	9-10	8-3
Vermont	46-18	24-11	11-11	9-3
FIU	34-26	24-6	17-10	13-4
vs. Seton Hall	28-28	19-18	5-15	6-6
at USF	30-24	16-12	17-11	9-11
Clemson				
Lander				
at Memphis				
at Georgia				
Texas A&M				
at Tennessee				
Ole Miss				
Florida				
at Kentucky				
Auburn				
at Missouri				
at LSU				
Georgia				
Alabama				
at Mississippi Sta	ite			
Arkansas				
at Vanderbilt				
at Florida				
Tennessee				
Mississippi State				
at Ole Miss				
SC Total	340	170	140	94
SC Average	34.0	17.0	14.0	9.4
Opp Total	200	115	101	56
Opp Average	20.0	11.5	10.1	5.6

#### UNIVERSITY INFORMATION

Location	Columbia, S.C.
Founded	1801
Enrollment	
Nickname	Gamecocks
Colors	Garnet (PMS 202) and Black
National Affiliation	NCAA Division I
Conference	Southeastern (SEC)
Athletics Web Address	www.GamecocksOnline.com
University Web Address	www.sc.edu
President	Dr. Harris Pastides
NCAA Representative	Dr. Valinda Littlefield
Athletics Director	Ray Tanner
Basketball Administrator/Chief Operating Of	ficer Kevin O'Connell

#### **BASKETBALL STAFF/INFORMATION**

Head Coach Frank Man	rtin
Alma MaterFlorida International,	'93
Record At South Carolina/Seasons79-64 (.552), 5th sea	son
Overall Record/Seasons	son
Assoc. Head Coach/Recruiting CoordMatt Figger (Eastern Kentucky, '	'95)
Assistant CoachPerry Clark (Gettysburg, '	74)
Assistant Coach Bruce Shingler (St. Augustine's College,	'05)
Director of Basketball OperationsAndy Assaley (Cincinnati, '	96)
Strength & Conditioning Coach Scott Greenawalt (Muskingum College, '	'98)
Athletic TrainerMark Rodger (Buffalo, '	01)
Video Coordinator	03)
Student-Athlete Development Doug Edwards (Florida State, '	07)
Student Assistant CoachBrian Steele (South Carolina, '	16)
Graduate Student Manager Ryan McIntyre (West Virginia, '	16)
Director of Social Media Dushawn Davis (Coastal Carolina, '	11)
Special Assistant to the Head CoachJarett Gerald (South Carolina, '	11)
Associate Media Relations DirectorEmily Miles (Ball State, '	(03)
Home ArenaColonial Life Ar	ena
Capacity	000
Arena General ManagerSid Keny	yon
Press Row Phone Number803-777-6	182

#### **BASKETBALL HISTORY**

First Year of Basketball
All-Time Record
Overall Postseason Record
NCAA Tournament Appearances8 (1971, 1972, 1973, 1974, 1989, 1997,
1998, 2004)
NCAA Tournament Record
Last NCAA Tournament Appearance 2004, L vs. Memphis, 59-43
NIT Appearances11 (1969, 1975, 1978, 1983, 1991, 1996,
NIT Record
Last NIT Appearance
Conference Championships/Titles
SoCon Regular Season (1927, 1933, 1934. 1945); SoCon Tournament
Champion (1933); ACC Regular Season (1970);
ACC Champion (1971); SEC Regular Season (1997); SEC East Divison

#### **MEDIA RELATIONS**

Co-Champions (2009)

Associate Media Relations Director/Men's Basketball	Emily Miles
Miles' email	efeeney@mailbox.sc.edu
Miles' office phone	803-777-7743
Miles' cell phone	803-727-3284
Miles on Twitter	@EmilyMiles_SID
Website	GamecocksOnline.com

#### SCOUTING CLEMSON

- The Tigers are led by head coach Brad Brownell in his seventh season.
- Clemson is 8-2 on the year entering Wednesday's matchup and has won six-straight, including a 67-54 road win at Alabama on Sunday.



- The Tigers also defeated SEC opponent Georgia in the season opener, 74-64.
- Five average double-figure points, led by fifth-year senior Jaron Blossomgame's 17.6. Gabe DeVoe (11.2), Avry Holmes (11.2), Donte Grantham (10.8) and Shelton Mitchell (10.7) also contribute double figures.
- Blossomgame's 17.6 points per game rank seventh in the ACC.
- Sidy Djitte's 10.0 rebounds per game rank fifth in the ACC.
- Clemson ranks fourth in the country in fewest fouls per game, averaging just 13.9 per contest.
- Clemson finished the 2015-16 campaign with a 17-14 overall record, including a 10-8 mark in league games.

## OVER THE COURSE OF THE LAST FIVE GAMES...

- Sophomore guard PJ Dozier is averaging 19.8 points per game, hitting 50.6% (41-81) from the field and 40.9% (9-22) from 3-point range.
- Rookie forward Maik Kotsar is averaging 9.8 points and 5.8 rebounds per game, hitting a team best during the stretch 63.9% from the floor.
- Sophomore forward Chris Silva is averaging 2.2 blocks per game.
- Carolina has dished 70 assists compared to just 30 by its opponents during the stretch.
- Carolina has committed just 57 turnovers compared to 92 by its opponents.

#### **CLEMSON SERIES**

Carolina leads the all-time series with Clemson 90-76 after posting a 65-59 win over the Tigers last season. Carolina has won two straight, and four of the last six games between the two schools. Prior to that stretch, Clemson won six in a row. Below is a breakdown of the series, and the last 10 meetings between the two schools:

## CLEMSON (90-76)

H: 54-28;	A: 35	-45; N: 3-3		
D. 2, 2006	Н	53-74		L
D. 1, 2007	A	74-85		L
D. 30, 2008	Н	87-98		L
D. 6, 2009	A	61-72		L
D. 5, 2010	Н	64-60	W	
D. 4, 2011	A	58-55	W	
D. 2, 2012	Н	55-64		L
N. 17, 2013	A	57-71		L
D.19, 2014	Н	68-45	W	
D. 18, 2015	A	65-59	W	

#### BY THE NUMBERS

168 - South Carolina is 168-79 all-time at Colonial Life Arena, including a 7-0 mark this season.

108 - Senior guard Sindarius Thornwell currently ranks tied for fourth all-time with 108 career games started in the Garnet and Black. He has started every game of his Carolina career. He is three starts away from tying Alex English for third all-time with 111 career starts.

**46.2%** - Sophomore guard PJ Dozier is currently averaging 46.2% from the floor this season. He hit just 38.1 % from the floor during his rookie season.

16 - Dozier's 16 made 3s this season are six more than his total of 10 from his rookie campaign

13 - South Carolina's 13 steals vs. FIU on Dec. 4 marked a season high in the category, surpassing the previous high of 12 vs. Syracuse.

23 - The 23 turnovers by FIU marked a season high for Gamecock opponents.

**2.4** - PJ Dozier's 2.4 steals per game leads the Gamecocks and ranks first in the SEC and 18th nationally. Dozier has five games this season with at least three steals, and collected a season high four steals vs. FIU.

144 - Senior guard Sindarius Thornwell now ranks in the top 10 in career steals at Carolina with 144, including 11 this season.

**67.8%** - Rookie forward Maik Kotsar has hit 67.8 percent of his shot attempts through the first 10 games of the campaign, connecting on 40-of-59 attempts.

**2,552** - Senior guards Duane Notice and Sindarius Thornwell have combined to score 2,552 points during their time in the Garnet and Black.

510 - Sindarius Thornwell ranks third among active players in the SEC with 510 career rebounds.

- 1,409 Senior guard Sindarius Thornwell ranks 15th all-time at Carolina with 1,409 career points. He needs 16 points to pass Melvin Watson (1,424) for 14th all-time. Thornwell is just the fourth Gamecock to score at least 1,400 points since the turn of the century.
- **1,143** Senior guard Duane Notice ranks 32nd all-time at Carolina with 1,143 points. He is tied with former teammate Michael Carrera for 30th all-time, and is 50 points away from surpassing Michael Foster for 28th all-time.
- **28-2** Over the course of the last two seasons, the Gamecocks are 28-2 in games when leading at the half. Carolina was 20-1 last season when leading at the half, and 8-1 this season when holding the edge at the break.

#### THE DEFENSE

South Carolina is making headlines this season for its tenacious defense, which has held seven of 10 opponents to below 40% from the floor. The Gamecocks have ranked among the top 25 in the nation in field goal percentage defense at the conclusion of the last two seasons - 13th in 2014-15 when opponents hit 38.7%, and 25th in 2015-16 when opponents hit 39.7% - while Carolina currently ranks third nationally (opponent field goal percent of 34.6%) in the category this season.

#### **UP NEXT**

South Carolina will take a break for the Christmas holiday before welcoming Lander to Colonial Life Arena for a 7 p.m. ET matchup on Dec. 27. The meeting marks the second all-time between the two schools and the first since the 1988 campaign. The matchup will be broadcast nationally on the SEC Network with Tom Werme (pxp) and Kyle Macy (analyst) on the call.

#### **CAROLINA TRENDS UNDER MARTIN**

Gamecock trends under Frank Martin ...

- South Carolina is 49-33 when posting at least six made 3s in a game.
- South Carolina posted a season high 12 made 3s in the 32-point win vs. Holy Cross on Nov. 13, 2016.
- South Carolina is 65-23 when scoring more points in the paint than its opponent.
- The Gamecocks out-scored Syracuse 30-8 in points in the paint in the upset win at the Barclays Center on Nov. 26.
- $\bullet$  South Carolina is 67-30 when holding its opponents to under 45 percent from the field.
- South Carolina held Michigan to 19.2% from the field on Nov. 23.
- South Carolina is 63-27 when out-rebounding its opponent.
- The Gamecocks out-rebounded SC State by 23 rebounds in the win on Nov. 18.

#### **USF NOTABLES**

- Sophomore guard PJ Dozier had a new career-high 23 points. Today was his fourth-straight game with 20-plus.
- The Gamecocks forced 17 turnovers, including 9 steals.
- Carolina's stingy defense has had nine-plus steals in five-straight games.
- Senior guard Duane Notice, who tallied four made 3s in the second half, has recorded three or more made 3s in four games this season.
- Freshman guard Rakym Felder logged a new career-high with 11 points. He also set
- a new career-high with 3 made field goals from behind the arc.
- Dozier (5), Felder (5), Notice (4) and senior Justin McKie (3) accounted for 17 of the team's 18 assists.
- Carolina shot 53.6 percent in the second half (15-of-28), including 75 percent from 3 (6-of-8).

#### **SETON HALL NOTABLES**

- Sophomore PJ Dozier, who tallied his first career 20-point game vs. Vermont on Dec. 1, scored 20 again for his third-straight outing with 20-plus.
- South Carolina forced 17 turnovers, including 10 steals.
- The 10 steals marked the Gamecocks fourth-consecutive game with 10-plus steals since tallying 11 vs. Syracuse on Nov. 26 in Brooklyn.
- Sophomore guard Hassani Gravett tallied his first career game in double-figures after scoring 11 Monday night.
- Gravett tied a career-high with two 3-pointers.
- Sophomore Chris Silva logged a season-high 29 minutes.
- Silva, who had four blocks Monday, has had two or more blocks in seven of Carolina's nine games.

#### **FIU NOTABLES**

- The Gamecocks have not trailed since the first half vs. No.  $25/24\ \mbox{Michigan}$  on Nov. 23.
- The win marks the third time since the 2003-04 season South Carolina has started 8-0. The Gamecocks started 8-0 in 2003-04 and in 2015-16, when the team won

- 15-straight games to start the year.
- The Gamecocks have now won 23 of their last 26 games in Colonial Life Arena.
- The victory was head coach Frank Martin's second over his alma mater.
- Freshman forward Sedee Keita (19) and freshman Rakym Felder (25) each logged season highs in minutes.
- Senior Duane Notice matched a career-high with 27 points. He scored 27 at Marshall his sophomore year on Dec. 1, 2014.
- Notice hit six 3s, which set a new single-game career-high. He's hit five in a game twice, the last time coming at Missouri last season.

#### **VERMONT NOTABLES**

- Tonight's win marks the third time since the 2003-04 season South Carolina has started 7-0. The Gamecocks started 7-0 in 2003-04 and in 2015, when the team won 15-straight games to start the year.
- The Gamecocks have now won 22 of their last 25 games in Colonial Life Arena.
- The win marked Carolina's first over a current member of the America East Conference since posting a 79-67 win over Hartford on Jan. 9, 1985.
- Freshman big man Maik Kotsar finished with 14 points, marking his fourth-straight game in double-figures.
- Freshman forward Sedee Keita scored his first career points going 2-of-2 at the foul line early in the first half.

#### **SYRACUSE NOTABLES**

- The Gamecocks picked up back-to-back wins over ranked opponents for the first time since 2008-09, when the team took down No. 24 Florida and No. 24 Kentucky over a span of ten days. Head coach Frank Martin now has 24 wins over top-25 teams in his career.
- South Carolina is now 3-0 in the Barclays Center, with two straight wins over top-25 teams as well. The Gamecocks beat No. 9 Iowa State in its last trip to Brooklyn, on Jan. 3, 2015.
- Sindarius Thornwell was named the Brooklyn Hoops Holiday Invite MVP after scoring 16 points with six rebounds, five assists and three steals.
- Maik Kotsar held his own against a tough interior presence from Syracuse. The freshman forward finished with a season-high 16 points and a pair of steals. This is the third straight game in double figures for the native of Tallin, Estonia.
- The Gamecocks picked up 12 steals in the win, a new season high. The previous best this year was seven against Monmouth.
- PJ Dozier tallied his first career double-double in the game, pulling down 10 rebounds to go with 15 points. The sophomore guard's previous high was nine against Hofstra on Nov. 22 of last season.
- South Carolina has now won two straight in the all-time series. The last matchup between the two programs came in the 2002 postseason NIT.

## THORNWELL NAMED TO PRESEASON SQUAD

Senior guard Sindarius Thornwell was named to the Preseason All-SEC First Team on Thursday by the league's coaches. Thornwell enters the season as the league's high scorer for active players with 1,278 career points. This marks the third-straight season that Thornwell has garnered preseason honors from the coaches, as he was named to the Preseason All-SEC Second Team prior to his sophomore and junior campaigns.

#### **2016-17 SCHEDULE**

South Carolina has an exciting schedule set for the 2016-17 campaign. The slate features 14 games, with 10 home contests, including one exhibition. Highlighting the non-conference portion of the schedule is the Gamecocks' participation in the Brooklyn Hoops Holiday Invitational, as well as a matchup versus Seton Hall in the Under Armour "Reunion" doubleheader at Madison Square Garden in mid-December. The Gamecocks will face eight teams that advanced to the postseason a year ago, with four of those NCAA Tournament participants, including Syracuse, which advanced to the Final Four.

## GAMECOCKS CONCLUDE HISTORIC 2015-16 REGULAR SEASON

South Carolina concluded an historic regular season on March 5, 2015, with a 76-61 win on the road at Arkansas. That victory set the school record for regular-season wins at 24. The Gamecocks began the season 15-0, their best start since the 1933-34 campaign, and the 24 wins marked the most since the 1996-97 squad also posted 24 victories. In addition, South Carolina's 11 SEC wins marked the most since 1998, match the second-most ever by a Carolina team and marked just the fourth time that the Gamecocks had double-digit SEC wins in their 25 years in the league.

#### GAMECOCKS ANNOUNCE MARTIN'S MATH CLUB

The SC Education Oversight Committee (EOC) announced on Nov. 28 "Martin's Math Club," a partnership with University of South Carolina head men's basketball coach Frank Martin and the University of South Carolina Athletics Department. Martin, a former high school math educator, developed the project designed to help young people learn that math is fun and relevant in their daily lives. The inaugural "Martin's Math Club" contest will run from November 28, 2016-February 24, 2017. The contest provides the opportunity for teachers and students in grades Kindergarten through 8th grade to win two tickets to a Gamecock men's basketball home game. With assistance from SC math educators, the EOC published 18 standards-based lessons for K-8th grade that incorporate math and basketball. For more information visit helpwithmathsc.org.

#### NOTICE NOMINATED FOR NABC GOOD **WORKS TEAM**

University of South Carolina senior guard Duane Notice has been named a nominee for the Allstate NABC Good Works Team. It was announced by the National Association of Basketball Coaches (NABC) on Nov. 30. The team honors student-athletes for their outstanding community outreach. During his time at South Carolina Notice has been extremely involved in community outreach, spending time with several organizations such as: Harvest Hope Food Bank, Special Olympics, Palmetto Health Children's Hospital, Boy Scouts, the Dorn V.A. Medical Center in town, Ronald Mc-Donald House, the Richland County Sheriff's Department, Epworth Children's Home and Brookland Baptist Church to name a few. Also of note, Notice and his teammates spent time volunteering with the Red Cross Flood Relief during the historic flooding in Columbia in October 2015, making care packages of food and personal hygiene products for families who had been devastated by the flooding. Members of the Allstate NABC Good Works Team® will be invited by Allstate, an official corporate partner of the NCAA, to the 2017 NABC Convention and 2017 NCAA Men's Final Four® in Phoenix, where they will participate in a community service project benefitting the city. More information about the Allstate NABC Good Works Team® is available at www.nabc.org.

## RECORD BOOK WATCH

#### GAMES STARTED

- 116, Melvin Watson (1995-98)
- 116, BJ McKie (1996-99)
- 111, Alex English (1973-76)
- 108, Sindarius Thornwell (2013-present)
- 108, Nate Davis (1974-77)
- 107, Mike Doyle (1977-80)
- 105, Mike Dunleavy (1973-76) 105, Jack Gilloon (1975-78)
- 102, Tre' Kelley (2003-07)
- 102, Chuck Eidson (2000-03)
  - 102, Brad Jergenson (1981-84)

#### FREE THROWS MADE

- 672, BJ McKie (1996-99)
- 578, John Roche (1969-71)
- 567, Art Whisnant (1960-62)
- 390, Sindarius Thornwell (2013-present) 389, Jimmy Foster (1981-84)
- 382, Lee Collins (1953-56)
- 382, Kevin Joyce (1971-73) 356, Mike Dunleavy (1973-76)
- 355, Devan Downey (2007-10)
- 10. 351, Joe Smith (1952-55)

#### 3-POINT FIELD GOALS MADE

- 264, Jamel Bradley (1999-2002)
- 215, BJ McKie (1996-99)
- 174, Devan Downey (2007-10)
- 173, Duane Notice (2013-present)
- 169, Brenton Williams (2011-14)
- 167, Tre' Kelley (2004-07)
- 152, Larry Davis (1996-97)
- 147, Brandis Raley-Ross (2006-10)
- 139, Jo Jo English (1989-92)
- 10. 135, Sindarius Thornwell (2013-present)

#### 3-POINT FIELD GOALS ATTEMPTED

- 686, Jamel Bradley (1999-2002)
- 554, BJ McKie (1996-99)
- 503, Devan Downey (2007-10)
- 503, Tre' Kelley (2004-07)
- 5. 458, Duane Notice (2013-present)
- 415, Larry Davis (1996-97)
- 410, Brenton Williams (2011-14)
- 409, Sindarius Thornwell (2013-present)
- 403, Aaron Lucas (1999-2002)
- 10. 396, Brandis Raley-Ross (2006-10)

#### 3-POINT PCT, (Min, 50 made)

- .466 (117-251), Brent Price (1988-89)
- .412 (169-410), Brenton Williams (2011-14)
- .410 (102-249), Bryce Sheldon (2006-07)
- .396 (131-330), Evaldas Baniulis (2006-10)
- .388 (215-554), BJ McKie (1996-99)
- 6. .385 (264-686), Jamel Bradley (1999-2002)
- .377 (173-458), Duane Notice (2013-present)
- .376 (139-370), Jo Jo English (1989-92)
- .371 (147-396), Brandis Raley-Ross (2006-10)
- 10. .366 (152-415), Larry Davis (1996-97)

#### STEALS

- 1. 277, Devan Downey (2007-10)
- 272, Chuck Eidson (2000-03)
- 223, Barry Manning (1988-92)
- 194, Melvin Watson (1995-98)
- 5. 165, BJ McKie (1996-99)
- 165, Michael Foster (1984-87)
- 152, Jamie Watson (1991-94)
- 144, Sindarius Thornwell (2013-present)
- 142, Tarence Kinsey (2003-06)
- 10. 141, Carlos Powel (2001-05)

### ROSTER BREAKDOWN

#### **Returning Starters (2)**

Duane Notice Sindarius Thornwell \*based on final game of 2015-16 season

#### **Returning Letterwinners (8)**

TeMarcus Blanton
PJ Dozier
Jarrell Holliman
Justin McKie
Duane Notice
John Ragin
Chris Silva
Sindarius Thornwell

#### Guards (12)

Tommy Corchiani Rakym Felder Evan Hinson PJ Dozier John Ragin TeMarcus Blanton Hassani Gravett Kory Holden Justin McKie Duane Notice Christian Schmitt Sindarius Thornwell

#### Forwards (6)

Khadim Gueye Sedee Keita Maik Kotsar Chris Silva Ran Tut Jarrell Holliman

By Height Christian Schmitt (6-0) Rakym Felder (6-1) Tommy Corchiani (6-1) Hassani Gravett (6-1) Kory Holden (6-1) John Ragin (6-2) Duane Notice (6-2) Evan Hinson (6-4) Justin McKie (6-4) TeMarcus Blanton (6-5) Sindarius Thornwell (6-5) PJ Dozier (6-6) Jarrell Holliman (6-7) Sedee Keita (6-9) Chris Silva (6-9) Ran Tut (6-9) Maik Kotsar (6-10) Khadim Gueye (7-0)

#### 2016-17 SOUTH CAROLINA MEN'S BASKETBALL ROSTER

Alphabetical Roster

No.	Name	Pos.	Ht.	Wt.	Cl.	Exp.	Hometown/High/Last School
5	TeMarcus Blanton	G	6-5	206	R-SO	1VL	Locust Grove, Ga./Luella
13	Tommy Corchiani	G	6-1	173	FR	HS	Raleigh, N.C./Ravenscroft High School
15	PJ Dozier	G	6-6	205	SO	1VL	Columbia, S.C./Spring Valley
4	Rakym Felder	G	5-10	210	FR	HS	Brooklyn, N.Y./Lincoln High School
2	Hassani Gravett	G	6-1	183	SO	TR	Villa Rica, Ga./Alexander/Pensacola State College
12	Khadim Gueye	F	7-0	235	FR	HS	Dakar, Senegal/Bradenton, Fla./Victory Rock Prep
23	Evan Hinson	G	6-4	240	FR	HS	Deltona, Fla./Deltona
1	Kory Holden	G	6-1	181	JR	2VL/TR	Salisbury, Md./J.M. Bennett/Delaware
31	Jarrell Holliman	F	6-7	206	R-JR	2VL	Alpharetta, Ga./Alpharetta/Elmhurst College
24	Sedee Keita	F	6-9	240	FR	HS	Philadelphia, Pa/22ft Basketball Academy
21	Maik Kotsar	F	6-10	245	FR	HS	Tallin, Estonia/Wichita, Kan./Sunrise Christian Academy
20	Justin McKie	G	6-4	204	SR	3VL	Columbia, S.C./Irmo
10	Duane Notice	G	6-2	225	SR	3VL	Woodbridge, Canada/St. Michael's/St. Thomas More (Oakdale, Conn.)
34	John Ragin	G	6-2	177	SO	1VL	Eastover, S.C./Cardinal Newman
25	Christian Schmitt	G	6-0	175	FR	HS	Mars, Pa./Mars Area High School
30	Chris Silva	F	6-9	223	SO	1VL	Libreville, Gabon/Roselle (N.J.) Catholic
0	Sindarius Thornwell	G	6-5	211	SR	3VL	Lancaster, S.C./Oak Hill Academy
14	Ran Tut	F	6-9	210	JR	TR	Melbourne, Australia/Edison Academy/Monroe College

Numerical Roster

Num	ierical Koster						
No.	Name	Pos.	Ht.	Wt.	Cl.	Exp.	Hometown/High/Last School
0	Sindarius Thornwell	G	6-5	211	SR	3VL	Lancaster, S.C./Oak Hill Academy
1	Kory Holden	G	6-1	181	JR	2VL/TR	Salisbury, Md./J.M. Bennett/Delaware
2	Hassani Gravett	G	6-1	183	SO	TR	Villa Rica, Ga./Alexander/Pensacola State College
4	Rakym Felder	G	5-10	210	FR	HS	Brooklyn, N.Y./Lincoln High School
5	TeMarcus Blanton	G	6-5	206	R-SO	1VL	Locust Grove, Ga./Luella
10	Duane Notice	G	6-2	225	SR	3VL	Woodbridge, Canada/St. Michael's/St. Thomas More (Oakdale, Conn.)
12	Khadim Gueye	F	7-0	235	FR	HS	Dakar, Senegal/Bradenton, Fla./Victory Rock Prep
13	Tommy Corchiani	G	6-1	173	FR	HS	Raleigh, N.C./Ravenscroft High School
14	Ran Tut	F	6-9	210	JR	TR	Melbourne, Australia/Edison Academy/Monroe College
15	PJ Dozier	G	6-6	205	SO	1VL	Columbia, S.C./Spring Valley
20	Justin McKie	G	6-4	204	SR	3VL	Columbia, S.C./Irmo
21	Maik Kotsar	F	6-10	245	FR	HS	Tallin, Estonia/Wichita, Kan./Sunrise Christian Academy
23	Evan Hinson	G	6-4	240	FR	HS	Deltona, Fla./Deltona
24	Sedee Keita	F	6-9	240	FR	HS	Philadelphia, Pa/22ft Basketball Academy
25	Christian Schmitt	G	6-0	175	FR	HS	Mars, Pa./Mars Area High School
30	Chris Silva	F	6-9	223	SO	1VL	Libreville, Gabon/Roselle (N.J.) Catholic
31	Jarrell Holliman	F	6-7	206	R-JR	2VL	Alpharetta, Ga./Alpharetta/Elmhurst College
34	John Ragin	G	6-2	177	SO	1VL	Eastover, S.C./Cardinal Newman

Head Coach: Frank Martin (Florida International, '93)

Associate Head Coach/Recruiting Coordinator: Matt Figger (Eastern Kentucky, '95)

Assistant Coach: Perry Clark (Gettysburg, '74)

Assistant Coach: Bruce Shingler (St. Augustine's College, '05)

Director of Basketball Operations: Andy Assaley (Cincinnati, '96)

Strength & Conditioning Coach: Scott Greenawalt (Muskingum College, '98)

Athletic Trainer: Mark Rodger (Buffalo, '01)

Student-Athlete Development: Doug Edwards (Florida State, '07)

Video Coordinator: Jay Gibbons (Clayton State, '03)

Student Assistant Coach: Brian Steele (South Carolina, '16)

Graduate Student Manager: Ryan McIntyre (West Virginia, '16)

Director of Social Media: Dushawn Davis (Coastal Carolina, '11)

Special Assistant to the Head Coach: Jarett Gerald (South Carolina, '11)

Associate Media Relations Director: Emily Miles (Ball State, '03)

#### TOP RETURNING ...

с т п	1/5
Scorer Ihornwell,	14.5 ppg
Rebounder	Thornwell, 4.8 rpg
Assist Maker	Thornwell, 3.8 apg
FG Shooter *	Silva, 48.2 FG%
3-Point FG Shooter \$	Notice, 39.8 3FG%
FT Shooter \$	Thornwell, 76.4%
Shot Blocker	Silva, 0.9 bpg
Steal Maker	Thornwell, 1.5 spg

<sup>\*</sup> at least 100 attempts \$ at least 50 attempts

#### PRONUNCIATION GUIDE

RAH-kim Felder HA-deem Gaye Cee-dee K-ta Mike Coat-sar Justin MACK-ee



HEAD COACH | 10TH SEASON OVERALL | 196-118 (.624) | FIFTH SEASON AT SOUTH CAROLINA | 79-64 (.552)

#### THE MARTIN FILE

#### **COACHING**

Experience 32nd year

College Experience

17th season

College Head Coach Experience 10th season

Hire Date At Carolina

March 27, 2012

#### **PERSONAL**

Hometown

Miami, Fla.

Alma Mater

Florida International, 1993 (B.A. Physical Ed.)

Family

Wife, Anya

Children, Brandon, Amalia and Christian

#### **COACHING RESUME**

High School

Miami Senior High, 1985-93
Varsity Boys' Assistant Coach
Junior Varsity Boys' Head Coach
North Miami High, Head Coach, 1993-95
Miami Senior High, Head Coach, 1995-98
B.T. Washington High, Head Coach, 1999-2000

College Assistant Coach Northeastern, 2000-04 Cincinnati, 2004-06 Kansas State, 2006-07

College Head Coach Kansas State, 2007-12 South Carolina, 2012-present Frank Martin was named the head men's basketball coach at the University of South Carolina on March 27, 2012, becoming the 32nd head coach in the history of the South Carolina program, which enters its 109th season as a varsity sport in 2016-17. Martin owns a 187-117 (.600) overall record as a head coach, entering his 10th season overall, and a 70-63 (.526) record entering his fifth season at South Carolina.

In Martin's fourth season leading the Garnet and Black (2015-16), Carolina put together one of the top seasons in its history, matching a school record for wins with a 25-9 overall record on the year, while the Gamecocks reached double-digit SEC wins for just the fourth time since joining the league, posting an 11-7 mark in conference contests. The SEC finish was Carolina's highest since the league combined its East and West Divisions prior to the 2012 season. South Carolina began the season 15-0, its best start since the 1933-34 campaign and went on to post a school-record 24 regular-season wins.

The Gamecocks received votes or were ranked for 15 weeks in the USA Today Coaches Poll, rising to as high as 15th, and for a total of 14 weeks in the AP poll, rising to as high as 19th, during the season. Carolina advanced to postseason play for the first time since 2009, making their 12th appearance in the Postseason NIT as one of the top four seeds in the event. The Gamecocks posted a win over High Point in the opening round, before suffering a season-ending loss to visiting Georgia Tech on March 21.

Three Gamecocks were honored with postseason awards by the SEC coaches, with senior forward Michael Carrera earning First Team All-SEC accolades, junior guard Sindarius Thornwell was named to the All-Defensive Team and junior guard Duane Notice was named the league's Sixth Man of the Year. Carrera went on to earn honors from several organizations following the best season of his career. Carrera, Notice and Thornwell each reached the 1,000 career-point plateau during the season as well.

Prior to his appointment in Columbia, Martin spent the previous five season as the head coach at Kansas State University, leading the Wildcats to the NCAA Tournament four times, including a trip to the "Elite 8," during the 2009-10 campaign when the squad won a school record 29 contests. Martin's Wildcats won at least 21 games in each of his five seasons at the helm, as the program compiled a record of 117-54 (.684) under his direction. During that time, Kansas State posted a 50-32 (.609) record in Big 12 Conference games, finishing fifth or higher in each season, with three season finishes of third or hetter.

A native of Miami, Fla., Martin earned his bachelor's degree in physical education from Florida International in 1993. He and his wife, Anya, have three children, Brandon, Amalia and Christian

MARTIN'S CAREER RECORD, YEAR-BY-YEAR								
YEAR	RECORD	CONFERENCE (FINISH)	POSTSEASON					
2007-08	21-12	10-6 (3rd)	1-1; NCAA Tournament 2nd Round					
2008-09	22-12	9-7 (t4th)	1-1; NIT					
2009-10	29-8	11-5 (t2nd)	3-1; NCAA Tournament Elite Eight					
2010-11	23-11	10-6 (t3rd)	1-1; NCAA Tournament Third Round					
2011-12	22-11	10-8 (5th)	1-1; NCAA Tournament Third Round					
2012-13	14-18	4-14 (t12th)	-					
2013-14	14-20	5-13 (13th)	-					
2014-15	17-16	6-12 (t11th)	-					
2015-16	25-9	11-7 (t3rd)	1-1; NIT					
2016-17	9-1	-	-					
Totals	196-118 (.624)	176-78 (.493)	8-6 (.571)/4 NCAA/2 NIT					

#### GAMECOCK SUPERLATIVES UNDER MARTIN

#### Most Field Goals Made

- 1. 39, vs. High Point (March 15, 2016)
- 2. 37, vs. Hofstra (Nov. 22, 2015)
- 3. 34, vs. Lipscomb (Nov. 27, 2015) 34, vs. Marshall (Dec. 30, 2013)
- 5. 33, VS. SC State (Nov. 18, 2016)

#### Most Field Goals Attempted

- 1. 73, vs. Georgia (March 3, 2016) 72, vs. Oral Roberts (Nov. 16, 2015)
- 3. 71, vs. SC State (Jan. 5, 2013)
- 4. 69, vs. Florida (Feb. 20, 2016) 69, vs. USC Upstate (Dec. 19, 2013)

#### **Highest Field Goal Percent**

- 1. 60.0 (39-65) vs. High Point (March 15, 2016)
- 2. 58.7 (27-46) vs. Holy Cross (Nov. 13, 2016)
- 3 58.3 (28-48) vs. Saint Mary's (Dec. 22, 2013)
- 4. 57.7 (30-52) vs. Arkansas (Jan. 26, 2013)
- 5. 56.4 (22-39) vs. Missouri State (Nov. 24, 2012)

#### Most 3-Point Field Goals Made

- 1. 13, vs. Rider (Nov. 19, 2012)
- 2. 12, vs. Holy Cross (Nov. 13, 2016) 12, at Texas A&M (Feb. 6, 2016)
- 4. 11, vs. Auburn (March 12, 2014)
- 5. 10, at USF (Dec. 17, 2016)
  - 10, at Mississippi State (March 8, 2014)
  - 10, at Missouri (Jan. 25, 2014)
  - 10, vs. Missouri (Feb. 28, 2013)
  - 10, vs. Jacksonville (Dec. 7, 2012)

#### Most 3-Point Field Goals Attempted

- 1. 31, vs. Mississippi State (March 13, 2013)
- 2. 30, at Alabama (Feb. 24, 2015)
- 3. 29, vs. USC Upstate (Dec. 19, 2013)
- 4. 27, vs. Francis Marion (Dec. 30, 2015)
  - 27, vs. Rider (Nov. 19, 2012)

#### Highest 3-Point Field Goal Percentage (min. 10 attempts)

- 1. 73.3 (11-15) vs. Auburn (March 12, 2014)
- 2. 58.3 (7-12) vs. Arkansas (Jan. 26, 2013)
- 3. 57.1 (12-21) at Texas A&M (Feb. 6, 2016) 57.1 (8-14) at Georgia (Jan. 22, 2014)
- 4. 54.5 (6-11) at Oklahoma State (Dec. 6, 2013)

#### Most Free Throws Made

- 1. 46, vs. Memphis (Jan. 2, 2016)
- 2. 30, vs. Arkansas (March 13, 2014)
- 3. 29, vs. Norfolk State (Nov. 14, 2015)
- 4. 28, vs. Alabama (Jan. 30, 2016)
  - 28, vs. NC A&T (Dec. 30, 2014)
  - 28, vs. Mississippi State (March 6, 2013)
  - 28, at LSU (Jan. 16, 2013)

#### Most Free Throws Attempted

- 1. 63, vs. Memphis (Jan. 2, 2016)
- 2. 46, vs. Alabama (Jan. 30, 2016)
- 3. 42, vs. Norfolk State (Nov. 14, 2015)
- 4. 41, vs. Mississippi State (Jan. 26, 2016)
  - 41, vs. Arkansas (March 13, 2014)

#### Highest Free Throw Percentage (min. 10 attempts)

- 1. 93.8 (15-16) vs. Holy Cross (Nov. 13, 2016)
- 2. 93.3 (14-15) vs. Tennessee (Jan. 20, 2015)
- 3. 92.9 (13-14) at Georgia (Feb. 17, 2015)
- 4. 92.3 (12-13) at Tennessee (March 7, 2015)
- 5. 85.2 (23-28) vs. Florida (Jan. 7, 2015)

#### Most Offensive Rebounds

- 1. 26, vs. Vanderbilt (Feb. 13, 2014)
- 2. 24, at St. John's (Nov. 29, 2012)
- 3. 21, vs. Akron (Nov. 23, 2014)
  - 21, at Mississippi State (March 8, 2014)
  - 21, at Clemson (Nov. 17, 2013)

#### Most Defensive Rebounds

- 1. 38, vs. Oklahoma State (Dec. 6, 2014) 38, vs. Longwood (Nov. 9, 2013)
- 3. 35, vs. Memphis (Jan. 2, 2016)
- 4. 34, vs. Vanderbilt (jan. 9, 2016) 34, vs. Western Carolina (Nov. 30, 2015)

#### **Most Total Rebounds**

- 1. 53, vs. Memphis (Jan. 2, 2016)
- 2. 51, vs. Mississippi State (Jan. 26, 2016)
- 51, vs. Western Carolina (Nov. 30, 2015)
- 4. 50, vs. Alabama (Jan. 30, 2016) 50, vs. Longwood (Nov. 9, 2013)

### **Most Personal Fouls**

- 1. 33, at Georgia (Feb. 22, 2014)
- 2. 32, vs. Marshall (Dec. 30, 2013)
- 3. 31, at Texas A&M (Jan. 15, 2014)
- 4. 30, at Auburn (Feb. 26, 2014)
- 5. 29, at Missouri (Jan. 25, 2014)
- 29, vs. Ole Miss (Jan. 18, 2014)
- 29, at Baylor (Nov. 12, 2013)
- 29, at Georgia (Feb. 23, 2013)

#### **Most Points**

- 1. 94, vs. LSU (Feb. 10, 2016)
  - 94, vs. Hofstra (Nov. 22, 2015)
- 3. 92, vs. SC State (Nov. 18, 2016)
- 92, vs. Lipscomb (Nov. 27, 2015)
- 92, vs. Marshall (Dec. 30, 2013)

#### Fewest Points

- 1. 36, at Florida (Jan. 30, 2012)
- 43, at Kentucky (Feb. 14, 2015)
- 43, vs. Kentucky (Jan. 24, 2015)
- 4. 44, vs. Tennessee (March 14, 2014)
- 5. 46, vs. Florida (March 4, 2014) 46, vs. LSU (Feb. 14, 2013)

#### **Most Assists**

- 1. 25, vs. High Point (March 15, 2016)
  - 24, vs. Lipscomb (Nov. 27, 2015)
  - 22, at Texas A&M (Feb. 6, 2015)
  - 22, vs. Rider (Nov. 19, 2012)
- 5. 21, vs. Coker (Dec. 21, 2014)
- 21, vs. UNC Asheville (Nov. 26, 2014)

#### **Fewest Turnovers**

- 1. 6, vs. Kentucky (March 1, 2014)
- 2. 7, at USF (Dec. 17, 2016)
- 7, vs. Mississippi State (Feb. 28, 2015)
- 7, at Georgia (Feb. 17, 2015)
- 7, vs. Georgia (Feb. 22, 2014) 7, vs. Akron (Dec. 28, 2013)
- 7, at Kentucky (Feb. 5, 2013) 7, vs. Vanderbilt (Jan. 19, 2013)

- **Most Blocks**
- 3. 9, vs. SC State (Nov. 18, 2016)
  - 9, vs. Drexel (Dec. 15, 2015)
  - 9, vs. Coker (Dec. 21, 2014)

#### **Most Steals**

- 1. 13, vs. FIU (Dec. 4, 2016)
  - 13, vs. Francis Marion (Dec. 30, 2015)
- 4. 12, vs. Syracuse (Nov. 26, 2016)
  - 12, vs. USF (Dec. 5, 2015)
  - 12, vs. Lipscomb (Nov. 27, 2015)
  - 12, vs. Ole Miss (March 12, 2015)
  - 12, vs. UNC Asheville (Nov. 26, 2014)
- 2. 90, vs. Missouri (Feb. 28, 2013)
- 5. 86, vs. Manhattan (Dec. 17, 2013)

- 2. 45, vs. Akron (Dec. 28, 2013)

  - 45, vs. Clemson (Dec. 19, 2014)
- 5. 46, vs. Michigan (Nov. 23, 2016)

- 1. 33, at St. John's (Nov. 29, 2012)
- 2. 32, vs. Missouri (Feb. 28, 2013)
- 3. 31, vs. Kentucky (Feb. 13, 2016)
- 4. 30, vs. Georgia Tech (March 21, 2016) 30, vs. Arkansas (March 5, 2015)

- Fewest Field Goals Made By Opponent 1. 10, vs. Michigan (Nov. 23, 2016)

- 5. 14, vs. Syracuse (Nov. 26, 2016)

- 1. 69.6 (32-46) vs. Missouri (Feb. 28, 2013)
- 2. 61.4 (27-44) at Kentucky (Feb. 5, 2013)
- 4. 58.1 (25-43) vs. Georgia (Feb. 2, 2013) 5. 57.8 (26-45) at Florida (Jan. 8, 2014)

- 49, vs. LSU (Feb. 14, 2013) 3. 47, at Georgia (Feb. 23, 2013)
- 4. 46, five times

- Fewest Rebounds By Opponent 1. 16, vs. Holy Cross (Nov. 13, 2016)
- 3. 22, vs. Drexel (Dec. 15, 2015)
- 5. 23, vs. Hofstra (Nov. 22, 2015)
  - 23, vs. Alabama (Jan. 13, 2015)
  - 23, vs. Manhattan (Dec. 22, 2012)

- 1. 10, vs. High Point (March 15, 2016) 10 vs. UNC Asheville (Nov. 26, 2014)
- 9, at Georgia (Feb. 2, 2016)
- - 13, at Marshall (Dec. 1, 2014)
- **Most Points By Opponent**
- 1. 97, at Georgia (Jan. 22, 2014)
- 3. 89, vs. Kentucky (Feb. 13, 2016)
- 89, at St. John's (Nov. 29, 2012)

#### **Fewest Point By Opponent**

- 1. 44, vs. Longwood (Nov. 9, 2013)
- 45, vs. Cornell (Nov. 20, 2014)
- Most Field Goals Made By Opponent

- 2. 11, vs. Georgia (Jan. 31, 2015)
- 3 13, vs. Akron (Dec. 28, 2013) 13, vs. Longwood (Nov. 9, 2013)
  - 14, vs. Cornell (Nov. 20, 2014) 14, vs. Kentucky (March 1, 2014)

- **Highest Opponent Field Goal Percent**
- 3. 58.5 (24-41) vs. Auburn (Jan. 12, 2013)

- Most Rebounds By Opponent 1. 49, vs. Seton Hall (Dec. 12, 2016)

- 2. 20, vs. NC A&T (Dec. 30, 2014)
- 22, vs. Morgan State (Nov. 16, 2012)
  - 23, vs. Rider (Nov. 19, 2012)

### **GAMECOCKS' RECORD WHEN ...**

At home	7-0
On the road	1-0
At neutral sites	1-1
In overtime	0-0
vs. Top 25 team	2-0
vs. Top 10 team	0-0
vs. Top 3 team	0-0
Leading at half	8-1
Trailing at half	1-0
Tied at half Shooting 50% or better	0-0 3-0
Shooting between 39-49%	5-0
Shooting less than 39%	1-1
Opp. shooting 50% or better	0-0
Opp. shooting between 39-49%	3-0
Opp. shooting less than 39%	6-1
Shooting better than opp.	8-1
Shooting worse then/equal to opp.	1-0
Starters out-score opp. starters	9-0
Opp. starters score/equal more	0-1
Bench out-scores opp. bench	3-1
Opp. bench scores/equals more	6-0
Having more FT attempts than opp.	3-0 6-1
Having equal/less FT attempts than opp.  Have more TOs than opp.	3-0
Having equal/less TOs than opp.	6-1
Having more rebounds than opp.	7-0
Having equal/less rebounds than opp.	2-1
Making 6 or more 3FGs	6-0
Having 15 or more assists	7-0
Score more points in paint than opp.	8-0
Scoring equal/less points in paint than opp.	1-1
Scoring more points off TOs than opp.	6-1
Scoring equal/less points off TOs than opp.	3-0
Scoring more 2nd-chance points than opp.	6-0
Scoring equal/less 2nd-chance points than opp.	4-1
Scoring more fast break points than opp.	7-0 2-1
Scoring equal/less fast break points than opp. Wearing white uniforms	7-0
Wearing Garnet uniforms	1-0
Wearing Black uniforms	1-1
Playing on live TV/live broadcast	9-1
Playing in November	6-0
Playing in December	3-1
Playing in January	0-0
Playing in February	0-0
Playing in March	0-0
Playing a day-game	3-0
Playing a night-game	6-1
Playing on Sunday	2-0
Playing on a Monday	0-1
Playing on a Tuesday	1-0
Playing on a Wednesday	1-0
Playing on a Thursday Playing on a Friday	2-0
Playing on a Saturday	2-0
Scoring margin is 5 points or less	0-1
Margin is between 6-10	2-0
Margin is between 11-20	5-0
Margin is more than 20	2-0
Scoring 59 points or less	0-0
Scoring 60-69 points	3-1
Scoring 70-79 points	3-0
Scoring 80-89 points	2-0
Scoring 90-99 points Scoring 100+ points	1-0 0-0

#### **MISCELLANEOUS**

Current streak	W1
Home court streak	W7
Away streak	W1
Neutral court streak	L1

2016-17 SUPER (tied for team lead also included)	LATIV	/ES
Scoring Leaders	'16-17	Career
Sindarius Thornwell	6	39
PJ Dozier	3	4
Duane Notice	1	17
Maik Kotsar	1	1
Rebounding Leaders	'16-17	Career
Chris Silva	5	10
PJ Dozier	3	5
Sindarius Thornwell	2	32
Maik Kotsar	2	2
Assists Leaders	'16-17	Career
Sindarius Thornwell	4	46
PJ Dozier	4	10
Duane Notie	2	36
Rakym Felder	2	2
Hassani Gravett	1	1
Blocks Leaders	'16-17	Career
Chris Silva	6	13
Sindarius Thornwell	3	24
Sedee Keita	1	1
Justin McKie	1	2
Maik Kotsar	1	1
Rakym Felder	1	1
Khadim Gueye	1	1
Steals Leaders	'16-17	Career
PJ Dozier	8	18
Duane Notice Sindarius Thornwell	3	21
Justin McKie	2 2	39 4
Maik Kotsar	1	1
Hassani Gravett	1	1
Ran Tut	1	1
Maik Kotsar	1	1
Double-Figure Scoring	'16-17	Career
Sindarius Thornwell	7	75
Chris Silva	6	12
PJ Dozier	7	16
Duane Notice	5	58
Maik Kotsar Justin McKie	5 1	5 2
Hassani Gravett	1	1
Rakym Felder	1	1
	14.6.4	
20+ points Sindarius Thornwell	'16-17 4	Career 19
PJ Dozier	4	4
Duane Notice	1	7
30+ points	'16-17	Career
-	10-1/	Career
D 11 E D1 1	216.17	
Double-Figure Rebounding Sindarius Thornwell	'16-17 1	<u>Career</u> 7
Chris Silva	1	2
PJ Dozier	1	1
5+ assists	'16-17	Career
Sindarius Thornwell	4	25
Duane Notice PJ Dozier	2 3	16 6
Rakym Felder	1	1
	216.17	C
3+ steals PJ Dozier	<b>'16-17</b> 5	<u>Career</u> 9
Sindarius Thornwell	2	17
Duane Notice	1	7
Maik Kotsar	1	1
Justin McKie	1	1

Double-Doubles	'16-17	Career
Sindarius Thornwell	1	7
Chris Silva	1	1
PJ Dozier	1	1

Clutch Free Throws (under 5 min/OT)										
	FT-FTA	FT%								
Sindarius Thornwell	10-11	.909								
Duane Notice	3-4	.750								
Justin McKie	3-4	.750								
Chris Silva	2-4	.500								
Maik Kotsar	2-4	.500								
PJ Dozier	3-8	.375								
Hassani Gravett	1-4	.250								
Totals	24-38	632								

Dunks	'16-17	
Chris Silva	8	
PJ Dozier	2	
Sindarius Thornwell	1	
Sedee Keita	1	

Miscellaneo	ous
Largest Half	time Lead
SČ	25, vs. SC State (Nov. 18, 2016)
Орр	6, USF (Dec. 17, 2016)
Smallest Ha	lftime Lead
SC	6, vs. Michigan (Nov. 23, 2016)
Орр	6, USF (Dec. 17, 2016)
Fewest Point	ts In First Half
SC	29, vs. Monmouth (Nov. 15, 2016)
Орр	22, twice, last FIU (Dec. 4, 2016)
Most Points	In First Half
SC	50, vs. SC State (Nov. 18, 2016)
Орр	37, USF (Dec. 17, 2016)
Fewest Poin	ts In Second Half
SC	27, vs. Syracuse (Nov. 26, 2016)
Орр	17, vs. Holy Cross (Nov. 13, 2016)
Most Points	In Second Half
SC	46, vs. USF (Dec. 17, 2016)
Орр	45, La Tech (Nov. 11, 2016)
Most Points	in Overtime
SC	10, vs. Monmouth (Nov. 15, 2016)
Орр	9, vs. Monmouth (Nov. 15, 2016)
Largest Mar	gin of Victory
SC	42, vs. SC State (Nov. 18, 2016)
Орр	3, Seton Hall (Dec. 12, 2016)
Smallest Ma	rgin of Victory
SC	1, vs. Monmouth (Nov. 15, 2016)
Орр	3, Seton Hall (Dec. 12, 2016)

'16-17

1

Career 17 11

1

Justin McKie

2+ blocks
Chris Silva
Sindarius Thornwell
Maik Kotsar
Rakym Felder
Khadim Gueye

### 2016-17 GAME BY GAME COMPARISON

	Date	Result	FG-A	Pct	3FG-A	Pct	FT-A	Pct	O-D-Total	PF	Pts	A	TO	Blk	Stl	Min	Half
La Tech			24-55	.436	7-20	.350	21-30	.700	9-20-29	28	76	8	14	4	11	200	31
South Carolina	Nov. 11, 2016	W, 85-76	30-57	.526	9-18	.500	16-26	.615	10-25-35	20	85	16	15	4	6	200	42
Holy Cross &			17-45	.378	5-20	.250	10-15	.667	5-11-16	16	49	12	9	0	3	200	32
South Carolina	Nov. 13, 2016	W, 81-49	27-46	.587	12-24	.500	15-16	.938	8-24-32	17	81	17	11	6	4	200	44
Monmouth &			20-65	.308	6-28	.214	23-27	.852	15-26-41	24	69	10	18	4	15	225	22
South Carolina	Nov. 15, 2016V	V, 70-69 (OT)	23-68	.338	7-23	.304	17-25	.680	16-30-46	22	70	15	20	5	7	225	29
SC State &			16-52	.308	5-14	.357	13-21	.619	8-16-24	19	50	6	14	1	6	200	50
South Carolina	Nov. 18, 2016	W, 92-50	33-65	.508	8-24	.333	18-21	.857	17-30-47	17	92	17	13	9	6	200	92
Michigan			10-52	.192	2-26	.077	24-32	.750	18-18-36	17	46	2	16	0	7	200	27
South Carolina	Nov. 23, 2016	W, 61-46	23-53	.434	4-15	.257	11-18	.611	15-25-40	24	61	10	13	6	5	200	33
vs. Syracuse %			14-44	.318	6-15	.400	16-26	.615	9-21-30	19	50	9	17	2	6	200	26
South Carolina	Nov. 26, 2016	W, 64-50	23-51	.451	4-13	.308	14-19	.737	10-27-37	21	64	13	15	1	12	200	37
Vermont			18-51	.353	5-20	.250	9-14	.643	10-21-31	14	50	5	18	2	7	200	32
South Carolina	Dec. 1, 2016	W, 68-50	29-62	.468	4-13	.308	6-7	.857	10-26-36	15	68	18	13	3	11	200	43
FIU			19-46	.413	5-15	.333	11-16	.688	7-28-35	18	54	5	23	1	7	200	22
South Carolina	Dec. 4, 2016	W, 70-54	25-61	.410	8-21	.381	12-19	.632	11-23-34	17	70	15	9	6	13	200	36
vs. Seton Hall ^			19-55	.345	3-12	.250	26-36	.722	18-31-49	18	67	6	17	2	6	200	27
South Carolina	Dec. 12, 2016	L, 67-64	22-57	.386	5-16	.313	15-25	.600	12-23-35	23	64	6	13	4	10	200	34
@ USF			21-50	.420	6-11	.545	18-27	.667	13-28-41	18	66	5	17	2	3	200	37
South Carolina	Dec. 17, 2016	W, 77-66	27-62	.435	10-25	.400	13-20	.650	11-23-34	21	77	18	7	4	9	200	31

& - Brooklyn Hoops Holiday Invitational (Columbia, S.C.) | % - Brooklyn Hoops Holiday Invitational (Barclays Center, Brooklyn, N.Y.) |  $^{\circ}$  - Under Armour Reunion (Madison Square Garden, New York, N.Y.)



## **SOUTH CAROLINA GAMECOCKS**

OVERALL: 9-1; SEC: 0-0; HOME: 7-0; AWAY: 1-0; NEUTRAL: 1-1

DATE	OPP.	W/L	SCORE	RECORD (SEC	) POINTS	REBOUNDS	ASSISTS	BLOCKS	STEALS	ATTENDANCE
Nov. 11, 2016	La Tech	W	85-76	1-0 (0-0)	Thornwell (18)	Thornwell (7)	Thornwell (6)	Silva (2)	Dozier (2)	13,334 (paid)
Nov. 13, 2016	Holy Cross &	W	81-49	2-0 (0-0)	Thornwell (20)	Silva (8)	Notice/Dozier (5)	Thornwell/Silva (2	2) 4 with 1	9,270 (paid)
Nov. 15, 2016	Monmouth &	W	70-69 (OT)	3-0 (0-0)	Thornwell (23)	Silva (10)	Thornwell/Notice (5)	Thornwell (3)	Notice (3)	9,779 (paid)
Nov. 18, 2016	SC State &	W	92-50	4-0 (0-0)	Thornwell (22)	Kotsar (8)	Dozier (6)	Silva (3)	Dozier (3)	10,159 (paid)
Nov. 23, 2016	Michigan	W	61-46	5-0 (0-0)	Thornwell (21)	Thornwell (10)	Gravett (4)	Thornnwell (3)	Dozier (2)	13,051 (paid)
Nov. 26, 2016	vs. Syracuse %	W	64-50	6-0 (0-0)	Thornwell/Kotsar (1	6) Dozier (10)	Thornwell (5)	Keita (1)	Dozier/Thornwell (3	8,733
Dec. 1, 2016	Vermont	W	68-50	7-0 (0-0)	Dozier (21) T	hornwell/Dozier (6	Thornwell (9)	Silva (2)	Dozier/Thornwell (3	3) 11,579 (paid)
Dec. 4, 2016	FIU	W	70-54	8-0 (0-0)	Notice (27)	Dozier/Silva (7)	Felder (4)	Silva (5)	Dozier/Kotsar (4)	10,587 (paid)
Dec. 12, 2016	vs. Seton Hall /	L	67-64	8-1 (0-0)	Dozier (20)	Silva (9)	Dozier (3)	Silva (4)	4 with 2	7,558
Dec. 17, 2016	at USF	W	77-66	9-1 (0-0)	Dozier (23)	Kotsar (9)	Dozier/Felder (5)	4 with 1	McKie (4)	2,489

& - Brooklyn Hoops Holiday Invitational (Columbia, S.C.) | % - Brooklyn Hoops Holiday Invitational (Barclays Center, Brooklyn, N.Y.) | ^ - Under Armour Reunion (Madison Square Garden, New York, N.Y.)

OPPONENT, RESULT	GUARD	GUARD	GUARD	FORWARD	FORWARD
La Tech, W	Dozier	Thornwell	Notice	Kotsar	Silva
Holy Cross, W	Dozier	Thornwell	Notice	Kotsar	Silva
Monmouth, W	Dozier	Thornwell	Notice	Kotsar	Silva
SC State, W	Dozier	Thornwell	Notice	Kotsar	Silva
Michigan, W	Dozier	Thornwell	Notice	Kotsar	Silva
vs. Syracuse, W	Dozier	Thornwell	Notice	Kotsar	Silva
Vermont, W	Dozier	Thornwell	Notice	Kotsar	Silva
FIU, W	Dozier	McKie	Notice	Kotsar	Silva
vs. Seton Hall, L	Dozier	McKie	Notice	Kotsar	Silva
at USF, W	Dozier	McKie	Notice	Kotsar	Silva

#### EXB - SOUTH CAROLINA 107, NEWBERRY 89 NOV. 6, 2016/COLONIAL LIFE ARENA

COLUMBIA, S.C. - South Carolina opened its 2016-17 season with a 107-89 exhibition win over Newberry College on Sunday afternoon at Colonial Life Arena. Carolina shot 50.0 percent from the field in the game en route to its offensive outburst. Senior guard Sindarius Thornwell led all players with 34 points on 13-of-24 shooting. The Lancaster, S.C., native, recorded a double-double with 11 rebounds, which led the team. He also led the team with five assists and five blocks.

South Carolina jumped out to a 12-point lead in the first half with 11:23 left, but Newberry would keep the game competitive forcing 12 turnovers and knocking down 10 shots from deep. Thornwell led all scorers at the break with 16 points on 6-of-10 shooting. He also led the team with five rebounds. Carolina shot 51.5 percent from the field as they headed to halftime with a 53-46 lead.

The Gamecocks opened the second half on a 29-11 run, building their lead to 81-57. Thornwell (10 points) and sophomore guard PJ Dozier (nine points) helped fuel the scoring outburst with 26 of those points. Dozier finished tied for second on the team with 17 points. Senior guard Duane Notice, last season's SEC Sixth Man of the Year, also poured in 17 points. Notice was 4-for-9 from behind the arc.

Carolina's defense ramped up in the second half holding Newberry to a 42.1 field goal percentage. The Gamecocks forced 21 turnovers in the game and out-rebounded the Wolves 52-33. Newberry, who looked to run all game with a smaller lineup, would finish the game with 39 attempts from three-point range.

With the win, South Carolina remains unbeaten in five career exhibition contests under the direction of Head Coach Frank Martin

#### GAME 1 - SOUTH CAROLINA 85, LA TECH 76 NOV. 11, 2016/COLONIAL LIFE ARENA

COLUMBIA, S.C. - The South Carolina men's basketball team (1-0) opened the 2016-17 regular season with an 85-76 victory over Louisiana Tech (0-1) Friday night. Four Gamecock starters were in double-figures, led by senior guard Sindarius Thornwell, who poured in 18 points. The Lancaster, S.C., native filled up the stat sheet leading the team in rebounds (7) and assists (6).

Senior guard Duane Notice (17), sophomore guard PJ Dozier (17) and sophomore forward Chris Silva (11) were the other South Carolina starters in double figures. Dozier's 17 points were a new career-high.

The Gamecocks jumped out to a 7-2 lead to start the game behind five points from Dozier. The Gamecocks extended their lead to 16-6 after Thornwell hit a 3-pointer with 12:49 left in the first half.

South Carolina's half court defense was suffocating in the first 10 minutes, as they held the Bulldogs to 29 percent shooting from the field. Louisiana Tech finished half one 11-of-29 from the field (37.9 percent).

The Bulldogs closed the gap to 18-16 with 10:24 left, but Carolina pushed the lead back to nine at 36-27 with 2:36 to play in the half after back-to-back 3s from senior guard Justin McKie and sophomore guard Hassani Gravett.

Gravett ended the first half with an exclamation point as he tipped in a Notice 3-point miss at the buzzer. Carolina led 42-31 at the break as the, Villa Rica, Ga. native's, tip-in gave the team its biggest lead of the first half at 11.

Thornwell led all scorers at halftime with nine points on 4-of-8 shooting. He also had five rebounds and three assists. Junior forward Ran Tut had a nice first half off the bench, dropping four points and tying for the team lead in rebounds with five. Notice had eight points, Dozier seven and Gravett seven to round our Carolina's scoring in the opening period. Carolina out-rebounded La Tech 22-18 in half one.

In the second half, the Bulldogs cut the deficit to seven with 14:13 left after a 3-pointer by sophomore guard Derric Jean from the right wing. La Tech's Jacobi Boykins stole the ball at half court finishing with an emphatic dunk at the other end to cut the lead to 59-54. He was whistled for a technical foul after the play. Notice missed both free throws but Silvia put the Gamecocks back up by seven after a dunk on the ensuing possession off a great dish from Gravett.

La Tech's Daquan Bracy would cut the lead to four at 65-61, knocking down a 3-pointer with 7:58 left. Thornwell would answer the basket with a fast break 3 of his own from the left corner to put Carolina back up seven with 5:56 on the clock. The Bulldogs answered, but Silva increased the lead to nine with a 3-point play with 4:31 left after beating Jean to the hole for the and-one bucket.

Thornwell and Silva again halted La Tech's momentum after bringing Colonial Life Arena to its feet with two straight transition dunks, pushing the lead to 80-70 with 2:37 left, and the Gamecocks would close the nine-point win.

#### GAME 2 - SOUTH CAROLINA 81, HOLY CROSS 49 NOV. 13. 2016/COLONIAL LIFE ARENA

COLUMBIA, S.C. - South Carolina (2-0) picked up its second win of the season Sunday night at Colonial Life Arena after an 81-49 victory versus Holy Cross (0-1). The Gamecock defense limited the Crusaders to just 17 second half points and 30 percent shooting (6-20) from the field in the half. Carolina senior guard Sindarius Thornwell had 20 points to lead all scorers.

After trailing 4-3 early in the game, Carolina went on a 9-0 run after a put-back dunk by sophomore Chris Silva that put the Gamecocks up 12-4. Senior guard Justin McKie extended the early lead to 10 after a transition layup put Carolina ahead 18-8 with 11:56 to go in the first half. McKie's layup forced Crusader Head Coach Bill Carmody to take a timeout after his team started the game 2-for-11 from the field (18.1 percent).

After the timeout, freshman guard Rakym Felder hit a 3-pointer from the top of the key to put the Gamecocks up 24-13. Carolina started the game on fire from the field, hitting 10-of-14 shots, good for 71.4 percent.

Holy Cross cut the lead to five at the 7:08 mark, but Thornwell answered with a post up bucket from the left block to put the Gamecocks up 33-26. Senior guard Duane Notice then hit a 3 on the team's next possession, putting Carolina up 10, 36-26, with 3:03 left in the opening half.

Senior guard PJ Dozier hit his third 3 of the first half from the left wing with 1:29 left to put the Gamecocks up 15. Holy Cross answered with a 3-point bucket of its own. The teams exchanged 3s again on their next possessions, as Thornwell hit from deep for Carolina and Robert Champion, the Crusaders' leading scorer from a year ago, hit one for Holy Cross. Champion's 3 cut the deficit to 12 just before the half with Carolina leading 44-32.

Thornwell led all scorers at the break with 14. Dozier was the second-leading scorer on the stat sheet with 13 first-half points for the Gamecocks. Notice had four assists to lead all players. Carolina shot 58.3 percent in the opening period, including going 8-of-13 from deep. Champion, and forward Malachi Alexander, each scored 12 points for the Crusaders to account for 24 of the team's 32 first-half points.

Carolina picked up right where it left off in the second half as Thornwell hit a 3 at the 15:03 mark to give the Gamecocks a 16-point lead, 53-37. McKie tallied his eighth point with just under 12 minutes to play with a high floater in the lane, which put Carolina up by 20, 59-39.

The Gamecocks defense remained locked in during half two. Holy Cross started the second half 4-for-13, just 30.8 percent from the field. Carolina's hot shooting continued on the offensive end, as it started the second half 8-of-16 (50 percent).

Thornwell hit his fourth 3 of the game with 8:34 left to put the Gamecocks up 66-42. He finshed the night 4-for-6 from behind the arc. McKie joined Thornwell in double figures, scoring his 10th point of the night with 3:08 left after stealing the ball and taking it coast-to-coast for the lay in to give Carolina a 74-47 lead late in the game.

#### **EXHIBITION**



Official Basketball Box Score -- Game Totals -- Final Statistics

Newberry vs South Carolina

11/6/16 4:30 p.m. at Columbia, S.C. (Colonial Life Arena)

#### Newberry 89 • 0-0

			Total	3-Ptr	Rebounds										
**	Player		FG-FGA	FG-FGA	FT-FTA	Off	Def	Tot	PF	TP	Α	TO	Blk	Stl	Min
02	Quaman Burton	9	0-3	0-1	2-2	1	3	4	1	2	3	3	0	0	17
04	Rob Valentine	g	3-6	2-4	0-0	1	0	1	3	8	0	1	0	0	17
15	Xavier Hill	g	2-6	0-2	1-1	1	1	2	2	5	1	2	0	0	16
20	D.J. Copeland	g	3-6	2-4	0-0	1	1	2	2	8	4	0	0	1	16
30	James Stepp	g	5-12	3-8	0-0	1	1	2	0	13	0	3	0	3	17
00	Gerald Evans		2-5	1-1	0-0	1	3	4	0	5	3	5	0	1	23
01	Musah Sackor		0-2	0-0	0-0	1	0	1	2	0	0	1	1	1	4
03	Marshall Lange		4-11	3-7	0-0	0	4	4	2	11	2	2	0	3	23
05	Sikander Nielsen		5-8	2-4	1-1	0	2	2	3	13	2	2	0	0	23
10	Luke Gibson		0-0	0-0	0-0	0	0	0	0	0	0	0	0	0	1
12	Jamaal Satisfield		4-5	1-1	1-3	1	4	5	3	10	0	1	0	0	13
22	Mason Spease		4-8	4-8	0-0	0	3	3	2	12	2	0	1	1	23
23	Amp Moore		1-3	0-0	0-0	0	1	1	2	2	1	1	0	1	7
	Team					1	1	2							
	Totals		33-75	18-40	5-7	9	24	33	22	89	18	21	2	11	200

FG % 1st Half: 17-37 45.9% 2nd half: 16-38 42.1% Game: 33-75 44.0% 3FG % 1st Half: 10-22 45.5% 2nd half: 8-18 44.4% Game: 18-40 45.0%

#### South Carolina 107 • 0-0

			Total	3-Ptr		Rel	oour	ıds							
**	Player		FG-FGA	FG-FGA	FT-FTA	Off	Def	Tot	PF	TP	Α	TO	Blk	Stl	Min
21	KOTSAR, Maik	f	2-3	0-0	1-2	1	2	3	0	5	2	0	0	1	17
30	SILVA, Chris	f	2-3	0-0	0-0	3	3	6	5	4	1	3	1	1	10
00	THORNWELL, Sindarius	g	13-24	2-8	6-6	6	5	11	1	34	5	3	5	2	36
10	NOTICE, Duane	g	5-13	4-10	3-3	0	5	5	0	17	2	1	0	0	36
15	DOZIER, PJ	g	7-16	0-2	3-3	1	3	4	0	17	3	3	0	3	27
02	GRAVETT, Hassani		1-3	0-0	2-2	0	1	1	1	4	3	2	1	0	14
05	BLANTON, TeMarcus		3-8	2-3	0-0	2	1	3	1	8	0	1	0	0	13
12	GUEYE, Khadim		2-2	0-0	2-5	1	6	7	2	6	1	1	0	0	20
20	MCKIE, Justin		3-5	1-2	2-2	4	2	6	1	9	4	3	0	1	19
31	HOLLIMAN, Jarrell		1-1	0-0	1-2	1	2	3	0	3	0	1	0	1	8
	Team					0	3	3							
	Totals		39-78	9-25	20-25	19	33	52	11	107	21	18	7	9	200

FG % 1st Half: 17-33 51.5% 2nd half: 22-45 48.9% Game: 39-78 50.0% Deads 3FG % Ist Half: 5-11 45.5% 2nd half: 4-14 28.6% Game: 9-25 36.0% Rebour FT% Ist Half: 4-17 82-4% Can half: 64 75.0% Game: 20-25 80.0% I.1.

Officials: Olandis Poole, Garrick Shannon, Roger Ayers Technical fouls: Newberry-None. South Carolina-None Attendance: Exhibition contest

Score by periods	1st	2nd	Total
Newberry	46	43	89
South Carolina	53	54	107

Last FG - NBY 2nd-00:02, SC 2nd-02:27. Largest lead - NBY by 2 1st-15:39, SC by 28 2nd-11:05. NBY led for 00:12. SC led for 37:19. Game was tied for 02:29.

#### **GAME 1**



Official Basketball Box Score -- Game Totals -- Final Statistics
Louisiana Tech vs South Carolina
11/11/16 6:30 p.m. ET at Columbia. S.C. (Colonial Life Arena)

Total 3.Ptr

#### Louisiana Tech 76 • 0-1

			IULdi	3-PU		. Re	DUUI	ius .							
**	Player		FG-FGA	FG-FGA	FT-FTA	Off	Def	Tot	PF	TP	Α	TO	Blk	Stl	Min
02	MCCREE, Erik	f	1-8	0-4	6-8	2	2	4	4	8	1	2	0	0	31
24	SHERMAN, Omar	f	6-9	0-2	0-0	0	7	7	2	12	0	1	2	0	32
00	BOYKINS, Jacobi	g	4-7	2-4	4-7	1	1	2	5	14	0	1	0	3	20
01	JEAN, Derric	g	4-11	2-3	8-9	3	2	5	4	18	1	4	0	1	33
25	DAVIS, Qiydar	g	2-4	1-3	0-0	0	0	0	3	5	0	3	0	2	26
03	HARRIS, Jalen		2-7	0-2	2-2	0	3	3	4	6	2	2	1	3	18
04	BRACEY, DaQuan		5-7	2-2	0-2	0	1	1	5	12	2	0	0	0	23
05	WHITE, Joniah		0-2	0-0	1-2	3	0	3	1	1	0	0	1	0	8
22	WASHINGTON, Jy'lan		0-0	0-0	0-0	0	0	0	0	0	1	0	0	0	0+
35	POWELL, Oliver		0-0	0-0	0-0	0	4	4	0	0	1	0	0	2	9
	Team					0	0	0				1			
	Totals		24-55	7-20	21-30	9	20	29	28	76	8	14	4	11	200
				26 500		٠.									

FG % 1st Half: 11-29 37.9% 2nd half: 13-26 50.0% Game: 24-55 43.6% 3FG % 1st Half: 0-7 0.0% 2nd half: 7-13 53.8% Game: 7-20 35.0% FT % 1st Half: 9-14 64.3% 2nd half: 12-16 75.0% Game: 21-30 70.0%

#### South Carolina 85 ● 1-0

			lotal	3-Ptr		. Ke	Dour	IOS .							
**	Player		FG-FGA	FG-FGA	FT-FTA	Off	Def	Tot	PF	TP	Α	TO	Blk	Stl	Min
21	KOTSAR, Maik	f	2-2	0-0	0-3	1	1	2	4	4	0	0	0	1	14
30	SILVA, Chris	f	4-6	0-0	3-5	0	2	2	4	11	0	1	2	0	18
00	THORNWELL, Sindarius	g	7-16	2-4	2-2	1	6	7	4	18	6	6	1	1	32
10	NOTICE, Duane	g	4-7	3-6	6-8	0	1	1	0	17	3	3	0	1	29
15	DOZIER, PJ	g	5-9	2-3	5-6	0	4	4	3	17	2	2	0	2	30
02	GRAVETT, Hassani		3-7	1-2	0-2	2	1	3	0	7	2	1	0	0	24
12	GUEYE, Khadim		0-0	0-0	0-0	0	0	0	3	0	0	1	0	0	1
14	TUT, Ran		2-5	0-1	0-0	2	4	6	0	4	1	0	1	1	19
20	MCKIE, Justin		1-3	1-2	0-0	1	4	5	0	3	1	1	0	0	19
31	HOLLIMAN, Jarrell		2-2	0-0	0-0	0	0	0	2	4	1	0	0	0	14
	Team					3	2	5							
	Totals		30-57	9-18	16-26	10	25	35	20	85	16	15	4	6	200

FG % 1st Half: 16-36 44.4% 2nd half: 14-21 66.7% Game: 30-57 52.6% 3FG % 1st Half: 6-13 46.2% 2nd half: 3-5 60.0% Game: 9-18 50.0% FT % 1st Half: 4-5 80.0% 2nd half: 12-21 57.1% Game: 16-26 61.5%

Officials: Tony Greene, Glenn Tuitt, Todd Austin Technical fouls: Louisiana Tech-BOYKINS, Jacobi. South Carolina-None. Attendance: 13344 2016-17 Season Opener

Score by periods	1st	2nd	Total
Louisiana Tech	31	45	76
South Carolina	42	43	85

Last FG - TECH 2nd-00:16, SC 2nd-00:49. Largest lead - TECH by 1 1st-19:39, SC by 15 2nd-17:54. TECH led for 01:19. SC led for 38:20. Game was tied for 00:2

#### GAME 2



Official Basketball Box Score – Game Totals – Final Statistics

Holy Cross vs South Carolina

11/13/16 6 p.m. ET at Columbia. S.C. (Colonial Life Arena)

#### Holy Cross 49 ● 0-1

		Total	3-PTF		Kel	DOUL	IOS							
**	Player	FG-FGA	FG-FGA	FT-FTA	Off	Def	Tot	PF	TP	Α	TO	Blk	Stl	Min
20	Jehyve Floyd f	0-1	0-0	0-0	0	1	1	3	0	2	0	0	0	17
21	Malachi Alexander f	5-11	3-5	2-4	3	3	6	2	15	2	0	0	1	36
02	Anthony Thompson g	1-4	0-2	1-3	1	1	2	2	3	1	2	0	0	37
10	Patrick Benzan g	2-3	0-0	0-0	0	0	0	1	4	4	1	0	2	34
22	Robert Champion g	7-15	2-6	2-2	1	3	4	4	18	0	5	0	0	34
01	Karl Charles	0-4	0-3	3-4	0	1	1	2	3	3	0	0	0	20
12	Clayton Le Sann	0-2	0-2	0-0	0	0	0	0	0	0	0	0	0	3
31	Matt Zignorski	0-1	0-1	0-0	0	0	0	0	0	0	0	0	0	6
42	Matt Husek	2-4	0-1	2-2	0	1	1	2	6	0	0	0	0	13
	Team				0	1	1				1			
	Totals	17-45	5-20	10-15	5	11	16	16	49	12	9	0	3	200

FG % 1st Half: 11-25 44.0% 2nd half: 6-20 30.0% Game: 17-45 37.8% Deadba 3FG % 1st Half: 5-11 45.5% 2nd half: 0-9 0.0% Game: 5-20 25.0% Rebount Ff % 1st Half: 5-6 83.3% 2nd half: 5-9 55.6% Game: 10-15 66.7% 2

Total 3-Ptr

#### South Carolina 81 • 2-0

			Total	310		IVC	oouii	ius							
**	Player		FG-FGA	FG-FGA	FT-FTA	Off	Def	Tot	PF	TP	Α	TO	Blk	Stl	Min
21	KOTSAR, Maik	f	2-2	0-0	2-2	1	2	3	3	6	0	1	0	0	15
30	SILVA, Chris	f	4-6	0-0	1-2	3	5	8	4	9	0	0	2	0	18
00	THORNWELL, Sindarius	g	5-9	4-6	6-6	2	3	5	1	20	0	0	2	0	27
10	NOTICE, Duane	g	2-5	2-4	0-0	0	0	0	1	6	5	3	0	1	23
15	DOZIER, PJ	g	4-7	3-6	4-4	0	3	3	3	15	5	2	0	1	28
02	GRAVETT, Hassani		2-6	0-3	0-0	0	2	2	2	4	4	3	0	1	17
04	FELDER, Rakym		2-2	2-2	2-2	0	1	1	0	8	3	1	0	0	14
05	BLANTON, TeMarcus		1-1	1-1	0-0	0	1	1	0	3	0	0	0	0	3
12	GUEYE, Khadim		0-0	0-0	0-0	1	1	2	1	0	0	1	1	0	13
14	TUT, Ran		0-0	0-0	0-0	0	3	3	0	0	0	0	1	1	8
20	MCKIE, Justin		5-7	0-2	0-0	0	1	1	0	10	0	0	0	0	22
31	HOLLIMAN, Jarrell		0-1	0-0	0-0	1	0	1	2	0	0	0	0	0	12
	Team					0	2	2							
	Totals		27-46	12-24	15-16	8	24	32	17	81	17	11	6	4	200

FG % 1st Half: 14-24 58.3% 2nd half: 13-22 59.1% Game: 27-46 58.7% Deatha 3FG % 1st Half: 8-13 61.5% 2nd half: 411 36.4% Game: 12-24 50.0% Rebount Ff % 1st Half: 8-8 100.0 2nd half: 7-8 875% Game: 15-16 93.8% L2

Officials: Pat Adams, Joe Lindsay, Jerry Heater Technical fouls: Holy Cross-None. South Carolina-None. Attendance: 9270

Score by periods	1st	2nd	Total
Holy Cross	32	17	49
South Carolina	44	37	81

Last FG - HC 2nd-02:43, SC 2nd-00:32. Largest lead - HC by 1 1st-18:36, SC by 32 2nd-00:32. HC led for 01:01. SC led for 38:43. Game was tied for 00:16. | In Off 2nd Fast | Points | Paint T/O Chance Break Bench | HC 20 9 4 4 9 | SC 30 12 13 14 25 |

#### GAME 3 - SOUTH CAROLINA 70, MONMOUTH 69 NOV. 15. 2016/COLONIAL LIFE ARENA

COLUMBIA, S.C. - PJ Dozier scored the game-winning jumper on a lob from Duane Notice as time expired in overtime Tuesday night at Colonial Life Arena to power South Carolina (3-0) to a 70-69 non-conference win over Monmouth (1-1). Senior guard Sindarius Thornwell led all scorers for the third-straight game with 23 points. He also had nine rebounds and five assists.

Tonight's game marks Carolina's third game in five days to open the 2016-17 season. Carolina got off to a fast start, opening the game on a 13-0 run. Thornwell and Notice each hit 3s as the Gamecocks opened the game 4-of-7 from the field. Monmouth started the game 0-for-9 and didn't get its first bucket until 13:12 left in the first half.

South Carolina pushed its run to 17-2 just before the second media timeout on a Chris Silvia made free throw. The Gamecocks went 9-for-13 from the charity stripe in the first 10 minutes, after a pair of Notice free throws made the score 19-2.

The Hawks would bartle back into the game, cutting the lead to 19-7 with 7:35 left in the opening period, after taking advantage of an 0-for-11 field-goal drought for Carolina that lasted over 10 minutes. Redshirt-sophomore guard TeMarcus Blanton ended the drought after knocking down a 3 to push the Carolina lead to 22-7 with 6:59 left in the half.

Monmouth went on a 6-0 run to cut the lead to nine at 22-13, but the Gamecocks remained ahead 26-13 after back-to-back buckets by senior guard Justin McKie. The Hawks scored the final two baskets of the half to make it 29-22 as the teams headed to the locker room.

Both teams struggled shooting the ball for long stretches in the first half. Monmouth finished the first half 7-for-30 (23.3 percent), while South Carolina shot 8-of-30, good for 26.7 percent.

The Gamecocks started the second half much like half one, going on an 11-0 run after knocking down 4-of-7 shots from the field (57.1 percent). They led 38-22 at the first media timeout. Thornwell (4) and Notice (5) tallied nine of the 11 points on the run.

The Hawks started half two 2-of-9 (22.2 percent) from the field, but then went on a 16-2 run, holding Carolina scoreless for nearly five minutes before a Silva reverse lay-in. McKie and Notice each hit 3s in the stretch to make it 50-46, but the Hawks got back within two at the under-eight media timeout. Monmouth took its first lead at 52-50 with 6:52 left after a put-back lay-in by big man Diago Quinn.

Thornwell scored five-straight points to put the Gamecocks back ahead, 55-52, forcing a timeout by head coach King Rice with 5:45 remaining in the second half. Monmouth then had a four-minute field goal draught before scoring four-straight to tie it up at 58-58 with 1:23 remaining. A pair of Thornwell free throws put Carolina ahead by two with 31.7 seconds left, but Micah Seaborn answered for the Hawks with two free throws of his own to tie the score again.

The Gamecocks turned it over off an inbounds play with eight seconds left. Mon-

The Gamecocks turned it over off an inbounds play with eight seconds left. Monmouth got a shot off from the right wing, but Thornwell skied high to block it. Carolina got the ball back with .07 seconds left. Dozier launched a half-court heave from the left side has rigned in sead out and the search backed to constring the 260.

the left side that rimmed in-and-out and the game headed to overtime tied at 60. Dozier, who did not score in regulation, scored six of the team's 10 points in overtime, to propel Carolina to victory. Hornwell scored the other four points from the free throw line. Nine of his 23 points came from the charity stripe Tuesday night. Notice (15) and Silva (10) joined Thornwell in double-figures. Silva tallied his first career double-double after leading the team with 10 rebounds.

The Hawks finished the game with four players in double-figures. Chris Brady led the way with 17 points and 10 rebounds. Je Lon Hornbeak (14), Micah Seaborn (11) and Justin Robinson (11) were also in double-figures for Monmouth. The Gamecocks held Robinson, who was the unanimous selection for MAAC Preseason Player of the Year, to just 2-of-13 shooting.

#### **GAME 3**



Official Basketball Box Score -- Game Totals -- Final Statistics

Monmouth vs South Carolina

11/15/16 6:30 p.m. ET at Columbia. S.C. (Colonial Life Arena)

#### Monmouth 69 • 1-

		Total	3-Ptr		Rel	bour	ıds							
**	Player	FG-FGA	FG-FGA	FT-FTA	Off	Def	Tot	PF	TP	Α	TO	Blk	Stl	Min
43	Brady, Chris c	7-10	0-1	3-4	4	6	10	3	17	0	2	0	0	32
00	James, Josh g	1-5	0-0	0-0	0	1	1	4	2	1	2	0	2	29
10	Seaborn, Micah g	2-12	1-6	6-8	1	4	5	0	11	2	1	1	4	39
11	Hornbeak, Je'lon g	3-12	1-5	7-7	4	5	9	4	14	2	0	1	3	31
12	Robinson, Justin g	2-13	2-9	5-6	0	2	2	4	11	4	5	0	2	38
01	Sarr, Pierre	2-2	0-0	0-0	0	2	2	2	4	0	1	0	1	5
14	Traore, Mustapha	0-0	0-0	0-0	0	0	0	1	0	0	1	0	0	3
23	Tilghman, Austin	0-0	0-0	0-0	0	1	1	2	0	0	4	0	1	15
30	Stewart, Collin	2-8	2-7	0-0	0	0	0	1	6	1	1	0	2	20
32	Quinn, Diago	1-1	0-0	2-2	1	1	2	3	4	0	0	0	0	4
44	Ibiezugbe, Sam	0-2	0-0	0-0	3	3	6	0	0	0	1	2	0	9
	Team				2	1	3							
	Totals	20-65	6-28	23-27	15	26	41	24	69	10	18	4	15	225

FG % 1st half: 7-30 23.3% 2nd half: 10-29 34.5% OT: 3-6 50.0% Game: 20-65 30.8% Deadbal 3FG % 1st half: 2-13 15.4% 2nd half: 3-14 21.4% 60-11: 1-1 100.0 Game: 6-28 21.4% Rebounds FT % 1st half: 6-8 75.0% 2nd half: 15-16 93.8% OT: 2-3 66.7% Game: 2-27 85.2% 2-4

#### South Carolina 70 • 3-0

			Total	3-Ptr		Rel	oour	ıds							
**	Player		FG-FGA	FG-FGA	FT-FTA	Off	Def	Tot	PF	TP	Α	TO	Blk	Stl	Min
21	KOTSAR, Maik	f	2-5	0-0	0-0	1	1	2	4	4	1	1	0	0	26
30	SILVA, Chris	f	3-5	0-0	4-6	4	6	10	5	10	0	2	2	0	21
00	THORNWELL, Sindarius	g	6-18	2-5	9-11	3	6	9	2	23	5	3	3	2	41
10	NOTICE, Duane	g	5-13	3-8	2-2	2	1	3	1	15	5	3	0	3	41
15	DOZIER, PJ	g	3-10	0-2	0-0	0	2	2	2	6	2	3	0	1	30
02	GRAVETT, Hassani		0-3	0-0	0-2	0	2	2	2	0	1	3	0	1	18
04	FELDER, Rakym		0-1	0-0	0-0	0	0	0	0	0	0	1	0	0	4
05	BLANTON, TeMarcus		1-3	1-2	1-2	1	3	4	0	4	0	1	0	0	7
12	GUEYE, Khadim		0-0	0-0	0-0	0	0	0	2	0	0	1	0	0	1
20	MCKIE, Justin		3-10	1-6	1-2	2	4	6	2	8	0	2	0	0	27
31	HOLLIMAN, Jarrell		0-0	0-0	0-0	1	1	2	2	0	1	0	0	0	9
	Team					2	4	6							
	Totals		23-68	7-23	17-25	16	30	46	22	70	15	20	5	7	225

FG % 1st Half: 8-30 26.7% 2nd half: 12-32 37.5% 0T: 3-6 50.0% Game: 23-68 33.8% Deadball 3FG % 1st Half: 3-10 30.0% 2nd half: 4-12 33.3% 0T: 0-1 0.0% Game: 7-23 30.4% Rebounds FT % 1st Half: 10-15 66.7% 2nd half: 3-6 50.0% 0T: 4-4 100.0 Game: 17-25 68.0% 7-2

Officials: Ted Valentine, Vladimir Voyard-Tadal, William Covington Technical fouls: Monmouth-None. South Carolina-None. Attendance: 9779

Score by periods	1st	2nd	OT	Total
Monmouth	22	38	9	69
South Carolina	29	31	10	70

Last FG - MON OT-01:02, SC 0T-00:00. Largest lead - MON by 2 2nd-06:52, SC by 18 2nd-15:23. MON led for 01:45. SC led for 39:22. Game was tied for 03:53. | In Off 2nd Fast | Points | Paint | T/O | Chance Break Bench | MON | 26 | 13 | 17 | 10 | 14 | SC | 24 | 10 | 12 | 0 | 12 |

Score tied - 7 times. Lead changed - 6 times.

#### GAME 4 - SOUTH CAROLINA 90, SC STATE 52 NOV. 18. 2016/COLONIAL LIFE ARENA

COLUMBIA, S.C. - South Carolina (4-0) picked up a non-conference home win Friday night after downing South Carolina State (1-2) 92-50. Senior guard Sindarius Thornwell led all scorers for the fourth-straight game with 22 points (8-0f-15 from the field). It was Thornwell's third 20-point game of the season.

Carolina went to the first media timeout up 11-3, after starting the game 5-of-7 from the field. The Bulldogs cut the lead to 13-8 after an Edward Stephens 3. The Gamecocks then held the Bulldogs scoreless for the next 3:25 (14:44 to 11:19). Two Khadim Gueye free throws and a jumper by Maik Kotsar pushed the lead back to nine at 17-8 at the 13:44 mark in the opening period.

In the first 10 minutes, Carolina held SC State to just 29 percent shooting (4-of-14). The Gamecocks were the exact opposite, starting the game shooting 59 percent from the field (10-for-17).

Kotsar put Carolina up 25-11 after a nifty reverse layup with 8:56 left in the opening half to force Bulldogs head coach Murray Garvin to take his first timeout of the game. After the timeout, the Gamecocks went on a 10-2 run after 3s from sophomore guard PJ Dozier and r-sophomore guard Hassani Gravett.

Thornwell pushed the lead to 40-18 after knocking down a corner 3 with five minutes left to play in the opening half. The Lancaster, S.C. native, then hit another 3 with 1:46 left to push Carolina's lead to 45-23. The 3 gave him 16 first-half points, which led all scorers. The Gamecocks ended the half on a 5-0 run to take a 50-25 lead at the break. Kotsar had eight points at the break and led the team with seven rebounds. The Bulldogs did not connect for a field goal the final 2:41 of the first half and finished 9-for-28 (32 percent) from the field.

Carolina continued to build on its lead in the second half. Kotsar hit double-figures for the first time in his career with 16:54 left in the game after a put back lay-in off a Thornwell miss. The lay-in opened up a 30-point lead for the home team, 60-30.

The Gamecocks would lead by 26 or more for the rest of the night.

Kotsar, a native of Tallin, Estonia, finished the game with 15 points and eight rebounds. He was a perfect 7-of-7 from the field.

Chris Silva also was in double-figures with 11 points. He also had seven rebounds, including four on the offensive end.

Eric Eaves, the Bulldogs leading returner scorer, finished with a game-high 14 points for SC State.

#### **GAME 4**



Official Basketball Box Score -- Game Totals -- Final Statistics SC State vs South Carolina 11/18/16 6:30 p.m. ET at Columbia, S.C. (Colonial Life Arena)

Rebounds

Total 3-Ptr

#### SC State 50 • 1-2

00	Player		FG-FGA	FG-FGA	FT-FTA	Off	Def	Tot	PF	TP	Α	TO	Blk	Stl	Min
02	RILEY, Tashombe	f	3-8	0-1	4-6	1	1	2	3	10	0	0	0	0	26
24	KINARD, Ian	f	1-5	0-1	2-5	1	5	6	4	4	0	3	0	0	27
03	MORTIMER, Greg	g	1-6	0-1	2-2	2	0	2	0	4	2	2	0	1	28
10	RICHARDSON, "JJ" Jam	g	2-11	1-2	0-0	1	3	4	1	5	0	3	0	1	21
22	EAVES, "EJ" Eric	q	6-11	3-6	3-4	0	1	1	2	18	3	2	0	1	28
00	JONES, "LB" Earnest		0-0	0-0	0-0	0	0	0	0	0	0	0	0	0	2
01	STEPHENS,Edward		1-4	1-3	2-2	0	3	3	1	5	1	2	0	1	23
05	FIELDS,Ozante		0-0	0-0	0-0	0	0	0	4	0	0	1	0	0	7
11	POWELL, Raynor Janai		1-2	0-0	0-0	0	0	0	1	2	0	1	0	1	15
20	WILLIAMS, Bobby		0-0	0-0	0-0	0	1	1	0	0	0	0	0	0	3
21	BOTTENBERG, David		0-1	0-0	0-0	0	0	0	0	0	0	0	0	1	3
34	REID, Jaylen		1-1	0-0	0-0	0	0	0	2	2	0	0	0	0	10
35	APPLEWHITE, Damani		0-3	0-0	0-2	0	0	0	1	0	0	0	1	0	7
	Team					3	2	5							
	Totals		16-52	5-14	13-21	8	16	24	19	50	6	14	1	6	200
FG	6 % 1st Half: 9-28 32.1% 2	nc	half: 7-	24 29.2	!% Gan	ne: 1	6-52	30	.8%						eadbal

FG % 1st Half: 9-28 32.1% 2nd half: 7-24 29.2% Game: 16-52 30.8% 3FG % 1st Half: 3-8 37.5% 2nd half: 2-6 33.3% Game: 5-14 35.7% FV % 1st Half: 4-6 66.7% 2nd half: 9-15 60.0% Game: 13-21 61.9%

#### South Carolina 92 • 4-0

		· IULai	J-FU		Lei	Journ	us .							
**	Player	FG-FGA	FG-FGA	FT-FTA	Off	Def	Tot	PF	TP	Α	TO	Blk	Stl	Min
21	KOTSAR, Maik f	7-7	0-0	1-3	4	4	8	1	15	1	0	2	0	23
30	SILVA, Chris f	3-5	0-0	5-5	3	4	7	2	11	0	1	3	0	14
00	THORNWELL, Sindarius g	8-15	2-6	4-4	2	3	5	2	22	1	2	0	1	25
10	NOTICE, Duane g	1-5	1-5	2-2	0	0	0	1	5	4	3	0	0	25
15	DOZIER, PJ g	2-7	2-4	2-2	0	2	2	1	8	6	1	0	3	21
02	GRAVETT, Hassani	3-6	2-4	0-0	0	2	2	2	8	1	0	0	0	16
04	FELDER, Rakym	4-7	1-2	0-1	1	3	4	3	9	2	3	2	2	17
12	GUEYE, Khadim	1-3	0-0	4-4	2	3	5	0	6	0	0	2	0	17
13	CORCHIANI, Tommy	0-0	0-0	0-0	0	1	1	2	0	0	0	0	0	3
14	TUT, Ran	1-2	0-0	0-0	1	2	3	0	2	0	0	0	0	7
20	MCKIE, Justin	3-6	0-2	0-0	1	3	4	1	6	2	0	0	0	21
25	SCHMITT, Christian	0-1	0-1	0-0	0	0	0	0	0	0	2	0	0	3
31	HOLLIMAN, Jarrell	0-1	0-0	0-0	0	1	1	2	0	0	0	0	0	8
	Team				3	2	5				1			
	Totals	33-65	8-24	18-21	17	30	47	17	92	17	13	q	6	200

FG % 1st Half: 19-34 55.9% 2nd half: 14-31 45.2% Game: 33-65 50.8% Deadbal 3FG % 1st Half: 6-14 42.9% 2nd half: 2-10 20.0% Game: 3-24 33.3% Rebound Ff % 1st Half: 6-8 75.0% 2nd half: 12-13 92.3% Game: 18-21 85.7% 1

Officials: Tim Gattis, Ray Natilli, Jason Baker Technical fouls: SC State-None. South Carolina-None. Attendance: 10159

Score by periods	1st	2nd	Total
SC State	25	25	50
South Carolina	50	42	92

Last FG - SCSUM 2nd-06:04, SC 2nd-02:19. Largest lead - SCSUM by 3 1st-19:08, SC by 43 2nd-02:19. SCSUM led for 01:05. SC led for 38:03. Game was tied for 00:52. Score tied - 0 times. Lead changed - 1 times

#### GAME 5 - SOUTH CAROLINA 61, 25/24 MICHIGAN 46 NOV. 23. 2016/COLONIAL LIFE ARENA

COLUMBIA, S.C. - South Carolina (5-0) stifled No. 25/24 Michigan (4-1) 61-46 at Colonial Life Arena Wednesday evening, handing the Wolverines their first loss of the season. The Gamecocks had four players in double figures, led by senior guard Sindarius Thornwell, who finished with 21 points and 10 rebounds. It was the Lancaster, S.C. native's fourth-straight game scoring 20-plus and his first double-double of the season.

Carolina threw the first punch Wednesday evening, jumping out to a 13-5 lead at the first media timeout with 15:42 left in the first half. Notice and Silva combined for 10 of the team's first 12 points with five apiece.

Three forced turnovers and a 6-2 advantage on the boards aided the Gamecocks solid start. The Wolverines countered with a 7-0 run to bring the score to 13-12 as Carolina went scoreless for over four minutes.

went scorees for over four minutes.

Michigan struggled to shoot the ball against South Carolina's stifling defense the entire first half, but was able to keep the game tight with solid shooting from the charity stripe. Eleven of the team's first 18 points came from the free throw line, as they went 11-of-12 (94 percent).

The Wolverines led 20-19 but a Thornwell 3 put the Gamecocks back in front 22-19 with 7:56 left in the first half. Thornwell started the game 4-of-6 with nine points. Michigan answered right away and the teams headed to the under eight media timeout tied at 22-22. Up to that point, the Wolverines were just 5-of-19 (26 percent) from the field and 1-for-10 (10 percent) from behind the arc.

from the field and 1-for-10 (10 percent) from behind the arc.

Senior guard Justin McKie came off the bench and scored five-straight points to put
Carolina back ahead 27-23. The Gamecocks remained ahead 29-25 at the final media
timeout of the half with 3:43 left. Michigan's poor shooting continued, as it was 5-for20 (25 percent) up to that point.

Notice ended the first half emphatically for Carolina with a coast-to-coast transi-

Notice ended the first half emphatically for Carolina with a coast-to-coast transition layup with 20 seconds left. His layup put the Gamecocks up 33-27 at the half. Carolina held the Wolverines scoreless the final 3:19 of the half. Thormwell led all scorers in the first half with 11 points on 5-of-8 shooting. Michigan shot 6-of-24 (25 percent) and 1-of-12 from behind the 3-point line. Sophomore PJ Dozier did an outstanding job on the Wolverines leading scorer, Zak Irvin, as he went 2-of-8 and scored just five points.

It was much of the same story for Michigan in the second half, as they started 1-for-6 from the field. Sophomore Hassani Gravett hit a jumper from the right wing to put Carolina up 37-29 with 15:47 left in the game. A Notice layup then put Carolina up by 10 with 14:48 left. It was the Gamecocks' first double-digit lead of the game.

Michigan's Muhammad-Ali Abdur-Rahkman tallied a 3-point play on the ensuing possession to cut the lead to seven at 39-32. That would be the closest the Wolverines would get the rest of the night. Abdur-Rahkman's lay-in ended a 4:08 scoring drought.

After a timeout by Michigan head coach John Beilein, freshman Maik Kotsar scored on an aggressive dribble drive to his left with 10:54 left to put Carolina up 43-33. A pair of Thornwell free throws then pushed the lead to 45-33 with 10:06 left.

An and-1 put back layup by Wolverine big man Mark Donnal ended a 6:53 scoring

An and-1 put back layup by Wolverine big man Mark Donnal ended a 6:53 scoring draught for Michigan. He made the ensuing free throw to cut the lead to 51-40 with 7:35 left. Gravett halted the momentum with a lob to Silva he threw down a thunderous dunk to push the lead back to 13 at 53-40.

ous dunk to push the lead back to 13 at 53-40. With 3:07 left, Kotsar slipped to the hoop again. Thornwell fed him and the freshman big man finished for his 10th point, giving Carolina its biggest lead of the game at 59-43 with 3:07 left.

A Dozier steal put the game on ice in the final 1:20. He threw an outlet pass to Thornwell, who threw it ahead to Notice. The Toronto, Ontario, native, finished to put Carolina up 61-46 with 1:14 left.

#### **GAME 5**



Official Basketball Box Score -- Game Totals -- Final Statistics

Michigan vs South Carolina

11/23/16 5 p.m. ET at Columbia, S.C. (Colonial Life Arena)

Rebounds

Total 3-Ptr

#### Michigan 46 • 4-1

**	Player		FG-FGA	FG-FGA	FT-FTA	Off	Def	Tot	PF	TP	Α	TO	Blk	Stl	Min
05	Wilson, DJ	f	1-5	0-2	0-0	2	2	4	2	2	0	0	0	0	29
13	Wagner, Moritz	f	0-2	0-0	2-4	2	1	3	1	2	0	1	0	0	16
21	Irvin, Zak	f	2-13	0-4	1-2	2	2	4	5	5	1	8	0	1	30
10	Walton Jr., Derrick	g	3-14	2-9	7-8	0	4	4	1	15	0	0	0	0	34
12	Abdur-Rahkman, M-A	g	2-8	0-4	3-5	3	1	4	2	7	0	2	0	3	34
03	Simpson, Xavier		0-1	0-1	2-2	0	1	1	2	2	1	1	0	0	8
15	Teske, Jon		0-0	0-0	0-0	1	2	3	0	0	0	0	0	1	4
20	Lonergan, Sean		0-0	0-0	0-0	0	0	0	0	0	0	0	0	0	2
22	Robinson, Duncan		1-5	0-4	0-0	1	2	3	1	2	0	2	0	0	16
23	Watson, Ibi		0-1	0-1	1-2	0	0	0	0	1	0	0	0	1	7
34	Donnal, Mark		1-3	0-1	8-9	4	0	4	3	10	0	1	0	1	20
	Team					3	3	6				1			
	Totals		10-52	2-26	24-32	18	18	36	17	46	2	16	0	7	200

FG % 1st Half: 6-24 25.0% 2nd half: 4-28 14.3% Game: 10-52 19.2% 3FG % 1st Half: 1-12 8.3% 2nd half: 1-14 7.1% Game: 2-26 7.7% FT % 1st Half: 14-18 77.8% 2nd half: 10-14 71.4% Game: 24-32 75.0%

#### South Carolina 61 • 5-0

	Player		FG-FGA	FG-FGA	FT-FTA	Off	Def	Tot	PF	TP	Α	TO	Blk	Stl	Min
21	KOTSAR, Maik	f	4-7	0-0	2-2	2	3	5	3	10	2	0	0	0	23
30	SILVA, Chris	f	3-5	0-0	4-5	2	1	3	4	10	1	2	1	0	14
00	THORNWELL, Sindarius	g	8-12	2-4	3-5	1	9	10	1	21	3	4	3	1	32
10	NOTICE, Duane	g	5-12	1-5	2-4	2	3	5	1	13	0	0	0	1	35
15	DOZIER, PJ	g	0-5	0-1	0-0	1	1	2	4	0	0	3	1	2	17
02	GRAVETT, Hassani		1-6	0-3	0-0	2	2	4	2	2	4	1	0	0	29
04	FELDER, Rakym		0-1	0-0	0-2	0	0	0	2	0	0	1	0	1	11
12	GUEYE, Khadim		0-2	0-0	0-0	1	1	2	2	0	0	0	0	0	13
14	TUT, Ran		0-0	0-0	0-0	0	0	0	0	0	0	0	0	0	1
20	MCKIE, Justin		2-3	1-2	0-0	0	4	4	3	5	0	0	1	0	17
24	KEITA, Sedee		0-0	0-0	0-0	1	0	1	2	0	0	2	0	0	8
	Team					3	1	4							
	Totals		23-53	4-15	11-18	15	25	40	24	61	10	13	6	5	200

FG % 1st Half: 13-31 41.9% 2nd half: 10-22 45.5% Game: 23-53 43.4% 3FG % 1st Half: 3-7 42.9% 2nd half: 1-8 12.5% Game: 4-15 26.7% FT % 1st Half: 4-7 57.1% 2nd half: 7-11 63.6% Game: 11-18 61.1%

Officials: Doug Shows, Joe DeRosa, Joe Lindsay Technical fouls: Michigan-None. South Carolina-None. Attendance: 13051

	1st	2nd	Total
Michigan	27	19	46
South Carolina	33	28	61

Last FG - MICH 2nd-01:54, SC 2nd-01:14. Largest lead - MICH by 3 1st-08:40, SC by 16 2nd-03:07. MICH led for 01:48, SC led for 35:55. Game was tied for 01:45. | In Off 2nd Fast | Points Paint T/O Chance Break Bench MICH 8 8 10 0 15 SC 36 14 9 8 7

Score tied - 2 times. .ead changed - 4 times.

#### GAME 6 - SOUTH CAROLINA 64, #18/16 SYRACUSE NOV. 26, 2016/BROOKLYN, NY. (BARCLAYS CENTER)

BROOKLYN - The South Carolina men's basketball team picked up another top-25 victory Saturday afternoon, earning a 64-50 win over No. 18/16 Syracuse (4-1) in the Barclays Center in Brooklyn, N.Y. as part of the Brooklyn Hoops Holiday Invite. The Gamecocks (6-0) had three players score 15 points or more, and used a fierce defensive effort to hold the Orange to 36 points under their season scoring average.

The Gamecocks set the tone early against Syracuse, softening its vaunted zone defense with a pair of 3s from Sindarius Thornwell and PJ Dozier to open the game. It took Carolina just 25 seconds to earn a lead it held for the entire half—and ultimately, the game—and after an 8-0 run the lead grew to 20-11 and remained at least a two-possession game for the final 10 minutes of the period.

South Carolina's defense frustrated and harassed the Orange, limiting them to just eight field goals total in the half and a 34 percent success rate from the floor. Driven by 21 points combined from Thornwell and Dozier, the Gamerococks took a 37-26 lead into the halftime break. As a team, South Carolina shot 50 percent in the half, making 11-of-21 attempts on two-point field goals thanks to great dribble penetration from the point guard tandem of Dozier and Thornwell. The duo's ability to get inside Syracuse's zone paid off all afternoon, with South Carolina enjoying a 30-8 margin in points in the paint by the time the final buzzer sounded.

Syracuse made a strong push out of intermission, starting with an 8-3 run to get the Barclays Center crowd of 8,733 on their feet in a 40-34 game. A Thornwell layup off a Maik Kotsar steal broke off the momentum for a spell, but Syracuse's pressure did not let up. Freshman Sedee Keita gave South Carolina some juice off a big block on a dunk attempt, with the ensuing rebound scooped up and taken coast-to-coast by Hassani Gravett for the lay-in. After the Orange split a pair of free throws, Duane Notice relived some more pressure on a deep 3-pointer to make it a 47-39 game with 13 minutes still to play in the game.

Foul troubles would be a major hurdle early in the second half for the Game-cocks, as Syracuse went into the double bonus with 11 minutes still to play while the Gamecocks saw the Orange whistled just twice in the same span. Free throw opportunities gave Syracuse a chance stop the clock and cut into its deficit, but Frank Howard missed four straight shots at the line to keep Carolina ahead by three possessions, 51-43, at the eight-minute mark. South Carolina's defense made sure that free throws would be the best looks the opposition could get; the Gamecocks held Syracuse without a made field goal from the 15:16 mark until a 3-pointer finally broke the spell with 6:37 to play.

South Carolina's offense would not enjoy the same success as its defense, though, as a scoring drought from 10:32 to 4:37 kept it from taking advantage of Syracuse's struggles. Kotsar flipped in his tenth point of the game off a helper from Thornwell to snap the dry spell and make it 53-46 with four minutes to go. The Orange's 17th turnover of the game on the following possession helped Carolina continue what would become a key 6-0 run over a span of three and a half minutes that put the Gamecocks back ahead by double-digits, 57-46, and they would cruise to the 64-50 win thanks to a 7-of-8 success rate at the free throw line down the stretch and just one Syracuse field goal over the final three minutes.

#### **GAME 6**



Official Basketball Box Score – Game Totals – Final Statistics South Carolina vs Syracuse 11/26/16 2:30 p.m. at Brooklyn, N.Y. (Barclays Center)

#### South Carolina 64 • 6-0

			lotal	3-Ptr		Kel	oour	Ids							
**	Player		FG-FGA	FG-FGA	FT-FTA	Off	Def	Tot	PF	TP	Α	TO	Blk	Stl	Min
21	KOTSAR, Maik	f	7-9	0-0	2-2	0	2	2	3	16	0	2	0	2	30
30	SILVA, Chris	f	1-4	0-0	1-2	4	2	6	3	3	1	2	0	0	16
00	THORNWELL, Sindarius	g	3-6	1-2	9-10	2	4	6	3	16	5	3	0	3	31
10	NOTICE, Duane	g	2-7	2-4	1-2	1	2	3	3	7	2	1	0	1	32
15	DOZIER, PJ	g	7-16	1-4	0-0	2	8	10	3	15	1	3	0	3	29
02	GRAVETT, Hassani		1-4	0-2	0-0	0	3	3	1	2	2	1	0	2	21
04	FELDER, Rakym		0-0	0-0	0-0	0	0	0	2	0	0	0	0	0	2
05	BLANTON, TeMarcus		1-1	0-0	0-0	0	0	0	0	2	0	0	0	0	4
12	GUEYE, Khadim		0-0	0-0	0-0	0	0	0	2	0	0	0	0	0	4
20	MCKIE, Justin		1-2	0-1	1-3	0	2	2	0	3	1	2	0	0	16
24	KEITA, Sedee		0-2	0-0	0-0	0	1	1	1	0	1	1	1	1	15
	Team					1	3	4							
	Totals	Ī	23-51	4-13	14-19	10	27	37	21	64	13	15	1	12	200

FG % 1st Half: 14-28 50.0% 2nd half: 9-23 39.1% Game: 23-51 45.1% Deadb 3FG % 1st Half: 3-7 42.9% 2nd half: 1-6 16.7% Game: 4-13 30.8% Rebour FT % 1st Half: 6-9 6.67% 2nd half: 6-10 80.0% Game: 14-19 73.7% 2

#### Syracuse 50 • 4-1

			lotal	3-Ptr		Kel	oour	IOS .							
**	Player	F	G-FGA	FG-FGA	FT-FTA	Off	Def	Tot	PF	TP	Α	TO	Blk	Stl	Min
20	LYDON, Tyler	f .	5-12	3-5	5-6	0	7	7	2	18	0	6	0	1	35
21	ROBERSON, Tyler	f	0-3	0-0	1-2	3	3	6	2	1	0	2	0	0	21
32	COLEMAN, DaJuan	:	1-2	0-0	2-4	1	3	4	2	4	1	0	0	1	15
01	HOWARD, Frank	,	3-7	1-2	3-7	0	0	0	3	10	3	1	0	2	24
03	WHITE III, Andrew	1	3-9	1-5	3-4	0	3	3	2	10	0	1	0	1	34
04	GILLON, John	П	1-1	1-1	0-1	0	1	1	0	3	3	5	0	1	28
12	THOMPSON, Taurean	Т	1-6	0-1	2-2	1	1	2	4	4	0	2	0	0	13
13	CHUKWU, Paschal		0-2	0-0	0-0	3	1	4	4	0	0	0	1	0	17
25	BATTLE, Tyus		0-2	0-1	0-0	0	0	0	0	0	2	0	1	0	13
	Team					1	2	3							
	Totals	1	14-44	6-15	16-26	9	21	30	19	50	9	17	2	6	200

FG % 1st Half\* 8-23 34.8% 2nd half\* 6-21 28.6% Game: 14-44 31.8% Deadb 37G % 1st Half\* 4-8 50.0% 2nd half\* 2-7 28.6% Game: 6-15 40.0% Rebour FT % 1st Half\* 6-9 66.7% 2nd half\* 10-17 58.8% Game: 16-26 61.5% 4

Officials: Brent Hampton, Tony Green, Lamar Simpson Technical fouls: South Carolina-None. Syracuse-None. Attendance: 8733

Accentance: O'S Brooklyn Hoops Holiday Invitational Most Outstanding Player: Sindarius Thornwell (SC)

Score by periods	1st	2nd	Total
South Carolina	37	27	64
Syracuse	26	24	50

Last FG - SC 2nd-01:25, SU 2nd-01:02. Largest lead - SC by 16 2nd-01:25, SU None. SC led for 39:35. SU led for 00:00. Game was tied for 00:25.

#### GAME 7 - NO. 20/23 CAROLINA 68, VERMONT 50 DEC. 1, 2016/COLONIAL LIFE ARENA

COLUMBIA, S.C. - No. 20/23 South Carolina (7-0) downed Vermont (6-3) 68-50 Thursday night to remain undefeated. Sophomore PJ Dozier tallied a new career-high 21 points to lead the way for the Gamecocks. Freshman Maik Kotsar (14), sophomore Chris Silva (12) and senior Sindarius Thornwell (11) were also in double-figures.

Carolina jumped out to a 7-3 lead at the first media timeout behind five points from Dozier. The Gamecock defense was stifling in the early goings as the Catamounts started the game 1-for-6 from the field (16.7 percent). Two free throws by Dre Willis cut the lead to 7-5 and ended a 4:09 scoreless draught for Vermont with 13:11 left in the first half.

The game then went back-and-forth the next few minutes as the teams traded baskets. A jumper by Vermont's Cam Ward cut it to 13-11 with 12:01 remaining in the first half, but five-straight points by Thornwell pushed the Gamecocks' lead to 18-11.

Vermont closed the gap, but South Carolina pushed the lead back to seven at 24-17 on a jumper from Hassani Gravett. A Vermont 3-pointer and a free throw brought the game back to three points at 24-21 before Silva scored seven-straight points to make it 31-23, giving Carolina its biggest lead of the half at the under-four media timeout. Dozier hit a 3 to make it 34-23 on the first possession out of the timeout. The made 3 marked a scorching 14-for-21 (66.7 percent) start from the field for the Gamecocks.

A Silva and-1 play made it 39-25 with 2:21 left. Vermont would close the half on a 7-4 run, as Carolina led 43-32 at the break. Dozier and Silva were both in double-figures for the Gamecocks with 12 points apiece at halftime. The duo tied for the team-lead in rebounds as well with four. Thornwell nearly broke into double-figures for Carolina, as he tallied nine points in the opening period. The Gamecocks finished half one 17-of-28 (60.7 percent) from the field.

Carolina came out firing on all cylinders in the second half. Two quick baskets by Kotsar and a transition alley hoop from Thornwell to Dozier forced Catamount head coach John Becker to take a timeout just two minutes into the half after the 6-0 run by the Gamecocks.

The run was stretched to 13-1 after a Dozier made 3 with 16:10 left in the game. South Carolina's hot first half shooting continued as they started 6-of-7 (85.7 percent) from the field after the break.

The Gamecocks led 58-37 at the under 12 media timeout with 11:09 left after pushing the run to 16-5. From there, Carolina would lead by 19 or more the rest of the game.

Kotsar exploded in the second half with 12 points to lead all scorers. Dozier added nine and tallied his first career 20-point game with 4:52 left after a made layup. Thornwell got into double-figures with a made put back late, as he finished with 11 points and led the team with nine assists, which tied a career single-game high for the senior. The Lancaster, S.C. native, has been in double-figures every game this season for South Carolina.

#### **GAME 7**



Official Basketball Box Score -- Game Totals -- Final Statistics
Vermont vs South Carolina
12/1/16 6:30 p.m. ET at Columbia, S.C. (Colonial Life Arena)

#### Vermont 50 • 6-3

		Total	3-Ptr		Rel	oour	ıds							
**	Player	FG-FGA	FG-FGA	FT-FTA	Off	Def	Tot	PF	TP	Α	TO	Blk	Stl	Min
03	Lamb, Anthony f	5-9	1-3	1-3	1	2	3	5	12	0	6	0	1	23
35	Henson, Payton f	2-5	0-1	2-2	4	4	8	0	6	0	2	0	1	27
02	Bell-Haynes, Trae g	2-5	0-0	1-2	0	0	0	0	5	0	3	0	4	15
20	Duncan, Ernie g	2-9	2-7	0-0	0	3	3	2	6	1	0	0	0	33
34	Steidl, Kurt g	1-7	1-6	0-0	0	3	3	0	3	0	1	0	0	24
01	Hearlihy, Josh	1-3	0-1	0-0	1	0	1	1	2	1	0	1	0	17
12	Payen, Darren	0-1	0-0	0-0	0	1	1	0	0	0	0	0	0	3
14	Ward, Cam	2-5	1-2	0-0	0	1	1	2	5	2	3	0	0	17
24	Wills, Dre	2-4	0-0	4-5	2	3	5	2	8	1	2	0	1	23
25	Urquhart, Drew	1-3	0-0	1-2	1	2	3	2	3	0	1	1	0	18
	Team				1	2	3							
	Totals	18-51	5-20	9-14	10	21	31	14	50	5	18	2	7	200

FG % 1st Half: 11-27 40.7% 2nd half: 7-24 29.2% Game: 18-51 35.3% Deadbal 3FG % 1st Half: 4-11 36.4% 2nd half: 1-9 11.1% Game: 5-20 25.0% Rebound FT % 1st Half: 6-7 85.7% Qnd half: 3-7 42.9% Game: 9-14 64.3% 1.2

#### South Carolina 68 • 7-0

**	Player		FG-FGA	FG-FGA	FT-FTA	Off	Def	Tot	PF	TP	Α	TO	Blk	Stl	Min
21	KOTSAR, Maik	f	7-10	0-0	0-0	0	5	5	2	14	0	2	0	1	26
30	SILVA, Chris	f	5-6	0-0	2-2	3	3	6	3	12	0	2	2	1	18
00	THORNWELL, Sindarius	g	4-10	1-2	2-2	3	2	5	1	11	9	1	0	3	29
10	NOTICE, Duane	g	1-6	0-4	0-0	0	2	2	1	2	4	2	0	0	28
15	DOZIER, PJ	g	9-15	3-5	0-1	1	5	6	3	21	1	3	0	3	32
02	GRAVETT, Hassani		1-2	0-0	0-0	0	0	0	0	2	0	2	0	0	10
04	FELDER, Rakym		0-1	0-0	0-0	0	2	2	0	0	1	0	0	1	13
12	GUEYE, Khadim		0-1	0-0	0-0	0	0	0	2	0	0	0	0	0	6
13	CORCHIANI, Tommy		0-0	0-0	0-0	0	0	0	0	0	0	0	0	0	1
14	TUT, Ran		0-1	0-0	0-0	0	2	2	0	0	0	0	0	0	3
20	MCKIE, Justin		1-6	0-2	0-0	1	2	3	1	2	3	0	0	2	20
24	KEITA, Sedee		1-4	0-0	2-2	1	2	3	2	4	0	1	0	0	10
25	SCHMITT, Christian		0-0	0-0	0-0	0	0	0	0	0	0	0	0	0	1
31	HOLLIMAN, Jarrell		0-0	0-0	0-0	0	0	0	0	0	0	0	1	0	3
	Team					1	1	2							
	Totals		29-62	4-13	6-7	10	26	36	15	68	18	13	3	11	200

FG % 1st Half: 17-28 60.7% 2nd half: 12-34 35.3% Game: 29-62 46.8% Deadbal 3FG % 1st Half: 3-8 37.5% 2nd half: 1-5 20.0% Game: 4-13 30.8% Rebound FT % 1st Half: 6-7 85.7% 2nd half: 0-0 0.0% Game: 6-7 85.7% 1.1

Officials: Pat Adams, Jeffrey Clark, Michael Stephens Technical fouls: Vermont-None. South Carolina-None. Attendance: 11579

Score by periods	1st	2nd	Total
Vermont	32	18	50
South Carolina	43	25	68

Last FG - VERMONT 2nd-01:12, SC 2nd-04:00. Largest lead - VERMONT None, SC by 23 2nd-16:10. VERMONT led for 00:00. SC led for 38:00. Game was tied for 02:00. oints Paint T/O Chance Break Benc ERMON 18 11 11 3 18 C 46 24 11 9 8 Score tied - 1 time.

#### GAME 8 - NO. 20/23 CAROLINA 70, FIU 54 DEC. 4, 2016/COLONIAL LIFE ARENA

COLUMBIA, S.C. - No. 20/23 South Carolina (8-0) picked up its eighthstraight win of the season after defeating FIU (3-6) 70-54 at Colonial Life Arena on Sunday afternoon. Senior guard Duane Notice tied a career-high with 27 points. He was on fire from deep, knocking down six 3s, which set a new-career high. Joining Notice in double-figures was sophomore PJ Dozier (20), who logged his second-straight 20-point game.

Carolina got off to another solid start as Dozier faked a pass to the corner and pulled up from the left wing knocking down a 3 with 17:11 remaining in the first half. The made long-ball forced a Panther time out just three minutes in as the Gamecocks opened play on a 7-0 run.

The lead was pushed to 11-5 at the first media timeout. Dozier, who came into the game fresh off a career-high 21 points in the team's win over Vermont on Thursday, remained hot from the field scoring seven of Carolina's first 11 points.

Freshman Rakym Felder pinpointed a long pass down the floor to Notice who laid it in to make it 15-7. FIU cut the score to 19-14 after an Anthony Boswell 3 from the corner.

The Gamecocks then went on another 7-0 run as Notice knocked down a trey ball from the right wing to move the lead to double-digits at 26-14 with 5:07 left in the first half. Another Notice 3 with 3:54 left pushed him into double-figures on the score sheet.

Freshman Maik Kotsar snagged an offensive rebound on Carolina's final offensive possession of the half and found a wide-open Notice, who was sportting up behind the arc. Notice knocked down his third 3 of the half and put the Gamecocks up 36-22 at the break. The Toronto, Ontario, native, led all scorers with 14 at halftime. Dozier joined him in double-figures with 11 (4-for-4). Carolina's stingy defense forced a season-high 14 turnovers in the first half.

FIU big man Michael Kessens scored via layup to cut the Gamecocks' lead to 13 with 11:14 left, but Carolina answered with a 7-0 run to push the lead to 20 with 6:37 remaining. The Gamecocks would lead by 16 or more the rest of the way.

Notice broke 20 on the score sheet after hitting his fifth 3 of the game with 4:54 left to put the Gamecocks up 61-40. Dozier tallied his 20th point with a free throw on the ensuing possession. Notice's career-high sixth 3 came with 3:21 left. He finished 8-of-13 from the field and 6-of-10 from behind the arc. Dozier went 7-for-13 from the field, including 2-for-4 from deep. The Columbia, S.C., native, had seven rebounds which tied sophomore Chris Silva for the team lead. Felder led the team with four assists.

#### **GAME 8**



Official Basketball Box Score -- Game Totals -- Final Statistics
FIU vs South Carolina
12/4/16 2 p.m. ET at Columbia, S.C. (Colonial Life Arena)

#### FIU 54 • 3-6

						ooun								
**	Player	FG-FGA	FG-FGA	FT-FTA	Off	Def	Tot	PF	TP	Α	TO	Blk	Stl	Min
00	KESSENS, Michael f	4-8	0-0	4-6	4	6	10	4	12	0	5	0	0	26
24	SMITH, Cameron f	2-3	0-0	0-0	2	6	8	2	4	0	1	1	1	28
04	WILLIAMS, Kimar g	2-5	0-1	2-4	0	2	2	3	6	0	5	0	1	18
11	BOSWELL, Anthony g	3-6	2-4	2-2	0	4	4	0	10	0	0	0	0	31
12	NOTTAGE, Eric g	7-11	3-4	3-4	0	6	6	4	20	2	5	0	2	27
01	STEPHEN, Elmo	0-4	0-3	0-0	1	1	2	0	0	2	1	0	0	23
05	LOCKETT, Eric	0-3	0-0	0-0	0	0	0	2	0	1	2	0	0	14
20	BIVENS, Richard	0-0	0-0	0-0	0	0	0	0	0	0	1	0	0	3
23	WHITAKER, Ronald	1-3	0-1	0-0	0	0	0	3	2	0	1	0	1	9
31	DOUGLAS, Michael	0-3	0-2	0-0	0	1	1	0	0	0	1	0	2	21
	Team				0	2	2				1			
	Totals	19-46	5-15	11-16	7	28	35	18	54	5	23	1	7	200

Total 3-Ptr

FG % 1st Half: 8-20 40.0% 2nd half: 11-26 42.3% Game: 19-46 41.3% Dead 5FG % 1st Half: 2-7 28.6% 2nd half: 3-8 37.5% Game: 5-15 33.3% Rebox FT % 1st Half: 4-4 10.00.2 On half: 7-12 S3-3% Game: 11-16 68.0% 2.7.

#### South Carolina 70 ● 8-0

**	Player	FG-FGA	FG-FGA	FT-FTA	Off	Def	Tot	PF	TP	Α	TO	Blk	Stl	Min
21	KOTSAR, Maik f	2-5	0-0	0-0	5	1	6	2	4	3	3	0	4	25
30	SILVA, Chris f	2-10	0-0	4-7	2	5	7	2	8	1	3	5	3	25
10	NOTICE, Duane g	9-14	6-10	3-4	0	1	1	2	27	1	0	0	0	36
15	DOZIER, PJ g	7-13	2-4	4-6	1	6	7	2	20	3	0	0	4	22
20	MCKIE, Justin g	0-3	0-2	0-0	0	0	0	3	0	1	0	0	1	13
02	GRAVETT, Hassani	0-5	0-3	1-2	0	3	3	3	1	2	1	0	0	24
04	FELDER, Rakym	2-4	0-2	0-0	1	1	2	1	4	4	0	0	1	25
12	GUEYE, Khadim	0-1	0-0	0-0	0	0	0	2	0	0	1	0	0	8
24	KEITA, Sedee	3-6	0-0	0-0	1	3	4	0	6	0	0	1	0	19
31	HOLLIMAN, Jarrell	0-0	0-0	0-0	0	2	2	0	0	0	1	0	0	3
	Team				1	1	2							
	Totals	25-61	8-21	12-19	11	23	34	17	70	15	9	6	13	200

FG % 1st Half: 13-31 41.9% 2nd half: 12-30 40.0% Game: 25-61 41.0% 3FG % 1st Half: 4-11 36.4% 2nd half: 4-10 40.0% Game: 8-21 38.1% FT % 1st Half: 6-10 60.0% 2nd half: 6-9 66.7% Game: 12-19 63.2%

Officials: Antinio Petty, Joe Lindsay, A.J. Desai Technical fouls: FIU-None. South Carolina-None. Attendance: 10587

 Score by periods
 1st
 2nd
 Total

 FIU
 22
 32
 54

 South Carolina
 36
 34
 70

| In Off 2nd Fast | Points | Paint T/O Chance Break | Bench | FIU 26 6 10 4 2 | SC 34 24 17 13 11

Last FG - FIU 2nd-00:52, SC 2nd-01:06. Largest lead - FIU None, SC by 23 2nd-03:21. FIU led for 00:00. SC led for 39:41. Game was tied for 00:19.

#### GAME 9 - SETON HALL 67, NO. 16/15 CAROLINA 64 DEC. 12, 2016/NEW YORK (MADISON SQUARE GARDEN)

NEW YORK - No. 16/15 South Carolina (8-1) suffered its first loss of the season Monday night, as it fell 67-64 in a hard-fought battle with Seton Hall (8-2) at Madison Square Garden in the Under Armour Reunion. Sophomore guard PJ Dozeir led the Gamecocks with 20 points (9-of-19), marking his third-straight 20-point outing.

The Pirates jumped out to a 2-0 lead, but Carolina answered with a 7-0 run fueled by three turnovers (two steals) and four points from senior Justin McKie, who was making his second career start.

South Carolina's stifling defense forced six turnovers in the game's opening eight minutes. Seton Hall's Myles Powell hit a 3 to end a three minute scoring draught for the Pirates, but sophomore Chris Silva answered with an offensive board and put back to give the Gamecocks a 14-13 lead with 10-57 remaining in the opening half.

cocks a 14-13 lead with 10:57 remaining in the opening half.

It was a physical first period, as both teams would be in the bonus with 10:17 left. Senior guard Duane Notice popped to the wing and hit Carolina's first 3 of the game with 8:29 left to make it 19-17. A Dozier steal and layup pushed it to 21-17, forcing a timeout by Seton Hall head coach Kevin Willard with 7:32 left. The steal was the Gamecocks 10th forced turnover of the half.

Two free throws by freshman forward Sedee Keita pushed Carolina's run to 7-0 and made the score 23-17 with 7:10 left. Dozier then drove to the hole on the Gamecocks' ensuing possession and spun away from the hoop to hit a smooth, fade away jumper, extending the run to 9-0. The made basket gave Carolina its biggest lead of the first half at 25-17 with 6:54 remaining.

1611 to 30. Inc. access decided in the contested 3 with 2:31 left to cut Carolina's leading scorer Khadeen Carrington hit a contested 3 with 2:31 left to cut Carolina's lead to 29-26. Sophomore guard Hassani Gravett answered back with a long ball of his own to push the lead back to six with 1:43 left. Dozier slashed to the hoop and scored just before the half to put the Gamecocks up 34-27 at the break.

South Carolina ended the first half with a 22-6 edge in points in the paint. The Game-

South Carolina ended the first half with a 22-6 edge in points in the paint. The Gamecocks held Seton Hall to just 26 percent shooting (7-of-27) in the first half after forcing 13 turnovers and notching eight steals. Dozier led all scorers at halftime with 12 points on 6-of-10 shooting.

The ream's exchanged baskets early in the second half, as the Gamecocks led 40-35 at the under 16 media timeout with 15:43 on the clock. A Seton Hall dunk from Desi Rodriguez after the timeout cut it to three, but Carolina was again able to answer as Gravett knocked down a jumper from the left wing.

after the timeout cut it to three, but Carolina was again able to answer as Gravett knocked down a jumper from the left wing.

Seton Hall then went on a 5-0 run to tie the game at 42-42 with 14:37 left. Dozier followed with a 3, however, when he took the extra pass from Notice and connected from the corner to make it 45-42. The 3 was his sixth-straight made basket. With the shot clock dwindling, Gravett then hit a deep 3 on the ensuing possession to make it 48-43 Gamecocks with 13:38 left.

The Pirates clawed back into it and took their first lead at 49-48 since midway through the first half on a made free throw by Myles Powell with 12:23 remaining. The game would be tight and back-and-forth the rest of the way.

After Seton Hall jumped alead 57-55 after a made free throw by Delgado, Dozier made a tough hoop to tie it back up at 57-57 with 6:02 left. Delgado answered the basket with a dunk to put the Pirates back in front 59-57 with 4:32 left in the ball game. McKie came up with a huge steal and nailed a 3 from the corner to put Carolina back ahead 60-59 with 3:53 left on the clock.

Carrington knocked down another midrange jump shot to put the Pirates ahead 63-60 with 2-05 left. Rodriguez then went 1-0f-2 at the charity stripe to make it 64-60 with 1:49 left. Sophomore forward Maik Kotsar made a big shot from the left wing on the ensuing possession to cut Seton Hall's lead to 64-62 with 1:34 remaining.

McKie then made another big time defensive play for the Gamecocks stealing it away

McKie then made another big time defensive play for the Gamecocks stealing it away from Rodriguez with 31 seconds left. He was fouled and headed to the line with a 1-and-1 chance to tie it up. The senior was clutch, knocking down both free throws to tie it at 64-64. Rodriguez took it hard to the hole and scored a contested layup to put the Pirates ahead 66-64 with 11 seconds left. Dozier got off a solid look from 3 with 3 seconds left, but could not knock it down. Carolina fouled and Rodriguez made 1-of-2 from the line. Dozier launched a full-court heave that rattled in-and-out as time expired for the Seton Hall win.

#### GAME 9



Official Basketball Box Score -- Game Totals -- Final Statistics
SOUTH CAROLINA vs SETON HALL
12/12/16 9-00nm at Madison Square Garden New York NY

#### SOUTH CAROLINA 64

		Total	3-Ptr		Re	bour	ıds							
**	Player	FG-FGA	FG-FGA	FT-FTA	Off	Def	Tot	PF	TP	Α	T0	Blk	Stl	Min
20	MCKIE, Justin	3-6	1-1	2-2	0	1	1	2	9	1	0	0	2	23
21	KOTSAR, Maik	2-6	0-0	0-0	3	4	7	4	4	0	1	0	2	19
30	SILVA, Chris	3-5	0-0	5-8	4	5	9	5	11	0	3	4	1	29
10	NOTICE, Duane	1-10	1-5	1-4	2	2	4	0	4	2	3	0	2	36
15	DOZIER, PJ	9-19	1-5	1-3	0	5	5	2	20	3	2	0	2	34
02	GRAVETT, Hassani	3-6	2-5	3-4	0	3	3	4	11	0	3	0	1	28
04	FELDER, Rakym	0-0	0-0	0-0	0	0	0	0	0	0	1	0	0	9
12	GUEYE, Khadim	0-0	0-0	0-0	0	0	0	2	0	0	0	0	0	2
24	KEITA, Sedee	1-5	0-0	3-4	1	2	3	3	5	0	0	0	0	18
31	HOLLIMAN, Jarrell	0-0	0-0	0-0	0	0	0	1	0	0	0	0	0	2
	Team				2	1	3							
	Totals	22-57	5-16	15-25	12	23	35	23	64	6	13	4	10	200

FG % 1st Half: 13-29 44.8% 2nd half: 9-28 32.1% Game: 22-57 38.6% Deadbal 3FG % 1st Half: 2-7 28.6% 2nd half: 3-9 33.3% Game: 5-16 31.3% Rebound FT % 1st Half: 6-12 50.0% 2nd half: 9-13 69.2% Game: 15-25 60.0% 3

#### SETON HALL 67

			Total	3-Ptr		Rel	oour	ıds .							
**	Player		FG-FGA	FG-FGA	FT-FTA	Off	Def	Tot	PF	TP	Α	TO	Blk	Stl	Min
14	SANOGO,ISMAEL	f	0-1	0-0	2-2	4	8	12	1	2	0	1	1	0	29
31	DELGADO, ANGEL	f	4-9	0-0	5-11	3	9	12	3	13	1	1	0	1	30
00	CARRINGTON, KHADEE	g	5-18	2-6	9-10	1	0	1	2	21	2	5	1	1	35
20	RODRIGUEZ, DESI	g	5-9	0-0	6-8	1	3	4	4	16	0	3	0	0	29
30	JONES, MADISON	g	0-4	0-0	2-2	0	0	0	2	2	3	4	0	1	27
01	NZEI,MICHAEL		1-1	0-0	0-0	1	1	2	2	2	0	1	0	0	14
13	POWELL, MYLES		4-12	1-6	2-3	1	6	7	4	11	0	1	0	3	29
23	CARTER, MYLES		0-1	0-0	0-0	0	0	0	0	0	0	0	0	0	7
	Team					7	4	11				1			
	Totals		19-55	3-12	26-36	18	31	49	18	67	6	17	2	6	200

FG % 1st Half: 7-27 25.9% 2nd half: 12-28 42.9% Game: 19-55 34.5% Deadbal 3FG % 1st Half: 2-8 25.0% 2nd half: 1-4 25.0% Game: 3-12 25.0% Rebound: FT % 1st Half: 11-12 91.7% 2nd half: 15-24 62.5% Game: 26-36 72.2% S

Officials: James Luckie, Roger Ayers, Keith Kimble Technical fouls: SOUTH CAROLINA-None. SETON HALL-None. Attendance: 7558 2016 Under Armour Reunion

SETON TIMEL	41	ď	0/	1
Last FG - SC 2nd-01:34, SHU 2nd-0	00:10.			
Largest lead - SC by 9 2nd-19:51, 5				
SC led for 25:46. SHU led for 09:53	3. Gam	e was	tied for 04	:21.

| In Off 2nd Fast | Points | Paint | T/O | Chance Break Bench | SC | 28 | 19 | 5 | 6 | 16 | SHU | 28 | 18 | 15 | 6 | 13 |

Score tied - 13 times. Lead changed - 16 times.

### GAME 10 - NO. 16/15 CAROLINA 77 - USF 66 DEC. 17, 2016/TAMPA, FLA/USF SUN DOME

TAMPA, Fla. - No. 16/15 South Carolina (9-1) notched its first true road win of the season, 77-66, at South Florida (5-4) on Saturday afternoon. Sophomore PJ Dozier tallied a new career-high 23 points (9-of-18), marking his fourth-straight game with 20-plus. Senior Duane Notice hit four 3-pointers in the second half and finished with 15.

Carolina won the opening tip and jumped out to a 9-6 lead after a Maik Kotsar layup with 16:36 left. The freshman from Tallin, Estonia started the game 3-for-3 from the field with six points. The Gamecocks led 9-8 at the first media timeout with 15:48 left.

The Bulls then went on a 9-0 run to take a 17-12 lead that was capped off with a 3-point play by Geno Thorpe just before the second media timeout with 11:58 left. Carolina countered with a 6-0 run to regain the lead 18-17, forcing a timeout by USF head coach Orlando Antigua with 9:53 left.

The Bulls switched to a 2-3 zone as the Gamecocks had missed seven-straight shots from behind the arc. Freshman Rakym Felder ended the draught from long range and knocked down back-to-back 3s to put South Carolina ahead 24-21, Jahmal McMurray then hit consecutive 3-pointers to put USF back in front 29-27 at the final media timeout of the first half with 3:47 left.

The Gamecocks trailed by six at the break, 37-31, as the Bulls ended the opening period on a 14-4 run. Felder (3-for-6 from 3) and sophomore PJ Dozier (4-for-9) led Carolina in half one with nine points each. Kotsar had seven points and led the team with four rebounds. McMurray led all scorers with 15 at the break (5-of-10, 2-2 from 3). USF held a 26-17 edge on the glass at halftime.

Back-to-back 3s by Notice brought the Gamecocks within two at the under-16 media timeout with 15:45 left in the second half. A Silva dunk and two Felder free throws put the Gamecocks back ahead, 48-46, with 14:47 to go. A Dozier steal and layup by senior Justin McKie then put Carolina up four, forcing a timeout by the Bulls with 12:16 left.

Dozier threw down a transition dunk after the timeout to cap a 9-0 run for the Gamecocks, which put them ahead 57-51. USF clawed back into it and pulled within one at 57-56 after consecutive 3s by McMurray with 9:03 left. McKie answered with a 3 on the ensuing possession after an offensive board by freshman Khadim Gueye.

After a Dozier made 3 with 5:23 left, Carolina began to pull away. With the shot clock dwindling, the Gamecocks swung the ball around the perimeter and Notice hit his fourth 3 of the second half to put Carolina up nine, 72-63 with 3:05 left. The Gamecocks would lead by eight or more the rest the way en route to the 77-66 victory.

Felder and Dozier tied for the team lead with five assists, as Carolina matched a season-high 18 assists on the day. Kotsar led the way on the glass for the Gamecocks, snagging nine rebounds. McKie recorded a new career-high with four steals to lead the team.

#### **GAME 10**



Official Basketball Box Score – Game Totals – Final Statistics South Carolina vs USF 12/17/16 1:00 pm at Tampa, Fla. (Sun Dome)

Total 2-Dtr

#### South Carolina 77 • 9-1

			IULai	J-FU		. ne	oouii	us .							
**	Player		FG-FGA	FG-FGA	FT-FTA	Off	Def	Tot	PF	TP	Α	TO	Blk	Stl	Min
21	KOTSAR, Maik	f	5-6	0-0	1-3	2	7	9	3	11	0	0	1	0	30
30	SILVA, Chris	f	3-4	0-0	0-2	1	4	5	4	6	0	1	0	0	16
10	NOTICE, Duane	9	4-12	4-10	3-4	0	2	2	1	15	4	1	0	1	37
15	DOZIER, PJ	9	9-18	2-4	3-5	1	4	5	4	23	5	2	0	3	28
20	MCKIE, Justin	9	3-13	1-5	2-2	2	2	4	2	9	3	0	1	4	33
04	FELDER, Rakym		3-7	3-6	2-2	0	2	2	1	11	5	2	1	0	26
12	GUEYE, Khadim		0-0	0-0	0-0	1	1	2	2	0	0	0	1	0	13
14	TUT, Ran		0-1	0-0	0-0	0	0	0	1	0	1	0	0	1	4
24	KEITA, Sedee		0-0	0-0	0-0	0	0	0	0	0	0	0	0	0	3
31	HOLLIMAN, Jarrell		0-1	0-0	2-2	0	0	0	3	2	0	0	0	0	10
	Team					4	1	5				1			
	Totals	1	27-62	10-25	13-20	11	23	34	21	77	18	7	4	9	200

FG % 1st Half: 12-34 35.3% 2nd half: 15-28 53.6% Game: 27-62 43.5% 3FG % 1st Half: 4-17 23.5% 2nd half: 16-18 75.0% Game: 10-25 40.0% FT % 1st Half: 3-7 42.9% 2nd half: 10-13 76.9% Game: 13-20 65.0%

#### USF 66 • 5-4

		IULdi	3-PU		Rei	ooui	IU5							
**	Player	FG-FGA	FG-FGA	FT-FTA	Off	Def	Tot	PF	TP	Α	TO	Blk	Stl	Min
21	DA SILVA, Tulio	2-2	0-0	0-0	1	3	4	3	4	1	3	1	0	18
24	FITTS, Malik	4-8	1-2	3-5	3	5	8	3	12	2	0	0	1	37
33	GUERRERO, Ruben	0-0	0-0	0-0	0	0	0	3	0	0	1	0	0	10
00	MCMURRAY, Jahmal	8-17	5-7	4-6	2	1	3	1	25	0	5	0	0	37
13	THORPE, Geno	3-13	0-1	5-6	3	6	9	3	11	0	5	0	2	39
01	MANDERSON, Isaiah	0-1	0-0	0-0	0	0	0	1	0	0	0	0	0	3
10	BIBBY, Michael	1-2	0-1	2-2	0	0	0	0	4	0	0	0	0	5
11	BODWAY, Jake	0-1	0-0	0-0	0	0	0	1	0	0	0	0	0	3
35	ZEIGLER, Bo	2-3	0-0	1-3	2	4	6	3	5	1	0	0	0	23
42	SANTOS, Luis	1-3	0-0	3-5	0	6	6	0	5	1	3	1	0	25
	Team				2	3	5							
	Totals	21-50	6-11	18-27	13	28	41	18	66	5	17	2	3	200

FG % 1st Half: 12-28 42.9% 2nd half: 9-22 40.9% Game: 21-50 42.0% Dea 3FG % 1st Half: 2-4 50.0% 2nd half: 4-7 57.1% Game: 6-11 54.5% Reb FT % 1st Half: 11-15 73.3% 2nd half: 7-12 58.3% Game: 18-27 66.7%

Officials: Steve Olson, John Hampton, Kelly Self Technical fouls: South Carolina-None. USF-None. Attendance: 2489

Score by periods	1st	2nd	Total
South Carolina	31	46	77
USF	37	29	66

Last FG - SC 2nd-02:17, USF 2nd-00:29. Largest lead - SC by 13 2nd-01:29, USF by 6 1st-01:14. SC led for 22:57. USF led for 12:47. Game was tied for 04:16.

57. USF led for 12:47. Game was tied for 04:16.



#### MCKIE'S CAREER HIGHS

**Points** 

Career 12, at Marshall (Dec. 1, 2014) 10, vs. Holy Cross (Nov. 13, 2016) Season

Field Goals

5, twice, last vs. Holy Cross (Nov. 13, 2016) Career

Season 5, vs. Holy Cross (Nov. 13, 2016)

Field Goal Attempts

Career 13, at USF (Dec. 17, 2016) Season 13, at USF(Dec. 17, 2016)

3-Point Field Goals

2, twice, last vs. UNC Asheville (Nov. 26, 2014) Career Season

1, 5x, last at USF (Dec. 17, 2016) 3-Point Field Goal Attempts

Career

6, vs. Monmouth (Nov. 15, 2016) 6, vs. Monmouth (Nov. 15, 2016) Season Free Throws

Career

4, vs. Florida (Jan. 7, 2015) Season

2, twice, last at USF (Dec. 17, 2016)

Free Throw Attempts

Career 4, 3x, last vs. Missouri (Jan. 16, 2016) 3, vs. Syracuse (Nov. 26, 2016) Season

Rebounds

Career 6, vs. Monmouth (Nov. 15, 2016) Season 6, vs. Monmouth (Nov. 15, 2016)

Assists

Career

5, vs. Lipscomb (Nov. 27, 2015)

3, twice, last at USF (Dec. 17, 2016) Season

**Blocks** 

Career 1, 3x, last at USF (Dec. 17, 2016) Season 1, twice, last at USF (Dec. 17, 2016)

Steals

4, at USF (Dec. 17, 2016) Career

4, at USF (Dec. 17, 2016) Season

Minutes Played

Career 33, at USF (Dec. 17, 2016) 33, at USF (Dec. 17, 2016)

### **#20 - JUSTIN MCKIE**

SENIOR | GUARD | 6'4" | 204 | 3 LETTERS COLUMBIA, S.C./IRMO

#### **SEASON NOTABLES**

- Tallied nine points and pulled down six rebounds in the exhibition win vs. Newberry
- Tallied three points and pulled down five rebounds off the bench in opening win vs. La Tech (Nov. 11)
- Posted the second double-figure scoring game of his career with 10 points on 5-of-7 shooting vs. Holy Cross
- Led all bench scorers with eight points in 27 minutes, also collecting a career high six rebounds in Carolina's OT win vs. Monmouth (Nov. 15)
- Scored six points, grabbed four rebounds, tallied two assists and led all bench players in minutes (21) for the third consecutive game in win vs. SC State (Nov. 18)
- Played 17 minutes off the bench and logged five points, four rebounds and one block in win vs. No. 25/24 Michigan (Nov. 23)
- Had three points, two rebounds and an assist in 16 minutes played in win vs. No. 18/16 Syracuse (Nov. 26)
- Scored two points, had two steals and two rebounds in 20 minutes off the bench in win vs. Vermont (Dec. 1)
- · Made first career start in win vs. FIU (Dec. 4), played 13 minutes due to early foul trouble and had an assist
- Had nine points, two steals, one assist and one rebound in loss vs. Seton Hall (Dec. 12) at Madison Square Garden, made second career start in the game
- Recorded nine points, four rebounds and three assists in win at USF (Dec. 17), posted career-highs for steals (4) and minutes (33) in the victory

#### 2016-17

Opponent	Date	GS	Min	FG-FGA	Pct	3FG-FGA	Pct	FT-FTA	Pct	Off	Def	Tot	Avg	PF	FO	A	TO	Blk	Stl	Pts	Avg
Louisiana Tech	11/11/16		19	1-3	.333	1-2	.500	0-0	.000	1	4	5	5.0	0	0	1	1	0	0	3	3.0
Holy Cross	11/13/16		22	5-7	.714	0-2	.000	0-0	.000	0	1	1	3.0	0	0	0	0	0	0	10	6.5
Monmouth	11/15/16		27	3-10	.300	1-6	.167	1-2	.500	2	4	6	4.0	2	0	0	2	0	0	8	7.0
SC State	11/18/16		21	3-6	.500	0-2	.000	0-0	.000	1	3	4	4.0	1	0	2	0	0	0	6	6.8
Michigan	11/23/16		17	2-3	.666	1-2	.500	0-0	.000	0	4	4	4.0	3	0	0	0	1	0	5	6.4
vs. Syracuse	11/26/16		16	1-2	.500	0-1	.000	1-3	.333	0	2	2	3.7	0	0	1	2	0	0	3	5.8
Vermont	12/1/16		20	1-6	.167	0-2	.000	0-0	.000	1	2	3	3.6	1	0	3	0	0	2	2	5.3
FIU	12/4/16	*	13	0-3	.000	0-2	.000	0-0	.000	0	0	0	3.1	3	0	1	0	0	1	0	4.6
vs. Seton Hall	12/12/16	*	23	3-6	.500	1-1	1.000	2-2	1.000	0	1	1	2.9	2	0	1	0	0	2	9	5.1
at USF	12/17/16	*	33	3-13	.231	1-5	.200	2-2	1.000	2	2	4	3.0	2	0	3	0	1	4	9	5.5
Clemson	12/21/16																				
Lander	12/27/16																				
at Memphis	12/30/16																				
at Georgia	1/4/17																				
Texas A&M	1/7/17																				
at Tennessee	1/11/17																				
Ole Miss	1/14/17																				
Florida	1/18/17																				
at Kentucky	1/21/17																				
Auburn	1/24/17																				
at Missiouri	1/28/17																				
at LSU	2/1/17																				
Georgia	2/4/17																				
Alabama	2/7/17																				
at Mississippi State	2/11/17																				
Arkansas	2/15/17																				
at Vanderbilt	2/18/17																				
at Florida	2/21/17																				
Tennessee	2/25/17																				
Mississippi State	2/28/17																				
at Ole Miss	3/4/17																				
vs. SEC Tournament	TBD																				
vs. NCAA Tourname	ent TBD																				

#### **CAREER STATISTICS**

Season	GP-GS	Min	Avg	FG	FGA	Pct	3FG	3FGA	Pct	FT	FTA	Pct	Off	Def	Tot	Avg	PF	FO	Ast	TO	Blk	Stl	Pts	Avg
2013-14	17-0	80	4.7	3	17	.176	1	8	.125	2	4	.500	4	12	16	0.9	8	0	5	5	0	3	9	0.5
2014-15	25-0	282	11.3	26	67	.388	11	36	.306	18	23	.783	11	33	44	1.8	20	0	8	11	3	9	81	3.2
2015-16	27-0	217	8.0	14	47	.298	3	18	.167	9	14	.643	7	20	27	1.0	21	1	22	7	2	2	40	1.5
2016-17	10-3	211	21.1	22	59	.373	5	25	.200	6	9	.667	7	23	30	3.0	14	0	12	5	2	9	55	5.5
Totale	70-3	790	10.0	65	100	3/12	20	87	230	35	50	700	20	QQ	117	1.5	63	1	47	28	7	23	185	23

Season	GP-GS	Min	Avg	FG	FGA	Pct	3FG	3FGA	Pct	FT	FTA	Pct	Off	Def	Tot	Avg	PF	FO	Ast	TO	Blk	Stl	Pts	Avg
2014	9-0	56	6.2	2	11	.182	1	5	.200	0	0	.000	1	9	10	1.1	7	0	5	5	0	2	5	0.6
2015	12-0	130	10.8	5	21	.238	2	11	.182	6	6 1	.000	6	12	18	1.5	10	0	1	6	1	2	18	1.5
2016	12-0	79	6.6	4	14	.286	0	3	.000	3	6	.500	4	3	7	0.6	4	0	7	4	0	1	11	0.9
2017																								
Totals	33-0	265	8.0	11	46	.239	3	19	.158	9	12	.750	11	24	35	1.1	21	0	13	15	1	5	34	1.0



#### **NOTICE'S CAREER HIGHS**

#### **Points**

Career 27, twice, last vs. at FIU (Dec. 4, 2016)

27, vs. FIU (Dec. 4, 2016) Season

Field Goals

10, at Marshall (Dec. 1, 2014) Career

9, vs. FIU (Dec. 4, 2016) Season

Field Goal Attempts

Career 18, twice, last at LSU (Jan. 28, 2015)

14, vs. FIU (Dec. 4, 2016) Season

3-Point Field Goals

6, vs. FIU (Dec. 4, 2016) Career Season 6, vs. FIU (Dec. 4, 2016) 3-Point Field Goal Attempts

11, twice, last at Alabama (Feb. 24, 2015) Career

10, twice, last at USF (Dec. 17, 2016) Season

Free Throws

12, vs. Memphis (Jan. 2, 2016) Career Season 6, vs. La Tech (Nov. 11, 2016)

Free Throw Attempts

Career 12, vs. Memphis (Jan. 2, 2016) 8, vs. La Tech (Nov. 11, 2016) Season

Rebounds

Career 8, vs. Auburn (March 12, 2014) Season 5, vs. Michigan (Nov. 23, 2016)

Assists Career

8, twice, last vs. Florida (Feb. 20, 2016) 5, twice, last vs. Monmouth (Nov. 15, 2016)

Season **Blocks** 

Career 1, 8x, last vs. Lipscomb (Nov. 27, 2015)

Season Steals

Career 3, 6x, last vs. Monmouth (Nov. 15, 2016)

3, vs. Monmouth (Nov. 15, 2016) Season

Minutes Played

Career 41, vs. Monmouth (Nov. 15, 2016) 41, vs. Monmouth (Nov. 15, 2016)

### **#10 - DUANE NOTICE**

SENIOR | GUARD | 6'2" | 225 | 3 LETTERS TORONTO, ONTARIO, CANADA/ST. THOMAS MORE (OAKDALE, CONN.)

#### SEASON NOTABLES

- Tallied 17 points, hitting four 3s in the exhibition win vs. Newberry
- 17 points with three assists and a steal in opener vs. La Tech (Nov. 11)
- Dished a team high five assists in win vs. Holy Cross (Nov. 13)
- Dished the game winning assist on PJ Dozier's jumper as time expired in OT win over Monmouth (Nov. 15)
- Scored 15 points with five assists and a team high three steals vs. the Hawks
- Tied for team lead with 25 minutes played in win vs. SC State (Nov. 18)
- Led team with 35 minutes in win vs. No. 25/24 Michigan (Nov. 23), one of four Gamecocks in double figures with 13 points, also had five rebounds, which was a season-high
- Played 32 minutes, which led team, in win vs. No. 18/16 Syracuse (Nov. 26), tallied seven points, three rebounds, two assists and a steal in the victory
- Tallied two points, four assists and two rebounds in 28 minutes in win vs. Vermont (Dec. 1)
- Matched career-high with 27 points in win vs. FIU (Dec. 4), made 6-of-10 from behind the arc to set a new single-game career-high for 3-point field goals, led team with 36 minutes and had an assist and a rebound
- Posted four points, four rebounds, two assists and two steals in loss vs. Seton Hall (Dec. 12) at Madison Square Garden, played game-high 36 minutes
- Played team-high 37 minutes and posted 15 points, four assists, two rebounds and one steal in win at USF (Dec. 17), scored 14 points and hit four 3s in the second half

#### 2016-17

Opponent	Date	GS	Min	FG-FGA		3FG-FGA	Pct	FT-FTA			Def	Tot	Avg				TO	Blk	Stl	Pts	Avg
Louisiana Tech	11/11/16	*	29	4-7	.571	3-6	.500	6-8	.750	0	1	1	1.0	0	0	3	3	0	1	17	17.0
Holy Cross	11/13/16	*	23	2-5	.400	2-4	.500	0-0	.000	0	0	0	0.5	1	0	5	3	0	1	6	11.5
Monmouth	11/15/16	*	41	5-13	.384	3-8	.375	2-2	1.000	2	1	3	1.3	1	0	5	3	0	3	15	12.7
SC State	11/18/16	*	25	1-5	.200	1-5	.200	2-2	1.000	0	0	0	1.0	1	0	4	_	0	0	5	10.8
Michigan	11/23/16	*	35	5-12	.417	1-5	.200	2-4	.500	2	3	5	1.8	1	0	0	0	0	1	13	11.2
vs. Syracuse	11/26/16	*	32	2-7	.286	2-4	.500	1-2	.500	1	2	3	2.0		0	2	-	0	1	7	10.5
Vermont	12/1/16	*	28	1-6	.167	0-4	.000	0-0	.000	0	2	2	2.0	1	0	4	2	0	0	2	9.3
FIU	12/4/16	*	36	9-14	.643	6-10	.600	3-4	.750	0	1	1	1.9		0		0	0	0	27	11.5
vs. Seton Hall	12/12/16	*	36	1-10	.100	1-5	.200	1-4	.250	2	2	4	2.1	0	0	2	3	0	2	4	10.7
at USF	12/17/16	*	37	4-12	.333	4-10	.400	3-4	.750	0	2	2	2.1	1	0	4	1	0	1	15	11.1
Clemson	12/21/16																				
Lander	12/27/16																				
at Memphis	12/30/16																				
at Georgia	1/4/17																				
Texas A&M	1/7/17																				
at Tennessee	1/11/17																				
Ole Miss	1/14/17																				
Florida	1/18/17																				
at Kentucky	1/21/17																				
Auburn	1/24/17																				
at Missiouri	1/28/17																				
at LSU	2/1/17																				
Georgia	2/4/17																				
Alabama	2/7/17																				
at Mississippi State	2/11/17																				
Arkansas	2/15/17																				
at Vanderbilt	2/18/17																				
at Florida	2/21/17																				
Tennessee	2/25/17																				
Mississippi State	2/28/17																				
at Ole Miss	3/4/17																				
vs. SEC Tournament																					
vs. NCAA Tourname																					

#### CAREER STATISTICS

				_																				
Season	GP-GS	Min	Avg	FG	FGA	Pct	3FG	3FGA	Pct	FT	FTA	Pct	Off	Def	Tot	Avg	PF	FO	Ast	TO	Blk	Stl	Pts	Avg
2013-14	34-22	856	25.2	90	237	.380	21	58	.362	78	116	.672	35	64	99	2.9	72	2	99	89	4	20	279	8.2
2014-15	33-33	987	29.9	127	337	.377	61	168	.363	72	91	.791	20	67	87	2.6	61	0	89	60	4	29	387	11.7
2015-16	34-8	935	27.5	115	298	.389	68	171	.398	68	91	.747	26	57	83	2.4	55	0	78	35	1	32	366	10.8
2016-17	10-10	322	32.2	34	91	.374	23	61	.377	20	30	.667	7	14	21	2.1	11	0	30	19	0	10	111	11.1
Totale	111 73	2100	27.0	266	061	201	173	450	279	220	220	726	9.9	202	200	26	100	2	206	202	0	01	11/12	10.3

Season	GP-GS	Min	Avg	FG	FGA	Pct	3FG	3FGA	Pct	FT	FTA	Pct	Off	Def	Tot	Avg	PF	FO	Ast	TO	Blk	Stl	Pts	Avg
2014	18-14	516	28.7	48	133	.361	8	30	.267	46	71	.648	19	34	53	2.9	41	1	50	58	1	11	150	8.3
2015	18-18	548	30.4	62	191	.325	33	102	.324	26	36	.722	12	35	47	2.6	35	0	48	30	2	11	183	10.2
2016	18-5	533	29.6	63	153	.412	40	97	.412	22	33	.667	15	31	46	2.6	34	0	43	22	0	17	188	10.4
2017																								
Totals	54-37	1597	29.6	173	477	.363	81	229	.354	94	140	.671	46	100	146	2.7	110	1	141	110	3	39	521	9.6



#### THORNWELL'S CAREER HIGHS

**Points** 

Career 26, at Georgia (Jan. 22, 2014) Season 23, vs. Monmouth (Nov. 15, 2016)

Field Goals

Career 9, 4x, last at Arkansas (March 5, 2016) Season 8, twice, last vs. Michigan (Nov. 23, 2016)

Field Goal Attempts

24, vs. Charlotte (Nov. 21, 2014) 18, vs. Monmouth (Nov. 15, 2016) Season

3-Point Field Goals

5, at Auburn (Jan. 5, 2016) Career Season 4, vs. Holy Cross (Nov. 13, 2016)

3-Point Field Goal Attempts

Career 10, twice, last vs. Charlotte (Nov. 21, 2014) 6, twice, last vs. SC State (Nov. 18, 2016) Season

Free Throws

11, vs. LSU (Feb. 10, 2016) Career

Season 9, twice, last vs. Syracuse (Nov. 26, 2016)

Free Throw Attempts

Career 14, twice, last vs. LSU (Feb. 10, 2016) 11, vs. Monmouth (Nov. 15, 2016) Season

Rebounds

Career 11, 4x, last at Arkansas (March 5, 2016) Season 10, vs. Michigan (Nov. 23, 2016)

Assists

Career 9, 3x, last vs. Vermont (Dec. 1, 2016)

9, vs. Vermont (Dec. 1, 2016) Season **Blocks** 

Career

3, twice, last vs. Michgian (Nov. 23, 2016) 3, twice, last vs. Michgian (Nov. 23, 2016) Season

Steals

Career

6, vs. UNC Asheville (Nov. 26, 2014) 3, twice, last vs. Vermont (Dec. 1, 2016) Season

Minutes Played

Career 44, vs. Florida (Feb. 20, 2016) 41, vs. Monmouth (Nov. 15, 2016)

### **#0 - SINDARIUS THORNWELL**

SENIOR | GUARD | 6'5" | 211 | 3 LETTERS LANCASTER, S.C./OAK HILL ACADEMY (WILSON, VA.)

#### SEASON NOTABLES

- Led the team with 34 points, 11 rebounds and five assists in the exhibition win vs. Newberry
- Led the team with 18 points, seven rebounds and six assists in opener vs. La Tech
- Posted the 16th 20-point game of his career with a team high 20 points, hitting four 3s, in win vs. Holy Cross (Nov. 13)
- Led the team for the third straight game to open the season with 23 points, nine rebounds, five assists and a pair of steals to go along with a career high three blocks in the OT win over Monmouth (Nov. 15)
- Tallied third 20-point game of the season (17th of career) after leading team in points with 22 for the fourth straight game, also had five rebounds in 25 minutes played in win vs. SC State (Nov. 18)
- Tallied fourth-straight 20-point game of the season after leading team with 21 in win vs. No. 25/24 Michigan (Nov. 23), also had 10 rebounds to record first double-double of the season, shot 8-of-12 (67 percent) from the field
- Tied for team-lead with 16 points in win vs. No. 18/16 Syracuse (Nov. 26), had six rebounds, team-high five assists and three steals in 31 minutes, went 9-of-10 from the free-throw line
- · Scored 11 points and tied a single-game career-high with nine assists in win vs. Vermont (Dec. 1), also had five rebounds and tied for the team lead with three steals


#### 2016-17

Opponent	Date	GS	Min	FG-FGA		3FG-FGA	Pct	FT-FTA			Def	Tot	Avg				TO	Blk	Stl	Pts	Avg
Louisiana Tech	11/11/16	*	32	7-16	.438	2-4	.500	2-2	1.000	1	6	7	7.0	4	0	6	6	1	1	18	18.0
Holy Cross	11/13/16	*	27	5-9	.555	4-6	.667	6-6	1.000	3	5	8	6.0	1	0	0	0	2	0	20	19.0
Monmouth	11/15/16	*	41	6-18	.333	2-5	.400	9-11	.818	3	6	9	7.0	2	0	5	3	3	2	23	20.3
SC State	11/18/16	*	25	8-15	.533	2-6	.333	4-4	1.000	2	3	5	6.5	2	0	1	2	0	1	22	20.8
Michigan	11/23/16	*	32	8-12	.667	2-4	.500	3-5	.600	1	9	10	7.2	1	0	3	4	3	1	21	20.8
vs. Syracuse	11/26/16	*	31	3-6	.500	1-2	.500	9-10	.900	2	4	6	7.0	3	0	5	3	0	3	16	20.0
Vermont	12/1/16	*	29	4-10	.400	1-2	.500	2-2	1.000	3	2	5	6.7	1	0	9	1	0	3	11	18.7
FIU	12/4/16	-	-	-	-	-		NP - Suspe		-	-	-	-	-	-	-	-	-	-	-	-
vs. Seton Hall	12/12/16	-	-	-	-	-		NP - Suspe		-	-	-	-	-	-	-	-	-	-	-	-
at USF	12/17/16	-	-	-	-	-	-DN	NP - Suspe	ended	-	-	-	-	-	-	-	-	-	-	-	-
Clemson	12/21/16																				
Lander	12/27/16																				
at Memphis	12/30/16																				
at Georgia	1/4/17																				
Texas A&M	1/7/17																				
at Tennessee	1/11/17																				
Ole Miss	1/14/17																				
Florida	1/18/17																				
at Kentucky	1/21/17																				
Auburn	1/24/17																				
at Missiouri	1/28/17																				
at LSU	2/1/17																				
Georgia	2/4/17																				
Alabama	2/7/17																				
at Mississippi State	2/11/17																				
Arkansas	2/15/17																				
at Vanderbilt	2/18/17																				
at Florida	2/21/17																				
Tennessee	2/25/17																				
Mississippi State	2/28/17																				
at Ole Miss	3/4/17																				
vs. SEC Tournament																					
vs. NCAA Tourname																					

#### CAREER STATISTICS

					_																				
Seas	on (	GP-GS	Min	Avg	FG	FGA	Pct	3FG	3FGA	Pct	FT	FTA	Pct	Off	Def	Tot	Avg	PF	FO	Ast	TO	Blk	Stl	Pts	Avg
201.	3-14	34-34	1007	29.6	143	370	.386	37	100	.370	131	178	.736	48	91	139	4.1	100	2	101	106	21	40	454	13.4
201	4-15	33-33	1011	30.6	114	335	.340	38	142	.268	101	141	.716	50	111	161	4.9	83	3	73	71	11	43	367	11.1
201	5-16	34-34	1125	33.1	144	377	.382	46	138	.333	123	161	.764	39	124	163	4.8	66	0	130	77	16	50	457	13.4
201	6-17	7-7	217	31.0	41	86	.477	14	29	.483	35	40	.875	14	33	47	6.7	14	0	29	19	9	11	131	18.7
Tota	le 1	00 100	2260	21 1	442	1160	279	125	400	220	200	520	750	151	350	510	47	262	5	222	272	57	1/4/4	1/100	130

Season	GP-GS	Min	Avg	FG	FGA	Pct	3FG	3FGA	Pct	FT	FTA	Pct	Off	Def	Tot	Avg	PF	FO	Ast	TO	Blk	Stl	Pts	Avg
2014	18-18	597	33.2	90	229	.393	21	60	.350	79	105	.752	29	56	85	4.7	55	2	72	75	13	21	280	15.6
2015	18-18	578	32.1	55	180	.306	23	83	.277	58	76	.763	24	52	76	4.2	47	2	39	44	3	19	191	10.6
2016	18-18	634	35.2	83	219	.379	25	73	.342	67	87	.770	25	60	85	4.7	34	0	71	44	10	26	258	14.3
2017																								
Totals	54-54	1809	33.5	228	628	.363	69	216	.319	204	268	.761	78	168	246	4.6	136	4	182	163	26	66	729	13.5



### **#31 JARRELL HOLLIMAN**

R-JUNIOR | FORWARD | 6'7" | 206 | 2 LETTERS
ALPHARETTA, GA./ALPHARETTA/ELMHURST COLLEGE

#### **SEASON NOTABLES**

- Tallied three points in eight minutes in the exhibition win vs. Newberry
- Scored the first points of his Gamecock career and played a career high 14 minutes in season opener vs. La Tech (Nov. 11)
- Collected a rebound in 12 minutes vs. Holy Cross (Nov. 13)
- Pulled down two rebounds in nine minutes in OT win vs. Monmouth (Nov. 15)
- Played eight minutes and snagged one rebound in win vs. SC State (Nov. 18)
- Saw three minutes of action and logged one block (first of career) in win vs. Vermont (Dec. 1)
- Had two rebounds in three minutes in win vs. FIU (Dec. 4)
- Logged two minutes in loss vs. Seton Hall at Madison Square Garden (Dec. 12)
- Saw 10 minutes of action off the bench in win at USF (Dec. 17), hit two free throws (first of his career) early in the second half to log first points since season-opener,

#### **HOLLIMAN'S CAREER HIGHS**

**Points** 

Career 4, vs. La Tech (Nov. 11, 2016) Season 4, vs. La Tech (Nov. 11, 2016)

Field Goals

Career 2, vs. La Tech (Nov. 11, 2016) Season 2, vs. La Tech (Nov. 11, 2016)

Field Goal Attempts

Career 2, vs. La Tech (Nov. 11, 2016) Season 2, vs. La Tech (Nov. 11, 2016)

3-Point Field Goals

Career Season

3-Point Field Goal Attempts

Career -Season -**Free Throws** 

Career 2, at USF (Dec. 17, 2016) Season 2, at USF (Dec. 17, 2016)

Free Throw Attempts

Career 2, at USF (Dec. 17, 2016) Season 2, at USF (Dec. 17, 2016)

Rebounds

Career 2, twice, last vs. FIU (Dec. 4, 2016) Season 2, twice, last vs. FIU (Dec. 4, 2016)

Assists

Career 1, twice, last vs. Monmouth (Nov. 15, 2016) Season 1, twice, last vs. Monmouth (Nov. 15, 2016)

Blocks

Career 1, vs. Vermont (Dec. 1, 2016) Season 1, vs. Vermont (Dec. 1, 2016)

**Steals** Career

Season -

Minutes Played

Career 14, vs. La Tech (Nov. 11, 2016) Season 14, vs. La Tech (Nov. 11, 2016)


#### 2016-17

Opponent	Date	GS	Min	FG-FGA	Pct	3FG-FGA	Pct	FT-FTA	Pct	Off	Def	Tot	Avg			A	то	Blk	Stl	Pts	Avg
Louisiana Tech	11/11/16		14	2-2	1.000	0-0	.000	0-0	.000	0	0	0	0.0	2	0	1	0	0	0	4	4.0
Holy Cross	11/13/16		12	0-1	.000	0-0	.000	0-0	.000	1	0	1	0.5	2	0	0	0	0	0	0	2.0
Monmouth	11/15/16		9	0-0	.000	0-0	.000	0-0	.000	1	1	2	1.0	2	0	1	0	0	0	0	1.3
SC State	11/18/16		8	0-1	.000	0-0	.000	0-0	.000	0	1	1	1.0	2	0	0	0	0	0	0	1.0
Michigan	11/23/16	-	-	-	-	-	-DN	NP - Coac	hes De	cision	-	-	-	-	-	-	-	-	-	-	-
vs. Syracuse	11/26/16	-	-	-	-	-	-DN	NP - Coac	hes De	cision	-	-	-	-	-	-	-	-	-	-	-
Vermont	12/1/16		3	0-0	.000	0-0	.000	0-0	.000	0	0	0	0.8	0	0	0	0	1	0	0	0.8
FIU	12/4/16		3	0-0	.000	0-0	.000	0-0	.000	0	0	0	1.0	0	0	0	1	0	0	0	0.7
vs. Seton Hall	12/12/16		2	0-0	.000	0-0	.000	0-0	.000	0	0	0	0.9	0	0	0	0	0	0	0	0.6
at USF	12/17/16		10	0-1	.000	0-0	.000	2-2	1.000	0	0	0		3	0	0	0	0	0	2	
Clemson	12/21/16																				
Lander	12/27/16																				
at Memphis	12/30/16																				
at Georgia	1/4/17																				
Texas A&M	1/7/17																				
at Tennessee	1/11/17																				
Ole Miss	1/14/17																				
Florida	1/18/17																				
at Kentucky	1/21/17																				
Auburn	1/24/17																				
at Missiouri	1/28/17																				
at LSU	2/1/17																				
Georgia	2/4/17																				
Alabama	2/7/17																				
at Mississippi State	2/11/17																				
Arkansas	2/15/17																				
at Vanderbilt	2/18/17																				
at Florida	2/21/17																				
Tennessee	2/25/17																				
Mississippi State	2/28/17																				
at Ole Miss	3/4/17																				
vs. SEC Tournament	TBD																				
vs. NCAA Tourname	nt TBD																				

#### **CAREER STATISTICS**

Season	GP-GS	Min	Avg	FG	FGA	Pct	3FG	3FGA	Pct	FT	FTA	Pct	Off	Def	Tot	Avg	PF	FO	Ast	TO	Blk	Stl	Pts	Avg
2015-16	4-0	9	2.3	0	0	.000	0	0	.000	0	0	.000	0	0	0	0.0	1	0	0	1	0	0	0	0.0
2016-17	8-0	61	7.6	2	5	.400	0	0	.000	2	2 1	1.000	2	4	6	0.8	12	0	2	1	1	0	6	0.8
Totals	12-0	70	5.8	2	5	.400	0	0	.000	2	2 1	.000	2	4	6	0.5	13	0	2	2	1	0	6	0.5

#### **CAREER SEC STATISTICS**



### • DNP in the exhibition vs. Newberry due to a knee injury

JUNIOR | FORWARD | 6'9" | 210 | TRANSFER

**#14 RAN TUT** 

**SEASON NOTABLES** 

- Scored four points off the bench, pulling down six rebounds in opener vs. La Tech (Nov. 11)
- Collected three rebounds, with a block and a steal in eight minutes off the bench vs. Holy Cross (Nov. 13)

MELBOURNE, AUSTRALIA/EDISON ACADEMY/MONROE COLLEGE

- Recorded two points and three rebonds off the bench in win vs. SC State (Nov. 18)
- Had two rebounds in three minutes of action in win vs. Vermont (Dec. 1)
- Played four minutes off the bench and logged an assist and a steal in win at USF (Dec. 17)

#### **TUT'S SEASON HIGHS**

**Points** 

4, vs. La Tech (Nov. 11, 2016)

Field Goals

2, vs. La Tech (Nov. 11, 2016)

Field Goal Attempts

5, vs. La Tech (Nov. 11, 2016)

3-Point Field Goals

3-Point Field Goal Attempts

1, vs. La Tech (Nov. 11, 2016)

Free Throws

Free Throw Attempts

Rebounds

6, vs. La Tech (Nov. 11, 2016)

Assists

1, twice, last at USF (Dec. 17, 2016) **Blocks** 

1, twice, last vs. Holy Cross (Nov. 13, 2016)

Steals

1, twice, last at USF (Dec. 17, 2016)

Minutes

19, vs. La Tech (Nov. 11, 2016)

### 2016-17

Opponent	Date	GS	Min	FG-FGA	Pct	3FG-FGA	Pct	FT-FTA	Pct	Off	Def	Tot	Avg	PF	FO	A	TO	Blk	Stl	Pts	Avg
Louisiana Tech	11/11/16		19	2-5	.400	0-1	.000	0-0	.000	2	4	6	6.0	0	0	1	0	1	1	4	4.0
Holy Cross	11/13/16		8	0-0	.000	0-0	.000	0-0	.000	0	3	3	4.5	0	0	0	0	1	1	0	2.0
Monmouth	11/15/16	-	-	-	-	-	-DN	NP - Coacl	hes De	cision	-	-	-	-	-	-	-	-	-	-	-
SC State	11/18/16		7	1-2	.500	0-0	.000	0-0	.000	1	2	3	4.0	0	0	0	0	0	0	2	2.0
Michigan	11/23/16		1	0-0	.000	0-0	.000	0-0	.000	0	0	0	3.0	0	0	0	0	0	0	0	1.5
vs. Syracuse	11/26/16	-	-	-	-	-	-DN	NP - Coacl	hes De	cision	-	-	-	-	-	-	-	-	-	-	-
Vermont	12/1/16		3	0-1	.000	0-0	.000	0-0	.000	0	2	2	2.8	0	0	0	0	0	0	0	1.2
FIU	12/4/16	-	-	-	-	-	-DN	NP - Coacl	hes De	cision	-	-	-	-	-	-	-	-	-	-	-
vs. Seton Hall	12/12/16	-	-	-	-	-	-DN	JP - Coacl	hes De	cision	-	-	-	-	-	-	-	-	-	-	-
at USF	12/17/16		4	0-1	.000	0-0	.000	0-0	.000	0	0	0	2.3	1	0	1	0	0	1	0	1.0
Clemson	12/21/16																				
Lander	12/27/16																				
at Memphis	12/30/16																				
at Georgia	1/4/17																				
Texas A&M	1/7/17																				
at Tennessee	1/11/17																				
Ole Miss	1/14/17																				
Florida	1/18/17																				
at Kentucky	1/21/17																				
Auburn	1/24/17																				
at Missiouri	1/28/17																				
at LSU	2/1/17																				
Georgia	2/4/17																				
Alabama	2/7/17																				
at Mississippi State	2/11/17																				
Arkansas	2/15/17																				
at Vanderbilt	2/18/17																				
at Florida	2/21/17																				
Tennessee	2/25/17																				
Mississippi State	2/28/17																				
at Ole Miss	3/4/17																				
vs. SEC Tournament	TBD																				
vs. NCAA Tourname	nt TBD																				

#### **CAREER STATISTICS**

Season	GP-GS	Min	Avg	FG	FGA	Pct	3FG 3FGA	Pct	FT	FTA	Pct	Off	Def	Tot	Avg	PF	FO	Ast	TO	Blk	Stl	Pts	Avg
							0 1																

#### **CAREER SEC STATISTICS**



### **#1 KORY HOLDEN**

JUNIOR | GUARD | 6'1" | 181 | 2 LETTERS SALISBURY, MD./DELAWARE

#### **SEASON NOTABLES**

• Transfer from Delaware in the offseason, and is not eligible to play in 2016-17 due to NCAA transfer rules

### HOLDEN'S CAREER HIGHS

**Points** 

Field Goals

Field Goal Attempts

3-Point Field Goals

3-Point Field Goal Attempts

Free Throws

Free Throw Attempts

Rebounds

Assists

Blocks

-

Steals

Minutes

**CAREER STATISTICS** 

 $\frac{\textbf{Season}}{2016-17} \quad \frac{\textbf{GP-GS}}{\textbf{Min}} \quad \frac{\textbf{Avg}}{\textbf{FG}} \quad \frac{\textbf{FG}}{\textbf{FGA}} \quad \frac{\textbf{Pct}}{\textbf{SFG}} \quad \frac{\textbf{SFGA}}{\textbf{Pct}} \quad \frac{\textbf{FT}}{\textbf{FTA}} \quad \frac{\textbf{FTA}}{\textbf{Pct}} \quad \frac{\textbf{Off}}{\textbf{Def}} \quad \frac{\textbf{Tot}}{\textbf{Avg}} \quad \frac{\textbf{PF}}{\textbf{FO}} \quad \frac{\textbf{Ast}}{\textbf{TO}} \quad \frac{\textbf{Blk}}{\textbf{Stl}} \quad \frac{\textbf{Pts}}{\textbf{Pts}} \quad \frac{\textbf{Avg}}{\textbf{Avg}}$ 

#### **CAREER SEC STATISTICS**



### **BLANTON'S CAREER HIGHS**

**Points** 

Career 6, vs. Drexel (Dec. 15, 2015) Season 4, vs. Monmouth (Nov. 15, 2016)

Field Goals

Career 2, vs. Drexel (Dec. 15, 2015)

1, 3x, last vs. Syracuse (Nov. 26, 2016) Season

Field Goal Attempts

Career 3, vs. Monmouth (Nov. 15, 2016) 3, vs. Monmouth (Nov. 15, 2016)

3-Point Field Goals

2, vs. Drexel (Dec. 15, 2015) Career

1, twice, last vs. Monmouth (Nov. 15, 2016)

3-Point Field Goal Attempts

2, twice, last vs. Monmouth (Nov. 15, 2016) 1, twice, last vs. Monmouth (Nov. 15, 2016) Season

Free Throws

Career 2, twice, last vs. Francis Marion (Dec. 30, 2015) Season

1, vs. Monmouth (Nov. 15, 2016)

Free Throw Attempts

2, 3x, last vs. Monmouth (Nov. 15, 2016) Career

2, vs. Monmouth (Nov. 15, 2016) Season Rebounds

Career

4, vs. Monmouth (Nov. 15, 2016) Season 4, vs. Monmouth (Nov. 15, 2016)

Assists

Career 1, twice, last vs. Western Carolina (Nov. 30, 2015)

Season **Blocks** 

Career Season

Steals Career 1, twice, last vs. USF (Dec. 5, 2015)

Season

Minutes Played

7, twice, last vs. Monmouth (Nov. 15, 2016) Career 7, vs. Monmouth (Nov. 15, 2016)

### **#5 TEMARCUS BLANTON**

R-SOPHOMORE | GUARD | 6'5" | 206 | 1 LETTER LOCUST GROVE, GA./LUELLA

#### **SEASON NOTABLES**

- Scored eight points in 13 minutes in the exhibition win vs. Newberry
- Hit a 3 off the bench in win vs. Holy Cross (Nov. 13), for his first points of the season
- Four points and four rebounds in OT win over Monmouth (Nov. 15)
- Tallied two points in four minutes in win vs. No. 18/16 Syracuse (Nov. 26)

#### 2016-17

Opponent	Date	GS	Min	FG-FGA	Pct	3FG-FGA	Pct	FT-FTA		Off	Def	Tot	Avg	PF	FO	A	TO	Blk	Stl	Pts	Avg
Louisiana Tech	11/11/16	-	-	-	-	-	-DN	IP - Coac	hes De	cision	-	-	-	-	-	-	-	-	-	-	-
Holy Cross	11/13/16		3	1-1	1.000	1-1	1.000	0-0	.000	0	1	1	1.0	0	0	0	0	0	0	3	3.0
Monmouth	11/15/16		7	1-3	.333	1-2	.500	1-2	.500	1	3	4	2.5	0	0	0	1	0	0	4	3.5
SC State	11/18/16	-	-	-	-	-	-DN	JP - Abdo	minal S	Strain	-	-	-	-	-	-	-	-	-	-	-
Michigan	11/23/16	-	-	-	-	-	-DN	NP - Abdo	minal 3	Strain	-	-	-	-	-	-	-	-	-	-	-
vs. Syracuse	11/26/16		4	1-1	1.000	0-0	.000	0-0	.000	0	0	0	1.7	0	0	0	0	0	0	2	3.0
Vermont	12/1/16	-	-	-	-	-	-DN	IP - Groin	n Strain	-	-	-	-	-	-	-	-	-	-	-	-
FIU	12/4/16	-	-	-	-	-	-DN	IP - Groin	n Strain	-	-	-	-	-	-	-	-	-	-	-	-
vs. Seton Hall	12/12/16	-	-	-	-	-	-DN	IP - Groin	n Strain	-	-	-	-	-	-	-	-	-	-	-	-
at USF	12/17/16	-	-	-	-	-	-DN	IP - Groin	n Strain	-	-	-	-	-	-	-	-	-	-	-	-
Clemson	12/21/16																				
Lander	12/27/16																				
at Memphis	12/30/16																				
at Georgia	1/4/17																				
Texas A&M	1/7/17																				
at Tennessee	1/11/17																				
Ole Miss	1/14/17																				
Florida	1/18/17																				
at Kentucky	1/21/17																				
Auburn	1/24/17																				
at Missiouri	1/28/17																				
at LSU	2/1/17																				
Georgia	2/4/17																				
Alabama	2/7/17																				
at Mississippi State	2/11/17																				
Arkansas	2/15/17																				
at Vanderbilt	2/18/17																				
at Florida	2/21/17																				
Tennessee	2/25/17																				
Mississippi State	2/28/17																				
at Ole Miss	3/4/17																				
vs. SEC Tournament	TBD																				
vs. NCAA Tourname	ent TBD																				

#### **CAREER STATISTICS**

Season	GP-GS	Min	Avg	FG	FGA	Pct	3FG	3FGA	Pct	FT	FTA P	ct (	Off	Def	Tot	Avg	PF	FO	Ast	TO	Blk	Stl	Pts	Avg
2015-16	8-0	32	4.0	3	8	.375	2	4	.500	4	4 1.00	00	2	3	5	0.6	4	0	2	1	0	2	12	1.5
2016-17	3-0	14	4.7	3	5	.600	2	3	.667	1	2 .50	00	1	4	5	1.7	0	0	0	1	0	0	9	3.0
Totals	11-0	46	4.2	6	13	.462	4	7	.571	5	6 .83	33	3	7	10	0.9	4	0	2	2	0	2	21	1.9

Season	GP-GS	Min	Avg	FG	FGA Pct	3FG 3	3FGA	Pct	FT	FTA	Pct	Off	Def	Tot	Avg	PF	FO	Ast	TO	Blk	Stl	Pts	Avg
2016	1-0	3	3.0	1	11.000	0	0 .	.000	0	0	.000	0	0	0	0.0	0	0	0	0	0	0	2	2.0



#### **GRAVETT'S SEASON HIGHS Points**

11, vs. Seton Hall (Dec. 12, 2016)

Field Goals

3, 3x, vs. Seton Hall (Dec. 12, 2016)

Field Goal Attempts

7, vs. La Tech (Nov. 11, 2016)

3-Point Field Goals

2, twice, last vs. Seton Hall (Dec. 12, 2016)

#### 3-Point Field Goal Attempts

5, vs. Seton Hall (Dec. 12, 2016)

Free Throws

3, vs. Seton Hall (Dec. 12, 2016)

#### Free Throw Attempts

4, vs. Seton Hall (Dec. 12, 2016)

#### Rebounds

4, vs. Michigan (Nov. 23, 2016)

#### **Assists**

4, twice, last vs. Michigan (Nov. 23, 2016)

**Blocks** 

Steals

2, vs. Syracuse (Nov. 26, 2016)

#### **Minutes**

29, vs. Michigan (Nov. 23, 2016)

### **#2 HASSANI GRAVETT**

R-SOPHOMORE | GUARD | 6'1" | 183 | TRANSFER VILLA RICA, GA./ALEXANDER/PENSACOLA STATE COLLEGE

#### **SEASON NOTABLES**

- Scored four points with three assists in the exhibition win vs. Newberry
- High scorer off the bench with seven points, adding a pair of assists in 24 minutes vs. La Tech in season
- Scored four points, dishing four assists with a steal in win vs. Holy Cross (Nov. 13)
- Collected one steal and one assist in OT win vs. Monmouth (Nov. 15)
- Had new career-high eight points in 16 minutes off bench vs. SC State (Nov. 18), also had an assist and two
- Led all bench players with 29 minutes (career-high) played in win vs. No. 25/24 Michigan, tallied two points, four rebounds and four assists, which led team
- Recorded two points, three rebounds, two assists and two steals in victory vs. No. 18/16 Syracuse (Nov. 26), his 21 minutes played off the bench led all reserves
- Scored two points in 10 minutes in win vs. Vermont (Dec. 1)
- Played 24 minutes in win vs. FIU (Dec. 4), logging one point, three rebounds and two assists
- Dropped 11 points (3-of-6) for first career game in double figures in loss vs. Seton Hall (Dec. 12) at Madison Square Garden, also had three rebounds and a steal in 28 minutes off bench

#### 2016-17

Opponent	Date	GS	Min	FG-FGA		3FG-FGA	Pct	FT-FTA	Pct		Def	Tot	Avg	PF	FO	A	то	Blk	Stl	Pts	Avg
Louisiana Tech	11/11/16		24	3-7	.429	1-2	.500	0-2	.000	2	1	3	3.0	0	0	2	1	0	0	7	7.0
Holy Cross	11/13/16		17	2-6	.333	0-3	.000	0-0	.000	0	2	2	2.5	2	0	4	3	0	1	4	5.5
Monmouth	11/15/16		18	0-3	.000	0-0	.000	0-2	.000	0	2	2	2.3	2	0	1	3	0	1	0	3.7
SC State	11/18/16		16	3-6	.500	2-4	.500	0-0	.000	0	2	2	2.3	2	0	1	0	0	0	8	4.8
Michigan	11/23/16		29	1-6	.167	0-3	.000	0-0	.000	2	2	4	2.6	2	0	4	1	0	0	2	4.2
vs. Syracuse	11/26/16		21	1-4	.250	0-2	.000	0-0	.000	0	3	3	2.7	1	0	2	1	0	2	2	3.8
Vermont	12/1/16		10	1-2	.500	0-0	.000	0-0	.000	0	0	0	2.3	0	0	0	2	0	0	2	3.6
FIU	12/4/16		24	0-5	.000	0-3	.000	1-2	.500	0	3	3	2.4	3	0	2	1	0	0	1	3.3
vs. Seton Hall	12/12/16		28	3-6	.500	2-5	.400	3-4	.750	0	3	3	2.4	4	0	0	3	0	1	11	4.1
at USF	12/17/16	-	-	-	-	-	-DN	JP - Ankle	Sprain		-	-	-	-	-	-	-	-	-	-	-
Clemson	12/21/16																				
Lander	12/27/16																				
at Memphis	12/30/16																				
at Georgia	1/4/17																				
Texas A&M	1/7/17																				
at Tennessee	1/11/17																				
Ole Miss	1/14/17																				
Florida	1/18/17																				
at Kentucky	1/21/17																				
Auburn	1/24/17																				
at Missiouri	1/28/17																				
at LSU	2/1/17																				
Georgia	2/4/17																				
Alabama	2/7/17																				
at Mississippi State	2/11/17																				
Arkansas	2/15/17																				
at Vanderbilt	2/18/17																				
at Florida	2/21/17																				
Tennessee	2/25/17																				
Mississippi State	2/28/17																				
at Ole Miss	3/4/17																				
vs. SEC Tournament	TBD																				
vs. NCAA Tourname	nt TBD																				

#### **CAREER STATISTICS**

Season GP-GS Min Avg FG FGA Pct 3FG 3FGA Pct FT FTA Pct Off Def Tot Avg PF FO TO Pts Ast Avg 187 20.8 45 .311 22 .227 10 .400 9-0 14 5 4 4 18 22 2.4 16 16 15 37 4.1

#### **CAREER SEC STATISTICS**



#### **DOZIER'S CAREER HIGHS**

**Points** 

23, at USF (Dec. 17, 2016) Career 23, at USF (Dec. 17, 2016) Season

Field Goals

9, 3x, last at USF (Dec. 17, 2016) Career Season 9, 3x, last at USF (Dec. 17, 2016)

Field Goal Attempts

19, vs. Seton Hall (Dec. 12, 2016) 19, vs. Seton Hall (Dec. 12, 2016) Season

3-Point Field Goals

3, twice, last vs. Vermont (Dec. 1, 2016) Career Season 3, twice, last vs. Vermont (Dec. 1, 2016)

3-Point Field Goal Attempts

6, vs. Holy Cross (Nov. 13, 2016) Career 6, vs. Holy Cross (Nov. 13, 2016) Season

Free Throws

10, vs. Drexel (Dec. 15, 2015) Career Season 5, vs. La Tech (Nov. 11, 2016)

Free Throw Attempts

Career 16, vs. Drexel (Dec. 15, 2015) Season 6, vs. La Tech (Nov. 11, 2016)

Rebounds

Career 10, vs. Syracuse (Nov. 26, 2016) 10, vs. Syracuse (Nov. 26, 2016) Season

Assists

Career 6, vs. SC State (Nov. 18, 2016) 6, vs. SC State (Nov. 18, 2016) Season

**Blocks** 

Career 2, vs. Oral Roberts (Nov. 16, 2015) 1, vs. Michigan (Nov. 23, 2016) Season

Steals

5, vs. Francis Marion (Dec. 30, 2015) Career

4, vs. FIU (Dec. 4, 2016) Season

Minutes Played

Career 34, vs. Seton Hall (Dec. 12, 2016) 34, vs. Seton Hall (Dec. 12, 2016) Season

### #15 PJ DOZIER

SOPHOMORE | GUARD | 6'6" | 205 | 1 LETTER COLUMBIA, S.C./SPRING VALLEY

#### SEASON NOTABLES

- Tallied 17 points and dished three assists with three steals in the exhibition win vs. Newberry
- Scored a career high 17 points, with two assists and four rebounds in season opener vs. La Tech (Nov. 11)
- Tallied 15 points, with five assists and a steal in win vs. Holy Cross (Nov. 13)
- Connected on a career high three 3s vs. the Crusaders
- Hit the game-winning jumper as time expired in overtime victory over Monmouth (Nov. 15)
- Didn't score in regulation vs. the Hawks, but scored six of Carolina's 10 points in OT to help secure win
- Poured in eight points and led the team with six assists and three steals in win vs. SC State (Nov. 18)
- · Had two rebounds, two steals and one block in 17 minutes played in win vs. Michigan (Nov. 23), foul trouble limited his minutes, helped hold Wolverine leading-scorer Zak Irvin to just five points (2-of-13 shooting)
- Posted the first double-double of his career with 15 points and 10 rebounds in win vs. No. 18/16 Syracuse (Nov. 26), also had three steals and one assist in 29 minutes played
- Led all scorers with 21 points on 9-of-15 shooting in win vs. Vermont (Dec. 1), went 3-for-5 from behind the arc, also had six boards, three steals and one assists in 32 minutes played (career-high)
- Had second-straight 20-point game after going 7-for-13 from the field and 2-for-4 from 3 in win vs. FIU (Dec. 4), tied for team lead with seven rebounds and four steals, also had three assists in just 22 minutes played
- Tallied third-straight 20-point performance after leading team with 20 points in loss vs. Seton Hall (Dec. 12) at Madison Square Garden, posted five rebounds, three assists and two steals in 34 minutes, recorded career-highs for minutes (34) and field goal attempts (19)
- Despite foul trouble, scored new career-high 23 points in win at USF (Dec. 17), led team with three steals and tied for the team lead with five assists, also had four rebounds, game marked his fourth-straight contest with 20-plus points

#### 2016-17

Opponent	Date	GS	Min	FG-FGA		3FG-FGA	Pct	FT-FTA				Tot	Avg				TO	Blk	Stl	Pts	Avg
Louisiana Tech	11/11/16	*	30	5-9	.556	2-3	.667	5-6	.833	0	4	4	4.0	3	0	2	2	0	2	17	17.0
Holy Cross	11/13/16	*	28	4-7	.571	3-6	.500	4-4	1.000	0	3	3	3.5		0	5	2	0	1	15	16.0
Monmouth	11/15/16	*	30	3-10	.300	0-2	.000	0-0	.000	0	2	2	3.0	2	0	2	3	0	1	6	12.7
SC State	11/18/16	*	21	2-7	.286	2-4	.500	2-2	1.000	0	2	2	2.8	1	0	6	1	0	3	8	11.5
Michigan	11/23/16	*	17	0-5	.000	0-1	.000	0-0	.000	1	1	2	2.6	4	0	0	3	1	2	0	9.2
vs. Syracuse	11/26/16	*	29	7-16	.438	1-4	.250	0-0	.000	2	8	10	3.8		0	1	3	0	3	15	10.2
Vermont	12/1/16	*	32	9-15	.600	3-5	.600	0-1	.000	1	5	6	4.1	3	0	1	3	0	3	21	11.7
FIU	12/4/16	*	22	7-13	.538	2-4	.500	4-6	.667	1	6	7	4.8	2	0	3	0	0	4	20	12.8
vs. Seton Hall	12/12/16	*	34	9-19	.474	1-5	.200	1-3	.333	0	5	5	4.6	2	0	3	2	0	2	20	13.6
at USF	12/17/16	*	28	9-18	.500	2-4	.500	3-5	.600	1	4	5	4.6	4	0	5	2	0	3	23	14.5
Clemson	12/21/16																				
Lander	12/27/16																				
at Memphis	12/30/16																				
at Georgia	1/4/17																				
Texas A&M	1/7/17																				
at Tennessee	1/11/17																				
Ole Miss	1/14/17																				
Florida	1/18/17																				
at Kentucky	1/21/17																				
Auburn	1/24/17																				
at Missiouri	1/28/17																				
at LSU	2/1/17																				
Georgia	2/4/17																				
Alabama	2/7/17																				
at Mississippi State	2/11/17																				
Arkansas	2/15/17																				
at Vanderbilt	2/18/17																				
at Florida	2/21/17																				
Tennessee	2/25/17																				
Mississippi State	2/28/17																				
at Ole Miss	3/4/17																				
vs. SEC Tournament																					
vs. NCAA Tourname																					

#### **CAREER STATISTICS**

Season	GP-GS	Min	Avg	FG	FGA	Pct	3FG	3FGA	Pct	FT	FTA	Pct	Off	Def	Tot	Avg	PF	FO	Ast	TO	Blk	Stl	Pts	Avg
2015-16	34-28	647	19.0	91	239	.381	10	47	.213	37	68	.544	27	74	101	3.0	84	1	70	90	13	34	229	6.7
2016-17	10-10	271	27.1	55	119	.462	16	38	.421	19	27	.704	6	40	46	4.6	27	0	28	21	1	24	145	14.5
Totals	44-38	918	20.9	146	358	.408	26	85	.306	56	95	.589	33	114	147	3.3	111	1	98	111	14	58	374	8.5

Season	GP-GS Mir	Avg	FG	FGA	Pct	3FG 3FG	Pct	FT	FTA	Pct	Off	Def	Tot	Avg	PF	FO	Ast	TO	Blk	Stl	Pts	Avg
	18-14 332																					



### **#21 JOHN RAGIN**

SOPHOMORE | GUARD | 6'2" | 177 | 1 LETTER EASTOVER, S.C./CARDINAL NEWMAN

### **SEASON NOTABLES**

**RAGIN'S CAREER HIGHS** 

Points

Career 2, vs. Francis Marion (Dec. 30, 2015)

Field Goals

1, vs. Francis Marion (Dec. 30, 2015) Career

Season

Field Goal Attempts

1, 3x, last vs. Francis Marion (Dec. 30, 2015)

3-Point Field Goals

Career

Season

3-Point Field Goal Attempts

Career 1, vs. USF (Dec. 5, 2015)

Season

Free Throws

Career Season

Free Throw Attempts

Career

Season Rebounds

Career 1, vs. Western Carolina (Nov. 30, 2015)

Assists

Career

Season

**Blocks** 

Career Season

Steals

Career Season

Minutes Played

Career 2, 4x, last at Alabama (Jan. 13, 2016)

2016-17

Opponent	Date	GS	Min	FG-FGA	Pct	3FG-FGA	FT-FTA Pct Off Def Tot Avg PF FO A TO	Blk	Stl	Pts	Avg
Louisiana Tech	11/11/16	-	-	-	-	-	IP - Coaches Decision	-	-	-	-
Holy Cross	11/13/16	-	-	-	-	-	IP - Coaches Decision	-	-	-	-
Monmouth	11/15/16	-	-	-	-	-	IP - Coaches Decision	-	-	-	-
SC State	11/18/16	-	-	-	-	-	IP - Coaches Decision	-	-	-	-
Michigan	11/23/16	-	-	-	-	-	IP - Coaches Decision	-	-	-	-
vs. Syracuse	11/26/16	-	-	-	-	-	IP - Coaches Decision	-	-	-	-
Vermont	12/1/16	-	-	-	-	-	IP - Coaches Decision	-	-	-	-
FIU	12/4/16	-	-	-	-	-	IP - Coaches Decision	-	-	-	-
vs. Seton Hall	12/12/16	-	-	-	-	-	IP - Coaches Decision	-	-	-	-
at USF	12/17/16	-	-	-	-	-	IP - Coaches Decision	-	-	-	-
Clemson	12/21/16										
Lander	12/27/16										
at Memphis	12/30/16										
at Georgia	1/4/17										
Texas A&M	1/7/17										
at Tennessee	1/11/17										
Ole Miss	1/14/17										
Florida	1/18/17										
at Kentucky	1/21/17										
Aubum	1/24/17										
at Missiouri	1/28/17										
at LSU	2/1/17										
Georgia	2/4/17										
Alabama	2/7/17										
at Mississippi State	2/11/17										
Arkansas	2/15/17										
at Vanderbilt	2/18/17										
at Florida	2/21/17										
Tennessee	2/25/17										
Mississippi State	2/28/17										
at Ole Miss	3/4/17										
vs. SEC Tournament	TBD										
vs. NCAA Tourname	ent TBD										

#### **CAREER STATISTICS**

Season	GP-GS	Min	Avg	FG	FGA	Pct	3FG	3FGA	Pct	FT	FTA	Pct	Off	Def	Tot	Avg	PF	FO	Ast	TO	Blk	Stl	Pts	Avg
2015-16	4-0	8	2.0	1	3	.333	0	1	.000	0	0	.000	0	1	1	0.3	0	0	0	0	0	0	2	0.5
2016-17																								

Totals

Season	GP-GS	Min	Avg	FG	FGA	Pct	3FG	3FGA	Pct	FT	FTA	Pct	Off	Def	Tot	Avg	PF	FO	Ast	TO	Blk	Stl	Pts	Avg
2016	1-0	2	2.0	0	0	.000	0	0	.000	0	0	.000	0	0	0	0.0	0	0	0	0	0	0	0	0.0



#### SILVA'S CAREER HIGHS

**Points** 

13, vs. Francis Marion (Dec. 30, 2015) Career

Season 12, vs. Vermont (Dec. 1, 2016)

Field Goals

5, twice, last vs. Vermont (Dec. 1, 2016) Career

Season 5, vs. Vermont (Dec. 1, 2016)

Field Goal Attempts

Career 10, vs. FIU (Dec. 4, 2016) 10, vs. FIU (Dec. 4, 2016) Season

3-Point Field Goals

Career Season

3-Point Field Goal Attempts

Career Season Free Throws

8, vs. Norfolk State (Nov. 14, 2015) Career

Season 5, twice, last vs. Seton Hall (Dec. 12, 2016)

Free Throw Attempts

12, vs. Norfolk State (Nov. 14, 2015) Career Season 8, vs. Seton Hall (Dec. 12, 2016)

Rebounds

Career 11, vs. Western Carolina (Nov. 30, 2015)

Season 10, vs. Monmouth (Nov. 15, 2016)

Assists

Career 1, 7x, last vs. Syracuse (Nov. 26, 2016)

1, twice, last vs. Syracuse (Nov. 26, 2016) Season

**Blocks** 

Career 5, vs. FIU (Dec. 4, 2016) 5, vs. FIU (Dec. 4, 2016)

Season Steals

3, twice, last vs. FIU (Dec. 4, 2016) Career

3, twice, last vs. FIU (Dec. 4, 2016) Season

Minutes Played

Career 30, vs. Drexel (Dec. 15, 2015) Season 29, vs. Seton Hall (Dec. 12, 2016)

### **#30 CHRIS SILVA**

SOPHOMORE | FORWARD | 6'9" | 223 | 1 LETTER LIBREVILLE, GABON/ROSELLE (N.J.)

#### SEASON NOTABLES

- Scored four points with six rebounds in the exhibition win vs. Newberry
- Foul trouble early, but returned to score 11 points with two rebounds and two blocks in season opener vs. La
- Scored nine points with a team high eight rebounds and two blocks in win vs. Holy Cross (Nov. 13)
- Collected first career double-double with 10 points and game high 10 rebounds in OT win over Monmouth
- Collected first career double-double with 10 points and game high 10 rebounds in OT win over Monmouth (Nov. 15)
- Had 11 points, seven rebounds and led team with three blocks in win vs. SC State (Nov. 18), went 5-for-5 from the charity stripe
- One of four Gamecocks in double figures after scoring 10 points in just 14 minutes in win vs. No. 25/24 Michigan (Nov. 23), played limited minutes due to foul trouble
- Recorded three points, six rebounds and one assist in 16 minutes in win vs. No. 18/16 Syracuse (Nov. 26)
- One of four Gamecocks in double-figures with a season-high 12 points (5-of-6 from the field) in win vs. Vermont (Dec. 1), tied for team lead with six rebounds, also had two blocks and a steal
- · Posted eight points and tied for team-lead with seven rebounds in season-high 25 minutes played in win vs. FIU (Dec. 4), set a new career-high with team-leading five blocks and tied a career-high with three steals
- Was one of three players in double figures after scoring 11 points in loss vs. Seton Hall (Dec. 12) at Madison Square Garden, led team with nine rebounds and four blocks, also had a steal, logged season-high 29 minutes
- Played just 16 minutes due to foul trouble in win at USF (Dec. 17), scored six points and had five rebounds

#### 2016-17

Opponent	Date	GS	Min	FG-FGA		3FG-FGA	Pct	FT-FTA				Tot	Avg				TO	Blk	Stl	Pts	Avg
Louisiana Tech	11/11/16	*	18	4-6	.667	0-0	.000	3-5	.600	0	2	2	2.0	4	0	0	1	2	0	11	11.0
Holy Cross	11/13/16	*	18	4-6	.667	0-0	.000	1-2	.500	3	5	8	5.0		0	0		2	0	9	10.0
Monmouth	11/15/16	*	21	3-5	.600	0-0	.000	4-6	.667	4	6	10	6.7		1	0	2	2	0	10	10.0
SC State	11/18/16	*	14	3-5	.600	0-0	.000	5-5	1.000	3	4	7	6.8	2	0	0	1	3	0	11	10.3
Michigan	11/23/16	*	14	3-5	.600	0-0	.000	4-5	.800	2	1	3	6.0	4	0	1	2	1	0	10	10.2
vs. Syracuse	11/26/16	*	16	1-4	.250	0-0	.000	1-2	.500	4	2	6	6.0		0	1	2	0	0	3	9.0
Vermont	12/1/16	*	18	5-6	.833	0-0	.000	2-2	1.000	3	3	6	6.0	3	0	0	2	2	1	12	9.4
FIU	12/4/16	*	25	2-10	.200	0-0	.000	4-7	.571	2	5	7	6.1	1	0	1	3	5	3	8	9.3
vs. Seton Hall	12/12/16	*	29	3-5	.600	0-0	.000	5-8	.625	4	5	9	6.4	5	1	0	3	4	1	11	9.4
at USF	12/17/16	*	16	3-4	.750	0-0	.000	0-2	.000	1	4	5	6.3	4	0	0	1	0	0	6	9.1
Clemson	12/21/16																				
Lander	12/27/16																				
at Memphis	12/30/16																				
at Georgia	1/4/17																				
Texas A&M	1/7/17																				
at Tennessee	1/11/17																				
Ole Miss	1/14/17																				
Florida	1/18/17																				
at Kentucky	1/21/17																				
Auburn	1/24/17																				
at Missiouri	1/28/17																				
at LSU	2/1/17																				
Georgia	2/4/17																				
Alabama	2/7/17																				
at Mississippi State	2/11/17																				
Arkansas	2/15/17																				
at Vanderbilt	2/18/17																				
at Florida	2/21/17																				
Tennessee	2/25/17																				
Mississippi State	2/28/17																				
at Ole Miss	3/4/17																				
vs. SEC Tournament																					
vs. NCAA Tourname																					

#### CAREER STATISTICS

Season	GP-GS	Min	Avg	FG	<b>FGA</b>	Pct	3FG 3F	GA P	ct	FT	FTA	Pct	Off	Def	Tot	Avg	PF	FO	Ast	TO	Blk	Stl	Pts	Avg
2015-16	32-6	425	13.3	53	110	.482	0	0 .00	00	67	110	.609	56	87	143	4.5	100	3	6	34	28	14	173	5.4
2016-17	10-10	189	18.9	31	56	.554	0	0 .00	00	29	44	.659	26	37	63	6.3	36	2	3	17	21	5	91	9.1
Totals	42-16	614	14.6	84	166	506	0	0 .00	00	96	154	623	82	124	206	4.9	136	5	9	51	49	19	264	6.3

Season	GP-GS	Min	Avg	FG	FGA	Pct	3FG 3	FGA	Pct	FT	FTA	Pct	Off	Def	Tot	Avg	PF	FO	Ast	TO	Blk	Stl	Pts	Avg	_
	18.6																								



### **#13 TOMMY CORCHIANI**

FRESHMAN | GUARD | 6'1" | HS RALEIGH, N.C./RAVENSCROFT

#### **SEASON NOTABLES**

- Made Gamecock debut in win vs. SC State (Nov. 18), played three minutes and collected first career rebound on defensive end
- Saw one minute of action off the bench in win vs. Vermont (Dec. 1, 2016)

## CORCHIANI'S SEASON HIGHS Points

-

Field Goals

Field Goal Attempts

3-Point Field Goals

3-Point Field Goal Attempts

Free Throws

Free Throw Attempts

Rebounds

1, vs. SC State (Nov. 18, 2016)

Assists

**Blocks** 

Steals

Minutes

3, vs. SC State (Nov. 18, 2016)


### 2016-17

Opponent	Date	GS	Min	FG-FGA	Pct	3FG-FGA	Pct	FT-FTA			Def	Tot	Avg	PF	FO	A	TO	Blk	Stl	Pts	Avg
Louisiana Tech	11/11/16	-	-	-	-	-		P - Coac			-	-	-	-	-	-	-	-	-	-	-
Holy Cross	11/13/16	-	-	-	-	-	-DN	P - Coac	hes De	ision	-	-	-	-	-	-	-	-	-	-	-
Monmouth	11/15/16	-	-	-	-	-	-DN	P - Coac	hes De	ision	-	-	-	-	-	-	-	-	-	-	-
SC State	11/18/16		3	0-0	.000	0-0	.000		.000		1	1	1.0	2	0	0	0	0	0	0	0.0
Michigan	11/23/16	-	-	-	-	-		P - Coac			-	-	-	-	-	-	-	-	-	-	-
vs. Syracuse	11/26/16	-	-	-	-	-	-DN	P - Coac	hes De	ision	-	-	-	-	-	-	-	-	-	-	-
Vermont	12/1/16		1	0-0	.000	0-0	.000	0-0	.000	0	0	0	0	0	0	0	0	0	0	0	0.0
FIU	12/4/16	-	-	-	-	-	-DN	P - Coac	hes De	ision	-	-	-	-	-	-	-	-	-	-	-
vs. Seton Hall	12/12/16	-	-	-	-	-		P - Coac			-	-	-	-	-	-	-	-	-	-	-
at USF	12/17/16	-	-	-	-	-	-DN	P - Coac	hes De	ision	-	-	-	-	-	-	-	-	-	-	-
Clemson	12/21/16																				
Lander	12/27/16																				
at Memphis	12/30/16																				
at Georgia	1/4/17																				
Texas A&M	1/7/17																				
at Tennessee	1/11/17																				
Ole Miss	1/14/17																				
Florida	1/18/17																				
at Kentucky	1/21/17																				
Auburn	1/24/17																				
at Missiouri	1/28/17																				
at LSU	2/1/17																				
Georgia	2/4/17																				
Alabama	2/7/17																				
at Mississippi State	2/11/17																				
Arkansas	2/15/17																				
at Vanderbilt	2/18/17																				
at Florida	2/21/17																				
Tennessee	2/25/17																				
Mississippi State	2/28/17																				
at Ole Miss	3/4/17																				
vs. SEC Tournament	TBD																				
vs. NCAA Tourname	nt TBD																				

#### **CAREER STATISTICS**

Season	GP-GS	Min	Avg	FG	FGA	Pct	3FG 3FG	A Pc	t FT	FTA	Pct	Off	Def	Tot	Avg	PF	FO	Ast	TO	Blk	Stl	Pts	Avg
2016-17	2-0	4	2.0	0	0	.000	0	0 .000	) 0	0	.000	0	1	1	0.5	2	0	0	0	0	0	0	0.0

#### **CAREER SEC STATISTICS**



### **FELDER'S SEASON HIGHS**

**Points** 

11, at USF (Dec. 17, 2016)

Field Goals

4, vs. SC State (Nov. 18, 2016)

Field Goal Attempts

9, vs. SC State (Nov. 18, 2016)

3-Point Field Goals

3, at USF (Dec. 17, 2016)

#### 3-Point Field Goal Attempts

6, at USF (Dec. 17, 2016))

Free Throws

2, twice, last at USF (Dec. 17, 2016)

#### Free Throw Attempts

2, 3x, last at USF (Dec. 17, 2016)

#### Rebounds

4, vs. SC State (Nov. 18, 2016)

#### ASSIST

5, at USF (Dec. 17, 2016) **Blocks** 

### 2, vs. SC State (Nov. 18, 2016) **Steals**

2, vs. SC State (Nov. 18, 2016)

#### Minutes

26, at USF (Dec. 17, 2016)

### #4 RAKYM FELDER

FRESHMAN | GUARD | 5'10" | HS BROOKLYN, N.Y./LINCOLN

#### **SEASON NOTABLES**

- Made season debut vs. Holy Cross (Nov. 13), scoring eight points with three assists and a rebound
- Played 17 minutes off the bench, logging nine points, four rebounds, two assists, two steals and two blocks in win vs. SC State (Nov. 18)
- Saw 11 minutes of action off the bench in win vs. No. 25/24 Michigan, logging one steal
- Logged two minutes off the bench in win vs. No. 18/16 Syracuse
- Tallied 13 minutes off the bench, posting two rebounds, one assist and one steal in win vs. Vermont (Dec. 1)
- Led all bench players with 25 minutes in win vs. FIU (Dec. 4), had four points, two rebounds and led the team with four assists
- Played nine minutes off the bench in loss vs. Seton Hall (Dec. 12) at Madison Square Garden
- Logged new career-highs in minutes (26), points (11) and assists (5) in win at USF (Dec. 17), also had two rebounds, knocked down a career-high three 3-pointers in the first half

#### 2016-17

Opponent	Date	GS	Min	FG-FGA	Pct	3FG-FGA	Pct	FT-FTA	Pct	Off	Def	Tot	Avg	PF	FO	A	TO	Blk	Stl	Pts	Avg
Louisiana Tech	11/11/16	-	-	-	-	-	-DN	IP - Coac	hes De	cision	-	-	-	-	-	-	-	-	-	-	-
Holy Cross	11/13/16		14	2-2	1.000	2-2	1.000	2-2	1.000	0	1	1	1.0	0	0	3	1	0	0	8	8.0
Monmouth	11/15/16		4	0-1	.000	0-0	.000	0-0	.000	0	0	0	0.5	0	0	0	0	0	0	0	4.0
SC State	11/18/16		17	4-7	.571	1-2	.500	0-1	.000	1	3	4	1.7	3	0	2	3	2	2	9	5.7
Michigan	11/23/16		11	0-1	.000	0-0	.000	0-2	.000	0	0	0	1.3	2	0	0	1	0	1	0	4.3
vs. Syracuse	11/26/16		2	0-0	.000	0-0	.000	0-0	.000	0	0	0	1.0	2	0	0	0	0	0	0	3.4
Vermont	12/1/16		13	0-1	.000	0-0	.000	0-0	.000	0	2	2	1.2	0	0	1	0	0	1	0	2.8
FIU	12/4/16		25	2-4	.500	0-2	.000	0-0	.000	1	1	2	1.7	1	0	4	0	0	1	4	3.0
vs. Seton Hall	12/12/16		9	0-0	.000	0-0	.000	0-0	.000	0	0	0	1.1	0	0	0	1	0	0	0	2.6
at USF	12/17/16		26	3-7	.429	3-6	.500	2-2	1.000	0	2	2	1.2	1	0	5	2	1	0	11	3.6
Clemson	12/21/16																				
Lander	12/27/16																				
at Memphis	12/30/16																				
at Georgia	1/4/17																				
Texas A&M	1/7/17																				
at Tennessee	1/11/17																				
Ole Miss	1/14/17																				
Florida	1/18/17																				
at Kentucky	1/21/17																				
Auburn	1/24/17																				
at Missiouri	1/28/17																				
at LSU	2/1/17																				
Georgia	2/4/17																				
Alabama	2/7/17																				
at Mississippi State	2/11/17																				
Arkansas	2/15/17																				
at Vanderbilt	2/18/17																				
at Florida	2/21/17																				
Tennessee	2/25/17																				
Mississippi State	2/28/17																				
at Ole Miss	3/4/17																				
vs. SEC Tournament	TBD																				
vs. NCAA Tourname	nt TBD																				

#### **CAREER STATISTICS**

Season	GP-GS	Min	Avg	FG	FGA	Pct	3FG 31	FGA	Pct	FT	FTA	Pct	Off	Def	Tot	Avg	PF	FO	Ast	TO	Blk	Stl	Pts	Avg
2016-17	9-0	121	13.4	11	23	.478	6	12	.500	4	7	.571	2	9	11	1.2	9	0	15	9	3	5	32	3.6

#### **CAREER SEC STATISTICS**



#### **GUEYE'S SEASON HIGHS**

**Points** 

6, vs. SC State (Nov. 18, 2016)

Field Goals

1, vs. SC State (Nov. 18, 2016)

Field Goal Attempts

3, vs. SC State (Nov. 18, 2016)

3-Point Field Goals

3-Point Field Goal Attempts

Free Throws

4, vs. SC State (Nov. 18, 2016)

Free Throw Attempts

4, vs. SC State (Nov. 18, 2016)

Rebounds

5, vs. SC State (Nov. 18, 2016)

Assists

**Blocks** 

2, vs. SC State (Nov. 18, 2016)

Steals

**Minutes** 

17, vs. SC State (Nov. 18, 2016)

### **#12 KHADIM GUEYE**

FRESHMAN | FORWARD | 7'0" | HS DAKAR, SENEGAL/VICTORY ROCK PREP

#### **SEASON NOTABLES**

- Scored six points with seven rebounds in the exhibition win vs. Newberry
- Collected two rebounds in win vs. Holy Cross (Nov. 13)
- Played 17 minutes off the bench and scored first career points after going 4-for-4 from the free throw line in win vs. SC State (Nov. 18), also had new single-game high five rebounds
- Snagged two rebounds in 13 minutes off the bench in win vs. No. 25/24 Michigan (Nov. 23)
- Recorded four minutes in victory over No. 18/16 Syracuse (Nov. 26)
- Saw six minutes of action off the bench in win vs. Vermont (Dec. 1)
- Played eight minutes in win vs. FIU (Dec. 4)
- Logged two minutes in loss vs. Seton Hall (Dec. 12) at Madison Square Garden
- Posted two rebounds and a block in 13 minutes off the bench in win at USF (Dec. 17)

#### 2016-17

Opponent	Date	GS	Min	FG-FGA	Pct	3FG-FGA	Pct	FT-FTA	Pct	Off	Def	Tot	Avg	PF	FO	A	TO	Blk	Stl	Pts	Avg
Louisiana Tech	11/11/16		1	0-0	.000	0-0	.000	0-0	.000	0	0	0	0.0	3	0	0	1	0	0	0	0.0
Holy Cross	11/13/16		13	0-0	.000	0-0	.000	0-0	.000	1	1	2	1.0	1	0	0	1	1	0	0	0.0
Monmouth	11/15/16		1	0-0	.000	0-0	.000	0-0	.000	0	0	0	0.7	2	0	0	1	0	0	0	0.0
SC State	11/18/16		17	1-3	.333	0-0	.000	4-4	1.000	2	3	5	1.8	0	0	0	0	2	0	6	1.5
Michigan	11/23/16		13	0-2	.000	0-0	.000	0-0	.000	1	1	2	1.8	2	0	0	0	0	0	0	1.2
vs. Syracuse	11/26/16		4	0-0	.000	0-0	.000	0-0	.000	0	0	0	1.5	2	0	0	0	0	0	0	1.0
Vermont	12/1/16		6	0-1	.000	0-0	.000	0-0	.000	0	0	0	1.3	2	0	0	0	0	0	0	0.9
FIU	12/4/16		8	0-1	.000	0-0	.000	0-0	.000	0	0	0	1.1	2	0	0	1	0	0	0	0.8
vs. Seton Hall	12/12/16		2	0-0	.000	0-0	.000	0-0	.000	0	0	0	1.0	2	0	0	0	0	0	0	0.7
at USF	12/17/16		13	0-0	.000	0-0	.000	0-0	.000	1	1	2	1.1	2	0	0	0	1	0	0	0.6
Clemson	12/21/16																				
Lander	12/27/16																				
at Memphis	12/30/16																				
at Georgia	1/4/17																				
Texas A&M	1/7/17																				
at Tennessee	1/11/17																				
Ole Miss	1/14/17																				
Florida	1/18/17																				
at Kentucky	1/21/17																				
Auburn	1/24/17																				
at Missiouri	1/28/17																				
at LSU	2/1/17																				
Georgia	2/4/17																				
Alabama	2/7/17																				
at Mississippi State	2/11/17																				
Arkansas	2/15/17																				
at Vanderbilt	2/18/17																				
at Florida	2/21/17																				
Tennessee	2/25/17																				
Mississippi State	2/28/17																				
at Ole Miss	3/4/17																				
vs. SEC Tournament	TBD																				
vs. NCAA Tournam	ent TBD																				

#### **CAREER STATISTICS**

Season GP-GS Min Avg FG FGA Pct 3FG 3FGA Pct FT FTA Pct Off Def Tot Avg PF FO Ast TO Pts Avg 2016-17 10-0 78 7.8 1 7 .143 0.000 4 4 1.000 18 0 5 11 1.1 0 0.6 6

#### **CAREER SEC STATISTICS**



# **#23 EVAN HINSON**

FRESHMAN | GUARD | 6'4" | HS DELTONA, FLA./DELTONA

#### **SEASON NOTABLES**

· Also a member of the Carolina football team and will join the basketball squad at the conclusion of the

#### **HINSON'S SEASON HIGHS Points**

Field Goals

Field Goal Attempts

3-Point Field Goals

3-Point Field Goal Attempts

Free Throws

Free Throw Attempts

Rebounds

**Assists** 

**Blocks** 

Steals

**Minutes** 

### 2016-17

Opponent	Date	GS	Min	FG-FGA	Pct	3FG-FGA	Pct FT-FTA Pct	Off	Def	Tot	Avg	PF FO	A	TO	Blk	Stl	Pts	Avg
Louisiana Tech	11/11/16	-	-	-	-	-	DNP Football	-	-	-	-	-	-	-	-	-	-	-
Holy Cross	11/13/16	-	-	-	-	-	DNP Football	-	-	-	-	-	-	-	-	-	-	-
Monmouth	11/15/16	-	-	-	-	-	DNP Football	-	-	-	-	-	-	-	-	-	-	-
SC State	11/18/16	-	-	-	-	-	DNP Football	-	-	-	-	-	-	-	-	-	-	-
Michigan	11/23/16	-	-	-	-	-	DNP Football	-	-	-	-	-	-	-	-	-	-	-
vs. Syracuse	11/26/16	-	-	-	-	-	DNP Football	-	-	-	-	-	-	-	-	-	-	-
Vermont	12/1/16	-	-	-	-	-	DNP Football	-	-	-	-	-	-	-	-	-	-	-
FIU	12/4/16	-	-	-	-	-	DNP Football	-	-	-	-	-	-	-	-	-	-	-
vs. Seton Hall	12/12/16	-	-	-	-	-	DNP Football	-	-	-	-	-	-	-	-	-	-	-
at USF	12/17/16	-	-	-	-	-	DNP Football	-	-	-	-	-	-	-	-	-	-	-
Clemson	12/21/16																	
Lander	12/27/16																	
at Memphis	12/30/16																	
at Georgia	1/4/17																	
Texas A&M	1/7/17																	
at Tennessee	1/11/17																	
Ole Miss	1/14/17																	
Florida	1/18/17																	
at Kentucky	1/21/17																	
Auburn	1/24/17																	
at Missiouri	1/28/17																	
at LSU	2/1/17																	
Georgia	2/4/17																	
Alabama	2/7/17																	
at Mississippi State	2/11/17																	
Arkansas	2/15/17																	
at Vanderbilt	2/18/17																	
at Florida	2/21/17																	
Tennessee	2/25/17																	
Mississippi State	2/28/17																	
at Ole Miss	3/4/17																	
vs. SEC Tournament	TBD																	
vs. NCAA Tourname	nt TBD																	

#### **CAREER STATISTICS**

Season GP-GS Min Avg FG FGA Pct 3FG 3FGA Pct FT FTA Pct Off Def Tot Avg PF FO Ast TO Blk Stl Pts Avg 2016-17

#### **CAREER SEC STATISTICS**



### KEITA'S SEASON HIGHS

**Points** 

6, vs. FIU (Dec. 4, 2016)

Field Goals

3, vs. FIU (Dec. 4, 2016)

Field Goal Attempts

6, vs. FIU (Dec. 4, 2016)

3-Point Field Goals

3-Point Field Goal Attempts

Free Throws

3, vs. Seton Hall (Dec. 12, 2016)

Free Throw Attempts

3, vs. Seton Hall (Dec. 12, 2016)

Rebounds

4, vs. FIU (Dec. 4, 2016)

Assists

1, vs. Syracuse (Nov. 26, 2016)

Blocks

1, twice, last vs. FIU (Dec. 4, 2016)

Steals

1, vs. Syracuse (Nov. 26, 2016)

Minutes

19, vs. FIU (Dec. 4, 2016)

### **#24 SEDEE KEITA**

FRESHMAN | FORWARD | 6'9" | HS PHILADELPHIA, PA./22FT BASKETBALL ACADEMY

#### **SEASON NOTABLES**

- Made South Carolina debut in win vs. No. 24/25 Michigan after missing the first four games with a wrist injury, played eight minutes off bench and recorded one rebound on the offensive end
- Led all big men with 15 minutes off the bench in win vs. No. 18/16 Syracuse (Nov. 26), tallied one rebound, one assist, one block and one steal
- Scored first career points (4) in win vs. Vermont (Dec. 1), also recorded three rebounds in 10 minutes off the bench
- Played career-high 19 minutes and logged career-highs in points (6) and rebounds (4) in win vs. FIU (Dec. 4)
- Logged 18 minutes off the bench, recording five points and three rebounds in loss vs. Seton Hall (Dec. 12) at Madison Square Garden
- Saw three minutes of action but did not record any stats in win at USF (Dec. 17)

#### 2016-17

Opponent	Date	GS	Min	FG-FGA	Pct	3FG-FGA	Pct	FT-FTA		Off	Def	Tot	Avg	PF	FO	A	TO	Blk	Stl	Pts	Avg
Louisiana Tech	11/11/16	-	-	-	-	-	-DN	IP - wrist	injury	-	-	-	-	-	-	-	-	-	-	-	-
Holy Cross	11/13/16	-	-	-	-	-	-DN	IP - wrist	injury	-	-	-	-	-	-	-	-	-	-	-	-
Monmouth	11/15/16	-	-	-	-	-	-DN	IP - wrist	injury	-	-	-	-	-	-	-	-	-	-	-	-
SC State	11/18/16	-	-	-	-	-	-DN	IP - wrist	injury	-	-	-	-	-	-	-	-	-	-	-	-
Michigan	11/23/16		8	0-0	.000	0-0	.000	0-0	.000	1	0	1	1.0	2	0	0	2	0	0	0	0.0
vs. Syracuse	11/26/16		15	0-2	.000	0-0	.000	0-0	.000	0	1	1	1.0	1	0	1	1	1	1	0	0.0
Vermont	12/1/16		10	1-4	.250	0-0	.000	2-2	1.000	1	2	3	1.7	2	0	0	1	0	0	4	1.3
FIU	12/4/16		19	3-6	.500	0-0	.000	0-0	.000	1	3	4	2.3	0	0	0	0	1	0	6	2.5
vs. Seton Hall	12/12/16		18	1-5	.200	0-0	.000	3-4	.750	1	2	3	2.4	3	0	0	0	0	0	5	3.0
at USF	12/17/16		3	0-0	.000	0-0	.000	0-0	.000	0	0	0	2.0	0	0	0	0	0	0	0	2.5
Clemson	12/21/16																				
Lander	12/27/16																				
at Memphis	12/30/16																				
at Georgia	1/4/17																				
Texas A&M	1/7/17																				
at Tennessee	1/11/17																				
Ole Miss	1/14/17																				
Florida	1/18/17																				
at Kentucky	1/21/17																				
Auburn	1/24/17																				
at Missiouri	1/28/17																				
at LSU	2/1/17																				
Georgia	2/4/17																				
Alabama	2/7/17																				
at Mississippi State	2/11/17																				
Arkansas	2/15/17																				
at Vanderbilt	2/18/17																				
at Florida	2/21/17																				
Tennessee	2/25/17																				
Mississippi State	2/28/17																				
at Ole Miss	3/4/17																				
vs. SEC Tournament	TBD																				
vs. NCAA Tourname	nt TBD																				

vs. NCAA Tournament TBI

#### **CAREER STATISTICS**

Season GP-GS Min Avg FG FGA Pct 3FG 3FGA Pct FT FTA Pct Off Def Tot Avg PF FO TO Pts Avg 17 .294 2016-17 73 12.2 0.000 6 .833 8 6-0 0 5 4 12 2.4 15 2.5 1

#### **CAREER SEC STATISTICS**



### KOTSAR'S SEASON HIGHS

**Points** 

16, vs. Syracuse (Nov. 26, 2016)

Field Goals

7, 3x, last vs. Vermont (Dec. 1, 2016)

Field Goal Attempts

10, vs. Vermont (Dec. 1, 2016)

3-Point Field Goals

3-Point Field Goal Attempts

Free Throws

2, 3x, last vs. Syracuse (Nov. 16, 2016)

Free Throw Attempts

3, 3x, last at USF (Dec. 17, 2016)

Rebounds

9, at USF (Dec. 17, 2016)

ASSIST

3, vs. FIU (Dec. 4, 2016) **Blocks** 

2, vs. SC State (Nov. 18, 2016)

Steals

4, vs. FIU (Dec. 4, 2016) *Minutes* 

30, twice, last at FIU (Dec. 17, 2016)

### **#21 MAIK KOTSAR**

FRESHMAN | FORWARD | 6'10" | HS
TALLIN, ESTONIA/SUNRISE CHRISTIAN ACADEMY

#### **SEASON NOTABLES**

- Earned the start and tallied five points with three rebounds in the exhibition win vs. Newberry
- Foul trouble in the second half, but earned the start and scored four points with a pair of rebounds and a steal in opener vs. La Tech (Nov. 11)
- Six points and three rebounds in 15 minutes vs. Holy Cross (Nov. 13)
- Four points and two rebounds, with an assist, in OT win over Monmouth (Nov. 15)
- Scored in double figures (15 points) for the first time in his career in win vs. SC State (Nov. 18) after going a perfect 7-for-7 from the field, also led team with eight rebounds
- Posted 10 points and five rebounds in 23 minutes in win vs. No. 25/24 Michigan (Nov. 23), scored in double figures for the second straight game
- Finished tied for team-lead with career-high 16 points (7-of-9 shooting) in victory over No. 18/16 Syracuse (Nov. 26), had two steals and two rebounds in 30 minutes, which was new career-high for minutes played
- Tallied 14 points, including 12 in the second half, on 7-of-10 shooting in win vs. Vermont (Dec.1) for his fourth-straight game in double-figures, also had five rebounds and a steal in 26 minutes
- Posted four points, six rebounds and set new career-highs with three assists and four steals in win vs. FIU (Dec. 4), five of six rebounds came on offensive glass
- Recorded four points, seven rebounds and two steals in loss vs. Seton Hall (Dec. 12) at Madison Square Garden, played only 19 minutes due to foul trouble
- Tallied 11 points (5-of-6) and led the team with nine rebounds (career-high) in win at USF (Dec. 17), played 30 minutes to match a career-high


#### 2016-17

Opponent	Date	GS	Min	FG-FGA	Pct	3FG-FGA	Pct	FT-FTA	Pct	Off	Def	Tot	Avg	PF	FO	A	TO	Blk	Stl	Pts	Avg
Louisiana Tech	11/11/16	*	14	2-2	1.000	0-0	.000	0-3	.000	1	1	2	2.0	4	0	0	0	0	1	4	4.0
Holy Cross	11/13/16	*	15	2-2	1.000	0-0	.000	2-2	1.000	1	2	3	2.5	3	0	0	1	0	0	6	5.0
Monmouth	11/15/16	*	26	2-5	.400	0-0	.000	0-0	.000	1	1	2	2.3	4	0	1	1	0	0	4	4.7
SC State	11/18/16	*	23	7-7	1.000	0-0	.000	1-3	.333	4	4	8	3.8	1	0	1	0	2	0	15	7.3
Michigan	11/23/16	*	23	4-7	.571	0-0	.000	2-2	1.000	2	3	5	4.0	3	0	2	0	0	0	10	7.8
vs. Syracuse	11/26/16	*	30	7-9	.778	0-0	.000	2-2	1.000	0	2	2	3.7	3	0	0	2	0	2	16	9.2
Vermont	12/1/16	*	26	7-10	.700	0-0	.000	0-0	.000	0	5	5	3.9	2	0	0	2	0	1	14	9.9
FIU	12/4/16	*	25	2-5	.400	0-0	.000	0-0	.000	5	1	6	4.1	2	0	3	3	0	4	4	9.1
vs. Seton Hall	12/12/16	*	19	2-6	.333	0-0	.000	0-0	.000	3	4	7	4.4	4	0	0	1	0	2	4	8.6
at USF	12/17/16	*	30	5-6	.833	0-0	.000	1-3	.333	2	7	9	4.9	3	0	0	0	1	0	11	8.8
Clemson	12/21/16																				
Lander	12/27/16																				
at Memphis	12/30/16																				
at Georgia	1/4/17																				
Texas A&M	1/7/17																				
at Tennessee	1/11/17																				
Ole Miss	1/14/17																				
Florida	1/18/17																				
at Kentucky	1/21/17																				
Auburn	1/24/17																				
at Missiouri	1/28/17																				
at LSU	2/1/17																				
Georgia	2/4/17																				
Alabama	2/7/17																				
at Mississippi State	2/11/17																				
Arkansas	2/15/17																				
at Vanderbilt	2/18/17																				
at Florida	2/21/17																				
Tennessee	2/25/17																				
Mississippi State	2/28/17																				
at Ole Miss	3/4/17																				
vs. SEC Tournament																					
vs. NCAA Tourname																					

#### **CAREER STATISTICS**

Season	GP-GS	Min	Avg	FG	FGA	Pct	3FG 3FGA	Pct	FT	FTA	Pct	Off	Def	Tot	Avg	PF	FO	Ast	TO	Blk	Stl	Pts	Avg
2016-17	10-10	231	23.1	40	59	.678	0 0	.000	8	15	.533	19	30	49	4.9	29	0	7	10	3	10	88	8.8

#### **CAREER SEC STATISTICS**



## SCHMITT'S SEASON HIGHS Points

Field Goals

Field Goal Attempts

1, vs. SC State (Nov. 18, 2016)

3-Point Field Goals

3-Point Field Goal Attempts

1, vs. SC State (Nov. 18, 2016)

Free Throws

Free Throw Attempts

Rebounds

Assists

Blocks

Steals

Stears

Minutes

3, vs. SC State (Nov. 18, 2016)

### **#25 CHRISTIAN SCHMITT**

FRESHMAN | GUARD | 6'0" | HS MARS, PA. | MARS AREA HIGH SCHOOL

#### **SEASON NOTABLES**

- Made South Carolina debut in win vs. SC State (Nov. 18), played three minutes and attempted one 3
- Played one minute off the bench in win vs. Vermont (Dec. 1)

#### 2016-17

Opponent	Date	GS	Min	FG-FGA	Pct	3FG-FGA	Pct	FT-FTA	Pct	Off	Def	Tot	Avg	PF	FO	A	TO	Blk	Stl	Pts	Avg
Louisiana Tech	11/11/16	-	-	-	-	-	-DN	NP - Coac	hes Dec	ision	-	-	-	-	-	-	-	-	-	-	-
Holy Cross	11/13/16	-	-	-	-	-	-DN	NP - Coac	hes Dec	ision	-	-	-	-	-	-	-	-	-	-	-
Monmouth	11/15/16	-	-	-	-	-	-DN	NP - Coac	hes Dec	ision	-	-	-	-	-	-	-	-	-	-	-
SC State	11/18/16		3	0-1	.000	0-1	.000	0-0	.000	0	0	0	0	0	0	0	2	0	0	0	0.0
Michigan	11/23/16	-	-	-	-	-	-DN	NP - Coac	hes Dec	ision	-	-	-	-	-	-	-	-	-	-	-
vs. Syracuse	11/26/16	-	-	-	-	-	-DN	NP - Coac	hes Dec	ision	-	-	-	-	-	-	-	-	-	-	-
Vermont	12/1/16		1	0-0	.000	0-0	.000	0-0	.000	0	0	0	0	0	0	0	0	0	0	0	0.0
FIU	12/4/16	-	-	-	-	-	-DN	NP - Coac	hes Dec	ision	-	-	-	-	-	-	-	-	-	-	-
vs. Seton Hall	12/12/16	-	-	-	-	-	-DN	NP - Coac	hes Dec	ision	-	-	-	-	-	-	-	-	-	-	-
at USF	12/17/16	-	-	-	-	-	-DN	NP - Coac	hes Dec	ision	-	-	-	-	-	-	-	-	-	-	-
Clemson	12/21/16																				
Lander	12/27/16																				
at Memphis	12/30/16																				
at Georgia	1/4/17																				
Texas A&M	1/7/17																				
at Tennessee	1/11/17																				
Ole Miss	1/14/17																				
Florida	1/18/17																				
at Kentucky	1/21/17																				
Auburn	1/24/17																				
at Missiouri	1/28/17																				
at LSU	2/1/17																				
Georgia	2/4/17																				
Alabama	2/7/17																				
at Mississippi State	2/11/17																				
Arkansas	2/15/17																				
at Vanderbilt	2/18/17																				
at Florida	2/21/17																				
Tennessee	2/25/17																				
Mississippi State	2/28/17																				
at Ole Miss	3/4/17																				
vs. SEC Tournament	TBD																				
vs. NCAA Tourname	ent TBD																				

### CAREER STATISTICS

Season GP-GS Min Avg FG FGA Pct 3FG 3FGA Pct FT FTA Pct Off Def Tot Avg PF FO Ast TO Blk Pts Avg 2016-17 2-0 4 2.0 0 1 .000 0 1 .000 0 0 .000 0 0 0.0 0 0 0

#### **CAREER SEC STATISTICS**

### THE LAST TIME...

#### AN INDIVIDUAL ...

Scored 20 or more points:	South Carolina: PJ Dozier (23), at USF, Dec. 17, 2016 in Tampa, Fla.
Scored 30 or more points:	Opponent: Jahmal McMurray (25), USF, Dec. 17, 2016, in Tampa, Fla. South Carolina: Laimonas Chatkevicius (30), vs. High Point, March 15, 2016, in Columbia, S.C.
	Opponent: Kevin Punter (36), Tennessee, Jan. 23, 2016 in Knoxville, Tenn.
Scored 35 or more points:	South Carolina: Brenton Williams (38) vs. Mississippi State, March 6, 2013 in Columbia, S.C.
C140	Opponent: Kevin Punter (36), Tennessee, Jan. 23, 2016 in Knoxville, Tenn.
Scored 40 or more points:	South Carolina: N/A thru 1992-93 season Opponent: Austin Carr (43), Notre Dame, Dec. 30, 1969 in New Orleans, La.
Collected 20 or more rebounds:	South Carolina: Emmett Hall (23), vs. College of Charleston, Dec. 22, 1993 in Columbia, S.C.
Concetted 20 of more resounds.	Opponent: Ekpe Udoh (20), Baylor , Jan. 2, 2010 in Columbia, S.C.
Collected 15 or more rebounds:	South Carolina: Michael Carrera (15), vs. Florida, Feb. 20, 2016 in Columbia, S.C.
	Opponent: Trey James (15), Coker, Dec. 21, 2014 in Columbia, S.C.
Made 12 or more field goals:	South Carolina: Laimonas Chatkevicius (15), vs. High Point, March 15, 2016, in Columbia, S.C.
	Opponent: Michael Frazier II (12), Florida, March 4, 2014 in Columbia, S.C.
Made 10 or more field goals:	South Carolina: Laimonas Chatkevicius (15), vs. High Point, March 15, 2016, in Columbia, S.C.
	Opponent: Wes Clark (10), Missouri, Jan. 16, 2016, in Columbia, S.C.
Attempted 20 or more field goals:	South Carolina: Michael Carrera (21), vs. Georgia, March 3, 2016 in Columbia, S.C.
	Opponent: Jamal Murray (21), Kentucky, Feb. 13, 2016, in Columbia, S.C.
Attempted 25 or more field goals:	South Carolina: Devan Downey, 25, at Kentucky, Feb. 25, 2010 in Lexington, Ky.
	Opponent: Kemmy Burgess (Alaska-Anchorage), 26, Nov. 24, 2005 in Anchorage, Alaska
Dished 10 or more assists:	South Carolina: Devan Downey, 11, vs. LSU, March 13, 2008 in Atlanta, Ga.
	Opponent: 11, Jabril Durham, Arkansas, March 5, 2016 in Fayetteville, Ark.
Swiped 5 or more steals:	South Carolina: PJ Dozier, 5 vs. Francis Marion, Dec. 30, 2015 in Columbia, S.C.
	Opponent: 5, Allen Payne, Auburn, Feb. 26, 2014 in Auburn, Ala.
Blocked 5 or more shots:	South Carolina: Chris Silva, 5, vs. FIU, Dec. 4, 2016 in Columbia, S.C.
	Opponent: Avry Holmes (5), Clemson, Dec. 18, 2015 in Greenville, S.C.
Made 5 or more 3-point field goals:	South Carolina: Duane Notice (6), vs. FIU, Dec. 4, 2016 in Columbia, S.C.
4	Opponent: Jahmal McMurray (5), USF, Dec. 17, 2016, in Tampa, Fla.
Attempted 8 or more 3-point field goals:	South Carolina: Duane Notice (10), vs. FIU, Dec. 4, 2016, in Columbia, S.C.
W. J. 10	Opponent: Justin Robinson (9), Monmouth, Nov. 15, 2016, in Columbia, S.C.
Made 10 or more free throws:	South Carolina: Michael Carrera (11), Kentucky, Feb. 13, 2016, in Columbia, S.C. Opponent: Retin Obasohan (10), Alabama, Jan. 30, 2016, in Columbia, S.C.
Attempted 15 or more free throws:	South Carolina: Michael Carrera (15), vs. Kentucky, Feb. 13, 2016, in Columbia, S.C.
Attempted 19 of more free unlows.	Opponent: Ryan Rosburg (17), at Tennessee, Feb. 16, 2016 in Columbia, Mo.
Played all 40 minutes of regulation:	South Carolina: Duane Notice, vs. Texas A&M, Feb. 21, 2015 in Columbia, S.C.
,	Opponent: Frank Sullivan, Auburn, Jan. 12, 2013 in Columbia, S.C.
A player hit a last-second shot (within 3 seconds) to win a game:	South Carolina: PJ Dozier (Buzzer Beater), vs. Monmouth, Nov. 15, 2016, in Columbia, S.C.
	Opponent: JJ Frazier (Free Throws), Georgia, March 11, 2016 in Nashville, Tenn.
A player had a double-double:	South Carolina: PJ Dozier (15 points, 10 rebounds), vs. Syracuse, Nov. 26, 2016, in Brooklyn, N.Y.
• •	Opponent: Angel Delgado (13 points, 12 rebounds), Seton Hall, Dec. 12, 2016, in New York, N.Y.
Two or more players had a double-double: S. Carolina: Michael Carrera (1	1 points, 10 rebounds), Sindarius Thornwell (18 points, 11 rebounds), at Georgia, Feb. 2, 2016, in Athens, Ga.
Opponent: Alex Oriakhi (18 poi	ints, 11 rebounds), Earnest Ross (21 points, 10 rebounds) Missouri, Jan. 22, 2013 in Columbia, Mo.
A player had a triple-double: South Carolin	na: Sam Muldrow (16 points, 14 rebounds, 10 blocks) vs. Vanderbilt, Jan. 8, 2011 in Columbia, S.C.
*** Only second triple-double in South Carolina	history (Chuck Eidson (25 points, 10 rebounds, 10 assists) vs. SC State, Nov. 29, 2002 in Columbia, S.C.
Opponent: Daniel	Hackett (Southern California - 22 points, 10 rebounds, 10 assists), Nov. 17, 2007 in Columbia, S.C.
Scored 30 or more points in back-to-back games:	South Carolina: Devan Downey, 30 vs. Kentucky, Jan. 26, 2010 in Columbia, S.C.
	33 vs. Georgia, Jan. 30, 2010, in Columbia, S.C.
Scored 25 or more points in back-to-back games:	South Carolina: Devan Downey, 33 vs. Georgia, Jan. 30, 2010, in Columbia, S.C.
	26 at Tennessee, Feb. 6, 2010 in Knoxville, Tenn.

#### A TEAM ...

Scored 100 or more points:	South Carolina: 103 vs. The Citadel, Nov. 12, 2007 in Columbia, S.C.
	Opponent: 107, Vanderbilt, Feb. 17, 1996 in Nashville, Tenn.
Scored 50 points or less:	South Carolina: 46, vs. Florida, March 4, 2014 in Columbia S.C.
	Opponent: 50, Vermont, Dec. 1, 2016 in Columbia, S.C.
Scored 50 points in a half:	South Carolina: 50 (1st half), vs. SC State, Nov. 18, 2016, in Columbia, S.C.
	Opponent: 52 (2nd half), Georgia Jan. 22, 2014 in Athens, Ga.
Failed to score 25 points in a half:	South Carolina: 23 (1st half), at Georgia, Feb. 2, 2016, in Athens, Ga.
	Opponent: 22 (1st half), FIU, Dec. 4, 2016, in Columbia, S.C.

Collected 50 or more rebounds:	South Carolina: 50, vs. Alabama, Jan. 30, 2016, in Columbia, S.C.
Shot 60% or better from the field:	Opponent: 52, WKU, Nov. 27, 2010 in Bowling Green, Ky. South Carolina: 60.0% (39-65), vs. High Point, March 15, 2016, in Columbia, S.C.
Shot 50% or better from the field:	Opponent: 69.6% (32-46) Missouri, Feb. 28, 2013 in Columbia, S.C. South Carolina: 50.8% (33-65), vs. SC State, Nov. 18, 2016, in Columbia, S.C.
	Opponent: 50.8% (30-59), Georgia Tech, March 21, 2016, in Columbia, S.C.
Shot less than 30% from the field:	South Carolina: 27.1% (16-59), vs. Texas A&M, Feb. 21, 2015 in Columbia, S.C. Opponent: 19.2% (10-52), Michigan, Nov. 23, 2016, in Columbia, S.C.
Shot 50% or better from 3-point range (at least 10 attempts):	South Carolina: 50.0% (12-24), vs. Holy Cross, Nov. 13, 2016, in Columbia, S.C.  Opponent 54.5% (6-11), USF, Dec. 17, 2016, in Tampa, Fla.
Shot 20% or less from 3-point range (at least 10 attempts):	South Carolina: 14.3% (3-21), vs. Missouri, Jan. 16, 2016, in Columbia, S.C. Opponent: 7.7% (2-26), Michigan, Nov. 23, 2016 in Columbia, S.C.
Dished 20 or more assists:	South Carolina: 25, vs. High Point, March 15, 2016, in Columbia, S.C.
Made 35 or more shots:	Opponent: 20, Mississippi State, Feb. 27, 2016, in Starkville, Miss. South Carolina: 39, vs. High Point, March 15, 2016, in Columbia, S.C.
Attempted 80 or more shots:	Opponent: 35, vs. Tennessee, March 5, 2009 in Columbia, S.C. South Carolina: 83 vs. WKU Nov. 27, 2010 in Bowling Green, Ky.
	Opponent: 83, LSU, Feb. 10, 1996 in Columbia, S.C.
Attempted 70 or more shots:	South Carolina: 72, vs. Providence, Dec. 1, 2011 in Columbia, S.C. Opponent: 71, Arkansas, Feb. 3, 2015 in Fayetteville, Ark.
Made 10 or more 3-pointers:	South Carolina: 10, at USF, Dec. 17, 2016, in Tampa, Fla. Opponent: 11, Georgia Tech, March 21, 2016, in Columbia, S.C.
Did not make a 3-pointer:	South Carolina: vs. Milwaukee, Nov. 11, 2012 in Columbia, S.C.
Attempted 30 or more 3-pointers:	Opponent: Miss. State, Jan. 9, 2013 in Starkville, Miss. South Carolina: 31 vs. Alabama, Jan. 25, 2012 in Columbia, S.C.
Attempted 25 or more 3-pointers:	Opponent: 30, High Point, March 15, 2016, in Columbia, S.C. South Carolina: 25, at USF, Dec. 17, 2016 in Tampa, Fla.
Made 30 or more free throws:	Opponent: 26, Michigan, Nov. 23, 2016, in Columbia, S.C. South Carolina: 46 vs. Memphis, Jan. 2, 2015 in Columbia, S.C.
	Opponent: 30, Tennessee, Jan. 23, 2016 in Knoxville, Tenn.
Attempted 40 or more free throws:	South Carolina: 46, vs. Alabama, Jan. 30, 2016, in Columbia, S.C. Opponent: 42, Kentucky, March 1, 2014 in Columbia, S.C.
Swiped 15 or more steals:	South Carolina: 15 vs. Vanderbilt, Jan. 16, 2010 in Columbia, S.C. Opponent: 15, Monmouth, Nov. 15, 2016, in Columbia, S.C.
Blocked 12 or more shots:	South Carolina: 12, vs. Vanderbilt, Jan. 8, 2011 in Columbia, S.C. Opponent: 12, Mississippi State, Jan. 26, 2016, in Columbia, S.C.
Blocked 8 or more shots:	South Carolina: 9, vs. SC State, Nov. 18, 2016, in Columbia, S.C.
Won by 30 or more points:	Opponent: 9, Georgia, March 3, 2016 in Columbia, S.C. South Carolina: 42, vs. SC State, Nov. 18, 2016, in Columbia, S.C.
Won by 20 or more points:	Opponent: 34, Kentucky, Feb. 14, 2015 in Lexington, Ky. South Carolina: 42, vs. SC State, Nov. 18, 2016, in Columbia, S.C.
	Opponent: 27, Kentucky, Feb. 13, 2016, in Columbia, S.C.
Played a single overtime game:	Win: 70-69, vs. Monmouth, Nov. 15, 2016, in Columbia, S.C. Loss: 62-54 at Georgia, Feb. 23, 2013 in Athens, Ga.
Played a double overtime game:	Win: 87-85 vs. WKU, Nov. 27, 2010 in Bowling Green, Ky. Loss: 98-88 vs. Louisville, Feb. 20, 1988 in Columbia, S.C.
South Carolina played a No. 1 Team in the country:	Win: 68-62 vs. Kentucky, Jan. 26, 2010 in Columbia, S.C. Loss: 77-43 loss at Kentucky, Feb. 14, 2015 in Lexington, Ky.
South Carolina played a top-5 opponent:	Win: 68-62 vs. No. 1/1 Kentucky, Jan. 26, 2010 in Columbia, S.C.
South Carolina played a top-10 opponent:	Loss: 75-36 loss to No. 4/4 Florida, Jan. 30, 2013 in Gainesville, Fla. Win: 81-78 at No. 8/8 Texas A&M, Feb. 6, 2016, in College Station, Texas
South Carolina played a top-25 opponent:	Loss: 58-43 loss vs. Kentucky, Jan. 24, 2015 in Columbia, S.C. Win: 64-50 vs. No. 18/16 Syracuse, Nov. 26, 2016, in Brooklyn, N.Y.
South Carolina defeated a ranked opponent:	Loss: 89-62 loss vs. No. 22/21 Kentucky, Feb. 13, 2016, in Columbia, S.C. Home: 61-46 win over No. 25/24 Michigan, Nov. 23, 2016 in Columbia, S.C.
oouii Caronna uccaicu a rankeu opponent.	Away: 77-73 at No. 13/19 Vanderbilt, March 6, 2010 in Nashville, Tenn.
	Neutral: 64-50 vs. No. 18/16 Syracuse, Nov. 26, 2016 in Brooklyn, N.Y. SEC Home: Win: 72-67 win over No. 17/15 Kentucky, March 1, 2014 in Columbia, S.C.
	SEC Away: 81-78 at No. 8/8 Texas A&M, Feb. 6, 2016, in College Station, Texas Non-conference away: 85-84 at No. 19/20 Baylor, Jan. 2, 2009 in Waco, Texas
South Carolina defeated a top 10 opponent:	Home: Win: 68-62 win vs. No. 1/1 Kentucky, Jan. 26, 2010 in Columbia, S.C. Away: 81-78 at No. 8/8 Texas A&M, Feb. 6, 2016, in College Station, Texas
	Neutral: 64-60 vs. No. 9/9 Iowa State, Jan. 3, 2015 in Brooklyn, N.Y.
A South Carolina win opened the season:	Home: 85-76 win vs. La Tech on Nov. 11, 2016, in Columbia, S.C. Away: 81-63 win at Western Carolina, Nov. 12, 2005 in Cullowhee, N.C.
South Carolina opened SEC play:	Neutral: 74-61 win vs. Chaminade, Nov. 19, 2001 in Maui, Hawaii (Maui Invite) Home: 72-68 loss vs. Florida, Jan. 7, 2015 in Gainesville, Fla.
,	Away: 81-69 win at Auburn, Jan. 5, 2016, in Auburn, Ala.



## South Carolina Basketball South Carolina Combined Team Statistics (as of Dec 17, 2016) All games

RECORD:	OVERALL	HOME	AWAY	NEUTRAL
ALL GAMES	9-1	7-0	1-0	1-1
CONFERENCE	0-0	0-0	0-0	0-0
NON-CONFERENCE	9-1	7-0	1-0	1-1

					Total		3-Poi	nt	F-Thro	W		Rebou	ınds									
##	Player	gp-gs	min	avg	fg-fga	fg%	3fg-fga	3fg%	ft-fta	ft%	off	def	tot	avg	pf	dq	а	to	blk	stl	pts	avg
00	THORNWELL, Sindari	7-7	217	31.0	41-86	.477	14-29	.483	35-40	.875	14	33	47	6.7	14	0	29	19	9	11	131	18.7
15	DOZIER, PJ	10-10	271	27.1	55-119	.462	16-38	.421	19-27	.704	6	40	46	4.6	27	0	28	21	1	24	145	14.5
10	NOTICE, Duane	10-10	322	32.2	34-91	.374	23-61	.377	20-30	.667	7	14	21	2.1	11	0	30	19	0	10	111	11.1
30	SILVA, Chris	10-10	189	18.9	31-56	.554	0-0	.000	29-44	.659	26	37	63	6.3	36	2	3	17	21	5	91	9.1
21	KOTSAR, Maik	10-10	231	23.1	40-59	.678	0-0	.000	8-15	.533	19	30	49	4.9	29	0	7	10	3	10	88	8.8
20	MCKIE, Justin	10-3	211	21.1	22-59	.373	5-25	.200	6-9	.667	7	23	30	3.0	14	0	12	5	2	9	55	5.5
02	GRAVETT, Hassani	9-0	187	20.8	14-45	.311	5-22	.227	4-10	.400	4	18	22	2.4	16	0	16	15	0	5	37	4.1
04	FELDER, Rakym	9-0	121	13.4	11-23	.478	6-12	.500	4-7	.571	2	9	11	1.2	9	0	15	9	3	5	32	3.6
05	BLANTON, TeMarcus	3-0	14	4.7	3-5	.600	2-3	.667	1-2	.500	1	4	5	1.7	0	0	0	1	0	0	9	3.0
24	KEITA, Sedee	6-0	73	12.2	5-17	.294	0-0	.000	5-6	.833	4	8	12	2.0	8	0	1	4	2	1	15	2.5
14	TUT, Ran	6-0	42	7.0	3-9	.333	0-1	.000	0-0	.000	3	11	14	2.3	1	0	2	0	2	3	6	1.0
31	HOLLIMAN, Jarrell	8-0	61	7.6	2-5	.400	0-0	.000	2-2	1.000	2	4	6	8.0	12	0	2	1	1	0	6	0.8
12	GUEYE, Khadim	10-0	78	7.8	1-7	.143	0-0	.000	4-4	1.000	5	6	11	1.1	18	0	0	4	4	0	6	0.6
25	SCHMITT, Christian	2-0	4	2.0	0-1	.000	0-1	.000	0-0	.000	0	0	0	0.0	0	0	0	2	0	0	0	0.0
13	CORCHIANI, Tommy	2-0	4	2.0	0-0	.000	0-0	.000	0-0	.000	0	1	1	0.5	2	0	0	0	0	0	0	0.0
	Team										20	18	38					2				
	Total	10	2025		262-582	.450	71-192	.370	137-196	.699	120	256	376	37.6	197	2	145	129	48	83	732	73.2
	Opponents	10	2025		178-515	.346	50-181	.276	171-244	.701	112	220	332	33.2	191	4	68	163	18	71	577	57.7

TEAM STATISTICS	SC	OPP
SCORING	732	577
Points per game	73.2	57.7
Scoring margin	+15.5	-
FIELD GOALS-ATT	262-582	178-515
Field goal pct	.450	.346
3 POINT FG-ATT	71-192	50-181
3-point FG pct	.370	.276
3-pt FG made per game	7.1	5.0
FREE THROWS-ATT	137-196	171-244
Free throw pct	.699	.701
F-Throws made per game	13.7	17.1
REBOUNDS	376	332
Rebounds per game	37.6	33.2
Rebounding margin	+4.4	-
ASSISTS	145	68
Assists per game	14.5	6.8
TURNOVERS	129	163
Turnovers per game	12.9	16.3
Turnover margin	+3.4	-
Assist/turnover ratio	1.1	0.4
STEALS	83	71
Steals per game	8.3	7.1
BLOCKS	48	18
Blocks per game	4.8	1.8
ATTENDANČE	77769	18780
Home games-Avg/Game	7-11110	1-2489
Neutral site-Avg/Game	-	2-8146

Score by Periods	1st	2nd	OT	Totals
South Carolina	379	343	10	732
Opponents	281	287	9	577

	Date	Opponent		Score	Att.
	11/11/16	LOUISIANA TECH	W	85-76	13344
٨	11/13/16	HOLY CROSS	W	81-49	9270
٨	11/15/16	MONMOUTH	Wot	70-69	9779
٨	11/18/16	SC STATE	W	92-50	10159
	11/23/16	MICHIGAN	W	61-46	13051
\$	11/26/16	vs Syracuse	W	64-50	8733
	12/1/16	VERMONT	W	68-50	11579
	12/4/16	FIU	W	70-54	10587
	12/12/16	vs SETON HALL	L	64-67	7558
	12/17/16	at USF	W	77-66	2489

<sup>^ =</sup> Brooklyn Hoops Holiday Invitational (Columbia, S.C.) \$ = Brooklyn Hoops Holiday Invitational (Brooklyn, N.Y.) \* = Conference game



### South Carolina Basketball South Carolina Team Game-by-Game Comparison (as of Dec 20, 2016) All games

Opponent	1st	2nd	Score	Mar	Total FG	FG Pct	3-Pointers	3FG Pct	Free Throws	FT Pct	Rebou	unds	Assist	T/Over	Block	Steal	Fouls
LOUISIANA TECH	42/31	43/45	85-76	+9	30-57/24-55	.526/.436	9-18/7-20	.500/.350	16-26/21-30	.615/.700	35/29	+6	16/8	15/14	4/4	6/11	20/28
HOLY CROSS	44/32	37/17	81-49	+32	27-46/17-45	.587/.378	12-24/5-20	.500/.250	15-16/10-15	.938/.667	32/16	+16	17/12	11/9	6/0	4/3	17/16
MONMOUTH	29/22	31/38	70-69	+1	23-68/20-65	.338/.308	7-23/6-28	.304/.214	17-25/23-27	.680/.852	46/41	+5	15/10	20/18	5/4	7/15	22/24
SC STATE	50/25	42/25	92-50	+42	33-65/16-52	.508/.308	8-24/5-14	.333/.357	18-21/13-21	.857/.619	47/24	+23	17/6	13/14	9/1	6/6	17/19
MICHIGAN	33/27	28/19	61-46	+15	23-53/10-52	.434/.192	4-15/2-26	.267/.077	11-18/24-32	.611/.750	40/36	+4	10/2	13/16	6/0	5/7	24/17
Syracuse	37/26	27/24	64-50	+14	23-51/14-44	.451/.318	4-13/6-15	.308/.400	14-19/16-26	.737/.615	37/30	+7	13/9	15/17	1/2	12/6	21/19
VERMONT	43/32	25/18	68-50	+18	29-62/18-51	.468/.353	4-13/5-20	.308/.250	6-7/9-14	.857/.643	36/31	+5	18/5	13/18	3/2	11/7	15/14
FIU	36/22	34/32	70-54	+16	25-61/19-46	.410/.413	8-21/5-15	.381/.333	12-19/11-16	.632/.688	34/35	(1)	15/5	9/23	6/1	13/7	17/18
SETON HALL	34/27	30/40	64-67	(3)	22-57/19-55	.386/.345	5-16/3-12	.313/.250	15-25/26-36	.600/.722	35/49	(14)	6/6	13/17	4/2	10/6	23/18
USF	31/37	46/29	77-66	+11	27-62/21-50	.435/.420	10-25/6-11	.400/.545	13-20/18-27	.650/.667	34/41	(7)	18/5	7/17	4/2	9/3	21/18

Note: Game totals are displayed in the format TEAM/OPPONENT for each category



### South Carolina Basketball South Carolina Category Leaders (as of Dec 20, 2016) All games

Points	G	Pts	Pts/G	Scoring Average	G	Pts	Avg/G
DOZIER, PJ	10	145	14.5	THORNWELL, Sindarius	7	131	18.7
THORNWELL, Sindarius	7	131	18.7	DOZIER, PJ	10	145	14.5
NOTICE, Duane	10	111	11.1	NOTICE, Duane	10	111	11.1
SILVA, Chris	10	91	9.1	SILVA, Chris	10	91	9.1
KOTSAR, Maik	10	88	8.8	KOTSAR, Maik	10	88	8.8
MCKIE, Justin	10	55	5.5	MCKIE, Justin	10	55	5.5
GRAVETT, Hassani	9	37	4.1	GRAVETT, Hassani	9	37	4.1
FELDER, Rakym	9	32	3.6	FELDER, Rakym	9	32	3.6
KEITA, Sedee	6	15	2.5	BLANTON, TeMarcus	3	9	3.0
BLANTON, TeMarcus	3	9	3.0	KEITA, Sedee	6	15	2.5
GUEYE, Khadim	10	6	0.6	TUT, Ran	6	6	1.0
HOLLIMAN, Jarrell	8	6	0.8	HOLLIMAN, Jarrell	8	6	0.8
TUT, Ran	6	6	1.0			_	
	· ·	J					
FG Percentage	FG	Att	Pct (Fa	Field Goal Attempts	<u>G</u>	Att	Att/G
KOTSAR, Maik	40	59	.678	DOZIER, PJ	10	119	11.9
BLANTON, TeMarcus	3	5	.600	NOTICE, Duane	10	91	9.1
SILVA, Chris	31	56	.554	THORNWELL, Sindarius	7	86	12.3
FELDER, Rakym	11	23	.478	MCKIE, Justin	10	59	5.9
THORNWELL, Sindarius	41	86	.477	KOTSAR, Maik	10	59	5.9
DOZIER, PJ	55	119	.462		_		
HOLLIMAN, Jarrell	2	5	.400	Field Goals Made	G		Made/G
NOTICE, Duane	34	91	.374	DOZIER, PJ	10	55	5.5
MCKIE, Justin	22	59	.373	THORNWELL, Sindarius	7	41	5.9
TUT, Ran	3	9	.333	KOTSAR, Maik	10	40	4.0
GRAVETT, Hassani	14	45	.311	NOTICE, Duane	10	34	3.4
KEITA, Sedee	5	17	.294	SILVA, Chris	10	31	3.1
3-Point Percentage	3FG	Att	Pct	3-Point FG Attempts	G	Att	Att/G
BLANTON, TeMarcus	2	3	.667	NOTICE, Duane	10	61	6.1
FELDER, Rakym	6	12	.500	DOZIER, PJ	10	38	3.8
THORNWELL, Sindarius	14	29	.483	THORNWELL, Sindarius	7	29	4.1
					-		2.5
DOZIER, PJ	16	38	.421	MCKIE, Justin	10	25	2.0
DOZIER, PJ NOTICE, Duane	16 23	38 61	.421 .377	MCKIE, Justin GRAVETT, Hassani		25 22	2.4
					10		
NOTICE, Duane	23	61	.377		10	22	
NOTICE, Duane GRAVETT, Hassani	23 5	61 22	.377 .227	GRAVETT, Hassani	10 9	22	2.4
NOTICE, Duane GRAVETT, Hassani MCKIE, Justin	23 5 5	61 22 25	.377 .227 .200	GRAVETT, Hassani  3-Point FG Made	10 9 G	22 Made	2.4 Made/G
NOTICE, Duane GRAVETT, Hassani MCKIE, Justin TUT, Ran	23 5 5 0	61 22 25 1	.377 .227 .200 .000	GRAVETT, Hassani  3-Point FG Made  NOTICE, Duane	10 9 G 10	22 Made 23	2.4 Made/G 2.3
NOTICE, Duane GRAVETT, Hassani MCKIE, Justin TUT, Ran	23 5 5 0	61 22 25 1	.377 .227 .200 .000	GRAVETT, Hassani  3-Point FG Made  NOTICE, Duane  DOZIER, PJ	10 9 G 10 10	22 Made 23 16	2.4 Made/G 2.3 1.6
NOTICE, Duane GRAVETT, Hassani MCKIE, Justin TUT, Ran	23 5 5 0	61 22 25 1	.377 .227 .200 .000	GRAVETT, Hassani  3-Point FG Made  NOTICE, Duane  DOZIER, PJ  THORNWELL, Sindarius	10 9 G 10 10 7	22 <u>Made</u> 23 16 14	2.4 Made/G 2.3 1.6 2.0
NOTICE, Duane GRAVETT, Hassani MCKIE, Justin TUT, Ran	23 5 5 0	61 22 25 1	.377 .227 .200 .000	GRAVETT, Hassani  3-Point FG Made  NOTICE, Duane  DOZIER, PJ  THORNWELL, Sindarius  FELDER, Rakym	10 9 G 10 10 7 9	22 Made 23 16 14 6	2.4 Made/G 2.3 1.6 2.0 0.7
NOTICE, Duane GRAVETT, Hassani MCKIE, Justin TUT, Ran SCHMITT, Christian	23 5 5 0 0	61 22 25 1 1	.377 .227 .200 .000	GRAVETT, Hassani  3-Point FG Made  NOTICE, Duane  DOZIER, PJ  THORNWELL, Sindarius  FELDER, Rakym  GRAVETT, Hassani  MCKIE, Justin	10 9 G 10 10 7 9 9	22 Made 23 16 14 6 5 5	2.4 Made/G 2.3 1.6 2.0 0.7 0.6 0.5
NOTICE, Duane GRAVETT, Hassani MCKIE, Justin TUT, Ran SCHMITT, Christian	23 5 0 0	61 22 25 1 1	.377 .227 .200 .000 .000	GRAVETT, Hassani  3-Point FG Made  NOTICE, Duane  DOZIER, PJ  THORNWELL, Sindarius  FELDER, Rakym  GRAVETT, Hassani  MCKIE, Justin  Free Throw Attempts	10 9 G 10 10 7 9 10 G	22  Made 23 16 14 6 5 5 Att	2.4  Made/G 2.3 1.6 2.0 0.7 0.6 0.5  Att/G
NOTICE, Duane GRAVETT, Hassani MCKIE, Justin TUT, Ran SCHMITT, Christian  Free Throw Percent GUEYE, Khadim	23 5 5 0 0	61 22 25 1 1 4	.377 .227 .200 .000 .000	GRAVETT, Hassani  3-Point FG Made  NOTICE, Duane DOZIER, PJ THORNWELL, Sindarius FELDER, Rakym GRAVETT, Hassani MCKIE, Justin  Free Throw Attempts SILVA, Chris	10 9 G 10 10 7 9 10 G	22 Made 23 16 14 6 5 5 Att	2.4  Made/G 2.3 1.6 2.0 0.7 0.6 0.5  Att/G 4.4
NOTICE, Duane GRAVETT, Hassani MCKIE, Justin TUT, Ran SCHMITT, Christian  Free Throw Percent GUEYE, Khadim HOLLIMAN, Jarrell	23 5 5 0 0 FG 4 2	61 22 25 1 1 4 2	.377 .227 .200 .000 .000 .000	GRAVETT, Hassani  3-Point FG Made  NOTICE, Duane DOZIER, PJ THORNWELL, Sindarius FELDER, Rakym GRAVETT, Hassani MCKIE, Justin  Free Throw Attempts SILVA, Chris THORNWELL, Sindarius	10 9 G 10 10 7 9 10 G	22 Made 23 16 14 6 5 5 Att 44 40	2.4  Made/G 2.3 1.6 2.0 0.7 0.6 0.5  Att/G 4.4 5.7
NOTICE, Duane GRAVETT, Hassani MCKIE, Justin TUT, Ran SCHMITT, Christian  Free Throw Percent GUEYE, Khadim HOLLIMAN, Jarrell THORNWELL, Sindarius	23 5 5 0 0 FG 4 2 35	61 22 25 1 1 4 2 40	.377 .227 .200 .000 .000 .000 .000	GRAVETT, Hassani  3-Point FG Made  NOTICE, Duane  DOZIER, PJ  THORNWELL, Sindarius  FELDER, Rakym  GRAVETT, Hassani  MCKIE, Justin  Free Throw Attempts  SILVA, Chris  THORNWELL, Sindarius  NOTICE, Duane	10 9 G 10 10 7 9 10 G 10 7	22 Made 23 16 14 6 5 5 Att 44 40 30	2.4  Made/G  2.3  1.6  2.0  0.7  0.6  0.5  Att/G  4.4  5.7  3.0
NOTICE, Duane GRAVETT, Hassani MCKIE, Justin TUT, Ran SCHMITT, Christian  Free Throw Percent GUEYE, Khadim HOLLIMAN, Jarrell THORNWELL, Sindarius KEITA, Sedee	23 5 5 0 0 *** *** *** *** *** *** *** ***	61 22 25 1 1 1 Att 4 2 40 6	.377 .227 .200 .000 .000 .000 .000 .000 .0	GRAVETT, Hassani  3-Point FG Made  NOTICE, Duane  DOZIER, PJ  THORNWELL, Sindarius  FELDER, Rakym  GRAVETT, Hassani  MCKIE, Justin  Free Throw Attempts  SILVA, Chris  THORNWELL, Sindarius  NOTICE, Duane  DOZIER, PJ	10 9 G 10 10 7 9 10 G 10 7 10	22 Made 23 16 14 6 5 5 Att 44 40 30 27	2.4  Made/G  2.3  1.6  2.0  0.7  0.6  0.5  Att/G  4.4  5.7  3.0  2.7
NOTICE, Duane GRAVETT, Hassani MCKIE, Justin TUT, Ran SCHMITT, Christian  Free Throw Percent GUEYE, Khadim HOLLIMAN, Jarrell THORNWELL, Sindarius KEITA, Sedee DOZIER, PJ	23 5 5 0 0 7 FG 4 2 35 5 19	61 22 25 1 1 1 Att 4 2 40 6 27	.377 .227 .200 .000 .000 .000 .000 .000 1.000 .875 .833 .704	GRAVETT, Hassani  3-Point FG Made  NOTICE, Duane  DOZIER, PJ  THORNWELL, Sindarius  FELDER, Rakym  GRAVETT, Hassani  MCKIE, Justin  Free Throw Attempts  SILVA, Chris  THORNWELL, Sindarius  NOTICE, Duane	10 9 G 10 10 7 9 10 G 10 7	22 Made 23 16 14 6 5 5 Att 44 40 30	2.4  Made/G  2.3  1.6  2.0  0.7  0.6  0.5  Att/G  4.4  5.7  3.0
NOTICE, Duane GRAVETT, Hassani MCKIE, Justin TUT, Ran SCHMITT, Christian  Free Throw Percent GUEYE, Khadim HOLLIMAN, Jarrell THORNWELL, Sindarius KEITA, Sedee DOZIER, PJ MCKIE, Justin	23 5 5 0 0 7 4 2 35 5 19 6	61 22 25 1 1 1 Att 4 2 40 6 27 9	.377 .227 .200 .000 .000 .000 .000 .000 1.000 .875 .833 .704 .667	GRAVETT, Hassani  3-Point FG Made  NOTICE, Duane  DOZIER, PJ  THORNWELL, Sindarius  FELDER, Rakym  GRAVETT, Hassani  MCKIE, Justin  Free Throw Attempts  SILVA, Chris  THORNWELL, Sindarius  NOTICE, Duane  DOZIER, PJ  KOTSAR, Maik	10 9 10 10 7 9 10 G 10 7 10 10	22 Made 23 16 14 6 5 5  Att 44 40 30 27 15	2.4  Made/G 2.3 1.6 2.0 0.7 0.6 0.5  Att/G 4.4 5.7 3.0 2.7 1.5
NOTICE, Duane GRAVETT, Hassani MCKIE, Justin TUT, Ran SCHMITT, Christian  Free Throw Percent GUEYE, Khadim HOLLIMAN, Jarrell THORNWELL, Sindarius KEITA, Sedee DOZIER, PJ MCKIE, Justin NOTICE, Duane	23 5 5 0 0 0 FG 4 2 35 5 19 6 20	61 22 25 1 1 1 Att 4 2 40 6 27 9 30	.377 .227 .200 .000 .000 .000 .000 .000 1.000 .875 .833 .704 .667	GRAVETT, Hassani  3-Point FG Made  NOTICE, Duane  DOZIER, PJ  THORNWELL, Sindarius  FELDER, Rakym  GRAVETT, Hassani  MCKIE, Justin  Free Throw Attempts  SILVA, Chris  THORNWELL, Sindarius  NOTICE, Duane  DOZIER, PJ  KOTSAR, Maik  Free Throws Made	10 9 10 10 7 9 10 G 10 7 10 10 10	22  Made 23 16 14 6 5 5  Att 44 40 30 27 15  Made	2.4  Made/G 2.3 1.6 2.0 0.7 0.6 0.5  Att/G 4.4 5.7 3.0 2.7 1.5  Made/G
NOTICE, Duane GRAVETT, Hassani MCKIE, Justin TUT, Ran SCHMITT, Christian  Free Throw Percent GUEYE, Khadim HOLLIMAN, Jarrell THORNWELL, Sindarius KEITA, Sedee DOZIER, PJ MCKIE, Justin NOTICE, Duane SILVA, Chris	23 5 5 0 0 0 FG 4 2 35 5 19 6 20 29	61 22 25 1 1 1 Att 4 2 40 6 27 9 30 44	.377 .227 .200 .000 .000 .000 .000 .000 1.000 .875 .833 .704 .667 .667	GRAVETT, Hassani  3-Point FG Made  NOTICE, Duane  DOZIER, PJ  THORNWELL, Sindarius  FELDER, Rakym  GRAVETT, Hassani  MCKIE, Justin  Free Throw Attempts  SILVA, Chris  THORNWELL, Sindarius  NOTICE, Duane  DOZIER, PJ  KOTSAR, Maik  Free Throws Made  THORNWELL, Sindarius	10 9 10 10 7 9 10 6 10 10 10 10	22  Made 23 16 14 6 5 5  Att 44 40 30 27 15  Made 35	2.4  Made/G  2.3  1.6  2.0  0.7  0.6  0.5  Att/G  4.4  5.7  3.0  2.7  1.5  Made/G  5.0
ROTICE, Duane GRAVETT, Hassani MCKIE, Justin TUT, Ran SCHMITT, Christian  Free Throw Percent GUEYE, Khadim HOLLIMAN, Jarrell THORNWELL, Sindarius KEITA, Sedee DOZIER, PJ MCKIE, Justin NOTICE, Duane SILVA, Chris FELDER, Rakym	23 5 5 0 0 0 FG 4 2 35 5 19 6 20 29 4	61 22 25 1 1 1 4 2 40 6 27 9 30 44 7	.377 .227 .200 .000 .000 .000 .000 .000 .0	GRAVETT, Hassani  3-Point FG Made  NOTICE, Duane  DOZIER, PJ  THORNWELL, Sindarius  FELDER, Rakym  GRAVETT, Hassani  MCKIE, Justin  Free Throw Attempts  SILVA, Chris  THORNWELL, Sindarius  NOTICE, Duane  DOZIER, PJ  KOTSAR, Maik  Free Throws Made  THORNWELL, Sindarius  SILVA, Chris	10 9 G 10 10 7 9 10 10 10 10 10 7	22  Made  23  16  14  6  5  5  Att  44  40  30  27  15  Made  35  29	2.4  Made/G 2.3 1.6 2.0 0.7 0.6 0.5  Att/G 4.4 5.7 3.0 2.7 1.5  Made/G 5.0 2.9
ROTICE, Duane GRAVETT, Hassani MCKIE, Justin TUT, Ran SCHMITT, Christian  Free Throw Percent GUEYE, Khadim HOLLIMAN, Jarrell THORNWELL, Sindarius KEITA, Sedee DOZIER, PJ MCKIE, Justin NOTICE, Duane SILVA, Chris FELDER, Rakym KOTSAR, Maik	23 5 5 0 0 0 FG 4 2 35 5 19 6 20 29 4 8	61 22 25 1 1 1 Att 4 2 40 6 27 9 30 44 7 15	.377 .227 .200 .000 .000 .000 .000 .000 .0	GRAVETT, Hassani  3-Point FG Made  NOTICE, Duane  DOZIER, PJ  THORNWELL, Sindarius  FELDER, Rakym  GRAVETT, Hassani  MCKIE, Justin  Free Throw Attempts  SILVA, Chris  THORNWELL, Sindarius  NOTICE, Duane  DOZIER, PJ  KOTSAR, Maik  Free Throws Made  THORNWELL, Sindarius  SILVA, Chris  NOTICE, Duane	10 9 G 10 10 7 9 10 10 10 10 10 10	22  Made  23  16  14  6  5  5  Att  44  40  30  27  15  Made  35  29  20	2.4  Made/G  2.3  1.6  2.0  0.7  0.6  0.5  Att/G  4.4  5.7  3.0  2.7  1.5  Made/G  5.0  2.9  2.0
ROTICE, Duane GRAVETT, Hassani MCKIE, Justin TUT, Ran SCHMITT, Christian  Free Throw Percent GUEYE, Khadim HOLLIMAN, Jarrell THORNWELL, Sindarius KEITA, Sedee DOZIER, PJ MCKIE, Justin NOTICE, Duane SILVA, Chris FELDER, Rakym	23 5 5 0 0 0 FG 4 2 35 5 19 6 20 29 4	61 22 25 1 1 1 4 2 40 6 27 9 30 44 7	.377 .227 .200 .000 .000 .000 .000 .000 .0	GRAVETT, Hassani  3-Point FG Made  NOTICE, Duane  DOZIER, PJ  THORNWELL, Sindarius  FELDER, Rakym  GRAVETT, Hassani  MCKIE, Justin  Free Throw Attempts  SILVA, Chris  THORNWELL, Sindarius  NOTICE, Duane  DOZIER, PJ  KOTSAR, Maik  Free Throws Made  THORNWELL, Sindarius  SILVA, Chris	10 9 G 10 10 7 9 10 10 10 10 10 7 10	22  Made  23  16  14  6  5  5  Att  44  40  30  27  15  Made  35  29	2.4  Made/G  2.3  1.6  2.0  0.7  0.6  0.5  Att/G  4.4  5.7  3.0  2.7  1.5  Made/G  5.0  2.9



### South Carolina Basketball South Carolina Category Leaders (as of Dec 20, 2016) All games

SILVA, Chris         10         63         6.3         NOTICE, Duane         10         30         3.0           KOTSAR, Maik         10         49         4.9         THORNWELL, Sindarius         7         29         4.1           THORNWELL, Sindarius         7         47         6.7         DOZIER, PJ         10         28         2.8           DOZIER, PJ         10         46         4.6         GRAVETT, Hassani         9         16         1.8           MCKIE, Justin         10         30         3.0         FELDER, Rakym         9         15         1.7           Rebound Average         G         Reb         Avg/G         Steals         G         No.         StI/G           THORNWELL, Sindarius         7         47         6.7         DOZIER, PJ         10         24         2.4           SILVA, Chris         10         63         6.3         THORNWELL, Sindarius         7         11         1.6           KOTSAR, Maik         10         49         4.9         KOTSAR, Maik         10         10         1.0           DOZIER, PJ         10         46         4.6         NOTICE, Duane         10         10         1.0 <tr< th=""><th>Rebounds</th><th>G</th><th>Reb</th><th>Reb/G</th><th>Assists</th><th>G</th><th>No.</th><th>Ast/G</th></tr<>	Rebounds	G	Reb	Reb/G	Assists	G	No.	Ast/G
THORNWELL, Sindarius         7         47         6.7         DOZIER, PJ         10         28         2.8           DOZIER, PJ         10         46         4.6         GRAVETT, Hassani         9         16         1.8           MCKIE, Justin         10         30         3.0         FELDER, Rakym         9         15         1.7           Rebound Average         G         Reb         Avg/G         Steals         G         No.         Stl/G           THORNWELL, Sindarius         7         47         6.7         DOZIER, PJ         10         24         2.4           SILVA, Chris         10         63         6.3         THORNWELL, Sindarius         7         11         1.6           KOTSAR, Maik         10         49         4.9         KOTSAR, Maik         10         10         1.0           DOZIER, PJ         10         46         4.6         NOTICE, Duane         10         10         1.0	SILVA, Chris	10	63	6.3	NOTICE, Duane	10	30	3.0
DOZIER, PJ         10         46         4.6         GRAVETT, Hassani         9         16         1.8           MCKIE, Justin         10         30         3.0         FELDER, Rakym         9         15         1.7           Rebound Average         G         Reb         Avg/G         Steals         G         No.         Stl/G           THORNWELL, Sindarius         7         47         6.7         DOZIER, PJ         10         24         2.4           SILVA, Chris         10         63         6.3         THORNWELL, Sindarius         7         11         1.6           KOTSAR, Maik         10         49         4.9         KOTSAR, Maik         10         10         1.0           DOZIER, PJ         10         46         4.6         NOTICE, Duane         10         10         1.0	KOTSAR, Maik	10	49	4.9	THORNWELL, Sindarius	7	29	4.1
MCKIE, Justin         10         30         3.0         FELDER, Rakym         9         15         1.7           Rebound Average         G         Reb         Avg/G         Steals         G         No.         Stl/G           THORNWELL, Sindarius         7         47         6.7         DOZIER, PJ         10         24         2.4           SILVA, Chris         10         63         6.3         THORNWELL, Sindarius         7         11         1.6           KOTSAR, Maik         10         49         4.9         KOTSAR, Maik         10         10         1.0           DOZIER, PJ         10         46         4.6         NOTICE, Duane         10         10         1.0	THORNWELL, Sindarius	7	47	6.7	DOZIER, PJ	10	28	2.8
Rebound Average         G         Reb         Avg/G         Steals         G         No.         Stl/G           THORNWELL, Sindarius         7         47         6.7         DOZIER, PJ         10         24         2.4           SILVA, Chris         10         63         6.3         THORNWELL, Sindarius         7         11         1.6           KOTSAR, Maik         10         49         4.9         KOTSAR, Maik         10         10         1.0           DOZIER, PJ         10         46         4.6         NOTICE, Duane         10         10         1.0	DOZIER, PJ	10	46	4.6	GRAVETT, Hassani	9	16	1.8
THORNWELL, Sindarius         7         47         6.7         DOZIER, PJ         10         24         2.4           SILVA, Chris         10         63         6.3         THORNWELL, Sindarius         7         11         1.6           KOTSAR, Maik         10         49         4.9         KOTSAR, Maik         10         10         1.0           DOZIER, PJ         10         46         4.6         NOTICE, Duane         10         10         1.0	MCKIE, Justin	10	30	3.0	FELDER, Rakym	9	15	1.7
THORNWELL, Sindarius         7         47         6.7         DOZIER, PJ         10         24         2.4           SILVA, Chris         10         63         6.3         THORNWELL, Sindarius         7         11         1.6           KOTSAR, Maik         10         49         4.9         KOTSAR, Maik         10         10         1.0           DOZIER, PJ         10         46         4.6         NOTICE, Duane         10         10         1.0	Pohound Avorago	C	Poh	Ava/C	Stools	C	No	S+L/C
SILVA, Chris       10       63       6.3       THORNWELL, Sindarius       7       11       1.6         KOTSAR, Maik       10       49       4.9       KOTSAR, Maik       10       10       1.0         DOZIER, PJ       10       46       4.6       NOTICE, Duane       10       10       1.0								
KOTSAR, Maik       10       49       4.9       KOTSAR, Maik       10       10       1.0         DOZIER, PJ       10       46       4.6       NOTICE, Duane       10       10       1.0								
DOZIER, PJ 10 46 4.6 NOTICE, Duane 10 10 1.0								
INCRE, JUSTII TO SO S.O INCRE, JUSTIII TO 9 0.9								
	WICKIE, JUSTIII	10	30	3.0	WCNIE, JUSTIII	10	9	0.9
Offensive Rebounds G No. Avg/G Blocked Shots G No. Blk/G	Offensive Rebounds	G	No.	Avg/G	Blocked Shots	G	No.	Blk/G
SILVA, Chris 10 26 2.6 SILVA, Chris 10 21 2.1	SILVA, Chris	10	26	2.6	SILVA, Chris	10	21	2.1
KOTSAR, Maik 10 19 1.9 THORNWELL, Sindarius 7 9 1.3	KOTSAR, Maik	10	19	1.9	THORNWELL, Sindarius	7	9	1.3
THORNWELL, Sindarius 7 14 2.0 GUEYE, Khadim 10 4 0.4	THORNWELL, Sindarius	7	14	2.0	GUEYE, Khadim	10	4	0.4
MCKIE, Justin 10 7 0.7 KOTSAR, Maik 10 3 0.3	MCKIE, Justin	10	7	0.7	KOTSAR, Maik	10	3	0.3
NOTICE, Duane 10 7 0.7 FELDER, Rakym 9 3 0.3	NOTICE, Duane	10	7	0.7	FELDER, Rakym	9	3	0.3
Defensive Rebounds G No. Avg/G Minutes G No. Min/G	Defensive Rehounds	G	No	Ava/G	Minutes	G	Nο	Min/G
DOZIER, PJ 10 40 4.0 NOTICE, Duane 10 322 32.2								
SILVA, Chris 10 37 3.7 DOZIER, PJ 10 271 27.1								
THORNWELL, Sindarius 7 33 4.7 KOTSAR, Maik 10 231 23.1	•							
KOTSAR, Maik 10 30 3.0 THORNWELL, Sindarius 7 217 31.0								
MCKIE, Justin 10 23 2.3 MCKIE, Justin 10 211 21.1								
Fouls G No. Per/G Turnovers G No. TO/G	Fouls	G	No.	Per/G	Turnovers	G	No.	TO/G
SILVA, Chris 10 36 3.6 DOZIER, PJ 10 21 2.1	SILVA, Chris	10	36	3.6	DOZIER, PJ	10	21	2.1
KOTSAR, Maik 10 29 2.9 THORNWELL, Sindarius 7 19 2.7	KOTSAR, Maik	10	29	2.9	THORNWELL, Sindarius	7	19	2.7
DOZIER, PJ 10 27 2.7 NOTICE, Duane 10 19 1.9	DOZIER, PJ	10	27	2.7	NOTICE, Duane	10	19	1.9
GUEYE, Khadim 10 18 1.8 SILVA, Chris 10 17 1.7	GUEYE, Khadim	10	18	1.8	SILVA, Chris	10	17	1.7
GRAVETT, Hassani 9 16 1.8 GRAVETT, Hassani 9 15 1.7	GRAVETT, Hassani	9	16	1.8	GRAVETT, Hassani	9	15	1.7
Foulouts G No.	Foulouts	G	No.					
SILVA, Chris 10 2								



### South Carolina Basketball South Carolina Team High/Low Analysis (as of Dec 20, 2016) All games

### South Carolina - TEAM GAME HIGHS

POINTS	92 85 81 77 70 70		SC STATE (11/18/16) LOUISIANA TECH (11/11/16) HOLY CROSS (11/13/16) at USF (12/17/16) FIU (12/4/16) MONMOUTH (11/15/16)
FIELD GOALS MADE	33 30		SC STATE (11/18/16) LOUISIANA TECH (11/11/16)
FIELD GOAL ATTEMPTS	68 65		MONMOUTH (11/15/16) SC STATE (11/18/16)
FIELD GOAL PERCENTAGE	.587 .526	(27-46) (30-57)	HOLY CROSS (11/13/16) LOUISIANA TECH (11/11/16)
3 PT FIELD GOALS MADE	12 10	(	HOLY CROSS (11/13/16) at USF (12/17/16)
3 PT FG ATTEMPTS	25 24 24		at USF (12/17/16) SC STATE (11/18/16) HOLY CROSS (11/13/16)
3 PT FG PERCENTAGE	.500	(12-24) (9-18)	HOLY CROSS (11/13/16) LOUISIANA TECH (11/11/16)
FREE THROWS MADE	18 17	, ,	SC STATE (11/18/16) MONMOUTH (11/15/16)
FREE THROW ATTEMPTS	26 25		LOUISIANA TECH (11/11/16) vs SETON HALL (12/12/16)
FREE THROW PERCENTAGE	25 .938 .857 .857	(15-16) (18-21) (6-7)	MONMOUTH (11/15/16) HOLY CROSS (11/13/16) SC STATE (11/18/16) VERMONT (12/1/16)
REBOUNDS	47 46	( )	SC STATE (11/18/16) MONMOUTH (11/15/16)
ASSISTS	18 18		at USF (12/17/16) VERMONT (12/1/16)
STEALS	13 12		FIU (12/4/16) vs Syracuse (11/26/16)
BLOCKED SHOTS	9 6 6		SC STATE (11/18/16) FIU (12/4/16) MICHIGAN (11/23/16) HOLY CROSS (11/13/16)
TURNOVERS	20 15		MONMOUTH (11/15/16) vs Syracuse (11/26/16)
FOULS	15 24 23		LOUISIANA TECH (11/11/16) MICHIGAN (11/23/16) vs SETON HALL (12/12/16)



### South Carolina Basketball South Carolina High/Low Analysis (as of Dec 20, 2016) All games

### Opponent - GAME HIGHS

POINTS	76		LOUISIANA TECH (11/11/16)
	69		MONMOUTH (11/15/16)
	67		vs SETON HALL (12/12/16)
	66		at USF (12/17/16)
	54		FIU (12/4/16)
FIELD GOALS MADE	24		LOUISIANA TECH (11/11/16)
	21		at USF (12/17/16)
FIELD GOAL ATTEMPTS	65		MONMOUTH (11/15/16)
	55		vs SETON HALL (12/12/16)
	55		LOUISIANA TECH (11/11/16)
FIELD GOAL PERCENTAGE	.436	(24-55)	LOUISIANA TECH (11/11/16)
	.420	(21-50)	at USF (12/17/16)
3 PT FIELD GOALS MADE	7		LOUISIANA TECH (11/11/16)
	6		at USF (12/17/16)
	6		vs Syracuse (11/26/16)
	6		MONMOUTH (11/15/16)
3 PT FG ATTEMPTS	28		MONMOUTH (11/15/16)
	26		MICHIGAN (11/23/16)
3 PT FG PERCENTAGE	.545	(6-11)	at USF (12/17/16)
	.400	(6-15)	vs Syracuse (11/26/16)
FREE THROWS MADE	26		vs SETON HALL (12/12/16)
	24		MICHIGAN (11/23/16)
FREE THROW ATTEMPTS	36		vs SETON HALL (12/12/16)
	32		MICHIGAN (11/23/16)
FREE THROW PERCENTAGE	.852	(23-27)	MONMOUTH (11/15/16)
	.750	(24-32)	MICHIGAN (11/23/16)
REBOUNDS	49		vs SETON HALL (12/12/16)
	41		at USF (12/17/16)
	41		MONMOUTH (11/15/16)
ASSISTS	12		HOLY CROSS (11/13/16)
	10		MONMOUTH (11/15/16)
STEALS	15		MONMOUTH (11/15/16)
	11		LOUISIANA TECH (11/11/16)
BLOCKED SHOTS	4		MONMOUTH (11/15/16)
	4		LOUISIANA TECH (11/11/16)
TURNOVERS	23		FIU (12/4/16)
	18		VERMONT (12/1/16)
	18		MONMOUTH (11/15/16)
FOULS	28		LOUISIANA TECH (11/11/16)
	24		MONMOUTH (11/15/16)



### South Carolina Basketball South Carolina High/Low Analysis (as of Dec 20, 2016) All games

### South Carolina - GAME LOWS

POINTS	61		MICHIGAN (11/23/16)
	64		vs Syracuse (11/26/16)
	64		vs SETON HALL (12/12/16)
	68		VERMONT (12/1/16)
	70		MONMOUTH (11/15/16)
	70		FIU (12/4/16)
FIELD GOALS MADE	22		vs SETON HALL (12/12/16)
	23		MONMOUTH (11/15/16)
	23		MICHIGAN (11/23/16)
	23		vs Syracuse (11/26/16)
FIELD GOAL ATTEMPTS	46		HOLY CROSS (11/13/16)
	51		vs Syracuse (11/26/16)
FIELD GOAL PERCENTAGE	.338	(23-68)	MONMOUTH (11/15/16)
	.386	(22-57)	vs SETON HALL (12/12/16)
3 PT FIELD GOALS MADE	4	(== -,	MICHIGAN (11/23/16)
	4		vs Syracuse (11/26/16)
	4		VERMONT (12/1/16)
3 PT FG ATTEMPTS	13		vs Syracuse (11/26/16)
	13		VERMONT (12/1/16)
3 PT FG PERCENTAGE	.267	(4-15)	MICHIGAN (11/23/16)
	.304	(7-23)	MONMOUTH (11/15/16)
FREE THROWS MADE	6	( - /	VERMONT (12/1/16)
	11		MICHIGAN (11/23/16)
FREE THROW ATTEMPTS	7		VERMONT (12/1/16)
	16		HOLY CROSS (11/13/16)
FREE THROW PERCENTAGE	.600	(15-25)	vs SETON HALL (12/12/16)
	.611	(11-18)	MICHIGAN (11/23/16)
REBOUNDS	32	,	HOLY CROSS (11/13/16)
	34		FIU (12/4/16)
	34		at USF (12/17/16)
ASSISTS	6		vs SETON HALL (12/12/16)
	10		MICHIGAN (11/23/16)
STEALS	4		HOLY CROSS (11/13/16)
	5		MICHIGAN (11/23/16)
BLOCKED SHOTS	1		vs Syracuse (11/26/16)
	3		VERMONT (12/1/16)
TURNOVERS	7		at USF (12/17/16)
	9		FIU (12/4/16)
FOULS	15		VERMONT (12/1/16)
	17		HOLY CROSS (11/13/16)
	17		SC STATE (11/18/16)
	17		FIU (12/4/16)



### South Carolina Basketball South Carolina High/Low Analysis (as of Dec 20, 2016) All games

### Opponent - GAME LOWS

POINTS	46 49		MICHIGAN (11/23/16) HOLY CROSS (11/13/16)
	50		SC STATE (11/18/16)
	50		vs Syracuse (11/26/16)
	50		VERMONT (12/1/16)
FIELD GOALS MADE	10		MICHIGAN (11/23/16)
	14		vs Syracuse (11/26/16)
FIELD GOAL ATTEMPTS	44		vs Syracuse (11/26/16)
	45		HOLÝ CROSS (11/13/16)
FIELD GOAL PERCENTAGE	.192	(10-52)	MICHIGAN (11/23/16)
	.308	(16-52)	SC STATE (11/18/16)
	.308	(20-65)	MONMOUTH (11/15/16)
3 PT FIELD GOALS MADE	2		MICHIGAN (11/23/16)
	3		vs SETON HALL (12/12/16)
3 PT FG ATTEMPTS	11		at USF (12/17/16)
	12		vs SETON HALL (12/12/16)
3 PT FG PERCENTAGE	.077	(2-26)	MICHIGAN (11/23/16)
	.214	(6-28)	MONMOUTH (11/15/16)
FREE THROWS MADE	9		VERMONT (12/1/16)
	10		HOLY CROSS (11/13/16)
FREE THROW ATTEMPTS	14		VERMONT (12/1/16)
	15		HOLY CROSS (11/13/16)
FREE THROW PERCENTAGE	.615	(16-26)	
	.619	(13-21)	SC STATE (11/18/16)
REBOUNDS	16		HOLY CROSS (11/13/16)
	24		SC STATE (11/18/16)
ASSISTS	2		MICHIGAN (11/23/16)
	5		VERMONT (12/1/16)
	5		FIU (12/4/16)
	5		at USF (12/17/16)
STEALS	3		HOLY CROSS (11/13/16)
	3		at USF (12/17/16)
BLOCKED SHOTS	0		HOLY CROSS (11/13/16)
TUDA (6) (500	0		MICHIGAN (11/23/16)
TURNOVERS	9		HOLY CROSS (11/13/16)
	14		LOUISIANA TECH (11/11/16)
FOLLIC	14		SC STATE (11/18/16)
FOULS	14		VERMONT (12/1/16)
	16		HOLY CROSS (11/13/16)



### South Carolina Basketball South Carolina Player High/Low Analysis (as of Dec 20, 2016) All games

### South Carolina - INDIVIDUAL GAME HIGHS

23	Points	27		NOTICE, Duane vs FIU (12/4/16)
22		23		
22		23		THORNWELL, Sindarius vs Monmouth (11/15/16)
Page		22		
Fleid Goals Made		21		·
Part		21		
Part	Field Goals Made	9		DOZIER, PJ at USF (12/17/16)
Part		9		
Pield Goal Att.		9		
18		9		
THORNWELL, Sindarius vs Monmouth (11/15/16)	Field Goal Att.	19		DOZIER, PJ vs SETON HALL (12/12/16)
FG Pct (min 5 made) 1.000 (7-7) KOTSAR, Maik vs SC State (11/18/16) .833 (5-6) KOTSAR, Maik at USF (12/17/16) .833 (5-6) KOTSAR, Maik at USF (12/17/16) .833 (5-6) KOTSAR, Maik at USF (12/17/16) .833 (5-6) SILVA, Chris vs Vermont (12/1/16) .833 (5-6) NOTICE, Duane vs FIU (12/4/16) .84 NOTICE, Duane at USF (12/17/16) .85 Point FG Att. 10 NOTICE, Duane at USF (12/17/16) .87 Point FG Att. 10 NOTICE, Duane at USF (12/17/16) .87 Point FG Att. 10 NOTICE, Duane at USF (12/17/16) .87 Point FG Pct (min 2 made) 1.000 (2-2) FELDER, Rakym vs Holy Cross (11/13/16) .667 (4-6) THORNWELL, Sindarius vs Holy Cross (11/13/16) .667 (2-3) DOZIER, PJ vs Louislana Tech (11/11/16) .667 (2-3) DOZIER, PJ vs Monmouth (11/15/16) .87 Pree Throws Made 9 THORNWELL, Sindarius vs Syracuse (11/26/16) .87 Pree Throw Att. 11 THORNWELL, Sindarius vs Monmouth (11/15/16) .87 Pree Throw Att. 11 THORNWELL, Sindarius vs Monmouth (11/15/16) .87 Pree Throw Att. 11 THORNWELL, Sindarius vs Holy Cross (11/13/16) .87 Pree Throw Att. 11 THORNWELL, Sindarius vs Holy Cross (11/13/16) .88 Pree Throw Att. 11 THORNWELL, Sindarius vs Holy Cross (11/13/16) .88 Pree Throw Att. 11 THORNWELL, Sindarius vs Holy Cross (11/13/16) .89 Pree Throw Att. 11 THORNWELL, Sindarius vs Holy Cross (11/13/16) .80 (4-4) THORNWELL, Sindarius vs Holy Cross (11/13/16) .80 Pree Throw Att. 11 THORNWELL, Sindarius vs Monmouth (11/15/16) .80 Pree Throw Att. 11 THORNWELL, Sindarius vs Michigan (11/23/16) .80 Pree Throw Att. 11 THORNWELL, Sindarius vs Michigan (11/23/16) .81 Pree Throw Att. 11 THORNWELL, Sindarius vs Michigan (11/23/16) .81 Pree Throw Att. 11 THORNWELL, Sindarius vs Michigan (11/23/16) .82 Pree Throw Att. 11 Throw Att. 11 Throw Mortell, Sindarius vs Mormouth (11/11/16) .81 Pree Throw Att. 11 Throw Mortell, Sindarius vs Mormouth (11/15/16) .81 Pree Throw Att. 11 Throw Mortell, Sindarius vs Mormouth (11/15/16) .81 Pree Throw Att. 11 Throw Mortell, Sindarius vs Mormouth (11/15/16) .81 Pree Throw Att. 11 Pr		18		DOZIER, PJ at USF (12/17/16)
833 (5-6) KOTSAR, Maik at USF (12/17/16)		18		THORNWELL, Sindarius vs Monmouth (11/15/16)
Section   Sect	FG Pct (min 5 made)	1.000	(7-7)	KOTSAR, Maik vs SC State (11/18/16)
3-Point FG Made 6 NOTICE, Duane vs FIU (12/4/16) 4 NOTICE, Duane at USF (12/17/16) 4 THORNWELL, Sindarius vs Holy Cross (11/13/16) 3-Point FG Att. 10 NOTICE, Duane at USF (12/17/16) 3-Pt FG Pct (min 2 made) 1.000 (2-2) FELDER, Rakym vs Holy Cross (11/13/16) 667 (4-6) THORNWELL, Sindarius vs Holy Cross (11/13/16) 667 (2-3) DOZIER, PJ vs Louisiana Tech (11/11/16) Free Throws Made 9 THORNWELL, Sindarius vs Syracuse (11/26/16) Free Throw Att. 11 THORNWELL, Sindarius vs Syracuse (11/26/16) Free Throw Att. 11 THORNWELL, Sindarius vs Monmouth (11/15/16) FT Pct (min 3 made) 1.000 (6-6) THORNWELL, Sindarius vs Syracuse (11/26/16) FT Pct (min 3 made) 1.000 (6-6) THORNWELL, Sindarius vs Syracuse (11/26/16) FT Pct (min 3 made) 1.000 (4-4) THORNWELL, Sindarius vs Stracuse (11/18/16) FT Pct (min 3 made) 1.000 (4-4) THORNWELL, Sindarius vs Stracuse (11/18/16) FT Pct (min 3 made) 1.000 (4-4) THORNWELL, Sindarius vs Stracuse (11/18/16) FT Pct (min 3 made) 1.000 (4-4) THORNWELL, Sindarius vs Stracuse (11/18/16) FT Pct (min 3 made) 1.000 (4-4) DOZIER, PJ vs Holy Cross (11/13/16) FT Pct (min 3 made) 1.000 (4-4) DOZIER, PJ vs Syracuse (11/26/16) FT Pct (min 3 made) 1.000 (4-4) DOZIER, PJ vs Syracuse (11/26/16) FT Pct (min 3 made) 1.000 (4-4) DOZIER, PJ vs Syracuse (11/26/16) FT Pct (min 3 made) 1.000 (4-4) DOZIER, PJ vs Syracuse (11/26/16) FT Pct (min 3 made) 1.000 (4-4) DOZIER, PJ vs Syracuse (11/26/16) FT Pct (min 3 made) 1.000 (4-4) DOZIER, PJ vs Stracuse (11/26/16) FT Pct (min 3 made) 1.000 (4-4) DOZIER, PJ vs Stracuse (11/26/16) FT Pct (min 3 made) 1.000 (4-4) DOZIER, PJ vs Stracuse (11/26/16) FT Pct (min 3 made) 1.000 (4-4) DOZIER, PJ vs Stracuse (11/26/16) FT Pct (min 3 made) 1.000 (4-4) DOZIER, PJ vs Stracuse (11/26/16) FT Pct (min 3 made) 1.000 (4-4) DOZIER, PJ vs Stracuse (11/26/16) FT Pct (min 3 made) 1.000 (4-4) DOZIER, PJ vs Stracuse (11/26/16) FT Pct (min 3 made) 1.000 (4-4) DOZIER, PJ vs Stracuse (11/26/16) FT Pct (min 3 made) 1.000 (4-4) DOZIER, PJ vs Stracuse (11/26/16) FT Pct (min 3 made) 1.000 (4-4) DOZIER, PJ vs		.833	(5-6)	KOTSAR, Maik at USF (12/17/16)
A   NOTICE, Duane at USF (12/17/16)		.833	(5-6)	SILVA, Chris vs Vermont (12/1/16)
3-Point FG Att.  10 NOTICE, Duane at USF (12/17/16)  3-Pt FG Pct (min 2 made)  1.000 (2-2) FELDER, Rakym vs Holy Cross (11/13/16)  667 (2-3) DOZIER, PJ vs Louislana Tech (11/11/16)  Free Throw Made  7 THORNWELL, Sindarius vs Holy Cross (11/13/16)  Free Throw Att.  11 THORNWELL, Sindarius vs Monmouth (11/15/16)  Free Throw Att.  11 THORNWELL, Sindarius vs Monmouth (11/15/16)  Free Throw Att.  11 THORNWELL, Sindarius vs Syracuse (11/26/16)  FT Pct (min 3 made)  1.000 (6-6) THORNWELL, Sindarius vs Hony Cross (11/13/16)  FT Pct (min 3 made)  1.000 (6-6) THORNWELL, Sindarius vs Holy Cross (11/13/16)  FT Pct (min 3 made)  1.000 (4-4) THORNWELL, Sindarius vs Holy Cross (11/13/16)  1.000 (4-4) THORNWELL, Sindarius vs SC State (11/18/16)  1.000 (4-4) THORNWELL, Sindarius vs SC State (11/18/16)  1.000 (4-4) DOZIER, PJ vs Holy Cross (11/13/16)  Rebounds  10 DOZIER, PJ vs Holy Cross (11/13/16)  Rebounds  10 SILVA, Chris vs Monmouth (11/15/16)  Assists  9 THORNWELL, Sindarius vs Vermont (12/1/16)  DOZIER, PJ vs SYracuse (11/26/16)  THORNWELL, Sindarius vs Vermont (12/1/16)  DOZIER, PJ vs SPIU (12/4/16)  Steals  4 MCKIE, Justin at USF (12/17/16)  Blocked Shots  5 SILVA, Chris vs FIU (12/4/16)  Blocked Shots  5 SILVA, Chris vs SETON HALL (12/12/16)  Fouls  5 SILVA, Chris vs SETON HALL (12/12/16)  Minutes  41 THORNWELL, Sindarius vs Michigan (11/13/16)  THORNWELL, Sindarius vs Louislana Tech (11/11/16)  THORNWELL, Sindarius vs Monmouth (11/15/16)  Minutes  41 THORNWELL, Sindarius vs Monmouth (11/15/16)  NOTICE, Duane vs Monmouth (11/15/16)  NOTICE, Duane vs SETON HALL (12/12/16)	3-Point FG Made	6		NOTICE, Duane vs FIU (12/4/16)
3-Point FG Att. 10 NOTICE, Duane at USF (12/17/16) 10 NOTICE, Duane vs FIU (12/4/16) 3-Pt FG Pct (min 2 made) 1.000 (2-2) FELDER, Rakym vs Holy Cross (11/13/16) 667 (4-6) THORNWELL, Sindarius vs Holy Cross (11/13/16) Free Throws Made 9 THORNWELL, Sindarius vs Syracuse (11/26/16) Free Throw Att. 11 THORNWELL, Sindarius vs Monmouth (11/15/16) Free Throw Att. 11 THORNWELL, Sindarius vs Monmouth (11/15/16) FTP Ct (min 3 made) 1.000 (6-6) THORNWELL, Sindarius vs Syracuse (11/26/16) THORNWELL, Sindarius vs Syracuse (11/26/16) THORNWELL, Sindarius vs Syracuse (11/26/16) THORNWELL, Sindarius vs Stracuse (11/18/16) THORNWELL, Sindarius vs Michigan (11/23/16) THORNWELL, Sindarius vs Michigan (11/23/16) THORNWELL, Sindarius vs Vermont (12/1/16) THORNWELL, Sindarius vs Louisiana Tech (11/11/16) THORNWELL, Sindarius vs Louisiana Tech (11/11/16) THORNWELL, Sindarius vs Louisiana Tech (11/11/16) TURINGER, PJ vs FIU (12/4/16) TURI		4		NOTICE, Duane at USF (12/17/16)
10		4		THORNWELL, Sindarius vs Holy Cross (11/13/16)
3-Pt FG Pct (min 2 made)   1.000   (2-2)   FELDER, Rakym vs Holy Cross (11/13/16)   .667   (4-6)   THORNWELL, Sindarius vs Holy Cross (11/13/16)   .667   (2-3)   DOZIER, PJ vs Louislana Tech (11/11/16)   THORNWELL, Sindarius vs Syracuse (11/26/16)   THORNWELL, Sindarius vs Monmouth (11/15/16)   THORNWELL, Sindarius vs Holy Cross (11/26/16)   THORNWELL, Sindarius vs Holy Cross (11/13/16)   .000   (4-4)   THORNWELL, Sindarius vs Holy Cross (11/13/16)   .000   (4-4)   GUEYE, Khadim vs SC State (11/18/16)   .000   (4-4)   GUEYE, Khadim vs SC State (11/18/16)   .000   (4-4)   DOZIER, PJ vs Holy Cross (11/13/16)   .000	3-Point FG Att.	10		NOTICE, Duane at USF (12/17/16)
1.667		10		NOTICE, Duane vs FIU (12/4/16)
Carrest	3-Pt FG Pct (min 2 made)	1.000	(2-2)	FELDER, Rakym vs Holy Cross (11/13/16)
Free Throws Made         9         THORNWELL, Sindarius vs Monmouth (11/15/16)           Free Throw Att.         11         THORNWELL, Sindarius vs Monmouth (11/15/16)           Free Throw Att.         10         THORNWELL, Sindarius vs Monmouth (11/15/16)           FT Pct (min 3 made)         1.000         (6-6)         THORNWELL, Sindarius vs Holy Cross (11/13/16)           FT Pct (min 3 made)         1.000         (6-6)         THORNWELL, Sindarius vs Holy Cross (11/13/16)           1.000         (4-4)         GUEYE, Khadim vs SC State (11/18/16)           1.000         (4-4)         GUEYE, Khadim vs SC State (11/18/16)           Rebounds         10         DOZIER, PJ vs Holy Cross (11/13/16)           Rebounds         10         DOZIER, PJ vs Syracuse (11/26/16)           10         THORNWELL, Sindarius vs Monmouth (11/15/16)           Assists         9         THORNWELL, Sindarius vs Vermont (12/1/16)           Assists         9         THORNWELL, Sindarius vs Vermont (12/1/16)           Steals         4         MCKIE, Justin at USF (12/17/16)           Assists         4         MCKIE, Justin at USF (12/17/16)           Steals         4         MCKIE, Justin at USF (12/17/16)           Blocked Shots         5         SILVA, Chris vs FIU (12/4/16)           Blocked Shots         <		.667	(4-6)	THORNWELL, Sindarius vs Holy Cross (11/13/16)
Pree Throw Att.		.667	(2-3)	DOZIER, PJ vs Louisiana Tech (11/11/16)
Free Throw Att.         11         THORNWELL, Sindarius vs Monmouth (11/15/16)           FT Pct (min 3 made)         1.000 (6-6)         THORNWELL, Sindarius vs Syracuse (11/26/16)           FT Pct (min 3 made)         1.000 (6-6)         THORNWELL, Sindarius vs SP State (11/18/16)           1.000 (5-5)         SILVA, Chris vs SC State (11/18/16)           1.000 (4-4)         THORNWELL, Sindarius vs SC State (11/18/16)           1.000 (4-4)         DOZIER, PJ vs Holy Cross (11/13/16)           Rebounds         10         DOZIER, PJ vs Syracuse (11/26/16)           10         THORNWELL, Sindarius vs Michigan (11/23/16)           10         SILVA, Chris vs Monmouth (11/15/16)           Assists         9         THORNWELL, Sindarius vs Vermont (12/1/16)           6         DOZIER, PJ vs SC State (11/18/16)           6         THORNWELL, Sindarius vs Louislana Tech (11/11/16)           5 Steals         4         MCKIE, Justin at USF (12/17/16)           6         THORNWELL, Sindarius vs Louislana Tech (11/11/16)           8         4         KOTSAR, Maik vs FIU (12/4/16)           9         SILVA, Chris vs FIU (12/4/16)           10         THORNWELL, Sindarius vs Louislana Tech (11/11/16)           11         THORNWELL, Sindarius vs Louislana Tech (11/11/16)           12         THORNWELL, Sindarius vs	Free Throws Made	9		
Free Throw Att.         11         THORNWELL, Sindarius vs Monmouth (11/15/16)           FT Pct (min 3 made)         1.000 (6-6)         THORNWELL, Sindarius vs Syracuse (11/26/16)           FT Pct (min 3 made)         1.000 (6-6)         THORNWELL, Sindarius vs SP State (11/18/16)           1.000 (5-5)         SILVA, Chris vs SC State (11/18/16)           1.000 (4-4)         THORNWELL, Sindarius vs SC State (11/18/16)           1.000 (4-4)         DOZIER, PJ vs Holy Cross (11/13/16)           Rebounds         10         DOZIER, PJ vs Syracuse (11/26/16)           10         THORNWELL, Sindarius vs Michigan (11/23/16)           10         SILVA, Chris vs Monmouth (11/15/16)           Assists         9         THORNWELL, Sindarius vs Vermont (12/1/16)           6         DOZIER, PJ vs SC State (11/18/16)           6         THORNWELL, Sindarius vs Louislana Tech (11/11/16)           5 Steals         4         MCKIE, Justin at USF (12/17/16)           6         THORNWELL, Sindarius vs Louislana Tech (11/11/16)           8         4         KOTSAR, Maik vs FIU (12/4/16)           9         SILVA, Chris vs FIU (12/4/16)           10         THORNWELL, Sindarius vs Louislana Tech (11/11/16)           11         THORNWELL, Sindarius vs Louislana Tech (11/11/16)           12         THORNWELL, Sindarius vs		9		
FT Pct (min 3 made) 1.000 (6-6) THORNWELL, Sindarius vs Holy Cross (11/13/16) 1.000 (5-5) SILVA, Chris vs SC State (11/18/16) 1.000 (4-4) THORNWELL, Sindarius vs SC State (11/18/16) 1.000 (4-4) GUEYE, Khadim vs SC State (11/18/16) 1.000 (4-4) DOZIER, PJ vs Holy Cross (11/13/16) Rebounds 10 DOZIER, PJ vs Syracuse (11/26/16) 10 THORNWELL, Sindarius vs Michigan (11/23/16) Assists 9 THORNWELL, Sindarius vs Vermont (12/1/16) 6 DOZIER, PJ vs SC State (11/18/16) 6 THORNWELL, Sindarius vs Vermont (12/1/16) Steals 4 MCKIE, Justin at USF (12/17/16) Steals 4 MCKIE, Justin at USF (12/17/16) 4 DOZIER, PJ vs FIU (12/4/16) Blocked Shots 5 SILVA, Chris vs FIU (12/4/16) Turnovers 6 THORNWELL, Sindarius vs Louisiana Tech (11/11/16) Turnovers 6 THORNWELL, Sindarius vs Louisiana Tech (11/11/16) THORNWELL, Sindarius vs Louisiana Tech (11/11/16) TURNOVERS 5 SILVA, Chris vs SETON HALL (12/12/16) Fouls 5 SILVA, Chris vs SETON HALL (12/12/16) Minutes 41 THORNWELL, Sindarius vs Monmouth (11/15/16) Minutes 41 NOTICE, Duane at USF (12/17/16)	Free Throw Att.	11		
1.000 (5-5)   SILVA, Chris vs SC State (11/18/16)		10		THORNWELL, Sindarius vs Syracuse (11/26/16)
1.000	FT Pct (min 3 made)	1.000	(6-6)	THORNWELL, Sindarius vs Holy Cross (11/13/16)
1.000 (4-4) GUEYE, Khadim vs SC State (11/18/16)		1.000	(5-5)	SILVA, Chris vs SC State (11/18/16)
1.000 (4-4)   DOZIER, PJ vs Holy Cross (11/13/16)		1.000	(4-4)	THORNWELL, Sindarius vs SC State (11/18/16)
Rebounds         10         DOZIER, PJ vs Syracuse (11/26/16)           10         THORNWELL, Sindarius vs Michigan (11/23/16)           10         SILVA, Chris vs Monmouth (11/15/16)           Assists         9         THORNWELL, Sindarius vs Vermont (12/1/16)           6         DOZIER, PJ vs SC State (11/18/16)           6         THORNWELL, Sindarius vs Louisiana Tech (11/11/16)           Steals         4         MCKIE, Justin at USF (12/17/16)           4         DOZIER, PJ vs FIU (12/4/16)           4         KOTSAR, Maik vs FIU (12/4/16)           Blocked Shots         5         SILVA, Chris vs FIU (12/4/16)           Turnovers         6         THORNWELL, Sindarius vs Louisiana Tech (11/11/16)           Turnovers         6         THORNWELL, Sindarius vs Michigan (11/23/16)           Fouls         5         SILVA, Chris vs SETON HALL (12/12/16)           Fouls         5         SILVA, Chris vs Monmouth (11/15/16)           Minutes         41         THORNWELL, Sindarius vs Monmouth (11/15/16)           Minutes         41         THORNWELL, Sindarius vs Monmouth (11/15/16)           MOTICE, Duane vs Monmouth (11/15/16)         NOTICE, Duane vs Monmouth (11/15/16)		1.000	(4-4)	GUEYE, Khadim vs SC State (11/18/16)
Rebounds         10         DOZIER, PJ vs Syracuse (11/26/16)           10         THORNWELL, Sindarius vs Michigan (11/23/16)           10         SILVA, Chris vs Monmouth (11/15/16)           Assists         9         THORNWELL, Sindarius vs Vermont (12/1/16)           6         DOZIER, PJ vs SC State (11/18/16)           6         THORNWELL, Sindarius vs Louisiana Tech (11/11/16)           Steals         4         MCKIE, Justin at USF (12/17/16)           4         DOZIER, PJ vs FIU (12/4/16)           4         KOTSAR, Maik vs FIU (12/4/16)           Blocked Shots         5         SILVA, Chris vs FIU (12/4/16)           Turnovers         6         THORNWELL, Sindarius vs Louisiana Tech (11/11/16)           Turnovers         6         THORNWELL, Sindarius vs Michigan (11/23/16)           Fouls         5         SILVA, Chris vs SETON HALL (12/12/16)           Fouls         5         SILVA, Chris vs Monmouth (11/15/16)           Minutes         41         THORNWELL, Sindarius vs Monmouth (11/15/16)           Minutes         41         THORNWELL, Sindarius vs Monmouth (11/15/16)           MOTICE, Duane vs Monmouth (11/15/16)         NOTICE, Duane vs Monmouth (11/15/16)		1.000	(4-4)	DOZIER, PJ vs Holy Cross (11/13/16)
10 SILVA, Chris vs Monmouth (11/15/16)  Assists 9 THORNWELL, Sindarius vs Vermont (12/1/16) 6 DOZIER, PJ vs SC State (11/18/16) 6 THORNWELL, Sindarius vs Louisiana Tech (11/11/16)  Steals 4 MCKIE, Justin at USF (12/17/16) 4 DOZIER, PJ vs FIU (12/4/16) 4 KOTSAR, Maik vs FIU (12/4/16)  Blocked Shots 5 SILVA, Chris vs FIU (12/4/16)  Turnovers 6 THORNWELL, Sindarius vs Louisiana Tech (11/11/16)  Turnovers 6 THORNWELL, Sindarius vs Louisiana Tech (11/11/16)  Fouls 5 SILVA, Chris vs SETON HALL (12/12/16)  Fouls 5 SILVA, Chris vs SETON HALL (12/12/16)  Minutes 41 THORNWELL, Sindarius vs Monmouth (11/15/16)  Minutes 41 THORNWELL, Sindarius vs Monmouth (11/15/16)  Minutes 41 NOTICE, Duane vs Monmouth (11/15/16)  NOTICE, Duane at USF (12/17/16)	Rebounds	10		DOZIER, PJ vs Syracuse (11/26/16)
Assists 9 THORNWELL, Sindarius vs Vermont (12/1/16) 6 DOZIER, PJ vs SC State (11/18/16) 6 THORNWELL, Sindarius vs Louisiana Tech (11/11/16) Steals 4 MCKIE, Justin at USF (12/17/16) 4 DOZIER, PJ vs FIU (12/4/16) 4 KOTSAR, Maik vs FIU (12/4/16) Blocked Shots 5 SILVA, Chris vs FIU (12/4/16) Turnovers 6 THORNWELL, Sindarius vs Louisiana Tech (11/11/16) Turnovers 5 SILVA, Chris vs SETON HALL (12/12/16) Fouls 5 SILVA, Chris vs SETON HALL (12/12/16) Fouls 5 SILVA, Chris vs SETON HALL (12/12/16) Minutes 41 THORNWELL, Sindarius vs Monmouth (11/15/16) Minutes 41 THORNWELL, Sindarius vs Monmouth (11/15/16) MOTICE, Duane vs Monmouth (11/15/16) NOTICE, Duane at USF (12/17/16) NOTICE, Duane vs SETON HALL (12/12/16)		10		THORNWELL, Sindarius vs Michigan (11/23/16)
6         DOZIER, PJ vs SC State (11/18/16)           6         THORNWELL, Sindarius vs Louisiana Tech (11/11/16)           Steals         4         MCKIE, Justin at USF (12/17/16)           4         DOZIER, PJ vs FIU (12/4/16)           4         KOTSAR, Maik vs FIU (12/4/16)           Blocked Shots         5         SILVA, Chris vs FIU (12/4/16)           Turnovers         6         THORNWELL, Sindarius vs Louisiana Tech (11/11/16)           Turnovers         6         THORNWELL, Sindarius vs Michigan (11/23/16)           Fouls         5         SILVA, Chris vs SETON HALL (12/12/16)           Fouls         5         SILVA, Chris vs Monmouth (11/15/16)           Minutes         41         THORNWELL, Sindarius vs Monmouth (11/15/16)           Minutes         41         NOTICE, Duane vs Monmouth (11/15/16)           37         NOTICE, Duane at USF (12/17/16)           36         NOTICE, Duane vs SETON HALL (12/12/16)		10		
Steals       4       MCKIE, Justin at USF (12/17/16)         4       DOZIER, PJ vs FIU (12/4/16)         4       KOTSAR, Maik vs FIU (12/4/16)         Blocked Shots       5       SILVA, Chris vs FIU (12/4/16)         Turnovers       6       THORNWELL, Sindarius vs Louisiana Tech (11/11/16)         Turnovers       6       THORNWELL, Sindarius vs Michigan (11/23/16)         Fouls       5       SILVA, Chris vs SETON HALL (12/12/16)         Fouls       5       SILVA, Chris vs Monmouth (11/15/16)         Minutes       41       THORNWELL, Sindarius vs Monmouth (11/15/16)         Minutes       41       NOTICE, Duane vs Monmouth (11/15/16)         NOTICE, Duane at USF (12/17/16)       NOTICE, Duane vs SETON HALL (12/12/16)	Assists	9		
Steals       4       MCKIE, Justin at USF (12/17/16)         4       DOZIER, PJ vs FIU (12/4/16)         8       4       KOTSAR, Maik vs FIU (12/4/16)         8       5       SILVA, Chris vs FIU (12/4/16)         9       4       SILVA, Chris vs SETON HALL (12/12/16)         10       4       THORNWELL, Sindarius vs Louisiana Tech (11/11/16)         11       THORNWELL, Sindarius vs Michigan (11/23/16)         12       5       SILVA, Chris vs SETON HALL (12/12/16)         13       SILVA, Chris vs Monmouth (11/15/16)         14       NOTICE, Duane vs Monmouth (11/15/16)         15       NOTICE, Duane at USF (12/17/16)         16       NOTICE, Duane vs SETON HALL (12/12/16)		6		DOZIER, PJ vs SC State (11/18/16)
4 DOZIER, PJ vs FIU (12/4/16) 4 KOTSAR, Maik vs FIU (12/4/16) Blocked Shots 5 SILVA, Chris vs FIU (12/4/16) 4 SILVA, Chris vs SETON HALL (12/12/16) Turnovers 6 THORNWELL, Sindarius vs Louisiana Tech (11/11/16) 4 THORNWELL, Sindarius vs Michigan (11/23/16) Fouls 5 SILVA, Chris vs SETON HALL (12/12/16) 5 SILVA, Chris vs Monmouth (11/15/16) Minutes 41 THORNWELL, Sindarius vs Monmouth (11/15/16) 41 NOTICE, Duane vs Monmouth (11/15/16) 37 NOTICE, Duane at USF (12/17/16) 36 NOTICE, Duane vs SETON HALL (12/12/16)		6		THORNWELL, Sindarius vs Louisiana Tech (11/11/16)
4 KOTSAR, Maik vs FIU (12/4/16)   Blocked Shots   5 SILVA, Chris vs FIU (12/4/16)     4 SILVA, Chris vs SETON HALL (12/12/16)     Turnovers   6 THORNWELL, Sindarius vs Louisiana Tech (11/11/16)     4 THORNWELL, Sindarius vs Michigan (11/23/16)     Fouls   5 SILVA, Chris vs SETON HALL (12/12/16)     5 SILVA, Chris vs Monmouth (11/15/16)     Minutes   41 THORNWELL, Sindarius vs Monmouth (11/15/16)     Motice, Duane vs Monmouth (11/15/16)     37 NOTICE, Duane at USF (12/17/16)     NOTICE, Duane vs SETON HALL (12/12/16)	Steals	4		MCKIE, Justin at USF (12/17/16)
Blocked Shots 5 SILVA, Chris vs FIU (12/4/16) 4 SILVA, Chris vs SETON HALL (12/12/16) Turnovers 6 THORNWELL, Sindarius vs Louisiana Tech (11/11/16) 4 THORNWELL, Sindarius vs Michigan (11/23/16) Fouls 5 SILVA, Chris vs SETON HALL (12/12/16) 5 SILVA, Chris vs Monmouth (11/15/16) Minutes 41 THORNWELL, Sindarius vs Monmouth (11/15/16) 41 NOTICE, Duane vs Monmouth (11/15/16) 37 NOTICE, Duane at USF (12/17/16) 36 NOTICE, Duane vs SETON HALL (12/12/16)		4		DOZIER, PJ vs FIU (12/4/16)
4 SILVA, Chris vs SETON HALL (12/12/16) Turnovers 6 THORNWELL, Sindarius vs Louisiana Tech (11/11/16) 4 THORNWELL, Sindarius vs Michigan (11/23/16) Fouls 5 SILVA, Chris vs SETON HALL (12/12/16) 5 SILVA, Chris vs Monmouth (11/15/16) Minutes 41 THORNWELL, Sindarius vs Monmouth (11/15/16) 41 NOTICE, Duane vs Monmouth (11/15/16) 37 NOTICE, Duane at USF (12/17/16) 38 NOTICE, Duane vs SETON HALL (12/12/16)		4		KOTSAR, Maik vs FIU (12/4/16)
Turnovers  6 THORNWELL, Sindarius vs Louisiana Tech (11/11/16)  4 THORNWELL, Sindarius vs Michigan (11/23/16)  Fouls  5 SILVA, Chris vs SETON HALL (12/12/16)  5 SILVA, Chris vs Monmouth (11/15/16)  Minutes  41 THORNWELL, Sindarius vs Monmouth (11/15/16)  41 NOTICE, Duane vs Monmouth (11/15/16)  37 NOTICE, Duane at USF (12/17/16)  38 NOTICE, Duane vs SETON HALL (12/12/16)	Blocked Shots	5		SILVA, Chris vs FIU (12/4/16)
4 THORNWELL, Sindarius vs Michigan (11/23/16)  Fouls 5 SILVA, Chris vs SETON HALL (12/12/16)  5 SILVA, Chris vs Monmouth (11/15/16)  Minutes 41 THORNWELL, Sindarius vs Monmouth (11/15/16)  41 NOTICE, Duane vs Monmouth (11/15/16)  37 NOTICE, Duane at USF (12/17/16)  38 NOTICE, Duane vs SETON HALL (12/12/16)		4		SILVA, Chris vs SETON HALL (12/12/16)
Fouls         5         SILVA, Chris vs SETON HALL (12/12/16)           5         SILVA, Chris vs Monmouth (11/15/16)           Minutes         41         THORNWELL, Sindarius vs Monmouth (11/15/16)           41         NOTICE, Duane vs Monmouth (11/15/16)           37         NOTICE, Duane at USF (12/17/16)           36         NOTICE, Duane vs SETON HALL (12/12/16)	Turnovers	6		THORNWELL, Sindarius vs Louisiana Tech (11/11/16)
5 SILVA, Chris vs Monmouth (11/15/16) Minutes 41 THORNWELL, Sindarius vs Monmouth (11/15/16) 41 NOTICE, Duane vs Monmouth (11/15/16) 37 NOTICE, Duane at USF (12/17/16) 38 NOTICE, Duane vs SETON HALL (12/12/16)		4		THORNWELL, Sindarius vs Michigan (11/23/16)
Minutes 41 THORNWELL, Sindarius vs Monmouth (11/15/16) 41 NOTICE, Duane vs Monmouth (11/15/16) 37 NOTICE, Duane at USF (12/17/16) 36 NOTICE, Duane vs SETON HALL (12/12/16)	Fouls	5		SILVA, Chris vs SETON HALL (12/12/16)
41 NOTICE, Duane vs Monmouth (11/15/16) 37 NOTICE, Duane at USF (12/17/16) 36 NOTICE, Duane vs SETON HALL (12/12/16)		5		SILVA, Chris vs Monmouth (11/15/16)
41 NOTICE, Duane vs Monmouth (11/15/16) 37 NOTICE, Duane at USF (12/17/16) 36 NOTICE, Duane vs SETON HALL (12/12/16)	Minutes	41		THORNWELL, Sindarius vs Monmouth (11/15/16)
37 NOTICE, Duane at USF (12/17/16) 36 NOTICE, Duane vs SETON HALL (12/12/16)				
36 NOTICE, Duane vs SETON HALL (12/12/16)		37		NOTICE, Duane at USF (12/17/16)
36 NOTICE, Duane vs FIU (12/4/16)		36		
		36		NOTICE, Duane vs FIU (12/4/16)



### South Carolina Basketball South Carolina Opponent High/Low Analysis (as of Dec 20, 2016) All games

### OPPONENT INDIVIDUAL GAME HIGHS

Points	25		MCMURRAY, Jahmal at USF (12/17/16)
Tomics	21		CARRINGTON, KHADEEN vs SETON HALL (12/12/16)
	20		NOTTAGE, Eric vs FIU (12/4/16)
	18		LYDON, Tyler vs Syracuse (11/26/16)
	18		EAVES,"EJ" Eric vs SC State (11/18/16)
	18		Robert Champion vs Holy Cross (11/13/16)
	18		JEAN, Derric vs Louisiana Tech (11/11/16)
Field Goals Made	8		MCMURRAY, Jahmal at USF (12/17/16)
	7		NOTTAGE, Eric vs FIU (12/4/16)
	7		Brady, Chris vs Monmouth (11/15/16)
	7		Robert Champion vs Holy Cross (11/13/16)
Field Goal Att.	18		CARRINGTON, KHADEEN vs SETON HALL (12/12/16)
	17		MCMURRAY, Jahmal at USF (12/17/16)
FG Pct (min 5 made)	.714	(5-7)	BRACEY, DaQuan vs Louisiana Tech (11/11/16)
	.700	(7-10)	Brady, Chris vs Monmouth (11/15/16)
3-Point FG Made	5		MCMURRAY, Jahmal at USF (12/17/16)
	3		NOTTAGE, Eric vs FIU (12/4/16)
	3		LYDON, Tyler vs Syracuse (11/26/16)
	3		EAVES, "EJ" Eric vs SC State (11/18/16)
	3		Malachi Alexander vs Holy Cross (11/13/16)
3-Point FG Att.	9		Walton Jr., Derrick vs Michigan (11/23/16)
	9		Robinson, Justin vs Monmouth (11/15/16)
3-Pt FG Pct (min 2 made)	1.000	(2-2)	BRACEY, DaQuan vs Louisiana Tech (11/11/16)
	.750	(3-4)	NOTTAGE, Eric vs FIU (12/4/16)
Free Throws Made	9		CARRINGTON, KHADEEN vs SETON HALL (12/12/16)
	8		Donnal, Mark vs Michigan (11/23/16)
	8		JEAN, Derric vs Louisiana Tech (11/11/16)
Free Throw Att.	11		DELGADO, ANGEL vs SETON HALL (12/12/16)
	10		CARRINGTON, KHADEEN vs SETON HALL (12/12/16)
FT Pct (min 3 made)	1.000	(7-7)	Hornbeak, Je'lon vs Monmouth (11/15/16)
	.900	(9-10)	CARRINGTON, KHADEEN vs SETON HALL (12/12/16)
Rebounds	12		DELGADO, ANGEL vs SETON HALL (12/12/16)
	12		SANOGO, ISMAEL vs SETON HALL (12/12/16)
Assists	4		Robinson, Justin vs Monmouth (11/15/16)
	4		Patrick Benzan vs Holy Cross (11/13/16)
Steals	4		Bell-Haynes, Trae vs Vermont (12/1/16)
	4		Seaborn, Micah vs Monmouth (11/15/16)
Blocked Shots	2		Ibiezugbe, Sam vs Monmouth (11/15/16)
	2		SHERMAN, Omar vs Louisiana Tech (11/11/16)
Turnovers	8		Irvin, Zak vs Michigan (11/23/16)
	6		Lamb, Anthony vs Vermont (12/1/16)
	6		LYDON, Tyler vs Syracuse (11/26/16)
Fouls	5		Lamb, Anthony vs Vermont (12/1/16)
	5		Irvin, Zak vs Michigan (11/23/16)
	5		BOYKINS, Jacobi vs Louisiana Tech (11/11/16)
	5		BRACEY, DaQuan vs Louisiana Tech (11/11/16)