





Season in Review Highlights Include Guardians Classic Title; NCAA Tournament Appearance

Picked to finish last in the Southeastern Conference, South Carolina had the last laugh last year when the Gamecocks started off the season winning the Guardians Classic and then went on to post a 23-11 record with an SEC Tournament semi-final appearance and an NCAA Tournament berth. The season also featured a four-week stay in the top 25 nationally.


Led by senior captain Mike Boynton, Jr. throughout the year, USC won four straight games to win the Guardians Classic in Kansas City to start the season, including wins over Missouri Valley Tournament runner-up Southwest Missouri State and NCAA Tournament participant Richmond. Tarence Kinsey was named the MVP of both the Columbia Regional and the Championship rounds. In addition, Carlos Powell was named to the All-Tournament team.

USC rolled off eight straight wins to start the season, including a 76-61 whipping of Clemson on the road. With its fourth win in a row over the Tigers, Boynton left USC 4-0 vs. CU – a feat not matched since 1971-72. Dropping a 7161 loss at Temple, USC rolled off five more wins, including a crucial 58-55 win over NCAA Tournament team N.C. State.

The Gamecocks began the SEC schedule with a 13-1 record against nonconference competition – their best start since the 1969-70 team started the season 18-1. Its 12 wins prior to January 1st were the most by any Gamecock team ever.

A close loss at home to Florida (65-62) on a last-minute shot led to five straight SEC wins, including critical wins on the road at Georgia and Vanderbilt. USC dropped a 79-68 game at Ole Miss before grabbing a 90-82 overtime win over NCAA Tournament Elite Eight participant Alabama. The two teams combined to score the most points ever in the Colonial Center.

A one point loss at Kentucky, with a last-second look, USC took it to overtime against Mississippi State just a few nights later falling 79-75. But true to the Gamecock way, NCAA Sweet 16 participant Vanderbilt was USC's next victim, an 82-75 win, on Valentine's Day. USC then dropped games at Arkansas and



The 2003-04 Senior Class: Manager Hall Beard, Kerbrell Brown, Sheldon Everett, Mike Boynton, Jr., Ivan Howell and Rolando Howell.

Florida before sailing home to rough up Georgia for the second time in as many tries – this time 63-47. It was the third series sweep over Georgia since the 'Cocks joined the SEC in 1991. But USC lost forward Rolando Howell for the season with a broken hand in the win over the 'Dawgs.

USC welcomed a school and state record 18,000 for senior night against Kentucky. USC said goodbye to Mike Boynton, Jr., Kerbrell Brown, Sheldon Everett, Ivan Howell, Rolando Howell and manager Hall Beard. But even actress Ashley Judd on the sidelines couldn't help pump up the Gamecocks and its fans as USC fell 85-65.

USC went to the SEC Tournament with its NCAA Tournament hopes on the Gamecocks' minds. USC rattled off wins over Arkansas, 91–81, and then LSU, 85– 64, to play Kentucky for the third time in 2004. The third time did not prove to be a charm as USC fell 78–63 to the Wildcats. After his stellar play, which included five three-pointers against Arkansas and six treys against LSU, Boynton was named to the SEC All-Tournament. In addition to his barrage of three-pointers, Boynton was 17–19 from the charity stripe against the Razorbacks.

Brandon Wallace received the perfect gift for his 19th birthday at Coach Odom's house – an NCAA Tournament at-large bid. The Gamecocks played Memphis in Kansas City in a defensive battle, with the Tigers coming out on top 59-43.

Boynton established a new career games played record with 125. Carlos Powell was named to the All-SEC third team, Renaldo Balkman was named to the All-SEC Freshmen team and John Chappell was named an All-District Academic All-American. Boynton, in addition to being named the USC Male Athlete of the Year, was tabbed as the SEC Male Community Service Post-Graduate Scholarship winner. Finally, Odom was named the 2004 SEC Coach of the Year, becoming only the second coach in the history of the SEC and the ACC to be named Coach of the Year in both leagues.

2003-04 Final Statistics

Statistics for All Games

Record: 23-11 (Home 14-3, Away 5-6, Neutral 4-2; OT 2-1, TV 9-8)

				TOTAL		3-PTS				RE	BOUN	IDS						
##	Player	GP-GS	MinAvg	FG-FGA	Pct	3FG-FGA	Pct	FT-FTA	Pct	Off	Def	TotAvg	PF-F0	Α	T0	Blk	Stl	Pts-Avg
15	Powell, Carlos	34-31	1028-30.2	165-369	.447	20-73	.274	66-106	.623	66	146	212-6.2	74-1	46	57	20	42	416-12.2
31	Gonner, Josh	32-30	958-29.9	126-307	.410	53-157	.338	74-102	.725	18	55	73-2.3	60-0	68	63	3	44	379-11.8
30	Boynton, Mike	34-33	1130-33.2	92-226	.407	79-194	.407	72-97	.742	11	89	100-2.9	96-3	115	69	4	44	335-9.9
55	Howell, Rolando	16-7	364-22.8	50-92	.543	0-0	.000	44-57	.772	28	58	86-5.4	44-2	16	22	17	13	144-9.0
21	Kinsey, Tarence	33-25	722-21.9	98-244	.402	21-66	.318	56-80	.700	43	64	107-3.2	52-0	43	49	8	35	273-8.3
32	Brown, Kerbrell	33-27	726-22.0	95-216	.440	21-70	.300	31-48	.646	54	95	149-4.5	86-5	42	38	34	34	242-7.3
34	Balkman, Renaldo	33-8	600-18.2	91-163	.558	6-24	.250	41-79	.519	78	73	151-4.6	73-1	46	61	43	33	229-6.9
01	Kelley, Tre	34-3	549-16.1	58-146	.397	14-53	.264	42-61	.689	10	36	46-1.4	39-1	69	48	1	16	172-5.1
33	Wallace, Brandon	34-4	457-13.4	47-122	.385	10-38	.263	21-36	.583	35	78	113-3.3	49-0	27	12	35	19	125-3.7
54	Chappell, John	22-0	153-7.0	11-18	.611	0-0	.000	8-8	1.000	12	18	30-1.4	23-1	4	10	9	5	30-1.4
05	Gerald, Jarod	6-0	56-9.3	1-5	.200	0-2	.000	3-3	1.000	2	7	9-1.5	5-0	10	4	0	8	5-0.8
04	Howell, Ivan	16-1	39-2.4	4-16	.250	0-8	.000	4-4	1.000	3	6	9-0.6	1-0	4	4	0	3	12-0.8
20	Everett, Sheldon	15-1	30-2.0	4-10	.400	1-3	.333	1-4	.250	0	1	1-0.1	5-0	7	2	0	2	10-0.7
13	Joneliunas, Paulius	13-0	57-4.4	3-11	.273	0-0	.000	2-5	.400	6	8	14-1.1	1-0	2	6	3	1	8-0.6
25	Land, Jon	6-0	6-1.0	1-3	.333	1-3	.333	0-0	.000	1	2	3-0.5	0-0	0	0	0	1	3-0.5
	TEAM									56	65	121-3.6	1			3		
	Total	34		846-1948	.434	226-691	.327	465-690	.674	423	801	1224-36.0	609-14	499	448	177	300	2383-70.1
	Opponents	34		752-1907	.394	201-689	.292	425-624	.681	464	793	1257-37.0	662-24	420	556	87	22	630-62.66

Statistics for SEC Games

Record: 8-8 (Home 6-3, Away 3-5, OT 2-1, TV 3-5)

				TOTAL		3-PTS				RE	BOUN	DS						
##	Player	GP-GS	MinAvg	FG-FGA	Pct	3FG-FGA	Pct	FT-FTA	Pct	Off	Def	TotAvg	PF-F0	Α	TO	Blk	Stl	Pts-Avg
31	Gonner, Josh	16-14	521-32.6	72-169	.426	29-86	.337	45-60	.750	8	26	34-2.1	32-0	31	42	1	28	218-13.6
15	Powell, Carlos	16-13	473-29.6	71-169	.420	8-33	.242	23-38	.605	29	60	89-5.6	37-1	22	33	6	17	173-10.8
55	Howell, Rolando	14-7	351-25.1	47-85	.553	0-0	.000	43-56	.768	26	57	83-5.9	41-2	16	21	17	13	137-9.8
30	Boynton, Mike	16-16	564-35.2	39-109	.358	31-93	.333	17-25	.680	6	48	54-3.4	50-3	57	31	2	20	126-7.9
32	Brown, Kerbrell	16-10	321-20.1	45-99	.455	14-35	.400	11-20	.550	25	37	62-3.9	45-3	12	18	19	11	115-7.2
34	Balkman, Renaldo	15-7	288-19.2	41-70	.586	1-8	.125	14-33	.424	32	36	68-4.5	34-0	20	25	21	15	97-6.5
01	Kelley, Tre	16-1	279-17.4	29-70	.414	10-29	.345	28-35	.800	5	15	20-1.3	20-1	35	22	0	5	96-6.0
21	Kinsey, Tarence	16-8	283-17.7	30-84	.357	6-27	.222	8-14	.571	8	18	26-1.6	24-0	16	19	1	13	74-4.6
33	Wallace, Brandon	16-2	144-9.0	17-29	.586	3-12	.250	4-6	.667	12	17	29-1.8	23-0	7	4	9	7	41-2.6
54	Chappell, John	5-0	28-5.6	3-4	.750	0-0	.000	2-2	1.000	1	3	4-0.8	6-0	0	2	1	1	8-1.6
04	Howell, Ivan	5-1	8-1.6	1-4	.250	0-3	.000	0-0	.000	2	1	3-0.6	0-0	1	1	0	1	2-0.4
20	Everett, Sheldon	5-1	7-1.4	1-3	.333	0-0	.000	0-0	.000	0	0	0-0.0	2-0	3	0	0	2	2-0.4
25	Land, Jon	3-0	3-1.0	0-1	.000	0-1	.000	0-0	.000	1	1	2-0.7	0-0	0	0	0	1	0-0.0
13	Joneliunas, Paulius	4-0	5-1.3	0-0	.000	0-0	.000	0-0	.000	1	1	2-0.5	0-0	0	1	0	0	0-0.0
	TEAM									28	32	60-3.8	0			2		
	Total	16		396-896	.442	102-327	.312	195-289	.675	184	352	536-33.5	314-10	220	221	77	134	1089-68.1
	Opponents	16		367-861	.426	103-319	.323	241-347	.695	210	366	576-36.0	298-	203	249	40	115	1078-67.4

Score By Halves

Team	1	2	ОТ	TOTAL	Away: 134,024 (8,715 avg.)
South Carolina	1083	1,271	29	2,383	Neutral: 38,160 (6,360 avg.)
Opponents	978	1,129	23	2,130	Overall: 376,044 (11,087 avg.)

Margin of Victory & Defeat

	1	2	3	4	5	6	7	8	9	10	11	12	13	14	15	16	17	18	19	20	21+
South Carolina	-	2	1	1	-	2	1	1	1	2	1	-	1	-	1	1	-	-	-	1	8
Opponents	1	-	1	1	-	-	1	-	-	1	2	-	-	-	1	2	-	-	1	-	-

Miscellaneous Statistics (all games)

CHARGES TAKEN (63): Boynton 23, Gonner 10, Powell 9, Kinsey 9, Brown 4, Howell 2, Balkman 2, Chappell 1, Everett 1, Wallace 1. **Opponents 38.**

DUNKS (71): Balkman 15, Howell 15, Powell 13, Wallace 12, Kinsey 10, Gonner 7, Brown 1, Joneliunas 1. Opponents 45.

WIN OPENING TIP (21): Brown 16, Howell 5. Opponents 13.

TECHNICAL FOULS (4): Bench (Odom) 1, Boynton 1, Howell 1, Powell 1. Opponents 6. DOUBLE-FIGURE SCORING GAMES (103): Powell 28, Gonner 19, Boynton 18, Kinsey 13, Balkman 12, Brown 10, Howell 7, Kelley 6, Wallace 3. Opponents 95.

20-POINT GAMES (9): Gonner 4, Howell 2, Boynton 1, Kinsey 1, Powell 1. **Opponents 13. 30-POINT GAMES (1):** Boynton, 1. **Opponents 1.**

LED USC IN SCORING: Powell 10, Gonner 9, Boynton 7, Howell 4, Kinsey 3, Brown 2, Balkman 1, Kelley 1.

DOUBLE-FIGURE REBOUNDING GAMES (9): Powell 3, Howell 3, Wallace 1, Brown 1, Kinsey. Opponents 13.

LED USC IN REBOUNDING: Powell 11, Brown 7, Howell 5, Wallace 5, Balkman 4, Kinsey 1, Kelley 1.

DOUBLE-FIGURE ASSIST GAMES (0): . Opponents 0.

LED USC IN ASSISTS: Boynton 18, Kelley 8, Gonner 4, Powell 4, Brown 3, Balkman 3, Wallace 2, Kinsey 1, Gerald 1, Howell 1.

FOUR-POINT PLAYS (4): Boynton 2, Brown 1, Kinsey 1. Opponents 0.

DOUBLE-DOUBLES (9): Powell 3, Howell 3, Wallace 1, Brown 1, Kinsey 1. Opponents 16.

TRIPLE-DOUBLES (0):. Opponents 0.

Attendance

2003-04 Results & Misc. Stats

2003-04 Men's Basketball Results

Record: 23-11 (Home 14-3, Away 5-6, SEC 8-8, Neutral 4-2; OT 2-1, TV 9-8)

DATE	TIME		OPPONENT		SCORE		ATTEND	HIGH POINTS	HIGH REBOUNDS
11/17/03	8:00 pm	\$	GARDNER WEBB	W	83-74		5317	(14)Kinsey, Tarence	(16)Powell, Carlos
								(14)Gonner, Josh	
11/18/03	8:00 pm	\$	IDAHO	W	76-66		4892	(21)Kinsey, Tarence	(9)Brown, Kerbrell
11/21/03	8:00 pm		NAVY	W	73-40		7923	(15)Boynton, Mike	(7)Powell, Carlos
11/24/03	9:20 PM	\$	vs SW Missouri State	W	77-64		1451	(15)Brown, Kerbrell	(8)Balkman, Renaldo
								(15)Kinsey, Tarence	
11/25/03	9:20 PM	\$	vs Richmond	W	67-61		1247	(15)Kinsey, Tarence	(12)Powell, Carlos
11/29/03	7:30 pm		CAMPBELL	W	77-48		7227	(18)Powell, Carlos	(8)Wallace, Brandon
12/03/03	7:00		at The Citadel	W	70-38		3473	(15)Balkman, Renaldo	(11)Wallace, Brandon
12/6/03	7:06 PM		at Clemson Tigers	W	76-61		9000	(23)Powell, Carlos	(6)Powell, Carlos
12/15/03	7:05 pm		at Temple		61-71	L	4308	(16)Boynton, Mike	(8)Powell, Carlos
									(8)Balkman, Renaldo
12/17/03	7:30 pm		CHAR. SOUTHERN	W	71-36		5902	(16)Powell, Carlos	(9)Wallace, Brandon
									(9)Balkman, Renaldo
12/20/03	2:00 pm		N.C. STATE	W	58-55		10411	(19)Gonner, Josh	(10)Brown, Kerbrell
12/22/03	7:30 pm		S.C. STATE	W	86-50		8027	(21)Boynton, Mike	(7)Balkman, Renaldo
	1								(7)Wallace, Brandon
12/30/03	7:30 pm		YALE	W	59-48		10052	(14)Boynton, Mike	(9)Brown, Kerbrell
1/02/04	7:30 pm		APPALACHIAN STATE		78-58		8309	(17)Powell, Carlos	(11)Powell, Carlos
01/07/04	7:30 pm	*	FLORIDA		62-65	L	15042	(18)Gonner, Josh	(7)Powell, Carlos
								(,,,	(7)Brown, Kerbrell
01/10/04	5:00 p.m.	*	at Georgia	W	84-63		10017	(18)Brown, Kerbrell	(6)Howell, Rolando
01/14/04	7:00 pm	*	at Auburn	WOT	53-51		9758	(19)Powell, Carlos	(7)Powell, Carlos
01/17/04	5:00 pm	*	TENNESSEE	W	85-64		17806	(24)Gonner, Josh	(7)Powell, Carlos
01/24/04	7:30 pm	*	LSU	W	61-55		17927	(12)Powell, Carlos	(7)Howell, Rolando
								(12)Howell, Rolando	(,,,,,,,,,,,,,,,,,,,,,,,,,,,,,,,,,,,,,,
1/28/04	7:00 pm	*	at Vanderbilt	W	57-55		12824	(17)Gonner, Josh	(8)Howell, Rolando
01/31/04	Noon	*	at Ole Miss	••	68-79	L	4848	(20)Gonner, Josh	(7)Boynton, Mike
02/04/04	7:30 pm	*	ALABAMA	WOT	90-82		16227	(22)Gonner, Josh	(8)Balkman, Renaldo
02/07/04	1:00 pm	*	at Kentucky		64-65	I I	23244	(12)Boynton, Mike	(7)Powell, Carlos
								(12)Powell, Carlos	(1), 1111, 111
02/11/04	7:30 pm	*	MISSISSIPPI STATE		75-79	LOT	17792	(24)Howell, Rolando	(11)Howell, Rolando
02/14/04	7:30 pm	*	VANDERBILT	W	82-75		16092	(17)Howell, Rolando	(12)Howell, Rolando
02/21/04	2 p.m.	*	at Arkansas		66-82	L	17812	(18)Kelley, Tre	(6)Brown, Kerbrell
2/25/04	7:07 p.m.	*	at Florida		58-69		10975	(22)Howell, Rolando	(10)Howell, Rolando
02/28/04	7:30 pm	*	GEORGIA	W	63-47	_	17814	(22)Gonner, Josh	(7)Balkman, Renaldo
03/03/04	8:00 pm	*	KENTUCKY	••	65-84	I I	18000	(15)Powell, Carlos	(9)Powell, Carlos
03/06/04	1:00 p.m.	*	at Tennessee		56-63		12848	(13)Gonner, Josh	(7)Brown, Kerbrell
03/11/04	3:15 pm	+	vs Arkansas	W	91-81	-	12545	(32)Boynton, Mike	(11)Kinsey, Tarence
03/12/04	3:30 pm	+	vs LSU	Ŵ	85-64		20203	(18)Boynton, Mike	(7)Powell, Carlos
03/13/04	1:00 pm	+	vs Kentucky	-	63-78	L	21441	(17)Gonner, Josh	(6)Brown, Kerbrell
3/19/04	11:30 a.m.	#	vs Memphis		43-59		15260	(11)Powell, Carlos	(7)Kelley, Tre
				game +				a, Ga.); # - NCAA Tournament	
	+		,						· · · · · ·

South Carolina vs. The Southeastern Conference (All Records are South Carolina vs. Opponent)

SEC Team	Series	2003-04*	Last 5	Last 10	Home	Road	In SEC	Tourneys	0Т	
Alabama	UA, 17-9	USC, 90-82 (OT)	2-3	5-5	6-5	3-12	8-11	2-4	1-1	
Arkansas	UA, 10-5	Tie, 1-1	3-2	4-6	2-4	2-6	4-10	1-1	0-0	
Auburn	AU, 15-10	USC, 53-51 (OT)	1-4	3-7	5-6	5-9	3-12	1-2	1-1	
Florida	UF, 27-17	UF, 2-0	0-5	0-10	10-14	8-12	8-20	2-1	0-0	
Georgia	Tie, 41-41	USC, 2-0	4-1	7-3	24-13	17-28	14-13	2-3	2-2	
Kentucky	UK, 34-5	UK, 3-0	0-5	0-10	3-13	2-20	4-25	1-4	1-0	
Louisiana State	USC, 10-6	USC, 2-0	4-1	9-1	5-3	5-3	9-6	4-0	0-0	
Mississippi	UM, 10-9	UM, 68-79	1-4	3-7	5-1	4-8	8-9	4-2	0-0	
Mississippi State	MSU, 9-5	MS, 75-79 (OT)	1-4	4-6	3-4	2-5	5-9	1-0	0-0	
Tennessee	UT, 22-20	Tie, 1-1	3-2	4-6	12-6	8-16	16-12	1-1	2-1	
Vanderbilt	USC, 19-15	USC, 2-0	5-0	9-1	10-5	9-10	17-10	2-1	2-1	
(* If two or more gan	(* If two or more games were played in the 2003-04 season, the season series is shown here)									

192

South Carolina

Team Highs

POINTS 91	
FIELD GOALS MADE35	
FIELD GOAL ATTEMPTS73	at Temple (
FIELD GOAL %636 (35-55)	vs Tenness
3 PT FIELD GOALS MADE14	vs Alabama
3 PT FG ATTEMPTS 35	at Temple (
3 PT FG % 647 (11-17)	vs Tenness
FREE THROWS MADE	vs Arkanss
FREE THROW ATTEMPTS50	vs Arkansa
FREE THROW %1.000 (11-11)	at Vanderb
REBOUNDS	
ASSISTS 25	
STEALS 20	
BLOCKED SHOTS12	vs Campbe
TURNOVERS19	vs Vanderb
19	
19	vs Campbe
FOULS	vs Mississi

as (03/11/04) see (01/17/04) (12/15/03) see (01/17/04) na (02/04/04) (12/15/03) see (01/17/04) s (03/11/04) as (03/11/04) bilt (1/28/04) chian State (1/02/04) see (01/17/04) aval Academy (11/21/03) ell (11/29/03) bilt (02/14/04) Bulldogs (01/10/04) ell (11/29/03) sippi State (02/11/04)

Team Lows

Team Superlatives

POINTS 43	vs Memphis (3/19/04)
FIELD GOALS MADE15	vs Memphis (3/19/04)
FIELD GOAL ATTEMPTS42	
FIELD GOAL %	vs Yale (12/30/03)
3 PT FIELD GOALS MADE1	vs LSU (01/24/04)
3 PT FG ATTEMPTS11	vs Appalachian State (1/02/04)
3 PT FG % 043 (1-23)	vs LSU (01/24/04)
FREE THROWS MADE2	at Temple (12/15/03)
2	at Auburn (01-14-04)
FREE THROW ATTEMPTS7	at Auburn (01-14-04)
	vs Tennessee (01/17/04)
FREE THROW %200 (2-10)	at Temple (12/15/03)
REBOUNDS24	at Tennessee (03/06/04)
ASSISTS	at Kentucky (02/07/04)
STEALS	vs Tennessee (01/17/04)
4	at Florida (2/25/04)
4	vs Arkanss (03/11/04)
4	vs Kentucky (03/13/04)
BLOCKED SHOTS0	at Temple (12/15/03)
TURNOVERS5	vs Yale (12/30/03)
FOULS9	vs Charleston Southern (12/17/03)

Opponents

Team Highs

POINTS	vs Kentucky (03/03/04)
FIELD GOALS MADE31	
FIELD GOAL ATTEMPTS74	
FIELD GOAL %550 (22-40)	at Tennessee (03/06/04)
3 PT FIELD GOALS MADE16	vs Alabama (02/04/04)
3 PT FG ATTEMPTS31	vs Alabama (02/04/04)
3 PT FG % 600 (9-15)	vs Idaho (11/18/03)
FREE THROWS MADE26	vs Arkansas (03/11/04)
FREE THROW ATTEMPTS34	vs Mississippi State (02/11/04)
FREE THROW %	at Arkansas (02/21/04)
REBOUNDS50	
50	vs Gardner Webb (11/17/03)
ASSISTS21	
STEALS11	
BLOCKED SHOTS8	at Auburn (01/14/04)
TURNOVERS	
FOULS	vs Arkansas (03/11/04)

Team Lows

POINTS	vs Charleston Southern (12/17/03)
FIELD GOALS MADE14	
FIELD GOAL ATTEMPTS40	
40	
FIELD GOAL %227 (15-66)	at The Citadel (12/03/03)
3 PT FIELD GOALS MADE1	at The Citadel (12/03/03)
3 PT FG ATTEMPTS12	vs U.S. Naval Academy (11/21/03)
	at Tennessee (03/06/04)
3 PT FG % 040 (1-25)	at The Citadel (12/03/03)
FREE THROWS MADE2	
FREE THROW ATTEMPTS5	
5	
FREE THROW %	vs N.C. State (12/20/03)
REBOUNDS 23	at Georgia Bulldogs (01/10/04)
ASSISTS 6	vs Arkansas (03/11/04)
STEALS	at The Citadel (12/03/03)
	vs N.C. State (12/20/03)
	vs Yale (12/30/03)
BLOCKED SHOTS0	
0	()
TURNOVERS7	
FOULS9	vs LSU (03/12/04)

 \ge

Individual Superlatives

>

POINTS	
FIELD GOALS MADE	
FIELD GOAL ATT	
FG PCT (min 5 made)	
3 PT FG MADE	
3 PT FG ATTEMPTS	
3-PT FG PCT (min 2 made)	
	1.000 (2-2)
FREE THROWS MADE	
FREE THROW ATT	
FREE THROW PCT (min 6 made)	
	1.000 (6-6)
REBOUNDS	
ASSISTS	8
STEALS	6
BLOCKED SHOTS	5
TURNOVERS	6
	6
FOULS	

South Carolina

Boynton, Mike Gonner, Josh Gonner, Josh Balkman, Renaldo Boynton, Mike Gonner, Josh Brown, Kerbrell Gonner, Josh Brown, Kerbrell Boynton, Mike Boynton, Mike Boynton, Mike Howell, Rolando Balkman, Renaldo Boynton, Mike Kinsey, Tarence Powell, Carlos Boynton, Mike Powell, Carlos Balkman, Renaldo Powell, Carlos Balkman, Renaldo Boynton, Mike Kinsey, Tarence 14 times Opponents Justin Reed Todd Abernethy

Justin Reed

Justin Reed

Freije, Matt

Hawkins, David

Crump, Brandon

Powell, Rashaad

Todd Abernethy

Todd Abernethy

Shelton, Earnest

Johnson, Tommy

Gerald Fitch

Daniels, Chris

Daniels, Chris

Cliff Hawkins

Davis, Kyle

24 times

Charles, Jeff

Hawkins, David

20 times Vincent, Branden

Bender, Brian

vs tennessee	(01/17/04)
vs Florida	(01/07/04)
at Kentucky	(02/07/04)
vs LSU	(03/12/04)
vs Florida	(01/07/04)
at Georgia	(01/10/04)
vs N.C. State	(12/20/03)
vs Tennessee	(01/17/04)
vs Arkansas	(03/11/04)
vs Arkansas	(03/11/04)
vs South Carolina State	(12/22/03)
at Vanderbilt	(1/28/04)
vs South Carolina State	(12/22/03)
at Clemson	(12/6/03)
at Clemson	(12/6/03)
vs Gardner Webb	(11/17/03)
vs Florida	(01/07/04)
at Clemson	(12/6/03)
vs Mississippi State	(02/11/04)
vs Richmond	(11/25/03)
vs Memphis	(3/19/04)
at Arkansas	(02-21-04)
at Clemson	(12/6/03)
S	
at Ole Miss	(01/31/04)
vs Memphis	(3/19/04)
at Ole Miss	(01/31/04)
at Ole Miss	(01/31/04)
at Vanderbilt	(1/28/04)
at Temple vs Gardner Webb	(12/15/03)
	(11/17/03)
at Tennessee vs Idaho	(03/06/04)
	(11/18/03)
vs Memphis	(3/19/04)
vs Memphis	(3/19/04) (02/04/04)
vs Alabama	
vs Southwest Missouri S	(=
vs Kentucky	(03/03/04)
at Georgia	(01/10/04)
at Georgia	(01/10/04)
ve Mississippi State	(00/11/04)
vs Mississippi State	(02/11/04)
vs Kentucky	(03/03/04)

at Temple

at Auburn

vs Navy

vs Arkansas

vs Tennessee

(03/11/04)

(01/17/04)

(12/15/03)

(01/14/04)

(11/21/03)

	C
POINTS	
FIELD GOALS MADE	
FIELD GOAL ATT	
FIELD GOAL PCT (min 5 made)	
3 PT FG MADE	
3 PT FG ATTEMPTS	12
3-PT FG PCT (min 4 made) FREE THROWS MADE	
FREE THROWS MADE	
FREE THROW PCT	
REBOUNDS	
ASSISTS	
STEALS	
BLOCKED SHOTS	
TURNOVERS	
FOULS	5

Game-by-Game Team Statistics

Onnonont	Data 1			TOTAL	3-POI		Det	FT FT 4		UNDS	Def	Tot Ave	DE		то	D 11-	сч	Die Arre
Opponent SOUTH CAROLINA	Date S	800000 74	۱۸/	FG-FGA 26-71	Pct. .366	3FG-FGA 12-26	Pct. .462	FT-FTA 19-32	Pct. .594	0ff 19	Def 30	Tot-Avg. 49-49.0	PF 18	A 21	TO 14	Blk 6	Stl 13	Pts-Avg 83-83.0
GARDNER WEBB	11/17/03	00-74	vv	31-74	.419	5-26	.192	7-11	.636	17	33	49-49.0 50-50.0	23	21	20	1	9	74-74.0
SOUTH CAROLINA	11/18/03	76-66	W	29-68	.426	7-19	.368	11-18	.611	10	26	36-42.5	17	13	11	5	10	76-79.5
DAHO				21-56	.375	9-15	.600	15-19	.789	10	31	41-45.5	20	14	21	1	4	66-70.0
South Carolina	11/21/03	73-40	W	27-60	.450	6-22	.273	13-19	.684	14	23	37-40.7	12	16	16	9	20	73-77.3
VAVY	11/01/00			16-51	.314	5-12	.417	3-5	.600	14	23	37-42.7	21	9	30	3	11	40-60.0
South Carolina	11/24/03	//-64	VV	28-55	.509	10-20	.500	11-19 13-25	.579	13 22	22 18	35-39.2	23	20	9 12	4 2	5 6	77-77.2
s Southwest Missouri State South Carolina	11/25/03	67-61	\M/	22-59 22-59	.373 .373	7-23 8-24	.304 .333	15-25	.520 .714	13	26	40-42.0 39-39.2	21 18	12 13	12	6	8	64-61.0 67-75.2
s Richmond	11/23/03	07-01	vv	20-59	.339	4-16	.250	17-22	.773	17	20	44-42.4	21	15	16	2	7	61-61.0
SOUTH CAROLINA	11/29/03	77-48	W	31-67	.463	3-16	.188	12-16	.750	14	30	44-40.0	15	18	19	12	14	77-75.5
CAMPBELL				21-65	.323	4-21	.190	2-5	.400	14	25	39-41.8	20	9	22	0	8	48-58.8
South Carolina	12/03/03	70-38	W	26-60	.433	6-18	.333	12-21	.571	15	34	49-41.3	13	13	14	10	11	70-74.7
at The Citadel				15-66	.227	1-25	.040	7-13	.538	21	23	44-42.1	18	8	21	5	3	38-55.9
South Carolina	12/6/03	76-61	W	23-55	.418	7-21	.333	23-26	.885	13	15	28-39.6	21	16	15	1	17	76-74.9
at Clemson Tigers	10/15/00	61 71		18-46	.391	4-17	.235	21-25	.840	15	20	35-41.2	24	10	27	2	6	61-56.5
South Carolina at Temple	12/15/03	01-71	L	26-73 23-52	.356 .442	7-35 7-18	.200 .389	2-10 18-26	.200 .692	24 13	21 28	45-40.2 41-41.2	20 16	18 13	12 15	0 4	8 8	61-73.3 71-58.1
SOUTH CAROLINA	12/17/03	71-36	W	23-52	.442	8-16	.509	15-20	.652	11	20	37-39.9	9	16	14	7	15	71-30.
CHARLESTON SOUTHERN	12/11/00	11 00		15-51	.294	2-15	.133	4-6	.667	9	26	35-40.6	21	9	23	2	8	36-55.9
SOUTH CAROLINA	12/20/03	58-55	W	20-56	.357	4-14	.286	14-19	.737	10	23	33-39.3	16	11	9	3	5	58-71.
I.C. STATE				23-51	.451	6-21	.286	3-8	.375	8	29	37-40.3	20	14	16	2	3	55-55.
South Carolina	12/22/03	86-50	W	26-56	.464	9-24	.375	25-31	.806	13	33	46-39.8	17	18	17	7	8	86-72.
SOUTH CAROLINA STATE	10.00.00	50.15	141	19-69	.275	2-24	.083	10-14	.714	18	18	36-39.9	22	8	17	5	9	50-55.
SOUTH CAROLINA	12-30-03			18-54	.333	5-24	.208	18-26	.692	11	25	36-39.5	10	13	5	8	7	59-71.
ALE	12-30-03	59-48	VV	20-57	.351	5-18 3-11	.278 .273	3-6 11-24	.500	13 17	28 33	41-40.0	19	13	14	4 11	3 6	48-54. 78-72.
South Carolina Appalachian state				32-65 22-64	.492 .344	5-21	.273	9-19	.458 .474	13	33 23	50-40.3 36-39.7	15 22	22 9	14 14	4	9	58-55.
SOUTH CAROLINA	01/07/04	62-65	1	24-63	.381	5-29	.172	9-14	.643	12	21	33-39.8	16	13	9	5	7	62-71.0
LORIDA	01/01/01	02 00	-	24-56	.429	6-22	.273	11-12	.917	11	30	41-39.8	19	12	17	2	7	65-55.
South Carolina	01/10/04	84-63	W	30-55	.545	8-22	.364	16-25	.640	17	23	40-39.8	19	23	19	2	12	84-72.
t Georgia Bulldogs				19-48	.396	3-17	.176	22-26	.846	9	14	23-38.8	22	12	17	3	10	63-56.
South Carolina	01-14-04	53-51	Wot	24-65	.369	3-20	.150	2-7	.286	17	27	44-40.1	18	12	13	9	9	53-71.
t Auburn				16-63	.254	4-20	.200	15-22	.682	24	26	50-39.4	12	12	16	8	9	51-55.
SOUTH CAROLINNA	01/17/04	85-64	W	35-55	.636	11-17	.647	4-7	.571	5	26	31-39.6	19	25	11	5	4	85-72.0
Fennessee South Carolina	01/24/04	61 55	۱۸/	23-52 21-55	.442 .382	6-14 1-23	.429 .043	12-20 18-29	.600 .621	10 13	17 16	27-38.7 29-39.0	13 22	7 12	13 9	1	6 14	64-56. 61-71.4
_SU	01/24/04	01-55	vv	18-46	.302	4-19	.043	15-29	.682	15	25	40-38.8	24	8	23	3	6	55-56.
South Carolina	1/28/04	57-55	W	21-55	.382	4-18	.222	11-11		10	26	36-38.8	20	13	17	5	11	57-70.
at Vanderbilt	.,			17-48	.354	5-21	.238	16-25	.640	11	24	35-38.6	17	9	17	2	7	55-56.
South Carolina	01/31/04	68-79	L	20-50	.400	5-17	.294	23-29	.793	5	23	28-38.3	26	12	15	5	11	68-70.
t Ole Miss	01/31/04			26-56	.464	4-19	.211	23-30	.767	12	25	37-38.5	22	14	16	1	7	79-57.
South Carolina	02/04/04	90-82	Wot	32-57	.561	14-25	.560	12-17	.706	9	22	31-38.0	19	16	12	5	5	90-71.
LABAMA	00.07.04	04.05		28-60	.467	16-31	.516	10-18	.556	15	18	33-38.3	22	15	16	0	4	82-58.
at South Carolina	02.07.04	64-65	L	26-56 24-58	.464 .414	6-17 3-16	.353 .188	6-11 14-17	.545 .824	9 17	17 24	26-37.5 41-38.4	16 13	3 9	10 12	6 3	7 4	64-71. 65-58.
at Kentucky SOUTH CAROLINA	02/11/04	75-79	Lot	26-58	.414	8-24	.333	15-28	.536	10	30	40-37.6	28	13	15	10	4	75-71.
AISSISSIPPI STATE	02/11/04	10 10	LUI	28-68	.412	7-24	.292	16-34	.330	21	28	49-38.8	20	10	10	1	8	79-59.
SOUTH CAROLINA	02/14/04	82-75	W	27-58	.466	8-17	.471	20-25	.800	11	29	40-37.7	18	15	19	8	10	82-71.
ANDERBILT				27-63	.429	10-26	.385	11-17	.647	12	23	35-38.7	22	18	17	1	10	75-60.
South Carolina	02-21-04	66-82	L	23-57	.404	9-21	.429	11-17	.647	14	16	30-37.4	20	14	18	3	8	66-71.
t Arkansas	0/00 /00			27-55	.491	6-20	.300	22-24	.917	14	25	39-38.7	17	18	18	4	8	82-61.
South Carolina	2/25/04	58-69	L	22-55	.400	5-19	.263	9-17	.529	19	20	39-37.4	18	15	13	2	4	58-71.
It Florida SOUTH CAROLINA	02/20/04	62 47	14/	23-48	.479	6-21	.286	17-21	.810	9	21	30-38.4	17	15	7	1	7 7	69-61.
GEORGIA	02/28/04	63-47	vv	23-43 14-40	.535 .350	3-12 5-15	.250 .333	14-24 14-21	.583 .667	6 7	25 20	31-37.2 27-38.0	22 24	11 9	10 14	5 3	7 5	63-70. 47-60.
SOUTH CAROLINA	03/03/04	65-84		23-63	.365	7-27	.259	12-14	.857	15	19	34-37.1	16	13	18	4	13	65-70.
ENTUCKY	30/00/04	00 04	-	23-03 31-60	.505	13-22	.239	9-19	.037	15	25	40-38.0	17	19	19	6	10	84-61.
South Carolina	03/06/04	56-63	L	19-51	.373	5-19	.263	13-14	.929	12	12	24-36.7	17	10	13	1	5	56-70.
t Tennessee	03/06/04			22-40	.550	5-12	.417	14-19	.737	8	21	29-37.7	17	16	17	1	7	63-61
OUTH CAROLINA (SECs)	03.11.04	91-81	W	22-50	.440	8-20	.400	39-50	.780	19	17	36-36.6	24	12	11	4	4	91-70.
IS ARKANSAS				24-59	.407	7-23	.304	26-31	.839	18	16	34-37.6	35	6	13	3	3	81-62.
South Carolina (Secs)	03.12.04	85-64	W	34-58	.586	12-21	.571	5-10	.500	9	26	35-36.6	17	18	10	2	6	85-71.
IS LSU	00 10 01	00 -0	,	22-50	.440	8-25	.320	12-22	.545	8	18	26-37.2	9	12	9	2	4	64-62.
SOUTH CAROLINA (SECs)	03.13.04	63-78	L	21-49	.429	7-20	.350	14-20	.700	10	18	28-36.3	16	12	14	1	4	63-70.
S. KENTUCKY	2/10/04	12 50	1	30-58	.517	8-23	.348	10-13	.769	10	19	29-37.0	17	19	8 12	1	7	78-62.
SOUTH CAROLINA /s Memphis	3/19/04	43-59	L	15-42 23-59	.357 .390	2-13 9-27	.154 .333	11-16 4-7	.688 .571	4 14	21 22	25-36.0 36-37.0	14 15	9 16	12 9	4 4	5 3	43-70. 59-62.
South Carolina				23-59 846-1948				4-7		423		1224-36.0	609	499	448	177		2383-70.
				0.0 10-10				100 000		.20			000	.55			000	



EVIEW



South Carolina 83 Gardner Webb 74 Nov. 17, 2003 Columbia, S.C. The Colonial Center (5,317)

Carlos Powell started off this season just like last season, collecting a double-double (12 points, career-high 16 rebounds) as South Carolina beat Gardner-Webb 83-74 in the first round of the Guardians Classic. It was the firstever meeting between the two programs.

Down 42-36 at the half, USC came back to win the game against a Gardner Webb team that will be playing Division I for just the second year this season. USC was just 1-13 when trailing at the half last season. Mike Boynton's 3pointer with 5:33 left in the second half gave South Carolina the lead for good. South Carolina hit 12 of 26 three-pointers, including eight of 15 in the second half. Gardner-Webb was just 4-of-24 from the three point line.

Doing something they never did last year, USC had six in double-figures, including Tarence Kinsey, who had 14 points and nine rebounds. Also scoring in double figures were Tre Kelley (11), Josh Gonner (14), Kerbrell Brown (11), Boynton (11) and Powell (12).

.....

Gardner Webb	FG-A 3	G-A FT-A	RB	PF	PTS	AS	TO	BS	ST	MIN
Bender f	8-19 3	-10 2-2	8	1	21	3	2	0	0	34
Brendan f	4-6 (0-0 2-3	10	2	10	4	1	0	2	24
Shivers c	3-5 ()-0 2-2	4	2	8	0	1	0	0	23
Manning g	2-11 (0-5 0-1	8	5	4	7	5	0	1	30
Wiggins g	3-8 1	1-3 1-2	3	5	8	3	4	0	3	23
Chiles	0-5 0	0-5 0-0	1	2	0	0	0	0	1	16
Conn	7-12 (0-0 0-0	7	2	14	0	1	0	0	18
Noonan	0-1 0	0-1 0-0	0	1	0	2	0	0	0	11
Anderson	1-3 (0-1 0-0	1	0	2	1	2	1	0	3
Pait	0-0 0	0-0 0-0	0	0	0	0	1	0	1	3
Gash, Chris	3-4 1	1-1 0-1	3	3	7	1	3	0	1	15
TEAM		5								
Totals	31-74 5	-26 7-11	50	23	74	21	20	1	9	200
TOTAL FG% 1s 3-Pt. FG% 1st F Throw % 1s DEADBALL RE	Half: 2-1: t Half: 4-	2 16.7% 6 66.7%	2n	d Ha	lf: 13- lf: 3-1 lf: 3-5	4 21.	4%	Ga	me:	41.9% 19.2% 63.6%
South Carolina	FG-A 3	G-A FT-A	RB	PF	PTS	AS	то	BS	ST	MIN
Powell f	4-18 1	1-3 3-7	16	4	12	1	0	1	2	33
Brown f	4-9 1	1-5 2-3	8	3	11	5	2	1	2	27
Kinsey g	3-11 (0-2 8-10	9	0	14	4	2	1	2	27
Boynton g	3-6 3	3-4 2-4	3	4	11	3	1	0	2	29
Gonner g	5-10 4	4-5 0-0	3	3	14	3	5	0	1	33
Kelley	4-6 3	3-4 0-1	1	2	11	3	1	0	1	17
Gerald	0-1 (0-1 0-0	1	1	0	0	1	0	0	3
Wallace	3-7 (0-1 2-3	2	0	8	0	0	1	1	10
Balkman	0-3 (0-1 0-2	3	1	0	1	2	2	2	11
Chappell	0-0 0	0-0 2-2	1	0	2	1	0	0	0	10
TEAM	00 7440		2	40		~		~	40	000
Totals	26-7112	2-2619-32	49	18	83	21	14	6	13	200
TOTAL FG% 1s 3-Pt. FG% 1st F Throw % 1st DEADBALL REI	Half: 4-1 Half: 8-1	1 36.4% 16 50.0%	2n	d Ha	lf: 14 lf: 8-1 lf: 11	5 53.	3%	Gai	me:	36.6% 46.2% 59.4%
Score by Perio Gardner Webb South Carolina		1st 2nd 42 32 36 47	Total 74 83							
Officials: Larry Webb-None. So							chnic	al foi	ıls:	Gardner

Guardians Classic - Opening Round, Game 2



South Carolina 76 Idaho 66 Nov. 18, 2003 Columbia, S.C. The Colonial Center (4,892)

Playing Idaho for just the second time, USC came away with a 76-66 win to advance to the semi-finals of the Guardians Classic in Kansas City, Mo. Sophomore Tarence Kinsey had a career night as he scored a career-high 21 points with seven rebounds. Junior Carlos Powell added 19 points and six rebounds in the game that pushed USC to 2-0.

For his efforts Kinsey was named the South Carolina Regional MVP.

The Gamecocks (2-0) led almost the entire game, with the exception of the Vandals' 1-0 lead early.

South Carolina's 3-point shooting cooled off against the Vandals - the Gamecocks were 7-of-19 (36.8 percent) compared to 12-of-26 in the opener. But they forced 21 turnovers with 10 steals.

Kerbrell Brown, coming back from off-season knee surgery, scored in double figures the second straight night with 13 points and led USC with nine rebounds. South Carolina shot 42.6 percent (29-of-68), while holding ldaho to 37.5 percent shooting (21-of-56).

Idaho Powell	f	3G-A 5-5	0-0	RB 4-5	PF 4	PTS 3	14	TO 1	BS 2	ST 0	MIN 2	28
Hayes Davis	f f	2-8 2-7	0-0 0-0	1-2 3-3	5 4	3 0	5 7	0 2	3 1	0 0	0 1	24 25
Jones	g	0-7	0-2	0-0	4	3	0	5	3	0	0	28
Shepard	g	3-10	2-4	4-5	5	4	12	2	4	1	1	19
White		0-0	0-0	0-0	1	2	0	3	1	0	0	7
Lyons		0-2	0-0	0-0	5	0	0	0	1	0	0	16
Williams		6-10	4-6	0-0	5	1	16	1	2	0	0	26
Kahrimano	ovic	3-5	3-3	3-4	2	4	12	0	2	0	0	16
Tinnon		0-2	0-0	0-0	2	0	0	0	2	0	0	11
TEAM				4								
Totals		21-56	9-15	15-19	41	20	66	14	21	1	4	200
TOTAL FG	% 1st	Half:	9-24 3	37.5%	2nd	Half:	12-3	32 37.	5%	Gan	1e: 37	7.5%
3-Pt. FG%	s 1st	Half:	6-8 75	5.0%	2nd	Half:	3-7	42.9%	6	Gan	1e: 60	0.0%
F Throw 9	% 1st	Half:	7-8 87	7.5%	2nd	Half:	8-11	72.7	%	Gan	1e: 78	3.9%
DEADBAL	L REB	OUND	S: 1, 2									
South Ca	rolina	FG-A	3G-A	FT-A	RB	PF	PTS	AS	то	BS	ST	MIN
Powell	f	8-14	2-4	1-1	6	2	19	1	2	1	0	35
Kinsey	f	7-12	2-3	5-7	7	4	21	1	1	0	1	29
Brown	f	6-13	1-4	0-0	9	1	13	1	2	3	2	34
Boynton	g	1-4	1-4	5-8	3	3	8	4	2	0	2	33
Gonner	g	3-10	1-2	0-0	3	2	7	2	2	0	3	30
Kelley		3-9	0-2	0-2	1	1	6	2	1	0	0	21
Joneliunas	5	0-1	0-0	0-0	1	0	0	0	0	0	0	3
Everett		0-0	0-0	0-0	0	0	0	0	0	0	0	1
Wallace		0-1	0-0	0-0	0	3	0	0	0	0	0	5
Balkman		1-4	0-0	0-0	2	1	2	1	0	0	2	7
Chappell		0-0	0-0	0-0	1	0	0	1	0	1	0	2
TEAM				3				1				
Totals		29-68	7-19	11-18	36	17	76	13	11	5	10	200
TOTAL FG	% 1st	Half:	13-33	39.4	% 2n d	1 Half	: 16-	35 45	.7%	Gan	1e: 42	2.6%
3-Pt. FG%	i 1st	Half:	4-123	3.3%	2nd	Half:	3-7	42.9%	6	Gan	1e: 36	6.8%
F Throw 9	% 1st	Half:	2-5 40).0%	2nd	Half:	9-13	3 69.2	%	Gan	1e: 61	1.1%
DEADBAL	L REB	OUND	S: 4, 1									
Score by	Period	ls	1st	2nd								
Idaho			31	35	66							
South Car	olina		32	44	76							
Officials:								mes 1	Techr	ical	fouls	: Idaho-

Officials: Duke Edsall, Keith Maxwell, William Humes Technical fouls: Idaho-None. South Carolina-None. Attendance: 4892

Guardians Classic - Regional Final



South Carolina 73 Navy 40 Nov. 21, 2003 Columbia, S.C. The Colonial Center (7,923)

Forcing a school-record 30 turnovers and tying another school record with 20 steals of its own, USC defeated Navy 73-40 to move to 3-0. It was the two school's second meeting (first: Navy won 43-22 2/14/25).

South Carolina held an opponent to the fewest points since falling to Maryland 31-30 in overtime in 1971. Eight of the 13 Gamecocks who saw playing time had at least one steal.

Senior Mike Boynton led all scorers with 15 points. Sophomore Tarence Kinsey continued his fine play as he had 14 points and five rebounds. Kinsey scored just 43 points all of last season and this season has already scored 49.

The Gamecocks saw three other players score in double figures: Carlos Powell had 11, Josh Gonner had 10 and Renaldo Balkman scored in double figures for the first time in his career with 10.

The Midshipmen were trailing 15-13 with just under 14 minutes to go in the first half when things went south. USC led 36-22 at the half. Navy only scored 18 points in the entire second half. All told, USC scored 40 of its 73 points off turnovers.

Navy Green Fannin Hooper Ofori Charles Fernandez Mathews Rhoiney White Higgins Baldwin Mergerson TEAM	f g g	2-5 1-9 1-7 3-9 6-9 0-1 0-1 0-1 0-0 0-2 1-1 1-3 1-4	3G-A 0-0 1-4 2-4 1-2 0-1 0-0 0-0 0-0 1-1 0-0 0-0	0-0 1-2 0-0 2-2 0-0 0-0 0-0 0-0 0-1 0-0 0-0 0-0	7 4 7 2 8 0 2 0 0 1 1 1 4	PF 1 3 4 2 1 3 2 0 0 0 4 1	PTS 4 3 10 13 0 0 0 0 3 2 2	AS 3 1 0 2 1 0 1 0 0 0 0 0	TO 2 3 4 11 1 0 0 2 2 1	BS 2 0 0 1 0 0 0 0 0 0 0 0 0 0 0 0 0 0 0 0	1 3 0 1 4 0 0 0 0 0	MIN 28 27 29 23 35 17 14 2 3 3 9 10
Totals		16-51	5-12	3-5	37	21	40	9	30	3	11	200
TOTAL FG% 3-Pt. FG% F Throw % DEADBALL	1si 1si	Half: Half:	2-4 50 2-2 10).0%	2nd	Half	7-27 3-8 1-3	37.5%	Ď		e: 31 e: 41 e: 60	.7%
South Caro	lina	FG-A	3G-A	FT-A	RB	PF	PTS	AS	то	BS	ST	MIN
Powell	f	4-7	1-1	2-2	7	1	11	1	2	0	0	27
Kinsey	f	5-12	1-3	3-4	5	2	14	1	2	2	5	24
Brown	f	0-2	0-0	0-0	4	1	0	1	2	2	2	17
Boynton	g	4-7	4-7	3-6	1	1	15	3	1	0	2	27
Gonner	g	4-11	0-6	2-2	3	0	10	1	1	0	3	27
Kelley		3-6	0-2	1-1	1	1	7	2	2	0	2	16
Howell		1-1	0-0	0-0	0	0	2	1	0	0	1	3
Gerald		0-0	0-0	0-0	1	0	0	3	1	0	4	11
Joneliunas		0-0	0-0	0-1	2	1	0	0	1	0	0	6
Everett		1-2	0-1	0-0	0	0	2	1	0	0	0	3
Wallace		1-5	0-1	0-0	2	2	2	2	2	3	1	20
Balkman		4-7	0-1	2-3	3	2	10	0	2	2	0	12
Chappell		0-0	0-0	0-0	2	1	0	0	0	0	0	7
TEAM					6							
Totals		27-60	6-22	13-19	37	12	73	16	16	9	20	200
TOTAL FG% 3-Pt. FG% F Throw % DEADBALL	1si 1si	Half: Half:	3-12 2 9-13 6	25.0%	2nd	Half	: 3-10	30.0	%	Gam Gam Gam		7.3%
Score by Pe U.S. Naval A			1st 22	2nd [•] 18	Total 40							

U.S. Naval Academy 22 18 40 South Carolina 36 37 73

Officials: Tom Lopes, Jeff Nichols, Tim Clougherty Technical fouls: U.S. Naval Academy-None. South Carolina-None. Attendance: 7923

UNIVERSITY OF SOUTH CAROLINA



Playing Southwest Missouri State for the first time, USC defeated the Bears 77-64 to advance to the finals of the Guardians Classic in Kansas City. Scoring 15 points each, Kerbrell Brown and Tarence Kinsey paced the Gamecocks offense.

Josh Gonner and Mike Boynton scored 13 points each, and Carlos Powell had 11. Freshman Renaldo Balkman came off the bench to score nine points and grab a team-high eight rebounds.

Hitting just 2 of 11 three-point shots in the first half, USC went 8 of 11 in the second half (73 percent).

USC	FG-A	3G-A	FT-A	RB	PF	PTS	AS	то	BS	ST	MIN	
Powell	f	5-9	1-3	0-2	7	1	11	0	0	1	0	33
Brown	f	5-11	0-2	5-7	7	5	15	2	0	1	1	28
Kinsey	g	6-9	2-4	1-3	3	3	15	2	3	0	0	29
Boynton	g	4-5	4-5	2-2	0	3	14	7	2	0	2	33
Gonner	g	5-10	2-5	1-2	3	3	13	6	1	0	2	27
Kelley		0-4	0-0	0-0	2	1	0	0	1	0	0	6
Howell		0-0	0-0	0-0	0	0	0	0	0	0	0	0+
Gerald		0-0	0-0	0-0	1	0	0	0	0	0	0	3
Wallace		0-1	0-0	0-0	2	3	0	2	0	0	0	14
Balkman		3-6	1-1	2-3	8	3	9	1	2	2	0	23
Chappell		0-0	0-0	0-0	0	1	0	0	0	0	0	4
TEAM					2							
Totals		28-55	10-20	11-19	9 35	23	77	20	9	4	5	200
3-Pt. FG%	TOTAL FG%1st Half: 12-27 44.4% 2nd Half: 16-28 57.1% Game: 50.9% 3-Pt. FG%1st Half: 2-9 22.2% 2nd Half: 8-11 72.7% Game: 50.0% F Throw %ist Half: 3-75.7% 2nd Half: 8-11 72.7% Game: 57.9%											
DEADBAL	L REB	OUND	S: 3									
SMS	FG-A	3G-A	FT-A	RB	PF	PTS	AS	то	BS	ST	MIN	
MACLIN	f	3-6	0-0	1-4	5	2	7	0	1	1	0	18
JOHNSON	l f	7-17	5-12	6-8	3	5	25	0	2	0	1	35
RANDLE	f	6-7	0-0	3-4	11	1	15	1	0	1	1	30

Score by Pe	orior	de	1et	2nd T	lotol							
3-Pt. FG%1 F Throw % DEADBALL	1st I	Half: 5-	8 62.					11 36. 17 47.				30.4% 52.0%
TOTAL FG%								-28 39				37.3%
Totals		22-59	7-23	13-25	40	21	64	12	12	2	6	200
TEAM					3							
EASLEY		1-4	1-1	0-1	1	1	3	1	0	0	0	11
FISHER		0-1	0-0	0-0	0	3	0	0	1	0	0	9
COLWELL		1-4	0-0	0-0	9	0	2	2	1	0	1	20
AHEARN		0-5	0-4	0-0	0	0	0	0	0	0	1	9
SMITH		2-2	0-0	2-4	3	1	6	0	0	0	0	10
BILYEU	-	0-0	0-0	0-0	0	0	0	0	0	0	0	1
SHAVIES	g	1-6	1-5	1-2	2	4	4	1	3	0	2	23
ANDREWS	g	1-7	0-1	0-2	3	4	2	7	4	0	0	34
RANDLE	f	6-7	0-0	3-4	11	1	15	1	0	1	1	30
JUHNOUN		7-17	0-12	0-0	3	0	20	U	2	U		30

acore by renous	151	ZIIU	IULAI
South Carolina	29	48	77
SMS	30	34	64

Officials: Mike Stuart, Tom Eades, Doug Sirmons Technical fouls: South Carolina-None. Southwest Missouri State-None Attendance: 1451

Guardians Classic - Semi-Final Game 2

5 South Carolina 67 Richmond 61 Nov. 25, 2003 Kansas City, Mo. The Municipal Auditorium (1,247)

GAME

Sophomore Tarence Kinsey scored 15 points and was named the MVP of the Guardians Classic, leading USC to a 67-61 win over Richmond to win the Guardians Classic. It was USC's first tournament title since the 1991 Texaco Sun Classic.

Carlos Powell, who had 12 points in the title game, was also named to the Guardians Classic All Tournament team. He has scored in double figures each of the first five games. Coming off the bench, freshmen Renaldo Balkman scored 13 points, while Brandon Wallace added 10.

The game was held for more than 10 minutes when South Carolina junior guard Josh Gonner was injured in a backcourt collision on a fastbreak with a little more than three minutes left in the game. Gonner was removed from the floor on a stretcher and taken to North Kansas City Hospital with a neck strain.

There were four lead changes and three ties in the first half, with Carolina taking a 33-32 into the lockerroom at halftime. No more than seven points separated the two teams in the opening half.

With the game back and forth in the second half, Richmond led 47-43 with just more than 10 minutes left. Wallace came off the bench to hit two key free throws with 7:22 left put the Gamecocks ahead 50-49 to stay.

The Gamecocks countered with a four straight three minutes later when Tarence Kinsey was fouled while making a 3-pointer and made his free throw.

			~~ •		-	-			-	-		
Richmond	,	FG-A				PF	PTS	45 4	TO	BS		MIN
SKROCK	f	3-11	1-7	6-9	5	3 4	13	•	1	0	1	35
STEENBERG	-	C 10	1-5	0-0	2-3 9	4	3	4 2	1	0 1	0 2	1 16 36
	g	3-13	2-3	7-8	-	-	15	_	0		_	
	g	0-4	0-1	0-0	2	2	0	5	6	0	0	21
	g	5-10	1-2	0-0	11	2	11	2	2	0	0	33
THOMAS		0-1	0-0	0-0	1	1	0	1	0	0	1	2
MOLIVA		3-4	0-0	0-0	2	3	6	0	2	1	0	16
O'MALLEY		0-3	0-3	0-0	1	0	0	0	3	0	1	9
BUCKNOR		0-1	0-0	0-0	1	2	0	0	1	0	0	13
ZWAYER		5-7	0-0	2-2	6	4	12	0	0	0	1	19
TEAM					22				1			
Totals		20-59	4-16	17-22	44	21	61	15	16	2	7	200
3-Pt. FG% F Throw % DEADBALL	1st		11-16				alf: 3- alf: 6-					5.0% 7.3%
South Carol	ina	FG-A	3G-A	FT-A	RB	PF	PTS	AS	то	BS	ST	MIN
South Carol Powell	ina f	FG-A 3-9	3G-A 1-3	FT-A 5-6	RB 12	PF 3	PTS 12	AS 0	TO 2	BS 5	ST	MIN 33
Powell												
	f	3-9	1-3	5-6	12	3	12	0	2	5	1	33
Powell Kinsey Brown	f f f	3-9 4-12	1-3 3-5	5-6 4-5	12 4	3 4	12 15	0	2 0	5 0	1	33 27
Powell Kinsey Brown Boynton	f f f g	3-9 4-12 3-8	1-3 3-5 1-4	5-6 4-5 0-0	12 4 2	3 4 1	12 15 7	0 2 1	2 0 2	5 0 1	1 1 2	33 27 26
Powell Kinsey Brown Boynton Gonner	f f f	3-9 4-12 3-8 2-6	1-3 3-5 1-4 0-2	5-6 4-5 0-0 0-1	12 4 2 1	3 4 1 3	12 15 7 4	0 2 1 4	2 0 2 4	5 0 1 0	1 1 2 0	33 27 26 36
Powell Kinsey Brown Boynton	f f f g	3-9 4-12 3-8 2-6 2-8	1-3 3-5 1-4 0-2 1-7	5-6 4-5 0-0 0-1 1-2	12 4 2 1 3	3 4 1 3 0	12 15 7 4 6	0 2 1 4 4	2 0 2 4 0	5 0 1 0 0	1 1 2 0 1	33 27 26 36 27
Powell Kinsey Brown Boynton Gonner Kelley	f f f g	3-9 4-12 3-8 2-6 2-8 0-1	1-3 3-5 1-4 0-2 1-7 0-0	5-6 4-5 0-0 0-1 1-2 0-0	12 4 2 1 3 0	3 4 1 3 0 0	12 15 7 4 6 0	0 2 1 4 4 0	2 0 2 4 0 1	5 0 1 0 0	1 1 2 0 1 0	33 27 26 36 27 6
Powell Kinsey Brown Boynton Gonner Kelley Gerald	f f f g	3-9 4-12 3-8 2-6 2-8 0-1 0-0	1-3 3-5 1-4 0-2 1-7 0-0 0-0	5-6 4-5 0-0 0-1 1-2 0-0 0-0	12 4 2 1 3 0 1	3 4 1 3 0 0 0	12 15 7 4 6 0 0	0 2 1 4 4 0 1	2 0 2 4 0 1 0	5 0 1 0 0 0 0	1 1 2 0 1 0 0	33 27 26 36 27 6 5
Powell Kinsey Brown Boynton Gonner Kelley Gerald Wallace	f f f g	3-9 4-12 3-8 2-6 2-8 0-1 0-0 3-6	1-3 3-5 1-4 0-2 1-7 0-0 0-0 1-1	5-6 4-5 0-0 0-1 1-2 0-0 0-0 3-4	12 4 2 1 3 0 1 4	3 4 1 3 0 0 0 2	12 15 7 4 6 0 0 10	0 2 1 4 4 0 1 1	2 0 2 4 0 1 0 1	5 0 1 0 0 0 0 0	1 1 2 0 1 0 0 1	33 27 26 36 27 6 5 19

Totals 22-59 8-24 15-21 39 18 67 13 11 6 8 200

 TOTAL FG%
 1st Half:
 13-29
 44.8%
 2nd Half:
 9-30
 30.0%
 Game:
 37.3%

 3-PL FG%
 1st Half:
 3-12
 25.0%
 2nd Half:
 5-12
 41.7%
 Game:
 33.3%

 F Throw %
 1st Half:
 5-10
 2nd Half:
 11-16
 68.8%
 Game:
 71.4%

 DEADBALL REBOUNDS:
 3
 3
 3
 71.4%
 71.4%
 71.4%
 71.4%
 71.4%
 71.4%
 71.4%
 71.4%
 71.4%
 71.4%
 71.4%
 71.4%
 71.4%
 71.4%
 71.4%
 71.4%
 71.4%
 71.4%
 71.4%
 71.4%
 71.4%
 71.4%
 71.4%
 71.4%
 71.4%
 71.4%
 71.4%
 71.4%
 71.4%
 71.4%
 71.4%
 71.4%
 71.4%
 71.4%
 71.4%
 71.4%
 71.4%
 71.4%
 71.4%
 71.4%
 71.4%
 71.4%
 71.4%
 71.4%
 71.4%
 71.4%
 71.4%
 71.4%
 71.4%
 71.4%
 71.4%
 71.4%
 71.4%
 71.4%
 71

Score	by Periods	1st	2nd	Tota
		~ ~		

lichmond	32	29	61
outh Carolina	33	34	67

Officials: Ted Valentine, Gary Maxwell, Rick Crawford. Technical fouls Richmond-None. South Carolina-TEAM. Attendance: 1247 Guardians Classic - Championship Game. South Carolina 77 Campbell 48 Nov. 29, 2003 Columbia, S.C. The Colonial Center (7,227)

Off to its best start since 1988, junior Carlos Powell scored 18 points and Tarence Kinsey scored 14 to lead South Carolina to a 77-48 victory over Campbell. It was both Kinsey and Powell's sixth game this year in double figures.

Senior Mike Boynton scored 10 points, hitting two 3-pointers to help fuel a 23-5 run over a nine-minute span in the first half. Senior Kerbrell Brown scored 12 points, while freshman Tre Kelley, starting his first game, scored 10 points.

Junior Josh Gonner suffered a sprained neck in the Richmond game and didn't dress against the Camels.

USC went into the locker room at halftime with a 41-26 lead and allowed the Camels to score only 22 points in the second half.

Campbell led 18-16 with 9:34 remaining in the first half. Campbell never got closer than 13 in the second half.

Every Gamecock who stressed attempted at least one shot, with everyone but Paulius Joneliunas and Sheldon Everett scoring at least two points. USC held the Camels without a block and also held every scorer in single digit points.

Campbell		FG-A					PTS	AS	TO	BS		MIN	
Gibson	f	2-7	0-2	0-1	5	1	4	2	0	0	0	30	
Johnson	f	3-12	0-3	0-0	5	1	6	0	5	0	0	24	
Aguiar	С	1-5	0-1	1-2	7	3	3	0	6	0	0	20	
Atkinson	g	4-11	1-5	0-0	2	2	9	4	2	0	2	35	
Gray	g	1-5	0-4	0-0	2	1	2	0	1	0	2	21	
Parker		3-7	1-2	1-2	3	2	8	2	4	0	1	24	
Stephenson		0-0	0-0	0-0	0	0	0	0	0	0	0	2	
Chester		0-2	0-0	0-0	2	1	0	0	0	0	1	10	
Hunt		3-7	1-1	0-0	4	4	7	0	3	0	0	12	
Dupre		2-4	0-0	0-0	2	2	4	0	0	0	1	13	
Johnson		0-0	0-0	0-0	1	1	0	1	0	0	1	4	
Klein		2-5	1-3	0-0	3	2	5	0	1	0	0	5	
TEAM					3								
Totals		21-65	4-21	2-5	39	20	48	9	22	0	8	200	
TOTAL FG% 3-Pt. FG%1 F Throw % DEADBALL	st H 1st I	alf: 2- lalf: 2-	8 25.0 -5 40.	%	2n	d Ha	lf: 10 lf: 2-1 lf: 0-0	3 15	.4%	Ga	me:	32.3% 19.0% 40.0%	
South Caro	lina	FG-A	3G-A	FT-A	RR	PF	PTS	AS	то	BS	ST	MIN	
Powell	f	7-11	0-1	4-5	6	2	18	1	1	1	4	20	
Kinsey	f	5-10	0-1	4-5	4	0	14	0	4	2	3	19	
Brown	f	6-8	0-1	0-0	7	2	12	2	2	1	1	19	
Kellev	g	4-7	0-2	2-4	1	3	10	5	3	-i/	1	28	
Boynton	g	2-7	2-6	0-0	3	2	6	4	1	-i/	2	25	
Howell	9	0-6	0-3	2-2	1	1	2	0	2	ò	0	9	
Gerald		1-2	0-0	0-0	1	3	2	3	1	õ	2	15	
Joneliunas		0-3	0-0	0-0	2	0	0	1	0	ő	1	12	
Everett		0-1	0-0	0-0	0	Ő	õ	1	õ	Ő	0	7	
Wallace		2-6	1-2	0-0	8	0	5	0	0	4	0	19	
Balkman		3-4	0-0	0-0	5	1	6	1	3	1	0	18	
Chappell		1-2	0-0	0-0	3	1	2	0	2	1	0	9	
TEAM					3								
Totals		31-67	3-16	12-16		15	77	18	19	12	14	200	
TOTAL FG%	1st	Half:	15-30	50.09	% 2n	d Ha	lf: 16	-37 43	3.2%	Gam	e: 46	5.3%	
		Half:										3.8%	
F Throw %							If: 4-6					5.0%	
DEADBALL													
Score by P	rior	40	1.01	2nd	Total								
Campbell	51100	12	1st 26	211u 22	48								
			2D	//	40								
South Caroli	-		41	36	77								

Officials: Ted Valentine, David Guthrie, Mike Eades Technical fouls: Campbell-None. South Carolina-None. Attendance: 7227 \geq

>



South Carolina 70 The Citadel 38

Dec. 3, 2003 Charleston, S.C. McAlister Fieldhouse (3,473)

Starting off the season 7–0 for the first time since 1971–72, USC held The Citadel under 40 points, defeating the Cadets 70–38 in Charleston. The Gamecocks were led by freshman Brandon Wallace who had a double-double in his first career start.

Wallace scored 10 points and pulled down 11 rebounds. Freshman Renaldo Balkman came off the bench to score a game-high 15 points with six rebounds. USC had a season-high six slam dunks, including two by Balkman and Tarence Kinsey each.

The 38 points The Citadel scored were the fewest points allowed by a Gamecock team since 1971 when Maryland defeated USC 31–30.

The Citadel led 8-6 with 13:14 in the first half when USC went on a 19-0 tear. The Gamecocks scored every point the next eight minutes and finished the half with a 40-18 lead.

In the second half it was more Gamecocks with USC taking a 52-22 lead at the 13:41 mark. The Gamecocks went up 61-29 at the 4:35 mark, scoring just two points themselves in five minutes.

The Citadel hit only one three-pointer the entire game and that one came in the last minute. The Cadets shot just 22.7%.

minute. I	inc c	auc	55	100	. ju	51 2	2.7	<i></i> %0.			
South Carolina	FG-A	3G-A	FT-A	RB	PF	PTS	AS	TO	BS	ST	MIN
Powell f	5-10	2-3	1-2	5	2	13	1	0	0	1	28
Wallace f	4-10	2-3	0-1	11	1	10	1	1	3	1	27
Kinsey g	2-4	0-0	0-1	1	1	4	2	2	1	2	22
Boynton g	1-3	0-2	1-2	3	2	3	3	2	1	2	18
Gonner g	3-7	1-4	2-4	4	1	9	1	1	0	1	18
Kellev	1-9	0-3	0-0	3	0	2	0	0	õ	0	18
Howell	1-2	0-0	0-0	1	0	2	0	0	0	0	4
Gerald	0-2	0-1	3-3	4	1	3	3	1	õ	2	19
Joneliunas	0-0	0-0	0-0	3	0	õ	õ	2	1	0	7
Everett	0-0	0-0	1-2	0	0	1	0	0	0	0	1
Balkman	6-8	1-2	2-4	6	3	15	2	5	2	1	20
Chappell	3-5	0-0	2-2	2	2	8	0	õ	2	1	18
ТЕАМ	00			6	-	0	0		-		
Totals	26-60	6-18	12-21	-	13	70	13	14	10	11	200
TOTAL FG%1s	Halfe 1	1/-21	15 20/	20	d Ha	If. 12	20 /	1 /10/_	6.2	mo	43.3%
3-Ft. FG%1st I						If: 2-8					33.3%
F Throw %1st						II. 2-0					57.1%
DEADBALL RE			J.1 /0	211	unc	III. 4-3	9 44.4	+ /0	ua	me.	57.170
DEADDALE NE	DOOND	3. J									
The Citadel	FG-A	3G-A	FT-A	RB	PF	PTS	AS	TO	BS	ST	MIN
EVERHART f	2-5	0-0	1-2	11	2	5	0	1	1	2	30
MOMBOLLETf	6-15	0-0	2-4	9	4	14	0	3	0	1	34
Mombolletf Hammack f	6-15 1-10	0-0 0-4	2-4 2-2	9 2	4 2	14 4	0 4	3 9	0	1 0	34 30
MOMBOLLETf	6-15	0-0	2-4	9 2 2	4	14	0 4 0	3	0	1	34 30 18
Mombolletf Hammack f	6-15 1-10	0-0 0-4 0-0 0-9	2-4 2-2	9 2 2 3	4 2	14 4 2 0	0 4	3 9	0	1 0	34 30 18 22
MOMBOLLETF HAMMACK f MILLER c	6-15 1-10 1-4	0-0 0-4 0-0	2-4 2-2 0-0	9 2 2	4 2 5 2 0	14 4 2 0 2	0 4 0 2 0	3 9 0	0 0 3	1 0 0	34 30 18
MOMBOLLETF HAMMACK f MILLER c TERRY g	6-15 1-10 1-4 0-12	0-0 0-4 0-0 0-9	2-4 2-2 0-0 0-0	9 2 2 3	4 2 5 2	14 4 2 0 2 5	0 4 0 2 0 1	3 9 0 5	0 0 3 0	1 0 0 0	34 30 18 22 20 6
MOMBOLLETF HAMMACK f MILLER c TERRY g MILLER	6-15 1-10 1-4 0-12 1-5	0-0 0-4 0-0 0-9 0-1	2-4 2-2 0-0 0-0 0-2	9 2 2 3 1	4 2 5 2 0	14 4 2 0 2	0 4 0 2 0	3 9 0 5 1	0 0 3 0 0	1 0 0 0	34 30 18 22 20 6 1
MOMBOLLETF HAMMACK f MILLER c TERRY g MILLER QUINN FOWLER WILSON	6-15 1-10 1-4 0-12 1-5 2-3	0-0 0-4 0-0 0-9 0-1 1-2	2-4 2-2 0-0 0-0 0-2 0-0	9 2 2 3 1	4 2 5 2 0 2	14 4 2 0 2 5	0 4 0 2 0 1 1 0	3 9 0 5 1 0	0 0 3 0 0	1 0 0 0 0	34 30 18 22 20 6
MOMBOLLETF HAMMACK f MILLER c TERRY g MILLER QUINN FOWLER	6-15 1-10 1-4 0-12 1-5 2-3 0-0	0-0 0-4 0-0 0-9 0-1 1-2 0-0	2-4 2-2 0-0 0-0 0-0 0-2 0-0 0-0	9 2 3 1 1 0	4 2 5 2 0 2 0	14 4 2 0 2 5 0	0 4 0 2 0 1 1	3 9 0 5 1 0 0	0 0 3 0 0 0 0	1 0 0 0 0 0	34 30 18 22 20 6 1
MOMBOLLETF HAMMACK f MILLER c TERRY g MILLER QUINN FOWLER WILSON	6-15 1-10 1-4 0-12 1-5 2-3 0-0 0-0	0-0 0-4 0-0 0-9 0-1 1-2 0-0 0-0	2-4 2-2 0-0 0-0 0-2 0-0 0-0 0-0 0-0	9 2 3 1 1 0 2	4 2 5 2 0 2 0 0	14 4 2 0 2 5 0 0	0 4 0 2 0 1 1 0	3 9 0 5 1 0 0	0 0 3 0 0 0 0 0 0	1 0 0 0 0 0 0	34 30 18 22 20 6 1 3
Mombolletf Hammack f Miller c Terry g Miller Quinn Fowler Wilson Young	6-15 1-10 1-4 0-12 1-5 2-3 0-0 0-0 0-0	0-0 0-4 0-0 0-9 0-1 1-2 0-0 0-0 0-0	2-4 2-2 0-0 0-0 0-2 0-0 0-0 0-0 0-0 0-0	9 2 3 1 1 0 2 0	4 2 5 2 0 2 0 0 0 0	14 4 2 0 2 5 0 0 0	0 4 0 2 0 1 1 0 0	3 9 0 5 1 0 0 1 0	0 0 3 0 0 0 0 0 0 0	1 0 0 0 0 0 0 0	34 30 18 22 20 6 1 3 1
MOMBOLLETF HAMMACK f MILLER c TERRY g MILLER QUINN FOWLER WILSON YOUNG DAVIS	6-15 1-10 1-4 0-12 1-5 2-3 0-0 0-0 0-0 0-0 0-5	0-0 0-4 0-9 0-1 1-2 0-0 0-0 0-0 0-0 0-5	2-4 2-2 0-0 0-0 0-2 0-0 0-0 0-0 0-0 0-0 0-0	9 2 3 1 1 0 2 0	4 2 5 2 0 2 0 0 0 0 0	14 4 2 0 2 5 0 0 0 0	0 4 0 2 0 1 1 0 0 0	3 9 0 5 1 0 0 1 0	0 0 3 0 0 0 0 0 0 0 0 0	1 0 0 0 0 0 0 0 0	34 30 18 22 20 6 1 3 1 10
MOMBOLLETF HAMMACK f MILLER c TERRY g MILLER QUINN FOWLER WILSON YOUNG DAVIS THOMPSON	6-15 1-10 1-4 0-12 1-5 2-3 0-0 0-0 0-0 0-0 0-5 0-4	0-0 0-4 0-0 0-9 0-1 1-2 0-0 0-0 0-0 0-0 0-5 0-4	2-4 2-2 0-0 0-0 0-2 0-0 0-0 0-0 0-0 0-0 0-0	9 2 3 1 1 0 2 0 1	4 2 5 2 0 2 0 0 0 0 0 0 0	14 4 2 0 2 5 0 0 0 0 0 0	0 4 0 2 0 1 1 0 0 0 0	3 9 0 5 1 0 0 1 0 0	0 0 3 0 0 0 0 0 0 0 0 0 0	1 0 0 0 0 0 0 0 0 0	34 30 18 22 20 6 1 3 1 10 9
MOMBOLLETF HAMMACK f MILLER c TERRY g MILLER QUINN FOWLER WILSON YOUNG DAVIS THOMPSON GOCHNAUER	6-15 1-10 1-4 0-12 1-5 2-3 0-0 0-0 0-0 0-0 0-5 0-4 0-0 2-3	0-0 0-4 0-9 0-1 1-2 0-0 0-0 0-0 0-0 0-5 0-4 0-0 0-0	2-4 2-2 0-0 0-2 0-0 0-0 0-0 0-0 0-0 0-0 0-0	9 2 2 3 1 1 0 2 0 1 1 0 4 7	4 5 2 0 2 0 0 0 0 0 0 0	14 4 2 0 2 5 0 0 0 0 0 0 0 0	0 4 0 2 0 1 1 0 0 0 0 0	3 9 0 5 1 0 0 1 0 0 0 0	0 0 3 0 0 0 0 0 0 0 0 0 0 0	1 0 0 0 0 0 0 0 0 0 0	34 30 18 22 20 6 1 3 1 10 9 1
MOMBOLLETF HAMMACK f MILLER c TERRY g MILLER QUINN FOWLER WILSON YOUNG DAVIS THOMPSON GOCHNAUER XIA	6-15 1-10 1-4 0-12 1-5 2-3 0-0 0-0 0-0 0-0 0-5 0-4 0-0	0-0 0-4 0-9 0-1 1-2 0-0 0-0 0-0 0-0 0-5 0-4 0-0 0-0	2-4 2-2 0-0 0-2 0-0 0-0 0-0 0-0 0-0 0-0 0-0	9 2 2 3 1 1 0 2 0 1 1 0 4 7	4 5 2 0 2 0 0 0 0 0 0 0	14 4 2 0 2 5 0 0 0 0 0 0 0 0	0 4 0 2 0 1 1 0 0 0 0 0	3 9 0 5 1 0 0 1 0 0 0 0	0 0 3 0 0 0 0 0 0 0 0 0 0 0	1 0 0 0 0 0 0 0 0 0 0	34 30 18 22 20 6 1 3 1 10 9 1
MOMBOLLETF HAMMACK f MILLER c QUINN FOWLER WILSON YOUNG DAVIS THOMPSON GOCHNAUER XIA TEAM Totals	6-15 1-10 1-4 0-12 1-5 2-3 0-0 0-0 0-0 0-0 0-5 0-4 0-0 2-3 15-66	0-0 0-4 0-0 0-9 0-1 1-2 0-0 0-0 0-0 0-0 0-5 0-4 0-0 0-0 0-0	2-4 2-2 0-0 0-2 0-0 0-0 0-0 0-0 0-0 0-0 0-0	9 2 3 1 1 0 2 0 1 1 0 4 7 44	4 2 5 2 0 2 0 0 0 0 0 0 0 1 1 18	14 4 2 5 0 0 0 0 0 0 6 38	0 4 0 2 0 1 1 0 0 0 0 0 0 0 0 8	3 9 0 5 1 0 0 1 0 0 0 1 0 0 1 2 1	0 0 3 0 0 0 0 0 0 0 0 0 0 0 0 0 1 5	1 0 0 0 0 0 0 0 0 0 0 0 0 0 0 0 0 0 0 0	34 30 18 22 20 6 1 3 1 10 9 1 15 200
MOMBOLLETF HAMMACK f MILLER c TERRY g MILLER QUINN FOWLER WILSON YOUNG DAVIS THOMPSON GOCHNAUER XIA TEAM TEAM TOTAL FG% 15	6-15 1-10 1-4 0-12 1-5 2-3 0-0 0-0 0-0 0-5 0-4 0-0 2-3 15-66 st Half:	0-0 0-4 0-0 0-9 0-1 1-2 0-0 0-0 0-0 0-0 0-5 0-4 0-0 0-0 1 1-25	2-4 2-2 0-0 0-0 0-2 0-0 0-0 0-0 0-0 0-0 0-0	9 2 3 1 1 0 2 0 1 1 0 4 7 44 2 nd	4 2 5 2 0 2 0 0 0 0 0 0 1 18 Half	14 4 2 5 0 0 0 0 0 0 6 38 : 8-36	0 4 0 2 0 1 1 0 0 0 0 0 0 0 8 8 22.2	3 9 0 5 1 0 0 1 0 0 0 1 0 0 1 8%	0 0 3 0 0 0 0 0 0 0 0 0 0 0 0 0 0 0 0 0	1 0 0 0 0 0 0 0 0 0 0 0 0 0 0 0 0 0 0 0	34 30 18 22 20 6 1 3 1 10 9 1 15 200 2.7%
MOMBOLLETF HAMMACK f MILLER c t TERRY g MILLER OUINN FOWLER WILSON FOWLER WILSON FOWLER WILSON THOMPSON GOCHNAUER GOCHNAUER TEAM TOTAL FG% 13 3-PL FG% 15	6-15 1-10 1-4 0-12 1-5 2-3 0-0 0-0 0-0 0-5 0-4 0-0 2-3 15-66 st Half: st Half:	0-0 0-4 0-9 0-9 0-1 1-2 0-0 0-0 0-0 0-0 0-5 0-4 0-0 0-0 0-5 0-4 0-0 0-0 1-25 0-4 0-0 0-0 0-5 0-4 0-9 0-9 0-1 1-2 0-9 0-9 0-1 1-2 0-9 0-9 0-1 1-2 0-9 0-9 0-1 1-2 0-9 0-9 0-9 0-1 1-2 0-9 0-9 0-9 0-9 0-9 0-9 0-1 1-2 0-9 0-9 0-9 0-9 0-9 0-9 0-9 0-9 0-9 0-9	2-4 2-2 0-0 0-2 0-0 0-0 0-0 0-0 0-0 0-0 0-0	9 2 3 1 1 0 2 0 1 1 0 4 7 44 2nd 2nd	4 2 5 2 0 2 0 0 0 0 0 0 0 1 1 8 Half Half	14 4 2 5 0 0 0 0 0 0 0 6 38 * 8-36 * 1-16	0 4 0 2 0 1 1 0 0 0 0 0 0 0 0 0 8 8 22.2 2 6.3%	3 9 0 5 1 0 0 1 0 0 0 1 0 0 1 2 1 %%	0 3 0 0 0 0 0 0 0 0 0 0 0 0 0 0 1 5 Gam	1 0 0 0 0 0 0 0 0 0 0 0 0 0 0 0 0 0 0 0	34 30 18 22 20 6 1 3 1 10 9 1 15 200 2.7% 0%
MOMBOLLETF HAMMACK f MILLER c TERRY g MILLER QUINN FOWLER WILSON YOUNG DAVIS THOMPSON GOCHNAUER XIA TEAM TEAM TOTAL FG% 15	6-15 1-10 1-4 0-12 1-5 2-3 0-0 0-0 0-0 0-5 0-4 0-0 2-3 15-66 st Half: st Half: st Half:	0-0 0-4 0-9 0-9 0-1 1-2 0-0 0-0 0-0 0-5 0-4 0-0 0-5 0-4 0-0 0-0 (1-25 0-4 0-0 0-0 0-5 0-4 0-0 0-0 0-5 0-4 0-5 0-5 0-4 0-9 0-9 0-1 1-2 0-9 0-9 0-1 1-2 0-9 0-9 0-1 1-2 0-9 0-9 0-9 0-1 1-2 0-9 0-9 0-9 0-9 0-9 0-1 1-2 0-9 0-9 0-9 0-9 0-9 0-9 0-9 0-9 0-9 0-9	2-4 2-2 0-0 0-2 0-0 0-0 0-0 0-0 0-0 0-0 0-0	9 2 3 1 1 0 2 0 1 1 0 4 7 44 2nd 2nd	4 2 5 2 0 2 0 0 0 0 0 0 0 1 1 8 Half Half	14 4 2 5 0 0 0 0 0 0 0 6 38 * 8-36 * 1-16	0 4 0 2 0 1 1 0 0 0 0 0 0 0 0 0 8 8 22.2 2 6.3%	3 9 0 5 1 0 0 1 0 0 0 1 0 0 1 2 1 %%	0 3 0 0 0 0 0 0 0 0 0 0 0 0 0 0 1 5 Gam	1 0 0 0 0 0 0 0 0 0 0 0 0 0 0 0 0 0 0 0	34 30 18 22 20 6 1 3 1 10 9 1 15 200 2.7%

Score by Periods 1st 2nd Total

South Carolina	40	30	70
The Citadel	18	20	38

Officials: Tony Greene, Gary Maxwell, Doug Sirmons. Technical fouls: South Carolina-Powell, Carlos. The Citadel-None. Attendance: 3473



South Carolina 76 Clemson 61

Dec. 6, 2003 Clemson, S.C. Littlejohn Coliseum (9000)

Winning its fourth game in a row against Clemson, USC defeated the Tigers 76-61 in Tiger Town behind the sharp-shooting of Carlos Powell, who scored a career-high 23 points.

With the fourth win in a row, Mike Boynton will graduate 4-0 against the Tigers – a feat not matched since 1971-72.

Powell also added a season-high six steals. He has scored in double figures every game this season. Josh Gonner (13), Tarence Kinsey (11) and Kerbrell Brown (10) all finished in double figures, but it was the leadership of Mike Boynton, Jr. that helped the Gamecocks win the game. Boynton scored nine points, playing 38 minutes with flu-like symptoms.

Clemson led early, 9-5 at the 15:44 mark in the first half. The two teams went back and forth in the first half, with Clemson taking a 31-28 lead with 1:08 in the half. USC cut it to one at 40.9 seconds, but the Tigers went to the lockerroom with a 33-30 lead.

The two teams knotted it up at 40 and 47 before USC took control, going on an 11-2 run from the 9:15 mark to 5:40. USC went up 63-52 with 4:08 remaining. Clemson continued to do what the opponents have done against USC – outrebounding USC 35-28. But USC forced the Tigers to turn the ball over 27 times, adding 17 steals. Neither team shot the ball particularly well, with USC shooting almost 42 percent to Clemson's 39 percent. But, USC made 17-18 free throws in the second half.

South Carolina FG-A 3G-A FT-A RB PF PTS AS TO BS ST MIN 9-18 0-4 5-7 6 2-6 1-2 6-6 4 23 11 Powell 2 2 2 1 0 0 38 4 6 6 3 27 Kinsey Brown 4-5 2-3 0-0 2 4 10 1 0 0 1 16 **Boynton** 1-4 1-4 6-6 3 4 9 4 2 0 3 38 g 4-13 2-5 3-4 3 5 0 13 31 Gonner α Kelley 0-0 0-0 0-0 0 0 0 0 0 0 2 Howell 0-0 0-0 0-0 0 0 0 0 0 0 0 0 0+ 0-0 0-0 Ő 0 0 0 Joneliunas 0-0 0 0 0+ 0-0 0-0 0-0 0 0 0 0 0 0 0 Everett 0+ Wallace 1-5 0-1 1-1 2 2 3 2 3 5 0 0 1 1 2 14 2-4 1-2 0-0 0 21 Balkman Chappell 0-0 0-0 2-2 2 1 2 1 0 0 0 13 TEAM 6 23-55 7-21 23-26 28 21 76 16 Totals 15 1 17 200 TOTAL FG% 1st Half: 11-31 35.5%2nd Half: 12-24 50.0% Game: 41.8% 3-Pt. FG% 1st Half: 2-12 16.7% 2nd Half: 5-9 55.6% Game: 33.3% F Throw % 1st Half: 6-8 75.0% 2nd Half: 17-18 94.4% Game: 88.5% DEADBALL REBOUNDS: 2 Clemson FG-A 3G-A FT-A RB PF PTS AS ST MIN TO BS 1-3 4-4 11 Babalola 3-8 3 11 2 7 0 1 32 5-11 0-0 3-4 2-5 0-1 4-7 Hobbs 5 4 4 5 13 0 3 1 0 31 32 Parker С 8 1 2 1 1 Hamilton 2-7 1-3 0-0 2 2 5 2 7 0 2 33 g Christie 2-6 0-0 1-5 4-4 0-0 0-0 5 0 5 2 9 5 0 0 1 0 28 0 0 0 2 Aguiar 0-1 0-1 0-0 1 0 0 0 0 0 8 Rice Gray 0-0 0-0 0-0 1-4 6-6 0 2 0 0 0 0 0 0 0 0 0 1 4 20 Stephenson 2-5 11 0 2-3 0-0 3 2 0 0 1 Hunt 0-0 4 0 13 TEAM 18-46 4-17 21-25 35 24 61 Totals 10 27 2 6 200 TOTAL FG% 1st Half: 11-26 42.3% 2nd Half: 7-20 35.0% Game: 39.1% 3-Pt. FG% 1st Half: 3-9 33.3% 2nd Half: 1-8 12.5 Game: 23.5% F Throw % 1st Half: 8-10 80.0% 2nd Half: 13-15 86.7% Game: 84.0% **DEADBALL REBOUNDS:** 2 2nd Total Score by Periods 1st 30 46 76 33 28 61 South Carolina Clemson

Officials: Jamie Luckie, Gary Maxwell, Tom Lopes. Technical fouls: South Carolina Gamecocks-None. Clemson Tigers-None. Attendance: 9000 Dec. 15, 2003 Philadelphia, Pa. Liacouras Center (4,308)

Temple 71

South Carolina 61

Dropping its first game of the year, after an 8-0 start, USC was upended at Temple 71-61. USC took the lead at 2-0, but then Temple went on an 8-0 run and never really looked back in the first half. Temple returned the favor on its own home court after USC took a 66-47 win over the Owls last year.

The two teams went to the lockerroom with Temple up 32–17 – it was the lowest point total for the Gamecocks in the first half since they scored 13 in the win over Ole Miss last January.

In the second half Temple went up by as many as 20 (55-35) before the USC started a run of its own. The Gamecocks trailed 62-59 with a little more than a minute to go but missed a couple key three-pointers.

Graduating at 3:30 pm that same day, Mike Boynton, Jr. flew up with another graduate, Ivan Howell, with both players arriving just prior to tip-off. Boynton stepped on the court and scored a career-high 16 points. He also added four steals and four assists.

USC had two other players in double figures: Carlos Powell had 14 with 8 REB and Renaldo Balkman had 10 points and 8 rebounds.

South Caro	lina	FG-A		FT-A	RB	PF	PTS	AS	T0	BS	ST	MIN
Powell	f	7-15	0-4	0-1	8	3	14	2	1	0	1	38
Kinsey	f	3-13	3-6	0-0	7	1	9	3	1	0	0	28
Brown	f	2-6	0-2	0-0	4	2	4	1	1	0	0	16
Kelley	g	1-7	0-5	0-0	1	3	2	4	1	0	0	19
Gonner	g	0-5	0-5	0-0	1	0	0	3	2	0	0	24
Howell		0-0	0-0	0-0	0	0	0	0	0	0	0	1
Boynton		5-11	4-9	2-4	2	3	16	4	3	0	4	33
Wallace		3-10	0-3	0-2	7	3	6	0	0	0	2	23
Balkman		5-6	0-1	0-3	8	5	10	1	2	0	1	14
Chappell		0-0	0-0	0-0	1	0	0	0	1	0	0	4
TEAM					6	\						
Totals		26-73	7-35	2-10	45	20	61	18	12	0	8	200
TOTAL FG%	5 1st	t Half:	8-33 2	24.2%	2nd	l Half	: 18-4	0 45	.0%	Gam	ie: 3	5.6%
3-Pt. FG%	1st	t Half:	1-16	6.3%	2nd	l Half	: 6-19	31.6	%	Gam	ie: 20	0.0%
F Throw %				.0%	2nd	l Half	:2-7	28.6%	6	Gam	ie: 20	0.0%
DEADBALL	REB	BOUND	S: 3									
Temple		FG-A	3G-A	FT-A	RB	PF	PTS	AS	T0	BS	ST	MIN
BUTLER	С	5-7	0-0	4-7	12	2	14	1	1	2	0	32
SALISBERY	g	2-5	1-3	5-6	7	4	10	1	3	1	0	23
TAYBRON	g	1-4	0-3	0-1	1	2	2	2	3	0	1	25
COLLINS	g	4-14	2-5	2-2	4	0	12	4	1	0	2	40
HAWKINS	g	9-19	4-7	3-4	8	1	25	5	4	0	5	40
BYARD		1-2	0-0	2-2	1	2	4	0	0	0	0	9
DACONS		1-1	0-0	2-2	2	1	4	0	2	0	0	12
INGRAM		0-0	0-0	0-2	4	4	0	0	0	1	0	19
TEAM					2				1			
Totals		23-52	7-18	18-26	41	16	71	13	15	4	8	200
TOTAL FG%	1st	t Half:	11-25	44.0	% 2 n	id Ha	lf: 12-	27 4	4.4%	Gam	ie: 44	4.2%
3-Pt. FG%		t Half:					f: 2-9			Gan	ne: 3	8.9%
F Throw %				3.3%	2n	d Hal	f: 13-	20 65	5.0%	Gan	ne: 6	9.2%
DEADBALL					_							
Score by Pe		is	1st									
South Caroli	na		17	44	61							
Temple				~ ~								
			32	39	71							

Officials: Bob Donato Jr., Tom Lopes, John Cahill Technical fouls: South Carolina-None. Temple-None. Attendance: 4308

2003-04 Boxscores

South Carolina 71 Charleston Southern 36 Dec. 17, 2003 Columbia, S.C. The Colonial Center (5,902)

USC, now 8-0 when scoring 70 or more points, defeated Charleston Southern 71-36. USC held its fourth opponent under 41 points this season – with Charleston Southern topping Navy(41) and The Citadel (38) for the lowest opponent point total since Maryland in 1972.

Carlos Powell led all scorers with 16 points and four rebounds. It is the 10th straight time this season he has scored in double figures and the 39th time in his career. Mike Boynton, Jr. scored 14 points with Renaldo Balkman scoring 12 points and nine rebounds. Another freshman, Brandon Wallace, pulled down nine rebounds, scoring seven points with three steals.

Balkman started in place of junior Josh Gonner who was suspended for the game for violation of team rules. USC was also forced to play without Tarence Kinsey, who suffered a mild concussion at Temple.

USC shot 44.4% from the floor, with CSU shooting just 29.4 %, scoring 18 points in both the first and second halves. USC forced CSU to turnover the ball 23 times, including 15 for steals. In the second half USC played a good bit of the time with four freshmen on the court.

Char. South	nern	FG-A	3G-A	FT-A	RB	PF	PTS	AS	TO	BS	ST	MIN	
Drafts	f	3-10	0-3	0-0	-5	1	6	1	3	0	2	26	
Rice	f	3-9	0-0	3-4	6	3	9	0	2	0	0	23	
Jegdic	С	0-0	0-0	0-0	5	5	0	0	1	1	1	17	
O'Neil	q	0-4	0-3	0-0	0	1	0	3	6	0	1	33	
Brown	ğ	1-5	0-2	0-0	2	2	2	1	2	0	1	14	
Harrison		1-3	0-1	0-0	6	2	2	1	4	0	1	21	
Covington		1-4	1-3	1-2	3	2	4	2	0	0	1	14	
Farley		1-3	1-3	0-0	1	0	3	0	3	0	0	11	
Cain		1-3	0-0	0-0	1	2	2	0	0	1	1	17	
Stiglbauer		1-3	0-0	0-0	2	0	2	1	0	0	0	6	
		3-7	0-0	0-0	2	3	6	0	1	0	ō		
					2				1				
		15-51	2-15	4-6	-35	21	36	9	23	2	8	200	
										_			
3-Pt. FG%	1s	t Half:	1-6 16	6.7%	2nd	Half	: 1-9	11.19	6	Gan	ie: 13	3.3%	
F Throw %	1s	t Half:	3-4 7	5.0%	2nd	Half	: 1-2	50.0%	6	Gan	ie: 6	6.7%	
DEADBALL	REE	BOUND	S: 2										
South Caro	lina	EC-A	20-1	ET_A	DD	DE	рте	٨c	то	PC	ст	мін	
			. –			-				-	-		
									•		-		
Ball TEAM Totals TOTAL FG% 3-Pt. FG% F Throw %	1s 1s REE	3-7 15-51 t Half: t Half: t Half: 80UND	0-0 2-15 7-22 3 1-6 10 3-4 7 5: 2 3G-A	0-0 4-6 31.8% 5.7% 5.0%	2 - 35 2nd 2nd 2nd	3 21 Half	6 36 : 8-29 : 1-9	0 9 27.6 11.1%	1 1 23	0 2 Gam Gam	0 8 1e: 2 1: 1:	18 200 9.4% 3.3% 6.7%	

DIOWII I	1-5	0-1	2-3	~	3	4		0	U	3	20	
Wallace f	2-7	1-2	2-2	9	2	7	4	2	1	3	28	
Boynton g	4-6	4-6	2-3	4	1	14	4	4	0	0	29	
Balkman g	4-9	1-2	3-6	9	3	12	2	4	2	2	29	
Kelley	2-4	0-1	3-4	2	0	7	2	2	0	2	27	
Howell	1-2	0-1	0-0	1	0	2	0	1	0	0	5	
Joneliunas	1-5	0-0	0-0	0	0	2	1	0	0	0	12	
Everett	1-1	1-1	0-0	0	0	3	0	0	0	0	4	
Chappell	2-3	0-0	0-0	3	0	4	0	0	2	2	16	
TEAM				3								
Totals		24-54	8-16	15-2	3 37	9	71	16	14	7	15	
200												

 TOTAL FG%
 1st Half:
 12-26
 46.2%
 2nd Half:
 12-28
 42.9%
 Game:
 44.4%

 3-PL FG%
 1st Half:
 3-93.3%
 2nd Half:
 5-771.4%
 Game:
 50.0%

 F Throw %
 1st Half:
 7-12 58.3%
 2nd Half:
 8-11 72.7%
 Game:
 65.2%

 DEADBALL REBOUNDS:
 1,1
 1
 1
 1
 1
 1

Score by Periods	1st	2nd	Total
Charleston Southern	18	18	36
South Carolina	34	37	71

Officials: Gary Maxwell, John Hampton, Mark Schnur Technical fouls: Charleston Southern-None. South Carolina-None. Attendance: 5902

South Carolina 58 N.C. State 55 Dec. 20, 2003 Columbia, S.C. The Colonial Center (10,411)

Playing the first team from Tobacco Road in Columbia since 1971, USC came away with a 58-55 win over the NC State Wolfpack. Junior Josh Gonner led all scorers with 19 points and Kerbrell Brown picked up his first career double-double with 11 points and 10 rebounds.

Only Maryland (once in 1988) and Clemson have come to Columbia since the Gamecocks left the ACC. The win was pay back for State's 76-64 win last year in Raleigh.

USC shot only 35 percent to State's 45 percent, but USC forced 16 turnovers and only turned the ball over nine times.

Carlos Powell finished in double figures for the 11 straight game this season – scoring nine of his points on a 9–2 run by USC.

After running out to a 10-2 lead in the first half, USC went to the lockerroom ahead 30-22. The second half featured four lead changes and two ties.

USC took the lead with 2:31 left on the clock at 52-50. Mike Boynton put the icing with a free throw. When his second one missed, Brown grabbed his career best 10th rebound of the day and put it in the basket.

NC State	FG-A	3G-A	FT-A	RB	PF	PTS	AS	TO	BS	ST	MIN		
Evtimov	f	1-5	0-0	2-3	3	4	4	4	0	0	3	29	
Watkins	f	5-9	1-5	1-1	1	3	12	0	3	0	0	28	
Melvin	С	3-7	1-3	0-2	7	2	7	0	2	0	0	34	
Sherrill	g	1-5	0-4	0-0	4	3	2	0	3	0	0	23	
Hodge	g	6-12	1-2	0-2	12	3	13	5	5	2	0	35	
0'Donnell		2-4	1-3	0-0	0	1	5	2	2	0	0	19	
Bennerma	n	0-0	0-0	0-0	0	0	0	0	0	0	0	2	
Atsur		4-7	2-4	0-0	2	2	10	2	0	0	0	19	
Collins		1-2	0-0	0-0	5	2	2	1	0	0	0	11	
TEAM					3				1				
Totals		23-51	6-21	3-8	37	20	55	14	16	2	3	200	
TOTAL FO	0/1-1-1	Ualf	10.00	40 E	n/ n .		16. 10	0.00	C 40/	C	15	10/	

 TOTAL FG%
 1st Half:
 10-23
 43.5%
 2nd Half:
 13-28
 46.4%
 Game:
 45.1%

 3-PL FG%
 1st Half:
 2-7
 28.6%
 2nd Half:
 4-14
 28.6%
 Game:
 28.6%

 F Throw %
 1st Half:
 2-7
 28.6%
 2nd Half:
 3-8
 37.5%
 Game:
 37.5%

 DEADBALL REBOUNDS:
 2
 2
 2
 2
 2
 2
 2
 2
 2
 2
 2
 2
 2
 2
 3
 3
 3
 3
 3
 3
 3
 3
 3
 3
 3
 3
 3
 3
 3
 3
 3
 3
 3
 3
 3
 3
 3
 3
 3
 3
 3
 3
 3
 3
 3
 3
 3
 3
 3
 3
 3
 3
 3
 3
 3
 3
 3
 3
 3
 3
 3
 3
 3
 3
 3
 3
 3
 3

South Caro	olina	FG-A	3G-A	FT-A	RB	PF	PTS	AS	TO	BS	ST	MIN
Powel	f	3-9	0-1	5-5	3	3	11	1	2	0	2	31
Kinsey	f	4-14	1-5	0-0	6	1	9	0	1	0	1	33
Brown	f	3-11	0-2	5-5	10	2	11	0	1	1	0	36
Boynton	g	0-4	0-1	2-4	2	4	2	7	1	0	0	28
Gonner,	g	8-12	3-3	0-0	4	3	19	0	0	0	1	33
Kelley		2-2	0-0	1-3	0	1	5	1	2	0	0	12
Wallace		0-2	0-1	1-2	5	1	1	0	0	2	0	12
Balkman		0-2	0-1	0-0	1	0	0	2	1	0	1	13
Chappell		0-0	0-0	0-0	0	1	0	0	1	0	0	2
TEAM					2							
Totals.		20-56	4-14	14-19	33	16	58	11	9	3	5	200
TOTAL FG% 3-Pt. FG% F Throw % DEADBALL	1si 1si	t Half: t Half:	3-12 2 5-6 8	25.0%	2nd	Half	: 1-2	50.0%	6	Gam	ie: 2	5.7% 8.6% 3.7%
Score by P		ds	1st	2nd								

Score by PeriodsTstZital IotalN.C. State223355South Carolina302858

Officials: Tony Greene, Joe Lindsay, Karl Hess Technical fouls: N.C. State-None. South Carolina-None. Attendance: 10411 12

South Carolina 86 S.C. State 50 Dec. 22, 2003 Columbia, S.C. The Colonial Center (8,027)

Scoring the most points by a Gamecock basketball team in the Colonial Center, USC pushed its record to 11-1 with an 86-50 win over South Carolina State. USC is off to its best start since 1969 when it started the season 18-1.

Mike Boynton, Jr. scored a career-high 21 points, with a perfect 9-9 effort from the free throw line. Carlos Powell scored in double figures for the 12th times this season, scoring 12 points with five rebounds. Renaldo Balkman came off the bench to score in double figures, hitting 6-6 from the free throw line, tallying 12 points.

USC held a team with 20 or less points in a half for the sixth time when South Carolina State posted just 18 in the first half. USC took a 34-18 lead to the lockerroom at half time.

USC shot 46 percent for the game, while SCSU shot just 27 percent from the field and just eight percent from beyond the arc.

It was USC's 12 straight win over SCSU and helped Dave Odom to a perfect record vs. instate teams his first three years at USC.

state to	un	115 11	15 11	150		cc	, ca	15 0				
SC State		FG-A	3G-A	FT-A	RB	PF	PTS	AS	TO	BS	ST	MIN
Mason	f	3-12	1-1	0-1	3	1	7	0	3	1	0	28
Zimmerman	l f	6-15	0-3	4-6	10	5	16	2	4	0	1	31
Heath	g	4-11	0-4	0-0	6	3	8	2	5	3	4	36
Wiggins	g	3-13	1-9	0-0	5	2	7	2	0	1	2	33
Trapp	g	0-6	0-6	4-4	0	2	4	1	2	0	1	24
Cannon		1-1	0-0	0-0	1	4	2	0	0	0	0	9
Seels		0-2	0-0	0-0	0	0	0	0	1	0	0	7
Hoover		0-0	0-0	0-0	1	2	0	0	2	0	0	7
Evans		2-9	0-1	2-3	5	3	6	1	0	0	1	25
TEAM					5							
Totals		19-69	2-24	10-14	36	22	50	8	17	5	9	200
TOTAL FG%	5 1st	Half:	8-33 2	24.2%	2nd	Half	: 11-3	36 30	.6%	Gam	ie: 2	7.5%
3-Pt. FG%	1st	Half:	0-11 (0.0%	2nd	Half	: 2-13	3 15.4	%	Gam	ie: 8.	.3%
F Throw %	1st	Half:	2-6 33	3.3%	2nd	Half	: 8-8	100%	5	Gam	ie: 7	1.4%
DEADBALL	REB	OUND	S: 2, 1	I								
South Caro	lina	FG-A	3G-A	FT-A	RB	PF	PTS	AS	то	BS	ST	MIN
Powell	f	5-9	1-2	1-2	5	1	12	2	3	1	1	29
Kinsev	f	3-5	1-1	2-2	4	2	9	3	1	0	0	18
Brown	f	3-4	0-1	1-2	6	2	7	2	2	1	3	20
Boynton	q	4-9	4-9	9-9	1	1	21	1	2	0	1	24
Gonner	ģ	3-6	2-4	0-0	4	3	8	1	0	0	0	27
Kelley		3-9	1-3	2-4	2	2	9	4	3	0	1	23
Howell		0-1	0-1	2-2	2	0	2	1	0	0	1	4
Joneliunas		2-2	0-0	1-2	3	0	5	0	2	1	0	7
Everett		0-1	0-1	0-0	0	2	0	1	0	0	0	2
Wallace		0-4	0-1	1-2	7	1	1	3	0	0	1	19
Balkman		3-6	0-1	6-6	7	2	12	0	2	4	0	21
Chappell		0-0	0-0	0-0	2	1	0	0	2	0	0	6
TEAM					3							
Totals.		26-56	9-24	25-31	46	17	86	18	17	7	8	200
TOTAL FG%	1st	Half:	13-31	41.99	% 2n	d Ha	lf: 13-	25.5	2 0%	Gam	ie: 4	6.4%
3Pt. FG%		Half:										7.5%
F Throw %							21-2					0.6%
DEADBALL	REB	OUND	S: 4, 1									

Score by Periods1st2nd TotalSouth Carolina State183250

South Carolina 34 52 86

Officials: John Clougherty, Carlos Reyes, Sean Wright. Technical fouls: South Carolina State-None. South Carolina-None. Attendance: 8027

EAME 13

South Carolina 59 Yale 48

Dec. 30, 2003 Columbia, S.C. The Colonial Center (10,052)

Mike Boynton, Jr. once again led the way for the Gamecocks, scoring 14 points, including two straight two three-pointers, to aid South Carolina in its 12th win of the season over Yale, 59-48.

Boynton, Carlos Powell (10) and Tarence Kinsey (10) all scored in double figures. USC had at least three players in double figures this entire season, with Powell scoring in double figures every game this season. Kerbrell Brown added nine points and a game high nine rebounds as well. Brandon Wallace came off the bench to grab seven boards and block three shots.

USC also held a team for the the sixth time to 20 or less points for a half with Yale scoring 20 points in the first half.

USC, who went to the lockerroom with a 25-20 led, came roaring out in the second half, scoring the first 14 points and holding Yale scoreless until the 13:01 mark. But Yale's 21-7 run made the game interesting when the Dogs pulled within five at the 6:05 mark (46-41). USC led the entire game.

The game also featured the return of senor Rolando Howell, who returned to action after serving a 12 game suspension and then recovering from a broken right foot. Howell played four minutes.

mmuu	.c											
Yale	FG-A	3G-A	FT-A	RB	PF	PTS	AS	TO	BS	ST	MIN	
Minoff	f	5-9	1-2	0-0	9	3	11	0	2	1	1	30
Kaplan	f	0-3	0-0	0-2	4	0	0	0	0	0	0	18
Martin	С	3-7	0-0	0-0	8	3	6	2	3	1	1	23
Draughn	g	2-12	0-4	1-2	2	4	5	2	1	0	1	27
Gamboa	g	6-11	3-6	0-0	3	4	15	2	3	0	0	37
Simon	-	1-5	0-0	2-2	0	2	4	2	1	0	0	15
Gaffield		2-6	0-3	0-0	7	2	4	4	3	2	0	24
Williams		0-0	0-0	0-0	0	0	0	1	0	0	0	1
Vitelli		1-4	1-3	0-0	3	1	3	0	1	0	0	22
Upshaw		0-0	0-0	0-0	0	0	0	0	0	0	0	2
Wheat		0-0	0-0	0-0	0	0	0	0	0	0	0	1
TEAM					5							
Totals		20-57	5-18	3-6	41	19	48	13	14	4	3	200
TOTAL FG 3 Pt. FG% F Throw	6 1st	t Half:	2-6 33	3.3%	2nc	i Half I Half	3-12	2 25.0)%	Gan	1e: 35 1e: 27	7.8%
DEADBAI				JU 70	2110	I Hall	: 1-4	25.0%	0	Gan	1e: 50).0%
	L REE	OUND	S: 1			PF	PTS	25.09 AS	′° то	BS).0%
DEADBAI	L REE	OUND	S: 1						-			
DEADBAI South Ca	L REE	OUND	S: 1 3G-A	FT-A	RB	PF	PTS	AS	то	BS	ST	MIN
DEADBAI South Ca Powell	L REE rollina	FG-A 3-7	S: 1 3G-A 0-1	FT-A 4-6	RB 5	PF 2	PTS 10	AS 1	TO 1	BS 1	ST 0	MIN 22
DEADBAI South Ca Powell Kinsey	L REE rollina f	FG-A 3-7 2-10	S: 1 3G-A 0-1 0-2	FT-A 4-6 6-8	RB 5 6	PF 2 1	PTS 10 10	AS 1 1	TO 1 0	BS 1 0	ST 0 3	MIN 22 28
DEADBAI South Ca Powell Kinsey Brown	L REE rollina f f c	FG-A 3-7 2-10 4-7	S: 1 3G-A 0-1 0-2 1-3	FT-A 4-6 6-8 0-0	RB 5 6 9	PF 2 1 0	PTS 10 10 9	AS 1 1 1	TO 1 0 1	BS 1 0 2	ST 0 3 1	MIN 22 28 31
DEADBAI South Ca Powell Kinsey Brown Boynton	L REE rollina f f c g	FG-A 3-7 2-10 4-7 4-9	S: 1 3G-A 0-1 0-2 1-3 4-9	FT-A 4-6 6-8 0-0 2-2	RB 5 6 9 4	PF 2 1 0 2	PTS 10 10 9 14	AS 1 1 1 3	TO 1 0 1 1	BS 1 0 2 0	ST 0 3 1	MIN 22 28 31 36
DEADBAI South Ca Powell Kinsey Brown Boynton Gonner	L REE rollina f f c g	FG-A 3-7 2-10 4-7 4-9 2-9	3G-A 0-1 0-2 1-3 4-9 0-4	FT-A 4-6 6-8 0-0 2-2 4-6	RB 5 6 9 4 1	PF 2 1 0 2 2	PTS 10 10 9 14 8	AS 1 1 3 3	TO 1 0 1 1 0	BS 1 0 2 0 1	ST 0 3 1 1 0	MIN 22 28 31 36 37
DEADBAI South Ca Powell Kinsey Brown Boynton Gonner Kelley	L REE rollina f f c g	FG-A 3-7 2-10 4-7 4-9 2-9 1-3	S: 1 3G-A 0-1 0-2 1-3 4-9 0-4 0-1	FT-A 4-6 6-8 0-0 2-2 4-6 0-0	RB 5 6 9 4 1	PF 2 1 0 2 2 1	PTS 10 10 9 14 8 2	AS 1 1 3 3 3	TO 1 0 1 1 0 1	BS 1 0 2 0 1 0	ST 0 3 1 1 0	MIN 22 28 31 36 37 8
DEADBAI South Ca Powell Kinsey Brown Boynton Gonner Kelley Wallace	L REE rollina f f c g	FG-A 3-7 2-10 4-7 4-9 2-9 1-3 1-7	S: 1 3G-A 0-1 0-2 1-3 4-9 0-4 0-1 0-4	FT-A 4-6 6-8 0-0 2-2 4-6 0-0 2-4	RB 5 6 9 4 1 1 7	PF 2 1 0 2 2 1 1	PTS 10 10 9 14 8 2 4	AS 1 1 3 3 3 1	TO 1 0 1 1 0 1 0	BS 1 0 2 0 1 0 3	ST 0 3 1 1 0 1 0	MIN 22 28 31 36 37 8 23
DEADBAI South Ca Powell Kinsey Brown Boynton Gonner Kelley Wallace Balkman	L REE rollina f f c g	FG-A 3-7 2-10 4-7 4-9 2-9 1-3 1-7 1-1	S: 1 3G-A 0-1 0-2 1-3 4-9 0-4 0-4 0-1 0-4 0-0	FT-A 4-6 6-8 0-0 2-2 4-6 0-0 2-4 0-0	RB 5 6 9 4 1 1 7 0	PF 2 1 0 2 2 1 1 0	PTS 10 10 9 14 8 2 4 2	AS 1 1 3 3 1 0	TO 1 0 1 1 0 1 0 0	BS 1 0 2 0 1 0 3 1	ST 0 3 1 1 0 1 0	MIN 22 28 31 36 37 8 23 9
DEADBAI South Ca Powell Kinsey Brown Boynton Gonner Kelley Wallace Balkman Chappell	L REE rollina f f c g	FG-A 3-7 2-10 4-7 4-9 2-9 1-3 1-7 1-1 0-0	S: 1 3G-A 0-1 0-2 1-3 4-9 0-4 0-1 0-4 0-0 0-0 0-0	FT-A 4-6 6-8 0-0 2-2 4-6 0-0 2-4 0-0 2-4 0-0 0-0	RB 5 6 9 4 1 7 0 0	PF 2 1 0 2 1 1 0 0 0	PTS 10 10 9 14 8 2 4 2 0	AS 1 1 3 3 1 0 0	TO 1 0 1 1 0 1 0 0 0 0	BS 1 0 2 0 1 0 3 1 0	ST 0 3 1 1 0 1 0 1 0	MIN 22 28 31 36 37 8 23 9 2
DEADBAI South Ca Powell Kinsey Brown Boynton Gonner Kelley Wallace Balkman Chappell Howell	L REE rollina f f c g	FG-A 3-7 2-10 4-7 4-9 2-9 1-3 1-7 1-1 0-0	S: 1 3G-A 0-1 0-2 1-3 4-9 0-4 0-1 0-4 0-0 0-0 0-0 0-0	FT-A 4-6 6-8 0-0 2-2 4-6 0-0 2-4 0-0 2-4 0-0 0-0 0-0	RB 5 6 9 4 1 1 7 0 0 0 3	PF 2 1 0 2 1 1 0 0 0	PTS 10 10 9 14 8 2 4 2 0	AS 1 1 3 3 1 0 0	TO 1 0 1 1 0 1 0 0 0 0	BS 1 0 2 0 1 0 3 1 0	ST 0 3 1 1 0 1 0 1 0	MIN 22 28 31 36 37 8 23 9 2
DEADBAI South Ca Powell Kinsey Brown Boynton Gonner Kelley Wallace Balkman Chappell Howell TEAM	IL REE rollina f c g g	FG-A 3-7 2-10 4-7 4-9 2-9 1-3 1-7 1-1 0-0 0-1	S: 1 3G-A 0-1 0-2 1-3 4-9 0-4 0-4 0-1 0-4 0-0 0-0 0-0 5-24	FT-A 4-6 6-8 0-0 2-2 4-6 0-0 2-4 0-0 0-0 0-0 0-0 18-26	RB 5 6 9 4 1 7 0 0 0 3 36	PF 2 1 0 2 1 1 0 0 1 10	PTS 10 10 9 14 8 2 4 2 0 0 59	AS 1 1 1 3 3 3 1 0 0 0 0 13	TO 1 0 1 1 0 1 0 0 0 1 5	BS 1 0 2 0 1 0 3 1 0 0 8	ST 0 3 1 1 0 1 0 1 0 0 7	MIN 22 28 31 36 37 8 23 9 2 4 200
DEADBAI South Ca Powell Kinsey Brown Boynton Gonner Kelley Wallace Balkman Chappell Howell TEAM Totals.	rollina f f c g g	COUND FG-A 3-7 2-10 4-7 4-9 2-9 1-3 1-7 1-1 0-0 0-1 18-54	S: 1 3G-A 0-1 0-2 1-3 4-9 0-4 0-1 0-4 0-0 0-0 0-0 0-0 5-24	FT-A 4-6 6-8 0-0 2-2 4-6 0-0 2-4 0-0 0-0 0-0 0-0 18-26 26 34.	RB 5 6 9 4 1 7 0 0 3 36 6%	PF 2 1 2 2 1 1 0 0 1 1 10 2 2 10	PTS 10 10 9 14 8 2 4 2 0 0 59 59	AS 1 1 1 3 3 3 1 0 0 0 13 -28 :	TO 1 0 1 1 0 1 0 0 1 5 32.1%	BS 1 0 2 0 1 0 3 1 0 0 8 8 6 a	ST 0 3 1 1 0 1 0 0 0 7 me: 3	MIN 22 28 31 36 37 8 23 9 2 4 200 3.3%

DEADBALL REBOUN			2110
Score by Periods	1st	2nd T	otal
Yale	20	28	48
0 " 0 "	05	~ 1	

Sout	h	Са	arolin	a	25	34	59

Officials: Doug Shaws, Tim Clougherty, Lee Cassell Technical fouls: Yale-TEAM South Carolina-None. Attendance: 10052



South Carolina 78 Appalachian State 58

Jan. 2, 2004 Columbia, S.C. The Colonial Center (8,309)

Carlos Powell notched his third double-double of the year, scoring 17 points with 11 boards in the 78-58 win over Appalachian State. Powell has scored in double figures every game thus far and 43 times in his career.

USC ends the non-conference with a 13-1 record and is now 16-0 vs. non-conference teams in The Colonial Center. With the 13 wins, USC topped last year's 12-win season already. It's the best start for the Gamecocks since USC went 18-1 to start the 1969-70 season.

USC continued its streak of having at least three players in double figures every game this season with Powell (17), Tarence Kinsey (10) and Mike Boynton, Jr. (13) all scoring in double figures. Kerbrell Brown had a career-high seven assists and Brandon Wallace set a career best with five blocks.

Senior Rolando Howell scored his first basket of the year (5:59, 1st half), a slam dunk, adding seven points with three rebounds in nine minutes.

App. State took a 1-0 lead on a free throw to start the game, but after that it was all Gamecocks. USC took a 42-23 lead to the lockerroom - its largest lead of the season.

				FT-A	nD	PF	PTS	AS	TO	BS	- 51	MIN
Mitchell	f	4-4	0-0	0-0	2	5	8	1	0	0	0	13
Thomas	f	2-9	0-0	2-4	5	0	6	0	2	0	1	17
McFarland	f	2-5	1-1	1-2	5	3	6	1	4	1	0	16
Davis	g	1-6	0-1	0-0	0	2	2	0	1	0	1	17
Brown	g	1-6	1-6	1-2	1	3	4	3	2	0	2	17
Scott		2-5	1-1	3-4	1	0	8	0	0	0	1	12
Smith		2-3	0-0	0-1	1	3	4	2	0	0	0	20
Cranford		0-4	0-3	1-2	4	0	1	0	1	0	0	13
Thompson		4-7	2-3	0-2	0	1	10	0	2	0	2	21
Jones		1-7	0-4	0-0	5	1	2	1	1	0	2	21
Polk		0-1	0-1	0-0	0	0	0	1	0	0	0	3
Bullock		1-1	0-0	0-0	1	1	2	0	0	0	0	5
Deas		0-0	0-0	0-0	1	2	0	0	0	0	0	7
Jones		2-6	0-1	1-2	6	1	5	0	1	3	0	18
TEAM					4							
Totals		22-64	5-21	9-19	36	22	58	9	14	4	9	200
TOTAL FG% 3-Pt. FG% F Throw % DEADBALL	1s 1s	t Half: t Half: BOUND	6-11			d Ha d Ha				Game Game		
3-Pt. FG% F Throw % DEADBALL	1s 1s REI	t Half: BOUND	6-11 S: 6	54.5%	2n	d Ha	lf: 3-8	37.5	i%	Game	: 47	4%
3-Pt. FG% F Throw % DEADBALL South Card	1s 1s REI	t Half: BOUND FG-A	6-11 S: 6 3G-A	54.5% FT-A	2n RB	d Ha PF	If: 3-8	37.5 AS	ю то	Game BS	: 47. ST	4% MIN
3-Pt. FG% F Throw % DEADBALL South Card Powell	1s 1s REI olina	t Half: BOUND FG-A 8-11	6-11 S: 6 3G-A 0-0	54.5% FT-A 1-6	2n RB 11	d Ha PF 3	If: 3-8 PTS 17	37.5 AS 1	TO 1	Game BS 1	8: 47 5T 0	4% MIN 21
3-Pt. FG% F Throw % DEADBALL South Card Powell Kinsey	1s 1s REI olina f	t Half: BOUND FG-A 8-11 5-11	6-11 IS: 6 3G-A 0-0 0-0	54.5% FT-A 1-6 0-1	2n RB 11 5	d Ha PF 3 0	PTS 17 10	37.5 AS 1 2	TO 1 0	Game BS 1 1	87. 87 0 0	4% MIN 21 27
3-Pt. FG% F Throw % DEADBALL South Caro Powell Kinsey Brown	1s 1s REI olina f f f	FG-A 8-11 5-11 4-8	6-11 S: 6 3G-A 0-0 0-0 0-2	54.5% FT-A 1-6 0-1 0-0	2n 2	d Ha PF 3 0 1	PTS 17 10 8	37.5 AS 1 2 7	TO 1 0 1	BS 1 1 1	ST 0 1	4% MIN 21 27 22
3-Pt. FG% F Throw % DEADBALL South Card Powell Kinsey Brown Boynton	1s 1s REI olina f f f g	FG-A 8-11 5-11 4-8 4-7	6-11 3G-A 0-0 0-0 0-2 3-5	FT-A 1-6 0-1 0-0 2-2	2n 2n 11 5 6 2	PF 3 0 1 2	PTS 17 10 8 13	AS 1 2 7 0	TO 1 0 1 2	BS 1 1 1 0	ST 0 1 0	4% MIN 21 27 22 26
3-Pt. FG% F Throw % DEADBALL South Carc Powell Kinsey Brown Boynton Gonner	1s 1s REI olina f f f	FG-A 8-11 5-11 4-8 4-7 0-1	6-11 3G-A 0-0 0-0 0-2 3-5 0-1	FT-A 1-6 0-1 0-0 2-2 0-0	RB 11 5 6 2 4	d Ha PF 3 0 1 2 1	PTS 17 10 8 13 0	AS 1 2 7 0 4	TO 1 0 1 2 4	BS 1 1 1 0 0	ST 0 0 1 0 2	4% MIN 21 27 22 26 23
3-Pt. FG% F Throw % DEADBALL South Carc Powell Kinsey Brown Brown Boynton Gonner Kelley	1s 1s REI olina f f f g	t Half: BOUND 8-11 5-11 4-8 4-7 0-1 2-3	6-11 3G-A 0-0 0-0 0-2 3-5 0-1 0-0	FT-A 1-6 0-1 0-0 2-2 0-0 0-1	2n 2n 11 5 6 2 4 2	d Ha PF 3 0 1 2 1 1	PTS 17 10 8 13 0 4	AS 1 2 7 0 4 2	TO 1 0 1 2 4 3	BS 1 1 1 0 0 0	ST 0 1 0 2 1	4% MIN 21 27 22 26 23 18
3-Pt. FG% F Throw % DEADBALL South Carc Powell Kinsey Brown Brown Boynton Gonner Kelley Howell	1s 1s REI olina f f f g	FG-A 8-11 5-11 4-8 4-7 0-1 2-3 0-0	6-11 3G-A 0-0 0-0 0-2 3-5 0-1 0-0 0-0 0-0	FT-A 1-6 0-1 0-0 2-2 0-0 0-1 0-0	2n RB 11 5 6 2 4 2 0	d Ha PF 3 0 1 2 1 1 0	PTS 17 10 8 13 0 4 0	AS 1 2 7 0 4 2 1	TO 1 0 1 2 4 3 0	BS 1 1 1 0 0 0 0	ST 0 1 0 2 1 0	4% MIN 21 27 22 26 23 18 2
3-Pt. FG% F Throw % DEADBALL South Carc Powell Kinsey Brown Brown Boynton Gonner Kelley Howell Joneliunas	1s 1s REI olina f f f g	FG-A 8-11 5-11 4-8 4-7 0-1 2-3 0-0 0-0	6-11 3G-A 0-0 0-0 0-2 3-5 0-1 0-0 0-0 0-0 0-0 0-0	FT-A 1-6 0-1 0-0 2-2 0-0 0-1 0-0 1-2	2n RB 11 5 6 2 4 2 0 1	d Ha PF 3 0 1 2 1 1	PTS 17 10 8 13 0 4 0 1	AS 1 2 7 0 4 2	TO 1 0 1 2 4 3 0 0	BS 1 1 1 0 0 0 0 1	ST 0 1 0 2 1 0 0	4% MIN 21 27 22 26 23 18 2 4
3-Pt. FG% F Throw % DEADBALL South Carc Powell Kinsey Brown Boynton Gonner Kelley Howell Joneliunas Everett	1s 1s REI olina f f f g	FG-A 8-11 5-11 4-8 4-7 0-1 2-3 0-0 0-0 0-0 0-1	6-11 3G-A 0-0 0-2 3-5 0-1 0-0 0-0 0-0 0-0 0-0 0-0	FT-A 1-6 0-1 0-0 2-2 0-0 0-1 0-0 1-2 0-2	2n RB 11 5 6 2 4 2 0 1 1	d Ha PF 3 0 1 2 1 1 0 0 1 1 0 0 1	PTS 17 10 8 13 0 4 0 1 0	AS 1 2 7 0 4 2 1 0 1	TO 1 0 1 2 4 3 0 0 2	BS 1 1 0 0 0 0 1 0	* 47. ST 0 1 0 2 1 0 0 0 0 0	4% MIN 21 27 22 26 23 18 2 4 3
3-Pt. FG% F Throw % DEADBALL South Carc Powell Kinsey Brown Boynton Gonner Kelley Howell Joneliunas Everett Land	1s 1s REI olina f f f g	t Half: BOUND FG-A 8-11 5-11 4-8 4-7 0-1 2-3 0-0 0-0 0-0 0-1 0-0	6-11 3G-A 0-0 0-0 0-2 3-5 0-1 0-0 0-0 0-0 0-0 0-0 0-0 0-0	FT-A 1-6 0-1 0-0 2-2 0-0 0-1 0-0 1-2 0-2 0-0	RB 11 5 6 2 4 2 0 1 1 0	d Ha PF 3 0 1 2 1 1 0 0 1 0 0	PTS 17 10 8 13 0 4 0 1 0 0	AS 1 2 7 0 4 2 1 0 1 0	TO 1 0 1 2 4 3 0 0 2 0	BS 1 1 1 0 0 0 0 1 0 0	st 0 0 1 0 2 1 0 0 0 0 0 0	4% MIN 21 27 22 26 23 18 2 4 3 1
3-Pt. FG% F Throw % DEADBALL South Carc Powell Kinsey Brown Boynton Gonner Kelley Howell Joneliunas Everett Land Wallace	1s 1s REI olina f f f g	t Half: BOUND FG-A 8-11 5-11 4-8 4-7 0-1 2-3 0-0 0-0 0-0 0-1 0-0 3-8	6-11 3G-A 0-0 0-2 3-5 0-1 0-0 0-0 0-0 0-0 0-0 0-0	FT-A 1-6 0-1 0-0 2-2 0-0 0-1 0-0 1-2 0-2	2n RB 11 5 6 2 4 2 0 1 1	d Ha PF 3 0 1 2 1 1 0 0 1 1 0 0 1	PTS 17 10 8 13 0 4 0 1 0	AS 1 2 7 0 4 2 1 0 1 0 2	TO 1 0 1 2 4 3 0 0 2	BS 1 1 1 0 0 0 0 1 0 0 4	* 47. ST 0 1 0 2 1 0 0 0 0 0	4% MIN 21 27 22 26 23 18 2 4 3 1 18 2 4 3 1
3-Pt. FG% F Throw % DEADBALL South Carc Powell Kinsey Brown Boynton Gonner Kelley Howell Joneliunas Everett Land Wallace Balkman	1s 1s REI olina f f f g	t Half: BOUND FG-A 8-11 5-11 4-8 4-7 0-1 2-3 0-0 0-0 0-1 0-0 0-1 0-0 3-8 1-6	6-11 3G-A 0-0 0-0 0-2 3-5 0-1 0-0 0-0 0-0 0-0 0-0 0-0 0-0	FT-A 1-6 0-1 0-0 2-2 0-0 0-1 0-0 1-2 0-2 0-0 1-2	RB 11 5 6 2 4 2 0 1 1 0 5	d Ha PF 3 0 1 2 1 1 0 0 1 0 0 2	If: 3-8 PTS 17 10 8 13 0 4 0 1 0 1 0 7	AS 1 2 7 0 4 2 1 0 1 0	TO 1 0 1 2 4 3 0 2 0 0 0	BS 1 1 1 0 0 0 0 1 0 0	st 0 0 1 0 2 1 0 0 0 0 0 0 0	MIN 21 27 22 26 23 18 2 4 3 1 18 2 4 3 1 18 20
3-Pt. FG% F Throw % DEADBALL South Carc Powell Kinsey Brown Boynton Gonner Kelley Howell Joneliunas Everett Land Wallace	1s 1s REI olina f f f g	t Half: BOUND FG-A 8-11 5-11 4-8 4-7 0-1 2-3 0-0 0-0 0-0 0-1 0-0 3-8	6-11 S: 6 3G-A 0-0 0-0 0-2 3-5 0-1 0-0 0-0 0-0 0-0 0-0 0-0 0-0	FT-A 1-6 0-1 0-0 2-2 0-0 0-1 0-0 1-2 0-0 1-2 5-7	RB 11 5 6 2 4 2 0 1 1 0 5 8	PF 3 0 1 2 1 1 0 0 1 0 0	PTS 17 10 8 13 0 4 0 1 0 7 7	AS 1 2 7 0 4 2 1 0 1 0 2 2	TO 1 0 1 2 4 3 0 0 2 0 0 1	BS 1 1 1 0 0 0 0 1 0 0 4 3	st 47. 0 0 1 0 2 1 0 0 0 0 0 0 1 0 0 0 1 0 0 0 1 0 0 1 0 0 1 0 0 1 0 0 1 0 0 1 0 0 1 0 0 1 0 0 1 0 0 1 0 0 1 0 0 0 1 0 0 0 1 0 0 0 1 0 0 0 0 1 0 0 0 0 0 0 0 0 0 0 0 0 0	4% MIN 21 27 22 26 23 18 2 4 3 1 18
3-Pt. FG% F Throw % DEADBALL South Carc Powell Kinsey Brown Boynton Gonner Kelley Howell Joneliunas Everett Land Wallace Balkman Chappell	1s 1s REI olina f f f g	t Half: BOUND FG-A 8-11 5-11 4-8 4-7 0-1 2-3 0-0 0-0 0-1 0-0 0-1 0-0 3-8 1-6 2-3	6-11 S: 6 3G-A 0-0 0-0 0-2 3-5 0-1 0-0 0-0 0-0 0-0 0-0 0-0 0-0 0-0 0-0	54.5% FT-A 1-6 0-1 0-0 2-2 0-0 0-1 0-0 1-2 0-0 1-2 5-7 0-0	RB 11 5 6 2 4 2 0 1 1 0 5 8 1	d Ha PF 3 0 1 2 1 1 0 0 1 0 0 2 2 2	PTS 17 10 8 13 0 4 0 1 0 7 7 4	AS 1 2 7 0 4 2 1 0 1 0 2 2 0	TO 1 0 1 2 4 3 0 0 2 0 0 1 0 1 0 1 0 1 0 1 2 4 3 0 0 2 0 0 1 0 0 1 0 1 0 1 2 4 3 0 0 0 0 1 0 0 1 0 0 0 0 0 0 0 0 0 0 0 0 0	BS 1 1 1 0 0 0 0 1 0 0 4 3 0	st 0 0 1 0 2 1 0 0 0 0 0 0 0 0 1 1	MIN 21 27 22 26 23 18 2 4 3 1 18 20 6

 3-Pt. FG%
 1st Half: 2-6 33.3%
 2nd Half: 1-5 20.0%
 Game: 27.3%

 F Throw %
 1st Half: 8-12 66.7%
 2nd Half: 3-12 25.0%
 Game: 45.8%

 DEADBALL REBOUNDS: 6
 6
 6
 6

Score by Periods	1st	2nd	Total
Appalachian State	23	35	58
South Carolina	42	36	78

Officials: David Guthrie, Jerry Heater, Eli Rose. Technical fouls: Appalachian State-None. South Carolina-None. Attendance: 8309



No. 14 Florida 65 South Carolina 62

Jan. 7, 2004 Columbia, S.C. The Colonial Center (15,022)

With the largest crowd of the year on hand, South Carolina fought to the very end, but fell short, dropping a 62-62 contest to No. 14 Florida in the two team's SEC opener.

Josh Gonner scored 18 points and grabbed three boards to lead the Gamecock effort. Carlos Powell, who has scored in double figures every game this campaign, scored 12 points tying a team-high with seven rebounds and a block.

USC had just nine turnovers to Florida's 17, but the Gators shot 42.9% to USC's 38.1%. USC shot only 17.2% from beyond the arc, hitting just five of 29 shots.

It was a battle from the gun, with the two teams knotting it up eight times. USC took a 29-27 lead the lockerroom. At the 4:50 mark David Lee scored to put the Gators ahead for good, 59-57.

Renaldo Balkman's driving layup with 39 seconds left got USC within 63-62. But UF's Anthony Roberson hit two free throws with 18 seconds to go and South Carolina missed two tries at tying the game.

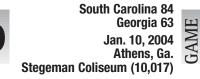
Josh Gonner front-rimmed a fade-away 3pointer with 8 seconds left and Michael Boynton also missed a 3 and Florida hung on for its fifth straight victory overall and sixth in a row over the Gamecocks.

Florida		FG-A	3G-A	FT-A	RB	PF	PTS	AS	TO	BS	ST	MIN
Drejer	f	7-12	2-5	0-1	12	2	16	3	3	1	1	34
Lee	f	8-12	0-0	5-5	14	3	21	5	3	0	0	34
Colas	С	1-4	0-0	0-0	1	2	2	0	2	0	2	14
Roberson	g	1-5	1-4	2-2	2	3	5	1	2	0	2	19
Walsh	g	3-11	3-9	4-4	5	2	13	1	3	0	0	35
Moss		1-4	0-0	0-0	3	4	2	1	1	1	0	19
Humphrey		2-3	0-1	0-0	2	0	4	0	1	0	0	15
Mohamed		0-3	0-2	0-0	1	0	0	0	0	0	1	11
Al-Kaleem		0-0	0-0	0-0	0	0	0	0	0	0	0	1
Appleby		0-1	0-1	0-0	0	0	0	1	0	0	1	6
Richard		1-1	0-0	0-0	0	3	2	0	2	0	0	12
TEAM					1							
Totals.		24-56	6-22	11-12	41	19	65	12	17	2	7	200
TOTAL FG	6 15	st Half:	10-2	9 34.5	% 2 r	id Ha	alf: 14	-27 5	1.9%	Ga	me:	42.9%
3-Pt. FG%	15	st Half:	2-92	2.2%	2n	id Ha	alf: 4-'	13 30	.8%	Ga	me:	27.3%
F Throw %	5 1s	st Half:	5-51	00%	2n	ld Ha	alf: 6-7	7 85.3	7%	Ga	me:	91.7%
DEADBALL	REE	BOUND	S: 0									
South Car	nlina	FG-A	3G-A	FT-A	RR	PF	PTS	ΔS	то	RS	ST	MIN
South Care Powell						PF	PTS 12	AS	TO 2	BS 1		MIN 33
Powell	f	5-9	0-1	2-2	7	2	12	0	2	1	0	33
Powell Kinsey	f f	5-9 3-8	0-1 0-3	2-2 1-2	7 3	2 3	12 7	0	2 2	1 0	0 0	33 24
Powell Kinsey Brown	f f f	5-9 3-8 1-4	0-1 0-3 0-1	2-2 1-2 0-2	7 3 7	2 3 2	12 7 2	0 0 1	2 2 2	1 0 2	0 0 0	33 24 19
Powell Kinsey Brown Boynton	f f f g	5-9 3-8 1-4 1-8	0-1 0-3 0-1 0-6	2-2 1-2 0-2 1-1	7 3 7 2	2 3	12 7 2 3	0 0 1 8	2 2 2 1	1 0 2 0	0 0	33 24 19 35
Powell Kinsey Brown Boynton Gonner	f f f	5-9 3-8 1-4 1-8 6-20	0-1 0-3 0-1	2-2 1-2 0-2 1-1	7 3 7	2 3 2 2	12 7 2	0 0 1	2 2 2	1 0 2 0 0	0 0 0 3	33 24 19 35 37
Powell Kinsey Brown Boynton	f f f g	5-9 3-8 1-4 1-8	0-1 0-3 0-1 0-6 4-13	2-2 1-2 0-2 1-1 2-2	7 3 7 2 3	2 3 2 2 0	12 7 2 3 18	0 0 1 8 2	2 2 2 1 0	1 0 2 0	0 0 0 3 1	33 24 19 35 37 12
Powell Kinsey Brown Boynton Gonner Kelley	f f f g	5-9 3-8 1-4 1-8 6-20 3-6	0-1 0-3 0-1 0-6 4-13 0-2	2-2 1-2 0-2 1-1 2-2 0-0	7 3 7 2 3 0	2 3 2 2 0 0	12 7 2 3 18 6	0 0 1 8 2 1	2 2 2 1 0	1 0 2 0 0 0	0 0 0 3 1 0	33 24 19 35 37
Powell Kinsey Brown Boynton Gonner Kelley Wallace Balkman	f f f g	5-9 3-8 1-4 1-8 6-20 3-6 1-1 3-5	0-1 0-3 0-1 0-6 4-13 0-2 1-1	2-2 1-2 0-2 1-1 2-2 0-0 1-2	7 3 7 2 3 0 2	2 3 2 2 0 0 2	12 7 2 3 18 6 4	0 0 1 8 2 1 0	2 2 2 1 0 0 1 0	1 0 2 0 0 0 0 0	0 0 3 1 0 0 0	33 24 19 35 37 12 5 12
Powell Kinsey Brown Boynton Gonner Kelley Wallace	f f f g	5-9 3-8 1-4 1-8 6-20 3-6 1-1	0-1 0-3 0-1 0-6 4-13 0-2 1-1 0-2	2-2 1-2 0-2 1-1 2-2 0-0 1-2 0-1	7 3 7 2 3 0 2 2	2 3 2 2 0 0 2 3	12 7 2 3 18 6 4 6	0 0 1 8 2 1 0 1	2 2 2 1 0 0 1	1 0 2 0 0 0 0 0 0	0 0 0 3 1 0 0	33 24 19 35 37 12 5
Powell Kinsey Brown Boynton Gonner Kelley Wallace Balkman Howell	f f f g	5-9 3-8 1-4 1-8 6-20 3-6 1-1 3-5	0-1 0-3 0-1 0-6 4-13 0-2 1-1 0-2 0-0	2-2 1-2 0-2 1-1 2-2 0-0 1-2 0-1 2-2	7 3 7 2 3 0 2 2 6 1	2 3 2 2 0 0 2 3	12 7 2 3 18 6 4 6	0 0 1 8 2 1 0 1	2 2 2 1 0 0 1 0	1 0 2 0 0 0 0 0 0	0 0 3 1 0 0 0	33 24 19 35 37 12 5 12
Powell Kinsey Brown Boynton Gonner Kelley Wallace Balkman Howell TEAM Totals	f f g g	5-9 3-8 1-4 1-8 6-20 3-6 1-1 3-5 1-2 24-63	0-1 0-3 0-1 0-6 4-13 0-2 1-1 0-2 0-0 5-29	2-2 1-2 0-2 1-1 2-2 0-0 1-2 0-1 2-2 9-14	7 3 7 2 3 0 2 2 6 1 33	2 3 2 0 0 2 3 2 16	12 7 2 3 18 6 4 6 4 6 4 6 4 6 2	0 0 1 8 2 1 0 1 0 13	2 2 1 0 1 0 1 9	1 0 2 0 0 0 0 0 2 5	0 0 3 1 0 0 3 7	33 24 19 35 37 12 5 12 23 200
Powell Kinsey Brown Boynton Gonner Kelley Wallace Balkman Howell TEAM Totals TOTAL FG9	f f g g	5-9 3-8 1-4 1-8 6-20 3-6 1-1 3-5 1-2 24-63 st Half:	0-1 0-3 0-1 0-6 4-13 0-2 1-1 0-2 0-0 5-29	2-2 1-2 0-2 1-1 2-2 0-0 1-2 0-1 2-2 9-14 5 34.3	7 3 7 2 3 0 2 6 1 33 %2	2 3 2 0 0 2 3 2 16 16	12 7 2 3 18 6 4 6 4 6 4 6 2 62	0 0 1 8 2 1 0 1 0 13 -28 4	2 2 2 1 0 0 1 0 1 0 1 9 	1 0 2 0 0 0 0 0 2 5 Ga	0 0 3 1 0 0 3 3 7 7	33 24 19 35 37 12 5 12 23 200 38.1%
Powell Kinsey Brown Boynton Gonner Kelley Wallace Balkman Howell TEAM Totals TOTAL FG9 3-Pt. FG%	f f g g f 1s	5-9 3-8 1-4 1-8 6-20 3-6 1-1 3-5 1-2 24-63 st Half:	0-1 0-3 0-1 0-6 4-13 0-2 1-1 0-2 0-0 5-29 12-3 3-19	2-2 1-2 0-2 1-1 2-2 0-0 1-2 0-1 2-2 9-14 5 34.3 15.8%	7 3 7 2 3 0 2 2 6 1 33 %2n %2n %2n	2 3 2 2 0 0 2 3 2 16 16 Ha	12 7 2 3 18 6 4 6 4 6 4 6 2 62 alf: 12 alf: 2-	0 0 1 8 2 1 0 1 0 13 -28 4 10 20	2 2 2 1 0 0 1 0 1 9 .2.9%	1 0 2 0 0 0 0 0 2 5 Ga	0 0 3 1 0 0 3 3 7 7 me: me:	33 24 19 35 37 12 5 12 23 200 38.1% 17.2%
Powell Kinsey Brown Boynton Gonner Kelley Wallace Balkman Howell TEAM Totals TOTAL FG% 5-Pt. FG% F Throw %	f f g g g 1s 5 1s	5-9 3-8 1-4 1-8 6-20 3-6 1-1 3-5 1-2 24-63 st Half: st Half: st Half:	0-1 0-3 0-1 0-6 4-13 0-2 1-1 0-2 0-0 5-29 12-3 3-19 2-2 1	2-2 1-2 0-2 1-1 2-2 0-0 1-2 0-1 2-2 9-14 5 34.3 15.8%	7 3 7 2 3 0 2 2 6 1 33 %2n %2n %2n	2 3 2 2 0 0 2 3 2 16 16 Ha	12 7 2 3 18 6 4 6 4 6 4 6 2 62	0 0 1 8 2 1 0 1 0 13 -28 4 10 20	2 2 2 1 0 0 1 0 1 9 .2.9%	1 0 2 0 0 0 0 0 2 5 Ga	0 0 3 1 0 0 3 3 7 7 me: me:	33 24 19 35 37 12 5 12 23 200 38.1%
Powell Kinsey Brown Boynton Gonner Kelley Wallace Balkman Howell TEAM Totals TOTAL FG? 3-Pt. FG% F Throw % DEADBALL	f f g g 5 1s - REE	5-9 3-8 1-4 1-8 6-20 3-6 1-1 3-5 1-2 24-63 st Half: st	0-1 0-3 0-1 0-6 4-13 0-2 1-1 0-2 0-0 5-29 12-3: 3-19 2-2 1 S : 2,1	2-2 1-2 0-2 1-1 2-2 0-0 1-2 0-1 2-2 9-14 5 34.3 15.8% 00%	7 3 7 2 3 0 2 2 6 1 33 33 %2r 2 7 2 7 2 2 2 7 2 7 2 2 7 2 2 7 2 2 7 2 2 7 2 2 7 2 2 3 0 2 2 7 2 3 0 2 2 3 0 2 2 3 0 2 2 3 0 2 2 3 0 2 2 3 0 2 2 3 0 2 2 3 3 0 2 2 3 3 0 2 2 3 3 0 2 2 3 3 0 2 2 3 3 0 2 2 3 3 0 2 2 3 3 0 2 2 3 3 3 3	2 3 2 2 0 0 2 3 2 16 16 Ha d Ha ad Ha	12 7 2 3 18 6 4 6 4 6 4 6 2 62 alf: 12 alf: 2-	0 0 1 8 2 1 0 1 0 13 -28 4 10 20	2 2 2 1 0 0 1 0 1 9 .2.9%	1 0 2 0 0 0 0 0 2 5 Ga	0 0 3 1 0 0 3 3 7 7 me: me:	33 24 19 35 37 12 5 12 23 200 38.1% 17.2%
Powell Kinsey Brown Boynton Gonner Kelley Wallace Balkman Howell TEAM Totals TOTAL FG% 5-Pt. FG% F Throw %	f f g g 5 1s 5 . REF	5-9 3-8 1-4 1-8 6-20 3-6 1-1 3-5 1-2 24-63 st Half: st	0-1 0-3 0-1 0-6 4-13 0-2 1-1 0-2 0-0 5-29 12-3 3-19 2-2 1	2-2 1-2 0-2 1-1 2-2 0-0 1-2 0-1 2-2 9-14 5 34.3 15.8%	7 3 7 2 3 0 2 2 6 1 33 33 %2r 2 7 2 7 2 2 2 7 2 7 2 2 7 2 2 7 2 2 7 2 2 7 2 2 7 2 2 3 0 2 2 7 2 3 0 2 2 3 0 2 2 3 0 2 2 3 0 2 2 3 0 2 2 3 0 2 2 3 0 2 2 3 3 0 2 2 3 3 0 2 2 3 3 0 2 2 3 3 0 2 2 3 3 0 2 2 3 3 0 2 2 3 3 0 2 2 3 3 3 3	2 3 2 2 0 0 2 3 2 16 16 Ha d Ha ad Ha	12 7 2 3 18 6 4 6 4 6 4 6 2 62 alf: 12 alf: 2-	0 0 1 8 2 1 0 1 0 13 -28 4 10 20	2 2 2 1 0 0 1 0 1 9 .2.9%	1 0 2 0 0 0 0 0 2 5 Ga	0 0 3 1 0 0 3 3 7 7 me: me:	33 24 19 35 37 12 5 12 23 200 38.1% 17.2%

rida	27	38	65	
uth Carolina	29	33	62	

Officials: Tim Higgins, Doug Sirmons, Bert Smith Technical fouls: Florida-None. South Carolina-None. Attendance: 15042

00



Posting the largest margin of victory in Athens ever and its largest victory against Georgia since 1962, USC came away from Athens with an 84-63 win over Georgia. It was the largest margin of victory for USC in an SEC game since Carolina defeated Vanderbilt 66-43 on Feb. 16, 2002.

USC had six players in double figures for the second time this season (first was vs. Gardner Webb). Kerbrell Brown led all scorers with 18 points, shooting 7 of 8 from the field, including a perfect 3 of 3 from beyond the three-point line. In double figures as well were: Mike Boynton, Jr. (10), Josh Gonner (13), Rolando Howell (11), Powell (13) and Balkman (12). Powell has scored in double figures every game this season.

Howell, who led all Gamecocks' with six rebounds, made his first start of the season in place of Powell. Powell and Balkman were tardy to the team's pregame meal earlier in the day and therefore did not play their first normal rotation.

Georgia's lone highlight of the day seemed to be the first play of the game when Chris Daniels had a breakaway slam dunk in the first seconds of the game. It was pretty much all USC after that.

The Gamecocks shot a season-high 54.5% with the 'Dawgs shooting just 39.6%. The 'Dawgs kept the game from being a blow-out by shooting 84.6% at the line, hitting 22-26 of their free throws, including Daniels who was 12-13.

USC took a 42-28 lead to the lockerroom. USC played everyone it brought, including Jon Land who had a steal and a rebound at the end of the game. Land was redshirted last year after suffering ongoing issues with his knee.

going issues with his knee.								
South Carolina Boynton g Gonner g Kinsey f Brown f Howell c Kelley Howell c Kelley Howell Everett Land Wallace Balkman Chappell TEAM	2-7 2: 6-8 1: 1-4 1: 7-8 3: 3-5 0: 0-3 0: 0-2 0: 0-2 0: 0-0 0: 0-0 0: 0-1 0: 0-1 0: 0-1 0: 0-1 0: 5-7 1: 	-6 4-5 -2 0-0 -2 0-0 -3 1-2 -0 5-7 -3 2-2 -2 0-0 -0 0-0 -1 1-2 -0 0-0 -0 0-0 -0 0-0	RB PF 5 2 2 3 0 2 1 2 6 4 2 0 1 0 5 1 0 0 1 0 3 2 0 1	PTS 10 13 3 18 11 2 0 0 13 0 0 13 0 0 12 2	AS 5 2 3 0 4 5 0 0 0 0 0 0 1 3 0	TO 3 4 2 2 0 2 1 1 0 0 0 3 0	BS 0 0 0 0 0 0 0 0 0 0 0 0 1 1 0	ST MIN 3 33 1 29 1 17 0 13 2 26 2 17 0 2 1 25 0 1 1 25 0 1 1 1 0 13 1 1 0 13 1 18 0 3
Totals	30-55 8-	2216-25	40 19	84	23	19	2	12 200
3-Pt. FG% 1s F Throw % 1s DEADBALL REI Georgia FG-A Wright *	3G-A FT 4-8 2	10 50.0% 4 25.0% 3 -A RB -6 3-4	2nd Ha 2nd Ha PF PTS 1 2	alf: 3-1 alf: 15- AS 13	2 25.0 -21 71 TO 1	0% .4% BS 1	Game Game ST 0	e: 36.4% e: 64.0% MIN 3 33
Wilkins * Stukes * Hayes * Daniels * Wehunt McAuley Newman Wainscott Sikes Waldrop TEAM	4-8 1 5-7 0 3-11 0 0-1 0 0-0 0 1-3 0 0-0 0 0-0 0 0-2 0	-0 0-0	$\begin{array}{cccccccccccccccccccccccccccccccccccc$	6 12 10 18 0 2 0 1 1	2 0 2 2 0 0 4 0 1 0	3 5 2 0 1 0 0	1 0 1 0 1 0 0 0	$\begin{array}{cccc} 2 & 33 \\ 1 & 35 \\ 2 & 26 \\ 0 & 28 \\ 1 & 9 \\ 0 & 4 \\ 1 & 16 \\ 0 & 3 \\ 0 & 8 \\ 0 & 5 \end{array}$
Totals TOTAL FG% 19 3-Pt. FG% 19	st Half: 8- st Half: 2- st Half: 10	9 22.2% -12 83.3	23 22 2nd Ha 2nd Ha	alf: 1-8	-26 42	%	Gai	10 200 me: 39.6% me: 17.6% me: 84.6%
Score by Perio South Carolina	ds 1: 4	st 2nd 1 2 42	Total 84					

South Carolina424284Georgia Bulldogs283563

Officials: Gerald Boudreaux, Jamie Jones, J.B. Caldwell Technical fouls: South Carolina-None. Georgia Bulldogs-None. Attendance: 10017

South Carolina 53 Auburn 51 Jan. 14, 2004 Auburn, Ala. Beard-Eaves Mem. Coliseum (10,500)

Entering the game 0-5 in overtime games dating back to 1999, USC put an end to that streak with a 53-51 overtime thriller at Auburn. USC was 0-1 in overtime games to Auburn (only OT was at the 2000 SEC Tourney).

Carlos Powell stole the ball and made a righthanded lay-up to take the lead for good with 12 seconds left. Auburn put two shots up but neither was good.

USC shot 36.9% in the game, including 50.0% in the first half. Auburn shot just 25.4%, including 20.0% from beyond the three point line.

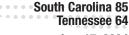
USC was led by Powell, who scored a team-high 19 points and also grabbed a team-high 7 boards. Also scoring in double figures for the Gamecocks were Kerbrell Brown (10) and Josh Gonner (10), who came off the bench after suffering from the flu the past couple days.

USC held its seventh team to 20 points or less in a half when Auburn scored just 19 points in the second half due to USC's smothering defense. To end the game, Auburn made just two of 20 shots.

USC was down nine points a few times in the second half, before taking a 47-45 lead with 58 seconds left in regulation. AU tied the score with two-Watson free throws with 35 seconds to go. USC tried in vain to score and AU also had a last second shot go astray to push the game to overtime.

South Carolin: Powell f Brown f Balkman f Kinsey g Boynton g Kelley, Tre Gonner Wallace Howell TEAM Totals.	8-13 5-12 0-6 4-10 0-2 0-3 4-9 1-3 2-7 24-65	1-2 0-5 0-2 0-3 0-2 0-0 2-4 0-2 0-0 3-20	2-4 0-0 0-1 0-2 0-0 0-0 0-0 0-0 0-0 2-7	7 2 4 3 4 2 3 4 4 11 44	3 1 3 0 2 0 5 18	PTS 19 10 0 8 0 10 2 4 53	AS 0 1 1 0 4 2 2 1 1 1 12	TO 0 1 3 2 0 1 1 2 13	BS 0 4 0 1 0 3 1 9	1 2 3 0 1 0 9	MIN 34 26 17 29 43 11 35 12 18 225
	st Half: st Half:	1-81 1-42	2.5%	2r	nd Ha	lf: 2-9	-38 2 9 22.2 2 50.0	2%	Ga	me:	36.9% 15.0% 28.6%
Auburn FG-J KILLINGSWORT ROBINSON f DAVIS c YOUNG g WATSON a	A 3G-A TH f 4-14 2-6 3-7 3-12	3-10 0-2 0-0 2-5	RB 0-0 4-7 1-2 0-0 3-4	PF 6-7 15 9 2 6	PTS 9 2 2 2 2	AS 2 12 5 8 11	TO 12 3 0 2 2	BS 1 3 4 4 2	ST 0 1 6 0 0	MIN 0 2 1 2 0	3 37 41 30 23 37
BROWN MONROE LeMELLE CURTIS TEAM	0-3 0-7 0-3 1-1	0-1 0-3 0-2 0-0	0-0 0-0 1-2 0-0	1 1 0 0 7	0 2 1 0	0 0 1 2	1 3 0 0	1 2 0 0	0 0 0 1	0 1 0 0	14 30 8 5
	st Half: st Half:	9-29 2-10 8-11	31.0% 20.0%	62r 62r	nd Ha	lf: 2-	10 20	.0%	Ga	me: me:	225 25.4% 20.0% 68.2%
Score by Perio South Carolina Auburn	28	1st 22 19	25 4	6 51	Total 53		_				

Officials: Ted Valentine, Bob Donato, Doug Simons Technical fouls: South Carolina-None. Auburn-KILLINGSWORTH, Marco. Attendance: 9758



Jan. 17, 2004 Columbia, S.C. Colonial Center (17,806)

In front of the largest crowd to ever see a basketball game in the state of South Carolina, the Gamecock basketball team defeated Tennessee 85-64 - it's largest margin of victory at home against an SEC team since USC defeated Alabama on Feb. 19, 2000 (also 21 points, 82-61). It is the best start in conference play since the 96-97 team opened 4-0.

It was Coach Odom's 50th win as a Gamecock. He now is 50-33 at Carolina. The only USC coach to reach the 50 win mark faster was Frank Johnson in 1974, needing only 79 games.

Josh Gonner set career highs in points (24, previous 19), field goals made (10, previous 8), and field goal percentage (.769, previous .667). Carlos Powell continued his double figures steak this year, scoring 12 points with a game-high seven rebounds and seven assists (tying his career high). Brandon Wallace continued to impress Gamecock fans with three blocks and Renaldo Balkman had two rim-shaking slam dunks to lead the team with 12 total this season.

USC led from start to finish, with Tennessee only coming as close at nine in the opening minutes. The Gamecocks made 64.7% (11-17) of its 3-point attempts, which is the highest percentage during Odom's tenure at USC. The 63.6% was the best shooting percentage during Odom's tenure as well — with USC hitting 35 of 55 of their field goals.

oo or their field gould.												
Tennessee		FG-A	3G-A	FT-A	RB	PF	PTS	AS	TO	BS	ST	MIN
Crump	f	4-8	1-1	6-7	4	0	15	0	2	0	0	33
Hendrix, J.	f	1-2	0-0	2-3	4	3	4	1	1	0	1	23
McFadgon	g	3-13	1-5	0-0	3	0	7	1	0	0	0	31
Winchester	g	4-7	2-5	0-0	3	2	10	0	2	0	1	26
Watson	g	6-12	2-3	1-2	1	1	15	2	3	0	3	39
Herndon	-	1-1	0-0	0-0	1	0	2	0	1	1	1	6
Wingate		2-3	0-0	1-3	3	1	5	1	1	0	0	16
Asumnu		0-0	0-0	2-5	1	2	2	1	1	0	0	15
Bradshaw		2-6	0-0	0-0	2	4	4	1	1	0	0	11
TEAM					5				1			
Totals		23-52	6-14	12-20	27	13	64	7	13	1	6	200
TOTAL FG%	5 1s	t Half:	9-23	39.1%	6 2r	nd Ha	lf: 14	-294	8.3%	Ga	me:	44.2%
3-Pt. FG%		t Half:					alf: 3-0			Ga	me:	42.9%
F Throw %	15	t Half:	6-10	60.0%	6 2r	nd Ha	alf: 6-	10 60	.0%	Ga	me:	60.0%
DEADBALL	REE	BOUND	S: 1									
South Caro	lina	FG-A	3G-A	FT-A	RR	PF	PTS	AS	то	BS	ST	MIN
Powell	f	5-10	2-3	0-1	7	2	12	7	2	0	0	27
Balkman	f	3-5	0-0	0-0	2	2	6	1	3	1	Ő	21
Howell	c	4-5	0-0	0-0	4	4	8	0	Ő	0	Ő	26
Boynton	g	5-10	3-7	0-0	6	2	13	7	1	õ	1	37
Gonner	g	10-13	3-4	1-3	1	1	24	5	1	1	0	34
Kellev	5	0-0	0-0	0-0	0	1	0	1	1	0	1	6
Howell		0-0	0-0	0-0	0	0	0	1	0	0	0	1
Joneliunas		0-0	0-0	0-0	1	0	0	0	0	0	0	1
Everett		0-0	0-0	0-0	0	1	0	1	0	0	0	1
Kinsey		5-8	1-1	2-2	3	1	13	2	2	0	1	19
Land		0-0	0-0	0-0	0	0	0	0	0	0	0	1
Brown		3-3	2-2	1-1	3	4	9	0	0	0	1	12
Wallace		0-1	0-0	0-0	1	1	0	0	0	3	0	13
Chappell		0-0	0-0	0-0	0	0	0	0	0	0	0	1
TEAM					3				1			
Totals		35-55	11-17	4-7	31	19	85	25	11	5	4	200
TOTAL FG%	15	t Half:	17-27	7 63.0	% 2 r	nd Ha	lf: 18	-28 6	4.3%	Ga	me:	63.6%
3-Pt. FG%	15	t Half:	5-95	5.6%	2r	nd Ha	lf: 6-	3 75.0	0%	Ga	me:	64.7%
F Throw %	15	t Half:	1-42	5.0%	2r	nd Ha	lf: 3-3	3 100	%	Ga	me:	57.1%
DEADBALL												
Coore hu D		de.	1st	2nd [·]	Tatal							
Score by Po	51100	12	ISC	ZIIU	rotal							

core by Periods	1st	2nd	Tota
ennessee	27	37	64
outh Carolina	40	45	85

Officials: Andre Pattillo, Tim Clougherty, Carlos Reyes Technical fouls: Tennessee-None. South Carolina-None. Attendance: 17806 LPT

Έ.



 \sim

LSU 55 Jan. 24, 2004 Columbia, S.C. Colonial Center (17,927)

Carlos Powell hit a key three late to help No. 25 Carolina over LSU 61-55. That one three might have been the most important attempt of the day, but either way – it was the only three of the day for USC (1-23).

The crowd of 17,927 was the largest crowd to ever see a basketball game in the state of South Carolina. The win marks the second best start for USC in SEC play after five games. The best start came in 1996-97 when Carolina went 5-0. That season USC won the SEC title.

Powell scored in double figures for the 20th straight game, scoring 12 points with four rebounds and four steals. Rolando Howell played the most minutes of the year, 27, in probably his best effort of the year. Howell scored 12 points, seven rebounds and collected two assists and a steal. Also scoring in double figures was Josh Gonner (10) and Renaldo Balkman (11).

USC shot just 38.2% due to the fact it shot 4.3% from the three point line. LSU shot 39.1%. LSU turned the ball over 23 times to USC's nine times with USC stealing the ball 14 times.

USC led 29-21 with 2:42 to go in the first half before LSU closed out the first half with a 7-0 run. LSU took a 34-31 lead on a 15-2 run. The score was tied 34 all at 14:08 before LSU took a 41-36 lead at 12:43. Renaldo Balkman hit a jump shot and was fouled, scoring one free throw to make it 43-42 LSU at 9:41 to cap a 6-0 Gamecock run.

USC went up 47-45 with seven minutes to play, with the two teams going back and forth, knotting it up t 50 with two minutes to play. Carlos Powell hit the key three to put USC up 53-52 at 1:33.

With 22 seconds to go, a double technical was called against Mike Boynton and Rolando Howell and another LSU player. USC held on for the win.

LSU	FG-A	3G-A	FT-A	RB	PF	PTS	AS	то	BS	ST	MIN
Koundjia f	2-9	0-5	0-0	3	5	4	1	2	0	0	27
Lloreda f	7-12	0-0	5-9	16	4	19	0	3	1	1	32
Bass f	1-5	0-1	3-4	3	1	5	1	2	1	1	32
Whipple g	1-3	0-2	4-4	5	1	6	3	4	0	0	25
Hudson g	1-3	0-2	0-0	3	5	2	0	4	1	1	24
Mitchell	4-8	3-6	0-0	2	4	11	0	3	0	3	27
Minor	2-5	1-3	1-3	1	4	6	2	5	0	0	16
Lazare	0-1	0-0	2-2	4	0	2	1	0	0	0	13
Neltner	0-0	0-0	0-0	2	0	0	0	0	0	0	4
TEAM Totals	18-46	4-19	15-22		24	55	8	23	3	6	200
										-	
TOTAL FG%	1st Ha										
3-Pt. FG%	1st Ha										1.1%
F Throw % DEADBALL RE	1st Ha		13 69.	2%	zna	Hait: 6	5-9 6	0.7%	Gar	ne: b	8.2%
South Carolina Powell f	a FG-A 5-12				PF	PTS	AS	TO	BS		MIN
		1-4	1-3	4	3	12	1	2	0	4	33
Kinsey f	0-6	0-3	1-2	3	3	1	2	2	0	1	24
Kinsey f Brown f	0-6 3-5	0-3 0-1	1-2 0-0	3 5	3 3	1 6	2 0	2 0	0 2	1	24 13
Kinsey f Brown f Boynton g	0-6 3-5 2-9	0-3 0-1 0-7	1-2 0-0 2-2	3 5 2	3 3 5	1 6 6	2 0 1	2 0 1	0 2 0	1	24 13 33
Kinsey f Brown f Boynton g Gonner g	0-6 3-5 2-9 3-11	0-3 0-1 0-7 0-5	1-2 0-0 2-2 4-6	3 5 2 1	3 3 5 1	1 6 6 10	2 0 1 2	2 0 1 2	0 2 0 0	1 1 1 2	24 13 33 34
Kinsey f Brown f Boynton g Gonner g Kelley	0-6 3-5 2-9 3-11 0-1	0-3 0-1 0-7 0-5 0-1	1-2 0-0 2-2 4-6 0-0	3 5 2 1 0	3 3 5 1 0	1 6 10 0	2 0 1 2 1	2 0 1 2 1	0 2 0 0 0	1 1 1 2 0	24 13 33 34 7
Kinsey f Brown f Boynton g Gonner g Kelley Wallace	0-6 3-5 2-9 3-11 0-1 1-2	0-3 0-1 0-7 0-5 0-1 0-1	1-2 0-0 2-2 4-6 0-0 1-2	3 5 2 1 0	3 5 1 0 1	1 6 10 0 3	2 0 1 2 1 2	2 0 1 2 1 0	0 2 0 0 0 0	1 1 2 0 2	24 13 33 34 7 7 7
Kinsey f Brown f Boynton g Gonner g Kelley Wallace Balkman	0-6 3-5 2-9 3-11 0-1 1-2 4-6	0-3 0-1 0-7 0-5 0-1	1-2 0-0 2-2 4-6 0-0	3 5 2 1 0	3 3 5 1 0	1 6 10 0	2 0 1 2 1	2 0 1 2 1	0 2 0 0 0	1 1 1 2 0	24 13 33 34 7 7 22
Kinsey f Brown f Boynton g Gonner g Kelley Wallace	0-6 3-5 2-9 3-11 0-1 1-2	0-3 0-1 0-7 0-5 0-1 0-1 0-1	1-2 0-0 2-2 4-6 0-0 1-2 3-6	3 5 1 0 3	3 5 1 0 1 2	1 6 10 0 3 11	2 0 1 2 1 2 1	2 0 1 2 1 0 0	0 2 0 0 0 0 0	1 1 2 0 2 2	24 13 33 34 7 7 7
Kinsey f Brown f Boynton g Gonner g Kelley Wallace Balkman Howell	0-6 3-5 2-9 3-11 0-1 1-2 4-6	0-3 0-1 0-7 0-5 0-1 0-1 0-1 0-0	1-2 0-0 2-2 4-6 0-0 1-2 3-6 6-8	3 5 2 1 0 3 7 4	3 5 1 0 1 2	1 6 10 0 3 11	2 0 1 2 1 2 1	2 0 1 2 1 0 0	0 2 0 0 0 0 0	1 1 2 0 2 2 1	24 13 33 34 7 7 22
Kinsey f Brown f Boynton g Gonner g Kelley Wallace Balkman Howell TEAM	0-6 3-5 2-9 3-11 0-1 1-2 4-6 3-3 21-55	0-3 0-1 0-7 0-5 0-1 0-1 0-1 0-0 1-23	1-2 0-0 2-2 4-6 0-0 1-2 3-6 6-8 18-29	3 5 1 0 3 7 4 29	3 5 1 0 1 2 4 22	1 6 10 3 11 12 61	2 0 1 2 1 2 1 2 1 2 1 2 1 2 1 2 1 2	2 0 1 2 1 0 0 1 9	0 2 0 0 0 0 0 0 0 0 0 0 0 0 0 0 0 0	1 1 2 0 2 2 1 14	24 13 33 34 7 7 22 27 200
Kinsey f Brown f Boynton g Gonner g Kelley Wallace Balkman Howell TEAM Totals	0-6 3-5 2-9 3-11 0-1 1-2 4-6 3-3 21-55 1st Ha 1st Ha	0-3 0-1 0-7 0-5 0-1 0-1 0-1 0-0 1-23 iff: 11-	1-2 0-0 2-2 4-6 0-0 1-2 3-6 6-8 18-29 -27 40	3 5 2 1 0 3 7 4 29 0.7%	3 5 1 0 1 2 4 22 2nd	1 6 10 0 3 11 12 61 Half: 1 Half: 1	2 0 1 2 1 2 1 2 1 2 1 2 1 2 1 2 1 2 1 2	2 0 1 2 1 0 0 1 9 35.7' 7.7%	0 2 0 0 0 0 0 0 0 0 0 0 0 0 0 0 0 0 0 0	1 1 2 0 2 2 1 14 ne: 3 ne: 4	24 13 33 34 7 22 27 200 8.2%
Kinsey f Brown f Boynton g Gonner g Kelley Wallace Balkman Howell TEAM Totals TOTAL FG% 3-Pt. FG% F Throw %	0-6 3-5 2-9 3-11 0-1 1-2 4-6 3-3 21-55 1st Ha 1st Ha 1st Ha	0-3 0-1 0-7 0-5 0-1 0-1 0-1 0-0 1-23 iff: 11- iff: 0-1 iff: 7-1	1-2 0-0 2-2 4-6 0-0 1-2 3-6 6-8 18-29 -27 40	3 5 2 1 0 3 7 4 29 0.7%	3 5 1 0 1 2 4 22 2nd	1 6 10 0 3 11 12 61 Half: 1 Half: 1	2 0 1 2 1 2 1 2 1 2 1 2 1 2 1 2 1 2 1 2	2 0 1 2 1 0 0 1 9 35.7' 7.7%	0 2 0 0 0 0 0 0 0 0 0 0 0 0 0 0 0 0 0 0	1 1 2 0 2 2 1 14 ne: 3 ne: 4	24 13 33 34 7 22 27 200 8.2%
Kinsey f Brown f Boynton g Gonner g Kelley Wallace Balkman Howell TEAM Totals TOTAL FG% 3-Pt. FG%	0-6 3-5 2-9 3-11 0-1 1-2 4-6 3-3 21-55 1st Ha 1st Ha 1st Ha	0-3 0-1 0-7 0-5 0-1 0-1 0-1 0-0 1-23 iff: 11- iff: 0-1 iff: 7-1	1-2 0-0 2-2 4-6 0-0 1-2 3-6 6-8 18-29 -27 40	3 5 2 1 0 3 7 4 29 0.7%	3 5 1 0 1 2 4 22 2nd	1 6 10 0 3 11 12 61 Half: 1 Half: 1	2 0 1 2 1 2 1 2 1 2 1 2 1 2 1 2 1 2 1 2	2 0 1 2 1 0 0 1 9 35.7' 7.7%	0 2 0 0 0 0 0 0 0 0 0 0 0 0 0 0 0 0 0 0	1 1 2 0 2 2 1 14 ne: 3 ne: 4	24 13 33 34 7 22 27 200 8.2%
Kinsey f Brown f Boynton g Gonner g Kelley Wallace Balkman Howell TEAM Totals TOTAL FG% 3-Pt. FG% F Throw %	0-6 3-5 2-9 3-11 0-1 1-2 4-6 3-3 21-55 1st Ha 1st Ha BOUND	0-3 0-1 0-7 0-5 0-1 0-1 0-1 0-0 1-23 iff: 11- iff: 0-1 iff: 7-1	1-2 0-0 2-2 4-6 0-0 1-2 3-6 6-8 18-29 -27 40	3 5 2 1 0 3 7 4 29).7% % 3%	3 5 1 2 4 22 2nd 2nd	1 6 10 0 3 11 12 61 Half: 1 Half: 1	2 0 1 2 1 2 1 2 1 2 1 2 1 2 1 2 1 2 1 2	2 0 1 2 1 0 0 1 9 35.7' 7.7%	0 2 0 0 0 0 0 0 0 0 0 0 0 0 0 0 0 0 0 0	1 1 2 0 2 2 1 14 ne: 3 ne: 4	24 13 33 34 7 22 27 200 8.2%

LSU 26 29 55 South Carolina 29 32 61

Officials: Tony Greene, John Hampton, Mike Nance. Technical fouls: LSU-Lloreda, Jaime; TEAM. South Carolina-Boynton, Mike; Howell, Rolando. Attendance: 17927



South Carolina won its fifth straight SEC game, defeating Vanderbilt on the road 57-55 to hand the 'Dores their first loss of the season at home. The 18-2 start matches USC Head Coach Dave Odom's best start ever as a head coach (1996-97, Wake Forest).

USC shot just 38.2%, but the 'Dores shooting was also dismal as they shot 35.4%, including 23.8% from beyond the arc. USC shot a perfect 11 of 11 from the charity stripe.

USC was led by Josh Gonner, who scored 17 points with three rebounds and five steals. Carlos Powell scored 10 points, keeping his streak of scoring in double figures alive at 21 games (including every game this season). Tre Kelley added a game-high five assists and Rolando Howell was 6-6 from the free throw line, scoring eight points with a team-high eight rebounds.

The game featured four ties and 10 lead changes. South Carolina's largest lead of the game was six at the 11:37 mark in the second half.

USC went to the lockerroom down 32-28, but came of the lockerroom and put together a 14-6 run prior to Vandy going on a 7-0 run of its own.

Josh Gonner stole the ball and made a basket to make it 55-53 USC with less than 30 seconds left. A Vandy dunk by Matt Freije knotted the score at 55-55 with 9.2 seconds left to play.

Gonner drove down the floor, tossed a lay-up, which missed but Kerbrell Brown tipped the ball in with 1.2 seconds to go to seal the Gamecocks 18th win of the season. A last second Freije shot from halfcourt bounced off the back-board.

USC's Renaldo Balkman and Vandy's Corey Smith were both ejected in the first half. Balkman was ejected for a flagrant foul while Smith was ejected for fighting. Freije was also issued a technical for throwing the ball at USC's Kelley in the first half.

South Carolina Powell f Brown f Kinsey g Boynton g Gonner g Kelley Wallace Balkman Howell TEAM Totals	4-11 0-1 4-8 0-3 2-6 0-2 1-3 1-3 6-15 2-7 1-5 1-2 1-1 0-0 1-1 0-0 1-5 0-0 21-55 4-18	2-2 5 0-0 6 0-0 2 0-0 1 3-3 3 0-0 3 0-0 1 0-0 3 6-6 8 4 11-11 36	PF PTS 1 10 0 8 3 4 5 3 1 17 2 3 3 2 1 2 4 8 20 57	AS TO 1 3 2 0 1 4 1 1 2 2 0 0 1 1 2 2 0 0 1 1 0 3 13 17	0 1 0 0 0 0 2 2 5	ST MIN 1 31 2 29 0 17 0 26 5 35 0 21 1 6 0 10 2 25 11 200
TOTAL FG% 3-Pt. FG% F Throw % DEADBALL RE	1st Half: 10 1st Half: 2- 1st Half: 6- BOUNDS: 0,	12 16.7% 6 100%		2-6 33.3%	Gam	e: 38.2% e: 22.2% e: 100%
Vanderbilt Terrell f Freije f Smith f	FG-A 3G-A 2-5 0-0 7-19 4-11 0-0 0-0	FT-A RB 0-0 3 8-8 11 0-0 1	PF PTS 4 4 3 26 2 0	AS TO 1 3 1 3 0 1	BS 0 0	ST MIN 0 20 1 38 0 7
Moore g Holwerda g Payton Lakey Przybyszewski Cage Hundley Skuchas TEAM	0-0 0-0 2-12 1-6 2-2 0-0 0-0 0-0 0-1 0-1 0-0 0-2 4-6 0-1 0-1 0-0	2-4 3 0-3 2 0-0 0 1-3 4 0-0 1 0-0 1 4-5 6 1-2 1 2	$\begin{array}{cccccccccccccccccccccccccccccccccccc$	1 2 0 3 0 0 5 2 0 0 0 0 1 1 0 2	0 1 0 1 0 0 0	0 7 2 25 2 28 0 1 2 18 0 4 0 9 0 33 0 17
Totals	17-48 5-21	16-25 35	17 55	9 17	2	7 200
TOTAL FG% 3-Pt. FG% F Throw % DEADBALL RE	1st Half: 10 1st Half: 3- 1st Half: 9- BOUNDS: 2	7 42.9%	2nd Half:	2-14 14.39	Gan	ne: 35.4% ne: 23.8% ne: 64.0%
Score by Perio South Carolina	ds 1st 28	2nd Tota 29 57	I			

Vanderbilt 32 23 55

Officials: Mike Stuart, Ed Corbett, Mike Kitts Technical fouls: South Carolina-None. Vanderbilt-Freije, Matt. Attendance: 12824



Ole Miss 79 No. 24 USC 68 Jan. 31, 2004 Oxford, Miss. Tad Smith Coliseum (4,848)

Despite making 23 of 29 free throws, USC kept its streak of never winning in the state of Mississippi going as USC is 0-7 now in Oxford. Ole Miss won 79-68, scoring 17 second chance points to USC's four.

Ole Miss was led by Justin Reed who scored a personal best 32 points with 11 rebounds - the most points USC has given up to an individual this year. It is also the most points a team has scored against the Gamecocks this year.

USC was led by Josh Gonner, who put in 20 points with four rebounds, two assists and five steals in 39 minutes. USC also saw Carlos Powell (14), Tre Kelley (11) and Rolando Howell (10) score in double figures. It is the 22nd game in a row Powell has hit double figures as he has scored in double figures every game this season.

USC took a 14-7 lead in the first half but the two battled back and forth, tying it at 24, 26 and leaving the court at half-time with each squad owning 30 points.

The second half did not start like USC planned with the Rebels jumping out to 37-30 lead. USC got within one on a Gonner three pointer (41-40) but that was as close as they would get the rest of the game.

USC shot 40.0% to Ole Miss' 46.4% from the field. Both teams made 23 free throws in a game that saw two Gamecocks (Kerbrell Brown, Howell) foul out. It was the third game in a row USC has seen at least one player foul out.

obe has seen at least one player rour out.											
South Carolin					PF	PTS	AS	TO	BS		MIN
Powell f	4-11	0-1	6-8	5	3	14	0	1	2	0	34
Kinsey f	0-4	0-2	0-0	4	3	0	2	0	0	2	28
Brown f	2-5	1-2	1-2	3	5	6	0	5	2	1	20
Boynton g		1-3	2-2	7	2	7	5	2	0	0	39
Gonner g	6-12	3-7	5-7	4	4	20	2	4	0	5	39
Kelley	3-5	0-1	5-6	1	1	11	2	1	0	1	15
Wallace	0-1	0-1	0-0	2	3	0	0	0	0	0	10
Howell	3-7	0-0	4-4	0	5	10	1	2	1	2	15
TEAM				2							
Totals	20-50	5-17	23-29	28	26	68	12	15	5	11	200
TOTAL FG%	1st Ha	lf: 11	-27 40).7%	2nd	Half:	9-23	39.1%	Gar	ne: 4	0.0%
3-Pt. FG%	1st Ha					Half: 1					9.4%
F Throw %	1st Ha		71.4	%	2nd	Half:	18-22	81.8	%Gar	ne: 7	9.3%
DEADBALL R	EBOUND	S: 5									
Ole Miss	FG-A	3G-A	FT-A	RB	PF	PTS	AS	TO	BS	ST	MIN
Harper f	5-13	1-5	2-3	4	2	13	2	6	0	1	33
Reed f	10-19	1-3	11-11	11	2	32	2	3	1	1	39
Rhodes f	0-0	0-0	0-0	1	1	0	0	1	0	0	4
Abernethy g	1-3	0-2	4-4	2	2	6	4	0	0	1	22
Johnson g	4-9	1-5	0-0	3	3	9	4	3	0	1	37
Moore	1-1	0-0	2-2	2	2	4	0	0	0	0	8
Fox	2-5	1-4	1-2	5	2	6	0	0	0	0	20
Nunnery	1-2	0-0	0-2	0	3	2	1	2	0	2	18
Glass	0-0	0-0	1-2	1	0	1	1	0	0	1	7
Eddie	2-4	0-0	2-4	3	4	6	0	1	0	0	11
Jackson	0-0	0-0	0-0	0	1	0	0	0	0	0	1
TEAM	~~ ~~		~~ ~~	5	~			40		-	
Totals	26-56	4-19	23-30	37	22	79	14	16	1	7	200
TOTAL FG%	1st Ha	l if: 11	-25 44								
3-Pt. FG%	1st Ha										1.1%
F Throw %	1st Ha			0%	2nd	Half:	16-20	0.08 (%Gar	ne: 7	6.7%
DEADBALL R	EBOUND	S: 2, 1									
Score by Peri	ods	1st	2nd	Tota	I						

ore by Periods	1St	2nd	lotal	
ith Carolina	30	38	68	
Miss	30	49	79	

Sou Ole

Officials: Tom Lopes, J.B. Caldwell, Mike Nance Technical fouls: South Carolina-None. Ole Miss-None. Attendance: 4848



No. 25 USC 90 Alabama 82 OT Feb. 4. 2004 Columbia, S.C. Colonial Center (16,227)

South Carolina won its second overtime game this season, defeating Alabama 90-82. The two teams combined for the most points ever in the Colonial Center with USC setting a facility record with the 90 points.

.

Three pointers seemingly fell from the sky, with the Gamecock connecting on 14 of 25 (56%) and the Tide hitting 16 of 31 (51.6%). The 14 threes by USC is one off the school record (15 vs. Cincinnati, 2/15/97), but second all-time. In addition, 'Bama's 16 were second-best in school history for an opponent.

USC shot 56.1% to 'Bama's 46.7%.

USC had all five starters in double figures, including Josh Gonner, who scored a team-high 22 points. Renaldo Balkman led the Gamecocks with a game-high eight rebounds. The other Carolina players in double figures included Carlos Powell (13), Kerbrell Brown (16), Renaldo Balkman (11) and Mike Boynton, Jr. (12). Boynton hit four three's for the 10th time in his career

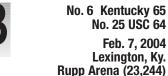
USC took a 39-32 lead the lockerroom at halftime, ending the first half on a 12-0 run. USC led by as many as 15 in the second half (12:11), but a couple mini-runs by 'Bama put the Tide back on the map with 3:45 left the score was tied at 65.

The two teams traded three pointers twice, with Kerbrell Brown hitting one with 19.7 seconds left on the clock to tie it at 71 and push it to OT.

USC was on fire in the OT period, putting up a 12-0 before the Tide were able to score. USC outscored the Tide 19-11 in the OT period.

ouiscorei	i uic	nuc i	J-1	1 11	i ui	υ	i pe	.110	u.	
Alabama WINSTON f DAVIDSON f JSHELTON g SMITH g PETTWAY g DAVIS THOMAS BROCK TEAM TOTAIS	6-14 1-3 8-18 5 3-5 5-10 1-3 4-7 0-0	0-0 0-2	7 6 4 2 4 2 3 0 5	PF 2 3 2 4 5 3 0 22	PTS 20 2 23 8 14 4 11 0 82	AS 3 0 3 6 1 2 0 0 15	TO 3 2 5 2 1 3 0 0 16	BS 0 0 0 0 0 0 0 0 0 0	ST 1 0 0 3 0 0 0 0 4	MIN 40 28 40 32 40 19 22 4 22 4 225
TOTAL FG% 3-Pt. FG% F Throw % DEADBALL RE	1st Hal 1st Hal	f: 11-22 5 f: 5-12 41 f: 5-8 62. f: 2	.7%	2nd		11-16	68.8	%Gar	ne: 5	
South Carolina Powell f Brown f Balkman f	6-12 6-8	3G-A FT- 1-3 0-0 4-5 0-0 0-0 1-2	6 7	PF 3 5 3	PTS 13 16 11	AS 3 1 3	TO 2 2 3	BS 0 0 2	ST 0 0 3	MIN 40 25 30
Boynton g Gonner g Kelley Kinsey Wallace Howell TEAM	4-7 5-11 2-3 3-5 0-0	4-7 0-2 3-6 9-10 1-2 2-2 1-2 0-0 0-0 0-0 0-0 0-1	2 0 0 2 0	2 3 1 0 2	12 22 7 7 0 2	6 2 0 0 1	2 2 0 0 1	1 0 1 0 1	1 1 0 0 0	40 34 19 12 6 19
Totals	32-571	4-2512-1		19	90	16	12	5	5	225
TOTAL FG% 3-Pt. FG% F Throw % DEADBALL RE	TOTAL FG% 1st Half: 15-25 60.0%2nd Half: 13-26 50.0% Game: 56.1% 3-Pt.FG% 1st Half: 7-13 53.8% 2nd Half: 5-9 55.6% Game: 56.0%									
Score by Perio Alabama South Carolina	ods	1st 2nd 32 39 39 32	0T 11 19	Tota 82 90	I					

Officials: Jim Burr, Karl Hess, Mike Eades. Technical fouls: Alabama-None South Carolina-None. Attendance: 16227



Both teams gave the 23,244 fans a game worth

the money. With a chance to win the game in the

last seconds, Kerbrell Brown's shot hit the back-

board and clanged out of bounds, giving No. 6

Kentucky a hard-fought 65-64 win over No. 25

Carolina. The win was UK head coach Tubby

The game, which featured 11 lead changes and

eight ties, saw the largest lead of the game

belonging to the Gamecocks (17-11 in the first

half). USC shot 46.4% to Kentucky's 41.4% from

the field. USC was just 6 of 11 from the free throw

line, shooting none in the first half, to the 'Cats 14

Carlos Powell and Mike Boynton, Jr. both finishing

with a team-high 12 points. Renaldo Balkman

added 11 with Josh Gonner scoring 10. Powell led

the team with seven rebounds as USC turned the

The two teams went the locker room knotted up

In the second half, the two teams battled back

at 27. Twice in the first half, USC's defense stopped

Kentucky from making a field goal (17:13-11:59

and forth. USC went up 59-57 on a Balkman put-

back at 3:40 and then USC went up 63-62 on

Carlos Powell made the first, but missed the back-

UK took a 65-63 on a Daniels basket at 1:09.

3 3 12 2 2 0

0

2 5 0 2 2 0

26-56 6-17 6-11 26 16 64 3 10 6

PF PTS AS

8 2 2

1st Half: 13-33 39.4%2nd Half: 13-23 56.5%Game: 46.4%

17

11 0 2 1 0 2 1 30 37

15

8 3 3

10 2 0

0

1st Half: 10-28 35.7%2nd Half: 14-30 46.7%Game: 41.4%

 1st Half:
 2-10
 20.0%
 2nd Half:
 1-6
 16.7%
 Game:
 18.8%

 1st Half:
 5-7
 71.4%
 2nd Half:
 9-10
 90.0%
 Game:
 82.4%

1 2 2

0

2 2 2

ō

6

3 1

0 0

24-58 3-16 14-17 41 13 65 9

1st2nd Total273764273865

CAROLINA-None. UK-None. Attendance: 23,244

Officials: Gerald Boudreaux Joe Lindsay, Bert Smith Technical fouls: SOUTH

0-0 0

0

Õ

то BS ST MIN

0

0 0 0 1 0

Ō

Õ

12 3 4 200

то RS ST MIN

ò

2 0 0

0

2nd Half: 5-8 62.5% Game: 35.3% 2nd Half: 6-10 60.0% Game: 54.5%

0 3

0 0

2 0 35 22

0

30 13 18

21

7 200

0 36

0

35

28 7

0

0

0 0 10 3 5 9

Ó Ō

õ Õ

Boynton's fourth three of the second half.

end of his free throws to make it 65-64 UK.

3 2 10 0 4 0 0

0 1

1 1

0-0

6-6 11

USC had four players in double figures, with

Smith's 100th career SEC win.

ball over 10 times to UK's 12.

and then from 10:04 to 7:17).

South Carolina FG-A 3G-A FT-A RB

5-9 1-7 0-1 2-4 0-2 0-1

5-5 0-0 1-2 5 3 3 1 11 12 0 0 0 0 0 2 21 38

4-11 4-10 0-0

4-9 1-3 1-2 3-3 1-1 1-1

1-4 0-0 0-0

0-0

2-7 0-0 1-1 5

1st Half: 1-9 11.1% 1st Half: 0-1 0.0%

Kentucky FG-A 3G-A FT-A RB PF PTS AS

3-11 0-2 2-3

0-1 0-0 0-0 0-0

7-11 0-0 3-4 9

5-13 1-5 0-1 1-1 6-6 9

4-7

0-1

0-0

1-2 0-0 0-0

1-3 0-1 0-0

Powell

Brown

Balkman

Boynton g q

Gonner

Kinsey Wallace

Howell

TEAM

Totals TOTAL FG%

3-Pt. FG% F Throw %

Daniels

Hayes Hawkins

Barbour

Moss

Carrier

Obrzut

Cote Perry

ΤFΔΜ

Totals.

TOTAL FG% 3-Pt. FG% F Throw %

Score by Periods

South Carolina Kentuckv

Azubuike

DEADBALL REBOUNDS: 1,3

α 3-9 0-1 1-6 0-0 3-3 0-0

DEADBALL REBOUNDS: 0.1

Kelley

of 17.



No. 25 USC 75 OT Feb. 11. 2004

No. 6 Miss. State 79

Columbia, S.C. Colonial Center (17,792)

Timmy Bower's three-pointer with 7.2 seconds on the clock knotted the score at 71 and pushed it to overtime. No. 6 Mississippi State got the best of No. 25 Carolina, taking a 79-75 win in overtime. USC is now 2-1 in SEC overtime games this year, while MSU moves to 10-0 on the road this season.

Senior Rolando Howell led the charge against the Bulldogs, putting together arguably one of his best-ever collegiate games. He tied a career high with 24 points, set a career high with four blocks and brought down a season-high 11 rebounds. It was the 10th double-double of his career.

USC also saw Carlos Powell (11), Josh Gonner (12) and Tre' Kelley (10) score in double figures.

The Gamecocks shot 44.8% to MSU's 41.%. Neither team lit up the foul line, with USC hitting 53.6% of its shots (15-28) and the 'Dawgs shooting 47.1 % (16 of 34). The Gamecocks were 1-6

USC had a 12-point lead, but let it slip away in the final five minutes of regulation. The Gamecocks were outrebounded 40-49, but had 10 blocked shots to the 'Dawgs one.

During the first three minutes of overtime, the teams combined to miss nine-of-12 three throws, leaving Mississippi State with a 73-72 lead.

Mike Boynton put USC in front for a short period of time with a 3-pointer. But those were USC's final points. After Lawrence Roberts scored, the Bulldogs hit four free throws in the final minute while USC was missed its final four shots. The Gamecocks made 1-of-6 field goals and 1-of-6 free throws in overtime

anu i-	01-	0 11			VV 3	111	UVC	I UI	nc.			
Miss. State	•		3G-A			PF		AS	T0	BS		MIN
Roberts	f	7-12		4-7	8	4	20	1	3	0	1	44
Power	f	6-10	1-3	1-2	7	4	14	1	1	0	1	40
Vincent	f	4-10	0-0	5-11	18	4	13	0	2	0	2	41
Bowers	g	5-14	3-10	0-0	5	0	13	6	3	1	2	42
Frazier	g	6-18	1-6	2-4	6	5	15	1	0	0	1	30
Ervin		0-2	0-1	4-8	2	2	4	1	1	0	1	21
Buse		0-0	0-0	0-2	0	0	0	0	0	0	0	1
Slater		0-0	0-0	0-0	0	0	0	0	0	0	0	1
Stelmach		0-0	0-0	0-0	0	0	0	0	0	0	0	2
Campbell		0-2	0-0	0-0	0	1	0	0	0	0	0	3
TEAM					3							
Totals		28-68	7-24	16-34	49	20	79	10	10	1	8	225
TOTAL FG% 3-Pt. FG% F Throw % DEADBALL	1s 1s	t Half: t Half:	5-16 5-10	31.3%	5 2	nd H	lalf: 1 lalf: 2 lalf: 5	-6 33	.3%	Gai	me: 2	1.2% 9.2% 7.1%
South Card	olina	FG-A	3G-A	FT-A		PF	PTS	AS	TO	BS	ST	MIN
Powell	f	4-14	2-5	1-4	3	5	11	0	5	0	1	32
Balkman	f	2-3	0-0	1-4	7	4	5	2	1	5	3	27
Howell	С	8-12	0-0	8-9	11	4	24	1	1	4	1	43
Boynton	g	1-5	1-5	1-2	5	4	4	6	4	0	0	39
Gonner	g	4-9	2-6	2-3	0	2	12	0	0	0	1	34
Kelley		4-7	1-2	1-2	1	5	10	3	3	0	0	20
Kinsey		2-5	1-4	1-3	3	2	6	1	0	0	1	15
Brown		1-3	1-2	0-1	5	2	3	0	1	1	0	14
Wallace		0-0	0-0	0-0	2	0	0	0	0	0	0	1
TEAM					3							

26-58 8-24 15-28 40 28 75 13 15 10 7 225 TOTAL FG% 1st Half: 12-29 41.4% 2nd Half: 13-23 56.5% Game: 44.8%
 3-Pt. FG%
 1st Half: 4-13 30.8%
 2nd Half: 3-8 37.5%

 F Throw %
 1st Half: 6-9 66.7%
 2nd Half: 8-13 61.5%
 Game: 33.3% **2nd Half:** 8-13 61.5% **Game:** 53.6% DEADBALL REBOUNDS: 7

Score by Periods 1st 2nd OT Total Mississippi State

Totals

32 39 8 79 34 37 4 75 South Carolina

Officials: John Cahill, Gary Maxwell, Tim Haney Technical fouls: Mississippi State-None, South Carolina-None, Attendance: 17792

No. 25 USC 82 Vanderbilt 75 Feb. 14, 2004 Columbia, S.C. Colonial Center (16,092)

Winning its 20th game of the year, No. 25 USC defeated Vandy 82-75 for its fifth win in a row over the Commodores and its eighth in nine games. USC now leads the all-time series 19-15. Vanderbilt has not won a road game this season.

Rolando Howell paced the Gamecocks with his second straight double-double (11th of his career), picking up 17 points and 12 boards. He also blocked three shots. Tre' Kelley scored a career high in points with 16; Mike Boynton, Jr. hit a career-high with five three-pointers to score 15 points and Josh Gonner had a careerhigh five rebounds.

USC went to the lockerroom with a 46-32 lead after Tre' Kelley hit a last second shot at the half-time buzzer.

USC went on a six point run to put the game out of reach at the 10:57 mark. USC led 74-55 with a little more than 2:45 seconds on the clock before Vandy rattled off a 20-8 run to finish the game. Boynton fouled out at 4:52 of the second half - the third time this season that Boynton has fouled out.

USC shot 46.6% from the field to Vandy's 42.9%. The Gamecocks had struggled from the free throw line the past two games, but this night they shot 80.0%, making 20 of 25 from the charity stripe – including Tre' Kelley's personal best nine of 12. South Carolina's 80% shooting from the free throw line was the second highest this season. The season high is 88.5% (23-for-26) made at Clemson in a 76-61 win.

eremborr n	1 4 7 0 1					
Vanderbilt Freije f Smith f Przybyszewski c Moore g Holwerda g Payton Lakey Cage Hundley Terrell Schnedlitz Skuchas TEAM Totals	FG-A 3G-A 5-13 0-4 1-3 1-2 5-8 2-5 5-8 2-5 7-16 4-10 0-1 0-0 3-4 2-3 0-3 0-0 2-4 1-2 0-3 0-0 2-5 0-0 1-1 0-0 1-4 0-0	$\begin{array}{cccccccccccccccccccccccccccccccccccc$	PF PTS 0 16 3 3 2 12 4 19 3 0 0 0 2 12 1 5 4 0 2 4 0 2 1 2 1 2 2 1 2 7	AS TO 0 0 1 1 1 2 0 1 2 2 0 1 5 6 1 1 1 1 2 0 0 0 0 0 18 17	BS 0 0 0 0 0 0 0 0 0 0 1 0 0 0 1	ST MIN 1 30 0 13 0 21 4 32 0 18 0 5 3 25 1 9 0 21 1 13 0 2 0 11 10 200
3-Pt. FG%	1st Half: 11 1st Half: 3- 1st Half: 7- COUNDS: 0	9 33.3%	2nd Half:	7-17 41.2	% Gai	me: 42.9% me: 38.5% me: 64.7%
	1-6 0-0 3-5 1-2 8-10 0-0 5-8 5-8 3-11 1-2 3-5 1-2 3-6 0-2 1-4 0-1 0-3 0-0 27-58 8-17	0-0 0 0-0 5 1-1 12 0-0 0 2-4 5 9-12 3 2-2 5 4-4 2 2-2 4 4 20-25 40	PF PTS 2 2 2 7 2 17 5 15 1 9 0 16 1 8 2 6 3 2 18 82	AS TO 1 0 1 3 3 1 3 4 4 4 0 4 2 1 0 2 15 19	0 1 3 0 0 0 1 0 3 8	ST MIN 1 18 0 12 1 31 2 30 3 31 0 26 3 16 0 21 0 15 10 200
3-Pt. FG%	,	10 50.0% 9 100% 1	2nd Half: 2nd Half:	3-7 42.9%	Gai	me: 46.6% me: 47.1% me: 80.0%

Vanderbilt 32 43 75

South Carolina	46	36	82

Officials: Tom Eades, Olandis Poole, Jamie Jones Technical fouls: Vanderbilt None. South Carolina-None. Attendance: 16092



No. 25 USC 66 Feb. 21, 2004 Fayetteville, Ark. Bud Walton Arena (17,812)

No. 25 USC gave up a season-high five dunks to host-Arkansas - dropping an 82-66 game in Fayetteville. It snapped USC's two-game winning streak against the Hogs.

Tre' Kelley led the Gamecocks in scoring for the first time in his career, finishing the game with 18 points. It was also a career high for Kelley. Mike Boynton, Jr. was the only other Gamecock in double figures - tallying 11 points, including three three-pointers. Freshman Renaldo Balkman, coming off the bench, had career highs in assists with four and in steals, also with four. Rolando Howell, who had had two straight double-doubles, scored no points and had only two rebounds in 21 minutes.

Both teams played sloppy in the first half, with USC turning the ball over 10 times to Arkansas' 11. USC shot 34.6% in the first half to Arkansas' 34.5%.


Arkansas shot a season-best 65.4% in the second half (for both a USC opponent and its team). The Hogs had four players in double figures. USC shot 40.4% and were just 11 of 17 from the free throw line (64.7%).

While Arkansas won by 16 points, USC pulled within six at the 1:58 mark on a Carlos Powell jump-shot; and were also within six at 1:18 when Kelley hit one of his three three-pointers on the day.

South Carolina Boynton g Gonner g Kinsey er Wallace f Howell c Kelley Powell Brown Balkman TEAM Totals	4-9 3- 1-4 1- 2-5 1- 3-4 0- 0-4 0- 6-12 3- 3-12 0- 2-5 1- 2-2 0- 23-57 9-2 1st Half:	8 0-0 4 4-6 1 0-0 0 0-0 5 3-3 1 1-2 2 2-3 0 1-3 2111-17 9-26 34.	4 1 2 2 2 4 6 4 4 0 6 %						ST MIN 1 32 1 25 1 12 1 15 0 21 0 27 0 23 0 21 4 24 8 200 me: 40.4%	
3-Pt. FG% F Throw % DEADBALL RE	1st Half: 1st Half: BOUNDS:	5-771.4							ne: 42.9% ne: 64.7%	
Arkansas MUKUBU * JONES * BREWER * FERGUSON * FAMUTIMI * DAVIS PHARIS SULLIVAN MODICA HUNTER BLACKMON TEAM Totals	FG-A 3G 2-5 0- 1-3 1- 6-10 1- 2-4 0- 5-11 3- 0-3 0- 1-2 0- 5-10 0- 1-2 0- 0-0 0- 27-55 6-	0 2-2 2 0-0 4 4-5 3 0-0 0 2-2 8 6-6 1 0-0 0 0-0 2 7-8 0 1-1 0 0-0	345462215304	PF 1 2 1 1 3 3 1 1 2 2 0 17	PTS 6 3 17 5 10 19 0 2 17 3 0 82	AS 1 3 5 2 4 2 0 0 1 0 0 1 8	TO 2 3 2 3 1 3 0 0 2 1 0 1 18	BS 0 3 0 0 0 0 1 0 0 0 4	ST MIN 1 21 1 34 4 36 1 15 0 24 0 30 0 5 1 4 0 26 0 20 8 200	
TOTAL FG% 3-Pt. FG% F Throw % DEADBALL RE	1st Half: 1st Half:	2-12 16. 10-11 90	7%	2nd	Half: 4	4-8 50	0.0%	Gar	ne: 49.1% ne: 30.0% ne: 91.7%	
Score by Perio South Carolina	ds 1:		Total 66							

South Carolina254166Arkansas325082

Officials: Doug Shows, Bert Smith, J.B. Caldwell. Technical fouls: South Carolina-None. Arkansas Razorbacks-None. Attendance: 17812



Florida 69 South Carolina 58 Feb. 25, 2004 Gainesville, Fla. O'Connell Center (10,975)

Tied at 53 with 3:48 to play, USC couldn't hold on, letting Florida close out the game on a 16-5 run, dropping a 69-58 game at Gainesville. With the win, Florida sweeps its third straight series against USC and gave coach Billy Donovan his 200th career win as a head coach.

Rolando Howell picked up his third doubledouble in four games, collecting 22 points and 10 boards. He was the only Gamecock in double figures and five slam dunks – a season high for any Gamecock in a game the past two years.

USC shot 40.0% to UF's 47.9%. USC was just 9 of 17 from the free throw line (52.9%) while Florida shot 17 of 21 (81.0%).

The two teams went to the lockerroom with Florida holding a one point edge, 29-28. USC had trailed by 10 at one point in the first half (23-13, 8:48), but USC battled back with a 4-0 run and then a 5-2 run.

The two teams battled back and forth in the second half, with the lead changing hands eight times. USC went up 43-38 but then Florida mounted its comeback. Combined with USC's inability to make a basket in more than seven minutes (13:46 - 6:51), Florida went on a 10-0 run to take control of the game.

Tied at 53-all with 3:48 to play, it looked like it would be a fight to the finish. But UF closed out the game with a 16-5 run, including a 14-2 run at one point.

Howell Kelley Boynton	f c g g g	FG-A 3-8 7-8 2-5 2-11 0-0 1-2 3-8 0-0 2-5 22-55	0-1 0-0 1-4 2-5 1-6 0-0 1-2 0-1 0-0 0-0	1-2 8-13 0-0 0-0 0-0 0-0 0-0 0-0 0-0 0-0 0-0 0-	8 10 2 2 4 0 2 1 5 5	PF 2 1 3 4 0 4 1 0 4 1 0 18	PTS 7 22 5 6 5 0 3 6 0 4 58	AS 1 3 3 3 3 0 0 1 1 0 1 5	TO 1 2 3 2 4 0 0 1 0 0 1 13	BS 0 1 0 0 0 0 0 1 0 0 2	ST 0 0 0 2 0 0 1 0 1 4	MIN 22 35 33 37 33 0+ 6 19 4 11 200
TOTAL FG% 3-Pt. FG% F Throw % DEADBALL		1st Ha 1st Ha 1st Ha OUND	lf: 3-9	33.3	%	2nd	Half: 1 Half: 2 Half: 8	2-10 2	20.0%	Gan	ne: 2	6.3%
Moss Roberson Humphrey Walsh Abukar Appleby Richard Colas	f g g g	FG-A 5-7 3-4 7-13 2-7 4-9 1-4 0-0 1-1 0-3	0-0 0-0	FT-A 2-2 5-6 0-0 6-8 0-0 0-0 2-2 0-1	5 2 3 4 5 2 0 3	PF 321023132	PTS 12 8 24 4 15 2 0 4 0	AS 3 0 7 2 3 0 0 0 0	TO 2 0 0 2 1 0 2 0	BS 0 0 0 0 0 1 0 0 0	ST 1 2 2 2 2 0 0 0 0 0	MIN 32 25 36 33 35 12 5 9 13
TEAM Totals		23-48	6-21	17-21	6 30	17	69	15	7	1	7	200
TOTAL FG% 3-Pt. FG% F Throw % DEADBALL		1st Ha 1st Ha	lf: 3-1	1 27.	3%	2nd	Half: 3	3-10 3	30.0%	Gan	ne: 2	47.9% 8.6% 81.0%
Score by Pe South Carolin		ls	1st 28	2nd '	Total							

outh Carolina	28	30	58	
orida	29	40	69	

Officials: Jim Burr, Karl Hess, Ed Corbett Technical fouls: South Carolina-None. UF-None. Attendance: 10975

USC 63 Georgia 47 Feb. 28. 2004 Columbia, S.C. Colonial Center (17,814)

Holding Georgia without a field goal the last 10:25 of the game, South Carolina ran away with a 63-47 win over the Bulldogs. It was the third series sweep over Georgia for USC since it joined the SEC.

It was bittersweet though as USC senior forward Rolando Howell went down around the 18 minute mark of the second half with the broken left wrist. He will miss the remainder of the season.

USC was led by Josh Gonner, who picked up 22 points, three rebounds and four steals. It was the fourth game for Gonner with 20 or more points against an SEC team.

USC also saw Howell score 10 points and Renaldo Balkman finish with 10 points and a teamhigh seven rebounds. John Chappell stepped in for the injured Howell and scored four points with three rebounds in nine minutes.

Leading the entire first half, Georgia took a 30-31 lead to the lockerroom. The first half did feature two ties (24 all at 5:10 and 30 all at 40.6).

The two teams knotted it up at 38 at the 15:45 mark and that was all she wrote for Georgia. South Carolina went on an 8-0 run to take a 46-39 lead at the 11:08 mark. With USC up 48-44, the Gamecocks went on a 14-0 run as well.

Carolina held Georgia to just 16 points in the second half. It was the ninth team this year USC has held to 20 points or less in a half.

Georgia Wilkins f Hayes f Daniels f Wright g Stukes g Prah Wehunt McAuley Newman Wolek Wainscott Sikes Waldrop TEAM Totals	FG-A 3 2-6 2-3 3-9 3-10 0-1 0-1 0-1 0-0 0-0 0-1 1-1 1-1	3G-A FT- 0-1 0-1 2-2 0-0 1-1 1-3 6-8 3-6 3-4 0-1 0-0 0-0 0-0 0-1 0-0 0-0 0-2 0-0 0-2 0-0 0-2 0-0 0-2 0-1 0-0 0-1 0-0 0-1 0-0 0-1 0-0 5-1514-2	$ \begin{array}{c} 1 \\ 4 \\ 7 \\ 1 \\ 3 \\ 1 \\ 1 \\ 0 \\ 2 \\ 1 \\ 2 \\ 2 \\ 2 \\ 2 \\ 2 \\ 2 \\ 2 \\ 2 \\ 2 \\ 2$	PF 4 4 4 1 3 0 0 1 1 0 0 5 1 24	PTS 4 6 5 13 12 0 0 0 2 0 0 3 2 47	AS 3 1 3 0 1 0 0 0 0 0 0 0 0 0 0 0 0 9	TO 3 1 3 5 1 0 0 1 0 0 0 0 0 0 1 4	BS 0 1 2 0 0 0 0 0 0 0 0 0 0 0 0 0 0 0 0 0	ST MIN 0 31 1 26 0 18 3 33 1 37 0 1 0 2 0 3 0 1 0 1 0 1 0 1 0 1 0 1 0 1 0 21 0 7 5 200	
TOTAL FG% 3-Pt. FG% F Throw % DEADBALL RE	1st Hal 1st Hal	f: 10-20 f: 3-7 42 f: 8-12 6 i: 1	9%	2nd	Half: 2	2-8 25	5.0%	Gar	ne: 35.0% ne: 33.3% ne: 66.7%	
South Carolin, Powell f Balkman f Howell c Boynton g Gonner g Kelley Howell Joneliunas Everett Kinsey Land Brown Wallace Chappell TEAM	2-6 5-7 4-6 2-6 7-9 0-2 0-0 0-0 0-0 0-0 0-0 0-0 0-1 1-3 0-0 2-3	0-2 0-C 0-1 0-1 0-0 2-4 2-5 2-4 1-3 7-E 0-0 2-4 0-0 0-C 0-0 0-C 0-0 0-C 0-0 0-1 0-0 0-1 0-0 0-1 0-0 0-1 0-0 0-C 0-0 0-C 0-0 0-C	3 7 4 3 3 2 0 0 0 0 1 1 0 3 4	PF 3 4 1 2 3 1 0 0 0 1 0 4 1 2 3 1 0 0 0 1 0 4 1 2 3 1 0 0 0 1 1 0 1 1 1 1 1 1 1 1 1 1 1 1 1	PTS 4 10 10 8 22 2 0 0 0 1 0 2 0 4	AS 0 1 1 2 2 0 0 0 1 0 2 1 0	TO 2 2 2 2 1 1 0 0 0 0 0 0 0 0 0 0 0 0 0 0	BS 1 1 0 0 0 0 0 0 0 0 1	ST MIN 0 27 0 25 1 21 0 29 0 20 0 1 0 1 0 13 0 1 1 17 0 5 1 9	
Totals TOTAL FG% 3-Pt. FG% F Throw %	1st Hal 1st Hal	f: 3-6 50.	57.9% 0%	2nd	Half: ()-6 ().	0%	Gar	7 200 me: 53.5% me: 25.0% me: 58.3%	
DEADBALL RE	BOUNDS	: 4			nail: S	9-130	J9.Z%	ual	ne. 00.3%	
Score by Perio Georgia South Carolina		1st 2nd 31 16 30 33	1 Total 47 63			_				

Officials: Tom Lopes, Bruce Benedict, Joe Lindsay Technical fouls: Georgia Haves, Jonas, South Carolina-None, Attendance: 17814



No. 9 Kentucky 84 **USC 65** March 3, 2004

Colonial Center (18.000)

Playing in front of the largest crowd to ever see a basketball game in the state of South Carolina, 18,000 fans jammed into The Colonial Center for the last reqular season home game of the year. No. 9 Kentucky handed Carolina its worst loss the season, 84-65. Kentucky led from start to finish, shooting 51.7% to USC's own 36.5%.

USC averaged 17,088 fans over an eight game SEC schedule. All told, 204,760 fans came through the turnstyles in 2003-04.

One bright spot: USC was 12 of 14 from the free throw line with Carlos Powell (2-2), Tre' Kelley (3-3) and Brandon Wallace (2-2) all making all their free throws

USC said goodbye to six seniors, including manager Hall Beard: Sheldon Everett, Ivan Howell, Kerbrell Brown, Rolando Howell and Mike Boynton, Jr. All four seniors started the game plus Powell, with Ivan Howell and Everett starting their first career game.

USC was led by Carlos Powell, who finished the game in double figures for the first time since Mississippi State (2/11/04), scored a team-high 15 points with nine rebounds. He also made his first three--pointer since the overtime loss to MSU.

Brandon Wallace scored a career-high 13 points, adding four rebounds, three steals and a block. Boynton, Jr. tied his career high with seven rebounds, scoing six points.

UK shot 13 three-pointers to USC's own seven. They also won the battle of the boards with 40 rebounds to USC's 34.


Kentucky went to the lockerroom with a 38-24 lead. At one point in the second half UK went on a 15-0 run and led the Gamecock by 29 points a few times. USC matched that with a 26-10 run but just couldn't seem to get over the hump.

Kentucky Daniels f Hayes f Hawkins g Azubuike g Barbour g Moss Stockton Fitch Carrier Obrzut Cote Perry Heissenbuttel Alleyne Thomas TEAM Totals	6-8 3-5 7-12 5-11 2-8 1-1 0-0 4-9 0-1 0-0 0-0 1-1 0-0 0-0 2-4 31-601	G-A FT-A 0-0 1-2 0-0 0-4 5-7 2-2 1-3 1-2 1-3 1-2 1-1 0-0 0-0 1-1 3-2229-19 -1	5 3 7 1 2 1 3 1 1 0 0 0 7 3 1 0 0 2 0 1 40 17	PTS 13 6 21 12 5 3 0 16 0 0 3 0 5 84	AS 1 4 11 0 1 0 0 0 0 0 0 0 0 1 1 9 0 0 0 0 0 0 0 0 0 0 0 0 0	TO 3 0 4 4 2 0 1 0 0 2 1 0 0 1 9	BS 02111100000000000000000000000000000000	ST MIN 1 27 3 31 2 33 0 31 2 24 0 1 1 22 0 1 1 22 0 1 0 2 0 7 0 1 1 9 10 200	
TOTAL FG% 3-Pt. FG% F Throw % DEADBALL RE	1st Hal 1st Hal	f: 13-29 4 f: 5-9 55.6 f: 7-13 53. ; 4	% 2nd	Half: 8	-13 6	1.5%	Gan	ne: 51.7% ne: 59.1% ne: 47.4%	b
South Caroline Howell f Powell f Brown f Everett g Boynton g Kelley Joneliunas Kinsey Gonner Wallace Balkman Chappell TEAM Totals Totals	1-2 6-16 1-5 1-2 2-7 1-6 0-0 1-4 1-7 5-7 3-6 1-1 23-63 7 1st Halt 1st Halt	0-1 0-0 1-2 2-2 1-2 0-0 0-0 0-0 0-0 0-0 2-7 0-0 1-4 3-3 0-0 0-0 0-1 0-0 1-7 3-4 1-3 2-2 0-0 2-3 0-0 0-0 7-2712-14 f: 9-29 31. f: 9-29 31. f: 2-1118. f: 2-1118. f: 2-1118. f: 2-14-666.7	2 0 9 2 4 0 0 1 7 4 0 0 0 0 0 0 0 0 0 0 1 4 2 4 4 2 3 3 16 0% 2nd 2% 2nd		0 4 1 2 1 3 0 1 0 0 1 0 0 1 0 0 1 0 0 1 0 0 1 0 0 1 0 0 1 0 0 1 0 0 1 0 0 1 0 0 1 0 0 1 0 0 1 0 0 1 0 0 1 0 0 0 1 0 0 0 1 0 0 0 1 0	1.3%	Gan		D
DEADBALL RE Score by Perio	BOUNDS	: 2, 1							

Officials: Andre Pattillo, Tony Greene, Tim Clougherty Kentucky-None. South Carolina-None. Attendance: 18000

Technical fouls

Columbia, S.C.



Leading from start to finish, Tennessee topped Carolina in its last regular season game of the year in Knoxville, 63-56. Despite outscoring the Vols in the second half, 35-31, Tennessee out-shot 55.0% to USC's 37.3% overall.

USC put four scorers in double figures: Josh Gonner led all in Garnet and Black with 13 points, Kerbrell Brown had 11 and Mike Boynton, Jr. and Tarence Kinsey both added 10 points each. Kerbrell Brown led the Gamecocks with seven rebounds.

USC had only six rebounds at the half, shooting 35.0% from the field. UT went to the lockerroom with a 32-31 lead, shooting almost 60% from the field (59.1%). USC's 21 points in the first half would have been its lowest output of the season if it wasn't for the 17 the Gamecocks scored at Temple in December.

UT took a 3-0 lead and never looked back in the first half, going up by as many as 12 (15-3, 23-11 and 30-18). USC went three and half minutes followed by another seven minutes without a field goal in the first half.

In the second half, USC brought it to within two points twice: 42-40 UT at the 8:25 mark and then 48-46 UT at the 5:46 mark. Down by 10 at the 1:45 mark, USC pulled within five at the 1:12 mark but its efforts of a comeback were dashed.

were ut	131	icu.										
South Carol Powell Brown Balkman Boynton Gonner Kelley Kinsey Wallace Chappell TEAM Totals	ina f f g g	FG-A 2-11 4-11 1-2 2-7 4-10 1-1 4-7 1-2 0-0 19-51	0-3 1-3 0-0 1-4 3-7 0-0 0-1 0-1 0-1 0-0	0-0 2-3 2-2 5-5 2-2 0-0 2-2 0-0 0-0 0-0 1	4 7 5 1 0 3 2 0	PF 1 3 0 4 3 1 1 3 1 1 7	PTS 4 11 4 10 13 2 10 2 0 56	AS 0 1 1 4 2 0 2 0 0 0	TO 2 0 4 1 5 0 1 0 0 1 0 0	BS 0 1 0 0 0 0 0 0 0	ST 0 2 0 1 1 1 0 0 0 5	MIN 26 35 14 36 34 12 23 16 4 200
101015		19-31	J-19	13-14	24		30	10	15		J	200
TOTAL FG% 3-Pt. FG% F Throw % DEADBALL	1st	1st Half:	alf: 2- 5-5 1	7 28.		2nd	Half:	3-12	25.0	%Ga	me:	37.3% 26.3% 92.9%
Tennessee Crump Wingate McFadgon Bradshaw Watson Asumnu Winchester Hendrix TEAM	f g g	FG-A 7-7 4-4 5-10 2-6 4-9 0-1 0-1 0-2	1-3	FT-A 1-3 0-0 4-4 2-4 6-6 0-0 0-0 1-2 3	RB 93623003	PF 1 2 3 2 2 2 1 4	PTS 15 8 17 7 15 0 0 1	AS 2 3 2 6 1 0	TO 1 6 3 1 4 0 2	BS 1 0 0 0 0 0 0	ST 1 1 1 4 0 0 0	MIN 31 27 32 26 38 15 9 22
Totals		22-40	5-12		29	17	63	16	17	1	7	200

22-405-1214-1929 17 63 16 17 1 7 200 TOTAL FG% 1st Half: 13-22 59.1% 2nd Half: 9-18 50.0%Game: 55.0% 3-Pt. FG%1st Half: 4-7 57.1% 2nd Half: 1-5 20.0% Game: 41.7% F Throw %1st Half: 2-2 100% 2nd Half: 12-17 70.6% Game: 73.7%

DEADBALL REBOUNDS: 3

Score	bv	Period	s	1st	2nd	Total

South Carolina 21 35 56 32 31 63 Tennessee

Officials: John Clougherty, Pat Adams, Joe Lindsay Technical fouls: South Carolina-None. Tennessee-None. Attendance: 12848



USC 91 Arkansas 81 March 11, 2004

Atlanta, Ga. Georgia Dome (12,545)

South Carolina stopped its brief losing streak, thanks mostly to Mike Boynton. The lefty guard scored a career-high 32 points - including five 3-pointers - and the Gamecocks may have solidified their postseason plans by beating Arkansas 91-81 in the first round.

Boynton's previous best was 21 earlier in the season against South Carolina State. In this one, he made 17-of-19 free throws, and the Gamecocks were 39-of-50 as a team.

Josh Gonner had 18 points and Tarence Kinsey added 14 and a career-high 11 rebounds for South Carolina (22-9), which lost its final two games of the regular season and four of its last five.

They took the lead for good barely three minutes into the game on a 3 by Gonner and Boynton added two more to start a 17-2 run. The Razorbacks (12-16) never got closer than eight the rest of the way.

A 3-pointer by Arkansas' Jones brought them within 13 with 8:36 left in the game, but Kinsey responded with a threepoint play on a putback. The 6-foot-6 guard followed up his 10-point effort in the previous game against Tennessee - his first one in double figures since Jan. 17 - and hit his first 3 in four games to help stop a brief Arkansas rally early in the second half.

The Razorbacks closed to 39-22 with two consecutive baskets after the break, forcing a timeout by South Carolina coach Dave Odom. He drew up a play in the huddle that his team ran perfectly, with Kinsey using a solid screen by Carlos Powell and swishing a jumper from beyond the arc. On the next possession for the Gamecocks, Kinsey twice kept it alive with offensive rebounds.

Later, another 3-pointer by Boynton and a free throw by Kerbrell Brown - his only point of the game - pushed the lead to 24, and South Carolina cruised from there. Arkansas didn't help by missing three straight shots and making three turnovers

Arkansas			FT-A		PF	PTS		TO	BS	ST	
JONES f	1-2		0-0	0	0	2	1	0	0	1	16
Famutimi f	2-10			7	5	13	0	2	0	0	32
MODICA f	4-9	2-4	4-5	8	4	14	2	3	0	0	32
BREWER g	1-1	0-0	0-0	0	3	2	0	3	1	0	22
FERGUSON g	4-10	1-4	4-4	5	5	13	2	1	0	1	25
JONES	5-13	3-8	2-3	2	5	15	0	1	1	0	18
MUKUBU	1-1	0-0	0-2	1	1	2	0	0	0	1	2
TATUM	0-0	0-0	0-0	0	1	0	1	0	0	0	4
DAVIS	4-7	1-3	1-1	1	4	10	0	0	0	0	14
PHARIS	0-1	0-1	0-0	0	0	0	0	0	0	0	5
SULLIVAN	0-0	0-0	0-0	0	1	0	0	2	1	0	6
CRANFORD	0-1	0-0	0-0	0	0	0	0	0	0	0	0+
HUNTER	2-4	0-0	6-6	6	5	10	0	0	0	0	22
BLACKMON	0-0	0-0	0-0	0	1	0	0	0	0	0	2
TEAM				4				1			
Totals	24-59	07-23	26-31	34	35	81	6	13	3	3	200
TOTAL FG%1s	t Half:	5-21	23.89	6 21	nd Ha	alf: 1	9-38	50.09	% Ga	me:	40.7%
3-Pt. FG% 1	st Hal	f: 1-8	12.59	6 2	nd H	alf: 6	-15 4	0.0%	Ga	me:	30.4%
F Throw % 1											
DEADBALL RE											
South Carolina	FG-A	3G-A	FT-A	RB	PF	PTS	AS	TO	BS	ST	MIN
Powell f	4-15	0-2	5-7	7	2	13	1	0	0	1	35
Kinsey f	4-8	1-2	5-7	11	2	14	2	3	0	0	32
Brown f	0-0	0-0	1-2	0	5	1	2	0	0	1	17
Roynton a	5-10	5-10	17-10	3	2	32	Ο	5	0	1	30

Wallace Balkman	1-1 3-4	0-0	4-6 1-2	6	3	6 7	3	0	0	0	10 17	
Balkman	3-4	0-0	1-2	6	3	7	3	0	~	1		
Chappell	0-1	0-0	0-0	5	5	0	1	2	2	0	17	
TEAM				1								
Totals	22-50	8-20	39-50	36	24	91	12	11	4	4	200	

TOTAL FG%1st Half: 12-28 42.9%2nd Half: 10-22 45.5% Game: 44.0% 3-Pt. FG% 1st Half: 4-10 40.0% 2nd Half: 4-10 40.0% Game: 40.0% F Throw % 1st Half: 11-14 78.6%2nd Half: 28-36 77.8% Game: 78.0% DEADBALL REBOUNDS: 2

Score by Periods1st 2nd Total Arkansas 18 63 81 39 52 91 USC

Officials: Andre Patillo, Pat Adams, Bert Smith Technical fouls: ARK-None. SC-None. Attendance: 12.545



LSU 64 March 12, 2004 Atlanta, Ga.

USC 85

So

Georgia Dome (20,203)

Mike Boynton made sure South Carolina kept its NCAA tournament hopes alive. Boynton scored 18 points, hitting all six of his field goals from beyond the 3-point line, to lead the

Gamecocks to an 85-64 win over LSU in the quarterfinal round of the Southeastern Conference Tournament.

Tarence Kinsey, who hit a 5-foot runner and the ensuing free throw for a 72-58 lead with 4:08 remaining, joined Josh Gonner in scoring 14 points for South Carolina, which hit 12of-21 shots from beyond the 3-point arc.

LSU had a 15-point lead midway through the first half, but the Tigers couldn't contain South Carolina in the paint. The Gamecocks had lost three of four before beating Arkansas 91-81 on Thursday, but Boynton scored all five of his field goals on 3-pointers against the Razorbacks, too.

Carlos Powell led South Carolina with seven rebounds and five assists. Renaldo Balkman had 11 points to lead the Gamecocks in outscoring LSU 24-13 from the bench.

LSU shot just 32 percent (8-of-25) in the second half as Gonner gave South Carolina its first double-digit lead with a 3pointer from the right side of the key with 8:35 remaining. The Tigers were just 3-of-15 on 3-point attempts in the second half.

The Gamecocks improved to 16-1 when scoring 70 or more points. South Carolina trailed 40-39 at halftime, but the Gamecocks went to 2-13 when trailing at intermission.

South Caro	lina	FG-A	3G-A	FT-A	RB	PF	PTS	AS	TO	BS	ST	MIN
Powell	f	4-8	0-1	0-0	7	2	8	5	0	0	2	34
Brown	f	3-9	1-2	0-0	4	3	7	1	1	0	1	24
Kinsey	g	6-8	0-1	2-3	1	4	14	2	1	0	1	19
Boynton	ğ	6-9	6-9	0-0	6	3	18	4	1	0	0	39
Gonner	ğ	5-9	3-6	1-3	1	2	14	1	1	1	1	29
Kelley	•	0-0	0-0	1-2	2	0	1	1	2	0	0	10
Howell		0-0	0-0	0-0	0	0	0	0	0	0	0	2
Joneliunas		0-0	0-0	0-0	0	0	0	0	0	0	0	1
Everett		1-1	0-0	0-0	0	0	2	0	0	0	0	1
Land		1-1	1-1	0-0	1	0	3	0	0	0	0	1
Wallace		3-5	1-1	0-0	6	0	7	1	1	1	0	15
Balkman		5-8	0-0	1-2	3	2	11	3	3	0	1	20
Chappell		0-0	0-0	0-0	1	1	0	0	0	0	0	5
TEAM					3							
Totals		34-58	12-21	15-10	35	17	85	18	10	2	6	200

34-5812-215-10 35 17 85 18 10 2 6 200

 TOTAL FG%
 1st Half:
 16-30
 53.3%
 2nd Half:
 18-28
 64.3%
 Game:
 58.6%
 3-Pt. FG%
 1st Half:
 5-9
 55.6%
 2nd Half:
 7-12
 58.3%
 Game:
 57.1%
 Throw
 1st Half:
 2-4
 50.0%
 2nd Half:
 3-6
 50.0%
 Game:
 50.0%
 < DEADBALL REBOUNDS: 2

LSU		FG-A	3G-A	FT-A	RB	PF	PTS	AS	TO	BS	ST	MIN
Bass	f	5-8	0-1	4-5	9	1	14	0	2	1	0	36
Lazare	f	2-5	0-0	0-2	9	1	4	0	1	1	0	25
Mitchell	g	3-10	2-7	0-0	2	3	8	1	1	0	1	24
Whipple	g	0-3	0-2	0-1	0	0	0	3	2	0	0	22
Hudson	g	8-12	5-7	4-6	2	1	25	5	1	0	2	36
Minor		2-8	1-7	0-2	1	1	5	2	1	0	1	22
Koundjia		1-3	0-1	3-4	2	1	5	1	1	0	0	18
Thompson		0-0	0-0	0-0	0	0	0	0	0	0	0	0+
Marovich		0-0	0-0	0-0	0	0	0	0	0	0	0	0+
Wolfert		0-0	0-0	0-0	0	0	0	0	0	0	0	0+
Neltner		1-1	0-0	1-2	0	1	3	0	0	0	0	17
TEAM					1							
Totals		22-50	8-25	12-22	26	9	64	12	9	2	4	200
TOTAL FG% 3-Pt. FG% F Throw %		1st Ha 1st Ha	alf: 5- alf: 7-	10 50	.0%	2nd	Half:	3-15	20.0	%Ga	ne:	32.0%
DEADBALL	nE	DOOIND	3. 4									

Score by Periods1st2nd Total 39 46 85 40 24 64 LSU

Officials: John Clougherty, Joe Lindsay, J.B. Caldwell Technical fouls: SC-None. LSU-None. Attendance: 20203



March 13, 2004 Atlanta, Ga. Georgia Dome (21,446)

Kentucky 78 **USC 63**

The eighth-ranked Wildcats beat South Carolina 78-63 in the semi-finals for a chance to win their 25th SEC tournament title.

Josh Gonner led South Carolina (23-10) with 17 points. Carlos Powell added 12 for the Gamecocks, who had won two straight in the tournament after ending the regular season with six losses in eight games, including an 84-65 setback at home to Kentucky.

Fitch and Eric Daniels took over the game after South Carolina's Mike Boynton's 3-pointer cut the Wildcats' advantage to 61-54 with 7:08 remaining.

Powell's lay-in made it 63-56 at the 6:13 mark, and Fitch hit a straightway 3 with 3:21 remaining that put the game out of reach.

Kentucky forced the first eight turnovers of the game, taking a 33-24 lead as Daniels hit a left-handed turnaround jumper in the lane. Smith credited the defense of Hawkins, a senior point guard, with setting the Wildcats' tempo.

uth	Carolina	FG-A	3G-A	FT-A	RB	PF	PTS	AS	TO	BS	ST	MIN
well	f	5-9	1-3	1-2	5	2	12	2	3	0	0	35
own	f	0-5	0-1	2-2	6	4	2	1	2	1	1	22

Kinsey Boynton Gonner Kelley Wallace Balkman TEAM Totals	ġ	3-7 3-8 4-9 1-1 2-6 3-4 21-49	3-6 0-0 0-2 0-0	6-8 2-2 0-1 2-3 2	3 1 2 0 5 4 28	0 3 2 1 3 16	7 9 17 4 8 63	0 2 0 1 2 4 12	2 3 1 1 1 1 1	0 0 0 0 0 0 0	0 1 0 1 1 0 4	28 40 22 10 23 20 200	•
TOTAL FG% 3-Pt. FG% F Throw % DEADBALL	1st	Half: Half:	5-11 7-11	45.5° 63.6°	6 2n	nd Ha	alf: 2	-9 22	.2%	Gan	ie:	42.9% 35.0% 70.0%	
Kentucky Daniels Azubuike Hayes Hawkins Barbour Moss Stockton Fitch Carrier Obrzut Cote Perry Alleyne Thomas TEAM	f f g g	FG-A 9-14 5-7 1-2 3-9 2-8 0-0 0-0 8-12 0-2 0-0 0-0 0-1 0-0 2-3	1-1 1-2 0-0 1-6 1-3 0-0 0-0 4-8 0-2	FT-A 2-4 3-4 0-0 1-1 0-0 0-0 0-0 0-0 0-0 0-0 0-0 0-0	RB 9 2 4 2 4 0 0 3 1 0 0 0 1 3	PF 3 1 4 1 3 0 0 2 0 2 0 1 0 0	PTS 21 14 2 8 5 0 24 0 0 0 0 4	AS 4 0 4 5 1 0 0 0 1 1 0 0 3	TO 2 0 3 0 0 0 1 0 0 0 0 2	BS 0 1 0 0 0 0 0 0 0 0 0 0 0 0 0	ST 2 1 1 2 0 0 1 0 0 0 0 0 0 0 0 0 0 0 0 0	MIN 34 34 19 34 27 1 19 7 2 1 5 1 5 1 5	
Totals		30-58			29	17	78	19	8	1	7	200	
TOTAL FG% 3-Pt. FG% F Throw % DEADBALL	1s 1s	t Half: t Half:	4-11 2-4 :	36.4 50.0%	% 2	nd H	alf: 4		3.3%	Gan	ne:	51.7% 34.8% 76.9%	
Score by P SC UK	erio	ds	1st 34 40	2nd 29 38	fotal 63 78								
Officials: To	om I	ones	Tom	Fades	Ted	Vale	ntine	Tech	nical	fouls	• S(C-None	

fficials: Tom Lopes, Tom Eades, Ted Valentine Technical fouls: SC-None. UK-None. Attendance: 21,441

NCAA Tournament 1st Round
Memphis 59
USC 43
March 19, 2004
Kansas City, Mo.
Kemper Arena (15,260)

Holding Conference USA's Player of the Year and Rookie of the Year to just 10 points between the two of them (Antonio Burks and Sean Banks), USC couldn't contain Rodney Carney, who scored 26 points with 10 rebounds, sending USC home with a 59-43 loss in the first round of the NCAA Tournament to Memphis.

USC was led by Carlos Powell, who scored 11 points in 33 minutes. The 11 points put Powell over the 1000 career point total as a junior (1001 total). He was the only Gamecock in double figures, with Tre' Kelley grabbing a personal best and team-high seven rebounds. Mike Boynton, Jr., who has been named to the SEC All-Tournament team the previous weekend, did not score a point

point												
South Caro Powell Brown Kinsey Boynton Gonner Kelley Howell Everett Kalley Howell Everett Land Wallace Balkman Chappell TEAM Totals TOTAL FG% 3-Pt. FG% F Throw % DEADBALL	f f g g g 1s 1s 1s	4-9 2-6 4-8 0-2 1-8 2-4 0-0 0-1 1-2 1-2 0-0 15-42 t Half: t Half: t Half:	1-2 0-2 0-1 0-2 0-2 0-1 0-0 0-0 0-1 1-2 0-0 0-0 2-13 6-18 1-5 2 5-8 6	2-2 2-4 1-2 0-0 3-4 2-2 0-0 0-0 0-0 0-0 1-2 0-0 11-16 33.3% 0.0% 2.5%	3 1 1 4 1 7 1 0 0 1 2 0 4 2 5 2 2 2 2 2 2	nd H	PTS 11 6 9 0 5 6 0 0 0 5 6 0 0 0 3 3 0 0 43 alf: 9 : 1: 1: 6 9 0 5 6 0 0 0 5 6 0 0 0 5 6 0 0 5 6 0 0 5 6 0 0 5 6 0 0 5 6 0 0 5 6 0 0 5 6 0 0 5 6 0 0 5 6 0 0 5 6 0 0 5 6 0 0 5 6 0 0 5 6 0 0 5 6 0 0 5 6 0 0 5 6 0 0 5 6 0 0 0 5 6 6 0 0 5 6 6 0 0 0 5 6 6 0 0 0 5 6 6 0 0 0 5 6 6 0 0 0 5 6 6 0 0 0 5 6 6 0 0 0 5 6 6 0 0 0 0	8 12	.5%	Ga	me:	MIN 33 30 22 33 22 23 1 1 1 14 18 2 200 35.7% 15.4% 68.8%
Memphis Carney Banks Banks Barclay Burks Rice Fox Erwin Green Lopez Diarra TEAM Totals TOTAL FG%	f f g g		3G-A 6-12 0-3 0-0 0-4 3-8 0-0 0-0 0-0 0-0 0-0 0-0 0-0 9-27	FT-A 0-0 2-2 0-1 1-2 1-2 0-0 0-0 0-0 0-0 0-0 0-0 0-0 0-0 4-7	10 2 5 4 8 0 0 1 2 0 4 36	PF 0 3 2 0 1 0 5 0 4 0 15 2 nd	PTS 26 6 4 7 12 0 0 0 4 0 59	AS 1 2 1 7 4 0 0 1 0 1 0 1 6	TO 2 2 0 2 1 0 0 2 0 9 9	BS 2 0 1 0 1 0 0 0 0 0 0 4	ST 0 0 1 1 0 1 0 0 0 3	MIN 37 34 26 40 39 1 7 1 14 1 200
IUMLIU%	,	19110	aa. 12 [.]	01.00	.1 /0	LIIU		11-20	03.0	/oudi	116. 0	J.U /0

 1st Half: 6-14 42.9%
 2nd Half: 3-13 23.1%
 Game: 33.3%

 1st Half: 0-0 0.0%
 2nd Half: 4-7 57.1%
 Game: 57.1%
 3-Pt. FG% F Throw % **DEADBALL REBOUNDS: 2, 3**

core by Periods	1st	2nd	Total	
outh Carolina	18	25	43	
emphis	30	29	59	

Officials: James Haney, Bryan Kersey, Bill Vinovich. Technical fouls: South Carolina-None. Memphis-None. Attendance: 15,260



2004 SEC Final Standings/Honors/Post-season Results

EASTERN DIVISION												
	<u>SEC</u>	Pct.	<u>Home</u>	<u>Away</u>	Div.	ALL	Pct.	<u>Home</u>	Away	Neutral	Last 10	<u>Streak</u>
Kentucky&#	13-3	.813	7-1	6-2	7-3	27-5	.844	11-2	7-2	9-1	9-1	L1
Florida	9-7	.563	5-3	4-4	5-5	20-11	.645	11-4	4-5	5-2	6-4	L2
South Carolina	8-8	.500	5-3	3-5	5-5	23-11	.676	14-3	5-6	4-2	4-6	L2
Vanderbilt	8-8	.500	6-2	2-6	4-6	23-10	.697	16-2	3-6	4-2	6-4	L1
Georgia	7-9	.438	6-2	1-7	5-5	16-14	.533	13-3	1-10	2-1	5-5	L2
Tennessee	7-9	.438	7-1	0-8	4-6	15-14	.517	14-3	1-10	0-1	4-6	L2
& SEC Tournament Champio	n; # Eastern	Division Ch	ampion									
				WE	STERN	DIVISIO	DN					
	<u>SEC</u>	Pct.	<u>Home</u>	<u>Away</u>	Div.	ALL	Pct.	<u>Home</u>	Away	Neutral	Last 10	<u>Streak</u>
Mississippi State!*	14-2	.875	6-2	8-0	9-1	26-4	.867	12-2	12-0	2-2	7-3	L1
Alabama	8-8	.500	4-4	4-4	6-4	20-13	.606	11-4	4-6	5-3	7-3	L1
LSU	8-8	.500	5-3	3-5	5-5	18-11	.620	12-3	5-7	1-1	3-7	L3
Auburn	5-11	.313	4-4	1-7	4-6	14-14	.500	12-5	1-8	1-1	3-7	L1
Ole Miss	5-11	.313	5-3	0-8	4-6	13-15	.464	12-5	1-9	0-1	2-8	L1
Arkansas	4-12	.250	4-4	0-8	2-8	12-16	.429	10-6	1-8	1-2	2-8	L4

! SEC Champion; * Western Division Champion

NCAA TOURNAMENT RESULTS

PHOENIX REGION

<u>18 (Thursday) • Seattle, Wash.</u> [CBS]
[8] Alabama 65, [9] Southern Illinois 64
<u>19 (Friday) • Orlando, Fla.</u> [CBS]
[6] Vanderbilt 71, [11] Western Michigan 58
<u>20 (Saturday) • Seattle, Wash.</u> [CBS]
Alabama 70, [1] Stanford 67
<u>21 (Sunday) • Orlando, Fla.</u> [CBS]
Vanderbilt 75, [3] N.C. State 73
<u>25 (Thursday) • Phoenix, Ariz.</u> [CBS]
[2] Connecticut 73, Vanderbilt 53
Alabama 80, [5] Syracuse 71
<u>27 (Saturday) • Phoenix, Ariz.</u> [CBS]
Connecticut 87, Alabama 71

ST. LOUIS REGION

<u>19 (Friday) • Columbus, Ohio</u> [CBS] [1] Kentucky 96, [16] Florida A&M 76 <u>21 (Sunday) • Columbus, Ohio</u> [CBS] [9] UAB 76, Kentucky 75

EAST RUTHERFORD REGION

<u>18 (Thursday) • Raleigh, N.C.</u> [CBS] [12] Manhattan 75, [5] Florida 60 <u>19 (Friday) • Kansas City, Mo.</u> [CBS] [7] Memphis 59, [10] South Carolina 43

ATLANTA REGION

<u>19 (Friday) • Orlando, Fla.</u> [CBS] [2] Mississippi State 85, [15] Monmouth 52 2<u>1 (Sunday) • Orlando, Fla.</u> [CBS] [7] Xavier 89, Mississippi State 74

NIT RESULTS

<u>17 (Wednesday) • Opening Round</u> at George Mason 58, Tennessee 55 [CSS]

<u>17 (Wednesday)</u> • First Round at Iowa State 82, Georgia 74 [CSS] at Oklahoma 70, LSU 61 [ESPN]

SEC COACHES AWARDS

FIRST TEAM ALL-SEC

Kennedy Winston, Alabama Anthony Roberson, Florida Erik Daniels, Kentucky Gerald Fitch, Kentucky Justin Reed, Ole Miss Timmy Bowers, Mississippi State Lawrence Roberts, Mississippi State# Matt Freije, Vanderbilt#

SECOND TEAM ALL-SEC

Jonathon Modica, Arkansas Marco Killingsworth, Auburn David Lee, Florida Matt Walsh, Florida Rashad Wright, Georgia Chuck Hayes, Kentucky Jaime Lloreda, LSU Scooter McFadgon, Tennessee

SEC ALL-FRESHMAN TEAM

Jermareo Davidson, Alabama# Ronnie Brewer, Arkansas# Olu Famutimi, Arkansas Levi Stukes, Georgia Brandon Bass, LSU# Todd Abernethy, Ole Miss Gary Ervin, Mississippi State# **Renaldo Balkman, South Carolina**

SEC COACH OF THE YEAR Dave Odom, South Carolina

SEC PLAYER OF THE YEAR Lawrence Roberts, Mississippi State

SEC SCHOLAR-ATHLETE OF THE YEAR Shane Power, Mississippi State

SEC FRESHMAN OF THE YEAR Brandon Bass, LSU

SEC SIXTH MAN OF THE YEAR Scott Hundley, Vanderbilt

SEC DEFENSIVE PLAYER OF THE YEAR Rashad Wright, Georgia

ASSOCIATED PRESS AWARDS

 \sim

FIRST TEAM ALL-SEC

Anthony Roberson, Florida Jaime Lloreda, LSU Justin Reed, Ole Miss Timmy Bowers, Mississippi State Lawrence Roberts, Mississippi State# Matt Freije, Vanderbilt#

SECOND TEAM ALL-SEC

Kennedy Winston, Alabama Matt Walsh, Florida Rashad Wright, Georgia Gerald Fitch, Kentucky Erik Daniels, Kentucky Scooter McFadgon, Tennessee

THIRD TEAM ALL-SEC

Marco Killingsworth, Auburn David Lee, Florida Cliff Hawkins, Kentucky Chuck Hayes, Kentucky Carlos Powell, South Carolina

AP SEC COACH OF THE YEAR Rick Stansbury, Mississippi State

AP SEC PLAYER OF THE YEAR Lawrence Roberts, Mississippi State

AP SEC NEWCOMER OF THE YEAR Lawrence Roberts, Mississippi State

(#-Unanimous Selection; Ties are not broken)

SEC Individual Stats (All Games)

SCORING						
PLAYER, TEAM	<u>G</u>	FG	<u>3P</u>	FT	PTS	AVG
1. Justin Reed-UM	28	193	14	117	517	18.5
2. Matt Freije-VU	33	185	62	175	607	18.4
3. Anthony Roberson-UF	30	180	99	79	538	17.9
Scooter McFadgon-UT	28	147	65	134	493	17.6
Kennedy Winston-UA	33	193	48	128	562	17.0
Jaime Lloreda-LS	22	140	0	92	372	16.9
7. Lawrence Roberts-MS	30	175	12	144	506	16.9
8. Aaron Harper-UM	28	158	67	79	462	16.5
8. Jonathon Modica-AR	28	157	37	111	462	16.5
10. Gerald Fitch-UK	29	148	79	95	470	16.2
11. Earnest Shelton-UA	31	146	77	122	491	15.8
12. Matt Walsh-UF	31	152	63	122	489	15.8
13. Timmy Bowers-MS	30	156	71	66	449	15.0
14. Brandon Crump-UT	29	158	8	105	429	14.8
15. Erik Daniels-UK	32	201	7	56	465	14.5
16. Rashad Wright-UG	29	134	67	82	417	14.4
17. Marco Killingsworth-AU	27	145	4	77	371	13.7
18. David Lee-UF	31	150	0 0	112	412	13.3
19. Winsome Frazier-MS	30	132	62	68	394	13.1
20. Brandon Bass-LS	29	121	5	123	370	12.8
20. Drahuon Dass-LS	29	121	5	125	570	12.0
REBOUNDING						
PLAYER, TEAM	<u>G</u>	<u>0FF</u>	DEF	<u>T0T</u>	AVG	
 Jaime Lloreda-LS 	22	97	159	256	11.6	
2. Lawrence Roberts-MS	30	103	200	303	10.1	
3. Chuck Hayes-UK	32	89	171	260	8.1	
4. Chris Daniels-UG	30	92	151	243	8.1	
5. Branden Vincent-MS	30	89	138	227	7.6	
6. Justin Reed-UM	28	77	132	209	7.5	
7. Brandon Bass-LS	29	71	143	214	7.4	
8. Marco Killingsworth-AU	27	86	101	187	6.9	
9. David Lee-UF	31	69	143	212	6.8	
10. Brandon Crump-UT	29	74	124	198	6.8	
11. Kyle Davis-AU	28	74	115	189	6.8	
12. Brandon Robinson-AU	28	76	112	188	6.7	
13. Carlos Powell-SC	34	66	146	212	6.2	
14. Jemere Hendrix-UT	29	77	103	180	6.2	
15. Erik Daniels-UK	32	74	121	195	6.1	
		74	121	195		
16. Chuck Davis-UA	33				5.9	
17. Kennedy Winston-UA	33	54	127	181	5.5	
18. Ronnie Brewer-AR	28	59	94	153	5.5	
19. Damien Wilkins-UG	30	60	102	162	5.4	
20. Matt Freije-VU	33	66	112	178	5.4	
FIELD GOAL PCT (Min. 5.0 made	per ga	me)				
PLAYER, TEAM	G	FĠ	FGA	PCT		
 Marco Killingsworth-AU 	27	145	247	.587		
2. Erik Daniels-UK	32	201	346	.581		
3. Jaime Lloreda-LS	22	140	241	.581		
4. Brandon Crump-UT	29	158	279	.566		
5. Lawrence Roberts-MS	30	175	337	.519		
6. Justin Reed-UM	28	193	416	.464		
7. Jonathon Modica-AR	28	157	340	.462		
8. Anthony Roberson-UF	30	180	390	.462		
9. Kennedy Winston-UA	33	193	429	.450		
10. Aaron Harper-UM	28	158	355	.445		
	20	150	000	.++5		
		-				
FREE THROW PCT (Min. 2.5 made	e per g	ame)				
PLAYER, TEAM	<u>G</u>	FTM	<u>FTA</u>	PCT		
1. Scooter McFadgon-UT	28	134	147	.912		
2. Anthony Roberson-UF	30	79	92	.859		
3. Earnest Shelton-UA	31	122	148	.824		
3. Matt Walsh-UF	31	122	148	.824		
5. C.J. Watson-UT	29	82	103	.796		
6. Matt Freije-VU	33	175	222	.788		
7. Damien Wilkins-UG	30	118	150	.787		
8. Brandon Bass-LS	29	123	157	.783		
9. Jonathon Modica-AR	28	111	142	.782		
10. David Lee-UF	31	112	145	.772		
	01		1 10			

208

>

3-POINT FG PCT (Min. 2.0 made per game) PLAYER, TEAM G 3FG FGA Pct 233 .425 1. Anthony Roberson-UF 30 99 Darrel Mitchell-LS .419 2 29 67 160 3. Mike Boynton-SC 34 79 194 .407 Gerald Fitch-UK 29 79 197 .401 4. Rashad Wright-UG 5 29 67 169 .396 28 393 6. lan Young-AU 59 150 Aaron Harper-UM 7. 28 67 173 .387 Scooter McFadgon-UT .380 8. 28 65 171 9 Mario Moore-VU 33 66 182 .363 10. Timmy Bowers-MS 30 71 .351 202 **3-POINT FG MADE** <u>G</u> <u>N0</u> PLAYER. TEAM AVG Anthony Roberson-UF 30 99 3.30 1. Gerald Fitch-UK 29 79 2.72 2. 3. Earnest Shelton-UA 31 77 2.48 28 67 2.39 4 Aaron Harper-UM 71 5. Timmy Bowers-MS 30 2.37 6. Mike Boynton-SC 34 79 2.32 7. Scooter McFadgon-UT 28 65 2.32 Rashad Wright-UG 29 67 2.31 8. Darrel Mitchell-LS 67 8 29 2.31 10. Ian Young-AU 28 59 2.11 ASSISTS PLAYER, TEAM <u>G</u> NO AVG Cliff Hawkins-UK 32 166 5.19 1 C.J. Watson-UT 29 145 5.00 2. Timmy Bowers-MS 30 145 4.83 3. Russell Lakey-VU 33 128 3.88 4. Anthony Roberson-UF 5 30 108 3.60 6. Antoine Pettway-UA 33 114 3.45 7. Mike Boynton-SC 34 115 3.38 28 8. Ronnie Brewer-AR 94 3.36 9 Aaron Harper-UM 28 91 3.25 10. Rashad Wright-UG 29 88 3.03 10. Xavier Whipple-LS 29 88 3.03 **BLOCKED SHOTS** PLAYER, TEAM G AVG <u>N0</u> Kyle Davis-AU 28 72 2.57 1. Brandon Bass-LS 29 56 1.93 2 3 Chuck Hayes-UK 32 45 1.41 4. Jermareo Davidson-UA 33 46 1.39 5. Branden Vincent-MS 30 40 1.33 6. Renaldo Balkman-SC 33 43 1.30 29 37 1.28 7 Brandon Crump-UT 8 Jaime Lloreda-LS 22 28 1.27 Chuck Davis-UA 33 39 1.18 9. 10. Chris Daniels-UG 30 35 1.17 STEALS PLAYER, TEAM G <u>N0</u> AVG 1. Winsome Frazier-MS 30 71 2.37 2 Cliff Hawkins-UK 32 74 2.31 3 Brandon Robinson-AU 28 62 2.21 4. Ronnie Brewer-AR 28 57 2.04 Antoine Pettway-UA 33 67 2.03 5. 6. Timmy Bowers-MS 30 58 1.93 Rashad Wright-UG 29 53 1.83 7. 8. Darrel Mitchell-LS 29 50 1.72 9. Chris Daniels-UG 30 48 1.60 10. C.J. Watson-UT 1.55 29 45 ASSIST/TURNOVER RATIO (Min. 3.0 assists/game) PLAYER, TEAM <u>ASST</u> AVG <u>T0</u> AVG G Antoine Pettway-UA 48 1. 33 114 3.5 1.5 55 2. Russell Lakey-VU 33 128 3.9 1.7 C.J. Watson-UT 73 29 2.5 3. 145 5.0 95 4. Cliff Hawkins-UK 32 166 5.2 3.0 5. Mike Boynton-SC 34 115 3.4 69 2.0 6. Anthony Roberson-UF 30 108 3.6 66 2.2 Chuck Haves-UK 32 97 3.0 65 2.0 7 Timmv Bowers-MS 30 145 100 3.3 8 4.8 9. Xavier Whipple-LS 29 88 3.0 62 2.1 10. Rashad Wright-UG 29 88 3.0 63 2.2

RATIO

2.38

2.33

1.99

1.75

1.67

1.64

1.49

1.45

1.42

1.40

SEC Team Stats (All Games)

	••••			
SCORING OFFENSE TEAM 1. Mississippi State 2. Florida 3. Kentucky 4. Vanderbilt	<u>G</u> 30 31 32 33	PTS 2318 2369 2365 2414	<u>AVG</u> 77.3 76.4 73.9 73.2	
5. Alabama 6. Tennessee 7. South Carolina 8. Auburn 9. Arkansas	33 29 34 28 28	2380 2063 2383 1960 1928	72.1 71.1 70.1 70.0 68.9	
10. Georgia 11. LSU 12. Ole Miss	30 29 28	1995 1924 1770	66.5 66.3 63.2	
SCORING DEFENSE	<u>G</u>	<u>PTS</u>	<u>AVG</u>	
1. South Carolina	34	2130	62.6	
2. Kentucky	32	2036	63.6	
3. LSU 4. Vanderbilt	29 33	1851	63.8 65.0	
5. Ole Miss	33 28	2146 1831	65.0 65.4	
6. Auburn	28	1836	65.6	
7. Georgia	30	1972	65.7	
8. Mississippi State	30	1997	66.6	
9. Alabama	33	2245	68.0	
10. Arkansas	28	1921	68.6	
11. Florida	31	2149	69.3	
12. Tennessee	29	2057	70.9	
SCORING MARGIN		0.55		
TEAM	<u>G</u>	<u>0FF</u>	DEF	MAR 10.7
1. Mississippi State 2. Kentucky	30 32	77.3 73.9	66.6 63.6	+10.7 +10.3
3. Vanderbilt	33	73.3	65.0	+8.1
4. South Carolina	34	70.1	62.6	+7.4
5. Florida	31	76.4	69.3	+7.1
6. Auburn	28	70.0	65.6	+4.4
7. Alabama	33	72.1	68.0	+4.1
8. LSU	29	66.3	63.8	+2.5
9. Georgia	30	66.5	65.7	+0.8
10. Arkansas	28	68.9	68.6	+0.2
11. Tennessee	29	71.1 63.2	70.9	+0.2 -2.2
12. Ole Miss	28	03.Z	65.4	-2.2
Rebounding Offei Team	NSE <u>G</u>	REB	AVG	
1. Mississippi State	<u>a</u> 30	1231	41.0	
2. Auburn	28	1043	37.2	
3. Tennessee	29	1067	36.8	
4. LSU	29	1065	36.7	
5. Kentucky	32	1160	36.2	
6. South Carolina	34	1224	36.0	
7. Florida	31	1081	34.9	
8. Vanderbilt 9. Alabama	33 33	1150 1148	34.8 34.8	
10. Arkansas	28	967	34.0 34.5	
11. Georgia	30	1033	34.4	
12. Ole Miss	28	849	30.3	
REBOUNDING DEFEI				
TEAM	<u>G</u>	REB	AVG	
1. Kentucky	32 30	1005	31.4	
2. Georgia 3. Auburn	30 28	957 916	31.9 32.7	
4. Mississippi State	20 30	916 992	32.7 33.1	
5. LSU	29	960	33.1	
6. Ole Miss	28	934	33.4	
7. Tennessee	29	978	33.7	
8. Florida	31	1056	34.1	
9. Alabama	33	1129	34.2	
10. Vanderbilt	33	1133	34.3	
11. Arkansas	28 34	1028	36.7 37.0	
12. South Carolina	34	1257	37.0	

REBOUNDING MARG	IN			
TEAM	TEAM	<u>0PP</u>	MAR	
1. Mississippi State	1231	992	+8.0	
2. Kentucky	1160	1005	+4.8	
3. Auburn	1043	916	+4.5	
4. LSU 5. Tennessee	1065 1067	960 978	+3.6 +3.1	
6. Georgia	1087	978 957	+3.1	
7. Florida	1081	1056	+0.8	
8. Alabama	1148	1129	+0.6	
9. Vanderbilt	1150	1133	+0.5	
10. South Carolina	1224	1257	-1.0	
11. Arkansas	967	1028	-2.2	
12. Ole Miss	849	934	-3.0	
FIELD GOAL PERCEN	TAGES			
TEAM	<u>G</u>	FG	FGA	<u>PCT</u>
1. Florida	31	829	1719	.482
 Kentucky Mississippi State 	32 30	862 822	1828 1766	.472 .465
4. Alabama	33	813	1802	.403
5. Vanderbilt	33	841	1873	.449
6. LSU	29	656	1487	.441
7. Tennessee	29	702	1592	.441
8. Auburn	28	700	1598	.438
9. Ole Miss	28	642	1476	.435
10. South Carolina 11. Georgia	34	846	1948	.434
12. Arkansas	30 28	664 678	1564 1629	.425 .416
12. AIRA11505	20	070	1025	.410
FIELD GOAL PCT DEFI				
TEAM	<u>G</u>	FG	FGA	PCT
1. South Carolina 2. Kentucky	34 32	752 704	1907 1748	.394 .403
3. Vanderbilt	32	704	1814	.403
4. Mississippi State	30	727	1769	.411
5. LSU	29	695	1675	.415
6. Florida	31	746	1797	.415
7. Alabama	33	780	1869	.417
8. Ole Miss	28	591	1368	.432
9. Auburn	28	663	1529	.434
10. Tennessee 11. Arkansas	29 28	735 664	1694 1529	.434 .434
12. Georgia	30	703	1557	.452
-				
FREE THROW PERCE		ETM	FTA	PCT
1. Florida	<u>G</u> 31	<u>FTM</u> 462	616	.750
2. Tennessee	29	499	688	.725
3. Vanderbilt	33	469	660	.711
4. Alabama	33	521	735	.709
5. Georgia	30	488	691	.706
6. Kentucky	32	437	627	.697
7. Arkansas 8. South Carolina	28	392	577	.679
9. Mississippi State	34 30	465 476	690 717	.674 .664
10. Auburn	28	375	566	.663
11. LSU	29	444	678	.655
12. Ole Miss	28	320	492	.650
	DEDOEN	TAOFO		
3-POINT FIELD GOAL	<u>G</u>	FG	<u>FGA</u>	<u>PCT</u>
1. Alabama	33	233	616	.378
2. Florida	31	249	661	.377
3. Vanderbilt	33	263	716	.367
4. Kentucky 5. Mississippi State	32 30	204	572	.357
6. Tennessee	30 29	198 160	559 461	.354 .347
7. Georgia	30	179	524	.342
8. Auburn	28	185	543	.341
9. LSU	29	168	500	.336
10. Ole Miss	28	166	495	.335
11. South Carolina	34	226	691	.327
12. Arkansas	28	180	573	.314

	• • • • •			
3-POINT FIELD GOALS				
TEAM 1. Florida	<u>G</u> 31	<u>3FG</u> 249	AVG	
2. Vanderbilt	33	249	8.03 7.97	
3. Alabama	33	233	7.06	
4. South Carolina	34	226	6.65	
5. Auburn	28	185	6.61	
6. Mississippi State	30	198	6.60	
7. Arkansas	28	180	6.43	
8. Kentucky 9. Georgia	32 30	204 179	6.38 5.97	
10. Ole Miss	28	166	5.93	
11. LSU	29	168	5.79	
12. Tennessee	29	160	5.52	
3-POINT FIELD GOAL	PCT DEE	ENSE		
TEAM	<u>G</u>	FG	FGA PCT	
1. South Carolina	34	201	689 .292	
2. Florida	31	212	649 .327	
 Kentucky Georgia 	32 30	204 180	622 .328 542 .332	
5. Arkansas	28	180	531 .339	
6. Vanderbilt	33	236	682 .346	
7. Tennessee	29	200	574 .348	
8. LSU	29	172	491 .350	
9. Mississippi State	30	214	599 .357	
10. Alabama	33	245	682 .359	
11. Ole Miss 12. Auburn	28 28	165 195	456 .362 534 .365	
TZ. Auburn	20	190	.505	
ASSISTS TEAM	G	ASTS	AVG	
1. Vanderbilt	<u>u</u> 33	541	16.39	
2. Florida	31	492	15.87	
3. Kentucky	32	504	15.75	
4. Auburn	28	427	15.25	
5. Tennessee	29	434	14.97	
6. South Carolina	34	499	14.68	
7. Mississippi State 8. Ole Miss	30 28	416 374	13.87 13.36	
9. Georgia	30	397	13.23	
10. Arkansas	28	363	12.96	
11. Alabama	33	395	11.97	
12. LSU	29	346	11.93	
BLOCKED SHOTS				
TEAM	<u>G</u>	<u>BLKS</u>	AVG	
1. South Carolina	34	178	5.24	
2. Auburn 3. Mississippi State	28 30	134 132	4.79 4.40	
4. LSU	29	122	4.21	
5. Arkansas	28	108	3.86	
6. Kentucky	32	110	3.44	
7. Vanderbilt	33	112	3.39	
8. Alabama	33	111	3.36	
9. Tennessee 10. Georgia	29 30	96 96	3.31 3.20	
11. Florida	31	98	3.16	
12. Ole Miss	28	60	2.14	
STEALS				
TEAM	G	<u>STLS</u>	AVG	
1. Mississippi State	30	280	9.33	
2. South Carolina 3. Auburn	34 28	300	8.82 8.71	
4. Georgia	28 30	244 242	8.71 8.07	
5. Arkansas	28	220	7.86	
6. Kentucky	32	249	7.78	
7. Vanderbilt	33	248	7.52	
8. Ole Miss	28	194	6.93	
9. Alabama	33	213	6.45	
10. Florida 11. LSU	31 29	200 176	6.45 6.07	
12. Tennessee	29 29	170	5.97	

209 \geq

> \sim

SEC Individual Stats (SEC games)

00000	10						
SCORIN PLAYER,		G	FG	<u>3P</u>	FT	PTS	AVG
	t Freije-VU	<u>u</u> 16	90	34	93	307	19.2
	oter McFadgon-UT	16	89	45	82	305	19.1
3. Ken	nedy Winston-UA	16	101	31	67	300	18.8
	in Reed-UM	16	111	12	65	299	18.7
	t Walsh-UF	16	82	38	83	285	17.8
	rence Roberts-MS on Harper-UM	16 16	94 97	5 42	91 47	284 283	17.8 17.7
	nony Roberson-UF	16	97 97	42 52	37	283	17.7
	Daniels-UK	16	102	3	35	242	15.1
10. Tim	my Bowers-MS	16	82	37	33	234	14.6
	athon Modica-AR	16	81	21	49	232	14.5
	ne Lloreda-LS	12	68	0	38	174	14.5
	nest Shelton-UA ndon Crump-UT	14 16	59 83	29 6	52 52	199 224	14.2 14.0
	had Wright-UG	15	63	36	52 48	224	14.0
	n Gonner-SC	16	72	29	45	218	13.6
17. Gera	ald Fitch-UK	13	49	33	46	177	13.6
	some Frazier-MS	16	71	32	42	216	13.5
	el Mitchell-LS	16	66	45	34	211	13.2
20. Mar	co Killingsworth-AU	15	75	3	39	192	12.8
REBOU	NDING						
PLAYER,		<u>G</u>	<u>0FF</u>	DEF	<u>T0T</u>	AVG	
	ne Lloreda-LS	12	52	88	140	11.7	
	rence Roberts-MS	16	61	102	163	10.2	
	ck Hayes-UK co Killingsworth-AU	16 15	43 49	82 63	125 112	7.8 7.5	
	iden Vincent-MS	16	49 42	03 73	112	7.5 7.2	
	idon Bass-LS	16	31	77	108	6.8	
	id Lee-UF	16	36	70	106	6.6	
7. Brar	ndon Crump-UT	16	39	67	106	6.6	
	s Daniels-UG	16	32	73	105	6.6	
	Davis-AU in Reed-UM	16 16	38 37	64 65	102 102	6.4 6.4	
	idon Robinson-AU	16	40	62	102	6.4	
	indo Howell-SC	14	26	57	83	5.9	
14. Chu	ck Davis-UA	16	36	56	92	5.8	
	os Powell-SC	16	29	60	89	5.6	
	nna Azubuike-UK	16	33	55	88	5.5	
	on Harper-UM t Freije-VU	16 16	18 31	68 55	86 86	5.4 5.4	
	nie Brewer-AR	16	30	55	85	5.3	
	Daniels-UK	16	31	53	84	5.2	
20. Ken	nedy Winston-UA	16	20	64	84	5.2	
FIELD @	OAL PCT (Min. 5.0 made	per ga	me)				
PLAYER,		G	FG	FGA	PCT		
1. Erik	Daniels-UK	16	102	167	.611		
	ndon Crump-UT	16	83	148	.561		
	ne Lloreda-LS co Killingsworth-AU	12 15	68 75	125 138	.544 .543		
	rence Roberts-MS	16	94	189	.343		
	t Walsh-UF	16	82	170	.482		
7. Aaro	on Harper-UM	16	97	208	.466		
	nony Roberson-UF	16	97	209	.464		
	nedy Winston-UA in Reed-UM	16 16	101 111	226 250	.447 .444		
. 5. 0001				200			
	HROW PCT (Min. 2.5 made		,				
PLAYER,		<u>G</u>	FTM	FTA	PCT		
	oter McFadgon-UT some Frazier-MS	16 16	82 42	90 51	.911 .824		
	id Lee-UF	16	60	74	.811		
	t Walsh-UF	16	83	103	.806		
5. C.J.	Watson-UT	16	46	58	.793		
	ndon Bass-LS	16	67	85	.788		
	nest Shelton-UA	14	52	66	.788		
	t Freije-VU Indo Howell-SC	16 14	93 43	121 56	.769 .768		
	athon Modica-AR	14 16	43 49	56 65	.768 .754		
	T FG PCT (Min. 2.0 made			ECA	DOT		
PLAYER, 1. Darr	<u>TEAM</u> rel Mitchell-LS	<u>G</u> 16	<u>3FG</u> 45	<u>FGA</u> 94	<u>PCT</u> .479		
	on Harper-UM	16	42	98	.479		
	nony Roberson-UF	16	52	122	.426		

210

REVIEW

4. 5. 6.	Scooter McFadgon-UT Gerald Fitch-UK Rashad Wright-UG	16 13 15	45 33 36	107 80 88	.421 .412 .409		
7.	Matt Walsh-UF	16	38	96	.396		
	Ian Young-AU	16	38	101	.376		
9. 10.	Timmy Bowers-MS Matt Freije-VU	16 16	37 34	105 97	.352 .351		
	maar rogo to		0.				
	POINT FG MADE						
	Anthony Dehamon UE	<u>G</u>	<u>N0</u>	AVG			
1. 2.	Anthony Roberson-UF Darrel Mitchell-LS	16 16	52 45	3.25 2.81			
	Scooter McFadgon-UT	16	45	2.81			
4.		16	42	2.62			
5. 6.	Gerald Fitch-UK Rashad Wright-UG	13 15	33 36	2.54 2.40			
7.	lan Young-AU	16	38	2.38			
	Matt Walsh-UF	16	38	2.38			
9. 10	Timmy Bowers-MS Matt Freije-VU	16 16	37 34	2.31 2.12			
10.		10	04	2.12			
AS	SISTS						
	AYER, TEAM	<u>G</u>	<u>N0</u>	AVG			
1. 2.	Cliff Hawkins-UK C.J. Watson-UT	16 16	84 76	5.25 4.75			
2. 3.	Timmy Bowers-MS	16	74	4.62			
4.	Anthony Roberson-UF	16	66	4.12			
5. c	Lewis Monroe-AU Russell Lakey-VU	15	61	4.07			
6. 7.	Mike Boynton-SC	16 16	59 57	3.69 3.56			
8.	Aaron Harper-UM	16	56	3.50			
9.	Ronnie Brewer-AR	16	51	3.19			
10.	Damien Wilkins-UG	16	49	3.06			
BL	OCKED SHOTS						
	AYER, TEAM	<u>G</u>	<u>N0</u>	AVG			
1.	Kyle Davis-AU	16	45	2.81			
2. 3.	Brandon Bass-LS Branden Vincent-MS	16 16	30 24	1.88 1.50			
э.	Jermareo Davidson-UA	16	24	1.50			
	Chuck Hayes-UK	16	24	1.50			
6. 7.	Renaldo Balkman-SC	15	21	1.40			
7. 8.	Rolando Howell-SC Kerbrell Brown-SC	14 16	17 19	1.21 1.19			
9.	Jaime Lloreda-LS	12	14	1.17			
10.	Dawid Przybyszewski-VU	16	17	1.06			
	Chris Daniels-UG	16	17	1.06			
ST	EALS						
	AYER, TEAM	<u>G</u>	<u>N0</u>	AVG			
1.	Rashad Wright-UG	15	39	2.60			
2.	Antoine Pettway-UA Ronnie Brewer-AR	16 16	38 38	2.38 2.38			
4.	Timmy Bowers-MS	16	35	2.30			
	Brandon Robinson-AU	16	35	2.19			
6.	Cliff Hawkins-UK	16	33	2.06 1.81			
7.	Darrel Mitchell-LS Winsome Frazier-MS	16 16	29 29	1.81			
9.	Josh Gonner-SC	16	28	1.75			
10.	Russell Lakey-VU	16	26	1.62			
	Chris Daniels-UG	16	26	1.62			
AS	SIST/TURNOVER RATIO (Min. 3	3.0 ass	ists/ɑa	me)			
<u>PL</u> /	AYER, TEAM	<u>G</u>	Asst	Avg	Turn	Avg	<u>Ratio</u>
1. 2.	Russell Lakey-VU	16 16	59 66	3.7 4.1	25 33	1.6 2.1	2.36
2. 3.	Anthony Roberson-UF Cliff Hawkins-UK	16	66 84	4.1 5.2	33 43	2.1	2.00 1.95
4.	Mike Boynton-SC	16	57	3.6	31	1.9	1.84
5.	C.J. Watson-UT	16	76	4.8	42	2.6	1.81
6. 7.	Lewis Monroe-AU Ronnie Brewer-AR	15 16	61 51	4.1 3.2	36 40	2.4 2.5	1.69 1.27
7. 8.	Timmy Bowers-MS	16	74	3.2 4.6	40 60	2.5 3.8	1.27
0	5						
9.	Damien Wilkins-UG Aaron Harper-UM	16 16	49 56	3.1 3.5	42 54	2.6 3.4	1.17 1.04

UNIVERSITY OF SOUTH CAROLINA

SEC Team Stats (SEC games)

SCORING OFFENSE			
TEAM	<u>G</u>	PTS	AVG
1. Mississippi State	16	1228	76.8
2. Florida	16	1145	71.6
 Kentucky Alabama 	16 16	1135 1126	70.9 70.4
5. South Carolina	16	1089	68.1
6. Tennessee	16	1084	67.8
7. Vanderbilt	16	1076	67.2
8. Auburn	16	1045	65.3
9. Arkansas 10. LSU	16	1031	64.4
10. LSU 11. Ole Miss	16 16	1007 994	62.9 62.1
12. Georgia	16	974	60.9
SCORING DEFENSE			
<u>TEAM</u> 1. Georgia	<u>G</u> 16	<u>PTS</u> 1005	<u>AVG</u> 62.8
2. Kentucky	16	1003	63.3
3. LSU	16	1032	64.5
4. Vanderbilt	16	1052	65.8
5. Mississippi State	16	1068	66.8
6. South Carolina 7. Auburn	16 16	1078	67.4
8. Florida	16	1092 1096	68.2 68.5
9. Alabama	16	1101	68.8
10. Arkansas	16	1110	69.4
11. Ole Miss	16	1115	69.7
12. Tennessee	16	1172	73.2
SCORING MARGIN	G	<u>OFF</u>	DEF
1. Mississippi State	<u>1</u> 6	76.8	66.8
2. Kentucky	16	70.9	63.3
3. Florida	16	71.6	68.5
4. Alabama	16	70.4	68.8
5. Vanderbilt 6. South Carolina	16 16	67.2 68.1	65.8 67.4
7. LSU	16	62.9	64.5
8. Georgia	16	60.9	62.8
9. Auburn	16	65.3	68.2
10. Arkansas	16	64.4	69.4
11. Tennessee 12. Ole Miss	16 16	67.8 62.1	73.2 69.7
12.016 10135	10	02.1	05.7
REBOUNDING OFFEN	ISE		
TEAM	<u>G</u>	REB	AVG
1. Mississippi State	16	645	40.3 37.2
2. Auburn 3. Kentucky	16	596	
J. KEIILUGKY		579	
4. LSU	16 16	578 556	36.1
4. LSU 5. Alabama	16	578 556 547	
5. Alabama 6. Tennessee	16 16	556	36.1 34.8 34.2 33.6
5. Alabama 6. Tennessee 7. South Carolina	16 16 16 16 16	556 547 538 536	36.1 34.8 34.2 33.6 33.5
5. Alabama 6. Tennessee 7. South Carolina 8. Arkansas	16 16 16 16 16 16	556 547 538 536 527	36.1 34.8 34.2 33.6 33.5 32.9
5. Alabama 6. Tennessee 7. South Carolina 8. Arkansas 9. Vanderbilt	16 16 16 16 16 16 16	556 547 538 536 527 494	36.1 34.8 34.2 33.6 33.5 32.9 30.9
5. Alabama 6. Tennessee 7. South Carolina 8. Arkansas	16 16 16 16 16 16	556 547 538 536 527	36.1 34.8 34.2 33.6 33.5 32.9
5. Alabama 6. Tennessee 7. South Carolina 8. Arkansas 9. Vanderbilt 10. Georgia	16 16 16 16 16 16 16 16	556 547 538 536 527 494 492	36.1 34.8 34.2 33.6 33.5 32.9 30.9 30.9 30.8
5. Alabama 6. Tennessee 7. South Carolina 8. Arkansas 9. Vanderbilt 10. Georgia 11. Florida 12. Ole Miss	16 16 16 16 16 16 16 16 16	556 547 538 536 527 494 492 476	36.1 34.8 34.2 33.6 33.5 32.9 30.9 30.8 29.8
5. Alabama 6. Tennessee 7. South Carolina 8. Arkansas 9. Vanderbilt 10. Georgia 11. Florida 12. Ole Miss REBOUNDING DEFEN	16 16 16 16 16 16 16 16 16	556 547 538 536 527 494 492 476 472	36.1 34.8 34.2 33.6 33.5 32.9 30.9 30.8 29.8 29.5
5. Alabama 6. Tennessee 7. South Carolina 8. Arkansas 9. Vanderbilt 10. Georgia 11. Florida 12. Ole Miss REBOUNDING DEFEN TEAM	16 16 16 16 16 16 16 16 16 ISE G	556 547 538 536 527 494 492 476 472 REB	36.1 34.8 34.2 33.6 33.5 32.9 30.9 30.8 29.8
5. Alabama 6. Tennessee 7. South Carolina 8. Arkansas 9. Vanderbilt 10. Georgia 11. Florida 12. Ole Miss REBOUNDING DEFEN	16 16 16 16 16 16 16 16 16	556 547 538 536 527 494 492 476 472	36.1 34.8 34.2 33.6 33.5 32.9 30.9 30.8 29.8 29.5
5. Alabama 6. Tennessee 7. South Carolina 8. Arkansas 9. Vanderbilt 10. Georgia 11. Florida 12. Ole Miss REBOUNDING DEFEN TEAM 1. Kentucky	16 16 16 16 16 16 16 16 16 16 ISE G 16	556 547 538 536 527 494 492 476 472 REB 498	36.1 34.8 34.2 33.6 33.5 32.9 30.9 30.8 29.8 29.5 AVG 31.1
5. Alabama 6. Tennessee 7. South Carolina 8. Arkansas 9. Vanderbilt 10. Georgia 11. Florida 12. Ole Miss REBOUNDING DEFEN TEAM 1. Kentucky 2. Mississippi State 3. Georgia 4. Florida	16 16 16 16 16 16 16 16 16 16 16 16 16 1	556 547 538 536 527 494 492 476 472 REB 498 502 510 523	36.1 34.8 34.2 33.6 33.5 32.9 30.9 30.8 29.8 29.5 AVG 31.1 31.4 31.9 32.7
5. Alabama 6. Tennessee 7. South Carolina 8. Arkansas 9. Vanderbilt 10. Georgia 11. Florida 12. Ole Miss REBOUNDING DEFEN TEAM 1. Kentucky 2. Mississippi State 3. Georgia 4. Florida 4. Tennessee	16 16 16 16 16 16 16 16 16 16 16 16 16 1	556 547 538 527 494 492 476 472 REB 498 502 510 523 523	36.1 34.8 34.2 33.5 32.9 30.9 30.8 29.8 29.5 AVG 31.1 31.4 31.9 32.7 32.7
5. Alabama 6. Tennessee 7. South Carolina 8. Arkansas 9. Vanderbilt 10. Georgia 11. Florida 12. Ole Miss REBOUNDING DEFEN TEAM 1. Kentucky 2. Mississippi State 3. Georgia 4. Florida 4. Tennessee 6. Ole Miss	16 16 16 16 16 16 16 16 16 16 16 16 16 1	556 547 538 536 527 494 492 476 472 8 REB 498 502 510 523 523 523 523 534	36.1 34.8 34.2 33.5 32.9 30.9 30.8 29.8 29.5 AVG 31.1 31.4 31.4 32.7 32.7 33.4
5. Alabama 6. Tennessee 7. South Carolina 8. Arkansas 9. Vanderbilt 10. Georgia 11. Florida 12. Ole Miss REBOUNDING DEFEN TEAM 1. Kentucky 2. Mississippi State 3. Georgia 4. Florida 4. Tennessee	16 16 16 16 16 16 16 16 16 16 16 16 16 1	556 547 538 527 494 492 476 472 REB 498 502 510 523 523	36.1 34.8 34.2 33.5 32.9 30.9 30.8 29.8 29.5 AVG 31.1 31.4 31.9 32.7 32.7
5. Alabama 6. Tennessee 7. South Carolina 8. Arkansas 9. Vanderbilt 10. Georgia 11. Florida 12. Ole Miss REBOUNDING DEFEN TEAM 1. Kentucky 2. Mississippi State 3. Georgia 4. Florida 4. Tennessee 6. Ole Miss 7. LSU	16 16 16 16 16 16 16 16 16 16 16 16 16 1	556 547 538 527 494 492 476 472 8 REB 498 502 510 523 523 523 523 534 535	36.1 34.8 34.2 33.6 33.5 32.9 30.9 30.8 29.8 29.5 AVG 31.1 31.4 31.9 32.7 33.4 33.4
5. Alabama 6. Tennessee 7. South Carolina 8. Arkansas 9. Vanderbilt 10. Georgia 11. Florida 12. Ole Miss REBOUNDING DEFEN TEAM 1. Kentucky 2. Mississippi State 3. Georgia 4. Florida 4. Tennessee 6. Ole Miss 7. LSU 8. Alabama 9. Auburn 10. Vanderbilt	16 16 16 16 16 16 16 16 16 16 16 16 16 1	556 547 538 527 494 492 476 472 476 472 8 8 8 502 510 523 523 535 535 541 556 5572	36.1 34.8 34.2 33.5 32.9 30.9 30.8 29.5 AVG 31.1 31.4 31.9 32.7 32.7 33.4 33.4 33.8 34.8 35.8
5. Alabama 6. Tennessee 7. South Carolina 8. Arkansas 9. Vanderbilt 10. Georgia 11. Florida 12. Ole Miss REBOUNDING DEFEN TEAM 1. Kentucky 2. Mississippi State 3. Georgia 4. Florida 4. Tennessee 6. Ole Miss 7. LSU 8. Alabama 9. Auburn 10. Vanderbilt 11. South Carolina	16 16 16 16 16 16 16 16 16 16 16 16 16 1	556 547 538 527 494 492 476 472 72 8 REB 498 502 510 523 523 523 523 523 523 523 523 523 523	36.1 34.8 34.2 33.5 32.9 30.9 30.8 29.8 29.5 AVG 31.1 31.4 31.9 32.7 32.7 33.4 33.4 33.4 33.4 33.4 35.8 36.0
5. Alabama 6. Tennessee 7. South Carolina 8. Arkansas 9. Vanderbilt 10. Georgia 11. Florida 12. Ole Miss REBOUNDING DEFEN TEAM 1. Kentucky 2. Mississippi State 3. Georgia 4. Florida 4. Tennessee 6. Ole Miss 7. LSU 8. Alabama 9. Auburn 10. Vanderbilt	16 16 16 16 16 16 16 16 16 16 16 16 16 1	556 547 538 527 494 492 476 472 476 472 8 8 8 502 510 523 523 535 535 541 556 5572	36.1 34.8 34.2 33.5 32.9 30.9 30.8 29.5 AVG 31.1 31.4 31.9 32.7 32.7 33.4 33.4 33.8 34.8 35.8
 Alabama Tennessee South Carolina Arkansas Vanderbilt Georgia Florida Ole Miss REBOUNDING DEFEN TEAM Kentucky Mississippi State Georgia Florida Florida Florida Tenessee Ole Miss 7. LSU 8. Alabama 9. Auburn Vanderbilt South Carolina Arkansas 	16 16 16 16 16 16 16 16 16 16 16 16 16 1	556 547 538 527 494 492 476 472 72 8 REB 498 502 510 523 523 523 523 523 523 523 523 523 523	36.1 34.8 34.2 33.5 32.9 30.9 30.8 29.8 29.5 AVG 31.1 31.4 31.9 32.7 32.7 33.4 33.4 33.4 33.4 33.4 35.8 36.0
5. Alabama 6. Tennessee 7. South Carolina 8. Arkansas 9. Vanderbilt 10. Georgia 11. Florida 12. Ole Miss REBOUNDING DEFEN TEAM 1. Kentucky 2. Mississippi State 3. Georgia 4. Florida 4. Tennessee 6. Ole Miss 7. LSU 8. Alabama 9. Auburn 10. Vanderbilt 11. South Carolina	16 16 16 16 16 16 16 16 16 16 16 16 16 1	556 547 538 527 494 492 476 472 72 8 REB 498 502 510 523 523 523 523 523 523 523 523 523 523	36.1 34.8 34.2 33.5 32.9 30.9 30.8 29.8 29.5 AVG 31.1 31.4 31.9 32.7 32.7 33.4 33.4 33.4 33.4 33.4 35.8 36.0
5. Alabama 6. Tennessee 7. South Carolina 8. Arkansas 9. Vanderbilt 10. Georgia 11. Florida 12. Ole Miss REBOUNDING DEFEN TEAM 1. Kentucky 2. Mississippi State 3. Georgia 4. Florida 4. Florida 4. Tennessee 6. Ole Miss 7. LSU 8. Alabama 9. Auburn 10. Vanderbilt 11. South Carolina 12. Arkansas REBOUNDING MARG <u>TEAM</u> 1. Mississippi State	16 16 16 16 16 16 16 16 16 16	556 547 538 527 494 492 476 472 77 472 8 8 8 8 502 510 523 523 534 535 534 535 534 535 537 556 572 576 587 9 0 <u>PP</u> 502	36.1 34.8 34.2 33.5 32.9 30.9 30.8 29.5 AVG 31.1 31.4 31.9 32.7 32.7 33.4 33.4 33.8 34.8 35.8 36.0 36.7 MAR +8.9
5. Alabama 6. Tennessee 7. South Carolina 8. Arkansas 9. Vanderbilt 10. Georgia 11. Florida 12. Ole Miss REBOUNDING DEFEN TEAM 1. Kentucky 2. Mississippi State 3. Georgia 4. Florida 4. Alabama 9. Auburn 10. Vanderbilt 11. South Carolina 12. Arkansas REBOUNDING MARG <u>TEAM</u>	16 16 16 16 16 16 16 16 16 16	556 547 538 527 494 492 476 472 77 472 8 8 8 98 502 510 523 534 535 534 535 534 556 576 587 0PP	36.1 34.8 34.2 33.6 32.9 30.9 30.8 29.5 AVG 31.1 31.4 31.9 32.7 33.4 33.4 33.4 33.8 34.8 35.8 36.0 36.7 MAR

<u>MAR</u> +10.0

+7.6

+3.1

+1.6

+1.5 +0.7

-1.6 -1.9

-2.9 -4.9 -5.5 -7.6

3. Auburn	596	556	+2.5	
4. LSU	556	535	+1.3	
5. Tennessee	538	523	+0.9	
6. Alabama	547	541	+0.4	
7. Georgia	492	510	-1.1	
8. South Carolina 9. Florida	536 476	576 523	-2.5 -2.9	
9. Fiorida 10. Arkansas	476 527	523 587	-2.9 -3.8	
11. Ole Miss	472	534	-3.0	
12. Vanderbilt	494	572	-4.9	
		0.2		
FREE THROW PERCE	NTAG	FS		
TEAM	<u>G</u>	<u>FTM</u>	FTA	PCT
1. Florida	16	248	322	.770
2. Tennessee	16	267	369	.724
3. Alabama	16	235	331	.710
4. Georgia	16	257	362	.710
5. Vanderbilt 6. Arkansas	16 16	225 199	326 289	.690 .689
7. LSU	16	236	289 348	.678
8. South Carolina	16	195	289	.675
9. Mississippi State	16	251	374	.671
10. Auburn	16	190	284	.669
11. Kentucky	16	225	338	.666
12. Ole Miss	16	184	291	.632
FIELD GOAL PERCEN				5.07
TEAM	G	<u>FG</u>	FGA	PCT
1. Mississippi State 2. Florida	16 16	436 384	927 820	.470 .468
3. Kentucky	16	384 406	875	.400
4. Alabama	16	385	865	.404
5. South Carolina	16	396	896	.442
6. Tennessee	16	363	823	.441
7. Ole Miss	16	359	835	.430
8. Vanderbilt	16	364	857	.425
9. LSU	16	334	796	.420
10. Georgia	16	313	766	.409
11. Arkansas	16	367	910	.403
12. Auburn	16	372	927	.401
FIELD GOAL PCT DEF	ENSE G	FG	FGA	PCT
1. Kentucky	<u>u</u> 16	336	846	.397
2. Alabama	16	369	875	.422
3. Mississippi State	16	385	911	.423
4. Vanderbilt	16	353	833	.424
5. South Carolina	16	367	861	.426
6. LSU	16	393	920	.427
7. Auburn	16	401	901	.445
8. Florida	16	376	840	.448
9. Ole Miss	16	352	783	.450
10. Arkansas 11. Georgia	16 16	387 351	858 778	.451 .451
12. Tennessee	16	409	891	.451
12. 1011100000	10	100	001	.100
3-POINT FIELD GOAL	PERC	ENTAGES		
TEAM	<u>G</u>	<u>FG</u>	<u>FGA</u>	PCT
1. Florida	16	129	327	.394
2. Alabama	16	121	309	.392
3. Tennessee	16	91	249	.365
4. Mississippi State 5. Vanderbilt	16 16	105 123	288 341	.365 .361
6. Kentucky	16	98	279	.351
7. Ole Miss	16	92	263	.350
8. LSU	16	103	297	.347
9. Georgia	16	91	263	.346
10. Auburn	16	111	348	.319
11. South Carolina	16	102	327	.312
12. Arkansas	16	98	330	.297
3-POINT FIELD GOAL	PCT	DEFENSE	EC.A	PCT
<u>1 EAM</u> 1. Florida	<u>u</u> 16	<u>FG</u> 96	<u>FGA</u> 311	.309
2. Kentucky	16	99	307	.309
3. South Carolina	16	103	319	.323
4. Georgia	16	95	289	.329
5. LSU	16	98	289	.339
6. Arkansas	16	108	311	.347

7 Mianingingi Ctata	10	110	207	250
7. Mississippi State 8. Auburn	16 16	110 111	307 306	.358 .363
9. Ole Miss	16	102	281	.363
10. Alabama	16	121	324	.373
11. Vanderbilt	16	107	281	.381
12. Tennessee	16	114	296	.385
3-POINT FIELD GOA		DE		
TEAM	<u>G</u>	NO	AVG	
1. Florida	16	129	8.06	
2. Vanderbilt	16	123	7.69	
3. Alabama	16	121	7.56	
4. Auburn	16	111	6.94	
5. Mississippi State 6. LSU	16 16	105	6.56	
7. South Carolina	16	103 102	6.44 6.38	
8. Arkansas	16	98	6.12	
8. Kentucky	16	98	6.12	
10. Ole Miss	16	92	5.75	
11. Georgia	16	91	5.69	
11. Tennessee	16	91	5.69	
BLOCKED SHOTS				
TEAM	<u>G</u>	NO	AVG	
1. South Carolina	16	77	4.81	
2. Auburn 3. LSU	16 16	72 65	4.50 4.06	
4. Mississippi State	16	61	3.81	
5. Georgia	16	57	3.56	
6. Arkansas	16	55	3.44	
7. Kentucky	16	54	3.38	
8. Vanderbilt	16	51	3.19	
9. Alabama	16	47	2.94	
10. Tennessee	16	37	2.31	
11. Ole Miss	16	34	2.12	
12. Florida	16	30	1.88	
ACCIETE				
ASSISTS TEAM	G	NO	AVG	
1. Kentucky	<u>1</u> 6	249	15.56	
2. Florida	16	231	14.44	
3. Vanderbilt	16	227	14.19	
4. Auburn	16	222	13.88	
5. South Carolina	16	220	13.75	
6. Tennessee	16	219	13.69	
7. Mississippi State	16	209	13.06	
8. Ole Miss 9. Georgia	16 16	205 190	12.81 11.88	
10. Arkansas	16	188	11.75	
11. LSU	16	178	11.12	
12. Alabama	16	173	10.81	
STEALS				
TEAM	<u>G</u>	NO	AVG	
1. Georgia	16	144	9.00	
2. Mississippi State	16	135	8.44	
3. South Carolina	16	134	8.38	
4. Arkansas 5. Vanderbilt	16 16	128 123	8.00 7.69	
6. Auburn	16	123	7.69	
7. Kentucky	16	110	6.88	
8. Ole Miss	16	109	6.81	
8. Alabama	16	109	6.81	
10. Florida	16	103	6.44	
11. LSU	16	86	5.38	
12. Tennessee	16	74	4.62	

EVIEW

 \sim

WWW.USCSPORTS.COM