

# History

## Contents

History of the Program .....	102	Hall of Fame Inductees .....	112	Letterwinner Stats .....	123	Series History vs. Opponents.....	147
NCAA Tournament History .....	105	Honor Roll .....	113	Year-by-Year Results .....	136	Games vs. Ranked Opponents.....	153
SEC Tournament History .....	106	All-Time Letterwinners.....	118	Coaching History .....	143	Year-by-Year Stats.....	155
Other Postseason History .....	107	Letterwinners by Hometown .....	119	Series vs. Opponents .....	144	Yearly Leaders .....	164
1,000-Point Scorers.....	108	All-Time Jersey Numbers.....	121	Series vs. Conferences .....	145		

# Gamecock Basketball

## The History of South Carolina Basketball

*From the Roaring '20's to the SEC, the Gamecocks have a storied hoops history*

### Humble Beginnings

While 1974-75 was the first season for women's basketball as an athletic department sponsored-sport at South Carolina, that wasn't the start of women playing basketball on the Carolina campus.

Women's basketball at South Carolina dates back to at least 1922 when women played against each other and against other schools. Co-ed Athletics was the term given to the women's sports teams at the University. In the 1920s, women learned how to play tennis, volleyball and basketball.

In 1923, the South Carolina co-ed basketball team began competing against teams from other schools such as Newberry, the College of Charleston, Columbia High School and Anderson. Nicknamed the "Pullets", the Carolina co-eds put together a 7-6 record and made a road trip to Charleston, an unheard of feat for young women, to play the College of Charleston.

In 1925, the team again made news as it made two notable departures from the customs of former teams at Carolina. The first change was the wearing of regular basketball uniforms with numerals, similar to those used by the men's teams. The second change was even more eye-raising as the Pullets were the first women's team in the state to make out-of state road trips.

The 1925 team compiled a record of 5-7 and made a five-game five-day trip to Virginia to take on the women's basketball teams at Fredericksburg, Westhampton, Farmville and William & Mary.

In the 1930s, the women continued playing basketball but instead of playing against other schools, they were divided by their class (freshmen, sophomores, juniors and seniors) for competition. In 1936, the Women's Athletic Association was organized by the University to encourage athletic competition among women. Comprised of one member of each sorority, dormitory and independent group on campus, the WAA sponsored tournaments for sorority and non-sorority groups as they competed for the Carolina Championship Cup in basketball, tennis and volleyball. These WAA competitions were the beginning of the intramural programs that South Carolina still offers today.

In the 1940s and 1950s, the women's basketball teams were allowed to organize into teams by themselves and after the championships were awarded, the WAA gave public exhibitions in all of the University's Co-Ed sports of basketball, swimming and volleyball. Several sports such as fencing, rifle, archery, badminton, bowling, softball and horseback riding were also added to the instructional activities list during this decade.



*The 1925 South Carolina women's basketball team*

In 1953, the WAA attracted a large membership of women and the Association adopted a "Points System." Similar to a "letterman's club," women were awarded Block C's and stars for their athletic achievements. The intramural basketball continued into the 1960s, and women began to take their basketball, and participating in sports, more seriously.

### The Basis for Today

There have been many moments of success throughout South Carolina women's basketball history. The Gamecocks have won 57.4 percent of their games, a composite 580-429 record over the past 34 seasons, claimed five Metro Conference regular-season championships and three Metro Tournament titles. They have participated in eight NCAA Tournaments, including an Elite Eight appearance in 2002 and two Sweet 16 appearances, and have captured one Women's NIT Championship.

The program has grown from affiliation with the Association of Intercollegiate Athletics for Women (AIAW) to equal membership with the varsity men's programs in the National Collegiate Athletic Association (NCAA).

Women's basketball began competing as a club team in 1967, without a budget or uniforms, facing other college club squads across South Carolina. In 1970, the basketball team (and the volleyball club team) was placed under the Student Affairs Division of the Physical Education department with a small budget. Subsequently, new club teams were added; gymnastics and tennis in 1968; softball in 1971 and swimming in 1972.

In 1973, the women's basketball club team appeared in the Carolina Coliseum for the first time with two games scheduled as preliminaries to men's games. The doubleheader games were a big success with the fans. The South Carolina team was so competitive that the South Carolina Athletics Department took the women's club team under its wing.

Starting in January of 1974, the self-appointed "Carolina Chicks" became a varsity sport at South Carolina with a newly created position, Associate Director of Athletics for Women to lead the way. Selected to head up this new division Helen Timmermans, a professor in South Carolina's School of Health and Physical Education, was selected to head up this new division.

In addition to her administrative role, Timmermans also served as the University's gymnastics coach for the first six seasons of that program's existence. The new Women's Athletics Director had a budget of \$41,000 to spend on her seven varsity sports (basketball, golf, gymnastics, softball, swimming, tennis and volleyball).

When looking for the first basketball coach, Timmermans named the highly successful club coach, Pam Backhaus, for the inaugural position. A member of the Kansas State women's varsity team during her college years, Backhaus was a member of the South Carolina faculty in addition to her coaching duties. Peggy Harden, who had played at South Carolina in the previous four years, assisted Backhaus.

In January 1974, the Carolina Chicks took to the court as official members of the South Carolina Athletics Department. The team finished its inaugural season as State Champions with a 15-7 mark and advanced into the AIAW Regional Playoffs.

During South Carolina's 1974-75 season, the team continued its winning ways under Backhaus with a 18-12 mark, a fourth-place finish in the state tournament and a spot in the AIAW Regional Playoffs. The women's program also enjoyed a boost in the yearly budget up to \$69,000 but lost golf as one of its seven varsity teams.

One of the biggest achievements for the women's athletic program in the 1974-75 season was the designation of the first woman athletic trainer in the state of South Carolina. Cheryl Hitchings, who was working on her master's degree at Carolina, was named as the athletic trainer for all of the women's teams.

The South Carolina basketball team weathered a few changes in 1975-76. Frankie Porter came on board as the head coach, and more importantly, the

first scholarships for female student-athletes were awarded during the 1975-76 academic year.

Three women's basketball players were among the 18 women who received scholarship aid for their athletic achievements: Charlene DuBose, Denise Nanney and Martha Suber.

In 1977, Pam Parsons took over the position as the Women's Athletics Director. Under her guidance, the Carolina Chicks would continue their success on the court and change their nickname to the Lady Gamecocks.

In the 1970's, the South Carolina basketball program was led by Katrina Anderson, Nanney, DuBose, Joyce Gilbert, Maureen McCauley and Suber.

The Gamecocks continued their winning ways throughout the 1970's as they put together a 96-59 record, advanced to AIAW Regional Playoffs four consecutive years (1978-81) and won the 1980 regional, defeating Southern California and Northwestern.

After being eliminated from the AIAW Tournament in 1979, South Carolina won the National Women's Invitational Tournament in Amarillo, Texas, with wins over California, Oregon and Drake. The Gamecocks advanced to the Final Four in 1980 before losing to Tennessee in the semifinals and then defeated Louisiana Tech in the consolation game to claim third place.

The Gamecock basketball program advanced from competing as an independent school to membership in the Metro Conference in 1983-84. The team enjoyed eight years as one of the most dominating teams in the eight-team Metro Conference and won 167 games with only 81 defeats. South Carolina captured the Metro regular-season championship in 1986, 1988, 1989, 1990 and 1991 and also won the Metro Tournament championship in 1986, 1988 and 1990. South Carolina advanced to the Metro Tournament finals three other times.

During their tenure in the Metro Conference, the Gamecocks garnered many awards. Three players were named Metro Conference Player of the Year and Metro Tournament MVP during the 1980's; Brantley Southers 1985-86, Martha Parker 1987-88 and 1988-89 and Beth Hunt 1989-90. Head coach Nancy Wilson earned Coach of the Year honors in 1984-85 and 1990-91, while Martha Parker and Schonna Banner received back-to-back Newcomer of the Year awards in 1985-86 and 1986-87, respectively.

The Gamecocks have had six head coaches during their existence; Pam Backhaus, 1974-75 and 1976-77; Frankie Porter, 1975-76, Pam Parsons, 1977-82, Terry Kelly, 1982-84, Nancy Wilson 1985-1997 and current head coach Susan Walvius, who took over on April 28, 1997. Terry Kelly is the only male to have served as a Gamecock head coach.

Nancy Wilson, whose 227-152 record in 13 seasons accounts for Carolina records in both total wins and longevity, led the team to all of its Metro Conference championships. Pam Parsons, 101-43 had the best winning percentage at .701.

While many Gamecock teams have been ranked in either the Associated Press or ESPN/USA Today Polls, nine South Carolina squads have finished among the nation's top 25 in season-ending polls. South Carolina's 1980 AIAW Final Four and WNIT championship team, which compiled a 30-6 record, was ranked fifth in the final poll.

The 2001-02 Gamecock squad, which advanced into the Elite Eight of the NCAA Tournament, finished its season ranked at number six by the ESPN/USA Today poll. After defeating Duke on November 25, 2001, the Gamecocks joined the Associated Press poll for the first South Carolina national ranking in 11 years. That team went on to earn Carolina's first top-10 ranking in 20 years.

Since becoming affiliated with the NCAA in 1981-82, the Gamecocks have qualified for the NCAA Tournament eight times, playing in regionals in 1982, 1986, 1988, 1989, 1990, 1991, 2002 and 2003. In 2001-2002, the team advanced into the Elite Eight before losing the East Region Final to Duke.

On two other occasions, South Carolina advanced to the NCAA Tournament Sweet 16. In 1982, the third-seeded Gamecocks swept through the Midwest Region before running into No. 2 Kentucky in the semifinals.

In 1990, the fifth-seeded Gamecocks enjoyed success in the Mideast Region before being eliminated by top-seed Washington in the semifinals.

## The SEC Era

In 1991, South Carolina joined the Southeastern Conference, the toughest women's basketball conference in the country. The team struggled in early years, but under the watch of Walvius, South Carolina began to make waves in the SEC.

South Carolina placed two players on the All-SEC second team with juniors Shaunzinski Gortman and Geter receiving the honors in 2000-01. It was the sixth time that a South Carolina player had been named to the SEC's postseason squad.

During the 2001-02 season, the Gamecocks made their last year in the Carolina Coliseum a memorable one as the team put together one of the most successful seasons in South Carolina basketball history.

The Gamecocks reminded fans of earlier South Carolina women's basketball teams with a 25-7 record, a national ranking and the first NCAA Tournament appearance in 11 years. South Carolina advanced to the Elite Eight for the first time in school history and came tantalizingly close to

## Carolina's Elite



### Sheila Foster #53 (Retired)

Years Played: 1978-96  
 Career Points: 2,266 (16.9 ppg)  
 Career Rebounds: 1,427 (10.6 rpg)  
 Career Field Goal Percentage: .540

#### Noting Foster

- :: Program's all-time leading scorer and rebounder
- :: University of South Carolina Hall of Fame inductee
- :: Led the team to the 1979 NWIT Championship
- :: Led the Gamecocks to a 30-6 record in 1980, the only 30-win season in school history
- :: Wade Trophy Finalist and All-American in 1980-81 and 1981-82



### Shannon Johnson #14 (Retired)

Years Played: 1992-96  
 Career Points: 2,230 (20.5 ppg)  
 Career Rebounds: 597 (5.5 rpg)  
 Career Assists: 467 (4.3 apg)

#### Noting Johnson

- :: The only player in school history to score 20+ ppg in three separate seasons
- :: University of South Carolina Hall of Fame inductee
- :: 1996 All-America honoree and Wade Trophy finalist
- :: Led South Carolina to winning seasons in three of her four years in Columbia



### Katrina Anderson #22

Years Played: 1977-79  
 Career Points: 1,454 (20.5 ppg)  
 Career Rebounds: 805 (11.3 rpg)  
 Career Steals: 184 (2.6 spg)

#### Noting Anderson

- :: First All-America honoree in school history in 1979
- :: University of South Carolina Hall of Fame inductee
- :: Scored a school-record 754 points in 1977-78, then followed that up by scoring 700 points in 1978-99



### Martha Parker #13 (Retired)

Years Played: 1985-89  
 Career Points: 1,728 (13.9 ppg)  
 Career Rebounds: 728 (5.9 rpg)  
 Career Assists: 543 (4.4 apg)

#### Noting Parker

- :: University of South Carolina Hall of Fame inductee
- :: Earned All-America honors in 1987-88 and 1988-89



# Gamecock Basketball

advancing to the Final Four. In the final ESPN/USA Today poll, South Carolina was ranked number six in the country.

The team compiled an all-time best 17-1 record in the Carolina Coliseum to conclude its 28-year homecourt run with a 216-88 mark and a .710 winning percentage. On January 17, 2002, South Carolina sold out the Carolina Coliseum (12,401 tickets) for the SEC contest against Tennessee. With 12,168 fans in attendance, it was the largest basketball crowd in the Coliseum all year, men or women.

Walvius earned SEC Coach of the Year honors and was named WBCA/Russell Athletic District 3 Coach of the Year. She was also a finalist for the Naismith College Basketball Coach of the Year award.

Gortman and Jocelyn Penn were both first-team All-SEC selections, marking the first two-player honor in South Carolina history. Gortman also was named to the honorable mention All-America squad. In April of 2002, Gortman was the first SEC player selected in the WNBA Draft as the Charlotte Sting made her the ninth overall pick.

In 2002-03, the Gamecocks enjoyed another stellar season by compiling a 23-8 overall record and finished fifth in the SEC in the team's first year in the Colonial Center. Opening the season with a thrilling victory over Clemson in front of 17,712 fans, the Gamecocks reached the 20-win plateau for the second-consecutive season, finished fifth in the SEC and garnered another invitation to the NCAA Tournament. Rising as high as 12th in the polls, South Carolina ended the season ranked 18th in the ESPN/USA Today Coaches' poll and 16th in the AP poll.

Penn became one of only four South Carolina women to score 1,500+ points, grab 500+ rebounds and make 200+ steals in a career. She moved up to fourth on the all-time Gamecock scoring list and 27th in SEC history with 1,939 points. For her efforts, Penn was a unanimous first-team All-SEC selection by the coaches and AP and was named to the AP All-America second team.

Petra Ujhelyi made her mark on the boards in 2002-03 as she led the SEC in rebounding the entire season with 9.3 boards per game. The senior also set a South Carolina record with 198 defensive rebounds during her senior year.

Penn and Ujhelyi were high picks in the 2003 WNBA Draft as the addition of the duo brought South Carolina's number of women playing professional basketball up to four.

## Carolina's History Makers

Over the years, 26 South Carolina players have scored more than 1,000 points in their career, which ranks second in the Southeastern Conference. The first member of the exclusive club was Denise Nanney, whose career began in the club team era, 1973, and ended with the 1976-77 season. A pioneer in women's collegiate basketball, Nanney accumulated 1,577 points and is still 10th on the all-time list. She also had a school-record 24 rebounds in one game. The latest player to top the 1,000 career point plateau was Columbia native Lauren Simms, who finished her career in 2007 with 1,104 points.

A trio of members of the 2001-02 team, Shaunzinski Gortman, Jocelyn Penn and Cristina Ciocan also reached the milestone. Gortman finished her four-year career as the 13th all-time leading scorer in South Carolina history with 1,367 points. With her 566 rebounds, Gortman is also one of only 16 women's basketball players at South Carolina to score 1,000+ points and grab 500+ rebounds.

Jocelyn Penn joined the list of greats during her junior year (2001-02). During her senior year, Penn broke South Carolina's single-game scoring record with 51 points against Stetson. The Conyers, Ga., native moved up to fourth place on the list of Gamecock scoring leaders with 1,939 points during her career. Penn also became the SEC and South Carolina's career leader in steals with 359.

Ciocan, who re-wrote South Carolina's assists records, finished her career in 2004 with 1,013 points.

South Carolina's all-time leading scorer, and perhaps greatest player, was Sheila Foster, a 6-1 center who, like Nanney, was from Spartanburg. Foster (1978-82) scored 2,266 points in 134 career games and claimed a school-

record 1,427 rebounds.

Foster was a second team All-America choice by *Women's Basketball News Service* in 1982, a two-time finalist for the Wade Trophy, which is awarded to the nation's best woman basketball player, and played several years of professional basketball in Europe. Foster still holds the top spots in career scoring, rebounding, games played, games started and minutes played.

Katrina Anderson was South Carolina's first women's basketball All-American. She played two seasons at Anderson Junior College before enrolling at South Carolina, where she won All-America honors in both 1978 and 1979. After graduation, Anderson served for a time as women's basketball coach at Lander University.

Beth Hunt, a 6-2 forward from Garden City, had the highest career scoring average for the Gamecocks. She first attended the University of Maryland where she was ACC Freshman of the Year. At South Carolina, she averaged 19.7 points per game in 1988-89 and 22.7 in 1989-90 but skipped her senior season to play professional basketball in Europe.

The three highest single-season averages are owned by Shannon Johnson, a guard currently of the WNBA's Detroit Shock. After averaging just 9.6 points per game as a freshman, Johnson steadily improved to 23.5 in 1993-94, 23.9 in 1994-95, and 24.7 in 1995-96. Her 2,230 points are topped only by Sheila Foster's 2,266, and they are the only Gamecocks to score more than 2,000 career points. Johnson was a second-team *College Sports* All-American, a third-team selection by the Associated Press and a finalist for the Wade Trophy in 1996. She played on the gold medal team in the 2004 Athens Olympics and in the 1983 USA Olympic Festival.

The school record for most points in a game was broken during the 2002-03 season by Jocelyn Penn, who dropped in 51 points on Stetson on January 4, 2003. Only one month earlier, Penn tied the school mark of 50, which was set by Johnson in 1996. Penn and Johnson own the top six scoring games in Gamecock history.

One of the best all-around athletes to play for South Carolina in the late 1990's was Annie Lester (1996-2000). Playing just about every position for South Carolina, Lester often faced much taller opponents in the paint but was still a dominant rebounder. A versatile athlete, Lester finished her four-year career in the top 15 in many categories, including scoring (1,488 points, 12th), rebounds (785, 10th) and steals (215, 6th).

Well-known to South Carolina fans, Lester quickly made news in the SEC as she became the first Gamecock named to the All-SEC Freshman Team in 1996. As a sophomore, Lester was named to the All-SEC second team after leading South Carolina in scoring, rebounding, steals and free throw percentage. During her third season, she passed the 1,000-point plateau and the 500 rebound mark. As a senior, she helped pave the way for her younger sister, Jocelyn Penn, as they became one of only three sister tandems to play at the same time at South Carolina.



Brantley Southers, Sharon Gilmore (back), Mindy Ballou and Laura Glass celebrate the 1986 Metro Conference Tournament title.

## NCAA Tournament Appearances

**2003 No. 5 Seed in East Region :: Second Round**  
**Head Coach:** Susan Walvius :: **Final record:** 23-8 overall; 9-5 SEC

Date	Opponent	Result	Score	Site
3/23/03	vs. No. 12 Chattanooga	W	68-54	University Park, Pa.
3/25/03	at No. 4 Penn State	L	67-77	University Park, Pa.

**2002 No. 3 Seed in East Region :: Regional Final**  
**Head Coach:** Susan Walvius :: **Final record:** 25-7 overall; 10-4 SEC

Date	Opponent	Result	Score	Site
3/16/02	No. 14 Liberty	W	69-61	Columbia, S.C.
3/18/02	No. 6 Cincinnati	W	75-56	Columbia, S.C.
3/23/02	vs. No. 7 Drake	W	79-65	Raleigh, N.C.
3/25/02	vs. No. 1 Duke	L	68-77	Raleigh, N.C.

**1991 No. 7 Seed in Mideast Region\* :: First Round**  
**Head Coach:** Nancy Wilson :: **Final record:** 22-9 overall; 12-2 Metro

Date	Opponent	Result	Score	Site
3/13/91	at No. 10 Vanderbilt	L	64-73	Nashville, Tenn.

**1990 No. 5 Seed in Mideast Region\* :: Third Round**  
**Head Coach:** Nancy Wilson :: **Final record:** 24-9 overall; 13-1 Metro

Date	Opponent	Result	Score	Site
3/14/90	No. 12 Bowling Green	W	93-50	Columbia, S.C.
3/17/90	at No. 4 Northwestern	W	76-67	Evanston, Ill.
3/22/90	vs. No. 1 Washington	L	61-73	Iowa City, Iowa

**1989 No. 6 Seed in Midwest Region\* :: First Round**  
**Head Coach:** Nancy Wilson :: **Final record:** 23-7 overall; 10-2 Metro

Date	Opponent	Result	Score	Site
3/15/89	No. 11 Tenn. Tech	L	73-77	Columbia, S.C.

**1988 No. 8 Seed in Midwest Region# :: Second Round**  
**Head Coach:** Nancy Wilson :: **Final record:** 23-11 overall; 10-2 Metro

Date	Opponent	Result	Score	Site
3/16/88	No. 9 Alabama	W	77-63	Columbia, S.C.
3/20/88	at No. 1 Texas	L	58-77	Austin, Texas

**1986 No. 7 Seed in Mideast Region# :: First Round**  
**Head Coach:** Nancy Wilson :: **Final record:** 19-11 overall; 9-1 Metro

Date	Opponent	Result	Score	Site
3/12/86	No. 10 Middle Tennessee State	L	77-78 (OT)	Columbia, S.C.

**1982 No. 3 in Midwest Region# :: Second Round**  
**Head Coach:** Terry Kelly :: **Final record:** 23-8 overall

Date	Opponent	Result	Score	Site
3/14/82	No. 6 East Carolina	W	79-54	Columbia, S.C.
3/18/82	vs. No. 2 Kentucky	L	69-73	Ruston, La.

# Field of 40 teams

\* Field of 48 teams

Opponents listed with regional seed, not national ranking

## NCAA Tournament Series History

**Alabama (1-0)**  
 3/16/88 W 77-63

**Bowling Green (1-0)**  
 3/14/90 W 93-50

**Chattanooga (1-0)**  
 3/23/03 W 68-54

**Cincinnati (1-0)**  
 3/18/02 W 75-56

**Drake (1-0)**  
 3/23/02 W 79-65

**Duke (0-1)**  
 3/25/02 L 68-77

**East Carolina (1-0)**  
 3/14/82 W 79-54

**Kentucky (0-1)**  
 3/18/82 L 69-73

**Liberty (1-0)**  
 3/16/02 W 69-61

**Middle Tennessee St. (0-1)**  
 3/12/86 L 77-78 (OT)

**Northwestern (1-0)**  
 3/17/90 W 76-67

**Penn State (0-1)**  
 3/25/03 L 67-77

**Tennessee Tech (0-1)**  
 3/15/89 L 73-77

**Texas (0-1)**  
 3/20/88 L 58-77

**Vanderbilt (0-1)**  
 3/13/91 L 64-73

**Washington (0-1)**  
 3/22/90 L 61-73



# Gamecock Basketball

## SEC Tournament Appearances

<b>2010</b>	<b>No. 8 Seed :: First Round :: Duluth, Ga.</b>
3/5/09	No. 9 Mississippi L 63-64
<b>2009</b>	<b>No. 11 Seed :: First Round :: North Little Rock, Ark.</b>
3/5/09	No. 6 Mississippi State L 39-49
<b>2008</b>	<b>No. 10 Seed :: First Round :: Nashville, Tenn.</b>
3/6/08	No. 7 Florida L 57-71
<b>2007</b>	<b>No. 8 Seed :: Second Round :: Duluth, Ga.</b>
3/1/08	No. 9 Auburn W 65-63
3/2/08	No. 1 Tennessee L 63-81
<b>2006</b>	<b>No. 7 Seed :: First Round :: Little Rock, Ark.</b>
3/2/06	No. 10 Auburn L 48-64
<b>2005</b>	<b>No. 12 Seed :: First Round :: Greenville, S.C.</b>
3/3/05	No. 5 Mississippi L 50-53
<b>2004</b>	<b>No. 12 Seed :: First Round :: Nashville, Tenn.</b>
3/6/04	No. 5 Georgia L 42-73
<b>2003</b>	<b>No. 5 Seed :: Second Round :: Little Rock, Ark.</b>
3/6/03	No. 12 Mississippi W 79-64
3/7/03	No. 4 Mississippi State L 75-79
<b>2002</b>	<b>No. 2 Seed :: Second Round :: Nashville, Tenn.</b>
3/1/02	No. 7 Arkansas L 61-79
<b>2001</b>	<b>No. 6 Seed :: First Round :: Memphis, Tenn.</b>
3/1/01	No. 11 Mississippi L 68-75
<b>2000</b>	<b>No. 11 Seed :: First Round :: Chattanooga, Tenn.</b>
3/2/00	No. 6 Vanderbilt L 58-80
<b>1999</b>	<b>No. 12 Seed :: First Round :: Chattanooga, Tenn.</b>
2/25/99	No. 5 Alabama L 71-82
<b>1998</b>	<b>No. 11 Seed :: Second Round :: Columbus, Ga.</b>
2/26/98	No. 6 LSU W 76-61
2/27/98	No. 3 Alabama L 72-92
<b>1997</b>	<b>No. 12 Seed :: First Round :: Chattanooga, Tenn.</b>
2/28/97	No. 5 Tennessee L 48-75
<b>1996</b>	<b>No. 11 Seed :: First Round :: Chattanooga, Tenn.</b>
3/1/96	No. 6 Florida L 48-65
<b>1995</b>	<b>No. 10 Seed :: First Round :: Chattanooga, Tenn.</b>
3/3/95	No. 4 Arkansas L 70-80
<b>1994</b>	<b>No. 10 Seed :: First Round :: Chattanooga, Tenn.</b>
3/4/94	No. 7 Kentucky L 80-83
<b>1993</b>	<b>No. 7 Seed :: First Round :: Chattanooga, Tenn.</b>
3/5/93	No. 10 Mississippi L 57-59
<b>1992</b>	<b>No. 12 Seed :: First Round :: Albany, Ga.</b>
3/6/92	No. 4 Vanderbilt L 47-58

Opponents listed with tournament seed, not national ranking

## SEC Tournament Series History

### Alabama (0-2)

2/27/98	L	72-92
2/25/99	L	71-82

### Arkansas (0-2)

3/3/95	L	70-80
3/1/02	L	61-79

### Auburn (1-1)

3/2/06	L	48-64
3/1/07	W	65-63

### Florida (0-2)

3/1/96	L	48-65
3/6/08	L	57-71

### Georgia (0-1)

3/6/04	L	42-73
--------	---	-------

### Kentucky (0-1)

3/4/94	L	80-83
--------	---	-------

### LSU (1-0)

2/26/98	W	76-61
---------	---	-------

### Mississippi (1-3)

3/5/93	L	57-59
3/1/01	L	68-75
3/6/03	W	79-64
3/3/05	L	50-53
3/4/10	L	63-64

### Mississippi State (0-2)

3/7/03	L	75-79
3/5/09	L	39-49

### Tennessee (0-2)

2/28/97	L	45-78
3/2/07	L	63-81

### Vanderbilt (0-2)

3/6/92	L	47-58
3/2/00	L	58-80



# Gamecock Basketball

## Other Postseason Tournament History

### Women's NIT

#### 2007-08 (Columbia, S.C./Raleigh, N.C.)

3/21	North Carolina A&T	W	102-74
3/24	at NC State	L	69-72

#### 2006-07 (Columbia, S.C.)

3/18	Hartford	W	81-40
3/21	Hofstra	L	64-59
	First-Round Bye		

#### 2005-06 (Cincinnati, Ohio)

3/17	Xavier	L	70-65 (OT)
------	--------	---	------------

#### 1978-79 (Amarillo, Texas) \* 1979 NWIT CHAMPIONS \*

3/15	California	W	62-51
3/16	Oregon	W	84-63
3/17	Drake	W	74-71

### AIAW Tournament

#### 1977-78 Playoffs (Aiken, S.C.)

3/2	College of Charleston	W	84-80
-----	-----------------------	---	-------

#### 1977-78 Region 2 Tournament (Chapel Hill, N.C.)

3/9	NC State	L	77-52
3/10	Memphis	W	82-80
3/11	East Carolina	W	77-70

#### 1978-79 Region 2 Tournament (Knoxville, Tenn.)

3/8	Morehead State	W	70-64
3/9	Tennessee	L	76-64
3/11	NC State	L	67-64

#### 1979-80 Region 2 Tournament (Columbia, S.C.)

3/12	Southern California	W	70-60
3/16	Northwestern	L	61-54
3/17	Stephen F. Austin	W	63-56
3/21	Tennessee	L	75-72
3/23	Louisiana Tech	W	77-69

(Defeated Louisiana Tech in the consolation game for third place.)

#### 1980-81 Region 2 Tournament (Clemson, S.C.)

3/10	Clemson	W	81-64
------	---------	---	-------

#### 1980-81 Region 2 Tournament (Norfolk, Va.)

3/13	Old Dominion	L	73-71
3/14	Kentucky	L	87-69

### SCAIAW Tournament

#### 1976-77 State Tournament

3/3	Erskine	W	73-71
3/4	Francis Marion	L	65-61

#### 1977-78 State Tournament (Clemson, S.C.)

2/23	Benedict	W	74-44
2/24	Francis Marion	W	68-64 (OT)
2/25	College of Charleston	W	85-81

#### 1978-79 Championship (Spartanburg, S.C.)

3/7	Clemson	W	75-74
-----	---------	---	-------

#### 1979-80 Championship (Florence, S.C.)

3/1	Clemson	W	89-55
-----	---------	---	-------

### Metro Conference Tournament

#### 1983-84 • Cincinnati, Ohio

South Carolina 74, Tulane 64  
 Memphis State 64, South Carolina 60  
 Virginia Tech 89, South Carolina 76

#### 1984-85 • Hattiesburg, Miss.

South Carolina 76, Tulane 66  
 Southern Mississippi 87, South Carolina 80

#### 1985-86 • Columbia, S.C.

*\*1986 METRO CHAMPIONS\* (Regular Season & Tournament)*

South Carolina 67, Virginia Tech 54  
 South Carolina 61, Cincinnati 48

#### 1986-87 • Blacksburg, Va.

South Carolina 77, Cincinnati 46  
 South Carolina 59, Virginia Tech 55  
 Southern Mississippi 68, South Carolina 66

#### 1987-88 • Tallahassee, Fla

*\*1988 METRO CHAMPIONS\* (Regular Season & Tournament)*

South Carolina 86, Southern Mississippi 77 (OT)  
 South Carolina 81, Memphis State 70

#### 1988-89 • Memphis, Tenn.

*\*1989 METRO CHAMPIONS\* (Regular Season & Tournament)*

South Carolina 63, Cincinnati 60  
 South Carolina 92, Southern Mississippi 65

#### 1989-90 • Cincinnati, Ohio

*\*1990 METRO CHAMPIONS\* (Regular Season)*

South Carolina 71, Tulane 62  
 South Carolina 80, Louisville 60  
 Southern Mississippi 95, South Carolina 88 (2OT)

#### 1990-91 • Louisville, Ky.

*\*1991 METRO CHAMPIONS\* (Regular Season)*

South Carolina 80, Tulane 44  
 South Carolina 70, Southern Mississippi 59  
 Florida State 54, South Carolina 53



The 1987-88 Gamecocks were Metro Conference Tournament and regular-season champs.



# Gamecock Basketball

## 1,000-Point Scorers



### Sheila Foster :: Center :: Spartanburg, S.C. :: 2,266 Career Points

	GP	GS	Min	Avg	FG	FGA	Pct	3FG	FGA	Pct	FT	FTA	Pct	Off	Def	Tot	Avg	PF	FO	A	TO	Blk	Stl	Pts	Avg
1978-79	37				216	432	.500				84	128	.656			329	8.9							516	13.9
1979-80	36				245	452	.542				99	140	.707			379	10.5	72	1	51	93	10	88	589	16.4
1980-81	30	30	1124	37.5	211	396	.533				112	381	.294			381	12.7	48	0	59	110	14	60	534	12.8
1981-82	31	31		37.9	252	432	.583				123	175	.703			338	10.9	62	0	44	84	23	41	627	20.2
<b>Career</b>	<b>134</b>				<b>924</b>	<b>1712</b>	<b>.540</b>				<b>418</b>	<b>824</b>	<b>.507</b>			<b>1427</b>	<b>10.6</b>							<b>2266</b>	<b>16.9</b>



### Shannon Johnson :: Guard :: Hartsville, S.C. :: 2,230 Career Points

	GP	GS	Min	Avg	FG	FGA	Pct	3FG	FGA	Pct	FT	FTA	Pct	Off	Def	Tot	Avg	PF	FO	A	TO	Blk	Stl	Pts	Avg
1992-93	27	27	715	26.5	89	212	.420	18	50	.360	63	87	.724	30	68	98	3.6	81	3	83	131	4	65	259	9.6
1993-94	27	27	834	3.9	231	506	.457	44	111	.396	128	186	.688	65	95	160	5.9	95	1	133	117	17	64	634	23.5
1994-95	27	27	973	36.0	214	497	.431	64	182	.352	154	227	.678	62	110	172	6.4	91	4	138	99	18	57	646	23.9
1995-96	28	27	973	34.8	238	544	.438	82	202	.406	133	179	.743	44	123	167	6.0	86	1	113	104	20	74	691	24.7
<b>Career</b>	<b>109</b>	<b>108</b>	<b>3495</b>	<b>32.1</b>	<b>772</b>	<b>1759</b>	<b>.439</b>	<b>208</b>	<b>545</b>	<b>.382</b>	<b>478</b>	<b>679</b>	<b>.704</b>	<b>201</b>	<b>396</b>	<b>597</b>	<b>5.5</b>	<b>353</b>	<b>9</b>	<b>467</b>	<b>451</b>	<b>59</b>	<b>260</b>	<b>2230</b>	<b>20.5</b>



### Brantley Southers :: Forward :: Columbia, S.C. :: 1,982 Career Points

	GP	GS	Min	Avg	FG	FGA	Pct	3FG	FGA	Pct	FT	FTA	Pct	Off	Def	Tot	Avg	PF	FO	A	TO	Blk	Stl	Pts	Avg
1981-82	31	16	828	26.7	142	273	.520				48	66	.727			172	5.5	58	1	34	12	23	45	332	10.7
1982-83	1	0	1	0.1	1	3	.333				0	0	—			2	2.0	1	0	0	1	0	0	2	2.0
1983-84	30	30	1008	33.6	239	460	.520				73	88	.830			240	8.0	78	2	0	82	0	0	551	18.4
1984-85	28	28	988	35.3	211	459	.460				60	78	.769			192	6.9	72	0	63	85	14	45	482	17.2
1985-86	30	29	1062	35.4	266	573	.464				83	97	.856			256	8.5	83	1	99	93	12	63	615	20.5
<b>Career</b>	<b>120</b>	<b>103</b>	<b>3886</b>	<b>32.4</b>	<b>859</b>	<b>1768</b>	<b>.486</b>				<b>264</b>	<b>329</b>	<b>.802</b>			<b>862</b>	<b>7.2</b>	<b>292</b>	<b>4</b>	<b>196</b>	<b>273</b>	<b>49</b>	<b>153</b>	<b>1982</b>	<b>16.5</b>



### Jocelyn Penn :: Forward :: Conyers, Ga. :: 1,939 Career Points

	GP	GS	Min	Avg	FG	FGA	Pct	3FG	FGA	Pct	FT	FTA	Pct	Off	Def	Tot	Avg	PF	FO	A	TO	Blk	Stl	Pts	Avg
1998-99	27	13	685	25.4	130	247	.526	0	0	—	91	132	.689	81	94	175	6.5	84	1	41	62	2	79	351	13.0
1999-00	28	15	721	25.8	127	230	.552	0	1	.000	93	138	.674	70	101	171	6.1	75	1	64	105	4	74	347	12.4
2000-01			DNP																						
2001-02	32	31	991	31.0	218	351	.621	0	0	—	89	140	.636	94	121	214	6.7	83	3	53	74	2	94	525	16.4
2002-03	30	30	1088	36.3	282	449	.628	14	37	.378	138	194	.711	100	142	242	8.1	91	3	58	107	1	112	716	23.9
<b>Career</b>	<b>117</b>	<b>89</b>	<b>3485</b>	<b>29.8</b>	<b>757</b>	<b>1277</b>	<b>.593</b>	<b>14</b>	<b>38</b>	<b>.368</b>	<b>411</b>	<b>604</b>	<b>.680</b>	<b>345</b>	<b>458</b>	<b>802</b>	<b>6.9</b>	<b>333</b>	<b>8</b>	<b>216</b>	<b>348</b>	<b>9</b>	<b>359</b>	<b>1939</b>	<b>16.6</b>



### Schonna Banner :: Center :: Lenoir, N.C. :: 1,791 Career Points

	GP	GS	Min	Avg	FG	FGA	Pct	3FG	FGA	Pct	FT	FTA	Pct	Off	Def	Tot	Avg	PF	FO	A	TO	Blk	Stl	Pts	Avg
1986-87	29	19	864	29.8	183	350	.523				68	94	.723			182	6.3	81	2	11	52	17	23	434	15.0
1987-88	33	31	996	30.2	219	415	.528	0	0	—	67	105	.638	79	161	240	7.3	94	3	19	39	32	36	505	15.3
1988-89	30	30	891	29.7	192	344	.558	0	0	—	51	80	.638	71	154	225	7.5	89	3	23	44	29	39	435	14.5
1989-90	33	33	1051	31.8	181	317	.571	0	0	—	55	82	.671	80	174	254	7.7	90	1	35	48	25	36	417	12.6
<b>Career</b>	<b>125</b>	<b>113</b>	<b>3802</b>	<b>30.4</b>	<b>775</b>	<b>1426</b>	<b>.543</b>	<b>0</b>	<b>0</b>	<b>—</b>	<b>241</b>	<b>361</b>	<b>.667</b>			<b>901</b>	<b>7.2</b>	<b>354</b>	<b>9</b>	<b>88</b>	<b>183</b>	<b>103</b>	<b>134</b>	<b>1791</b>	<b>14.3</b>



### Martha Parker :: Forward :: Columbia, S.C. :: 1,728 Career Points

	GP	GS	Min	Avg	FG	FGA	Pct	3FG	FGA	Pct	FT	FTA	Pct	Off	Def	Tot	Avg	PF	FO	A	TO	Blk	Stl	Pts	Avg
1985-86	30	29	1119	37.3	108	224	.482				77	100	.770			141	4.7	78	0	162	95	5	77	293	9.8
1986-87	30	30	1122	37.4	173	339	.510				120	160	.750			172	5.7	85	5	104	116	8	76	466	15.5
1987-88	34	33	1172	34.5	202	359	.563	2	5	.400	157	231	.680	83	160	243	7.1	101	5	131	103	8	58	563	16.6
1988-89	30	30	1043	34.8	143	255	.561	1	5	.200	119	150	.793	50	122	172	5.7	96	1	146	88	0	73	406	13.5
<b>Career</b>	<b>124</b>	<b>122</b>	<b>4456</b>	<b>35.9</b>	<b>626</b>	<b>1177</b>	<b>.532</b>	<b>3</b>	<b>10</b>	<b>.300</b>	<b>473</b>	<b>641</b>	<b>.738</b>			<b>728</b>	<b>5.9</b>	<b>360</b>	<b>11</b>	<b>543</b>	<b>402</b>	<b>21</b>	<b>284</b>	<b>1728</b>	<b>13.9</b>



### Karen Middleton :: Guard :: 5-10 :: McBee, S.C. :: 1,714 Career Points

	GP	GS	Min	Avg	FG	FGA	Pct	3FG	FGA	Pct	FT	FTA	Pct	Off	Def	Tot	Avg	PF	FO	A	TO	Blk	Stl	Pts	Avg
1987-88	34	27	930	27.4	157	370	.424	75	173	.434	19	27	.704	23	57	80	2.4	39	0	92	49	2	25	408	12.0
1988-89	30	3	810	27.0	131	283	.463	51	112	.455	12	19	.632	18	51	69	2.3	33	0	90	53	6	32	325	10.8
1989-90	33	33	1139	34.5	163	327	.498	76	162	.469	35	49	.714	36	112	148	4.5	63	2	105	70	2	42	437	13.2
1990-91	31	31	1134	36.6	187	437	.428	115	265	.434	55	67	.821	50	97	147	4.7	56	0	122	85	1	52	544	17.5
<b>Career</b>	<b>128</b>	<b>94</b>	<b>4013</b>	<b>31.4</b>	<b>638</b>	<b>1417</b>	<b>.450</b>	<b>317</b>	<b>712</b>	<b>.445</b>	<b>121</b>	<b>162</b>	<b>.747</b>	<b>127</b>	<b>317</b>	<b>444</b>	<b>3.5</b>	<b>191</b>	<b>2</b>	<b>409</b>	<b>257</b>	<b>11</b>	<b>151</b>	<b>1714</b>	<b>13.4</b>



# Gamecock Basketball




**Evelyn Johnson :: Guard :: Lansing, Mich. :: 1,620 Career Points**

	GP	GS	Min	Avg	FG	FGA	Pct	3FG	FGA	Pct	FT	FTA	Pct	Off	Def	Tot	Avg	PF	FO	A	TO	Blk	Stl	Pts	Avg
1979-80	36				199	402	.495				69	109	.633			187	5.2	95	3	62	83	9	58	467	13.0
1980-81	30	30	912	30.4	200	418	.480				93	125	.744			178	5.9	94	6	76	102	13	49	493	16.7
1981-82	31	31	886	28.6	187	378	.495				50	71	.704			157	5.1	81	1	83	93	20	67	424	13.7
1982-83	16	11	259	16.2	88	192	.458				60	90	.667			106	6.6	56	4	22	41	7	17	236	14.8
<b>Career</b>	<b>113</b>				<b>674</b>	<b>1390</b>	<b>.485</b>				<b>272</b>	<b>395</b>	<b>.689</b>			<b>628</b>	<b>5.6</b>	<b>326</b>	<b>14</b>	<b>319</b>	<b>319</b>	<b>49</b>	<b>181</b>	<b>1620</b>	<b>14.3</b>



**Marsha Williams :: Center :: Moncks Corner, S.C. :: 1,585 Career Points**

	GP	GS	Min	Avg	FG	FGA	Pct	3FG	FGA	Pct	FT	FTA	Pct	Off	Def	Tot	Avg	PF	FO	A	TO	Blk	Stl	Pts	Avg
1989-90	33	0	430	13.0	57	131	.435	0	0	—	42	65	.646	65	87	152	4.6	84	3	3	43	6	11	156	4.7
1990-91	31	30	947	30.5	209	440	.475	0	0	—	87	128	.680	126	177	303	9.8	95	4	24	85	19	17	505	16.3
1991-92	28	28	924	33.0	236	508	.465	0	0	—	126	200	.630	133	182	315	11.3	79	3	21	94	17	26	598	21.4
1992-93	24	22	771	32.1	131	310	.423	0	0	—	64	120	.533	103	153	256	10.7	60	2	14	72	16	26	326	13.6
<b>Career</b>	<b>116</b>	<b>80</b>	<b>3072</b>	<b>26.5</b>	<b>633</b>	<b>1389</b>	<b>.456</b>	<b>0</b>	<b>0</b>	<b>—</b>	<b>319</b>	<b>513</b>	<b>.622</b>	<b>427</b>	<b>599</b>	<b>1026</b>	<b>8.8</b>	<b>318</b>	<b>12</b>	<b>62</b>	<b>294</b>	<b>58</b>	<b>80</b>	<b>1585</b>	<b>13.7</b>



**Sharon Gilmore :: Center :: Graniteville, S.C. :: 1,511 Career Points**

	GP	GS	Min	Avg	FG	FGA	Pct	3FG	FGA	Pct	FT	FTA	Pct	Off	Def	Tot	Avg	PF	FO	A	TO	Blk	Stl	Pts	Avg
1982-83	28	28	876	31.3	184	317	.580				57	91	.626			232	8.3	103	7	13	88	29	31	425	15.2
1983-84	30	28	807	26.9	154	338	.456				92	133	.692			215	7.2	92	2	26	68	34	32	400	13.3
1984-85	22	19	584	26.5	119	215	.553				38	66	.576			169	7.7	78	3	13	59	18	37	258	11.7
1985-86	30	30	808	31.5	189	368	.514				50	94	.532			266	8.9	102	6	11	62	20	41	428	14.3
<b>Career</b>	<b>110</b>	<b>105</b>	<b>3075</b>	<b>28.0</b>	<b>646</b>	<b>1238</b>	<b>.522</b>				<b>237</b>	<b>384</b>	<b>.617</b>			<b>882</b>	<b>8.0</b>	<b>375</b>	<b>18</b>	<b>63</b>	<b>277</b>	<b>101</b>	<b>141</b>	<b>1511</b>	<b>13.7</b>



**Annie Lester :: Forward :: Norcross, Ga. :: 1,488 Career Points**

	GP	GS	Min	Avg	FG	FGA	Pct	3FG	FGA	Pct	FT	FTA	Pct	Off	Def	Tot	Avg	PF	FO	A	TO	Blk	Stl	Pts	Avg
1996-97	27	18	623	23.1	103	222	.464	0	0	—	36	50	.720	65	115	180	6.7	68	2	6	23	12	43	242	9.0
1997-98	28	28	862	30.8	190	424	.448	0	1	.000	115	148	.777	108	139	247	8.8	103	8	21	46	1	76	495	17.7
1998-99	27	27	797	29.5	156	346	.451	5	31	.161	80	115	.696	100	113	213	7.9	100	9	21	57	5	53	397	14.7
1999-00	28	23	728	26.0	126	258	.488	0	3	.000	102	142	.718	75	70	145	5.2	73	4	27	50	1	43	354	12.6
<b>Career</b>	<b>110</b>	<b>96</b>	<b>3010</b>	<b>27.4</b>	<b>575</b>	<b>1250</b>	<b>.460</b>	<b>5</b>	<b>35</b>	<b>.143</b>	<b>333</b>	<b>455</b>	<b>.732</b>	<b>348</b>	<b>437</b>	<b>785</b>	<b>7.1</b>	<b>344</b>	<b>23</b>	<b>75</b>	<b>176</b>	<b>19</b>	<b>215</b>	<b>1488</b>	<b>13.5</b>



**Katrina Anderson :: Center :: Timmonsville, S.C. :: 1,454 Career Points**

	GP	GS	Min	Avg	FG	FGA	Pct	3FG	FGA	Pct	FT	FTA	Pct	Off	Def	Tot	Avg	PF	FO	A	TO	Blk	Stl	Pts	Avg	
1977-78	34	34			306	544	.563				142	242	.587			434	12.8	105	3	41	98	23	58	754	22.2	
1978-79	37				283	540	.524				134	195	.687			371	10.0						29	126	700	18.9
<b>Career</b>	<b>71</b>				<b>589</b>	<b>1084</b>	<b>.543</b>				<b>276</b>	<b>437</b>	<b>.632</b>			<b>805</b>	<b>11.3</b>						<b>52</b>	<b>184</b>	<b>1454</b>	<b>20.5</b>



**Denise Nanney :: Forward :: Spartanburg, S.C. :: 1,388 Career Points**

	GP	GS	Min	Avg	FG	FGA	Pct	3FG	FGA	Pct	FT	FTA	Pct	Off	Def	Tot	Avg	PF	FO	A	TO	Blk	Stl	Pts	Avg	
1974-75	30				220	492	.447				87	123	.707			361	12.0	90							527	17.6
1975-76	22				164	340	.482				63	94	.670			267	12.1								391	17.8
1976-77	26				217	527	.412				36	69	.522			249	9.4	86	3	26					470	18.1
<b>Career</b>	<b>78</b>				<b>601</b>	<b>1359</b>	<b>.442</b>				<b>186</b>	<b>286</b>	<b>.650</b>			<b>877</b>	<b>11.2</b>								<b>1388</b>	<b>17.8</b>



**Shaunzinski Gortman :: Guard :: Columbia, S.C. :: 1,367 Career Points**

	GP	GS	Min	Avg	FG	FGA	Pct	3FG	FGA	Pct	FT	FTA	Pct	Off	Def	Tot	Avg	PF	FO	A	TO	Blk	Stl	Pts	Avg
1998-99	27	25	745	27.6	118	314	.376	12	56	.214	53	90	.589	57	80	137	5.1	88	6	61	104	4	47	301	11.1
1999-00	20	20	578	28.9	116	248	.468	13	34	.382	51	85	.600	25	87	112	5.6	63	2	84	108	18	51	296	14.8
2000-01	27	26	843	31.2	112	293	.382	34	105	.324	40	57	.702	32	106	138	5.1	73	2	80	98	10	52	298	11.0
2001-02	31	29	982	31.7	176	414	.425	52	143	.364	68	102	.667	56	133	189	6.1	73	2	93	89	7	62	472	15.2
<b>Career</b>	<b>105</b>	<b>100</b>	<b>3148</b>	<b>30.0</b>	<b>522</b>	<b>1269</b>	<b>.411</b>	<b>111</b>	<b>338</b>	<b>.328</b>	<b>212</b>	<b>334</b>	<b>.635</b>	<b>170</b>	<b>406</b>	<b>576</b>	<b>5.5</b>	<b>297</b>	<b>12</b>	<b>318</b>	<b>399</b>	<b>39</b>	<b>212</b>	<b>1367</b>	<b>13.0</b>



# Gamecock Basketball



**Beth Hunt :: Forward :: Garden City, S.C. :: 1,340 Career Points**

	GP	GS	Min	Avg	FG	FGA	Pct	3FG	FGA	Pct	FT	FTA	Pct	Off	Def	Tot	Avg	PF	FO	A	TO	Blk	Stl	Pts	Avg
1988-89	30	30	915	30.5	242	420	.576	1	1	1.000	107	141	.759	107	169	276	9.2	78	2	42	99	20	52	592	19.7
1989-90	33	33	1054	31.9	316	547	.578	1	8	.125	115	171	.673	107	230	337	10.2	73	1	55	95	21	52	748	22.7
<b>Career</b>	<b>63</b>	<b>63</b>	<b>1969</b>	<b>31.3</b>	<b>558</b>	<b>967</b>	<b>.577</b>	<b>2</b>	<b>9</b>	<b>.222</b>	<b>222</b>	<b>312</b>	<b>.712</b>	<b>214</b>	<b>399</b>	<b>613</b>	<b>9.7</b>	<b>151</b>	<b>3</b>	<b>97</b>	<b>194</b>	<b>41</b>	<b>104</b>	<b>1340</b>	<b>21.3</b>



**Nikki Miars :: Guard :: St. Mary's, Ohio :: 1,263 Career Points**

	GP	GS	Min	Avg	FG	FGA	Pct	3FG	FGA	Pct	FT	FTA	Pct	Off	Def	Tot	Avg	PF	FO	A	TO	Blk	Stl	Pts	Avg
1995-96	26	19	714	27.5	89	217	.410	18	53	.340	46	67	.687	31	58	89	3.4	42	0	45	52	6	29	242	9.3
1996-97	27	27	956	35.4	125	358	.349	30	102	.294	124	152	.816	24	90	114	4.2	48	1	86	122	1	54	404	15.0
1997-98	28	28	1072	38.3	107	284	.377	33	105	.314	105	145	.724	17	66	83	3.0	66	2	139	135	3	63	352	12.6
1998-99	27	26	969	35.9	75	233	.322	33	105	.314	82	110	.745	20	63	83	3.1	66	2	116	98	2	65	265	9.8
<b>Career</b>	<b>108</b>	<b>100</b>	<b>3711</b>	<b>34.4</b>	<b>396</b>	<b>1092</b>	<b>.363</b>	<b>114</b>	<b>365</b>	<b>.312</b>	<b>357</b>	<b>474</b>	<b>.753</b>	<b>92</b>	<b>277</b>	<b>369</b>	<b>3.4</b>	<b>222</b>	<b>5</b>	<b>386</b>	<b>407</b>	<b>12</b>	<b>211</b>	<b>1263</b>	<b>11.7</b>



**Lisa Diaz :: Guard :: Columbia, S.C. :: 1,249 Career Points**

	GP	GS	Min	Avg	FG	FGA	Pct	3FG	FGA	Pct	FT	FTA	Pct	Off	Def	Tot	Avg	PF	FO	A	TO	Blk	Stl	Pts	Avg
1986-87	29	6	658	22.7	100	209	.478				10	14	.714			44	1.5	32	0	66	57	1	36	210	7.2
1987-88	34	15	799	23.5	114	236	.483	3	10	.300	37	53	.698	31	60	91	2.7	74	0	120	104	5	35	268	7.9
1988-89	30	29	911	30.4	161	297	.542	1	3	.333	51	69	.739	32	43	75	2.5	57	0	174	85	7	52	374	12.5
1989-90	33	33	1100	33.3	176	374	.471	0	1	.000	45	55	.818	31	57	88	2.7	63	1	138	88	1	52	397	12.0
<b>Career</b>	<b>126</b>	<b>83</b>	<b>3468</b>	<b>27.5</b>	<b>551</b>	<b>1116</b>	<b>.494</b>	<b>4</b>	<b>14</b>	<b>.286</b>	<b>143</b>	<b>191</b>	<b>.749</b>			<b>298</b>	<b>2.4</b>	<b>226</b>	<b>1</b>	<b>498</b>	<b>334</b>	<b>14</b>	<b>175</b>	<b>1249</b>	<b>9.9</b>



**Mindy Ballou :: Guard :: Morehead City, N.C. :: 1,199 Career Points**

	GP	GS	Min	Avg	FG	FGA	Pct	3FG	FGA	Pct	FT	FTA	Pct	Off	Def	Tot	Avg	PF	FO	A	TO	Blk	Stl	Pts	Avg
1982-83	28	5	77	15.4	54	130	.415				26	38	.684			50	1.8	35	0	40	64	3	12	134	4.8
1983-84	30	30	1053	35.1	137	261	.525				55	75	.733			77	2.6	71	2	219	132	3	42	329	11.0
1984-85	27	26	950	35.2	114	244	.467				51	70	.729			76	2.8	83	5	162	94	2	51	279	10.3
1985-86	30	30	1116	37.2	189	423	.447				79	97	.814			96	3.2	62	3	174	114	2	65	457	15.2
<b>Career</b>	<b>115</b>	<b>91</b>	<b>3196</b>	<b>27.8</b>	<b>494</b>	<b>1058</b>	<b>.467</b>				<b>211</b>	<b>280</b>	<b>.754</b>			<b>299</b>	<b>2.6</b>	<b>251</b>	<b>10</b>	<b>595</b>	<b>404</b>	<b>10</b>	<b>170</b>	<b>1199</b>	<b>10.4</b>



**Marsi McAlister :: Guard :: Columbia, S.C. :: 1,160 Career Points**

	GP	GS	Min	Avg	FG	FGA	Pct	3FG	FGA	Pct	FT	FTA	Pct	Off	Def	Tot	Avg	PF	FO	A	TO	Blk	Stl	Pts	Avg
1981-82	30	3	483	16.1	56	126	.444				35	53	.660			73	2.4	35	0	60	76	3	29	147	4.9
1982-83	28	28	980	35.0	175	372	.470				63	89	.708			188	6.7	78	1	117	119	6	47	413	14.8
1983-84	29	29	940	32.4	152	345	.441				57	76	.750			158	5.4	92	3	128	109	5	49	361	12.4
1984-85	28	28	798	28.5	103	266	.387				33	47	.702			143	5.1	84	4	95	128	6	59	239	8.5
<b>Career</b>	<b>115</b>	<b>88</b>	<b>3201</b>	<b>27.8</b>	<b>486</b>	<b>1109</b>	<b>.438</b>				<b>188</b>	<b>265</b>	<b>.709</b>			<b>562</b>	<b>4.9</b>	<b>289</b>	<b>8</b>	<b>400</b>	<b>432</b>	<b>20</b>	<b>184</b>	<b>1160</b>	<b>10.1</b>



**Lauren Simms :: Guard :: Columbia, S.C. :: 1,104 Career Points**

	GP	GS	Min	Avg	FG	FGA	Pct	3FG	FGA	Pct	FT	FTA	Pct	Off	Def	Tot	Avg	PF	FO	A	TO	Blk	Stl	Pts	Avg
2003-04	28	27	668	23.9	101	247	.409	20	60	.333	39	75	.520	37	30	67	2.4	74	3	31	45	4	42	261	9.3
2004-05	26	26	730	28.1	122	293	.416	18	78	.231	44	66	.667	47	52	99	3.8	59	1	43	63	3	32	306	11.8
2005-06	29	20	655	22.6	93	227	.410	13	40	.325	14	20	.700	30	52	82	2.8	54	1	58	76	5	34	213	7.3
2006-07	33	28	882	26.7	130	326	.399	15	64	.234	49	65	.754	36	91	127	3.8	58	0	94	79	4	51	324	9.8
<b>Career</b>	<b>116</b>	<b>101</b>	<b>2935</b>	<b>25.3</b>	<b>446</b>	<b>1093</b>	<b>.408</b>	<b>66</b>	<b>242</b>	<b>.273</b>	<b>146</b>	<b>226</b>	<b>.646</b>	<b>150</b>	<b>225</b>	<b>375</b>	<b>3.2</b>	<b>245</b>	<b>5</b>	<b>226</b>	<b>263</b>	<b>16</b>	<b>159</b>	<b>1104</b>	<b>9.5</b>



**Lisa Williams :: Guard :: Carmel, Ind. :: 1,099 Career Points**

	GP	GS	Min	Avg	FG	FGA	Pct	3FG	FGA	Pct	FT	FTA	Pct	Off	Def	Tot	Avg	PF	FO	A	TO	Blk	Stl	Pts	Avg
1995-96	28	9	621	22.2	82	234	.350	24	75	.320	32	50	.640	38	56	94	3.4	55	0	54	65	10	38	220	7.9
1996-97	27	25	724	26.8	83	231	.359	16	64	.250	79	99	.798	41	66	107	4.0	67	0	57	115	7	48	261	9.7
1997-98	28	28	880	31.4	127	350	.363	26	109	.239	66	92	.717	58	78	136	4.9	105	7	103	99	9	64	346	12.4
1998-99	27	26	774	28.7	95	264	.360	33	111	.297	49	73	.671	51	50	101	3.7	84	6	99	83	3	63	272	10.1
<b>Career</b>	<b>110</b>	<b>88</b>	<b>2999</b>	<b>27.3</b>	<b>387</b>	<b>1079</b>	<b>.359</b>	<b>99</b>	<b>359</b>	<b>.276</b>	<b>226</b>	<b>314</b>	<b>.720</b>	<b>188</b>	<b>250</b>	<b>438</b>	<b>4.0</b>	<b>311</b>	<b>13</b>	<b>313</b>	<b>362</b>	<b>29</b>	<b>213</b>	<b>1099</b>	<b>10.0</b>



# Gamecock Basketball



## Jean Walling :: Center :: Barnwell, S.C. :: 1,063 Career Points

	GP	GS	Min	Avg	FG	FGA	Pct	3FG	FGA	Pct	FT	FTA	Pct	Off	Def	Tot	Avg	PF	FO	A	TO	Blk	Stl	Pts	Avg
1977-78	34	24			162	330	.491				39	64	.609			302	8.9	63	0	55	99	31	46	363	10.7
1978-79	37				191	388	.492				84	123	.683			269	7.3							466	12.6
1979-80	36				98	217	.452				38	49	.776			183	5.1	73	1	53	35	12	28	234	6.5
<b>Career</b>	<b>107</b>				<b>451</b>	<b>935</b>	<b>.482</b>				<b>161</b>	<b>236</b>	<b>.682</b>			<b>754</b>	<b>7.0</b>							<b>1063</b>	<b>10.0</b>



## Monica Williams :: Forward :: Heath Springs, S.C. :: 1,057 Career Points

	GP	GS	Min	Avg	FG	FGA	Pct	3FG	FGA	Pct	FT	FTA	Pct	Off	Def	Tot	Avg	PF	FO	A	TO	Blk	Stl	Pts	Avg
1983-84	30	1	468	15.6	59	133	.444				21	36	.583			89	2.9	55	1	28	43	9	34	139	4.6
1984-85	28	14	714	25.5	123	251	.490				23	40	.575			106	3.8	85	3	43	55	12	42	269	9.6
1985-86	6	6	184	30.7	27	53	.509				7	10	.700			39	6.5	19	1	16	19	1	10	61	10.2
1986-87	30	30	963	32.1	129	326	.396				55	72	.764			173	5.8	89	4	116	90	13	65	313	10.4
1987-88	32	30	899	28.1	113	268	.422	0	8	.000	49	65	.754	64	106	170	5.3	82	1	94	78	16	62	275	8.6
<b>Career</b>	<b>126</b>	<b>81</b>	<b>3228</b>	<b>25.6</b>	<b>451</b>	<b>1031</b>	<b>.437</b>	<b>0</b>	<b>8</b>	<b>.000</b>	<b>155</b>	<b>223</b>	<b>.695</b>			<b>577</b>	<b>4.6</b>	<b>330</b>	<b>10</b>	<b>297</b>	<b>285</b>	<b>51</b>	<b>213</b>	<b>1057</b>	<b>8.4</b>



## Rita Johnson :: Guard :: St. Matthews, S.C. :: 1,056 Career Points

	GP	GS	Min	Avg	FG	FGA	Pct	3FG	FGA	Pct	FT	FTA	Pct	Off	Def	Tot	Avg	PF	FO	A	TO	Blk	Stl	Pts	Avg
1977-78	33	7			75	201	.373				20	37	.541			43	1.3	84	4	38	79	2	54	170	5.2
1978-79	31				106	212	.500				56	83	.674			45	1.5							268	8.6
1979-80	36				113	250	.452				46	76	.605			50	1.4	96	2	119	79	2	89	272	7.6
1980-81	30	23	670	22.3	134	265	.506				78	97	.804			58	1.9	64	1	75	73	1	88	346	11.6
<b>Career</b>	<b>130</b>				<b>428</b>	<b>928</b>	<b>.461</b>				<b>200</b>	<b>293</b>	<b>.683</b>			<b>196</b>	<b>1.5</b>							<b>1056</b>	<b>8.1</b>



## Cristina Ciocan :: Guard :: Budapest, Hungary :: 1,013 Career Points

	GP	GS	Min	Avg	FG	FGA	Pct	3FG	FGA	Pct	FT	FTA	Pct	Off	Def	Tot	Avg	PF	FO	A	TO	Blk	Stl	Pts	Avg
2000-01	28	18	556	19.9	31	83	.373	2	15	.133	9	16	.563	12	47	59	2.1	56	2	81	78	7	39	73	2.6
2001-02	30	29	852	28.4	80	192	.417	17	40	.425	25	46	.543	16	51	67	2.2	77	1	185	102	5	68	202	6.7
2002-03	31	31	1038	33.5	161	375	.429	42	129	.326	57	74	.770	34	100	134	4.3	88	5	207	138	6	74	421	13.6
2003-04	27	26	893	33.1	127	316	.402	36	110	.327	27	40	.675	40	98	138	5.1	69	0	142	133	7	46	317	11.7
<b>Career</b>	<b>116</b>	<b>104</b>	<b>3339</b>	<b>28.8</b>	<b>399</b>	<b>966</b>	<b>.413</b>	<b>97</b>	<b>294</b>	<b>.330</b>	<b>118</b>	<b>176</b>	<b>.670</b>	<b>102</b>	<b>296</b>	<b>398</b>	<b>3.4</b>	<b>290</b>	<b>8</b>	<b>615</b>	<b>451</b>	<b>25</b>	<b>227</b>	<b>1013</b>	<b>8.7</b>



## Christi Timmons :: Forward :: Pigeon Forge, Tenn. :: 1,002 Career Points

	GP	GS	Min	Avg	FG	FGA	Pct	3FG	FGA	Pct	FT	FTA	Pct	Off	Def	Tot	Avg	PF	FO	A	TO	Blk	Stl	Pts	Avg
1991-92	28	28	932	33.3	107	299	.358	84	241	.349	28	37	.757	10	71	81	2.9	50	1	102	104	11	60	326	11.6
1992-93	26	15	532	20.5	46	146	.315	30	111	.270	12	14	.857	10	28	38	1.5	35	1	39	38	7	41	134	5.2
1993-94	26	2	724	27.8	100	288	.347	79	244	.324	19	27	.704	29	75	104	4.0	64	2	60	45	9	42	298	11.5
1994-95	27	27	874	32.4	90	281	.320	46	198	.232	18	38	.474	33	83	116	4.3	65	4	84	56	9	61	244	9.0
<b>Career</b>	<b>107</b>	<b>72</b>	<b>3062</b>	<b>28.6</b>	<b>343</b>	<b>1014</b>	<b>.338</b>	<b>239</b>	<b>794</b>	<b>.301</b>	<b>77</b>	<b>116</b>	<b>.664</b>	<b>82</b>	<b>257</b>	<b>339</b>	<b>3.2</b>	<b>214</b>	<b>8</b>	<b>285</b>	<b>243</b>	<b>36</b>	<b>204</b>	<b>1002</b>	<b>9.4</b>



# Gamecock Basketball

## University of South Carolina Hall of Fame Inductees

### **Katrina Anderson (1978-79)**

Katrina Anderson played only two years at South Carolina, but went down in history as the Gamecocks' first women's basketball All-American when she received the honor in 1978-79. Anderson averaged 22.2 points per game in 1977-78 and came back to average 18.9 points per game in 1978-79. She remains the school record holder for points scored in a single season, as she scored 754 in 1977-78. She also holds the single-season school record for free throws attempted, rebounds, rebounding average and steals. Her career average of 20.5 points per game ranks as the second highest in school history.

Anderson scored as many as 41 points in a single game and collected as many as 22 rebounds in a single game. To this day, her single-season marks for minutes played (1,267), points scored (754), scoring average (22.2), field goals made (306), field goals attempted (544), field goal percentage (.563), free throws made (142), free throws attempted (242), rebounds (436), rebounding average (12.8) and steals (126) still rank among the top 10 in school history.



### **Sheila Foster (1979-82)**

A 6-foot-1 center/forward, Sheila Foster rewrote the South Carolina women's record book during her Gamecock career, and many of her records still stand today. The school's all-time leading scorer with 2,266 points, Foster established herself as one of the dominant power forwards in collegiate basketball. The Spartanburg native started every game during her four years. In addition, Foster holds the distinction of being the Gamecocks' all-time leading rebounder with 1,427 rebounds. During her four years, Foster averaged 16.9 points and 10.6 rebounds per game. As a senior, she averaged her career high of 20.2 points and 10.9 boards per game.

In 1982, she became the first Gamecock woman to have her jersey number retired, and, in 1993, she was the first female athlete to be inducted into the University of South Carolina Athletic Hall of Fame. On April 26, 2001, Foster was inducted into the South Carolina Hall of Fame.

Foster currently resides in Moore, S.C., near Spartanburg, with her daughter, India, and son, Stacey Jr. Foster works as the living support specialist at the Charles Lea Center.



### **Martha Parker (1986-89)**

A 5-foot-9 forward/guard, Martha Parker averaged 13.9 points and 5.9 rebounds per game and ranks sixth on the all-time South Carolina scoring list with 1,728 career points. Parker earned All-America honors from the American Women's Sports Federation in 1986-87 and was a Women's Basketball News Service All-America honoree in 1987-88 and 1988-89. Parker is second on South Carolina's all-time steals list with 284. Parker started all but two games during her South Carolina career.

In addition to her accomplishments on the court, Parker garnered numerous awards for her academic success as well. Parker was a member of the GTE Academic All-America Team in her last two years and was honored with the Baden Post-Graduate Scholarship in 1989.

During the 1999-2000 season, the SEC honored Dr. Martha Parker-Hester as USC's Female Entrepreneur of the Year at the 2000 SEC Tournament.

She and husband, Dr. Martin Hester, have a daughter, Corrie, and a son, Seth. A graduate of the USC Medical School, Parker is now in private family practice in Columbia with her husband.



### **Shannon Johnson (1993-96)**

A 5-foot-7 guard from Hartsville, S.C., Shannon Johnson is South Carolina's second-leading scorer of all time with 2,230 career points, and is the only Gamecock ever to average more than 20 points per game for three consecutive seasons, as she averaged 23.5 points per game in her sophomore year, 23.9 points per game as a junior and a school-record 24.7 points per game as a senior. Her career average of 20.4 points per game is also a school record by a wide margin. A three-time All-SEC performer, Johnson earned All-America recognition from the Associated Press in 1995-96 and was a finalist for the Wade Trophy.

Johnson was the starting point guard for Team USA at the 2004 Olympics in Athens, Greece, leading the squad to an undefeated run to the gold medal.

A WNBA All-Star in 1999, 2000, 2002 and 2003, Johnson was an All-WNBA selection in 1999 and 2000 and was one of 30 players nominated for a spot on the WNBA's All-Decade Team in 2006.



# Gamecock Basketball

## Honor Roll

### National Player of the Year

- 1981** Sheila Foster, Wade Trophy Finalist  
**1982** Sheila Foster, Wade Trophy Finalist  
**1996** Shannon Johnson, Naismith Award Finalist  
Shannon Johnson, Wade Trophy Finalist  
**2003** Jocelyn Penn, Naismith Award Finalist  
Jocelyn Penn, Wade Trophy Finalist

### All-America

- 1979** Katrina Anderson, American Women's Sports Federation  
**1981** Sheila Foster, American Women's Sports Federation  
**1982** Sheila Foster, Women's Basketball News Service (2nd team),  
American Women's Sports Federation  
**1984** Brantley Southers, Women's Basketball News Service (1st team);  
Mindy Ballou, Women's Basketball News Service (4th team)  
**1985** Mindy Ballou, Women's Basketball News Service (3rd team);  
Renee Najarian, Women's Basketball News Service (4th team);  
Brantley Southers, Women's Basketball News Service (4th team),  
American Women's Sports Federation  
**1986** Brantley Southers, Women's Basketball News Service (2nd team),  
American Women's Sports Federation; Mindy Ballou, Women's  
Basketball News Service (3rd team), American Women's Sports  
Federation  
**1987** Martha Parker, American Women's Sports Federation  
**1988** Martha Parker, Women's Basketball News Service (2nd team)  
**1989** Martha Parker, Women's Basketball News Service (1st team);  
Schonna Banner, Women's Basketball News Service (honorable  
mention)  
**1990** Beth Hunt, Kodak (honorable mention), American Women's  
Sports Federation  
**1992** Marsha Williams, Basketball Times (honorable mention),  
Women's Basketball News Service (2nd team)  
**1993** Marsha Williams, Women's Basketball News Service (2nd team)  
**1996** Shannon Johnson, AP (3rd team), Kodak (honorable mention),  
College Sports (2nd team), Women's Basketball News Service  
(2nd team), WBCA College All-Star Team (finalist)  
**2002** Shaunzinski Gortman, Kodak (honorable mention), WBCA  
College All-Star Team  
**2003** Jocelyn Penn, AP (2nd team), Womenscollegehoops.com  
(honorable mention), WBCA College All-Star Team

### Lowe's Senior CLASS Award

- 2003** Jocelyn Penn (1st team)

### Freshman All-America

- 1982** Brantley Southers, Women's Basketball News Service (2nd team),  
American Women's Sports Federation  
**1983** Sharon Gilmore, Women's Basketball News Service (1st team),  
American Women's Sports Federation  
**1984** Renee Najarian, Women's Basketball News Service (1st team)  
**1986** Martha Parker, Women's Basketball News Service (3rd team),  
American Women's Sports Federation  
**1987** Schonna Banner, Women's Basketball News Service (1st team)  
**1988** Karen Middleton, Women's Basketball News Service (honorable  
mention)  
**1992** Christi Timmons, Women's Basketball News Service (3rd team)  
**2010** Kelsey Bone, Full Court Press (1st team)

### All-District

- 1985** Brantley Southers, Kodak  
**1986** Brantley Southers, Kodak  
**1989** Beth Hunt, Kodak  
**1990** Beth Hunt, Kodak

### All-Southeastern Conference (1992-present)

- 1992** Marsha Williams (1st team)  
**1993** Marsha Williams (1st team)  
**1994** Shannon Johnson (1st team)  
**1995** Shannon Johnson (1st team)  
**1996** Shannon Johnson (1st team)  
**1997** Nikki Miars, Coaches (2nd team)  
**1998** Annie Lester, AP (2nd team)  
**1999** Annie Lester, Coaches (2nd team)  
**2002** Shaunzinski Gortman, Coaches (1st team), AP (1st team); Jocelyn  
Penn, Coaches (1st team), AP (1st team)  
**2003** Jocelyn Penn, Coaches (1st team), AP (1st team)  
**2006** Melanie Johnson, Coaches (2nd team)  
**2008** Demetress Adams, Coaches (2nd team), AP (2nd team)  
**2010** Kelsey Bone, Coaches (2nd team), AP (2nd team); Valerie  
Nainima, Coaches (2nd team)

### SEC Newcomer of the Year (1992-present)

- 2010** Kelsey Bone, AP

### SEC All-Freshman Team (1992-present)

- 1997** Annie Lester  
**2004** Lauren Simms  
**2006** Demetress Adams  
**2009** La'Keisha Sutton  
**2010** Kelsey Bone

### SEC Coach of the Year (1992-present)

- 2002** Susan Walvius

### SEC Community Service Team (1992-present)

- 1999** Lisa Williams  
**2000** Casie Key  
**2001** Shannon Segres  
**2002** Shannon Segres  
**2003** Kelly Morrone  
**2004** Lauren Simms  
**2005** Lauren Simms  
**2006** Shannel Harris  
**2007** Brionna Dickerson  
**2008** Brionna Dickerson  
**2009** Demetress Adams  
**2010** Jewel May

### SEC Entrepreneur Award (1992-present)

- 2000** Dr. Martha Parker



# Gamecock Basketball

## **Metro Conference Player of the Year (1984-1991)**

1986	Brantley Southers
1988	Martha Parker
1989	Martha Parker
1990	Beth Hunt

## **All-Metro Conference (1984-1991)**

1984	Brantley Southers
1985	Brantley Southers
1986	Mindy Ballou; Sharon Gilmore; Brantley Southers
1987	Martha Parker
1988	Schonna Banner; Martha Parker
1989	Schonna Banner; Beth Hunt; Martha Parker
1990	Schonna Banner; Beth Hunt; Karen Middleton
1991	Karen Middleton; Marsha Williams

## **Metro Conference Newcomer of the Year (1984-1991)**

1986	Martha Parker
1987	Schonna Banner

## **Metro Conference All-Freshman Team (1984-1991)**

1990	Marsha Williams
------	-----------------

## **Metro Conference Coach of the Year (1984-1991)**

1985	Nancy Wilson
1991	Nancy Wilson

## **Metro Conference Tournament MVP (1984-1991)**

1986	Brantley Southers
1988	Martha Parker
1989	Beth Hunt

## **Metro Conference All-Tournament Team (1984-1991)**

1984	Brantley Southers
1985	Brantley Southers
1986	Mindy Ballou; Brantley Southers
1987	Schonna Banner; Martha Parker
1989	Schonna Banner; Beth Hunt
1990	Schonna Banner; Beth Hunt; Karen Middleton
1991	Karen Middleton

## **NCAA Tournament All-Region Team**

2002	Shaunzinski Gortman (East); Jocelyn Penn (East)
------	---

## **NWIT All-American Team**

1979	Katrina Anderson; Cheryl Autry
------	--------------------------------

## **State of South Carolina Female Amateur Athlete of the Year**

1986	Brantley Southers
1989	Martha Parker
1991	Marsha Williams
1995	Shannon Johnson
2002	Jocelyn Penn

## **State of South Carolina Female Pro Athlete of the Year**

1999	Shannon Johnson
------	-----------------

## **S.C. Assoc. of Sportswriters & Broadcasters Player of the Year**

1985	Brantley Southers
1986	Brantley Southers
1989	Martha Parker

## **CoSIDA Academic All-American**

1989	Martha Parker (3rd team)
------	--------------------------

## **CoSIDA Academic All-District III**

1988	Martha Parker
1989	Karen Middleton; Martha Parker
1990	Karen Middleton
1994	Nicki Bass
2009	Brionna Dickerson

## **Post-Graduate Scholarship Awards**

1992	Treka McMillian, NCAA Women's Enhancement Program
1994	Nicki Bass, Southeastern Conference
2009	Brionna Dickerson, Southeastern Conference

## **SEC Academic Honor Roll (1992-present)**

1992	Nicki Bass; Treka McMillian; Wendy Moss
1993	Nicki Bass; Wendy Moss
1994	Nicki Bass; Wendy Moss
1997	Cindy Kelly; Audrey Ramsey; Lisa Williams
1998	Shanta Jeffcoat; Lisa Williams
1999	Shanta Jeffcoat; Casie Key; Lisa Williams
2000	Crishna Hill; Shanta Jeffcoat; Casie Key; Shannon Segres
2001	Crishna Hill; Kelly Morrone (Freshman); Shannon Segres
2002	Crishna Hill; Linda Höglund; Kelly Morrone; Shannon Segres; Petra Ujhelyi
2003	Linda Höglund; Kelly Morrone; Petra Ujhelyi
2004	Sarah Burgess; Lea Fabbri (Freshman); Olga Gritsaeva; Shannel Harris (Freshman); Larissa Kulcsar (Freshman); Kelly Morrone; Lauren Simms (Freshman); Iva Sliskovic (Freshman)
2005	Lea Fabbri; Olga Gritsaeva; Shannel Harris; Larissa Kulcsar; Lauren Simms; Iva Sliskovic; Lakesha Tolliver
2006	Ilona Burgrova; Lea Fabbri; Brionna Dickerson (Freshman); Olga Gritsaeva; Shannel Harris; Larissa Kulcsar; Lauren Simms; Iva Sliskovic; Lakesha Tolliver (Freshman)
2007	Demetress Adams; Stacy Booker; Ilona Burgrova; Brionna Dickerson; Lea Fabbri; Shannel Harris; Larissa Kulcsar; Lauren Simms; Iva Sliskovic; Lakesha Tolliver
2008	Demetress Adams; Ilona Burgrova; Brionna Dickerson; Jordan Jones (Freshman); Jewel May (Freshman); Courtney Newton (Freshman); Lakesha Tolliver
2009	Demetress Adams; Brionna Dickerson; Jewel May; Courtney Newton
2010	Kelsey Bone (Freshman); Jewel May; Valerie Nainima; Courtney Newton

## **USA Basketball Participation**

1981	Sheila Foster, World University Games
1982	Brantley Southers, National Sports Festival Games
1983	Sharon Gilmore, National Sports Festival Games



# Gamecock Basketball

**1985** Nancy Wilson, National Sports Festival Games Head Coach  
**1989** Beth Hunt, World University Games  
**1990** Beth Hunt, National Team; Nancy Wilson, Select Team Asst. Coach  
**1991** Nancy Wilson, World University Games Asst. Coach  
**1992** Nancy Wilson, USA World Junior Olympic Team Head Coach  
**1993** Shannon Johnson, Olympic Festival (gold medal)  
**1995** Shannon Johnson, Robert Williams Jones Cup Team (bronze medal)

**1996** Shannon Johnson, Robert Williams Jones Cup Team (gold medal)  
**1997** Shannon Johnson, World University Games  
**2004** Shannon Johnson, Olympic Team (gold medal)  
**2008** Dawn Staley, Olympic Team Asst. Coach (gold medal)  
**2009** Kelsey Bone, U19 FIBA World Championships (gold medal)  
**2010** Dawn Staley, Select Team Co-Head Coach

## Honor Roll

(Sorted by Player Name)

### Demetress Adams

**2006** SEC All-Freshman Team  
**2007** SEC Academic Honor Roll  
**2008** All-SEC, Coaches (2nd team), AP (2nd Team); SEC Academic Honor Roll  
**2009** SEC Academic Honor Roll; SEC Community Service Team

### Katrina Anderson

**1979** All-America, American Women's Sports Foundation; NWIT All-American Team

### Cheryl Autry

**1979** NWIT All-American Team

### Mindy Ballou

**1984** All-America, Women's Basketball News Service (4th team)  
**1985** All-America, Women's Basketball News Service (3rd team)  
**1986** All-America, Women's Basketball News Service (3rd team), American Women's Sports Federation; All-Metro Conference; Metro Conference All-Tournament Team

### Schonna Banner

**1987** Freshman All-America, Women's Basketball News Service (1st team); Metro Conference Newcomer of the Year; Metro Conference All-Tournament Team  
**1988** All-Metro Conference  
**1989** All-America, Women's Basketball News Service (honorable mention); All-Metro Conference; Metro Conference All-Tournament Team  
**1990** All-Metro Conference; Metro Conference All-Tournament Team

### Nicki Bass

**1992** SEC Academic Honor Roll  
**1993** SEC Academic Honor Roll  
**1994** CoSIDA Academic All-District III; SEC Post-Graduate Scholarship; SEC Academic Honor Roll

### Kelsey Bone

**2009** USA Basketball, U19 FIBA World Championships (gold medal)  
**2010** Freshman All-America, Full Court Press (1st team); SEC Newcomer of the Year, AP; All-SEC, Coaches (2nd team), AP (2nd team); SEC Freshman Academic Honor Roll

### Stacy Booker

**2007** SEC Academic Honor Roll

### Sarah Burgess

**2004** SEC Academic Honor Roll

### Iлона Burgrova

**2006** SEC Academic Honor Roll  
**2007** SEC Academic Honor Roll  
**2008** SEC Academic Honor Roll

### Brionna Dickerson

**2006** SEC Freshman Academic Honor Roll  
**2007** SEC Academic Honor Roll; SEC Community Service Team  
**2008** SEC Academic Honor Roll; SEC Community Service Team  
**2009** CoSIDA Academic All-District III; SEC Post-Graduate Scholarship; SEC Academic Honor Roll

### Lea Fabbri

**2004** SEC Freshman Academic Honor Roll  
**2005** SEC Academic Honor Roll  
**2006** SEC Academic Honor Roll  
**2007** SEC Academic Honor Roll

### Sheila Foster

**1981** Wade Trophy Finalist; All-America, American Women's Sports Federation; USA Basketball, World University Games  
**1982** Wade Trophy Finalist; All-America, Women's Basketball News Service (2nd team), American Women's Sports Federation

### Sharon Gilmore

**1983** Freshman All-America, Women's Basketball News Service (1st team), American Women's Sports Federation; USA Basketball, National Sports Festival Games  
**1986** All-Metro Conference

### Shaunzinski Gortman

**2002** All-America, Kodak (honorable mention); All-SEC, Coaches (1st team), AP (1st team); WBCA College All-Star Team; NCAA Tournament All-Region Team (East)

### Olga Gritsaeva

**2004** SEC Academic Honor Roll  
**2005** SEC Academic Honor Roll  
**2006** SEC Academic Honor Roll



# Gamecock Basketball

## Shannel Harris

2004	SEC Freshman Academic Honor Roll
2005	SEC Academic Honor Roll
2006	SEC Academic Honor Roll; SEC Community Service Team
2007	SEC Academic Honor Roll

## Crishna Hill

2000	SEC Academic Honor Roll
2001	SEC Academic Honor Roll
2002	SEC Academic Honor Roll

## Linda Höglund

2002	SEC Academic Honor Roll
2003	SEC Academic Honor Roll

## Beth Hunt

1989	All-Metro Conference; All-District III, Kodak; Metro Conference All-Tournament Team; Metro Conference Tournament MVP; USA Basketball, World University Games
1990	All-America, Kodak (honorable mention), American Women's Sports Federation; All-District III, Kodak; Metro Conference Player of the Year; All-Metro Conference; Metro Conference All-Tournament Team; USA Basketball, National Team

## Shanta Jeffcoat

1998	SEC Academic Honor Roll
1999	SEC Academic Honor Roll
2000	SEC Academic Honor Roll

## Melanie Johnson

2006	All-SEC, Coaches (2nd team)
------	-----------------------------

## Shannon Johnson

1993	USA Basketball, Olympic Festival (gold medal)
1994	All-SEC (1st team)
1995	All-SEC (1st team); State of South Carolina Female Amateur Athlete of the Year; USA Basketball, Robert Williams Jones Cup Team (bronze medal)
1996	Naismith Award Finalist; Wade Trophy Finalist; All-America, AP (3rd team), Kodak (honorable mention), Women's Basketball News Service (2nd team), College Sports (2nd team); WBCA College All-Star Team (finalist); All-SEC (1st team); USA Basketball, Robert Williams Jones Cup Team (gold medal)
1997	USA Basketball, World University Games
1999	State of South Carolina Female Pro Athlete of the Year
2004	USA Basketball, Olympic Team (gold medal)

## Jordan Jones

2008	SEC Freshman Academic Honor Roll
------	----------------------------------

## Cindy Kelly

1997	SEC Academic Honor Roll
------	-------------------------

## Casie Key

1999	SEC Academic Honor Roll
2000	SEC Academic Honor Roll; SEC Community Service Team

## Larissa Kulcsar

2004	SEC Freshman Academic Honor Roll
2005	SEC Academic Honor Roll
2006	SEC Academic Honor Roll
2007	SEC Academic Honor Roll

## Annie Lester

1997	SEC All-Freshman Team
1998	All-SEC, AP (2nd team)
1999	All-SEC, Coaches (2nd team)

## Jewel May

2008	SEC Freshman Academic Honor Roll
2009	SEC Academic Honor Roll
2010	SEC Academic Honor Roll; SEC Community Service Team

## Treka McMillian

1992	SEC Academic Honor Roll; NCAA Women's Enhancement Program Post-Graduate Scholarship
------	---

## Nikki Miars

1997	All-SEC, Coaches (2nd team)
------	-----------------------------

## Karen Middleton

1988	Freshman All-America, Women's Basketball News Service (honorable mention)
1989	CoSIDA Academic All-District III
1990	All-Metro Conference; Metro Conference All-Tournament Team; CoSIDA Academic All-District III
1991	All-Metro Conference; Metro Conference All-Tournament Team

## Kelly Morrone

2001	SEC Freshman Academic Honor Roll
2002	SEC Academic Honor Roll
2003	SEC Academic Honor Roll; SEC Community Service Team
2004	SEC Academic Honor Roll

## Wendy Moss

1992	SEC Academic Honor Roll
1993	SEC Academic Honor Roll
1994	SEC Academic Honor Roll

## Valerie Nainima

2009	Fiji Sports Council Sportswoman of the Year
2010	All-SEC, Coaches (2nd team); SEC Academic Honor Roll

## Renee Najarian

1984	Freshman All-America, Women's Basketball News Service (1st team)
1985	All-America, Women's Basketball News Service (4th team)

## Courtney Newton

2008	SEC Freshman Academic Honor Roll
2009	SEC Academic Honor Roll
2010	SEC Academic Honor Roll



# Gamecock Basketball

## **Martha Parker**

- 1986** Freshman All-America, Women's Basketball News Service (3rd team), American Women's Sports Federation; Metro Conference Newcomer of the Year
- 1987** All-America, American Women's Sports Federation; All-Metro Conference; Metro Conference All-Tournament Team
- 1988** All-America, Women's Basketball News Service (2nd team); Metro Conference Player of the Year; All-Metro Conference; Metro Conference Tournament MVP; CoSIDA Academic All-District III
- 1989** All-America, Women's Basketball News Service (1st team); Metro Conference Player of the Year; All-Metro Conference; State of South Carolina Female Amateur Athlete of the Year; South Carolina Association of Sportswriters & Broadcasters Player of the Year; CoSIDA Academic All-America (3rd team); CoSIDA Academic All-District III
- 2000** SEC Entrepreneur Award

## **Jocelyn Penn**

- 2002** All-SEC, Coaches (1st team), AP (1st team); NCAA Tournament All-Region Team (East); State of South Carolina Female Amateur Athlete of the Year
- 2003** Naismith Award Finalist; Wade Trophy Finalist; All-America, AP (2nd team); Womenscolleg hoops.com (honorable mention); All-SEC, Coaches (1st team), AP (1st team); WBCA College All-Star Team; Lowe's Senior CLASS Award

## **Audrey Ramsey**

- 1997** SEC Academic Honor Roll

## **Shannon Segres**

- 2000** SEC Academic Honor Roll
- 2001** SEC Academic Honor Roll; SEC Community Service Team
- 2002** SEC Academic Honor Roll; SEC Community Service Team

## **Lauren Simms**

- 2004** SEC All-Freshman Team; SEC Freshman Academic Honor Roll; SEC Community Service Team
- 2005** SEC Academic Honor Roll; SEC Community Service Team
- 2006** SEC Academic Honor Roll
- 2007** SEC Academic Honor Roll

## **Iva Sliskovic**

- 2004** SEC Freshman Academic Honor Roll
- 2005** SEC Academic Honor Roll
- 2006** SEC Academic Honor Roll
- 2007** SEC Academic Honor Roll

## **Brantley Southers**

- 1982** Freshman All-America, Women's Basketball News Service (2nd team), American Women's Sports Federation; USA Basketball, National Sports Festival Games
- 1984** All-America, Women's Basketball News Service (1st team); All-Metro Conference; Metro Conference All-Tournament Team
- 1985** All-America, Women's Basketball News Service (4th team), American Women's Sports Federation; All-District III, Kodak; All-Metro Conference; Metro Conference All-Tournament Team; South Carolina Association of Sportswriters & Broadcasters Player

of the Year

- 1986** All-America, Women's Basketball News Service (2nd team), American Women's Sports Federation; All-District III, Kodak; Metro Conference Player of the Year; All-Metro Conference; Metro Conference All-Tournament Team; Metro Conference Tournament MVP; State of South Carolina Female Amateur Athlete of the Year; South Carolina Association of Sportswriters & Broadcasters Player of the Year

## **Dawn Staley** (Head Coach 2008-present)

- 2008** USA Basketball, National Team Assistant Coach, Olympic Team Assistant Coach (gold medal)
- 2010** USA Basketball, Select Team Co-Head Coach

## **La'Keisha Sutton**

- 2009** SEC All-Freshman Team

## **Christi Timmons**

- 1992** Freshman All-America, Women's Basketball News Service (3rd team)

## **Lakesha Tolliver**

- 2005** SEC Freshman Academic Honor Roll
- 2006** SEC Academic Honor Roll
- 2007** SEC Academic Honor Roll
- 2008** SEC Academic Honor Roll

## **Petra Ujhelyi**

- 2002** SEC Academic Honor Roll
- 2003** SEC Academic Honor Roll

## **Susan Walvius** (Head Coach 1998-2008)

- 2002** SEC Coach of the Year

## **Lisa Williams**

- 1997** SEC Academic Honor Roll
- 1998** SEC Academic Honor Roll
- 1999** SEC Academic Honor Roll; SEC Community Service Team

## **Marsha Williams**

- 1990** Metro Conference All-Freshman Team
- 1991** All-Metro Conference; State of South Carolina Female Amateur Athlete of the Year
- 1992** All-America, Women's Basketball News Service (2nd team), Basketball Times (honorable mention); All-SEC (1st team)
- 1993** All-America, Women's Basketball News Service (2nd team); All-SEC (1st team)

## **Nancy Wilson** (Head Coach 1985-1997)

- 1985** Metro Conference Coach of the Year; USA Basketball, National Sports Festival Games Head Coach
- 1990** USA Basketball, Select Team Assistant Coach
- 1991** Metro Conference Coach of the Year; USA Basketball, World University Games Assistant Coach
- 1992** USA Basketball, USA World Junior Olympic Team Head Coach



# Gamecock Basketball

## All-Time Letterwinners

*Italics indicates player on 2010-11 roster*

### • A •

Demetress Adams ..... 2006-09  
 Pam Adams ..... 1978  
 Ines Ajanovic ..... 1999-02  
 Philicia Allen ..... 1981-82  
 Nihan Anaz ..... 2001  
 Katrina Anderson ..... 1978-79  
 Cindy Attaway ..... 1976  
 Cheryl Autry ..... 1979-80

### • B •

Mindy Ballou ..... 1983-86  
 Schonna Banner ..... 1987-90  
 Nicki Bass ..... 1991-94  
 Shannon Belcher ..... 1984  
 Darcell Bell ..... 1978  
 Ashlie Billingslea ..... 2008  
 Kelsey Bone ..... 2010  
 Stacy Booker ..... 2004-07  
*Ashley Bruner ..... 2010-present*  
 Tina Buck ..... 1982  
 Sarah Burgess ..... 2003-05  
 Ilona Burgrova ..... 2005-08  
 Ruthann Burgun ..... 1978

### • C •

Brit Canty ..... 1992-94  
 Donna Carr ..... 1996-98  
 Maryann Chibbaro ..... 1980  
 Cristina Ciocan ..... 2001-04  
 Dawn Clark ..... 1978  
 Liz Conklin ..... 1977  
 Edith Cook ..... 1977  
 Tasha Cook ..... 2001

### • D •

Sherry David ..... 1988-91  
 Melissa Dean ..... 1975  
 Lisa Diaz ..... 1987-90  
 Brionna Dickerson ..... 2006-09  
 Medina Dixon ..... 1982  
 Charlene DuBose ..... 1975-76  
 Pat Dufficy ..... 1980-82  
 Dixie Duncan ..... 1977

### • F •

Lea Fabbri ..... 2004-07  
 Lauren Falohun ..... 2008-10  
 Sheila Foster ..... 1979-82  
 Larraine Frazier ..... 1987-88  
 Colleen Frost ..... 1983-85  
 Natalie Funderburk ..... 1993-96

### • G •

Ann Gardner ..... 1988-91  
 Teresa Geter ..... 2001-02  
 Joyce Gilbert ..... 1977-78  
 Gill, E. .... 1995  
 Sharon Gilmore ..... 1983-86  
 Laura Glass ..... 1985-88  
 Peggy Glass ..... 1985-88  
 Heather Godfrey ..... 1995-98

Shaunzinski Gortman ..... 1999-02  
 Evie Griffith ..... 1975  
 Olga Gritsaeva ..... 2003-06  
 Erica Gullett ..... 1993-94

### • H •

Sara Hadwin ..... 1997-98  
 Shannel Harris ..... 2004-07  
 Tammy Harvey ..... 1984-87  
 Beverly Hawkins ..... 1988-91  
 Trese Hickey ..... 1996  
 Crishna Hill ..... 1999-02  
 Linda Höglund ..... 2000-03  
 Liz Holland ..... 1982  
 Viktoria Hollosy ..... 2000-01  
 Natalie Howard ..... 1987-88  
 Beth Hunt ..... 1989-90  
 Angela Hunter ..... 2005-06

### • J •

Cynthia Jacobs ..... 1979-80  
 Betsy James ..... 1977  
 Shanta Jeffcoat ..... 1997-00  
 Evelyn Johnson ..... 1980-83  
 Koretha Johnson ..... 2003  
 Melanie Johnson ..... 2005-07  
 Rita Johnson ..... 1978-81  
 Shannon Johnson ..... 1993-96  
 Cissie Jones ..... 1975  
 Ebony Jones ..... 2005-08  
 Jordan Jones ..... 2008  
 Lori Joyner ..... 1989-93

### • K •

Cindy Kelly ..... 1993-96  
*Samone Kennedy ..... 2008-present*  
 Lynette Keppeler ..... 1997  
 Nona Kerr ..... 1975  
 Casie Key ..... 1997-00  
 Larissa Kulcsar ..... 2004-07

### • L •

Rachell Lee ..... 1997-98  
 Annie Lester ..... 1997-00  
 Elin Lewis ..... 1998  
 Mary Jo Lorello ..... 1978  
 Gwen Lynch ..... 1983-85

### • M •

Lisa Malichi ..... 1983  
*Jewel May ..... 2008-present*  
 Amy McAlister ..... 1984-86  
 Marsi McAlister ..... 1982-85  
 Maureen McCauley ..... 1975-77  
 Malinda McDaniel ..... 1993-94  
 Treka McMillian ..... 1989-92  
 Nikki Miars ..... 1996-99  
 Karen Middleton ..... 1988-91  
 Kelly Morrone ..... 2000-04  
 Wendy Moss ..... 1991-94  
 Michelle Murray ..... 1990-93  
 Melanie Murry ..... 2001-02

### • N •

*Valerie Nainima ..... 2010-present*  
 Renee Najarian ..... 1984-85  
 Mona Nance ..... 1982  
 Denise Nanney ..... 1975-77  
*Courtney Newton ..... 2008-present*

### • O •

Jaima Oxley ..... 1978

### • P •

C.J. Pace ..... 2008-09  
 Karen Pappas ..... 1975-76  
 Becky Parker ..... 1980-83  
 Martha Parker ..... 1986-89  
 Tracey Parker ..... 1988-89  
 Ann Pasky ..... 1975  
 Brenda Paulk ..... 1976-77  
 Jasmine Payne ..... 2008  
 Jocelyn Penn ..... 1999-03  
 Betsy Platte ..... 1977-78  
 Andrea Plemons ..... 2000

### • R •

Dawn Raab ..... 1985-88  
 Audrey Ramsey ..... 1995-98  
 Jenny Randall ..... 1992-95  
 Candi Rawl ..... 1982  
 Cindy Rawl ..... 1980-82  
 Vania Redd ..... 2002-03  
 Tonisha Reese ..... 2002-03  
 Pam Reeves ..... 1981-82  
 Sharon Rivers ..... 1980-83  
 Kasia Roszak ..... 2003-04  
 Lori Rowe ..... 1985

### • S •

Betsy Scott ..... 1975-78  
 Shannon Segres ..... 1999-02  
 Sue Shue ..... 1978  
 Lauren Simms ..... 2004-07  
 Iva Sliskovic ..... 2004-07  
 Brantley Southers ..... 1982-86  
 Tina Spell ..... 1975  
*Charenee Stephens ..... 2009-present*  
 Daniela Strohm ..... 2001  
 Martha Suber ..... 1975-76  
*La'Keisha Sutton ..... 2009-present*  
 Ildiko Szakacs ..... 2001

### • T •

Miranda Tate ..... 2009  
 Michelle Thomas ..... 1983  
 Dissy Thompson ..... 1983-84  
 Tenna Thompson ..... 1995-96  
 Christi Timmons ..... 1992-95  
 Lakesha Tolliver ..... 2004-08  
 Tatyana Troina ..... 2001-02

### • U •

Petra Ujhelyi ..... 2000-03

### • W •

Candace Walker ..... 1976-78  
*Ieasia Walker ..... 2010-present*  
 Sally Walker ..... 1976  
 Jean Walling ..... 1978-80  
 Amy Wells ..... 1996  
 Krysti Wheaton ..... 1983  
 Sada Wheeler ..... 2009  
 Zenovia White ..... 1997-98  
 Beth Wiggins ..... 1975  
 Shayla Wilkins ..... 1991-94  
 Lisa Williams ..... 1996-99  
 Marsha Williams ..... 1990-93  
 Monica Williams ..... 1984-88  
 Natalie Williams ..... 1986-87  
 Tonia Williams ..... 2009  
*Ebony Wilson ..... 2010-present*  
 Janice Wolfe ..... 1976-77  
 Teresa Woods ..... 1975  
 Suzanne Woolston ..... 1979-80  
 Paula Workman ..... 1975-76

### • Z •

Kellindra Zackery ..... 2007

## All-Time Asst. Coaches

Tonya Alleyne ..... 1997-1999  
 Ed Baldwin ..... 2003-2005  
 Suzanne Barbre ..... 1982-83  
*Lisa Boyer ..... 2008-present*  
 Al Brown ..... 2003-04  
 Karen Brown ..... 1979-80  
 Jimmy DeShazo ..... 1997-2001  
 Jill Dunn ..... 1994-97  
 Maria Fantanarosa ..... 1994-97  
 Ken Griffin ..... 2005-07  
 Rosie Jones-Hall ..... 1989-94  
 Nessie Harris .. 1986-89; 1995-97  
 Linda Hill-MacDonald .....  
 2000-03; 2004-05  
 Tammy Holder .....  
 1984-88; 1999-2000, 2005-08  
 Ronald Hughey ..... 2007-08  
 Terry Kelly .... 1981 (for 7 games)  
 Michelle Marciniak ..... 2003-08  
*Nikki McCray ..... 2008-present*  
 Carla McGhee ..... 2008-10  
 Karen Middleton ..... 1992-94  
 Sheila Moorman ..... 1977-78  
 Shell Robinson-Dailey... 1999-03  
 Debbie Taylor ..... 1997-1999  
 Barbara Thaxton ..... 1994  
 Heidi VanDerveer ..... 1988-94



# Gamecock Basketball

## All-Time Letterwinners by State

### Alabama

#### Birmingham

Samone Kennedy ..... 2008-present

#### Mobile

Erica Gullett..... 1993-94

### Connecticut

#### Trumbull

Pat Dufficy ..... 1980-82

### Florida

#### Campbellton

Zenovia White ..... 1997-98

#### Ft. Lauderdale

Mona Nance .....1982

#### Jacksonville

Natalie Howard..... 1987-88

#### Longwood

Laura Glass..... 1985-88

Peggy Glass..... 1985-88

#### Newberry

Nicki Bass ..... 1991-94

#### Okeechobee

Philcia Allen..... 1981-82

#### Orlando

Cynthia Jacobs ..... 1979-80

### Georgia

#### Atlanta

Tina Buck .....1982

Lauren Falohun ..... 2008-10

#### Blairstown

Wendy Moss ..... 1991-94

#### Conyers

Jewel May ..... 2008-present

Jocelyn Penn..... 1999-2003

#### Decatur

Charenee Stephens ..... 2009-present

#### Flowers Branch

Courtney Newton ..... 2008-present

#### Gainesville

Sada Wheeler .....2009

#### Lawrenceville

Stacy Booker ..... 2004-07

Shannel Harris ..... 2004-07

#### Mableton

Amy Wells.....1996

#### Norcross

Annie Lester ..... 1997-2000

#### Rome

Cheryl Autry ..... 1979-80

Pam Reeves ..... 1981-82

#### Snellville

C.J. Pace..... 2008-09

#### Stone Mountain

Ashley Billingslea.....2008

#### Suwanee

Jordan Jones .....2008

### Warner Robins

Tonia Williams .....2009

### Illinois

#### Bolingbrook

Miranda Tate .....2009

#### East St. Louis

Rachell Lee..... 1997-98

#### Park Forest South

Michelle Thomas.....1983

### Indiana

#### Carmel

Lisa Williams..... 1996-99

#### Gary

Krysti Wheaton.....1983

### Kentucky

#### Madisonville

Shannon Belcher .....1984

#### Mt. Sterling

Jenny Randall..... 1992-95

### Maryland

#### Hagerstown

Lori Rowe .....1985

### Massachusetts

#### Boston

Medina Dixon .....1982

#### Wakefield

Renee Najarian ..... 1984-85

### Michigan

#### Lansing

Evelyn Johnson..... 1980-83

### Minnesota

#### New York Mills

Colleen Frost..... 1983-85

### Mississippi

#### Bay Springs

Jasmine Payne .....2008

### New Jersey

#### Cherry Hill

Sue Shue .....1978

#### New Brunswick

Maryann Chibbaro.....1980

#### Newark

Ebony Wilson ..... 2010-present

Kellindra Zackery.....2007

### Trenton

LaKeisha Sutton..... 2009-present

### New York

#### Amityville

Ieasia Walker ..... 2010-present

#### Little Neck

Betsy Platte ..... 1977-78

#### Liverpool

Dawn Clark .....1978

#### Massapequa

MaryJo Lorello .....1978

#### Syracus

Kelly Morrone..... 2000-04

### North Carolina

#### Chadbourn

Treka McMillian..... 1989-92

#### Lenoir

Schonna Banner ..... 1987-90

#### Morehead City

Mindy Ballou ..... 1983-86

#### Raleigh

Gwen Lynch..... 1983-85

#### Salisbury

Donna Carr..... 1996-98

#### Sanford

Cindy Kelly..... 1993-96

#### Statesville

Heather Godfrey ..... 1995-98

#### Wendell

Audrey Ramsey ..... 1995-98

### Ohio

#### Brook Park

Sarah Burgess ..... 2003-05

#### Edgerton

Lynette Keppeler .....1997

#### St. Mary's

Nikki Miars..... 1996-99

### Oklahoma

#### Norman

Ashley Bruner ..... 2010-present

### Pennsylvania

#### Jeannette

Ruthann Burgun .....1978

#### Pittsburgh

Tammy Harvey ..... 1984-87

### South Carolina

#### Aiken

Darcell Bell .....1978

Ebony Jones ..... 2005-08

Casie Key ..... 1997-2000

#### Barnwell

Melanie Johnson ..... 2005-07

Brenda Paulk ..... 1976-77

#### Bennettsville

Sherry David ..... 1988-91

Lisa Malichi .....1983

#### Bishopville

Demetress Adams ..... 2006-09

#### Boiling Springs

Sheila Foster ..... 1979-82

#### Camden

Natalie Funderburk..... 1993-96

#### Chester

Tenna Thompson ..... 1995-96

#### Clover

Ann Gardner ..... 1988-91

#### Columbia

Lisa Diaz ..... 1987-90

Brionna Dickerson ..... 2006-09

Teresa Geter ..... 2001-02

Shaunzinski Gortman.. 1999-2002

Sara Hadwin ..... 1997-98

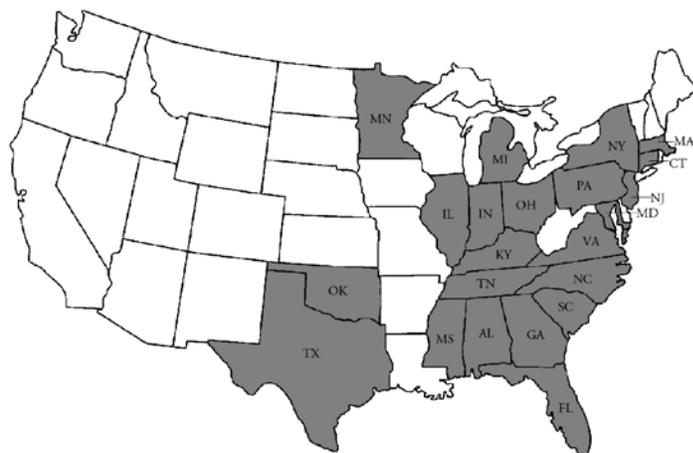
Angela Hunter..... 2005-06

Marsi McAlister..... 1982-85

Amy McAlister ..... 1984-86

Maureen McCauley..... 1975-77

Michelle Murray..... 1990-93



# Gamecock Basketball

Melanie Murry ..... 2001-02  
 Jaima Oxley ..... 1978  
 Karen Pappas ..... 1975-76  
 Becky Parker ..... 1980-83  
 Martha Parker ..... 1986-89  
 Lauren Simms ..... 2004-07  
 Brantley Southers ..... 1982-86  
 Lakesha Tolliver ..... 2004-08  
 Candace Walker ..... 1976-78  
 Jean Walling ..... 1978-80  
 Suzanne Woolston ..... 1979-80

## Cope

Janice Wolfe ..... 1976-77

## Darlington

Charlene DuBose ..... 1975-76

## Duncan

Beverly Hawkins ..... 1988-91

## Florence

Sharon Rivers ..... 1980-83

## Gaffney

Shayla Wilkins ..... 1991-94

## Garden City

Beth Hunt ..... 1989-90

## Graniteville

Sharon Gilmore ..... 1983-86

## Hampton

Lori Joyner ..... 1989-93

## Hartsville

Shannon Johnson ..... 1993-96

Malinda McDaniel ..... 1993-94

## Heath Springs

Monica Williams ..... 1984-88

## Hopkins

Tonisha Reese ..... 2002-03

## Inman

Chrishna Hill ..... 1999-2002

## Irmo

Edith Cook ..... 1977

Dawn Raab ..... 1985-88

## Johnston

Betsy Scott ..... 1975-78

## Lexington

Cindy Rawl ..... 1980-82

## Manning

Tracey Parker ..... 1988-89

## Marietta

Pam Adams ..... 1978

## McBee

Karen Middleton ..... 1988-91

## Moncks Corner

Marsha Williams ..... 1990-93

## Mt. Pleasant

Lorraine Frazier ..... 1987-88

## Myrtle Beach

Brit Canty ..... 1992-94

Koretha Johnson ..... 2003

## Orangeburg

Liz Conklin ..... 1977

Tasha Cook ..... 2001

## Pickens

Dixie Duncan ..... 1977

## Spartanburg

Denise Nanney ..... 1975-77

## St. Matthews

Rita Johnson ..... 1978-81

## Sumter

Betsy James ..... 1977

## Swansea

Shanta Jeffcoat ..... 1997-2000

## Timmonsville

Katrina Anderson ..... 1978-79

## West Columbia

Vania Redd ..... 2002-03

## Whitmire

Martha Suber ..... 1975-76

## Tennessee

### Cleveland

Trese Hickey ..... 1996

### Maryville

Andrea Plemons ..... 2000

### Pigeon Forge

Christi Timmons ..... 1992-95

## Texas

### Houston

Kelsey Bone ..... 2010

## Virginia

### Dale City

Shannon Segres ..... 1999-2002

### Fairfax

Dissy Thompson ..... 1983-84

### Woodbridge

Joyce Gilbert ..... 1977-78

## • International •

### Belarus (1)

#### Minsk

Tatyana Troina ..... 2001-02

### Croatia

#### New Zagreb

Lea Fabbri ..... 2004-07

#### Zagreb

Iva Sliskovic ..... 2004-07

### Czech Republic

#### Hradec Kralove

Ilona Burgrova ..... 2005-08

### Fiji

#### Suva

Valerie Nainima ..... 2010-present

### Germany

#### Wuppertal

Daniela Strohm ..... 2001

### Hungary

#### Budapest

Viktoria Hollosy ..... 2000-01

Petra Ujhelyi ..... 2000-03

#### Pecs

Ildiko Szakacs ..... 2001

### Poland

#### Szamotoły

Kasia Roszak ..... 2003-04

### Romania

#### Bucharest

Cristina Ciocan ..... 2001-04

#### Cluj

Larissa Kulcsar ..... 2004-07

### Russia

#### St. Petersburg

Olga Gritsaeva ..... 2003-06

### Sweden

#### Stockholm

Linda Hoglund ..... 2000-03

### Turkey

#### Istanbul

Nihan Anaz ..... 2001

### Yugoslavia

#### Belgrade

Ines Ajanovic ..... 1999-2002



# Gamecock Basketball

## All-Time Jersey Numbers



**00**  
Beth Hunt ..... 1989-90  
Petra Ujhelyi..... 2000-03



**1**  
Andrea Plemons.....2000  
Nihan Anaz .....2001  
*Ebony Wilson..... 2010-present*



**2**  
Vania Redd ..... 2002-03  
Stacy Booker..... 2006-07



**3**  
Amy McAlister.....1984, 1986  
Tracey Parker ..... 1988-89  
Koretha Johnson.....2003  
Lauren Falohun ..... 2008-10



**4**  
Lori Joyner..... 1989-93  
Melanie Murry..... 2001-02  
*Samone Kennedy.... 2008-present*



**5**  
Pam Reeves ..... 1981-82  
Ines Ajanovic ..... 1999-2002  
Lea Fabbri..... 2004-07  
Ashlie Billingslea.....2008  
Kelsey Bone .....2010



**10**  
Liz Conklin .....1977  
Pam Adams.....1978  
Cheryl Autry..... 1979-80  
Tina Buck.....1982  
Lori Rowe.....1985  
Natalie Howard ..... 1987-88  
Kelly Morrone ..... 2000-04  
C.J. Pace ..... 2008-09



**11**  
Edith Cook.....1977  
Joyce Gilbert.....1978  
Dawn Raab..... 1985-88  
Nicki Bass..... 1991-94  
Crishna Hill..... 2000-02  
Shannel Harris..... 2004-07  
*La'Keisha Sutton..... 2009-present*



**12**  
Charlene DuBose.....1975  
Betsy James.....1977  
Rita Johnson..... 1978-81  
Brantley Southers..... 1982-86  
Michelle Murray ..... 1990-93  
Sara Hadwin ..... 1997-98  
Crishna Hill.....1999  
Tasha Cook.....2001  
Tonisha Reese.....2002  
Sarah Burgess ..... 2003-05  
*Charenee Stephens ..... 2009-10*



**13**  
Sharon Rivers..... 1980-83  
**Martha Parker ..... 1986-89**



**14**  
Betsy Platte.....1977  
Marsi McAlister ..... 1982-85  
Larraine Frazier..... 1987-88  
**Shannon Johnson..... 1993-96**  
Ildiko Szakacs .....2001  
Olga Gritsaeva.....2003  
Iva Sliskovic ..... 2004-07  
Ieasia Walker .....2010



**15**  
Philicia Allen ..... 1981-82  
Malinda McDaniel .... 1993-94  
Cristina Ciocan..... 2001-04  
Ilona Burgrova ..... 2005-08



**20**  
Martha Suber.....1975  
Candace Walker.....1976, 1978  
Joyce Gilbert.....1977  
Maryann Chibbaro ..... 1980  
Krysti Wheaton .....1983  
Karen Middleton ..... 1988-91  
Christi Timmons..... 1992-95  
Olga Gristaeva..... 2004-06  
Jasmine Payne .....2008



**21**  
Brenda Paulk .....1977  
Dawn Clark.....1978  
Dissy Thompson.....1984  
Laura Glass ..... 1985-88  
Viktoria Hollosy ..... 2000-01  
Tonisha Reese .....2003  
Miranda Tate .....2009  
*Ashley Bruner..... 2010-present*



**22**  
Denise Nanney .....1977  
Katrina Anderson..... 1978-79  
Monica Williams ..... 1984-88  
Lisa Williams .....1996-99  
Angela Hunter ..... 2005-06  
*Courtney Newton... 2008-present*



**23**  
Dixie Duncan .....1977  
Suzanne Woolston ..... 1979-80  
Peggy Glass ..... 1985-88  
Marsha Williams..... 1990-93  
Melanie Johnson..... 2005-07  
Brionna Dickerson..... 2008-09



**24**  
Paula Workman .....1976  
Maureen McCauley .....1977  
Sue Shue.....1978  
Becky Parker ..... 1980-83  
E. Gill.....1995  
Donna Carr ..... 1996-98  
Daniela Stroh.....2001  
Ebony Jones .....2005  
Demetress Adams..... 2006-09



**25**  
Candace Walker.....1977  
Ruthann Burgun.....1978  
Patt Dufficy ..... 1980-82  
Gwen Lynch ..... 1983-85  
Beverly Hawkins..... 1988-91  
Britt Canty ..... 1992-94  
Ebony Jones ..... 2006-08



**30**  
Betsy Scott.....1977  
Jaima Oxley .....1978  
Cindy Rawl.....1980, 1982  
Tammy Harvey ..... 1984-87  
Shayla Wilkins ..... 1991-94  
Heather Godfrey..... 1995-98  
Tatyan Troina..... 2001-02  
Lauren Simms..... 2004-07



# Gamecock Basketball



**31**  
 Dissy Thompson.....1983  
 Schonna Banner..... 1987-90  
 Wendy Moss..... 1991-94  
 Stacy Booker..... 2004-05  
 Kellinda Zackery.....2007  
 Valerie Nainima..... 2010-present



**40**  
 Michelle Thomas .....1983  
 Tenna Thompson..... 1995-96  
 Teresa Geter..... 2001-02  
 Kasia Roszak..... 2003-04



**50**  
 Renee Najarian ..... 1984-85



**32**  
 Betsy Scott..... 1975-76, 1978  
 Janice Wolfe.....1977  
 Jean Walling..... 1979-80  
 Sharon Gilmore ..... 1983-86  
 Sherry David ..... 1988-91  
 Trese Hickey .....1996  
 Shaunzinski Gortman.. 1999-2002  
 Brionna Dickerson..... 2006-07  
 Tonia Williams .....2009



**41**  
 Cindy Kelly ..... 1993-96  
 Zenovia White..... 1997-98  
 Lakesha Tolliver ..... 2004-08



**51**  
 Shanta Jeffcoat ..... 1997-2000



**33**  
 Darcell Bell.....1978  
 Colleen Frost ..... 1983-85  
 Natalie Funderburk..... 1993-96  
 Casie Key..... 1997-2000  
 Jordan Jones.....2008



**42**  
 Jean Walling.....1978  
 Cynthia Jacobs..... 1979-80  
 Nikki Miars ..... 1996-99



**52**  
 Evelyn Johnson ..... 1980-83  
 Lisa Diaz..... 1987-90  
 Erica Gullett ..... 1993-94  
 Jewel May..... 2008-present



**34**  
 Mona Nance.....1982  
 Shannon Belcher.....1984  
 Ann Gardner ..... 1988-91  
 Audrey Ramsey ..... 1995-98  
 Shannon Segres..... 1999-2002  
 Sada Wheeler.....2009



**44**  
 MaryJo Lorello.....1978  
 Medina Dixon .....1982  
 Mindy Ballou..... 1983-86  
 Jenny Randall ..... 1992-95  
 Annie Lester ..... 1997-2000



**53**  
 Sheila Foster ..... 1979-82



**35**  
 Treka McMillian ..... 1989-92  
 Amy Wells .....1996



**45**  
 Lynette Keppler .....1997  
 Jocelyn Penn..... 1999-2003



**55**  
 Lisa Malichi.....1983  
 Rachell Lee ..... 1997-98  
 Linda Hoglund ..... 2000-03  
 Larissa Kulcsar ..... 2004-07

**Bold** indicates player for whom number is retired



# Gamecock Basketball

## All-Time Letterwinner Statistics

Player	GP	GS	Min	Avg	FG	FGA	Pct	3FG	FGA	Pct	FT	FTA	Pct	Off	Def	Tot	Avg	PF	FO	A	TO	Blk	Stl	Pts	Avg
<b>Adams, Demetress</b>																									
2005-06	29	12	569	19.6	94	158	.595	0	3	.000	56	83	.675	63	83	146	5.0	63	0	19	63	34	34	244	8.4
2006-07	33	23	656	19.9	79	157	.503	0	0	.000	34	78	.436	71	103	174	5.3	91	4	35	59	30	52	192	5.8
2007-08	32	32	923	28.8	139	263	.529	0	1	.000	71	124	.573	94	192	286	8.9	102	7	68	105	55	65	349	10.9
2008-09	18	18	504	28.0	77	49	.517	1	3	.333	37	50	.740	46	84	130	7.2	46	1	9	58	21	22	192	10.7
<b>Career</b>	<b>112</b>	<b>85</b>	<b>2652</b>	<b>23.7</b>	<b>389</b>	<b>627</b>	<b>.620</b>	<b>1</b>	<b>7</b>	<b>.143</b>	<b>198</b>	<b>335</b>	<b>.591</b>	<b>274</b>	<b>462</b>	<b>736</b>	<b>6.6</b>	<b>302</b>	<b>12</b>	<b>131</b>	<b>285</b>	<b>140</b>	<b>173</b>	<b>977</b>	<b>8.7</b>
<b>Adams, Pam</b>																									
1977-78	18	3			12	45	.267				6	12	.500			25	1.4	32	2	22	47	1	27	30	1.7
<b>Career</b>	<b>18</b>	<b>3</b>			<b>12</b>	<b>45</b>	<b>.267</b>				<b>6</b>	<b>12</b>	<b>.500</b>			<b>25</b>	<b>1.4</b>	<b>32</b>	<b>2</b>	<b>22</b>	<b>47</b>	<b>1</b>	<b>27</b>	<b>30</b>	<b>1.7</b>
<b>Ajanovic, Ines</b>																									
1998-99	4	0	19	4.8	2	7	.286	0	0	—	4	4	1.000	1	1	2	0.5	2	0	0	4	1	0	8	2.0
1999-2000	28	6	357	12.8	34	96	.354	16	53	.302	10	21	.476	24	37	61	2.2	31	1	23	35	0	12	94	3.4
2000-01	26	1	275	10.6	35	75	.467	13	26	.500	16	29	.552	29	46	75	2.9	31	0	16	34	1	9	99	3.8
2001-02	28	4	262	9.4	40	97	.412	6	27	.222	14	25	.560	23	28	51	1.8	26	0	12	32	3	5	100	3.6
<b>Career</b>	<b>86</b>	<b>11</b>	<b>913</b>	<b>10.6</b>	<b>111</b>	<b>275</b>	<b>.404</b>	<b>35</b>	<b>106</b>	<b>.330</b>	<b>44</b>	<b>79</b>	<b>.557</b>	<b>77</b>	<b>112</b>	<b>189</b>	<b>2.2</b>	<b>90</b>	<b>1</b>	<b>51</b>	<b>105</b>	<b>5</b>	<b>26</b>	<b>301</b>	<b>3.5</b>
<b>Allen, Philicia</b>																									
1980-81	29	6	369	12.7	75	157	.478				21	40	.525			116	4.0	60	4	2	51	32	24	171	5.9
1981-82	15	11	257	17.1	44	98	.449				12	24	.500			82	5.5	23	0	11	40	18	15	100	6.7
<b>Career</b>	<b>44</b>	<b>17</b>	<b>626</b>	<b>14.2</b>	<b>119</b>	<b>255</b>	<b>.467</b>				<b>33</b>	<b>64</b>	<b>.516</b>			<b>198</b>	<b>4.5</b>	<b>83</b>	<b>4</b>	<b>13</b>	<b>91</b>	<b>50</b>	<b>39</b>	<b>271</b>	<b>6.2</b>
<b>Anaz, Nihan</b>																									
2000-01	28	13	733	26.2	96	228	.421	18	57	.316	46	68	.979	30	30	60	2.1	55	2	68	81	1	17	256	9.1
<b>Career</b>	<b>28</b>	<b>13</b>	<b>733</b>	<b>26.2</b>	<b>96</b>	<b>228</b>	<b>.421</b>	<b>18</b>	<b>57</b>	<b>.316</b>	<b>46</b>	<b>68</b>	<b>.979</b>	<b>30</b>	<b>30</b>	<b>60</b>	<b>2.1</b>	<b>55</b>	<b>2</b>	<b>68</b>	<b>81</b>	<b>1</b>	<b>17</b>	<b>256</b>	<b>9.1</b>
<b>Anderson, Katrina</b>																									
1977-78	34	34			306	544	.563				142	242	.587			434	12.8	105	3	41	98	23	58	754	22.2
1978-79	37				283	540	.524				134	195	.687			371	10.0					29	126	700	18.9
<b>Career</b>	<b>71</b>	<b>34</b>			<b>589</b>	<b>1084</b>	<b>.543</b>				<b>276</b>	<b>437</b>	<b>.632</b>			<b>805</b>	<b>11.3</b>	<b>105</b>	<b>3</b>	<b>41</b>	<b>98</b>	<b>52</b>	<b>184</b>	<b>1454</b>	<b>20.5</b>
<b>Attaway, Cindy</b>																									
1975-76	1				0	1	.000				0	0	.000			0	0.0							0	0.0
<b>Career</b>	<b>1</b>				<b>0</b>	<b>1</b>	<b>.000</b>				<b>0</b>	<b>0</b>	<b>.000</b>			<b>0</b>	<b>0.0</b>							<b>0</b>	<b>0.0</b>
<b>Autry, Cheryl</b>																									
1978-79	37				80	201	.398				23	51	.451			56	1.5			151				183	4.9
1979-80	34				99	232	.427				32	53	.604			45	1.3	73	2	84	61	5	54	230	6.8
<b>Career</b>	<b>71</b>				<b>179</b>	<b>433</b>	<b>.413</b>				<b>55</b>	<b>104</b>	<b>.529</b>			<b>101</b>	<b>1.4</b>	<b>73</b>	<b>2</b>	<b>235</b>	<b>61</b>	<b>5</b>	<b>54</b>	<b>413</b>	<b>5.8</b>
<b>Ballou, Mindy</b>																									
1982-83	28	5	77	15.4	54	130	.415				26	38	.684			50	1.8	35	0	40	64	3	12	134	4.8
1983-84	30	30	1053	35.1	137	261	.525				55	75	.733			77	2.6	71	2	219	132	3	42	329	11.0
1984-85	27	26	950	35.2	114	244	.467				51	70	.729			76	2.8	83	5	162	94	2	51	279	10.3
1985-86	30	30	1116	37.2	189	423	.447				79	97	.814			96	3.2	62	3	174	114	2	65	457	15.2
<b>Career</b>	<b>115</b>	<b>91</b>	<b>3196</b>	<b>27.8</b>	<b>494</b>	<b>1058</b>	<b>.467</b>				<b>211</b>	<b>280</b>	<b>.754</b>			<b>299</b>	<b>2.6</b>	<b>251</b>	<b>10</b>	<b>595</b>	<b>404</b>	<b>10</b>	<b>170</b>	<b>1199</b>	<b>10.4</b>
<b>Banner, Schonna</b>																									
1986-87	29	19	864	29.8	183	350	.523				68	94	.723			182	6.3	81	2	11	52	17	23	434	15.0
1987-88	33	31	996	30.2	219	415	.528	0	0	—	67	105	.638	79	161	240	7.3	94	3	19	39	32	36	505	15.3
1988-89	30	30	891	29.7	192	344	.558	0	0	—	51	80	.638	71	154	225	7.5	89	3	23	44	29	39	435	14.5
1989-90	33	33	1051	31.8	181	317	.571	0	0	—	55	82	.671	80	174	254	7.7	90	1	35	48	25	36	417	12.6
<b>Career</b>	<b>125</b>	<b>113</b>	<b>3802</b>	<b>30.4</b>	<b>775</b>	<b>1426</b>	<b>.543</b>	<b>0</b>	<b>0</b>	<b>—</b>	<b>241</b>	<b>361</b>	<b>.668</b>	<b>230</b>	<b>489</b>	<b>901</b>	<b>7.2</b>	<b>354</b>	<b>9</b>	<b>88</b>	<b>183</b>	<b>103</b>	<b>134</b>	<b>1791</b>	<b>14.3</b>
<b>Bass, Nikki</b>																									
1990-91	28	0	401	14.3	44	115	.383	32	83	.386	13	20	.650	9	14	23	0.8	40	0	22	31	0	13	133	4.8
1991-92	28	26	857	30.6	52	164	.317	31	92	.337	81	196	.413	13	40	53	1.9	82	2	96	137	3	33	216	7.7
1992-93	27	12	477	17.7	38	140	.271	29	112	.259	22	32	.688	12	20	32	1.2	33	0	34	33	0	15	127	4.7
1993-94	27	26	634	23.5	70	210	.333	60	183	.328	35	40	.875	12	17	29	1.1	54	2	36	36	0	16	235	8.7
<b>Career</b>	<b>110</b>	<b>64</b>	<b>2369</b>	<b>21.5</b>	<b>204</b>	<b>629</b>	<b>.324</b>	<b>152</b>	<b>470</b>	<b>.323</b>	<b>151</b>	<b>288</b>	<b>.524</b>	<b>46</b>	<b>91</b>	<b>137</b>	<b>1.2</b>	<b>209</b>	<b>4</b>	<b>188</b>	<b>237</b>	<b>3</b>	<b>77</b>	<b>711</b>	<b>6.5</b>
<b>Belcher, Shannon</b>																									
1983-84	7	0	15	2.1	1	4	.250				0	1	.000			3	0.4	2	0	0	2	1	1	2	0.3
<b>Career</b>	<b>7</b>	<b>0</b>	<b>15</b>	<b>2.1</b>	<b>1</b>	<b>4</b>	<b>.250</b>				<b>0</b>	<b>1</b>	<b>.000</b>			<b>3</b>	<b>0.4</b>	<b>2</b>	<b>0</b>	<b>0</b>	<b>2</b>	<b>1</b>	<b>1</b>	<b>2</b>	<b>0.3</b>
<b>Bell, Darcell</b>																									
1977-78	17	0			11	35	.314	</																	

# Gamecock Basketball

Player	GP	GS	Min	Avg	FG	FGA	Pct	3FG	FGA	Pct	FT	FTA	Pct	Off	Def	Tot	Avg	PF	FO	A	TO	Blk	Stl	Pts	Avg
<b>Billingslea, Ashlie</b>	GP	GS	Min	Avg	FG	FGA	Pct	3FG	FGA	Pct	FT	FTA	Pct	Off	Def	Tot	Avg	PF	FO	A	TO	Blk	Stl	Pts	Avg
2007-08	14	0	166	11.9	8	45	.178	1	11	.091	8	13	.615	3	17	20	1.4	33	1	21	40	0	9	25	1.8
Career	14	0	166	11.9	8	45	.178	1	11	.091	8	13	.615	3	17	20	1.4	33	1	21	40	0	9	25	1.8
<b>Bone, Kelsey</b>	GP	GS	Min	Avg	FG	FGA	Pct	3FG	FGA	Pct	FT	FTA	Pct	Off	Def	Tot	Avg	PF	FO	A	TO	Blk	Stl	Pts	Avg
2009-10	29	27	862	29.7	164	367	.447	1	4	.250	77	116	.664	82	186	268	9.2	77	1	28	90	19	25	406	14.0
Career	29	27	862	29.7	164	367	.447	1	4	.250	77	116	.664	82	186	268	9.2	77	1	28	90	19	25	406	14.0
<b>Booker, Stacy</b>	GP	GS	Min	Avg	FG	FGA	Pct	3FG	FGA	Pct	FT	FTA	Pct	Off	Def	Tot	Avg	PF	FO	A	TO	Blk	Stl	Pts	Avg
2003-04	19	0	142	7.5	13	42	.310	6	26	.231	6	10	.600	4	7	11	0.6	15	1	3	6	2	8	38	2.0
2004-05	29	12	709	24.4	86	247	.348	35	116	.302	39	58	.672	43	65	108	3.7	46	0	50	57	0	26	246	8.5
2005-06	28	0	540	19.3	79	223	.354	38	122	.311	16	29	.552	18	51	69	2.5	33	0	49	45	2	23	212	7.6
2006-07	32	20	661	20.7	102	284	.359	40	154	.260	25	31	.806	29	61	90	2.8	48	1	60	59	3	30	269	8.4
Career	108	32	2052	19.0	280	796	.352	119	418	.285	86	128	.672	94	184	278	2.6	142	2	162	167	7	87	765	7.1
<b>Bruner, Ashley</b>	GP	GS	Min	Avg	FG	FGA	Pct	3FG	FGA	Pct	FT	FTA	Pct	Off	Def	Tot	Avg	PF	FO	A	TO	Blk	Stl	Pts	Avg
2009-10	27	0	304	11.3	25	59	.424	0	1	.000	17	36	.472	38	38	76	2.8	32	1	5	27	9	12	67	2.5
Career	27	0	304	11.3	25	59	.424	0	1	.000	17	36	.472	38	38	76	2.8	32	1	5	27	9	12	67	2.5
<b>Buck, Tina</b>	GP	GS	Min	Avg	FG	FGA	Pct	3FG	FGA	Pct	FT	FTA	Pct	Off	Def	Tot	Avg	PF	FO	A	TO	Blk	Stl	Pts	Avg
1981-82	7	0	52	7.4	5	14	.357				0	1	.000			4	0.7	1	0	4	6	0	0	10	1.4
Career	7	0	52	7.4	5	14	.357				0	1	.000			4	0.6	1	0	4	6	0	0	10	1.3
<b>Burgess, Sarah</b>	GP	GS	Min	Avg	FG	FGA	Pct	3FG	FGA	Pct	FT	FTA	Pct	Off	Def	Tot	Avg	PF	FO	A	TO	Blk	Stl	Pts	Avg
2002-03	28	0	511	18.3	60	147	.408	35	103	.340	32	47	.681	30	39	69	2.5	31	0	26	30	1	32	187	6.7
2003-04	26	4	581	22.3	63	192	.328	37	130	.285	27	42	.643	31	60	91	3.5	47	2	49	41	4	41	190	7.3
2004-05	2	0	46	23	4	17	.235	1	13	.077	3	5	.600	2	5	7	3.5	5	0	5	6	0	3	12	6.0
Career	56	4	1138	20.3	127	356	.3567	73	246	.297	62	94	.660	63	104	167	3.0	83	2	80	77	5	76	389	6.9
<b>Burgrova, Ilona</b>	GP	GS	Min	Avg	FG	FGA	Pct	3FG	FGA	Pct	FT	FTA	Pct	Off	Def	Tot	Avg	PF	FO	A	TO	Blk	Stl	Pts	Avg
2004-05	29	19	648	22.3	65	163	.399	0	1	.000	44	67	.657	40	73	113	3.9	51	1	23	57	25	24	174	6.0
2005-06	29	27	552	19	59	119	.496	0	0	—	30	52	.577	48	77	125	4.3	57	1	27	49	34	14	148	5.1
2006-07	33	16	705	21.4	74	144	.514	0	0	—	36	71	.507	60	91	151	4.6	59	3	34	56	37	28	184	5.6
2007-08	32	30	957	29.9	118	214	.551	0	0	—	60	87	.690	64	135	199	6.2	98	9	57	84	37	27	296	9.3
Career	123	92	2862	23.3	316	640	.494	0	1	.000	170	277	.614	212	376	588	4.8	265	14	141	246	133	93	802	6.5
<b>Burgu, Ruthann</b>	GP	GS	Min	Avg	FG	FGA	Pct	3FG	FGA	Pct	FT	FTA	Pct	Off	Def	Tot	Avg	PF	FO	A	TO	Blk	Stl	Pts	Avg
1977-78	11	0			5	19	.263				5	6	.833			17	1.5	11	0	12	13	0	3	15	1.4
Career	11	0			5	19	.263				5	6	.833			17	1.5	11	0	12	13	0	3	15	1.4
<b>Canty, Brit</b>	GP	GS	Min	Avg	FG	FGA	Pct	3FG	FGA	Pct	FT	FTA	Pct	Off	Def	Tot	Avg	PF	FO	A	TO	Blk	Stl	Pts	Avg
1991-92	28	5	409	14.6	19	69	.275	1	6	.167	6	15	.400	9	24	33	1.2	26	0	38	67	1	23	45	1.6
1992-93	19	0	140	7.4	7	29	.241	0	1	.000	4	10	.400	13	12	25	1.3	15	0	6	12	8	8	18	0.9
1993-94	25	1	307	12.3	30	78	.385	1	5	.200	13	23	.565	38	28	66	2.6	35	0	21	29	4	17	74	3.0
Career	72	6	856	11.9	56	176	.318	2	12	.167	23	48	.479	60	64	124	1.7	76	0	65	108	13	48	137	1.9
<b>Carr, Donna</b>	GP	GS	Min	Avg	FG	FGA	Pct	3FG	FGA	Pct	FT	FTA	Pct	Off	Def	Tot	Avg	PF	FO	A	TO	Blk	Stl	Pts	Avg
1995-96	18	1	215	11.9	21	40	.525	0	0	—	16	24	.667	25	33	58	3.2	32	0	9	12	5	13	58	3.2
1996-97	18	14	338	18.8	29	65	.446	0	1	.000	20	49	.408	45	67	112	6.2	43	4	16	24	9	15	78	4.3
1997-98	27	25	685	25.4	74	181	.409	0	0	—	31	75	.413	83	109	192	7.1	92	5	47	60	10	45	179	6.6
Career	63	40	1238	19.7	124	286	.434	0	1	.000	67	148	.453	153	209	362	5.7	167	9	72	96	24	73	315	5.0
<b>Chibbaro, Maryann</b>	GP	GS	Min	Avg	FG	FGA	Pct	3FG	FGA	Pct	FT	FTA	Pct	Off	Def	Tot	Avg	PF	FO	A	TO	Blk	Stl	Pts	Avg
1979-80	14				3	5	.600				4	8	.500			4	0.3	2	0	6	6	0	2	10	0.7
Career	14				3	5	.600				4	8	.500			4	0.3	2	0	6	6	0	2	10	0.7
<b>Ciocan, Cristina</b>	GP	GS	Min	Avg	FG	FGA	Pct	3FG	FGA	Pct	FT	FTA	Pct	Off	Def	Tot	Avg	PF	FO	A	TO	Blk	Stl	Pts	Avg
2000-01	28	18	556	19.9	31	83	.373	2	15	.133	9	16	.563	12	47	59	2.1	56	2	81	78	7	39	73	2.6
2001-02	30	29	852	28.4	80	192	.417	17	40	.425	25	46	.543	16	51	67	2.2	77	1	185	102	5	68	202	6.7
2002-03	31	31	1038	33.5	161	375	.429	42	129	.326	57	74	.770	34	100	134	4.3	88	5	207	138	6	74	421	13.6
2003-04	27	26	893	33.1	127	316	.402	36	110	.327	27	40	.675	40	98	138	5.1	69	0	142	133	7	46	317	11.7
Career	116	104	3339	28.8	399	966	.413	97	294	.330	118	176	.670	102	296	398	3.4	290	8	615	451	25	227	1013	8.7
<b>Clark, Dawn</b>	GP	GS	Min	Avg	FG	FGA	Pct	3FG	FGA	Pct	FT	FTA	Pct	Off	Def	Tot	Avg	PF	FO	A	TO	Blk	Stl	Pts	Avg
1977-78	24	13			38	92	.413				9	21	.429			41	1.7	35	1	44	60	0	23	85	3.5
Career	24	13			38	92	.413				9	21	.429			41	1.7	35	1	44	60	0	23	85	3.5
<b>Conklin, Liz</b>	GP	GS	Min	Avg	FG	FGA	Pct	3FG	FGA	Pct	FT	FTA	Pct	Off	Def	Tot	Avg	PF	FO	A	TO	Blk	Stl	Pts	Avg
1976-77	21				0	5	.000				1	3	.333			4	0.4	1	0	0		1	7	1	0.1
Career	21				0	5	.000				1	3	.333			4	0.2	1	0	0		1	7	1	0.1
<b>Cook, Edith</b>	GP	GS	Min	Avg	FG	FGA	Pct	3FG	FGA	Pct	FT	FTA	Pct	Off	Def	Tot	Avg	PF	FO	A	TO	Blk	Stl	Pts	Avg
1976-77	26				64	202	.317				43	68	.632			60	2.3	45	2	21		0	62	171	6.6
Career	26				64	202	.317				43	68	.632			60	2.3	45	2	21		0	62	171	6.6



# Gamecock Basketball

	GP	GS	Min	Avg	FG	FGA	Pct	3FG	FGA	Pct	FT	FTA	Pct	Off	Def	Tot	Avg	PF	FO	A	TO	Blk	Stl	Pts	Avg	
<b>Cook, Tasha</b>																										
2000-01	5	1	24	4.8	1	2	.500	0	0	—	0	0	—	0	0	0	0.0	1	0	3	1	0	0	2	0.4	
<b>Career</b>	<b>5</b>	<b>1</b>	<b>24</b>	<b>4.8</b>	<b>1</b>	<b>2</b>	<b>.500</b>	<b>0</b>	<b>0</b>	<b>—</b>	<b>0</b>	<b>0</b>	<b>—</b>	<b>0</b>	<b>0</b>	<b>0</b>	<b>0.0</b>	<b>1</b>	<b>0</b>	<b>3</b>	<b>1</b>	<b>0</b>	<b>0</b>	<b>2</b>	<b>0.4</b>	
<b>David, Sherry</b>																										
1987-88	14	0	88	6.3	9	25	.360	1	3	.333	10	14	.714	1	11	12	0.9	7	0	10	11	3	10	29	2.1	
1988-89	30	28	625	20.8	29	67	.433	0	0	—	12	20	.600	4	35	39	1.3	73	2	93	85	1	26	70	2.3	
1989-90	32	32	905	28.3	47	123	.382	1	2	.500	22	34	.647	7	40	47	1.5	87	1	161	109	2	59	117	3.7	
1990-91	30	28	842	28.1	49	133	.368	2	4	.500	39	51	.765	12	50	62	2.1	74	1	160	107	9	55	139	4.6	
<b>Career</b>	<b>106</b>	<b>88</b>	<b>2460</b>	<b>23.2</b>	<b>134</b>	<b>348</b>	<b>.385</b>	<b>4</b>	<b>9</b>	<b>.444</b>	<b>83</b>	<b>119</b>	<b>.697</b>	<b>24</b>	<b>136</b>	<b>160</b>	<b>1.5</b>	<b>241</b>	<b>4</b>	<b>424</b>	<b>312</b>	<b>15</b>	<b>150</b>	<b>355</b>	<b>3.3</b>	
<b>Dean, Melissa</b>																										
1974-75	8				2	10	.200				5	10	.500			12	1.5	4						9	1.1	
<b>Career</b>	<b>8</b>				<b>2</b>	<b>10</b>	<b>.200</b>				<b>5</b>	<b>10</b>	<b>.500</b>			<b>12</b>	<b>1.5</b>	<b>4</b>						<b>9</b>	<b>1.1</b>	
<b>Diaz, Lisa</b>																										
1986-87	29	6	658	22.7	100	209	.478				10	14	.714			44	1.5	32	0	66	57	1	36	210	7.2	
1987-88	34	15	799	23.5	114	236	.483	3	10	.300	37	53	.698	31	60	91	2.7	74	0	120	104	5	35	268	7.9	
1988-89	30	29	911	30.4	161	297	.542	1	3	.333	51	69	.739	32	43	75	2.5	57	0	174	85	7	52	374	12.5	
1989-90	33	33	1100	33.3	176	374	.471	0	1	.000	45	55	.818	31	57	88	2.7	63	1	138	88	1	52	397	12	
<b>Career</b>	<b>126</b>	<b>83</b>	<b>3468</b>	<b>27.5</b>	<b>551</b>	<b>1116</b>	<b>.4934</b>	<b>4</b>	<b>14</b>	<b>.286</b>	<b>143</b>	<b>191</b>	<b>.7499</b>	<b>94</b>	<b>160</b>	<b>298</b>	<b>2.4</b>	<b>226</b>	<b>1</b>	<b>498</b>	<b>334</b>	<b>14</b>	<b>175</b>	<b>1249</b>	<b>9.9</b>	
<b>Dickerson, Brionna</b>																										
2005-06	21	0	187	8.9	16	52	.308	0	3	.000	6	11	.545	10	13	23	1.1	6	0	14	11	0	8	38	1.8	
2006-07	31	2	557	18	82	203	.404	9	34	.265	16	25	.640	28	44	72	2.3	23	0	37	23	1	22	189	6.1	
2007-08	28	26	804	28.7	111	309	.359	20	61	.328	49	60	.817	48	67	115	4.1	34	0	42	51	1	19	291	10.4	
2008-09	19	19	632	33.3	93	236	.394	31	85	.365	37	58	.638	26	32	58	3.1	22	0	27	37	0	14	254	13.4	
<b>Career</b>	<b>99</b>	<b>47</b>	<b>2180</b>	<b>22.0</b>	<b>302</b>	<b>800</b>	<b>.378</b>	<b>60</b>	<b>183</b>	<b>.328</b>	<b>108</b>	<b>154</b>	<b>.701</b>	<b>112</b>	<b>156</b>	<b>268</b>	<b>2.7</b>	<b>85</b>	<b>0</b>	<b>120</b>	<b>122</b>	<b>2</b>	<b>63</b>	<b>772</b>	<b>7.8</b>	
<b>Dixon, Medina</b>																										
1981-82	15	15	473	31.5	105	235	.447				33	54	.611			124	8.3	56	5	21	44	0	28	243	16.2	
<b>Career</b>	<b>15</b>	<b>15</b>	<b>473</b>	<b>31.5</b>	<b>105</b>	<b>235</b>	<b>.447</b>				<b>33</b>	<b>54</b>	<b>.611</b>			<b>124</b>	<b>8.3</b>	<b>56</b>	<b>5</b>	<b>21</b>	<b>44</b>	<b>0</b>	<b>28</b>	<b>243</b>	<b>16.2</b>	
<b>DuBose, Charlene</b>																										
1974-75	28				224	469	.478				35	49	.714			117	4.2	75						483	17.3	
1975-76	22				142	331	.429				39	50	.780			83	3.8							323	14.7	
<b>Career</b>	<b>50</b>				<b>366</b>	<b>800</b>	<b>.458</b>				<b>74</b>	<b>99</b>	<b>.747</b>			<b>200</b>	<b>4.0</b>	<b>75</b>						<b>806</b>	<b>16.1</b>	
<b>Dufficy, Pat</b>																										
1979-80	24				28	72	.389				16	25	.640			51	2.1	21	0	12	14	1	9	72	3.0	
1980-81	30	0	375	12.5	48	111	.432				25	41	.610			81	2.7	34	0	20	20	7	15	122	4.0	
1981-82	6	0	13	2.1	5	24	.208				14	23	.609			14	2.3	7	0	1	4	2	7	24	4.0	
<b>Career</b>	<b>60</b>	<b>0</b>	<b>388</b>	<b>6.5</b>	<b>81</b>	<b>207</b>	<b>.391</b>				<b>55</b>	<b>89</b>	<b>.618</b>			<b>146</b>	<b>2.4</b>	<b>62</b>	<b>0</b>	<b>33</b>	<b>38</b>	<b>10</b>	<b>31</b>	<b>218</b>	<b>3.6</b>	
<b>Duncan, Dixie</b>																										
1976-77	22				9	22	.409				5	14	.357			25	1.1	20	0	10		0	8	23	1.0	
<b>Career</b>	<b>22</b>				<b>9</b>	<b>22</b>	<b>.409</b>				<b>5</b>	<b>14</b>	<b>.357</b>			<b>25</b>	<b>1.1</b>	<b>20</b>	<b>0</b>	<b>10</b>		<b>0</b>	<b>8</b>	<b>23</b>	<b>1.0</b>	
<b>Fabbri, Lea</b>																										
2003-04	24	0	216	9	14	42	.333	4	15	.267	20	30	.667	3	21	24	1.0	24	0	21	28	0	3	52	2.2	
2004-05	24	18	605	25.2	41	119	.345	21	71	.296	17	23	.739	7	35	42	1.8	54	1	72	93	0	27	120	5.0	
2005-06	29	24	571	19.7	48	129	.372	28	84	.333	34	42	.810	4	37	41	1.4	59	1	82	74	0	27	158	5.4	
2006-07	28	11	409	14.6	22	100	.220	18	76	.237	11	13	.846	2	31	33	1.2	42	1	71	54	1	20	73	2.6	
<b>Career</b>	<b>105</b>	<b>53</b>	<b>1801</b>	<b>17.1</b>	<b>125</b>	<b>390</b>	<b>.321</b>	<b>71</b>	<b>246</b>	<b>.289</b>	<b>82</b>	<b>108</b>	<b>.759</b>	<b>16</b>	<b>124</b>	<b>140</b>	<b>1.3</b>	<b>179</b>	<b>3</b>	<b>246</b>	<b>249</b>	<b>1</b>	<b>77</b>	<b>403</b>	<b>3.8</b>	
<b>Falohun, Lauren</b>																										
2007-08	14	0	89	6.4	0	7	.000	0	0	—	1	2	.500	4	9	13	0.9	13	0	4	17	1	2	1	0.1	
2008-09	26	9	529	20.3	35	98	.357	2	10	.200	22	25	.880	7	34	41	1.6	43	0	37	71	2	16	94	3.6	
2009-10	23	1	190	8.3	7	16	.438	0	1	.000	4	9	.444	10	12	22	1.0	24	0	12	19	0	9	18	0.8	
<b>Career</b>	<b>63</b>	<b>10</b>	<b>808</b>	<b>12.8</b>	<b>42</b>	<b>121</b>	<b>.347</b>	<b>2</b>	<b>11</b>	<b>.182</b>	<b>27</b>	<b>36</b>	<b>.750</b>	<b>21</b>	<b>55</b>	<b>76</b>	<b>1.2</b>	<b>80</b>	<b>0</b>	<b>53</b>	<b>107</b>	<b>3</b>	<b>27</b>	<b>113</b>	<b>1.8</b>	
<b>Foster, Sheila</b>																										
1978-79	37				216	432	.500				84	128	.656			329	8.9							516	13.9	
1979-80	36				245	452	.542				99	140	.707			379	10.5	72	1	51	93	10	88	589	16.4	
1980-81	30	30	1124	37.5	211	396	.533				112	181	.619			381	12.7	48	0	59	110	14	60	534	17.8	
1981-82	31	31	1175	37.9	252	432	.583				123	175	.703			338	10.9	62	0	44	84	23	41	627	20.2	
<b>Career</b>	<b>134</b>	<b>61</b>	<b>2299</b>		<b>924</b>	<b>1712</b>	<b>.540</b>				<b>418</b>	<b>624</b>	<b>.670</b> </													

# Gamecock Basketball

Frost, Colleen	GP	GS	Min	Avg	FG	FGA	Pct	3FG	FGA	Pct	FT	FTA	Pct	Off	Def	Tot	Avg	PF	FO	A	TO	Blk	Stl	Pts	Avg
1982-83	13	0	17	1.3	3	7	.429				3	4	.750			7	0.5	11	0	1	4	2	2	9	0.7
1983-84	13	0	53	4.1	8	21	.381				9	18	.500			8	0.6	20	0	0	0	0	0	25	1.9
1984-85	6	0	15	2.5	2	3	.667				1	5	.200			4	0.7	2	0	1	3	0	1	5	0.8
<b>Career</b>	<b>32</b>	<b>0</b>	<b>85</b>	<b>2.7</b>	<b>13</b>	<b>31</b>	<b>.419</b>				<b>13</b>	<b>27</b>	<b>.481</b>			<b>19</b>	<b>0.6</b>	<b>33</b>	<b>0</b>	<b>2</b>	<b>7</b>	<b>2</b>	<b>3</b>	<b>39</b>	<b>1.2</b>

Funderburk, Natalie	GP	GS	Min	Avg	FG	FGA	Pct	3FG	FGA	Pct	FT	FTA	Pct	Off	Def	Tot	Avg	PF	FO	A	TO	Blk	Stl	Pts	Avg
1992-93	19	0	200	10.5	7	24	.292	1	2	.500	13	23	.565	4	12	16	0.8	17	0	28	21	1	9	28	1.5
1993-94	27	26	680	25.2	33	97	.340	13	41	.317	35	66	.530	10	65	75	2.8	53	0	96	76	1	34	114	4.2
1994-95	27	27	912	33.8	39	148	.264	11	60	.183	53	77	.688	10	91	101	3.7	66	2	126	87	1	50	142	5.3
1995-96	28	28	898	32.1	39	152	.257	24	90	.267	28	51	.549	5	84	89	3.2	48	0	127	76	1	47	130	4.6
<b>Career</b>	<b>101</b>	<b>81</b>	<b>2690</b>	<b>26.6</b>	<b>118</b>	<b>421</b>	<b>.280</b>	<b>49</b>	<b>193</b>	<b>.254</b>	<b>129</b>	<b>217</b>	<b>.594</b>	<b>29</b>	<b>252</b>	<b>281</b>	<b>2.8</b>	<b>184</b>	<b>2</b>	<b>377</b>	<b>260</b>	<b>4</b>	<b>140</b>	<b>414</b>	<b>4.1</b>

Gardner, Ann	GP	GS	Min	Avg	FG	FGA	Pct	3FG	FGA	Pct	FT	FTA	Pct	Off	Def	Tot	Avg	PF	FO	A	TO	Blk	Stl	Pts	Avg
1987-88	12	0	56	4.7	8	27	.296	0	0	—	4	10	.400	12	6	18	1.5	6	0	0	8	0	2	20	1.7
1988-89	17	0	114	6.7	11	29	.379	0	0	—	7	8	.875	9	12	21	1.2	9	0	3	2	1	2	29	1.7
1989-90	18	0	168	9.3	9	39	.231	0	0	—	4	8	.500	9	22	31	1.7	12	0	13	13	1	4	22	1.2
1990-91	30	7	522	17.4	49	118	.415	26	71	.366	7	13	.538	28	70	98	3.3	29	0	26	26	1	16	131	4.4
<b>Career</b>	<b>77</b>	<b>7</b>	<b>860</b>	<b>11.2</b>	<b>77</b>	<b>213</b>	<b>.362</b>	<b>26</b>	<b>71</b>	<b>.366</b>	<b>22</b>	<b>39</b>	<b>.564</b>	<b>58</b>	<b>110</b>	<b>168</b>	<b>2.2</b>	<b>56</b>	<b>0</b>	<b>42</b>	<b>49</b>	<b>3</b>	<b>24</b>	<b>202</b>	<b>2.6</b>

Geter, Teresa	GP	GS	Min	Avg	FG	FGA	Pct	3FG	FGA	Pct	FT	FTA	Pct	Off	Def	Tot	Avg	PF	FO	A	TO	Blk	Stl	Pts	Avg
2000-01	27	25	800	29.6	113	190	.595	12	25	.480	74	99	.747	52	124	176	6.5	69	2	55	72	58	54	312	11.6
2001-02	28	23	720	25.7	94	195	.482	0	6	.000	69	85	.812	62	115	177	6.3	68	2	46	48	41	44	257	9.2
<b>Career</b>	<b>55</b>	<b>48</b>	<b>1520</b>	<b>27.6</b>	<b>207</b>	<b>385</b>	<b>.538</b>	<b>12</b>	<b>31</b>	<b>.387</b>	<b>143</b>	<b>184</b>	<b>.777</b>	<b>114</b>	<b>239</b>	<b>353</b>	<b>6.4</b>	<b>137</b>	<b>4</b>	<b>101</b>	<b>120</b>	<b>99</b>	<b>98</b>	<b>569</b>	<b>10.3</b>

Gilbert, Joyce	GP	GS	Min	Avg	FG	FGA	Pct	3FG	FGA	Pct	FT	FTA	Pct	Off	Def	Tot	Avg	PF	FO	A	TO	Blk	Stl	Pts	Avg
1976-77	26				123	333	.369				66	75	.880			160	6.2	85	4	65		6	33	312	12.0
1977-78	33	19			54	157	.344				28	48	.583			52	1.6	65	1	75	87	7	38	136	4.1
<b>Career</b>	<b>59</b>	<b>19</b>			<b>177</b>	<b>490</b>	<b>.361</b>				<b>94</b>	<b>123</b>	<b>.764</b>			<b>212</b>	<b>3.6</b>	<b>150</b>	<b>5</b>	<b>140</b>	<b>87</b>	<b>13</b>	<b>71</b>	<b>448</b>	<b>7.6</b>

Gill, E.	GP	GS	Min	Avg	FG	FGA	Pct	3FG	FGA	Pct	FT	FTA	Pct	Off	Def	Tot	Avg	PF	FO	A	TO	Blk	Stl	Pts	Avg
1994-95	5	0	10	2	0	1	.000	0	0	—	0	1	.000	1	1	2	0.4	0	0	0	2	0	1	0	0.0
<b>Career</b>	<b>5</b>	<b>0</b>	<b>10</b>	<b>2</b>	<b>0</b>	<b>1</b>	<b>.000</b>	<b>0</b>	<b>0</b>	<b>—</b>	<b>0</b>	<b>1</b>	<b>.000</b>	<b>1</b>	<b>1</b>	<b>2</b>	<b>0.4</b>	<b>0</b>	<b>0</b>	<b>0</b>	<b>2</b>	<b>0</b>	<b>1</b>	<b>0</b>	<b>0.0</b>

Gilmore, Sharon	GP	GS	Min	Avg	FG	FGA	Pct	3FG	FGA	Pct	FT	FTA	Pct	Off	Def	Tot	Avg	PF	FO	A	TO	Blk	Stl	Pts	Avg
1982-83	28	28	876	31.3	184	317	.580				57	91	.626			232	8.3	103	7	13	88	29	31	425	15.2
1983-84	30	28	807	26.9	154	338	.456				92	133	.692			215	7.2	92	2	26	68	34	32	400	13.3
1984-85	22	19	583	26.5	119	215	.553				38	66	.576			169	7.7	78	3	13	59	18	37	258	11.7
1985-86	30	30	945	31.5	189	368	.514				50	94	.532			266	8.9	102	6	11	62	20	41	428	14.3
<b>Career</b>	<b>110</b>	<b>105</b>	<b>3211</b>	<b>29.2</b>	<b>646</b>	<b>1238</b>	<b>.522</b>				<b>237</b>	<b>384</b>	<b>.617</b>			<b>882</b>	<b>8.0</b>	<b>375</b>	<b>18</b>	<b>63</b>	<b>277</b>	<b>101</b>	<b>141</b>	<b>1511</b>	<b>13.7</b>

Glass, Laura	GP	GS	Min	Avg	FG	FGA	Pct	3FG	FGA	Pct	FT	FTA	Pct	Off	Def	Tot	Avg	PF	FO	A	TO	Blk	Stl	Pts	Avg
1984-85	17	0	83	4.9	8	19	.421				10	18	.556			25	1.5	18	0	2	10	0	1	26	1.5
1985-86	24	3	228	9.5	25	52	.481				9	18	.500			56	2.3	36	0	4	13	5	6	59	2.5
1987-88	32	3	317	9.9	32	74	.432	0	0	—	9	17	.529	25	44	69	2.2	31	0	6	23	3	5	73	2.3
<b>Career</b>	<b>73</b>	<b>6</b>	<b>628</b>	<b>8.6</b>	<b>65</b>	<b>145</b>	<b>.448</b>	<b>0</b>	<b>0</b>	<b>—</b>	<b>28</b>	<b>53</b>	<b>.528</b>	<b>25</b>	<b>44</b>	<b>150</b>	<b>2.1</b>	<b>85</b>	<b>0</b>	<b>12</b>	<b>46</b>	<b>8</b>	<b>12</b>	<b>158</b>	<b>2.2</b>

Glass, Peggy	GP	GS	Min	Avg	FG	FGA	Pct	3FG	FGA	Pct	FT	FTA	Pct	Off	Def	Tot	Avg	PF	FO	A	TO	Blk	Stl	Pts	Avg
1984-85	8	0	34	4.3	1	6	.167				0	0	.000			8	1.0	11	0	0	4	1	1	2	0.3
1985-86	26	5	281	10.8	20	64	.313				13	19	.684			52	2.0	51	2	6	21	6	4	53	2.0
1986-87	30	14	510	17	39	105	.371				28	46	.609			112	3.7	69	2	8	52	7	12	106	3.5
1987-88	31	16	366	11.8	34	81	.420	0	0	—	17	36	.472	39	45	84	2.7	60	2	14	25	3	5	85	2.7
<b>Career</b>	<b>95</b>	<b>35</b>	<b>1191</b>	<b>12.5</b>	<b>94</b>	<b>256</b>	<b>.367</b>	<b>0</b>	<b>0</b>	<b>—</b>	<b>58</b>	<b>101</b>	<b>.574</b>	<b>39</b>	<b>45</b>	<b>256</b>	<b>2.7</b>	<b>191</b>	<b>6</b>	<b>28</b>	<b>102</b>	<b>17</b>	<b>22</b>	<b>246</b>	<b>2.6</b>

Godfrey, Heather	GP	GS	Min	Avg	FG	FGA	Pct	3FG	FGA	Pct	FT	FTA	Pct	Off	Def	Tot	Avg	PF	FO	A	TO	Blk	Stl	Pts	Avg
1994-95	27	0	436	16.1	46	122	.377	43	106	.406	0	1	.000	18	24	42	1.6	28	0	21	28	0	4	135	5.0
1995-96	28	1	348	12.4	53	140	.379	43	121	.355	2	2	1.000	9	29	38	1.4	7	0	14	29	2	7	151	5.4
1996-97	27	2	384	14.2	43	147	.293	33	131	.252	1	4	.250	21	28	49	1.8	10	0	35	47	2	11	120	4.4
1997-98	26	0	426	16.4	43	132	.326	40	122	.328	4	9	.444	12	34	46	1.8	26	0	29	39	0	5	130	5.0
<b>Career</b>	<b>108</b>	<b>3</b>	<b>1594</b>	<b>14.8</b>	<b>185</b>	<b>541</b>	<b>.342</b>	<b>159</b>	<b>480</b>	<b>.331</b>	<b>7</b>	<b>16</b>	<b>.438</b>	<b>60</b>	<b>115</b>	<b>175</b>	<b>1.6</b>	<b>71</b>	<b>0</b>	<b>99</b>	<b>143</b>	<b>4</b>	<b>27</b>	<b>536</b>	<b>5.0</b>

# Gamecock Basketball

Gritsaeva, Olga	GP	GS	Min	Avg	FG	FGA	Pct	3FG	FGA	Pct	FT	FTA	Pct	Off	Def	Tot	Avg	PF	FO	A	TO	Blk	Stl	Pts	Avg
2002-03	20	1	230	11.5	19	49	.388	1	6	.167	23	45	.511	25	27	52	2.6	25	0	16	9	6	7	62	3.1
2003-04	28	25	686	24.5	92	199	.462	11	30	.367	48	98	.490	57	106	163	5.8	60	0	46	64	4	24	243	8.7
2004-05	29	12	549	18.9	25	105	.238	12	61	.197	25	42	.595	33	70	103	3.6	28	0	41	45	11	14	87	3.0
2005-06	26	0	281	10.8	20	59	.339	7	32	.219	3	7	.429	16	23	39	1.5	15	0	19	17	10	13	50	1.9
<b>Career</b>	<b>103</b>	<b>38</b>	<b>1746</b>	<b>17.0</b>	<b>156</b>	<b>412</b>	<b>.379</b>	<b>31</b>	<b>129</b>	<b>.240</b>	<b>99</b>	<b>192</b>	<b>.516</b>	<b>131</b>	<b>226</b>	<b>357</b>	<b>3.5</b>	<b>128</b>	<b>0</b>	<b>122</b>	<b>135</b>	<b>31</b>	<b>58</b>	<b>442</b>	<b>4.3</b>

Gullett, Erica	GP	GS	Min	Avg	FG	FGA	Pct	3FG	FGA	Pct	FT	FTA	Pct	Off	Def	Tot	Avg	PF	FO	A	TO	Blk	Stl	Pts	Avg
1992-93	26	8	365	14	28	74	.378	0	0	.000	26	48	.542	36	54	90	3.5	33	0	5	20	5	11	82	3.2
1993-94	4	0	74	18.5	9	21	.429	0	0	.000	4	7	.571	8	14	22	5.5	6	0	1	5	2	1	22	5.5
<b>Career</b>	<b>30</b>	<b>8</b>	<b>439</b>	<b>14.6</b>	<b>37</b>	<b>95</b>	<b>.389</b>	<b>0</b>	<b>0</b>	<b>.000</b>	<b>30</b>	<b>55</b>	<b>.545</b>	<b>44</b>	<b>68</b>	<b>112</b>	<b>3.7</b>	<b>39</b>	<b>0</b>	<b>6</b>	<b>25</b>	<b>7</b>	<b>12</b>	<b>104</b>	<b>3.5</b>

Hadwin, Sara	GP	GS	Min	Avg	FG	FGA	Pct	3FG	FGA	Pct	FT	FTA	Pct	Off	Def	Tot	Avg	PF	FO	A	TO	Blk	Stl	Pts	Avg
1996-97	15	0	67	4.5	8	16	.500	1	2	.500	2	4	.500	1	5	6	0.4	5	0	10	13	0	5	19	1.3
1997-98	7	0	21	3.0	4	5	.800	2	2	1.000	0	1	.000	2	3	5	0.7	4	0	2	3	0	1	10	1.4
<b>Career</b>	<b>22</b>	<b>0</b>	<b>88</b>	<b>4.0</b>	<b>12</b>	<b>21</b>	<b>.571</b>	<b>3</b>	<b>4</b>	<b>.750</b>	<b>2</b>	<b>5</b>	<b>.400</b>	<b>3</b>	<b>8</b>	<b>11</b>	<b>0.5</b>	<b>9</b>	<b>0</b>	<b>12</b>	<b>16</b>	<b>0</b>	<b>6</b>	<b>29</b>	<b>1.3</b>

Harris, Shannel	GP	GS	Min	Avg	FG	FGA	Pct	3FG	FGA	Pct	FT	FTA	Pct	Off	Def	Tot	Avg	PF	FO	A	TO	Blk	Stl	Pts	Avg
2003-04	17	0	78	4.6	5	14	.357	1	5	.200	5	9	.556	7	9	16	0.9	9	0	3	4	3	2	16	0.9
2004-05	28	11	355	12.7	15	57	.263	8	33	.242	3	5	.600	24	29	53	1.9	29	0	22	40	7	16	41	1.5
2005-06	29	25	549	18.9	44	105	.419	3	20	.150	7	10	.700	32	40	72	2.5	48	1	33	25	9	27	98	3.4
2006-07	31	20	533	17.2	33	93	.355	10	28	.357	12	21	.571	36	38	74	2.4	38	0	26	30	22	39	88	2.8
<b>Career</b>	<b>105</b>	<b>56</b>	<b>1515</b>	<b>14.4</b>	<b>97</b>	<b>269</b>	<b>.361</b>	<b>22</b>	<b>86</b>	<b>.256</b>	<b>27</b>	<b>45</b>	<b>.600</b>	<b>99</b>	<b>116</b>	<b>215</b>	<b>2.0</b>	<b>124</b>	<b>1</b>	<b>84</b>	<b>99</b>	<b>41</b>	<b>84</b>	<b>243</b>	<b>2.3</b>

Harvey, Tammy	GP	GS	Min	Avg	FG	FGA	Pct	3FG	FGA	Pct	FT	FTA	Pct	Off	Def	Tot	Avg	PF	FO	A	TO	Blk	Stl	Pts	Avg
1983-84	16	0	91	5.7	5	17	.294	—	—	—	5	7	.714	—	—	16	1.0	15	0	4	8	1	4	15	0.9
1984-85	6	0	20	3.3	4	9	.444	—	—	—	2	4	.500	—	—	15	2.5	3	0	2	6	2	1	10	1.7
1985-86	29	17	641	22.1	51	108	.472	—	—	—	39	71	.549	—	—	162	5.6	70	1	31	35	5	30	141	4.9
1986-87	30	25	711	23.7	69	146	.473	—	—	—	24	61	.393	—	—	172	5.7	82	2	34	63	6	18	162	5.4
<b>Career</b>	<b>81</b>	<b>42</b>	<b>1463</b>	<b>18.0</b>	<b>129</b>	<b>280</b>	<b>.461</b>	<b>—</b>	<b>—</b>	<b>—</b>	<b>70</b>	<b>143</b>	<b>.490</b>	<b>—</b>	<b>—</b>	<b>365</b>	<b>4.5</b>	<b>170</b>	<b>3</b>	<b>71</b>	<b>112</b>	<b>14</b>	<b>53</b>	<b>328</b>	<b>4.0</b>

Hawkins, Beverly	GP	GS	Min	Avg	FG	FGA	Pct	3FG	FGA	Pct	FT	FTA	Pct	Off	Def	Tot	Avg	PF	FO	A	TO	Blk	Stl	Pts	Avg
1987-88	34	10	534	15.7	53	122	.434	0	1	.000	13	21	.619	38	62	100	2.9	46	0	27	52	6	21	119	3.5
1988-89	29	0	478	16.5	48	109	.440	0	0	—	26	38	.684	32	44	76	2.6	35	1	25	30	14	23	122	4.2
1989-90	13	0	91	7.0	5	24	.208	0	0	—	4	9	.444	8	15	23	1.8	6	0	6	19	0	2	14	1.1
1990-91	11	1	60	5.5	9	15	.600	0	0	—	5	11	.455	12	9	21	1.9	5	0	0	5	2	3	23	2.1
<b>Career</b>	<b>87</b>	<b>11</b>	<b>1163</b>	<b>13.4</b>	<b>115</b>	<b>270</b>	<b>.426</b>	<b>0</b>	<b>1</b>	<b>.000</b>	<b>48</b>	<b>79</b>	<b>.608</b>	<b>90</b>	<b>130</b>	<b>220</b>	<b>2.5</b>	<b>92</b>	<b>1</b>	<b>58</b>	<b>106</b>	<b>22</b>	<b>49</b>	<b>278</b>	<b>3.2</b>

Hickey, Trese	GP	GS	Min	Avg	FG	FGA	Pct	3FG	FGA	Pct	FT	FTA	Pct	Off	Def	Tot	Avg	PF	FO	A	TO	Blk	Stl	Pts	Avg
1995-96	27	25	580	21.5	81	187	.433	0	0	—	18	45	.400	72	105	177	6.6	84	1	11	41	7	31	180	6.7
<b>Career</b>	<b>27</b>	<b>25</b>	<b>580</b>	<b>21.5</b>	<b>81</b>	<b>187</b>	<b>.433</b>	<b>0</b>	<b>0</b>	<b>—</b>	<b>18</b>	<b>45</b>	<b>.400</b>	<b>72</b>	<b>105</b>	<b>177</b>	<b>6.6</b>	<b>84</b>	<b>1</b>	<b>11</b>	<b>41</b>	<b>7</b>	<b>31</b>	<b>180</b>	<b>6.7</b>

Hill, Crishna	GP	GS	Min	Avg	FG	FGA	Pct	3FG	FGA	Pct	FT	FTA	Pct	Off	Def	Tot	Avg	PF	FO	A	TO	Blk	Stl	Pts	Avg
1998-99	27	3	516	19.1	37	117	.316	10	52	.192	12	21	.571	27	40	67	2.5	58	1	36	43	3	28	96	3.6
1999-2000	28	6	473	16.9	31	108	.287	13	55	.236	12	20	.600	22	22	44	1.6	50	0	29	35	0	12	87	3.1
2000-01	4	1	25	6.3	1	5	.200	0	2	.000	0	0	.000	0	0	0	0.0	4	0	0	2	0	0	2	0.5
2001-02	21	2	145	6.9	11	30	.367	3	13	.231	4	6	.667	11	7	18	0.9	13	0	12	7	1	7	29	1.4
<b>Career</b>	<b>80</b>	<b>12</b>	<b>1159</b>	<b>14.5</b>	<b>80</b>	<b>260</b>	<b>.308</b>	<b>26</b>	<b>122</b>	<b>0.213</b>	<b>28</b>	<b>47</b>	<b>.596</b>	<b>60</b>	<b>69</b>	<b>129</b>	<b>1.6</b>	<b>125</b>	<b>1</b>	<b>77</b>	<b>87</b>	<b>4</b>	<b>47</b>	<b>214</b>	<b>2.7</b>

Hoglund, Linda	GP	GS	Min	Avg	FG	FGA	Pct	3FG	FGA	Pct	FT	FTA	Pct	Off	Def	Tot	Avg	PF	FO	A	TO	Blk	Stl	Pts	Avg
1999-2000	19	0	128	6.7	10	37	.270	6	22	.273	0	3	.000	6	8	14	0.7	17	0	6	9	2	7	26	1.4
2000-01	16	0	79	4.9	9	21	.429	2	7	.286	5	6	.833	5	5	10	0.6	9	0	5	6	1	4	25	1.6
2001-02	12	0	47	3.9	5	17	.294	2	8	.250	2	4	.500	2	6	8	0.7	6	0	3	7	0	4	14	1.2
2002-03	3	0	16	5.3	2	4	.500	1	3	.333	0	0	.000	0	1	1	0.3	0	0	0	1	0	1	5	1.7
<b>Career</b>	<b>50</b>	<b>0</b>	<b>270</b>	<b>5.4</b>	<b>26</b>	<b>79</b>	<b>.329</b>	<b>11</b>	<b>40</b>	<b>.275</b>	<b>7</b>	<b>13</b>	<b>.538</b>	<b>13</b>	<b>20</b>	<b>33</b>	<b>0.7</b>	<b>32</b>	<b>0</b>	<b>14</b>	<b>23</b>	<b>3</b>	<b>16</b>	<b>70</b>	<b>1.4</b>

Holland, Liz	GP	GS	Min	Avg	FG	FGA	Pct	3FG	FGA	Pct	FT	FTA	Pct	Off	Def	Tot	Avg	PF	FO	A	TO	Blk	Stl	Pts	Avg
1981-82	6	0	3	0.5	2	5	.400	—	—	—	2	2	1.000	—	—	1	0.2	2	0	0	1	0	1	6	1.0
<b>Career</b>	<b>6</b>	<b>0</b>	<b>3</b>	<b>0.5</b>	<b>2</b>	<b>5</b>	<b>.400</b>	<b>—</b>	<b>—</b>	<b>—</b>	<b>2</b>	<b>2</b>	<b>1.000</b>	<b>—</b>	<b>—</b>	<b>1</b>	<b>0.2</b>	<b>2</b>	<b>0</b>	<b>0</b>	<b>1</b>	<b>0</b>	<b>1</b>	<b>6</b>	<b>1.0</b>

# Gamecock Basketball

	GP	GS	Min	Avg	FG	FGA	Pct	3FG	FGA	Pct	FT	FTA	Pct	Off	Def	Tot	Avg	PF	FO	A	TO	Blk	Stl	Pts	Avg
<b>Hunter, Angela</b>	<b>GP</b>	<b>GS</b>	<b>Min</b>	<b>Avg</b>	<b>FG</b>	<b>FGA</b>	<b>Pct</b>	<b>3FG</b>	<b>FGA</b>	<b>Pct</b>	<b>FT</b>	<b>FTA</b>	<b>Pct</b>	<b>Off</b>	<b>Def</b>	<b>Tot</b>	<b>Avg</b>	<b>PF</b>	<b>FO</b>	<b>A</b>	<b>TO</b>	<b>Blk</b>	<b>Stl</b>	<b>Pts</b>	<b>Avg</b>
2004-05	29	8	478	16.5	51	166	.307	33	122	.270	26	35	.743	11	39	50	1.7	32	0	40	54	0	12	161	5.6
2005-06	13	0	90	6.9	7	35	.200	5	31	.161	2	4	.500	2	10	12	0.9	9	0	3	7	1	3	21	1.6
<b>Career</b>	<b>42</b>	<b>8</b>	<b>568</b>	<b>13.5</b>	<b>58</b>	<b>201</b>	<b>.289</b>	<b>38</b>	<b>153</b>	<b>.248</b>	<b>28</b>	<b>39</b>	<b>.718</b>	<b>13</b>	<b>49</b>	<b>62</b>	<b>1.5</b>	<b>41</b>	<b>0</b>	<b>43</b>	<b>61</b>	<b>1</b>	<b>15</b>	<b>182</b>	<b>4.3</b>
<b>Jacobs, Cynthia</b>	<b>GP</b>	<b>GS</b>	<b>Min</b>	<b>Avg</b>	<b>FG</b>	<b>FGA</b>	<b>Pct</b>	<b>3FG</b>	<b>FGA</b>	<b>Pct</b>	<b>FT</b>	<b>FTA</b>	<b>Pct</b>	<b>Off</b>	<b>Def</b>	<b>Tot</b>	<b>Avg</b>	<b>PF</b>	<b>FO</b>	<b>A</b>	<b>TO</b>	<b>Blk</b>	<b>Stl</b>	<b>Pts</b>	<b>Avg</b>
1978-79	29				148	290	.510				60	102	.588			245	8.5							356	12.3
1979-80	36				127	258	.492				57	108	.528			270	7.5	91	2	68	110	18	47	311	8.6
<b>Career</b>	<b>65</b>				<b>275</b>	<b>548</b>	<b>.502</b>				<b>117</b>	<b>210</b>	<b>.557</b>			<b>515</b>	<b>7.9</b>	<b>91</b>	<b>2</b>	<b>68</b>	<b>110</b>	<b>18</b>	<b>47</b>	<b>667</b>	<b>10.3</b>
<b>James, Betsy</b>	<b>GP</b>	<b>GS</b>	<b>Min</b>	<b>Avg</b>	<b>FG</b>	<b>FGA</b>	<b>Pct</b>	<b>3FG</b>	<b>FGA</b>	<b>Pct</b>	<b>FT</b>	<b>FTA</b>	<b>Pct</b>	<b>Off</b>	<b>Def</b>	<b>Tot</b>	<b>Avg</b>	<b>PF</b>	<b>FO</b>	<b>A</b>	<b>TO</b>	<b>Blk</b>	<b>Stl</b>	<b>Pts</b>	<b>Avg</b>
1976-77	10				0	5	.000				1	3	.333			4	0.4	1	0	0		0	2	1	0.1
<b>Career</b>	<b>10</b>				<b>0</b>	<b>5</b>	<b>.000</b>				<b>1</b>	<b>3</b>	<b>.333</b>			<b>4</b>	<b>0.4</b>	<b>1</b>	<b>0</b>	<b>0</b>		<b>0</b>	<b>2</b>	<b>1</b>	<b>0.1</b>
<b>Jeffcoat, Shanta</b>	<b>GP</b>	<b>GS</b>	<b>Min</b>	<b>Avg</b>	<b>FG</b>	<b>FGA</b>	<b>Pct</b>	<b>3FG</b>	<b>FGA</b>	<b>Pct</b>	<b>FT</b>	<b>FTA</b>	<b>Pct</b>	<b>Off</b>	<b>Def</b>	<b>Tot</b>	<b>Avg</b>	<b>PF</b>	<b>FO</b>	<b>A</b>	<b>TO</b>	<b>Blk</b>	<b>Stl</b>	<b>Pts</b>	<b>Avg</b>
1996-97	27	0	461	17.1	42	126	.333	6	26	.231	43	61	.705	21	45	66	2.4	41	0	39	70	4	25	133	4.9
1997-98	24	0	184	7.7	21	55	.382	4	18	.222	10	17	.588	6	17	23	1.0	21	0	19	21	1	5	56	2.3
1998-99	24	0	238	9.9	19	51	.373	2	16	.125	17	20	.850	17	14	31	1.3	22	0	23	21	3	16	57	2.4
1999-2000	28	18	553	19.8	26	81	.321	8	31	.258	24	34	.706	28	17	45	1.6	42	0	44	54	3	16	84	3.0
<b>Career</b>	<b>103</b>	<b>18</b>	<b>1436</b>	<b>13.9</b>	<b>108</b>	<b>313</b>	<b>.345</b>	<b>20</b>	<b>91</b>	<b>.220</b>	<b>94</b>	<b>132</b>	<b>.712</b>	<b>72</b>	<b>93</b>	<b>165</b>	<b>1.6</b>	<b>126</b>	<b>0</b>	<b>125</b>	<b>166</b>	<b>11</b>	<b>62</b>	<b>330</b>	<b>3.2</b>
<b>Johnson, Evelyn</b>	<b>GP</b>	<b>GS</b>	<b>Min</b>	<b>Avg</b>	<b>FG</b>	<b>FGA</b>	<b>Pct</b>	<b>3FG</b>	<b>FGA</b>	<b>Pct</b>	<b>FT</b>	<b>FTA</b>	<b>Pct</b>	<b>Off</b>	<b>Def</b>	<b>Tot</b>	<b>Avg</b>	<b>PF</b>	<b>FO</b>	<b>A</b>	<b>TO</b>	<b>Blk</b>	<b>Stl</b>	<b>Pts</b>	<b>Avg</b>
1979-80	36				199	402	.495				69	109	.633			187	5.2	95	3	62	83	9	58	467	13.0
1980-81	30	30	912	30.4	200	418	.480				93	125	.744			178	5.9	94	6	76	102	13	49	493	16.7
1981-82	31	31	887	28.6	187	378	.495				50	71	.704			157	5.1	81	1	83	93	20	67	424	13.7
1982-83	16	11	259	16.2	88	192	.458				60	90	.667			106	6.6	56	4	22	41	7	17	236	14.8
<b>Career</b>	<b>113</b>	<b>72</b>	<b>2058</b>	<b>18.2</b>	<b>674</b>	<b>1390</b>	<b>.485</b>				<b>272</b>	<b>395</b>	<b>.689</b>			<b>628</b>	<b>5.6</b>	<b>326</b>	<b>14</b>	<b>243</b>	<b>319</b>	<b>49</b>	<b>191</b>	<b>1620</b>	<b>14.3</b>
<b>Johnson, Koretha</b>	<b>GP</b>	<b>GS</b>	<b>Min</b>	<b>Avg</b>	<b>FG</b>	<b>FGA</b>	<b>Pct</b>	<b>3FG</b>	<b>FGA</b>	<b>Pct</b>	<b>FT</b>	<b>FTA</b>	<b>Pct</b>	<b>Off</b>	<b>Def</b>	<b>Tot</b>	<b>Avg</b>	<b>PF</b>	<b>FO</b>	<b>A</b>	<b>TO</b>	<b>Blk</b>	<b>Stl</b>	<b>Pts</b>	<b>Avg</b>
2002-03	31	31	820	26.5	55	164	.335	17	63	.270	39	63	.619	69	99	168	5.4	75	3	39	66	5	33	166	5.4
<b>Career</b>	<b>31</b>	<b>31</b>	<b>820</b>	<b>26.5</b>	<b>55</b>	<b>164</b>	<b>.335</b>	<b>17</b>	<b>63</b>	<b>.270</b>	<b>39</b>	<b>63</b>	<b>.619</b>	<b>69</b>	<b>99</b>	<b>168</b>	<b>5.4</b>	<b>75</b>	<b>3</b>	<b>39</b>	<b>66</b>	<b>5</b>	<b>33</b>	<b>166</b>	<b>5.4</b>
<b>Johnson, Melanie</b>	<b>GP</b>	<b>GS</b>	<b>Min</b>	<b>Avg</b>	<b>FG</b>	<b>FGA</b>	<b>Pct</b>	<b>3FG</b>	<b>FGA</b>	<b>Pct</b>	<b>FT</b>	<b>FTA</b>	<b>Pct</b>	<b>Off</b>	<b>Def</b>	<b>Tot</b>	<b>Avg</b>	<b>PF</b>	<b>FO</b>	<b>A</b>	<b>TO</b>	<b>Blk</b>	<b>Stl</b>	<b>Pts</b>	<b>Avg</b>
2004-05	28	9	543	19.4	86	182	.473	0	2	.000	32	75	.427	75	114	189	6.8	67	2	34	75	54	62	204	7.3
2005-06	29	12	596	20.6	127	241	.527	0	3	.000	64	92	.696	69	123	192	6.6	69	3	43	79	29	67	318	11.0
2006-07	32	17	562	17.6	110	259	.425	5	23	0.217	53	80	.663	93	83	176	5.5	70	1	42	73	16	63	278	8.7
<b>Career</b>	<b>89</b>	<b>38</b>	<b>1701</b>	<b>19.1</b>	<b>323</b>	<b>682</b>	<b>.474</b>	<b>5</b>	<b>28</b>	<b>.179</b>	<b>149</b>	<b>247</b>	<b>.603</b>	<b>237</b>	<b>320</b>	<b>557</b>	<b>6.3</b>	<b>206</b>	<b>6</b>	<b>119</b>	<b>227</b>	<b>99</b>	<b>192</b>	<b>800</b>	<b>9.0</b>
<b>Johnson, Rita</b>	<b>GP</b>	<b>GS</b>	<b>Min</b>	<b>Avg</b>	<b>FG</b>	<b>FGA</b>	<b>Pct</b>	<b>3FG</b>	<b>FGA</b>	<b>Pct</b>	<b>FT</b>	<b>FTA</b>	<b>Pct</b>	<b>Off</b>	<b>Def</b>	<b>Tot</b>	<b>Avg</b>	<b>PF</b>	<b>FO</b>	<b>A</b>	<b>TO</b>	<b>Blk</b>	<b>Stl</b>	<b>Pts</b>	<b>Avg</b>
1977-78	33	7			75	201	.373				20	37	.541			43	1.3	84	4	38	79	2	54	170	5.2
1978-79	31				106	212	.500				56	83	.674			45	1.5							268	8.6
1979-80	36				113	250	.452				46	76	.605			50	1.4	96	2	119	79	2	89	272	7.6
1980-81	30	23	670	22.3	134	265	.506				78	97	.804			58	1.9	64	1	75	73	1	88	346	11.6
<b>Career</b>	<b>130</b>	<b>30</b>	<b>670</b>		<b>428</b>	<b>928</b>	<b>.461</b>				<b>200</b>	<b>293</b>	<b>.683</b>			<b>196</b>	<b>1.5</b>	<b>244</b>	<b>7</b>	<b>232</b>	<b>231</b>	<b>5</b>	<b>231</b>	<b>1056</b>	<b>8.1</b>
<b>Johnson, Shannon</b>	<b>GP</b>	<b>GS</b>	<b>Min</b>	<b>Avg</b>	<b>FG</b>	<b>FGA</b>	<b>Pct</b>	<b>3FG</b>	<b>FGA</b>	<b>Pct</b>	<b>FT</b>	<b>FTA</b>	<b>Pct</b>	<b>Off</b>	<b>Def</b>	<b>Tot</b>	<b>Avg</b>	<b>PF</b>	<b>FO</b>	<b>A</b>	<b>TO</b>	<b>Blk</b>	<b>Stl</b>	<b>Pts</b>	<b>Avg</b>
1992-93	27	27	715	26.5	89	212	.420	18	50	.360	63	87	.724	30	68	98	3.6	81	3	83	131	4	65	259	9.6
1993-94	27	27	834	30.9	231	506	.457	44	111	.396	128	186	.688	65	95	160	5.9	95	1	133	117	17	64	634	23.5
1994-95	27	27	973	36.0	214	497	.431	64	182	.352	154	227	.678	62	110	172	6.4	91	4	138	99	18	57	646	23.9
1995-96	28	27	973	34.8	238	544	.438	82	202	.406	133	179	.743	44	123	167	6.0	86	1	113	104	20	74	691	24.7
<b>Career</b>	<b>109</b>	<b>108</b>	<b>3495</b>	<b>32.1</b>	<b>772</b>	<b>1759</b>	<b>.4389</b>	<b>208</b>	<b>545</b>	<b>.382</b>	<b>478</b>	<b>679</b>	<b>.704</b>	<b>201</b>	<b>396</b>	<b>597</b>	<b>5.5</b>	<b>353</b>	<b>9</b>	<b>467</b>	<b>451</b>	<b>59</b>	<b>260</b>	<b>2230</b>	<b>20.5</b>
<b>Jones, Cissie</b>	<b>GP</b>	<b>GS</b>	<b>Min</b>	<b>Avg</b>	<b>FG</b>	<b>FGA</b>	<b>Pct</b>	<b>3FG</b>	<b>FGA</b>	<b>Pct</b>	<b>FT</b>	<b>FTA</b>	<b>Pct</b>	<b>Off</b>	<b>Def</b>	<b>Tot</b>	<b>Avg</b>	<b>PF</b>	<b>FO</b>	<b>A</b>	<b>TO</b>	<b>Blk</b>	<b>Stl</b>	<b>Pts</b>	<b>Avg</b>
1974-75	30				94	233	.403				19	41	.463			189	6.3	80						207	6.9
<b>Career</b>	<b>30</b>				<b>94</b>	<b>233</b>	<b>.403</b>				<b>19</b>	<b>41</b>	<b>.463</b>			<b>189</b>	<b>6.3</b>	<b>80</b>						<b>207</b>	<b>6.9</b>
<b>Jones, Ebony</b>	<b>GP</b>	<b>GS</b>	<b>Min</b>	<b>Avg</b>	<b>FG</b>	<b>FGA</b>	<b>Pct</b>	<b>3FG</b>	<b>FGA</b>	<b>Pct</b>	<b>FT</b>	<b>FTA</b>	<b>Pct</b>	<b>Off</b>	<b>Def</b>	<b>Tot</b>	<b>Avg</b>	<b>PF</b>	<b>FO</b>	<b>A</b>	<b>TO</b>	<b>Blk</b>	<b>Stl</b>	<b>Pts</b>	<b>Avg</b>
2004-05	1	0	2	2.0	1	1	1.000	0	0	—	0	0	—	0	1	1	1.0	1	0						

# Gamecock Basketball

Kelly, Cindy	GP	GS	Min	Avg	FG	FGA	Pct	3FG	FGA	Pct	FT	FTA	Pct	Off	Def	Tot	Avg	PF	FO	A	TO	Blk	Stl	Pts	Avg
1992-93	17	0	154	9.1	8	16	.500	0	0	—	7	16	.438	14	28	42	2.5	11	0	1	2	2	6	23	1.4
1993-94	26	2	409	15.7	56	122	.459	6	22	.273	27	40	.675	34	72	106	4.1	51	0	2	13	20	8	145	5.6
1994-95	27	27	687	25.4	114	232	.491	9	34	.265	54	78	.692	62	73	135	5.0	75	2	12	40	7	9	291	10.8
1995-96	28	28	704	25.1	73	180	.406	9	38	.237	33	49	.673	74	80	154	5.5	60	0	10	35	6	9	188	6.7
<b>Career</b>	<b>98</b>	<b>57</b>	<b>1954</b>	<b>20.0</b>	<b>251</b>	<b>550</b>	<b>.456</b>	<b>24</b>	<b>94</b>	<b>.255</b>	<b>121</b>	<b>183</b>	<b>.661</b>	<b>184</b>	<b>253</b>	<b>437</b>	<b>4.5</b>	<b>197</b>	<b>2</b>	<b>25</b>	<b>90</b>	<b>35</b>	<b>32</b>	<b>647</b>	<b>6.6</b>

Kennedy, Samone	GP	GS	Min	Avg	FG	FGA	Pct	3FG	FGA	Pct	FT	FTA	Pct	Off	Def	Tot	Avg	PF	FO	A	TO	Blk	Stl	Pts	Avg
2007-08	31	6	583	18.8	41	115	.357	0	8	.000	33	50	.660	14	44	58	1.9	35	0	106	81	0	42	115	3.7
2008-09	28	20	680	24.3	55	147	.374	9	39	.231	27	44	.614	5	39	44	1.6	47	0	68	73	2	34	146	5.2
2009-10	29	27	810	27.9	56	149	.376	14	49	.286	20	35	.571	12	66	78	2.7	49	0	68	49	2	34	146	5.0
<b>Career</b>	<b>88</b>	<b>53</b>	<b>2073</b>	<b>23.6</b>	<b>152</b>	<b>411</b>	<b>.370</b>	<b>23</b>	<b>96</b>	<b>.240</b>	<b>80</b>	<b>129</b>	<b>.620</b>	<b>31</b>	<b>149</b>	<b>180</b>	<b>2.0</b>	<b>131</b>	<b>0</b>	<b>242</b>	<b>203</b>	<b>4</b>	<b>110</b>	<b>407</b>	<b>4.6</b>

Kepler, Lynette	GP	GS	Min	Avg	FG	FGA	Pct	3FG	FGA	Pct	FT	FTA	Pct	Off	Def	Tot	Avg	PF	FO	A	TO	Blk	Stl	Pts	Avg
1996-97	21	0	158	7.5	7	30	.233	0	0	—	3	10	.300	8	18	26	1.2	19	0	2	17	5	6	17	0.8
<b>Career</b>	<b>21</b>	<b>0</b>	<b>158</b>	<b>7.5</b>	<b>7</b>	<b>30</b>	<b>.233</b>	<b>0</b>	<b>0</b>	<b>—</b>	<b>3</b>	<b>10</b>	<b>.300</b>	<b>8</b>	<b>18</b>	<b>26</b>	<b>1.2</b>	<b>19</b>	<b>0</b>	<b>2</b>	<b>17</b>	<b>5</b>	<b>6</b>	<b>17</b>	<b>0.8</b>

Kerr, Nona	GP	GS	Min	Avg	FG	FGA	Pct	3FG	FGA	Pct	FT	FTA	Pct	Off	Def	Tot	Avg	PF	FO	A	TO	Blk	Stl	Pts	Avg
1974-75	7				0	6	.000				2	8	.250			2	0.3	2						2	0.3
<b>Career</b>	<b>7</b>				<b>0</b>	<b>6</b>	<b>.000</b>				<b>2</b>	<b>8</b>	<b>.250</b>			<b>2</b>	<b>0.3</b>	<b>2</b>						<b>2</b>	<b>0.4</b>

Key, Casie	GP	GS	Min	Avg	FG	FGA	Pct	3FG	FGA	Pct	FT	FTA	Pct	Off	Def	Tot	Avg	PF	FO	A	TO	Blk	Stl	Pts	Avg
1996-97	17	0	91	5.4	9	27	.333	0	0	—	3	14	0.214	12	25	37	2.2	9	0	4	6	7	5	21	1.2
1997-98	15	0	47	3.1	9	21	.429	0	0	—	1	5	.200	7	8	15	1.0	14	1	0	10	1	1	19	1.3
1998-99	20	0	123	6.2	17	39	.436	0	0	—	3	8	.375	15	22	37	1.9	19	1	0	15	0	7	37	1.9
1999-2000	14	1	55	3.9	3	12	.250	0	0	—	3	5	.600	3	8	11	0.8	6	0	3	6	0	0	9	0.6
<b>Career</b>	<b>66</b>	<b>1</b>	<b>316</b>	<b>4.8</b>	<b>38</b>	<b>99</b>	<b>.384</b>	<b>0</b>	<b>0</b>	<b>—</b>	<b>10</b>	<b>32</b>	<b>.313</b>	<b>37</b>	<b>63</b>	<b>100</b>	<b>1.5</b>	<b>48</b>	<b>2</b>	<b>7</b>	<b>37</b>	<b>8</b>	<b>13</b>	<b>86</b>	<b>1.4</b>

Kulcsar, Larissa	GP	GS	Min	Avg	FG	FGA	Pct	3FG	FGA	Pct	FT	FTA	Pct	Off	Def	Tot	Avg	PF	FO	A	TO	Blk	Stl	Pts	Avg
2003-04	28	3	522	18.6	51	101	.505	5	14	.357	16	44	.364	36	40	76	2.7	74	3	25	33	1	11	123	4.4
2004-05	26	4	277	10.7	32	75	.427	0	1	.000	15	35	.429	20	31	51	2.0	38	1	14	33	4	9	79	3.0
2005-06	21	0	196	9.3	28	48	.583	0	0	—	15	33	.455	14	21	35	1.7	13	0	11	16	4	11	71	3.4
2006-07	18	2	121	6.7	11	20	.550	0	0	—	12	19	.632	6	26	32	1.8	11	0	6	14	2	7	34	1.9
<b>Career</b>	<b>93</b>	<b>9</b>	<b>1116</b>	<b>12.0</b>	<b>122</b>	<b>244</b>	<b>.500</b>	<b>5</b>	<b>15</b>	<b>.333</b>	<b>58</b>	<b>131</b>	<b>.443</b>	<b>76</b>	<b>118</b>	<b>194</b>	<b>2.1</b>	<b>136</b>	<b>4</b>	<b>56</b>	<b>96</b>	<b>11</b>	<b>38</b>	<b>307</b>	<b>3.3</b>

Lee, Rachell	GP	GS	Min	Avg	FG	FGA	Pct	3FG	FGA	Pct	FT	FTA	Pct	Off	Def	Tot	Avg	PF	FO	A	TO	Blk	Stl	Pts	Avg
1996-97	24	10	447	18.6	46	110	.418	0	0	—	23	45	.511	36	57	93	3.9	75	3	7	28	23	17	115	4.8
1997-98	25	1	195	7.8	26	59	.441	0	0	—	26	40	.650	15	17	32	1.3	38	0	1	15	8	7	78	3.1
<b>Career</b>	<b>49</b>	<b>11</b>	<b>642</b>	<b>13.1</b>	<b>72</b>	<b>169</b>	<b>.426</b>	<b>0</b>	<b>0</b>	<b>—</b>	<b>49</b>	<b>85</b>	<b>.576</b>	<b>51</b>	<b>74</b>	<b>125</b>	<b>2.6</b>	<b>113</b>	<b>3</b>	<b>8</b>	<b>43</b>	<b>31</b>	<b>24</b>	<b>193</b>	<b>3.9</b>

Lester, Annie	GP	GS	Min	Avg	FG	FGA	Pct	3FG	FGA	Pct	FT	FTA	Pct	Off	Def	Tot	Avg	PF	FO	A	TO	Blk	Stl	Pts	Avg
1996-97	27	18	623	23.1	103	222	.464	0	0	—	36	50	.720	65	115	180	6.7	68	2	6	23	12	43	242	9.0
1997-98	28	28	862	30.8	190	424	.448	0	1	.000	115	148	.777	108	139	247	8.8	103	8	21	46	1	76	495	17.7
1998-99	27	27	797	29.5	156	346	.451	5	31	.161	80	115	.696	100	113	213	7.9	100	9	21	57	5	53	397	14.7
1999-2000	28	23	728	26	126	258	.488	0	3	.000	102	142	.718	75	70	145	5.2	73	4	27	50	1	43	354	12.6
<b>Career</b>	<b>110</b>	<b>96</b>	<b>3010</b>	<b>27.4</b>	<b>575</b>	<b>1250</b>	<b>.460</b>	<b>5</b>	<b>35</b>	<b>.143</b>	<b>333</b>	<b>455</b>	<b>.732</b>	<b>348</b>	<b>437</b>	<b>785</b>	<b>7.1</b>	<b>344</b>	<b>23</b>	<b>75</b>	<b>176</b>	<b>19</b>	<b>215</b>	<b>1488</b>	<b>13.5</b>

Lewis, Elin	GP	GS	Min	Avg	FG	FGA	Pct	3FG	FGA	Pct	FT	FTA	Pct	Off	Def	Tot	Avg	PF	FO	A	TO	Blk	Stl	Pts	Avg
1997-98	2	0	7	3.5	0	1	.000	0	1	.000	0	0	—	0	0	0	0.0	0	0	1	1	0	0	0	0.0
<b>Career</b>	<b>2</b>	<b>0</b>	<b>7</b>	<b>3.5</b>	<b>0</b>	<b>1</b>	<b>.000</b>	<b>0</b>	<b>1</b>	<b>.000</b>	<b>0</b>	<b>0</b>	<b>—</b>	<b>0</b>	<b>0</b>	<b>0</b>	<b>0.0</b>	<b>0</b>	<b>0</b>	<b>1</b>	<b>1</b>	<b>0</b>	<b>0</b>	<b>0</b>	<b>0.0</b>

Lorello, MaryJo	GP	GS	Min	Avg	FG	FGA	Pct	3FG	FGA	Pct	FT	FTA	Pct	Off	Def	Tot	Avg	PF	FO	A	TO	Blk	Stl	Pts	Avg
1977-78	10	0			3	9	.333				4	6	.667			9	0.9	3	0	4	5	0	0	10	1.0
<b>Career</b>	<b>10</b>	<b>0</b>			<b>3</b>	<b>9</b>	<b>.333</b>				<b>4</b>	<b>6</b>	<b>.667</b>			<b>9</b>	<b>0.9</b>	<b>3</b>	<b>0</b>	<b>4</b>	<b>5</b>	<b>0</b>	<b>0</b>	<b>10</b>	<b>1.0</b>

Lynch, Gwen	GP	GS	Min	Avg	FG	FGA	Pct	3FG	FGA	Pct	FT	FTA	Pct	Off	Def	Tot	Avg	PF	FO	A	TO	Blk	Stl	Pts	Avg
1982-83	23	9	340	14.8	71	154	.461				12	16	.750			46	2.0	21	0	20	20	1	16	154	6.7
1983-84	30	21	747	24.9	91	194	.469				12	16	.750			58	1.9	61	1	60	35	2	34	194	6.5
1984-85	28	0	392	14.0	42	86	.488				15	19	.789			45	1.6	36	1	39	23	1	20	99	3.5
<b>Career</b>	<b>81</b>	<b>30</b>	<b>1479</b>	<b>18.3</b>	<b>204</b>	<b>434</b>	<b>.470</b>				<b>39</b>	<b>51</b>	<b>.765</b>			<b>149</b>	<b>1.8</b>	<b>118</b>	<b>2</b>	<b>119</b>	<b>78</b>	<b>4</b>	<b>70</b>	<b>447</b>	<b>5.5</b>

Malichi, Lisa	GP	GS	Min	Avg	FG	FGA
---------------	----	----	-----	-----	----	-----

# Gamecock Basketball

McAlister, Amy	GP	GS	Min	Avg	FG	FGA	Pct	3FG	FGA	Pct	FT	FTA	Pct	Off	Def	Tot	Avg	PF	FO	A	TO	Blk	Stl	Pts	Avg
1983-84	12	0	60	5.0	6	16	.375				6	10	.600			9	0.8	19	0	2	14	0	0	18	1.5
1985-86	19	0	108	5.7	14	34	.412				4	8	.500			18	0.9	20	0	9	11	0	4	32	1.7
<b>Career</b>	<b>31</b>	<b>0</b>	<b>168</b>	<b>5.4</b>	<b>20</b>	<b>50</b>	<b>.400</b>				<b>10</b>	<b>18</b>	<b>.556</b>			<b>27</b>	<b>0.9</b>	<b>39</b>	<b>0</b>	<b>11</b>	<b>25</b>	<b>0</b>	<b>4</b>	<b>50</b>	<b>1.6</b>
McAlister, Marsi	GP	GS	Min	Avg	FG	FGA	Pct	3FG	FGA	Pct	FT	FTA	Pct	Off	Def	Tot	Avg	PF	FO	A	TO	Blk	Stl	Pts	Avg
1981-82	30	3	483	16.1	56	126	.444				35	53	.660			73	2.4	35	0	60	76	3	29	147	4.9
1982-83	28	28	980	35.0	175	372	.470				63	89	.708			188	6.7	78	1	117	119	6	47	413	14.8
1983-84	29	29	940	32.4	152	345	.441				57	76	.750			158	5.4	92	3	128	109	5	49	361	12.4
1984-85	28	28	798	28.5	103	266	.387				33	47	.702			143	5.1	84	4	95	128	6	59	239	8.5
<b>Career</b>	<b>115</b>	<b>88</b>	<b>3201</b>	<b>27.8</b>	<b>486</b>	<b>1109</b>	<b>.438</b>				<b>188</b>	<b>265</b>	<b>.709</b>			<b>562</b>	<b>4.9</b>	<b>289</b>	<b>8</b>	<b>400</b>	<b>432</b>	<b>20</b>	<b>184</b>	<b>1160</b>	<b>10.1</b>
McCaughey, Maureen	GP	GS	Min	Avg	FG	FGA	Pct	3FG	FGA	Pct	FT	FTA	Pct	Off	Def	Tot	Avg	PF	FO	A	TO	Blk	Stl	Pts	Avg
1974-75	25				61	148	.412				15	20	.750			38	1.5	25						137	5.5
1975-76	14				43	95	.453				36	43	.837			43	3.1							122	8.7
1976-77	23				54	154	.351				18	27	.667			32	1.4	31	1	21		0	18	126	5.5
<b>Career</b>	<b>62</b>				<b>158</b>	<b>397</b>	<b>.398</b>				<b>69</b>	<b>90</b>	<b>.767</b>			<b>113</b>	<b>1.8</b>	<b>56</b>	<b>1</b>	<b>21</b>		<b>0</b>	<b>18</b>	<b>385</b>	<b>6.2</b>
McDaniel, Malinda	GP	GS	Min	Avg	FG	FGA	Pct	3FG	FGA	Pct	FT	FTA	Pct	Off	Def	Tot	Avg	PF	FO	A	TO	Blk	Stl	Pts	Avg
1992-93	25	2	242	9.7	22	44	.500	0	0	—	16	30	.533	29	34	63	2.5	19	0	1	20	2	11	60	2.4
1993-94	27	25	634	23.5	95	178	.534	0	0	—	35	76	.461	88	132	220	8.1	73	3	10	52	5	29	225	8.3
<b>Career</b>	<b>52</b>	<b>27</b>	<b>876</b>	<b>16.8</b>	<b>117</b>	<b>222</b>	<b>.527</b>	<b>0</b>	<b>0</b>	<b>—</b>	<b>51</b>	<b>106</b>	<b>.481</b>	<b>117</b>	<b>166</b>	<b>283</b>	<b>5.4</b>	<b>92</b>	<b>3</b>	<b>11</b>	<b>72</b>	<b>7</b>	<b>40</b>	<b>285</b>	<b>5.5</b>
McMillian, Treka	GP	GS	Min	Avg	FG	FGA	Pct	3FG	FGA	Pct	FT	FTA	Pct	Off	Def	Tot	Avg	PF	FO	A	TO	Blk	Stl	Pts	Avg
1988-89	10	0	72	7.2	4	14	.286	0	0	—	4	12	.333	8	17	25	2.5	9	0	3	2	1	2	12	1.2
1989-90	21	1	217	10.3	9	18	.500	0	0	—	16	25	.640	27	47	74	3.5	13	0	3	12	0	4	34	1.6
1990-91	31	30	749	24.2	30	71	.423	0	1	.000	27	59	.458	98	105	203	6.5	56	0	11	28	5	20	87	2.8
1991-92	27	25	668	24.7	19	49	.388	0	0	—	19	39	.487	70	92	162	6.0	70	2	13	25	3	25	57	2.1
<b>Career</b>	<b>89</b>	<b>56</b>	<b>1706</b>	<b>19.2</b>	<b>62</b>	<b>152</b>	<b>.4078</b>	<b>0</b>	<b>1</b>	<b>.000</b>	<b>66</b>	<b>135</b>	<b>.489</b>	<b>203</b>	<b>261</b>	<b>464</b>	<b>5.2</b>	<b>148</b>	<b>2</b>	<b>30</b>	<b>67</b>	<b>9</b>	<b>51</b>	<b>190</b>	<b>2.1</b>
Miars, Nikki	GP	GS	Min	Avg	FG	FGA	Pct	3FG	FGA	Pct	FT	FTA	Pct	Off	Def	Tot	Avg	PF	FO	A	TO	Blk	Stl	Pts	Avg
1995-96	26	19	714	27.5	89	217	.410	18	53	.340	46	67	.687	31	58	89	3.4	42	0	45	52	6	29	242	9.3
1996-97	27	27	956	35.4	125	358	.349	30	102	.294	124	152	.816	24	90	114	4.2	48	1	86	122	1	54	404	15.0
1997-98	28	28	1072	38.3	107	284	.377	33	105	.314	105	145	.724	17	66	83	3.0	66	2	139	135	3	63	352	12.6
1998-99	27	26	969	35.9	75	233	.322	33	105	.314	82	110	.745	20	63	83	3.1	66	2	116	98	2	65	265	9.8
<b>Career</b>	<b>108</b>	<b>100</b>	<b>3711</b>	<b>34.4</b>	<b>396</b>	<b>1092</b>	<b>.363</b>	<b>114</b>	<b>365</b>	<b>.312</b>	<b>357</b>	<b>474</b>	<b>.753</b>	<b>92</b>	<b>277</b>	<b>369</b>	<b>3.4</b>	<b>222</b>	<b>5</b>	<b>386</b>	<b>407</b>	<b>12</b>	<b>211</b>	<b>1263</b>	<b>11.7</b>
Middleton, Karen	GP	GS	Min	Avg	FG	FGA	Pct	3FG	FGA	Pct	FT	FTA	Pct	Off	Def	Tot	Avg	PF	FO	A	TO	Blk	Stl	Pts	Avg
1987-88	34	27	930	27.4	157	370	.424	75	173	.434	19	27	.704	23	57	80	2.4	39	0	92	49	2	25	408	12.0
1988-89	30	3	810	27.0	131	283	.463	51	112	.455	12	19	.632	18	51	69	2.3	33	0	90	53	6	32	325	10.8
1989-90	33	33	1139	34.5	163	327	.498	76	162	.469	35	49	.714	36	112	148	4.5	63	2	105	70	2	42	437	13.2
1990-91	31	31	1134	36.6	187	437	.428	115	265	.434	55	67	.821	50	97	147	4.7	56	0	122	85	1	52	544	17.5
<b>Career</b>	<b>128</b>	<b>94</b>	<b>4013</b>	<b>31.4</b>	<b>638</b>	<b>1417</b>	<b>.450</b>	<b>317</b>	<b>712</b>	<b>.445</b>	<b>121</b>	<b>162</b>	<b>.747</b>	<b>127</b>	<b>317</b>	<b>444</b>	<b>3.5</b>	<b>191</b>	<b>2</b>	<b>409</b>	<b>257</b>	<b>11</b>	<b>151</b>	<b>1714</b>	<b>13.4</b>
Morrone, Kelly	GP	GS	Min	Avg	FG	FGA	Pct	3FG	FGA	Pct	FT	FTA	Pct	Off	Def	Tot	Avg	PF	FO	A	TO	Blk	Stl	Pts	Avg
1999-2000	27	9	691	25.6	64	186	.344	50	135	.370	10	15	.667	11	47	58	2.1	39	0	78	75	4	21	188	7.0
2001-02	30	4	646	21.5	60	166	.361	45	127	.354	15	29	.517	16	45	61	2.0	29	0	63	57	1	27	180	6.0
2002-03	31	31	1075	34.7	90	250	.360	62	189	.328	41	48	.854	21	44	66	2.1	48	1	116	89	2	39	283	9.1
2003-04	28	28	986	35.2	104	257	.405	81	199	.407	38	47	.809	30	70	100	3.6	47	1	82	75	2	51	327	11.7
<b>Career</b>	<b>116</b>	<b>72</b>	<b>3398</b>	<b>29.3</b>	<b>318</b>	<b>859</b>	<b>.370</b>	<b>238</b>	<b>650</b>	<b>.366</b>	<b>104</b>	<b>139</b>	<b>.748</b>	<b>78</b>	<b>206</b>	<b>285</b>	<b>2.5</b>	<b>163</b>	<b>2</b>	<b>339</b>	<b>296</b>	<b>9</b>	<b>138</b>	<b>978</b>	<b>8.4</b>
Moss, Wendy	GP	GS	Min	Avg	FG	FGA	Pct	3FG	FGA	Pct	FT	FTA	Pct	Off	Def	Tot	Avg	PF	FO	A	TO	Blk	Stl	Pts	Avg
1990-91	12	0	79	6.6	9	23	.391	3	9	.333	4	5	.800	5	8	13	1.1	5	0	6	1	1	3	25	2.1
1991-92	28	3	362	12.9	36	97	.371	12	38	.316	9	13	.692	13	24	37	1.3	12	0	23	35	2	12	93	3.3
1992-93	8	0	62	7.8	8	14	.571	2	4	.500	4	5	.800	5	3	8	1.0	0	0	2	3	0	5	22	2.8
1993-94	17	0	78	4.6	9	20	.450	4	13	.308	1	1	1.000	8	12	20	1.2	7	0	8	7	1	5	23	1.4
<b>Career</b>	<b>65</b>	<b>3</b>	<b>581</b>	<b>8.9</b>	<b>62</b>	<b>154</b>	<b>.403</b>	<b>21</b>	<b>64</b>	<b>.328</b>	<b>18</b>	<b>24</b>	<b>.750</b>	<b>31</b>	<b>47</b>	<b>78</b>	<b>1.2</b>	<b>24</b>	<b>0</b>	<b>39</b>	<b>46</b>	<b>4</b>	<b>25</b>	<b>163</b>	<b>2.5</b>
Murray, Michelle	GP	GS	Min	Avg	FG	FGA	Pct	3FG	FGA	Pct	FT	FTA	Pct	Off	Def	Tot	Avg	PF	FO	A	TO	Blk	Stl	Pts	Avg
1989-90	14	0	90	6.4	9	24	.375	0	0	—	4	12	.333	15	15	30	2.1	19	0	1	1	3	1	22	1.6
1990-91	31	0	599	19.3	56	145	.386	0	0	—	28	70	.400	71	130	201	6.5	57	0	4	37	53	4	140	4.5
1991-92	28	3	555	19.8	50	124	.403	0	0	—	30	66	.455	84	112	196	7.0	56	0	5	31	49	22	130	4.6

# Gamecock Basketball

	GP	GS	Min	Avg	FG	FGA	Pct	3FG	FGA	Pct	FT	FTA	Pct	Off	Def	Tot	Avg	PF	FO	A	TO	Blk	Stl	Pts	Avg	
<b>Najarian, Renee</b>																										
1983-84	27	11	721	26.7	84	164	.512				63	97	.649			168	6.2	83	4	28	53	10	20	231	8.6	
1984-85	28	25	963	34.4	125	245	.510				69	102	.676			213	7.6	80	2	25	43	16	30	319	11.4	
<b>Career</b>	<b>55</b>	<b>36</b>	<b>1684</b>	<b>30.6</b>	<b>209</b>	<b>409</b>	<b>.511</b>				<b>132</b>	<b>199</b>	<b>.663</b>			<b>381</b>	<b>6.9</b>	<b>163</b>	<b>6</b>	<b>53</b>	<b>96</b>	<b>26</b>	<b>50</b>	<b>550</b>	<b>10.0</b>	
<b>Nance, Mona</b>																										
1981-82	8	0	7	0.9	1	3	.333				1	2	.500			5	0.6	8	0	1	4	0	1	3	0.4	
<b>Career</b>	<b>8</b>	<b>0</b>	<b>7</b>	<b>0.9</b>	<b>1</b>	<b>3</b>	<b>.333</b>				<b>1</b>	<b>2</b>	<b>.500</b>			<b>5</b>	<b>0.6</b>	<b>8</b>	<b>0</b>	<b>1</b>	<b>4</b>	<b>0</b>	<b>1</b>	<b>3</b>	<b>0.4</b>	
<b>Nanney, Denise</b>																										
1974-75	30				220	492	.447				87	123	.707			361	12.0	90						527	17.6	
1975-76	22				164	340	.482				63	94	.670			267	12.1							391	17.8	
1976-77	26				217	527	.412				36	69	.522			249	9.4	86	3	26		6	45	470	18.1	
<b>Career</b>	<b>78</b>				<b>601</b>	<b>1359</b>	<b>.442</b>				<b>186</b>	<b>286</b>	<b>.650</b>			<b>877</b>	<b>11.2</b>	<b>176</b>	<b>3</b>	<b>26</b>		<b>6</b>	<b>45</b>	<b>1388</b>	<b>17.8</b>	
<b>Newton, Courtney</b>																										
2007-08	5	4	97	19.4	8	20	.400	4	12	.333	4	4	1.000	0	4	4	0.8	8	0	15	11	0	4	24	4.8	
2008-09	22	8	365	16.6	19	71	.268	11	48	.229	15	20	.750	16	44	60	2.7	34	0	12	19	3	20	64	2.9	
2009-10	3	0	30	10.0	1	4	.250	1	2	.500	0	1	.000	1	2	3	1.0	3	0	0	2	0	1	3	1.0	
<b>Career</b>	<b>30</b>	<b>12</b>	<b>492</b>	<b>16.4</b>	<b>28</b>	<b>95</b>	<b>.295</b>	<b>16</b>	<b>62</b>	<b>.258</b>	<b>19</b>	<b>25</b>	<b>.760</b>	<b>17</b>	<b>50</b>	<b>67</b>	<b>2.2</b>	<b>45</b>	<b>0</b>	<b>27</b>	<b>32</b>	<b>3</b>	<b>25</b>	<b>91</b>	<b>3.0</b>	
<b>Oxley, Jaima</b>																										
1977-78	32	10			101	207	.488				23	32	.719			78	2.4	45	0	42	68	3	16	225	7.0	
<b>Career</b>	<b>32</b>	<b>10</b>			<b>101</b>	<b>207</b>	<b>.488</b>				<b>23</b>	<b>32</b>	<b>.488</b>			<b>78</b>	<b>2.4</b>	<b>45</b>	<b>0</b>	<b>42</b>	<b>68</b>	<b>3</b>	<b>16</b>	<b>225</b>	<b>7.0</b>	
<b>Pace, C.J.</b>																										
2007-08	16	2	221	13.8	23	59	.390	4	19	0.211	5	10	.500	18	20	38	2.4	27	0	7	22	3	12	55	3.4	
2008-09	27	24	789	29.2	69	235	.294	29	108	.269	37	48	.771	56	102	158	5.9	69	0	28	55	11	18	204	7.6	
<b>Career</b>	<b>43</b>	<b>26</b>	<b>1010</b>	<b>23.5</b>	<b>92</b>	<b>294</b>	<b>.313</b>	<b>33</b>	<b>127</b>	<b>.260</b>	<b>42</b>	<b>58</b>	<b>.724</b>	<b>74</b>	<b>122</b>	<b>196</b>	<b>4.6</b>	<b>96</b>	<b>0</b>	<b>35</b>	<b>77</b>	<b>14</b>	<b>30</b>	<b>259</b>	<b>6.0</b>	
<b>Pappas, Karen</b>																										
1974-75	19				6	27	.222				2	10	.200			28	1.5	12						14	0.7	
1975-76	3				2	11	.182				7	10	.700			2	0.7							11	3.7	
<b>Career</b>	<b>22</b>				<b>8</b>	<b>38</b>	<b>0.211</b>				<b>9</b>	<b>20</b>	<b>.450</b>			<b>30</b>	<b>1.4</b>	<b>12</b>						<b>25</b>	<b>1.1</b>	
<b>Parker, Becky</b>																										
1979-80	35				61	149	.409				51	70	.729			108	3.1	71	1	34	34	10	24	173	4.9	
1980-81	28	21	758	27.1	55	149	.369				32	51	.627			97	3.5	76	4	44	43	5	41	142	5.1	
1981-82	31	18	840	27.1	60	146	.411				34	67	.507			82	2.6	83	2	57	47	11	45	154	5.0	
1982-83	28	27	952	34.0	129	284	.454				54	77	.701			137	4.9	83	3	96	67	9	47	312	11.1	
<b>Career</b>	<b>122</b>	<b>66</b>	<b>2550</b>	<b>20.9</b>	<b>305</b>	<b>728</b>	<b>.4189</b>				<b>171</b>	<b>265</b>	<b>.645</b>			<b>424</b>	<b>3.5</b>	<b>313</b>	<b>10</b>	<b>231</b>	<b>191</b>	<b>35</b>	<b>157</b>	<b>781</b>	<b>6.4</b>	
<b>Parker, Martha</b>																										
1985-86	30	29	1119	37.3	108	224	.482				77	100	.770			141	4.7	78	0	162	95	5	77	293	9.8	
1986-87	30	30	1122	37.4	173	339	.510				120	160	.750			172	5.7	85	5	104	116	8	76	466	15.5	
1987-88	34	33	1172	34.5	202	359	.563	2	5	.400	157	231	.680	83	160	243	7.1	101	5	131	103	8	58	563	16.6	
1988-89	30	30	1043	34.8	143	255	.561	1	5	.200	119	150	.793	50	122	172	5.7	96	1	146	88	0	73	406	13.5	
<b>Career</b>	<b>124</b>	<b>122</b>	<b>4456</b>	<b>35.9</b>	<b>626</b>	<b>1177</b>	<b>.532</b>	<b>3</b>	<b>10</b>	<b>.300</b>	<b>473</b>	<b>641</b>	<b>.738</b>	<b>133</b>	<b>282</b>	<b>728</b>	<b>5.9</b>	<b>360</b>	<b>11</b>	<b>543</b>	<b>402</b>	<b>21</b>	<b>284</b>	<b>1728</b>	<b>13.9</b>	
<b>Parker, Tracey</b>																										
1987-88	2	0	3	1.5	0	2	.000	0	0	—	1	2	.500	1	0	1	0.5	2	0	0	1	0	0	1	0.5	
1988-89	4	0	16	4.0	3	4	.750	0	0	—	1	2	.500	0	0	0	0.0	1	0	2	1	0	1	7	1.8	
<b>Career</b>	<b>6</b>	<b>0</b>	<b>19</b>	<b>3.2</b>	<b>3</b>	<b>6</b>	<b>.500</b>	<b>0</b>	<b>0</b>	<b>—</b>	<b>2</b>	<b>4</b>	<b>.500</b>	<b>1</b>	<b>0</b>	<b>1</b>	<b>0.2</b>	<b>3</b>	<b>0</b>	<b>2</b>	<b>2</b>	<b>0</b>	<b>1</b>	<b>8</b>	<b>1.3</b>	
<b>Paskey, Ann</b>																										
1974-75	8				0	4	.000				0	1	.000			12	1.5	4						0	0.0	
<b>Career</b>	<b>8</b>				<b>0</b>	<b>4</b>	<b>.000</b>				<b>0</b>	<b>1</b>	<b>.000</b>			<b>12</b>	<b>1.5</b>	<b>4</b>						<b>0</b>	<b>0.0</b>	
<b>Paulk, Brenda</b>																										
1975-76	21				40	107	.374				7	10	.700			46	2.2			23				87	4.1	
1976-77	26				32	92	.348				16	20	.800			54	2.1	55	2	22		2	17	80	3.1	
<b>Career</b>	<b>47</b>				<b>72</b>	<b>199</b>	<b>.362</b>				<b>23</b>	<b>30</b>	<b>.767</b>			<b>100</b>	<b>2.1</b>	<b>55</b>	<b>2</b>	<b>45</b>	<b>0</b>	<b>2</b>	<b>17</b>	<b>167</b>	<b>3.6</b>	
<b>Payne, Jasmine</b>																										
2007-08	25	3	242	9.7	23	78	.295	0	0	—	19	25	.760	18	35	52	2.1	28	1	5	21	5	11	65	2.6	
<b>Career</b>	<b>25</b>	<b>3</b>	<b>242</b>	<b>9.7</b>	<b>23</b>	<b>78</b>	<b>.295</b>	<b>0</b>	<b>0</b>	<b>—</b>	<b>19</b>	<b>25</b>	<b>.760</b>	<b>18</b>	<b>35</b>	<b>52</b>	<b>2.1</b>	<b>28</b>	<b>1</b>	<b>5</b>	<b>21</b>	<b>5</b>	<b>11</b>	<b>65</b>	<b>2.6</b>	
<b>Penn, Jocelyn</b>																										
1998-99	27	13	685	25.4	130	247	.526	0	0	—	91	132	.689	81	94	175	6.5	84	1	41	62	2	79	351	13.0	
1999-2000	28	15	721	25.8	127	230	.552	0	1	.000	93	138	.674	70	101	171	6.1	75	1	6						

# Gamecock Basketball

Platte, Betsy	GP	GS	Min	Avg	FG	FGA	Pct	3FG	FGA	Pct	FT	FTA	Pct	Off	Def	Tot	Avg	PF	FO	A	TO	Blk	Stl	Pts	Avg
1976-77	23				12	37	.324				6	13	.462			26	1.1	31	1	2		3	4	30	1.3
1977-78	29	6			38	73	.521				2	2	1.000			53	1.8	55	2	19	27	6	11	78	2.7
<b>Career</b>	<b>52</b>	<b>6</b>			<b>50</b>	<b>110</b>	<b>.455</b>				<b>8</b>	<b>15</b>	<b>.533</b>			<b>79</b>	<b>1.5</b>	<b>86</b>	<b>3</b>	<b>21</b>	<b>27</b>	<b>9</b>	<b>15</b>	<b>108</b>	<b>2.1</b>

Plemons, Andrea	GP	GS	Min	Avg	FG	FGA	Pct	3FG	FGA	Pct	FT	FTA	Pct	Off	Def	Tot	Avg	PF	FO	A	TO	Blk	Stl	Pts	Avg
1999-2000	7	0	31	4.4	2	6	.333	0	1	.000	2	2	1.000	0	3	3	0.4	5	0	4	3	0	1	6	0.9
<b>Career</b>	<b>7</b>	<b>0</b>	<b>31</b>	<b>4.4</b>	<b>2</b>	<b>6</b>	<b>.333</b>	<b>0</b>	<b>1</b>	<b>.000</b>	<b>2</b>	<b>2</b>	<b>1.000</b>	<b>0</b>	<b>3</b>	<b>3</b>	<b>0.4</b>	<b>5</b>	<b>0</b>	<b>4</b>	<b>3</b>	<b>0</b>	<b>1</b>	<b>6</b>	<b>0.9</b>

Raab, Dawn	GP	GS	Min	Avg	FG	FGA	Pct	3FG	FGA	Pct	FT	FTA	Pct	Off	Def	Tot	Avg	PF	FO	A	TO	Blk	Stl	Pts	Avg
1984-85	12	0	66	5.5	4	9	.444				3	6	.500			9	0.8	7	0	5	18	0	3	11	0.9
1985-86	27	1	367	13.6	19	43	.442				16	27	.593			29	1.1	18	0	55	25	0	24	54	2.0
1986-87	30	23	732	24.4	42	114	.368				12	21	.571			48	1.6	50	0	103	74	1	27	96	3.2
1987-88	34	3	524	15.4	24	71	.338	9	28	.321	18	33	.545	3	32	35	1.0	41	0	56	69	1	22	75	2.2
<b>Career</b>	<b>103</b>	<b>27</b>	<b>1689</b>	<b>16.4</b>	<b>89</b>	<b>237</b>	<b>.376</b>	<b>9</b>	<b>28</b>	<b>.321</b>	<b>49</b>	<b>87</b>	<b>.563</b>	<b>3</b>	<b>32</b>	<b>121</b>	<b>1.2</b>	<b>116</b>	<b>0</b>	<b>219</b>	<b>186</b>	<b>2</b>	<b>76</b>	<b>236</b>	<b>2.3</b>

Ramsey, Audrey	GP	GS	Min	Avg	FG	FGA	Pct	3FG	FGA	Pct	FT	FTA	Pct	Off	Def	Tot	Avg	PF	FO	A	TO	Blk	Stl	Pts	Avg
1994-95	27	0	406	15	53	125	.424	13	44	.295	21	35	.600	41	42	83	3.1	36	0	9	20	3	8	140	5.2
1995-96	28	2	476	17	33	109	.303	6	22	.273	39	52	.750	54	69	123	4.4	29	0	13	15	2	11	111	4.0
1996-97	27	12	521	19.3	48	102	.471	0	1	.000	43	62	.694	55	79	134	5.0	34	0	11	25	2	14	139	5.1
1997-98	28	2	413	14.8	41	112	.366	1	3	.333	32	58	.552	30	40	70	2.5	31	0	13	25	3	11	115	4.1
<b>Career</b>	<b>110</b>	<b>16</b>	<b>1816</b>	<b>16.5</b>	<b>175</b>	<b>448</b>	<b>.391</b>	<b>20</b>	<b>70</b>	<b>.286</b>	<b>135</b>	<b>207</b>	<b>.652</b>	<b>180</b>	<b>230</b>	<b>410</b>	<b>3.7</b>	<b>130</b>	<b>0</b>	<b>46</b>	<b>85</b>	<b>10</b>	<b>44</b>	<b>505</b>	<b>4.6</b>

Randall, Jenny	GP	GS	Min	Avg	FG	FGA	Pct	3FG	FGA	Pct	FT	FTA	Pct	Off	Def	Tot	Avg	PF	FO	A	TO	Blk	Stl	Pts	Avg
1991-92	24	13	509	21.2	63	159	.396	19	50	.380	40	58	.690	32	51	83	3.5	62	2	38	57	10	16	185	7.7
1992-93	26	5	344	13.2	30	98	.306	13	46	.283	12	15	.800	14	42	56	2.2	28	0	17	33	1	8	85	3.3
1993-94	27	27	660	24.4	101	280	.361	40	122	.328	51	59	.864	40	72	112	4.1	92	5	27	50	7	22	293	10.9
1994-95	27	27	856	31.7	109	280	.389	32	101	.317	35	49	.714	64	102	166	6.1	91	5	40	60	8	35	285	10.6
<b>Career</b>	<b>104</b>	<b>72</b>	<b>2369</b>	<b>22.8</b>	<b>303</b>	<b>817</b>	<b>.371</b>	<b>104</b>	<b>319</b>	<b>.326</b>	<b>138</b>	<b>181</b>	<b>.762</b>	<b>150</b>	<b>267</b>	<b>417</b>	<b>4.0</b>	<b>273</b>	<b>12</b>	<b>122</b>	<b>200</b>	<b>26</b>	<b>81</b>	<b>848</b>	<b>8.2</b>

Rawl, Candi	GP	GS	Min	Avg	FG	FGA	Pct	3FG	FGA	Pct	FT	FTA	Pct	Off	Def	Tot	Avg	PF	FO	A	TO	Blk	Stl	Pts	Avg
1981-82	6	0	5	0.9	2	8	.250				4	8	.500			7	1.2	6	0	0	7	0	3	8	1.3
<b>Career</b>	<b>6</b>	<b>0</b>	<b>5</b>	<b>0.9</b>	<b>2</b>	<b>8</b>	<b>.250</b>				<b>4</b>	<b>8</b>	<b>.500</b>			<b>7</b>	<b>1.2</b>	<b>6</b>	<b>0</b>	<b>0</b>	<b>7</b>	<b>0</b>	<b>3</b>	<b>8</b>	<b>1.3</b>

Rawl, Cindy	GP	GS	Min	Avg	FG	FGA	Pct	3FG	FGA	Pct	FT	FTA	Pct	Off	Def	Tot	Avg	PF	FO	A	TO	Blk	Stl	Pts	Avg
1979-80	18				4	15	.267				14	18	.778			22	1.2	17	0	10	12	2	3	22	1.2
1981-82	6	0	6	1.0	3	10	.300				4	9	.444			4	0.7	1	0	2	7	0	2	10	1.7
<b>Career</b>	<b>24</b>	<b>0</b>	<b>6</b>	<b>1.0</b>	<b>7</b>	<b>25</b>	<b>.280</b>				<b>18</b>	<b>27</b>	<b>.667</b>			<b>26</b>	<b>1.1</b>	<b>18</b>	<b>0</b>	<b>12</b>	<b>19</b>	<b>2</b>	<b>5</b>	<b>32</b>	<b>1.3</b>

Redd, Vania	GP	GS	Min	Avg	FG	FGA	Pct	3FG	FGA	Pct	FT	FTA	Pct	Off	Def	Tot	Avg	PF	FO	A	TO	Blk	Stl	Pts	Avg
2001-02	10	0	54	5.4	4	12	.333	0	0	—	6	6	1.000	5	3	8	0.8	5	0	4	2	0	4	14	1.4
2002-03	11	0	113	10.3	6	25	.240	0	5	.000	0	1	1.000	10	4	14	1.3	11	0	8	10	0	5	12	1.1
<b>Career</b>	<b>21</b>	<b>0</b>	<b>167</b>	<b>8.0</b>	<b>10</b>	<b>37</b>	<b>.270</b>	<b>0</b>	<b>5</b>	<b>.000</b>	<b>6</b>	<b>7</b>	<b>.857</b>	<b>15</b>	<b>7</b>	<b>22</b>	<b>1.0</b>	<b>16</b>	<b>0</b>	<b>12</b>	<b>12</b>	<b>0</b>	<b>9</b>	<b>26</b>	<b>1.2</b>

Reese, Tonisha	GP	GS	Min	Avg	FG	FGA	Pct	3FG	FGA	Pct	FT	FTA	Pct	Off	Def	Tot	Avg	PF	FO	A	TO	Blk	Stl	Pts	Avg
2001-02	9	0	37	4.1	6	22	.273	1	12	.083	3	6	.500	2	4	6	0.7	2	0	4	5	0	0	16	1.8
2002-03	22	0	138	6.3	22	71	.310	12	43	.279	4	6	.667	6	13	19	0.9	12	0	6	15	0	5	60	2.7
<b>Career</b>	<b>31</b>	<b>0</b>	<b>175</b>	<b>5.6</b>	<b>28</b>	<b>93</b>	<b>.301</b>	<b>13</b>	<b>55</b>	<b>.236</b>	<b>7</b>	<b>12</b>	<b>.583</b>	<b>8</b>	<b>17</b>	<b>25</b>	<b>0.8</b>	<b>14</b>	<b>0</b>	<b>10</b>	<b>20</b>	<b>0</b>	<b>5</b>	<b>76</b>	<b>2.5</b>

Reeves, Pam	GP	GS	Min	Avg	FG	FGA	Pct	3FG	FGA	Pct	FT	FTA	Pct	Off	Def	Tot	Avg	PF	FO	A	TO	Blk	Stl	Pts	Avg
1980-81	29	5	496	17.1	51	105	.486				9	23	.391			90	3.2	53	1	48	34	7	22	239	9.9
1981-82	7	0	38	5.4	0	7	.000				4	4	1.000			8	1.1	6	0	0	4	0	1	4	0.6
<b>Career</b>	<b>36</b>	<b>5</b>	<b>534</b>	<b>14.8</b>	<b>51</b>	<b>112</b>	<b>.455</b>				<b>13</b>	<b>27</b>	<b>.481</b>			<b>98</b>	<b>2.7</b>	<b>59</b>	<b>1</b>	<b>48</b>	<b>38</b>	<b>7</b>	<b>23</b>	<b>243</b>	<b>6.8</b>

Rivers, Sharon	GP	GS	Min	Avg	FG	FGA	Pct	3FG	FGA	Pct	FT	FTA	Pct	Off	Def	Tot	Avg	PF	FO	A	TO	Blk	Stl	Pts	Avg
1979-80	34				70	156	.449				9	12	.750			36	1.1	49	2	59	47	2	29	149	4.4
1980-81	30	24	810	27.0	98	213	.460				27	36	.750			55	1.8	69	3	120	88	1	49	223	7.4
1981-82	31	30	1042	33.6	110	227	.485				29	39	.744			82	2.6	90	4	190	152	0	73	249	8.0
1982-83	27	24	794	29.4	85	172	.494				44	57	.772			69	2.6	83	4	143	0	4	61	214	7.9
<b>Career</b>	<b>122</b>	<b>78</b>	<b>2646</b>	<b>21.7</b>	<b>363</b>	<b>768</b>	<b>.473</b>				<b>109</b>	<b>144</b>	<b>.757</b>			<b>242</b>	<b>2.0</b>	<b>291</b>	<b>13</b>	<b>512</b>	<b>287</b>	<b>7</b>	<b>212</b>	<b>835</b>	<b>6.8</b>

Rozzak, Kasia	GP	GS	Min	Avg	FG	FGA	Pct	3FG	FGA	Pct	FT	FTA	Pct	Off	Def	Tot	Avg	PF	FO	A	TO	Blk	Stl	Pts	Avg
2002-0																									

# Gamecock Basketball

Player	GP	GS	Min	Avg	FG	FGA	Pct	3FG	FGA	Pct	FT	FTA	Pct	Off	Def	Tot	Avg	PF	FO	A	TO	Blk	Stl	Pts	Avg	
<b>Scott, Betsy</b>																										
1974-75	14				15	36	.417				12	16	.750			48	3.4	23							42	3.0
1975-76	9				15	33	.455				3	5	.600			21	2.3								33	3.7
1976-77	26				101	246	.411				47	68	.691			174	6.7	54	1	1		7	11	249	9.6	
1977-78	33	26			129	307	.420				36	66	.545			242	7.3	65	0	23	56	3	27	294	8.9	
<b>Career</b>	<b>82</b>	<b>26</b>			<b>260</b>	<b>622</b>	<b>.418</b>				<b>98</b>	<b>155</b>	<b>.632</b>			<b>485</b>	<b>5.9</b>	<b>142</b>	<b>1</b>	<b>24</b>	<b>56</b>	<b>10</b>	<b>38</b>	<b>618</b>	<b>7.5</b>	
<b>Segres, Shannon</b>																										
1998-99	27	15	534	19.8	73	185	.395	2	11	.182	70	93	.753	43	56	99	3.7	77	1	18	55	4	26	218	8.1	
1999-2000	28	18	570	20.4	90	200	.450	7	29	.241	51	64	.797	44	67	111	4.0	72	2	19	73	7	23	238	8.5	
2000-01	28	2	453	16.2	55	143	.385	8	21	.381	33	48	.688	46	81	127	4.5	61	1	6	42	3	14	151	5.4	
2001-02	30	6	292	9.7	25	66	.379	0	7	.000	23	37	.622	33	43	76	2.5	32	0	13	23	3	9	73	2.4	
<b>Career</b>	<b>113</b>	<b>41</b>	<b>1849</b>	<b>16.4</b>	<b>243</b>	<b>594</b>	<b>.409</b>	<b>17</b>	<b>68</b>	<b>.250</b>	<b>177</b>	<b>242</b>	<b>.731</b>	<b>166</b>	<b>247</b>	<b>413</b>	<b>3.7</b>	<b>242</b>	<b>4</b>	<b>56</b>	<b>193</b>	<b>17</b>	<b>72</b>	<b>680</b>	<b>6.0</b>	
<b>Shue, Sue</b>																										
1977-78	34	29			165	376	.439				22	30	.733			190	5.6	64	1	83	112	15	46	352	10.4	
<b>Career</b>	<b>34</b>	<b>29</b>			<b>165</b>	<b>376</b>	<b>.439</b>				<b>22</b>	<b>30</b>	<b>.733</b>			<b>190</b>	<b>5.6</b>	<b>64</b>	<b>1</b>	<b>83</b>	<b>112</b>	<b>15</b>	<b>46</b>	<b>352</b>	<b>10.4</b>	
<b>Simms, Lauren</b>																										
2003-04	28	27	668	23.9	101	247	.409	20	60	.333	39	75	.520	37	30	67	2.4	74	3	31	45	4	42	261	9.3	
2004-05	26	26	730	28.1	122	293	.416	18	78	.231	44	66	.667	47	52	99	3.8	59	1	43	63	3	32	306	11.8	
2005-06	29	20	655	22.6	93	227	.410	13	40	.325	14	20	.700	30	52	82	2.8	54	1	58	76	5	34	213	7.3	
2006-07	33	28	882	26.7	130	326	.399	15	64	.234	49	65	.754	36	91	127	3.8	58	0	94	79	4	51	324	9.8	
<b>Career</b>	<b>116</b>	<b>101</b>	<b>2935</b>	<b>25.3</b>	<b>446</b>	<b>1093</b>	<b>.408</b>	<b>66</b>	<b>242</b>	<b>.273</b>	<b>146</b>	<b>226</b>	<b>.646</b>	<b>150</b>	<b>225</b>	<b>375</b>	<b>3.2</b>	<b>245</b>	<b>5</b>	<b>226</b>	<b>263</b>	<b>16</b>	<b>159</b>	<b>1104</b>	<b>9.5</b>	
<b>Sliskovic, Iva</b>																										
2003-04	28	27	822	29.4	123	224	.549	1	2	.500	61	88	.693	59	141	200	7.1	95	6	45	96	26	26	308	11	
2004-05	29	23	651	22.4	74	162	.457	0	4	.000	45	65	.692	48	122	170	5.9	61	0	36	43	30	25	193	6.7	
2005-06	29	19	641	22.1	78	159	.491	0	0	—	75	106	.708	40	123	163	5.6	53	0	52	54	37	28	231	8.0	
2006-07	33	17	644	19.5	89	195	.456	0	1	.000	66	93	.710	50	105	155	4.7	56	0	50	55	21	31	244	7.4	
<b>Career</b>	<b>119</b>	<b>86</b>	<b>2758</b>	<b>23.2</b>	<b>364</b>	<b>740</b>	<b>.492</b>	<b>1</b>	<b>7</b>	<b>.143</b>	<b>247</b>	<b>352</b>	<b>.702</b>	<b>197</b>	<b>491</b>	<b>688</b>	<b>5.8</b>	<b>265</b>	<b>6</b>	<b>183</b>	<b>248</b>	<b>114</b>	<b>110</b>	<b>976</b>	<b>8.2</b>	
<b>Southers, Brantley</b>																										
1981-82	31	16	828	26.7	142	273	.520				48	66	.727			172	5.5	58	1	34	12	23	45	332	10.7	
1982-83	1	0	1	0.1	1	3	.333				0	0	—			2	2.0	1	0	0	1	0	0	2	2.0	
1983-84	30	30	1008	33.6	239	460	.520				73	88	.830			240	8.0	78	2	0	82	0	0	551	18.4	
1984-85	28	28	988	35.3	211	459	.460				60	78	.769			192	6.9	72	0	63	85	14	45	482	17.2	
1985-86	30	29	1062	35.4	266	573	.464				83	97	.856			256	8.5	83	1	99	93	12	63	615	20.5	
<b>Career</b>	<b>120</b>	<b>103</b>	<b>3887</b>	<b>32.4</b>	<b>859</b>	<b>1768</b>	<b>.486</b>				<b>264</b>	<b>329</b>	<b>.802</b>			<b>862</b>	<b>7.2</b>	<b>292</b>	<b>4</b>	<b>196</b>	<b>273</b>	<b>49</b>	<b>153</b>	<b>1982</b>	<b>16.5</b>	
<b>Spell, Tina</b>																										
1974-75	23				21	68	.309				10	21	.476			67	2.9	37						52	2.3	
<b>Career</b>	<b>23</b>				<b>21</b>	<b>68</b>	<b>.309</b>				<b>10</b>	<b>21</b>	<b>.476</b>			<b>67</b>	<b>2.9</b>	<b>37</b>						<b>52</b>	<b>2.3</b>	
<b>Stephens, Charenee</b>																										
2008-09	18	1	321	17.8	38	71	.535	0	0	—	10	18	.556	34	61	95	5.3	17	0	2	21	5	5	86	4.8	
2009-10	25	2	558	22.3	88	147	.599	0	0	—	34	52	.654	78	101	179	7.2	44	0	2	28	8	21	210	8.4	
<b>Career</b>	<b>43</b>	<b>3</b>	<b>879</b>	<b>20.4</b>	<b>126</b>	<b>218</b>	<b>.578</b>	<b>0</b>	<b>0</b>	<b>—</b>	<b>44</b>	<b>70</b>	<b>.629</b>	<b>112</b>	<b>162</b>	<b>274</b>	<b>6.4</b>	<b>61</b>	<b>0</b>	<b>4</b>	<b>49</b>	<b>13</b>	<b>26</b>	<b>296</b>	<b>6.9</b>	
<b>Strohm, Daniela</b>																										
2000-01	27	8	392	14.5	28	81	.346	13	37	.351	8	9	.889	2	10	12	0.4	36	2	11	33	0	5	77	2.9	
<b>Career</b>	<b>27</b>	<b>8</b>	<b>392</b>	<b>14.5</b>	<b>28</b>	<b>81</b>	<b>.346</b>	<b>13</b>	<b>37</b>	<b>.351</b>	<b>8</b>	<b>9</b>	<b>.889</b>	<b>2</b>	<b>10</b>	<b>12</b>	<b>0.4</b>	<b>36</b>	<b>2</b>	<b>11</b>	<b>33</b>	<b>0</b>	<b>5</b>	<b>77</b>	<b>2.9</b>	
<b>Suber, Martha</b>																										
1974-75	30				214	509	.420				54	87	.621			216	7.2	75						482	16.1	
1975-76	22				118	321	.368				22	36	.611			112	5.1							258	11.7	
<b>Career</b>	<b>52</b>				<b>332</b>	<b>830</b>	<b>.400</b>				<b>76</b>	<b>123</b>	<b>.618</b>			<b>328</b>	<b>6.3</b>	<b>75</b>	<b>0</b>	<b>0</b>	<b>0</b>	<b>0</b>	<b>0</b>	<b>740</b>	<b>14.2</b>	
<b>Sutton, La'Keisha</b>																										
2008-09	28	14	734	26.2	108	263	.411	15	36	.417	77	114	.675	21	35	56	2.0	70	2	68	107	5	36	308	11.0	
2009-10	29	24	858	29.6	109	273	.399	15	37	.405	49	86	.570	30	38	68	2.3	70	1	74	82	4	25	282	9.7	
<b>Career</b>	<b>57</b>	<b>38</b>	<b>1592</b>	<b>27.9</b>	<b>217</b>	<b>536</b>	<b>.405</b>	<b>30</b>	<b>73</b>	<b>.411</b>	<b>126</b>	<b>200</b>	<b>.630</b>	<b>51</b>	<b>73</b>	<b>124</b>	<b>2.2</b>	<b>140</b>	<b>3</b>	<b>142</b>	<b>189</b>	<b>9</b>	<b>61</b>	<b>590</b>	<b>10.4</b>	
<b>Szakacs, Ildiko</b>																										
2000-01	13	0	94	7.2	7	23	.304	2	12	.167	4	4	1.000	2	9	11	0.8	9	0	5	6	1	4	20	1.5	
<b>Career</b>	<b>13</b>	<b>0</b>	<b>94</b>	<b>7.2</b>	<b>7</b>	<b>23</b>	<b>.304</b>	<b>2</b>	<b>12</b>	<b>.167</b>	<b>4</b>	<b>4</b>	<b>1.000</b>	<b>2</b>	<b>9</b>	<b>11</b>	<b>0.8</b>	<b>9</b>	<b>0</b>							

# Gamecock Basketball

Thompson, Dissy	GP	GS	Min	Avg	FG	FGA	Pct	3FG	FGA	Pct	FT	FTA	Pct	Off	Def	Tot	Avg	PF	FO	A	TO	Blk	Stl	Pts	Avg
1982-83	13	0	16	1.2	3	4	.750				2	2	1.000			4	0.3	5	0	2	3	0	0	8	0.6
1983-84	12	0	53	4.4	4	11	.364				0	1	.000			8	0.7	10	0	7	4	0	4	8	0.7
<b>Career</b>	<b>25</b>	<b>0</b>	<b>69</b>	<b>2.8</b>	<b>7</b>	<b>15</b>	<b>.467</b>				<b>2</b>	<b>3</b>	<b>.667</b>			<b>12</b>	<b>0.5</b>	<b>15</b>	<b>0</b>	<b>9</b>	<b>7</b>	<b>0</b>	<b>4</b>	<b>16</b>	<b>0.6</b>
Thompson, Tenna	GP	GS	Min	Avg	FG	FGA	Pct	3FG	FGA	Pct	FT	FTA	Pct	Off	Def	Tot	Avg	PF	FO	A	TO	Blk	Stl	Pts	Avg
1994-95	24	0	234	9.8	25	51	.490	0	0	—	7	15	.467	13	33	46	1.9	47	1	1	21	3	6	57	2.4
1995-96	11	0	101	9.2	10	22	.455	0	0	—	2	4	.500	9	12	21	1.9	25	0	1	4	1	3	22	2.0
<b>Career</b>	<b>35</b>	<b>0</b>	<b>335</b>	<b>9.6</b>	<b>35</b>	<b>73</b>	<b>.479</b>	<b>0</b>	<b>0</b>	<b>—</b>	<b>9</b>	<b>19</b>	<b>.474</b>	<b>22</b>	<b>45</b>	<b>67</b>	<b>1.9</b>	<b>72</b>	<b>1</b>	<b>2</b>	<b>25</b>	<b>4</b>	<b>9</b>	<b>79</b>	<b>2.3</b>
Timmons, Christi	GP	GS	Min	Avg	FG	FGA	Pct	3FG	FGA	Pct	FT	FTA	Pct	Off	Def	Tot	Avg	PF	FO	A	TO	Blk	Stl	Pts	Avg
1991-92	28	28	932	33.3	107	299	.358	84	241	.349	28	37	.757	10	71	81	2.9	50	1	102	104	11	60	326	11.6
1992-93	26	15	532	20.5	46	146	.315	30	111	.270	12	14	.857	10	28	38	1.5	35	1	39	38	7	41	134	5.2
1993-94	26	2	724	27.8	100	288	.347	79	244	.324	19	27	.704	29	75	104	4.0	64	2	60	45	9	42	298	11.5
1994-95	27	27	874	32.4	90	281	.320	46	198	.232	18	38	.474	33	83	116	4.3	65	4	84	56	9	61	244	9.0
<b>Career</b>	<b>107</b>	<b>72</b>	<b>3062</b>	<b>28.6</b>	<b>343</b>	<b>1014</b>	<b>.338</b>	<b>239</b>	<b>794</b>	<b>.301</b>	<b>77</b>	<b>116</b>	<b>.664</b>	<b>82</b>	<b>257</b>	<b>339</b>	<b>3.2</b>	<b>214</b>	<b>8</b>	<b>285</b>	<b>243</b>	<b>36</b>	<b>204</b>	<b>1002</b>	<b>9.4</b>
Tolliver, Lakesha	GP	GS	Min	Avg	FG	FGA	Pct	3FG	FGA	Pct	FT	FTA	Pct	Off	Def	Tot	Avg	PF	FO	A	TO	Blk	Stl	Pts	Avg
2003-04	1	0	4	4.0	0	1	.000	0	0	—	0	0	.000	1	1	2	2.0	0	0	0	0	0	0	0	0
2004-05	24	3	232	9.7	21	55	.382	0	1	.000	17	28	.607	17	38	55	2.3	31	0	4	21	42	7	59	2.5
2005-06	28	1	370	13.2	69	132	.523	0	0	—	46	76	.605	33	53	86	3.1	61	3	25	49	28	18	184	6.6
2006-07	33	8	518	15.7	91	216	.421	0	1	.000	70	110	.636	59	79	138	4.2	85	2	32	55	60	27	252	7.6
2007-08	26	20	524	20.2	91	199	.457	1	1	1.000	59	88	.670	38	96	134	5.2	70	2	34	69	47	22	242	9.3
<b>Career</b>	<b>112</b>	<b>32</b>	<b>1648</b>	<b>14.7</b>	<b>272</b>	<b>603</b>	<b>.451</b>	<b>1</b>	<b>3</b>	<b>.333</b>	<b>192</b>	<b>302</b>	<b>.636</b>	<b>148</b>	<b>267</b>	<b>415</b>	<b>3.7</b>	<b>247</b>	<b>7</b>	<b>95</b>	<b>194</b>	<b>177</b>	<b>74</b>	<b>737</b>	<b>6.6</b>
Troina, Tatyana	GP	GS	Min	Avg	FG	FGA	Pct	3FG	FGA	Pct	FT	FTA	Pct	Off	Def	Tot	Avg	PF	FO	A	TO	Blk	Stl	Pts	Avg
2000-01	28	18	669	23.9	104	267	.390	44	138	.319	47	63	.746	62	63	125	4.5	66	2	45	64	9	24	299	10.7
2001-02	31	4	566	18.3	86	210	.410	48	135	.356	15	24	.625	45	48	93	3.0	59	1	34	46	7	25	235	7.6
<b>Career</b>	<b>59</b>	<b>22</b>	<b>1235</b>	<b>20.9</b>	<b>190</b>	<b>477</b>	<b>.398</b>	<b>92</b>	<b>273</b>	<b>.337</b>	<b>62</b>	<b>87</b>	<b>.713</b>	<b>107</b>	<b>111</b>	<b>218</b>	<b>3.7</b>	<b>125</b>	<b>3</b>	<b>79</b>	<b>110</b>	<b>16</b>	<b>49</b>	<b>534</b>	<b>9.1</b>
Ujhelyi, Petra	GP	GS	Min	Avg	FG	FGA	Pct	3FG	FGA	Pct	FT	FTA	Pct	Off	Def	Tot	Avg	PF	FO	A	TO	Blk	Stl	Pts	Avg
1999-2000	28	24	732	26.1	70	179	.391	1	8	.125	33	44	.750	54	126	180	6.4	79	1	56	66	27	43	174	6.2
2000-01	28	26	651	23.3	96	207	.464	0	2	.000	44	81	.543	53	124	177	6.3	89	5	42	59	23	33	236	8.4
2001-02	32	28	830	25.9	93	215	.433	0	6	.000	32	66	.485	58	131	189	5.9	87	3	64	56	45	57	218	6.8
2002-03	31	31	1067	34.4	155	343	.452	5	17	.294	47	89	.528	90	198	288	9.3	84	5	102	80	48	49	362	11.7
<b>Career</b>	<b>119</b>	<b>109</b>	<b>3280</b>	<b>27.6</b>	<b>414</b>	<b>944</b>	<b>.439</b>	<b>6</b>	<b>33</b>	<b>.182</b>	<b>156</b>	<b>280</b>	<b>.557</b>	<b>255</b>	<b>579</b>	<b>834</b>	<b>7.0</b>	<b>339</b>	<b>14</b>	<b>264</b>	<b>261</b>	<b>143</b>	<b>182</b>	<b>990</b>	<b>8.3</b>
Walker, Candace	GP	GS	Min	Avg	FG	FGA	Pct	3FG	FGA	Pct	FT	FTA	Pct	Off	Def	Tot	Avg	PF	FO	A	TO	Blk	Stl	Pts	Avg
1975-76	5				2	5	.400				1	3	.333			4	0.8							5	1.0
1976-77	22				13	41	.317				5	10	.500			34	1.5	19	0	2		5	3	31	1.4
1977-78	7	0			2	4	.500				3	4	.750			10	1.4	7	0	1	4	0	1	7	1.0
<b>Career</b>	<b>34</b>				<b>17</b>	<b>50</b>	<b>.340</b>				<b>9</b>	<b>17</b>	<b>.529</b>			<b>48</b>	<b>1.4</b>	<b>26</b>	<b>0</b>	<b>3</b>	<b>4</b>	<b>5</b>	<b>4</b>	<b>43</b>	<b>1.3</b>
Walker, Ieasia	GP	GS	Min	Avg	FG	FGA	Pct	3FG	FGA	Pct	FT	FTA	Pct	Off	Def	Tot	Avg	PF	FO	A	TO	Blk	Stl	Pts	Avg
2009-10	29	6	589	20.3	57	174	.328	17	47	.362	26	40	.650	31	44	75	2.6	55	0	35	58	8	26	157	5.4
<b>Career</b>	<b>29</b>	<b>6</b>	<b>589</b>	<b>20.3</b>	<b>57</b>	<b>174</b>	<b>.328</b>	<b>17</b>	<b>47</b>	<b>.362</b>	<b>26</b>	<b>40</b>	<b>.650</b>	<b>31</b>	<b>44</b>	<b>75</b>	<b>2.6</b>	<b>55</b>	<b>0</b>	<b>35</b>	<b>58</b>	<b>8</b>	<b>26</b>	<b>157</b>	<b>5.4</b>
Walker, Sally	GP	GS	Min	Avg	FG	FGA	Pct	3FG	FGA	Pct	FT	FTA	Pct	Off	Def	Tot	Avg	PF	FO	A	TO	Blk	Stl	Pts	Avg
1975-76	12				28	86	.326				10	16	.625			42	3.5							66	5.5
<b>Career</b>	<b>12</b>				<b>28</b>	<b>86</b>	<b>.326</b>				<b>10</b>	<b>16</b>	<b>.625</b>			<b>42</b>	<b>3.5</b>							<b>66</b>	<b>5.5</b>
Walling, Jean	GP	GS	Min	Avg	FG	FGA	Pct	3FG	FGA	Pct	FT	FTA	Pct	Off	Def	Tot	Avg	PF	FO	A	TO	Blk	Stl	Pts	Avg
1977-78	34	24			162	330	.491				39	64	.609			302	8.9	63	0	55	99	31	46	363	10.7
1978-79	37				191	388	.492				84	123	.683			269	7.3							466	12.6
1979-80	36				98	217	.452				38	49	.776			183	5.1	73	1	53	35	12	28	234	6.5
<b>Career</b>	<b>107</b>	<b>24</b>			<b>451</b>	<b>935</b>	<b>.482</b>				<b>161</b>	<b>236</b>	<b>.682</b>			<b>754</b>	<b>7.0</b>	<b>136</b>	<b>1</b>	<b>108</b>	<b>134</b>	<b>43</b>	<b>74</b>	<b>1063</b>	<b>9.9</b>
Wells, Amy	GP	GS	Min	Avg	FG	FGA	Pct	3FG	FGA	Pct	FT	FTA	Pct	Off	Def	Tot	Avg	PF	FO	A	TO	Blk	Stl	Pts	Avg
1995-96	6	0	42	7.0	8	15	.533	0	0	—	2	4	.500	9	12	21	3.5	5	0	0	6	0	4	18	3.0
<b>Career</b>	<b>6</b>	<b>0</b>	<b>42</b>	<b>7.0</b>	<b>8</b>	<b>15</b>	<b>.533</b>	<b>0</b>	<b>0</b>	<b>—</b>	<b>2</b>	<b>4</b>	<b>.500</b>	<b>9</b>	<b>12</b>	<b>21</b>	<b>3.5</b>	<b>5</b>	<b>0</b>	<b>0</b>	<b>6</b>	<b>0</b>	<b>4</b>	<b>18</b>	<b>3.0</b>
Wheaton, Krysti	GP	GS	Min	Avg	FG	FGA	Pct	3FG	FGA	Pct	FT	FTA	Pct	Off	Def	Tot	Avg	PF	FO	A	TO	Blk	Stl	Pts	Avg
1982-83	20	0	122	6.1	12	37	.324				4	14	.286			25	1.3	19	0	3	15	2	2	28	1.4
<b>Career</b>	<b>20</b>	<b>0</b>	<b>122</b>	<b>6.1</b>	<b>12</b>	<b>37</b>	<b>.324</b>				<b>4</b>	<b>14</b>	<b>.286</b>			<b>25</b>	<b>1.3</b>	<b>19</b>	<b>0</b>	<b>3</b>	<b>15</b>	<b>2</b>	<b>2</b>	<b>28</b>	<b>1.4</b>
Wheeler, Sada	GP	GS	Min	Avg	FG	FGA	Pct	3FG																	

# Gamecock Basketball

Wiggins, Beth	GP	GS	Min	Avg	FG	FGA	Pct	3FG	FGA	Pct	FT	FTA	Pct	Off	Def	Tot	Avg	PF	FO	A	TO	Blk	Stl	Pts	Avg
1974-75	8				0	2	.000				1	4	.250			1	0.1	6						1	0.1
<b>Career</b>	<b>8</b>				<b>0</b>	<b>2</b>	<b>.000</b>				<b>1</b>	<b>4</b>	<b>.250</b>			<b>1</b>	<b>0.1</b>	<b>6</b>						<b>1</b>	<b>0.1</b>

Wilkins, Shayla	GP	GS	Min	Avg	FG	FGA	Pct	3FG	FGA	Pct	FT	FTA	Pct	Off	Def	Tot	Avg	PF	FO	A	TO	Blk	Stl	Pts	Avg
1990-91	2	0	10	5.0	0	3	.000	0	0	—	0	0	—	1	0	1	0.5	0	0	1	2	0	1	0	0.0
1991-92	28	9	409	14.6	32	83	.386	2	7	.286	21	30	.700	35	37	72	2.6	24	0	21	42	3	30	87	3.1
1992-93	14	0	85	6.1	8	30	.267	1	2	.500	3	8	.375	9	3	12	0.9	17	0	4	10	2	7	20	1.4
1993-94	27	0	372	13.8	33	71	.465	1	3	.333	14	32	.438	47	61	108	4.0	42	1	13	26	3	10	81	3.0
<b>Career</b>	<b>71</b>	<b>9</b>	<b>876</b>	<b>12.3</b>	<b>73</b>	<b>187</b>	<b>.390</b>	<b>4</b>	<b>12</b>	<b>.333</b>	<b>38</b>	<b>70</b>	<b>.543</b>	<b>92</b>	<b>101</b>	<b>193</b>	<b>2.7</b>	<b>83</b>	<b>1</b>	<b>39</b>	<b>80</b>	<b>8</b>	<b>48</b>	<b>188</b>	<b>2.7</b>

Williams, Lisa	GP	GS	Min	Avg	FG	FGA	Pct	3FG	FGA	Pct	FT	FTA	Pct	Off	Def	Tot	Avg	PF	FO	A	TO	Blk	Stl	Pts	Avg
1995-96	28	9	621	22.2	82	234	.350	24	75	.320	32	50	.640	38	56	94	3.4	55	0	54	65	10	38	220	7.9
1996-97	27	25	724	26.8	83	231	.359	16	64	.250	79	99	.798	41	66	107	4.0	67	0	57	115	7	48	261	9.7
1997-98	28	28	880	31.4	127	350	.363	26	109	.239	66	92	.717	58	78	136	4.9	105	7	103	99	9	64	346	12.4
1998-99	27	26	774	28.7	95	264	.360	33	111	.297	49	73	.671	51	50	101	3.7	84	6	99	83	3	63	272	10.1
<b>Career</b>	<b>110</b>	<b>88</b>	<b>2999</b>	<b>27.3</b>	<b>387</b>	<b>1079</b>	<b>.359</b>	<b>99</b>	<b>359</b>	<b>.276</b>	<b>226</b>	<b>314</b>	<b>.720</b>	<b>188</b>	<b>250</b>	<b>438</b>	<b>4.0</b>	<b>311</b>	<b>13</b>	<b>313</b>	<b>362</b>	<b>29</b>	<b>213</b>	<b>1099</b>	<b>10.0</b>

Williams, Marsha	GP	GS	Min	Avg	FG	FGA	Pct	3FG	FGA	Pct	FT	FTA	Pct	Off	Def	Tot	Avg	PF	FO	A	TO	Blk	Stl	Pts	Avg
1989-90	33	0	430	13.0	57	131	.435	0	0	—	42	65	.646	65	87	152	4.6	84	3	3	43	6	11	156	4.7
1990-91	31	30	947	30.5	209	440	.475	0	0	—	87	128	.680	126	177	303	9.8	95	4	24	85	19	17	505	16.3
1991-92	28	28	924	33.0	236	508	.465	0	0	—	126	200	.630	133	182	315	11.3	79	3	21	94	17	26	598	21.4
1992-93	24	22	771	32.1	131	310	.423	0	0	—	64	120	.533	103	153	256	10.7	60	2	14	72	16	26	326	13.6
<b>Career</b>	<b>116</b>	<b>80</b>	<b>3072</b>	<b>26.5</b>	<b>633</b>	<b>1389</b>	<b>.456</b>	<b>0</b>	<b>0</b>	<b>—</b>	<b>319</b>	<b>513</b>	<b>.622</b>	<b>427</b>	<b>599</b>	<b>1026</b>	<b>8.8</b>	<b>318</b>	<b>12</b>	<b>62</b>	<b>294</b>	<b>58</b>	<b>80</b>	<b>1585</b>	<b>13.7</b>

Williams, Monica	GP	GS	Min	Avg	FG	FGA	Pct	3FG	FGA	Pct	FT	FTA	Pct	Off	Def	Tot	Avg	PF	FO	A	TO	Blk	Stl	Pts	Avg
1983-84	30	1	468	15.6	59	133	.444				21	36	.583			89	2.9	55	1	28	43	9	34	139	4.6
1984-85	28	14	714	25.5	123	251	.490				23	40	.575			106	3.8	85	3	43	55	12	42	269	9.6
1985-86	6	6	184	30.6	27	53	.509				7	10	.700			39	6.5	19	1	16	19	1	10	61	10.2
1986-87	30	30	963	32.1	129	326	.396				55	72	.764			173	5.8	89	4	116	90	13	65	313	10.4
1987-88	32	30	899	28.1	113	268	.422	0	8	.000	49	65	.754	64	106	170	5.3	82	1	94	78	16	62	275	8.6
<b>Career</b>	<b>126</b>	<b>81</b>	<b>3228</b>	<b>25.6</b>	<b>451</b>	<b>1031</b>	<b>.437</b>	<b>0</b>	<b>8</b>	<b>.000</b>	<b>155</b>	<b>223</b>	<b>.695</b>	<b>64</b>	<b>106</b>	<b>577</b>	<b>4.6</b>	<b>330</b>	<b>10</b>	<b>297</b>	<b>285</b>	<b>51</b>	<b>213</b>	<b>1057</b>	<b>8.4</b>

Williams, Tonia	GP	GS	Min	Avg	FG	FGA	Pct	3FG	FGA	Pct	FT	FTA	Pct	Off	Def	Tot	Avg	PF	FO	A	TO	Blk	Stl	Pts	Avg
2008-09	11	1	127	11.5	23	46	.500	2	5	.400	11	19	.579	12	33	45	4.1	16	0	3	12	3	5	59	5.4
<b>Career</b>	<b>11</b>	<b>1</b>	<b>127</b>	<b>11.5</b>	<b>23</b>	<b>46</b>	<b>.500</b>	<b>2</b>	<b>5</b>	<b>.400</b>	<b>11</b>	<b>19</b>	<b>.579</b>	<b>12</b>	<b>33</b>	<b>45</b>	<b>4.1</b>	<b>16</b>	<b>0</b>	<b>3</b>	<b>12</b>	<b>3</b>	<b>5</b>	<b>59</b>	<b>5.4</b>

Wilson, Ebony	GP	GS	Min	Avg	FG	FGA	Pct	3FG	FGA	Pct	FT	FTA	Pct	Off	Def	Tot	Avg	PF	FO	A	TO	Blk	Stl	Pts	Avg
2009-10	26	2	239	9.2	12	23	.522	0	2	.000	11	14	.786	21	14	35	1.3	27	0	0	8	2	5	35	1.3
<b>Career</b>	<b>26</b>	<b>2</b>	<b>239</b>	<b>9.2</b>	<b>12</b>	<b>23</b>	<b>.522</b>	<b>0</b>	<b>2</b>	<b>.000</b>	<b>11</b>	<b>14</b>	<b>.786</b>	<b>21</b>	<b>14</b>	<b>35</b>	<b>1.3</b>	<b>27</b>	<b>0</b>	<b>0</b>	<b>8</b>	<b>2</b>	<b>5</b>	<b>35</b>	<b>1.3</b>

Wolfe, Janice	GP	GS	Min	Avg	FG	FGA	Pct	3FG	FGA	Pct	FT	FTA	Pct	Off	Def	Tot	Avg	PF	FO	A	TO	Blk	Stl	Pts	Avg
1975-76	21				71	157	.452				45	77	.584			137	6.5							187	8.9
1976-77	26				131	325	.403				55	111	.495			222	8.5	87	5	13		24	36	317	12.2
<b>Career</b>	<b>47</b>				<b>202</b>	<b>482</b>	<b>.419</b>				<b>100</b>	<b>188</b>	<b>.532</b>			<b>359</b>	<b>7.6</b>	<b>87</b>	<b>5</b>	<b>13</b>		<b>24</b>	<b>36</b>	<b>504</b>	<b>10.7</b>

Woods, Teresa	GP	GS	Min	Avg	FG	FGA	Pct	3FG	FGA	Pct	FT	FTA	Pct	Off	Def	Tot	Avg	PF	FO	A	TO	Blk	Stl	Pts	Avg
1974-75	20				15	38	.395				11	14	.786			13	0.7	17						41	2.1
<b>Career</b>	<b>20</b>				<b>15</b>	<b>38</b>	<b>.395</b>				<b>11</b>	<b>14</b>	<b>.786</b>			<b>13</b>	<b>0.7</b>	<b>17</b>						<b>41</b>	<b>2.1</b>

Woolston, Suzanne	GP	GS	Min	Avg	FG	FGA	Pct	3FG	FGA	Pct	FT	FTA	Pct	Off	Def	Tot	Avg	PF	FO	A	TO	Blk	Stl	Pts	Avg
1978-79	32				32	80	.400				10	15	.667			72	2.3							74	2.3
1979-80	34				94	250	.376				37	45	.822			86	2.5	84	3	75	79	5	65	225	6.6
<b>Career</b>	<b>66</b>				<b>126</b>	<b>330</b>	<b>.382</b>				<b>47</b>	<b>60</b>	<b>.783</b>			<b>158</b>	<b>2.4</b>	<b>84</b>	<b>3</b>	<b>75</b>	<b>79</b>	<b>5</b>	<b>65</b>	<b>299</b>	<b>4.5</b>

Workman, Paula	GP	GS	Min	Avg	FG	FGA	Pct	3FG	FGA	Pct	FT	FTA	Pct	Off	Def	Tot	Avg	PF	FO	A	TO	Blk	Stl	Pts	Avg
1974-75	15				19	39	.487				13	32	.406			52	3.5	26						51	3.4
1975-76	21				31	99	.313				14	43	.326			145	6.9							76	3.6
<b>Career</b>	<b>36</b>				<b>50</b>	<b>138</b>	<b>.362</b>				<b>27</b>	<b>75</b>	<b>.360</b>			<b>197</b>	<b>5.5</b>	<b>26</b>						<b>127</b>	<b>3.5</b>

Zackery, Kellindra	GP	GS	Min	Avg	FG	FGA	Pct	3FG	FGA	Pct	FT	FTA	Pct	Off	Def	Tot	Avg	PF	FO	A	TO	Blk	Stl	Pts	Avg
2006-07	29	1	352	12.1	48	125	.384	1	4	.250	24	39	.615	46	44	90	3.1	28	0	18	43	1	21	121	4.2
<b>Career</b>	<b>29</b>	<b>1</b>	<b>352</b>	<b>12.1</b>	<b>48</b>	<b>125</b>	<b>.384</b>	<b>1</b>	<b>4</b>	<b>.250</b>	<b>24</b>	<b>39</b>	<b>.615</b>	<b>46</b>											

# Gamecock Basketball

## Year-by-Year Results



### 1974-75 Inaugural Season Head Coach Pam Backhaus Overall Record: 18-12

12/2	Anderson	L	60-99
12/6	C. of Charleston	W	86-74
12/7	Francis Marion	W	86-54
12/10	Claffin	W	71-67
12/11	Lander	W	80-61
1/10	Anderson	W	74-73
1/10	Francis Marion	W	75-51
1/11	Mercer	L	63-81
1/14	Francis Marion	W	62-50
1/16	South Carolina State	L	48-49
1/17	Appalachian State	W	55-53
1/20	Lander	W	94-38
1/22	Francis Marion	W	70-63
1/24	UNC Greensboro	W	70-54
1/28	Anderson	W	80-63
2/1	St. Augustine's	W	62-52
2/3	UNC Greensboro	W	71-66
2/5	Elon	L	79-90
2/6	Davidson	W	75-48
2/10	South Carolina State	W	65-57
2/12	C. of Charleston	L	55-59
2/14	UNC Greensboro	L	84-86
2/15	East Carolina	L	64-74
2/19	Winthrop	L	77-79
2/27	Voorhees	W	81-62
2/28	vs. Coastal Carolina	W	66-47
3/1	South Carolina State	L	55-66
3/1	Winthrop	L	57-82
3/6	at Elon +	L	77-82
3/7	vs. James Madison +	L	61-71

### 1975-76 Head Coach Frankie Porter Overall Record: 7-15

12/2	South Carolina State	L	64-70
12/9	Voorhees	W	81-73
1/10	Clemson	L	61-66
1/14	South Carolina State	L	67-79
1/17	Federal City	W	86-72
1/19	Winthrop	L	73-75
1/24	North Carolina	L	67-75
1/26	C. of Charleston	L	93-116
1/28	Francis Marion	L	77-78
1/31	at Furman	W	79-59
2/2	Voorhees	W	88-74
2/7	Anderson	L	53-66
2/12	vs. Anderson @	L	60-69
2/13	vs. Georgia @	L	60-62
2/18	Francis Marion	L	74-91
2/21	Clemson	L	62-73
	Anderson	L	76-82
	C. of Charleston	L	56-65

C. of Charleston	L	70-74
Francis Marion	W	79-65
South Carolina State	W	75-72
Winthrop	W	74-66

@ Winthrop Invitational (Rock Hill, S.C.)

### 1976-77 Head Coach Pam Backhaus Overall Record: 8-18

12/7	at Claffin	L	64-84
12/11	at North Greenville	L	64-71
1/11	at C. of Charleston	L	68-94
1/12	Francis Marion	L	58-74
1/14	Winthrop	W	81-78
1/18	Claffin	L	81-88
1/20	South Carolina State	L	78-89
1/22	Clemson	L	60-92
1/24	at Columbia College	W	87-61
1/26	at South Carolina State	L	58-65
1/29	Furman	W	111-68
1/31	Anderson	L	65-78
2/2	North Greenville	W	77-70
2/5	at Voorhees	W	75-58
2/10	vs. Old Dominion @	L	44-63
2/11	vs. James Madison @	L	54-73
2/17	at Winthrop <	L	68-79
2/18	vs. East Carolina <	W	74-44
2/19	vs. Appalachian State <	L	69-89
2/21	at Francis Marion	L	85-92
2/23	at Clemson	L	74-80
2/24	at Anderson	L	54-56
2/26	C. of Charleston	L	61-80
2/28	Voorhees	W	87-60
3/3	vs. Erskine %	W	73-71
3/4	vs. Francis Marion %	L	61-65

@ Virginia Invitational (Charlottesville, Va.)  
@ Winthrop Invitational (Rock Hill, S.C.)  
% SCALAW State Tournament

### 1977-78 Head Coach Pam Parsons Overall Record: 24-10

12/3	at Georgia Southern	W	74-59
12/5	at Claffin	W	81-61
12/7	South Carolina State	L	64-68
12/10	Clemson	W	69-66
12/15	at Mercer	W	74-64
12/17	Georgia State	W	96-69
12/20	vs. #4 NC State @	L	73-75
12/21	vs. Mercer @	W	76-51
12/22	vs. C. of Charleston @	L	61-62
1/7	at Clemson	L	66-69
1/13	vs. Berry College <	W	90-80
1/14	at Clemson <	L	66-79
1/21	at #2 NC State	L	65-83
1/24	Claffin	W	103-51
1/25	Georgia Southern	W	87-65
1/27	at Winthrop	L	58-60
1/28	Francis Marion	W	64-57
1/30	at South Carolina State	L	59-67
2/4	at Georgia State	W	60-45
2/6	at C. of Charleston	W	82-69
2/9	vs. Georgia -	W	71-49
2/10	vs. Appalachian State -	W	81-59
2/11	vs. C. of Charleston -	L	63-68
2/12	vs. Florida State -	W	115-62
2/13	at Francis Marion	W	75-73
2/15	Anderson	W	87-64

2/18	C. of Charleston	W	69-64
2/23	vs. Benedict College &	W	74-44
2/24	vs. Francis Marion %	W	68-64 (ot)
2/25	vs. C. of Charleston %	W	85-81
3/4	vs. C. of Charleston &	W	84-80
3/9	vs. #5 NC State +	L	52-77
3/10	vs. #14 Memphis +	W	82-80
3/11	vs. East Carolina +	W	77-70

@ UNC Christmas Classic (Chapel Hill, N.C.)  
< Clemson Invitational (Clemson, S.C.)  
- Winthrop Invitational (Rock Hill, S.C.)  
& AIAW Playoffs (Aiken, S.C.)  
% SCALAW State Tournament (Clemson, S.C.)  
+ AIAW Region II Tournament (Chapel Hill, N.C.)



### 1978-79 Head Coach Pam Parsons Overall Record: 27-10 • NWIT Champions •

11/25	Tennessee Tech @	W	97-83
	#16 Mississippi @	L	76-84
	at Columbia College	W	119-70
12/1	at Benedict College	W	86-45
12/4	South Carolina State	W	90-62
12/6	Clemson	W	77-60
12/9	Georgia Southern	W	113-51
12/11	at East Carolina	W	86-64
12/15	C. of Charleston	W	79-63
12/21	vs. Pfeiffer <	L	81-84
12/22	vs. High Point <	L	68-69
1/4	at #10 NC State	L	60-68
1/9	at Ohio State	L	52-56
1/10	at Kentucky	W	66-41
1/13	Wheeling College	W	137-34
1/15	at #4 Tennessee	L	54-62
1/17	Francis Marion	W	69-58
1/20	at North Carolina	W	69-60
1/26	vs. Saint Joseph's -	W	78-56
1/27	vs. Queens College -	W	103-55
2/3	at Clemson	L	63-70
2/5	at Francis Marion	W	69-62
2/7	at C. of Charleston	W	73-51
2/10	Alabama	W	80-62
2/12	at #16 Valdosta State	L	91-98
2/14	Claffin	W	100-63
2/17	#7 NC State	W	79-66
2/19	Old Dominion	W	73-49
2/21	Winthrop	W	81-42
2/24	at USC-Aiken	W	91-42
3/7 (15)	vs. Clemson %	W	75-74
3/8 (15)	vs. Morehead State +	W	70-64
3/9 (15)	at #8 Tennessee +	L	64-76
3/10 (15)	vs. #9 NC State +	L	64-67
3/15 (16)	vs. California !	W	62-51
3/16 (16)	vs. Oregon !	W	84-63
3/17 (16)	vs. Drake !	W	74-71

@ Tip-Off Tournament (Cookeville, Tenn.)



# Gamecock Basketball

< UNC Christmas Classic (Chapel Hill, N.C.)  
 - Collegiate Doubleheader (Raleigh, N.C.)  
 % SCALAW State Championship (Spartanburg, S.C.)  
 + ALAW Region II Tournament (Knoxville, Tenn.)  
 ! NWTTC Championships (Amarillo, Texas)

## 1979-80

**Head Coach Pam Parsons**  
**Overall Record: 30-6**

11/28 (16)	at Georgia Southern	W	72-69
11/29 (16)	at Florida State	W	93-68
12/1 (16)	at Florida	W	93-50
12/3 (16)	South Carolina State	W	66-52
12/5 (13)	at Clemson	L	73-75
12/8 (13)	Virginia Tech	W	86-68
12/12 (15)	at Mississippi	W	68-52
1/3 (11)	#18 Kentucky	W	84-61
1/7 (11)	at Montclair State	W	77-64
1/9 (10)	at #9 Cheyney State	L	57-60
1/12 (10)	at Auburn	W	77-50
1/14 (10)	at #8 NC State	W	78-67
1/17 (11)	Louisville	W	98-43
1/19 (11)	East Tennessee State	W	103-60
1/21 (11)	Valdosta State	W	88-56
1/23 (8)	#4 Tennessee	W	56-52
1/26 (8)	East Carolina	W	97-54
1/30 (7)	at Alabama	W	58-47
2/2 (7)	#16 Clemson	W	88-72
2/4 (7)	Tennessee Tech	W	87-73
2/8 (6)	vs. Michigan @	W	84-50
2/9 (6)	at Penn State @	W	71-70
2/13 (5)	at Old Dominion	L	56-81
2/16 (5)	North Carolina	W	94-62
2/18 (5)	Ohio State	W	75-47
2/21 (5)	at South Carolina State	L	74-85
2/26 (7)	#8 NC State	W	76-62
3/1 (7)	vs. #16 Clemson %	W	89-55
3/4 (7)	Tennessee Tech +	W	68-62
3/7 (7)	#3 Tennessee +	L	54-67
3/8 (7)	#8 NC State +	W	68-55
3/12 (6)	at Southern Cal ∞	W	70-60
3/15 (6)	at Northwestern ∞	W	64-61
3/17 (6)	Stephen F. Austin ∞	W	63-56
3/21 (4)	vs. #2 Tennessee #	L	72-75
3/23 (4)	vs. Louisiana Tech #	W	77-69

@ Lady Lion Classic (University Park, Pa.)  
 % SCALAW State Championship (Florence S.C.)  
 + ALAW Region II Tournament (Columbia, S.C.)  
 ∞ ALAW Satellite Tournament  
 # ALAW National Tournament (Mt. Pleasant, Mich.)

## 1980-81

**Head Coach Pam Parsons**  
**Overall Record: 13-17**

12/1 (5)	at Virginia Tech	[W] L	78-42
12/3 (6)	Georgia Southern	[W] L	91-51
12/6 (6)	#19 Clemson	[W] L	86-67
12/8 (6)	vs. SMU @	[W] L	97-38
12/9 (6)	at Louisiana Tech @	[L] L	70-97
12/19 (8)	vs. San Francisco <	[L] L	55-57
12/20 (8)	vs. Kansas State <	[W] L	82-62
1/5 (10)	UCLA	[W] L	86-81
1/6 (10)	#7 NC State	[W] L	78-57
1/8 (10)	at Ohio State	[L] L	62-69
1/12 (10)	at #9 Tennessee	[L] L	54-65
1/15 (13)	Mercer	[W] L	82-54
1/21 (13)	Florida	W	86-48
1/24 (13)	at #9 Kentucky	L	65-70 (ot)
1/27 (15)	at Louisville	W	80-62
1/29 (15)	Florida State	W	69-57
1/31 (15)	at Notre Dame	W	124-48
2/4 (13)	Florida A&M	W	100-51

2/7 (13)	at Clemson	L	70-78
2/9 (13)	at North Carolina	W	83-77
2/12 (15)	Old Dominion	W	74-64
2/14 (15)	Mississippi	W	87-70
2/16 (15)	#20 Auburn	W	91-69
2/19 (12)	at Memphis	W	76-73
2/21 (12)	at Tennessee Tech	L	66-67
2/23 (12)	District Of Columbia	W	97-63
2/28 (14)	at #16 Virginia	W	71-52
3/10	at #16 Clemson +	W	81-64
3/13	at Old Dominion +	L	71-73
3/14	vs. #10 Kentucky +	L	69-87

@ Lady Techster Classic (Ruston, La.)  
 < UCLA Classic (Los Angeles, Calif.)  
 + ALAW Region II Tournament (Clemson S.C./Norfolk, Va.)



## 1981-82

**Head Coach Pam Parsons (7-0)**  
**Interim Head Coach Terry Kelly (16-8)**

**Overall Record: 23-8**

• NCAA Tournament Participant •

11/28 (4)	vs. William Penn @	W	75-56
11/29 (3)	at Kansas State @	W	81-65
12/3 (3)	at Hawaii	W	89-52
12/4 (3)	at Hawaii	W	74-46
12/12 (3)	at #17 Clemson	W	82-74
12/19 (3)	at Pittsburgh	W	73-60
12/22 (2)	Tennessee Tech	W	83-57
1/2 (2)	at Saint Joseph's	W	50-48
1/5 (2)	at Mercer	W	56-50
1/6 (2)	Rutgers	W	84-74
1/8 (2)	Louisiana Tech	L	58-71
1/11 (4)	at Auburn	L	50-65
1/13 (4)	at DePaul	L	72-80
1/18 (9)	East Tennessee State	W	64-63
1/20 (9)	at Alabama	L	55-59
1/25 (12)	Tennessee	L	81-87
1/27 (12)	at Florida State	W	82-81
1/30 (12)	at #16 Georgia	L (ot)	75-82
2/1 (17)	Georgia Southern	W	84-64
2/6 (17)	Clemson	W (ot)	99-91
2/10 (19)	#10 Memphis	W	92-67
2/13 (19)	#11 Kentucky	W	91-81
2/15 (15)	at Penn State	W	77-76
2/17 (15)	Georgia State	W	77-47
2/19 (15)	Stetson	W	98-49
2/20 (15)	Notre Dame	W	76-54
2/25 (13)	at Old Dominion	L	63-84
2/27 (13)	at East Carolina	W	86-81
3/6 (14)	at #10 NC State	W	71-70
3/14 (12)	East Carolina \$	W	79-54
3/18 (12)	vs. #14 Kentucky \$	L	69-73

@ Converse Little Apple Classic (Manhattan, Kan.)  
 \$ NCAA Tourn., Midwest Region (Columbia, S.C./Ruston, La.)

## 1982-83

**Head Coach Terry Kelly**  
**Overall Record: 16-12**

11/29 (13)	Appalachian State	W	95-59
12/3 (13)	at Detroit @	W	75-47
12/4 (13)	vs. #4 Tennessee @	L	62-84
12/8 (15)	Clemson	W	73-58
12/11 (15)	#12 NC State	W	81-76 (ot)
1/4 (14)	at Rutgers	L	69-90
1/8 (14)	Marshall	W	87-62
1/10 (19)	at Memphis	L	67-79
1/13 (19)	at SMU	W	81-62
1/15 (19)	at Louisiana Tech	L	54-94
1/18	Penn State	W	66-63
1/21	Mercer <	W	92-70
1/22	#9 Georgia <	L	72-74
1/24	at Clemson	L	73-89
1/29	at Georgia State	W	85-68
2/2	at #7 Kentucky	L	77-89
2/5	at #20 Auburn	L	38-56
2/7	Francis Marion	W	95-89
2/10	New Orleans	W	77-67
2/14	at East Tennessee State	L	59-70
2/16	at #4 Tennessee	L	67-87
2/19	UAB	W	73-71
2/23	at Charlotte	L	72-77
2/26	at Stetson	W	74-69
2/27	at Fla. International	W	87-73
2/28	at Miami (Fla.)	W	66-56
3/2	DePaul	W	79-58
3/5	Old Dominion	L	60-72

@ Coca-Cola Classic (Detroit, Mich.)  
 < Nike Carolina Classic (Columbia, S.C.)

## 1983-84

**Head Coach Terry Kelly**  
**Overall Record: 18-12**

**Metro Conference Record: 7-3**

11/29	South Carolina State	W	69-58
12/3	at #19 Clemson	L	77-80
12/5	at Appalachian State	W	80-60
12/7	at #14 NC State	L	74-80
12/10	Kentucky	L	69-77
12/17	Western Carolina	W	84-59
12/29	Indiana	W	83-76
1/15	at Marshall	L	80-89
1/17	at Cincinnati *	L	77-80
1/21	Pittsburgh	W	78-68
1/23	at Tulane *	W	79-74
1/25	at Southern Miss *	W	82-78
1/28	East Carolina	W	67-51
1/30	#10 Auburn	W	65-64
2/1	Georgia Southern	W	83-61
2/4	Louisville *	L	63-66
2/6	Florida State *	W	69-62
2/8	#7 Tennessee	L	66-71
2/11	#19 Clemson	L	73-81
2/12	Cincinnati *	W	112-102
2/14	Memphis *	W	75-59
2/18	Virginia Tech *	W	89-74
2/20	at Francis Marion	L	72-73
2/22	at Louisville *	L	74-79
2/25	at East Carolina	W	64-55
2/27	Charlotte	W	79-63
3/3	at Virginia Tech *	W	80-70
3/5	vs. Tulane =	W	74-64
3/6	vs. Memphis =	L	60-64
3/7	vs. Virginia Tech =	L	76-89

\* Metro Conference Game  
 = Metro Conference Tournament (Cincinnati, Ohio)



# Gamecock Basketball

## 1984-85

Head Coach Nancy Wilson  
Overall Record: 18-10

Metro Conference Record: 8-3

11/28	at South Carolina State	W	59-50
11/30	at Indiana	W	74-67
12/1	at Kentucky	L	62-75
12/5	Clemson	L	62-70
12/15	East Carolina	W	68-54
12/20	#10 Virginia	L	68-70
12/28	SMU @	W	85-53
12/29	Mississippi St. @	W	84-60
1/2	at East Carolina	W	83-61
1/9	#12 Auburn	L	50-61
1/10	Southern Miss *	W	70-67
1/12	Tulane *	W	75-67
1/16	at Old Dominion	L	72-79
1/19	at Florida State *	W	70-61
1/21	Cheyney State	W	73-60
1/24	at Cincinnati *	W	78-77
1/25	at Louisville *	W	73-72
1/30	at #20 Memphis *	L	54-57
2/2	at Virginia Tech *	L	58-59
2/4	at Georgia Southern	W	81-61
2/7	Louisville *	W	90-73
2/9	Cincinnati *	W	80-65
2/12	at UAB	W	79-64
2/18	at #20 Tennessee	L	58-66
2/21	Virginia Tech *	W	76-72
2/25	at Clemson	L	61-83
3/3	vs. Tulane =	W	76-66
3/4	at Southern Miss =	L	80-87

@ Carolina Classic (Columbia, S.C.)

\* Metro Conference Game

= Metro Conference Tournament (Hattiesburg, Miss.)

## 1985-86

Head Coach Nancy Wilson  
Overall Record: 19-11

Metro Conference Record: 9-1

• NCAA Tournament Participant •

11/22	South Carolina State	W	68-53
11/25	at UNLV	L	62-77
12/2	#20 NC State	L	55-66
12/7	at Clemson	L	61-62
12/14	at #19 North Carolina	L	71-72
12/21	at #6 Virginia	L	58-85
12/29	Northern Illinois	W	86-66
1/2	Florida State *	W	81-57
1/4	Memphis *	W	69-62
1/6	#11 Tennessee	L	54-70
1/8	at New Orleans	L	73-79 (ot)
1/11	at Tulane @	W	72-67
1/13	at Southern Miss *	L	62-63
1/15	at Mississippi St.	L	51-57
1/18	Charlotte	W	76-58
1/22	at #2 Georgia	L	70-93
1/25	Cincinnati *	W	67-63
1/27	Louisville *	W	83-77
2/1	at Virginia Tech *	W	92-83
2/3	Clemson	W	86-72
2/8	at Louisville *	W	80-67
2/10	at Cincinnati *	W	80-56
2/12	Old Dominion	W	65-57
2/15	Virginia Tech *	W	69-53
2/17	Central Florida	W	90-67
2/19	at Berry College	W	96-65
2/24	UNC Asheville	W	111-36
3/2	Virginia Tech =	W	67-54
3/3	Cincinnati =	W	61-48
3/12	Middle Tennessee State \$	L	77-78 (ot)

@ Designated Metro Conference Game

\* Metro Conference Game

= Metro Conference Tournament (Columbia, S.C.)

\$ NCAA Tournament, Mid-east Region (Columbia, S.C.)

## 1986-87

Head Coach Nancy Wilson  
Overall Record: 18-12

Metro Conference Record: 8-4

11/28	vs. East Carolina @	W	61-55
11/29	at Georgia Southern @	W	68-51
12/2	at Charlotte	L	55-61
12/4	at #20 NC State	L	42-63
12/6	at Clemson	W	74-65
12/8	Georgia Southern	W	64-60
1/2	#11 Georgia	L	56-69
1/5	at Virginia Tech *	W	60-52
1/7	Marshall	W	66-57
1/9	Cincinnati *	W	86-57
1/12	Louisville *	L	68-69
1/14	at Old Dominion	L	51-77
1/19	at Florida State *	W	63-56
1/22	New Orleans	L	53-54
1/24	at Memphis *	W	78-68
1/26	at Southern Miss *	L	53-55
1/28	North Carolina	L	46-57
2/2	Virginia Tech *	L	65-69
2/7	at Cincinnati *	W	69-60
2/9	at Louisville *	W	52-51
2/11	Clemson	W	57-54
2/14	Memphis *	L	66-70
2/16	Florida State *	W	64-61
2/19	at #9 Tennessee	L	56-80
2/23	Southern Miss *	W	61-46
2/28	Georgia State	W	96-66
3/2	Furman	W	81-63
3/5	vs. Cincinnati =	W	77-46
3/6	at Virginia Tech =	W	59-55
3/7	vs. Southern Miss =	L	66-68

@ Lady Eagle Classic (Statesboro, Ga.)

\* Metro Conference Game

= Metro Conference Tournament (Blacksburg, Va.)

## 1987-88

Head Coach Nancy Wilson  
Overall Record: 23-11

Metro Conference Record: 10-2

• NCAA Tournament Participant •

11/27	vs. Drake @	W	78-49
11/28	vs. #3 Auburn @	L	52-88
12/3	at Northern Illinois	W	83-71
12/1	Charlotte	W	73-63
12/12	at North Carolina	L	73-77
12/16	Appalachian State	L	66-68
12/19	at Georgia Southern	W	76-72
1/2	NC State	L	68-71
1/4	East Carolina	W	71-53
1/11	at Cincinnati *	W	71-44
1/13	at Louisville *	W	57-55
1/16	Southern Miss *	W	76-61
1/18	Memphis *	W	80-62
1/20	#4 Tennessee	L	80-85
1/25	at Florida State *	W	85-55
1/30	Clemson	L	60-62
2/1	Virginia Tech *	W	75-44
2/3	at #13 Georgia	L	60-82
2/6	Louisville *	W	55-45
2/8	Cincinnati *	W	55-53
2/10	at Clemson	L	62-72
2/13	at Southern Miss *	L	70-82
2/15	at Memphis *	L	69-84
2/18	at Furman	W	83-64

2/22	Florida State *	W	96-86
2/26	at Alaska-Anchorage <	W	78-60
2/27	vs. Western Kentucky <	W	65-64
2/28	vs. UNLV <	W	98-97
3/5	at Virginia Tech *	W	73-69
3/7	at Marshall	W	70-58
3/11	vs. Southern Miss =	W	86-77 (ot)
3/12	vs. Memphis =	W	81-70
3/16	Alabama \$	W	77-63
3/20	at #4 Texas \$	L	58-77

@ Sunshine Classic (Orlando, Fla.)

\* Metro Conference Game

< Northern Lights Invitational (Anchorage, Alaska)

= Metro Conference Tournament (Tallahassee, Fla.)

\$ NCAA Tourn., Midwest Region (Columbia, S.C./Austin, Texas)

## 1988-89

Head Coach Nancy Wilson  
Overall Record: 23-7

Metro Conference Record: 10-2

• NCAA Tournament Participant •

11/26	vs. Rhode Island @	W	92-55
11/27	vs. Holy Cross @	W	80-75
12/3	at Appalachian State	W	98-64
12/8 (19)	at Charlotte	W	89-71
12/12 (18)	Georgia Southern	W	89-68
12/14 (18)	South Carolina State	W	110-58
1/4 (17)	North Carolina	W	98-71
1/7 (17)	Memphis *	W	97-72
1/9 (16)	Southern Miss *	W	85-50
1/12 (16)	#6 Georgia	L	73-82
1/14 (16)	at Louisville *	W	81-74
1/16 (15)	at Cincinnati *	W	63-61
1/19 (15)	Old Dominion	L	66-67
1/23 (16)	Florida State *	W	99-82
1/26 (16)	Clemson	W	64-62
1/28 (16)	at Clemson	L	67-74
1/30 (17)	Virginia Tech *	W	86-52
2/2 (17)	at #2 Tennessee	L	54-60
2/4 (17)	at Memphis *	W	81-53
2/6 (16)	at Southern Miss *	L	89-91
2/13 (18)	Cincinnati *	W	58-48
2/15 (18)	at #13 NC State	W	67-62
2/18 (18)	Louisville *	W	89-59
2/20 (14)	at Florida State *	W	76-68
2/25 (14)	at Virginia Tech *	L	59-63
2/27 (17)	at East Carolina	W	84-59
3/1 (17)	DePaul	W	85-56
3/10 (17)	vs. Cincinnati =	W	63-60
3/11 (17)	vs. Southern Miss =	W	92-65
3/15 (17)	Tennessee Tech \$	L	73-77

@ at Worcester, Mass.

\* Metro Conference Game

= Metro Conference Tournament (Memphis, Tenn.)

\$ NCAA Tournament, Midwest Region (Columbia, S.C.)



# Gamecock Basketball



## 1989-90

Head Coach Nancy Wilson

Overall Record: 24-9

Metro Conference Record: 13-1

• NCAA Tournament "Sweet 16" •

11/28 (17)	at #6 Auburn	L	61-78
12/2 (17)	vs. Wright State @	W	86-45
12/3 (17)	at Northern Illinois @	W	87-84 (ot)
12/5 (17)	#5 DePaul	L	58-63
12/9 (17)	Clemson	W	82-64
12/29 (20)	vs. #4 Iowa <	W	82-76
12/30 (20)	vs. #3 Georgia <	L	64-76
1/6 (18)	Tulane *	W	86-52
1/8 (18)	Clemson	W	74-52
1/12 (18)	at South Carolina State	W	94-50
1/13 (18)	Cincinnati *	W	81-41
1/15 (17)	Louisville *	W	65-52
1/20 (17)	#24 Old Dominion	W	75-54
1/22 (18)	Florida State *	W	75-72
1/25 (18)	#3 Tennessee	L	69-70
1/27 (18)	Memphis *	W	79-65
1/29 (15)	#18 Southern Miss *	L	67-69
1/31 (15)	#11 NC State	L	65-90
2/3 (15)	at Tulane *	W	76-55
2/5 (19)	Virginia Tech *	W	72-47
2/10 (19)	at Cincinnati *	W	64-46
2/12 (19)	at Louisville *	W	74-64
2/15 (19)	at #7 Georgia	L	57-72
2/17 (19)	Memphis *	W	90-55
2/21 (20)	at Virginia Tech *	W	67-59
2/26 (17)	#20 Southern Miss *	W	82-72
3/1 (17)	at Florida State *	W	75-59
3/8 (17)	vs. Tulane =	W	71-62
3/9 (17)	vs. Louisville =	W	80-60
3/10 (17)	vs. #22 Southern Miss =	L	88-95 (2ot)
3/14 (19)	Bowling Green \$	W	93-50
3/17 (19)	at #13 Northwestern \$	W	76-67
3/22 (19)	vs. #3 Washington \$	L	61-73

@ Central Fastbreak Fest (DeKalb, Ill.)

< Super Shootout (Hilton Head Island, S.C.)

\* Metro Conference Game

= Metro Conference Tournament (Cincinnati, Ohio)

\$ NCAA Tourn., Mideast Region (Columbia, S.C./Evanston, Ill./Iowa City, Iowa)

## 1990-91

Head Coach Nancy Wilson

Overall Record: 22-9

Metro Conference Record: 12-2

• NCAA Tournament Participant •

11/23 (22)	vs. #7 Texas Tech @	W	67-65
11/24 (22)	vs. #8 NC State @	L	58-62
11/25 (22)	at Hawaii @	W	81-61
12/1 (25)	Georgia Southern	W	82-52
12/8 (22)	#17 Clemson	L	40-73
12/11	#3 Georgia	L	56-74
12/29	#3 Auburn	W	83-76
1/3	Memphis *	W	80-69
1/5	at Coastal Carolina <	W	86-51
1/6	vs. North Carolina <	W	76-69

1/10	VCU	W	69-64
1/12	Louisville *	W	75-67
1/14	Cincinnati *	W	53-47
1/16	#17 Clemson	W	75-62
1/19	at Virginia Tech *	L	67-69
1/21	#25 Florida State *	L	60-69
1/24	at #4 Tennessee	L	61-77
1/26	Tulane *	W	73-49
1/28	Southern Miss *	W	78-63
1/31	at #6 NC State	L	59-72
2/4	at #22 Florida State *	W	92-91 (2ot)
2/9	Louisville *	W	66-62
2/11	at Cincinnati *	W	81-58
2/16	Virginia Tech *	W	66-51
2/18	Memphis *	W	96-49
2/23	at Tulane *	W	79-73
2/25	at Southern Miss *	W	85-74
3/4	vs. Tulane =	W	80-44
3/5	vs. Southern Miss =	W	70-59
3/6	vs. Florida State =	L	53-54
3/13	at Vanderbilt \$	L	64-73

@ Times Rainbow Classic (Honolulu, Hawaii)

< Coastal Carolina Invitational (Myrtle Beach, S.C.)

\* Metro Conference Game

= Metro Conference Tournament (Louisville, Ky.)

\$ NCAA Tournament, Mideast Region (Nashville, Tenn.)

## 1991-92

Head Coach Nancy Wilson

Overall Record: 13-15

SEC Record: 2-9

11/29	vs. Louisville @	L	47-74
11/30	at Maine @	W	56-53
12/3	Kentucky *	L	63-75
12/6	at Charleston Southern	W	86-26
12/7	at C. of Charleston	L	63-66
12/19	vs. Georgia State <	W	57-56
12/20	at UAB <	W	71-68 (ot)
12/28	vs. East Tennessee State ~	W	79-54
12/29	at Richmond ~	L	55-65
12/31	#4 Vanderbilt *	W	72-65
1/4	at #23 LSU *	L	57-62
1/7	at East Tennessee State	W	75-65
1/9	Charlotte	L	52-69
1/11	Alabama *	L	74-80
1/15	#2 Tennessee *	L	58-78
1/18	at #25 Georgia *	L	62-63
1/22	Furman	W	60-53
1/25	#8 Mississippi *	L	67-69
1/30	Old Dominion	W	64-51
2/1	at Arkansas *	L	51-58
2/3	Georgia Southern	W	67-24
2/8	at Florida *	W	66-50
2/12	at #23 Clemson	L	69-81
2/19	South Carolina State	W	72-55
2/22	at Mississippi St. *	L	42-58
2/26	Memphis	W	61-50
3/1	at Auburn *	L	44-71
3/6	vs. #12 Vanderbilt ^	L	47-58

@ Downeast Classic (Bangor, Maine)

\* Southeastern Conference Game

< Lady Blazer Classic (Birmingham, Ala.)

~ Richmond Invitational (Richmond, Va.)

^ SEC Tournament (Albany, Ga.)

## 1992-93

Head Coach Nancy Wilson

Overall Record: 17-10

SEC Record: 5-6

12/1	C. of Charleston	W	78-72
12/4	vs. Nebraska @	L	51-63
12/5	vs. Yale @	W	64-57

12/7	Charleston Southern	W	75-43
12/9	at Kentucky *	L	55-76
12/28	vs. Holy Cross <	L	66-74
12/29	at St. Peter's <	L	55-67
1/2	LSU *	W	66-56
1/4	South Carolina State	W	81-63
1/7	Mississippi St. *	W	72-61
1/9	at Alabama *	L	67-82
1/12	at Old Dominion	W	67-65
1/16	Georgia *	W	77-57
1/20	at Furman	W	56-49
1/23	at Mississippi *	L	57-81
1/25	at Memphis	W	73-68
1/27	East Tennessee State	W	86-53
1/30	Arkansas *	W	76-51
2/3	#19 Clemson	W	55-54
2/6	Florida *	L	53-74
2/10	at Charlotte	W	62-52
2/13	at #2 Vanderbilt *	L	48-58
2/16	Western Carolina	W	69-54
2/18	at #1 Tennessee *	L	57-100
2/25	at South Carolina State	W	58-55
2/27	#3 Auburn *	W	59-47
3/5	vs. Mississippi ^	L	57-59

@ Northwestern Invitational (Evanston, Ill.)

< St. Peter's Invitational (Jersey City, N.J.)

\* Southeastern Conference Game

^ SEC Tournament (Chattanooga, Tenn.)

## 1993-94

Head Coach Nancy Wilson

Overall Record: 14-13

SEC Record: 2-9

11/27	at Old Dominion @	L	69-79
11/28	vs. Miami (Fla.) @	W	71-68
11/30	South Carolina State	W	90-50
12/3	vs. NC State <	W	84-71
12/4	vs. Appalachian State <	L	72-78
12/6	Georgia Southern	W	89-86
12/8	Mississippi St. *	L	83-97
12/29	vs. Georgia State ~	W	79-47
12/30	vs. Austin Peay ~	W	90-51
1/3	C. of Charleston	W	106-72
1/5	at #19 Auburn *	W	64-55
1/8	Kentucky *	L	63-82
1/11	Mississippi *	L	53-78
1/13	at Western Carolina	W	114-56
1/15	at LSU *	W	90-82
1/20	at South Carolina State	W	99-73
1/22	#15 Alabama *	L	77-94
1/26	at East Tennessee State	W	93-83
1/29	at Georgia *	L	76-80
2/2	Furman	W	77-74
2/8	#2 Tennessee *	L	75-91
2/12	at Arkansas *	L	77-87
2/16	at Clemson	L	75-90
2/20	at Florida *	L	68-80
2/23	Charlotte	W	74-65
2/26	#13 Vanderbilt *	L	56-71
3/4	vs. Kentucky ^	L	80-83

@ Old Dominion Invitational (Norfolk, Va.)

< Arizona State Invitational (Tempe, Ariz.)

\* Southeastern Conference Game

~ Coastal Carolina Invitational (Myrtle Beach, S.C.)

^ SEC Tournament (Chattanooga, Tenn.)



# Gamecock Basketball

## 1994-95

Head Coach Nancy Wilson  
Overall Record: 12-15  
SEC Record: 1-10

11/26	vs. Valparaiso @	W	79-53
11/27	at Minnesota @	W	78-75
12/1	Michigan	W	82-78
12/6	Mississippi St. *	W	63-56
12/8	Clemson	W	79-73
12/29	vs. Arkansas State <	L	72-81
12/30	vs. Appalachian State <	L	64-70
12/31	vs. Fairleigh Dickinson <	W	109-86
1/3	Auburn *	L	43-77
1/7	at Kentucky *	L	67-85
1/10	at Georgia Southern	W	79-74
1/12	at #1 Tennessee *	L	55-72
1/14	LSU *	L	78-90
1/18	East Tennessee State	W	81-67
1/22	at #14 Alabama *	L	62-85
1/25	at Furman	L	84-101
1/29	#11 Georgia *	L	58-80
1/31	Campbell	W	76-71
2/4	at #17 Mississippi *	L	58-91
2/7	Appalachian State	W	98-79
2/11	#20 Arkansas *	L	62-63
2/13	Rice	W	87-71
2/15	at Charlotte	L	60-73
2/18	#14 Florida *	L	49-69
2/22	Coastal Carolina	W	89-53
2/26	at #9 Vanderbilt *	L	58-98
3/3	vs. #14 Arkansas ^	L	70-80

@ Dial Classic Tournament (Minneapolis, Minn.)  
\* Southeastern Conference Game  
< Central Florida Tournament (Orlando, Fla.)  
^ SEC Tournament (Chattanooga, Tenn.)

## 1995-96

Head Coach Nancy Wilson  
Overall Record: 16-12  
SEC Record: 2-9

11/24	at Wake Forest @	W	83-69
11/25	vs. Northwestern @	L	78-82
11/27	Furman	W	92-54
11/29	Minnesota	W	73-35
12/1	at Michigan	W	78-69
12/4	Campbell	W	82-59
12/8	Ohio	W	73-59
12/10	at #25 Auburn *	L	50-56
12/18	vs. Marist <	W	95-40
12/19	vs. Tulane <	W	72-66
12/20	vs. Arizona State <	W	83-71
1/3	at Mississippi St. *	L (ot)	61-62
1/8	#2 Vanderbilt *	L	69-80
1/14	at #24 Florida *	L	51-70
1/16	Coastal Carolina	W	92-39
1/21	at #20 Arkansas *	L	58-66
1/24	at Kentucky	W	66-53
1/28	Mississippi *	W	69-66
1/31	at Appalachian State	W	78-77 (ot)
2/5	at #17 Clemson	L	57-75
2/7	Charlotte	W	80-68
2/11	at #1 Georgia *	L	61-79
2/15	#6 Tennessee *	L	73-79 (ot)
2/17	LSU *	L	62-79
2/19	Wofford	W	87-47
2/22	#12 Alabama *	L	68-75 (ot)
2/24	Kentucky *	W	76-65
3/1	vs. Florida ^	L	48-65

@ Wake Forest Invitational (Winston Salem, N.C.)  
\* Southeastern Conference Game  
< Northern Lights Invitational (Anchorage, Alaska)  
^ SEC Tournament (Chattanooga, Tenn.)

## 1996-97

Head Coach Nancy Wilson  
Overall Record: 12-15  
SEC Record: 1-11

11/23	at Campbell	W	65-46
11/26	VCU	L	52-66
11/30	vs. Pepperdine @	W	76-72
12/1	vs. Siena College @	W	82-62
12/6	at Ohio	W	66-62
12/18	#22 Clemson	L	60-66
12/20	C. of Charleston	W	74-54
12/29	vs. Loyola (Md.) <	L	65-86
12/30	vs. Cornell <	W	60-56
1/2	Mississippi St. *	L	71-81
1/5	at #11 Vanderbilt *	L	33-70
1/8	East Tennessee State	W	75-71
1/12	#25 Florida *	L	62-66
1/15	Appalachian State	W	76-63
1/18	#13 Arkansas *	L	71-82
1/22	at Charlotte	W	60-39
1/25	at Mississippi *	L	55-67
1/29	Kentucky *	W	68-59
2/1	#7 Georgia *	L	35-78
2/5	Winthrop	W	90-55
2/9	at #7 Alabama *	L	38-87
2/11	at #9 Tennessee *	L	59-90
2/15	at #13 LSU *	L	66-73
2/19	Auburn *	L	51-81
2/22	at Kentucky *	L	52-76
2/24	at Wofford	W	80-50
2/28	vs. #11 Tennessee ^	L	48-75

@ Harvard Invitational (Cambridge, Mass.)  
< Virginia Tech Classic (Blacksburg, Va.)  
\* Southeastern Conference Game  
^ SEC Tournament (Chattanooga, Tenn.)

## 1997-98

Head Coach Susan Walvius  
Overall Record: 13-14  
SEC Record: 3-11

11/19	at Appalachian State	W	77-61
11/23	Furman	W	84-57
11/25	at Clemson	L	59-73
11/28	vs. UTEP @	W	100-60
11/29	at Nevada @	L	63-72
12/4	at LSU *	L	56-75
12/6	South Carolina State	W	88-65
12/16	at VCU	W	86-79
12/19	Harvard	W	72-69
12/29	vs. Maryland <	L	60-74
12/30	vs. New Hampshire <	W	75-70
1/1	at #20 Auburn *	L	65-70
1/4	Alabama *	L	54-64
1/6	#1 Tennessee *	L	52-94
1/11	at Mississippi St. *	L	62-70
1/14	#5 Vanderbilt *	W	70-66
1/17	at #12 Florida *	L	68-82
1/19	East Carolina	W	67-60
1/24	at Arkansas *	L	67-86
1/28	at #6 Vanderbilt *	L	53-66
1/31	Mississippi *	W	79-72
2/4	at #24 Georgia *	L	61-80
2/8	at Kentucky *	L	73-87
2/14	LSU *	L	67-86
2/17	Charlotte	W	78-71
2/21	Kentucky *	W	67-65
2/26	vs. LSU ^	W	76-61
2/27	vs. Alabama ^	L	72-92

@ Holiday Inn Classic (Reno, Nev.)  
\* Southeastern Conference Game  
< St. Peter's Invitational (Jersey City, N.J.)  
^ SEC Tournament (Columbus, Ga.)

## 1998-99

Head Coach Susan Walvius  
Overall Record: 11-16  
SEC Record: 0-14

11/13	at Florida A&M	W	78-51
11/17	Wofford	W	111-57
11/21	at Charlotte	W	85-71
11/25	UNC Wilmington	W	82-62
11/28	Central Florida	W	80-70
12/1	LSU *	L	73-88
12/5	UNC Asheville	W	80-40
12/17	#14 Clemson	L	67-84
12/22	South Carolina State	W	98-61
12/28	vs. Wis.-Milwaukee @	W	89-63
12/29	vs. Texas-Pan American @	W	109-71
1/3	Auburn *	L	50-62
1/7	at #2 Tennessee *	L	58-87
1/10	Mississippi St. *	L	66-69
1/14	at Vanderbilt *	L	54-81
1/17	#18 Florida *	L	66-78
1/20	at George Mason	W	73-70
1/24	Arkansas *	L	80-88
1/28	Vanderbilt *	L	63-76
1/31	at Mississippi *	L	56-68
2/3	#8 Georgia *	L	58-62
2/7	at #21 Alabama *	L	73-87
2/11	Kentucky *	L	76-78
2/14	at #20 LSU *	L	63-80
2/16	Charleston Southern	W	78-74
2/21	at Kentucky *	L	65-93
2/25	vs. Alabama ^	L	71-82

@ New Year's Classic (Boca Raton, Fla.)  
\* Southeastern Conference Game  
^ SEC Tournament (Chattanooga, Tenn.)

## 1999-2000

Head Coach Susan Walvius  
Overall Record: 13-15  
SEC Record: 3-11

11/19	Charlotte	W	67-61
11/22	Florida A&M	W	73-51
11/24	at Indiana	W	95-79
11/29	at Clemson	L	46-65
12/3	vs. Nevada @	W	63-58
12/4	vs. Arizona State @	L	56-61
12/15	Florida Atlantic	W	98-60
12/18	Georgia Southern <	W	80-59
12/19	Coastal Carolina <	W	67-57 (ot)
12/22	South Carolina State	W	100-55
12/30	at #4 NC State	L	55-69
1/2	George Mason	W	62-48
1/5	Charleston Southern	W	73-38
1/9	at #5 Auburn *	L	50-73
1/14	#2 Tennessee *	L	76-92
1/17	at #21 Mississippi St. *	L	73-86
1/20	Vanderbilt *	W	52-48
1/23	Florida *	L	62-76
1/27	at Arkansas *	L	62-71
1/30	at Florida *	L	63-79
2/3	#13 Auburn *	L	62-71
2/6	Mississippi *	W	75-58
2/10	at Georgia *	L	61-84
2/13	at Kentucky *	L	71-73
2/17	Alabama *	L	67-69
2/20	Kentucky *	W	64-51
2/27	at #9 LSU *	L	55-70
3/3	vs. Vanderbilt ^	L	58-80

@ Wells Fargo Tournament (Tempe, Ariz.)  
< USC Basketball Classic (Columbia, S.C.)  
\* Southeastern Conference Game  
^ SEC Tournament (Chattanooga, Tenn.)



# Gamecock Basketball

## 2000-01

Head Coach Susan Walvius

Overall Record: 11-17

SEC Record: 6-8

11/10	at Rice @	L	56-61
11/22	Indiana	L	58-69
11/24	vs. Montana State <	W	63-52
11/26	vs. #4 Purdue <	L	53-68
11/29	Clemson	L	43-56
12/1	vs. Akron ~	W	77-55
12/2	at Syracuse ~	L	58-73
12/4	#22 NC State	L	48-55
12/10	at Duquesne	L	65-67
12/19	East Tennessee State	W	117-71
12/21	vs. North Carolina >	L	68-74
12/28	at Charlotte	W	61-43
1/2	Arkansas *	W	66-49
1/7	#20 Auburn *	W	87-60
1/11	at #2 Tennessee *	L	45-99
1/14	at Alabama *	W	82-67
1/18	at #16 Vanderbilt *	L	56-85
1/21	#10 Florida *	L	85-97
1/24	at Wofford	W	87-45
1/28	at #10 Florida *	L	53-91
2/1	at Auburn *	W	71-65
2/4	at Mississippi *	L	53-69
2/8	#6 Georgia *	L	55-92
2/11	Kentucky *	W	70-62
2/15	Mississippi St. *	W	76-59
2/18	at Kentucky *	L	59-61
2/25	#14 LSU *	L	72-83
3/1	vs. Mississippi ^	L	68-75

@ Preseason WNIT (Houston, Texas)

< Torneo de Basquetbol (Cancun, Mexico)

~ Carrier Classic (Syracuse, N.Y.)

> ACC-SEC Beach Ball Classic (Myrtle Beach, S.C.)

\* Southeastern Conference Game

^ SEC Tournament (Memphis, Tenn.)



## 2001-02

Head Coach Susan Walvius

Overall Record: 25-7

SEC Record: 10-4

• NCAA Tournament Elite Eight •

11/16	Furman	W	94-74
11/18	Louisiana-Lafayette	W	72-61
11/24	vs. Missouri @	W	72-60
11/25	at #9 Duke @	W	87-81 (ot)
11/28 (25)	at Clemson	L	63-71
11/30 (25)	Duquesne	W	75-61
12/2 (25)	Syracuse	W	76-58
12/4 (23)	Temple	W	68-65
12/8 (23)	Wofford	W	77-53
12/18 (23)	Coastal Carolina	W	94-34
12/20 (23)	vs. #16 North Carolina <	W	85-53
12/28 (17)	Charlotte	W	72-53
12/30 (17)	Florida A&M	W	82-29
1/3 (14)	#6 Vanderbilt *	W	71-52
1/6 (14)	at Mississippi St. *	W	79-64
1/10 (9)	at #15 Georgia *	W	71-64

1/13 (9)	Arkansas *	W	91-66
1/17 (8)	#3 Tennessee *	L	61-80
1/20 (8)	Kentucky *	W	78-49
1/27 (7)	at Arkansas *	L	46-74
2/3 (11)	at #15 Florida *	W	69-59
2/7 (9)	#22 Georgia *	W	64-59
2/10 (9)	at Kentucky *	W	74-73
2/14 (9)	Alabama *	W	69-54
2/17 (9)	at LSU *	L	62-72
2/21 (10)	at Auburn *	L	49-67
2/24 (10)	Mississippi *	W	82-58
3/1 (12)	vs. Arkansas ^	L	61-79
3/16 (13)	Liberty \$	W	69-61
3/18 (13)	#19 Cincinnati \$	W	75-56
3/23 (13)	vs. Drake \$	W	79-65
3/25 (13)	vs. #3 Duke \$	L	68-77

@ Duke Classic (Durham, N.C.)

< ACC-SEC Beach Ball Classic (Myrtle Beach, S.C.)

\* Southeastern Conference Game

^ SEC Tournament (Nashville, Tenn.)

\$ NCAA Tournament (Columbia, S.C./Raleigh, N.C.)

## 2002-03

Head Coach Susan Walvius

Overall Record: 23-8

SEC Record: 9-5

• NCAA Tournament Participant •

11/22	Clemson	W	72-58
11/24	C. of Charleston	W	83-54
11/28	vs. Oregon @	W	67-40
11/30	vs. #18 Boston College @	W	54-51
12/3 (23)	Georgia Southern	W	75-54
12/4 (23)	Wofford	W	99-46
12/16 (18)	Middle Tennessee State	W	65-50
12/18 (18)	Louisiana-Lafayette	W	60-41
12/20 (18)	vs. #13 North Carolina <	L	69-78
12/27 (18)	at Temple	W	57-39
12/29 (18)	Alcorn State	W	96-52
12/31 (16)	South Carolina State	W	85-42
1/4 (16)	Stetson	W	101-39
1/9 (13)	#15 Mississippi St. *	W	83-79
1/12 (13)	at #11 Arkansas *	L	58-67
1/16 (14)	at #17 Vanderbilt *	W	66-57
1/19 (14)	Georgia *	L	59-67
1/23 (15)	at #4 Tennessee *	L	78-97
1/30 (16)	Florida *	W	78-64
2/2 (16)	at Kentucky *	W	49-46
2/6 (16)	#4 LSU *	L	66-69
2/9 (16)	at Alabama *	W	48-34
2/13 (15)	at #16 Georgia *	L	91-97 (2ot)
2/16 (15)	#13 Arkansas *	W	83-59
2/23 (17)	Auburn *	W	65-54
2/27 (16)	Kentucky *	W	97-51
3/2 (16)	at Mississippi *	W	91-68
3/6 (16)	vs. Mississippi ^	W	79-64
3/7 (16)	vs. #10 Mississippi St. ^	L	75-79
3/23 (16)	vs. Chattanooga \$	W	68-54
3/25 (16)	at #15 Penn State \$	L	67-77

@ Paradise Jam Tournament (U.S. Virgin Islands)

< ACC-SEC Beach Ball Classic (Myrtle Beach, S.C.)

\* Southeastern Conference Game

^ SEC Tournament (Little Rock, Ark.)

\$ NCAA Tournament (State College, Pa.)

## 2003-04

Head Coach Susan Walvius

Overall Record: 10-18

SEC Record: 1-13

11/21	at Clemson	L	99-103
11/24	Appalachian State	W	82-66
11/26	Mercer	W	99-78
11/29	Florida A&M	W	96-66

12/2	at Stetson	W	94-66
12/5	vs. Southern Utah @	W	81-79
12/6	at New Mexico @	W	69-52
12/14	at Charlotte	W	84-67
12/18	Louisiana-Lafayette	W	72-59
12/20	vs. #15 North Carolina <	L	53-77
12/30	at Seton Hall	L	46-57
1/3	at #6 Minnesota	L	53-67
1/11	at Alabama *	L	71-74
1/15	#5 Tennessee *	L	58-86
1/18	Arkansas *	L	52-66
1/22	at Florida *	L	56-61
1/25	Kentucky *	L	61-75
1/28	at C. of Charleston	W	84-61
2/1	at #15 LSU *	L	62-82
2/5	Mississippi *	L	65-71
2/8	at #1 Tennessee *	L	58-72
2/12	Alabama *	W	77-51
2/15	at #14 Auburn *	L	58-69
2/19	at Mississippi St. *	L	62-72
2/22	#18 Georgia *	L	50-73
2/26	at Kentucky *	L	54-71
2/29	#24 Vanderbilt *	L	41-62
3/4	vs. #20 Georgia *	L	42-73

@ Southwest Airlines Lobo Shootout (Albuquerque, N.M.)

< ACC-SEC Beach Ball Classic (Myrtle Beach, S.C.)

\* Southeastern Conference Game

^ SEC Tournament (Nashville, Tenn.)

## 2004-05

Head Coach Susan Walvius

Overall Record: 8-21

SEC Record: 2-12

11/14	at Washington @	L	53-65
11/15	vs. UNLV @	L	63-66
11/27	Jacksonville	W	79-54
11/30	Charlotte	L	72-78
12/3	Clemson	L	79-87 (ot)
12/14	Florida A&M	W	88-55
12/16	NC State	L	48-75
12/18	at Middle Tennessee State	L	56-69
12/20	Birmingham Southern	W	66-40
12/22	South Carolina State	W	85-45
12/29	Coastal Carolina <	W	70-50
12/30	Seton Hall <	L	42-53
1/2	at Virginia	L	49-66
1/6	Mississippi St. *	L	48-55
1/9	at #16 Vanderbilt *	L	43-88
1/13	C. of Charleston	W	67-37
1/16	Florida *	L	57-67
1/20	at Alabama *	L	62-75
1/23	at Arkansas *	L	49-61
1/27	#5 Tennessee *	L	53-68
1/30	at Kentucky *	L	50-66
2/6	Auburn *	L	47-56
2/10	at #18 Georgia *	L	51-67
2/13	#1 LSU *	L	36-66
2/17	at #6 Tennessee *	L	44-74
2/20	Alabama *	W	66-57
2/24	Kentucky *	W	60-47
2/27	at Mississippi *	L	51-57
3/3	vs. Mississippi ^	L	50-53

@ WBCA Classic (Seattle, Wash.)

< Carolina Classic (Columbia, S.C.)

\* Southeastern Conference Game

^ SEC Tournament (Greenville, S.C.)



# Gamecock Basketball

## 2005-06

Head Coach Susan Walvius

Overall Record: 17-12

SEC Record: 7-7

• Women's NIT Participant •

11/18	High Point	W	71-35
11/20	Winthrop	W	73-42
11/25	vs. #18 Texas @	L	55-59
11/26	vs. #19 Purdue @	L	48-56
11/29	Georgia Southern	L	66-73
12/13	#14 Minnesota	W	79-61
12/15	Ohio	W	77-49
12/17	South Carolina State	W	75-40
12/19	Savannah State	W	94-37
12/21	Bethune Cookman	W	87-26
12/29	Western Carolina	W	95-53
1/2	at Clemson	W	77-46
1/4	#1 Tennessee *	L	51-66
1/8	at Kentucky *	L	60-72
1/12	at #3 LSU *	L	46-79
1/15	#23 Vanderbilt *	L	59-67
1/22	at Alabama *	W	67-48
1/26	#15 Georgia *	L	65-74
1/29	Arkansas *	W	61-52
2/5	at Mississippi St. *	W	51-46
2/9	Kentucky *	L	71-75
2/12	at Florida *	W	81-63
2/16	at Auburn *	W	58-46
2/19	Mississippi *	W	77-66
2/21	Longwood	W	99-48
2/23	Mississippi St. *	W	75-47
2/26	at #24 Vanderbilt *	L	71-88
3/2	vs. Auburn ^	L	48-64
3/17	at Xavier !	L	65-70 (ot)

@ Junkanoo Jam (Freeport, Bahamas)

\* Southeastern Conference Game

^ SEC Tournament (Little Rock, Ark.)

! Women's NIT (Cincinnati, Ohio)

## 2006-07

Head Coach Susan Walvius

Overall Record: 18-15

SEC Record: 6-8

• Women's NIT Participant •

11/12	East Tennessee State	W	78-53
11/14	at Penn State	L	57-68
11/17	North Carolina A&T	W	117-63
11/20	Clemson	W	80-48
11/24	Mercer	W	77-30
11/25	Louisiana-Lafayette	L	68-83
11/29	at NC State	L	41-53
12/3	Fordham	W	77-38
12/7	#3 Oklahoma	L	51-78
12/20	High Point	W	87-49
12/23	South Carolina State	W	85-42
12/28	Samford	W	64-56
12/30	at UNC Wilmington	W	75-42
1/1	Winthrop	W	75-30
1/4	at Kentucky *	L	55-59
1/8	at #10 Stanford	L	54-69
1/11	#14 Vanderbilt *	L	66-67
1/14	Alabama *	W	95-35
1/18	at #24 Mississippi *	L	57-76
1/21	at Mississippi St. *	L	73-87
1/25	Florida *	W	79-51
1/28	Kentucky *	W	66-56
2/1	at #3 Tennessee *	L	36-72
2/4	#7 LSU *	L	46-49
2/8	at Arkansas *	W	74-69
2/11	at #9 Georgia *	L	57-81
2/15	Auburn *	W	70-61
2/18	at #12 Vanderbilt *	L	65-83

2/25	Mississippi St. *	W	72-66 (ot)
3/1	vs. Auburn *	W	65-63
3/2	vs. #2 Tennessee ^	L	63-81
3/18	Hartford !	W	81-40
3/21	Hofstra !	L	59-64

\* Southeastern Conference Game

^ SEC Tournament (Duluth, Ga.)

! Women's NIT (Columbia, S.C.)

## 2007-08

Head Coach Susan Walvius

Overall Record: 16-16

SEC Record: 4-10

• Women's NIT Participant •

11/9	Saint Francis (Pa.)	W	93-33
11/15	Virginia	W	66-64
11/17	Buffalo	W	66-54
11/20	Penn State	L	63-70
11/23	vs. Illinois @	L	58-91
11/25	at Fla. International @	W	82-66
12/1	UNC Wilmington	W	72-60
12/4	Charleston Southern	W	72-26
12/7	Jackson State	W	82-49
12/17	at #2 Connecticut	L	39-97
12/19	Alabama A&M	W	88-41
12/22	at Clemson	W	64-43
12/30	at #9 Oklahoma	L	63-95
1/3	UNC Asheville	W	80-52
1/6	Savannah State	W	86-47
1/10	at Alabama *	L	54-65
1/13	#2 Tennessee *	L	48-71
1/20	at Mississippi *	L	61-74
1/24	Kentucky *	L	62-66
1/27	Florida *	L	57-60
1/31	at #8 LSU *	L	37-67
2/3	Arkansas *	W	59-50
2/7	at Vanderbilt *	L	48-78
2/10	Mississippi *	W	71-62
2/17	at Auburn *	L	72-83
2/21	Mississippi St. *	L	54-58
2/24	at Florida *	W	69-65
2/28	#20 Georgia *	L	41-55
3/2	at Kentucky *	W	65-57
3/6	vs. Florida ^	L	57-71
3/21	North Carolina A&T !	W	102-74
3/24	at NC State !	L	69-72

@ FIU Thanksgiving Classic (Miami, Fla.)

^ SEC Tournament (Nashville Tenn.)

! Women's NIT (Columbia, S.C./Raleigh, N.C.)

## 2008-09

Head Coach Dawn Staley

Overall Record: 10-18

SEC Record: 2-12

11/16	at Penn State	L	42-56
11/19	Clemson	L	45-52
11/24	Davidson	W	68-47
11/28	vs. Ohio @	W	43-34
11/29	vs. UNC Wilmington @	W	57-54
12/3	at Wake Forest	L	57-74
12/5	High Point	W	73-52
12/16	USC-Upstate	W	71-57
12/19	#3 Stanford	L	47-78
12/21	Charlotte	W	78-76
12/28	#1 Connecticut	L	48-77
12/30	Jacksonville	W	58-50
1/4	at NC State	W	56-55
1/8	#9 Auburn *	L	76-80
1/11	at Georgia *	L	63-69
1/15	#19 Florida *	L	63-77
1/18	at #13 Tennessee *	L	56-68

1/22	at Mississippi *	W	76-67
1/25	#17 Vanderbilt *	L	56-66
1/29	LSU *	L	56-63
2/5	at Kentucky *	L	47-61
2/8	Mississippi *	L	65-66
2/12	at Arkansas *	L	54-58
2/15	Alabama *	W	68-57
2/22	at #15 Florida *	L	66-82
2/26	at Mississippi St. *	L	41-58
3/1	Kentucky *	L	53-70
3/5	vs. Mississippi St. ^	L	39-49

@ Cancun Thanksgiving Classic (Cancun, Mexico)

^ SEC Tournament (Little Rock, Ark.)

## 2009-10

Head Coach Dawn Staley

Overall Record: 14-15

SEC Record: 7-9

11/19	at Charlotte	W (ot)	70-66
11/19	at Clemson	L (2ot)	92-94
11/22	Penn State	W	63-56
11/26	vs. #17 Oklahoma @	L	67-75
11/27	vs. #5 Notre Dame @	L	55-78
11/28	vs. #23 San Diego St. @	W	58-55
12/2	High Point	W	70-52
12/13	NC State	W	74-71
12/17	Wake Forest	W	62-52
12/20	vs. #9 North Carolina <	L	85-93
12/28	vs. Boston Univ. ~	L	67-68
12/29	vs. Brown ~	W	73-46
1/3	#11 LSU *	L	58-70
1/7	at #4 Tennessee *	L	62-79
1/10	at Alabama *	W	80-68
1/14	Kentucky *	W	79-71
1/17	Auburn *	W	63-49
1/21	at #18 LSU *	L	52-69
1/24	at Florida *	L	56-59
1/28	Mississippi *	W	64-50
1/31	#5 Tennessee *	L	55-60
2/4	at Auburn *	W	61-58
2/7	at #14 Georgia *	W	52-42
2/11	Mississippi State *	L	53-55
2/14	Arkansas *	L	68-72
2/21	at #16 Kentucky *	L	50-71
2/25	#24 Georgia *	L	49-65
2/28	at #22 Vanderbilt *	W	73-70
3/4	vs. Mississippi ^	L	63-64

\* Southeastern Conference Game

@ Paradise Jam (St. Thomas, U.S.V.I.)

^ Carolinas Challenge (Myrtle Beach, S.C.)

~ Saint Joseph's Hawk Classic (Philadelphia, Pa.)

^ SEC Tournament (Duluth, Ga.)

Note: Number in parentheses is South Carolina's ranking in Associated Press Poll on the date of the game.



# Gamecock Basketball

## Coaching History

Year	Coach	Won	Lost	Pct.	Conference Record (Finish)	Postseason Finish
1974-75	Pam Backhaus	18	12	.600	--	
1975-76	Frankie Porter	7	15	.318	--	
1976-77	Pam Backhaus	8	18	.308	--	
1977-78	Pam Parsons	24	10	.706	--	AIAW Regionals
1978-79	Pam Parsons	27	10	.730	--	NWIT Champions
1979-80	Pam Parsons	30	6	.833	--	AIAW Final Four
1980-81	Pam Parsons	13	17	.433	--	AIAW Regionals
1981-82	Pam Parsons	*7	0	1.000	--	NCAA Tournament second round
	Terry Kelly	#16	8	.667	--	
1982-83	Terry Kelly	16	12	.571	--	
1983-84	Terry Kelly	18	12	.600	Metro, 7-3 (4th)	
1984-85	Nancy Wilson	18	10	.643	Metro, 8-2 (2nd)	
1985-86	Nancy Wilson	19	11	.633	Metro, 9-1 (1st)	NCAA Tournament first round
1986-87	Nancy Wilson	18	12	.600	Metro, 8-4 (2nd)	
1987-88	Nancy Wilson	23	11	.676	Metro, 10-2 (1st)	NCAA Tournament second round
1988-89	Nancy Wilson	23	7	.767	Metro, 10-2 (T-1st)	NCAA Tournament first round
1989-90	Nancy Wilson	24	9	.727	Metro, 13-1 (1st)	NCAA Tournament Sweet 16
1990-91	Nancy Wilson	22	9	.710	Metro, 12-2 (T-1st)	NCAA Tournament first round
1991-92	Nancy Wilson	13	15	.464	SEC, 2-9 (12th)	
1992-93	Nancy Wilson	17	10	.629	SEC, 5-6 (7th)	
1993-94	Nancy Wilson	14	13	.518	SEC, 2-9 (T-10th)	
1994-95	Nancy Wilson	12	15	.444	SEC, 1-10 (T-10th)	
1995-96	Nancy Wilson	16	12	.571	SEC, 2-9 (T-11th)	
1996-97	Nancy Wilson	12	15	.444	SEC, 1-11 (T-11th)	
1997-98	Susan Walvius	13	15	.464	SEC, 3-11 (11th)	
1998-99	Susan Walvius	11	16	.407	SEC, 0-14 (12th)	
1999-00	Susan Walvius	13	15	.464	SEC, 3-11 (11th)	
2000-01	Susan Walvius	11	17	.611	SEC, 6-8 (T-6th)	
2001-02	Susan Walvius	25	7	.781	SEC, 10-4 (T-2nd)	NCAA Tournament Elite Eight
2002-03	Susan Walvius	23	8	.742	SEC, 9-5 (T-6th)	NCAA Tournament second round
2003-04	Susan Walvius	10	18	.357	SEC, 1-13 (12th)	
2004-05	Susan Walvius	8	21	.276	SEC, 2-12 (12th)	
2005-06	Susan Walvius	17	12	.586	SEC, 7-7 (7th)	Women's NIT first round
2006-07	Susan Walvius	18	15	.545	SEC, 6-8 (8th)	Women's NIT third round
2007-08	Susan Walvius	16	16	.500	SEC, 4-10 (T-9th)	Women's NIT second round
2008-09	Dawn Staley	10	18	.357	SEC, 2-12 (11th)	
2009-10	Dawn Staley	14	15	.483	SEC, 7-9 (T-7th)	
<b>TOTALS</b>	<b>35 seasons</b>	<b>604</b>	<b>462</b>	<b>.567</b>		



**Pam Backhaus** (1974-75, 1976-77)  
26-30 (.464)



**Frankie Porter** (1975-76)  
7-15 (.318)



**Pam Parsons** (1977-82\*)  
101-43 (.701)



**Terry Kelly** (1982-84#)  
50-32 (.610)



**Nancy Wilson** (1984-97)  
231-149 (.608)



**Susan Walvius** (1997-2008)  
165-160 (.508)



**Dawn Staley** (2008-present)  
24-33 (.421)

Notes: \* Resigned after the first seven games of the 1981-82 season  
# Was named acting head coach for the remainder of the 1981-82 season  
South Carolina entered the Metro Conference before the 1983-84 season.  
The 1991-92 season was South Carolina's first in the SEC.

## Record Book

### Wins

1. Nancy Wilson	1984-97	231
2. Susan Walvius	1997-08	165
3. Pam Parsons	1977-82	101
4. Terry Kelly	1982-84	50
5. Pam Backhaus	1974-75, 1976-77	26

### Percentage

1. Pam Parsons	1977-82	101-43	.701
2. Terry Kelly	1982-84	50-32	.610
3. Nancy Wilson	1984-97	231-149	.608
4. Susan Walvius	1997-08	165-160	.508
5. Pam Backhaus	1974-75, 1976-77	26-30	.464

### Years Coached

1. Nancy Wilson	1984-97	13
2. Susan Walvius	1997-08	11
3. Pam Parsons	1977-82	4.5
4. Terry Kelly	1982-84	2.5
5. Dawn Staley	2008-present	2
Pam Backhaus	1974-75, 1976-77	2



# Gamecock Basketball

## Series Records vs. Opponents

Opponent	Overall	Home	Away	Neut.	First Mtg	Last Mtg	Opponent	Overall	Home	Away	Neut.	First Mtg	Last Mtg
Akron	1-0	0-0	0-0	1-0	12/1/00	12/1/00	Georgia State	7-0	3-0	2-0	2-0	12/17/77	12/29/93
Alabama	12-15	7-5	5-8	0-2	2/10/79	1/10/10	Hartford	1-0	1-0	0-0	0-0	3/18/07	3/18/07
Alabama A&M	1-0	1-0	0-0	0-0	12/19/07	12/19/07	Harvard	1-0	1-0	0-0	0-0	12/19/97	12/19/97
Alaska-Anchorage	1-0	0-0	0-0	1-0	2/26/88	2/26/88	Hawaii	3-0	0-0	3-0	0-0	12/3/81	11/25/90
Alcorn State	1-0	1-0	0-0	0-0	12/29/02	12/29/02	High Point	4-1	4-0	0-0	0-1	12/22/78	12/2/09
Anderson	3-6	1-1	0-1	0-1	12/2/74	2/15/78	Hofstra	0-1	0-1	0-0	0-0	3/21/07	3/21/07
Appalachian State	10-4	4-1	4-0	1-3	1/17/75	11/24/03	Holy Cross	1-1	0-0	0-0	1-1	11/27/88	12/28/92
Arizona State	1-1	0-0	0-1	1-0	12/20/95	12/4/99	Illinois	0-1	0-0	0-0	0-1	11/23/07	11/23/07
Arkansas	7-16	6-5	1-9	0-2	2/1/92	2/14/10	Indiana	3-1	1-1	2-0	0-0	12/29/83	11/22/00
Arkansas State	0-1	0-0	0-0	0-1	12/29/94	12/29/94	Iowa	1-0	0-0	0-0	1-0	12/29/89	12/29/89
Auburn	14-19	8-7	5-10	1-2	1/12/80	2/4/10	Jackson State	1-0	1-0	0-0	0-0	12/7/07	12/7/07
Austin Peay	1-0	0-0	0-0	1-0	12/30/93	12/20/93	Jacksonville	2-0	2-0	0-0	0-0	11/27/04	12/30/08
Benedict College	2-0	0-0	1-0	1-0	2/23/78	12/1/78	James Madison	0-2	0-0	0-0	0-2	3/7/75	2/11/77
Berry	2-0	0-0	1-0	1-0	1/13/78	2/19/86	Kansas State	1-1	0-0	1-0	0-1	12/20/80	11/29/81
Bethune-Cookman	1-0	1-0	0-0	0-0	12/21/05	12/21/05	Kentucky	17-27	12-8	5-16	0-3	1/10/79	2/21/10
Birmingham Sthrn.	1-0	1-0	0-0	0-0	12/20/04	12/20/04	Lander	2-0	0-0	0-0	0-0	12/11/74	1/20/75
Boston College	1-0	0-0	0-0	1-0	11/30/02	11/30/02	Liberty	1-0	1-0	0-0	0-0	3/16/02	3/16/02
Boston University	0-1	0-0	0-0	0-1	12/28/09	12/28/09	Longwood	1-0	1-0	0-0	0-0	2/21/06	2/21/06
Bowling Green	1-0	0-0	0-0	1-0	3/14/90	3/14/90	La.-Lafayette	3-1	3-1	0-0	0-0	11/18/01	11/25/06
Brown	1-0	0-0	0-0	1-0	12/29/09	12/29/90	Louisiana Tech	1-3	0-1	0-2	1-0	3/23/80	1/15/83
Buffalo	1-0	1-0	0-0	0-0	11/17/07	11/17/07	Louisville	16-4	8-2	7-1	1-1	1/17/80	11/29/91
California	1-0	0-0	0-0	1-0	3/15/79	3/15/79	Loyola (Md.)	0-1	0-0	0-0	0-1	12/29/96	12/29/96
Campbell	3-0	2-0	1-0	0-0	1/31/95	11/23/96	LSU	3-20	1-10	1-10	1-0	1/4/92	1/21/10
Central Florida	2-0	2-0	0-0	0-0	2/17/86	11/28/98	Maine	1-0	0-0	1-0	0-0	11/30/91	11/30/91
Charleston Southern	5-0	4-0	1-0	0-0	12/6/91	12/4/07	Marist	1-0	0-0	0-0	1-0	12/18/95	12/18/95
Charlotte	16-5	9-2	7-3	0-0	2/23/83	11/16/09	Marshall	3-1	2-0	1-1	0-0	1/8/83	3/7/88
Chattanooga	1-0	0-0	0-0	1-0	3/23/03	3/23/03	Maryland	0-1	0-0	0-0	0-1	12/29/97	12/29/97
Cheyney St.	1-1	1-0	0-1	0-0	1/9/80	1/21/85	Memphis	16-5	10-1	4-3	2-1	3/10/78	1/25/93
Cincinnati	19-1	10-0	7-1	2-0	1/17/84	3/18/02	Mercer	6-2	3-1	2-0	1-0	1/11/75	11/24/06
Claffin	4-2	2-1	1-1	0-0	12/10/74	2/14/79	Miami (Fla.)	2-0	0-0	1-0	1-0	2/28/83	11/28/93
Clemson	22-33	15-10	5-20	2-0	1/10/76	11/19/09	Michigan	3-0	1-0	1-0	1-0	2/8/80	12/1/95
Coastal Carolina	7-0	5-0	1-0	1-0	2/28/75	12/29/04	Middle Tennessee St.	1-2	1-1	0-1	0-0	3/12/86	12/18/04
Coll. of Charleston	13-9	7-0	3-2	2-2	12/6/74	1/13/05	Minnesota	3-1	2-0	1-1	0-0	11/27/94	12/13/05
Columbia College	2-0	0-0	2-0	0-0	1/24/77	1978-79	Mississippi	12-17	8-5	3-8	1-4	11/25/78	3/4/10
Connecticut	0-2	0-1	0-1	0-0	12/17/07	12/28/08	Mississippi State	9-16	7-5	2-9	0-2	12/29/84	2/11/10
Cornell	1-0	0-0	0-0	1-0	12/30/96	12/30/96	Missouri	1-0	0-0	0-0	1-0	11/24/01	11/24/01
Davidson	2-0	1-0	0-0	0-0	2/6/75	11/24/08	Montana State	1-0	0-0	0-0	1-0	11/24/00	11/24/00
DePaul	2-2	2-1	0-1	0-0	1/13/82	12/5/89	Montclair State	1-0	0-0	1-0	0-0	1/7/80	1/7/80
Detroit	1-0	0-0	1-0	0-0	12/3/82	12/3/82	Morehead State	1-0	0-0	0-0	1-0	3/8/79	3/8/70
Dist. of Columbia	1-0	1-0	0-0	0-0	2/23/81	23/23/81	Nebraska	0-1	0-0	0-0	0-1	12/4/92	12/4/92
Drake	3-0	0-0	0-0	3-0	3/17/79	2/23/02	Nevada	1-1	0-0	0-1	1-0	11/29/97	12/3/99
Duke	1-1	0-0	1-0	0-1	11/25/01	3/25/02	New Hampshire	1-0	0-0	0-0	1-0	12/30/97	12/30/97
Duquesne	1-1	1-0	0-1	0-0	12/10/00	11/30/01	New Mexico	1-0	0-0	1-0	0-0	12/6/03	12/6/03
East Carolina	14-1	6-0	5-0	3-0	2/15/75	1/19/98	New Orleans	1-2	1-1	0-0	0-0	2/10/83	1/22/87
East Tennessee St.	10-1	7-0	2-1	1-0	1/19/80	11/12/06	North Carolina	6-8	2-1	2-2	2-3	1/24/76	12/20/03
Elon	0-2	0-1	0-0	0-0	2/5/75	3/6/75	North Carolina A&T	2-0	2-0	0-0	0-0	11/17/06	3/21/08
Erskine	1-0	0-0	0-0	1-0	3/3/77	3/3/77	North Carolina St.	10-18	5-5	4-8	1-4	12/20/77	12/13/09
Fairleigh Dickinson	1-0	0-0	0-0	1-0	12/31/94	12/31/94	North Greenville	1-1	1-0	0-1	0-0	12/11/76	2/2/77
Federal City	1-0	0-0	0-0	0-0	1/17/76	1/17/76	Northern Illinois	3-0	1-0	2-0	0-0	12/29/85	12/3/89
Florida	8-19	3-9	5-8	0-2	12/1/79	1/24/10	Northwestern	2-1	0-0	2-0	0-1	3/16/80	11/25/95
Florida A&M	6-0	5-0	1-0	0-0	2/4/81	12/14/04	Notre Dame	2-1	1-0	1-0	0-1	1/31/81	11/27/09
Florida Atlantic	1-0	1-0	0-0	0-0	12/15/99	12/15/99	Ohio	4-0	2-0	1-0	1-0	12/8/95	11/28/09
Florida International	2-0	0-0	2-0	0-0	2/27/83	11/25/07	Ohio State	1-2	1-0	0-2	0-0	1/9/79	1/8/81
Florida State	16-2	7-1	8-0	1-1	2/12/78	3/6/91	Oklahoma	0-3	0-1	0-1	0-1	12/7/06	11/26/09
Fordham	1-0	1-0	0-0	0-0	12/3/06	12/3/06	Old Dominion	6-9	5-2	1-6	0-1	2/10/77	11/27/93
Francis Marion	11-6	3-1	2-2	1-1	12/7/74	2/20/84	Oregon	2-0	0-0	0-0	2-0	3/16/79	11/28/02
Furman	10-1	7-0	3-1	0-0	1/31/76	11/16/01	Penn State	4-4	2-1	2-3	0-0	2/9/80	11/22/09
George Mason	2-0	1-0	1-0	0-0	1/20/99	1/2/00	Pepperdine	1-0	0-0	0-0	1-0	11/30/96	11/30/96
Georgia	5-29	2-13	2-13	1-3	2/13/76	2/25/10	Pfeiffer	0-1	0-0	0-0	0-1	12/21/78	12/21/78
Georgia Southern	17-2	11-2	6-0	0-0	12/3/77	11/29/05	Pittsburgh	2-0	1-0	1-0	0-0	12/19/81	1/21/84



# Gamecock Basketball

Opponent	Overall	Home	Away	Neut.	First Mtg	Last Mtg	Opponent	Overall	Home	Away	Neut.	First Mtg	Last Mtg
Purdue	0-2	0-0	0-0	0-2	11/26/00	11/26/05	Texas Tech	1-0	0-0	0-0	1-0	11/23/90	11/23/90
Queens College	1-0	0-0	0-0	0-1	1/27/79	1/27/79	Tulane	12-0	3-0	4-0	5-0	1/23/84	12/1/95
Rhode Island	1-0	0-0	0-0	1-0	11/26/88	11/26/88	UAB	3-0	1-0	2-0	0-0	2/19/83	12/20/91
Rice	1-1	1-0	0-1	0-0	2/13/95	11/10/00	UCLA	0-1	0-1	0-0	0-0	1/5/81	1/5/81
Richmond	0-1	0-0	0-1	0-0	12/29/91	12/29/91	UNC Asheville	3-0	3-0	0-0	0-0	2/24/86	1/3/08
Rutgers	1-1	1-0	0-1	0-0	1/6/82	1/4/83	UNC Greensboro	2-1	0-0	0-0	0-0	1/24/75	2/14/75
Saint Francis (Pa.)	1-0	1-0	0-0	0-0	11/9/07	11/9/07	UNC Wilmington	4-0	2-0	1-0	1-0	11/25/98	11/29/08
Saint Joseph's (Pa.)	2-0	0-0	1-0	1-0	1/26/79	1/2/82	UNLV	1-2	0-0	0-1	1-1	11/25/85	11/15/04
Samford	1-0	1-0	0-0	0-0	12/28/06	12/28/06	USC-Aiken	1-0	0-0	1-0	0-0	2/24/79	2/24/79
San Diego State	1-0	0-0	0-0	1-0	11/25/09	11/25/09	USC-Upstate	1-0	1-0	0-0	0-0	12/16/08	12/16/08
San Francisco	0-1	0-0	0-0	0-1	12/19/80	12/19/80	UTEP	1-0	0-0	0-0	1-0	11/28/97	11/28/97
Savannah State	2-0	2-0	0-0	0-0	12/19/05	1/6/08	Valdosta State	1-1	0-1	1-0	0-0	2/12/79	1/21/80
Seton Hall	0-2	0-1	0-1	0-0	12/30/03	12/30/04	Valparaiso	1-0	0-0	0-0	1-0	11/26/94	11/26/94
Siena College	1-0	0-0	0-0	1-0	12/1/96	12/1/96	Vanderbilt	6-20	4-7	2-11	0-2	3/13/91	2/28/10
South Carolina St.	21-9	15-2	4-3	0-0	1/16/75	12/23/06	Virginia	2-3	1-1	1-2	0-0	2/28/81	11/15/07
Southern California	1-0	0-0	1-0	0-0	3/12/80	3/12/80	Va. Commonwealth	2-1	1-1	1-0	0-0	1/10/91	12/16/97
Southern Methodist	2-1	1-0	1-0	0-1	12/8/80	12/28/84	Virginia Tech	15-6	9-1	6-4	0-1	12/8/79	2/16/91
Southern Miss	11-8	6-1	2-5	3-2	1/25/84	3/5/91	Voorhees	5-0	1-0	1-0	0-0	2/27/75	2/28/77
Southern Utah	1-0	0-0	0-0	1-0	12/5/03	12/5/03	Wake Forest	2-1	1-0	0-1	1-0	11/24/95	12/17/09
St. Augustine's	1-0	0-0	0-0	0-0	2/1/75	2/1/75	Washington	0-2	0-0	0-1	0-1	3/22/90	11/22/04
St. Peter's	0-1	0-0	0-1	0-0	12/29/92	12/29/92	Western Carolina	4-0	3-0	1-0	0-0	12/17/83	12/29/05
Stanford	0-2	0-1	0-1	0-0	1/8/07	12/19/08	Western Kentucky	1-0	0-0	0-0	1-0	2/27/88	2/27/88
Stephen F. Austin	1-0	1-0	0-0	0-0	3/17/80	3/17/80	Wheeling College	1-0	1-0	0-0	0-0	1/13/79	1/13/79
Stetson	4-0	2-0	2-0	0-0	2/19/82	12/2/03	William Penn	1-0	0-0	0-0	1-0	11/28/81	11/28/81
Syracuse	1-1	1-0	0-1	0-0	12/2/00	12/2/01	Winthrop	6-5	5-0	0-2	0-0	2/19/75	1/1/07
Temple	2-0	1-0	1-0	0-0	12/4/01	12/17/02	Wis.-Milwaukee	1-0	0-0	0-0	1-0	12/28/98	12/28/98
Tennessee	1-40	1-17	0-19	0-4	1/15/79	1/31/10	Wofford	6-0	4-0	2-0	0-0	2/19/96	12/4/02
Tennessee Tech	4-2	4-1	0-1	0-0	1978-79	3/15/89	Wright State	1-0	0-0	0-0	1-0	12/2/89	122/89
Texas	0-2	0-0	0-1	0-1	3/20/88	11/25/05	Xavier	0-1	0-0	0-1	0-0	3/17/06	3/17/06
Texas-Pan American	1-0	0-0	0-0	1-0	12/29/98	12/29/98	Yale	1-0	0-0	0-0	1-0	12/5/92	12/5/92

## Series Records vs. Conferences

<b>America East</b>	<b>3-1</b>	<b>Atlantic Coast</b>	<b>77-73</b>	<b>Big 12</b>	<b>3-7</b>	<b>Big South</b>	<b>27-6</b>
Boston University	0-1	Boston College	1-0	Kansas State	1-1	Birmingham Southern	1-0
Hartford	1-0	Clemson	22-33	Missouri	1-0	Charleston Southern	5-0
Maine	1-0	Duke	1-1	Nebraska	0-1	Coastal Carolina	7-0
New Hampshire	1-0	Florida State	16-2	Oklahoma	0-3	High Point	4-1
<b>American Midwest (NAIA)</b>	<b>2-0</b>	Maryland	0-1	Texas	0-2	Liberty	1-0
Columbia College	2-0	Miami (Fla.)	2-0	Texas Tech	1-0	UNC Asheville	3-0
<b>Atlantic 10</b>	<b>23-8</b>	North Carolina	6-8	<b>Big East</b>	<b>43-14</b>	Winthrop	6-5
Charlotte	16-5	North Carolina State	10-18	Cincinnati	19-1	<b>Big Ten</b>	<b>17-12</b>
Duquesne	1-1	Virginia	2-3	Connecticut	0-2	Illinois	0-1
Fordham	1-0	Virginia Tech	15-6	DePaul	2-2	Indiana	3-1
Rhode Island	1-0	Wake Forest	2-1	Louisville	16-4	Iowa	1-0
Richmond	0-1	<b>Atlantic Sun</b>	<b>27-3</b>	Notre Dame	2-1	Michigan	3-0
Saint Joseph's	2-0	Campbell	3-0	Pittsburgh	2-0	Minnesota	3-1
Temple	2-0	East Tennessee State	10-1	Rutgers	1-1	Northwestern	2-1
Xavier	0-1	Florida Atlantic	1-0	Seton Hall	0-2	Ohio State	1-2
		Jacksonville	2-0	Syracuse	1-1	Penn State	4-4
		Mercer	6-2	<b>Big Sky</b>	<b>1-0</b>	Purdue	0-2
		Stetson	4-0	Montana State	1-0	<b>Big West</b>	<b>1-1</b>
		USC-Upstate	1-0			Nevada	1-1
						<b>Carolinas-Virginia Athletic</b>	<b>0-1</b>
						Pfeiffer	0-1
						<b>Central Intercoll. Ath. (D-II)</b>	<b>1-0</b>
						St. Augustine's	1-0



# Gamecock Basketball

<b>Colonial Athletic</b>	<b>21-13</b>	<b>Metro Atlantic Athletic</b>	<b>2-2</b>	<b>Pacific West (D-II)</b>	<b>1-0</b>	<b>Sun Belt</b>	<b>8-6</b>
George Mason	2-0	Loyola (Md.)	0-1	Alaska-Anchorage	1-0	Arkansas State	0-1
Georgia State	7-0	Marist	1-0			Florida International	2-0
Hofstra	0-1	Seina College	1-0	<b>Patriot League</b>	<b>1-1</b>	Louisiana-Lafayette	3-1
James Madison	0-2	St. Peter's	0-1	Holy Cross	1-1	Middle Tennessee State	1-2
Old Dominion	6-9					New Orleans	1-2
UNC Wilmington	4-0	<b>Mid-American</b>	<b>10-0</b>	<b>Peach Belt (D-II)</b>	<b>14-6</b>	Western Kentucky	1-0
Virginia Commonwealth	2-1	Akron	1-0	Francis Marion	11-6		
		Bowling Green	1-0	Lander	2-0	<b>West Coast</b>	<b>1-1</b>
<b>Conference Carolinas (D-II)</b>	<b>4-6</b>	Buffalo	1-0	USC-Aiken	1-0	Pepperdine	1-0
Anderson	3-6	Northern Illinois	3-0			San Francisco	0-1
Erskine	1-0	Ohio	4-0	<b>Southeastern</b>	<b>94-238</b>		
				Alabama	12-15	<b>W.Va. Intercol. Ath. (D-II)</b>	<b>1-1</b>
<b>Conference USA</b>	<b>65-17</b>	<b>Mid-Continent</b>	<b>2-0</b>	Arkansas	7-16	Wheeling College	1-0
Central Florida	2-0	Southern Utah	1-0	Auburn	14-19		
East Carolina	14-1	Valpariso	1-0	Florida	8-19	<b>Western Athletic</b>	<b>4-3</b>
Marshall	3-1			Georgia	5-29	Hawaii	3-0
Memphis	16-5	<b>Mid-Eastern Athletic</b>	<b>30-9</b>	Kentucky	17-27	Louisiana Tech	1-3
Rice	1-1	Bethune-Cookman	1-0	LSU	3-20		
Southern Methodist	2-1	Florida A&M	6-0	Mississippi	12-17	<b>Independent (D-I)</b>	<b>3-0</b>
Southern Miss	11-8	North Carolina A&T	2-0	Mississippi State	9-16	Longwood	1-0
Tulane	12-0	South Carolina State	21-9	Tennessee	1-40	Savannah State	2-0
UAB	3-0			Vanderbilt	6-20		
UTEP	1-0	<b>Midwest Classic</b>	<b>1-0</b>			<b>Independent (D-II)</b>	<b>2-1</b>
		William Penn	1-0	<b>Southern</b>	<b>65-19</b>	District of Columbia	1-0
<b>East Coast (D-II)</b>	<b>1-0</b>			Appalachian State	10-4	North Greenville	1-1
Queens College	1-0	<b>Missouri Valley</b>	<b>3-0</b>	Chattanooga	1-0		
		Drake	3-0	College of Charleston	13-9	<b>Independent (NAIA)</b>	<b>5-0</b>
<b>ECAC</b>	<b>2-1</b>			Davidson	2-0	Voorhees	5-0
Cheyney State	1-1	<b>Mountain West</b>	<b>3-2</b>	Elon	0-2		
Montclair State	1-0	New Mexico	1-0	Furman	10-1		
		San Diego State	1-0	Georgia Southern	17-2		
<b>Great West</b>	<b>1-0</b>	UNLV	1-2	UNC Greensboro	2-1		
Texas-Pan American	1-0			Western Carolina	4-0		
		<b>Northeast</b>	<b>2-0</b>	Wofford	6-0		
<b>Gulf South (D-II)</b>	<b>1-1</b>	Fairleigh Dickinson	1-0			<b>Southern Inter. Athletic (D-II)</b>	<b>6-2</b>
Valdosta State	1-1	Saint Francis (Pa.)	1-0	Calfin	4-2	Benedict College	2-0
<b>Horizon League</b>	<b>3-0</b>	<b>Ohio Valley</b>	<b>7-2</b>	<b>Southern States Ath. (NAIA)</b>	<b>2-0</b>	Berry College	2-0
Detroit	1-0	Austin Peay	1-0				
Wisconsin-Milwaukee	1-0	Morehead State	1-0	<b>Southland</b>	<b>1-0</b>	Stephen F. Austin	1-0
Wright State	1-0	Samford	1-0				
		Tennessee Tech	4-2	<b>Southwestern Athletic</b>	<b>3-0</b>	Alabama A&M	1-0
<b>Ivy League</b>	<b>3-0</b>			Alcorn State	1-0	Jackson State	1-0
Cornell	1-0	<b>Pac-10</b>	<b>5-6</b>				
Harvard	1-0	Arizona State	1-1				
Yale	1-0	California	1-0				
		Oregon	2-0				
		Southern California	1-0				
		Stanford	0-2				
		UCLA	0-1				
		Washington	0-2				



# Gamecock Basketball

## Series History vs. Opponents

<b>Akron</b>	<b>1-0</b>	2/7/95	W	98-79	H	2/15/04	L	58-69	A	<b>Charlotte</b>	<b>16-5</b>						
12/01/00	W	77-55	N	1/31/96	W	78-77	A	2/6/05	L	47-56	H						
<b>Alabama</b>	<b>12-15</b>	1/15/97	W	76-63	H	2/16/06	W	58-46	A	2/23/83	L	72-77	A				
2/10/79	W	80-62	H	11/19/97	W	77-61	A	3/2/06	L	48-64	N	2/27/84	W	79-63	H		
1/30/80	W	58-47	A	11/24/03	W	82-66	H	2/15/07	W	70-61	H	1/18/86	W	76-58	H		
1/20/82	L	55-59	A	<b>Arizona State</b>	<b>1-1</b>	2/17/08	L	72-83	A	3/1/07	W	65-63	N	12/2/86	L	55-61	A
3/16/88	W	77-63	H	12/20/95	W	83-71	N	1/8/09	L	76-80	H	12/12/87	W	73-63	H		
1/11/92	L	74-80	H	12/4/99	L	61-56	N	1/17/10	W	63-49	H	12/8/88	W	89-71	A		
1/9/93	L	67-82	A	<b>Arkansas</b>	<b>7-16</b>	2/15/07	W	61-58	A	2/10/93	W	62-52	A	1/9/92	L	52-69	H
1/22/94	L	77-94	H	2/1/92	L	51-58	A	2/4/10	W	61-58	A	2/23/94	W	74-65	H		
1/22/95	L	62-85	A	1/30/93	W	76-51	H	<b>Austin Peay</b>	<b>1-0</b>	2/15/95	L	60-73	A	2/7/96	W	80-68	H
2/22/96	L	75-68	H	2/12/94	L	77-87	A	12/30/93	W	90-51	N	1/22/97	W	60-39	A		
2/9/97	L	38-87	A	2/11/95	L	62-63	H	<b>Benedict College</b>	<b>2-0</b>	2/17/98	W	78-71	H	11/21/98	W	85-71	A
1/4/98	L	54-64	H	3/3/95	L	70-80	N	2/23/78	W	74-44	N	11/19/99	W	67-61	H		
2/27/98	L	72-92	N	1/21/96	L	58-66	A	12/1/78	W	86-45	A	12/28/00	W	61-43	A		
2/7/99	L	73-87	A	1/18/97	L	71-82	H	<b>Berry</b>	<b>2-0</b>	12/28/01	W	72-53	H	12/28/01	W	72-53	H
2/25/99	L	71-82	N	1/24/98	L	67-86	A	1/13/78	W	90-80	N	12/14/03	W	84-67	A		
2/17/00	L	69-67	H	1/24/99	L	80-88	H	2/19/86	W	96-65	A	11/30/04	L	72-78	H		
1/14/01	W	82-67	A	1/27/00	L	87-79	A	<b>Bethune-Cookman</b>	<b>1-0</b>	12/21/08	W	78-76	H	12/21/08	W	78-76	H
2/14/02	W	69-54	H	1/2/01	W	82-67	H	12/21/05	W	87-26	H	11/16/09	W	70-66 (OT)	A		
2/9/03	W	48-34	A	1/13/02	W	91-66	H	<b>Birmingham Southern</b>	<b>1-0</b>	<b>Chattanooga</b>	<b>1-0</b>						
1/11/04	L	71-74	A	1/27/02	L	46-74	A	12/20/04	W	66-40	H	3/23/03	W	68-54	N		
2/12/04	W	77-51	H	3/1/02	L	61-79	N	<b>Boston College</b>	<b>1-0</b>	<b>Cheyney State</b>	<b>1-1</b>						
1/20/05	L	62-75	A	1/12/03	L	58-67	A	11/30/02	W	54-51	N	1/9/80	L	57-60	A		
2/20/05	W	66-57	H	2/16/03	W	83-59	H	<b>Boston University</b>	<b>0-1</b>	12/28/09	L	67-68	N	1/21/85	W	73-60	H
1/22/06	W	67-48	A	1/18/04	L	52-66	H	<b>Bowling Green</b>	<b>1-0</b>	<b>Cincinnati</b>	<b>19-1</b>						
1/14/07	W	95-35	H	1/23/05	L	49-61	A	3/14/90	W	93-50	H	1/17/84	L	77-80	A		
1/10/08	L	54-65	A	1/29/06	W	61-52	H	<b>Brown</b>	<b>1-0</b>	12/29/09	W	73-46	N	2/12/84	W	112-102	H
2/15/09	W	68-57	H	2/8/07	W	74-69	A	<b>Buffalo</b>	<b>1-0</b>	<b>California</b>	<b>1-0</b>			1/24/85	W	78-77	A
1/10/10	W	80-68	A	2/3/08	W	59-50	H	11/17/07	W	66-54	H	2/9/85	W	80-65	H		
<b>Alabama A&amp;M</b>	<b>1-0</b>	2/12/09	L	54-58	A	<b>Bethune-Cookman</b>	<b>1-0</b>	<b>Boston College</b>	<b>1-0</b>	11/30/02	W	54-51	N	1/25/86	W	67-63	H
12/19/07	W	88-41	H	2/14/10	L	68-72	H	12/28/09	L	67-68	N	2/10/86	W	80-56	A		
<b>Alaska-Anchorage</b>	<b>1-0</b>	2/14/10	L	68-72	H	<b>Birmingham Southern</b>	<b>1-0</b>	<b>Bowling Green</b>	<b>1-0</b>	12/20/04	W	66-40	H	3/3/86	W	61-48	H
2/26/88	W	78-60	A	<b>Arkansas State</b>	<b>0-1</b>	12/29/94	L	72-81	N	<b>Boston University</b>	<b>0-1</b>	1/9/87	W	86-57	H		
<b>Alcorn State</b>	<b>1-0</b>	2/26/88	W	78-60	A	<b>Auburn</b>	<b>14-19</b>	1/12/80	W	77-50	A	2/7/87	W	69-60	A		
12/29/02	W	96-52	H	1/12/80	W	77-50	A	2/16/81	W	91-69	H	3/5/87	W	77-46	N		
<b>Anderson</b>	<b>3-6</b>	1/12/80	W	77-50	A	2/16/81	W	91-69	H	1/11/88	W	71-44	A	2/8/88	W	55-53	H
12/2/74	L	60-99		2/16/81	W	91-69	H	1/11/82	L	50-65	A	1/16/89	W	63-61	A		
1/10/75	W	74-73		1/11/82	L	50-65	A	2/5/83	L	38-56	A	2/13/89	W	58-48	H		
1/28/75	W	80-63		2/5/83	L	38-56	A	1/30/84	W	65-64	H	3/10/89	W	63-60	N		
2/7/76	L	53-66		1/30/84	W	65-64	H	1/9/85	L	50-61	H	1/13/90	W	81-41	H		
2/12/76	L	60-69	N	1/9/85	L	50-61	H	11/28/87	L	52-88	N	2/10/90	W	64-46	A		
1976	L	76-82		11/28/87	L	52-88	N	11/28/89	L	61-78	A	1/14/91	W	53-47	H		
1/31/77	L	65-78	H	11/28/89	L	61-78	A	12/29/90	W	83-76	H	2/11/91	W	81-58	A		
2/24/77	L	54-56	A	12/29/90	W	83-76	H	3/1/92	L	44-71	A	3/18/02	W	75-56	H		
2/15/78	W	87-64	H	3/1/92	L	44-71	A	2/27/93	W	59-47	H	<b>Claffin</b>	<b>4-2</b>				
<b>Appalachian State</b>	<b>10-4</b>	1/3/95	L	43-77	H	1/3/95	L	43-77	H	2/17/86	W	90-67	H	12/10/74	W	71-67	
1/17/75	W	55-53		12/10/95	L	50-56	A	11/28/98	W	80-70	H	12/7/76	L	81-61	A		
2/19/77	L	68-89	N	2/19/97	L	51-81	H	<b>Charleston Southern</b>	<b>5-0</b>	12/6/91	W	86-26	A	1/18/77	L	81-88	H
2/10/78	W	81-59	N	1/1/98	L	65-70	A	12/7/92	W	75-43	H	12/5/77	W	81-61	A		
11/29/82	W	95-59	H	1/3/99	L	50-62	H	2/16/99	W	78-74	H	1/24/78	W	103-51	H		
12/5/83	W	80-60	A	1/9/00	L	73-50	A	1/5/00	W	73-38	H	2/14/79	W	100-63	H		
12/16/87	L	66-68	H	2/3/00	L	71-62	H	12/4/07	W	72-26	H						
12/3/88	W	98-64	A	1/7/01	W	66-49	H										
12/4/93	L	72-78	N	2/1/01	W	71-65	A										
12/30/94	L	64-70	N	2/21/02	L	49-67	A										
				2/23/03	W	65-64	H										



# Gamecock Basketball

## Clemson 22-33

1/10/76	L	61-66	
2/23/76	L	62-73	
1/22/77	L	60-92	H
2/23/77	L	74-80	A
12/10/77	W	69-66	H
1/7/78	L	66-69	A
1/14/78	L	66-79	A
12/6/78	W	77-60	H
2/3/79	L	63-70	A
3/7/79	W	75-74	N
12/5/79	L	73-75	A
2/2/80	W	88-72	H
3/1/80	W	89-55	N
12/6/80	L	86-67	H
2/7/81	L	70-78	A
3/10/81	W	81-64	A
12/12/81	W	82-74	A
2/6/82	W	99-91	H
12/8/82	W	73-58	H
1/22/83	L	73-89	A
12/3/83	L	77-80	A
2/11/84	L	73-81	H
12/5/84	L	62-70	H
2/25/85	L	61-83	A
12/7/85	L	61-62	A
2/3/86	W	86-72	H
12/6/86	W	74-65	A
2/11/87	W	57-54	H
1/30/88	L	60-62	H
2/10/88	L	62-72	A
1/26/89	W	64-62	H
1/28/89	L	67-74	A
12/9/89	W	82-64	H
1/8/90	W	74-52	H
12/8/90	L	40-73	H
1/16/91	W	75-62	H
2/12/92	L	69-81	A
2/3/93	W	55-54	H
2/16/94	L	75-90	A
12/8/94	W	79-73	H
2/5/96	L	57-75	A
12/18/96	L	60-66	H
11/25/97	L	59-73	A
12/17/98	L	67-84	H
11/29/99	L	65-46	A
11/29/00	L	43-56	H
11/28/01	L	63-71	A
11/22/02	W	72-58	H
11/21/03	L	99-103 (OT)	A
12/3/04	L	79-87 (OT)	H
1/2/06	W	77-46	A
11/20/06	W	80-48	H
12/22/07	W	64-43	A
11/19/08	L	45-52	H
11/19/10	L	92-94 (2OT)	A

## Coastal Carolina 7-0

2/28/75	W	66-47	N
1/5/91	W	86-51	A
2/22/95	W	89-53	H
1/16/96	W	92-39	H
12/19/99	W	67-57	H
12/18/01	W	94-34	H
12/29/04	W	70-50	H

## College of Charleston 13-9

12/6/74	W	86-74	
2/12/75	L	55-59	
1/26/76	L	93-116	
1976	L	56-65	
1976	L	70-74	
1/11/77	L	68-94	A
2/26/77	L	61-80	H
12/22/77	L	61-62	N
2/6/78	W	82-69	A
2/11/78	L	63-68	N
2/18/78	W	69-64	H
2/25/78	W	85-81	N
3/4/78	W	84-80	N
12/15/78	W	79-63	H
2/7/79	W	73-51	A
12/7/91	L	63-66	A
12/1/92	W	72-78	H
1/3/94	W	106-72	H
12/20/96	W	74-54	H
11/24/02	W	83-54	H
1/28/04	W	84-61	A
1/13/05	W	67-37	H

## Columbia College 2-0

1/24/77	W	87-61	A
1978	W	119-70	A

## Connecticut 0-2

12/17/07	L	39-97	A
12/28/08	L	48-77	H

## Cornell 1-0

12/30/96	W	60-56	N
----------	---	-------	---

## Davidson 1-0

2/6/75	W	75-48	
11/24/08	W	68-47	H

## DePaul 2-2

1/13/82	L	72-80	A
3/2/83	W	79-58	H
12/5/89	L	58-63	H
3/1/89	W	85-56	H

## Detroit 1-0

12/3/82	W	75-47	A
---------	---	-------	---

## District of Columbia 1-0

2/23/81	W	97-63	H
---------	---	-------	---

## Drake 3-0

3/17/79	W	74-71	N
11/27/87	W	78-49	N
3/23/02	W	79-65	N

## Duke 1-1

11/25/01	W	87-81 (OT)	A
3/25/02	L	68-77	N

## Duquesne 1-1

12/10/00	L	65-67	A
11/30/01	W	75-61	H

## East Carolina 14-1

2/15/75	L	64-74	
2/18/77	W	74-44	N
3/11/78	W	77-70	N
12/11/78	W	86-64	A
1/26/80	W	97-54	H
2/27/82	W	86-81	A
3/14/82	W	79-54	H
1/28/84	W	67-51	H
2/25/84	W	64-55	A
12/15/84	W	68-54	H
1/2/85	W	83-61	A
11/28/86	W	61-55	N
1/4/88	W	71-53	H
2/27/89	W	84-59	A
1/19/98	W	67-60	H

## East Tennessee State 10-1

1/19/80	W	103-60	H
1/18/82	W	64-63	H
2/14/83	L	59-70	A
12/28/91	W	79-54	N
1/7/92	W	75-65	A
1/27/93	W	86-53	H
1/26/94	W	93-83	A
1/18/95	W	81-67	H
1/8/97	W	75-71	H
12/19/00	W	117-71	H
11/12/06	W	78-53	H

## Elon 0-2

2/5/75	L	79-90	
3/6/75	L	77-82	A

## Erskine 1-0

3/3/77	W	73-71	N
--------	---	-------	---

## Fairleigh Dickinson 1-0

12/31/94	W	109-86	N
----------	---	--------	---

## Federal City 1-0

1/17/76	W	86-72	
---------	---	-------	--

## Florida 8-19

12/1/79	W	93-50	A
1/21/81	W	86-48	H
2/8/92	W	66-50	A
2/6/93	L	53-74	H
2/20/94	L	68-80	A
2/18/95	L	49-69	H
1/14/96	L	51-70	A
3/1/96	L	48-65	N
1/12/97	L	62-66	H
1/17/98	L	68-82	A
1/17/99	L	66-78	H
1/23/00	L	76-62	H
1/30/00	L	79-63	A
1/21/01	L	85-97	H
1/28/01	L	53-91	A
2/3/02	W	69-59	A
1/30/03	W	78-64	H
1/22/04	L	56-61	A
1/16/05	L	57-67	H
2/12/06	W	81-63	A
1/25/07	W	79-51	H
1/27/08	L	57-60	H
2/24/08	W	69-65	A
3/6/08	L	57-71	N
1/15/09	L	63-77	H
2/22/09	L	66-82	A
1/24/10	L	56-59	A



Jocelyn Penn helped South Carolina into the 2002 NCAA Elite Eight with 19 points and eight rebounds against Drake. It is the farthest into the NCAA Tournament any Gamecock basketball team has gone – men or women.



# Gamecock Basketball

Florida A&M			6-0
2/4/81	W	100-51	H
11/13/98	W	78-51	A
11/22/99	W	73-51	H
12/30/01	W	82-29	H
11/29/03	W	96-66	H
12/14/04	W	88-55	H

Florida Atlantic			1-0
12/15/99	W	98-60	H

Florida International			2-0
2/27/83	W	87-73	A
11/25/07	W	82-66	A

Florida State			16-2
2/12/78	W	115-52	N
11/29/79	W	93-68	A
1/29/81	W	69-57	H
1/27/82	W	82-81	A
2/6/84	W	69-62	H
1/19/85	W	70-61	A
1/2/86	W	81-57	H
1/19/87	W	63-56	A
2/16/87	W	64-61	H
1/25/88	W	85-55	A
2/22/88	W	96-86	H
1/23/89	W	99-82	H
2/20/89	W	76-68	A
1/22/90	W	75-72	H
3/1/90	W	75-59	A
1/21/91	L	60-69	H
2/4/91	W	92-91	A
3/6/91	L	53-54	N

Fordham			1-0
12/3/06	W	77-38	H

Francis Marion			11-6
12/7/74	W	86-54	
1/10/75	W	75-51	
1/14/75	W	62-50	
1/22/75	W	70-63	
1/28/76	L	77-78	
2/18/76	L	74-91	
1976	W	79-65	
1/12/77	L	58-74	H
2/21/77	L	85-92	A
3/4/77	L	61-65	N
1/28/78	W	64-57	H
2/13/78	W	75-73	A
2/24/78	W	68-64	N
1/17/79	W	69-58	H
2/5/79	W	69-62	A
2/7/83	W	95-89	H
2/20/84	L	72-73	A

Furman			10-1
1/31/76	W	79-59	A
1/29/77	W	111-68	H
3/2/87	W	81-63	H
2/18/88	W	83-64	A
1/22/92	W	60-53	H
1/20/93	W	56-49	A
2/2/94	W	77-74	H

1/25/95	L	84-101	A
11/27/95	W	92-54	H
11/23/97	W	84-57	H
11/16/01	W	94-74	H

George Mason			2-0
1/20/99	W	73-70	A
1/2/00	W	62-48	H

Georgia			5-29
2/13/76	L	60-62	N
2/9/78	W	71-49	N
1/30/82	L	75-82	A
1/22/83	L	72-74	H
1/22/86	L	70-93	A
1/2/87	L	56-69	H
2/3/88	L	60-82	A
1/12/89	L	73-82	H
12/30/89	L	64-76	N
2/15/90	L	57-72	A
12/11/90	L	56-74	H
1/18/92	L	62-63	A
1/16/93	W	77-57	H
1/29/94	L	76-80	A
1/29/95	L	58-80	H
2/11/96	L	79-61	A
2/01/97	L	35-78	H
2/4/98	L	61-80	A
2/3/99	L	58-62	H
2/10/00	L	61-84	A
2/8/01	L	55-92	H
1/10/02	W	71-64	A
2/7/02	W	64-59	H
1/19/03	L	59-67	H
2/13/03	L	91-97 (OT)	A
2/22/04	L	50-73	H
3/4/04	L	42-73	N
2/10/05	L	51-67	A
1/26/06	L	65-74	H
2/11/07	L	57-81	A
2/28/08	L	41-55	H
1/11/09	L	63-69	A
2/7/10	W	52-42	A
2/25/10	L	49-65	H

Georgia Southern			17-2
12/3/77	W	74-59	A
1/25/78	W	87-65	H
12/9/78	W	113-51	H
11/28/79	W	72-69	A
12/3/80	L	91-51	H
2/1/82	W	84-64	H
2/1/84	W	83-61	H
2/4/85	W	81-61	A
11/29/86	W	68-51	A
12/8/86	W	64-60	H
12/19/87	W	76-72	A
12/12/88	W	89-68	H
12/1/90	W	82-52	H
2/4/92	W	67-24	H
12/6/93	W	89-86	H
1/10/95	W	79-74	A
12/18/99	W	80-59	H
12/3/02	W	75-54	H
11/29/05	L	66-73	H

Georgia State			7-0
12/17/77	W	96-69	H
2/4/78	W	60-45	A
2/17/82	W	77-47	H
1/29/83	W	85-68	A
2/28/87	W	96-66	H
12/19/91	W	57-56	N
12/29/93	W	79-47	N

Hartford			1-0
3/18/07	W	81-40	H

Harvard			1-0
12/19/97	W	72-69	H

Hawaii			3-0
12/3/81	W	89-52	A
12/4/81	W	74-46	A
11/25/90	W	81-61	A

High Point			4-1
12/22/78	L	68-69	N
11/18/05	W	71-35	H
12/20/06	W	87-49	H
12/5/09	W	81-61	H
12/2/10	W	70-52	H

Hofstra			0-1
3/21/07	L	59-64	H

Holy Cross			1-1
11/27/88	W	80-75	N
12/28/92	L	66-74	N

Illinois			0-1
11/23/07	L	58-91	N

Indiana			3-1
12/29/83	W	83-76	H
11/30/84	W	74-67	A
11/24/99	W	95-79	A
11/22/00	L	58-69	H

Iowa			1-0
12/29/89	W	82-76	N

Jackson State			1-0
12/7/07	W	82-49	H

Jacksonville			2-0
11/27/04	W	79-54	H
12/30/08	W	58-50	H

James Madison			0-2
3/7/75	L	61-71	N
2/11/77	L	54-73	N

Kansas State			1-1
12/20/80	L	82-62	N
11/29/81	W	81-65	A

Kentucky			17-27
1/10/79	W	66-41	A
1/3/80	W	84-61	H
1/24/81	L	65-70	A

3/14/81	L	69-87	N
2/13/82	W	91-81	H
3/19/82	L	69-73	N
2/2/83	L	77-89	A
12/10/83	L	69-77	H
12/1/84	L	62-75	A
12/3/91	L	63-75	H
12/9/92	L	55-76	A
1/8/94	L	63-82	H
3/4/94	L	80-83	N
1/7/95	L	67-85	A
1/24/96	W	66-53	A
2/24/96	W	76-65	H
1/29/97	W	68-59	H
2/22/97	L	52-76	A
2/8/98	L	73-87	A
2/21/98	W	67-65	H
2/11/99	L	76-78	H
2/21/99	L	65-93	A
2/13/00	L	73-71	A
2/20/00	W	64-51	H
2/11/01	W	70-62	H
2/18/01	L	59-61	A
1/20/02	W	78-49	H
2/10/02	W	74-73	A
2/2/03	W	49-46	A
2/27/03	W	97-51	H
1/25/04	L	61-75	H
2/26/04	L	54-71	A
1/30/05	L	50-66	A
2/24/05	W	60-47	H
1/8/06	L	60-72	A
2/9/06	L	71-75	H
1/4/07	L	55-59	A
1/28/07	W	66-56	H
1/24/08	L	62-66	H
3/2/08	W	65-57	A
2/5/09	L	47-61	A
3/1/09	L	53-70	H
1/14/10	W	79-71	H
2/21/10	L	50-71	A

Lander			2-0
12/11/74	W	80-61	
1/20/75	W	94-38	

Liberty			1-0
3/16/02	W	69-61	H

Longwood			1-0
2/21/06	W	99-48	H

Louisiana-Lafayette			3-1
11/18/01	W	72-61	H
12/18/02	W	60-41	H
12/18/03	W	72-59	H
11/25/06	L	68-83	H

Louisiana Tech			1-3
3/23/80	W	77-69	N
12/9/80	L	70-97	A
1/08/82	L	58-71	H
1/15/83	L	54-94	A



# Gamecock Basketball

## Louisville 16-4

1/17/80	W	98-43	H
1/27/80	W	80-62	A
2/4/84	L	63-66	H
2/22/84	L	74-79	A
1/25/85	W	73-72	A
2/7/85	W	90-73	H
1/27/86	W	83-77	H
2/8/86	W	80-67	A
1/12/87	L	68-69	H
2/9/87	W	52-51	A
1/13/88	W	57-55	A
2/6/88	W	55-45	H
1/14/89	W	81-74	A
2/18/89	W	89-59	H
1/15/90	W	65-52	H
2/12/90	W	74-64	A
3/9/90	W	80-60	N
1/12/91	W	75-67	H
2/9/91	W	66-62	H
11/29/91	L	47-74	N

## Loyola (Md.) 0-1

12/29/96	L	65-86	N
----------	---	-------	---

## LSU 3-20

1/4/92	L	57-62	A
1/2/93	W	66-56	H
1/15/94	W	90-82	A
1/14/95	L	78-90	H
2/17/96	L	62-78	H
2/15/97	L	66-73	A
12/4/97	L	56-75	A
2/14/98	L	67-86	H
2/26/98	W	76-61	N
12/1/98	L	73-88	H
2/14/99	L	63-80	A
2/27/00	L	70-55	A
2/25/01	L	72-83	H
2/17/02	L	62-72	A
2/6/03	L	66-69	H
2/1/04	L	62-82	A
2/13/05	L	36-66	H
1/12/06	L	46-79	A
2/4/07	L	46-49	H
1/31/08	L	37-67	A
1/29/09	L	56-63	H
1/3/10	L	58-70	H
1/21/10	L	52-69	A

## Maine 1-0

11/30/91	W	56-53	A
----------	---	-------	---

## Marist 1-0

12/18/95	W	95-40	N
----------	---	-------	---

## Marshall 3-1

1/8/83	W	87-62	H
1/15/84	L	80-89	A
1/7/87	W	66-57	H
3/7/88	W	70-58	A

## Maryland 0-1

12/29/97	L	60-74	N
----------	---	-------	---

## Memphis 16-5

3/10/78	W	82-80	N
2/19/81	W	76-73	A
2/10/82	W	92-67	H
1/10/83	L	67-79	A
2/14/84	W	75-59	H
3/6/84	L	60-64	N
1/30/85	L	54-57	A
1/4/86	W	69-62	H
1/24/87	W	78-68	A
2/14/87	L	66-70	H
1/18/88	W	80-62	H
2/15/88	L	69-84	A
3/12/88	W	81-70	N
1/7/89	W	97-72	H
2/4/89	W	81-53	A
1/27/90	W	79-65	H
2/17/90	W	90-55	H
1/3/91	W	80-69	H
2/18/91	W	96-49	H
2/26/92	W	61-50	H
1/25/93	W	73-68	A

## Mercer 6-2

1/11/75	L	63-81	
12/15/77	W	74-64	A
12/21/77	W	76-51	N
1/15/81	L	82-54	H
1/5/82	W	56-50	A
1/21/83	W	92-70	H
11/26/03	W	99-78	H
11/24/06	W	77-30	H

## Miami (Fla.) 2-0

2/28/83	W	66-56	A
11/28/93	W	71-68	N

## Michigan 3-0

2/8/80	W	84-50	N
12/01/94	W	82-78	H
12/01/95	W	78-69	A

## Middle Tennessee State 1-2

3/5/86	L	77-78	H
12/16/02	W	65-50	H
12/18/04	L	56-69	A

## Minnesota 3-1

11/27/94	W	78-75	A
11/29/95	W	73-35	H
1/3/04	L	53-63	A
12/13/05	W	79-61	H

## Mississippi 11-16

11/25/78	L	76-84	H
12/12/79	W	68-52	A
2/14/81	W	87-70	H
1/25/92	L	67-69	H
1/23/93	L	57-81	A
3/5/93	L	57-59	N
1/11/94	L	53-78	H
2/4/95	L	58-91	A
1/28/96	W	69-66	H
1/25/97	L	55-67	A
1/31/98	W	79-72	H

1/31/99	L	56-68	A
2/6/00	W	75-58	H
2/4/01	L	53-69	A
3/1/01	L	68-75	N
2/4/02	W	82-58	H
3/2/03	W	91-68	A
3/6/03	W	79-64	N
2/5/04	L	65-71	H
2/27/05	L	51-57	A
3/3/05	L	50-53	N
2/19/06	W	77-66	H
1/18/07	L	57-76	A
1/20/08	L	61-74	A
2/10/08	W	71-62	H
1/22/09	W	76-67	A
2/8/09	L	65-66	H
1/28/10	W	64-50	H
3/4/10	L	63-64	N

## Mississippi State 9-16

12/29/84	W	84-60	H
1/15/86	L	51-57	A
2/22/92	L	42-58	A
1/7/93	W	72-61	H
12/8/93	L	83-97	A
12/6/94	W	63-56	H
1/3/96	L	61-62	A
1/2/97	L	71-81	H
1/11/98	L	62-70	A
1/10/99	L	66-69	H
1/17/00	L	86-73	A
2/15/01	W	76-59	H
1/6/02	W	79-64	A
1/9/03	W	83-79	H
3/7/03	L	75-79	N
2/19/04	L	62-72	A
1/6/05	L	48-55	H
2/5/06	W	51-46	A

2/23/06	W	75-47	H
1/21/07	L	73-87	A
2/25/07	W	72-66 (OT)	H
2/21/08	L	54-48	H
2/26/09	L	41-58	A
3/5/09	L	39-49	N
2/11/10	L	53-55	H

## Missouri 1-0

11/24/01	W	72-60	N
----------	---	-------	---

## Montana State 1-0

11/24/00	W	63-52	N
----------	---	-------	---

## Montclair State 1-0

1/7/80	W	77-64	A
--------	---	-------	---

## Morehead State 1-0

3/8/79	W	70-64	N
--------	---	-------	---

## Nebraska 0-1

12/4/92	L	51-63	N
---------	---	-------	---

## Nevada 1-1

11/29/97	L	63-72	A
12/3/99	W	63-58	N

## New Hampshire 1-0

12/30/97	W	75-70	N
----------	---	-------	---

## New Mexico 1-0

12/6/03	W	69-52	A
---------	---	-------	---

## New Orleans 1-2

2/10/83	W	77-67	H
1/8/86	L	73-79	A
1/22/87	L	53-54	H



With 13 points and six rebounds, Shannel Harris led South Carolina past No. 14 Minnesota on Dec. 13, 2005. It was the Gamecocks' last win over a nationally-ranked team.



# Gamecock Basketball

North Carolina		6-8	
1/24/76	L	65-75	
1/20/79	W	69-60	A
2/16/80	W	94-62	H
3/9/81	W	83-77	A
12/14/85	L	71-72	A
1/28/87	L	46-67	H
12/12/87	L	73-77	A
1/4/89	W	98-71	H
1/6/91	W	76-69	N
12/21/00	L	68-74	N
12/20/01	W	85-53	N
12/20/02	L	69-78	N
12/20/03	L	53-77	N
12/20/10	L	85-93	N

North Carolina A&T		2-0	
11/17/06	W	117-63	H
3/21/08	W	102-74	H

North Carolina State		10-18	
12/20/77	L	73-75	N
1/21/78	L	65-83	A
3/9/78	L	52-77	N
1/4/79	L	60-68	A
2/17/79	W	79-66	H
3/10/79	L	64-67	N
1/14/80	W	78-67	A
2/26/80	W	76-62	H
3/08/80	W	68-55	H
1/6/81	L	78-57	H
3/6/82	W	71-70	A
12/11/82	W	81-76	H
12/7/83	L	74-80	A
12/2/85	L	55-66	H
12/4/86	L	42-63	A
1/2/88	L	68-71	H
2/15/89	W	67-62	A
1/31/90	L	65-90	H
11/24/90	L	58-62	N
1/31/91	L	59-72	A
12/3/94	W	84-71	N
12/30/99	L	69-55	A
12/4/00	L	48-55	H
12/16/04	L	48-75	H
11/29/06	L	41-53	A
3/24/08	L	69-72	A
1/14/09	W	56-55	A
12/13/10	W	74-71	H

North Greenville		1-1	
12/11/76	L	64-71	A
2/2/77	W	77-70	H

Northern Illinois		3-0	
12/29/85	W	86-66	H
12/3/87	W	83-71	A
12/3/89	W	87-84	A

Northwestern		2-1	
3/15/80	W	64-61	A
3/17/90	W	76-67	A
11/25/95	L	78-82	N

Notre Dame		2-1	
1/31/81	W	124-48	A
2/20/82	W	76-54	H
11/27/09	L	55-78	N

Ohio		4-0	
12/8/95	W	73-59	H
12/6/96	W	66-62	A
12/15/05	W	77-49	H
11/28/08	W	43-34	N

Ohio State		1-2	
1/9/79	L	52-56	A
2/18/80	W	75-47	H
1/08/81	L	62-69	A

Oklahoma		0-3	
12/7/06	L	51-78	H
12/30/07	L	63-95	A
11/26/09	L	67-75	N

Old Dominion		6-9	
2/10/77	L	44-63	N
2/19/79	W	73-49	H
2/13/80	L	56-81	A
2/12/81	W	74-64	H
3/13/81	L	71-73	A
2/25/82	L	63-84	A
3/5/83	L	60-72	H
1/16/85	L	72-79	A
2/12/86	W	65-57	H
1/14/87	L	51-77	A
1/19/89	L	66-67	H
1/20/90	W	75-54	H
1/30/92	W	64-51	H
1/12/93	W	67-65	A
11/27/93	L	69-79	A

Oregon		2-0	
3/16/79	W	84-63	N
11/28/02	W	67-40	N

Penn State		4-4	
2/9/80	W	71-70	A
2/15/82	W	77-76	A
1/18/83	W	66-63	H
3/25/03	L	67-77	A
11/14/06	L	57-68	A
11/20/07	L	63-70	H
11/16/08	L	42-56	A
11/22/10	W	63-56	H

Pepperdine		1-0	
11/30/96	W	76-72	N

Pfeiffer		0-1	
12/21/78	L	81-84	N

Pittsburgh		2-0	
12/19/81	W	73-60	A
1/21/84	W	78-68	H

Purdue		0-2	
11/26/00	L	53-68	N
11/26/05	L	48-56	N

Queens College		1-0	
1/27/79	W	103-55	N

Rhode Island		1-0	
11/26/88	W	92-55	N

Rice		1-1	
2/13/95	W	87-71	H
11/10/00	L	56-61	A

Richmond		0-1	
12/29/91	L	55-65	A

Rutgers		1-1	
1/6/82	W	84-74	H
1/4/83	L	69-90	A

Saint Francis (Pa.)		1-0	
11/907	W	93-33	H

Saint Joseph's (Pa.)		2-0	
1/26/79	W	78-56	N
1/2/82	W	50-48	A

Samford		1-0	
12/28/06	W	64-56	H

San Diego State		1-0	
11/28/09	W	58-55	N

San Francisco		0-1	
12/19/80	L	55-57	N

Savannah State		2-0	
12/19/05	W	94-37	H
1/6/08	W	86-47	H

Seton Hall		0-2	
12/30/03	L	46-57	A
12/30/04	L	42-53	H

Siena College		1-0	
12/1/96	W	82-62	N

South Carolina State		21-9	
1/16/75	L	48-49	
2/10/75	W	65-57	
3/1/75	L	55-66	
12/2/75	L	64-70	
1/14/76	L	67-79	
1976	W	75-72	
1/20/77	L	78-89	H
1/26/77	L	58-65	A
12/7/77	L	64-68	H
1/30/78	L	59-67	A
12/4/78	W	90-62	H
12/3/79	W	66-52	H
2/21/80	L	74-85	A
11/29/83	W	69-58	H
11/28/84	W	59-50	A
11/22/85	W	68-53	H
12/14/88	W	110-58	H
1/12/90	W	94-50	A
2/19/92	W	72-55	H
1/4/93	W	81-63	H

2/25/93	W	58-55	A
11/30/93	W	90-50	H
1/20/94	W	99-73	A
12/6/97	W	88-65	H
12/22/98	W	98-61	H
12/22/99	W	100-55	H
12/31/02	W	85-42	H
12/22/04	W	85-45	H
12/17/05	W	75-40	H
12/23/06	W	85-42	H

Southern California		1-0	
3/12/80	W	70-60	A

Southern Methodist		2-1	
12/8/80	L	97-38	N
1/13/83	W	81-62	A
12/28/84	W	85-53	H

Southern Miss		11-8	
1/25/84	W	82-78	A
1/10/85	W	70-67	H
3/4/85	L	80-87	A
1/13/86	L	62-63	A
1/26/87	L	53-5	A
2/23/87	W	61-46	H
3/7/87	L	66-68	N
1/16/88	W	76-61	H
2/13/88	L	70-82	A
3/11/88	W	86-77	N
1/9/89	W	85-80	H
2/6/89	L	89-91	A
3/11/89	W	92-65	N
1/29/90	L	67-69	H
2/26/90	W	82-72	H
3/10/90	L	88-95	N
1/28/91	W	78-63	H
2/25/91	W	85-74	A
3/5/91	W	70-59	N

Southern Utah		1-0	
12/5/03	W	81-79	N

St. Augustine's		1-0	
2/1/75	W	62-52	

St. Peter's		0-1	
12/29/92	L	55-67	A

Stanford		0-2	
1/8/07	L	54-69	A
12/19/08	L	47-78	H

Stephen F. Austin		1-0	
3/18/80	W	63-56	H

Stetson		4-0	
2/19/82	W	98-49	H
2/26/83	W	74-69	A
1/4/03	W	101-39	H
12/2/03	W	94-66	A

Syracuse		1-1	
12/2/00	L	58-73	A
12/2/01	W	76-58	H



# Gamecock Basketball

<b>Temple</b>				<b>2-0</b>
12/4/01	W	68-65	H	
12/27/02	W	57-39	A	
<b>Tennessee</b>				<b>1-40</b>
1/15/79	L	54-62	A	
3/9/79	L	64-76	A	
1/23/80	W	56-52	H	
3/7/80	L	54-67	H	
3/21/80	L	72-75	N	
1/12/81	L	54-65	A	
1/25/82	L	81-87	H	
12/4/82	L	62-84	N	
2/16/83	L	67-87	A	
2/8/84	L	66-71	H	
2/18/85	L	58-66	A	
1/6/86	L	54-70	H	
2/19/87	L	56-80	A	
1/20/88	L	80-85	H	
2/2/89	L	54-60	A	
1/25/90	L	69-70	H	
1/24/91	L	61-77	A	
1/15/92	L	58-78	H	
2/18/93	L	57-100	A	
2/8/94	L	75-91	H	
1/12/95	L	55-72	A	
2/15/96	L	73-79	H	
2/11/97	L	59-90	A	
2/28/97	L	48-75	N	
1/6/98	L	52-94	H	
1/7/99	L	58-87	A	
1/14/00	L	92-76	H	
1/11/01	L	45-99	A	
1/17/02	L	61-80	H	
1/23/03	L	78-97	A	
1/15/04	L	58-86	H	
2/8/04	L	58-72	A	
1/27/05	L	53-68	H	
2/17/05	L	44-74	A	
2/4/06	L	51-66	H	
2/1/07	L	36-72	A	
3/2/07	L	63-81	N	
1/13/08	L	48-71	H	
1/18/09	L	56-68	A	
1/7/10	L	62-79	A	
1/31/10	L	55-60	H	
<b>Tennessee Tech</b>				<b>4-2</b>
1978	W	97-83	H	
2/4/80	W	87-73	H	
3/4/80	W	68-62	N	
2/21/81	L	66-67	A	
12/22/81	W	83-57	H	
3/15/89	L	73-77	H	
<b>Texas</b>				<b>0-2</b>
3/20/88	L	58-77	A	
11/25/05	L	55-59	N	
<b>Texas-Pan American</b>				<b>1-0</b>
12/29/98	W	109-71	N	
<b>Texas Tech</b>				<b>1-0</b>
11/23/90	W	67-65	N	

<b>Tulane</b>				<b>12-0</b>
1/23/84	W	79-74	A	
3/5/84	W	74-64	N	
1/12/85	W	75-67	H	
3/3/85	W	76-66	N	
1/11/86	W	72-67	A	
1/6/90	W	86-52	H	
2/3/90	W	76-55	A	
3/8/90	W	71-62	N	
2/26/91	W	73-49	H	
1/23/91	W	79-73	A	
3/4/91	W	80-44	N	
12/19/95	W	72-66	N	
<b>UAB</b>				<b>3-0</b>
2/19/83	W	73-71	H	
2/12/85	W	79-64	A	
12/20/91	W	71-68	A	
<b>UCLA</b>				<b>0-1</b>
1/5/81	L	86-81	H	
<b>UNC Asheville</b>				<b>3-0</b>
2/24/86	W	111-36	H	
12/5/98	W	80-40	H	
1/3/08	W	80-52	H	
<b>UNC Greensboro</b>				<b>2-1</b>
1/24/75	W	70-54	H	
2/3/75	W	71-66	A	
2/14/75	L	84-86	N	
<b>UNC Wilmington</b>				<b>4-0</b>
11/25/98	W	82-62	H	
12/30/06	W	75-42	A	
12/1/08	W	72-60	H	
11/29/09	W	57-54	N	
<b>UNLV</b>				<b>1-2</b>
11/25/85	L	62-77	A	
2/28/88	W	98-97	N	
11/15/05	L	63-66	N	
<b>USC Aiken</b>				<b>1-0</b>
2/24/79	W	91-42	A	
<b>USC Upstate</b>				<b>1-0</b>
12/16/09	W	71-57	H	
<b>UTEP</b>				<b>1-0</b>
11/28/97	W	100-60	N	
<b>Valdosta State</b>				<b>1-1</b>
2/12/79	L	91-98	A	
1/21/80	W	88-56	H	
<b>Valparaiso</b>				<b>1-0</b>
11/26/94	W	79-53	N	
<b>Vanderbilt</b>				<b>6-20</b>
3/13/91	L	64-73	A	
12/31/91	W	72-65	H	
3/6/92	L	47-58	N	
2/13/93	L	48-58	A	
2/26/94	L	56-71	H	

3/2/95	L	58-98	A	
1/8/96	L	69-80	H	
1/5/97	L	33-70	A	
1/14/98	W	70-66	H	
1/28/98	L	53-66	A	
1/14/99	L	54-81	A	
1/28/99	L	63-76	H	
1/20/00	W	52-48	H	
3/2/00	L	80-58	N	
1/18/01	L	56-85	A	
1/3/02	W	71-52	H	
1/16/03	W	66-57	A	
2/29/04	L	41-62	H	
1/9/05	L	43-88	A	
1/15/06	L	59-67	H	
2/26/06	L	71-88	A	
1/11/07	L	66-67	H	
2/18/07	L	65-83	A	
2/7/08	L	48-78	A	
1/25/09	L	56-66	H	
2/28/10	W	73-70	A	
<b>Virginia</b>				<b>2-3</b>
2/28/81	W	71-52	A	
12/20/84	L	68-70	H	
12/21/85	L	58-85	A	
1/2/05	L	49-66	A	
11/15/07	W	66-64	H	
<b>Virginia Commonwealth</b>				<b>2-1</b>
1/10/91	W	69-64	H	
11/26/96	L	52-66	H	
12/16/97	W	86-79	A	
<b>Virginia Tech</b>				<b>15-6</b>
12/08/79	W	86-68	H	
12/1/80	L	78-42	A	
2/18/84	W	89-74	H	
3/3/84	W	80-70	A	
3/7/84	L	76-89	N	
2/2/85	L	58-59	A	
2/21/85	W	76-72	H	
2/1/86	W	92-83	A	
2/15/86	W	69-53	H	
3/2/86	W	67-54	H	
1/5/87	W	60-52	A	
2/2/87	L	65-69	H	
3/6/87	W	59-55	A	
2/1/88	W	75-44	H	
3/5/88	W	73-69	A	
1/30/89	W	86-52	H	
2/25/89	L	59-63	A	
2/5/90	W	72-47	H	
2/21/90	W	67-59	A	
1/19/91	L	67-69	A	
2/16/91	W	66-51	H	
<b>Voorhees</b>				<b>5-0</b>
2/27/75	W	81-62		
12/09/75	W	81-73		
2/2/76	W	88-74		
2/5/77	W	75-58	A	
2/28/77	W	87-60	H	

<b>Wake Forest</b>				<b>2-1</b>
11/24/95	W	83-69	N	
12/3/08	L	57-74	A	
12/17/09	W	62-52	H	
<b>Washington</b>				<b>0-2</b>
3/22/90	L	61-73	N	
11/14/05	L	53-65	A	
<b>Western Carolina</b>				<b>4-0</b>
12/17/83	W	84-59	H	
2/16/93	W	69-54	H	
1/13/94	W	114-56	A	
12/29/05	W	95-53	H	
<b>Western Kentucky</b>				<b>1-0</b>
2/27/88	W	65-64	N	
<b>Wheeling College</b>				<b>1-0</b>
1/13/79	W	137-34	H	
<b>William Penn</b>				<b>1-0</b>
11/28/81	W	75-56	N	
<b>Winthrop</b>				<b>6-5</b>
2/19/75	L	77-79		
3/1/75	L	57-82		
1/19/76	L	73-75		
1976	W	74-66		
1/14/77	W	81-78	H	
2/17/77	L	68-79	A	
1/27/78	L	58-60	A	
2/21/79	W	81-42	H	
2/5/97	W	90-55	H	
11/20/05	W	73-42	H	
1/1/07	W	75-30	H	
<b>Wisconsin-Milwaukee</b>				<b>1-0</b>
12/28/98	W	89-63	N	
<b>Wofford</b>				<b>6-0</b>
2/19/96	W	87-47	H	
2/24/97	W	80-50	A	
11/18/98	W	111-71	H	
1/24/01	W	87-45	A	
12/08/01	W	77-53	H	
12/4/02	W	99-46	H	
<b>Wright State</b>				<b>1-0</b>
12/2/89	W	86-45	N	
<b>Xavier</b>				<b>0-1</b>
3/17/06	L	65-70	A	
<b>Yale</b>				<b>1-0</b>
12/5/92	W	64-57	N	



# Gamecock Basketball

## Games vs. Ranked Opponents

Date	Opp. Rank	Opponent	SC Rank	Site	Result	Score	Date	Opp. Rank	Opponent	SC Rank	Site	Result	Score
2/28/10	22	Vanderbilt		A	W	73-70	1/23/03	4	Tennessee	15	A	L	78-97
2/25/10	24	Georgia		H	L	49-65	1/16/03	17	Vanderbilt	14	A	W	66-57
2/21/10	16	Kentucky		A	L	50-71	1/12/03	11	Arkansas	13	A	L	58-67
2/7/10	14	Georgia		A	W	52-42	1/9/03	15	Mississippi State	13	H	W	83-79
1/31/10	5	Tennessee		H	L	55-60	12/20/02	13	North Carolina	18	N	L	69-78
1/21/10	18	LSU		A	L	52-69	11/30/02	18	Boston College		N	W	54-51
1/7/10	4	Tennessee		A	L	62-79	3/25/02	3	Duke	13	N	L	68-77
1/3/10	11	LSU		H	L	58-70	3/18/02	19	Cincinnati	13	H	W	75-56
12/20/09	9	North Carolina		N	L	85-93	2/7/02	22	Georgia	9	H	W	64-59
11/28/09	23	San Diego State		N	W	58-55	2/3/02	15	Florida	11	A	W	69-59
11/27/09	5	Notre Dame		N	L	55-78	1/17/02	3	Tennessee	8	H	L	61-80
11/28/09	20	Oklahoma		N	L	67-75	1/10/02	15	Georgia	9	A	W	71-64
2/22/09	15	Florida		A	L	66-82	1/3/02	6	Vanderbilt	14	H	W	71-52
1/25/09	17	Vanderbilt		H	L	56-66	12/20/01	16	North Carolina	23	N	W	85-53
1/18/09	13	Tennessee		A	L	56-68	11/25/01	9	Duke		A	W (OT)	87-81
1/15/09	19	Florida		H	L	63-77	2/25/01	14	LSU		H	L	72-83
1/8/09	9	Auburn		H	L	76-80	2/8/01	6	Georgia		H	L	55-92
12/28/08	1	Connecticut		H	L	48-77	1/28/01	10	Florida		A	L	53-91
12/19/08	3	Stanford		H	L	47-78	1/21/01	10	Florida		H	L	85-97
2/28/08	20	Georgia		H	L	41-55	1/18/01	16	Vanderbilt		A	L	56-85
1/31/08	8	LSU		A	L	37-67	1/11/01	2	Tennessee		A	L	45-99
1/13/08	2	Tennessee		H	L	48-71	1/7/01	20	Auburn		H	W	87-60
12/30/07	9	Oklahoma		A	L	63-95	12/4/00	22	NC State		H	L	48-55
12/17/07	2	Connecticut		A	L	39-97	11/26/00	4	Purdue		N	L	53-68
3/2/07	2	Tennessee		N	L	63-81	2/27/00	9	LSU		A	L	55-70
2/18/07	12	Vanderbilt		A	L	65-83	2/3/00	13	Auburn		H	L	62-71
2/11/07	9	Georgia		A	L	57-81	1/17/00	21	Mississippi State		A	L	73-86
2/4/07	7	LSU		H	L	46-49	1/14/00	2	Tennessee		H	L	76-92
2/1/07	3	Tennessee		A	L	36-72	1/9/00	5	Auburn		A	L	50-73
1/18/07	24	Mississippi		A	L	57-76	12/30/99	4	NC State		A	L	55-69
1/11/07	14	Vanderbilt		H	L	66-67	12/17/99	14	Clemson		H	L	67-84
1/8/07	10	Stanford		A	L	54-69	2/14/99	20	LSU		A	L	63-80
12/7/06	3	Oklahoma		H	L	51-78	2/7/99	21	Alabama		A	L	73-87
2/26/06	24	Vanderbilt		A	L	71-88	2/3/99	8	Georgia		H	L	58-62
1/26/06	15	Georgia		H	L	65-74	1/17/99	18	Florida		H	L	66-78
1/15/06	23	Vanderbilt		H	L	59-67	1/7/99	2	Tennessee		A	L	58-87
1/12/06	3	LSU		A	L	46-79	2/4/98	24	Georgia		A	L	61-80
1/4/06	1	Tennessee		H	L	51-66	1/28/98	6	Vanderbilt		A	L	53-66
12/13/05	14	Minnesota		H	W	79-61	1/17/98	12	Florida		A	L	68-82
11/26/05	19	Purdue		N	L	48-56	1/14/98	5	Vanderbilt		H	W	70-66
11/25/05	18	Texas		N	L	55-59	1/6/98	1	Tennessee		H	L	52-94
2/17/05	6	Tennessee		A	L	44-74	1/1/98	20	Auburn		A	L	65-70
2/13/05	1	LSU		H	L	36-66	2/28/97	11	Tennessee		N	L	48-75
2/10/05	18	Georgia		A	L	51-67	2/15/97	13	LSU		A	L	66-73
1/27/05	5	Tennessee		H	L	53-68	2/11/97	9	Tennessee		A	L	59-90
1/9/05	16	Vanderbilt		A	L	43-88	2/9/97	7	Alabama		A	L	38-87
3/4/04	20	Georgia		N	L	42-73	2/1/97	7	Georgia		H	L	35-78
2/29/04	24	Vanderbilt		H	L	41-62	1/18/97	13	Arkansas		H	L	71-82
2/22/04	18	Georgia		H	L	50-73	1/12/97	25	Florida		H	L	62-66
2/15/04	14	Auburn		A	L	58-69	1/5/97	11	Vanderbilt		A	L	33-70
2/8/04	1	Tennessee		A	L	58-72	12/18/96	22	Clemson		H	L	60-66
2/1/04	15	LSU		A	L	62-82	2/22/96	12	Alabama		H	L (OT)	68-75
1/15/04	5	Tennessee		H	L	58-86	2/15/96	6	Tennessee		H	L (OT)	73-79
1/3/04	6	Minnesota		A	L	53-67	2/11/96	1	Georgia		A	L	61-79
12/20/03	15	North Carolina		N	L	53-77	2/5/96	17	Clemson		A	L	57-75
3/25/03	15	Penn State	16	A	L	67-77	1/21/96	20	Arkansas		A	L	58-66
3/7/03	10	Mississippi State	16	N	L	75-79	1/14/96	24	Florida		A	L	51-70
2/16/03	13	Arkansas	15	H	W	83-59	1/8/96	2	Vanderbilt		H	L	69-80
2/13/03	16	Georgia	15	A	L (2OT)	91-97	12/10/95	25	Auburn		A	L	50-56
2/6/03	4	LSU	16	H	L	66-69	3/3/95	14	Arkansas		N	L	70-80



# Gamecock Basketball

Date	Opp. Rank	Opponent	SC Rank	Site	Result	Score	Date	Opp. Rank	Opponent	SC Rank	Site	Result	Score
3/2/95	9	Vanderbilt		A	L	58-98	1/22/86	2	Georgia		A	L	70-93
2/18/95	14	Florida		H	L	49-69	1/6/86	11	Tennessee		H	L	54-70
2/11/95	20	Arkansas		H	L	62-63	12/21/85	6	Virginia		A	L	58-85
2/4/95	17	Mississippi		A	L	58-91	12/14/85	19	North Carolina		A	L	71-72
1/29/95	11	Georgia		H	L	58-80	12/2/85	20	NC State		H	L	55-66
1/22/95	14	Alabama		A	L	62-85	2/18/85	20	Tennessee		A	L	58-66
1/12/95	1	Tennessee		A	L	55-72	1/30/85	20	Memphis		A	L	54-57
2/26/94	13	Vanderbilt		H	L	56-71	1/9/85	12	Auburn		H	L	50-61
2/8/94	2	Tennessee		H	L	75-91	12/20/84	10	Virginia		H	L	68-70
1/22/94	15	Alabama		H	L	77-94	2/11/84	19	Clemson		H	L	73-81
1/5/94	19	Auburn		A	W	64-55	2/8/84	7	Tennessee		H	L	66-71
2/27/93	3	Auburn		H	W	59-47	1/30/84	10	Auburn		H	W	65-64
2/18/93	1	Tennessee		A	L	57-100	12/7/83	14	NC State		A	L	74-80
2/13/93	2	Vanderbilt		A	L	48-58	12/3/83	19	Clemson		A	L	77-80
2/3/93	19	Clemson		H	W	55-54	2/16/83	4	Tennessee		A	L	67-87
3/6/92	12	Vanderbilt		N	L	47-58	2/5/83	20	Auburn		A	L	38-56
2/12/92	23	Clemson		A	L	69-81	2/2/83	7	Kentucky		A	L	77-89
1/25/92	8	Mississippi		H	L	67-69	1/22/83	9	Georgia		H	L	72-74
1/18/92	25	Georgia		A	L	62-63	12/11/82	12	NC State	15	H	W (OT)	81-76
1/15/92	2	Tennessee		H	L	58-78	12/4/82	4	Tennessee	13	N	L	62-84
1/4/92	23	LSU		A	L	57-62	3/18/82	14	Kentucky	12	N	L	69-73
12/31/91	4	Vanderbilt		H	W	72-65	3/6/82	10	NC State	14	A	W	71-70
2/4/91	22	Florida State		A	W (2OT)	92-91	2/13/82	11	Kentucky	19	H	W	91-81
1/31/91	6	NC State		A	L	59-72	2/10/82	10	Memphis	19	H	W	92-67
1/24/91	4	Tennessee		A	L	61-77	1/30/82	16	Georgia	12	A	L (OT)	75-82
1/21/91	25	Florida State		H	L	60-69	12/12/81	17	Clemson	3	A	W	82-74
1/16/91	17	Clemson		H	W	75-62	3/14/81	10	Kentucky		N	L	69-87
12/29/90	3	Auburn		H	W	83-76	3/10/81	16	Clemson		A	W	81-64
12/11/90	3	Georgia		H	L	56-74	2/28/81	16	Virginia	14	A	W	71-52
12/8/90	17	Clemson	22	H	L	40-73	2/16/81	20	Auburn	15	H	W	91-69
11/24/90	8	NC State	22	N	L	58-62	1/24/81	9	Kentucky	13	A	L (OT)	65-70
11/23/90	7	Texas Tech	22	N	W	67-65	1/12/81	9	Tennessee	10	A	[L] L	54-65
3/22/90	3	Washington	19	N	L	61-73	1/6/81	7	NC State	10	H	[W] L	78-57
3/17/90	13	Northwestern	19	A	W	76-67	12/6/80	19	Clemson	6	H	[W] L	86-67
3/10/90	22	Southern Miss	17	N	L (2OT)	88-95	3/21/80	2	Tennessee	4	N	L	72-75
2/26/90	20	Southern Miss	17	H	W	82-72	3/8/80	8	NC State	7	H	W	68-55
2/15/90	7	Georgia	19	A	L	57-72	3/7/80	3	Tennessee	7	H	L	54-67
1/31/90	11	NC State	15	H	L	65-90	3/1/80	16	Clemson	7	N	W	89-55
1/29/90	18	Southern Miss	15	H	L	67-69	2/26/80	8	NC State	7	H	W	76-62
1/25/90	3	Tennessee	18	H	L	69-70	2/2/80	16	Clemson	7	H	W	88-72
1/20/90	24	Old Dominion	17	H	W	75-54	1/23/80	4	Tennessee	8	H	W	56-52
12/30/89	3	Georgia	20	N	L	64-76	1/14/80	8	NC State	10	A	W	78-67
12/29/89	4	Iowa	20	N	W	82-76	1/9/80	9	Cheyney State	10	A	L	57-60
12/5/89	5	DePaul	17	H	L	58-63	1/3/80	18	Kentucky	11	H	W	84-61
11/28/89	6	Auburn	17	A	L	61-78	3/10/79	9	NC State	15	N	L	64-67
2/15/89	13	NC State	18	A	W	67-62	3/9/79	8	Tennessee	15	A	L	64-76
2/2/89	2	Tennessee	17	A	L	54-60	2/17/79	7	NC State		H	W	79-66
1/12/89	6	Georgia	16	H	L	73-82	2/12/79	16	Valdosta State		A	L	91-98
3/20/88	4	Texas		A	L	58-77	1/15/79	4	Tennessee		A	L	54-62
2/3/88	13	Georgia		A	L	60-82	1/4/79	10	NC State		A	L	60-68
1/20/88	4	Tennessee		H	L	80-85	11/25/78	16	Mississippi		H	L	76-84
11/28/87	3	Auburn		N	L	52-88	3/10/78	14	Memphis		N	W	82-80
2/19/87	9	Tennessee		A	L	56-80	3/9/78	5	NC State		N	L	52-77
1/2/87	11	Georgia		H	L	56-69	1/21/78	2	NC State		A	L	65-83
12/4/86	20	NC State		A	L	42-63	12/20/77	4	NC State		N	L	73-75



# Gamecock Basketball

## All-Time Stats

### 1974-75

Player	GP	GS	Min	Avg	FG	FGA	Pct	3FG	FGA	Pct	FT	FTA	Pct	Off	Def	Tot	Avg	PF	FO	A	TO	Blk	Stl	Pts	Avg
Nanney, Denise	30				220	492	.447				87	123	.707			361	12.0	90						527	17.6
DuBose, Charlene	28				224	469	.478				35	49	.714			117	4.2	75						483	17.3
Suber, Martha	30				214	509	.420				54	87	.621			216	7.2	75						482	16.1
Jones, Cissie	30				94	233	.403				19	41	.463			189	6.3	80						207	6.9
McCauley, Maureen	25				61	148	.412				15	20	.750			38	1.5	25						137	5.5
Griffith, Evie	18				20	50	.400				15	36	.417			82	4.6	53						55	3.1
Workman, Paula	15				19	39	.487				13	32	.406			52	3.5	26						51	3.4
Spell, Tina	23				21	68	.309				10	21	.476			67	2.9	37						52	2.3
Scott, Betsy	14				15	36	.417				12	16	.750			48	3.4	23						42	3.0
Woods, Teresa	20				15	38	.395				11	14	.786			13	0.7	17						41	2.1
Pappas, Karen	19				6	27	.222				2	10	.200			28	1.5	12						14	0.7
Dean, Melissa	8				2	10	.200				5	10	.500			12	1.5	4						9	1.1
Kerr, Nona	7				0	6	.000				2	8	.250			2	0.3	2						2	0.3
Wiggins, Beth	8				0	2	.000				1	4	.250			1	0.1	6						1	0.1
Pasky, Ann	8				0	4	.000				0	1	.000			12	1.5	4						0	0.0
Total.....	30				911	2131	.427				281	472	.595			1238	41.3	529						2103	70.1
Opponents.....	30																							1948	64.9

### 1975-76

Player	GP	GS	Min	Avg	FG	FGA	Pct	3FG	FGA	Pct	FT	FTA	Pct	Off	Def	Tot	Avg	PF	FO	A	TO	Blk	Stl	Pts	Avg	
Nanney, Denise	22				164	340	.482				63	94	.670			267	12.1								391	17.8
DuBose, Charlene	22				142	331	.429				39	50	.780			83	3.8								323	14.7
Suber, Martha	22				118	321	.368				22	36	.611			112	5.1								258	11.7
Wolfe, Janice	21				71	157	.452				45	77	.584			137	6.5								187	8.9
McCauley, Maureen	14				43	95	.453				36	43	.837			43	3.1								122	8.7
Paulk, Brenda	21				40	107	.374				7	10	.700			46	2.2								87	4.1
Workman, Paula	21				31	99	.313				14	43	.326			145	6.9								76	3.6
Walker, Sally	12				28	86	.326				10	16	.625			42	3.5								66	5.5
Scott, Betsy	9				15	33	.455				3	5	.600			21	2.3								33	3.7
Pappas, Karen	3				2	11	.182				7	10	.700			2	0.7								11	3.7
Walker, Candace	5				2	5	.400				1	3	.333			4	0.8								5	1.0
Attaway, Cindy	1				0	1	.000				0	0	.000			0	0.0								0	0.0
Total.....	22				656	1586	.414				247	387	.638			902	41.0								1559	70.9
Opponents.....	22				692	1711	.404				238	388	.613			854	38.8								1622	73.7

### 1976-77

Player	GP	GS	Min	Avg	FG	FGA	Pct	3FG	FGA	Pct	FT	FTA	Pct	Off	Def	Tot	Avg	PF	FO	A	TO	Blk	Stl	Pts	Avg
Nanney, Denise	26				217	527	.412				36	69	.522			249	9.4	86	3	26		6	45	470	18.1
Wolfe, Janice	26				131	325	.403				55	111	.495			222	8.5	87	5	13		24	36	317	12.2
Gilbert, Joyce	26				123	333	.369				66	75	.880			160	6.2	85	4	65		6	33	312	12.0
Scott, Betsy	26				101	246	.411				47	68	.691			174	6.7	54	1	1		7	11	249	9.6
Cook, Edie	26				64	202	.317				43	68	.632			60	2.3	45	2	21		0	62	171	6.6
McCauley, Maureen	23				54	154	.351				18	27	.667			32	1.4	31	1	21		0	18	126	5.5
Paulk, Brenda	26				32	92	.348				16	20	.800			54	2.1	55	2	23		2	17	80	3.1
Walker, Candy	22				13	41	.317				5	10	.500			34	1.5	19	0	2		5	3	31	1.4
Platte, Betsy	23				12	37	.324				6	13	.462			26	1.1	31	1	2		3	4	30	1.3
Duncan, Dixie	22				9	22	.409				5	14	.357			25	1.1	20	0	10		0	8	23	1.0
Conklin, Liz	21				0	5	.000				1	3	.333			4	0.4	1	0	0		1	7	1	0.1
James, Betsy	10				0	5	.000				1	3	.333			4	0.4	1	0	0		0	2	1	0.1
Total.....	26				766	2011	.381				300	480	.625			1051	40.4	524	19	184		54	246	1832	70.5
Opponents.....	26				808	2057	.393				305	534	.571			1047	40.3	485	14					1921	73.9

### 1977-78

Player	GP	GS	Min	Avg	FG	FGA	Pct	3FG	FGA	Pct	FT	FTA	Pct	Off	Def	Tot	Avg	PF	FO	A	TO	Blk	Stl	Pts	Avg
Anderson, Katrina	34	34			306	544	.563				142	242	.587			434	12.8	105	3	41	98	23	58	754	22.2
Walling, Jean	34	24			162	330	.491				39	64	.609			302	8.9	63	0	55	99	31	46	363	10.7
Shue, Sue	34	29			165	376	.439				22	30	.733			190	5.6	64	1	83	112	15	46	352	10.4
Scott, Betsy	33	26			129	307	.420				36	66	.545			242	7.3	65	0	23	56	3	27	294	8.9
Oxley, Jaima	32	10			101	207	.488				23	32	.719			78	2.4	45	0	42	68	3	16	225	7.0
Johnson, Rita	33	7			75	201	.373				20	37	.541			43	1.3	84	4	38	79	2	54	170	5.2
Gilbert, Joyce	33	19			54	157	.344				28	48	.583			52	1.6	65	1	75	87	7	38	136	4.1
Clark, Dawn	24	13			38	92	.413				9	21	.429			41	1.7	35	1	44	60	0	23	85	3.5
Platte, Betsy	29	6			38	73	.521				2	2	1.000			53	1.8	55	2	19	27	6	11	78	2.7
Adams, Pam	18	3			12	45	.267				6	12	.500			25	1.4	32	2	22	47	1	27	30	1.7
Bell, Darcell	17	0			11	35	.314				5	7	.714			14	0.8	10	0	5	22	0	7	27	1.6
Burgun, Ruthann	11	0			5	19	.263				5	6	.833			17	1.5	11	0	12	13	0	3	15	1.4
Lorello, Mary Jo	10	0			3	9	.333				4	6	.667			9	0.9	3	0	4	5	0	0	10	1.0
Walker, Candace	7	0			2	4	.500				3	4	.750			10	1.4	7	0	1	4	0	1	7	

# Gamecock Basketball

## 1978-79

Player	GP	GS	Min	Avg	FG	FGA	Pct	3FG	FGA	Pct	FT	FTA	Pct	Off	Def	Tot	Avg	PF	FO	A	TO	Blk	Stl	Pts	Avg
Anderson, Katrina	37				283	540	.524				134	195	.687			371	10.0					29	126	700	18.9
Foster, Sheila	37				216	432	.500				84	128	.656			329	8.9							519	13.9
Walling, Jean	37				191	388	.492				84	123	.683			269	7.3							466	12.6
Jacobs, Cynthia	29				148	290	.510				60	102	.588			245	8.5							356	12.3
Johnson, Rita	31				106	212	.500				56	83	.674			45	1.5							268	8.6
Autry, Cheryl	37				80	201	.398				23	51	.451			56	1.5				151			183	4.9
Woolston, Suzanne	32				32	80	.400				10	15	.667			72	2.3							74	2.3

(Complete team statistics not available)

## 1979-80

Player	GP	GS	Min	Avg	FG	FGA	Pct	3FG	FGA	Pct	FT	FTA	Pct	Off	Def	Tot	Avg	PF	FO	A	TO	Blk	Stl	Pts	Avg
Foster, Sheila	36				245	452	.542				99	140	.707			379	10.5	72	1	51	93	10	88	589	16.4
Johnson, Evelyn	36				199	402	.495				69	109	.633			187	5.2	95	3	62	83	9	58	467	13.0
Jacobs, Cynthia	36				127	258	.492				57	108	.528			270	7.5	91	2	68	110	18	47	311	8.6
Johnson, Rita	36				113	250	.452				46	76	.605			50	1.4	96	2	119	79	2	89	272	7.6
Walling, Jean	36				98	217	.452				38	49	.776			183	5.1	73	1	53	35	12	28	234	6.5
Autry, Cheryl	34				99	232	.427				32	53	.604			45	1.3	73	2	84	61	5	54	230	6.8
Woolston, Suzanne	34				94	250	.376				37	45	.822			86	2.5	84	3	75	79	5	65	225	6.6
Parker, Becky	35				61	149	.409				51	70	.729			108	3.1	71	1	34	34	10	24	173	4.9
Rivers, Sharon	34				70	156	.449				9	12	.750			36	1.1	49	2	59	47	2	29	149	4.4
Dufficy, Pat	24				28	72	.389				16	25	.640			51	2.1	21	0	12	14	1	9	72	3.0
Rawl, Cindy	18				4	15	.267				14	18	.778			22	1.2	17	0	10	12	2	3	22	1.2
Chibbaro, Maryann	14				3	5	.600				4	8	.500			4	0.3	2	0	6	6	0	2	10	0.7
Total.....	36				1141	2458	.464				472	713	.662			1551	43.1	744	17	633	653	76	496	2754	76.5
Opponents.....	36				877	2103	.417				463	738	.627			1336	37.1	600	30	463	826			2210	61.4

## 1980-81

Player	GP	GS	Min	Avg	FG	FGA	Pct	3FG	FGA	Pct	FT	FTA	Pct	Off	Def	Tot	Avg	PF	FO	A	TO	Blk	Stl	Pts	Avg
Foster, Sheila	30	30	1124	37.5	211	396	.533				112	381	.294			381	12.7	48	0	59	110	14	60	534	12.8
Johnson, Evelyn	30	30	912	30.4	200	418	.480				93	125	.744			178	5.9	94	6	76	102	13	49	493	16.7
Johnson, Rita	30	23	670	22.3	134	265	.506				78	97	.804			58	1.9	64	1	75	73	1	88	346	11.6
Reeves, Pam	29	5	496	17.1	51	105	.486				9	23	.391			90	3.2	53	1	48	34	7	22	239	9.9
Rivers, Sharon	30	24	810	27.0	98	213	.460				27	36	.750			55	1.8	69	3	120	88	1	49	223	7.4
Allen, Philicia	29	6	369	12.7	75	157	.478				21	40	.525			116	4.0	60	4	2	51	32	24	171	5.9
Parker, Becky	28	21	758	27.1	55	149	.369				32	51	.627			97	3.5	76	4	44	43	5	41	142	5.1
Dufficy, Pat	30	0	375	12.5	48	111	.432				25	41	.610			81	2.7	34	0	20	20	7	15	122	4.0
Others	24				105	211	.498				29	46	.630			82	3.4	53	1	48				239	9.9
TEAM.....																98	3.3								
Total.....	30				977	2025	.482				426	628	.678			1236	41.2	562	23	444				2351	78.3
Opponents.....	30				744	1908	.390				393	599	.656			1162	38.7	600	19	326				1911	63.7

## 1981-82

Player	GP	GS	Min	Avg	FG	FGA	Pct	3FG	FGA	Pct	FT	FTA	Pct	Off	Def	Tot	Avg	PF	FO	A	TO	Blk	Stl	Pts	Avg
Foster, Sheila	31	31	1175	37.9	252	432	.583				123	175	.703			338	10.9	62	0	44	84	23	41	627	20.2
Johnson, Evelyn	31	31	887	28.6	187	378	.495				50	71	.704			157	5.1	81	1	83	93	20	67	424	13.7
Southers, Brantley	31	16	828	26.7	142	273	.520				48	66	.727			172	5.5	58	1	34	12	23	45	332	10.7
Rivers, Sharon	31	30	1042	33.6	110	227	.485				29	39	.744			82	2.6	90	4	190	152	0	73	249	8.0
Dixon, Medina	15	15	473	31.5	105	235	.447				33	54	.611			124	8.3	56	5	21	44	0	28	243	16.2
Parker, Becky	31	18	840	27.1	60	146	.411				34	67	.507			82	2.6	83	2	57	47	11	45	154	5.0
McAlister, Marsi	30	3	483	16.1	56	126	.444				35	53	.660			73	2.4	35	0	60	76	3	29	147	4.9
Allen, Philicia	15	11	257	17.1	44	98	.449				12	24	.500			82	5.5	23	0	11	40	18	15	100	6.7
Dufficy, Pat	6	0	13	2.1	5	24	.208				14	23	.609			14	2.3	7	0	1	4	2	7	24	4.0
Rawl, Cindy	6	0	6	1.0	3	10	.300				4	9	.444			4	0.7	1	0	2	7	0	2	10	1.7
Buck, Tina	7	0	52	7.4	5	14	.357				0	1	.000			4	0.7	1	0	4	6	0	0	10	1.4
Rawl, Candi	6	0	5	0.9	2	8	.250				4	8	.500			7	1.2	6	0	0	7	0	3	8	1.3
Holland, Liz	6	0	3	0.5	2	5	.400				2	2	1.000			1	0.2	2	0	0	1	0	1	6	1.0
Reeves, Pam	7	0	38	5.4	0	7	.000				4	4	1.000			8	1.1	6	0	0	4	0	1	4	0.6
Nance, Mona	8	0	7	0.9	1	3	.333				1	2	.500			5	0.6	8	0	1	4	0	1	3	0.4
TEAM.....																108	3.5								
Total.....	31				974	1986	.490				394	598	.659			1261	40.4	519	13	508	628	114	358	2341	75.5
Opponents.....	31				864	2109	.410				333	469	.710			1192	38.5	585	20	434	642	44	278	2061	66.5



# Gamecock Basketball

## 1982-83

Player	GP	GS	Min	Avg	FG	FGA	Pct	3FG	FGA	Pct	FT	FTA	Pct	Off	Def	Tot	Avg	PF	FO	A	TO	Blk	Stl	Pts	Avg
Gilmore, Sharon	28	28	876	31.3	184	317	.580				57	91	.626			232	8.3	103	7	13	88	29	31	425	15.2
McAlister, Marsi	28	28	980	35.0	175	372	.470				63	89	.708			188	6.7	78	1	117	119	6	47	413	14.8
Parker, Becky	28	27	952	34.0	129	284	.454				54	77	.701			137	4.9	83	3	96	67	9	47	312	11.1
Johnson, Evelyn	16	11	259	16.2	88	192	.458				60	90	.667			106	6.6	56	4	22	41	7	17	236	14.8
Rivers, Sharon	27	24	794	29.4	85	172	.494				44	57	.772			69	2.6	83	4	143	0	4	61	214	7.9
Lynch, Gwen	23	9	340	14.8	71	154	.461				12	16	.750			46	2.0	21	0	20	20	1	16	154	6.7
Ballou, Mindy	28	5	77	15.4	54	130	.415				26	38	.684			50	1.8	35	0	40	64	3	12	134	4.8
Thomas, Michelle	13	8	161	12.4	39	101	.386				12	29	.414			77	5.9	31	2	18	24	13	11	90	6.9
Malichi, Lisa	9	0	32	3.6	7	26	.269				17	23	.739			19	2.1	14	0	0	10	4	3	31	3.4
Wheaton, Krysti	20	0	122	6.1	12	37	.324				4	14	.286			25	1.3	19	0	3	15	2	2	28	1.4
Frost, Colleen	13	0	17	1.3	3	7	.429				3	4	.750			7	0.5	11	0	1	4	2	2	9	0.7
Thompson, Dissy	13	0	16	1.2	3	4	.750				2	2	1.000			4	0.3	5	0	2	3	0	0	8	0.6
Southers, Brantley	1	0	0+	0.1	1	3	.333				0	0	—			2	2.0	1	0	0	1	0	0	2	2.0
TEAM.....																119	4.3								
Total.....	28				851	1799	.473				354	530	.668			1081	38.6	540	21	475	565	80	249	2056	73.4
Opponents.....	28				830	1872	.443				349	561	.622			1174	41.9	535	23	441	560	71	249	2009	71.8

## 1983-84

Player	GP	GS	Min	Avg	FG	FGA	Pct	3FG	FGA	Pct	FT	FTA	Pct	Off	Def	Tot	Avg	PF	FO	A	TO	Blk	Stl	Pts	Avg
Southers, Brantley	30	30	1008	33.6	239	460	.520				73	88	.830			240	8.0	78	2	0	82	0	0	551	18.4
Gilmore, Sharon	30	28	807	26.9	154	338	.456				92	133	.692			215	7.2	92	2	26	68	34	32	400	13.3
McAlister, Marsi	29	29	940	32.4	152	345	.441				57	76	.750			158	5.4	92	3	128	109	5	49	361	12.4
Ballou, Mindy	30	30	1053	35.1	137	261	.525				55	75	.733			77	2.6	71	2	219	132	3	42	329	11.0
Najarian, Renee	27	11	721	26.7	84	164	.512				63	97	.649			168	6.2	83	4	28	53	10	20	231	8.6
Lynch, Gwen	30	21	747	24.9	91	194	.469				12	16	.750			58	1.9	61	1	60	35	2	34	194	6.5
Williams, Monica	30	1	468	15.6	59	133	.444				21	36	.583			89	2.9	55	1	28	43	9	34	139	4.6
Frost, Colleen	13	0	53	4.1	8	21	.381				9	18	.500			8	0.6	20	0	0	0	0	0	25	1.9
McAlister, Amy	12	0	60	5.0	6	16	.375				6	10	.600			9	0.8	19	0	2	14	0	0	18	1.5
Harvey, Tammy	16	0	91	5.7	5	17	.294				5	7	.714			16	1.0	15	0	4	8	1	4	15	0.9
Thompson, Dissy	12	0	53	4.4	4	11	.364				0	1	1.000			8	0.7	10	0	7	4	0	4	8	0.7
Belcher, Shannon	7	0	15	2.1	1	4	.250				0	1	1.000			3	0.4	2	0	0	2	1	1	2	0.3
TEAM.....																99	3.3								
Total.....	30				940	1964	.479				393	558	.704			1149	38.3	598	15	557	246	89	246	2273	75.8
Opponents.....	30				843	1954	.431				441	637	.692			1202	40.1	565	22	424	237	80	237	2127	70.9

## 1984-85

Player	GP	GS	Min	Avg	FG	FGA	Pct	3FG	FGA	Pct	FT	FTA	Pct	Off	Def	Tot	Avg	PF	FO	A	TO	Blk	Stl	Pts	Avg
Southers, Brantley	28	28	988	35.3	211	459	.460				60	78	.769			192	6.9	72	0	63	85	14	45	482	17.2
Najarian, Renee	28	25	963	34.4	125	245	.510				69	102	.676			213	7.6	80	2	25	43	16	30	319	11.4
Ballou, Mindy	27	26	950	35.2	114	244	.467				51	70	.729			76	2.8	83	5	162	94	2	51	279	10.3
Williams, Monica	28	14	714	25.5	123	251	.490				23	40	.575			106	3.8	85	3	43	55	12	42	269	9.6
Gilmore, Sharon	22	19	583	26.5	119	215	.553				38	66	.576			169	7.7	78	3	13	59	18	37	258	11.7
McAlister, Marsi	28	28	798	28.5	103	266	.387				33	47	.702			143	5.1	84	4	95	128	6	59	239	8.5
Lynch, Gwen	28	0	392	14.0	42	86	.488				15	19	.789			45	1.6	36	1	39	23	1	20	99	3.5
Glass, Laura	17	0	83	4.9	8	19	.421				10	18	.556			25	1.5	18	0	2	10	0	1	26	1.5
Raab, Dawn	12	0	66	5.5	4	9	.444				3	6	.500			9	0.8	7	0	5	18	0	3	11	0.9
Harvey, Tammy	6	0	20	3.3	4	9	.444				2	4	.500			15	2.5	3	0	2	6	2	1	10	1.7
Frost, Colleen	6	0	15	2.5	2	3	.667				1	5	.200			4	0.7	2	0	1	3	0	1	5	0.8
Glass, Peggy	8	0	34	4.3	1	6	.167				0	0	1.000			8	1.0	11	0	0	4	1	1	2	0.3
Rowe, Lori	4	0	4	1.0	0	3	.000				0	0	1.000			3	0.8	1	0	0	2	0	1	0	0.0
Total.....	28				847	1815	.467				305	455	.670			1108	39.6	560	18	451	530	72	292	1999	71.4
Opponents.....	28				752	1779	.423				353	551	.641			1126	40.2	478	14	351	542	80	263	1857	66.3

## 1985-86

Player	GP	GS	Min	Avg	FG	FGA	Pct	3FG	FGA	Pct	FT	FTA	Pct	Off	Def	Tot	Avg	PF	FO	A	TO	Blk	Stl	Pts	Avg
Southers, Brantley	30	29	1062	35.4	266	573	.464				83	97	.856			256	8.5	83	1	99	93	12	63	615	20.5
Ballou, Mindy	30	30	1116	37.2	189	423	.447				79	97	.814			96	3.2	62	3	174	114	2	65	457	15.2
Gilmore, Sharon	30	30	945	31.5	189	368	.514				50	94	.532			266	8.9	102	6	11	62	20	41	428	14.3
Parker, Martha	30	29	1119	37.3	108	224	.482				77	100	.770			141	4.7	78	0	162	95	5	77	293	9.8
Harvey, Tammy	29	17	641	22.1	51	108	.472				39	71	.549			162	5.6	70	1	31	35	5	30	141	4.9
Williams, Monica	6	6	184	30.6	27	53	.509				7	10	.700			39	6.5	19	1	16	19	1	10	61	10.2
Glass, Laura	24	3	228	9.5	25	52	.481				9	18	.500			56	2.3	36	0	4	13	5	6	59	2.5
Raab, Dawn	27	1	367	13.6	19	43	.442				16	27	.593			29	1.1	18	0	55	25	0	24	54	2.0
Glass, Peggy	26	5	281	10.8	20	64	.313				13	19	.684			52	2.0	51	2	6	21	6	4	53	2.0
McAlister, Amy	19	0	108	5.7	14	34	.412				4	8	.500			18	0.9	20	0	9	11	0	4	32	1.7
TEAM.....																110	3.7								
Total.....	30				908	1942	.468				377	541	.697			1225	40.8	539	14	567	490	56	324	2193	73.1
Opponents.....	30				798	1921	.415				367	552	.665			1161	38.7	542	18	446	550	85	259	1963	65.4



# Gamecock Basketball

## 1986-87

Player	GP	GS	Min	Avg	FG	FGA	Pct	3FG	FGA	Pct	FT	FTA	Pct	Off	Def	Tot	Avg	PF	FO	A	TO	Blk	Stl	Pts	Avg
Parker, Martha	30	30	1122	37.4	173	339	.510				120	160	.750			172	5.7	85	5	104	116	8	76	466	15.5
Banner, Schonna	29	19	864	29.8	183	350	.523				68	94	.723			182	6.3	81	2	11	52	17	23	434	15.0
Williams, Monica	30	30	963	32.1	129	326	.396				55	72	.764			173	5.8	89	4	116	90	13	65	313	10.4
Diaz, Lisa	29	6	658	22.7	100	209	.478				10	14	.714			44	1.5	32	0	66	57	1	36	210	7.2
Harvey, Tammy	30	25	711	23.7	69	146	.473				24	61	.393			172	5.7	82	2	34	63	6	18	162	5.4
Frazier, Lorraine	29	3	368	12.7	41	75	.547				25	28	.893			69	2.4	36	0	13	40	2	19	107	3.7
Glass, Peggy	30	14	510	17.0	39	105	.371				28	46	.609			112	3.7	69	2	8	52	7	12	106	3.5
Raab, Dawn	30	23	732	24.4	42	114	.368				12	21	.571			48	1.6	50	0	103	74	1	27	96	3.2
Williams, Natalie	12	0	76	6.3	7	24	.292				5	8	.625			4	0.3	6	0	2	10	0	2	19	1.6
TEAM.....																119	4.0								
Total.....	30				783	1688	.464				347	504	.688			1095	36.5	530	15	457	554	55	278	1913	63.8
Opponents.....	30				746	1800	.414				333	526	.633			1073	35.8	499	9	379	534	58	275	1825	60.8

## 1987-88

Player	GP	GS	Min	Avg	FG	FGA	Pct	3FG	FGA	Pct	FT	FTA	Pct	Off	Def	Tot	Avg	PF	FO	A	TO	Blk	Stl	Pts	Avg
Parker, Martha	34	33	1172	34.5	202	359	.563	2	5	.400	157	231	.680	83	160	243	7.1	101	5	131	103	8	58	563	16.6
Banner, Schonna	33	31	996	30.2	219	415	.528	0	0	—	67	105	.638	79	161	240	7.3	94	3	19	39	32	36	505	15.3
Middleton, Karen	34	27	930	27.4	157	370	.424	75	173	.434	19	27	.704	23	57	80	2.4	39	0	92	49	2	25	408	12.0
Williams, Monica	32	30	899	28.1	113	268	.422	0	8	.000	49	65	.754	64	106	170	5.3	82	1	94	78	16	62	275	8.6
Diaz, Lisa	34	15	799	23.5	114	236	.483	3	10	.300	37	53	.698	31	60	91	2.7	74	0	120	104	5	35	268	7.9
Hawkins, Beverly	34	10	534	15.7	53	122	.434	0	1	.000	13	21	.619	38	62	100	2.9	46	0	27	52	6	21	119	3.5
Glass, Peggy	31	16	366	11.8	34	81	.420	0	0	—	17	36	.472	39	45	84	2.7	60	2	14	25	3	5	85	2.7
Raab, Dawn	34	3	524	15.4	24	71	.338	9	28	.321	18	33	.545	3	32	35	1.0	41	0	56	69	1	22	75	2.2
Glass, Laura	32	3	317	9.9	32	74	.432	0	0	—	9	17	.529	25	44	69	2.2	31	0	6	23	3	5	73	2.3
David, Sherry	14	0	88	6.3	9	25	.360	1	3	.333	10	14	.714	1	11	12	0.9	7	0	10	11	3	10	29	2.1
Frazier, Lorraine	21	2	134	6.4	9	26	.346	0	0	—	6	12	.500	11	13	24	1.1	24	0	8	14	1	5	24	1.1
Gardner, Ann	12	0	56	4.7	8	27	.296	0	0	—	4	10	.400	12	6	18	1.5	6	0	0	8	0	2	20	1.7
Howard, Natalie	5	0	32	6.4	7	14	.500	0	0	—	1	2	.500	3	4	7	1.4	2	0	1	4	0	2	15	3.0
Parker, Tracey	2	0	3	1.5	0	2	.000	0	0	—	1	2	.500	1	0	1	0.5	2	0	0	1	0	0	1	0.5
Total.....	34				981	2090	.469	90	228	.395	408	628	.650	413	761	1332	39.2	609	11	578	580	80	288	2460	72.4
Opponents.....	34				898	2083	.431	52	178	.292	435	665	.654	401	662	1237	36.4	611	17	424	552	48	280	2283	67.1

## 1988-89

Player	GP	GS	Min	Avg	FG	FGA	Pct	3FG	FGA	Pct	FT	FTA	Pct	Off	Def	Tot	Avg	PF	FO	A	TO	Blk	Stl	Pts	Avg
Hunt, Beth	30	30	915	30.5	242	420	.576	1	11	.000	107	141	.759	107	169	276	9.2	78	2	42	99	20	52	592	19.7
Banner, Schonna	30	30	891	29.7	192	344	.558	0	0	—	51	80	.638	71	154	225	7.5	89	3	23	44	29	39	435	14.5
Parker, Martha	30	30	1043	34.8	143	255	.561	1	5	.200	119	150	.793	50	122	172	5.7	96	1	146	88	0	73	406	13.5
Diaz, Lisa	30	29	911	30.4	161	297	.542	1	3	.333	51	69	.739	32	43	75	2.5	57	0	174	85	7	52	374	12.5
Middleton, Karen	30	3	810	27.0	131	283	.463	51	112	.455	12	19	.632	18	51	69	2.3	33	0	90	53	6	32	325	10.8
Hawkins, Beverly	29	0	478	16.5	48	109	.440	0	0	—	26	38	.684	32	44	76	2.6	35	1	25	30	14	23	122	4.2
David, Sherry	30	28	625	20.8	29	67	.433	0	0	—	12	20	.600	4	35	39	1.3	73	2	93	85	1	26	70	2.3
Joyner, Lori	17	0	125	7.4	12	30	.400	0	0	—	11	16	.688	1	5	6	0.4	12	0	17	16	1	6	35	2.1
Gardner, Ann	17	0	114	6.7	11	29	.379	0	0	—	7	8	.875	9	12	21	1.2	9	0	3	2	1	2	29	1.7
McMillian, Treka	10	0	72	7.2	4	14	.286	0	0	—	4	12	.333	8	17	25	2.5	9	0	3	2	1	2	12	1.2
Parker, Tracey	4	0	16	4.0	3	4	.750	0	0	—	1	2	.500	0	0	0	0.0	1	0	2	1	0	1	7	1.8
Total.....	30				976	1852	.527	54	121	.446	401	555	.723	332	652	1068	35.6	492	9	618	510	81	310	2407	80.2
Opponents.....	30				808	1866	.433	50	146	.342	323	494	.654	384	556	1057	35.2	518	11	437	613	46	258	1989	66.3

## 1989-90

Player	GP	GS	Min	Avg	FG	FGA	Pct	3FG	FGA	Pct	FT	FTA	Pct	Off	Def	Tot	Avg	PF	FO	A	TO	Blk	Stl	Pts	Avg
Hunt, Beth	33	33	1054	31.9	316	547	.578	1	8	.125	115	171	.673	107	230	337	10.2	73	1	55	95	21	52	748	22.7
Middleton, Karen	33	33	1139	34.5	163	327	.498	76	162	.469	35	49	.714	36	112	148	4.5	63	2	105	70	2	42	437	13.2
Banner, Schonna	33	33	1051	31.8	181	317	.571	0	0	—	55	82	.671	80	174	254	7.7	90	1	35	48	25	36	417	12.6
Diaz, Lisa	33	33	1100	33.3	176	374	.471	0	1	.000	45	55	.818	31	57	88	2.7	63	1	138	88	1	52	397	12.0
Williams, Marsha	33	0	430	13.0	57	131	.435	0	0	—	42	65	.646	65	87	152	4.6	84	3	3	43	6	11	156	4.7
David, Sherry	32	32	905	28.3	47	123	.382	1	2	.500	22	34	.647	7	40	47	1.5	87	1	161	109	2	59	117	3.7
Joyner, Lori	33	0	430	13.0	42	112	.375	8	22	.364	20	36	.556	3	27	30	0.9	40	0	52	57	0	23	112	3.4
McMillian, Treka	21	1	217	10.3	9	18	.500	0	0	—	16	25	.640	27	47	74	3.5	13	0	3	12	0	4	34	1.6
Murray, Michelle	14	0	90	6.4	9	24	.375	0	0	—	4	12	.333	15	15	30	2.1	19	0	1	1	3	1	22	1.6
Gardner, Ann	18	0	168	9.3	9	39	.231	0	0	—	4	8	.500	9	22	31	1.7	12	0	13	13	1	4	22	1.2
Hawkins, Beverly	13	0	91	7.0	5	24	.208	0	0	—	4	9	.444	8	15										

# Gamecock Basketball

## 1990-91

Player	GP	GS	Min	Avg	FG	FGA	Pct	3FG	FGA	Pct	FT	FTA	Pct	Off	Def	Tot	Avg	PF	FO	A	TO	Blk	Stl	Pts	Avg
Middleton, Karen	31	31	1134	36.6	187	437	.428	115	265	.434	55	67	.821	50	97	147	4.7	56	0	122	85	1	52	544	17.5
Williams, Marsha	31	30	947	30.5	209	440	.475	0	0	—	87	128	.680	126	177	303	9.8	95	4	24	85	19	17	505	16.3
Joyner, Lori	30	28	907	30.2	184	391	.471	11	48	.229	105	139	.755	18	69	87	2.9	67	3	97	94	0	51	484	16.1
Murray, Michelle	31	0	599	19.3	56	145	.386	0	0	—	28	70	.400	71	130	201	6.5	57	0	4	37	53	4	140	4.5
David, Sherry	30	28	842	28.1	49	133	.368	2	4	.500	39	51	.765	12	50	62	2.1	74	1	160	107	9	55	139	4.6
Bass, Nicki	28	0	401	14.3	44	115	.383	32	83	.386	13	20	.650	9	14	23	0.8	40	0	22	31	0	13	133	4.8
Gardner, Ann	30	7	522	17.4	49	118	.415	26	71	.366	7	13	.538	28	70	98	3.3	29	0	26	26	1	16	131	4.4
McMillian, Treka	31	30	749	24.2	30	71	.423	0	1	.000	27	59	.458	98	105	203	6.5	56	0	11	28	5	20	87	2.8
Moss, Wendy	12	0	79	6.6	9	23	.391	3	9	.333	4	5	.800	5	8	13	1.1	5	0	6	1	1	3	25	2.1
Hawkins, Beverly	11	1	60	5.5	9	15	.600	0	0	—	5	11	.455	12	9	21	1.9	5	0	0	5	2	3	23	2.1
Wilkins, Shayla	2	0	10	5.0	0	3	.000	0	0	—	0	0	—	1	0	1	0.5	0	0	1	2	0	1	0	0.0
Total.....	31				826	1891	.437	189	481	.393	370	563	.657	430	729	1304	42.1	484	8	473	501	91	235	2211	71.3
Opponents.....	31				781	1971	.396	91	328	.277	326	470	.694	402	628	1141	36.8	527	14	399	483	68	230	1979	63.8

## 1991-92

Player	GP	GS	Min	Avg	FG	FGA	Pct	3FG	FGA	Pct	FT	FTA	Pct	Off	Def	Tot	Avg	PF	FO	A	TO	Blk	Stl	Pts	Avg
Williams, Marsha	28	28	924	33.0	236	508	.465	0	0	—	126	200	.630	133	182	315	11.3	79	3	21	94	17	26	598	21.4
Timmons, Christi	28	28	932	33.3	107	299	.358	84	241	.349	28	37	.757	10	71	81	2.9	50	1	102	104	11	60	326	11.6
Bass, Nicki	28	26	857	30.6	52	164	.317	31	92	.337	81	196	.413	13	40	53	1.9	82	2	96	137	3	33	216	7.7
Randall, Jenny	24	13	509	21.2	63	159	.396	19	50	.380	40	58	.690	32	51	83	3.5	62	2	38	57	10	16	185	7.7
Murray, Michelle	28	3	555	19.8	50	124	.403	0	0	.000	30	66	.455	84	112	196	7.0	56	0	5	31	49	22	130	4.6
Moss, Wendy	28	3	362	12.9	36	97	.371	12	38	.316	9	13	.692	13	24	37	1.3	12	0	23	35	2	12	93	3.3
Wilkins, Shayla	28	9	409	14.6	32	83	.386	2	7	.286	21	30	.700	35	37	72	2.6	24	0	21	42	3	30	87	3.1
McMillian, Treka	27	25	668	24.7	19	49	.388	0	0	—	19	39	.487	70	92	162	6.0	70	2	13	25	3	25	57	2.1
Canty, Brit	28	5	409	14.6	19	69	.275	1	6	.167	6	15	.400	9	24	33	1.2	26	0	38	67	1	23	45	1.6
TEAM.....																103	3.6								
Total.....	28				614	1552	.396	149	434	.343	360	564	.638	399	633	1135	40.5	461	10	357	592	99	247	1737	62.0
Opponents.....	28				646	1659	.389	88	299	.294	317	477	.665	359	578	1063	38.0	545	15	355	501	54	308	1697	60.6

## 1992-93

Player	GP	GS	Min	Avg	FG	FGA	Pct	3FG	FGA	Pct	FT	FTA	Pct	Off	Def	Tot	Avg	PF	FO	A	TO	Blk	Stl	Pts	Avg
Joyner, Lori	22	22	706	32.1	114	295	.386	5	32	.156	104	135	.770	19	55	74	3.4	61	2	53	72	3	39	337	15.3
Williams, Marsha	24	22	771	32.1	131	310	.423	0	0	—	64	120	.533	103	153	256	10.7	60	2	14	72	16	26	326	13.6
Johnson, Shannon	27	27	715	26.5	89	212	.420	18	50	.360	63	87	.724	30	68	98	3.6	81	3	83	131	4	65	259	9.6
Murray, Michelle	23	22	627	27.3	80	164	.488	0	0	—	35	61	.574	84	120	204	8.9	53	0	6	39	43	24	195	8.5
Timmons, Christi	26	15	532	20.5	46	146	.315	30	111	.270	12	14	.857	10	28	38	1.5	35	1	39	38	7	41	134	5.2
Bass, Nicki	27	12	477	17.7	38	140	.271	29	112	.259	22	32	.688	12	20	32	1.2	33	0	34	33	0	15	127	4.7
Randall, Jenny	26	5	344	13.2	30	98	.306	13	46	.283	12	15	.800	14	42	56	2.2	28	0	17	33	1	8	85	3.3
Gullett, Erica	26	8	365	14.0	28	74	.378	0	0	—	26	48	.542	36	54	90	3.5	33	0	5	20	5	11	82	3.2
McDaniel, Malinda	25	2	242	9.7	22	44	.500	0	0	—	16	30	.533	29	34	63	2.5	19	0	1	20	2	11	60	2.4
Funderburk, Natalie	19	0	200	10.5	7	24	.292	1	2	.500	13	23	.565	4	12	16	0.8	17	0	28	21	1	9	28	1.5
Kelly, Cindy	17	0	154	9.1	8	16	.500	0	0	—	7	16	.438	14	28	42	2.5	11	0	1	2	2	6	23	1.4
Moss, Wendy	8	0	62	7.8	8	14	.571	2	4	.500	4	5	.800	5	3	8	1.0	0	0	2	3	0	5	22	2.8
Wilkins, Shayla	14	0	85	6.1	8	30	.267	1	2	.500	3	8	.375	9	3	12	0.9	17	0	4	10	2	7	20	1.4
Canty, Brit	19	0	140	7.4	7	29	.241	0	1	.000	4	10	.400	13	12	25	1.3	15	0	6	12	8	8	18	0.9
TEAM.....																106									
Total.....	27				616	1596	.386	99	360	.275	385	604	.637	382	632	1120	41.5	463		293	506	94	275	1716	63.6
Opponents.....	27				649	1676	.387	103	307	.336	275	443	.621	430	708	1138	42.1	550		342	526	62	250	1676	62.1

## 1993-94

Player	GP	GS	Min	Avg	FG	FGA	Pct	3FG	FGA	Pct	FT	FTA	Pct	Off	Def	Tot	Avg	PF	FO	A	TO	Blk	Stl	Pts	Avg
Johnson, Shannon	27	27	834	30.9	231	506	.457	44	111	.396	128	186	.688	65	95	160	5.9	95	1	133	117	17	64	634	23.5
Timmons, Christi	26	2	724	27.8	100	288	.347	79	244	.324	19	27	.704	29	75	104	4.0	64	2	60	45	9	42	298	11.5
Randall, Jenny	27	27	660	24.4	101	280	.361	40	122	.328	51	59	.864	40	72	112	4.1	92	5	27	50	7	22	293	10.9
Bass, Nicki	27	26	634	23.5	70	210	.333	60	183	.328	35	40	.875	12	17	29	1.1	54	2	36	36	0	16	235	8.7
McDaniel, Malinda	27	25	634	23.5	95	178	.534	0	0	—	35	76	.461	88	132	220	8.1	73	3	10	52	5	29	225	8.3
Kelly, Cindy	26	2	409	15.7	56	122	.459	6	22	.273	27	40	.675	34	72	106	4.1	51	0	2	13	20	8	145	5.6
Funderburk, Natalie	27	26	680	25.2	33	97	.340	13	41	.317	35	66	.530	10	65	75	2.8	53	0	96	76	1	34	114	4.2
Wilkins, Shayla	27	0	372	13.8	33	71	.465	1	3	.333	14	32	.438	47	61	108	4.0	42	1	13	26	3	10	81	3.0
Canty, Brit	25	1	307	12.3	30	78	.385	1	5	.200	13	23	.565	38	28	66	2.6	35	0	21	29	4	1		

# Gamecock Basketball

## 1994-95

Player	GP	GS	Min	Avg	FG	FGA	Pct	3FG	FGA	Pct	FT	FTA	Pct	Off	Def	Tot	Avg	PF	FO	A	TO	Blk	Stl	Pts	Avg	
Johnson, Shannon	27	27	973	36.0	214	497	.431	64	182	.352	154	227	.678	62	110	172	6.4	91	4	138	99	18	57	646	23.9	
Kelly, Cindy	27	27	687	25.4	114	232	.491	9	34	.265	54	78	.692	62	73	135	5.0	75	2	12	40	7	9	291	10.8	
Randall, Jenny	27	27	856	31.7	109	280	.389	32	101	.317	35	49	.714	64	102	166	6.1	91	5	40	60	8	35	285	10.6	
Timmons, Christi	27	27	874	32.4	90	281	.320	46	198	.232	18	38	.474	33	83	116	4.3	65	4	84	56	9	61	244	9.0	
Funderburk, Natalie	27	27	912	33.8	39	148	.264	11	60	.183	53	77	.688	10	91	101	3.7	66	2	126	87	1	50	142	5.3	
Ramsey, Audrey	27	0	406	15.0	53	125	.424	13	44	.295	21	35	.600	41	42	83	3.1	36	0	9	20	3	8	140	5.2	
Godfrey, Heather	27	0	436	16.1	46	122	.377	43	106	.406	0	1	.000	18	24	42	1.6	28	0	21	28	0	4	135	5.0	
Thompson, Tenna	24	0	234	9.8	25	51	.490	0	0	—	7	15	.467	13	33	46	1.9	47	1	1	21	3	6	57	2.4	
Gill, E	5	0	10	2.0	0	1	.000	0	0	—	0	1	.000	1	1	2	0.4	0	0	0	2	0	1	0	0.0	
TEAM.....																116										
Total.....	27				690	1737	.397	218	725	.301	342	521	.656	304	559	979	36.3	499		431	413	49	231	1940	71.9	
Opponents.....	27				753	1711	.440	149	448	.333	396	554	.715	425	800	1225	45.4	499		418	509	47	208	2051	76.0	

## 1995-96

Player	GP	GS	Min	Avg	FG	FGA	Pct	3FG	FGA	Pct	FT	FTA	Pct	Off	Def	Tot	Avg	PF	FO	A	TO	Blk	Stl	Pts	Avg
Johnson, Shannon	28	27	973	34.8	238	544	.438	82	202	.406	133	179	.743	44	123	167	6.0	86	1	113	104	20	74	691	24.7
Miars, Nikki	26	19	714	27.5	89	217	.410	18	53	.340	46	67	.687	31	58	89	3.4	42	0	45	52	6	29	242	9.3
Williams, Lisa	28	9	621	22.2	82	234	.350	24	75	.320	32	50	.640	38	56	94	3.4	55	0	54	65	10	38	220	7.9
Kelly, Cindy	28	28	704	25.1	73	180	.406	9	38	.237	33	49	.673	74	80	154	5.5	60	0	10	35	6	9	188	6.7
Hickey, Trese	27	25	580	21.5	81	187	.433	0	0	.000	18	45	.400	72	105	177	6.6	84	1	11	41	7	31	180	6.7
Godfrey, Heather	28	1	348	12.4	53	140	.379	43	121	.355	2	2	1.000	9	29	38	1.4	7	0	14	29	2	7	151	5.4
Funderburk, Natalie	28	28	898	32.1	39	152	.257	24	90	.267	28	51	.549	5	84	89	3.2	48	0	127	76	1	47	130	4.6
Ramsey, Audrey	28	2	476	17.0	33	109	.303	6	22	.273	39	52	.750	54	69	123	4.4	29	0	13	15	2	11	111	4.0
Carr, Donna	18	1	215	11.9	21	40	.525	0	0	—	16	24	.667	25	33	58	3.2	32	0	9	12	5	13	58	3.2
Thompson, Tenna	11	0	101	9.2	10	22	.455	0	0	—	2	4	.500	9	12	21	1.9	25	0	1	4	1	3	22	2.0
Wells, Amy	6	0	42	7.0	8	15	.533	0	0	—	2	4	.500	9	12	21	3.5	5	0	0	6	0	4	18	3.0
TEAM.....																135									
Total.....	28				727	1840	.395	206	601	.343	351	533	.659	370	664	1169	41.8	473		397	439	60	266	2011	71.8
Opponents.....	28				690	1748	.395	120	389	.308	304	465	.654	418	771	1189	42.5	530		449	538	68	214	1804	64.4

## 1996-97

Player	GP	GS	Min	Avg	FG	FGA	Pct	3FG	FGA	Pct	FT	FTA	Pct	Off	Def	Tot	Avg	PF	FO	A	TO	Blk	Stl	Pts	Avg
Miars, Nikki	27	27	956	35.4	125	358	.349	30	102	.294	124	152	.816	24	90	114	4.2	48	1	86	122	1	54	404	15.0
Williams, Lisa	27	25	724	26.8	83	231	.359	16	64	.250	79	99	.798	41	66	107	4.0	67	0	57	115	7	48	261	9.7
Lester, Annie	27	18	623	23.1	103	222	.464	0	0	—	36	50	.720	65	115	180	6.7	68	2	6	23	12	43	242	9.0
White, Zenovia	27	27	630	23.3	61	167	.365	0	2	.000	19	39	.487	58	44	102	3.8	72	3	28	74	4	30	141	5.2
Ramsey, Audrey	27	12	521	19.3	48	102	.471	0	1	.000	43	62	.694	55	79	134	5.0	34	0	11	25	2	14	139	5.1
Jeffcoat, Shanta	27	0	461	17.1	42	126	.333	6	26	.231	43	61	.705	21	45	66	2.4	41	0	39	70	4	25	133	4.9
Godfrey, Heather	27	2	384	14.2	43	147	.293	33	131	.252	1	4	.250	21	28	49	1.8	10	0	35	47	2	11	120	4.4
Lee, Rachell	24	10	447	18.6	46	110	.418	0	0	—	23	45	.511	36	57	93	3.9	75	3	7	28	23	17	115	4.8
Carr, Donna	18	14	338	18.8	29	65	.446	0	1	.000	20	49	.408	45	67	112	6.2	43	4	16	24	9	15	78	4.3
Key, Casie	17	0	91	5.4	9	27	.333	0	0	—	3	14	.214	12	25	37	2.2	9	0	4	6	7	5	21	1.2
Hadwin, Sara	15	0	67	4.5	8	16	.500	1	2	.500	2	4	.500	1	5	6	0.4	5	0	10	13	0	5	19	1.3
Keppeler, Lynette	21	0	158	7.5	7	30	.233	0	0	—	3	10	.300	8	18	26	1.2	19	0	2	17	5	6	17	0.8
TEAM.....																121						33			
Total.....	27				604	1601	.377	86	329	.261	396	589	.672	387	639	1147	42.5	491		301	597	76	273	1690	62.6
Opponents.....	27				671	1643	.408	118	374	.316	378	570	.663	378	677	1055	39.1	511		413	514	90	300	1838	68.1

## 1997-98

Player	GP	GS	Min	Avg	FG	FGA	Pct	3FG	FGA	Pct	FT	FTA	Pct	Off	Def	Tot	Avg	PF	FO	A	TO	Blk	Stl	Pts	Avg
Lester, Annie	28	28	862	30.8	190	424	.448	0	1	.000	115	148	.777	108	139	247	8.8	103	8	21	46	1	76	495	17.7
Miars, Nikki	28	28	1072	38.3	107	284	.377	33	105	.314	105	145	.724	17	66	83	3.0	66	2	139	135	3	63	352	12.6
Williams, Lisa	28	28	880	31.4	127	350	.363	26	109	.239	66	92	.717	58	78	136	4.9	105	7	103	99	9	64	346	12.4
Carr, Donna	27	25	685	25.4	74	181	.409	0	0	—	31	75	.413	83	109	192	7.1	92	5	47	60	10	45	179	6.6
White, Zenovia	28	28	805	28.8	75	181	.414	0	6	.000	21	40	.525	74	52	126	4.5	99	7	53	74	2	25	171	6.1
Godfrey, Heather	26	0	426	16.4	43	132	.326	40	122	.328	4	9	.444	12	34	46	1.8	26	0	29	39	0	5	130	5.0
Ramsey, Audrey	28	2	413	14.8	41	112	.366	1	3	.333	32	58	.552	30	40	70	2.5	31	0	13	25	3	11	115	4.1
Lee, Rachell	25	1	195	7.8	26	59	.441	0	0	.000	26	40	.650	15	17	32	1.3	38	0	1	15	8	7	78	3.1
Jeffcoat, Shanta	24	0	184	7.7	21	55	.382	4	18	.222	10	17	.588	6	17	23	1.0	21	0	19	21	1	5	56	2.3
Key, Casie	15	0	47	3.1	9	21	.429	0	0	—	1	5	.200	7	8	15	1.0	14	1	0	10	1	1	19	1.3
Hadwin, Sara	7	0	21	3.0	4	5</																			

# Gamecock Basketball

## 1998-99

Player	GP	GS	Min	Avg	FG	FGA	Pct	3FG	FGA	Pct	FT	FTA	Pct	Off	Def	Tot	Avg	PF	FO	A	TO	Blk	Stl	Pts	Avg
Lester, Annie	27	27	797	29.5	156	346	.451	5	31	.161	80	115	.696	100	113	213	7.9	100	9	21	57	5	53	397	14.7
Penn, Jocelyn	27	13	685	25.4	130	247	.526	0	0	—	91	132	.689	81	94	175	6.5	84	1	41	62	2	79	351	13.0
Gortman, Shaunzinski	27	25	745	27.6	118	314	.376	12	56	.214	53	90	.589	57	80	137	5.1	88	6	61	104	4	47	301	11.1
Williams, Lisa	27	26	774	28.7	95	264	.360	33	111	.297	49	73	.671	51	50	101	3.7	84	6	99	83	3	63	272	10.1
Miars, Nikki	27	26	969	35.9	75	233	.322	33	105	.314	82	110	.745	20	63	83	3.1	66	2	116	98	2	65	265	9.8
Segres, Shannon	27	15	534	19.8	73	185	.395	2	11	.182	70	93	.753	43	56	99	3.7	77	1	18	55	4	26	218	8.1
Hill, Crishna	27	3	516	19.1	37	117	.316	10	52	.192	12	21	.571	27	40	67	2.5	58	1	36	43	3	28	96	3.6
Jeffcoat, Shanta	24	0	238	9.9	19	51	.373	2	16	.125	17	20	.850	17	14	31	1.3	22	0	23	21	3	16	57	2.4
Key, Casie	20	0	123	6.2	17	39	.436	0	0	—	3	8	.375	15	22	37	1.9	19	1	0	15	0	7	37	1.9
Ajanovic, Ines	4	0	19	4.8	2	7	.286	0	0	—	4	4	1.000	1	1	2	0.5	2	0	0	4	1	0	8	2.0
Total.....	27				722	1803	.400	97	383	.253	461	666	.692	465	594	1059	39.2	600	27	415	547	27	384	2002	74.1
Opponents.....	27				725	1506	.481	105	267	.393	412	637	.647	332	715	1047	38.8	553	0	703	703	82	232	1967	72.9

## 1999-2000

Player	GP	GS	Min	Avg	FG	FGA	Pct	3FG	FGA	Pct	FT	FTA	Pct	Off	Def	Tot	Avg	PF	FO	A	TO	Blk	Stl	Pts	Avg
Lester, Annie	28	23	728	26.0	126	258	.488	0	3	.000	102	142	.718	75	70	145	5.2	73	4	27	50	1	43	354	12.6
Penn, Jocelyn	28	15	721	25.8	127	230	.552	0	1	.000	93	138	.674	70	101	171	6.1	75	1	64	105	4	74	347	12.4
Gortman, Shaunzinski	20	20	578	28.9	116	248	.468	13	34	.382	51	85	.600	25	87	112	5.6	63	2	84	108	18	51	296	14.8
Segres, Shannon	28	18	570	20.4	90	200	.450	7	29	.241	51	64	.797	44	67	111	4.0	72	2	19	73	7	23	238	8.5
Morrone, Kelly	27	9	691	25.6	64	186	.344	50	135	.370	10	15	.667	11	47	58	2.1	39	0	78	75	4	21	188	7.0
Ujhelyi, Petra	28	24	732	26.1	70	179	.391	1	8	.125	33	44	.750	54	126	180	6.4	79	1	56	66	27	43	174	6.2
Ajanovic, Ines	28	6	357	12.8	34	96	.354	16	53	.302	10	21	.476	24	37	61	2.2	31	1	23	35	0	12	94	3.4
Hill, Crishna	28	6	473	16.9	31	108	.287	13	55	.236	12	20	.600	22	22	44	1.6	50	0	29	35	0	12	87	3.1
Jeffcoat, Shanta	28	18	553	19.8	26	81	.321	8	31	.258	24	34	.706	28	17	45	1.6	42	0	44	54	3	16	84	3.0
Hoglund, Linda	19	0	128	6.7	10	37	.270	6	22	.273	0	3	.000	6	8	14	0.7	17	0	6	9	2	7	26	1.4
Key, Casie	14	1	55	3.9	3	12	.250	0	0	—	3	5	.600	3	8	11	0.8	6	0	3	6	0	0	9	0.6
Plemons, Andrea	7	0	31	4.4	2	6	.333	0	1	.000	2	2	1.000	0	3	3	0.4	5	0	4	3	0	1	6	0.9
Hollosy, Viktoria	1	0	8	8.0	0	2	.000	0	0	—	0	0	—	0	0	0	0.0	1	0	1	0	0	0	0	0.0
TEAM.....														56	81	137	4.9				11				
Total.....	28				699	1643	.425	114	372	.306	391	573	.682	418	674	1092	39.0	553	11	438	630	67	313	1903	68.0
Opponents.....	28				690	1607	.429	98	309	.317	380	589	.645	352	615	967	34.5	495	13	405	582	76	294	1858	66.4

## 2000-01

Player	GP	GS	Min	Avg	FG	FGA	Pct	3FG	FGA	Pct	FT	FTA	Pct	Off	Def	Tot	Avg	PF	FO	A	TO	Blk	Stl	Pts	Avg
Geter, Teresa	27	25	800	29.6	113	190	.595	12	25	.480	74	99	.747	52	124	176	6.5	69	2	55	72	58	54	312	11.6
Troina, Tatyana	28	18	669	23.9	104	267	.390	44	138	.319	47	63	.746	62	63	125	4.5	66	2	45	64	9	24	299	10.7
Gortman, Shaunzinski	27	26	843	31.2	112	293	.382	34	105	.324	40	57	.702	32	106	138	5.1	73	2	80	98	10	52	298	11.0
Anaz, Nihan	28	13	733	26.2	96	228	.421	18	57	.316	46	68	.979	30	30	60	2.1	55	2	68	81	1	17	256	9.1
Ujhelyi, Petra	28	26	651	23.3	96	207	.464	0	2	.000	44	81	.543	53	124	177	6.3	89	5	42	59	23	33	236	8.4
Segres, Shannon	28	2	453	16.2	55	143	.385	8	21	.381	33	48	.688	46	81	127	4.5	61	1	6	42	3	14	151	5.4
Ajanovic, Ines	26	1	275	10.6	35	75	.467	13	26	.500	16	29	.552	29	46	75	2.9	31	0	16	34	1	9	99	3.8
Strohm, Daniela	27	8	392	14.5	28	81	.346	13	37	.351	8	9	.889	2	10	12	0.4	36	2	11	33	0	5	77	2.9
Ciocan, Cristina	28	18	556	19.9	31	83	.373	2	15	.133	9	16	.563	12	47	59	2.1	56	2	81	78	7	39	73	2.6
Hoglund, Linda	16	0	79	4.9	9	21	.429	2	7	.286	5	6	.833	5	5	10	0.6	9	0	5	6	1	4	25	1.6
Szakacs, Ildiko	13	0	94	7.2	7	23	.304	2	12	.167	4	4	1.000	2	9	11	0.8	9	0	5	6	1	4	20	1.5
Hollosy, Viktoria	3	1	5	1.7	1	2	.500	0	0	—	0	0	—	0	0	0	0.0	1	0	0	1	0	0	2	0.7
Hill, Crishna	4	1	25	6.3	1	5	.200	0	2	.000	0	0	—	0	0	0	0.0	4	0	0	2	0	0	2	0.5
Cook, Tasha	5	1	24	4.8	1	2	.500	0	0	—	0	0	—	0	0	0	0.0	1	0	3	1	0	0	2	0.4
Murry, Melanie	1	0	1	1.0	0	1	.000	0	0	—	0	0	—	0	0	0	0.0	0	0	0	0	0	0	0	0.0
TEAM.....														48	63	111	4.0				11				
Total.....	28				689	1324	.520	148	447	.331	326	480	.679	370	708	1078	38.5	560	18	414	589	113	254	1852	66.1
Opponents.....	28				677	1680	.403	134	419	.320	415	621	.668	409	647	1056	37.7	450	9	416	498	73	266	1903	68.0

## 2001-02

Player	GP	GS	Min	Avg	FG	FGA	Pct	3FG	FGA	Pct	FT	FTA	Pct	Off	Def	Tot	Avg	PF	FO	A	TO	Blk	Stl	Pts	Avg
Penn, Jocelyn	32	31	991	31.0	218	351	.621	0	0	.000	89	140	.636	94	121	214	6.7	83	3	53	74	2	94	525	16.4
Gortman, Shaunzinski	31	29	982	31.7	176	414	.425	52	143	.364	68	102	.667	56	133	189	6.1	73	2	93	89	7	62	472	15.2
Geter, Teresa	28	23	720	25.7	94	195	.482	0	6	.000	69	85	.812	62	115	177	6.3	68	2	46	48	41	44	257	9.2
Troina, Tatyana	31	4	566	18.3	86	210	.410	48	135	.356	15	24	.625	45	48	93	3.0	59	1	34	46	7	25	235	7.6
Ujhelyi, Petra	32	28	830	25.9	93	215	.433	0	6	.000	32	66	.485	58	131	189	5.9	87	3	64	56	45	57	218	

# Gamecock Basketball

## 2002-03

Player	GP	GS	Min	Avg	FG	FGA	Pct	3FG	FGA	Pct	FT	FTA	Pct	Off	Def	Tot	Avg	PF	FO	A	TO	Blk	Stl	Pts	Avg	
Penn, Jocelyn	30	30	1088	36.3	282	449	.628	14	37	.378	138	194	.711	100	142	242	8.1	91	3	58	107	1	112	716	23.9	
Ciocan, Cristina	31	31	1038	33.5	161	375	.429	42	129	.326	57	74	.770	34	100	134	4.3	88	5	207	138	6	74	421	13.6	
Ujhelyi, Petra	31	31	1067	34.4	155	343	.452	5	17	.294	47	89	.528	90	198	288	9.3	84	5	102	80	48	49	362	11.7	
Burgess, Sarah	28	0	511	18.3	60	147	.408	35	103	.340	32	47	.681	30	39	69	2.5	31	0	26	30	1	32	187	6.7	
Morrone, Kelly	31	31	820	26.5	55	164	.335	62	189	.328	39	63	.619	69	99	168	5.4	75	3	39	66	5	33	166	5.4	
Johnson, Koretha	31	31	820	26.5	55	164	.335	17	63	.270	39	63	.619	69	99	168	5.4	75	3	39	66	5	33	166	5.4	
Gritsaeva, Olga	20	1	230	11.5	19	49	.388	1	6	.167	23	45	.511	25	27	52	2.6	25	0	16	9	6	7	62	3.1	
Reese, Tonisha	22	0	138	6.3	22	71	.310	12	43	.279	4	6	.667	6	13	19	0.9	12	0	6	15	0	5	60	2.7	
Rozsak, Kasia	21	0	156	7.4	7	23	.304	0	0	—	6	14	.429	25	30	55	2.6	22	0	0	3	2	9	20	1.0	
Redd, Vania	11	0	113	10.3	6	25	.240	0	5	.000	0	1	.000	10	4	14	1.3	11	0	8	10	0	5	12	1.1	
Hoglund, Linda	3	0	16	5.3	2	4	.500	1	3	.333	0	0	—	0	1	1	0.3	0	0	0	1	0	1	5	1.7	
TEAM.....														47	70	117	3.8	0				9				
Total.....	31				859	1900	.452	189	595	.318	387	581	.666	457	767	1224	39.5	487	17	578	557	71	366	2294	74.0	
Opponents.....	31				702	1780	.394	133	457	.291	300	466	.644	386	678	1064	33.3	501	8	412	632	87	297	1837	57.4	

## 2003-04

Player	GP	GS	Min	Avg	FG	FGA	Pct	3FG	FGA	Pct	FT	FTA	Pct	Off	Def	Tot	Avg	PF	FO	A	TO	Blk	Stl	Pts	Avg	
Morrone, Kelly	28	28	986	35.2	104	257	.405	81	199	.407	38	47	.809	30	70	100	3.6	47	1	82	75	2	51	327	11.7	
Ciocan, Cristina	27	26	893	33.1	127	316	.402	36	110	.327	27	40	.675	40	98	138	5.1	69	0	142	133	7	46	317	11.7	
Sliskovic, Iva	28	27	822	29.4	123	224	.549	1	2	.500	61	88	.693	59	141	200	7.1	95	6	45	96	26	26	308	11.0	
Simms, Lauren	28	27	668	23.9	101	247	.409	20	60	.333	39	75	.520	37	30	67	2.4	74	3	31	45	4	42	261	9.3	
Gritsaeva, Olga	28	25	686	24.5	92	199	.462	11	30	.367	48	98	.490	57	106	163	5.8	60	0	46	64	4	24	243	8.7	
Burgess, Sarah	26	4	581	22.3	63	192	.328	37	130	.285	27	42	.643	31	60	91	3.5	47	2	49	41	4	41	190	7.3	
Kulcsar, Larissa	28	3	522	18.6	51	101	.505	5	14	.357	16	44	.364	36	40	76	2.7	74	3	25	33	1	11	123	4.4	
Fabbri, Lea	24	0	216	9.0	14	42	.333	4	15	.267	20	30	.667	3	21	24	1.0	24	0	21	28	0	3	52	2.2	
Booker, Stacy	19	0	142	7.5	13	42	.310	6	26	.231	6	10	.600	4	7	11	0.6	15	1	3	6	2	8	38	2.0	
Harris, Shannel	17	0	78	4.6	5	14	.357	1	5	.200	5	9	.556	7	9	16	0.9	9	0	3	4	3	2	16	0.9	
Rozsak, Kasia	3	0	27	9.0	1	3	.333	0	0	—	2	2	1.000	3	5	8	2.7	0	0	0	1	0	2	4	1.3	
Tolliver, Lakesha	1	0	4	4.0	0	1	.000	0	0	—	0	0	—	1	1	2	2.0	0	0	0	0	0	0	0	0.0	
TEAM.....														49	67	116	4.1	0								
Total.....	28				694	1638	.424	202	591	.342	289	485	.596	357	655	1012	36.1	515	16	447	531	53	256	1879	67.1	
Opponents.....	28				717	1677	.428	147	419	.351	371	531	.699	390	693	1083	38.7	467	-	422	493	89	275	1952	69.7	

## 2004-05

Player	GP	GS	Min	Avg	FG	FGA	Pct	3FG	FGA	Pct	FT	FTA	Pct	Off	Def	Tot	Avg	PF	FO	A	TO	Blk	Stl	Pts	Avg	
Simms, Lauren	26	26	730	28.1	122	293	.416	18	78	.231	44	66	.667	47	52	99	3.8	59	1	43	63	3	32	306	11.8	
Booker, Stacy	29	12	709	24.4	86	247	.348	35	116	.302	39	58	.672	43	65	108	3.7	46	0	50	57	0	26	246	8.5	
Johnson, Melanie	28	9	543	19.4	86	182	.473	0	2	.000	32	75	.427	75	114	189	6.8	67	2	34	75	54	62	204	7.3	
Sliskovic, Iva	29	23	651	22.4	74	162	.457	0	4	.000	45	65	.692	48	122	170	5.9	61	0	36	43	30	25	193	6.7	
Burgrova, Ilona	29	19	648	22.3	65	163	.399	0	1	.000	44	67	.657	40	73	113	3.9	51	1	23	57	25	24	174	6.0	
Hunter, Angela	29	8	478	16.5	51	166	.307	33	122	.270	26	35	.743	11	39	50	1.7	32	0	40	54	0	12	161	5.6	
Fabbri, Lea	24	18	605	25.2	41	119	.345	21	71	.296	17	23	.739	7	35	42	1.8	54	1	72	93	0	27	120	5.0	
Gritsaeva, Olga	29	12	549	18.9	25	105	.238	12	61	.197	25	42	.595	33	70	103	3.6	28	0	41	45	11	14	87	3.0	
Kulcsar, Larissa	26	4	277	10.7	32	75	.427	0	1	.000	15	35	.429	20	31	51	2.0	38	1	14	33	4	9	79	3.0	
Tolliver, Lakesha	24	3	232	9.7	21	55	.382	0	1	.000	17	28	.607	17	38	55	2.3	31	0	4	21	42	7	59	2.5	
Harris, Shannel	28	11	355	12.7	15	57	.263	8	33	.242	3	5	.600	24	29	53	1.9	29	0	22	40	7	16	41	1.5	
Burgess, Sarah	2	0	46	23.0	4	17	.235	1	13	.077	3	5	.600	2	5	7	3.5	5	0	5	6	0	3	12	6.0	
Jones, Ebony	1	0	2	2.0	1	1	1.000	0	0	—	0	0	—	0	1	1	1.0	1	0	0	1	0	0	2	2.0	
TEAM.....														64	75	139	4.8	0								
Total.....	29				623	1642	.379	128	503	.254	310	504	.615	431	749	1180	40.7	502	6	384	594	176	257	1684	58.1	
Opponents.....	29				633	1731	.366	162	501	.323	369	546	.676	441	684	1125	38.8	490	-	361	493	76	315	1797	62.0	

## 2005-06

Player	GP	GS	Min	Avg	FG	FGA	Pct	3FG	FGA	Pct	FT	FTA	Pct	Off	Def	Tot	Avg	PF	FO	A	TO	Blk	Stl	Pts	Avg
Johnson, Melanie	29	12	596	20.6	127	241	.527	0	3	.000	64	92	.696	69	123	192	6.6	69	3	43	79	29	67	318	11.0
Adams, Demetress	29	12	569	19.6	94	158	.595	0	3	.000	56	83	.675	63	83	146	5.0	63	0	19	63	34	34	244	8.4
Sliskovic, Iva	29	19	641	22.1	78	159	.491	0	0	—	75	106	.708	40	123	163	5.6	53	0	52	54	37	28	231	8.0
Simms, Lauren	29	20	655	22.6	93	227	.410	13	40	.325	14	20	.700	30	52	82	2.8	54	1	58	76	5	34	213	7.3
Booker, Stacy	28	0	540	19.3	79	223	.354	38	122	.311	16	29	.552	18	51	69	2.5	33	0	49	45	2	23	212	7.6
Tolliver, Lakesha	28	1	370	13.2	69	132	.523	0	0	—	46	76	.605	33	53	86	3.1	61	3	25	49	28	18	184	6.6

# Gamecock Basketball

## 2006-07

Player	GP	GS	Min	Avg	FG	FGA	Pct	3FG	FGA	Pct	FT	FTA	Pct	Off	Def	Tot	Avg	PF	FO	A	TO	Blk	Stl	Pts	Avg	
Simms, Lauren	33	28	882	26.7	130	326	.399	15	64	.234	49	65	.754	36	91	127	3.8	58	0	94	79	4	51	324	9.8	
Johnson, Melanie	32	17	562	17.6	110	259	.425	5	23	.217	53	80	.663	93	83	176	5.5	70	1	42	73	16	63	278	8.7	
Booker, Stacy	32	20	661	20.7	102	284	.359	40	154	.260	25	31	.806	29	61	90	2.8	48	1	60	59	3	30	269	8.4	
Tolliver, Lakesha	33	8	518	15.7	91	216	.421	0	1	.000	70	110	.636	59	79	138	4.2	85	2	32	55	60	27	252	7.6	
Sliskovic, Iva	33	17	644	19.5	89	195	.456	0	1	.000	66	93	.710	50	105	155	4.7	56	0	50	55	21	31	244	7.4	
Adams, Demetress	33	23	656	19.9	79	157	.503	0	0	—	34	78	.436	71	103	174	5.3	91	4	35	59	30	52	192	5.8	
Dickerson, Brionna	31	2	557	18.0	82	203	.404	9	34	.265	16	25	.640	28	44	72	2.3	23	0	37	23	1	22	189	6.1	
Burgrova, Ilona	33	16	705	21.4	74	144	.514	0	0	—	36	71	.507	60	91	151	4.6	59	3	34	56	37	28	184	5.6	
Zackery, Kellindra	29	1	352	12.1	48	125	.384	1	4	.250	24	39	.615	46	44	90	3.1	28	0	18	43	1	21	121	4.2	
Harris, Shannel	31	20	533	17.2	33	93	.355	10	28	.357	12	21	.571	36	38	74	2.4	38	0	26	30	22	39	88	2.8	
Fabbri, Lea	28	11	409	14.6	22	100	.220	18	76	.237	11	13	.846	2	31	33	1.2	42	1	71	54	1	20	73	2.6	
Kulcsar, Larissa	18	2	121	6.7	11	20	.550	0	0	—	12	19	.632	6	26	32	1.8	11	0	6	14	2	7	34	1.9	
Jones, Ebony	7	0	26	3.7	6	14	.429	4	10	.400	1	2	.500	0	2	2	0.3	2	0	2	2	1	1	17	2.4	
TEAM.....														76	65	141	4.3	1				6				
Total.....	33				877	2136	.411	102	395	.258	409	647	.632	592	863	1455	44.1	612	12	507	608	199	392	2265	68.6	
Opponents.....	33				687	1836	.374	153	505	.303	435	638	.682	394	781	1175	35.6	584	-	370	697	130	305	1962	59.5	

## 2007-08

Player	GP	GS	Min	Avg	FG	FGA	Pct	3FG	FGA	Pct	FT	FTA	Pct	Off	Def	Tot	Avg	PF	FO	A	TO	Blk	Stl	Pts	Avg
Jones, Jordan	32	31	1111	34.7	140	345	.406	97	243	.399	42	57	.737	14	75	89	2.8	61	0	58	88	1	50	419	13.1
Adams, Demetress	32	32	923	28.8	139	263	.529	0	1	.000	71	124	.573	94	192	286	8.9	102	7	68	105	55	65	349	10.9
Dickerson, Brionna	28	26	804	28.7	111	309	.359	20	61	.328	49	60	.817	48	67	115	4.1	34	0	42	51	1	19	291	10.4
Tolliver, Lakesha	26	20	524	20.2	91	199	.457	1	11	.000	59	88	.670	38	96	134	5.2	70	2	34	69	47	22	242	9.3
Burgrova, Ilona	32	30	957	29.9	118	214	.551	0	0	—	60	87	.690	64	135	199	6.2	98	9	57	84	37	27	296	9.3
Newton, Courtney	5	4	97	19.4	8	20	.400	4	12	.333	4	4	1.000	0	4	4	0.8	8	0	15	11	0	4	24	4.8
Jones, Ebony	29	6	412	14.2	40	129	.310	35	108	.324	6	8	.750	17	35	52	1.8	33	0	27	28	1	15	121	4.2
Kennedy, Samone	31	6	583	18.8	41	115	.357	0	8	.000	33	50	.660	14	44	58	1.9	35	0	106	81	0	42	115	3.7
May, Jewel	28	0	271	9.7	31	74	.419	0	0	—	35	51	.686	23	40	63	2.3	46	2	3	31	5	10	97	3.5
Pace, C.J.	16	2	221	13.8	23	59	.390	4	19	.211	5	10	.500	18	20	38	2.4	27	0	7	22	3	12	55	3.4
Payne, Jasmine	25	3	242	9.7	23	78	.295	0	0	—	19	25	.760	17	35	52	2.1	28	1	5	21	5	11	65	2.6
Billingslea, Ashlie	14	0	166	11.9	8	45	.178	1	11	.091	8	13	.615	3	17	20	1.4	33	1	21	40	0	9	25	1.8
Falohun, Lauren	14	0	89	6.4	0	7	.000	0	0	—	1	2	.500	4	9	13	0.9	13	0	4	17	1	2	1	0.1
TEAM.....														88	91	179	5.6	0			18				
Total.....	32				773	1857	.416	162	464	.349	392	579	.677	442	860	1302	40.7	588	22	447	666	156	288	2100	65.6
Opponents.....	32				724	1923	.376	145	475	.305	423	665	.636	465	713	1178	36.8	538	-	378	558	119	325	2016	63.0

## 2008-09

Player	GP	GS	Min	Avg	FG	FGA	Pct	3FG	FGA	Pct	FT	FTA	Pct	Off	Def	Tot	Avg	PF	FO	A	TO	Blk	Stl	Pts	Avg
Dickerson, Brionna	19	19	632	33.3	93	236	.394	31	85	.365	37	58	.638	26	32	58	3.1	22	0	27	37	0	14	254	13.4
Sutton, La'Keisha	28	14	734	26.2	108	263	.411	15	36	.417	77	114	.675	21	35	56	2.0	70	2	68	107	5	36	308	11.0
Adams, Demetress	18	18	504	28.0	77	149	.517	1	3	.333	37	50	.740	46	84	130	7.2	46	1	9	58	21	22	192	10.7
Pace, C.J.	27	24	789	29.2	69	235	.294	29	108	.269	37	48	.771	56	102	158	5.9	69	0	28	55	11	18	204	7.6
Williams, Tonia	11	1	127	11.5	23	46	.500	2	5	.400	11	19	.579	12	33	45	4.1	16	0	3	12	3	5	59	5.4
Kennedy, Samone	28	20	680	24.3	55	147	.374	9	39	.231	27	44	.614	5	39	44	1.6	47	0	68	73	2	34	146	5.2
Stephens, Charenee	18	1	321	17.8	38	71	.535	0	0	—	10	18	.556	34	61	95	5.3	17	0	2	21	5	5	86	4.8
May, Jewel	28	26	599	21.4	43	113	.381	0	0	—	45	68	.662	59	83	142	5.1	87	5	4	36	13	26	131	4.7
Wheeler, Sada	6	0	67	11.2	10	23	.435	0	0	—	2	5	.400	10	5	15	2.5	10	0	0	7	4	1	22	3.7
Falohun, Lauren	26	9	529	20.3	35	98	.357	2	10	.200	22	25	.880	7	34	41	1.6	43	0	37	71	2	16	94	3.6
Tate, Miranda	21	0	253	12.0	23	82	.280	11	38	.289	5	11	.455	13	27	40	1.9	17	0	9	22	3	5	62	3.0
Newton, Courtney	22	8	365	16.6	19	71	.268	11	48	.229	15	20	.750	16	44	60	2.7	34	0	12	19	3	20	64	2.9
TEAM.....														66	66	132	4.7	0			19				
Total.....	28				593	1534	.387	111	372	.298	325	480	.677	371	645	1016	36.3	478	8	267	537	72	202	1622	57.9
Opponents.....	28				666	1614	.413	105	338	.311	316	457	.691	356	636	992	35.4	471	10	348	451	110	234	1753	62.6

## 2009-10

Player	GP	GS	Min	Avg	FG	FGA	Pct	3FG	FGA	Pct	FT	FTA	Pct	Off	Def	Tot	Avg	PF	FO	A	TO	Blk	Stl	Pts	Avg
Nainima, Valerie	29	28	986	34.0	171	451	.379	82	229	.358	68	90	.756	21	58	79	2.7	47	0	81	75	7	28	492	17.0
Bone, Kelsey	29	27	892	29.7	164	367	.447	1	4	.250	77	116	.664	82	186	268	9.2	77	1	28	90	19	25	406	14.0
Sutton, La'Keisha	29	24	858	29.6	109	273	.399	15	37	.405	49	86	.570	30	38	68	2.3	70	1	74	82	4	25	282	9.7
Stephens, Charenee	25	2	558	22.3	88	147	.599	0	0	—	34	52	.654	78	101	179	7.2	44	0	2	2				

# Gamecock Basketball

## Yearly Statistical Leaders

### Scoring Average

Year	Name	Class	Gms	Pts	Avg
1974-75	Denise Nanney	So.	30	527	17.6
1975-76	Denise Nanney	Jr.	22	391	17.8
1976-77	Denise Nanney	Sr.	26	470	18.1
1977-78	Katrina Anderson	Jr.	34	754	22.2
1978-79	Katrina Anderson	Sr.	37	700	18.9
1979-80	Sheila Foster	So.	36	589	16.4
1980-81	Sheila Foster	Jr.	30	534	17.8
1981-82	Sheila Foster	Sr.	31	627	20.2
1982-83	Sharon Gilmore	Fr.	28	425	15.2
1983-84	Brantley Southers	So.	30	551	18.4
1984-85	Brantley Southers	Jr.	28	482	17.2
1985-86	Brantley Southers	Sr.	30	615	20.5
1986-87	Martha Parker	So.	30	466	15.5
1987-88	Martha Parker	Jr.	34	563	16.6
1988-89	Beth Hunt	So.	30	592	19.7
1989-90	Beth Hunt	Jr.	33	748	22.7
1990-91	Karen Middleton	Sr.	31	544	17.5
1991-92	Marsha Williams	Jr.	28	598	21.4
1992-93	Lori Joyner	Sr.	22	337	15.3
1993-94	Shannon Johnson	So.	27	634	23.5
1994-95	Shannon Johnson	Jr.	27	646	23.9
1995-96	Shannon Johnson	Sr.	28	691	24.7
1996-97	Nikki Miars	So.	27	404	15.0
1997-98	Annie Lester	So.	28	495	17.7
1998-99	Annie Lester	Jr.	27	397	14.7
1999-00	Annie Lester	Sr.	28	354	12.6
2000-01	Teresa Geter	Jr.	27	312	11.6
2001-02	Jocelyn Penn	Jr.	32	525	16.4
2002-03	Jocelyn Penn	Sr.	30	716	23.9
2003-04	Cristina Ciocan	Sr.	27	317	11.7
2004-05	Lauren Simms	So.	26	306	11.8
2005-06	Melanie Johnson	Jr.	29	318	11.0
2006-07	Lauren Simms	Sr.	33	324	9.8
2007-08	Jordan Jones	Fr.	32	419	13.1
2008-09	Brionna Dickerson	Sr.	19	254	13.4
2009-10	Valerie Nainima	Jr.	29	492	17.0

1994-95	Shannon Johnson	Jr.	27	172	6.4
1995-96	Trese Hickey	Jr.	27	177	6.6
1996-97	Annie Lester	Fr.	27	180	6.7
1997-98	Annie Lester	So.	28	247	8.8
1998-99	Annie Lester	Jr.	27	213	7.9
1999-00	Petra Ujhelyi	Fr.	28	180	6.4
2000-01	Teresa Geter	Jr.	27	176	6.5
2001-02	Jocelyn Penn	Jr.	32	214	6.7
2002-03	Petra Ujhelyi	Sr.	31	288	9.3
2003-04	Iva Sliskovic	Fr.	28	200	7.1
2004-05	Melanie Johnson	So.	28	189	6.8
2005-06	Melanie Johnson	Jr.	29	192	6.6
2006-07	Melanie Johnson	Sr.	32	176	5.5
2007-08	Demetress Adams	Jr.	32	286	8.9
2008-09	Demetress Adams	Sr.	18	130	7.2
2009-10	Kelsey Bone	Fr.	29	268	9.2

### Field Goal Percentage

(Minimum 160 Attempts)

Year	Name	Class	FGM	FGA	Avg
1975-76	Denise Nanney	Jr.	164	340	.482
1976-77	Denise Nanney	Sr.	217	527	.412
1977-78	Katrina Anderson	Jr.	306	544	.563
1978-79	Katrina Anderson	Sr.	283	540	.524
1979-80	Sheila Foster	So.	245	452	.542
1980-81	Sheila Foster	Jr.	211	396	.533
1981-82	Sheila Foster	Sr.	252	432	.583
1982-83	Sharon Gilmore	Fr.	184	317	.580
1983-84	Mindy Ballou	So.	137	261	.525
1984-85	Sharon Gilmore	Jr.	110	215	.512
1985-86	Sharon Gilmore	Sr.	189	368	.514
1986-87	Schonna Banner	Fr.	183	350	.523
1987-88	Martha Parker	Jr.	202	359	.563
1988-89	Beth Hunt	So.	242	420	.576
1989-90	Beth Hunt	Jr.	316	547	.578
1990-91	Karen Middleton	Sr.	187	437	.428
1991-92	Marsha Williams	Jr.	236	508	.465
1992-93	Michelle Murray	Sr.	80	164	.488
1993-94	Malinda McDaniel	Sr.	95	178	.534
1994-95	Cindy Kelly	Jr.	114	232	.491
1995-96	Shannon Johnson	Sr.	238	544	.438
1996-97	Annie Lester	Fr.	103	222	.464
1997-98	Annie Lester	So.	190	424	.448
1998-99	Jocelyn Penn	Fr.	130	247	.526
1999-00	Jocelyn Penn	So.	127	230	.552
2000-01	Teresa Geter	Jr.	113	190	.595
2001-02	Jocelyn Penn	Jr.	218	351	.621
2002-03	Jocelyn Penn	Sr.	282	449	.628
2003-04	Iva Sliskovic	Fr.	123	224	.549
2004-05	Melanie Johnson	So.	86	182	.473
2005-06	Melanie Johnson	Jr.	127	241	.527
2006-07	Iva Sliskovic	Sr.	89	195	.456
2007-08	Ilona Burgrova	Sr.	118	214	.551
2008-09	La'Keisha Sutton	Fr.	108	263	.411
2009-10	Kelsey Bone	Fr.	164	367	.447

### Rebounding Average

Year	Name	Class	Gms	Reb	Avg
1974-75	Denise Nanney	So.	30	361	12.0
1975-76	Denise Nanney	Jr.	22	267	12.1
1976-77	Denise Nanney	Sr.	26	249	9.6
1977-78	Katrina Anderson	Jr.	34	436	12.8
1978-79	Katrina Anderson	Sr.	37	371	10.0
1979-80	Sheila Foster	So.	36	379	10.5
1980-81	Sheila Foster	Jr.	30	381	12.7
1981-82	Sheila Foster	Sr.	31	338	10.9
1982-83	Sharon Gilmore	Fr.	28	232	8.3
1983-84	Brantley Southers	So.	30	240	8.0
1984-85	Sharon Gilmore	Jr.	22	169	7.7
1985-86	Sharon Gilmore	Sr.	30	266	8.9
1986-87	Schonna Banner	Fr.	29	182	6.3
1987-88	Schonna Banner	So.	33	240	7.3
1988-89	Beth Hunt	So.	30	276	9.2
1989-90	Beth Hunt	Jr.	33	337	10.2
1990-91	Marsha Williams	So.	31	303	9.8
1991-92	Marsha Williams	Jr.	28	315	11.3
1992-93	Marsha Williams	Sr.	24	256	10.7
1993-94	Malinda McDaniel	Sr.	27	220	8.1



# Gamecock Basketball

## Free Throw Percentage

(Minimum 45 Attempts)

Year	Name	Class	FTM	FTA	Avg
1975-76	Charlene DuBose	Sr.	39	50	.780
1976-77	Joyce Gilbert	Fr.	66	75	.880
1977-78	Jean Walling	Fr.	39	64	.609
1978-79	Katrina Anderson	Sr.	134	195	.687
1979-80	Becky Parker	Fr.	51	70	.729
1980-81	Rita Johnson	Sr.	78	97	.804
1981-82	Brantley Southers	Fr.	48	66	.727
1982-83	Sharon Rivers	Sr.	44	57	.772
1983-84	Brantley Southers	So.	73	88	.830
1984-85	Brantley Southers	Jr.	60	78	.769
1985-86	Brantley Southers	Sr.	83	97	.856
1986-87	Monica Williams	Jr.	55	72	.764
1987-88	Monica Williams	Sr.	49	65	.754
1988-89	Martha Parker	Sr.	119	150	.793
1989-90	Lisa Diaz	Sr.	45	55	.818
1990-91	Karen Middleton	Sr.	55	67	.821
1991-92	Nicki Bass	So.	81	106	.764
1992-93	Lori Joyner	Sr.	104	135	.770
1993-94	Jenny Randall	Jr.	51	59	.864
1994-95	Jenny Randall	So.	35	49	.714
1995-96	Audrey Ramsey	So.	39	52	.750
1996-97	Nikki Miars	So.	124	162	.816
1997-98	Annie Lester	So.	115	148	.777
1998-99	Shannon Segres	Fr.	70	93	.753
1999-00	Shannon Segres	So.	51	64	.797
2000-01	Teresa Geter	Jr.	74	99	.747
2001-02	Teresa Geter	Sr.	69	85	.812
2002-03	Cristina Ciocan	Jr.	57	74	.770
2003-04	Kelly Morrone	Sr.	38	47	.809
2004-05	Iva Sliskovic	So.	45	65	.692
2005-06	Iva Sliskovic	Jr.	75	106	.708
2006-07	Lauren Simms	Sr.	49	65	.754
2007-08	Brionna Dickerson	Jr.	49	60	.517
2008-09	C.J. Pace	Sr.	37	48	.771
2009-10	Valerie Nainima	Jr.	68	90	.756


## 3-Point Field Goal Percentage

(Minimum 50 Attempts)

Year	Name	Class	FGM	FGA	Avg
1987-88	Karen Middleton	Fr.	75	173	.434
1988-89	Karen Middleton	So.	51	112	.455
1989-90	Karen Middleton	Jr.	76	162	.469
1990-91	Karen Middleton	Sr.	115	265	.434
1991-92	Christi Timmons	Fr.	84	241	.349
1992-93	Shannon Johnson	Fr.	18	50	.360
1993-94	Shannon Johnson	So.	44	111	.396
1994-95	Heather Godfrey	Fr.	43	106	.406
1995-96	Shannon Johnson	Sr.	82	202	.406
1996-97	Nikki Miars	So.	30	102	.294
1997-98	Heather Godfrey	Sr.	40	122	.326
1998-99	Nikki Miars	Sr.	33	105	.314
1999-00	Kelly Morrone	Fr.	50	135	.370
2000-01	Shaun Gortman	Jr.	34	105	.324
2001-02	Shaun Gortman	Sr.	52	143	.364
2002-03	Kelly Morrone	Jr.	62	189	.328
2003-04	Kelly Morrone	Sr.	81	199	.407
2004-05	Stacy Booker	So.	35	116	.302
2005-06	Lea Fabbri	Jr.	28	84	.333
2006-07	Stacy Booker	Sr.	40	154	.260
2007-08	Jordan Jones	Fr.	97	243	.399
2008-09	Brionna Dickerson	Sr.	31	85	.365
2009-10	Valerie Nainima	Jr.	82	229	.358

## Assists Average

Year	Name	Class	Gms	Asst	Avg
1976-77	Joyce Gilbert	Fr.	26	65	2.5
1977-78	Sue Shue	Fr.	34	83	2.4
1978-79	Cheryl Autry	Fr.	37	151	4.1
1979-80	Rita Johnson	Jr.	36	119	3.3
1980-81	Sharon Rivers	So.	30	120	4.0
1981-82	Sharon Rivers	Jr.	31	190	6.1
1982-83	Sharon Rivers	Sr.	27	143	5.3
1983-84	Mindy Ballou	So.	30	219	7.3
1984-85	Mindy Ballou	Jr.	27	162	6.0
1985-86	Mindy Ballou	Sr.	30	174	5.8
1986-87	Monica Williams	Jr.	30	116	3.9
1987-88	Martha Parker	Jr.	34	131	3.9
1988-89	Lisa Diaz	Jr.	30	174	5.8
1989-90	Sherry David	Jr.	32	161	5.0
1990-91	Sherry David	Sr.	30	160	5.3
1991-92	Christi Timmons	Fr.	28	102	3.6
1992-93	Shannon Johnson	Fr.	27	83	3.1
1993-94	Shannon Johnson	So.	27	133	4.9
1994-95	Shannon Johnson	Jr.	27	138	5.1
1995-96	Natalie Funderburk	Sr.	28	127	4.5
1996-97	Nikki Miars	So.	27	86	3.2
1997-98	Nikki Miars	Jr.	28	139	5.0
1998-99	Nikki Miars	Sr.	27	116	4.3
1999-00	Kelly Morrone	Fr.	27	78	2.9
2000-01	Cristina Ciocan	Fr.	28	81	2.9
2001-02	Cristina Ciocan	So.	30	185	6.2
2002-03	Cristina Ciocan	Jr.	31	207	6.7
2003-04	Cristina Ciocan	Sr.	27	133	4.9
2004-05	Lea Fabbri	So.	24	72	3.0
2005-06	Lea Fabbri	Jr.	29	82	2.8
2006-07	Lauren Simms	Sr.	33	94	2.8
2007-08	Samone Kennedy	Fr.	31	106	3.4
2008-09	Samone Kennedy	So.	28	68	2.4
	La'Keisa Sutton	Fr.	28	68	2.4
2009-10	Valerie Nainima	Jr.	29	81	2.8



**Brantley Southers (1981-86) was the Gamecocks' top free-throw shooter all four years she was on the court. She holds the school record with a .802 career percentage.**



# Gamecock Basketball

## Steals Average

Year	Name	Class	Gms	Stls	Avg
1976-77	Edith Cook	Jr.	26	70	3.7
1977-78	Katrina Anderson	Jr.	34	58	1.7
1978-79	Katrina Anderson	Sr.	37	126	3.4
1979-80	Rita Johnson	Jr.	36	89	2.5
1980-81	Rita Johnson	Sr.	30	88	2.9
1981-82	Sharon Rivers	Jr.	31	73	2.4
1982-83	Sharon Rivers	Sr.	27	61	2.3
1983-84	Marsi McAlister	Jr.	29	49	1.7
1984-85	Marsi McAlister	Sr.	28	59	2.1
1985-86	Martha Parker	Fr.	30	77	2.6
1986-87	Martha Parker	So.	30	76	2.5
1987-88	Monica Williams	Sr.	32	58	1.8
1988-89	Martha Parker	Sr.	30	73	2.4
1989-90	Sherry David	Jr.	32	59	1.9
1990-91	Sherry David	Sr.	30	55	1.8
1991-92	Christi Timmons	Fr.	28	60	2.1
1992-93	Shannon Johnson	Fr.	27	83	3.1
1993-94	Shannon Johnson	So.	27	64	2.4
1994-95	Shannon Johnson	Jr.	27	57	2.1
1995-96	Shannon Johnson	Sr.	28	74	2.6
1996-97	Nikki Miars	So.	27	54	2.0
1997-98	Annie Lester	So.	28	76	2.7
1998-99	Jocelyn Penn	Fr.	27	79	2.9
1999-00	Jocelyn Penn	So.	28	74	2.7
2000-01	Teresa Geter	Jr.	27	54	2.7
2001-02	Jocelyn Penn	Jr.	32	94	2.9
2002-03	Jocelyn Penn	Sr.	30	112	3.7
2003-04	Kelly Morrone	Sr.	28	51	1.8
2004-05	Melanie Johnson	So.	28	62	2.2
2005-06	Melanie Johnson	Jr.	29	67	2.3
2006-07	Melanie Johnson	Sr.	32	63	2.0
2007-08	Demetress Adams	Jr.	32	65	2.0
2008-09	La'Keisha Sutton	Fr.	28	36	1.3
2009-10	Samone Kennedy	Jr.	29	34	1.2

## Blocked Shots

Year	Name	Class	Gms	Blks	Avg
1976-77	Janice Wolfe	Sr.	26	23	0.9
1977-78	Katrina Anderson	Jr.	34	23	0.7
	Jean Walling	Fr.	34	23	0.7
1978-79	Katrina Anderson	Sr.	37	29	0.8
1979-80	Cynthia Jacobs	Sr.	36	18	0.5
1980-81	Philicia Allen	Fr.	29	32	1.1
1981-82	Sheila Foster	Sr.	31	23	0.7
	Brantley Southers	Fr.	31	23	0.7
1982-83	Sharon Gilmore	Fr.	28	29	1.0
1983-84	Sharon Gilmore	So.	30	34	1.1
1984-85	Sharon Gilmore	Jr.	22	18	0.8
1985-86	Sharon Gilmore	Sr.	30	20	0.7
1986-87	Schonna Banner	Fr.	29	17	0.6
1987-88	Schonna Banner	So.	33	32	1.0
1988-89	Schonna Banner	Jr.	30	29	0.9
1989-90	Schonna Banner	Sr.	33	25	0.8
1990-91	Michelle Murray	So.	31	53	1.7
1991-92	Michelle Murray	Jr.	28	49	1.8
1992-93	Michelle Murray	Sr.	23	43	1.9
1993-94	Cindy Kelly	So.	26	20	0.7
1994-95	Shannon Johnson	Jr.	27	18	0.6
1995-96	Shannon Johnson	Sr.	28	20	0.7
1996-97	Rachell Lee	Jr.	24	23	1.0
1997-98	Donna Carr	Jr.	27	10	0.4
1998-99	Annie Lester	Jr.	27	5	0.2
1999-00	Petra Ujhelyi	Fr.	28	27	0.9
2000-01	Teresa Geter	Jr.	27	54	2.1
2001-02	Petra Ujhelyi	Jr.	32	45	1.4
2002-03	Petra Ujhelyi	Sr.	31	48	1.5
2003-04	Iva Sliskovic	Fr.	28	26	0.9
2004-05	Melanie Johnson	So.	28	54	1.9
2005-06	Iva Sliskovic	Jr.	29	37	1.3
2006-07	Lakesha Tolliver	Jr.	33	60	1.8
2007-08	Lakesha Tolliver	Sr.	26	47	1.8
2008-09	Demetress Adams	Sr.	18	21	1.2
2009-10	Kelsey Bone	Fr.	29	19	0.7



*Sharon Gilmore (1982-86) was the first of two consecutive players to lead the Gamecocks in blocked shots each of her four years. Her 101 career blocks still ranks among the program's all-time top 10.*

