

## SOUTH CAROLINA (2-1, 1-1) at #17/17 KENTUCKY (4-0, 2-0)

Kroger Field (61,000), Lexington, Ky.

September 29, 2018, 7:30 pm ET

#### ON THE AIR

TELEVISION	
National Broadcast	SEC Network
Play-by-Play	Tom Hart
Analyst	Jordan Rodgers
Sideline	Cole Cubelic
RADIO	
Gamecock IMG Sports No	etwork
Play-by-Play	Todd Ellis
Analyst	Tommy Suggs
Sideline	Langston Moore

### **QUICK FACTS**

Satellite Radio.....Sirius 108/XM 190

Location	Columbia, S.C.
Founded	1801
Enrollment	34,731

## **COACHING STAFF**

Head Coach Alma Mater South Carolina Record Career Record	Georgia (1994) 17-12 (Third year) 45-33 (Seventh year)
Running Backs	Bobby Bentley
Special Teams/Linebackers.	
Nickels/Sam Linebackers	Kyle Krantz*
Offensive Coord./WR	Bryan McClendon*
Outside Linebackers	Mike Peterson*
Defensive Coord./DB	Travaris Robinson
Asst. HC-Defense/DL	Lance Thompson
Tight Ends	Pat Washington
Quarterbacks	Dan Werner*
Offensive Line	
Strength & Conditioning	
Head FB Athletics Trainer	Clint Haggard

\*Seated in the Press Box

#### COMMUNICATIONS

Assistant AD/Communications Steve Fink
Fink Emailfinksc@mailbox.sc.edu
Fink Office803-777-7987
Fink Cell803-240-5268
Fink Twitter@stevefink_sid
Associate Communications DirKent Reichert
Associate Communications Dir Rob Walden
Official Websitewww.gamecocksonline.com
Twitter@GamecockFB
@GamecockFBInfo



#### 2018 SOUTH CAROLINA SCHEDULE



vs COASTAL CAROLINA: Sept. 1 - Noon - SECN
Williams-Brice Stadium (80,250), Columbia, S.C.
Gamecocks score TDs on 7 of first 9 possessions; Roll up 557 yards of offense in rout.



**vs #3/3 GEORGIA BULLDOGS:** Sept. 8 - 3:30 pm - CBS **UGA 41; SC 17** Williams-Brice Stadium (80,250), Columbia, S.C. **SC: 1-1 Overall; 0-1 SEC** Bulldogs control both lines of scrimmage, outrushing the Gamecocks 271-54.



**vs MARSHALL THUNDERING HERD:** Sept. 15 - 7:30 pm - ESPNU **Canceled** Williams-Brice Stadium (80,250), Columbia, S.C. **SC: 1-1 Overall; 0-1 SEC** Game canceled due to Hurricane Florence. Carolina will try to schedule a 12th game.



**at VANDERBILT COMMODORES:** Sept. 22 - 4 pm - SECN **SC 37; VU 14** Vanderbilt Stadium (39,790), Nashville, Tenn. **SC: 2-1 Overall; 1-1 SEC** Gamecocks win 10th-straight over the 'Dores by rolling up 534 yards of offense.



**at #17/17 KENTUCKY WILDCATS:** Sept. 29 - 7:30 pm - SECN

Kroger Field (61,000), Lexington, Ky.

Wildcats have won last four after Carolina won 13 of the previous 14 matchups



vs MISSOURI TIGERS: Oct. 6 - Noon - SECN

Williams-Brice Stadium (80,250), Columbia, S.C.

Gamecocks have won the last 2 to even the all-time series at 4-4 for the Mayor's Cup



vs TEXAS A&M AGGIES: Oct. 13 - TBA - TBA

Williams-Brice Stadium (80,250), Columbia, S.C.

Gamecocks looking for their first win ever against the Aggies, trail 4-0 in the series



vs TENNESSEE VOLUNTEERS: Oct. 27 - TBA - TBA

Williams-Brice Stadium (80,250), Columbia, S.C.

Muschamp is 6-0 vs. Volunteers; last six meetings decided by six points or less



at OLE MISS REBELS: Nov. 3 - TBA - TBA

Vaught-Hemingway Stadium (64,038), Oxford, Miss.

Teams meet for the 1st time since '09; Rebs lead series 8-7, but haven't won since '04



at FLORIDA GATORS: Nov. 10 - TBA - TBA

Ben Hill Griffin Stadium (88,548), Gainesville, Fla.

Carolina has won five of the last eight after winning just four of the first 30 vs. Gators



#### vs CHATTANOOGA MOCCASINS: Nov. 17 - TBA - TBA

Williams-Brice Stadium (80,250), Columbia, S.C. First gridiron meeting between the two schools



at CLEMSON TIGERS: Nov. 24 - TBA - TBA

Memorial Stadium (81,500), Clemson, S.C.

Tigers have won last four after Carolina put together a five-game winning streak





### **KENTUCKY**

#### 4-0 Overall; 2-0 SEC

Head Coach	Mark Stoops
Alma Mater	Iowa (1989)
Kentucky Record	30-36 (6th year)
Career Record	30-36 (6th year)
Football Contact	Susan Lax
Email	slax0@uky.edu
Cell	859-608-5019
Official Website	www.ukathletics.com

#### Wildcats Schedule

Sept. 1	vs Central Michigan W, 35-20
Sept. 8	at #25 Florida* W, 27-16
Sept. 15	vs Murray State W, 48-10
Sept. 22	#14/14 Mississippi State* W, 28-7
Sept. 29	vs South Carolina*7:30 pm
Oct. 6	at Texas A&M*7 or 7:30 pm
Oct. 20	vs Vanderbilt*TBA
Oct. 27	at Missouri*TBA
Nov. 3	vs Georgia*TBA
Nov. 10	at Tennessee*TBA
Nov. 17	vs Middle Tennessee StateTBA
Nov. 24	at LouisvilleTBA
*SEC game	

## Series Capsule

Series History	SC leads 17-11-1
In Columbia	SC leads 8-5-1
In Lexington	SC leads 9-6-0
First Meeting	
Last Meeting	UK 23, SC 13 (2017)
Last Meeting in KY	UK 17, SC 10 (2016)
Last SC Win	
Current Streak	.UK has won 4 straight
Muschamp vs. Kentucky.	4-2
Stoops vs. South Carolina	

## **Series Superlatives**

Most Points - SC	54 (2011)
Most Points - UK	45 (2014)
Most Points - Combined	83 (2014)
	UK 45, SC 38
Fewest Points - Combined	22 (1992)
	UK 13, SC 9
Biggest Margin Victory - SC	51 (2011)
	SC 54, UK 3
Biggest Margin Victory - UK	20 (twice)
UK 27, SC 7 (1937); UK 30	
Longest Winning Streak - SC	
Longest Winning Streak - UK	4 (2014-17)

CAROLINA VS. KENTUCKY: This is the 30th meeting between the Gamecocks and Wildcats in a series that dates back to 1937. Carolina leads the all-time series 17-11-1, including a 9-6 advantage in Lexington. The teams played just three times (1937, 1978 and 1981) before Carolina joined the SEC for the 1992 season. Since then, they have met every year. Since joining the SEC, the Gamecocks own a 16-10 record against UK, including wins in 13 of the 18 meetings in this century, but the Wildcats have won each of the last four contests, their longest winning streak in the series.

**POLL CATS:** This is the first time South Carolina will face an undefeated and ranked Kentucky team since 2007. The 11th-ranked Gamecocks defeated No. 8 Kentucky by a 38-23 score in Columbia on Oct. 4, 2007. **Eric Norwood** tied an NCAA record with two fumble recoveries for touchdowns, earning National Defensive Player of the Week honors.

THE LAST TIME THEY MET: Benny Snell rushed for 102 yards and two TDs and the Wildcat defense held Carolina to just one score over the final 59:13 as Kentucky upended the Gamecocks by a 23-13 score in Columbia on Sept. 16, 2017. Jake Bentley connected with Deebo Samuel on a 68-yard scoring strike on the game's first play from scrimmage, but Carolina could muster just 290 yards of offense the rest of the way. Bentley completed 24-of-36 passes for 304 yards and two scores and Samuel logged 122 yards on five catches before suffering a season-ending leg injury.

THE LAST TIME THEY MET HERE: Benny Snell capped an 11-play, 65-yard drive with a one-yard touchdown plunge early in the fourth quarter to break a 10-10 tie, and Kentucky held on for a 17-10 win over South Carolina in Lexington on Sept. 24, 2016. The Gamecocks were limited to just 268 total yards of offense. Brandon McIlwain went the distance at quarterback, completing 15-of-30 passes for 177 yards. Kentucky rushed for 216 of their 351 total yards in the contest.

THE LAST CAROLINA WIN: The 13th-ranked Gamecocks opened up a 27-7 lead, but the Wildcats made it interesting with 21 fourth-quarter points before falling by a 35-28 count in Columbia on Oct. 5, 2013. Mike Davis rushed for 106 yards and two touchdowns and quarterback Connor Shaw added 312 yards of total offense, including 262 through the air on 17-of-20 passing. Damiere Byrd had one of the top days of his career, catching five passes for 94 yards, including a 62-yard TD catch on the first drive of the game.

**MUSCHAMP VS. THE CATS:** South Carolina head coach **Will Muschamp** owns a 4-2 record against Kentucky. He was a perfect 4-0 against the Wildcats as the head coach at Florida, but has dropped both games as the Carolina head coach.

**BLUE GRASS TIES:** Carolina assistant coach **Pat Washington** was on the Kentucky staff in 2012, while assistant coach **Kyle Krantz** served as a GA on the Wildcat staff back in 2011 and 2012.

## **SC-UK By the Numbers**

3C-OK By tile	Mulli	DC12
	SC	UK
Record	2-1	4-0
Points/Game	34.3	34.5
Opp. Points/Game	23.3	13.3
Rushing Attempts	106	174
Yards Rushing/Game	196.7	269.0
Yards Per Rush	5.6	6.2
Opp. Rushing Attempts	124	117
Opp. Yards Rush/Game	163.0	103.5
Opp. Yards/Rush	3.9	3.5
Passes Attempted	111	88
Passes Completed	75	58
Yards Pass/Game	279.0	158.2
Opp. Passes Attempted	77	138
Opp. Passes Completed	48	70
Opp. Yards Pass/Game	168.7	173.5
Total Plays	217	262
Total Offense	1427	1709
Avg. Yards/Game	475.7	427.2
Avg. Yards/Play	6.6	6.5
Opp. Total Plays	201	255
Opp. Total Offense	995	1108
Opp. Total Yards/Game	331.7	277.0
Opp. Total Yards/Play	5.0	4.3
3rd Down Conv.	46%	52%
Opp. 3rd Down Conv.	24%	45%
4th Down Conv.	3-6	4-5
Opp. 4th Down Conv.	4-6	1-5
Avg. Poss. Time/Game	28:01	31:32

## Carolina vs. Kentucky

YEAR	DATE	W/L	SCORE	H/A
1937	11/06	L	7-27	A
1978	09/16	T	14-14	Н
1981	10/10	W	28-14	A
1992	09/26	L	9-13	A
1993	09/23	L	17-21	Н
1994	09/24	W	23-9	A
1995	09/23	L	30-35	Н
1996	10/12	W	25-14	A
1997	10/11	W	38-24	Н
1998	10/10	L	28-33	A
1999	10/09	L	10-30	Н
2000	10/07	W	20-17	A
2001	10/06	W	42-6	Н
2002	10/12	W	16-12	A
2003	10/09	W	27-21	Н
2004	10/16	W	12-7	A
2005	10/08	W	44-16	Н
2006	10/07	W	24-17	A
2007	10/04	W	38-23	Н
2008	10/11	W	24-17	A
2009	10/10	W	28-26	Н
2010	10/16	L	28-31	A
2011	10/08	W	54-3	Н
2012	09/29	W	38-17	A
2013	10/05	W	35-28	Н
2014	10/04	L	38-45	A
2015	09/12	L	22-26	Н
2016	09/24	L	10-17	A
2017	09/16	L	13-23	Н

## 2018 SEC Standings

#### **EASTERN DIVISION**

	SEC	PCT	PF	PA	ALL	PCT	PF	PA
Georgia	2-0	1.000	84	46	4-0	1.000	178	53
Kentucky	2-0	1.000	55	23	4-0	1.000	138	53
Florida	1-1	.500	63	48	3-1	.750	164	64
S. Carolina	1-1	.500	54	55	2-1	.667	103	70
Missouri	0-1	.000	29	43	3-1	.750	160	107
Tennessee	0-1	.000	21	47	2-2	.500	118	90
Vanderbilt	0-1	.000	14	37	2-2	.500	107	76

#### WESTERN DIVISION

	SEC	PCT	PF	PA	ALL	PCT	PF	PA
Alabama	2-0	1.000	107	30	4-0	1.000	215	51
LSU	1-0	1.000	22	21	4-0	1.000	124	59
Auburn	1-1	.500	55	25	3-1	.750	139	50
Ole Miss	0-1	.000	7	62	3-1	.750	168	147
Miss State	0-1	.000	7	28	3-1	.750	157	54
Texas A&N	0-1	.000	23	45	2-2	.500	156	90
Arkansas	0-1	.000	3	34	1-3	.250	102	132

#### Last Week in the SEC

- \*South Carolina 37, Vanderbilt 14
- \*Georgia 43, Missouri 29
- \*Alabama 45, Texas A&M 23
- \* Kentucky 28, Mississippi State 7
- \*Florida 47, Tennessee 21
- \*Auburn 34, Arkansas 3
- Ole Miss 38, Kent State 17
- LSU 38, Louisiana Tech 21

#### This Week in the SEC

#### \*South Carolina at Kentucky, 7:30 pm

Louisiana-Lafayette at Alabama, Noon \*Arkansas vs. Texas A&M (Arlington), Noon

- \*Tennessee at Georgia, 3:30 pm
- Southern Miss at Auburn, 4 pm
- Tennessee State at Vanderbilt, 4 pm
- \*Florida at Mississippi State, 6 pm
- \*Ole Miss at LSU, 9:15 pm

#### Next Week in the SEC

- \*Missouri at South Carolina, Noon
- \*Alabama at Arkansas, Noon
- \*LSU at Florida, 3:30 pm

Auburn at Mississippi State, 7 or 7:30 pm Louisiana-Monroe at Ole Miss, 4 pm

- \*Vanderbilt at Georgia, 7 or 7:30 pm
- \*Kentucky at Texas A&M, 7 or 7:30 pm

All times Eastern \*SEC game



#### A South Carolina win over Kentucky would...

- ◆ Snap the Gamecocks' four-game skid against the Wildcats. South Carolina's last win came in the 2013 season by a 35-28 margin.
- ◆ Give the Gamecocks' back-to-back road wins for the first time since they defeated Missouri on Oct. 26, 2013 and Vanderbilt on Sept. 20, 2014.
- ◆ Be the Gamecocks' 10th win in 16 tries when playing in Lexington.

**YOU ARE LOOKING LIVE:** The South Carolina Gamecocks (2-1, 1-1 SEC) play another SEC Eastern Division road game this week when they travel to Lexington, Ky., to face the No. 17/17 Kentucky Wildcats (4-0, 2-0 SEC). Game time is set for 7:30 pm ET from Kroger Field (61,000).

TV COVERAGE: SEC Network has the telecast for this week's contest. Tom Hart will handle the play-by-play with Jordan Rodgers serving as the analyst. Cole Cubelic will work the sidelines.

A HISTORY LESSON: 2018 marks the 125th season of intercollegiate football at South Carolina. It is the 112th-consecutive year in which South Carolina has competed on the gridiron. The University did not field a team in either 1893 or 1906. Carolina owns an all-time record of 603-574-44.

SEC HISTORY: The South Carolina Gamecocks are in their 27th year in the Southeastern Conference. Carolina and Arkansas joined the league prior to the 1992 campaign. The Gamecocks earned their lone SEC Eastern Division title in 2010. The Gamecocks are 91-118-1 (.436) all-time in SEC regular-season play, but are 36-30 (.545) in conference action since the start of the 2010 season. With a 5-3 mark and sole possession of second place in the SEC East in 2017, the Gamecocks won five or more conference games for just the eighth time in 26 years since joining the SEC.

ON THE ROAD AGAIN: The Gamecocks are the only SEC team that twice has to play consecutive Saturday league games on the road: at Vanderbilt and Kentucky on September 22 and 29; and at Ole Miss and Florida on November 3 and 10.

IT'S HAPPENED BEFORE: The Gamecocks are trying to win two-straight SEC road games when they travel to Kentucky this week after winning at Vanderbilt last week. A win would:

- Give the Gamecocks back-to-back road wins for the first time since they defeated Missouri on Oct. 26, 2013 in the last road game of the 2013 season, and Vanderbilt on Sept. 20, 2014, in the first road game of the 2014 campaign.
- Give the Gamecocks back-to-back road wins in consecutive games (ie. no home or neutral games in between) since 2011 when they won at Missisippi State on Oct. 15 then, after an off week, won at Tennessee on Oct. 29.
- Give Gamecocks back-to-back SEC road wins in consecutive weeks since winning at Ole Miss and at Kentucky on Oct. 4 and 11, 2008, respectively.

THE LAST TIME OUT: Vanderbilt head coach Derek Mason asked for a "street fight" and got it, as the South Carolina Gamecocks pounded out a convincing 37-14 win in Nashville last Saturday. The Gamecocks won both lines of scrimmage, outgaining the Commodores 273-92 on the ground and 534-284 overall. Jake Bentley completed 19-of-28 passes for 261 yards and a touchdown. Rico Dowdle logged 112 yards and a touchdown on 20 carries, while Shi Smith hauled in five passes for 119 yards and a score. Parker White matched his career high with three field goals made. The game endured a third-quarter weather delay that lasted 39 minutes.

EARLY POINTS: Carolina came out on fire at Vanderbilt, needing just three plays and 55 seconds to cover 75 yards for a touchdown. The Gamecocks had gone 10 true road games, dating back to the 2015 season, without scoring a first-quarter point before a 38-yard TD strike from Jake Bentley to Shi Smith. Parker White added a field goal later in the quarter. It was the first time Carolina had scored 10 or more first-quarter points in a true road game since scoring 10 on Nov. 15, 2014 at Florida, a game that Carolina eventually won, 23-20, in overtime.

**BIG PRODUCTION:** The Gamecocks put up 534 yards of offense against Vanderbilt, averaging 7.0 yards per play. It was the first time Carolina had rolled up 500 yards of offense against an SEC opponent since Nov. 1, 2014 versus Tennessee.

**ROAD WARRIORS:** In the Vandy win, the Gamecocks had their most productive road contest under head coach Will Muschamp. Carolina posted its most points (37), first downs (28), rushing attempts (48), rushing yards (273) and total yards (534) in a true road contest since Coach Muschamp took the reins in 2016.

THIRD DOWN IS OUR DOWN: The Gamecocks held Vanderbilt to just 2-of-14 on third-down conversions. For the season, Carolina has held its opponents to an SEC-leading 24.2 percent (8-of-33) on third down conversions, the nation's fourth-best mark. Last season, the Gamecocks struggled getting off the field on third down, allowing conversion on 39.8 percent of their opportunities. Here are the 2018 national rankings:

#### 3RD-DOWN CONVERSION PCT.-DEFENSE

ж	JRD-DOWN CONVERSION I CIDEFENSE					
RK	SCHOOL	G	CONV.	ATT.	PCT.	
1.	Miami (Fla.)	4	10	57	17.5	
2.	Syracuse	4	11	56	19.6	
3.	Fresno State	3	9	38	23.7	
4.	South Carolina	3	8	33	24.2	
5.	Texas A&M	4	11	45	24.4	

HE'S NOT YOUR UNCLE: Rico Dowdle had another solid performance in the win over Vandy. The junior running back collected 112 yards on 20 carries with a touchdown. It was his second 100-yard rushing game of the season (he went for 105 in the season-opener against Coastal Carolina), and his fifth-career 100-yard rushing game.

HE WASN'T BASHFUL: Sophomore wide receiver Shi Smith had the best game of his career against the Commodores, collecting five passes for 119 yards, including a 52-yarder and a 38-yard touchdown reception. He entered the game with just six receptions for 72 yards through the season's first two contests.

**REACHING THE CENTURY MARK:** When **Rico Dowdle** (112 yards rushing) and **Shi Smith** (119 yards receiving) both reached the century mark, they became the first rusher/receiver combo to go over 100 yards in the same game for the Gamecocks since Nov. 5, 2016 when Dowdle (149 rushing) and **Deebo Samuel** (125 receiving) accomplished the feat against Missouri.

JAVON LAYS DOWN THE LAW: Javon Kinlaw had a huge effort at Vanderbilt. The junior defensive tackle was a presence in the backfield all day, logging five tackles including 3.0 tackles for loss accounting for 21 yards, a pair of sacks for 18 yards, two forced fumbles, a pass break up and a pair of quarterback hurries, before missing the final quarter with a toe injury. He earned a spot on the PFF National Team of the Week, receiving a 97.1 grade and was named the SEC Co-Defensive Lineman of the Week.

**PARKER WAS PERFECT:** Placekicker **Parker White** tallied 13 of the Gamecocks' 37 points in the win over Vanderbilt. The sophomore connected on all seven of his kicks (three field goals and four extra points), including field goals of 33, 35 and 36 yards. He is one of 17 kickers in the country who is still perfect on his attempts this season.

IN AND OUT OF THE POLLS: The Gamecocks began the 2018 season just outside the top-25, ranking 26th in both the Associated Press and Coaches' polls. South Carolina moved into the the No. 24 slot in both polls after a season-opening win over Coastal Carolina. It was the first time it had been ranked in the AP top-25 since September of 2014. After a loss to No. 3 Georgia, the Gamecocks fell back out of the top-25 in the national polls, but continue to receive votes.

GIVE THE KEYS TO BENTLEY: Junior Jake Bentley triggers the Carolina offense. The 6-4, 224-pounder from Opelika, Ala., owns a 15-8 record as a starting signal-caller. Bentley was impressive in the season-opening win over Coastal Carolina, completing 22-of-29 passes for 250 yards with a career-best four touchdowns. He completed 30-of-47 for 269 yards with a touchdown and two picks against Georgia and was 19-of-28 for 261 yards with a TD and an INT at Vanderbilt. For the season, he is 71-of-104 (68.3

percent) for 780 yards with six touchdowns and three interceptions. He ranks third in the SEC in passing yards per game at 260.0 and fifth in total offense at 278.0. He ranks second in career completion percentage, seventh in career pass attempts and career completions and ninth in career passing touchdowns in Carolina history.

FOUR SCORES AND FOUR YEARS AGO: Jake Bentley threw four touchdown passes in the season-opening win over Coastal Carolina. He connected on scoring tosses of 8, 24, 22 and 8 yards out to four different receivers. The last Gamecock quarterback to throw four or more TD passes in a game was Dylan Thompson, who threw 5 touchdown passes at Auburn in 2014.

**BE LIKE MIKE:** Fifth-year senior **Michael Scarnecchia** is the only other quarterback on the roster that has thrown a pass in a game. He tossed his first career TD strike in the win over Coastal, hooking up with **Randrecous Davis** from 27-yards out. The cerebral Scarnecchia, who earned a finance degree in May, was recognized as the 2017 Dr. Harris Pastides Outstanding Student-Athlete. He is on record naming Andrew Carnegie, John D. Rockefeller and Shakespeare as the three people he would most like to have dinner with.

#### CAROLINA QUARTERBACKS:

	2018	Career
Player	C-A-I-Yds-TD	C-A-I-Yds-TD
Jake Bentley	71-104-3-780-6	441-688-19-4794-33
M. Scarnecchia	3-6-0-44-1	4-7-0-53-1

**JUNIOR RUSHING QUARTET:** The Gamecocks feature a stable of four junior running backs. Carolina is averaging 5.6 yards per rush through three games after averaging just 3.9 yards a year ago.

- Rico Dowdle has been the starter. In the season opener against Coastal Carolina, he responded with 105 yards on 15 carries, a 7.0-yard average, with one score, and also caught a 22-yard TD pass, then went for a season-high 112 yards in the win at Vanderbilt, his fifth-career 100-yard rushing game. He has 235 yards through three games, just 16 yards shy of his 2017 season total, ranking sixth in the SEC at 78.3 yards per game. With 1,250 career rushing yards, he ranks tied for 31st with the great King Dixon in school history.
- Just 131 yards and nine notches below Dowdle on the school's all-time rushing list is **A.J. Turner**, who ranks 40th with 1,119 yards. Turner is averaging 7.6 yards per carry this season and is also one of the squad's top special teams performers.
- Ty'Son Williams, who spent one year at North Carolina before transferring to South Carolina, had one of his better games as a Gamecock in the opener against Coastal, rushing 11 times for 82 yards and a touchdown. He is second on the squad in rushing with 156 yards and averages 6.5 yards per carry, with a pair of touchdowns. He has no lost yards on his 24 attempts.
- Mon Denson has been slowed with a hamstring injury, but has been used in short-yardage situations. He is also a solid special teams contributor.

## **Quarterback Numbers**

	CC ATTEMPTS CAPEED
	SS ATTEMPTS - CAREER
1.	Todd Ellis (1986-89)
2.	Steve Taneyhill (1992-95)1,245
3.	Stephen Garcia (2008-11)1,021
4.	Phil Petty (1998-2001)861
5.	Anthony Wright (1995-98)796
6.	Blake Mitchell (2004-07)794
7.	Connor Shaw (2010-13)733
8.	Jake Bentley (2016-18) 688
9.	Tommy Suggs (1968-70)672
10.	Dylan Thompson (2011-14)669
PAS	SS COMPLETIONS - CAREER
1.	Steve Taneyhill (1992-95)753
2.	Todd Ellis (1986-89)747
3.	Stephen Garcia (2008-11)589
4.	Blake Mitchell (2004-07)482
5.	Connor Shaw (2010-13)480
6.	Phil Petty (1998-01)454
7 <b>.</b>	Jake Bentley (2016-18)
8.	Anthony Wright (1995-98)432
	Dylan Thompson (2011-14)
9.	Dylan Inompson (2011-14)
10.	Bobby Fuller (1990-91)373
~~	MAIN ETION DEDOCEMENCE CAREER
	MPLETION PERCENTAGE - CAREER
	in. 150 attempts)
1.	
2.	Jake Bentley (2016-18) 64.1 (441 of 688)
3.	Blake Mitchell (2004-07)60.7 (482 of 794)
4.	Steve Taneyhill (1992-95) 60.5 (753 of 1245)
5.	Bobby Fuller (1990-91) 58.8 (373 of 634)
6.	Dylan Thompson (2011-14) 58.3 (390 of 669)
7.	Stephen Garcia (2008-11)57.7 (589 of 1021)
8.	Perry Orth (2013-16)56.8 (201 of 354)
9.	Chris Smelley (2006-08)56.4 (270 of 479)
10.	Todd Ellis (1986-89)55.3 (747 of 1350)
	SSING YARDS - CAREER
1.	Todd Ellis (1986-89)9,953
2.	Steve Taneyhill (1992-95)8,782
3.	Stephen Garcia (2008-11)7,597
3. 4.	Connor Shaw (2010-13)6,074
	Connor Shaw (2010-13)
4. 5.	Connor Shaw (2010-13)
4. 5. 6.	Connor Shaw (2010-13)
4. 5. 6. 7.	Connor Shaw (2010-13)
4. 5. 6. 7. 8.	Connor Shaw (2010-13)       6,074         Blake Mitchell (2004-07)       5,992         Anthony Wright (1995-98)       5,681         Phil Petty (1998-01)       5,652         Dylan Thompson (2011-14)       5,391
4. 5. 6. 7. 8. 9.	Connor Shaw (2010-13)       6,074         Blake Mitchell (2004-07)       5,992         Anthony Wright (1995-98)       5,681         Phil Petty (1998-01)       5,652         Dylan Thompson (2011-14)       5,391         Jake Bentley (2016-18)       4,994
4. 5. 6. 7. 8. 9.	Connor Shaw (2010-13)       6,074         Blake Mitchell (2004-07)       5,992         Anthony Wright (1995-98)       5,681         Phil Petty (1998-01)       5,652         Dylan Thompson (2011-14)       5,391
4. 5. 6. 7. 8. 9.	Connor Shaw (2010-13)       6,074         Blake Mitchell (2004-07)       5,992         Anthony Wright (1995-98)       5,681         Phil Petty (1998-01)       5,652         Dylan Thompson (2011-14)       5,391         Jake Bentley (2016-18)       4,994         Tommy Suggs (1968-70)       4,916
4. 5. 6. 7. 8. 9. 10.	Connor Shaw (2010-13)
4. 5. 6. 7. 8. 9. 10. <b>PA</b>	Connor Shaw (2010-13)
4. 5. 6. 7. 8. 9. 10. <b>PA</b> 1. 2.	Connor Shaw (2010-13)
4. 5. 6. 7. 8. 9. 10. <b>PA</b> 1. 2. 3.	Connor Shaw (2010-13)
4. 5. 6. 7. 8. 9. 10. <b>PA</b> 1. 2. 3. 4.	Connor Shaw (2010-13)
4. 5. 6. 7. 8. 9. 10. <b>PA</b> 1. 2. 3. 4. 5.	Connor Shaw (2010-13)
4. 5. 6. 7. 8. 9. 10. <b>PA</b> 1. 2. 3. 4.	Connor Shaw (2010-13)
4. 5. 6. 7. 8. 9. 10. <b>PA</b> 1. 2. 3. 4. 5.	Connor Shaw (2010-13)
4. 5. 6. 7. 8. 9. 10. <b>PA</b> 1. 2. 3. 4. 5. 6. 8.	Connor Shaw (2010-13)
4. 5. 6. 7. 8. 9. 10. <b>PA</b> 1. 2. 3. 4. 5. 6. 8.	Connor Shaw (2010-13)
4. 5. 6. 7. 8. 9. 10. <b>PA</b> 1. 2. 3. 4. 5. 6. 8. <b>9.</b>	Connor Shaw (2010-13)
4. 5. 6. 7. 8. 9. 10. <b>PA</b> 1. 2. 3. 4. 5. 6. 8. <b>9.</b>	Connor Shaw (2010-13)
4. 5. 6. 7. 8. 9. 10. <b>PA</b> 1. 2. 3. 4. 5. 6. 8. <b>9.</b>	Connor Shaw (2010-13)
4. 5. 6. 7. 8. 9. 10. <b>PA</b> 1. 2. 3. 4. 5. 6. 8. <b>9.</b> 10.	Connor Shaw (2010-13)
4. 5. 6. 7. 8. 9. 10. <b>PA</b> 1. 2. 3. 4. 5. 6. 8. <b>9.</b> 10.	Connor Shaw (2010-13)
4. 5. 6. 7. 8. 9. 10. <b>PA</b> 1. 2. 3. 4. 5. 6. 8. <b>9.</b> 10. <b>ST</b> 1.	Connor Shaw (2010-13)
4. 5. 6. 7. 8. 9. 10. <b>PA</b> 1. 2. 3. 4. 5. 6. 8. <b>9.</b> 10. <b>ST</b> 1. 2.	Connor Shaw (2010-13)
4. 5. 6. 7. 8. 9. 10. <b>PA</b> 1. 2. 3. 4. 5. 6. 8. <b>9.</b> 10. <b>ST</b> 1.	Connor Shaw (2010-13)
4. 5. 6. 7. 8. 9. 10. <b>PA</b> 1. 2. 3. 4. 5. 6. 8. <b>9.</b> 10. <b>ST</b> 1. 2.	Connor Shaw (2010-13)
4. 5. 6. 7. 8. 9. 10. <b>PA</b> 1. 2. 3. 4. 5. 6. 8. <b>9.</b> 10. <b>ST</b> 1. 2.	Connor Shaw (2010-13)
4. 5. 6. 7. 8. 9. 10. <b>PA</b> 1. 2. 3. 4. 5. 6. 8. <b>9.</b> 10. <b>ST</b> 1. 2.	Connor Shaw (2010-13)
4. 5. 6. 7. 8. 9. 10. <b>PA</b> 1. 2. 3. 4. 5. 6. 8. <b>9.</b> 10. <b>ST</b> 1. 2.	Connor Shaw (2010-13)
4. 5. 6. 7. 8. 9. 10. <b>PA</b> 1. 2. 3. 4. 5. 6. 8. <b>9.</b> 10. <b>ST</b> 1. 2.	Connor Shaw (2010-13)
4. 5. 6. 7. 8. 9. 10. <b>PA</b> 1. 2. 3. 4. 5. 6. 8. <b>9.</b> 10. <b>ST</b> 1. 2.	Connor Shaw (2010-13)

#### CAROLINA RUNNING BACKS:

	2018	Career
Player	Rush-Yards-TD	Rush-Yards-TD
Rico Dowdle	42-235-2	241-1250-10
A.J. Turner	12-91-0	226-1119-6
Ty'Son Williams	24-156-2	138-684-3
Mon Denson	3-4-1	44-156-3
Slade Carroll	4-46-0	4-46-0
Rico Dowdle A.J. Turner Ty'Son Williams Mon Denson	42-235-2 12-91-0 24-156-2 3-4-1	241-1250-10 226-1119-6 138-684-3 44-156-3

*1,000 YARDS AND COUNTING:* The Gamecocks have had 44 career 1,000-yard rushers in school history, including the current duo of **Rico Dowdle** and **A.J. Turner.** Here's where they rank on the all-time list:

No.	PLAYER (YEARS)	ATT.	YARDS
1.	George Rogers (1977-80)	954	5,204
25.	Troy Hambrick (1996-98)	302	1,586
26.	Jeff Grantz (1972-75)	405	1,577
27.	Alex Hawkins (1956-58)	339	1,490
28.	Kenny Miles (2009-12)	315	1,341
29.	Mike Caskey (1952-55)	232	1,276
30.	Daccus Turman (2002-05)	281	1,255
31.	King Dixon (1956-58)	288	1,250
	Rico Dowdle (2016-18)	241	1,250
33.	Steve Dorsey (1976-79)	297	1,216
34.	Stanley Pritchett (1992-95)	266	1,178
35.	Ron Bass (1973-77)	446	1,167
36.	Carl Brazell (1952-55)	203	1,163
37.	Ben Garnto (1965-67)	277	1,151
38.	Gene Wilson (1951-53)	268	1,145
39.	Demetris Summers (2003-04	212	1,125
40.	A.J. Turner (2016-18)	226	1,119

SAMUEL IS KING: One of the most electrifying players in college football is 6-0, 210-pound senior Deebo Samuel. Samuel has earned numerous preseason All-America and All-SEC accolades as a wide receiver, kick returner and all-purpose performer. In 2016, Samuel had 1,320 all-purpose yards and became one of just six Power 5 players in the past five years to record a passing, rushing, receiving and kickoff-return touchdown in the same season. He scored six TDs in three games a year ago before suffering a season-ending injury. In the 2018 season opener, Samuel caught a game-high seven passes for 56 yards and a touchdown, rushed once for 11 yards and returned two kickoffs for 45 yards. He threw his second-career touchdown pass against Georgia. He had seven more receptions for 56 yards at Vandy and returned a kickoff 34 yards. With 20 receptions in three games, he has already exceeded his 2017 total of 15 catches. His 6.7 receptions per game ranks second in the SEC.

**SAMUEL REMAINS PERFECT:** Do-it-all performer **Deebo Samuel** kept his career passing numbers perfect, as he tossed a 13-yard scoring strike to **Bryan Edwards** in the first quarter to get the Gamecocks on the board against Georgia. Samuel's only other career pass was a 33-yard touchdown completion to Edwards against Clemson in 2016. His career pass efficiency rating is a gaudy 623.4.

**LEADER IN THE CLUBHOUSE:** Deebo Samuel owns 22 career kick returns, giving him enough chances to qualify for the school's career kickoff return record. With 728 yards and a 33.1-yard average, Samuel is well in front of challengers

**Rashad Fenton** (24.8 from 2015-18) and Kent Hagood (24.7 from 1981-85) as the school's record-holder.

NO SECOND FIDDLE: While Deebo Samuel has received much of the preseason accolades, and rightly so, junior Bryan Edwards is statistically the Gamecocks' top receiver. Just a junior, Edwards could rank among the greatest wide receivers in school history before he is through. He had one of his better games as a Gamecock against Georgia, posting game-highs with seven catches, 111 receiving yards and two touchdowns. It was his third career 100-yard receiving game. With that performance, he moved into the top-10 in career receptions. He has started and has caught a pass in all 28 games in which he has appeared for the Garnet & Black. He ranks seventh in the SEC with 4.7 receptions per game and seventh with 70.3 receiving yards per game.

#### CAROLINA WIDE RECEIVERS:

	2018	Career
Player	Rec-Yards-TD	Rec-Yards-TD
Bryan Edwards	14-211-3	122-1594-12
Deebo Samuel	20-145-1	106-1339-6
Shi Smith	11-191-1	40-597-4
OrTre Smith	3-25-0	33-351-3
Randrecous Davis	2-23-1	12-123-1
Chavis Dawkins	0-0-0	10-87-0
Josh Vann	4-39-0	4-39-0
Chad Terrell	0-0-0	3-20-0
Bailey Hart	1-11-0	1-11-0

**REPLACING HAYDEN:** The Gamecock offense has four upperclassmen capable to fill the tight end vacancy created when All-SEC performer Hayden Hurst went to the NFL as a first-round draft pick. Seniors **K.C. Crosby** and **Jacob August**, and juniors **Kyle Markway** and **Kiel Pollard** all have seen extensive action, with Pollard catching his first career touchdown in the season-opening win over Coastal Carolina.

#### CAROLINA TIGHT ENDS:

	2018	Career
Player	Rec-Yards-TD	Rec-Yards-TD
K.C. Crosby	4-52-0	29-280-4
Jacob August	0-0-0	15-158-1
Kiel Pollard	4-30-1	6-52-1
Kyle Markway	1-7-0	4-64-0

O-LINE EXPERIENCE: Despite losing a pair of starters in Cory Helms and Alan Knott off the offensive line from a year ago, the Gamecocks front unit boasts a wealth of experience with 86 combined starts. Senior left guard Zack Bailey owns the most starts on the team with 29 and has been given some preseason All-SEC recognition. Fifth-year junior Donell Stanley moves to center this season where he is a Rimington Award candidate. He has made 16 career starts. Senior left tackle Dennis Daley, a former junior college transfer, moved into the starting lineup early in the 2017 season and has now made 14-straight starts. Highly-regarded redshirt sophomore right guard Sadarius Hutcherson and senior right tackle Blake Camper, have each made seven starts. Senior Malik Young, who is listed with the second-team unit, has made 13 career starts.

## **Receiver Numbers**

DE	CEDITIONS CAREED
RE 1.	CEPTIONS - CAREER Kenny McKinley (2005-08)207
1.	20/
8.	Sidney Rice (2005-06)142
9.	Pharoh Cooper (2013-15)138
10.	Bryan Edwards (2016-18) 122
11.	Cory Boyd (2003-07)117
12.	Stanley Pritchett (1992-95)116
13.	Brandon Bennett (1991-94)111
14.	Ryan Brewer (1999-02)107
15.	Bruce Ellington (2011-13)106
	Deebo Samuel (2015-18) 106
17.	Philip Logan (1974-77)105
18.	Hayden Hurst (2015-17)100
	, , , ,
RE	CEIVING YARDS - CAREER
1.	Alshon Jeffery (2009-11)3,042
2.	Kenny McKinley (2005-08)2,781
3.	Sterling Sharpe (1983-87)2,497
4.	Zola Davis (1995-98)2,354
5.	Sidney Rice (2005-06)2,233
6.	Robert Brooks (1988-91)2,211
7.	Jermale Kelly (1997-00)2,181
8.	Pharoh Cooper (2013-15)2,163
9.	Philip Logan (1974-77)2,063
10.	Fred Zeigler (1967-69)
	Bryan Edwards (2016-18) 1,594
RE	CEIVING TOUCHDOWNS
1.	Sidney Rice (2005-06)23
	Alshon Jeffery (2009-11)23
3.	Robert Brooks (1988-91)19
	Jermale Kelly (1997-00)19
	Kenny McKinley (2005-08)19
6.	Pharoh Cooper (2013-15)18
7.	Sterling Sharpe (1983-87)17
	Zola Davis (1995-98)17
9.	Bruce Ellington (2011-13)16
10.	Philip Logan (1974-77)15
	Bryan Edwards (2016-18) 12
CO	NSECUTIVE GAMES WITH A RECEPTION
1.	Kenny McKinley (2005-08)43
2.	Alshon Jeffery (2009-11)36
3.	Sterling Sharpe (1985-87)34
٠.	Jermale Kelly (1997-00)34
5.	
	Bryan Edwards (2016-18) 28
	•

*GIVING PROTECTION:* Carolina has allowed just three sacks for 13 yards through three games this season, despite having 111 pass attempts.

WONNUM CAPTAINS THE D: Junior Buck D.J. Wonnum was selected a team captain a year ago as a sophomore, and is the leader up front. A two-time SEC Defensive Lineman of the Week, Wonnum was voted the Gamecocks' Most Productive Defensive Player in 2017 after logging 13.0 tackles for loss, including 6.0 sacks. He had three tackles, including a tackle for loss, in the season opener before leaving with an ankle injury. The injury has kept him off the field for the last two contests and he is expected to miss about a month.

### **2018 Polls**

Associated Press			
1.	Alabama (60)	4-0	1523
2.	Georgia	4-0	1422
3.	Clemson (1)	4-0	1409
4.	Ohio State	4-0	1363
5.	LSU	4-0	1238
6.	Oklahoma	4-0	1201
7.	Stanford	4-0	1143
8.	Notre Dame	4-0	1067
9.	Penn State	4-0	1001
10.	Auburn	3-1	987
11.	Washington	3-1	946

12.	West Virginia	3-0	923
13.	UCF	3-0	727
14.	Michigan	3-1	698
15.	Wisconsin	3-1	662

16.	Miami (Fla.)	3-1	571
17.	Kentucky	4-0	541
18.	Texas	3-1	308
19.	Oregon	3-1	297

#### BYU 270 20. 3-1 21. Michigan State 2-1 256 22. Duke 4-0 244 241

3-1

2-1

31

#### 24. California 3-0 118 25. Texas Tech 3-1 106

Mississippi State

South Carolina

23.

RV

### Carabas

Coaches			
1.	Alabama (61)	4-0	1597
2.	Clemson (2)	4-0	1497
3.	Georgia	4-0	1473
4.	Ohio State (1)	4-0	1431
5.	Oklahoma	4-0	1300
6.	LSU	4-0	1234
7.	Stanford	4-0	1206
8.	Notre Dame	4-0	1135
9.	Penn State	4-0	1108
10.	Auburn	3-1	997
11.	Washington	3-1	959
12.	West Virginia	3-0	946
13.	Wisconsin	3-1	776
14.	UCF	3-0	705
15.	Michigan	3-1	603
16.	Miami (Fla.)	3-1	554
17.	Kentucky	4-0	531
18.	Michigan State	2-1	376
19.	Mississippi State	3-1	311
20.	Oregon	3-1	281
21.	Oklahoma State	3-1	199
22.	Texas	3-1	171
23.	Duke	4-0	170
24.	Virginia Tech	2-1	160
25.	Boise State	2-1	145
RV	South Carolina	2-1	52

THE LONG ARM OF KINLAW: Junior defensive tackle Javon Kinlaw is a force in the middle of the line. Down to around 305 pounds after coming in a year ago at about 340, Kinlaw is on track to have a big year. He is tied for second on the team with 13 tackles, and leads the team in tackles for loss (4.5), sacks (2.5), quarterback hurries (3) and forced fumbles (2).

B-A-W IS B-A-C-K: After missing much of last season following a season-ending shoulder injury, senior Bryson Allen-Williams is back and better than ever. Listed as the starter at SAM linebacker, Allen-Williams can also put his hand in the dirt and give Carolina a solid rush off the edge. He has recorded a dozen tackles, including 4.0 tackles for loss, a sack and two quarterback hurries. Off the field, he is the Vice Chair of the SEC Football Leadership Council.

GETTING IN THE SACK: The Gamecocks have seven sacks through three games, with Javon Kinlaw leading the way with 2.5. Here are the numbers:

SACKS	2018	CAREER
D.J. Wonnum	0.0	7.5
Bryson Allen-Williams	1.0	5.5
Keir Thomas	0.5	4.5
Daniel Fennell	1.0	4.0
Javon Kinlaw	2.5	2.5
T.J. Brunson	0.5	2.5
Aaron Sterling	0.0	2.0
Jaycee Horn	1.0	1.0
Brad Johnson	0.0	1.0
Steven Montac	0.5	0.5
Rashad Fenton	0.0	0.5

CLEARANCE CLARENCE: The NCAA gave freshman defensive lineman Josh Belk a waiver just prior to the start of the season making him eligible for the 2018 season. Belk graduated from Lewisville (S.C.) High School in December 2017 and enrolled at Clemson before transferring to Carolina this summer due to a family situation.

BRUNSON JUST MAKES STOPS: Junior linebacker T.J. Brunson picked up right where he left off from a season ago. Brunson, who was the first player that Coach Muschamp recruited upon his hire, was second on the squad with 88 tackles a year ago. He earned a spot on the AP's All-Bowl team following his 13-tackle, two-sack performance in the Outback Bowl win over Michigan. He is leading the team with 15 tackles on the season, including 13 solo stops.

FEELS LIKE THE FIRST TIME: True freshman defensive back Jaycee Horn earned a starting assignment in the season opener. He became just the seventh true freshman to start for the Gamecocks in the season opener since the 2009 season joining Stephon Gilmore (2009), Marcus Lattimore (2010), Jadeveon Clowney (2011), Bryson Allen-Williams (2014), Al Harris Jr. (2014) and Bryan Edwards (2016).

FENTON ISLAND: Senior cornerback Rashad Fenton has both of the team's interceptions this season, giving him four in his career, which matches Bryson Allen-Williams for the most among current players. Here are the interception numbers:

INTERCEPTIONS	2018	Career
Bryson Allen-Williams	0	4
Rashad Fenton	2	4
Steven Montac	0	3
Keisean Nixon	0	2
Jamyest Williams	0	2
Nick Harvey	0	1

KICKING IT WITH PARKER: Redshirt sophomore Parker White held off challenges from sophomore Alexander Woznick and graduate transfer Shane Hynes to reclaim the starting placekicking duties. He has been successful on all 17 of his attempts this season, going 4-for-4 on field goal attempts (including a career-high tying 3-for-3 at Vanderbilt) and is 13-for-13 on extra points. For his career, he is 18-of-29 on field goal attempts, including 14-of-15 from inside 40 yards, and a perfect 39-for-39 on extra points. White also handles the kickoff duties and has 11 touchbacks among his 16 kicks.

I'M CHARLTON YOUR PUNTER: Junior Joseph Charlton handles the punting chores for the Gamecocks and is an All-SEC candidate. Last season, Charlton averaged 43.5 yards on 55 punts with a long of 73 yards. He had just four touchbacks, logged 15 punts inside the 20 and boomed 17 punts of 50 yards or more. The Gamecocks ranked 19th in the nation in net punting with a 40.5-yard average. He has booted nine punts this season for a 41.7-yard average with a long of 54. Seven of the nine have been fair catches. The Gamecocks have a 40.7-yard net punting average.

BE AFRAID, BE VERY AFRAID: Senior kick returner Deebo Samuel had two chances to return kickoffs last season and took them both to the house from 97 yards away, turning the trick against NC State and Missouri. He is the only player in school history to log three kick returns for scores in his career, and is the school's all-time leader in kickoff returns with a 33.1-yard average.

**TOUGH SLATE:** All 12 of Carolina's opponents have at least a .500 record so far in 2018. The 12 opponents have combined for a 36-11 record, a .766 winning percentage.

FRESH FISH: The Gamecocks have played 11 true freshmen this season. In addition to Jaycee Horn who was a starter, R.J. Roderick, Josh Vann, Israel Mukuamu, Rosendo Louis Jr., Kingsley Enagbare, Ernest Jones, Jovaughn Gwyn, Dylan Wonnum, Rick Sandidge and Josh Belk all have seen game action.

HAPPY, HAPPY, JOY, JOY: Two former walkons, redshirt senior long snapper Ben Asbury and redshirt sophomore center Chandler Farrell, were rewarded for their hard work and dedication by being placed on scholarship for the 2018 season.

### **Career Start Chart**

Player	<b>'14</b>	<b>'15</b>	<b>'16</b>	<b>'17</b>	<b>'18</b>	All
Zack Bailey	-	5	13	8	3	29
Bryan Edwards	-	-	12	13	3	28
Jake Bentley	-	-	7	13	3	23
Rashad Fenton	-	0	7	11	3	21
Deebo Samuel	RS	3	10	3	3	19
B. Allen-Williams	2	1	7	3	3	16
T.J. Brunson	-	-	0	13	3	16
Donell Stanley	RS	0	1	12	3	16
Keir Thomas	-	-	2	11	3	16
Dennis Daley	-	JC	JC	11	3	14
Rico Dowdle	-	-	7	4	3	14
D.J. Wonnum	-	-	0	13	1	14
K.C. Crosby	-	0	9	1	3	13
Javon Kinlaw	-	-	JC	10	3	13
Malik Young	RS	0	9	4	0	13
Steven Montac	-	JC	6	2	3	11
OrTre Smith	-	-	-	10	0	10
Shi Smith	-	-	-	7	3	10
A.J. Turner	-	RS	4	6	0	10
Jacob August	RS	3	1	3	0	7
Blake Camper	-	1	1	2	3	7
Sadarius Hutchersor	ı -	-	RS	4	3	7
Jamyest Williams	-	-	-	6	0	6
Sherrod Greene	-	-	-	2	3	5
Keisean Nixon	-	JC	JC	1	3	4
Randrecous Davis	-	-	1/RS	2	0	3
Daniel Fennell	-	RS	0	2	1	3
J.T. Ibe	-	R	R	R	3	3
Ty'Son Williams	-	NC	RS	3	0	3
Chavis Dawkins	-	-	2	0	0	2
Jaycee Horn	-	-	-	-	2	2
Kyle Markway	-	1	RS	0	0	1
Kobe Smith	-	-	0	0	1	1
Aaron Sterling	-	-	-	0	1	1

**YOU WILL BE MISSED:** The Gamecocks will play without the services of fifth-year senior running back **Caleb Kinlaw** and true freshman defensive tackle **Tyreek Johnson**, both of whom suffered torn ACLs during fall camp. Redshirt freshman defensive back **Tavyn Jackson** was forced to retire from football due to a medical issue, but will remain on scholarship.

**CAPTAIN, MY CAPTAIN:** The Gamecocks do not pick permanent team captains until the end of the season. However, they return two of the four captains from 2017, **Jake Bentley** and **D.J. Wonnum**. Bentley and Wonnum became just the second and third sophomores to gain the distinction of team captain, joining **Hayden Hurst** (2016). Here the game captains:

**COASTAL:** Jake Bentley, T.J. Brunson, Deebo Samuel, Donell Stanley

**GEORGIA:** Bryson Allen-Williams Jacob August, K.C. Crosby, Steven Montac

VANDERBILT: T.J. Brunson, Bryan Edwards, Daniel Fennell

2017 IN REVIEW: South Carolina football concluded its 124th season of intercollegiate football in 2017 with a record of 9-4, including a 5-3 mark in the SEC. The Gamecocks won nine or more games for just the seventh time in school history. Five of those seven seasons have come in the last eight years. South Carolina defeated Florida and Tennessee, two of the big three SEC East rivals, in the same season for just the fourth time. Two of the Gamecocks' four losses were to teams that participated in the College Football Playoff (Georgia and Clemson). The season culminated with a New Year's Day Outback Bowl win over perennial Big Ten power Michigan by a 26-19 score, as Carolina rallied from a 19-3 third-quarter deficit.

**EIGHT WAS NOT ENOUGH:** The Gamecocks won nine games during the 2017 season. It marked just the seventh time in school history that Carolina has won nine or more games in a season, six of which have come in this century and five in this decade.

- ◆ 11 wins 3 times (2011, 2012, 2013)
- **♦ 10 wins** 1 time (1984)
- ◆ 9 wins 3 times (2001, 2010, 2017)

**PROGRAM ON THE RISE:** The Gamecocks increased their overall win total from three in 2015 to six in 2016 to nine in 2017. Carolina is one of only three NCAA FBS programs and the only one in the Power Five to have a multiple-win improvement in each of the last two regular seasons.

GOING BOWLING: The Gamecocks played in the 2018 Outback Bowl on New Year's Day, defeating Michigan by a 26-19 score. Carolina overcame a 19-3 third-quarter deficit, the largest in head coach Will Muschamp's career, to post the victory. It marked the 13th time in the last 14 years that the Gamecocks were bowl-eligible. The Gamecocks are 6-5 in the 11 bowl games played in that stretch, including wins in five of their last six bowl appearances. Carolina is 9-13 all time in 22 bowl games.

WHERE THERE'S A WILL: South Carolina head coach Will Muschamp is in his third season in Columbia. Coach Muschamp posted a 15-11 ledger in his first two seasons guiding the Gamecocks. Only Joe Morrison (15-8 in 1983-84) and Steve Spurrier (15-10 in 2005-06) won as many games in their first two seasons at Carolina.

COACHING CAROUSEL: Co-offensive coordinator/quarterbacks coach Kurt Roper was relieved of his duties on December 6, 2017. Co-offensive coordinator/wide receivers coach Bryan McClendon coordinated the Gamecocks' offense and called the plays for the 2018 Outback Bowl game versus Michigan. He was given the full-time coordinator's role in January. Veteran offensive coach Dan Werner was selected to coach the quarterbacks for the 2018 season. Kyle Krantz moved into an on-field role as the additional 10th coach. He will assist with the special teams and coach the nickelbacks and Sam linebackers.

FINDING TALENT: Eric Wolford was named a top 25 recruiter by Rivals, while Bryan McClendon ranked 25th in 247Sports recruiter rankings following the February 2018 signing date.

IT'S A NUMBERS GAME: The Gamecocks return 98 percent of their rushing yards, 100 percent of their passing yards and 80 percent of their receiving yards from a year ago. Hayden Hurst is the only player who had offensive yards in 2017 and did not return this season. The top returning rushers are juniors **A.J. Turner** (531 yards) and Rico Dowdle (471). Junior Jake Bentley (2,794 yards) is the top returning passer, while junior Bryan Edwards (64 catches for 793 yards), and freshmen OrTre Smith (30 for 326) and Shi **Smith** (29 for 409) are the top three returning receivers. Five of the squad's top nine tacklers return, including T.J. Brunson (88 tackles) and D.J. Wonnum (57). Wonnum also led the team with 13.0 tackles for loss and with 6.0 sacks.

## **2018 Spring Award Winners**

Joe Morrison Offensive Players of the Spring	Sadarius Hutcherson and K.C. Crosby
Rex Enright Defensive Players of the Spring	T.J. Brunson and D.J. Wonnum
Jim Carlen Special Teams Players of the Spring	Steven Montac and Keisean Nixon
Dr. Harris Pastides Outstanding Student-Athlete	Spencer Eason-Riddle
Harold White GPA Award (Offense)	Michael Scarnecchia
Harold White GPA Award (Defense)	Kobe Smith
Harold White GPA Award (Special Teams)	Parker White

## **Muschamp Trends**

Maschamp	110	1143	
	WM	WM	
	ALL	@SC	<b>'18</b>
Overall	45-33		2-1
Home	29-13		1-1
Road	12-15	4-6	1-0
Neutral	4-5	2-1	0-0
August	1-0	0-0	0-0
September	19-7	7-5	2-1
October	10-11	5-2	0-0
November	13-13	4-4	0-0
December	0-1	0-1	0-0
January	2-1	1-0	0-0
Leading after 1st Quarter	21-7	8-0	2-0
Tied after 1st Quarter	11-7	3-5	0-0
Trailing after 1st Quarter	13-19	6-7	0-1
Loading at Halfrims	34-6	12.2	2.0
Leading at Halftime		12-2	2-0 0-0
Tied at Halftime	2-2	1-1	
Trailing at Halftime	9-25	4-9	0-1
Leading after 3rd Quarter	36-4	13-1	2-0
Tied after 3rd Quarter	2-1	1-1	0-0
Trailing after 3rd Quarter	7-28		0-1
When Scoring First	27-9	10-2	2-0
_			
When Opp. Scores First	18-24	7-10	0-1
Largest Halftime Lead	30	25	25
Largest Halftime Deficit	35	35	10
>Come From Behind Win	16	16	0
Score 20-plus Points	39-8	14-1	2-0
Score 30-plus Points	27-1		2-0
Opponents Score 20 or less			2-0
Decided by 3 or less	4-3	3-0	0-0
Decided by 7 or less	16-12	9-3	0-0
Decided by 10 or less	20-15	11-4	0-0
D 1 C 100 1 V 1	62.15	15.0	2.0
Rush for 100-plus Yards	42-15	15-2	2-0
Rush for 150-plus Yards	33-4	12-1	2-0
Pass for 200-plus Yards	28-23	8-9	2-1
Pass for 300-plus Yards	3-3	0-2	0-0
Total 400-plus Yards	21-2	6-1	2-0
Opp. Rush 100 yards or les	s 23-5	5-0	1-0
Opp. Pass 200 yards or less		7-6	2-0
Opp. Total 300 yards or les		7-0	2-0
Commit More Turnovers	8-20	4-5	1-1
Commit Fewer Turnovers	29-7	11-2	1-0
	8-6	2-5	
Commit Equal Turnovers	0-0	2-)	0-0
Lead in Time of Possession	31-11	10-3	1-0
Trail in Time of Possession		7-9	1-1

*CLASS BREAKDOWN:* The 113-man roster consists of 20 seniors, 25 juniors, 24 sophomores, 15 redshirt freshmen and 29 true freshmen.

**WORKING OVERTIME:** The Gamecocks are 2-4 all-time in games decided in overtime.

Date	Opponent	W/L	Score	No. of OT
09/27/03	at Tennessee	L	20-23	1
10/27/07	at Tennessee	L	24-27	1
10/26/13	at Missouri	W	27-24	2
11/01/14	vs Tennessee	L	42-45	1
11/15/14	at Florida	W	23-20	1
12/29/16	USF (Birmingha	m) L	39-46	1

TOTING THE SHEEPSKIN: Six Gamecocks earned their undergraduate degree in May, including Bryson Allen-Williams, Ben Asbury, Jacob August, Javon Charleston, K.C. Crosby and Michael Scarnecchia. Malik Young earned his degree in August. Additionally, Nick Harvey (Texas A&M) and J.T. Ibe (Rice) joined the team as graduate transfers. Another 13 Gamecocks are slated to finish up their bachelor's degree in December, including Zack Bailey, Dennis Daley, Javion Duncan, Daniel Fennell, Danny Gordon, Caleb Kinlaw, Javon Kinlaw, Steven Montac, Christian Pellage, Deebo Samuel, Donell Stanley, Eldridge Thompson and Ty'Son Williams.

**GRADUATION SUCCESS RATE:** The Gamecocks ranked in a tie for fourth in the nation and second among FBS schools in the latest graduation success rate data. Carolina checked in with a 98 percent GSR, behind only Dartmouth (100), Harvard (100) and Northwestern (99).

#### **GAMECOCK TIDBITS:**

- ◆ Quarterback **Jake Bentley** is the son of running backs coach **Bobby Bentley**. Jake's brother, **Chas Dodd**, is a graduate assistant on Jeff Dillman's strength & conditioning staff.
- ◆ Freshman **Dylan Wonnum** is the younger brother of junior Buck **D.J. Wonnum**. Dylan is listed as the second team right tackle.
- ◆ Freshman **Jaycee Horn** is the son of former NFL wide receiver Joe Horn. Jaycee is listed on the two-deep at both corner and nickel.
- ◆ Sophomore tight end **Evan Hinson** has spent the past two winters playing with Frank Martin's South Carolina men's basketball team.
- ◆ Senior linebacker **Bryson Allen-Williams** is the vice chair of the SEC Football Leadership Council.

*UP NEXT:* The Gamecocks return home, but play their fourth-straight game against an SEC Eastern Division opponent when the Missouri Tigers come to Williams-Brice Stadium for another battle for the Mayor's Cup. The Gamecocks have won each of the last two meetings between the two schools that call Columbia home to knot the all-time series at four wins apiece. Carolina posted a 31-13 win in Missouri last season. Game time is set for noon ET and the contest will be televised on SEC Network.

## **Preseason Accolades**

#### ZACK BAILEY

2nd Team All-SEC - Athlon Sports 3rd Team All-SEC - Coaches 3rd Team All-SEC - SEC Media

#### **JAKE BENTLEY**

Manning Award Watch List Maxwell Award Watch List Davey O'Brien Award Watch List Johnny Unitas Golden Arm Award Watch List 26th on SEC Top 30 - College Football News

#### T.J. BRUNSON

2nd Team All-SEC - Athlon Sports

#### **IOSEPH CHARLTON**

2nd Team All-SEC - Athlon Sports 2nd Team All-SEC - SEC Media Ray Guy Award Watch List

#### K.C. CROSBY

John Mackey Award Watch List

#### RICO DOWDLE

Doak Walker Award Watch List

#### **RASHAD FENTON**

4th Team All-SEC - Athlon Sports

#### **JAVON KINLAW**

3rd Team All-SEC - Athlon Sports

#### WILL MUSCHAMP

Bobby Dodd Watch List

#### **DEEBO SAMUEL**

1st Team All-America (AP) - ESPN
1st Team All-America (AP) - The Athletic
1st Team All-America (KR) - The Kickoff
2nd Team All-America (AP) - Associated Press
2nd Team All-America (WR) - Athlon Sports
2nd Team All-America (KR) - Athlon Sports
2nd Team All-America (ATH) - Sporting News
2nd Team All-America (WR) - College Sports
Madness

2nd Team All-America (KR) - College Sports  ${\bf Madness}$ 

1st Team All-SEC (WR) - Coaches 1st Team All-SEC (AP) - Coaches 1st Team All-SEC (RS) - Coaches

1st Team All-SEC (WR) - SEC Media

1st Team All-SEC (AP) - SEC Media 1st Team All-SEC (RS) - SEC Media

1st Team All-SEC (WR) - Athlon Sports

1st Team All-SEC (KR) - Athlon Sports 1st Team All-SEC (WR) - College Football News

18th on College Football's Top 100 - SI.com 22nd on SEC Top 30 - College Football News Fred Biletnikoff Award Watch List

Maxwell Award Watch List

#### **DONELL STANLEY**

Rimington Award Watch List

#### D.J. WONNUM

Chuck Bednarik Award Watch List Ted Hendricks Award Watch List 3rd Team All-SEC - Athlon Sports

\*WM=Will Muschamp

## **Carolina Rankings**

Category	Avg./No.	SEC	NCAA
Scoring Offense	34.3	10	51
Rushing Offense	196.7	8	50
Passing Offense	279.0	5	34
Passing Efficiency	149.3	6	41
Total Offense	475.7	7	35
Total Chense	1/ /-/	,	3)
Scoring Defense	23.3	11	57
Rushing Defense	163.0	11	75
Passing Defense	168.7	3	23
Pass Eff. Defense	125.2	9	61
Total Defense	331.7	7	32
Total Defense	331./	/	32
Kickoff Returns	23.5	5	37
Opp. Kickoff Returns	s 23.2	8	99
Punt Returns	4.0	12	109
Opp. Punt Returns	9.0	9	76
Net Punting	40.7	6	31
1 tee 1 anting	101,	Ü	51
Fumbles Recovered	2	9	64
Fumbles Lost	2	5	40
Passes Intercepted	2	10	85
Passes Had Intercepte	ed 3	10	59
Turnovers Gained	4	10	95
Turnovers Lost	5	6	52
Turnover Margin	-0.3	10	90
Tamover margin	0.5	10	,,
Sacks	2.3	6	51
Sacks Allowed	1.0	3	18
Tackles for Loss	7.0	7	41
Tackles for Loss Allov	ved 3.0	1	2
3rd Down Percentage	.457	6	34
Opp. 3rd Down Pct.	.242	1	4
4th Down Percentage	.500	9	68
Opp. 4th Down Pct.	.667	14	94
orr	,		, -
Penalties/Game	6.7	7	72
Penalty Yards/Game	64.3	8	84
Tenanty Tartes Gaine	01.5	U	01
Time of Possession	28:01	12	97
1 11110 01 1 0330331011	20.01	14	)/

## **Pronunciation Guide**

Ben Asbury	Keisean NixonKEE-shawn Christian PellagePELL-uge
Summie CarlaySUM-me car-LAY	Kiel PollardKEEL
Randrecous Davisran-DREE-cuss	Travaris Robinsontruh-VARR-us
Chavis Dawkins Rhymes with HAVE-iss	Michael Scarnecchia scar-NECK-ee-ah
Rico DowdleDOW-dull	Donell Stanleydon-ELL
Kingsley Enagbareee-NAG-bar-ee	Chad Terrelltur-ELL
Daniel Fennell fuh-NELL	Keir ThomasKEER
J.T. IbeE-bay	Jay UrichYUR-ick
Maxwell Iyamaee-YAH-mah	Jamyest Williams ja-MY-ist
Dakereon Joyner duh-CARE-ee-on	Ty'Son Williamsty-SAHN
Israel Mukuamu moo-KWAW-moo	Malik Youngmuh-LEEK

## **Tracking the 2018 Opponents**

Opponent (Date vs. SC)	2018	Last Game	Next Game
vs Coastal Carolina (9/1)	3-1	W, 30-28 at Louisiana	at Troy (9/29)
vs Georgia* (9/8)	4-0	W, 43-29 at Missouri	vs Tennessee (9/29)
vs Marshall (9/15)	2-1	L, 37-20 vs NC State	at Western Kentucky (9/29)
at Vanderbilt* (9/22)	2-2	L, 37-14 vs South Carolina	vs Tennessee State (9/29)
at Kentucky* (9/29)	4-0	W, 28-7 vs Mississippi State	vs South Carolina (9/29)
vs Missouri* (10/6)	3-1	L, 43-29 vs Georgia	at South Carolina (10/6)
vs Texas A&M* (10/13)	2-2	L, 45-23 at Alabama	vs Arkansas (9/29)
vs Tennessee* (10/20)	2-2	L, 47-21 vs Florida	at Georgia (9/29)
at Ole Miss* (11/3)	3-1	W, 38-17 vs Kent State	at LSU (9/29)
at Florida* (11/10)	3-1	W, 47-21 at Tennessee	at Mississippi State (9/29)
vs Chattanooga (11/17)	4-0	W, 27-20 vs Samford	at East Tennessee State (9/29)
at Clemson (11/24)	4-0	W, 49-21 at Georgia Tech	vs Syracuse (9/29)
Opp. Overall Record	36-11 (.	.766)	

## 2019 South Carolina Football Schedule

August 31	North Carolina (Charlotte)	October 19	vs Florida*
C	,		
September 7	vs Charleston Southern	October 26	at Tennessee*
September 14	vs Alabama*	November 2	vs Vanderbilt*
September 21	at Missouri*	November 9	vs Appalachian State
September 28	vs Kentucky*	November 16	at Texas A&M*
October 12	at Georgia*	November 30	vs Clemson

## 2018 Weekly Award Winners

Javon Kinlaw SEC Co-Defensive Lineman of the Week at Vanderbilt (Sept. 22)

## 2018 Drive Chart Summary

#### South Carolina

Opp.	Drives	TD	FG	Missed	Punt	Downs	Fum	INT	Half	3-Out
CCU	10	7	0	0	1	1	0	0	1	2
UGA	11	2	1	0	5	1	0	2	0	5
VAND	Y 13	4	3	0	3	0	2	1	0	2
UK										
MIZ										
A&M										
TENN										
MISS										
FLA										
CHAT										
CLEM										
TOT	34	13	4	0	9	2	2	3	1	9

Opp.	Drives	TD	FG	Missed	Punt	Downs	Fum	INT	Half	3-Out
CCU	10	1	3	0	4	0	1	0	1	3
UGA	12	5	2	0	3	0	0	1	1	1
VAND	Y 13	2	0	0	6	2	1	1	1	4
UK										
MIZ										
A&M										
TENN										
MISS										
FLA										
CHAT										
CLEM										
TOT	35	8	5	0	13	2	2	2	3	8

#### **Media Services**

#### **Weekly Press Conference:**

Head Coach Will Muschamp conducts a weekly press conference at 12:30 pm ET on Tuesdays in the Media Interview Room, located underneath the west stands of Williams-Brice Stadium. Media members attending the press conference should enter the stadium through Gate 20 near the press elevator on the west side of the stadium off Bluff Road. Cross the concourse and walk down the Hall of Captains to the Media Interview Room. The press conference will be streamed live on the official website of South Carolina Athletics, www.gamecocksonline.com. The University of South Carolina communications office will make Coach Muschamp's weekly press conference available for the media via an FTP site. For more information, contact Matt Freed at mfreed@mailbox.sc.edu.

#### Weekly Teleconference:

Head Coach Will Muschamp conducts a weekly teleconference at 7 pm ET on Sundays. Please contact Steve Fink at finksc@mailbox.sc.edu for the phone number and passcode to participate.

#### **SEC Teleconference:**

The Southeastern Conference will host a weekly press teleconference each Wednesday from Aug. 29 through Nov. 21. The teleconference, open to the media, will feature the head coach from each team every week. Coach Muschamp's schedule time is 12:10 pm ET. Contact the SEC Media Relations office at for the number and passcode.

#### Carolina Calls:

Head coach Will Muschamp and play-by-play voice Todd Ellis host the weekly Carolina Calls radio show from Wild Wing Cafe in the Vista on Thursday nights from 7-8 p.m. ET. Carolina Calls can be heard on the flagship station of Carolina Athletics, 107.5 The Game.

#### **Television Show:**

The **Will Muschamp Television Show** airs at 11:30 a.m. on Sundays on Fox Sports Southeast, WACH-FOX in Columbia, WPDE in Florence and WCIV in Charleston.

Fox Sports Southeast: 11:30 a.m. & 6:30 p.m. Sundays WACH (FOX) in Columbia: 10:30 p.m. Sundays WCIV (ABC) in Charleston: 11:30 p.m. Sundays WPDE (ABC) in Florence: 12:30 p.m. Sundays

### Gamecocks in the NFL

Name	Team	Position
Damiere Byrd	Carolina Panthers	Wide Receiver
A.J. Cann	Jacksonville Jaguars	Offensive Guard
Jadeveon Clowney	Houston Texans	Defensive End
Jared Cook	Oakland Raiders	Tight End
Pharoh Cooper*	Los Angeles Rams	Wide Receiver
Mike Davis	Seattle Seahawks	Running Back
Patrick DiMarco	Buffalo Bills	Fullback
Bruce Ellington	Houston Texans	Wide Receiver
Stephon Gilmore	New England Patriots	Cornerback
Hayden Hurst	Baltimore Ravens	Tight End
Melvin Ingram	Los Angeles Chargers	Linebacker
Alshon Jeffery	Philadelphia Eagles	Wide Receiver
Isaiah Johnson	Tampa Bay Buccaneers	Safety
Johnathan Joseph	Houston Texans	Cornerback
Skai Moore	Indianapolis Colts	Linebacker
Captain Munnerlyn	Carolina Panthers	Cornerback
Corey Robinson	Carolina Panthers	Offensive Tackle
Brandon Shell	New York Jets	Offensive Tackle
Taylor Stallworth	New Orleans Saints	Defensive Tackle
Darian Stewart	Denver Broncos	Safety
Ryan Succop	Tennessee Titans	Placekicker
D.J. Swearinger	Washington Redskins	Safety
Brandon Wilds	Jacksonville Jaguars	Running Back

## **Carolina Football Radio Affiliates**

A-1 /E-1 C-1	d WKSX-FM	02.7	I TT-1. TT 1	WAICC EM	1065
Aiken/Edgefield	a WKSX-FM	92.7	Hilton Head	WVSC-FM	106.5
Allendale	WDOG-FM	93.5	Lake City	WHYM-AM	1260
Camden	WCAM-AM	1590	Myrtle Beach	WMIR-FM	93.9
Charleston	WWIK-FM	98.9	Newberry	WKDK-AM	1240
Chesterfield	WVSZ-FM	107.3	Rock Hill	WRHM-FM	107.1
Columbia	WNKT-FM	107.5	Seneca	WSNW-AM	1150
Florence	WFRK-FM	95.3	Seneca	WSNW-FM	94.1
Gaffney	WZZQ-AM	1500	Spartanburg	WSPG-AM	1400
Gaffney	WZZQ-FM	104.3	Spartanburg	WSPG-FM	98.3
Greenville	WROO-FM	104.9	Sumter	WIBZ-FM	95.5
Greenwood	WCZZ-AM	1090	Union	WBCU-AM	1460
Greenwood	WCZZ-FM	102.7	Union	WBCU-FM	103.5
Hilton Head	WVSC-FM	99.1			

## **Weekly Media Availability**

\*-Injured Reserve

SUNDAY	MONDAY	TUESDAY	WEDNESDAY	THURSDAY	FRIDAY	SATURDAY
Practice is scheduled for 5 pm. Head coach Will Muschamp holds a teleconference at 7 p.m. ET. No player availability.	The team is scheduled for an off day. No media availability for coaches or players.	Practice is scheduled for 9 am. Selected players will be available following practice. All requests must be in to Steve Fink by 5 p.m. Sunday. Coach Muschamp holds a 12:30 pm press conference.	Practice is scheduled for 9 am. There is no post-practice availability. Coach Muschamp is on the SEC conference call at 12:10 p.m. ET.	Practice is scheduled for 9 am. There is no post-practice availability. Coach Will Muschamp's weekly radio show is from 7-8 p.m. ET from Wild Wing Cafe in the Vista.	Head coach Will Muschamp, offensive and defensive coordinators and selected players are available for network television only.	Coach Muschamp and selected play- ers will be available in Media Interview Room following the game. The Game- cocks' locker room is closed.



## Kentucky 23 South Carolina 13

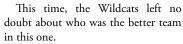


September 16, 2017 Williams-Brice Stadium Columbia, S.C. 82,493



COLUMBIA, S.C. — Benny Snell Jr. rushed for two touchdowns and Kentucky's defense held off South Carolina to win its fourth straight over the Gamecocks, 23-13, on Saturday night.

Snell, who's status was in doubt earlier in the week due to bruised ribs, rushed for scores of 5 and 1 yard in leading the Wildcats (1-0 Southeastern Conference) to their first 3-0 start since 2010. Two years ago, Kentucky snapped a 22-game SEC road losing streak at South Carolina.



It did not start that way, though.

South Carolina (2-1, 1-1) electrified a sold-out stadium with a 68-yard TD catch by receiver Deebo Samuel on the opening play, then got an interception and a fumble from the Wildcats' first two drives. But Kentucky's defense did not allow the Gamecocks any more points after that.

Snell and offense took over with two long, first-half scoring drives for a 14-6 lead. Snell ended a 13-play series with his 5-yard touchdown. He capped an 11-play sequence with his second touchdown.

Kentucky made the critical plays when it needed. Facing fourth-and-goal from the Wildcats 1 in the fourth quarter, Gamecock tailback Rico Dowdle was stopped cold by linebacker Jamar Watson and cornerback Derrick Baity.

Then when the Gamecocks closed it to 20-13 on OrTre Smith's 9-yard touchdown grab with 6:26 left, Kentucky quarterback Stephen Johnson scrambled on third down for a 54-yard run that led to Austin MacGinnis' third field goal with two minutes left that sealed the win.

Snell finished with 102 yards on 32 carries.

Samuel had five catches for 122 yards and his sixth touchdown of the season. But he left the game in the fourth quarter with an injury.

#### **GAME CHANGER**

South Carolina forced a pair of first-half turnovers, an interception from Skai Moore and a fumble recovery from Jamyest Williams. The Gamecocks did not turn those Kentucky miscues into points as a Jake Bentley interception and a punt ended those USC drives.

#### KEY STAT

68 -- Jake Bentley hit Deebo Samuel for a 68-yard touchdown on the first offensive play of the game. Samuel ended the game with five receptions for 122 yards but he suffered an injury that will have him out for extended period of time.

Kentucky	7	7	3	6	23
South Carolina	6	0	0	7	13

SCORING SUMMARY

		000111111111111111111111111111111111111	
1st 14:47	SC	Samuel 68-yard pass from Bentley (1-68-0:13) (Woznick kick fa	iled) 6-0
1st 1:05	UK	Snell 5-yard run (MacGinnis kick) (13-75-6:33)	6-7
2nd 8:37	UK	Snell 1-yard run (MacGinnis kick) (11-67-5:32)	6-14
3rd 5:25	UK	MacGinnis 27-yard field goal (12-42-5:29)	6-17
4th 8:59	UK	MacGinnis 44-yard field goal (6-49-3:23)	6-20
4th 6:26	SC	O. Smith 9-yard pass from Bentley (White kick) (7-77-2:33)	13-20
4th 2:07	UK	MacGinnis 21-yard field goal (9-77-4:19)	13-23

TEAM STATISTICS							
	UK	SC					
First Downs	20	14					
Rushing	7	3					
Passing	11	11					
Penalty	2	0					
Net Yards Rushing	184	54					
Rushing Attempts	47	20					
Net Yards Passing	169	304					
CmpAttInt.	16-26-1	24-37-2					
Total Offense Yards	353	358					
Total Offense Plays	73	57					
Fumbles: NoLost	1-1	0-0					
Penalties: NoYards	4-10	7-45					
Punts-Yards	4-178	3-122					
Avg. Yards Per Punt	44.5	40.7					
Punt Returns: NoYards	0-0	2-14					
Kickoff Returns: NoYards	1-16	6-53					
Interceptions: NoYards	2-4	1-17					
Possession Time	36:49	23:11					
Third Down Conversions	9-16	3-12					
Fourth Down Conversions	0-0	1-3					
Red Zone Scores-Chances	4-4	1-2					
Sacks By: NoYards	2-6	1-12					
PAT Kicks	2-2	1-2					
Field Goals	3-3	0-3					

#### **INDIVIDUAL STATISTICS**

**RUSHING: UK:** Snell 32-102; S. Johnson 7-74; King 3-15; Bowden Jr. 3-10; Team 3-(-17). **SC:** Dowdle 8-23; Bentley 7-19; Turner 5-12.

**PASSING: UK:** S. Johnson 16-25-1-169; Snell 0-1-0-0. **SC:** Bentley 24-36-2-304; Team 0-1-0-0.

**RECEIVING: UK:** G. Johnson 4-41; Conrad 2-36; Richardson 2-29; Ross 2-14; Walker 2-13; King 1-18; Bone 1-9; Rigg 1-6; Hart 1-3. **SC:** Samuel 5-122; Edwards 5-57; Hurst 4-39; Dowdle 3-25; T. Williams 2-7; S. Smith 1-25; O. Smith 1-9; Davis 1-9; Turner 1-6; Terrell 1-5.

PUNT RETURNS: UK: None. SC: Lammons 2-14.

**KICKOFF RETURNS: UK:** Bowden Jr. 1-16. **SC:** Dowdle 1-21; Turner 2-19; Crosby 3-13.

**INTERCEPTION RETURNS: UK:** Baity 1-3; Edwards 1-1. **SC:** Moore 1-17.





## Kentucky 17 South Carolina 10




September 24, 2016 Commonwealth Stadium Lexington, Ky. 51,702



**LEXINGTON, Ky.** — South Carolina (2-2, 1-2 SEC) fell in a close contest at Kentucky (2-2, 1-1 SEC) on Saturday night at Commonwealth Stadium.

Kentucky retook the lead with 10:21 to play when Benny Snell capped an 11-play, 65-yard drive with a one-yard score. Snell ran for 50 of the drive's 65 yards on the drive on nine carries.

The Gamecocks had one last chance, getting the ball with 4:23 to go. Freshman quarterback Brandon McIlwain led the Gamecocks to three first downs, but Kentucky buckled down and stopped the drive.



Kentucky finished a drive that took the final third of the first quarter early in the second with Austin McGinnis' 30-yard field goal. Stanley Williams had three passes of over 10 yards as part of the 12-play drive, two coming on third down.

The Gamecocks answered on redshirt freshman A.J. Turner's 12-yard run with 5:44 left in the second quarter, taking a 7-3 advantage. The running back ran it five times on the drive, breaking free on the right side to cap the drive. Sophomore tight end Hayden Hurst set up the score with his 30-yard reception of McIlwain's pass.

The Wildcats started the second half fast, taking the 10-7 lead after Stanley Williams scampered for a 43-yard touchdown. Stephen Johnson completed two passes for first downs on the five-play drive, both to Jeff Badet for 28 and 11 yards, respectively. He also recovered his own fumble on the play before Williams' score.

South Carolina knotted things at 10-10 with seconds left in the third quarter on senior Elliott Fry's 35-yard field goal. McIlwain connected with tight ends Hurst and Jacob August on the drive, the latter hauling in a 29-yard pass to get the Gamecocks deep into Kentucky territory.

South Carolina	0	7	3	0	10
Kentucky	0	3	7	7	17

Scor	ing Su	ımmary	<u>*</u>	
2nd	14:15	UK	MacGinnis 30-yard field goal (12-60-5:58)	0-3
2nd	3:21	SC	Turner 12-yard run (Fry kick) (10-80-4:23)	7-3
3rd	12:45	UK	Williams 43-yard run (MacGinnis kick) (5-75-2:15)	7-10
3rd	0:19	SC	Fry 35-yard field goal (7-36-2:49)	10-10
4th	10:21	UK	Snell 1-yard run (11-65-4:58)	10-17

Team Statistics	SC	UK
First Downs	16	23
Rushing	5	14
Passing	10	7
Penalty	1	2
Net Yards Rushing	91	216
Rushing Attempts	35	50
Net Yards Passing	177	135
CmpAttInt.	15-30-0	11-19-1
Total Offense Yards	268	351
Total Offense Plays	65	69
Fumbles: NoLost	0-0	3-1
Penalties: NoYards	5-45	4-30
Punts-Yards	8-344	5-198
Avg. Yards Per Punt	37.4	40.8
Punt Returns: NoYards	1-5	1-8
Kickoff Returns: NoYards	2-38	1-32
Interceptions: NoYards	1-0	0-0
Possession Time	27:20	32:40
Third Down Conversions	3-13	4-13
Fourth Down Conversions	0-1	1-1
Red Zone Scores-Chances	2-2	2-2
Sacks By: NoYards	4-37	4-30
PAT Kicks	1-1	2-2
Field Goals	1-1	1-1

#### Individual Statistics

**RUSHING: SC:** Turner 12-42; Da. Williams 9-33; McIlwain 13-11; J. Smith 1-5. **UK:** Williams 15-123; Snell 16-73; Kemp 4-16; Johnson 13-6; Team 2-(-2).

**PASSING: SC:** McIlwain 15-30-0-177. **UK:** Johnson 11-19-1-135.

**RECEIVING: SC:** Hurst 7-84; Edwards 2-16; Turner 2-13; August 1-29; Dawkins 1-13; Da, Williams 1-12; Googer 1-10. **UK:** Johnson 4-38; Badet 2-39; Timmons 2-30; Richardson 1-19; Conrad 1-8; Ross 1-1.

PUNT RETURNS: SC: Fenton 1-5. UK: Walker 1-8.

KICKOFF RETURNS: SC: Turner 2-38. UK: Snell 1-32.

INTERCEPTION RETURNS: SC: D.J. Smith 1-0. UK: None.

#### **CAROLINA ATHLETICS**

- ♦ South Carolina is the only Division I athletics program this decade (2010-18) to have at least one Top-4 national finish (championships and/or polls) each in football, men's and women's basketball, baseball and women's soccer. No school has had Top 4 national finishes in four of the five, and six schools have had three of the five (Florida State, North Carolina, Notre Dame, Ohio State, Oklahoma and Stanford).
- ◆ South Carolina won the Palmetto Series for the third-straight year against Clemson, claiming the crown in 2017-18 by a 9-5 count. The Certified SC Grown Palmetto Series is sponsored by the South Carolina Department of Agriculture (SCDA) and is a year-long competition between the two schools in which points are awarded for the winners of head-to-head meetings in each sport. Points were also awarded for highest team GPA and for a food drive during the fall aimed at tackling hunger in their communities.
- ♦ Over half of South Carolina's athletic teams (12 of 21) finished the 2017-18 season ranked in the Top 25 either in final national championship or polls.
- ◆ Half of Carolina's women's teams (6-of-12) finished this season ranked in the Top 12 in 2017-18, either in final national championship or polls.
- ◆ More than 70 percent of South Carolina's athletic teams (15-of-21) finished 2017-18 ranked in the Top 50, either in final national championship or polls.
- ◆ 19 of South Carolina's 21 athletic teams have been ranked at one time or another in the Top 25 since the 2016-17 academic year.
- ◆ 16 of South Carolina's 21 athletic teams were ranked at one time or another during the 2017-18 academic year.
- ♦ South Carolina won its 18th regular season SEC Championship in 2017-18. The women's soccer team clinched its second-straight SEC title on October 26, 2017, with a 1-0 win at Florida. Overall, the Gamecocks have won 33 conference championships in their history.
- ◆ South Carolina won its ninth SEC Tournament Championship when the Gamecock women's basketball team won its fourth-straight SEC tournament title in 2018.

- ◆ Senior women's golfer Ainhoa Olarra captured the individual medalist honors at the SEC Championships, held April 18-22, 2018 at the Greystone Country Club in Hoover, Ala.
- ◆ South Carolina is one of two schools (along with Kentucky) to be ranked in the final top-30 in average attendance in seven of the following eight sports (football, men's soccer, women's basketball, women's basketball, women's volleyball, baseball and softball) during the 2017-18 academic year.
- ♦ South Carolina finished 26th in the 2017-18 Learfield Directors' Cup Standings. The Cup honors institutions maintaining a broad-based athletics program. The Gamecocks finished with 771 points, which was the third-highest total in school history. The finish is the fourth-highest in school history 11th (2001-02), 18th (2002-03), 19th (2016-17) and 25th (2000-01).
- ◆ The Gamecocks tied for ninth in women's sports in the 2017-18 Capital One Cup, second in the SEC, behind only Florida.
- ♦ South Carolina had 155 student-athletes make the 2017 SEC Academic Honor Roll, for the Fall and Winter sports. Since the start of the 2015-16 academic year, South Carolina leads all schools with 915 student-athletes making the four SEC Academic Honor Rolls (Fall, Winter, Spring and First-Year). South Carolina has led in each of the last two completed academic years (379 in 2016-17 and 381 in 2015-16).
- ♦ The spring 2018 semester ended with the University of South Carolina student-athletes achieving a school-record departmental GPA of 3.287. This achievement gives the department 23-consecutive semesters in which the student-athletes have combined for a GPA above a 3.0. For the Spring 2018, the department named 69 student-athletes to the President's List, 216 to the Dean's List and 387 to the Athletic Director's Honor Roll.
- ◆ A total of 220 Gamecock student-athletes earned their degrees during the last 12 months (three graduation ceremonies) 104 following the 2017 spring semester. 24 following the 2017 fall semester, and 92 student-athletes graduated either this spring or summer.

- ◆ During the 2017-18 academic year, three Gamecock squads earned national team recognition for its academics women's cross country (USTFCCCA All-Academic Team), men's swimming (CSCAA Scholar All-America Team) and women's swimming (CSCAA Scholar All-America Team)
- ◆ Eight student-athletes also earned conference, regional and national individual academic honors in 2017-18 − Mackenzie Boesel, Softball (3rd-team Google Cloud Academic All-America), Megan Overberg, Equestrian (SEC Equestrian Scholar-Athlete of the Year), Mikayla Shields, Volleyball (CoSIDA Academic All-District), Anna Conklin, Women's Soccer (CoSIDA Academic All-District), Mikayla Krzeczowski, Women's Soccer (CoSIDA Academic All-District), Lindsey Lane, Women's Soccer (United Soccer Coaches Scholar All-South Region), Chris Wallander Ianev, Men's Soccer (United Soccer Coaches Scholar All-South Region) and William Pyle, Men's Soccer (Conference USA All-Academic Team).

#### GAMECOCK ATHLETICS MISSION STATEMENT

Gamecock Athletics develops our studentathletes intellectually, athletically, socially, and culturally to relentlessly compete for championships and high levels of achievement at the University and throughout life in harmony with our University's mission and vision.

## GAMECOCK ATHLETICS VISION STATEMENT

We serve as a source of pride and inspiration to our University, our state, our nation and the world by relentlessly competing for championships with integrity, character, and passion.

#### GAMECOCK ATHLETICS CORE VALUES

**Integrity**: We expect and consistently demonstrate the highest standards of honesty, sportsmanship and character.

**Respect:** We hold each other mutually accountable for upholding our values. We honor all people while celebrating each individual's culture, beliefs and ideas.

Positive Student-Athlete Experience: We provide an environment that supports each student-athlete's well-being and success by encouraging personal, academic, and athletic development while at USC and beyond.

**Pursuit of Excellence:** We passionately and relentlessly pursue the achievement of excellence throughout every aspect of our lives.

**Stewardship**: We are trustworthy stewards of the reputation of the University, our resources, our relationships, and the experiences of our stakeholders and will demonstrate stewardship through service to our community.





No. Name	-	Hometown (High/Last School)	No. Name	•	Hometown (High/Last School)
35 Trey Adkins		Simpsonville, S.C. (Hillcrest)	29 J.T. Ibe		Mansfield, Texas (Mansfield/Rice)
*		Ellenwood, Ga. (Cedar Grove)	51 Maxwell Iyama		Murfreesboro, Tenn. (Siegel)
85 Michael Almond		North Augusta, S.C. (Westminster)	41 Caleb Jenerette	TE 6-2 221 FR-RS	
45 Ben Asbury	LS 6-0 199 SR-1L	Atlanta, Ga. (Holy Innocents' Episcopal/	19 Brad Johnson		Pendleton, S.C. (Pendleton)
<i>(-</i> • • • •		Berry College)	61 Cameron Johnson		Bennettsville, S.C. (Marlboro County)
40 Jacob August	TE 6-6 252 SR-3L	Columbia, S.C. (Cardinal Newman/	92 Tyreek Johnson		Sumter, S.C. (Lakewood)
	OX ( ( 01 / 0D 0X	Fork Union)	53 Ernest Jones		Waycross, Ga. (Ware County)
78 Zack Bailey		Summerville, S.C. (Summerville)	7 Dakereon Joyner		North Charleston, S.C. (Fort Dorchester)
23 Korey Banks		Tyrone, Ga. (Sandy Creek)	32 Caleb Kinlaw	KB 5-10 198 SK-1L	Goose Creek, S.C. (Goose Creek/
96 Josh Belk		Richburg, S.C. (Lewisville/Clemson)	2 J Vinl	DI 6.6 205 ID 11	Pearl River C.C.) Charleston, S.C. (Goose Creek/Jones C.C.)
<ul><li>19 Jake Bentley</li><li>91 Shameik Blackshear</li></ul>	-	Opelika, Ala. (Opelika) Bluffton, S.C. (Bluffton)	3 Javon Kinlaw 42 Rosendo Louis Jr.		Deerfield Beach, Fla. (Deerfield Beach)
33 Zay Brown	-	Athens, Ga. (Clarke Central)	70 Hank Manos		Chapin, S.C. (Chapin)
6 T.J. Brunson		Columbia, S.C. (Richland Northeast)	84 Kyle Markway		St. Louis, Mo. (St. John Vianney)
39 Eddie Buckhouse	· · · · · · · · · · · · · · · · · · ·	Florence, S.C. (Trinity-Byrnes Collegiate)	48 Sean McGonigal		Myrtle Beach, S.C. (Myrtle Beach)
68 Wyatt Campbell		Elgin, S.C. (Lugoff-Elgin)	22 Steven Montac		Covington, Ga. (Newton/Coffeyville C.C.)
63 Blake Camper		Virginia Beach, Va. (Frank W. Cox)	24 Israel Mukuamu		Bossier City, La. (Parkway)
73 Summie Carlay		Laurens, S.C. (Laurens)	9 Keisean Nixon		Compton, Calif. (Salesian/Az. Western)
33 Slade Carroll		Lexington, S.C. (Lexington)	57 Jazuun Outlaw		Dillon, S.C. (Dillon)
75 Jordon Carty		Lauderdale Lakes, Fla. (South Broward)	55 Christian Pellage	`	Brooksville, Fla. (Nature Coast Tech)
17 Javon Charleston		Gurnee, Ill. (Warren)	32 Kevin Pickens	•	Anderson, S.C. (T.L. Hanna)
20 Joseph Charlton	P 6-5 188 JR-1L	Columbia, S.C. (A.C. Flora)	87 Kiel Pollard		Moultrie, Ga. (Colquitt County)
31 Jamel Cook	-	Miami, Fla. (Miami Central/	66 Will Putnam	=	Harrisburg, N.C. (Hickory Ridge)
•		Southern California)	46 Patrick Reedy	TE 6-7 240 FR-HS	Columbia, S.C. (Cardinal Newman)
3 K.C. Crosby	TE 6-1 229 SR-3L	Bamberg, S.C. (Bamberg-Ehrhardt)	88 Will Register	TE 6-4 251 FR-RS	Chapin, S.C. (Chapin)
74 Dennis Daley	OL 6-6 324 SR-1L	Columbia, S.C. (Ridge View/	76 Jordan Rhodes	OL 6-4 325 FR-RS	Fairburn, Ga. (Creekside)
		Georgia Military)	10 R.J. Roderick	DB 6-0 207 FR-HS	Summerville, S.C. (Cane Bay)
8 Randrecous Davis	WR 5-10 189 SO-1L	Atlanta, Ga. (Mays)	82 Bailey Rogers	WR 5-9 167 JR-TR	Piedmont, S.C. (Wren/Furman)
83 Chavis Dawkins	WR 6-2 220 JR-2L	Duncan, S.C. (Byrnes)	81 Darius Rush	WR 6-2 184 FR-HS	Kingstree, S.C. (C.E. Murray)
59 Alex DeLoach	LB 6-3 209 FR-RS	Summerville, S.C. (Ashley Ridge)	1 Deebo Samuel	WR 6-0 210 SR-3L	Inman, S.C. (Chapman)
34 Mon Denson	RB 5-10 212 JR-1L	LaGrange, Ga. (LaGrange)	90 Rick Sandidge	DL 6-5 285 FR-HS	Concord, N.C. (Concord)
26 Jaylin Dickerson	DB 6-1 191 FR-RS	Southern Pines, N.C. (Pinecrest)	12 Michael Scarnecchia	QB 6-3 216 SR-1L	Fleming Island, Fla. (Fleming Island)
4 Darius Douglas	QB 6-0 199 FR-RS	Moncks Corner, S.C. (Berkeley)	40 Jason Senn	DB 5-8 186 SR-SQ	Beaufort, S.C. (Beaufort)
71 Eric Douglas	OL 6-4 298 FR-RS	Charlotte, N.C. (Mallard Creek)	95 Kobe Smith	DL 6-2 295 JR-2L	Lawrenceville, Ga. (Archer)
5 Rico Dowdle	RB 6-0 215 JR-2L	Asheville, N.C. (A.C. Reynolds)	49 Matthew Smith	LS 6-0 209 FR-RS	Roswell, Ga. (Roswell)
61 Javion Duncan		Simpsonville, S.C. (Woodmont/Citadel)	18 OrTre Smith	WR 6-4 222 SO-1L	Mount Pleasant, S.C. (Wando)
		Raleigh, N.C. (Leesville Road)	13 Shi Smith		Union, S.C. (Union County)
89 Bryan Edwards		Conway, S.C. (Conway)	30 Damani Staley		Columbia, S.C. (Ridge View)
99 Jabari Ellis	DL 6-3 280 JR-JC	Vance, S.C. (Lake Marion/	72 Donell Stanley		Floydale, S.C. (Latta)
		Georgia Military)	15 Aaron Sterling		Atlanta, Ga. (Tucker)
52 Kingsley Enagbare		Atlanta, Ga. (Hapeville Charter)	86 Chad Terrell		Bogue Chitto, Miss. (North Paulding)
60 Chandler Farrell		Summerville, S.C. (Summerville)	28 Joe Thomas		Hoschton, Ga. (Mill Creek)
<ul><li>35 Daniel Fennell</li><li>16 Rashad Fenton</li></ul>		Loganville, Ga. (Grayson)	5 Keir Thomas		Miami, Fla. (Miami Central)
		Miami, Fla. (Miami Carol City)	11 Eldridge Thompson	LD 6-1 229 SR-1L	Houston, Texas (White Station/
14 Deshaun Fenwick 47 Jaylan Foster		Bradenton, Fla. (Braden River) Duncan, S.C. (Byrnes/Gardner-Webb)	48 Will Tommie	PK 5 10 167 IP TP	Coffeyville C.C.) Greenwood, S.C. (Emerald/Tusculum)
50 Griffin Gentry		Birmingham, Ala. (Homewood)	25 A.J. Turner	=	Clifton, Va. (Centreville)
93 Jesus Gibbs		5 Dumfries, Va. (Potomac)	10 Jay Urich	·-	Greenville, S.C. (Wren)
36 Jonathan Gipson		6 Hoschton, Ga. (Mill Creek)	31 Lavonte Valentine	RB 6-0 190 FR-HS	
11 Corbett Glick		Columbia, S.C. (Hammond School)	31 Lavonce valentine	10 00 170 110 110	(Melbourne Central Catholic)
17 Danny Gordon	-	Worthington, Ohio (Worthington/	6 Josh Vann	WR 5-10 185 FR-HS	
	Ç	Miami (Ohio))	46 Noah Vincent		Buford, S.C. (Buford)
44 Sherrod Greene	LB 6-1 228 SO-1L	Rocky Mount, N.C. (Rocky Mount)	94 M.J. Webb		Rutledge, Ga. (Morgan County)
54 Jovaughn Gwyn		Charlotte, N.C. (Harding University)	43 Parker White		Mount Pleasant, S.C. (Wando)
47 Cole Hanna		Norcross, Ga. (Norcross)	21 Jamyest Williams		Dacula, Ga. (Grayson)
16 Bailey Hart		Mount Pleasant, S.C. (Wando)	27 Ty'Son Williams		Sumter, S.C. (Crestwood/N. Carolina)
1 Nick Harvey		Lancaster, Texas (Richmond Travis/	51 Donovan Wirt		Raeford, N.C. (Hoke County/
•		Texas A&M)			UNC-Pembroke)
15 Evan Hinson	TE 6-4 230 SO-1L	Deltona, Fla. (Deltona)	8 D.J. Wonnum	DL 6-5 258 JR-2L	Stone Mountain, Ga. (Stephenson)
39 Dawson Hoffman	DB 5-11 197 FR-HS	Spartanburg, S.C. (Dorman)	79 Dylan Wonnum	OL 6-5 310 FR-HS	Tucker, Ga. (Tucker)
7 Jaycee Horn	DB 6-1 195 FR-HS	S Alpharetta, Ga. (Alpharetta)	42 Alexander Woznick		Greenville, S.C. (Eastside)
50 Sadarius Hutcherson	OL 6-4 310 SO-1L	Huntingdon, Tenn. (Huntingdon)	77 Malik Young	OL 6-3 287 SR-2L	Pelzer, S.C. (Woodmont)

## NUMERICAL ROSTER

							_
No. Na	me	Pos.	Ht.	Wt.	YrExp	Hometown (High/Last School)	
1 Dec	ebo Samuel	WR	6-0	210	SR-3L	Inman, S.C. (Chapman)	
1 Nic	k Harvey	DB	5-10	190	SR-TR	Lancaster, Texas (Richmond Travis/	
						Texas A&M)	
3 K.C	C. Crosby	TE	6-1	229	SR-3L	Bamberg, S.C. (Bamberg-Ehrhardt)	
3 Javo	on Kinlaw	DL	6-6	305	JR-1L	Charleston, S.C. (Goose Creek/Jones C.C.)	
4 Bry	son Allen-Williams	LB	6-1	230	SR-3L	Ellenwood, Ga. (Cedar Grove)	
	rius Douglas					Moncks Corner, S.C. (Berkeley)	
5 Ric	o Dowdle	RB	6-0	215	JR-2L	Asheville, N.C. (A.C. Reynolds)	
5 Kei	r Thomas	DL	6-2	276	JR-2L	Miami, Fla. (Miami Central)	
6 T.J.	Brunson					Columbia, S.C. (Richland Northeast)	
6 Josh						Tucker, Ga. (Tucker)	
	kereon Joyner					North Charleston, S.C. (Fort Dorchester)	
-	cee Horn					Alpharetta, Ga. (Alpharetta)	
-	. Wonnum				-	Stone Mountain, Ga. (Stephenson)	
	ndrecous Davis					Atlanta, Ga. (Mays)	
	sean Nixon					Compton, Calif. (Salesian/Az. Western)	
10 Jay		~				Greenville, S.C. (Wren)	
	. Roderick					Summerville, S.C. (Cane Bay)	
11 Eld	ridge Thompson	LB	0-1	229	SK-IL	Houston, Texas (White Station/	
11 C	short Cliel-	OP	6 1	202	ED TIE	Coffeyville C.C.)	
	bett Glick					Columbia, S.C. (Hammond School)	
12 Mic 13 Shi	chael Scarnecchia					Fleming Island, Fla. (Fleming Island)  Union S.C. (Union County)	
	shaun Fenwick					Union, S.C. (Union County) Bradenton, Fla. (Braden River)	
	n Hinson					Deltona, Fla. (Deltona)	
	on Sterling					Atlanta, Ga. (Tucker)	
	had Fenton					Miami, Fla. (Miami Carol City)	
	ley Hart					Mount Pleasant, S.C. (Wando)	
	on Charleston				-	Gurnee, Ill. (Warren)	
-	nny Gordon					Worthington, Ohio (Worthington/	
	,					Miami (Ohio))	
18 Or	Tre Smith	WR	6-4	222	SO-1L	Mount Pleasant, S.C. (Wando)	
19 Jako	e Bentley	QB	6-4	224	JR-2L	Opelika, Ala. (Opelika)	
19 Bra	d Johnson	DL	6-2	250	SO-1L	Pendleton, S.C. (Pendleton)	
20 Jose	eph Charlton	P	6-5	188	JR-1L	Columbia, S.C. (A.C. Flora)	
21 Jam	yest Williams	DB	5-8	182	SO-1L	Dacula, Ga. (Grayson)	
22 Stev	ven Montac	DB	5-10	186	SR-2L	Covington, Ga. (Newton/Coffeyville C.C.)	
23 Kor	ey Banks	DB	5-11	191	SO-1L	Tyrone, Ga. (Sandy Creek)	
24 Isra	el Mukuamu	DB	6-4	200	FR-HS	Bossier City, La. (Parkway)	
25 A.J.	Turner	RB	5-10	195	JR-2L	Clifton, Va. (Centreville)	
26 Jayl	in Dickerson					Southern Pines, N.C. (Pinecrest)	
27 Ty's	Son Williams	RB	6-0	219	JR-1L	Sumter, S.C. (Crestwood/N. Carolina)	
28 Joe	Thomas	WR	5-9	183	FR-HS	Hoschton, Ga. (Mill Creek)	
29 J.T.						Mansfield, Texas (Mansfield/Rice)	
	mani Staley					Columbia, S.C. (Ridge View)	
31 Jam	iel Cook	DB	6-4	186	SO-TR	Miami, Fla. (Miami Central/	
						Southern California)	
31 Lav	onte Valentine	RB	6-0	190	FR-HS	Melbourne, Fla.	
22	1 72: 1	D-		10-	OD ST	(Melbourne Central Catholic)	
32 Cal	eb Kinlaw	RB	5-10	198	SR-1L	Goose Creek, S.C. (Goose Creek/	
	· D: 1	F	<u> </u>		ID 110	Pearl River C.C.)	
	rin Pickens				-	Anderson, S.C. (T.L. Hanna)	
33 Zay						Athens, Ga. (Clarke Central)	
	le Carroll					Lexington, S.C. (Lexington)	
	n Denson				-	LaGrange, Ga. (LaGrange)	
-	niel Fennell					Loganville, Ga. (Grayson)	
	y Adkins athan Cincon					Simpsonville, S.C. (Hillcrest)	
-	athan Gipson wson Hoffman					Hoschton, Ga. (Mill Creek)	
	lie Buckhouse					Spartanburg, S.C. (Dorman) Florence, S.C. (Trinity-Byrnes Collegiate)	
						Columbia, S.C. (Cardinal Newman/	
40 Jaco	ob August	1 E	0-0	2)2	SK-3L	Fork Union)	
						· Om Omon)	
							_

	lacksquare				RICAL RUSIER
No. Name	Pos.	Ht.	Wt.	YrExp	Hometown (High/Last School)
40 Jason Senn	DB	5-8	186	SR-SQ	Beaufort, S.C. (Beaufort)
41 Caleb Jenerette				-	Aynor, S.C. (Aynor)
42 Rosendo Louis Jr.					Deerfield Beach, Fla. (Deerfield Beach)
42 Alexander Woznick					Greenville, S.C. (Eastside)
43 Parker White					
<u> </u>					Mount Pleasant, S.C. (Wando)
44 Sherrod Greene					Rocky Mount, N.C. (Rocky Mount)
45 Ben Asbury	LS	6-0	199	SK-IL	Atlanta, Ga. (Holy Innocents' Episcopal/
					Berry College)
_ ·					Raleigh, N.C. (Leesville Road)
46 Patrick Reedy	TE	6-7	240	FR-HS	Columbia, S.C. (Cardinal Newman)
46 Noah Vincent	LB	6-0	209	FR-HS	Buford, S.C. (Buford)
47 Jaylan Foster	DB	5-10	184	SO-SQ	Duncan, S.C. (Byrnes/Gardner-Webb)
47 Cole Hanna	PK	5-7	170	FR-HS	Norcross, Ga. (Norcross)
48 Sean McGonigal	LB	6-1	221	FR-RS	Myrtle Beach, S.C. (Myrtle Beach)
48 Will Tommie	PK	5-10	167	JR-TR	Greenwood, S.C. (Emerald/Tusculum)
49 Matthew Smith	LS	6-0	209	FR-RS	Roswell, Ga. (Roswell)
50 Sadarius Hutcherson	OL	6-4	310	SO-1L	Huntingdon, Tenn. (Huntingdon)
50 Griffin Gentry	DL	6-1	270	SO-SQ	Birmingham, Ala. (Homewood)
51 Maxwell Iyama					Murfreesboro, Tenn. (Siegel)
51 Donovan Wirt					Raeford, N.C. (Hoke County/
					UNC-Pembroke)
52 Kingsley Enagbare	Dī	6.6	285	ER. LIC	Atlanta, Ga. (Hapeville Charter)
					•
53 Ernest Jones					Waycross, Ga. (Ware County)
54 Jovaughn Gwyn					Charlotte, N.C. (Harding University)
55 Christian Pellage				-	Brooksville, Fla. (Nature Coast Tech)
57 Jazuun Outlaw					Dillon, S.C. (Dillon)
59 Alex DeLoach	LB	6-3	209	FR-RS	Summerville, S.C. (Ashley Ridge)
60 Chandler Farrell	OL	6-3	290	SO-1L	Summerville, S.C. (Summerville)
61 Javion Duncan	DL	5-11	273	SR-1L	Simpsonville, S.C. (Woodmont/Citadel)
61 Cameron Johnson	OL	6-6	289	SO-SQ	Bennettsville, S.C. (Marlboro County)
63 Blake Camper	OL	6-8	309	SR-3L	Virginia Beach, Va. (Frank W. Cox)
66 Will Putnam	OL	6-5	297	SO-SQ	Harrisburg, N.C. (Hickory Ridge)
68 Wyatt Campbell	OL	6-6	305	FR-HS	Elgin, S.C. (Lugoff-Elgin)
70 Hank Manos	OL	6-4	289	FR-HS	Chapin, S.C. (Chapin)
71 Eric Douglas	OL	6-4	298	FR-RS	Charlotte, N.C. (Mallard Creek)
72 Donell Stanley	OL	6-3	315	JR-2L	Floydale, S.C. (Latta)
73 Summie Carlay				-	Laurens, S.C. (Laurens)
74 Dennis Daley					Columbia, S.C. (Ridge View/
7 1 Bennis Baicy	OL	0 0	321	OIC IL	Georgia Military)
75 Jordon Carty	OI	6.7	315	ED DC	Lauderdale Lakes, Fla. (South Broward)
75 Jordon Carty					Fairburn, Ga. (Creekside)
76 Jordan Rhodes					
77 Malik Young					Pelzer, S.C. (Woodmont)
78 Zack Bailey					Summerville, S.C. (Summerville)
79 Dylan Wonnum					Tucker, Ga. (Tucker)
81 Darius Rush					Kingstree, S.C. (C.E. Murray)
82 Bailey Rogers	WR	5-9	167	JR-TR	Piedmont, S.C. (Wren/Furman)
83 Chavis Dawkins	WR	6-2	220	JR-2L	Duncan, S.C. (Byrnes)
84 Kyle Markway	TE	6-4	242	JR-1L	St. Louis, Mo. (St. John Vianney)
85 Michael Almond	K/P	6-3	225	JR-2L	North Augusta, S.C. (Westminster)
86 Chad Terrell	WR	6-3	219	SO-1L	Bogue Chitto, Miss. (North Paulding)
87 Kiel Pollard	TE	6-1	235	JR-2L	Moultrie, Ga. (Colquitt County)
88 Will Register				-	Chapin, S.C. (Chapin)
89 Bryan Edwards					Conway, S.C. (Conway)
90 Rick Sandidge					Concord, N.C. (Concord)
91 Shameik Blackshear					Bluffton, S.C. (Bluffton)
					Sumter, S.C. (Lakewood)
1					
93 Jesus Gibbs					Dumfries, Va. (Potomac)
94 M.J. Webb					Rutledge, Ga. (Morgan County)
95 Kobe Smith				-	Lawrenceville, Ga. (Archer)
96 Josh Belk					Richburg, S.C. (Lewisville/Clemson)
99 Jabari Ellis	DL	6-3	280	JR-JC	Vance, S.C. (Lake Marion/
1					Georgia Military)

## South Carolina Depth Chart (Updated at the end of preseason fall camp)

	Offense
WR	1 Deebo Samuel 6-0 210 SR-3L Inman, S.C. 6 Josh Vann 5-10 185 FR-HS Tucker, Ga.
WR	13 Shi Smith 5-10 187 SO-1L Union, S.C. 8 Randrecous Davis 5-10 189 SO-1L Atlanta, Ga.
WR	89 Bryan Edwards 6-3 220 JR-2L Conway, S.C. 18 OrTre Smith 6-4 222 SO-1L Mt. Pleasant, S.C.
LT	74 Dennis Daley 6-6 324 SR-1L Columbia, S.C. 77 Malik Young 6-3 287 SR-2L Pelzer, S.C.
$\overline{LG}$	78 Zack Bailey 6-6 314 SR-3L Summerville, S.C. 54 Jovaughn Gwyn 6-2 296 FR-HS Charlotte, N.C.
OC	72 Donell Stanley 6-3 315 JR-2L Floydale, S.C. 60 Chandler Farrell 6-3 290 SO-1L Summerville, S.C.
RG	50 Sadarius Hutcherson 6-4 310 SO-1L Huntingdon, Tenn. 76 Jordan Rhodes 6-4 325 FR-RS Fairburn, Ga.
RT	63 Blake Camper 6-8 309 SR-3L Virginia Beach, Va. 79 Dylan Wonnum 6-5 310 FR-HS Tucker, Ga.
TE	3 K.C. Crosby 6-1 229 SR-3L Bamberg, S.C. 87 Kiel Pollard 6-1 235 JR-2L Moultrie, Ga.
TE	40 Jacob August 6-6 252 SR-3L Columbia, S.C. 84 Kyle Markway 6-4 242 JR-1L St. Louis, Mo.
QB	19 Jake Bentley 6-4 224 JR-2L Opelika, Ala. 12 Michael Scarnecchia 6-3 216 SR-1L Fleming Island, Fla
RB	5 Rico Dowdle       6-0 215 JR-2L Asheville, N.C.         OR 27 Ty'Son Williams       6-0 219 JR-1L Sumter, S.C.         OR 25 A.J. Turner       5-10 195 JR-2L Clifton, Va.         OR 34 Mon Denson       5-10 212 JR-1L LaGrange, Ga.

		De	fen	ise		
DE		Aaron Sterling Shameik Blackshear				Atlanta, Ga. Bluffton, S.C.
DT		Javon Kinlaw Kobe Smith			-	Charleston, S.C. Lawrenceville, Ga.
DT	_	Keir Thomas Kingsley Enagbare				Miami, Fla. Atlanta, Ga.
BUCK OR	35	D.J. Wonnum Daniel Fennell Brad Johnson	6-2	246	JR-2L	Stone Mountain, Ga. Loganville, Ga. Pendleton, S.C.
SLB		Bryson Allen-Williams Daniel Fennell				Ellenwood, Ga. Loganville, Ga.
MLB		T.J. Brunson Rosendo Louis Jr.				Columbia, S.C. Deerfield Beach, Fla.
WLB		Sherrod Greene Eldridge Thompson				Rocky Mount, N.C. Houston, Texas
СВ		Keisean Nixon Jaycee Horn	5-10 6-1			Compton, Calif. Alpharetta, Ga.
S		Steven Montac Jamyest Williams				Covington, Ga. Dacula, Ga.
<i>S</i>		J.T. Ibe Nick Harvey				Mansfield, Texas Lancaster, Texas
СВ		Rashad Fenton Israel Mukuamu	-			Miami, Fla. Bossier City, La.
N		Jaycee Horn Jamyest Williams	6-1 5-8			Alpharetta, Ga. Dacula, Ga.

				Spec
PK	43 Parker White 42 Alexander Woznick	-		Mt Pleasant, S.C. Greenville, S.C.
KO	43 Parker White 42 Alexander Woznick	-		Mt Pleasant, S.C. Greenville, S.C.
P	20 Joseph Charlton 85 Michael Almond		-	Columbia, S.C. N. Augusta, S.C.
LS	<ul><li>45 Ben Asbury</li><li>49 Matthew Smith</li></ul>			Atlanta, Ga. Roswell, Ga.

eci	ialists		
	KOR	1 Deebo Samuel 25 A.J. Turner	6-0 210 SR-3L Inman, S.C. 5-10 195 JR-2L Clifton, Va.
	PR	89 Bryan Edwards 1 Nick Harvey	6-3 220 JR-2L Conway, S.C. 5-10 190 SR-TR Lancaster, Texas
_	$\overline{H}$	17 Danny Gordon 85 Michael Almond	6-0 211 SR-1L Worthington, Ohio 6-3 225 JR-2L N. Augusta, S.C.



# MUSCHAMP

Head Coach Third Year at South Carolina



#### MUSCHAMP

Full Name: William Larry Muschamp

Born: August 3, 1971 Hometown: Rome, Ga.

Wife: Carol

Children: Jackson and Whit

College: Georgia (1994)

Auburn (1996)

#### **COACHING EXPERIENCE**

2016-18 South Carolina Head Coach
 2015 Auburn Defensive Coord.
 2011-14 Florida Head Coach

2008-10 Texas DC/Linebackers

2006-07 Auburn DC/Defensive Backs 2005 Miami (NFL) AHC/Defense

2001-04 LSU DC/Linebackers

2000 Valdosta State DC/DBs

1999 Eastern Kentucky Def. Backs1998 West Georgia Def. Backs

1995-96 Auburn Graduate Assistant

#### **BOWL EXPERIENCE**

Outback
Birmingham
Sugar
Gator
BCS National Championship
Fiesta
Chick-fil-A
Cotton
Capital One
Sugar/National Championship
Cotton
Sugar
Independence
Outback
Citrus
Independence

Will Muschamp is in his third season directing the Gamecocks' football fortunes in 2018. Muschamp was introduced as the University of South Carolina's 34th head football coach on December 7, 2015.

In his first season in Columbia, Muschamp guided the Gamecocks to a 6-7 mark and a spot in the Birmingham Bowl. The Gamecocks doubled their win total from the previous season while increasing their SEC wins from one to three. The Gamecocks started as many true freshman (7) as any school in the country, and were the only Division I school to have true freshmen lead the team in both passing (Jake Bentley) and rushing (Rico Dowdle). Seventy-six of the Gamecocks' 113-man Birmingham Bowl roster (67.3 percent) were either freshmen or sophomores in Muschamp's first campaign.

His second season brought more success, as the team won nine games for just the seventh time in school history, was the only Power 5 school to have a multiple win total increase in each of the last two seasons, finished second in the SEC East and earned a second-straight bowl appearance. The season culminated with an Outback Bowl victory over Michigan on New Year's Day.

Regarded as an outstanding defensive mind, Muschamp is a 23-year coaching veteran, including 15 years in the Southeastern Conference. In six seasons as a head coach, all in the SEC, Muschamp owns a 43-32 record, a .573 winning percentage. With a 15-11 mark at South Carolina, he matched Joe Morrison and Steve Spurrier for the most wins in their first two seasons at the helm. His previous head coaching experience came at the University of Florida where he posted a 28-21 record from 2011-14. He led the Gators to three bowl games in his four seasons in



Gainesville and was recognized as the SEC Coach of the Year in 2012 after guiding Florida to an 11-2 record and a Top-10 finish.

As an assistant coach, the Rome, Ga., native has worked in two national championship games (2003 and 2009), winning with LSU in 2003, and coached in a pair of BCS bowl games following the 2008 and 2012 seasons. He has coached in and won three conference championship games, twice in the SEC and once in the Big 12. He was a finalist for the 2007 Broyles Award, presented to the nation's top assistant coach.

Prior to his arrival in Columbia, Muschamp most recently served as the defensive coordinator at Auburn University in 2015, his third stint as an SEC defensive coordinator. He also held that title with Auburn from 2006-07 and at LSU from 2002-04. In his six seasons as an SEC defensive coordinator, Muschamp's units ranked among the nation's Top-10 in total defense and in scoring defense five times.

Muschamp's first full-time coaching experience in the SEC came at LSU. He was the Tigers' linebacker coach for one season before being elevated to defensive coordinator from 2002-04. His 2003 defense helped the Tigers to the national championship by leading the nation both in scoring defense (11.0 ppg) and total defense (252.0 ypg), while finishing second nationally in pass efficiency defense (89.8) and third in rushing defense (67.0 ypg).

Prior to taking the reins at Florida, Muschamp served as the defensive coordinator at Texas from 2008-10. Under his guidance, the Longhorn defense ranked No. 1 in the nation with 119 sacks and ranked in the Top-10 nationally allowing 2.9 yards per rushing attempt (third), 96.7 rushing yards per game (fourth) and 297.4 yards per

game (seventh), all Big 12 bests during that span. In 2009, Texas played in the BCS National Championship game. Under Muschamp's tutelage, Brian Orakpo won the 2008 Rotary Lombardi, Bronko Nagurski and Ted Hendricks awards. In the 2009 and 2010 NFL Drafts, Muschamp had a combined eight players drafted, seven in the first four rounds, including first-rounders Brian Orakpo and Earl Thomas.

In four of his nine seasons as an FBS defensive coordinator, his teams have allowed less than 100 rushing yards per game and twice led the nation in rushing defense. His 2003 LSU defense led the country by allowing 67 yards per game on the ground, the best mark by an SEC team in the 2000s, while Texas gave up just 73.1 yards on the ground in 2009 to pace the nation.

A 1994 Georgia graduate, Muschamp moved immediately into coaching, working as a GA at Auburn from 1995-96, while earning his master's degree. He served as a secondary coach at West Georgia (1998) and Eastern Kentucky (1999) before moving into his first defensive coordinator position at Valdosta State for the 2000 season, where he helped the Blazers to a 10-2 record and the Gulf South title.

Muschamp also logged a stint in the NFL, working as the Miami Dolphins Assistant Head Coach for Defense in 2005 under Nick Saban.

During his playing career at Georgia, Muschamp earned his way from walk-on to scholarship player by the spring of his redshirt freshman season and eventually was named co-captain as a senior. A safety on the gridiron, he earned a spot on the SEC Academic Honor Roll in 1993.

Born August 3, 1971, Muschamp and his wife, the former Carol Davis, have two sons, Jackson and Whit.



Muschamp Head Coach Year-by-Year						
		Overall	Conference	Conference		
Year	School	Record	Record	Finish	Bowl	
2011	Florida	7-6	3-5	3rd in East	Taxslayer Gator	
2012	Florida	11-2	7-1	T1st in East	Sugar	
2013	Florida	4-8	3-5	5th in East	-	
2014	Florida	6-5	4-4	3rd in East	-	
2016	South Carolina	6-7	3-5	5th in East	Birmingham	
2017	South Carolina	9-4	5-3	2nd in East	Outback	
2018	South Carolina	2-1	1-1			
	Florida	28-21	17-15			
	South Carolina	a 17-12	9-9			
	Overall	45-33	26-24			

#### **Muschamp vs. Opponents** Alabama ...... 0-2 Arkansas......2-0 Auburn......0-1 Bowling Green ..... 1-0 Chattanooga......0-0 Clemson.......0-2 Coastal Carolina......1-0 East Carolina.....1-0 Eastern Kentucky ......1-0 Eastern Michigan ..... 1-0 Florida Atlantic ...... 1-0 Florida.....1-1 Florida State......1-3 Furman ...... 1-0 Georgia ..... 1-6 Georgia Southern ..... 0-1 Jacksonville State......1-0 Kentucky.......4-2 Louisiana.....1-0 LSU ...... 1-3

Louisiana Tech	1-0
Louisville	0-1
Massachusetts	1-0
Miami (Fla.)	0-1
Michigan	1-0
Mississippi State	
Missouri	
NC State	1-0
Ohio State	1-0
South Carolina	1-3
Tennessee	6-0
Texas A&M	
Toledo	
UAB	1-0
USF	
Vanderbilt	
Western Carolina	1-0
Wofford	1-0
TOTALS	

#### 

Mississippi State	0-1
Missouri	3-2
South Carolina	1-3
Tennessee	6-0
Texas A&M	1-2
Vanderbilt	6-1
TOTALS	26-24

Muschamp in Bowl Games (10-6)						
Year	Team	Position	Bowl	Opponent Result		
1991	Georgia	Safety	Independence	Arkansas W, 24-15		
1993	Geogia	Safety	Citrus	Ohio State W, 21-14		
1996	Auburn	Grad. Asst.	Outback	Penn State L, 14-43		
1996	Auburn	Grad. Asst.	Independence	Army W, 32-29		
2002	LSU	Linebackers	Sugar	Illinois W, 47-34		
2003	LSU	Def. Coord.	Cotton	Texas L, 30-35		
2004	LSU	Def. Coord.	Sugar/Nat'l Champ.	Oklahoma W, 21-14		
2005	LSU	Def. Coord.	Capital One	Iowa L, 25-30		
2007	Auburn	Def. Coord.	Cotton	Nebraska W, 17-14		
2007	Auburn	Def. Coord.	Chick-fil-A	Clemson W, 23-20		
2009	Texas	Def. Coord.	Fiesta	Ohio State W, 24-21		
2010	Texas	Def. Coord.	National Championship	Alabama L, 21-37		
2012	Florida	Head Coach	Gator	Ohio State W, 24-17		
2013	Florida	Head Coach	Sugar	Louisville L, 23-33		
2016	S. Carolina	Head Coach	Birmingham	USF (ot) L, 39-46		
2018	S. Carolina	Head Coach	Outback	Michigan W, 26-19		

NFL	Drafted Players	Coached by	Will	Musch	amp
School	Player	Position	Year	Rd. Pick	Team
LSU	Bradie James	Linebacker	2003		Cowboys
LSU	Norman Lejeune	Defensive Back	2003		Eagles
LSU LSU	Marquise Hill Chad Lavalais	Defensive End Defensive Tackle	2004 2004		Patriots Falcons
LSU	Marcus Spears	Defensive End	2005		Cowboys
LSU	Corey Webster	Cornerback	2005	2 43	Giants
LSU LSU	Travis Daniels Claude Wroten	Defensive Back Defensive Tackle	2005		Dolphins Rams
LSU	Kyle Williams	Defensive Tackle	2006		Bills
LSU	Melvin Oliver	Defensive End	2006		49ers
Auburn	Will Herring	Linebacker	2007	5 161	Seahawks
Auburn Auburn	David Irons Ouentin Groves	Cornerback Defensive End	2007	6 194	Falcons Jaguars
Auburn	Patrick Lee	Cornerback	2008		Packers
Auburn	Pat Sims	Defensive Tackle	2008		Bengals
Auburn	Jonathan Wilhite	Cornerback	2008		Patriots
Auburn Auburn	Sen'Derrick Marks Jerraud Powers	Defensive Tackle Cornerback	2009 2009		Titans Colts
Auburn	Walter McFadden	Cornerback	2010		Raiders
Auburn	Nick Fairley	Defensive Tackle	2011	1 13	Lions
Auburn	Zach Clayton	Defensive Tackle	2011	7 212	Titans
Texas Texas	Brian Orakpo Roy Miller	Defensive End Defensive Tackle	2009	1 13	Redskins Buccaneers
Texas	Henry Melton	Defensive End	2009		Bears
Texas	Earl Thomas	Safety	2010		Seahawks
Texas	Sergio Kindle	Defensive End	2010		Ravens
Texas Texas	Lamarr Houston Roddrick Muckelroy	Defensive End Linebacker	2010		Raiders Bengals
Texas	Aaron Williams	Cornerback	2010	2 34	Bills
Texas	Curtis Brown	Cornerback	2011	3 95	Steelers
Texas	Sam Acho	Defensive End	2011	4 103	Cardinals
Texas Florida	Chykie Brown	Cornerback	2011	5 164 4 114	Ravens Seahawks
Texas	Jaye Howard Keenan Robinson	Defensive Tackle Linebacker	2012		Redskins
Florida	Chris Rainey	Running Back	2012	5 159	Steelers
Texas	Emmanuel Acho	Linebacker	2012		Browns
Texas	Kheeston Randall	Defensive Tackle	2012		Dolphins
Texas Florida	Kenny Vaccaro Sharrif Floyd	Safety Defensive Tackle	2013	1 15 1 23	Saints Vikings
Florida	Matt Elam	Safety	2013	1 32	Ravens
Florida	Jonathan Bostic	Linebacker	2013	2 50	Bears
Florida	Jordan Reed	Tight End	2013	3 85 4 103	Redskins
Texas Florida	Alex Okafor Jelani Jenkins	Defensive End Linebacker	2013		Cardinals Dolphins
Florida	Mike Gillislee	Running Back	2013	5 164	Dolphins
Florida	Caleb Sturgis	Kicker	2013	5 166	Dolphins
Florida Florida	Josh Evans	Safety Defending Tradals	2013		Jaguars
Florida	Dominique Easley Jaylen Watkins	Defensive Tackle Cornerback	2014	/	Patriots Eagles
Florida	Ronald Powell	Linebacker	2014		Saints
Florida	John Halapio	Offensive Guard	2014		Patriots
Florida	Dante Fowler Jr.	Linebacker Offensive Taskla	2015	1 3	Jaguars
Florida Florida	D.J. Humphries Chaz Green	Offensive Tackle Offensive Tackle	2015 2015	1 24 3 91	Cardinals Cowboys
Florida	Matt Jones	Running Back	2015	3 95	Redskins
Florida	Max Garcia	Center	2015		Broncos
Florida Florida	Neiron Ball Andre Dubose	Linebacker Wide Receiver	2015	5 161 7 221	Raiders
Florida	Trent Brown	Offensive Tackle	2015	7 244	Raiders 49ers
Florida	Vernon Hargreaves III	Cornerback	2016		Buccaneers
Florida	Keanu Neal	Safety	2016		Falcons
Florida	Jonathan Bullard	Defensive End	2016		Bears
Florida Florida	Antonio Morrison Demarcus Robinson	Linebacker Wide Receiver	2016 2016		Colts Chiefs
Auburn	Blake Countess	Cornerback	2016		Eagles
Florida	Kelvin Taylor	Running Back	2016		49ers
Florida Florida	Alex McCalister	Linebacker	2016 2017	7 240	Eagles Lions
Florida	Jarrad Davis Quincy Wilson	Linebacker Cornerback	2017	2 46	Colts
Florida	Teez Tabor	Cornerback	2017	2 53	Lions
Florida	Marcus Maye	Safety	2017	2 39	Jets
Florida	Alex Anzalone	Linebacker	2017	3 76	Saints
Auburn Auburn	Montravius Adams Carl Lawson	Defensive Tackle Outside Linebacker	2017	3 93 4 116	Packers Bengals
Florida	David Sharpe	Offensive Tackle	2017	4 129	Raiders
Florida	Caleb Brantley	Defensive Tackle	2017	6 185	Browns
Auburn	Rudy Ford	Safety	2017	6 208	Cardinals
Florida Auburn	Joey Ivie Joshua Holsey	Defensive Tackle Defensive Back	2017 2017	7 228 7 235	Cowboys Redskins
	Hayden Hurst	Tight End	2017		Ravens
Florida	Taven Bryan	Defensive Tackle	2018	1 29	Jaguars
Florida	Duke Dawson	Cornerback	2018		Patriots
Auburn	Carlton Davis	Cornerback	2018		Buccaneers
Florida Florida	Johnny Townsend Marcell Harris	Punter Safety	2018		Raiders 49ers
		/			

		<b>Most Points Scored</b>	
1.	49	vs Coastal Carolina	00/01/19
2.	48	vs Arkansas	
3.	44	vs Western Carolina	
<i>3</i> . 4.	39	vs USF (Birmingham)	
5.	37	at Vanderbilt	
		Fewest Points Allowed	d
1.	9	at Tennessee	10/14/17
2.	10	at Vanderbilt	09/01/16
	10	vs Wofford	11/18/17
4.	13	at Missouri	09/09/17
5.	14	at Vanderbilt	09/22/18
		Most First Dawns	
		Most First Downs	
1.	32	vs Coastal Carolina	
2.	28	vs Western Carolina	11/19/16
	28	at Vanderbilt	
4.	27	vs USF (Birmingham)	12/29/16
5.	26	vs Vanderbilt	10/28/17
	Fev	west First Downs Allov	wed
1.	12	vs Florida	
2.	14	at Vanderbilt	
۷.	14	vs Wofford	
4.	16	vs Tennessee	
1.	16	at Tennessee	
	ı	Most Rushing Attempt	:s
1.	56	vs Western Carolina	11/19/16
2.	49	vs Tennessee	10/29/16
	49	vs Missouri	11/05/16
4.	48	at Vanderbilt	09/22/18
5.	47	vs Florida	11/11/17
	Onn	. Fewest Rushing Atte	mnts
1.		vs Florida	
1. 2.	22		
2. 3.	23 28	vs Vanderbiltvs Louisiana Tech	
3. 4.	28 32	vs Arkansas	
	-		
5.	33	vs East Carolina	
	33 33	vs Michigan (Tampa) at Vanderbilt	
	23		09/22/18
		Most Rushing Yards	
1.	422	vs Western Carolina	11/19/16
2.	273	at Vanderbilt	09/22/18
3.	263	vs Coastal Carolina	09/01/18
4.	220	vs Florida	11/11/17

5. 212 vs Vanderbilt......10/28/17

Fewest Rushing Yards Allowed					
1.	74	vs Michigan (Tampa)	01/01/18		
2.	78	vs Florida			
3.	80	vs Louisiana Tech			
4.	89	vs NC State (Charlotte)			
5.	92	at Vanderbilt			
		Most Passes Attempte	d		
1.	48	vs Georgia	09/08/18		
2.	43	vs USF (Birmingham)			
3.	39	at Mississippi State	09/10/16		
4.	37	vs Kentucky	09/16/17		
5.	36	vs Georgia			
٠.	36	at Georgia			
	ı	Most Passes Complete	d		
1.	32	vs USF (Birmingham)			
2.	31	vs Georgia			
3.	26	vs Georgia			
4.	25	vs Coastal Carolina			
5.	24	vs Kentucky			
	Орро	nents Fewest Pass Att	empts		
1.	9	vs Wofford			
2.	17	vs Georgia	10/09/16		
3.	18	vs Western Carolina			
	18	vs Coastal Carolina	09/01/18		
5.	19	at Kentucky	09/24/16		
	19	at Tennessee	10/14/17		
	19	vs Georgia	09/08/18		
0	ppone	ents Fewest Passes Co	mpleted		
1.	5	vs Georgia	10/09/16		
	5	vs Wofford			
3.	7	vs Western Carolina			
4.	8	at Vanderbilt	09/01/16		
5.	11	at Kentucky	09/24/16		
	11	at Tennessee	10/14/17		
		Most Passing Yards			
1.	390	vs USF (Birmingham)	12/29/16		
2.	304	vs Kentucky			
3.	295	vs Louisiana Tech			
4.	294	vs Coastal Carolina	09/01/18		
5.	288	vs Georgia	10/09/16		
	Oppo	nents Fewest Passing	Yards		
1.	29	vs Georgia	10/09/16		
2.	72	vs Wofford	11/18/17		
3.	73	at Vanderbilt	09/01/16		
4.	112	vs Coastal Carolina			
5.	131	vs Western Carolina	11/19/16		

	ı	Nost Yards Total Offense
1.	588	vs Western Carolina11/19/16
2.	557	vs Coastal Carolina
3.	534	at Vanderbilt
4.	481	vs. USF (Birmingham)12/29/16
5.	469	vs Florida11/11/17
	nnone	nts Fewest Yards Total Offense
	-	
1.	227	vs Wofford
2.	238	vs Coastal Carolina
3.	242	at Vanderbilt
4.	253	at Tennessee
5.	277	vs Michigan (Tampa)01/01/18
E	Best P	unting Average (Min. 3 Punts)
1.	52.7	vs Clemson
2.	49.4	vs Georgia10/09/16
3.	49.1	at Mississippi State09/10/16
4.	48.0	vs Vanderbilt10/28/17
5.	46.7	vs NC State (Charlotte)09/02/17
	N	lost Time of Possession
1.	37:36	at Missouri09/09/17
2.	36:10	vs Missouri
3.	36:09	vs Western Carolina
4.	35:54	vs Tennessee
5.	35:41	vs Florida
		jest Scoring Drive: By Yards
1.	98	vs Missouri
	98	vs Western Carolina11/19/16
3.	97	vs Louisiana Tech
_	95	at Tennessee
5.	90	vs Georgia10/09/16
	Long	gest Scoring Drive: By Time
1.	9:12	at Tennessee 10/14/17
2.	7:10	vs Wofford11/18/17
3.	6:28	at Tennessee 10/14/17
4.	6:06	at Missouri09/09/17
	6:06	at Louisiana Tech09/23/17
	Long	gest Scoring Drive: By Plays
1.	16	vs Louisiana Tech
	16	at Tennessee
3.	14	vs NC State (Charlotte)09/02/17
٥.	14	vs Coastal Carolina
	14	vs Georgia
		0





## **SIDELINES**



**Bobby Bentley** *Running Backs*Third Year



Coleman Hutzler

Special Teams

Coordinator/

Linebackers

Third Year



Travaris Robinson

Defensive

Coordinator/

Defensive Backs

Third Year



Lance Thompson
Assistant Head
Coach - Defense/
Defensive Line
Third Year



**Pat Washington** *Tight Ends*Third Year



Eric Wolford

Offensive Line
Third Year

### PRESS BOX



**Kyle Krantz**Nickels/
SAM Linebackers
Third Year



Bryan McClendon
Offensive
Coordinator/
Wide Receivers
Third Year



**Mike Peterson**Outside Linebackers
Third Year



**Dan Werner** *Quarterbacks*First Year

## 2018 STATISTICS

	SC	OPP	RUSHING	G Att G	ain Loss	Net	Avg	TD Long	Avg/G
SCORING	103	70	Rico Dowdle		238 3		5.6	2 29	
Points Per Game	34.3	23.3	Ty'Son Williams		156 0	-	6.5	2 22	-
Points Off Turnovers	7	14	A.J. Turner	3 12	92 1	91	7.6	0 19	
FIRST DOWNS	79	72	Jake Bentley	3 17	67 13	-	3.2	0 19	
Rushing	29	34	Slade Carroll Deebo Samuel	1 4 3 2	46 0 11 1		11.5 5.0	0 28 0 11	
Passing	45	28	Mon Denson	1 3	4 0		1.3	1 2	
Penalty	5	10	TEAM	3 2	0 6		-3.0	0 0	
RUSHING YARDAGE	590	489	Total	-	614 24		5.6		196.7
Yards gained rushing	614	601	Opponents	3 124	601 112	489	3.9		163.0
Yards lost rushing	24	112							
Rushing Attempts	106	124	PASSING		Cmp-Att-			TD Lng	
Average Per Rush	5.6	3.9	Jake Bentley	3 144.54					
Average Per Game	196.7	163.0	Michael Scarnecchi Deebo Samuel	1 166.60 3 539.20	3-6-0 1-1-0	50.0 100.0			
TDs Rushing	5	4	Total	3 149.29					
PASSING YARDAGE	837	506	Opponents	3 125.20					
Comp-Att-Int	75-111-3	48-77-2	оррожения	<i>5</i> 123,20	10 // /	- 02.0	,,,,	<i>U</i> 12	1000,
Average Per Pass	7.5	6.6	RECEIVING	G No.	Yds	Avg	TD	Long	Avg/G
Average Per Catch	11.2	10.5	Deebo Samuel	3 20	145	7.2	1	15	48.3
Average Per Game	279.0	168.7	Bryan Edwards	3 14	211	15.1	3	44	70.3
TDs Passing	8	3	Shi Smith	3 11	191	17.4	1	52	63.7
TOTAL OFFENSE	1427	995	Rico Dowdle	3 6	67 52	11.2	1	22	22.3
Total Plays	217	201	K.C. Crosby Josh Vann	3 4 3 4	52 39	13.0 9.8	0	18 16	17.3 13.0
Average Per Play	6.6	5.0	Ty'Son Williams	3 4	31	7.8	0	15	10.3
Average Per Game	475.7	331.7	Kiel Pollard	3 4	29	7.2	1	12	9.7
KICK RETURNS: #-Yards	6-141	5-116	OrTre Smith	2 3	25	8.3	0	11	12.5
<b>PUNT RETURNS: #-Yards</b>	2-8	1-9	Randrecous Davis	3 2	23	11.5	1	27	7.7
INT RETURNS: #-Yards	2-16	3-63	Bailey Hart	1 1	13	13.0	0	13	13.0
KICK RETURN AVERAGE	23.5	23.2	Kyle Markway	3 1	7	7.0	0	7	2.3
PUNT RETURN AVERAGE	4.0	9.0	A.J. Turner	3 1	4	4.0	0	4	1.3
INT RETURN AVERAGE	8.0	21.0	Total	3 75 3 48	837 506	11.2 10.5	8	52 42	279.0 168.7
FUMBLES-LOST	5-2	5-2	Opponents	3 40	300	10.5	3	42	100./
PENALTIES-Yards	20-193	12-104	PUNT RETURN	IS No.	Yds	Avg	ſD	Long	
Average Per Game	64.3	34.7	Bryan Edwards	2	8	4.0	0	5	
PUNTS-Yards	9-375	13-584	Total	2	8	4.0	0	5	
Average Per Punt	41.7	44.9	Opponents	1	9	9.0	0	9	
Net punt average	40.7	38.2					-	_	
KICKOFFS-Yards	19-1227	15-931	INTERCEPTION		Yds	_	ΓD	Long	
Average Per Kick	64.6	62.1	Rashad Fenton <b>Total</b>	2 <b>2</b>	16 <b>16</b>	8.0 <b>8.0</b>	0 <b>0</b>	16 <b>16</b>	
Net kick average	40.1	37.7	Opponents	3	63	21.0	0	55	
TIME OF POSSESSION/Game		31:59	Орронена	3	03	21.0	Ū	))	
3RD-DOWN Conversions	16/35	8/33							
3rd-Down Pct	46%	24%							
4TH-DOWN Conversions	3/6	4/6							
4th-Down Pct	50%	67%							
SACKS BY-Yards	7-51	3-13							
MISC YARDS	0	0							
TOUCHDOWNS SCORED FIELD GOALS-ATTEMPTS	13 4-4	8							
ON-SIDE KICKS	0-0	5-5 0-0							
	(12-14) 86%	(8-11) 73%							
RED-ZONE TOUCHDOWNS	, ,	(6-11) 55%							
	13-13) 100%	(7-7) <b>100</b> %							
ATTENDANCE	158266	26078							
Games/Avg Per Game	2/79133	1/26078							
Neutral Site Games	21//133	0/0							
		0,0							
SCORE BY QUARTERS 1st	2nd 3rd 4th	Total							
South Carolina 31	27 24 21								
Opponents 17	20 24 9	70							
			1						



### **2018 STATISTICS**

KICK RETURN	S	No.	Yds	Avg	TD	)	Long		
A.J. Turner		3	62	20.7	(	)	27		
Deebo Samuel		3	79	26.3	(	)	34		
Total		6	141	23.5	(	)	34		
Opponents		5	116	23.2	(	)	27		
FUMBLE RETU	JRNS	No.	Yds	Avg	TD	)	Long		
Aaron Sterling		1	13	13.0	(	)	13		
Total		1	13	13.0	(	)	13		
Opponents		1	7	7.0	) ]	l	7		
				PAT	S				
SCORING	TD	FGs		Rush		Pass	DXP S	Saf !	Points
Parker White	0	4-4	13-13	0-0	0	0-0	0	0	25
Bryan Edwards	3	0-0	0-0	0-0	0	0-0	0	0	18
Rico Dowdle	3	0-0	0-0	0-0	0	0-0	0	0	18
Ty'Son Williams	2	0-0	0-0	0-0	0	0-0	0	0	12
Deebo Samuel	1	0-0	0-0	0-0	0	0-0	0	0	6
Mon Denson	1	0-0	0-0	0-0	0	0-0	0	0	6
Kiel Pollard	1	0-0	0-0	0-0	0	0-0	0	0	6
Shi Smith	1	0-0	0-0	0-0	0	0-0	0	0	6
Randrecous Davi	s 1	0-0	0-0	0-0	0	0-0	0	0	6
Total	13	4-4	13-13	0-0	0	0-0	0	0	103
Opponents	8	5-5	7-7	0-1	0	0-0	0	0	70
FIELD GOALS	M-A	Pct	01-19	20-29	30-39	40-4	9 50+	Lg	Blk
Parker White		100.0	0-0	1-1	3-3	0-0		36	
FG SEQUENCE	<u>.</u>	Sc	outh Ca	rolina		Орр	onents		
Coastal Carolina			-				45),(27	)	
Georgia			(26)	1			),(44)	,	
Vanderbilt		(	33),(35)	,(36)			-		
Numbers in (pare	enthes				was ma	ıde.			
PUNTING	No.	Yds	Avg I	ong '	ГВ 1	FC I	20 50	)+ ]	Blkd
Joseph Charlton	9	375	41.7	54	0	7	3	2	0
Total	9	375	41.7	54	0	7	3	2	0
Opponents	13	584	44.9	62	4	3	1	5	0
KICKOFFS	No.	Yds	Avg	ТВ	OF	Ret	n Ne	et Y	/dLn
Daulson White	1/	1022	(1.5	1.1	(	`			

TOTAL OFFENSE	G	Plays	s ]	Rush	Pass	T	otal	Avg/G
Jake Bentley	3	121	l	54	780		834	278.0
Rico Dowdle	3	42	2	235	0		235	78.3
Ty'Son Williams	3	24	í	156	0		156	52.0
A.J. Turner	3	12	2	91	0		91	30.3
Slade Carroll	1	4	Ĺ	46	0		46	46.0
Michael Scarnecchia	. 1	6	ó	0	44		44	44.0
Deebo Samuel	3	3	3	10	13		23	7.7
Mon Denson	1	3	3	4	0		4	4.0
TEAM	3	2	2	-6	0		-6	-2.0
Total	3	217	7	590	837	1	427	475.7
Opponents	3	201	L	489	506		995	331.7
ALL PURPOSE	G	Rush	Rec	PR	KOR	IR	Tot	Avg/G
Rico Dowdle	3	235	67	0	0	0	302	100.7
Deebo Samuel	3	10	145	0	79	0	234	78.0
Bryan Edwards	3	0	211	8	0	0	219	73.0
Shi Smith	3	0	191	0	0	0	191	63.7
Ty'Son Williams	3	156	31	0	0	0	187	62.3
A.J. Turner	3	91	4	0	62	0	157	52.3
Jake Bentley	3	54	0	0	0	0	54	18.0
K.C. Crosby	3	0	52	0	0	0	52	17.3
Slade Carroll	1	46	0	0	0	0	46	46.0
Josh Vann	3	0	39	0	0	0	39	13.0
Kiel Pollard	3	0	29	0	0	0	29	9.7
OrTre Smith	2	0	25	0	0	0	25	12.5
Randrecous Davis	3	0	23	0	0	0	23	7.7
Rashad Fenton	3	0	0	0	0	16	16	5.3
Bailey Hart	1	0	13	0	0	0	13	13.0
Kyle Markway	3	0	7	0	0	0	7	2.3
Mon Denson	1	4	0	0	0	0	4	4.0
TEAM	3	-6	0	0	0	0	-6	-2.0
Total	3	590	837	8	141	16	1592	<b>530.</b> 7
Opponents	3	489	506	9	116	63	1183	394.3

Parker White

Will Tommie

Total.....

Opponents..... 15

16 1032

19 1227

195

931

3

64.5

65.0

64.6

62.1

11

3

14

9

0

0

0 116 40.1

0 141 37.7

24

27

## 2018 DEFENSIVE STATS

								\					
			-Tackles			-Sacks-	Pa	ss Def		Fumb	les	Blkd	
No. PLAYER	GP	Solo	Ast	Total	TFL/Yds	No-Yards	Int-Yds	BrUp	QBH	Rcv-Yds	FF	Kick	Saf
6 T.J. Brunson	3	13	2	15	1.5-5	0.5-3							
22 Steven Montac	3	7	6	13	0.5-3	0.5-3		3					
3 Javon Kinlaw	3	10	3	13	4.5-24	2.5-20		1	3		2		
7 Jaycee Horn	3	10	2	12	2.0-10	1.0-7		1					
4 Bryson Allen-Williams	3	8	4	12	4.0-11	1.0-7			2				
44 Sherrod Greene	3	6	6	12									
9 Keisean Nixon	3	10	1	11				2					
5 Keir Thomas	3	5	5	10	1.0-4	0.5-3	•	•					
21 Jamyest Williams	3	7	2	9									
29 J.T. Ibe	3	8	1	9									
35 Daniel Fennell	3	5	2	7	1.5-8	1.0-8							
16 Rashad Fenton	3	5	2	7	1.0-1		2-16						
19 Brad Johnson	3	2	4	6	•	•	•	•					
15 Aaron Sterling	3	5	1	6	2.0-3	•				1-13			
91 Shameik Blackshear	3	4	2	6	1.0-1	•							
1 Nick Harvey	2	5		5	•	•	•						
42 Rosendo Louis Jr.	2	4	1	5	•					1-0			
11 Eldridge Thompson	3	2	3	5	•								
10 R.J. Roderick	3	3	1	4	•								
95 Kobe Smith	3	2	1	3	•				2				
52 Kingsley Enagbare	3	2	1	3	•	•							
24 Israel Mukuamu	3	2	1	3		•	•						
8 D.J. Wonnum	1	2	1	3	1.0-3	•	•						
90 Rick Sandidge	3	2		2	1.0-2			•					
30 Damani Staley	3	1	1	2		•			•	•			
87 Kiel Pollard	3	2		2									
94 M.J. Webb	3	1		1									
40 Jacob August	3	1		1		•							
19 Jake Bentley	3	1		1									
25 A.J. Turner	3		1	1		•		•	•	•			
17 Javon Charleston	2	1		1		•	•						
53 Ernest Jones	1		1	1									
96 Josh Belk	2		1	1									
23 Korey Banks	1	1		1	•	•	•	•		•			
Total	3	137	56	193	21-75	7-51	2-16	7	7	2-13	2		
Opponents	3	139	64	203	9-30	3-13	3-63	14	2	2-7	3	•	

## **2018 DEFENSIVE STATS**

TOTAL TACKLES         UA-A         TOT         CCU         UGA         VANDY         UK         MIZZ           T.J. Brunson         13-2         15         6-0         4-1         3-1         3-2
Steven Montac       7-6       13       0-1       4-3       3-2         Javon Kinlaw       10-3       13       4-1       2-1       4-1         Jaycee Horn       10-2       12       2-1       5-0       3-1         Bryson Allen-Williams       8-4       12       4-1       -       4-3         Sherrod Greene       6-6       12       1-0       2-4       3-2         Keisean Nixon       10-1       11       2-0       5-0       3-1         Keir Thomas       5-5       10       1-0       2-3       2-2         Jamyest Williams       7-2       9       2-1       3-0       2-1
Javon Kinlaw       10-3       13       4-1       2-1       4-1         Jaycee Horn       10-2       12       2-1       5-0       3-1         Bryson Allen-Williams       8-4       12       4-1       -       4-3         Sherrod Greene       6-6       12       1-0       2-4       3-2         Keisean Nixon       10-1       11       2-0       5-0       3-1         Keir Thomas       5-5       10       1-0       2-3       2-2         Jamyest Williams       7-2       9       2-1       3-0       2-1
Jaycee Horn       10-2       12       2-1       5-0       3-1         Bryson Allen-Williams       8-4       12       4-1       -       4-3         Sherrod Greene       6-6       12       1-0       2-4       3-2         Keisean Nixon       10-1       11       2-0       5-0       3-1         Keir Thomas       5-5       10       1-0       2-3       2-2         Jamyest Williams       7-2       9       2-1       3-0       2-1
Bryson Allen-Williams         8-4         12         4-1         -         4-3           Sherrod Greene         6-6         12         1-0         2-4         3-2           Keisean Nixon         10-1         11         2-0         5-0         3-1           Keir Thomas         5-5         10         1-0         2-3         2-2           Jamyest Williams         7-2         9         2-1         3-0         2-1
Sherrod Greene     6-6     12     1-0     2-4     3-2       Keisean Nixon     10-1     11     2-0     5-0     3-1       Keir Thomas     5-5     10     1-0     2-3     2-2       Jamyest Williams     7-2     9     2-1     3-0     2-1
Keir Thomas       5-5       10       1-0       2-3       2-2         Jamyest Williams       7-2       9       2-1       3-0       2-1
Jamyest Williams 7-2 9 2-1 3-0 2-1
•
IT The 8-1 9 1-0 4-1 3-0
J.1. 15c
Daniel Fennell 5-2 7 0-1 2-0 3-1
Rashad Fenton 5-2 7 1-0 2-2 2-0
Brad Johnson 2-4 6 0-1 1-2 1-1
Aaron Sterling 5-1 6 1-0 2-1 2-0
Shameik Blackshear 4-2 6 1-0 3-1 0-1
Nick Harvey 5-0 5 3-0 DNP 2-0
Rosendo Louis Jr. 4-1 5 1-1 3-0 DNP
Eldridge Thompson 2-3 5 1-0 0-2 1-1
R.J. Roderick 3-1 4 1-1 2-0 -
Kobe Smith 2-1 3 1-0 1-0 0-1
Kingsley Enagbare 2-1 3 1-1 1-0 -
Israel Mukuamu 2-1 3 - 2-1 -
D.J. Wonnum 2-1 3 2-1 DNP DNP
Rick Sandidge 2-0 2 1-0 1-0 -
Damani Staley 1-1 2 0-1 1-0 -
Kiel Pollard 2-0 2 2-0
M.J. Webb 1-0 1 1-0
Jacob August 1-0 1 1-0
Jake Bentley 1-0 1 1-0
A.J. Turner 0-1 1 0-1
Javon Charleston 1-0 1 DNP 1-0 -
Ernest Jones 0-1 1 0-1 DNP DNP
Josh Belk 0-1 1 0-1 - DNP
Korey Banks 1-0 1 1-0 DNP DNP

#### 2018 STATS/STARTERS

		1st	Rushing	Passing	Total Offense	Punts	Fumbles	Penalties	KO Ret.	Punt Ret.	Int. Ret.	3rd	Time of
Team	Score	Downs	No-Yds-TD	C-A-I-Yds-TD	Play-Yds-TD	No-Avg	No-Lost	No-Yds	No-Yds	No-Yds	No-Yds	Dns	Poss
Coastal	15	20	39-126-0	13-18-0-112-1	57-238-1	4-34.2	1-1	4-36	0-0	0-0	0-0	2-9	29:58
S. Carolina	49	32	38-263-2	25-35-0-294-5	73-557-7	1-46.0	2-0	9-99	5-107	1-3	0-0	5-9	30:02
Georgia	41	30	52-271-3	16-19-1-202-1	71-473-4	341.3	1-0	4-47	0-0	1-9	2-56	4-10	35:43
S. Carolina	17	19	20-54-0	31-48-2-282-2	68-336-2	5-40.8	1-0	3-40	0-0	0-0	1-16	6-14	24:17
S. Carolina	37	28	48-273-3	19-28-1-261-1	76-534-4	3-41.7	2-2	8-54	1-34	1-5	1-0	5-12	29:44
Vanderbilt	14	22	33-92-1	19-40-1-192-1	73-284-2	6-50.0	3-1	4-21	5-116	0-0	1-7	2-14	30:16
S. Carolina													
Kentucky													
Missouri													
S. Carolina													
Texas A&M													
S. Carolina													
Tennessee													
S. Carolina													
S. Carolina													
Ole Miss													
S. Carolina													
Florida													
Chattanooga													
S. Carolina													
S. Carolina													
Clemson													

## 2018 South Carolina Game-by-Game Starters

					South	ı Caroli	na Offen	ise			
POS.	CCU	UGA	VANDY	UK	MIZZOU	TAMU	TENN	OLEMISS	FLORIDA	CHATT	CLEMSON
WR	Samuel	Samuel	Samuel								
WR	S. Smith	S. Smith	S. Smith								
WR	Edwards	Edwards	Edwards								
TE	Crosby	Crosby	Crosby								
LT	Daley	Daley	Daley								
LG	Bailey	Bailey	Bailey								
C	Stanley	Stanley	Stanley								
RG	Hutcherson	Hutcherson	Hutcherson								
RT	Camper	Camper	Camper								
QB	Bentley	Bentley	Bentley								
TB	Dowdle	Dowdle (WR)	Dowdle								
					South	Carolin	a Defens	<b>S</b> A			
DOG	CCU	TICA	****	****							
							TENIN	OLEMICC			
		UGA Samiliana	VANDY	UK	MIZZOU	TAMU	TENN	OLEMISS	FLORIDA	CHATT	CLEMSON
DE	Wonnum	Sterling	Thomas	UK	MIZZOU	TAMU	TENN	OLEMISS	FLORIDA	CHATT	CLEMSON
DE DT	Wonnum J. Kinlaw	Sterling J. Kinlaw	Thomas J. Kinlaw	UK	MIZZOU	TAMU	TENN	OLEMISS	FLORIDA	CHATT	CLEMSON
DE DT DT	Wonnum J. Kinlaw Thomas	Sterling J. Kinlaw Thomas	Thomas J. Kinlaw K. Smith		MIZZOU	TAMU	TENN	OLEMISS	FLORIDA	СНАТТ	CLEMSON
DE DT DT DE	Wonnum J. Kinlaw Thomas	Sterling J. Kinlaw Thomas	Thomas J. Kinlaw K. Smith Allen-William		MIZZOU	TAMU	TENN	OLEMISS	FLORIDA	СНАТТ	CLEMSON
DE DT DT DE LB	Wonnum J. Kinlaw Thomas - Allen-Williams	Sterling J. Kinlaw Thomas - s Allen-Williams	Thomas J. Kinlaw K. Smith Allen-William Fennell		MIZZOU	TAMU	TENN	OLEMISS	FLORIDA	СНАТТ	CLEMSON
DE DT DT DE LB LB	Wonnum J. Kinlaw Thomas - Allen-Williams Brunson	Sterling J. Kinlaw Thomas - Allen-Williams Brunson	Thomas J. Kinlaw K. Smith Allen-William Fennell Brunson		MIZZOU	TAMU	TENN	OLEMISS	FLORIDA	CHATT	CLEMSON
DE DT DE LB LB LB	Wonnum J. Kinlaw Thomas - Allen-Williams Brunson Greene	Sterling J. Kinlaw Thomas - s Allen-Williams Brunson Greene	Thomas J. Kinlaw K. Smith Allen-William Fennell Brunson Greene		MIZZOU	TAMU	TENN	OLEMISS	FLORIDA	CHATT	CLEMSON
DE DT DE LB LB LB CB	Wonnum J. Kinlaw Thomas - Allen-Williams Brunson Greene Nixon	Sterling J. Kinlaw Thomas - s Allen-Williams Brunson Greene Nixon	Thomas J. Kinlaw K. Smith Allen-William Fennell Brunson Greene Nixon		MIZZOU	TAMU	TENN	OLEMISS	FLORIDA	CHATT	CLEMSON
DE DT DT DE LB LB CB S	Wonnum J. Kinlaw Thomas - Allen-Williams Brunson Greene Nixon Montac	Sterling J. Kinlaw Thomas - s Allen-Williams Brunson Greene Nixon Montac	Thomas J. Kinlaw K. Smith Allen-William Fennell Brunson Greene Nixon Montac		MIZZOU	TAMU	TENN	OLEMISS	FLORIDA	CHATT	CLEMSON
DE DT DE LB LB CB S S	Wonnum J. Kinlaw Thomas - Allen-Williams Brunson Greene Nixon Montac Ibe	Sterling J. Kinlaw Thomas - Allen-Williams Brunson Greene Nixon Montac Ibe	Thomas J. Kinlaw K. Smith Allen-William Fennell Brunson Greene Nixon Montac Ibe		MIZZOU	TAMU	TENN	OLEMISS	FLORIDA	CHATT	CLEMSON
DE DT DE LB LB CB S S CB	Wonnum J. Kinlaw Thomas - Allen-Williams Brunson Greene Nixon Montac	Sterling J. Kinlaw Thomas - s Allen-Williams Brunson Greene Nixon Montac	Thomas J. Kinlaw K. Smith Allen-William Fennell Brunson Greene Nixon Montac		MIZZOU	TAMU	TENN	OLEMISS	FLORIDA	CHATT	CLEMSON

							<u> </u>		/			
PLAYER	TOT	CCU	UGA	VANDY	UK	MIZZOU	TAMU	TENN	OLEMISS	FLORIDA	CHATT	CLEMSON
Rico Dowdle	42-235/2	15-105/1	7-18/0	20-112/1								
Ty'Son William	s 24-156/2	11-82/1	6-26/0	7-48/1								
A.J. Turner	12-91/0	2-24/0	1-3/0	9-64/0								
Jake Bentley	17-54/0	41/0	4-10/0	9-45/0								
Slade Carroll	4-46/0	4-46/0	DNP	DNP								
Deebo Samuel	2-10/0	1-11/0	11/0	-								
Mon Denson	3-4/1	DNP	DNP	3-4/1								
TEAM	26/0	14/0	12/0	-								

## **Individual Passing (Cmp-Att-Int-Yds-TD)**

	BENTLEY	SCARNECCHIA	SAMUEL
Coastal	22-29-0-250-4	3-6-0-44-1	0-0-0-0-0
Georgia	30-47-2-269-1	DNP	1-1-0-13-1
Vanderbilt	19-28-1-261-1	DNP	0-0-0-0-0
Kentucky			
Missouri			
Texas A&M			
Tennessee			

Ole Miss Florida

Chattanooga Clemson

## Individual Receiving (Rec-Yds/TD)

PLAYER	TOT	CCU	UGA	VANDY	UK	MIZZOU	TAMU	TENN	OLEMISS	FLORIDA	CHATT	CLEMSON
Bryan Edwards	14-211/3	4-53/1	7-111/2	3-47/0								
Shi Smith	11-191/1	4-61/0	2-11/0	5-119/1								
Deebo Samuel	20-145/1	7-56/1	6-33/0	7-56/0								
Rico Dowdle	6-67/1	1-22/1	4-36/0	1-9/0								
K.C. Crosby	4-52/0	1-14/0	2-25/0	1-13/0								
Josh Vann	4-39/0	2-10/0	2-29/0	-								
Ty'Son Williams	4-31/0	1-15/0	2-11/0	1-5/0								
Kiel Pollard	4-29/1	2-12/1	1-5/0	1-12/0								
OrTre Smith	3-25/0	1-11/0	2-14/0	DNP								
Randrecous Day	ris 2-23/1	1-27/1	14/0	-								
Bailey Hart	1-13/0	1-13/0	DNP	DNP								
Kyle Markway	1-7/0	-	1-7/0	-								
A.J. Turner	1-4/0	-	1-4/0	-								

## **Game-by-Game Leaders**

Opponent	Rushing	Passing	Receiving (No.)	Receiving (Yds.)	Tackles
Coastal	Dowdle 15-105-1	Bentley 22-29-0-250-4	Samuel 7-56-1	S. Smith 4-61-0	Brunson 6-0-6
Georgia	Williams 6-26-0	Bentley 30-47-2-269-1	Edwards 7-111-2	Edwards 7-111-2	Montac 4-3-7
Vanderbilt	Dowdle 20-112/1	Bentley 19-28-1-261-1	Samuel 7-56-0	S. Smith 5-119-1	Allen-Williams 4-3-7
Kentucky					
Missouri					
Texas A&M					
Tennessee					
Ole Miss					
Florida					
Chattanooga					
Clemson					

South	South Carolina						
Coastal Carolina	Qtr	Plays	Yards	TOP	Result		
Dowdle 5-yard run	1	8	80	2:58	TD		
Pollard 8-yard pass from Bentley	1	10	69	4:38	TD		
Edwards 24-yard pass from Bentley	2	14	72	5:58	TD		
Dowdle 22-yard pass from Bentley	2	5	76	0:45	TD		
T. Williams 9-yard run	3	7	64	3:00	TD		
Samuel 8-yard pass from Bentley	3	11	77	3:47	TD		
Davis 27-yard pass from Scarnecchia	4	7	89	3:04	TD		
Georgia		Plays	Yards	ТОР	Result		
Edwards 13-yard pass from Samuel	1	11	75	4:32	TD		
White 26-yard field goal	2	14	71	5:39	FG		
Edwards 44-yard pass from Bentley	4	4	59	1:28	TD		
Vanderbilt	Qtr	Plays	Yards	ТОР	Result		
S. Smith 38-yard pass from Bentley	1	3	75	0:55	TD		
White 33-yard field goal	1	13	59	5:36	FG		
Dowdle 2-yard run	2	4	65	1:18	TD		
White 35-yard field goal	2	7	36	1:10	FG		
White 36-yard field goal	3	10	61	2:40	FG		
Denson 1-yard run	3	2	6	0:30	TD		
T. Williams 1-yard run	4	8	49	3:50	TD		

Oppo	one	ents			
Coastal Carolina	Qtr	Plays	Yards	TOP	Result
Biscardi 39-yard field goal	2	15	53	8:01	FG
Biscardi 45-yard field goal	3	9	47	4:57	FG
Heiligh 8-yard pass from Carpenter	4	7	68	3:43	TD
Biscardi 27-yard field goal	4	10	66	3:51	FG
Georgia	Qtr	Plays	Yards	TOP	Result
Swift 17-yard run	1	4	76	1:15	TD
Blankenship 45-yard field goal	1	6	38	3:24	FG
Blankenship 44-yard field goal	2	5	40	0:48	FG
Hardman 34-yard pass from Fromm	3	6	75	2:05	TD
Holyfield 5-yard run	3	6	75	2:43	TD
Herrion 15-yard run	3	9	86	4:37	TD
Vanderbilt	Qtr	Plays	Yards	ТОР	Result
Vaughn 2-yard run	2	6	23	3:20	TD
Lipscomb 2-yard pass from Shurmur	2	11	75	4:59	TD

## **Running Plays (10+ Yards)**

No.	Yds	Rusher	Opponent	Qtr	Play Result	Drive Result
1.	29	Dowdle	Coastal	1	First Down	TD
2.	17	Turner	Coastal	1	First Down	TD
3.	11	Samuel	Coastal	1	First Down	TD
4.	10	Dowdle	Coastal	3	First Down	TD
5.	10	T. Williams	Coastal	3	First Down	TD
6.	21	T. Williams	Coastal	4	First Down	TD
7.	17	T. Williams	Coastal	4	First Down	TD
8.	28	Carroll	Coastal	4	First Down	Final
9.	11	Bentley	Georgia	4	Third Down	INT
10.	15	Dowdle	Vanderbilt	1	First Down	TD
11.	20	Dowdle	Vanderbilt	1	First Down	FG
12.	11	Dowdle	Vanderbilt	1	First Down	FG
13.	19	Bentley	Vanderbilt	4	First Down	Fumble
14.	19	Turner	Vanderbilt	4	First Down	Fumble
15.	15	Turner	Vanderbilt	4	Fumble	Fumble
16.	10	Williams	Vanderbilt	4	First Down	TD
17.	22	Williams	Vanderbilt	4	First Down	TD

## Passing Plays (20+ Yards)

No.	Yds	Connection	Opponent	Qtr	Play Result	<b>Drive Result</b>
1.	24	Bentley-Edwards	Coastal	2	TD	TD
2.	22	Bentley-Dowdle	Coastal	2	TD	TD
3.	20	Bentley-S. Smith	Coastal	3	First Down	TD
4.	27	Scarnecchia-Davis	Coastal	4	TD	TD
5.	44	Bentley-Edwards	Georgia	4	TD	TD
6.	38	Bentley-S. Smith	Vanderbilt	1	TD	TD
7.	52	Bentley-S. Smith	Vanderbilt	2	First Down	TD
8.	21	Bentley-Edwards	Vanderbilt	3	First Down	Fumble

## **Kick Returns (30+ yards)**

YdsReturnerOpponentQtrDrive Result34SamuelVanderbilt2TD

## **Punt Returns (20+ yards)**

Yds Returner Opponent Qtr Drive Result

## INT/Fumble Returns (20+ yards)

Yds Returner Opponent Qtr Play Drive Result

## **Special Teams/Defensive Scores**

Yds Player Opponent Qtr Play

## **Carolina Team Game Highs**

Rushes	48	at Vanderbilt (Sep 22, 2018)
Yards Rushing	273	at Vanderbilt (Sep 22, 2018)
Yards Per Rush	6.9	vs Coastal Carolina (Sep 01, 2018)
TD Rushes	3	at Vanderbilt (Sep 22, 2018)
Pass attempts	48	vs Georgia (Sep 08, 2018)
Pass completions	31	vs Georgia (Sep 08, 2018)
Yards Passing	294	vs Coastal Carolina (Sep 01, 2018)
Yards Per Pass	9.3	at Vanderbilt (Sep 22, 2018)
TD Passes	5	vs Coastal Carolina (Sep 01, 2018)
Total Plays	76	at Vanderbilt (Sep 22, 2018)
Total Offense	557	vs Coastal Carolina (Sep 01, 2018)
Yards Per Play	7.6	vs Coastal Carolina (Sep 01, 2018)
Points	49	vs Coastal Carolina (Sep 01, 2018)
Sacks By	3	vs Coastal Carolina (Sep 01, 2018)
First Downs	32	vs Coastal Carolina (Sep 01, 2018)
Penalties	9	vs Coastal Carolina (Sep 01, 2018)
Penalty Yards	99	vs Coastal Carolina (Sep 01, 2018)
Turnovers	3	at Vanderbilt (Sep 22, 2018)
Interceptions By	1	vs Georgia (Sep 08, 2018)
		at Vanderbilt (Sep 22, 2018)
Punts	5	vs Georgia (Sep 08, 2018)
Punting Avg	46.0	vs Coastal Carolina (Sep 01, 2018)
Long Punt	54	at Vanderbilt (Sep 22, 2018)
Punts inside 20	2	at Vanderbilt (Sep 22, 2018)
Long Punt Return	5	at Vanderbilt (Sep 22, 2018)

## **Carolina Individual Game Highs**

Carolin	<u>a Ir</u>	idividual Game Highs
Rushes	20	Rico Dowdle at Vanderbilt (Sep 22, 2018)
Yards Rushing	112	Rico Dowdle at Vanderbilt (Sep 22, 2018)
TD Rushes	1	Rico Dowdle vs Coastal Carolina (Sep 01, 2018)
		Ty'Son Williams vs Coastal Carolina (Sep 01, 2018)
		Rico Dowdle at Vanderbilt (Sep 22, 2018)
		Ty'Son Williams at Vanderbilt (Sep 22, 2018)
		Mon Denson at Vanderbilt (Sep 22, 2018)
Long Rush	29	Rico Dowdle vs Coastal Carolina (Sep 01, 2018)
Pass attempts	47	Jake Bentley vs Georgia (Sep 08, 2018)
Pass completions	30	Jake Bentley vs Georgia (Sep 08, 2018)
Yards Passing	269	Jake Bentley vs Georgia (Sep 08, 2018)
TD Passes	4	Jake Bentley vs Coastal Carolina (Sep 01, 2018)
Long Pass	52	Jake Bentley at Vanderbilt (Sep 22, 2018)
Receptions	7	Deebo Samuel vs Coastal Carolina (Sep 01, 2018)
		Bryan Edwards vs Georgia (Sep 08, 2018)
		Deebo Samuel at Vanderbilt (Sep 22, 2018)
Yards Receiving	119	Shi Smith at Vanderbilt (Sep 22, 2018)
TD Receptions	2	Bryan Edwards vs Georgia (Sep 08, 2018)
Long Reception	52	Shi Smith at Vanderbilt (Sep 22, 2018)
Field Goals	3	Parker White at Vanderbilt (Sep 22, 2018)
Long Field Goal	36	Parker White at Vanderbilt (Sep 22, 2018)
Punts	5	Joseph Charlton vs Georgia (Sep 08, 2018)
Punting Avg	46.0	Joseph Charlton vs Coastal Carolina (Sep 01, 2018)
Long Punt	54	Joseph Charlton at Vanderbilt (Sep 22, 2018)
Punts inside 20	2	Joseph Charlton at Vanderbilt (Sep 22, 2018)
Long Punt Return	. 5	Bryan Edwards at Vanderbilt (Sep 22, 2018)
Long Kickoff Retu	ırn 34	Deebo Samuel at Vanderbilt (Sep 22, 2018)
Tackles	7	Steven Montac vs Georgia (Sep 08, 2018)
		Allen-Williams at Vanderbilt (Sep 22, 2018)
Sacks	2.0	Javon Kinlaw at Vanderbilt (Sep 22, 2018)
Tackles For Loss	3.0	Allen-Williams vs Coastal Carolina (Sep 01, 2018)
		Javon Kinlaw at Vanderbilt (Sep 22, 2018)
Interceptions	1	Rashad Fenton vs Georgia (Sep 08, 2018)
		Rashad Fenton at Vanderbilt (Sep 22, 2018)

## **Opponent Team Game Highs**

ı			
	Rushes	52	vs Georgia (Sep 08, 2018)
	Yards Rushing	271	vs Georgia (Sep 08, 2018)
	Yards Per Rush	5.2	vs Georgia (Sep 08, 2018)
	TD Rushes	3	vs Georgia (Sep 08, 2018)
	Pass attempts	40	at Vanderbilt (Sep 22, 2018)
	Pass completions	19	at Vanderbilt (Sep 22, 2018)
	Yards Passing	202	vs Georgia (Sep 08, 2018)
	Yards Per Pass	10.6	vs Georgia (Sep 08, 2018)
	TD Passes	1	vs Coastal Carolina (Sep 01, 2018)
			vs Georgia (Sep 08, 2018)
			at Vanderbilt (Sep 22, 2018)
	Total Plays	73	at Vanderbilt (Sep 22, 2018)
	Total Offense	473	vs Georgia (Sep 08, 2018)
	Yards Per Play	6.7	vs Georgia (Sep 08, 2018)
	Points	41	vs Georgia (Sep 08, 2018)
	Sacks By	1	vs Coastal Carolina (Sep 01, 2018)
			vs Georgia (Sep 08, 2018)
			at Vanderbilt (Sep 22, 2018)
	First Downs	30	vs Georgia (Sep 08, 2018)
	Penalties	4	vs Coastal Carolina (Sep 01, 2018)
			vs Georgia (Sep 08, 2018)
			at Vanderbilt (Sep 22, 2018)
	Penalty Yards	47	vs Georgia (Sep 08, 2018)
	Turnovers	2	at Vanderbilt (Sep 22, 2018)
	Interceptions By	2	vs Georgia (Sep 08, 2018)
	Punts	6	at Vanderbilt (Sep 22, 2018)
	Punting Avg	50.0	at Vanderbilt (Sep 22, 2018)
	Long Punt	62	vs Georgia (Sep 08, 2018)
	Punts inside 20	1	vs Georgia (Sep 08, 2018)
	Long Punt Return	9	vs Georgia (Sep 08, 2018)

## **Opponent Individual Game Highs**

Rushes	14	Jamauri Wakefield, at Vanderbilt (Sep 22, 2018)
Yards Rushing	76	Elijah Holyfield, vs Georgia (Sep 08, 2018)
TD Rushes	1	4 players tied
Long Rush	30	Mecole Hardman, vs Georgia (Sep 08, 2018)
Pass attempts	38	Kyle Shurmur, at Vanderbilt (Sep 22, 2018)
Pass completions	18	Kyle Shurmur, at Vanderbilt (Sep 22, 2018)
Yards Passing	194	Jake Fromm, vs Georgia (Sep 08, 2018)
TD Passes	1	3 players tied
Long Pass	42	Jake Fromm, vs Georgia (Sep 08, 2018)
Receptions	9	Kalija Lipscomb, at Vanderbilt (Sep 22, 2018)
Yards Receiving	103	Mecole Hardman, vs Georgia (Sep 08, 2018)
TD Receptions	1	3 players tied
Long Reception	42	Mecole Hardman, vs Georgia (Sep 08, 2018)
Field Goals	3	Massimo Biscardi, vs Coastal Carolina (Sep 01, 2018)
Long Field Goal	45	Massimo Biscardi, vs Coastal Carolina (Sep 01, 2018)
-		Rodrigo Blankenship, vs Georgia (Sep 08, 2018)
Punts	6	Parker Thome, at Vanderbilt (Sep 22, 2018)
Punting Avg	50.0	Parker Thome, at Vanderbilt (Sep 22, 2018)
Long Punt	62	Jake Camarda, vs Georgia (Sep 08, 2018)
Punts inside 20	1	Jake Camarda, vs Georgia (Sep 08, 2018)
Long Punt Return	9	Ahkil Crumpton, vs Georgia (Sep 08, 2018)
Long Kickoff Retu	ırn 27	Jamauri Wakefield, at Vanderbilt (Sep 22, 2018)
Tackles	10	Richard LeCounte, vs Georgia (Sep 08, 2018)
		LaDarius Wiley, at Vanderbilt (Sep 22, 2018)
Sacks	1.0	3 players tied
Tackles For Loss	2.0	D'Andre Walker, vs Georgia (Sep 08, 2018)
Interceptions	1	3 players tied

## The Last Time South Carolina..

SHUT OUT AN OPPONENT: 34-0, vs NC State (8/28/08)

WAS SHUT OUT: 18-0, vs. Georgia (9/9/06)

SCORED ON A SAFETY: vs UCF (9/26/15)

ALLOWED A SAFETY: at Mississippi State (10/15/11)

**FORCED 4+ TURNOVERS:** 5, vs. Michigan (1/1/18)

FORCED 5+ TURNOVERS: 5, vs. Michigan (1/1/18)

FORCED 6+ TURNOVERS: 6, vs. Clemson (11/30/13)

RETURNED A KICKOFF FOR A TD: Deebo Samuel, 97 yards vs. Missouri (9/9/17)

ALLOWED KICK RET. FOR A TD: Detrez Newsome, 93 yards vs. Western Carolina (11/19/16)

ALLOWED 2 KICK RET. FOR TDs: Darrius Sims at Vanderbilt, 91 and 100 yards (9/20/14)

RETURNED A PUNT FOR A TD: Ace Sanders, 63 yards vs. Michigan (1/1/13)

ALLOWED A PUNT RET. FOR A TD: Lito Sheppard, Florida, 57 yards (11/11/00)

RETURNED AN INT FOR A TD: Keisean Nixon, Arkansas, 45 yards (10/7/17)

ALLOWED AN INT FOR A TD: Tajee Fullwood, 47 yards, USF (12/29/16)

RETURNED A FUMBLE FOR A TD: T.J. Brunson, 73 yards, Arkansas (10/7/17)

ALLOWED FUMBLE RET. FOR A TD: Juwan Taylor, Georgia, 0 yards (9/8/18)

HAD A DEFENSIVE PLAYER SCORE TWO TOUCHDOWNS IN A GAME: Melvin Ingram at Georgia, 68-yard fake punt & 5-yard fumble recovery (9/10/11)

SCORED THREE DEFENSIVE **TOUCHDOWNS IN A GAME:** vs. Arkansas (10/7/17)

HAD A PLAYER RUSH, PASS AND RECEIVE A TD IN A GAME: Pharoh Cooper, vs. Tennessee (11/1/14)

RAN A FAKE PUNT FOR A TD:

Melvin Ingram, 68 yards at Georgia (9/10/11)

HAD A PLAYER PASS FOR 300+ YDS: 304, Jake Bentley, vs Kentucky (9/16/17)

HAD A PLAYER PASS FOR 350+ YDS: 390, Jake Bentley, vs USF (12/29/16)

HAD A PLAYER PASS FOR 400+ YDS: | HAD A PLAYER CATCH 5+ TDs:

402, Dylan Thompson, at Auburn (10/25/14)

HAD A PLAYER PASS FOR 450+ YDS: 473, Steve Taneyhill vs. Mississippi State (10/14/95)

HAD A PLAYER COMP. 30+ PASSES: 30, Jake Bentley vs Georgia (9/8/18)

HAD A PLAYER ATT. 40+ PASSES: 43, Jake Bentley vs USF (12/29/16)

HAD A PLAYER ATT. 50+ PASSES: 50, Dylan Thompson, at Auburn (10/25/14)

HAD A PLAYER RUSH FOR 150+ YDS: 226, Rico Dowdle vs. Western Carolina (11/19/16)

HAD A PLAYER RUSH FOR 200+ YDS: 226, Rico Dowdle vs. Western Carolina (11/19/16)

HAD A PLAYER RUSH FOR 250+ YDS: 278, Brandon Bennett vs. East Tennessee State (10/5/91)

HAD TWO PLAYERS RUSH FOR 100+ YARDS:

Mike Davis (111) and David Williams (110) vs. Furman (10/18/14)

HAD A PLAYER WITH 150+ YARDS RECEIVING:

190, Deebo Samuel, vs USF (12/29/16)

HAD A PLAYER WITH 200+ YARDS RECEIVING:

233, Pharoh Cooper, vs. Tennessee (11/1/14)

HAD TWO PLAYERS WITH 100 YARDS RECEIVING:

Pharoh Cooper (191) and Jerell Adams (105), vs Citadel (11/21/15)

HAD TWO PLAYERS WITH 10+ **RECEPTIONS:** 

Bruce Ellington (10) and Mike Davis (10), at Missouri (10/26/13)

HAD A PLAYER WITH 500+ YARDS **TOTAL OFFENSE:** 

512, Steve Taneyhill vs. Mississippi State (10/14/95)

HAD A PLAYER RUSH AND PASS FOR 100 YARDS EACH:

Lorenzo Nuñez, vs. UCF, 123 rush, 184 pass (09/26/15)

HAD A PLAYER SCORE 4+ TDs: 5, Sidney Rice vs. FAU (9/23/06)

HAD A PLAYER PASS FOR 4 TDs: 4, Jake Bentley vs. Coastal Carolina (9/1/18)

HAD A PLAYER PASS FOR 5 TDs: 5, Dylan Thompson, at Auburn (10/25/14)

HAD A PLAYER RUSH FOR 3 TDs: 3, Mike Davis at Kentucky (10/4/14)

**HAD A PLAYER CATCH 3+ TDs:** 3, Alshon Jeffery vs. Kentucky (10/10/09)

HAD A PLAYER CATCH 4+ TDs: 5, Sidney Rice vs. Fla. Atlantic (9/23/06)

5, Sidney Rice vs. Fla. Atlantic (9/23/06)

HAD A PLAYER ACCOUNT FOR 4+ TDs: 4, 233, Pharoh Cooper, vs. Tennessee

(11/1/14)

HAD A PLAYER KICK 4 FGs: 4, Elliott Fry vs. Vanderbilt (10/17/15)

HAD A PLAYER KICK 5+ FGs: 5, Spencer Lanning at Georgia (9/12/09)

HAD A PLAYER WITH 2 INTs:

2, T.J. Holloman vs. UCF (9/26/15)

HAD A PLAYER WITH 3 INTs: 3, Patrick Hinton vs. NC State (10/29/88)

BLOCKED A FIELD GOAL ATT.: Javon Kinlaw at Missouri (9/9/17)

RETURNED A BLOCKED FIELD GOAL ATTEMPT FOR A TD:

Captain Munnerlyn at Kentucky, 81 yards, (10/11/08)

BLOCKED A PAT:

D.J. Wonnum vs. Vanderbilt (10/28/17)

RETURNED AN EXTRA POINT FOR A DEFENSIVE PAT:

Victor Hampton at Florida (10/20/12)

BLOCKED A PUNT: Carlton Heard at Florida (11/15/14)

RETURNED A BLOCKED PUNT

FOR A TD: Derek Watson vs Florida, 2 yds, (11/11/00)

BLOCKED A PUNT AND FIELD GOAL IN THE SAME GAME: at Florida (11/15/14)

HAD A PUNT BLOCKED: at Kentucky (9/29/12)

HAD A FIELD GOAL BLOCKED: vs. Michigan (1/1/13)

HAD A PAT BLOCKED: vs. Kentucky (10/8/11)

ALLOWED PAT TO BE RETURNED FOR 2 POINTS:

Denzil Ware, vs. Kentucky (9/12/15)

MISSED A PAT: vs. Kentucky (9/16/17)

FAILED A PAT ATTEMPT: vs. Tennessee (10/14/17)

MADE A 2-PT CONVERSION:

Jake Bentley pass to Hayden Hurst, USF

ATTEMPTED A 2-PT CONVERSION: vs Michigan (1/1/18)

RECOVERED OWN ONSIDE KICK: at Auburn (10/25/14) HAD LESS THAN 50 YDS RUSHING: 43, vs. Georgia (11/4/17)

HAD 300+ YARDS RUSHING: 422, vs. Western Caroilna (11/19/16)

HAD 600+ TOTAL NET YARDS: 625, vs. Tennessee (11/1/14)

HAD A 50+ YARD RUN:

75, A.J. Turner vs. Texas A&M (10/1/16)

HAD A 50+ YARD RECEPTION: 52, Jake Bentley to Shi Smith,

at Vanderbilt (9/22/18)

## The Last an Opponent Had.

LESS THAN 50 YARDS RUSHING: 26, vs UCF (9/26/15)

200+ YARDS RUSHING: 271, vs. Georgia (9/8/18)

300+ YARDS RUSHING:

326, vs. Georgia (10/9/16) LESS THAN 100 YARDS PASSING:

72, vs. Wofford (11/18/17) 400+ YARDS PASSING:

415, vs. North Carolina State (9/2/17)

LESS THAN 200 TOTAL NET YARDS: 183, at Florida (10/20/12)

500+ TOTAL NET YARDS: 504, vs. North Carolina State (9/2/17)

600+ TOTAL NET YARDS: 622, at Clemson (11/26/16)

INDIVIDUAL... 350+ YARDS PASSING:

415, Ryan Finley, N.C. State (9/2/17)

400+ YARDS PASSING:

415, Ryan Finley, N.C. State (9/2/17) 150+ YARDS RUSHING:

195, Nick Fitzgerald, Miss. State (9/10/16)

200+ YARDS RUSHING:

246, Mark Ingram, at Alabama (10/17/09) 250+ YARDS RUSHING:

321, Darren McFadden, Arkansas (11/3/07)

300+ YARDS RUSHING:

321, Darren McFadden, Arkansas (11/3/07)

200+ YARDS RECEIVING: 217, Darvin Adams, Auburn (12/4/10)

50+ YARD RUN: 54, Stephen Johnson, Kentucky (9/16/17)

50+ YARD RECEPTION: 61, Bryant to Renfrow, Clemson (11/25/17) **MADE 4+ FIELD GOALS:** 

4, Quinn Nordin, Michigan (1/1/18) **RUSHED FOR 4+ TOUCHDOWNS:** 

4, Chad Jasmin, Clemson (11/21/03)

PASSED FOR 4+ TOUCHDOWNS: 6, DeShaun Watson, Clemson (11/26/16)

TWO PLAYERS WITH... 100+ YARDS RUSHING:

vs Georgia, Sony Michel (133) and Nick Chubb (121), (10/9/16)

100+ YARDS RECEIVING: UCF, Mike Walker (105) & Brandon Marshall (102), (9/1/05)





## South Carolina 49 Coastal Carolina 15



September 1, 2018 Williams-Brice Stadium Columbia, S.C. 75,126



## COLUMBIA, S.C. (AP) —

Jake Bentley threw for four touch-downs, Rico Dowdle scored twice and South Carolina beat Coastal Carolina 49-15 Saturday in a season opener for each team.

The Gamecocks didn't show any sign of their historical pattern of letting smaller opponents hang around. South Carolina scored in the first three minutes, twice in the first 10 and put the game away on its third touchdown with 6:03 to go before halftime.



"I think we were very efficient offensively, obviously, when you're able to stay balanced like that," South Carolina coach Will Muschamp said. "Defensively, we didn't give up anything big, except for some silly penalties we need to get cleaned up."

South Carolina rolled up 557 yards of offense and six different players scored. Receiver Deebo Samuel, recovered from a broken leg that ended his season after just three games last year, made a one-handed grab in the corner of the end zone.

Dowdle broke 100 yards for the fourth time in his career while Ty'Son Williams rushed 11 times for 82 yards. Samuel caught seven balls and Shi Smith led the Gamecocks with 61 yards receiving.

Coastal Carolina was held to 238 yards.

"I think we played hard against what I think is one of the better teams in the country. I think it took us a while to get used to their speed on both sides of the ball," Coastal coach Joe Moglia said. "They were able to control the line of scrimmage, especially when their offense was on the field."

Top South Carolina defensive lineman D.J. Wonnum injured his left ankle in the third quarter and was taken to the locker room. Muschamp said that it was a sprained ankle and from what he knew Saturday, Wonnum will be fine for the next game.

South Carolina defensive back Nick Harvey was ejected for targeting and will miss the first half of the next game.

#### **GAME CHANGER**

South Carolina scored on each of its first three possessions and six of its first seven drives, taking a 42-6 lead after three quarters of play. Rico Dowdle had a pair of touchdowns, one on the ground and one in the air. The Gamecocks had 32 first downs on the day and had 557 yards overall.

#### **KEY STAT**

557 — South Carolina had 263 yards on the ground and 294 in the air in the victory over Coastal Carolina. Rico Dowdle had 105 rushing yards while quarterback Jake Bentley was 22-for-29 for 250 yards and four TDs. The 557 yards were the most by the Gamecocks since amassing 588 yards on Nov. 19, 2016 against Western Carolina.

Coastal	0	3	3	9	15
South Carolina	14	14	14	7	49

ı	SCORING SUMMARY							
	1st	12:02	SC	Dowdle 5-yard run (White kick) (8-80-2:58)	7-0			
	1st	5:02	SC	Pollard 8-yard pass from Bentley (White kick) (10-69-4:38)	14-0			
	2nd	12:01	CCU	Biscardi 39-yard field goal (15-53-8:01)	14-3			
	2nd	6:03	SC	Edwards 24-yard pass from Bentley (14-72-5:58)	21-3			
	2nd	0:14	SC	Dowdle 22-yard pass from Bentley (5-76-0:45)	28-3			
	3rd	10:03	CCU	Biscardi 45-yard field goal (9-47-4:57)	28-6			
	3rd	6:52	SC	T. Williams 9-yard run (White kick) (7-64-3:00)	35-6			
	3rd	3:47	SC	Samuel 8-yard pass from Bentley (White kick) (11-77-3:47)	42-6			
	4th	9:49	CCU	Heiligh 8-yard pass from Carpernter (rush failed) 7-68-3:43)	42-12			
	4th	6:45	SC	Davis 27-yard pass from Scarnecchia (White kick) (7-89-3:04)	49-12			
	4th	2:54	CCU	Biscardi 27-yard field goal (10-66-3:51)	49-15			

TEAM STATISTICS					
	CCU	SC			
First Downs	20	32	_		
Rushing	10	16	_		
Passing	5	15			
Penalty	5	1	_		
Net Yards Rushing	126	263	_		
Rushing Attempts	39	38	_		
Net Yards Passing	112	294	_		
CmpAttInt.	13-18-0	25-35-0			
Total Offense Yards	238	557	_		
Total Offense Plays	57	73	_		
Fumbles: NoLost	1-1	2-0	_		
Penalties: NoYards	4-36	9-99	_		
Punts-Yards	4-160	1-46			
Avg. Yards Per Punt	40.0	46.0			
Punt Returns: NoYards	0-0	1-3	_		
Kickoff Returns: NoYards	0-0	5-107	_		
Interceptions: NoYards	0-0	0-0	_		
Possession Time	29:58	30:02			
Third Down Conversions	2-9	5-9			
Fourth Down Conversions	0-0	2-3	_		
Red Zone Scores-Chances	3-3	4-4	_		
Sacks By: NoYards	1-9	3-19	_		
PAT Kicks	0-0	7-7			
Field Goals	3-3	0-0	_		

#### INDIVIDUAL STATISTICS

**RUSHING: CCU:** Outlow 12-59; Marable 5-29; Hairston 3-22; James 3-9; Anderson 10-8; Williams 2-4; Tyler 1-3; Carpenter 1-(-5); Team 1-(-5). **SC:** Dowdle 15-105; T. Williams 11-82; Carroll 4-46; Turner 2-24; Samuel 1-11; Bentley 4-(-1); Team 1-(-4).

**PASSING: CCU:** Anderson 11-13-0-91; Carpenter 2-5-0. **SC:** Bentley 22-29-0-250; Scarnecchia 3-6-0-44.

**RECEIVING: CCU:** Williams 6-49; Tyler 3-23; Heiligh 2-21; Miller 2-19. **SC:** Samuel 7-56; S. Smith 4-61; Edwards 4-53; Pollard 2-12; Vann 2-10; Davis 1-27; Dowdle 1-22; T. Williams 1-15; Crosby 1-14; Hart 1-13; O. Smith 1-11.

PUNT RETURNS: CCU: None. SC: Edwards 1-3.

KICKOFF RETURNS: CCU: None. SC: Turner 3-62; Samuel 2-45.

INTERCEPTION RETURNS: CCU: None. SC: None.





## #3/3 Georgia 41 #24/24 South Carolina 17



September 1, 2018 Williams-Brice Stadium Columbia, S.C. 83,140



**COLUMBIA, S.C.** (**AP**) — Jake Fromm threw for 194 yards and a touchdown, all three of Georgia's latest running combo scored touchdowns and the third-ranked Bulldogs came away with a 41-17 victory over No. 24 South Carolina on Saturday.

Fromm was 15-of-18 passing, including a 34-yard TD pass to Mecole Hardman. D'Andre Swift, Elijah Holyfield and Brian Herrien looked every bit as effective as NFL runners Nick Chubb and Sony Mi-



chel did a year ago in leading Georgia to the College Football Playoff. Holyfield led the way with 76 yards and a 5-yard score. Swift had a 17-yard TD run, and Herrien piled on with a 15-yard scoring burst in the third quarter as Georgia went up by 31 points. That's when many in the crowd of 83,140 began to file out in disappointment - a familiar ritual against the Bulldogs.

Cornerback Deandre Baker set the tone on defense early with an interception off a tipped ball in the opening minute that led to a quick, if unconventional touchdown. Baker let the ball loose before crossing the goal line, but teammate Juwan Taylor fell on it in the endzone for a touchdown.

From there, Georgia's defense and run game took over. The Bulldogs outrushed South Carolina 271 yards to 54.

When South Carolina had a chance to tie it after Rashad Fenton's interception deep in Georgia territory, the Bulldogs allowed just a yard on the next four plays. They took over on downs after Bentley's fourth-down incompletion.

Georgia rarely let up. South Carolina drove 70 yards to the Bulldogs' 5 in the fourth quarter before safety J.R. Reed's end-zone interception.

South Carolina quarterback Jake Bentley threw for 269 yards with one touchdowns and two interceptions.

#### **GAME CHANGER**

Georgia scored on its final offensive possession of the first half on a 44-yard field goal by Rodrigo Blankenship, giving the Bulldogs a 20-10 halftime lead. Georgia got the ball to start the second half and scored on six plays, capped by a Mecole Hardman 34-yard touchdown reception from Jake Fromm as Georgia scored 21 straight points in the third quarter.

#### **KEY STAT**

54 – The Georgia defense held the Gamecocks to 54 rushing yards on 20 carries in the win. Georgia also held the ball for 35:43 in the game.

Georgia	17	3	21	0	41
South Carolina	7	3	0	7	17

ı				SCORING SOMMAKI	
	1st	14:13	UGA	Taylor 0-yard fumble recovery (Blankenship kick)	0-7
	1st	11:50	UGA	Swift 17-yard run (Blankenship kick) (4-76-1:15)	0-14
	1st	7:18	SC	Edwards 13-yard pass from Samuel (White kick) (11-75-4:32)	7-14
	1st	0:30	UGA	Blankenship 45-yard field goal (6-38-3:24)	7-17
	2nd	5:57	SC	White 26-yard field goal (14-71-5:39)	10-17
	2nd	0:00	UGA	Blankenship 44-yard field goal (5-40-0:48)	10-20
	3rd	12:55	UGA	Hardman 34-yard pass from Fromm (6-75-2:05)	10-27
	3rd	9:12	UGA	Holyfield 5-yard run (Blankenship kick) (6-75-2:43)	10-34
	3rd	3:00	UGA	Herrien 15-yard run (Blankenship kick) (9-86-4:37)	10-41
	4th	9:59	SC	Edwards 44-yard pass from Bentley (White kick) (4-59-1:28)	17-41

TEAM STATISTICS						
	UGA	SC				
First Downs	30	19				
Rushing	15	1				
Passing	12	16				
Penalty	3	2				
Net Yards Rushing	271	54				
Rushing Attempts	52	20				
Net Yards Passing	202	282				
CmpAttInt.	16-19-1	31-48-2				
Total Offense Yards	473	336				
Total Offense Plays	71	68				
Fumbles: NoLost	1-0	1-0				
Penalties: NoYards	4-47	3-40				
Punts-Yards	3-124	5-204				
Avg. Yards Per Punt	41.3	40.8				
Punt Returns: NoYards	1-9	0-0				
Kickoff Returns: NoYards	0-0	0-0				
Interceptions: NoYards	2-56	1-16				
Possession Time	35:43	24:17				
Third Down Conversions	4-10	6-14				
Fourth Down Conversions	1-1	0-2				
Red Zone Scores-Chances	3-4	2-3				
Sacks By: NoYards	1-3	2-14				
PAT Kicks	5-5	2-2				
Field Goals	2-2	1-1				

#### **INDIVIDUAL STATISTICS**

**RUSHING: UGA:** Holyfield 9-76; Swift 12-64; Herrien 7-45; Cook 11-38; Hardman 1-30; Hudson 5-19; Simmons 1-5; Fields 1-3; Team 1-(-4); Fromm 4-(-5). **SC:** Dowdle T. Williams 6-26; Dowdle 7-18; Bentley 4-10; Turner 1-3; Samuel 1-(-1); Team 1-(-2).

**PASSING: UGA:** Fromm 15-18-1-194; Fields 1-1-0-8. **SC:** Bentley 30-47-2-269; Samuel 1-1-0-13.

**RECEIVING: UGA:** Hardman 6-103; Ridley 4-37; Holloman 1-15; Simmons 1-12; Godwin 1-12; Nauta 1-10; Blount 1-8; Swift 1-5. **SC:** Edwaerds 7-111; Samuel 6-33; Dowdle 4-36; Vann 2-29; Crosby 2-25; O. Smith 2-14; S. Smith 2-11; T. Williams 2-11; Markway 1-7; Pollard 1-5; Turner 1-4; Davis 1-(-4).

PUNT RETURNS: UGA: Crumpton 1-9. SC: None.

KICKOFF RETURNS: UGA: None. SC: None.

**INTERCEPTION RETURNS: UGA:** Baker 1-56; Reed 1-0. **SC:** Fenton 1-16



# South Carolina 37 Vanderbilt 14




September 22, 2018 Vanderbilt Stadium Nashville, Tenn. 26,078



#### NASHVILLE, TENN. (AP) —

Jake Bentley threw for 261 yards and a touchdown, and the South Carolina Gamecocks bounced back from their hurricane-forced break, routing Vanderbilt 37-14 Saturday.

South Carolina (2-1, 1-1 Southeastern Conference) had its game against Marshall canceled by Hurricane Florence, leaving the Gamecocks looking for a 12th game this season. The Gamecocks hadn't played since being routed 41-17 by now-No. 2 Georgia on Sept. 8.



They showed no rust as South Carolina won its 10th straight and 17th in the last 19 years against Vanderbilt.

The Gamecocks scored the game's first 10 points and then reeled off 20 straight after Vanderbilt got within 17-14 late in the first half. South Carolina could have had a bigger margin of victory but lost two fumbles inside the Vandy 30 in the fourth quarter after a 39-minute lightning and rain delay.

Rico Dowdle ran for a TD and 112 yards, and Mon Denson and Ty'Son Williams each ran for touchdowns. Parker White kicked three field goals for South Carolina.

Vanderbilt (2-2, 0-1) felt pretty confident coming into its SEC opener after coming up just short in a 22-17 loss at No. 8 Notre Dame last week . The Commodores couldn't match Bentley and the Gamecocks who outgained them 149-32 in the first quarter and finished 534-284 in total offense.

Ke'Shawn Vaughn scored on a 2-yard TD run after an interception. Kyle Shurmur added a 2-yard TD pass for Vanderbilt. The Commodores struggled with snapping the ball and even switched right guard Bruno Reagan over to center late. It didn't help with a bad snap on third down and Vanderbilt trying to chip away at the Gamecocks' lead late.

#### **GAME CHANGER**

South Carolina led Vanderbilt, 20-14, going into halftime. The Gamecock defense forced Vanderbilt into a punt on the Commodores first possession of the second half, then used a 10-play, 61-yard drive to take a nine-point lead after a 36-yard field goal by Parker White. Carolina added a third-quarter touchdown from Mon Denson and a late touchdown by Ty'Son Williams for the final scores of the contest.

#### **KEY STAT**

534 to 284 — The Gamecock offense put up 534 yards of offense, 261 of those in the air from Jake Bentley, and had a 100-yard rusher (Rico Dowdle) and a 100-yard receiver (Shi Smith). Meanwhile, the Gamecock defense held Vandy to 284 yards and a pair of turnovers.

South Carolina	10	10	10	7	37
Vanderbilt	0	14	0	0	14

	SCORING SOMMART	
1st 14:05 SC	S. Smith 38-yard pass from Bentley (White kick) (3-75-0:55)	7-0
1st 5:45 SC	White 33-yard field goal (13-59-5:36)	10-0
2nd 11:40 VU	Vaugn 2-yard run (Guay kick) (6-23-3:20)	10-7
2nd 10:22 SC	Dowdle 2-yard run (White kick) (4-65-1:18)	17-7
2nd 5:23 VU	Lipscomb 2-yard pass from Shurmur (Guay kick) (11-75-4:59)	17-14
2nd 0:00 SC	White 35-yard field goal (7-36-1:10)	20-14
3rd 10:16 SC	White 36-yard field goal (10-61-2:40)	23-14
3rd 4:06 SC	Denson 1-yard run (White kick) (2-6-0:30)	30-14
4th 2:04 SC	T. Williams 1-yard run (White kick) (8-49-3:50)	37-14

TEAM STATISTICS						
	SC	VU				
First Downs	28	22				
Rushing	12	9				
Passing	14	11				
Penalty	2	2				
Net Yards Rushing	273	92				
Rushing Attempts	48	33				
Net Yards Passing	261	192				
CmpAttInt.	19-28-1	19-40-1				
Total Offense Yards	534	284				
Total Offense Plays	76	73				
Fumbles: NoLost	2-2	3-1				
Penalties: NoYards	8-54	4-21				
Punts-Yards	3-125	6-300				
Avg. Yards Per Punt	41,7	42.5				
Punt Returns: NoYards	1-5	0-0				
Kickoff Returns: NoYards	1-34	5-116				
Interceptions: NoYards	1-0	1-7				
Possession Time	29:44	30:16				
Third Down Conversions	5-12	2-14				
Fourth Down Conversions	1-1	3-5				
Red Zone Scores-Chances	6-7	2-4				
Sacks By: NoYards	2-18	1-1				
PAT Kicks	4-4	2-2				
Field Goals	3-3	0-0				

#### **INDIVIDUAL STATISTICS**

**RUSHING: SC:** Dowdle 20-112; Turner 9-64; T. William 7-48; Bentley 9-45; Denson 1-4. **VU:** Wakefield 14-72; Vaughn 9-30; Hasan 2-26; Lipscomb 1-7; Blasingame 3-1; Shurmur 3-(-12); Team 1-(-32).

**PASSING: SC:** Bentley 19-28-1-261. **VU:** Shurmur 18-38-1-180; Hasan 1-2-0-12.

**RECEIVING: SC:** Samuel 7-56; S. Smith 5-119; Edwards 3-47; Crosby 1-13; Pollard 1-12; Dowdle 1-9; T. Williams 1-5. **VU:** Lipscomb 9-72; Pinkney 4-42; Vaughn 2-36; Bolar 2-19; Blasingame 1-17; Johnson 1-6.

PUNT RETURNS: SC: Edwards 1-5. VU: None.

KICKOFF RETURNS: SC: Samuel 1-34. VU: Wakefield 5-116.

INTERCEPTION RETURNS: SC: Fenton 1-0. VU: Odeyingbo 1-7.





## JAKE **BENTLEY**

QB | 6-4 | 224 | JR | 2L

Opelika, Ala. (Opelika)

- 2018 Manning Award Watch List
- 2018 Maxwell Award Watch List
- 2018 Davey O'Brien Award Watch List
- 2018 Johnny Unitas Golden Arm Award Watch List
- 2017-18 SEC Sportsmanship Award
- 2018 Outback Bowl MVP

#### **CAREER VS. KENTUCKY**

 Completed 24-of-36 pass attempts for an SEC career-best 304 yards and two touchdowns in 2017

#### **QUICK HITS**

- Ranks third in the SEC with 260.0 passing yards per game
- $\bullet$  Finished the Vanderbilt game 19-for-28 for 261 yards and a touchdown through the air; also collected 45 rushing yards in the win
- Moved into Carolina's career top-10 in passing yards in the Vandy win
- Completed 30-of-47 passes for 269 yards and a touchdown against Georgia, his second-career 30-completion game
- Went 22-for-29 against Coastal Carolina for 250 yards and a career-best four touchdowns
- $\bullet$  Moved into the Carolina career top-10 in both completions and passing touchdowns with his performance against CCU
- Named a permanent team captain prior to the 2017 season
- Has started 21 consecutive games at quarterback for the Gamecocks
- Ranked 26th on College Football News' 2018 Preseason SEC Top-30 list
- Owns a 14-8 career record as a starter, including a 7-5 mark in SEC games
- $\bullet$  Needs six victories to become the sixth Gamecock in history to win 20 games as starting quarterback
- Named the 2017-18 winner of the SEC Sportsmanship Award for the compassion he showed following the Gamecocks' thrilling win over Tennessee

#### **BENTLEY'S CAREER STATISTICS**

-Passing	z-					
Year	GP/GS	C-A-I	Pct.	Yds	TD	Lg
2016	717	125-190-4	65.8	1,420	9	47
2017	13/13	245-394-12	62.2	2,794	18	68
2018	3/3	71-104-3	68.3	780	6	51
Total	23/23	441-688-19	64.1	4,994	33	68
-Rushin	ıg–					
Year	GP/GS	Rush	Yds	Avg	TD	Long
2016	717	50	-15	-0.3	0	16
2017	13/13	73	85	1.2	6	24
2018	3/3	17	54	3.2	0	19
Total	23/23	140	124	0.9	6	24
-Receivi	ng–					
Year	GP/GS	Rec	Yds	Avg	TD	Long
2016	7/7	1	12	12.0	0	12
2017	13/13	0	0		0	
2018	3/3	0	0		0	
Total	23/23	1	12	12.0	0	12

#### **BENTLEY'S SEASON HIGHS**

Pass Attempts	47 • Georgia, 2018
Pass Completions	30 • Georgia, 2018
Passing Yards	269 • Georgia, 2018
Passing Touchdowns	4 • Coastal Carolina, 2018
Long Pass	51 • Vanderbilt, 2018
Carries	9 • Vanderbilt, 2018
Yards Rushing	45 • Vanderbilt, 2018
Long Rush	19 • Vanderbilt, 2018

#### **BENTLEY'S CAREER HIGHS**

Pass Attempts	47 • Georgia, 2018
Pass Completions	32 • USF, 2016
Passing Yards	390 • USF, 2016
Passing Touchdowns	4 • Coastal Carolina, 2018
Long Pass	68 • Kentucky, 2017
Carries	10 • Tennessee, 2016
	10 • USF, 2016
Rushing Yards	47 • Vanderbilt, 2017
Rushing Touchdowns	2 • Vanderbilt, 2017
_	2 • Florida, 2017
	2 • Wofford, 2017
Long Rush	24 • Louisiana Tech, 2017
Receptions	1 • Western Carolina, 2016
Yards Receiving	12 • Western Carolina, 2016
Long Reception	12 • Western Carolina, 2016

#### **BENTLEY'S 2018 GAME-BY-GAME STATISTICS**

Opp.	GS	Com-Att-Int	Pct.	Yds	TD	Long Ru	ısh-Yds-TD
Coastal	*	22-29-0	75.9	250	4	24	4-(-1)-0
Georgia	*	30-47-2	63.8	269	1	44	4-10-0
at Vanderbilt	*	19-28-1	67.9	261	1	52	9-45-0
at Kentucky							
Missouri							
Texas A&M							
Tennessee							
at Ole Miss							
at Florida							
Chattanooga	l .						
at Clemson							

#### BENTLEY IN THE CAROLINA RECORD BOOKS

394 (2017)

18 (2017)

2,794 (2017)

#### Single-Game

Up Next

4th

7th

11th

## Passing Yards Passing TDs Career

Attempts

Curen			
Category	No.	Rank	Up Next
Completion Pct.	64.1%	2nd	1. Connor Shaw, 65.5% (2010-13)
Attempts	688	8th	7. Connor Shaw, 733 (2010-13)
Completions	441	7th	6. Phil Petty, 454 (1998-01)
Passing Yards	4,994	9th	8. Dylan Thompson, 5,391, (2011-14)
Passing TDs	33	9th	8. Tommy Suggs, 34 (1968-70)





## MICHAEL 12 SCARNECCHIA

QB | 6-3 | 216 | SR | 1L

Fleming Island, Fla. (Fleming Island)

#### • 2015, 2016, 2017 SEC Academic Honor Roll

#### **QUICK HITS**

- Saw the most significant action of his collegiate career against Coastal Carolina, completing 3-of-6 passes for 44 yards, including a 27-yard touchdown pass to Randrecous Davis
- Honored as the Dr. Harris Pastides Outstanding Student-Athlete following the 2017

#### **SCARNECCHIA'S CAREER STATISTICS**

Year	GP/GS	C-A-I	Pct.	Yds	TD	Lg
2015	1/0	1-1-0	100.0	9	0	9
2016			DNP			
2017	2/0	0-0-0		0	0	
2018	1/0	3-6-0	50.0	44	1	27
Total	4/0	4-7-0	57.1	53	1	27

#### **SCARNECCHIA'S SEASON HIGHS**

Pass Attempts	6 • Coastal Carolina, 2018
Pass Completions	3 • Coastal Carolina, 2018
Passing Yards	44 • Coastal Carolina, 2018
Passing Touchdowns	1 • Coastal Carolina, 2018
Long Pass	27 • Coastal Carolina, 2018

#### **SCARNECCHIA'S CAREER HIGHS**

Pass Attempts	6 • Coastal Carolina, 2018
Pass Completions	3 • Coastal Carolina, 2018
Passing Yards	44 • Coastal Carolina, 2018
Passing Touchdowns	1 • Coastal Carolina, 2018
Long Pass	27 • Coastal Carolina, 2018
Rushing Attempts	1 • LSU, 2015

#### **SCARNECCHIA'S 2018 GAME-BY-GAME STATISTICS**

Opp.	GS	Com-Att-Int	Pct.	Yds	TD	Long	Rush-Yds-TD
Coastal	*	3-6-0	50.0	44	1	27	0-0-0
Georgia				DNP			
at Vanderbilt	:			DNP			
at Kentucky							
Missouri							
Texas A&M							
Tennessee							
at Ole Miss							
at Florida							
Chattanooga	ı						
at Clemson							



# MON DENSON

RB | 5-10 | 212 | JR | 1L

LaGrange, Ga. (LaGrange)

#### • 2016, 2017 SEC Academic Honor Roll

#### **QUICK HITS**

- Made his season debut vs. Vandy, rushing three times for four yards and a touchdown
- Did not play against Coastal Carolina or Georgia with a hamstring injury
- Did not see game action in his first two seasons before carrying the ball 41 times for 152 yards and two touchdowns (both vs. Florida) in 2017
- Missed spring drills due to a knee injury

#### **DENSON'S CAREER STATISTICS**

-Rushin	ng-						
Year	GP/GS	Rush	Yds	Avg	TD	Long	
2017	13/0	41	152	3.7	2	24	
2018	1/0	3	4	1.3	1	2	_
Total	14/0	44	156	3.5	3	24	
-Receive	ing–						
Year	GP/GS	Rec	Yds	Avg	TD	Long	
2017	13/0	1	4	4.0	0	4	
2018	1/0	0	0		0		_
Total							

#### **DENSON'S SEASON HIGHS**

Carries	3 • Vanderbilt, 2018
Yards Rushing	4 • Vanderbilt, 2018
Long Rush	2 • Vanderbilt, 2018
Rushing Touchdowns	1 • Vanderbilt, 2018

#### **DENSON'S CAREER HIGHS**

Carries	13 • Florida, 2017
Yards Rushing	61 • Florida, 2017
Long Rush	24 • Florida, 2017
Rushing Touchdowns	2 • Florida, 2017
Receptions	1 • Wofford, 2017
Receiving Yards	4 • Wofford, 2017
Long Reception	4 • Wofford, 2017

#### **DENSON'S 2018 GAME-BY-GAME STATISTICS**

Орр.	GS	Rush	Yds	Avg	TD	Rec	Yds	Avg	TD
Coastal				DNP					
Georgia				DNP					
at Vanderbil	t	3	4	1.3	1	0	0		0
at Kentucky									
Missouri									
Texas A&M									
Tennessee									
at Ole Miss									
at Florida									
Chattanooga	ι								
at Clemson									



## RICO DOWDLE

| 6-0 | 215 JR I

Asheville, N.C. (A.C. Reynolds)

- 2018 Doak Walker Award Watch List
- 2016 2nd Team Freshman All-SEC Athlon Sports

#### **CAREER VS. KENTUCKY**

• Recorded eight carries for 23 yards and three catches for 25 yards in 2017

#### **QUICK HITS**

- Ranked sixth in the SEC with 78.3 rushing yards per game
- Had a huge day in the Vanderbilt win, with 20 carries for 112 yards and a score
- Went over 100 yards for the fifth time as a Gamecock in the Vanderbilt win; it was his third 100-yard game in SEC play and his first since the 2016 Missouri win
- Led the Gamecocks with 105 rushing yards on 15 carries against Coastal Carolina; his 105 yards rank 12th in Carolina history in season openers
- Scored a five-yard rushing touchdown on the opening drive of the game against the Chanticleers and added a 22-yard receiving touchdown just before halftime
- Became the school's 44th 1,000-yard career rusher during the 2017 season
- Missed the final five games of the 2017 regular season but returned for the Outback Bowl, where he carried the ball six times for 45 yards and added three receptions for 32 yards

#### **DOWDLE'S CAREER STATISTICS**

-Rushin	ıg–						
Year	GP/GS	Rush	Yds	Avg	TD	Long	
2016	9/7	133	764	5.7	6	44	
2017	8/4	66	251	3.8	2	30	
2018	3/3	42	235	5.6	2	29	
Total	20/14	241	1,250	5.2	10	44	
-Receivi	ing–						
Year	GP/GS	Rec	Yds	Avg	TD	Long	
2016	9/7	15	55	3.7	1	19	
2017	8/4	11	128	11.6	1	34	
2018	3/3	6	67	11.2	1	22	
Total	20/14	32	250	7.8	3	34	

#### **DOWDLE'S SEASON HIGHS**

Carries	20 • Vanderbilt, 2018
Yards Rushing	112 • Vanderbilt, 2018
Long Rush	29 • Coastal Carolina, 2018
Rushing Touchdowns	1 • Coastal Carolina, 2018
	1 • Vanderbilt, 2018
100-yard Rushing Games	2 times
Receptions	4 • Georgia, 2018
Yards Receiving	36 • Georgia, 2018
Long Reception	22 • Coastal Carolina, 2018
Receiving Touchdowns	1 • Coastal Carolina, 2018

#### **DOWDLE'S CAREER HIGHS**

Carries	27 • Tennessee, 2016
	27 • Missouri, 2016
Yards Rushing	226 • Western Carolina, 2016
Long Rush	40 • Tennessee, 2016
Rushing Touchdowns	2 • Western Carolina, 2016
100-yard Rushing Games	5 times
Receptions	4 • Georgia, 2018
Yards Receiving	51 • NC State, 2017
Long Reception	34 • NC State, 2017
Receiving Touchdowns	1 • 4 times

#### **DOWDLE'S 2018 GAME-BY-GAME STATISTICS**

Opp.	GS	Rush	Yds	Avg	TD	Rec	Yds	Avg	TD
Coastal	*	15	105	7.0	1	1	22	22.0	11
Georgia	*	7	18	2.6	0	4	36	9.0	0
at Vanderbilt	*	20	112	5.6	1	1	9	9.0	0
at Kentucky									
Missouri									
Texas A&M									
Tennessee									
at Ole Miss									
at Florida									
Chattanooga	ı								
at Clemson									

#### DOWDLE IN THE CAROLINA RECORD BOOKS

Single-Game				
٦.	18 T	10	` `	

omgre oume					
Category	No. (Gai	ne)		Rank	
Rushing Yards	226 (We:	stern Carolir	ia, 2016)	6th	
Career					
Category	No.	Rank			Up Next
Rushing Yards	1,250	31st	30. Dacci	us Turman, 1,	255 (2002-05)



# A.J. TURNER

RB | 5-10 | 195 | JR | 2L

Clifton, Va. (Centreville)

• 2016 2nd Team Freshman All-SEC - Athlon Sports

#### **CAREER VS. KENTUCKY**

- Led the Gamecocks with 12 carries for 42 yards and a touchdown in 2016
- Logged 12 yards on five carries in 2017

## **QUICK HITS**

- Made a big impact vs. Vanderbilt, with nine carries for 64 yards
- Moved into Carolina's career top-40 in rushing yards in the victory over Vanderbilt
- Became the 43rd player in school history to rush for 1,000 yards in his career when he crossed the barrier late in the 2017 season

## **TURNER'S CAREER STATISTICS**

-Rushin	ıg–					
Year	GP/GS	Rush	Yds	Avg	TD	Long
2016	12/4	116	497	4.3	3	75
2017	13/6	98	531	5.4	3	30
2018	3/0	12	91	7.6	0	19
Total	28/10	226	1,119	5.0	6	<i>75</i>
-Receive	ing–					
Year	GP/GS	Rec	Yds	Avg	TD	Long
2016	12/4	21	143	6.8	1	18
2017	13/6	18	117	6.5	0	15
2018	3/0	1	4	4.0	0	4
Total	28/10	40	264	6.6	1	18
-Kick R	eturns–					
Year	GP/GS	No.	Yds	Avg	TD	Long
2016	12/4	13	321	24.7	0	80
2017	13/6	11	188	17.1	0	28
2018	3/0	3	62	20.7	0	27
Total	28/10	27	571	21.1	0	80

#### **TURNER'S SEASON HIGHS**

Carries	9 • Vanderbilt, 2018
Yards Rushing	64 • Vanderbilt, 2018
Long Rush	19 • Vanderbilt, 2018
Receptions	1 • Georgia, 2018
Yards Receiving	4 • Georgia, 2018
Long Reception	4 • Georgia, 2018

### **TURNER'S CAREER HIGHS**

Carries	22 • Florida, 201/
Yards Rushing	136 • Florida, 2017
Long Rush	75 • Texas A&M, 2016
Rushing Touchdowns	1 • 6 times
100-yard Rushing Games	3 times
Receptions	4 • three times
Yards Receiving	36 • Florida, 2017
Long Reception	18 • twice
Receiving Touchdowns	1 • Mississippi State, 2016
Long Kick Return	80 • East Carolina, 2016

## **TURNER'S 2018 GAME-BY-GAME STATISTICS**

Opp.	GS	Rush	Yds	Avg	TD	Rec	Yds	Avg	TD
Coastal		2	24	12.0	0	0	0		0
Georgia		1	3	3.0	0	1	4	4.0	0
at Vanderbilt	:	9	64	7.1	0	0	0		0
at Kentucky									
Missouri									
Texas A&M									
Tennessee									
at Ole Miss									
at Florida									
Chattanooga	ι								
at Clemson									

#### **TURNER IN THE CAROLINA RECORD BOOKS**

-	٦.		
•	-	re	4

Category	No.	Rank	Up Next
Rushing Yards	1,119	40th	39. Demetris Summers, 1,125 (2003-04)



# TY'SON **Williams**

RB | 6-0 | 219 | JR | 1L

Sumter, S.C. (Crestwood/North Carolina)

#### **CAREER VS. KENTUCKY**

• Caught two passes for seven yards last season

#### **QUICK HITS**

- Rushed seven times for 48 yards and a touchdown in the Vanderbilt, his first career rushing touchdown in an SEC game
- Led the Gamecocks with 26 rushing yards on six carries against Georgia
- Carried the ball 11 times for 82 yards and a touchdown in the win over Coastal
- Ranked second on the team with 95 carries and 471 rushing yards in 2017
- $\bullet$  Led the Gamecocks in rushing in the 2017 contests against Missouri, Louisiana Tech, Texas A&M and Clemson

#### T. WILLIAMS' CAREER STATISTICS

-Rushing	<u>r</u>						
Year	GP/GS	Rush	Yds	Avg	TD	Long	
2015*	6/0	19	57	3.0	0	8	
2016		DN	IP - Redshir	t			
2017	12/3	95	471	5.0	1	35	
2018	3/0	24	156	6.5	2	22	
Total	21/3	138	684	5.0	3	35	
-Receivi	ng-						
Year	GP/GS	Rec	Yds	Avg	TD	Long	
2015*	6/0	1	0	0.0	0	0	
2016	2016 DNP - Redshirt						
2017	12/3	12	32	2.7	1	13	
2018	3/0	4	31	7.8	0	15	
Total						15	

<sup>\* -</sup> at North Carolina

# T. WILLIAMS' SEASON HIGHS

11 • Coastal Carolina, 2018
82 • Coastal Carolina, 2018
22 • Vanderbilt, 2018
1 • Coastal Carolina, 2018
2 • Georgia, 2018
15 • Coastal Carolina, 2018
15 • Coastal Carolina, 2018

#### T. WILLIAMS' CAREER HIGHS

Carries	14 • Missouri, 2017
	14 • Texas A&M, 2017
Yards Rushing	95 • Louisiana Tech, 2017
Long Rush	35 • Louisiana Tech, 2017
Rushing Touchdowns	1 • Louisiana Tech, 2017
	1 • Coastal Carolina, 2018
Receptions	2 • 4 times
Receiving Yards	15 • Coastal Carolina, 2018
Long Reception	15 • Coastal Carolina, 2018
Receiving Touchdowns	1 • Arkansas, 2017
=	

### T. WILLIAMS' 2018 GAME-BY-GAME STATISTICS

Opp.	GS	Rush	Yds	Avg	TD	Rec	Yds	Avg	TD
Coastal		11	82	7.5	1	1	15	15.0	0
Georgia		6	26	4.3	0	2	11	5.5	0
at Vanderbil	t	7	48	6.9	1	1	5	5.0	0
at Kentucky									
Missouri									
Texas A&M									
Tennessee									
at Ole Miss									
at Florida									
Chattanooga	ι								
at Clemson									



27

# RANDRECOUS 8 DAVIS

WR | 5-10 | 189 | SO | 1L

Atlanta, Ga. (Mays)

#### **CAREER VS. KENTUCKY**

• Caught one pass for nine yards last season

#### **QUICK HITS**

- Found the end zone for the first time as a Gamecock with a 27-yard touchdown reception from Michael Scarnecchia against Coastal Carolina
- Broke out in the 2018 Outback Bowl, catching four passes after entering the game with six career receptions in 12 appearances
- Has been hampered by injuries throughout his time at Carolina, missing the final nine games of the 2016 season and most of 2018 spring practice after undergoing sports hernia surgery

#### **DAVIS' CAREER STATISTICS**

DAVIS	CAREER	31A1131	ics			
-Receive	ing–					
Year	GP/GS	Rec	Yds	Avg	TD	Long
2016*	2/1	3	45	15.0	0	26
2017	11/2	7	55	7.9	0	13
2018	3/0	2	23	11.5	1	27
Total	16/3	12	123	10.2	1	27
-Rushin	ıg–					
Year	GP/GS	Rush	Yds	Avg	TD	Long
2016*	2/1	1	7	7.0	0	7
2017	11/2	2	6	3.0	0	5
2018	3/0	0	0		0	
Total	16/3	3	13	4.3	0	7

<sup>\* -</sup> Granted a redshirt season

### **DAVIS' SEASON HIGHS**

Receptions	1 • Coastal Carolina, 2018
	1 • Georgia, 2018
Yards Receiving	27 • Coastal Carolina, 2018
Long Reception	27 • Coastal Carolina, 2018
Receiving Touchdowns	1 • Coastal Carolina, 2018

#### **DAVIS' CAREER HIGHS**

Receptions	4 • Michigan, 2017
Yards Receiving	32 • East Carolina, 2016
Long Reception	27 • Coastal Carolina, 2018
Receiving Touchdowns	1 • Coastal Carolina, 2018
Carries	1 • East Carolina, 2016
	1 • Louisiana Tech, 2017
	1 • Clemson, 2017
Yards Rushing	7 • East Carolina, 2016
Long Rush	7 • East Carolina, 2016

### **DAVIS' 2018 GAME-BY-GAME STATISTICS**

Opp.	GS	Rec	Yds	Avg	TD	Rush	Yds	Avg	TD
Coastal		1	27	27.0	1	0	0		0
Georgia		1	-4	-4.0	0	0	0		0
at Vanderb	ilt	0	0		0	0	0		0
at Kentuck	y								
Missouri									
Texas A&M	1								
Tennessee									
at Ole Miss	6								
at Florida									
Chattanoo	ga								
at Clemson	<u> </u>								



# BRYAN **EDWARDS**

WR | 6-3 | 220 | JR | 2L

Conway, S.C. (Conway)

- 2016 2nd Team Freshman All-America Athlon Sports
- 2016 1st Team Freshman All-SEC Athlon Sports

#### **CAREER VS. KENTUCKY**

- Caught two passes for 16 yards in 2016
- Reeled in five catches for 57 yards last year

#### **QUICK HITS**

- Ranks seventh in the SEC in receptions per game (4.7) and receiving yards per game (70.3)
- Served as a captain in the Vanderbilt win
- $\bullet$  Snagged three catches for 47 yards in the Vanderbilt game, and also returned a punt for five yards
- Reeled in seven passes for 111 yards and a career-high two touchdowns vs. Georgia
- Moved into Carolina's career top-10 in receptions in the Georgia game

## **EDWARDS' CAREER STATISTICS**

-Receiving-									
Year	GP/GS	Rec	Yds	Avg	TD	Long			
2016	12/12	44	590	13.4	4	42			
2017	13/13	64	793	12.4	5	41			
2018	3/3	14	211	15.1	3	44			
Total	28/28	122	1,594	13.1	12	44			
-Rushin	g–								
Year	GP/GS	Rush	Yds	Avg	TD	Long			
2016	12/12	0	0		0				
2017	13/13	4	19	4.8	0	11			
2018	3/3	0	0		0				
Total	28/28	4	19	4.8	0	11			
-Punt R	eturns–								
Year	GP/GS	No.	Yds	Avg	TD	Long			
2016	12/12	0	0		0				
2017	13/13	0	0		0				
2018	3/3	2	8	4.0	0	5			
Total	28/28	2	8	4.0	0	5			

# **EDWARDS' SEASON HIGHS**

7 • Georgia, 2018
111 • Georgia, 2018
44 • Georgia, 2018
2 • Georgia, 2018
5 • Vanderbilt, 2018
5 • Vanderbilt, 2018

# **EDWARDS' CAREER HIGHS**

Receptions	8 • Vanderbilt, 2016
	8 • Wofford, 2017
Yards Receiving	122 • Louisiana Tech, 2017
Long Reception	44 • Georgia, 2018
Receiving Touchdowns	2 • Georgia, 2018
100-yard Receiving Games	3 times
Carries	1 • 4 times
Yards Rushing	11 • Arkansas, 2017
Punt Return Yards	5 • Vanderbilt, 2018
Long Punt Return	5 • Vanderbilt, 2018

## **EDWARDS' 2018 GAME-BY-GAME STATISTICS**

Opp.	GS	Rec	Yds	Avg	TD	Rush	Yds	Avg	TD
Coastal	*	4	53	13.2	1	0	0		0
Georgia	*	7	111	15.9	2	0	0		0
at Vanderbilt	*	3	47	15.7	0	0	0		0
at Kentucky									
Missouri									
Texas A&M									
Tennessee									
at Ole Miss									
at Florida									
Chattanooga	ı								
at Clemson									

#### **EDWARDS IN THE CAROLINA RECORD BOOKS**

	,		
Single-Season			
Category	No. (Year)	Rank	Up Next
Receptions	64 (2017)	8th	
Career			
Category	No.	Rank	Up Next
Receptions	122	10th	9. Pharoh Cooper, 138 (2013-15)
Receiving Yards	1,594	12th	11. Troy Williamson, 1,754 (2002-04)



# DEEBO Samuel

WR | 6-0 | 210 | SR | 3L

Inman, S.C. (Chapman)

- 2018 Preseason 1st Team All-America (AP) ESPN
- 2018 Preseason 1st Team All-America (AP) The Athletic
- 2018 Preseason 2nd Team All-America (AP) Associated Press
- 2018 Preseason 2nd Team All-America (WR) Athlon Sports
- 2018 Preseason 2nd Team All-America (KR) Athlon Sports
- 2018 Preseason 2nd Team All-America (ATH) Sporting News
- 2018 Preseason 2nd Team All-America (WR) C.S. Madness
- 2018 Preseason 2nd Team All-America (KR) C.S. Madness
- 2018 Preseason 1st Team All-SEC (WR) Coaches
- 2018 Preseason 1st Team All-SEC (AP) Coaches
- 2018 Preseason 1st Team All-SEC (RS) Coaches
- 2018 Preseason 1st Team All-SEC (WR) SEC Media
- 2018 Preseason 1st Team All-SEC (AP) SEC Media
- 2018 Preseason 1st Team All-SEC (RS) SEC Media
- 2018 Preseason 1st Team All-SEC (WR) Athlon Sports
- 2018 Preseason 1st Team All-SEC (KR) Athlon Sports
- 2018 Preseason 1st Team All-SEC (WR) College Football News
- 2018 Fred Biletnikoff Award Watch List
- 2018 Maxwell Award Watch List
- SEC Special Teams Player of the Week 9/2/17, 9/9/17
- Paul Hornung Award Honor Roll selection 9/2/17, 9/9/17

#### **CAREER VS. KENTUCKY**

- Caught one pass for 10 yards in the 2015 game
- Missed the 2016 game with an injury
- Had a huge game last season, with five catches for 122 yards and a 68-yard touchdown grab, before leaving in the fourth quarter with a season-ending leg injury

# QUICK HITS

- Leads the SEC with a 26.3-yard kick return average and ranks second with 6.7 receptions per game
- Caught seven passes for 56 yards against Vanderbilt
- Threw a touchdown in the Georgia game; added six receptions for 33 yards
- Returned to the lineup against Coastal Carolina and caught seven passes for 56 yards, including an acrobatic eight-yard touchdown reception
- Enters the Georgia game as Carolina's career leader in kick return average, at 33.0
- Moved into Carolina's career top-20 in receptions during the Coastal Carolina win
- Ranked 18th on Sports Illustrated's 2018 Preseason College Football Top-100 list
- Ranked 22nd on College Football News' 2018 Preseason SEC Top-30 list
- $\bullet$  Was on his way to a record-breaking 2017 season before suffering a broken leg in the fourth quarter of the Kentucky game

#### SAMUEL'S CAREER STATISTICS

n	•	
-Rec		

-Receivi	ing–						
Year	GP/GS	Rec	Yds	Avg	TD	Long	
2015	5/3	12	161	13.4	1	48	
2016	10/10	59	783	13.3	1	47	
2017	3/3	15	250	16.7	3	68	
2018	3/3	20	145	7.2	1	15	
Total	21/19	106	1,339	12.6	6	68	
-Rushin	ıg–						
Year	GP/GS	Rush	Yds	Avg	TD	Long	
2015	5/3	0	0		0		
2016	10/10	15	98	6.5	6	23	
2017	3/3	2	30	15.0	1	25	
2018	3/3	2	10	5.0	0	11	
Total	21/19	19	138	<i>7.3</i>	7	25	
-Kick R	eturns–						
Year	GP/GS	No.	Yds	Avg	TD	Long	
2015	5/3	1	24	24.0	0	23	
2016	10/10	16	431	26.9	1	100	
2017	3/3	2	194	97.0	2	97	
2018	3/3	3	79	26.3	0	34	
Total	21/19	22	728	33.1	3	100	

#### SAMUEL'S SEASON HIGHS

Receptions	7 • Coastal Carolina, 2018
	7 • Vanderbilt, 2018
Yards Receiving	56 • Coastal Carolina, 2018
	56 • Vanderbilt, 2018
Long Reception	15 • twice
Receiving Touchdowns	1 • Coastal Carolina, 2018
Carries	1 • twice
Yards Rushing	11 • Coastal Carolina, 2018
Long Rush	11 • Coastal Carolina, 2018
Kick Returns	2 • Coastal Carolina, 2018
Kick Return Yards	45 • Coastal Carolina, 2018
Long Kick Return	34 • Vanderbilt, 2018
Pass Attempts	1 • Georgia, 2018
Pass Completions	1 • Georgia, 2018
Passing Yards	13 • Georgia, 2018
Passing Touchdowns	1 • Georgia, 2018
Long Pass	13 • Georgia, 2018

#### SAMUEL'S CAREER HIGHS

14 • USF, 2016
190 • USF, 2016
68 • Kentucky, 2017
2 • NC State, 2017
5 times
5 • Western Carolina, 2016
31 • UMass, 2016
25 • Missouri, 2017
2 • Western Carolina, 2016
6 • Clemson, 2016
194 • Western Carolina, 2016
100 • Western Carolina, 2016
1 • Clemson, 2016
1 • Georgia, 2018
1 • Clemson, 2016
1 • Georgia, 2018
33 • Clemson, 2016
1 • Clemson, 2016
1 • Georgia, 2018
33 • Clemson, 2016

#### SAMUEL'S 2018 GAME-BY-GAME STATISTICS

Opp.	GS	Rec	Yds	Avg	TD	Rush	Yds	Avg	TD
Coastal	*	7	56	8.0	1	1	11	11.0	0
Georgia	*	6	33	5.5	0	1	-1	-1.0	0
at Vanderbilt	*	7	56	8.0	0	0	0		0
at Kentucky									
Missouri									
Texas A&M									
Tennessee									
at Ole Miss									
at Florida									
Chattanooga	ı								
at Clemson									

### **SAMUEL IN THE CAROLINA RECORD BOOKS**

No. (Year)

Single-Game

Category	No. (Game)	Rank
Long Kick Return	100 (Western Carolina, 2016)	School Record
Receptions	14 (USF, 2016)	School Record
Receiving Yards	190 (USF, 2016)	8th
Long Kick Return	97 (NC State, 2017)	8th
Long Kick Return	97 (Missouri, 2017)	8th
Single-Season		

Rank

Up Next

Single-Seas	٩
Category	

0 /	, ,		
Kick Return TDs	2 (2017)	School Re	cord
Career			
Category	No.	Rank	Up Next
Receptions	106	15th	14. Ryan Brewer, 107 (1999-02)
Receiving Yards	1,339	19th	18. Toby Cates, 1,435 (1991-94)
100-Yd Rec Gms	5	9th	7. Philip Logan, 6 (1974-77)
			7. Troy Williamson, 6 (2002-04)
Kick Return Avg.	33.1	School Record	
Kick Return TDs	3	School Record	





# ORTRE 18 SMITH

WR | 6-4 | 222 | SO | 1L

Mount Pleasant, S.C. (Wando)

#### **CAREER VS. KENTUCKY**

• Made his first career catch, a nine-yard touchdown, in 2017

#### **QUICK HITS**

- Caught two passes for 14 yards against Georgia
- Made one catch against Coastal Carolina, for 11 yards
- Ranked 25th nationally among FBS freshmen in 2017 with three receiving TDs
- Listed fourth among freshmen in the SEC in 2017 with 2.3 catches per game and sixth with 25.1 receiving yards per game

#### O. SMITH'S CAREER STATISTICS

Year	GP/GS	Rec	Yds	Avg	TD	Long
2017	13/10	30	326	10.9	3	28
2018	2/0	3	25	8.3	0	11
Total	15/10	33	351	10.6	3	28

#### O. SMITH'S SEASON HIGHS

Receptions	2 • Georgia, 2018
Yards Receiving	14 • Georgia, 2018
Long Reception	11 • Coastal Carolina, 2018

#### O. SMITH'S CAREER HIGHS

Receptions	5 • Florida, 2017
Yards Receiving	60 • Florida, 2017
Long Reception	28 • Louisiana Tech, 2017
Receiving Touchdowns	1 • Kentucky, 2017
_	1 • Louisiana Tech, 2017
	1 • Texas A&M, 2017

# O. SMITH'S 2018 GAME-BY-GAME STATISTICS

Opp.	GS	Rec	Yds	Avg	TD	Rush	Yds	Avg	TD
Coastal		1	11	11.0	0	0	0		0
Georgia		2	14	7.0	0	0	0		0
at Vanderbil	t				DNP				
at Kentucky									
Missouri									
Texas A&M									
Tennessee									
at Ole Miss									
at Florida									
Chattanoog	a								
at Clemson									



# SHI **SMITH**

WR | 5-10 | 187 | SO | 1L

Union, S.C. (Union County)

#### **CAREER VS. KENTUCKY**

• Caught one pass last season, for 25 yards

#### **QUICK HITS**

- Ranks ninth in the SEC with 63.7 receiving yards per game
- Had the biggest game of his collegiate career in the Vanderbilt win, with five catches for 119 yards and a touchdown
- $\bullet$  Led the Gamecocks with 61 receiving yards on four catches vs. Coastal Carolina
- Ranked 25th nationally among FBS freshmen in 2017 with three receiving TDs
- $\bullet$  Listed third among freshmen in the SEC with 2.4 catches per game and third with 34.1 receiving yards per game

### S. SMITH'S CAREER STATISTICS

-Receivi	ing–						
Year	GP/GS	Rec	Yds	Avg	TD	Long	
2017	12/7	29	409	14.1	3	53	
2018	3/3	11	191	17.4	1	52	
Total	15/10	40	600	15.0	4	53	
-Kick R	eturns–						
Year	GP/GS	No.	Yds	Avg	TD	Long	
2017	12/7	5	76	15.2	0	25	
2018	3/3	0	0		0		
Total	15/10	5	<i>76</i>	15.2	0	25	

#### S. SMITH'S SEASON HIGHS

Receptions	5 • Vanderbilt, 2018
Yards Receiving	119 • Vanderbilt, 2018
Long Reception	52 • Vanderbilt, 2018
Receiving Touchdowns	1 • Vanderbilt, 2018
100-yard Receiving Games	1 time

# S. SMITH'S CAREER HIGHS

Receptions	5 • Vanderbilt, 201/
	5 • Vanderbilt, 2018
Yards Receiving	119 • Vanderbilt, 2018
Long Reception	53 • Michigan, 2017
Receiving Touchdowns	1 • four times
100-yard Receiving Games	1 time
Kick Returns	3 • Michigan, 2017
Kick Return Yards	43 • Wofford, 2017
Long Kick Return	25 • Wofford, 2017
	25 • Michigan, 2017

### S. SMITH'S 2018 GAME-BY-GAME STATISTICS

Орр.	GS	Rec	Yds	Avg	TD	Rush	Yds	Avg	TD
Coastal	*	4	61	15.2	0	0	0		0_
Georgia	*	2	11	5.5	0	0	0		0
at Vanderbil	t *	5	119	23.8	1	0	0		0
at Kentucky									
Missouri									
Texas A&M									
Tennessee									
at Ole Miss									
at Florida									
Chattanoog	a								
at Clemson									





# JOSH VANN

WR | 5-10 185 HS

29 • Georgia, 2018 16 • Georgia, 2018

Tucker, Ga. (Tucker)

#### **QUICK HITS**

- Caught two passes for 29 yards in the Georgia game
- Made two receptions for 10 yards in his debut, against Coastal Carolina
- U.S. Army All-American Bowl participant who also competed at The Opening Finals camp
- Ranked as the No. 25 wide receiver prospect in the country in 247's national composite rankings, and 146th-best prospect nationally
- Rivals ranks him as the 24th-best player in Georgia, the 37th-best wide receiver in the country and No. 191 overall

#### **VANN'S CAREER STATISTICS**

Year	GP/GS	Rec	Yds	Avg	TD	Long
2018	3/0	4	39	9.8	0	16
VANN	'S SEASON	HIGHS				
Reception	ons			2	2 • Coastal	Carolina, 2018
					2 •	Georgia, 2018

#### **VANN'S CAREER HIGHS**

**Yards Receiving** 

**Long Reception** 

Receptions	2 • Coastal Carolina, 2018
	2 • Georgia, 2018
Yards Receiving	29 • Georgia, 2018
Long Reception	16 • Georgia, 2018

#### **VANN'S 2018 GAME-BY-GAME STATISTICS**

Opp.	GS	Rec	Yds	Avg	TD	Rush	Yds	Avg	TD
Coastal		2	10	5.0	0	0	0		0
Georgia		2	29	14.5	0	0	0		0
at Vanderbil	t	0	0		0	0	0		0
at Kentucky	r								
Missouri									
Texas A&M									
Tennessee									
at Ole Miss									
at Florida									
Chattanoog	a								
at Clemson									



6

# **JACOB AUGUST**

TE | 6-6 | 252 | SR I

Columbia, S.C. (Cardinal Newman/Fork Union)

• 2016, 2017 SEC Academic Honor Roll

#### **CAREER VS. KENTUCKY**

- Made his first career catch, for seven yards, in 2015
- Reeled in a 29-yard reception in 2016

#### **QUICK HITS**

- Was placed on scholarship at the start of the 2016 spring season
- Set career highs with six receptions and 68 yards in 2017
- Has played in 26 consecutive games at the start of 2018

#### **AUGUST'S CAREER STATISTICS**

Year	GP/GS	Rec	Yds	Avg	TD	Long
2015	5/3	4	38	9.5	1	13
2016	13/1	5	52	10.4	0	29
2017	13/3	6	68	11.3	0	19
2018	3/0	0	0		0	
Total	35/7	15	158	10.5	1	29

#### **AUGUST'S SEASON HIGHS**

Recep	otions	

#### **AUGUST'S CAREER HIGHS**

2 • UCF, 2015
2 • East Carolina, 2016
2 • Tennessee, 2017
29 • Kentucky, 2016
29 • Kentucky, 2016
1 • UCF, 2015

#### **AUGUST'S 2018 GAME-BY-GAME STATISTICS**

Opp.	GS	Rec	Yds	Avg	TD	Rush	Yds	Avg	TD
Coastal		0	0		0	0	0		0
Georgia		0	0		0	0	0		0
at Vanderb	ilt	0	0		0	0	0		0
at Kentuck	y								
Missouri									
Texas A&N	1								
Tennessee									
at Ole Miss	s								
at Florida									
Chattanoo	ga								
at Clemsor	<u> </u>								



# K.C. Crosby

TE | 6-1 | 229 | SR | 3L

Bamberg, S.C. (Bamberg-Ehrhardt)

## • 2018 John Mackey Award Watch List

#### **QUICK HITS**

- Stretched his reception streak to three-straight games with a 13-yard catch against Vanderbilt, moving the chains on a 3rd down play en route to a Carolina field goal
- Picked up two catches for 25 yards vs. Georgia
- Caught one pass for 14 yards against Coastal Carolina
- Missed the final six games of the 2017 regular season after suffering a broken leg vs. Arkansas, though he returned for limited duty in the Outback Bowl win over Michigan
- Enters the season ranked seventh in Carolina history among tight ends with four receiving touchdowns

#### **CROSBY'S CAREER STATISTICS**

Year	GP/GS	Rec	Yds	Avg	TD	Long	
2014*	1/0	0	0	0.0	0		
2015	10/0	0	0	0.0	0		
2016	13/9	23	217	9.4	4	35	
2017	7/1	2	11	6.5	0	6	
2018	3/3	4	52	13.0	0	18	
Total	33/13	29	280	<i>9.7</i>	4	35	

\* - Granted a redshirt season

#### **CROSBY'S SEASON HIGHS**

Receptions	2 • Georgia, 2018
Yards Receiving	25 • Georgia, 2018
Long Reception	18 • Georgia, 2018

### **CROSBY'S CAREER HIGHS**

Receptions	4 • East Carolina, 2016
	4 • Texas A&M, 2016
Yards Receiving	51 • Texas A&M, 2016
Long Reception	35 • Tennessee, 2016
Receiving Touchdowns	1 • 4 times
•	

## **CROSBY'S 2018 GAME-BY-GAME STATISTICS**

Орр.	GS	Rec	Yds	Avg	TD	Rush	Yds	Avg	TD
Coastal	*	1	14	14.0	0	0	0		0
Georgia	*	2	25	12.5	0	0	0		0
at Vanderbil	t *	1	13	13.0	0	0	0		0
at Kentucky									
Missouri									
Texas A&M									
Tennessee									
at Ole Miss									
at Florida									
Chattanooga	ı								
at Clemson									

## **CROSBY IN THE CAROLINA RECORD BOOKS**

	ingl	e-Season	(Tight Ends	)
--	------	----------	-------------	---

Category	No. (Year)	Rank	Up Next
Receiving TDs	4 (2016)	2nd	
Career (Tight End	ls)		
Category	No.	Rank	Up Next
Receiving TDs	4	8th	7. Wesleye Saunders, 6 (2007-09)



# KYLE Markway

TE | 6-4 | 242 | JR | 1L

St. Louis, Mo. (St. John Vianney)

#### **QUICK HITS**

- Made his first reception since 2015 with a seven-yard pickup vs. Georgia
- Missed most of the past two seasons with injuries
- $\bullet$  Played in all 12 games as a freshman in 2015 with catches against Missouri, Texas A&M and Florida

#### **MARKWAY'S CAREER STATISTICS**

Year	GP/GS	Rec	Yds	Avg	TD	Long	
2015	12/1	3	57	19.0	0	27	
2016*	0/0	0	0		0		
2017	2/0	0	0		0		
2018	3/0	1	7	7.0	0	7	
Total	17/1	4	64	16.0	0	27	

\* - Granted a redshirt season

#### **MARKWAY'S SEASON HIGHS**

Receptions	1 • Georgia, 2018
Yards Receiving	7 • Georgia, 2018
Long Reception	7 • Georgia, 2018

#### **MARKWAY'S CAREER HIGHS**

Receptions	1 • 4 times
Yards Receiving	27 • Texas A&M, 2015
Long Reception	27 • Texas A&M, 2015



# RIEL Pollard

E | 6-1 | 235 | JR | 2L

Moultrie, Ga. (Colquitt County)

## • 2016, 2017 SEC Academic Honor Roll

#### **QUICK HITS**

- Caught a pass for the third-straight game in the Vandy win, which went for 13 yards
  Made a five-yard reception against Georgia, collecting catches in consecutive games
- Made a five-yard reception against Georgia, collecting catches in consecutive game for the first time in his career
- Scored his first career touchdown, an eight-yard grab, in the Coastal win

## **POLLARD'S CAREER STATISTICS**

Year	GP/GS	Rec	Yds	Avg	TD	Long	
2016	12/0	1	18	18.0	0	18	
2017	13/0	1	4	4.0	0	4	
2018	3/0	4	29	7.2	1	12	
Total	28/0	6	51	8.5	1	18	

### **POLLARD'S SEASON HIGHS**

Receptions	2 • Coastal Carolina, 2018
Yards Receiving	13 • Vanderbilt, 2018
Long Reception	13 • Vanderbilt, 2018
Receiving Touchdowns	1 • Coastal Carolina, 2018

#### **POLLARD'S CAREER HIGHS**

Receptions	2 • Coastal Carolina, 2018
Yards Receiving	18 • Georgia, 2016
Long Reception	18 • Georgia, 2016
Receiving Touchdowns	1 • Coastal Carolina, 2018



ZACK 78 BAILEY

OL | 6-6 | 314 | SR | 3L

Summerville, S.C. (Summerville)

- Preseason 2nd Team All-SEC Athlon Sports
- Preseason 3rd Team All-SEC Coaches
- Preseason 3rd Team All-SEC SEC Media
- 2015 SEC All-Freshman Team Coaches
- 2017 SEC Academic Honor Roll

#### **QUICK HITS**

- Has started at left guard in every game
- Graded out as the top left guard in the SEC in Carolina's win over Coastal Carolina according to Pro Football Focus
- Has played in 35 games over the past three seasons, making 27 starts (16 at left guard, eight at right tackle and three at center)

#### **BAILEY'S CAREER STATISTICS**

GP/GS: 2015: 12/5 | 2016: 13/13 | 2017: 9/8 | 2018: 3/3 Total: 37/29



BLAKE **CAMPER** 

OL | 6-8 | 309 | SR | 3L

Virginia Beach, Va. (Frank W. Cox)

## QUICK HITS

- Has started at right tackle in every game
- $\bullet$  Owns five career starts at the right tackle position, including nods against Tennessee and Michigan in 2017

#### **CAMPER'S CAREER STATISTICS**

GP/GS: 2015: 12/1 | 2016: 6/1 | 2017: 13/2 | 2018: 3/3

**Total:** 34/7

63



DENNIS Daley

OL | 6-6 | 324 | SR | 1L

Columbia, S.C. (Ridge View/Georgia Military)

• 2017 SEC Academic Honor Roll

#### **QUICK HITS**

- Has started at left tackle in every game
- Debuted against Missouri in 2016 and earned his first start against Kentucky the week after; has remained in the starting lineup ever since
- Earned JUCO All-America honors in his final season at Georgia Military College

# **DALEY'S CAREER STATISTICS**

**GP/GS:** 2017: 12/11 | 2018: 3/3 Total: 15/14



CHANDLER FARRELL

OL | 6-3 | 290 | SO | 1L

Summerville, S.C. (Summerville)

• 2017 SEC Academic Honor Roll

#### **QUICK HITS**

- Played at center vs. Coastal Carolina
- Saw action in the second half of 2017 victories over Arkansas and Wofford

#### **FARRELL'S CAREER STATISTICS**

**GP/GS:** 2017: 2/0 | 2018: 1/0

**Total:** 3/0

60

3

# SADARIUS HUTCHERSON

OL | 6-4 | 310 | SO | 1L

Huntingdon, Tenn. (Huntingdon)

• 2017 SEC Academic Honor Roll

#### **QUICK HITS**

- Has started at right guard in every game
- Made his collegiate debut in the 2017 Louisiana Tech win and went on to play in the season's final 10 games

#### **HUTCHERSON'S CAREER STATISTICS**

**GP/GS:** 2017: 10/4 | 2018: 3/3

**Total:** 13/7



# DONELL 72 STANLEY

OL | 6-3 | 315 | JR | 2L

Floydale, S.C. (Latta)

- 2018 Rimington Award Watch List
- 2014, 2015 SEC Academic Honor Roll

#### **QUICK HITS**

- Has started at center in every game
- Owns 14 career starts, including 10 at left guard, three at right guard and one at center

#### STANLEY'S CAREER STATISTICS

**GP/GS:** 2015: 12/0 | 2016: 1/1\* | 2017: 12/12 | 2018: 3/3

**Total:** 28/16

\* - Granted a redshirt season



# MALIK YOUNG

OL | 6-3 | 287 | SR | 2L

Pelzer, S.C. (Woodmont)

#### **QUICK HITS**

- Has played in both games
- $\bullet$  Started four games in 2017 (two at left tackle, two at right tackle) before injuring his ankle against Texas A&M
- Briefly transitioned to the defensive side of the ball during 2018 spring camp before moving back to offense for the start of fall camp

# YOUNG'S CAREER STATISTICS

**GP/GS:** 2015: 3/0 | 2016: 13/8 | 2017: 5/4 | 2018: 3/0 Total: 24/12



# **BELK**

DL | 6-3 | 359 | FR | TR

Richburg, S.C. (Lewisville/Clemson)

#### **QUICK HITS**

- Missed the Vanderbilt game with an ankle injury
- Made one tackle in his college debut, a win over Coastal Carolina
- Granted immediate eligibility by the NCAA after transferring from Clemson after the 2018 spring semester
- A national top-100 player by ESPN.com, he ranks No. 88 nationally, second in the state of South Carolina and the fifth-best among defensive tackles in the nation by that website
- Rated No. 139 nationally by Rivals, including No. 3 in the state and No. 11 nationally among defensive tackles
- Played in the U.S. Army All-America Game

#### **BELK'S CAREER STATISTICS**

 Year
 GP/GS
 UT
 AT
 TT
 TFL
 QBS
 INT
 PBU
 QBH
 FF
 FR

 2018
 2/0
 0
 1
 1
 0.0-0
 0.0-0
 0
 0
 0
 0
 0
 0
 0
 0
 0
 0
 0
 0
 0
 0
 0
 0
 0
 0
 0
 0
 0
 0
 0
 0
 0
 0
 0
 0
 0
 0
 0
 0
 0
 0
 0
 0
 0
 0
 0
 0
 0
 0
 0
 0
 0
 0
 0
 0
 0
 0
 0
 0
 0
 0
 0
 0
 0
 0
 0
 0
 0
 0
 0
 0
 0
 0
 0
 0
 0
 0
 0
 0
 0
 0
 0
 0
 0
 0
 0
 0
 0
 0
 0
 0
 0

## **BELK'S SEASON HIGHS**

Tackles 1 • Coastal Carolina, 2018

#### **BELK'S CAREER HIGHS**

Tackles 1 • Coastal Carolina, 2018

#### **BELK'S 2018 GAME-BY-GAME STATISTICS**

Opp.	GS	UT	AT	TT	TFL	QBS	Misc.
Coastal		0	1	1			
Georgia		0	0	0			
at Vanderbil	t			DNP			
at Kentucky	r						
Missouri							
Texas A&M							
Tennessee							
at Ole Miss							
at Florida							
Chattanoog	a						
at Clemson	, and the second		, and the second				





# SHAMEIK 91 BLACKSHEAR

DL | 6-5 | 270 | JR | 2L

Bluffton, S.C. (Bluffton)

#### **QUICK HITS**

- Had a career day against Georgia, with four tackles
- Saw significant snaps against Coastal Carolina, tallying one tackle for loss
- Talented athlete who has made some strides after overcoming a rash of injuries that limited his activity early in his career
- Moved into the regular defensive line rotation for the first time in 2017, appearing in seven of the season's final eight games and tallying three solo stops against Clemson

#### **BLACKSHEAR'S CAREER STATISTICS**

Year	GP/GS	UT	AT	TT	TFL	QBS	INT	$\mathbf{PBU}$	QBH	FF	FR	
2015*	2/0	1	1	2	0.0-0	0.0-0	0	0	0	0	0	_
2016	9/0	2	0	2	1.0-1	0.0-0	0	0	0	0	0	
2017	8/0	4	2	6	0.0-0	0.0-0	0	0	0	0	0	
2018	3/0	4	2	6	1.0-1	0.0-0	0	0	0	0	0	
Total	22/0	11	5	16	2.0-2	0.0-0	0	0	0	0	0	

<sup>\* -</sup> Granted a redshirt season

### **BLACKSHEAR'S SEASON HIGHS**

Tackles	4 • Georgia, 2018
Tackles for Loss	1.0 • Coastal Carolina, 2018

#### **BLACKSHEAR'S CAREER HIGHS**

Tackles	4 • Georgia, 2018
Tackles for Loss	1.0 • Mississippi State, 2016
	1.0 • Coastal Carolina, 2018

#### **BLACKSHEAR'S 2018 GAME-BY-GAME STATISTICS**

Opp.	GS	UT	AT	TT	TFL	QBS	Misc.
Coastal		1	0	1	1.0-1		
Georgia		3	1	4			
at Vanderbilt	:	0	1	1			
at Kentucky							
Missouri							
Texas A&M							
Tennessee							
at Ole Miss							
at Florida							
Chattanooga	l						
at Clemson							



# KINGSLEY **ENAGBARE**

DL | 6-4 | 285 | FR | HS

Atlanta, S.C. (Hapeville Charter)

#### **QUICK HITS**

- Made two tackles in his Gamecock debut, a win over Coastal Carolina
- Named the Class AA Defensive Player of the Year and first-team all-state while prepping at Hapeville Charter Academy in Atlanta
- Ranked as the 10th-best strong-side defensive end in the nation and the 29th-best player in the state of Georgia by 247's national composite rankings
- Rivals ranked him as the 36th-best player in Georgia and the 24th-best strong-side defensive end in the nation

#### **ENAGBARE'S CAREER STATISTICS**

Year	GP/GS	UT	AT	TT	TFL	QBS	INT	PBU	QBH	FF	FR	
2018	3/0	2	1	3	0.0-0	0.0-0	0	0	0	0	0	

## **ENAGBARE'S SEASON HIGHS**

Tackles	2 • Coastal Carolina, 2018

#### **ENAGBARE'S CAREER HIGHS**

<u>Tackles</u> 2 • Coastal Carolina, 2018

# **ENAGBARE'S 2018 GAME-BY-GAME STATISTICS**

Opp.	GS	UT	AT	TT	TFL	QBS	Misc.
Coastal		1	1	2			
Georgia		1	0	1			
at Vanderbilt	:	0	0	0			
at Kentucky							
Missouri							
Texas A&M							
Tennessee							
at Ole Miss							
at Florida							
Chattanooga							
at Clemson							



# DANIEL 35 FENNELL

DL | 6-2 | 246 | JR | 2L

Loganville, Ga. (Grayson)

• 2016, 2017 SEC Academic Honor Roll

#### **CAREER VS. KENTUCKY**

Picked up three tackles in 2017

#### **QUICK HITS**

- ullet Got his first start of the season in the Vandy win, tallying four tackles and 0.5 TFL
- Saw big snaps against Georgia with the absence of D.J. Wonnum, recording two tackles and a sack
- Made one tackle in the win over Coastal Carolina
- Saw his role gradually increase over the course of the 2017 season, culminating with a career day in the Outback Bowl win over Michigan
- $\bullet$  Credited with a career-high seven tackles including 2.0 tackles for loss against the Wolverines
- Named the Harold White GPA Award winner for the defense at the Garnet & Black spring game

# **FENNELL'S CAREER STATISTICS**

Year	GP/GS	UT	ΑT	TT	TFL	QBS	INT	PBU	QBH	FF	FR	
2016	6/0	1	0	1	0.0-0	0.0-0	0	0	0	0	0	
2017	13/2	20	8	28	5.5-26	3.0-18	0	0	0	0	0	
2018	3/1	5	2	7	1.5-8	1.0-8	0	0	0	0	0	
Total	22/3	26	10	36	7.0-34	4.0-26	0	0	0	0	0	

#### **FENNELL'S SEASON HIGHS**

Tackles	4 • Vanderbilt, 2018
Tackles for Loss	1.0 • Georgia, 2018
Sacks	1.0 • Georgia, 2018

# **FENNELL'S CAREER HIGHS**

Tackles	7 • Michigan, 2017
Tackles for Loss	2.0 • Michigan, 2016
Sacks	1.0 • 4 times

#### **FENNELL'S 2018 GAME-BY-GAME STATISTICS**

Opp.	GS	UT	AT	TT	TFL	QBS	Misc.	
Coastal		0	1	1				
Georgia		2	0	2	1.0-8	1.0-8		
at Vanderbil	t *	3	1	4	0.5-0			
at Kentucky								
Missouri								
Texas A&M								
Tennessee								
at Ole Miss								
at Florida								
Chattanooga	ı							
at Clemson								



# BRAD **Johnson**

DL | 6-2 | 250 | SO | 1L

Pendleton, S.C. (Pendleton)

#### **QUICK HITS**

- Made two tackles in the Vanderbilt win
- Set a career high with three tackles against Georgia
- Came up with one tackle in the Coastal Carolina win
- Saw action in the final 11 games of his freshman season in 2017
- Made two tackles against both Wofford and Clemson with his first career sack coming against the Terriers

#### JOHNSON'S CAREER STATISTICS

Year	GP/GS	UT	AT	TT	TFL	QBS	INT	$\mathbf{PBU}$	QBH	FF	FR	
2017	11/0	4	1	5	1.0-12	1.0-12	0	0	2	0	0	
2018	3/0	2	4	6	0.0-0	0.0-0	0	0	0	0	0	
Total	14/0	6	5	11	1.0-12	1.0-12	0	0	2	0	0	

#### JOHNSON'S SEASON HIGHS

Tackles	3 • Georgia, 2018
	<u> </u>

## JOHNSON'S CAREER HIGHS

Tackles	3 • Georgia, 2018
Tackles for Loss	1.0 • Wofford, 2017
Sacks	1.0 • Wofford, 2017
QB Hurries	1 • Texas A&M, 2017
	1 • Florida 2017

#### JOHNSON'S 2018 GAME-BY-GAME STATISTICS

Opp.	GS	UT	AT	TT	TFL	QBS	Misc.	
Coastal		0	1	1				
Georgia		1	2	3				
at Vanderbi	lt	1	1	2				
at Kentucky	7							
Missouri								
Texas A&M								
Tennessee								
at Ole Miss								
at Florida								
Chattanoog	a							
at Clemson								



# JAVON **KINLAW**

DL | 6-6 | 305 | JR | 1L

Charleston, S.C. (Goose Creek/Jones C.C.)

- SEC Co-Defensive Lineman of the Week
- Pro Football Focus National Team of the Week 9/23/18
- 2018 Preseason 3rd Team All-SEC Athlon Sports

#### **CAREER VS. KENTUCKY**

• Made one tackle last season

#### **QUICK HITS**

- Ranks second in the SEC in forced fumbles (2), 10th in sacks (2.5) and 10th in tackles for loss (4.5)
- Was a constant force in the Vanderbilt win, finishing with five tackles, 2.0 sacks, 3.0 tackles for loss, a pair of forced fumbles and a pair of quarterback hurries, earning SEC Co-Defensive Player of the Week accolades
- Made three tackles and logged a hurry in the matchup with Georgia
- Had a big game in the season-opening win over Coastal Carolina, with a career-best five tackles and his first career half-sack
- Saw his impact increase toward the end of the 2017 season, including four-tackle days against Florida and Wofford and a crucial fumble recovery in the Outback Bowl win over Michigan

## J. KINLAW'S CAREER STATISTICS

Year	GP/GS	UT	AT	TT	TFL	QBS	INT	PBU	QBH	FF	FR	
2017	13/10	12	8	20	2.0-7	0.0-0	0	3	0	1	2	
2018	3/3	10	3	13	4.5-24	2.5-20	0	1	3	2	0	
Total	16/13	22	11	33	6.5-31	2.5-20	0	4	.3	.3	2	

#### J. KINLAW'S SEASON HIGHS

Tackles	5 • Coastal Carolina, 2018
	5 • Vanderbilt, 2018
Tackles for Loss	3.0 • Vanderbilt, 2018
Sacks	2.0 • Vanderbilt, 2018
QB Hurries	2 • Vanderbilt, 2018
Pass Breakups	1 • Vanderbilt, 2018
Forced Fumbles	2 • Vanderbilt, 2018

### J. KINLAW'S CAREER HIGHS

Tackles	5 • Coastal Carolina, 2018
	5 • Vanderbilt, 2018
Tackles for Loss	3.0 • Vanderbilt, 2018
Sacks	2.0 • Vanderbilt, 2018
QB Hurries	2 • Vanderbilt, 2018
Pass Breakups	2 • Missouri, 2017
Forced Fumbles	2 • Vanderbilt, 2018
Fumble Recoveries	1 • Georgia, 2017
	1 • Michigan, 2017
Blocked Field Goals	1 • Missouri, 2017

# J. KINLAW'S 2018 GAME-BY-GAME STATISTICS

Opp.	GS	UT	AT	TT	TFL	QBS	Misc.
Coastal	*	4	1	5	1.5-3	0.5-2	
Georgia	*	2	1	3			1 QBH
at Vanderbilt	*	4	1	5	3.0-21	2.0-18	1 PBU, 2 QBH, 2 FF
at Kentucky							
Missouri							
Texas A&M							
Tennessee							
at Ole Miss							
at Florida							
Chattanooga	ı						
at Clemson							



# RICK **SANDIDGE**

DL | 6-5 | 285 | FR | HS

Concord, N.C. (Concord)

#### **QUICK HITS**

- Had his first career tackle for loss against Georgia
- Logged one tackle in his collegiate debut against Coastal Carolina
- Participated in the Shrine Bowl of the Carolinas
- Rivals ranks him as the second-best defensive tackle in the country, the third-best player in the state and No. 45 nationally
- Considered the sixth-best player in North Carolina, the 14th-best defensive tackle in the country and No. 141 overall by 247Sports composite ranking

#### SANDIDGE'S CAREER STATISTICS

Year	GP/GS	UT	AT	TT	TFL	QBS	INT 1	PBU (	QBH	FF	FR	
2018	3/0	2	0	2	1.0-2	0.0-0	0	0	0	0	0	

#### **SANDIDGE'S SEASON HIGHS**

Tackles	1 • Coastal Carolina, 2018
	1 • Georgia, 2018
Tackles for Loss	1.0 • Georgia, 2018

#### SANDIDGE'S CAREER HIGHS

Tackles	1 • Coastal Carolina, 2018
	1 • Georgia, 2018
Tackles for Loss	1.0 • Georgia, 2018

#### SANDIDGE'S 2018 GAME-BY-GAME STATISTICS

Opp.	GS	UT	AT	TT	TFL	QBS	Misc.	
Coastal		1	0	1				
Georgia		1	0	1	1.0-2			
at Vanderbil	t	0	0	0				
at Kentucky								
Missouri								
Texas A&M								
Tennessee								
at Ole Miss								
at Florida								
Chattanooga	a							
at Clemson								



# **KOBE SMITH**

DL | 6-2 | 295 | JR I 2L

Lawrenceville, Ga. (Archer)

## 2017 SEC Academic Honor Roll

#### **CAREER VS. KENTUCKY**

• Made one tackle in 2017

#### **QUICK HITS**

- Earned his first career start in the Vanderbilt win, responding with a tackle and two quarterback hurries
- Came up with one tackle against both Coastal Carolina and Georgia
- Named the Harold White GPA Award winner for the defense at the 2018 Garnet & Black spring game
- Played in all 13 games as a sophomore in 2017, tallying 13 tackles, 1.5 tackles for loss and a quarterback hurry

#### K. SMITH'S CAREER STATISTICS

Year	GP/GS	UT	AT	TT	TFL	QBS	INT	$\mathbf{P}\mathbf{B}\mathbf{U}$	QBH	FF	FR
2016	11/0	2	2	4	0.0-0	0.0 - 0	0	0	0	0	0
2017	13/0	6	7	13	1.5-2	0.0-0	0	0	1	0	0
2018	3/1	2	1	3	0.0-0	0.0-0	0	0	2	0	0
Total	27/1	10	10	20	1.5-2	0.0-0	0	0	3	0	0

#### K. SMITH'S SEASON HIGHS

Tackles	1 • Coastal Carolina, 2018
	1 • Georgia, 2018
	1 • Vanderbilt, 2018
QB Hurries	2 • Vanderbilt, 2018

### K. SMITH'S CAREER HIGHS

Tackles	2 • 5 times
Tackles for Loss	1.0 • Texas A&M, 2017
QB Hurries	2 • Vanderbilt, 2018

#### K. SMITH'S 2018 GAME-BY-GAME STATISTICS

Opp.	GS	UT	AT	TT	TFL	QBS	Misc.
Coastal		1	0	1			
Georgia		1	0	1			
at Vanderbil	t	0	1	1			2 QBH
at Kentucky							
Missouri							
Texas A&M							
Tennessee							
at Ole Miss							
at Florida							
Chattanooga	a						
at Clemson							



95

# **AARON STERLING**

DL | 6-1 | 245 SO

Atlanta, Ga. (Tucker)

## **CAREER VS. KENTUCKY**

• Came up with two tackles last season

#### **QUICK HITS**

- Left a huge impression on the Vanderbilt win, with 2.0 tackles for loss and a key fumble recovery to set up Carolina's third touchdown of the game
- Made his first career start in the Georgia game and logged three tackles
- Tallied one tackle in the win over Coastal Carolina
- Played in all 13 games last season, making 23 stops with 3.0 tackles for loss and a pair of sacks
- Set his career high with four tackles at Georgia and logged sacks against Florida and Clemson

#### STERLING'S CAREER STATISTICS

Year	GP/GS	UT	AT	TT	TFL	QBS	INT	$\mathbf{PBU}$	QBH	FF	FR	
2017	13/0	12	11	23	3.0-18	2.0-16	0	0	2	0	0	
2018	3/1	5	1	6	2.0-3	0.0-0	0	0	0	0	1	
Total	16/1	17	12	29	5.0-21	2.0-16	0	0	2	0	1	

#### STERLING'S SEASON HIGHS

Tackles	3 • Georgia, 2018
Tackles for Loss	2.0 • Vanderbilt, 2018
Fumble Recoveries	1 • Vanderbilt, 2018

#### STERLING'S CAREER HIGHS

Tackles	4 • Georgia, 2017
Tackles for Loss	2.0 • Vanderbilt, 2018
Sacks	1.0 • Florida, 2017
	1.0 • Clemson, 2017
QB Hurries	1 • Missouri, 2017
	1 • Florida, 2017
Fumble Recoveries	1 • Vanderbilt, 2018

## STERLING'S 2018 GAME-BY-GAME STATISTICS

GS	UI	AI	11	IFL	QBS	Misc.	
	1	0	1				
*	2	1	3				
t	2	0	2	2.0-3		1 FR	
							_
ι							
	*	1 * 2 2 2	1 0 * 2 1 a 2 0	1 0 1 * 2 1 3 a 2 0 2	1 0 1 * 2 1 3 2 0 2 2.0-3	1 0 1 * 2 1 3 2 0 2 2.0-3	1 0 1



# KEIR **Thomas**

DL | 6-2 | 276 | JR | 2L

Miami, Fla. (Miami Central)

#### **CAREER VS. KENTUCKY**

- Logged one tackle in 2016
- Credited with five tackles and a quarterback hurry last season

#### **QUICK HITS**

- Posted four tackles and 0.5 tackles for loss in the Vanderbilt victory
- Credited with five tackles and a half-sack against Georgia
- Got the start and made one tackle in the Coastal Carolina victory
- Played in all 13 games making 11 starts last season, when he was primarily used at defensive end, but also slid into the interior of the line
- Credited with 38 tackles including 4.5 tackles for loss and a pair of sacks in 2017

#### **THOMAS' CAREER STATISTICS**

Year	GP/GS	UT	AT	TT	TFL	QBS	INT	$\mathbf{P}\mathbf{B}\mathbf{U}$	QBH	FF	FR	
2016	13/2	15	9	24	4.0-15	2.0-7	0	0	1	1	0	
2017	13/11	17	21	38	4.5-11	2.0-3	0	0	3	1	0	
2018	3/3	5	5	10	1.0-4	0.5-3	0	0	0	0	0	
Total	29/16	37	35	72	9.5-30	4.5-13	0	0	4	2	0	

#### **THOMAS' SEASON HIGHS**

Tackles	5 • Georgia, 2018
Tackles for Loss	0.5 • Georgia, 2018
	0.5 • Vanderbilt, 2018
Sacks	0.5 • Georgia, 2018

#### **THOMAS' CAREER HIGHS**

Tackles	7 • Georgia, 2017
Tackles for Loss	2.0 • NC State, 2017
Sacks	1.0 • 4 times
QB Hurries	1 • 4 times
Forced Fumbles	1 • UMass, 2016
	1 • Tennessee, 2017

## THOMAS' 2018 GAME-BY-GAME STATISTICS

Орр.	GS	UT	ΑT	TT	TFL	QBS	Misc.	
Coastal	*	1	0	1				
Georgia	*	2	3	5	0.5-3	0.5-3		
at Vanderbilt	*	2	2	4	0.5-1			
at Kentucky								
Missouri								
Texas A&M								
Tennessee								
at Ole Miss								
at Florida								
Chattanooga	l							
at Clemson								



# M.J. **WEBB**

DL | 6-3 | 288 | FR | RS

Rutledge, Ga. (Morgan County)

#### • 2017 SEC Academic Honor Roll

#### **QUICK HITS**

- Tallied his first career tackle in the Coastal Carolina win
- Redshirted in 2017 after enrolling early and going through spring practice
- Named the Georgia 3A Region 8 Player of the Year in 2016
- Considered the 21st-best player in the state, the 12th-best defensive tackle in the country and No. 200 overall by Rivals in 2016

#### **WEBB'S CAREER STATISTICS**

Year	GP/GS	UT	AT	TT	TFL	QBS	INT P	BU	QBH	FF	FR	
2018	3/0	1	0	1	0.0-0	0.0-0	0	0	0	0	0	

#### WEBB'S SEASON HIGHS

Tackles	1 • Coastal Carolina, 2018

#### **WEBB'S CAREER HIGHS**

Tackles 1 • Coastal Carolina, 2018

# WEBB'S 2018 GAME-BY-GAME STATISTICS

Opp.	GS	UT	AT	TT	TFL	QBS	Misc.
Coastal		1	0	1			
Georgia		0	0	0			
at Vanderbil	t	0	0	0			
at Kentucky							
Missouri							
Texas A&M							
Tennessee							
at Ole Miss							
at Florida							
Chattanooga	ı						
at Clemson							



# WONNUM D.J.

DL | 6-5 | 258 | JR | 2L

Stone Mountain, Ga. (Stephenson)

- 2018 Chuck Bednarik Award Watch List
- 2018 Ted Hendricks Award Watch List
- 2018 Preseason 3rd Team All-SEC Athlon Sports
- 2016 2nd Team Freshman All-SEC Athlon Sports
- SEC Defensive Player of the Week 10/9/17, 10/16/17
- 2017 SEC Academic Honor Roll

#### **CAREER VS. KENTUCKY**

- Posted three tackles in 2016
- $\bullet$  Had a huge impact last season, with seven tackles, including 1.5 tackles for loss

#### **QUICK HITS**

- Missed the Georgia game with a sprained ankle, snapping a streak of 27 straight appearances and 14 straight starts; was later announced by Coach Muschamp on Sept. 9 that he was expected to miss a month
- Made three tackles against Coastal Carolina, including 1.0 for loss, before leaving the game with a sprained ankle
- One of just three sophomores who have been named a permanent team captain in school history
- Ranked eighth in the SEC in tackles for loss last season, with 13.0
- Collected four tackles, a tackle for loss, two pass breakups and a quarterback hurry in the 2017 win over Arkansas, earning his first SEC weekly honor
- Earned SEC Defensive Lineman of the Week honors for the second-straight game after recording six tackles and two sacks in the 2017 win over Tennessee

## **D.J. WONNUM'S CAREER STATISTICS**

Year	GP/GS	UT	AT	TT	TFL	QBS	INT	PBU	QBH	FF	FR
2016	13/0	16	16	32	3.5-14	1.5-12	0	0	2	0	0
2017	13/13	32	25	57	13.0-50	6.0-37	0	5	2	0	0
2018	1/1	2	1	3	1.0-3	0.0-0	0	0	0	0	0
Total	27/14	50	42	92	17.5-67	7.5-49	0	5	4	0	0

#### D.J. WONNUM'S SEASON HIGHS

Tackles	3 • Coastal Carolina, 2018
Tackles for Loss	1.0 • Coastal Carolina, 2018

## D.J. WONNUM'S CAREER HIGHS

Tackles	9 • Georgia, 2017
Tackles for Loss	3.0 • NC State, 2017
Sacks	2.0 • Tennessee, 2017
Pass Breakups	2 • Arkansas, 2017
	2 • Clemson, 2017
QB Hurries	2 • Texas A&M, 2016
Blocked PATs	1 • Vanderbilt, 2017

## D.J. WONNUM'S 2018 GAME-BY-GAME STATISTICS

Opp.	GS	UT	AT	TT	TFL	QBS	Misc.	
Coastal	*	2	1	3	1.0-3			
Georgia				DNP				
at Vanderbil	t			DNP				
at Kentucky								
Missouri								
Texas A&M								
Tennessee								
at Ole Miss								
at Florida								
Chattanooga	ı							
at Clemson								



# BRYSON 4 ALLEN-WILLIAMS

LB | 6-1 | 230 | SR | 3L

Ellenwood, Ga. (Cedar Grove)

- 2018 Vice Chair SEC Football Leadership Council
- 2015 SEC Academic Honor Roll

#### **CAREER VS. KENTUCKY**

- Tallied six tackles in 2016
- Had two tackles and a sack last season before suffering a season-ending shoulder injury

#### **QUICK HITS**

- Ranks 15th in the SEC with 4.0 tackles for loss
- $\bullet$  Led the Gamecocks with seven tackles, including 1.0 TFL, in the Vanderbilt win
- Logged five tackles, including a career-high 3.0 for loss, plus a sack in the win over Coastal Carolina
- $\bullet$  Granted a fifth year of eligibility after a season-ending shoulder injury derailed his 2017 campaign after three games
- Participated in non-contact drills during the 2017 spring season while continuing to rehab from the injury

#### **ALLEN-WILLIAMS' CAREER STATISTICS**

Year	GP/GS	UT	ΑT	TT	TFL	QBS	INT	PBU	QBH	FF	FR	
2014	12/2	18	9	27	2.5-12	0.5-3	0	0	5	1	1	_
2015	12/1	14	9	23	3.5-9	0.0-0	1	0	1	0	0	_
2016	13/7	46	29	75	8.5-38	2.0-20	2	1	1	1	1	
2017*	* 3/3	5	5	10	3.0-15	2.0-14	1	1	1	0	1	
2018	3/3	8	4	12	4.0-11	1.0-7	0	0	2	0	0	
Total	43/16	91	56	147	21.5-85	5.5-44	4	2	10	2	3	

<sup>\* -</sup> Granted a redshirt season

# **ALLEN-WILLIAMS' SEASON HIGHS**

Tackles	7 • Vanderbilt, 2018
Tackles for Loss	3.0 • Coastal Carolina, 2018
Sacks	1.0 • Coastal Carolina, 2018
QB Hurries	1 • Coastal Carolina, 2018
	1 • Vanderbilt, 2018

# ALLEN-WILLIAMS' CAREER HIGHS

Tackles	12 • Clemson, 2016
Tackles for Loss	3.0 • Coastal Carolina, 2018
Sacks	1.0 • 4 times
Interceptions	1 • 4 times
Pass Breakups	1 • Texas A&M, 2016
	1 • Missouri, 2017
QB Hurries	2 • Missouri, 2014
Forced Fumbles	1 • Florida, 2014
	1 • Florida, 2016
Fumble Recoveries	1 • Vanderbilt, 2014
	1 • Florida, 2016
	1 • NC State, 2017

#### **ALLEN-WILLIAMS' 2018 GAME-BY-GAME STATISTICS**

Opp.	GS	UT	AT	TT	TFL	QBS	Misc.
Coastal	*	4	1	5	3.0-10	1.0-7	1 QBH
Georgia	*	0	0	0			
at Vanderbil	t *	4	3	7	1,0-1		1 QBH
at Kentucky							
Missouri							
Texas A&M							
Tennessee							
at Ole Miss							
at Florida							
Chattanooga	ı						
at Clemson							



# T.J. Brunson

LB | 6-1 | 240 | JR | 2L

Columbia, S.C. (Richland Northeast)

- 2018 Wuerffel Trophy Watch List
- 2018 Preseason 2nd Team All-SEC Athlon Sports
- 2017 All-Bowl Team Associated Press

#### **CAREER VS. KENTUCKY**

• Led the Gamecocks with 12 tackles last season

#### **QUICK HITS**

- Was a captain for the Vanderbilt game and made four tackles
- Finished the Georgia game with five tackles and a half-sack, his first sack outside of the 2018 Outback Bowl win over Michigan
- Led the Gamecocks with six tackles in the victory over Coastal Carolina
- $\bullet$  Started all 13 games as a sophomore in 2017 and ranked second on the team with 88 tackles
- $\bullet$  Tied for the SEC lead and tied for fourth nationally with three fumble recoveries in 2017
- Scored his first career touchdown in the 2017 win over Arkansas, recovering a Razorback fumble and racing 73 yards to paydirt.
- Posted a game-high 13 tackles with his first two career sacks in the Outback Bowl win over Michigan to earn a spot on the Associated Press All-Bowl Team

#### **BRUNSON'S CAREER STATISTICS**

Year	GP/GS	UT	ΑT	TT	TFL	QBS	INT	PBU	QBH	FF	FR	
2016	11/0	8	4	12	0-0-0	0.0-0	0	0	1	0	0	_
2017	13/13	53	35	88	4.5-23	2.0-16	0	0	2	0	3	
2018	3/3	13	2	15	1.5-5	0.5-3	0	0	0	0	0	
Total	27/16	74	41	115	6.0-28	2.5-19	0	0	3	0	3	

# **BRUNSON'S SEASON HIGHS**

Tackles	6 • Coastal Carolina, 2018
Tackles for Loss	1.0 • Vanderbilt, 2018
Sacks	0.5 • Georgia, 2018

#### **BRUNSON'S CAREER HIGHS**

Tackles	16 • NC State, 2017
Tackles for Loss	2.0 • Michigan, 2017
Sacks	2.0 • Michigan, 2017
QB Hurries	1 • Texas A&M, 2016
	1 • Vanderbilt, 2017
	1 • Wofford, 2017
Fumble Recoveries	2 • Arkansas, 2017

#### **BRUNSON'S 2018 GAME-BY-GAME STATISTICS**

Opp.	GS	UT	ΑT	TT	TFL	QBS	Misc.	
Coastal	*	6	0	6				
Georgia	*	4	1	5	0.5-3	0.5-3		
at Vanderbilt	*	3	1	4	1.0-2			
at Kentucky								
Missouri								
Texas A&M								
Tennessee								
at Ole Miss								
at Florida								
Chattanooga	ı							
at Clemson								



6

# SHERROD GREENE

LB | 6-1 | 228 | SO | 1L

Rocky Mount, N.C. (Rocky Mount)

#### **CAREER VS. KENTUCKY**

• Picked up three tackles last season

#### **QUICK HITS**

- Made five tackles in the Vanderbilt win
- Set a career high with six tackles against Georgia
- Earned the opening day start against Coastal Carolina and made one tackle
- Collected 22 tackles including 18 solo stops as a true freshman, when he played in 10 games before missing three of the final five contests with injuries

#### **GREENE'S CAREER STATISTICS**

Year	GP/GS	UT	AT	TT	TFL	QBS	INT	PBU	QBH	FF	FR	
2017	10/2	18	4	22	0.0 - 0	0.0 - 0	0	0	0	0	0	
2018	3/3	6	6	12	0.0-0	0.0-0	0	0	0	0	0	
Total	13/5	24	10	3/1	0.0-0	0.0-0	0	0	0	0	0	

#### **GREENE'S SEASON HIGHS**

Tackles	6 • Georgia, 2018

#### **GREENE'S CAREER HIGHS**

Tackles	6 • Georgia, 2018

#### **GREENE'S 2018 GAME-BY-GAME STATISTICS**

Орр.	GS	UT	AI	II	TFL	QBS	Misc.	
Coastal	*	1	0	1				
Georgia	*	2	4	6				
at Vanderbil	t *	3	2	5				
at Kentucky								
Missouri								
Texas A&M								
Tennessee								
at Ole Miss								
at Florida								
Chattanooga	ι							
at Clemson								





# ROSENDO 42 LOUIS JR.

LB | 6-2 | 240 | FR | HS

Deerfield Beach, Fla. (Deerfield Beach)

#### **QUICK HITS**

- Logged three tackles in the Georgia game
- Made a fumble recovery and added two tackles in his collegiate debut, a win over Coastal Carolina
- Listed as the 22nd-ranked inside linebacker prospect in the nation by 247's composite rankings, and the No. 72 player from Florida for the class of 2018
- Rated as the No. 19 inside linebacker prospect by Rivals

#### **LOUIS' CAREER STATISTICS**

Year	GP/GS	UT	AT	TT	TFL	QBS	INT	PBU	QBH	FF	FR	
2018	2/0	4	1	5	0.0-0	0.0 - 0	0	0	0	0	1	

#### **LOUIS' SEASON HIGHS**

Tackles	3 • Georgia, 2018
Fumble Recoveries	1 • Coastal Carolina, 2018

## **LOUIS' CAREER HIGHS**

Tackles	3 • Georgia, 2018
Fumble Recoveries	1 • Coastal Carolina, 2018

#### **LOUIS' 2018 GAME-BY-GAME STATISTICS**

Opp.	GS	UT	AT	TT	TFL	QBS	Misc.	
Coastal		1	1	2			1 FR	
Georgia		3	0	3				
at Vanderbil	t			DNP				
at Kentucky								
Missouri								
Texas A&M								
Tennessee								
at Ole Miss								
at Florida								
Chattanoog	a							
at Clemson								



# DAMANI **STALEY**

LB | 6-0 | 225 | SO | 1L

Columbia, S.C. (Ridge View)

#### **QUICK HITS**

- Made one tackle in the Georgia game, his first stop against an SEC opponent
- Logged one tackle against Coastal Carolina, seeing the most significant action of his college career to date
- Did not record any statistics over six appearances in 2017

## STALEY'S CAREER STATISTICS

Year	GP/GS	UT	AT	TT	TFL	QBS	INT	PBU	QBH	FF	FR	
2017	6/0	0	0	0	0.0-0	0.0-0	0	0	0	0	0	_
2018	3/0	1	1	2	0.0 - 0	0.0 - 0	0	0	0	0	0	
Total	0/0	1	1	2	000	000	0	0	0	0	0	

#### STALEY'S SEASON HIGHS

Tackles		1 • Coastal Carolina, 2018
		1 • Georgia 2018

#### STALEY'S CAREER HIGHS

Tackles	1 • Coastal Carolina, 2018
	1 • Georgia, 2018

#### **STALEY'S 2018 GAME-BY-GAME STATISTICS**

Opp.	GS	UT	AT	TT	TFL	QBS	Misc.
Coastal		0	1	1			
Georgia		1	0	1			
at Vanderbilt	t	0	0	0			
at Kentucky							
Missouri							
Texas A&M							
Tennessee							
at Ole Miss							
at Florida							
Chattanooga	ı						
at Clemson							
at Clemson							



# ELDRIDGE 11 THOMPSON

LB | 6-1 | 229 | SR | 1L

Houston, Texas (White Station/Coffeyville C.C.)

#### **QUICK HITS**

- Made two tackles in the Vanderbilt win before leaving with an injury
- Matched his career high with two tackles against Georgia
- Came up with one tackle in the win over Coastal Carolina
- Played in all 12 regular-season games last season, making 10 tackles including eight solo stops, before missing the Outback Bowl

#### THOMPSON'S CAREER STATISTICS

Year	GP/GS	UT	ΑT	TT	TFL	QBS	INT	PBU	QBH	FF	FR	
2017	12/0	8	2	10	0.0 - 0	0.0 - 0	0	0	0	0	0	
2018	3/0	2	3	5	0.0-0	0.0-0	0	0	0	0	0	
Total	15/0	10	5	15	0.0-0	0.0-0	0	0	0	0	0	

#### THOMPSON'S SEASON HIGHS

Tackles	2 • Georgia, 2018
	2 • Vanderbilt, 2018

#### THOMPSON'S CAREER HIGHS

Tackles	2 • 5 times

## **THOMPSON'S 2018 GAME-BY-GAME STATISTICS**

Opp.	GS	UT	AT	TT	TFL	QBS	Misc.	
Coastal		1	0	1				
Georgia		0	2	2				
at Vanderbil	t	1	1	2				
at Kentucky	,							
Missouri								
Texas A&M								
Tennessee								
at Ole Miss								
at Florida								
Chattanooga	a							
at Clemson								



# JAVON CHARLESTON

DB | 6-1 | 187 | JR | 2L

Gurnee, III. (Warren)

#### • 2016 SEC Academic Honor Roll

#### **CAREER VS. KENTUCKY**

• Credited with one tackle on punt coverage in 2016

#### **QUICK HITS**

- Made his season debut against Georgia, logging one tackle
- Versatile special teams performer who led the Gamecocks with 10 special teams tackles in 2016 and six special teams tackles in 2017

#### CHARLESTON'S CAREER STATISTICS

СПА	KLEDI	ON	SCA	KEE	KSIAII	21162					
-Defe	ense-										
Year	GP/GS	UT	AT	TT	TFL	QBS	INT	PBU	QBH	FF	FR
2016	13/0	8	2	10	0.0-0	0.0-0	0	0	0	0	0
2017	13/0	5	1	6	0.0-0	0.0-0	0	1	0	0	2
2018	2/0	1	0	1	0.0-0	0.0-0	0	0	0	0	0
Total	28/0	14	3	17	0.0-0	0.0-0	0	1	0	0	2
-Recei	iving–										
Year	G	P/GS		Rec	Yds	A	lvg	TI	D	Long	3
2016	1	3/0		1	12	1	2.0		0	12	2
2017	1	3/0		0	0				0	-	-
2018		2/0		0	0				0	-	-
Total	2	28/0		1	12	1.	2.0		0	12	2

## **CHARLESTON'S SEASON HIGHS**

Tackles	1 • Georgia, 2018

### **CHARLESTON'S CAREER HIGHS**

Tackles	2 • Tennessee, 2016
	2 • Missouri, 2016
	2 • Vanderbilt, 2017
Pass Breakups	1 • Arkansas, 2017
Fumbles Recovered	1 • Missouri, 2017
	1 • Florida, 2017
Receptions	1 • Texas A&M, 2016
Yards Receiving	12 • Texas A&M, 2016
Long Reception	12 • Texas A&M, 2016

### **CHARLESTON'S 2018 GAME-BY-GAME STATISTICS**

Opp.	GS	UT	AT	TT	TFL	QBS	Misc.
Coastal				DNP			
Georgia		1	0	1			
at Vanderbi	lt	0	0	0			
at Kentucky	7						
Missouri							
Texas A&M							
Tennessee							
at Ole Miss							
at Florida							
Chattanoog	a					-	
at Clemson							



# DICKERSON

DB | 6-1 | 191 | FR | RS

Southern Pines, N.C. (Pinecrest)

#### **QUICK HITS**

- Made his collegiate debut in the win over Coastal Carolina
- Was expected to play a significant role in 2017 before an August shoulder injury required surgery and forced him to miss the season
- Did not participate in 2018 spring drills while recovering from his injury
- Rated the 27th-best player in the state of North Carolina and the 55th-best safety in the country by Rivals in 2016
- Ranked as the 37th-best player in North Carolina and the 93rd-best safety in the nation by 247Sports in 2016

#### **DICKERSON'S CAREER STATISTICS**

Year	GP/GS	UT	AT	TT	TFL	QBS	INT	<b>PBU</b>	QBH	FF	FR
2018	3/0	0	0	0	0.0 - 0	0.0 - 0	0	0	0	0	0

#### **DICKERSON'S SEASON HIGHS**

Tackles	

# DICKERSON'S CAREER HIGHS

Tackles		

Opp.	GS	UT	AT	TT	TFL	QBS	Misc.
Coastal		0	0	0			
Georgia		0	0	0			
at Vanderbil	t	0	0	0			
at Kentucky							
Missouri							
Texas A&M							
Tennessee							
at Ole Miss							
at Florida							
Chattanoog	a						
at Clemson							



26

# RASHAD FENTON

DB | 5-11 | 188 | SR | 3L

Miami, Fla. (Miami Carol City)

• 2018 Preseason 4th Team All-SEC - Athlon Sports

#### **CAREER VS. KENTUCKY**

• Marked down for four tackles in 2016, when he also returned a punt for five yards

#### **QUICK HITS**

- Tied for the SEC lead with two interceptions
- Tallied an interception against Vandy before leaving in the first half with an injury
- $\bullet$  Made his 20th career start vs. Georgia and had a big day, with four tackles, 1.0 tackle for loss and an interception

#### **FENTON'S CAREER STATISTICS**

-	•		
1 )	ete	n	60

Year	GP/GS	UT	AT	TT	TFL	QBS	INT	PBU	QBH	FF	FR
2015	10/0	2	0	2	0.0-0	0.0 - 0	0	0	0	0	0
2016	12/7	26	12	38	1.5-7	0.5-4	1	5	0	1	0
2017	13/11	42	6	48	1.0-1	0.0-0	1	8	1	0	1
2018	3/3	5	2	7	1.0-1	0.0 - 0	2	0	0	0	0
Total	38/21	<i>75</i>	20	95	3.5-9	0.5-4	4	13	1	1	1

#### -Kick Returns-

Year	GP/GS	No.	Yds	Avg	TD	Long
2015	10/0	14	365	26.1	1	96
2016	12/7	2	72	36.0	0	50
2017	13/11	10	209	20.9	0	31
2018	3/3	0	0		0	
Total	38/21	26	646	24.8	1	96

#### **FENTON'S SEASON HIGHS**

Tackles	4 • Georgia, 2018
Tackles for Loss	1.0 • Georgia, 2018
Interceptions	1 • Georgia, 2018
•	1 • Vanderhilt 2018

## **FENTON'S CAREER HIGHS**

Tackles	7 • Texas A&M, 2017
	7 • Georgia, 2017
Tackles for Loss	1.0 • 3 times
Sacks	0.5 • Tennessee, 2016
Interceptions	1 • 4 times
Pass Breakups	4 • Vanderbilt, 2017
Forced Fumbles	1 • Vanderbilt, 2016
Fumble Recoveries	1 • NC State, 2017
Kick Return Yards	118 • LSU, 2015

#### **FENTON'S 2018 GAME-BY-GAME STATISTICS**

Opp.	GS	UT	AT	TT	TFL	QBS	Misc.
Coastal	*	1	0	1			
Georgia	*	2	2	4	1.0-1		1 INT
at Vanderbil	t *	2	0	2			1 INT
at Kentucky							
Missouri							
Texas A&M							
Tennessee							
at Ole Miss							
at Florida							
Chattanooga	a						
at Clemson							

#### FENTON IN THE CAROLINA RECORD BOOKS

Single-Game

Category	No. (Ga	me)	Rank
Long Kick Return	96 (LSU	, 2015)	10th
Career			
Category	No.	Rank	Up Next
Kick Return Avg.	24.8	2nd	1. Deebo Samuel, 33.0 (2015-Pres.)



# NICK HARVEY

DB | 5-10 | 190 | SR | TR

Lancaster, Texas (Richmond Travis/Texas A&M)

#### **QUICK HITS**

- Logged two tackles in the Vanderbilt win, his 40th career collegiate game
- Was suspended for the first half of the Georgia game and did not appear in the second half
- Made three tackles vs. Coastal Carolina in his Gamecock debut but was ejected for targeting in the fourth quarter
- Joined the Gamecocks as a graduate transfer from Texas A&M and will be eligible to play his final season of college football in 2018
- Redshirted in 2017 but started 12 games at cornerback in 2016, leading the Aggies with 10 pass breakups
- Returned a punt for a touchdown in Texas A&M's 2016 win over Prairie View

#### HARVEY'S CAREER STATISTICS

HAKVE	. 1 3	CAR	CER	SIA	1131163						
Year GI	P/GS	UT	AT	TT	TFL	QBS	INT	$\mathbf{PBU}$	QBH	FF	FR
-Defense	e–										
2014* 1	3/1	10	4	14	1.0-3	0.0-0	0	0	0	0	0
2015* 1	3/0	19	10	29	2.0-2	0.0-0	0	4	0	0	0
2016* 12	2/12	46	20	66	1.5-1	0.0 - 0	1	10	0	0	1
2017				D	NP - Reds	hirt					
2018 2	2/0	5	0	5	0.0-0	0.0-0	0	0	0	0	0
Total 40	0/13	<i>80</i>	34	114	4.5-6	0.0-0	1	14	0	0	1
-Punt Returns-											
-Punt Re	eturns	s–									
–Punt Ro Year		s– P/GS		No.	Yds	A	vg	T	D	Lon	g
	GP			<b>No.</b> 4	<b>Yds</b> 62		<b>vg</b> 5.5	T	<b>D</b>	Lon 3	U
Year	<b>GP</b>	P/GS				15	•	T		3	U
Year 2014*	GP 1; 1;	<b>P/GS</b> 3/1			62	15	5.5	T	0	3	0 2
Year 2014* 2015*	GP 1; 1;	P/GS 3/1 3/0		4 1 1	62	15 2 73	5.5 2.0	Т	0	3	0 2
Year 2014* 2015* 2016*	1; 1; 12	P/GS 3/1 3/0		4 1 1	62 2 73	15 2 73	5.5 2.0	Т	0	3	0 2
Year 2014* 2015* 2016* 2017	GP 1; 1; 12	9/ <b>GS</b> 3/1 3/0 2/12		4 1 1 Di	62 2 73 NP - Redsh	15 2 73 nirt	5.5 2.0	Т	0 0 1	3	0 2 3

#### HARVEY'S SEASON HIGHS

Tackles	3 • Coastal Carolina, 2018
Tackles	3 • Coastal Carolina, 201

#### HARVEY'S CAREER HIGHS

11 • UCLA, 2016
1.5 • UCLA, 2016
1 • Mississippi State, 2016
2 • Arkansas, 2016
2 • Tennessee, 2016
2 • New Mexico State, 2016
1 • Prairie View • 2016

#### HARVEY'S 2018 GAME-BY-GAME STATISTICS

Opp.	GS	UT	ΑT	TT	TFL	QBS	Misc.	
Coastal		3	0	3				
Georgia				DNP				
at Vanderbil	t	2	0	2				
at Kentucky								
Missouri								
Texas A&M								
Tennessee								
at Ole Miss								
at Florida								
Chattanooga	a							
at Clemson								



# JAYCEE **HORN**

DB | 6-1 | 195 | FR | HS

Alpharetta, Ga. (Alpharetta)

#### **QUICK HITS**

- Came up with four tackles and a pass breakup in the Vanderbilt triumph
- Made five tackles, including one for loss, in his SEC debut against Georgia
- Started at nickel in the victory over Coastal Carolina, becoming just the seventh Gamecock true freshman to start the opener since 2009
- Collected three tackles and a sack in the win over the Chanticleers
- Selected as an Under Armour All-American and attended The Opening Finals camp
- Listed as the No. 22 cornerback prospect in the country, and 247's national composite rankings put him as the No. 206 overall recruit for the class of 2018
- Rivals ranks him as the 23rd-best player in Georgia, the 20th-best cornerback in the country and No. 189 overall

#### **HORN'S CAREER STATISTICS**

Year	GP/GS	UT	AT	TT	TFL	QBS	INT	PBU	QBH	FF	FR	
2018	3/2	10	2	12	2.0-10	1.0-7	0	1	0	0	0	

#### HORN'S SEASON HIGHS

Tackles	5 • Georgia, 2018
Tackles for Loss	1.0 • Coastal Carolina, 2018
	1.0 • Georgia, 2018
Sacks	1.0 • Coastal Carolina, 2018
Pass Breakups	1 • Vanderbilt, 2018

#### **HORN'S CAREER HIGHS**

Tackles	5 • Georgia, 2018
Tackles for Loss	1.0 • Coastal Carolina, 2018
	1.0 • Georgia, 2018
Sacks	1.0 • Coastal Carolina, 2018
Pass Breakups	1 • Vanderbilt, 2018

#### HORN'S 2018 GAME-BY-GAME STATISTICS

Opp.	GS	UT	ΑT	TT	TFL	QBS	Misc.
Coastal	*	2	1	3	1.0-7	1.0-7	
Georgia	*	5	0	5	1.0-3		
at Vanderbil	t	3	1	4			1 PBU
at Kentucky							
Missouri							
Texas A&M							
Tennessee							
at Ole Miss							
at Florida							
Chattanooga	a						
at Clemson							





# J.T.

DB | 5-10 | 191 | SR | TR

Mansfield, Texas (Mansfield/Rice)

## • 2015, 2016, 2017 Conference USA Commissioner's Honor Roll

#### **QUICK HITS**

- Tallied three tackles in the Vanderbilt win
- Came up with five tackles in his SEC debut, against Georgia
- Started his Gamecock debut, a win over Coastal Carolina, and made the first tackle of the game for Carolina
- Played in 32 games over three years with Rice, including 26 starting nods, before joining the Gamecocks as a graduate transfer

#### **IBE'S CAREER STATISTICS**

Year GP/GS	UT	AT	TT	TFL	QBS	INT	PBU	QBH	FF	FR
2015* 12/9	28	9	37	2.5-9	0.0 - 0	0	1	0	0	0
2016* 10/7	32	10	42	1.5-3	0.0-0	0	4	0	1	1
2017* 10/10	32	10	42	1.0-1	0.0 - 0	0	3	0	1	1
2018 3/3	8	1	9	0.0-0	0.0-0	0	0	0	0	0
Total 35/29	100	<i>30</i>	130	5.0-13	0.0-0	0	8	0	2	2
* - at Rice										

# IBE'S SEASON HIGHS

Tackles 5 • Georgia, 2018

#### **IBE'S CAREER HIGHS**

Tackles	13 • Pittsburgh, 2017
Tackles for Loss	1.0 • 4 times
Pass Breakups	2 • Baylor, 2016
Forced Fumbles	1 • Pittsburgh, 2017
	1 • Southern Miss, 2016
Fumble Recoveries	1 • Pittsburgh, 2017
	1 • Southern Miss, 2016

#### **IBE'S 2018 GAME-BY-GAME STATISTICS**

	• • • • • • • • • • • • • • • • • • • •		•					
Opp.	GS	UT	AT	TT	TFL	QBS	Misc.	
Coastal	*	1	0	1				
Georgia	*	4	1	5				
at Vanderbilt	*	3	0	3				
at Kentucky								
Missouri								
Texas A&M								
Tennessee								
at Ole Miss								
at Florida								
Chattanooga								
at Clemson								



29

# STEVEN MONTAC

DB | 5-10 | 186 | SR | 2L

Covington, Ga. (Newton/Coffeyville C.C.)

#### **CAREER VS. KENTUCKY**

- Made one tackle in 2016
- Missed last season's matchup with an injury

#### **QUICK HITS**

- Patrolled the skies well in the Vanderbilt win, with five tackles and a career-best three pass breakups
- Paced the Gamecocks with seven tackles in the Georgia game
- Started a season-opener for the first time as a Gamecock and made his first career half-sack in the win over Coastal Carolina
- Versatile defensive back who can play safety and nickel and could also see spot duty at cornerback in his final season
- Was hampered by a foot injury for the first four games of 2017 but recovered to lead the team with three interceptions

#### **MONTAC'S CAREER STATISTICS**

Year	GP/GS	UT	AT	TT	TFL	QBS	INT	${\bf PBU}$	QBH	FF	FR
2016	11/6	23	16	39	0.5-1	0.0-0	0	3	0	2	1
2017	10/2	14	5	19	1.0-8	0.0-0	3	2	1	1	0
2018	3/3	7	6	13	0.5-3	0.5-3	0	3	0	0	0
Total	24/11	44	27	71	2.0-12	0.5-3	3	8	1	.3	1

#### **MONTAC'S SEASON HIGHS**

Tackles	7 • Georgia, 2018
Tackles for Loss	0.5 • Coastal Carolina, 2018
Sacks	0.5 • Coastal Carolina, 2018
Pass Breakups	3 • Vanderbilt, 2018

# **MONTAC'S CAREER HIGHS**

Tackles	9 • Florida, 2016
Tackles for Loss	1.0 • Clemson, 2017
Sacks	0.5 • Coastal Carolina, 2018
Interceptions	1 • Vanderbilt, 2017
	1 • Clemson, 2017
	1 • Michigan, 2017
Pass Breakups	3 • Vanderbilt, 2018
QB Hurries	1 • Michigan, 2017
Forced Fumbles	1 • Missouri, 2016
	1 • USF, 2016
	1 • Georgia, 2017
Fumble Recoveries	1 • USF, 2016

#### **MONTAC'S 2018 GAME-BY-GAME STATISTICS**

Opp.	GS	UT	AT	TT	TFL	QBS	Misc.
Coastal	*	0	1	1	0.5-3	0.5-3	
Georgia	*	4	3	7			
at Vanderbilt	*	3	2	5			3 PBU
at Kentucky							
Missouri							
Texas A&M							
Tennessee							
at Ole Miss							
at Florida							
Chattanooga							
at Clemson							



# MUKUAMU

DB | 6-4 | 200 | FR | HS

Bossier City, La. (Parkway)

### **QUICK HITS**

- Tallied his first three collegiate tackles in the Georgia game
- Made his collegiate debut in the win over Coastal Carolina
- Rivals ranked him as the 19th-best player in the state of Louisiana and the 35th-best safety in the country

#### **MUKUAMU'S CAREER STATISTICS**

Year	GP/GS	UT	ΑT	TT	TFL	QBS	INT	PBU	QBH	FF	FR	
2018	3/0	2	1	3	0.0-0	0.0 - 0	0	0	0	0	0	

#### MUKUAMU'S SEASON HIGHS

Tackles	3 • Georgia, 2018
MUKUAMU'S CAREER HIGHS	
Tackles	3 • Georgia, 2018

### **MUKUAMU'S 2018 GAME-BY-GAME STATISTICS**

Opp.	GS	UT	AT	TT	TFL	QBS	Misc.
Coastal		0	0	0			
Georgia		2	1	3			
at Vanderbil	t	0	0	0			
at Kentucky							
Missouri							
Texas A&M							
Tennessee							
at Ole Miss							
at Florida							
Chattanooga	1				•		·
at Clemson							



# KEISEAN NIXON

DB | 5-10 | 193 | SR | 1L

Compton, Calif. (Salesian/Arizona Western)

#### **QUICK HITS**

24

- Made four tackles and swatted down two passes in the Vanderbilt game
- Set a career high with five tackles against Georgia
- Earned the opening day start against Coastal Carolina and made two tackles
- Was responsible for three turnovers despite limited playing time in 2017, including an interception returned for a touchdown against Arkansas
- Worked his way into the starting lineup in the Outback Bowl against Michigan, recording four tackles
- Played for rapper Snoop Dogg in the Snoop Youth Football League, a Pop Warnerage conference in California

#### **NIXON'S CAREER STATISTICS**

Year	GP/GS	UT	AT	TT	TFL	QBS	INT	$\mathbf{PBU}$	QBH	FF	FR	
2017	12/1	7	1	8	0.0-0	0.0-0	2	0	0	0	1	
2018	3/3	10	1	11	0.0 - 0	0.0 - 0	0	2	0	0	0	
Total	15/4	17	2	19	0.0-0	0.0-0	2	2	0	0	1	

#### **NIXON'S SEASON HIGHS**

Tackles	5 • Georgia, 2018
Pass Breakups	2 • Vanderbilt, 2018
•	

#### **NIXON'S CAREER HIGHS**

<u>Tackles</u>	4 • Michigan, 2017
Interceptions	1 • Arkansas, 2017
	1 • Clemson, 2017
Pass Breakups	2 • Vanderbilt, 2018
Fumble Recoveries	1 • Texas A&M, 2017

## **NIXON'S 2018 GAME-BY-GAME STATISTICS**

Opp.	GS	UT	AT	TT	TFL	QBS	Misc.
Coastal	*	2	0	2			
Georgia	*	5	0	5			
at Vanderbi	lt *	3	1	4			2 PBU
at Kentucky	r						
Missouri							
Texas A&M							
Tennessee							
at Ole Miss							
at Florida							
Chattanoog	a						
at Clemson							



# R.J. 10 RODERICK

DB | 6-0 | 207 | FR | HS

Summerville, S.C. (Cane Bay)

#### **QUICK HITS**

- Marked down for two tackles in his college debut, a victory over Coastal Carolina, and added two more tackles in the Georgia game
- Was an option quarterback at Cane Bay HS, scoring 10 touchdowns in only six games as a senior
- Selected to the Shrine Bowl of the Carolinas
- Ranked No. 21 among the Palmetto state's recruits for 2018, and is the 95th-ranked safety in the nation according to 247's composite rankings
- Rivals ranked him as the 18th-best player in the state of South Carolina

#### **RODERICK'S CAREER STATISTICS**

 Year
 GP/GS
 UT
 AT
 TT
 TFL
 QBS
 INT
 PBU
 QBH
 FF
 FR

 2018
 3/0
 3
 1
 4
 0.0-0
 0.0-0
 0
 0
 0
 0
 0
 0

#### **RODERICK'S SEASON HIGHS**

 Tackles
 2 • Coastal Carolina, 2018

 2 • Georgia, 2018

#### **RODERICK'S CAREER HIGHS**

 Tackles
 2 • Coastal Carolina, 2018

 2 • Georgia, 2018

#### **RODERICK'S 2018 GAME-BY-GAME STATISTICS**

Орр.	GS	UT	ΑT	TT	TFL	QBS	Misc.	
Coastal		1	1	2				
Georgia		2	0	2				
at Vanderbil	t	0	0	0				
at Kentucky	,							
Missouri								
Texas A&M								
Tennessee								
at Ole Miss								
at Florida								
Chattanoog	a							
at Clemson								



# JAMYEST WILLIAMS

DB | 5-8 | 182 | SO | 1L

Dacula, Ga. (Grayson)

#### • 2017 SEC All-Freshman Team - Coaches

#### **CAREER VS. KENTUCKY**

Had four tackles and a fumble recovery in 2017

#### **QUICK HITS**

- Has tallied three tackles in each of Carolina's first three games
- Repped at safety during fall camp but has also seen time at nickel and cornerback
- Named to the SEC All-Freshman Team in 2017 after logging 38 tackles plus important interceptions in victories over Missouri and Florida
- Missed two of the final three games in 2017 plus 2018 spring drills after suffering a shoulder injury in the Florida game

#### J. WILLIAMS' CAREER STATISTICS

Year	GP/GS	UT	ΑT	TT	TFL	QBS	INT	PBU	QBH	FF	FR	
2017	11/6	32	6	38	4.0-6	0.0-0	2	1	1	0	1	_
2018	3/0	7	2	9	0.0-0	0.0-0	0	0	0	0	0	
Total	14/6	39	8	47	4.0-6	0.0-0	2	1	1	0	1	

#### J. WILLIAMS' SEASON HIGHS

 Tackles
 3 • Coastal Carolina, 2018

 3 • Georgia, 2018

 3 • Vanderbilt, 2018

#### J. WILLIAMS' CAREER HIGHS

Tackles	10 • Texas A&M, 2017
Tackles for Loss	2.0 • Texas A&M, 2017
Interceptions	1 • Missouri, 2017
	1 • Florida, 2017
Pass Breakups	1 • Missouri, 2017
QB Hurries	1 • Texas A&M, 2017
Fumble Recoveries	1 • Kentucky, 2017

## J. WILLIAMS' 2018 GAME-BY-GAME STATISTICS

Opp.	GS	UT	AT	TT	TFL	QBS	Misc.
Coastal		2	1	3			
Georgia		3	0	3			
at Vanderbil	t	2	1	3			
at Kentucky	,						
Missouri							
Texas A&M							
Tennessee							
at Ole Miss							
at Florida							
Chattanoog	a						
at Clemson							





# BEN 45 ASBURY

LS | 6-0 | 199 | SR | 1L

Atlanta, Ga. (Holy Innocents/Berry College)

#### • 2017 SEC Academic Honor Roll

#### **QUICK HITS**

- Serves as Carolina's primary long snapper
- Missed spring drills in 2018 after undergoing offseason knee surgery
- $\bullet$  Played three games as a tight end in 2014 as a true freshman at Berry College in Rome, Ga.

#### **ASBURY'S CAREER STATISTICS**

Year	GP	UT	AT	TT	TFL	QBS	INT	$\mathbf{PBU}$	QBH	FF	FR	
2017	13	0	0	0	0.0-0	0.0-0	0	0	0	0	0	_
2018	3	0	0	0	0.0-0	0.0-0	0	0	0	0	0	
Total	16	0	0	0	0.0-0	0.0-0	0	0	0	0	0	



# DANNY **GORDON**

QB | 6-0 | 211 | SR | 1L

Worthington, Ohio. (Worthington/Miami (Ohio))

# • 2017 SEC Academic Honor Roll

#### **QUICK HITS**

- Serves as Carolina's primary holder on field goal and point after attempts
- Transferred to Carolina from Miami (Ohio), where he was a walk-on member of the football program in 2014.



# JOSEPH Charlton

P | 6-5 | 188 | JR | 1L

Columbia, S.C. (A.C. Flora)

- 2018 Preseason 2nd Team All-SEC Athlon Sports
- 2018 Preseason 2nd Team All-SEC SEC Media
- 2018 Ray Guy Award Watch List
- 2017 SEC Academic Honor Roll

#### **CAREER VS. KENTUCKY**

• Punted three times last season, averaging 40.7 yards per attempt

#### **QUICK HITS**

- Averaging 41.7 yards per punt, ninth in the SEC
- Launched a season-best 54-yard punt against Vanderbilt
- Punted five times against Georgia, including three fair catches and a long of 53
- Had one punt against Coastal Carolina, for 46 yards
- Earned preseason All-SEC honors prior to the start of the 2018 season
- $\bullet$  Ranked sixth in the SEC and 30th in the nation in punting, averaging 43.5 yards per punt last season
- Booted a 73-yard punt against Mizzou, the longest by a Gamecock since Marty Simpson had a 79-yard effort in 1992

#### **CHARLTON'S CAREER STATISTICS**

Year	GP	No.	Yards	Avg.	Long	TB	FC	<b>I20</b>	50+	
2017	13	55	2,390	43.5	73	4	13	15	17	
2018	3	9	375	41.7	54	0	7	3	2	
Total	16	64	2,765	43.2	73	4	20	18	19	

#### **CHARLTON'S SEASON HIGHS**

Punts	5 • Georgia, 2018
Long Punt	54 • Vanderbilt, 2018
Punting Average	46.0 • Coastal Carolina, 2018

#### **CHARLTON'S CAREER HIGHS**

Punts	8 • Michigan, 2017
Long Punt	73 • Missouri, 2017
Punting Average	52.7 • Clemson, 2017

#### **CHARLTON'S 2018 GAME-BY-GAME STATISTICS**

Орр.	Punts	Yards	Avg.	Long	TB	FC	I20
Coastal	1	46	46.0	46	0	1	0
Georgia	5	204	40.8	53	0	3	1
at Vanderbilt	3	125	41.7	54	0	3	2
at Kentucky							
Missouri							
Texas A&M							
Tennessee							
at Ole Miss							
at Florida							
Chattanooga							
at Clemson							



# PARKER **White**

74

PK | 6-5 | 200 | S0 | 1L

Mount Pleasant, S.C. (Wando)

#### **CAREER VS. KENTUCKY**

• Was 0-for-2 kicking field goals last season, missing from 52 and 54 yards

#### **QUICK HITS**

- Hit field goals of 33, 35 and 36 yards in the Vanderbilt win
- Made his first field goal attempt of the season, connecting from 26 yards out in the Georgia game
- Was perfect on seven extra point efforts against Coastal Carolina
- Owns 47 touchbacks on 68 career kickoffs, including a 3-for-3 mark in 2018
- $\bullet$  Joined the Gamecocks as a walk-on in January of 2017 as assumed the team's place-kicking duties in the fourth game of the season, against Louisiana Tech
- Was 10-for-11 on kicks inside of 40 yards and perfect on 26 PAT attempts in 2017, when he led the Gamecocks with 68 points

#### WHITE'S CAREER STATISTICS

-Place	kicking-	-							
Year	G	P ]	FG-A	Pct	Long	PAT	<b>-A</b>	Pts.	
2017	1.	3 1	4-25	.560	47	26-	-26	68	
2018	3	3	4-4	1.000	36	13-	13	25	
Total	1	6 1	8-29	.621	47	39-	39	93	
-Field	Goals-								
Year	M-A	Pct	01-19	20-29	30-39	40-49	<b>50</b> +	Lg	Blk
2017	14-25	.560	0-0	6-6	4-5	4-12	0-2	47	0
2010	6 6	1 000	0.0	1.1	2.2	0.0	0.0	26	0

#### WHITE'S SEASON HIGHS

.621

Total 18-29

Points	13 • Vanderbilt, 2018
Extra Points Made	7 • Coastal Carolina, 2018
Field Goals Made	3 • Vanderbilt, 2018
Field Goals Attempted	3 • Vanderbilt, 2018
Long Field Goal	36 • Vanderbilt, 2018

*7-8* 

4-12

0-2

0

#### WHITE'S CAREER HIGHS

Points	13 • Vanderbilt, 2018
Extra Points Made	7 • Coastal Carolina, 2018
Field Goals Made	3 • Tennessee, 2017
	3 • Vanderbilt, 2018
Field Goals Attempted	4 • Arkansas, 2017
Longest Field Goal	47 • Tennessee, 2017

## WHITE'S 2018 GAME-BY-GAME STATISTICS

Opp.	FGM-A	1-19	20-29	30-39	40-49	50+	Lg	Blk
Coastal								
Georgia	1-1		1-1				26	
at Vanderbilt	3-3			3-3			36	
at Kentucky								
Missouri								
Texas A&M								
Tennessee								
at Ole Miss								
at Florida								
Chattanooga								
at Clemson								