

#3/3 GEORGIA (1-0, 0-0) vs #24/24 SOUTH CAROLINA (1-0, 0-0) Williams-Brice Stadium (80,250), Columbia, S.C.

September 8, 2018, 3:30 pm ET

ON THE AIR

TELEVISION

| National Broadcast | CBS |
|-----------------------|-----------------|
| Play-by-Play | Brad Nessler |
| Analyst | |
| Sideline | Jamie Erdahl |
| RADIO | |
| Gamecock IMG Sports N | letwork |
| Play-by-Play | Todd Ellis |
| Analyst | Tommy Suggs |
| Sideline | Langston Moore |
| National Broadcast | ESPN |
| Play-by-Play | Bill Rosinski |
| Analyst | David Norrie |
| Sideline | Ian Fitzsimmons |
| Satellite Radio | Sirius 80/XM 80 |

QUICK FACTS

| LocationColumbia, S.C. | |
|------------------------|---|
| Founded | L |
| Enrollment 34.731 | L |

COACHING STAFF

| Head CoachWill Muschamp Alma MaterGeorgia (1994) South Carolina Record 16-11 (Third year) Career Record |
|--|
| Running Backs Bobby Bentley |
| Special Teams/Linebackers Coleman Hutzler |
| Nickels/Sam Linebackers Kyle Krantz* |
| Offensive Coord./WRBryan McClendon* |
| Outside Linebackers Mike Peterson* |
| Defensive Coord./DB Travaris Robinson |
| Asst. HC-Defense/DL Lance Thompson |
| Tight EndsPat Washington |
| Quarterbacks Dan Werner* |
| Offensive Line Eric Wolford |
| Strength & Conditioning Jeff Dillman |
| Head FB Athletics TrainerClint Haggard |

*Seated in the Press Box

COMMUNICATIONS

| Assistant AD/Communication | ns Steve Fink |
|----------------------------|--------------------|
| Fink Email fink | .sc@mailbox.sc.edu |
| Fink Office | 803-777-7987 |
| Fink Cell | 803-240-5268 |
| Associate Communications D | irKent Reichert |
| Associate Communications D | ir Rob Walden |
| Official Website www.gar | necocksonline.com |
| Twitter | @GamecockFB |
| | @GamecockFBInfo |
| | |









vs MARSHALL THUNDERING HERD: Sept. 15 - 7:30 pm - ESPNU Williams-Brice Stadium (80,250), Columbia, S.C. 2nd meeting between the two schools; Marshall won in Columbia in 1998, 24-21

SEC opener; Gamecocks have won 3 of last 4 over UGA in Williams-Brice Stadium

2018 SOUTH CAROLINA SCHEDULE

Gamecocks score TDs on 7 of first 9 possessions; Roll up 557 yards of offense in rout.

vs COASTAL CAROLINA: Sept. 1 - Noon ET - SEC Network

vs GEORGIA BULLDOGS: Sept. 8 - 3:30 pm ET - CBS Williams-Brice Stadium (80,250), Columbia, S.C.

Williams-Brice Stadium (80,250), Columbia, S.C.

at VANDERBILT COMMODORES: Sept. 22 - TBA - TBA Vanderbilt Stadium (39,790), Nashville, Tenn. Gamecocks have won school-record nine-straight and 16 of the last 18 over the 'Dores

at KENTUCKY WILDCATS: Sept. 29 - TBA - TBA Kroger Field (61,000), Lexington, Ky. Wildcats have won last four after Carolina won 13 of the previous 14 matchups

vs MISSOURI TIGERS: Oct. 6 - TBA - TBA Williams-Brice Stadium (80,250), Columbia, S.C. Gamecocks have won the last 2 to even the all-time series at 4-4 for the Mayor's Cup

vs TEXAS A&M AGGIES: Oct. 13 - TBA - TBA Williams-Brice Stadium (80,250), Columbia, S.C. Gamecocks looking for their first win ever against the Aggies, trail 4-0 in the series

vs TENNESSEE VOLUNTEERS: Oct. 27 - TBA - TBA Williams-Brice Stadium (80,250), Columbia, S.C. Muschamp is 6-0 vs. Volunteers; last six meetings decided by six points or less

Teams meet for the 1st time since '09; Rebs lead series 8-7, but haven't won since '04

Carolina has won five of the last eight after winning just four of the first 30 vs. Gators







vs CHATTANOOGA MOCCASINS: Nov. 17 - TBA - TBA Williams-Brice Stadium (80,250), Columbia, S.C. First gridiron meeting between the two schools

at OLE MISS REBELS: Nov. 3 - TBA - TBA Vaught-Hemingway Stadium (64,038), Oxford, Miss.

at FLORIDA GATORS: Nov. 10 - TBA - TBA

Ben Hill Griffin Stadium (88,548), Gainesville, Fla.

at CLEMSON TIGERS: Nov. 24 - TBA - TBA Memorial Stadium (81,500), Clemson, S.C. Tigers have won last four after Carolina put together a five-game winning streak

1

SC 49; CCU 15

SC: 1-0 Overall; 0-0 SEC

THE OPPONENT



GEORGIA

1-0 Overall; 0-0 SEC

| Head Coach | Kirby Smart |
|------------------|------------------------|
| Alma Mater | Georgia (1998) |
| Georgia Record | |
| Career Record | |
| Football Contact | Claude Felton |
| Email | cfelton@sports.uga.edu |
| Office | |
| Official Website | www.georgiadogs.com |

Bulldogs Schedule

| Sept. 1 | vs Austin Peay W, 45-0 |
|----------|----------------------------------|
| Sept. 8 | at South Carolina* 3:30 pn |
| Sept. 15 | vs Middle Tennessee7:15 pn |
| Sept. 22 | at Missouri*TBA |
| Sept. 29 | vs Tennessee*TBA |
| Oct. 6 | vs Vanderbilt*TBA |
| Oct. 13 | at LSU*TBA |
| Oct. 27 | vs Florida* (in Jacksonville)TBA |
| Nov. 3 | at Kentucky*TBA |
| Nov. 10 | vs Auburn*TBA |
| Nov. 17 | vs UMassTBA |
| Nov. 24 | vs Georgia TechTBA |
| *05.0 | - |

*SEC game

Series Capsule

| Series History UGA leads 50-18-2 |
|---|
| In Columbia UGA leads 20-10-2 |
| In Athens UGA leads 29-8-0 |
| At Neutral Site UGA leads 1-0-0 |
| First Meeting UGA 40, SC 0, 11/3/1894 |
| Last Meeting UGA 24, SC 10, 11/4/17 |
| Last Meeting in Cola UGA 28, SC 14, 10/9/16 |
| Last SC Win SC 38, UGA 35, 9/13/14 |
| Muschamp vs. Georgia1-5 |
| Smart vs. South Carolina2-0 |

Series Superlatives

| Most Points - SC |
|---|
| Most Points - GA 52 twice (1970 & 2015) |
| Most Points - Combined |
| SC 45, UGA 42 |
| Biggest Margin Victory - SC28 (2012) |
| SC 35, UGA 7 |
| Biggest Margin Victory - GA40 (1894) |
| UGA 40, SC 0 |
| Longest Winning Streak - SC 3 (2010-12) |
| Longest Winning Streak - GA 10 (twice) |
| (1908-1941 and 1966-1977) |
| |

CAROLINA VS. GEORGIA: This is the 71st meeting between these two bordering flagship state schools. Only Clemson (115) has faced the Gamecocks more often than Georgia. The Bulldogs lead the all-time series by a 50-18-2 margin,

including a 20-10-2 advantage when the game has been played in Columbia. However, Carolina has won three of the past four meetings between the two schools at Williams-Brice Stadium.

| Most Games Played | | | | |
|-------------------|----------------|-------|--|--|
| vs | s. South Car | olina | | |
| No | .Opponent | Games | | |
| 1. | Clemson | 115 | | |
| 2. | Georgia | 70 | | |
| 3. | NC State | 58 | | |
| 4. | North Carolina | a 57 | | |
| 5. | Wake Forest | 56 | | |
| | | | | |

Georgia has a 29-8 mark in the series when it's been contested in Athens, and a 1-0 mark when it's been at a neutral site. Since becoming SEC Eastern Division rivals in 1992, UGA owns a 17-9 advantage in the series, including an 8-5 mark in Columbia.

EVEN IN THE DECADE: The Gamecocks and Bulldogs have split the first eight games played in this decade evenly. Carolina won three-straight from 2010-12, its longest winning streak in the series, and again in 2014. Georgia has countered with wins in 2013 and in each of the past three contests, including a 24-10 win in Athens last year.

| South Carolina vs Georgia in the 2010s | | | | |
|--|---------------|------|---------------|--|
| Year | Score | Year | Score | |
| 2010 | SC 17, UGA 6 | 2014 | SC 38, UGA 35 | |
| 2011 | SC 45, UGA 42 | 2015 | UGA 52, SC 20 | |
| 2012 | SC 35, UGA 7 | 2016 | UGA 28, SC 14 | |
| 2013 | UGA 41, SC 30 | 2017 | UGA 24, SC 10 | |

THE LAST TIME THEY MET: Jake Fromm completed 16-of-22 passes for 196 yards and two scores to lead Georgia to a 24-10 win over Carolina on November 4, 2017 in Athens. The Bulldogs came into the contest as the newly-minted No. 1 team in the country according to the CFP rankings and posted their ninth-consecutive win of the season. Carolina's **Jake Bentley** hit on 21-of-35 passes for 227 yards with one touchdown, but was intercepted twice, as the Gamecocks fell to 6-3.

THE LAST TIME IN COLUMBIA: Hurricane Matthew forced a scheduling change, as the Gamecocks hosted Georgia in a rare Sunday afternoon game at Williams-Brice Stadium on October 9, 2016. The Bulldogs churned out 326 rushing yards on 50 carries in a 28-14 win. Carolina quarterback **Perry Orth** completed 26-of-36 passes for 288 yards, but was sacked five times. **Deebo Samuel** (4 catches, 90 yards) and **Hayden Hurst** (six catches, 86 yards) proved to be a solid one-two receiving punch.

WELL THAT'S DIFFERENT: After an 11-year stretch from 1998-2008 in which the teams did not score more than 38 points *combined*, the offense have had the better of it lately. In the last nine meetings, the winning team has scored at least 35 points six times and the teams have combined for over 70 points in five of those nine contests, including a record 87 points in 2011.

Number Comparison

| | SC | UGA |
|-----------------------|-------|-------|
| Record | 1-0 | 1-0 |
| Points/Game | 49.0 | 45.0 |
| Opp. Points/Game | 15.0 | 0.0 |
| 11 | | |
| Rushing Attempts | 38 | 33 |
| Yards Rushing/Game | 263.0 | 284.0 |
| Yards Per Rush | 6.9 | 8.6 |
| Opp. Rushing Attempts | 39 | 29 |
| Opp. Yards Rush/Game | 126.0 | 91.0 |
| Opp. Yards/Rush | 3.2 | 3.1 |
| Passes Attempted | 35 | 27 |
| Passes Completed | 25 | 21 |
| Yards Pass/Game | 294.0 | 224.0 |
| Opp. Passes Attempted | 18 | 21 |
| Opp. Passes Completed | 13 | 13 |
| Opp. Yards Pass/Game | 112.0 | 61.0 |
| Total Plays | 73 | 60 |
| Total Offense | 557 | 508 |
| Avg. Yards/Game | 557.0 | 508.0 |
| Avg. Yards/Play | 7.6 | 8.5 |
| Opp. Total Plays | 57 | 50 |
| Opp. Total Offense | 238.0 | 152 |
| Opp. Total Yards/Game | 238.0 | 152.0 |
| Opp. Total Yards/Play | 4.2 | 3.0 |
| | | |
| 3rd Down Conv. | 56% | 44% |
| Opp. 3rd Down Conv. | 22% | 15% |
| 4th Down Conv. | 2-3 | 0-0 |
| Opp. 4th Down Conv. | 0-0 | 0-1 |
| Avg. Poss. Time/Game | 30:02 | 26:59 |

MAKING A POINT: After playing 34 times from 1971-2008 without scoring 30 points in any single contest, Carolina has tallied 30-plus points in five of the last nine meetings against the Bulldogs.

MUSCHAMP VS. GEORGIA: South Carolina head coach **Will Muschamp** owns a 1-5 record as a head coach against his alma mater. The 1994 Georgia grad lost each of his first three encounters before posting a 38-20 win in 2014, all as the head coach at Florida. All four of those games were played in Jacksonville. He is 0-2 against Georgia as the Gamecocks' head coach, losing by 28-14 and 24-10 margins.

GEORGIA ON MY MIND: This is one game that Carolina offensive coordinator/wide receivers coach **Bryan McClendon** has to have circled. A 2005 Georgia graduate, McClendon spent his entire coaching career with the Bulldogs prior to joining Will Muschamp's staff on Dec. 23, 2015. During his time in Athens, McClendon served as the Bulldogs' interim head coach and led his team to the 2016 TaxSlayer Bowl win over Penn State.

IT JUST MEANS MORE: The Peach State is well-represented on Carolina's roster, as 24 players claim Georgia as their home state. That figures to 21 percent of the Gamecocks' 113-man roster.



2018 SEC Standings

EASTERN DIVISION

| | SEC | PCT | PF | PA | ALL PCT | PF | PA |
|-------------|-----|------|----|----|-----------|----|----|
| S. Carolina | 0-0 | .000 | 0 | 0 | 1-0 1.000 | 49 | 15 |
| Florida | 0-0 | .000 | 0 | 0 | 1-0 1.000 | 53 | 6 |
| Georgia | 0-0 | .000 | 0 | 0 | 1-0 1.000 | 45 | 0 |
| Kentucky | 0-0 | .000 | 0 | 0 | 1-0 1.000 | 35 | 20 |
| Missouri | 0-0 | .000 | 0 | 0 | 1-0 1.000 | 51 | 14 |
| Vanderbilt | 0-0 | .000 | 0 | 0 | 1-0 1.000 | 35 | 7 |
| Tennessee | 0-0 | .000 | 0 | 0 | 0-1 .000 | 14 | 40 |

WESTERN DIVISION

| | SEC | PCT | PF | PA | ALL PCT | PF | PA |
|------------|-------|------|----|----|-----------|----|----|
| Alabama | 0-0 | .000 | 0 | 0 | 1-0 1.000 | 51 | 14 |
| Arkansas | 0-0 | .000 | 0 | 0 | 1-0 1.000 | 55 | 20 |
| Auburn | 0-0 | .000 | 0 | 0 | 1-0 1.000 | 21 | 16 |
| LSU | 0-0 | .000 | 0 | 0 | 1-0 1.000 | 33 | 17 |
| Miss State | 0-0 | .000 | 0 | 0 | 1-0 1.000 | 63 | 6 |
| Ole Miss | 0-0 | .000 | 0 | 0 | 1-0 1.000 | 47 | 27 |
| Texas A&N | 1 0-0 | .000 | 0 | 0 | 1-0 1.000 | 59 | 7 |

Last Week in the SEC

South Carolina 49, Coastal Carolina 15 Texas A&M 59, Northwestern State 7 Ole Miss 47, Texas Tech 27 Georgia 45, Austin Peay 0 Kentucky 35, Central Michigan 20 Auburn 21, Washington 16 West Virginia 40, Tennessee 14 Missouri 51, UT Martin 14 Arkansas 55, Eastern Illinois 20 Florida 53, Charleston Southern 6 Mississippi State 63, Stephen F. Austin 6 Vanderbilt 35, Middle Tennessee 7 Alabama 51, Louisville 14 LSU 33, Miami (Fla.) 17

This Week in the SEC

*Georgia at South Carolina, 3:30 pm Mississippi State at Kansas State, Noon Nevada at Vanderbilt, Noon Arkansas State at Alabama, 3:30 pm Southern Illinois at Ole Miss, 4 pm East Tennessee State at Tennessee, 4 pm Southeastern Louisiana at LSU, 7 pm Wyoming at Missouri, 7 pm Clemson at Texas A&M, 7 pm Arkansas at Colorado State, 7:30 pm Alabama State at Auburn, 7:30 pm *Kentucky at Florida, 7:30 pm

Next Week in the SEC

Marshall at South Carolina, 7:30 pm Murray State at Kentucky, Noon UTEP at Tennessee, Noon Vanderbilt at Notre Dame, 2:30 pm *LSU at Auburn, 3:30 pm Colorado State at Florida, 4 pm North Texas at Arkansas, 4 pm *Alabama at Ole Miss, 7 pm Middle Tennessee at Georgia, 7:15 pm Louisiana-Lafayette at Miss State, 7:30 pm Missouri at Purdue, 7:30 pm Louisiana-Monroe at Texas A&M, 7:30 pm

All times Eastern *SEC game

A South Carolina win over Georgia would...

♦ Snap the Gamecocks' three-game losing streak against Georgia. The Gamecocks last defeated the Bulldogs in 2014 by a 38-35 count in Columbia.

♦ Give the Gamecocks a win over a top-5 squad for the first time since defeating No. 5 Missouri, 27-24 in two overtimes on October 26, 2013 in Columbia, Mo.

◆ Improve the Gamecocks' all-time record in SEC openers to 13-14. The Gamecocks have won 12 of their first 26 SEC season-opening contests, including a 3-6 mark at Williams-Brice Stadium.

YOU ARE LOOKING LIVE: The conference portion of the 2018 season gets underway when the No. 24/24 South Carolina Gamecocks (1-0, 0-0 SEC) host the No. 3/3 Georgia Bulldogs (1-0, 0-0 SEC) in an SEC Eastern Division showdown on Saturday, September 8. Kick time is set for 3:30 pm ET at Williams-Brice Stadium (80,250) in Columbia. The 2018 matchup will mark the 19th time that Carolina has opened its SEC slate against Georgia, with the Bulldogs holding an 11-7 advantage in those contests.

TV COVERAGE: CBS will be on hand to televise the SEC opener. Brad Nessler and Gary Danielson will be in the booth with Jamie Erdahl working the sidelines. It's the first time the CBS "A" team has called a South Carolina game since the 2014 contest against Georgia.

NATIONAL RADIO: Bill Rosinski and David Norrie will be in the booth and Ian Fitzsimmons will patrol the sidelines for ESPN's national radio broadcast.

SEC NATION: The SEC Network's traveling pregame show, SEC Nation Presented by Pilot Flying J, will be in Columbia as well. The show will air live from 10 a.m. – Noon ET from Gamecock Park. Laura Rutledge hosts the show, navigating the Saturday morning conversations with analysts Tim Tebow, Marcus Spears and Paul Finebaum, along with reporter Lauren Sisler. This will be SEC Nation's fourth time in Columbia and the Gamecocks' seventh total appearance on the show. In addition to the live show Saturday, Gamecock Park will play host Friday to The Paul Finebaum Show Presented by Johnsonville, which airs from 3-7 p.m. on SEC Network. Fans are invited to catch all four hours of #FinebaumFridav from the Gamecock Park set.

A HISTORY LESSON: 2018 marks the 125th season of intercollegiate football at South Carolina. It is the 112th-consecutive year in which South Carolina has competed on the gridiron. The University did not field a team in either 1893 or 1906. Carolina owns an all-time record of 602-573-44.

SEC HISTORY: The South Carolina Gamecocks are in their 27th year in the Southeastern Conference. South Carolina and Arkansas joined the league prior to the 1992 campaign. The Gamecocks earned their lone SEC Eastern Division title in 2010. The Gamecocks are 90-117-1 (.435) all-time in SEC regular-season play, but are 35-29 (.547) in conference action since the start of the

2010 season. With a 5-3 mark and sole possession of second place in the SEC East in 2017, the Gamecocks won five or more conference games for just the eighth time in 26 years since joining the SEC.

SEC OPENERS: The Gamecocks are 12-14 in SEC openers. They are 3-6 when opening the SEC season at home and 9-8 when they begin their SEC slate on the road. Eighteen of South Carolina's previous 26 SEC openers have come against Georgia, with the Bulldogs holding an 11-7 advantage in those contests, including a 4-3 mark at Williams-Brice Stadium in Columbia and a 7-4 mark when the teams have opened the SEC slate at Sanford Stadium in Athens, Ga.

ABOUT LAST WEEK: Jake Bentley completed 22-of-29 passes for 250 yards and a career-high four touchdowns as South Carolina routed Coastal Carolina by a 49-15 margin last Saturday afternoon in Columbia. **Rico Dowdle** added 105 yards on the ground as the Gamecocks churned up 263 rushing yards. The Gamecocks scored on seven of their first nine possessions in the contest, as the 49 points were the fourth-highest opening day point total in school history. Meanwhile, the Gamecock defense limited the Chanticleers to just 238 yards of offense in the victory.

| MOST POINTS SCORED BY SOUTH | | | | |
|-----------------------------------|----|-------------------------|------|-------|
| CAROLINA IN SEASON OPENERS | | | | |
| 1. | 56 | East Carolina | 2011 | 56-37 |
| | 56 | Citadel | 1985 | 56-17 |
| 3. | 53 | Erskine | 1938 | 53-0 |
| 4. | 49 | Coastal Carolina | 2018 | 49-15 |
| 5. | 48 | Newberry | 1944 | 48-0 |

BIG OFFENSIVE OUTPUT: The Gamecocks had one of their top offensive games in recent memory in the win over Coastal:

* 49 points - the most since hanging 70 on the Chants in 2013.

* 557 yards of total offense - the first 500-yard game since collecting 588 against Western Carolina in 2016.

* 32 first downs - the most since logging 32 against Kentucky in 2014.

* 5 passing touchdowns - the most since throwing for five TD passes at Auburn in 2014.

SUCCESSFUL OPENING ACTS: The Gamecocks improved to 84-37-4 (.688) in 125 season openers. Carolina has won 18 of its last 19 season openers dating back to 2000, with the only loss in that stretch coming to Texas A&M in 2014. Carolina now owns a 71-19-4 record in the 94 seasons in which they opened the season at home.

3

GAME NOTES

EARLY AND OFTEN: The Gamecocks put up 28 first-half points in the win over Coastal Carolina. It was the most first-half points in a seasonopening game for South Carolina since they hung 31 against Ball State in a 38-20 win on September 5, 1998.

NOT IN OUR HOUSE: The Gamecocks have now won 14-straight season-opening games against non-conference opponents, dating back to a 10-0 setback at NC State to open the 1999 campaign. The last non-conference opponent to win a season opener at Williams-Brice Stadium was Miami (Fla.) in 1986.

OPENING DAY BESTS: Jake Bentley and Rico Dowdle both put themselves into the top dozen in season-opening performances in school history:

Top Rushing Games In Season Openers

- 1. 187 Duce Staley, UCF (1996)
- 2. 160 Harold Green, Duke (1989)
- 153 George Rogers, Pacific (1980) 3.
- 4 120 Brandon Bennett, Georgia (19994)
- Derek Watson, NC State (1999) 5. 118
- 6. 115 Mike Davis, North Carolina (2013)
- Derek Watson, N. Mexico St.(2000) 7. 114
- 113 Mike Dingle, Duke (1990) 8.
- 113 Carl West, Pacific (1980)
- Marcus Lattimore, E. Carolina (2011) 10. 112
- 11. 110 Marcus Lattimore, Vanderbilt (2012) 12. 105 Rico Dowdle, Coastal Carolina (2018)

Top Passing Games In Season Openers

- 1. 405 Steve Taneyhill, Georgia (1994) 2.
- 366 Dylan Thompson, Texas A&M (2014) 3. 330
- Blake Mitchell, UCF (2005) 4. 329 Todd Ellis, Appalachian State (1987)
- 5. 318 Bill Troup, Virginia (1972)
- 290 Todd Ellis, North Carolina (1988) 6.
- 7. 250 Jake Bentley, Coastal Carolina (2018)
- Allen Mitchell, The Citadel (1984) 8. 238
- 9. 236 Anthony Wright, UCF (1996)
- 10. 220 Phil Petty, Boise State (2001)

IN THE POLLS: The Gamecocks began the 2018 season just outside the top-25, ranking 26th in both the Associated Press and Coaches' polls. The Gamecocks are currently ranked 24th in both the AP and Coaches polls. It's the first time they have been ranked in the AP top-25 since September of 2014.

BEATING THE BEST: Georgia enters the game as the nation's third-ranked team in the Associated Press poll. A win over the Bulldogs would tie for the second-best victory in Carolina history, based on A.P. rankings. Five of Carolina's top seven wins based on the AP rankings have come since 2009, including a win over top-ranked Alabama in 2010. Here are the top-10 wins in school history:

| No. | Date | Opponent A | AP Rank | Score |
|-----|----------|------------------|---------|-------|
| 1. | 10/09/10 | vs Alabama | 1 | 35-21 |
| 2. | 10/24/81 | at North Carolin | a 3 | 31-13 |
| 3. | 09/24/09 | vs Ole Miss | 4 | 16-10 |
| 4. | 10/06/12 | vs Georgia | 5 | 35-7 |
| | 10/26/13 | at Missouri | 5 | 27-24 |
| 6. | 09/24/88 | vs Georgia | 6 | 23-10 |
| | 09/13/14 | vs Georgia | 6 | 38-35 |
| 8. | 10/04/07 | vs Kentucky | 8 | 38-23 |
| | 11/21/87 | vs Clemson | 8 | 20-7 |
| | 11/14/53 | at West Virginia | 8 | 20-14 |

DID YOU KNOW ?: With Georgia coming into the game as the No. 3 team in the nation, South Carolina has now faced a top-5 ranked team in 12 of the past 13 seasons, according to the A.P. poll.

GIVE THE KEYS TO BENTLEY: Junior Jake Bentley triggers the Carolina offense. The 6-4, 224-pounder from Opelika, Ala., owns a 14-7 record as a starting signal-caller. Bentley was impressive in the season-opening win over Coastal Carolina, completing 22-of-29 passes for 250 yards with a career-best four touchdowns. With the 22 completions and four touchdown passes, he moved into the top-10 in school history for both career completions (392) and TD passes (31).

BE LIKE MIKE: Fifth-year senior Michael Scarnecchia is the only other quarterback on the roster that has thrown a pass in a game. He tossed his first career touchdown strike in the win over Coastal, hooking up with Randrecous Davis from 27-yards out. The cerebral Scarnecchia, who earned a finance degree in May, was recognized as the 2017 Dr. Harris Pastides Outstanding Student-Athlete. He is on record naming Andrew Carnegie, John D. Rockefeller and Shakespeare as the three people in history he would most like to have dinner with.

CAROLINA QUARTERBACKS:

| | 2018 | Career |
|----------------|---------------|--------------------|
| Player | C-A-I-Yds-TD | C-A-I-Yds-TD |
| Jake Bentley | 22-29-0-250-4 | 392-613-16-4464-31 |
| M. Scarnecchia | 3-6-0-44-1 | 4-7-0-53-1 |

FOUR SCORE AND FOUR YEARS AGO: Jake

Bentley threw four touchdown passes in the season-opening win over Coastal Carolina. He connected on scoring tosses of 8, 24, 22 and 8 yards out to four different receivers. The last Gamecock quarterback to throw four or more TD passes in a game was Dylan Thompson, who threw 5 touchdown passes at Auburn in 2014.

JUNIOR RUSHING QUARTET: The Gamecocks feature a stable of four junior running backs. Rico Dowdle got the start in the win over Coastal, and responded with 105 yards on 15 carries, a 7.0-yard average, with one score, and also caught a 22-yard TD pass. It was Dowdle's fourthcareer 100-yard rushing game. With 1,120 career rushing yards, he ranks 39th in school history. Just 68 yards and three notches below him is A.J. Turner, who ranks 42nd on the career rushing list with 1,052 yards. Turner also is one of the squad's top special teams performers. Ty'Son Williams, who spent one year at North Carolina, had one of his better games as a Gamecock in the opener, rushing 11 times for 82 yards and a touchdown. Mon Denson sat out the opener with a hamstring iniury.

| mjury. | | | | |
|-------------------------|---------------|---------------|--|--|
| CAROLINA RUNNING BACKS: | | | | |
| | 2018 | Career | | |
| Player | Rush-Yards-TD | Rush-Yards-TD | | |
| Rico Dowdle | 15-105-1 | 214-1120-9 | | |
| A.J. Turner | 2-24-0 | 216-1052-6 | | |
| Ty'Son Williams | 11-82-1 | 125-610-2 | | |
| Mon Denson | 0-0-0 | 41-152-2 | | |
| Slade Carroll | 4-46-0 | 4-46-0 | | |

Quarterback Numbers

PASS ATTEMPTS - CAREER

| 1. | Todd Ellis (1986-89) | 1,350 |
|-----|---------------------------|-------|
| 2. | Steve Taneyhill (1992-95) | 1,245 |
| 3. | Stephen Garcia (2008-11) | 1,021 |
| | Phil Petty (1998-2001) | |
| 5. | Anthony Wright (1995-98) | 796 |
| 6. | Blake Mitchell (2004-07) | 794 |
| 7. | Connor Shaw (2010-13) | 733 |
| 8. | Tommy Suggs (1968-70) | 672 |
| 9. | Dylan Thompson (2011-14) | 669 |
| 10. | Bobby Fuller (1990-91) | 634 |
| | • | |

Jake Bentley (2016-18) 613

PASS COMPLETIONS - CAREER

| 1. | Steve Taneyhill (1992-95) | 753 |
|-----|---------------------------|-------|
| 2. | Todd Ellis (1986-89) | 747 |
| 3. | Stephen Garcia (2008-11) | 589 |
| 4. | Blake Mitchell (2004-07) | 482 |
| 5. | Connor Shaw (2010-13) | 480 |
| 6. | Phil Petty (1998-01) | 454 |
| 7. | Anthony Wright (1995-98) | 432 |
| 8. | Jake Bentley (2016-18) | . 392 |
| 9. | Dylan Thompson (2011-14) | 390 |
| 10. | Bobby Fuller (1990-91) | 373 |

COMPLETION PERCENTAGE - CAREER

| (Min. | 150 | attem | pts) |
|-------|-----|-------|------|
|-------|-----|-------|------|

| (Min. 150 attempts) |
|---|
| 1. Connor Shaw (2010-13) |
| 2. Jake Bentley (2016-18)63.9 (392 of 613) |
| 3. Blake Mitchell (2004-07)60.7 (482 of 794) |
| 4. Steve Taneyhill (1992-95) 60.5 (753 of 1245) |
| 5. Bobby Fuller (1990-91) 58.8 (373 of 634) |
| 6. Dylan Thompson (2011-14)58.3 (390 of 669) |
| 7. Stephen Garcia (2008-11)57.7 (589 of 1021) |
| 8. Perry Orth (2013-16) |
| 9. Chris Smelley (2006-08) |
| |
| 10. Todd Ellis (1986-89)55.3 (747 of 1350) |
| PASSING YARDS - CAREER |
| |
| |
| 2. Steve Taneyhill (1992-95)8,782 |
| 3. Stephen Garcia (2008-11)7,597 |
| 4. Connor Shaw (2010-13)6,074 |
| 5. Blake Mitchell (2004-07)5,992 |
| 6. Anthony Wright (1995-98)5,681 |
| 7. Phil Petty (1998-01)5,652 |
| 8. Dylan Thompson (2011-14)5,391 |
| 9. Tommy Suggs (1968-70)4,916 |
| 10. Bobby Fuller (1990-91)4,896 |
| |
| Jake Bentley (2016-18) 4,464 |
| |
| PASSING TOUCHDOWNS - CAREER |
| PASSING TOUCHDOWNS - CAREER |
| 1. Steve Taneyhill (1992-95)62 |
| Steve Taneyhill (1992-95) |
| 1. Steve Taneyhill (1992-95) |



SAMUEL IS KING: One of the most electrifying players in college football is 6-0, 210-pound senior Deebo Samuel. Samuel has earned numerous preseason All-America and All-SEC accolades as a wide receiver, kick returner and all-purpose performer. In 2016, Samuel had 1,320 all-purpose yards and became one of just six Power 5 players in the past five years to record a passing, rushing, receiving and kickoff-return touchdown in the same season. He scored six TDs in three games a year ago before suffering a season-ending injury. In the 2018 season opener, Samuel caught a game-high seven passes for 56 yards and a touchdown, rushed once for 11 yards and returned two kickoffs for 45 yards.

LEADER IN THE CLUBHOUSE: With two kick returns against Coastal, Deebo Samuel now owns 21 career kick returns, giving him enough chances to qualify for the school's career kickoff return record. With a 33.0-yard average, Samuel is well in front of challengers Rashad Fenton (24.8 from 2015-18) and Kent Hagood (24.7 from 1981-85) as the school's record-holder.

NO SECOND FIDDLE: While Deebo Samuel has received much of the preseason accolades, and rightly so, junior Bryan Edwards is statistically the Gamecocks' top receiver. With two seasons left on his eligibility clock, Edwards could rank among the greatest wide receivers in school history before he is through. He has started and has caught a pass in all 26 games in which he has appeared for the Garnet & Black.

| CAROLINA WIDE RECEIVERS: | | | | |
|--------------------------|--------------|--------------|--|--|
| | 2018 | Career | | |
| Player | Rec-Yards-TD | Rec-Yards-TD | | |
| Bryan Edwards | 4-53-1 | 112-1436-10 | | |
| Deebo Samuel | 7-56-1 | 93-1250-6 | | |
| Shi Smith | 4-61-0 | 33-467-3 | | |
| OrTre Smith | 1-11-0 | 31-337-3 | | |
| Randrecous Davis | 1-27-1 | 11-127-1 | | |
| Chavis Dawkins | 0-0-0 | 10-87-0 | | |
| Chad Terrell | 0-0-0 | 3-20-0 | | |
| Josh Vann | 2-10-0 | 2-10-0 | | |
| Bailey Hart | 1-11-0 | 1-11-0 | | |

REPLACING HAYDEN: The Gamecock offense has four upperclassmen ready to step into the tight end vacancy created when All-SEC performer Hayden Hurst went to the NFL as a firstround draft pick. Seniors K.C. Crosby and Jacob August, and juniors Kyle Markway and Kiel Pollard all saw extensive action in the season opener, with Pollard catching his first career touchdown. CAROLINA TIGHT ENDS:

| | 2018 | Career | | |
|--------------|--------------|--------------|--|--|
| Player | Rec-Yards-TD | Rec-Yards-TD | | |
| K.C. Crosby | 1-14-0 | 26-242-4 | | |
| Jacob August | 0-0-0 | 15-158-1 | | |
| Kyle Markway | 0-0-0 | 3-57-0 | | |
| Kiel Pollard | 2-12-1 | 4-34-1 | | |

O-LINE EXPERIENCE: Despite losing a pair of starters in Cory Helms and Alan Knott off the offensive line from a year ago, the Gamecocks front unit boasts a wealth of experience with 76 combined starts. Senior left guard Zack Bailey owns the most starts on the team with 27 and has been given some preseason All-SEC recognition. Fifth-year junior Donell Stanley moves to center this season where he is a Rimington Award candidate. He has made 14 career starts. Senior left tackle Dennis Daley, a former junior college transfer, moved into the starting lineup early in the 2017 season and has now made 12-straight starts. Highly-regarded redshirt sophomore right guard Sadarius Hutcherson and senior right tackle Blake Camper, have each made five starts. Senior Malik Young, who is listed with the second-team unit, has made 13 career starts.

WONNUM CAPTAINS THE D: Junior Buck D.J. Wonnum was selected a team captain a year ago as a sophomore, and is the leader up front. A two-time SEC Defensive Lineman of the Week, Wonnum was voted the Gamecocks' Most Productive Defensive Player in 2017 after logging 13.0 tackles for loss, including 6.0 sacks. He had three tackles, including a tackle for loss, in the season opener before leaving with an ankle injury.

IAVON LAYS DOWN THE LAW: Junior defensive tackle Javon Kinlaw is a force in the middle of the line. Down to around 305 pounds after coming in a year ago at about 340, Kinlaw is on track to have a big year. He collected five tackles in the season opener including 1.5 tackles for loss and a half sack.

B-A-W IS B-A-C-K: After missing much of last season following a season-ending shoulder injury, senior Bryson Allen-Williams is back and better than ever. Listed as the starter at SAM linebacker, Allen-Williams can also put his hand in the dirt and give Carolina a solid rush off the edge. He accounted for five tackles in the season opening win, including 3.0 tackles for loss and a sack along with a quarterback hurry. Off the field, he is the Vice Chair of the SEC Football Leadership Council.

CLEARANCE CLARENCE: The NCAA gave freshman defensive lineman Josh Belk a waiver just prior to the start of the season making him eligible for the 2018 season. Belk graduated from Lewisville (S.C.) High School in December 2017 and enrolled at Clemson before transferring to Carolina this summer due to a family situation.

GETTING IN THE SACK: The Gamecocks recorded 26 sacks a year ago, with D.J. Wonnum recording six of those. The Gamecocks recorded three sacks in the season opener against a team that only attempted 18 passes. Here are the season and careeer sack numbers:

| and careeer sack numbers. | | |
|---------------------------|------|--------|
| SACKS | 2018 | CAREER |
| D.J. Wonnum | 0.0 | 7.5 |
| Bryson Allen-Williams | 1.0 | 5.5 |
| Keir Thomas | 0.0 | 4.0 |
| Daniel Fennell | 0.0 | 3.0 |
| T.J. Brunson | 0.0 | 2.0 |
| Aaron Sterling | 0.0 | 2.0 |
| Jaycee Horn | 1.0 | 1.0 |
| Brad Johnson | 0.0 | 1.0 |
| Javon Kinlaw | 0.5 | 0.5 |
| Steven Montac | 0.5 | 0.5 |
| Rashad Fenton | 0.0 | 0.5 |
| | | |

Receiver Numbers

| RE | CEPTIONS - CAREER |
|-----|----------------------------------|
| 1. | Kenny McKinley (2005-08)207 |
| 8. | Sidney Rice (2005-06)142 |
| 9. | Pharoh Cooper (2013-15) |
| 0. | Cory Boyd (2003-07)117 |
| 1. | Stanley Pritchett (1992-95)116 |
| 2. | Bryan Edwards (2016-18) 112 |
| 3. | Brandon Bennett (1991-94)111 |
| 4. | Ryan Brewer (1999-02)107 |
| 15. | Bruce Ellington (2011-13) |
| 6. | Philip Logan (1974-77)105 |
| 17. | Hayden Hurst (2015-17)100 |
| 8. | Ace Sanders (2010-12) |
| 9. | Harold Green (1986-89) |
| 20. | Brian Scott (1998-01) |
| | Nick Jones (2011-14) |
| | Deebo Samuel (2015-18) |
| | |
| RE | CEIVING YARDS - CAREER |
| 1. | Alshon Jeffery (2009-11)3,042 |
| 2. | Kenny McKinley (2005-08)2,781 |
| 3. | Sterling Sharpe (1983-87)2,497 |
| 4. | Zola Davis (1995-98)2,354 |
| 5. | Sidney Rice (2005-06)2,233 |
| 6. | Robert Brooks (1988-91)2,211 |
| 7. | Jermale Kelly (1997-00)2,181 |
| 8. | Pharoh Cooper (2013-15)2,163 |
| 9. | Philip Logan (1974-77)2,063 |
| 10. | Fred Zeigler (1967-69)1,876 |
| | Bryan Edwards (2016-18) 1,436 |
| RE | CEIVING TOUCHDOWNS |
| 1. | Sidney Rice (2005-06) |
| | Alshon Jeffery (2009-11)23 |
| 3. | Robert Brooks (1988-91)19 |
| | Jermale Kelly (1997-00)19 |
| | Kenny McKinley (2005-08)19 |
| 6. | Pharoh Cooper (2013-15) |
| 7. | Sterling Sharpe (1983-87)17 |
| | Zola Davis (1995-98)17 |
| 9. | Bruce Ellington (2011-13)16 |
| 10. | Philip Logan (1974-77)15 |
| | Bryan Edwards (2016-18) 10 |
| ~~ | |
| | NSECUTIVE GAMES WITH A RECEPTION |
| 1. | Kenny McKinley (2005-08) |
| 2. | Alshon Jeffery (2009-11) |
| 3. | Sterling Sharpe (1985-87) |
| 5 | Jermale Kelly (1997-00) |
| 5. | Kyan Brewer (2000-02) |
| | Bryan Edwards (2016-18) 26 |
| | |

BRUNSON JUST MAKES STOPS: Junior linebacker T.J. Brunson picked up right where he left off from a season ago. Brunson, who was the first player that Coach Muschamp recruited upon his hire, was second on the squad with 88 tackles a year ago. He earned a spot on the AP's All-Bowl team following his 13-tackle, two-sack performance in the Outback Bowl win over Michigan. He logged a team-leading six tackles, all solo stops, in the season opening win over Coastal.

2018 Polls

Associated Press

| | Associatea | 1-ress | |
|-----|---------------------|--------|------|
| 1. | Alabama (48) | 1-0 | 1511 |
| 2. | Clemson (12) | 1-0 | 1467 |
| 3. | Georgia | 1-0 | 1350 |
| 4. | Ohio State | 1-0 | 1262 |
| 5. | Wisconsin (1) | 1-0 | 1258 |
| 6. | Oklahoma | 1-0 | 1251 |
| 7. | Auburn | 1-0 | 1236 |
| 8. | Notre Dame | 1-0 | 1080 |
| 9. | Washington | 0-1 | 870 |
| 10. | Stanford | 1-0 | 865 |
| 11. | LSU | 1-0 | 801 |
| 12. | Virginia Tech | 1-0 | 777 |
| 13. | Penn State | 1-0 | 768 |
| 14. | West Virginia | 1-0 | 762 |
| 15. | Michigan State | 1-0 | 684 |
| 16. | TCU | 1-0 | 632 |
| 17. | Southern California | 1-0 | 628 |
| 18. | Mississippi State | 1-0 | 538 |
| 19. | UCF | 1-0 | 407 |
| 20. | Boise State | 1-0 | 391 |
| 21. | Michigan | 0-1 | 318 |
| 22. | Miami (Fla.) | 0-1 | 241 |
| 23. | Oregon | 1-0 | 217 |
| 24. | South Carolina | 1-0 | 125 |
| 25. | Florida | 1-0 | 89 |
| | | | |

Coaches

| | Comense | | |
|-----|---------------------|-----|------|
| 1. | Alabama (59) | 1-0 | 1571 |
| 2. | Clemson (3) | 1-0 | 1498 |
| 3. | Georgia | 1-0 | 1414 |
| 4. | Ohio State (1) | 1-0 | 1398 |
| 5. | Oklahoma | 1-0 | 1312 |
| 6. | Wisconsin | 1-0 | 1249 |
| 7. | Auburn | 1-0 | 1219 |
| 8. | Notre Dame | 1-0 | 1077 |
| 9. | Stanford | 1-0 | 909 |
| 10. | Penn State | 1-0 | 893 |
| 11. | Washington | 0-1 | 800 |
| 12. | Southern California | 1-0 | 766 |
| 13. | Michigan State | 1-0 | 733 |
| 14. | Virginia Tech | 1-0 | 730 |
| 15. | LSU | 1-0 | 724 |
| 16. | TCU | 1-0 | 699 |
| 17. | West Virginia | 1-0 | 612 |
| 18. | Mississippi State | 1-0 | 531 |
| 19. | Boise State | 1-0 | 362 |
| 20. | UCF | 1-0 | 339 |
| 21. | Miami (Fla.) | 0-1 | 277 |
| 22. | Michigan | 0-1 | 227 |
| 23. | Oklahoma State | 1-0 | 225 |
| 24. | South Carolina | 1-0 | 189 |
| 25. | Florida | 1-0 | 138 |
| | | | |

FEELS LIKE THE FIRST TIME: True freshman defensive back **Jaycee Horn** earned a starting assignment in the season opener. He became just the seventh true freshman to start for the Gamecocks in the season opener since the 2009 season joining **Stephon Gilmore** (2009), **Marcus Lattimore** (2010), **Jadeveon Clowney** (2011), **Bryson Allen-Williams** (2014), **Al Harris Jr.** (2014) and **Bryan Edwards** (2016).

PICK THIS: Carolina picked off 14 passes in 2017. Here are the returning players and their in-

| terception numbers: | | |
|-----------------------|------|--------|
| INTERCEPTIONS | 2018 | Career |
| Bryson Allen-Williams | 0 | 4 |
| Steven Montac | 0 | 3 |
| Keisean Nixon | 0 | 2 |
| Jamyest Williams | 0 | 2 |
| Rashad Fenton | 0 | 2 |
| Nick Harvey | 0 | 1 |
| | | |

KICKING IT WITH PARKER: Redshirt sophomore **Parker White** held off challenges from sophomore **Alexander Woznick** and graduate transfer Shane Hynes to reclaim the starting placekicking duties. White connected on 14-of-25 field goal attempts last season, but was 10-for-11 from inside 40 yards. He booted a 31-yard attempt in the final seconds to lift the Gamecocks to a 17-16 win over Louisiana Tech in 2017. White also handles the kickoff duties. He logged 44 touchbacks among his 65 kickoffs a season ago (68 percent). In the season opener, White was successful on all seven of his extra point attempts and was not asked to attempt a field goal. He also was 5-for-5 in touchbacks on his kickoffs.

WHO? THAT'S TOMMIE: Junior placekicker **Will Tommie** had the final three kickoffs against Coastal and booted them all into the endzone for touchbacks. Tommie, a junior who transferred from Tusculum where he was an All-South Atlantic Conference performer as a freshman, was not on the 110-man roster at the start of fall camp, and just rejoined the team when the roster expanded in late August with the start of school.

I'M CHARLTON YOUR PUNTER: Junior Joseph Charlton handles the punting chores for the Gamecocks and is an All-SEC candidate. Last season, Charlton averaged 43.5 yards on 55 punts with a long of 73 yards. He had just four touchbacks, logged 15 punts inside the 20 and boomed 17 punts of 50 yards or more. The Gamecocks ranked 19th in the nation in net punting with a 40.5-yard average. He only had one attempt in the season-opening win against Coastal Carolina, booting a 46-yarder with no return.

BE AFRAID, BE VERY AFRAID: Senior kick returner **Deebo Samuel** had two chances to return kickoffs last season and took them both to the house from 97 yards away, turning the trick against NC State and Missouri. He is the only player in school history to log three kick returns for scores in his career, and is the school's all-time leader in kickoff returns with a 30.0-yard average. FRESH FISH: The Gamecocks used 11 true freshmen in the season opener. In addition to Jaycee Horn who was a starter, R.J. Roderick, Josh Vann, Israel Mukuamu, Rosendo Louis Jr., Kingsley Enagbare, Ernest Jones, Jovaughn Gwyn, Dylan Wonnum, Rick Sandidge and Josh Belk all saw action.

2017 IN REVIEW: South Carolina football concluded its 124th season of intercollegiate football in 2017 with a record of 9-4, including a 5-3 mark in the SEC. The Gamecocks won nine or more games for just the seventh time in school history. Five of those seven seasons have come in the last eight years. South Carolina defeated Florida and Tennessee, two of the big three SEC East rivals, in the same season for just the fourth time. Two of the Gamecocks' four losses were to teams that participated in the College Football Playoff (Georgia and Clemson). The season culminated with a New Year's Day Outback Bowl win over perennial Big Ten power Michigan by a 26-19 score, as the Gamecocks rallied from a 19-3 third-quarter deficit.

EIGHT WAS NOT ENOUGH: The Gamecocks won nine games during the 2017 season. It marked just the seventh time in school history that Carolina has won nine or more games in a season, six of which have come in this century and five in this decade.

- ◆ 11 wins 3 times (2011, 2012, 2013)
- ◆ 10 wins 1 time (1984)
- ◆ 9 wins 3 times (2001, 2010, 2017)

PROGRAM ON THE RISE: The Gamecocks increased their overall win total from three in 2015 to six in 2016 to nine in 2017. South Carolina is one of only three NCAA FBS programs and the only one in the Power Five to have a multiple-win improvement in each of the last two regular seasons.

GOING BOWLING: The Gamecocks played in the 2018 Outback Bowl on New Year's Day, defeating Michigan by a 26-19 score. Carolina overcame a 19-3 third-quarter deficit, the largest in head coach Will Muschamp's career, to post the victory. It marked the 13th time in the last 14 years that the Gamecocks were bowl-eligible. The Gamecocks are 6-5 in the 11 bowl games played in that stretch, including wins in five of their last six bowl appearances. Carolina is 9-13 all time in 22 bowl games.

WHERE THERE'S A WILL: South Carolina head coach Will Muschamp is in his third season in Columbia. Coach Muschamp posted a 15-11 ledger in his first two seasons guiding the Gamecocks. Only Joe Morrison (15-8 in 1983-84) and Steve Spurrier (15-10 in 2005-06) won as many games in their first two seasons at Carolina.

COACHING CAROUSEL: Head football coach Will Muschamp relieved co-offensive coordinator/quarterbacks coach Kurt Roper of his duties on December 6, 2017. Co-offensive coordinator/

Career Start Chart

| | - | | • • | | | - |
|---------------------|-------------|-------------|------------|-------------|------------|-----|
| Player | ' 14 | ' 15 | '16 | ' 17 | '18 | All |
| Zack Bailey | - | 5 | 13 | 8 | 1 | 27 |
| Bryan Edwards | - | - | 12 | 13 | 1 | 26 |
| Jake Bentley | - | - | 7 | 13 | 1 | 21 |
| Rashad Fenton | - | 0 | 7 | 11 | 1 | 19 |
| Deebo Samuel | RS | 3 | 10 | 3 | 1 | 17 |
| B. Allen-Williams | 2 | 1 | 7 | 3 | 1 | 14 |
| T.J. Brunson | - | - | 0 | 13 | 1 | 14 |
| Donell Stanley | RS | 0 | 1 | 12 | 1 | 14 |
| Keir Thomas | - | - | 2 | 11 | 1 | 14 |
| D.J. Wonnum | - | - | 0 | 13 | 1 | 14 |
| Malik Young | RS | 0 | 9 | 4 | 0 | 13 |
| Dennis Daley | - | JC | JC | 11 | 1 | 12 |
| Rico Dowdle | - | - | 7 | 4 | 1 | 12 |
| K.C. Crosby | - | 0 | 9 | 1 | 1 | 11 |
| Javon Kinlaw | - | - | JC | 10 | 1 | 11 |
| OrTre Smith | - | - | - | 10 | 0 | 10 |
| A.J. Turner | - | RS | 4 | 6 | 0 | 10 |
| Steven Montac | - | JC | 6 | 2 | 1 | 9 |
| Shi Smith | - | - | - | 7 | 1 | 8 |
| Jacob August | RS | 3 | 1 | 3 | 0 | 7 |
| Jamyest Williams | - | - | - | 6 | 0 | 6 |
| Blake Camper | - | 1 | 1 | 2 | 1 | 5 |
| Sadarius Hutcherson | l - | - | RS | 4 | 1 | 5 |
| Randrecous Davis | - | - | 1/RS | 2 | 0 | 3 |
| Sherrod Greene | - | - | - | 2 | 1 | 3 |
| Ty'Son Williams | - | NC | RS | 3 | 0 | 3 |
| Chavis Dawkins | - | - | 2 | 0 | 0 | 2 |
| Daniel Fennell | - | RS | 0 | 2 | 0 | 2 |
| Keisean Nixon | - | JC | JC | 1 | 1 | 2 |
| Jaycee Horn | - | - | - | - | 1 | 1 |
| J.T. Ibe | - | R | R | R | 1 | 1 |
| Kyle Markway | - | 1 | RS | 0 | 0 | 1 |

wide receivers coach **Bryan McClendon** coordinated the Gamecocks' offense and called the plays for the 2018 Outback Bowl game versus Michigan. He was given the full-time coordinator's role in January. Veteran offensive coach **Dan Werner** was selected to coach the quarterbacks for the 2018 season. **Kyle Krantz** moved into an on-field role as the additional 10th coach. He will assist with the special teams and coach the nickelbacks and Sam linebackers.

FINDING TALENT: Eric Wolford was named a top 25 recruiter by Rivals, while Bryan McClendon ranked 25th in 247Sports recruiter rankings following the February 2018 signing date.

CLASS BREAKDOWN: The 113-man roster consists of 20 seniors, 25 juniors, 24 sophomores, 15 redshirt freshmen and 29 true freshmen.

THEY'RE BACK: The Gamecocks welcomed 53 returning letterwinners to begin the 2018 fall camp. The 53 lettermen consist of 26 offensive, 21 defensive and six special teams players.

IT'S A NUMBERS GAME: The Gamecocks return 98 percent of their rushing yards, 100 percent of their passing yards and 80 percent of their receiving yards from a year ago. Hayden Hurst is the only player who had offensive yards in 2017 and did not return this season. The top returning rushers are juniors A.J. Turner (531 yards) and Rico Dowdle (471). Junior Jake Bentley (2,794 yards) is the top returning passer, while junior Bryan Edwards (64 catches for 793 yards), and freshmen OrTre Smith (30 for 326) and Shi Smith (29 for 409) are the top three returning receivers. Five of the squad's top nine tacklers return, including T.J. Brunson (88 tackles) and D.J. Wonnum (57). Wonnum also led the team with 13.0 tackles for loss and with 6.0 sacks.

FOR STARTERS: The Gamecocks list 16 returning starters from the 2017 squad, eight on offense, six on defense and two specialists. The returning offensive starters are RT Zack Bailey, QB Jake Bentley, LT Dennis Daley, WR Bryan Edwards, WR OrTre Smith, WR Shi Smith, LG Donell Stanley and RB A.J. Turner. The returning defensive starters include LB T.J. Brunson, CB Rashad Fenton, DT Javon Kinlaw, DE Keir Thomas, N Jamyest Williams and DE D.J. Wonnum. Starting punter Joseph Charlton and placekicker Parker White also return.

GAME NOTES

PUT ME IN COACH: The Gamecocks had 11 players start every game in 2017, five on offense - Jake Bentley, Bryan Edwards, Hayden Hurst, Alan Knott and Donell Stanley; and six on defense - T.J. Brunson, JaMarcus King, Chris Lammons, Skai Moore, Taylor Stallworth and D.J. Wonnum. Bentley, Edwards, Stanley, Brunson and Wonnum return in 2018.

GONE BUT NOT FORGOTTEN: The Gamecocks said goodbye to 15 lettermen from last year's roster including eight starters, three on offense and, five on defense. The departing starters include offensive linemen **Cory Helms** and **Alan Knott** and tight end **Hayden Hurst**. Defensively, the Gamecocks lost tackle **Taylor Stallworth**, linebacker **Skai Moore**, and defensive backs **Ja-Marcus King, Chris Lammons** and **D.J. Smith**.

YOU WILL BE MISSED: The Gamecocks will play without the services of fifth-year senior running back **Caleb Kinlaw** and true freshman defensive tackle **Tyreek Johnson**, both of whom suffered torn ACLs during fall camp. Redshirt freshman defensive back **Tavyn Jackson** was forced to retire from football due to a medical issue, but will remain on scholarship.

HAPPY, HAPPY, JOY, JOY: Two former walkons, redshirt senior long snapper **Ben Asbury** and redshirt sophomore center **Chandler Farrell**, were rewarded for their hard work and dedication by being placed on scholarship for the 2018 season.

CAPTAIN, MY CAPTAIN: The Gamecocks do not pick permanent team captains until the end of the season. However, they return two of the four captains from 2017, **Jake Bentley** and **D.J. Wonnum**. Bentley and Wonnum became just the second and third sophomores to gain the distinction of team captain, joining **Hayden Hurst** (2016). Here the game captains:

COASTAL: Jake Bentley, T.J. Brunson, Deebo Samuel, Donell Stanley

WORKING OVERTIME: The Gamecocks are 2-4 all-time in games decided in overtime.

| Date | Opponent | W/L | Score | No. of OT |
|----------|----------------|------|-------|-----------|
| 09/27/03 | at Tennessee | L | 20-23 | 1 |
| 10/27/07 | at Tennessee | L | 24-27 | 1 |
| 10/26/13 | at Missouri | W | 27-24 | 2 |
| 11/01/14 | vs Tennessee | L | 42-45 | 1 |
| 11/15/14 | at Florida | W | 23-20 | 1 |
| 12/29/16 | USF (Birmingha | m) L | 39-46 | 1 |

2018 Spring Award Winners

| Joe Morrison Offensive Players of the Spring | |
|---|---------------------------------|
| Rex Enright Defensive Players of the Spring | T.J. Brunson and D.J. Wonnum |
| Jim Carlen Special Teams Players of the Spring | Steven Montac and Keisean Nixon |
| Dr. Harris Pastides Outstanding Student-Athlete | Spencer Eason-Riddle |
| Harold White GPA Award (Offense) | Michael Scarnecchia |
| Harold White GPA Award (Defense) | Kobe Smith |
| Harold White GPA Award (Special Teams) | Parker White |

GAME NOTES

Muschamp Trends

| muschamp | 116 | nus | |
|------------------------------|-----------|-----------|------------|
| | WM ALL | WM @SC | '18 |
| Overall | 44-32 | 16-11 | 1-0 |
| Home | 29-12 | 11-4 | 1-0 |
| Road | 11-15 | 3-6 | 0-0 |
| Neutral | 4-5 | 2-1 | 0-0 |
| August | 1-0 | 0-0 | 0-0 |
| September | 18-6 | 6-4 | 1-0 |
| October | 10-11 | 5-2 | 0-0 |
| November | 13-13 | 4-4 | 0-0 |
| December | 0-1 | 0-1 | 0-0 |
| January | 2-1 | 1-0 | 0-0 |
| Leading after 1st Quarter | 20-7 | 7-0 | 1-0 |
| Tied after 1st Quarter | 11-7 | 3-5 | 0-0 |
| Trailing after 1st Quarter | 13-18 | 6-6 | 0-0 |
| Leading at Halftime | 33-6 | 11-2 | 1-0 |
| Tied at Halftime | 2-2 | 1-1 | 0-0 |
| Trailing at Halftime | 9-24 | 4-8 | 0-0 |
| Leading after 3rd Quarter | 35-4 | 12-1 | 1-0 |
| Tied after 3rd Quarter | 2-1 | 1-1 | 0-0 |
| Trailing after 3rd Quarter | 7-27 | 3-9 | 0-0 |
| When Scoring First | 26-9 | 9-2 | 1-0 |
| When Opp. Scores First | 18-23 | 7-9 | 0-0 |
| Largest Halftime Lead | 30 | 25 | 25 |
| Largest Halftime Deficit | 35 | 35 | 0 |
| >Come From Behind Win | 16 | 16 | 0 |
| Score 20-plus Points | 38-8 | 13-1 | 1-0 |
| Score 30-plus Points | 26-1 | 9-1 | 1-0 |
| Opponents Score 20 or less | 32-6 | 9-1 | 1-0 |
| Decided by 3 or less | 4-3 | 3-0 | 0-0 |
| Decided by 7 or less | 16-12 | 9-3 | 0-0 |
| Decided by 10 or less | 20-15 | | 0-0 |
| Rush for 100-plus Yards | 41-15 | 14-2 | 1-0 |
| Rush for 150-plus Yards | 32-4 | 11-1 | 1-0 |
| Pass for 200-plus Yards | 27-22 | 7-8 | 1-0 |
| Pass for 300-plus Yards | 3-3 | 0-2 | 0-0 |
| Total 400-plus Yards | 20-2 | 5-1 | 1-0 |
| Opp. Rush 100 yards or les | s 22-5 | 4-0 | 0-0 |
| Opp. Pass 200 yards or less | | 6-6 | 1-0 |
| Opp. Total 300 yards or less | | 6-0 | 1-0 |
| Commit More Turnovers | 7-19 | 3-4 | 0-0 |
| Commit Fewer Turnovers | 29-7 | 11-2 | 1-0 |
| Commit Equal Turnovers | 8-6 | 2-5 | 0-0 |
| Lead in Time of Possession | | 10-3 | 1-0 |
| Trail in Time of Possession | 13-21 | 6-8 | 0-0 |
| *W/M_W/ill Muschamp | | | |

*WM=Will Muschamp

SCHEDULING QUIRK: South Carolina is one of only two SEC schools, along with LSU, saddled with two bye disadvantages in 2018. The Gamecocks will play both Missouri and Ole Miss when those squads are coming off bye weeks. The Gamecocks do get one back when they have a bye week prior to their clash with Tennessee.

IT'S NEVER EASY: The Gamecocks are the only SEC team that twice has to play consecutive Saturday league games on the road: Vanderbilt and Kentucky on September 22 and 29; Ole Miss and Florida on November 3 and 10.

TOTING THE SHEEPSKIN: Six Gamecocks earned their undergraduate degree in May, including Bryson Allen-Williams, Ben Asbury, Jacob August, Javon Charleston, K.C. Crosby and Michael Scarnecchia. Malik Young earned his degree in August. Additionally, Nick Harvey (Texas A&M) and J.T. Ibe (Rice) joined the team as graduate transfers. Another 13 Gamecocks are slated to finish up their bachelor's degree in December, including Zack Bailey, Dennis Daley, Javion Duncan, Daniel Fennell, Danny Gordon, Caleb Kinlaw, Javon Kinlaw, Steven Montac, Christian Pellage, Deebo Samuel, Donell Stanley, Eldridge Thompson and Ty'Son Williams.

GRADUATION SUCCESS RATE: The Gamecocks ranked in a tie for fourth in the nation and second among FBS schools in the latest graduation success rate data. Carolina checked in with a 98 percent GSR, behind only Dartmouth (100), Harvard (100) and Northwestern (99).

GAMECOCK TIDBITS:

◆ Quarterback Jake Bentley is the son of running backs coach Bobby Bentley. Jake's brother, Chas Dodd, is a graduate assistant on Jeff Dillman's strength & conditioning staff.

◆ Freshman **Dylan Wonnum** is the younger brother of junior Buck **D.J. Wonnum**. Dylan is listed as the second team right tackle.

• Freshman Jaycee Horn is the son of former NFL wide receiver Joe Horn. Jaycee is listed on the two-deep at both corner and nickel.

• Sophomore tight end **Evan Hinson** has spent the past two winters playing with Frank Martin's South Carolina men's basketball team.

◆ Senior linebacker **Bryson Allen-Williams** is the vice chair of the SEC Football Leadership Council.

UP NEXT: The Gamecocks will play their thirdstraight home game next week when they host the Marshall Thundering Herd, out of Conference USA. The 7:30 pm contest will be televised on ESPNU. South Carolina and Marshall have met just once previously, with the Herd posting a 24-21 win in Columbia on September 19, 1998. Marshall posted a 35-28 win at Miami (O) to open the season and hosts Eastern Kentucky in its home opener this weekend.

Preseason Accolades

ZACK BAILEY

2nd Team All-SEC - Athlon Sports 3rd Team All-SEC - Coaches 3rd Team All-SEC - SEC Media

JAKE BENTLEY

Manning Award Watch List Maxwell Award Watch List Davey O'Brien Award Watch List Johnny Unitas Golden Arm Award Watch List 26th on SEC Top 30 - College Football News

T.J. BRUNSON

2nd Team All-SEC - Athlon Sports

JOSEPH CHARLTON

2nd Team All-SEC - Athlon Sports 2nd Team All-SEC - SEC Media Ray Guy Award Watch List

K.C. CROSBY

John Mackey Award Watch List

RICO DOWDLE Doak Walker Award Watch List

RASHAD FENTON

4th Team All-SEC - Athlon Sports

JAVON KINLAW

3rd Team All-SEC - Athlon Sports

WILL MUSCHAMP

Bobby Dodd Watch List

DEEBO SAMUEL

1st Team All-America (AP) - ESPN 1st Team All-America (AP) - The Athletic 1st Team All-America (KR) - The Kickoff 2nd Team All-America (AP) - Associated Press 2nd Team All-America (WR) - Athlon Sports 2nd Team All-America (KR) - Athlon Sports 2nd Team All-America (ATH) - Sporting News 2nd Team All-America (WR) - College Sports Madness 2nd Team All-America (KR) - College Sports Madness 1st Team All-SEC (WR) - Coaches 1st Team All-SEC (AP) - Coaches 1st Team All-SEC (RS) - Coaches 1st Team All-SEC (WR) - SEC Media 1st Team All-SEC (AP) - SEC Media 1st Team All-SEC (RS) - SEC Media 1st Team All-SEC (WR) - Athlon Sports 1st Team All-SEC (KR) - Athlon Sports 1st Team All-SEC (WR) - College Football News 18th on College Football's Top 100 - SI.com 22nd on SEC Top 30 - College Football News Fred Biletnikoff Award Watch List Maxwell Award Watch List

DONELL STANLEY

Rimington Award Watch List

D.J. WONNUM

Chuck Bednarik Award Watch List Ted Hendricks Award Watch List 3rd Team All-SEC - Athlon Sports

Carolina Rankings

| Catagory | Avg./No. | SEC | NCAA |
|------------------------------------|----------------|--------------|------|
| Category Scoring Offense | 49.0 | 3EC 7 | 26 |
| Rushing Offense | 263.0 | 4 | 20 |
| Passing Offense | 203.0 294.0 | 4 6 | 38 |
| Passing Efficiency | 189.13 | 5 | 25 |
| Total Offense | 557.0 | 4 | 2) |
| Iotal Offense | <i>33</i> /.0 | 4 | LL |
| Scoring Defense | 15.0 | 8 | 36 |
| Rushing Defense | 126.0 | 10 | 47 |
| Passing Defense | 112.0 | 3 | 19 |
| Pass Eff. Defense | 142.82 | 12 | 85 |
| Total Defense | 238.0 | 3 | 19 |
| Kickoff Returns | 21.4 | 8 | 57 |
| Opp. Kickoff Returns | | 1 | 1 |
| Punt Returns | 3.0 | 8 | 66 |
| Opp. Punt Returns | 0.0 | 2 | 8 |
| Net Punting | 46.0 | 2 | 10 |
| Net I untilig | 40.0 | 2 | 10 |
| Fumbles Recovered | 1 | 3 | 22 |
| Fumbles Lost | 0 | 1 | 1 |
| Passes Intercepted | 0 | - | - |
| Passes Had Intercepte | d 0 | 1 | 1 |
| Turnovers Gained | 1 | 6 | 55 |
| Turnovers Lost | 0 | 1 | 1 |
| Turnover Margin | 1.0 | 5 | 23 |
| Sacks | 3.0 | 4 | 24 |
| Sacks Allowed | 1.0 | 4 | 30 |
| Tackles for Loss | 8.0 | 5 | 20 |
| Tackles for Loss Allov | | 1 | 20 |
| Tackies 101 1.055 / 1107 | veu 1.0 | 1 | 1 |
| 3rd Down Percentage | .556 | 3 | 26 |
| Opp. 3rd Down Pct. | .222 | 5 | 21 |
| 4th Down Percentage | .667 | 4 | 35 |
| Opp. 4th Down Pct. | .000 | 1 | 1 |
| Penalties/Game | 9.0 | 11 | 96 |
| Penalty Yards/Game | 99.0 | 11 | 108 |
| Tenanty Tarus/Game | <i>))</i> .0 | 11 | 100 |
| Time of Possession | 30:02 | 6 | 60 |
| | | | |
| | | | |
| | | | |

Pronunciation Guide

| Ben Asbury AZ-berry |
|-------------------------------------|
| Shameik Blackshearshuh-MEEK |
| Summie CarlaySUM-me car-LAY |
| Randrecous Davisran-DREE-cuss |
| Chavis Dawkins Rhymes with HAVE-iss |
| Rico DowdleDOW-dull |
| Kingsley Enagbare ee-NAG-bar-ee |
| Daniel Fennell fuh-NELL |
| J.T. IbeE-bay |
| Maxwell Iyama ee-YAH-mah |
| Dakereon Joyner duh-CARE-ee-on |
| Israel Mukuamu moo-KWAW-moo |
| |

| Keisean Nixon Christian Pellage | |
|---------------------------------------|------|
| Kiel Pollard | KEEL |
| Travaris Robinson | |
| Michael Scarnecchia Donell Stanley | |
| Chad Terrell | |
| Keir Thomas | |
| Jay Urich | |
| Jamyest Williams | |
| Ty'Son Williams Malik Young | |
| inanii ioung | |

Tracking the 2018 Opponents

| Opponent (Date vs. SC) | 2018 | Last Game | Next Game |
|---------------------------|----------|--------------------------------|-------------------------------|
| vs Coastal Carolina (9/1) | 0-1 | L, 49-15 at South Carolina | vs UAB (9/8) |
| vs Georgia* (9/8) | 1-0 | W, 45-0 vs Austin Peay State | at South Carolina (9/8) |
| vs Marshall (9/15) | 1-0 | W, 35-28 at Miami (Ohio) | vs Eastern Kentucky (9/8) |
| at Vanderbilt* (9/22) | 1-0 | W, 35-7 vs Middle Tennessee | vs Nevada (9/8) |
| at Kentucky* (9/29) | 1-0 | W, 35-20 vs Central Michigan | at Florida (9/8) |
| vs Missouri* (10/6) | 1-0 | W, 51-14 vs UT Martin | vs Wyoming (9/8) |
| vs Texas A&M* (10/13) | 1-0 | W, 59-7 vs Northwestern State | vs Clemson (9/8) |
| vs Tennessee* (10/20) | 0-1 | L, 40-14 vs West Virginia | vs East Tennessee State (9/8) |
| at Ole Miss* (11/3) | 1-0 | W, 47-27 vs Texas Tech | vs Southern Illinois (9/8) |
| at Florida* (11/10) | 1-0 | W, 53-6 vs Charleston Southern | vs Kentucky (9/8) |
| vs Chattanooga (11/17) | 1-0 | W, 34-10 vs Tennessee Tech | at The Citadel (9/8) |
| at Clemson (11/24) | 1-0 | W, 48-7 vs Furman | at Texas A&M (9/8) |
| Opp. Overall Record | 10-2 (.8 | 333) | |

2018 Weekly Award Winners

2018 Drive Chart Summary South Carolina Opponents Opp. Drives TD FG Missed Punt Downs Fum INT Half 3-Out Opp. Drives TD FG Missed Punt Downs Fum INT Half 3-Out CCU 10 0 0 1 0 CCU 10 1 3 0 4 0 0 7 1 0 2 1 3 1 1 UGA UGA MARSH MARSH VANDY VANDY UK UK MIZ MIZ A&M A&M TENN TENN MISS MISS FLA FLA CHAT CHAT CLEM CLEM TOT 10 7 0 0 1 1 0 0 1 2 TOT 10 1 3 0 4 0 1 0 1 3

CAROLINA VS. GEORGIA

9

Media Services

Weekly Press Conference:

Head Coach Will Muschamp conducts a weekly press conference at 12:30 pm ET on Tuesdays in the Media Interview Room, located underneath the west stands of Williams-Brice Stadium. Media members attending the press conference should enter the stadium through Gate 20 near the press elevator on the west side of the stadium off Bluff Road. Cross the concourse and walk down the Hall of Captains to the Media Interview Room. The press conference will be streamed live on the official website of South Carolina Athletics, www.gamecocksonline.com. The University of South Carolina communications office will make Coach Muschamp's weekly press conference available for the media via an FTP site. For more information, contact Matt Freed at mfreed@mailbox.sc.edu.

Weekly Teleconference:

Head Coach Will Muschamp conducts a weekly teleconference at 7 pm ET on Sundays. Please contact Steve Fink at finksc@mailbox.sc.edu for the phone number and passcode to participate.

SEC Teleconference:

The Southeastern Conference will host a weekly press teleconference each Wednesday from Aug. 29 through Nov. 21. The teleconference, open to the media, will feature the head coach from each team every week. Coach Muschamp's schedule time is 12:10 pm ET. Contact the SEC Media Relations office at for the number and passcode.

Carolina Calls:

Head coach Will Muschamp and play-by-play voice Todd Ellis host the weekly Carolina Calls radio show from Wild Wing Cafe in the Vista on Thursday nights from 7-8 p.m. ET. Carolina Calls can be heard on the flagship station of Carolina Athletics, 107.5 The Game.

Television Show:

The Will Muschamp Television Show airs at 11:30 a.m. on Sundays on Fox Sports Southeast, WACH-FOX in Columbia, WPDE in Florence and WCIV in Charleston.

Gamecocks in the NFL

| Name | Team | Position |
|-------------------|----------------------|------------------|
| Damiere Byrd | Carolina Panthers | Wide Receiver |
| A.J. Cann | Jacksonville Jaguars | Offensive Guard |
| Jadeveon Clowney | Houston Texans | Defensive End |
| Jared Cook | Oakland Raiders | Tight End |
| Pharoh Cooper | Los Angeles Rams | Wide Receiver |
| Mike Davis | Seattle Seahawks | Running Back |
| Patrick DiMarco | Buffalo Bills | Fullback |
| Bruce Ellington | Houston Texans | Wide Receiver |
| Stephon Gilmore | New England Patriots | Cornerback |
| Hayden Hurst | Baltimore Ravens | Tight End |
| Melvin Ingram | Los Angeles Chargers | Linebacker |
| Alshon Jeffery | Philadelphia Eagles | Wide Receiver |
| Isaiah Johnson | Tampa Bay Buccaneers | Safety |
| Johnathan Joseph | Houston Texans | Cornerback |
| Skai Moore | Indianapolis Colts | Linebacker |
| Captain Munnerlyn | Carolina Panthers | Cornerback |
| Corey Robinson | Carolina Panthers | Offensive Tackle |
| Brandon Shell | New York Jets | Offensive Tackle |
| Taylor Stallworth | New Orleans Saints | Defensive Tackle |
| Darian Stewart | Denver Broncos | Safety |
| Ryan Succop | Tennessee Titans | Placekicker |
| D.J. Swearinger | Washington Redskins | Safety |
| Brandon Wilds* | Jacksonville Jaguars | Running Back |
| *-Practice Squad | | |

Carolina Football Radio Affiliates

| Aiken/Edgefiel | d WKSX-FM | 92.7 | Hilton Head | WVSC-FM | 106.5 |
|----------------|-----------|-------|--------------|---------|-------|
| Allendale | WDOG-FM | 93.5 | Lake City | WHYM-AM | 1260 |
| Camden | WCAM-AM | 1590 | Myrtle Beach | WMIR-FM | 93.9 |
| Charleston | WWIK-FM | 98.9 | Newberry | WKDK-AM | 1240 |
| Chesterfield | WVSZ-FM | 107.3 | Rock Hill | WRHM-FM | 107.1 |
| Columbia | WNKT-FM | 107.5 | Seneca | WSNW-AM | 1150 |
| Florence | WFRK-FM | 95.3 | Seneca | WSNW-FM | 94.1 |
| Gaffney | WZZQ-AM | 1500 | Spartanburg | WSPG-AM | 1400 |
| Gaffney | WZZQ-FM | 104.3 | Spartanburg | WSPG-FM | 98.3 |
| Greenville | WROO-FM | 104.9 | Sumter | WIBZ-FM | 95.5 |
| Greenwood | WCZZ-AM | 1090 | Union | WBCU-AM | 1460 |
| Greenwood | WCZZ-FM | 102.7 | Union | WBCU-FM | 103.5 |
| Hilton Head | WVSC-FM | 99.1 | | | |

| Weekly Media Availability | | | | | | | | | | | |
|---|---|--|--|---|---|--|--|--|--|--|--|
| SUNDAY | MONDAY | TUESDAY | WEDNESDAY | THURSDAY | FRIDAY | SATURDAY | | | | | |
| Practice is sched- uled for 5 pm. Head coach Will Muschamp holds a teleconference at 7 p.m. ET. No player availability. | The team is sched- uled for an off day. No media availabil- ity for coaches or players. | Practice is sched- uled for 9 am. Se- lected players will be available follow- ing practice. All requests must be in to Steve Fink by 5 p.m. Sunday. Coach Muschamp holds a 12:30 pm press conference. | Practice is sched- uled for 9 am. There is no post-practice availability. Coach Muschamp is on the SEC conference call at 12:10 p.m. ET. | Practice is sched- uled for 9 am. There is no post-practice availability. Coach Will Muschamp's weekly radio show is from 7-8 p.m. ET from Wild Wing Cafe in the Vista. | Head coach Will Muschamp, offen- sive and defensive coordinators and selected players are available for network television only. | Coach Muschamp and selected play- ers will be available in Media Interview Room following the game. The Game- cocks' locker room is closed. | | | | | |

10

THE LAST TIME THEY MET



#2/2 Georgia 24 South Carolina 10



November 4, 2017 Sanford Stadium Athens, Ga. 92,746



ATHENS, GA. — Jake Fromm proved he can throw - and block a little, too - as his two touchdown passes led No. 2 Georgia to a 24-10 win over South Carolina on Saturday.

Fromm was accurate and efficient, completing 16 of 22 passes for 196 yards with scoring passes of 10 yards to Javon Wims and 20 yards to Mecole Hardman.

Fromm also had the final block to clear the way for Sony Michel to score on a direct-snap, 8-yard run in the first quarter.

Georgia (9-0, 6-0 Southeastern

Conference, No. 1 College Football Playoff) has won its first nine games for the first time since 1982. The Bulldogs needed a Mississippi win over Kentucky on Saturday to clinch a spot in the SEC championship game.

South Carolina (6-3, 4-3) had its three-game winning streak snapped. The Gamecocks also lost hopes for winning the SEC East.

Nick Chubb ran for 102 yards on 20 carries for Georgia. Michel added 81 yards rushing.

Georgia, accustomed to lopsided SEC wins, faced a tougher challenge from South Carolina. The Bulldogs led only 14-7 at halftime. Each team had first-half touchdown catches determined by reviews.

Jake Bentley's 12-yard pass to Bryan Edwards early in the second half was ruled incomplete before the officials' review determined Edwards made the catch before going out of bounds. The touchdown tied the game at 7.

On Georgia's next drive, a review determined Wims had his left foot in bounds on his touchdown catch.

The Bulldogs opened the second half with a 75-yard touchdown drive capped by Fromm's touchdown pass to Hardman, who made a leaping catch over Jamyest Williams.

South Carolina's Parker White kicked a 25-yard field goal late in the third quarter. Georgia's Rodrigo Blankenship kicked a 20-yarder in the fourth quarter.

Following Blankenship's field goal, Georgia stopped South Carolina at its 44 when cornerback Deandre Baker deflected Bentley's fourth-down pass. Malkom Parrish's interception ended the Gamecocks' final possession.

Bentley completed 21 of 35 passes for 227 yards with one touchdown and two interceptions.

GAME CHANGER

South Carolina tied the game at seven on a 12-yard touchdown pass from Jake Bentley to Bryan Edwards, but Georgia answered on its next possession as a 10-play, 75-yard drive ended with a 10-yard touchdown pass from Jake Frohm to Javon Wims. Georgia never relinquished that lead, scoring 10 points in the second half in the 24-10 win.

KEY STAT

242 -- Georgia ran for 242 yards on 53 carries in the win over South Carolina. Nick Chubb went for 102 yards, while Sony Michel had 81 yards and a touchdown in the win over the Gamecocks. The running attack helped the Bulldogs go 8-for-13 on third down.

| South Carolina | U | / | 3 | 0 | 10 |
|----------------|---|---|---|---|----|
| Georgia | 7 | 7 | 7 | 3 | 24 |

SCORING SUMMARY

 1st
 2:21
 UGA
 Michel 8-yard run (Blankenship kick) (11-69-5:30)
 0-7

 2nd
 13:58
 SC
 Edwards 12-yaed pass from Bentley (White kick) (10-75-3:23)
 7-7

 2nd
 9:27
 UGA
 Wims 10-yard pass from Fromm (Blankenship kick) (10-75-4:40)
 7-14

 3rd
 9:28
 UGA
 Hardman 20-yard pass from Fromm (Blankenship kick) (10-75-5:32)
 7-21

 3rd
 3:36
 SC
 White 25-yard field goal (13-68-5:52)
 10-21

 4th
 6:36
 UGA
 Blankenship 20-yard field goal (15-65-7:32)
 10-24

TEAM STATISTICS SC

| First Downs 14 26 Rushing 1 13 Passing 11 12 Penalty 2 1 Net Yards Rushing 43 242 Rushing Attempts 17 53 Net Yards Passing 227 196 CmpAttInt. 21-36-2 16-22-0 Total Offense Yards 270 438 Total Offense Plays 53 75 Fumbles: NoLost 0-0 1-1 Penalties: NoYards 2-15 5-55 Punts-Yards 3-120 3-140 Avg. Yards Per Punt 40.0 46.7 Punt Returns: NoYards 0-0 1-(-3) Kickoff Returns: NoYards 0-0 2-17 Possession Time 21:38 38:22 Third Down Conversions 4-12 8-13 Fourth Down Conversions 0-1 1-1 Red Zone Scores-Chances 2-2 4-5 Sacks By: NoYards 1-7 2-11 PAT Kicks 1-1 3-3 Field Goals 1-2 | | SC | UGA | |
|---|--------------------------|---------|---------|--|
| Passing 11 12 Penalty 2 1 Net Yards Rushing 43 242 Rushing Attempts 17 53 Net Yards Passing 227 196 CmpAttInt. 21-36-2 16-22-0 Total Offense Yards 270 438 Total Offense Plays 53 75 Fumbles: NoLost 0-0 1-1 Penalties: NoStards 2-15 5-55 Punts-Yards 3-120 3-140 Avg. Yards Per Punt 40.0 46.7 Punt Returns: NoYards 0-0 1-(-3) Kickoff Returns: NoYards 0-0 2-17 Possession Time 21:38 38:22 Third Down Conversions 4-12 8-13 Fourth Down Conversions 0-1 1-1 Red Zone Scores-Chances 2-2 4-5 Sacks By: NoYards 1-7 2-11 PAT Kicks 1-1 3-3 | First Downs | 14 | 26 | |
| Penalty 2 1 Net Yards Rushing 43 242 Rushing Attempts 17 53 Net Yards Passing 227 196 CmpAttInt. 21-36-2 16-22-0 Total Offense Yards 270 438 Total Offense Plays 53 75 Fumbles: NoLost 0-0 1-1 Penalties: NoYards 2-15 5-55 Punts-Yards 3-120 3-140 Avg. Yards Per Punt 40.0 46.7 Punt Returns: NoYards 0-0 1-(-3) Kickoff Returns: NoYards 0-0 2-17 Possession Time 21:38 38:22 Third Down Conversions 4-12 8-13 Fourth Down Conversions 0-1 1-1 Red Zone Scores-Chances 2-2 4-5 Sacks By: NoYards 1-7 2-11 PAT Kicks 1-1 3-3 | Rushing | 1 | 13 | |
| Net Yards Rushing 43 242 Rushing Attempts 17 53 Net Yards Passing 227 196 CmpAttInt. 21-36-2 16-22-0 Total Offense Yards 270 438 Total Offense Plays 53 75 Fumbles: NoLost 0-0 1-1 Penalties: NoStards 2-15 5-55 Punts-Yards 3-120 3-140 Avg. Yards Per Punt 40.0 46.7 Punt Returns: NoYards 0-0 1-(-3) Kickoff Returns: NoYards 0-0 2-17 Possession Time 21:38 38:22 Third Down Conversions 4-12 8-13 Fourth Down Conversions 0-1 1-1 Red Zone Scores-Chances 2-2 4-5 Sacks By: NoYards 1-7 2-11 PAT Kicks 1-1 3-3 | Passing | 11 | 12 | |
| Rushing Attempts 17 53 Net Yards Passing 227 196 CmpAttInt. 21-36-2 16-22-0 Total Offense Yards 270 438 Total Offense Plays 53 75 Fumbles: NoLost 0-0 1-1 Penalties: NoYards 2-15 5-55 Punts-Yards 3-120 3-140 Avg. Yards Per Punt 40.0 46.7 Punt Returns: NoYards 0-0 1-(-3) Kickoff Returns: NoYards 0-0 2-17 Possession Time 21:38 38:22 Third Down Conversions 4-12 8-13 Fourth Down Conversions 0-1 1-1 Red Zone Scores-Chances 2-2 4-5 Sacks By: NoYards 1-7 2-11 PAT Kicks 1-1 3-3 | Penalty | 2 | 1 | |
| Net Yards Passing 227 196 CmpAttInt. 21-36-2 16-22-0 Total Offense Yards 270 438 Total Offense Plays 53 75 Fumbles: NoLost 0-0 1-1 Penalties: NoYards 2-15 5-55 Punts-Yards 3-120 3-140 Avg. Yards Per Punt 40.0 46.7 Punt Returns: NoYards 0-0 1-(-3) Kickoff Returns: NoYards 0-0 2-17 Possession Time 21:38 38:22 Third Down Conversions 4-12 8-13 Fourth Down Conversions 0-1 1-1 Red Zone Scores-Chances 2-2 4-5 Sacks By: NoYards 1-7 2-11 PAT Kicks 1-1 3-3 | Net Yards Rushing | 43 | 242 | |
| CmpAttInt. 21-36-2 16-22-0 Total Offense Yards 270 438 Total Offense Plays 53 75 Fumbles: NoLost 0-0 1-1 Penalties: NoYards 2-15 5-55 Punts-Yards 3-120 3-140 Avg. Yards Per Punt 40.0 46.7 Punt Returns: NoYards 0-0 1-(-3) Kickoff Returns: NoYards 0-0 2-17 Possession Time 21:38 38:22 Third Down Conversions 4-12 8-13 Fourth Down Conversions 0-1 1-1 Red Zone Scores-Chances 2-2 4-5 Sacks By: NoYards 1-7 2-11 PAT Kicks 1-1 3-3 | Rushing Attempts | 17 | 53 | |
| Total Offense Yards 270 438 Total Offense Plays 53 75 Fumbles: NoLost 0-0 1-1 Penalties: NoYards 2-15 5-55 Punts-Yards 3-120 3-140 Avg. Yards Per Punt 40.0 46.7 Punt Returns: NoYards 0-0 1-(-3) Kickoff Returns: NoYards 0-0 2-17 Possession Time 21:38 38:22 Third Down Conversions 4-12 8-13 Fourth Down Conversions 0-1 1-1 Red Zone Scores-Chances 2-2 4-5 Sacks By: NoYards 1-7 2-11 PAT Kicks 1-1 3-3 | Net Yards Passing | 227 | 196 | |
| Total Offense Plays5375Fumbles: NoLost0-01-1Penalties: NoYards2-155-55Punts-Yards3-1203-140Avg. Yards Per Punt40.046.7Punt Returns: NoYards0-01-(-3)Kickoff Returns: NoYards0-02-17Possession Time21:3838:22Third Down Conversions4-128-13Fourth Down Conversions0-11-1Red Zone Scores-Chances2-24-5Sacks By: NoYards1-72-11PAT Kicks1-13-3 | CmpAttInt. | 21-36-2 | 16-22-0 | |
| Fumbles: NoLost 0-0 1-1 Penalties: NoYards 2-15 5-55 Punts-Yards 3-120 3-140 Avg. Yards Per Punt 40.0 46.7 Punt Returns: NoYards 0-0 1-(-3) Kickoff Returns: NoYards 0-0 2-17 Possession Time 21:38 38:22 Third Down Conversions 4-12 8-13 Fourth Down Conversions 0-1 1-1 Red Zone Scores-Chances 2-2 4-5 Sacks By: NoYards 1-7 2-11 PAT Kicks 1-1 3-3 | Total Offense Yards | 270 | 438 | |
| Penalties: NoYards 2-15 5-55 Punts-Yards 3-120 3-140 Avg. Yards Per Punt 40.0 46.7 Punt Returns: NoYards 0-0 1-(-3) Kickoff Returns: NoYards 0-0 2-17 Possession Time 21:38 38:22 Third Down Conversions 4-12 8-13 Fourth Down Conversions 0-1 1-1 Red Zone Scores-Chances 2-2 4-5 Sacks By: NoYards 1-7 2-11 PAT Kicks 1-1 3-3 | Total Offense Plays | 53 | 75 | |
| Punts-Yards 3-120 3-140 Avg. Yards Per Punt 40.0 46.7 Punt Returns: NoYards 0-0 1-(-3) Kickoff Returns: NoYards 1-13 0-0 Interceptions: NoYards 0-0 2-17 Possession Time 21:38 38:22 Third Down Conversions 4-12 8-13 Fourth Down Conversions 0-1 1-1 Red Zone Scores-Chances 2-2 4-5 Sacks By: NoYards 1-7 2-11 PAT Kicks 1-1 3-3 | Fumbles: NoLost | 0-0 | 1-1 | |
| Avg. Yards Per Punt 40.0 46.7 Punt Returns: NoYards 0-0 1-(-3) Kickoff Returns: NoYards 1-13 0-0 Interceptions: NoYards 0-0 2-17 Possession Time 21:38 38:22 Third Down Conversions 4-12 8-13 Fourth Down Conversions 0-1 1-1 Red Zone Scores-Chances 2-2 4-5 Sacks By: NoYards 1-7 2-11 PAT Kicks 1-1 3-3 | Penalties: NoYards | 2-15 | 5-55 | |
| Punt Returns: NoYards 0-0 1-(-3) Kickoff Returns: NoYards 1-13 0-0 Interceptions: NoYards 0-0 2-17 Possession Time 21:38 38:22 Third Down Conversions 4-12 8-13 Fourth Down Conversions 0-1 1-1 Red Zone Scores-Chances 2-2 4-5 Sacks By: NoYards 1-7 2-11 PAT Kicks 1-1 3-3 | Punts-Yards | 3-120 | 3-140 | |
| Kickoff Returns: NoYards 1-13 0-0 Interceptions: NoYards 0-0 2-17 Possession Time 21:38 38:22 Third Down Conversions 4-12 8-13 Fourth Down Conversions 0-1 1-1 Red Zone Scores-Chances 2-2 4-5 Sacks By: NoYards 1-7 2-11 PAT Kicks 1-1 3-3 | Avg. Yards Per Punt | 40.0 | 46.7 | |
| Interceptions: NoYards 0-0 2-17 Possession Time 21:38 38:22 Third Down Conversions 4-12 8-13 Fourth Down Conversions 0-1 1-1 Red Zone Scores-Chances 2-2 4-5 Sacks By: NoYards 1-7 2-11 PAT Kicks 1-1 3-3 | Punt Returns: NoYards | 0-0 | 1-(-3) | |
| Possession Time 21:38 38:22 Third Down Conversions 4-12 8-13 Fourth Down Conversions 0-1 1-1 Red Zone Scores-Chances 2-2 4-5 Sacks By: NoYards 1-7 2-11 PAT Kicks 1-1 3-3 | Kickoff Returns: NoYards | 1-13 | 0-0 | |
| Third Down Conversions 4-12 8-13 Fourth Down Conversions 0-1 1-1 Red Zone Scores-Chances 2-2 4-5 Sacks By: NoYards 1-7 2-11 PAT Kicks 1-1 3-3 | Interceptions: NoYards | 0-0 | 2-17 | |
| Fourth Down Conversions 0-1 1-1 Red Zone Scores-Chances 2-2 4-5 Sacks By: NoYards 1-7 2-11 PAT Kicks 1-1 3-3 | Possession Time | 21:38 | 38:22 | |
| Red Zone Scores-Chances 2-2 4-5 Sacks By: NoYards 1-7 2-11 PAT Kicks 1-1 3-3 | Third Down Conversions | 4-12 | 8-13 | |
| Sacks By: NoYards 1-7 2-11 PAT Kicks 1-1 3-3 | Fourth Down Conversions | 0-1 | 1-1 | |
| PAT Kicks 1-1 3-3 | Red Zone Scores-Chances | 2-2 | 4-5 | |
| | Sacks By: NoYards | 1-7 | 2-11 | |
| Field Goals 1-2 1-1 | PAT Kicks | 1-1 | 3-3 | |
| | Field Goals | 1-2 | 1-1 | |

INDIVIDUAL STATISTICS

RUSHING: SC: Turner 8-35; Denson 3-9; T. Williams 3-8; Bentley 3-(-9). **UGA:** Chubb 20-102; Michel 16-81; Swift 5-22; Herrien 2-18; Fromm 5-11; Payne 2-6; Ridley 1-5; Team 2-(-3).

PASSING: SC: Bentley 21-35-2-227; Hurst 0-1-0-0. UGA: Fromm 16-22-0-196.

RECEIVING: SC: Hurst 7-93; Edwards 7-62; O. Smith 3-36; S. Smith 2-28; Turner 1-5; T. Williams 1-3. **UGA:** Wims 5-46; Godwin 3-53; Hardman 3-41; Nauta 1-17; Michel 1-16; Chubb 1-9; Blazevich 1-7; Ridley 1-7.

PUNT RETURNS: SC: None. UGA: Hardman 1-(-3).

KICKOFF RETURNS: SC: Fenton 1-13. UGA: None.

INTERCEPTION RETURNS: SC: None. UGA: None.



THE LAST TIME THEY MET HERE



Georgia 28 South Carolina 14




October 9, 2016 Williams-Brice Stadium Columbia, S.C. 77,221



COLUMBIA, S.C. — Behind its ground game, Georgia (4-2, 2-2 SEC) claimed a 28-14 victory at South Carolina (2-4, 1-4 SEC) on Sunday afternoon at Williams-Brice Stadium.

Georgia posted a 14-0 lead in the first half behind its strong running attack. Nick Chubb scored both touchdowns on runs of 15 and 1 yard, respectively, as the Bulldogs racked up 195 yards on the ground. Chubb had 72 of those yards, while Sony Michel had 92 and Brian Herrien had 35. The Gamecocks totaled 108 yards in the half, 88 through the air by starting quarterback Perry Orth.



South Carolina put points on the board after Antoine Wilder intercepted a Georgia pass and returned it to the Gamecock 10. The Gamecocks marched down the field on a 12-play, 90-yard drive, scoring on Deebo Samuel's nineyard end-around, cutting Georgia's margin in half, 14-7. Samuel also had the big reception of the drive, a 39-yard catch that pushed the Gamecocks into Bulldog territory.

Georgia responded, taking advantage of a short field after a punt let the Bulldogs start a drive at the Gamecock 39. It took them five plays, with Jacob Eason hitting Isaiah McKenzie for the six-yard touchdown to cap it and make it a 21-7 Bulldog lead.

The Gamecocks tried to close the gap again, driving to the Georgia 31 before stalling and turning the ball over on downs with 9:21 remaining. But the Bulldogs gave the ball back, and South Carolina drove again thanks to Orth's passing. The 74-yard drive closed on Rico Dowdle's one-yard run, drawing South Carolina within a score at 21-14. Terry Godwin, however, caught the Gamecocks' onside kick attempt and ran it 43 yards back for the score to give Georgia the 28-14 win.

| Georgia | 7 | 7 | 0 | 14 | 28 |
|----------------|---|---|---|----|----|
| South Carolina | 0 | 0 | 7 | 7 | 14 |

Scoring Summary

| 1st | 11:55 | UGA | Chubb 15-yard run (Blankenship kick) (7-73-3:05) | 0-7 |
|-----|-------|-----|--|--------|
| 2nd | 10:27 | UGA | Chubb 1-yard run (Blankenship kick) (8-28-4:29) | 0-14 |
| 3rd | 3:37 | SC | Samuel 9-yard run (Fry kick) (12-90-5:06) | 7-14 |
| 4th | 11:43 | UGA | McKenzie 2-yard pass from Eason (Blankenship kick) (5-39-2:20) |) 7-21 |
| 4th | 1:40 | SC | Dowdle 1-yard run (Fry kick) (12-74-3:21) | 14-21 |
| 4th | 1:33 | UGA | Godwin 43-yard return (Blankenship kick) | 14-28 |
| | | | | |

| Team Statistics | UGA | SC |
|--------------------------|--------|---------|
| First Downs | 19 | 13 |
| Rushing | 17 | 4 |
| Passing | 1 | 9 |
| Penalty | 1 | 0 |
| Net Yards Rushing | 326 | 30 |
| Rushing Attempts | 50 | 26 |
| Net Yards Passing | 29 | 288 |
| CmpAttInt. | 5-17-1 | 26-36-1 |
| Total Offense Yards | 355 | 318 |
| Total Offense Plays | 67 | 62 |
| Fumbles: NoLost | 0-0 | 3-2 |
| Penalties: NoYards | 8-56 | 3-20 |
| Punts-Yards | 6-231 | 5-247 |
| Avg. Yards Per Punt | 38.5 | 49.4 |
| Punt Returns: NoYards | 2-14 | 0-0 |
| Kickoff Returns: NoYards | 2-70 | 3-69 |
| Interceptions: NoYards | 1-0 | 1-1 |
| Possession Time | 35:02 | 24:58 |
| Third Down Conversions | 6-12 | 2-13 |
| Fourth Down Conversions | 0-0 | 3-5 |
| Red Zone Scores-Chances | 3-4 | 2-2 |
| Sacks By: NoYards | 5-33 | 1-4 |
| PAT Kicks | 4-4 | 2-2 |
| Field Goals | 0-0 | 0-0 |

Individual Statistics

RUSHING: UGA: Michel 21-133; Chubb 16-124; Herrien 9-82; Team 1-(-1); Eason 1-(-4); McKenzie 2-(-5). **SC:** Dowdle 7-30; Turner 11-30; Samuel 1-9; Orth 7-(-39).

PASSING: UGA: Eason 5-17-1-29. SC: Orth 26-36-1-288.

RECEIVING: UGA: McKenzie 2-15; Nauta 1-9; Chubb 1-9; Michel 1-(-4).**SC:** Hurst 6-86; Samuel 4-90; Turner 4-17; Edwards 3-35; Crosby 3-17; Dowdle 3-10; Pollard 1-18; August 1-8; Googer 1-7.

PUNT RETURNS: UGA: McKenzie 2-14. SC: None.

KICKOFF RETURNS: UGA: Godwin 1-43; Davis 1-27. SC: Turner 3-69.

INTERCEPTION RETURNS: UGA: Parrish 1-0. SC: Wilder 1-1.

12

◆ South Carolina is the only Division I athletics program this decade (2010-18) to have at least one Top-4 national finish (championships and/ or polls) each in football, men's and women's basketball, baseball and women's soccer. No school has had Top 4 national finishes in four of the five, and six schools have had three of the five (Florida State, North Carolina, Notre Dame, Ohio State, Oklahoma and Stanford).

◆ South Carolina won the Palmetto Series for the third-straight year against Clemson, claiming the crown in 2017-18 by a 9-5 count. The Certified SC Grown Palmetto Series is sponsored by the South Carolina Department of Agriculture (SCDA) and is a year-long competition between the two schools in which points are awarded for the winners of head-to-head meetings in each sport. Points were also awarded for highest team GPA and for a food drive during the fall aimed at tackling hunger in their communities.

• Over half of South Carolina's athletic teams (12 of 21) finished the 2017-18 season ranked in the Top 25 either in final national championship or polls.

Half of Carolina's women's teams (6-of-12) finished this season ranked in the Top 12 in 2017-18, either in final national championship or polls.
More than 70 percent of South Carolina's athletic teams (15-of-21) finished 2017-18 ranked in the Top 50, either in final national championship or polls.

◆ 19 of South Carolina's 21 athletic teams have been ranked at one time or another in the Top 25 since the 2016-17 academic year.

◆ 16 of South Carolina's 21 athletic teams were ranked at one time or another during the 2017-18 academic year.

◆ South Carolina won its 18th regular season SEC Championship in 2017-18. The women's soccer team clinched its second-straight SEC title on October 26, 2017, with a 1-0 win at Florida. Overall, the Gamecocks have won 33 conference championships in their history.

◆ South Carolina won its ninth SEC Tournament Championship when the Gamecock women's basketball team won its fourth-straight SEC tournament title in 2018. ◆ Senior women's golfer Ainhoa Olarra captured the individual medalist honors at the SEC Championships, held April 18-22, 2018 at the Greystone Country Club in Hoover, Ala.

◆ South Carolina is one of two schools (along with Kentucky) to be ranked in the final top-30 in average attendance in seven of the following eight sports (football, men's soccer, women's soccer, men's basketball, women's basketball, women's volleyball, baseball and softball) during the 2017-18 academic year.

• South Carolina finished 26th in the 2017-18 Learfield Directors' Cup Standings. The Cup honors institutions maintaining a broad-based athletics program. The Gamecocks finished with 771 points, which was the third-highest total in school history. The finish is the fourth-highest in school history – 11th (2001-02), 18th (2002-03), 19th (2016-17) and 25th (2000-01).

• The Gamecocks tied for ninth in women's sports in the 2017-18 Capital One Cup, second in the SEC, behind only Florida.

◆ South Carolina had 155 student-athletes make the 2017 SEC Academic Honor Roll, for the Fall and Winter sports. Since the start of the 2015-16 academic year, South Carolina leads all schools with 915 student-athletes making the four SEC Academic Honor Rolls (Fall, Winter, Spring and First-Year). South Carolina has led in each of the last two completed academic years (379 in 2016-17 and 381 in 2015-16).

◆ The spring 2018 semester ended with the University of South Carolina student-athletes achieving a school-record departmental GPA of 3.287. This achievement gives the department 23-consecutive semesters in which the student-athletes have combined for a GPA above a 3.0. For the Spring 2018, the department named 69 student-athletes to the President's List, 216 to the Dean's List and 387 to the Athletic Director's Honor Roll.

◆ A total of 220 Gamecock student-athletes earned their degrees during the last 12 months (three graduation ceremonies) – 104 following the 2017 spring semester. 24 following the 2017 fall semester, and 92 student-athletes graduated either this spring or summer.



◆ During the 2017-18 academic year, three Gamecock squads earned national team recognition for its academics – women's cross country (USTFCCCA All-Academic Team), men's swimming (CSCAA Scholar All-America Team) and women's swimming (CSCAA Scholar All-America Team).

◆ Eight student-athletes also earned conference, regional and national individual academic honors in 2017-18 – Mackenzie Boesel, Softball (3rdteam Google Cloud Academic All-America), Megan Overberg, Equestrian (SEC Equestrian Scholar-Athlete of the Year), Mikayla Shields, Volleyball (CoSIDA Academic All-District), Anna Conklin, Women's Soccer (CoSIDA Academic All-District), Mikayla Krzeczowski, Women's Soccer (CoSIDA Academic All-District), Lindsey Lane, Women's Soccer (United Soccer Coaches Scholar All-South Region), Chris Wallander Ianev, Men's Soccer (United Soccer Coaches Scholar All-South Region) and William Pyle, Men's Soccer (Conference USA All-Academic Team).

GAMECOCK ATHLETICS MISSION STATEMENT

Gamecock Athletics develops our studentathletes intellectually, athletically, socially, and culturally to relentlessly compete for championships and high levels of achievement at the University and throughout life in harmony with our University's mission and vision.

GAMECOCK ATHLETICS VISION STATEMENT

We serve as a source of pride and inspiration to our University, our state, our nation and the world by relentlessly competing for championships with integrity, character, and passion.

GAMECOCK ATHLETICS CORE VALUES

Integrity: We expect and consistently demonstrate the highest standards of honesty, sportsmanship and character.

Respect: We hold each other mutually accountable for upholding our values. We honor all people while celebrating each individual's culture, beliefs and ideas.

Positive Student-Athlete Experience: We provide an environment that supports each student-athlete's well-being and success by encouraging personal, academic, and athletic development while at USC and beyond.

Pursuit of Excellence: We passionately and relentlessly pursue the achievement of excellence throughout every aspect of our lives.

Stewardship: We are trustworthy stewards of the reputation of the University, our resources, our relationships, and the experiences of our stakeholders and will demonstrate stewardship through service to our community.

ALPHABETICAL ROSTER

| No. Name | Pos. Ht. Wt. YrExp Hometown (High/Last School) | No. Name | Pos. Ht. Wt. YrExp Hometown (High/Last School) |
|--|---|---------------------------------------|--|
| 35 Trey Adkins | WR 5-10 158 FR-HS Simpsonville, S.C. (Hillcrest) | 29 J.T. Ibe | DB 5-10 191 SR-TR Mansfield, Texas (Mansfield/Rice) |
| | s LB 6-1 230 SR-3L Ellenwood, Ga. (Cedar Grove) | 51 Maxwell Iyama | OL 6-5 310 FR-HS Murfreesboro, Tenn. (Siegel) |
| Michael Almond Ben Asbury | K/P 6-3 225 JR-2L North Augusta, S.C. (Westminster) | 41 Caleb Jenerette 19 Brad Johnson | TE 6-2 221 FR-RS Aynor, S.C. (Aynor) DL 6-2 250 SO-1L Pendleton, S.C. (Pendleton) |
| 4) Dell'Asbury | LS 6-0 199 SR-1L Atlanta, Ga. (Holy Innocents' Episcopal/ Berry College) | 61 Cameron Johnson | OL 6-6 289 SO-SQ Bennettsville, S.C. (Marlboro Cou |
| 40 Jacob August | TE 6-6 252 SR-3L Columbia, S.C. (Cardinal Newman/ | 92 Tyreek Johnson | DL 6-3 270 FR-HS Sumter, S.C. (Lakewood) |
| | Fork Union) | 53 Ernest Jones | LB 6-2 235 FR-HS Waycross, Ga. (Ware County) |
| 78 Zack Bailey | OL 6-6 314 SR-3L Summerville, S.C. (Summerville) | 7 Dakereon Joyner | QB 6-1 208 FR-HS North Charleston, S.C. (Fort Dorc |
| 23 Korey Banks | DB 5-11 191 SO-1L Tyrone, Ga. (Sandy Creek) | 32 Caleb Kinlaw | RB 5-10 198 SR-1L Goose Creek, S.C. (Goose Creek/ |
| 96 Josh Belk | DL 6-3 359 FR-TR Richburg, S.C. (Lewisville/Clemson) | | Pearl River C.C.) |
| 19 Jake Bentley | QB 6-4 224 JR-2L Opelika, Ala. (Opelika) | 3 Javon Kinlaw | DL 6-6 305 JR-1L Charleston, S.C. (Goose Creek/Jone |
| 91 Shameik Blackshear | DL 6-5 270 JR-2L Bluffton, S.C. (Bluffton) | 42 Rosendo Louis Jr. | LB 6-2 240 FR-HS Deerfield Beach, Fla. (Deerfield Be |
| 33 Zay Brown | DB 5-11 200 FR-RS Athens, Ga. (Clarke Central) | 70 Hank Manos | OL 6-4 289 FR-HS Chapin, S.C. (Chapin) |
| 6 T.J. Brunson | LB 6-1 240 JR-2L Columbia, S.C. (Richland Northeast) | 84 Kyle Markway | TE 6-4 242 JR-1L St. Louis, Mo. (St. John Vianney) |
| 39 Eddie Buckhouse | PK 5-8 147 FR-HS Florence, S.C. (Trinity-Byrnes Collegiate) | 48 Sean McGonigal | LB 6-1 221 FR-RS Myrtle Beach, S.C. (Myrtle Beach) |
| 68 Wyatt Campbell | OL 6-6 305 FR-HS Elgin, S.C. (Lugoff-Elgin) | 22 Steven Montac | DB 5-10 186 SR-2L Covington, Ga. (Newton/Coffeyville |
| 63 Blake Camper | OL 6-8 309 SR-3L Virginia Beach, Va. (Frank W. Cox) | 24 Israel Mukuamu | DB 6-4 200 FR-HS Bossier City, La. (Parkway) |
| 73 Summie Carlay | OL 6-5 300 FR-RS Laurens, S.C. (Laurens) | 9 Keisean Nixon | DB 5-10 193 SR-1L Compton, Calif. (Salesian/Az. We |
| 33 Slade Carroll | RB 5-9 210 FR-RS Lexington, S.C. (Lexington) | 57 Jazuun Outlaw | DL 6-2 238 SO-SQ Dillon, S.C. (Dillon) |
| 75 Jordon Carty | OL 6-7 315 FR-RS Lauderdale Lakes, Fla. (South Broward) | 55 Christian Pellage | OL 6-7 305 JR-1L Brooksville, Fla. (Nature Coast Te |
| 17 Javon Charleston | DB 6-1 187 JR-2L Gurnee, Ill. (Warren) $P_{1} = \left(5 - 188 \right)$ JR 1L C Lucli S C (A C Flux) | 32 Kevin Pickens | DB 5-8 177 JR-HS Anderson, S.C. (T.L. Hanna) |
| 20 Joseph Charlton | P 6-5 188 JR-1L Columbia, S.C. (A.C. Flora) | 87 Kiel Pollard 66 Will Putnam | TE 6-1 235 JR-2L Moultrie, Ga. (Colquitt County) |
| 31 Jamel Cook | DB 6-4 186 SO-TR Miami, Fla. (Miami Central/ Southern California) | 46 Patrick Reedy | OL 6-5 297 SO-SQ Harrisburg, N.C. (Hickory Ridge) TE 6-7 240 FR-HS Columbia, S.C. (Cardinal Newma |
| 3 K.C. Crosby | TE 6-1 229 SR-3L Bamberg, S.C. (Bamberg-Ehrhardt) | 88 Will Register | TE 6-4 251 FR-RS Chapin, S.C. (Cardina Newma TE 6-4 251 FR-RS Chapin, S.C. (Chapin) |
| 74 Dennis Daley | OL 6-6 324 SR-1L Columbia, S.C. (Ridge View/ | 76 Jordan Rhodes | OL 6-4 325 FR-RS Fairburn, Ga. (Creekside) |
| , i Dennis Datey | Georgia Military) | 10 R.J. Roderick | DB 6-0 207 FR-HS Summerville, S.C. (Cane Bay) |
| 8 Randrecous Davis | WR 5-10 189 SO-1L Atlanta, Ga. (Mays) | 82 Bailey Rogers | WR 5-9 167 JR-TR Piedmont, S.C. (Wren/Furman) |
| 83 Chavis Dawkins | WR 6-2 220 JR-2L Duncan, S.C. (Byrnes) | 81 Darius Rush | WR 6-2 184 FR-HS Kingstree, S.C. (C.E. Murray) |
| 59 Alex DeLoach | LB 6-3 209 FR-RS Summerville, S.C. (Ashley Ridge) | 1 Deebo Samuel | WR 6-0 210 SR-3L Inman, S.C. (Chapman) |
| 34 Mon Denson | RB 5-10 212 JR-1L LaGrange, Ga. (LaGrange) | 90 Rick Sandidge | DL 6-5 285 FR-HS Concord, N.C. (Concord) |
| 26 Jaylin Dickerson | DB 6-1 191 FR-RS Southern Pines, N.C. (Pinecrest) | 12 Michael Scarnecchia | QB 6-3 216 SR-1L Fleming Island, Fla. (Fleming Island |
| 4 Darius Douglas | QB 6-0 199 FR-RS Moncks Corner, S.C. (Berkeley) | 40 Jason Senn | DB 5-8 186 SR-SQ Beaufort, S.C. (Beaufort) |
| 71 Eric Douglas | OL 6-4 298 FR-RS Charlotte, N.C. (Mallard Creek) | 95 Kobe Smith | DL 6-2 295 JR-2L Lawrenceville, Ga. (Archer) |
| 5 Rico Dowdle | RB 6-0 215 JR-2L Asheville, N.C. (A.C. Reynolds) | 49 Matthew Smith | LS 6-0 209 FR-RS Roswell, Ga. (Roswell) |
| 61 Javion Duncan | DL 5-11 273 SR-1L Simpsonville, S.C. (Woodmont/Citadel) | 18 OrTre Smith | WR 6-4 222 SO-1L Mount Pleasant, S.C. (Wando) |
| - | e LB 6-0 225 SO-SQ Raleigh, N.C. (Leesville Road) | 13 Shi Smith | WR 5-10 187 SO-1L Union, S.C. (Union County) |
| 89 Bryan Edwards | WR 6-3 220 JR-2L Conway, S.C. (Conway) | 30 Damani Staley | LB 6-0 225 SO-1L Columbia, S.C. (Ridge View) |
| 99 Jabari Ellis | DL 6-3 280 JR-JC Vance, S.C. (Lake Marion/ | 72 Donell Stanley | OL 6-3 315 JR-2L Floydale, S.C. (Latta) |
| | Georgia Military) | 15 Aaron Sterling | DL 6-1 245 SO-1L Atlanta, Ga. (Tucker) |
| 52 Kingsley Enagbare | DL 6-4 285 FR-HS Atlanta, Ga. (Hapeville Charter) | 86 Chad Terrell | WR 6-3 219 SO-1L Bogue Chitto, Miss. (North Pauld |
| 60 Chandler Farrell | OL 6-3 290 SO-1L Summerville, S.C. (Summerville) | 28 Joe Thomas 5 Keir Thomas | WR 5-9 183 FR-HS Hoschton, Ga. (Mill Creek) DL 6-2 276 JR-2L Miami, Fla. (Miami Central) |
| 35 Daniel Fennell16 Rashad Fenton | DL 6-2 246 JR-2L Loganville, Ga. (Grayson) DB 5-11 188 SR-3L Miami, Fla. (Miami Carol City) | 11 Eldridge Thompson | LB 6-1 229 SR-1L Houston, Texas (White Station/ |
| 14 Deshaun Fenwick | RB 6-1 220 FR-HS Bradenton, Fla. (Braden River) | 11 Elundge mompson | Coffeyville C.C.) |
| 47 Jaylan Foster | DB 5-10 184 SO-SQ Duncan, S.C. (Byrnes/Gardner-Webb) | 48 Will Tommie | PK 5-10 167 JR-TR Greenwood, S.C. (Emerald/Tuscu |
| 50 Griffin Gentry | DL 6-1 270 SO-SQ Birmingham, Ala. (Homewood) | 25 A.J. Turner | RB 5-10 195 JR-2L Clifton, Va. (Centreville) |
| 93 Jesus Gibbs | DL 6-3 280 FR-HS Dumfries, Va. (Potomac) | 10 Jay Urich | QB 6-5 210 FR-RS Greenville, S.C. (Wren) |
| 36 Jonathan Gipson | DB 6-1 186 FR-HS Hoschton, Ga. (Mill Creek) | 31 Lavonte Valentine | RB 6-0 190 FR-HS Melbourne, Fla. |
| 11 Corbett Glick | QB 6-1 203 FR-HS Columbia, S.C. (Hammond School) | | (Melbourne Central Catholic) |
| 17 Danny Gordon | QB 6-0 211 SR-1L Worthington, Ohio (Worthington/ | 6 Josh Vann | WR 5-10 185 FR-HS Tucker, Ga. (Tucker) |
| | Miami (Ohio)) | 46 Noah Vincent | LB 6-0 209 FR-HS Buford, S.C. (Buford) |
| 44 Sherrod Greene | LB 6-1 228 SO-1L Rocky Mount, N.C. (Rocky Mount) | 94 M.J. Webb | DL 6-3 288 FR-RS Rutledge, Ga. (Morgan County) |
| 54 Jovaughn Gwyn | OL 6-2 296 FR-HS Charlotte, N.C. (Harding University) | 43 Parker White | PK 6-5 200 SO-1L Mount Pleasant, S.C. (Wando) |
| 47 Cole Hanna | PK 5-7 170 FR-HS Norcross, Ga. (Norcross) | 21 Jamyest Williams | DB 5-8 182 SO-1L Dacula, Ga. (Grayson) |
| 16 Bailey Hart | WR 6-3 178 SO-SQ Mount Pleasant, S.C. (Wando) | 27 Ty'Son Williams | RB 6-0 219 JR-1L Sumter, S.C. (Crestwood/N. Caro |
| 1 Nick Harvey | DB 5-10 190 SR-TR Lancaster, Texas (Richmond Travis/ | 51 Donovan Wirt | LB 6-1 222 SO-TR Raeford, N.C. (Hoke County/ |
| 15 Evan Hinson | Texas A&M) TE 6-4 230 SO-1L Deltona, Fla. (Deltona) | 8 D.J. Wonnum | UNC-Pembroke) DL 6-5 258 JR-2L Stone Mountain, Ga. (Stephenson |
| By Evan Filison Dawson Hoffman | DB 5-11 197 FR-HS Spartanburg, S.C. (Dorman) | 79 Dylan Wonnum | OL 6-5 310 FR-HS Tucker, Ga. (Tucker) |
| 7 Jaycee Horn | DB 6-1 195 FR-HS Alpharetta, Ga. (Alpharetta) | 42 Alexander Woznick | PK 5-11 166 SO-1L Greenville, S.C. (Eastside) |
| 50 Sadarius Hutcherson | | 77 Malik Young | OL 6-3 287 SR-2L Pelzer, S.C. (Woodmont) |
| | OL 6-4 310 SO-1L Huntingdon, Tenn. (Huntingdon) | 77 Malik Young | OL 6-3 287 SR-2L Pelzer, S.C. (Woodmont) |

| 99 J.T. Ibe DB 5-10 191 SR-TR Munfreesboro, Tenn. (Siegel) 11 Caleb Jencerate TE 6-2 221 FR-RS Munfreesboro, Tenn. (Siegel) 12 Caneeron Johnson DL 6-2 221 FR-RS Myon, S.C. (Manlboro Com 13 Ernert Jones LB 6-2 235 FR-HS Sumers, S.C. (Lakewood) 14 Ernert Jones LB 6-2 235 FR-HS North Charleston, S.C. (Forn Dorch 15 Ernert Johnson DL 6-6 280 FR-HS North Charleston, S.C. (Horn Orch 16 LB 6-2 240 FR-HS North Charleston, S.C. (Costone Creek/ Pace Network) 16 Hank Manay DL 6-6 280 FR-HS North Charleston, S.C. (Manue) 16 Hank Manay DE 6-1 221 FR-RS Myorth Beach, Fla. (Derfield Beach, Fla. (Derfield Beach) 12 Isean Mikauamu DB 6-1 280 FR-HS Myorth Beach, Fla. (Desth Manue) | NO. | Iname | Pos. | Ht. | wt. | rrExp | Hometown (High/Last School) |
|--|-----|-------------------|------|------|-----|-------|--|
| 11 Caleb Jenerette TE 6-2 221 FR-RS Aynor, S.C. (Aynor) 9 Brad Johnson DL 6-2 250 SO-LL Pendleton, S.C. (Pendleton) 10 Cameron Johnson DL 6-2 250 SO-SQ Benenttsville, S.C. (Marboro Count) 13 Ernest Jones LB 6-2 235 FR-HS Warter, S.C. (Jones Creck/ Pearl River C.C.) 2 Caleb Kinlaw RB 5-10 198 SR-1L Goose Creck/ C.C.) 3 Javon Kinlaw DL 6-6 305 JR-1L Charloston, S.C. (Goose Creck/ Pearl River C.C.) 4 Kyle Markway TE 6-4 240 FR-HS North Beach, Fla. (Deerfield Beach) 12 Steven Montac DB 5-10 193 SR-1L Compton, Calif. (Salesian/Az, Westo 13 Javon Outaw DL 6-2 240 FR-HS Solesier City, La (Parkway) 14 Israd Mukamu DB 6-10 253 SR-1L Compton, Calif. (Salesian/Az, Westo 14 Israd Mukamu DB 6-10 253 SR- | 9 | J.T. Ibe | DB | 5-10 | 191 | SR-TR | Mansfield, Texas (Mansfield/Rice) |
| 9 Brad Johnson DL 6-2 250 SO-11 Pendleton, S.C. (Pendleton) 1 Cameron Johnson DL 6-3 270 FR-HS Sumter, S.C. (Marlboro Count) 2 Tyreek Johnson DL 6-3 270 FR-HS Sumter, S.C. (Marlboro Count) 7 Dakereon Joyner QB 6-1 208 FR-HS North Charleston, S.C. (Fort Dorch 2 Caleb Kinlaw RB 5-10 185 SR-LL Goose Creek, S.C. (Goose Creek/Jone O 2 Asendo Louis Jr. LB 6-2 240 FR-HS Deerfield Beach, Fla. (Deerfield Beach) 4 Kile Markway TE 6-4 242 JR-LS Lowingon, Ga. (Nevron/Coffsydle O 4 Kard Mukamu DB 6-4 200 FR-HS Bosier City, L. (Parkway) 5 Keiroin Notam DB 5-10 186 SR-L Compton, Calif, Salesian/Az, West 7 Jazun Outaw DL 6-2 235 R-R-S Darius (Parker) SR-S | 1 | Maxwell Iyama | OL | 6-5 | 310 | FR-HS | Murfreesboro, Tenn. (Siegel) |
| 1 Cameron Johnson OL 6-6 289 SO-SQ Bennettsville, S.C. (Marlboro Coun 2 Tyreck Johnson DL 6-3 270 FR-HS Sumter, S.C. (Lakewood) 3 Ernest Jones LB 6-2 235 FR-HS Warcoss, Ga. (Warc County) 2 Dakereon Joyner QB 6-1 208 FR-HS North Charleston, S.C. (Goose Creek/ Paral River, C.C.) 3 Javon Kinlaw DL 6-6 305 JR-1L Charleston, S.C. (Chopin) 4 Kyle Markway TE 6-4 242 JR-HS Description Monty 5 Sereen Monton DB 5-10 195 SR-1L Compton, Calif. (Salesian/Az, Westo 7 Jazuun Outaw DE 6-2 235 SP-SQ Dillon, S.C. (Dillon) 5 Keirin Pickers DB 5-8 177 JR-HS Anderson, S.C. (TL, Hanna) 6 Jazun Outaw DE 6-2 235 FR-HS Cardinal Neweman 7 Jazu | 1 | Caleb Jenerette | TE | 6-2 | 221 | FR-RS | Aynor, S.C. (Aynor) |
| 2 Tyreek Johnson DL 6-3 270 FR-HS Summer, S.C. (Lakewood) 3 Encers Jones LB 6-2 255 FR-HS Waycross, Ga. (Ware County) 7 Dakereon Joyner QB 6-1 208 FR-HS North Charleston, S.C. (Grose Creek/ Pearl River C.C.) 2 Caleb Kinlaw DL 6-6 305 JR-1L Charleston, S.C. (Goose Creek/ Pearl River C.C.) 4 Kyle Markway TE 6-4 249 FR-HS Decrfield Beach, Fla. (Decrfield Beach) 5 Hank Manco DL 6-6 305 JR-1L St. Louis, Mo. (St. John Vianney) 8 Sam McGonigal LB 6-1 221 FR-HS Societ C.C.) 4 Israd Mukamu DB 6-10 208 FR-HS Descript Hamanon, Calif. (Salesian/Az. Weso 7 Jacun Outaw DL 6-7 235 SR-1L Compton, Calif. (Salesian/Az. Weso 7 Jacun Outaw DL 6-5 297 SO-2Q Haritsburg, NC. (Hickory Ridge) <td>9</td> <td>Brad Johnson</td> <td>DL</td> <td>6-2</td> <td>250</td> <td>SO-1L</td> <td>Pendleton, S.C. (Pendleton)</td> | 9 | Brad Johnson | DL | 6-2 | 250 | SO-1L | Pendleton, S.C. (Pendleton) |
| 3 Frnest Jones LB 6-2 235 FR-HS Waycross, G.a. (Ware County) 7 Dakercon Joyner QB 6-1 208 FR-HS North Charleston, S.C. (Fort Dorch RB 2 Caleb Kinlaw DL 6-6 305 JR-HS North Charleston, S.C. (Goose Creek/ Pearl River C.C.) 3 Javon Kinlaw DL 6-6 305 JR-HS Charleston, S.C. (Goose Creek/ Jones O 4 Kayle Adrikvay TE 6-4 249 FR-HS Nethins, S.C. (Charjan) 4 Kyle Markway TE 6-4 242 JR-HL St. Louis, Mo, (St. John Vianney) 9 Keiscan Nixon DB 5-10 185 SR-HL Consign, G.a. (Newton/Coffeyville (Javinay) 9 Keiscan Nixon DB 5-10 193 SR-HL Consign, G.C. (Dillon) 10 Garaun Outlaw DL 6-2 238 SO-SQ Harrisburg, N.C. (Hickory Ridge) 10 File Pollard TE 6-1 235 JR-HS Columbia, S.C. (Charjan) 10 Garaun Rhodes OL 6-4 235 | 1 | Cameron Johnson | OL | 6-6 | 289 | SO-SQ | Bennettsville, S.C. (Marlboro County) |
| 7 Dakereon Joyner QB 6-1 208 FR-HS North Charleston, S.C. (Fort Dorche Z 2 Caleb Kinlaw RB 5-10 198 SR-1L Goose Creek, S.C. (Goose Creek/ Jearl River C.C.) 3 Javon Kinlaw DL 6-6 305 JR-LL Charleston, S.C. (Chapin) 4 Kyle Markway TE 6-4 249 JR-LL Charleston, S.C. (Myrte Beach, S.C. (Myrte Beach) 5 Sereen Monto DB 5-10 186 Bossier City, La. (Parkway) 9 Keissan Nixon DB 6-4 200 FR-HS Bossier City, La. (Parkway) 9 Keissan Nixon DB 5-10 193 SR-LL Compton, Calif. (Salesian/Az. Weso 7 Jazuun Outlaw DL 6-2 238 SO-SQ Dilon, S.C. (Dilon) 5 Christian Pellege L 6-7 205 JR-LL Bossier City, La. (Parkway) 6 Will Register TE 6-1 205 JR-LL Anderson, S.C. (TL Hanna) 7 Jazun Nutham OL 6-2 207 SR-JR-S Saintim, | 2 | Tyreek Johnson | DL | 6-3 | 270 | FR-HS | Sumter, S.C. (Lakewood) |
| 2 Caleb Kinlaw RB 5-10 198 SR-1L Goose Creek, S.C. (Goose Creek/Jones C 3 Javon Kinlaw DL 6-6 305 JR-1L Charlston, S.C. (Goose Creek/Jones C 0 Hank Manos OL 6-4 249 FR-HS Charlston, S.C. (Chapin) 4 Kyle Markway TE 6-4 242 JR-1L St. Louis, Mo. (St. John Vianney) 8 Sam McGonigal LB 6-1 221 FR-RS Myrdre Beach, S.C. (Myrdre Beach) 2 Steven Montac DB 5-10 193 SR-1L Compton, Calif. (Salesian/Az. Westo 9 Keisean Nixon DB 5-10 193 SR-1L Boosier City, La. (Parkway) 9 Keisean Nixon DB 5-10 193 SR-1L Boosier City, La. (Parkway) 9 Keisean Nixon DB 5-10 193 SR-1L Boosier City, La. (Parkway) 9 Keisean Nixon DB 5-17 JR-HS Anderson, SC. (CHikon) 1 Keisean Nixon DL 6-2 297 SO-50 Haririsburg, NC. (Chradinal | 3 | Ernest Jones | LB | 6-2 | 235 | FR-HS | Waycross, Ga. (Ware County) |
| Pearl River C.C.) 3 Javon Kinlaw DL 6-6 305 JR-1L Charleston, S.C. (Goose Creels/Jones O. 2 Rosendo Louis Jr. LB 6-2 240 FR-HS Charleston, S.C. (Chapin) 4 Kyle Markway TE 6-4 242 FR-HS Charleston, S.C. (Myrtle Beach, S.C. (Myrtle Beach) 2 Serven Montac DB 5-10 186 SR-1L Corington, Ga. (Newton/Coffeyville O 4 Israd Mukuamu DB 6-4 200 FR-HS Sosier City, La. (Parkway) 5 Keisean Nixon DB 5-10 193 SR-1L Compton, Calif. (Salesian/Az. Westo 7 Jazuun Outlaw DL 6-2 238 SO-SQ Dillon, S.C. (Dillon) 5 Christian Pellage OL 6-7 305 JR-1L Mortine, Ga. (Colquitt County) 6 Will Purtam OL 6-2 275 So-SQ Harrisburg, N.C. (Hickory Ridge) 6 Partick Reedy TE 6-7 240 FR-HS Farburn, Ga. (Creekside) 7 Bailey Rogers WR 5-2 167 <td< td=""><td>7</td><td>Dakereon Joyner</td><td>QB</td><td>6-1</td><td>208</td><td>FR-HS</td><td>North Charleston, S.C. (Fort Dorchester)</td></td<> | 7 | Dakereon Joyner | QB | 6-1 | 208 | FR-HS | North Charleston, S.C. (Fort Dorchester) |
| Pearl River C.C.) 3 Javon Kinlaw DL 6-6 305 JR-1L Charleston, S.C. (Goose Creek/Jones O. 2 Rosendo Louis Jr. LB 6-2 240 FR-HS Charleston, S.C. (Chapin) 4 Kyle Markway TE 6-4 242 FR-HS Charlin, S.C. (Chapin) 8 Sean McGonigal LB 6-1 221 FR-RS Myrde Beach, S.C. (Myrtel Beach) 2 Serven Montac DB 5-10 186 SR-LL Corington, Ga. (Newton/Coffeyville (Jackway) 9 Keisean Nixon DB 5-10 193 SR-LL Corington, Ga. (Newton/Coffeyville (Jackway) 9 Keisean Nixon DB 5-10 193 SR-LL Congroup, G.C. (Mickory Newton) 6 Viel Neutam DU 6-2 238 SO-SQ Harrisburg, N.C. (Hickory Ridge) 6 Will Putuam OL 6-2 275 Surburg, S.C. (Chapin) Gortan Rodes 6 Jardan Rhodes OL 6-4 251 FR-HS Surburg, S.C. (Chapin) 7 Bailey Rogers WR 6-2 185 Sur | | | ~ | | | | |
| 3 Javon Kinlaw DL 6-6 305 JR-11 Charleston, S.C. (Gaose Creek/Jone of Parkin Manos 2 Rosendo Louis Jr. LB 6-2 240 FR-HS Deerfield Beach, Fla. (Deerfield Beach Parkin Manos 4 Kyle Markway TE 6-4 242 JR-1L St. Louis, Mo. (St. John Vianney) 2 Steven Montac DB 5-10 186 SR-21 Covington, Ga. (Newton/Coffeyville Of Astrona Manos 2 Steven Montac DB 5-10 193 SR-1L Compton, Calif. (Salesian/Az. Westo For Jazuun Outlaw 2 Steven Mixon DB 5-8 177 JR-HS Anderson, S.C. (TL: Hanna) 7 Jazuun Outlaw DL 6-2 238 SO-SQ Harisburg, N.C. (Hickory Ridge) 6 Christian Pelage OL 6-7 205 FR-RS Chapmia, S.C. (Chapin) 6 Will Register TE 6-7 207 FR-RS Fariburg, N.C. (Hickory Ridge) 0 Aratic Reedy TE 6-7 207 FR-RS | | | | | | | |
| 2 Rosendo Louis Jr. LB 6-2 240 FR-HS Chapin, S.C. (Chapin) 4 Kyle Markway TE 6-4 249 JR-HS Chapin, S.C. (Chapin) 2 Sean McGonigal LB 6-1 221 FR-RS Myrde Beach, S.C. (Myrde Beach) 2 Steven Montac DB 5-10 186 SR-RL Covington, Ga. (Newton/Coffryville (Jaun Outlaw) 9 Keiscan Nixon DB 5-10 193 SR-LL Compton, Calif. (Salesian/Az. Westo 7 Jaruun Outlaw DL 6-2 238 SO-SQ Dillon, S.C. (IDilon) 5 5 Christian Pellage OL 6-7 205 JR-LL Bongton, S.C. (Chapin) 6 Schristik Reedy TE 6-1 235 JR-LZ Moultrie, Ga. (Colquitt County) 6 Will Register TE 6-4 215 FR-RS Fairburn, Ga. (Checkide) 0 RJ, Roderick DB 6-0 207 FR-RS Summerville, S.C. (Care Bay) 2 Bailey Rogers WR 5-9 167 JR-TR R | 3 | Iavon Kinlaw | DL. | 6-6 | 305 | IR-1L | · · · · |
| 0 Hank Manos OL 6-4 289 FR-HS Chapin, S.C. (Chapin) 4 Kyle Markway TE 6-4 242 JR-HS Kyrle Beach, S.C. (Myrde Beach, S.C. (Myrde Beach, S.C. (Myrde Beach, S.C. (Myrde Beach, S.C. (Dillon)) 2 Steven Montac DB 6-1 201 FR-HS Boster City, L. (Parkway) 9 Keiscan Nixon DB 6-4 200 FR-HS Boster City, L. (Parkway) 5 Christian Pellage OL 6-7 305 JR-1L Compton, Calif. (Salesian/Az. West 6 Vill Puttam OL 6-5 207 SO-SQ Harrisburg, N.C. (Hickory Ridge) 6 Patrick Reedy TE 6-7 240 FR-HS Chumbia, S.C. (Chapin) 6 Jordan Rhodes OL 6-4 251 FR-RS Chumbia, S.C. (Chapin) 7 Jacolerick DB 6-0 207 FR-HS Kingstree, S.C. (CLE, Murray) 1 Darius Rush WR 6-2 165 R-HS Kingstree, S.C. (CLE, Murray) 1 Darius Rush UR 6-3 216 | | | | | | | |
| 4Kyle MarkwayTE6-4242JR-1LSt. Louis, Mo. (St. John Vianney)8Sean McGonigalLB6-1221FR-RSMyrtle Beach, S.C. (Myrtle Beach)2Steven MontacDB5-10193SR-1LCompton, Ga. (Newton/Coffeyville O4Israel MukuamuDB6-4200FR-HSBossier City, La. (Parkway)9Keisean NixonDB5-10193SR-1LCompton, Calif. (Salsian/Az. Westo7Jazuun OutlawDL6-2238SO-SQDillon, S.C. (Dillon)5Christian PellageOL6-7305JR-1LBrooksville, Fla. (Nature Coast Tech7Kiel PollardTE6-1235JR-2LMoultrie, Ga. (Colquitt County)6Will PutnamOL6-5297SO-SQHarrisburg, N.C. (Hickory Ridge)6Patrick ReedyTE6-7240FR-HSColumbia, S.C. (Cardinal Newman8Will RegisterTE6-4251FR-RSFairburn, Ga. (Creekside)0RJ. RoderickDB6-0207FR-HSKingstree, S.C. (Cardinal Newman)1Darius RushWR6-2145FR-RSKingstree, S.C. (Cardinal Newman)1Darius RushWR6-2105R-31Inman, S.C. (Chapman)0Rick SandidgeDL6-5297Sc. (Sc. (Sc. (Werthyring))1Darius RushWR6-12255FR-HS2Michael Sc | | 2 | | | | | |
| 8San McGonigalLB6-1221FR-RSMyrtle Beach, S.C. (Myrtle Beach)2Steven MontacDB5-10186SR-2LCovington, Ga. (Newton/Coffeyville O4Israel MukuamuDB6-4200FR-HSBossier City, La. (Parkway)9Keisean NixonDB5-10193SR-1LCompton, Calif. (Salesian/Az. West)7Jazuun OutlawDL6-2238SO-SQDillon, S.C. (Dillon)5Christian PellageOL6-7305JR-1LBrooksville, Fla. (Nature Coast Tech6Will PutnamOL6-5297SO-SQHarrisburg, N.C. (Hickory Ridge)6Patrick ReedyTE6-7240FR-HSColumbia, S.C. (Capin)6Jordan RhodesOL6-4252FR-RSFairburn, Ga. (Creekside)0RJ. RoderickDB6-0207FR-HSSummerville, S.C. (Cane Bay)2Bailey RogersWR6-2184FR-HSKingstree, S.C. (C.E. Murray)1Decio SamuelWR6-2184FR-HSKingstree, S.C. (Cane May)2Michael ScarneechiaQB6-3216SR-1LFleming Island, Fla. (Fleming Island1Darius RushWR5-10187SO-1LMount Plezaant, S.C. (Wando)2Michael ScarneechiaQB6-3216SR-1LFlewing Island, Fla. (Flewing Island, Fla.2Michael ScarneechiaQB6-3216S | | | | | | | |
| 2Steven MontacDB5-10 186SR-2LCovington, Ga. (Newton/Coffeyville C4Israel MukuamuDB6-4200FR-HSBossier City, La. (Parkway)9Keisean NixonDB5-10 193SR-1LCompton, Calif. (Salesian/Az. Westo7Jazuun OutlawDL6-2238SO-SQDillon, S.C. (Dillon)5Christian PellageOL6-7305JR-1LBrooksville, Fla. (Nature Coast Tech7Kevin PickensDB5-8177JR-HSAnderson, S.C. (T.L. Hanna)7Kiel PollardTE6-1235JR-ZLMoultrie, Ga. (Colquitt County)6Will PutnamOL6-5297SO-SQHarrisburg, N.C. (Hickory Ridge)6Patrick ReedyTE6-7240FR-HSColumbia, S.C. (Chapin)7Bailey RogersWR5-9167JR-TRPiedmont, S.C. (Wren/Furman)8Will RegisterTE6-4215FR-HSKingstree, S.C. (C.E. Murray)1Declo SamuelWR6-2210SR-3LInman, S.C. (Chapman)1Darius RushWR6-2210SR-3LInman, S.C. (Concord)2Michael ScarnechiaQB6-3216SR-1LIavenceville, Ga. (Archer)9Matthew SmithLS6-0209FR-RSRoswell, Ga. (Roswell)0Jason SennDB5-8186SR-SQBeaufort, SC. (Riega Urick)10Jaman | | | | | | - | |
| 4 Israel Mukuamu DB 6-4 200 FR-HS Bosser City, La. (Parkway) 9 Keisean Nixon DB 5-10 193 SR-1L Compton, Calif. (Salesian/Az. Westo 7 Jazuun Outlaw DL 6-2 238 SO-SQ Dillon, S.C. (Dillon) 5 Christian Pellage OL 6-7 305 JR-1L Brooksville, Fla. (Nature Coast Tech 6 Will Putnam OL 6-5 297 SO-SQ Harrisburg, N.C. (Hickory Ridge) 6 Patrick Reedy TE 6-7 240 FR-HS Columbia, S.C. (Chapin) 6 Jordan Rhodes OL 6-4 251 FR-RS Fairburn, Ga. (Creekide) 0 RJ. Roderick DB 6-0 207 FR-HS Kingstree, S.C. (Cane Bay) 1 Darius Rush WR 6-2 148 FR-HS Kingstree, S.C. (Cane May) 1 Debo Samuel WR 6-0 210 SR-31 Inman, S.C. (Chapman) 0 Rick Sandidge DL 6-5 285 FR-HS Concord, N.C. (Concord) | | e | | | | | |
| 9Keisean NixonDB5-10193SR-11.Compton, Calif. (Salesian/Az. West7Jazuun OutlawDL $6-2$ 238SO-SQDillon, S.C. (Dillon)5Christian PellageOL $6-7$ 305JR-1LBrooksville, Fla. (Nature Coast Tech2Kevin PickensDB $5-8$ 177JR-HSAnderson, S.C. (IL. Hanna)7Kiel PollardTE $6-1$ 235JR-2LMoultrie, Ga. (Colquitt County)6Will PutnamOL $6-5$ 297SO-SQHarrisburg, N.C. (Hickory Ridge)6Patrick ReedyTE $6-7$ 240FR-HSColumbia, S.C. (Cardinal Newman)6Ordan RhodesOL $6-4$ 225FR-RSFairburn, Ga. (Creckside)0Iordan RhodesOL $6-4$ 225FR-HSSummerville, S.C. (Cane Bay)2Bailey RogersWR $6-0$ 216SR-1LFleming, S.C. (Cane May)1Darius RushWR $6-2$ 167JR-TRFleidmont, S.C. (Wanf/Furman)1Darius RushWR $6-2$ 216SR-1LFleming Island, Fla. (Fleming Island1Darius RushWR $6-2$ 216SR-1LFleming Island, Fla. (Fleming Island2Jason SennDB $5-8$ 186SR-SQBeaufort, S.C. (Macond)3Shi SmithDL $6-2$ 225SO-1LColumbia, S.C. (Macond)4Orter SmithWR $6-10$ 225SO-1LColumbia, | | | | | | | |
| 7Jazuun OutlawDL6-2238SO-SQDillon, S.C. (Dillon)5Christian PellageOL6-7305JR-1LBrooksville, Fla. (Nature Coast Tech2Kevin PickensDB5-8177JR-ELMoltrie, Ga. (Colquitt County)6Will PutnamOL6-5297SO-SQHarrisburg, N.C. (Hickory Ridge)6Patrick ReedyTE6-7240FR-HSColumbia, S.C. (Chapin)6Jordan RhodesOL6-4325FR-RSFairburn, Ga. (Creekside)0R.J. RoderickDB6-0207FR-HSSummerville, S.C. (Cane Bay)2Bailey RogersWR5-9167JR-TRPiedmont, S.C. (Wren/Furman)1Darius RushWR6-218FR-HSKingstree, S.C. (C.E. Murray)1Deebo SamuelWR6-2210SR-SLInman, S.C. (Chapman)0Rick SandidgeDL6-5255FR-HSConcord, N.C. (Concord)1Darius RushWR6-0209FR-RSRoswell, Ga. (Archer)2Michael ScarnecchiaQB6-3216SR-LLHerming Island0Jason SennDB5-8186SR-SQBeaufort, S.C. (Mado)3Shi SmithLS6-0209FR-RSRoswell, Ga. (Roswell)4Ortre SmithWR5-10187Columbia, S.C. (Ridge View)2Donell StanleyOL6-3315 | | | | | | | |
| 5 Christian Pellage OL $6 - 7$ 305 JR-1L Brooksville, Fla. (Nature Coast Tech 2 Kevin Pickens DB $5 - 8$ 177 JR-HS Anderson, S.C. (T.L. Hanna) 7 Kiel Pollard TE $6 - 1$ 235 JR-2L Moultrie, Ga. (Colquitt County) 6 Will Putnam OL $6 - 5$ 297 SO-SQ Harrisburg, N.C. (Hickory Ridge) 6 Partick Reedy TE $6 - 7$ 240 FR-HS Columbia, S.C. (Cardinal Newman) 8 Will Register TE $6 - 7$ 240 FR-HS Columbia, S.C. (Carlinal Newman) 0 RJ. Roderick DB $6 - 2$ 207 FR-HS Summerville, S.C. (Cane Bay) 2 Bailey Rogers WR $5 - 9$ 167 JR-TR Piedmont, S.C. (Wren/Furman) 1 Darius Rush WR $6 - 2$ 105 SR-L Imman, S.C. (Cane man) 0 Rick Sandidge DL $6 - 5$ 216 SR-1L Herming Island, Fla. (Herming Island 0 Jason Senn DB $5 - 8$ | | | | | | | - |
| 2 Kevin Pickens DB 5-8 177 JR-HS Anderson, S.C. (T.L. Hanna) 7 Kiel Pollard TE 6-1 235 JR-2L Moultrie, Ga. (Colquitt County) 6 Will Putnam OL 6-5 297 SO-SQ Harrisburg, N.C. (Hickory Ridge) 6 Patrick Reedy TE 6-7 240 FR-HS Columbia, S.C. (Cardinal Newman) 8 Will Register TE 6-4 251 FR-RS Fairburn, Ga. (Creekside) 0 R.J. Roderick DB 6-0 207 FR-HS Summerville, S.C. (Cane Bay) 2 Bailey Rogers WR 6-2 184 FR-HS Kingstree, S.C. (C.E. Murray) 1 Darius Rush WR 6-2 105 SR-3L Inman, S.C. (Cane man) 0 Rick Sandidge DL 6-5 285 FR-HS Concord, N.C. (Concord) 2 Michael Scarnecchia QB 6-3 216 SR-1L Imman, S.C. (Mano) 3 Michael Scarnecc | | - | | | | ~ | |
| 7Kiel PollardTE6-1235JR-2LMoultrie, Ga. (Colquitt County)6Will PutnamOL6-5297SO-SQHarrisburg, N.C. (Hickory Ridge)6Patrick ReedyTE6-7240FR-HSColumbia, S.C. (Cardinal Newman)8Will RegisterTE6-4251FR-RSChapin, S.C. (Cardinal Newman)6Jordan RhodesOL6-4325FR-RSFairburn, Ga. (Creekside)0RJ. RoderickDB6-0207FR-HSSummerville, S.C. (Cane Bay)2Bailey RogersWR6-9167JR-TRPiedmorth, S.C. (Canord)1Darius RushWR6-2184FR-HSKingstree, S.C. (C.E. Murray)1Darius RushWR6-2210SR-3LInman, S.C. (Concord)2Michael ScarnecchiaQB6-3216SR-1LFleming Island, Fla. (Fleming Island)0Jason SennDB5-8186SR-SQBeaufort, S.C. (Beaufort)5Kobe SmithDL6-2295JR-2LLawrenceville, Ga. (Archer)9Matthew SmithLS6-0209FR-RSRoswell, Ga. (Roswell)8OrTre SmithWR6-10125SO-1LColumbia, S.C. (Uwando)3Shi SmithUL6-2205SO-1LClumbia, S.C. (Uwando)0Damani StaleyLB6-0225SO-1LClumbia, S.C. (Uwando)1BornhewFL | | • | | | | 2 | |
| 6Will PutnamOL6-5297SO-SQHarrisburg, N.C. (Hickory Ridge)6Patrick ReedyTE6-7240FR-HSColumbia, S.C. (Cardinal Newman)8Will RegisterTE6-4251FR-RSFairburn, Ga. (Creekside)0IndexDB6-0207FR-HSSummerville, S.C. (Cane Bay)2Bailey RogersWR5-9167JR-TRPiedmont, S.C. (Wren/Furman)1Darius RushWR6-0210SR-3LInman, S.C. (Chapman)0Rick SandidgeDL6-5285FR-HSConcord, N.C. (Concord)2Michael ScarnecchiaQB6-3216SR-1LFleming Island, Fla. (Fleming Island)0Jason SennDB5-8186SR-SQBeaufort, S.C. (Waedo)3Shi SmithDL6-22295JR-2LLawrenceville, Ga. (Archer)9Matthew SmithLS6-0209FR-RSRoswell, Ga. (Roswell)8Or Tre SmithWR6-4222SO-1LMount Pleasant, S.C. (Wando)3Shi SmithWR5-9183FR-HSHosekton, Ga. (Mill Creek)6Chad TerrellWR6-3219SO-1LAdamit, Fla. (Miani Central)1Iafor SameyDL6-2276JR-2LHiami, Fla. (Miani Central)1Joen ThomasDL6-2276JR-2LHiami, Fla.8Joe ThomasDL6-2 <t< td=""><td>2</td><td>Kevin Pickens</td><td>DB</td><td>5-8</td><td>177</td><td>JR-HS</td><td>Anderson, S.C. (T.L. Hanna)</td></t<> | 2 | Kevin Pickens | DB | 5-8 | 177 | JR-HS | Anderson, S.C. (T.L. Hanna) |
| 6 Patrick Reedy TE 6-7 240 FR-HS Columbia, S.C. (Cardinal Newman 8 Will Register TE 6-4 251 FR-RS Fairburn, Ga. (Creekside) 0 R.J. Roderick DB 6-0 207 FR-HS Summerville, S.C. (Cane Bay) 2 Bailey Rogers WR 5-9 167 JR-TR Piedmont, S.C. (Wren/Furman) 1 Darius Rush WR 6-2 184 FR-HS Kingstree, S.C. (C.E. Murray) 1 Decto Samuel WR 6-0 210 SR-3L Inman, S.C. (Chapman) 0 Rick Sandidge DL 6-5 285 FR-HS Concord, N.C. (Concord) 2 Michael Scarnecchia QB 6-3 216 SR-1L Fleming Island, Fla. (Fleming Island) 0 Jason Senn DB 5-8 186 SR-SQ Beaufort, S.C. (Wando) 3 Shi Smith DK 6-4 222 SO-1L Mount Pleasant, S.C. (Wando) 3 Shi Smith WR 5-10 187 SO-1L Housthon, Ga. (Mill Creek) | 7 | Kiel Pollard | ΤE | 6-1 | 235 | JR-2L | Moultrie, Ga. (Colquitt County) |
| 8Will RegisterTE 6.4 251 FR-RSChapin, S.C. (Chapin)6Jordan RhodesOL 6.4 325 FR-RSFairburn, Ga. (Creekside)0R.J. RoderickDB $6-0$ 207 FR-HSSummerville, S.C. (Cane Bay)2Bailey RogersWR $5-9$ 167 JR-TRPiedmont, S.C. (Wren/Furman)1Darius RushWR $6-2$ 108 Rr-HSKingstree, S.C. (C.E. Murray)1Deebo SamuelWR $6-0$ 210 SR-3LInman, S.C. (Chapman)0Rick SandidgeDL $6-5$ 285 FR-HSConcord, N.C. (Concord)2Michael ScarnecchiaQB $6-3$ 216 SR-1LFleming Island, Fla. (Fleming Island)0Jason SennDB $5-8$ 186 SR-SQBeaufort, S.C. (Baufort)5Kobe SmithDL $6-2$ 295 JR-2LLawrenceville, Ga. (Archer)9Matthew SmithLS $6-0$ 209 FR-RSRoswell, Ga. (Roswell)8OrTre SmithWR $5-10$ 187 SO-1LUnion, Sc. (Wiando)3Shi SmithWR $5-10$ 187 SO-1LAdumt pleasant, S.C. (Wando)4Aaron SterlingDL $6-1$ 225 SO-1LAdumt pleasant, S.C. (Wando)5Keir ThomasDL $6-2$ 276 JR-2LHisting Flaw6Chad TerrellWR $5-9$ 183 FR-HSHostnon, Ga. (Mill Creek)< | 6 | Will Putnam | OL | 6-5 | 297 | SO-SQ | Harrisburg, N.C. (Hickory Ridge) |
| 6 Jordan Rhodes OL 6.4 325 FR-RS Fairburn, Ga. (Creekside) 0 R.J. Roderick DB 6-0 207 FR-HS Summerville, S.C. (Cane Bay) 2 Bailey Rogers WR 5-9 167 JR-TR Piedmont, S.C. (Wren/Furman) 1 Darius Rush WR 6-0 210 SR-3L Inman, S.C. (Cane Bay) 1 Deebo Samuel WR 6-0 210 SR-3L Inman, S.C. (Cane May) 0 Rick Sandidge DL 6-5 285 FR-HS Concord, N.C. (Concord) 2 Michael Scarnecchia QB 6-3 216 SR-1L Fleming Island, Fla. (Fleming Island) 0 Jason Senn DB 5-8 186 SR-SQ Beaufort, S.C. (Beaufort) 9 Matthew Smith LS 6-0 209 FR-RS Roswell, Ga. (Archer) 9 Matthew Smith LS 6-0 205 SO-1L Mount Pleasant, S.C. (Wando) 3 Shi Smith WR 5-10 187 SO-12 Columbia, S.C. (Ridge View) | 6 | Patrick Reedy | ΤE | 6-7 | 240 | FR-HS | Columbia, S.C. (Cardinal Newman) |
| 0R.J. RoderickDB6-0207FR-HSSummerville, S.C. (Cane Bay)2Bailey RogersWR5-9167JR-TRPiedmont, S.C. (Wren/Furman)1Darius RushWR6-2184FR-HSKingstree, S.C. (C.E. Murray)1Deebo SamuelWR6-0210SR-3LInman, S.C. (Chapman)0Rick SandidgeDL6-5285FR-HSConcord, N.C. (Concord)2Michael ScarnecchiaQB6-3216SR-1LFleming Island, Fla. (Fleming Island)0Jason SennDB5-8186SR-SQBeaufort, S.C. (Beaufort)5Kobe SmithDL6-2295JR-2LLawrenceville, Ga. (Archer)9Matthew SmithLS6-0209FR-RSRoswell, Ga. (Roswell)8OrTre SmithWR6-4222SO-1LMount Pleasant, S.C. (Wando)3Shi SmithWR 5-10187SO-1LUnion, S.C. (Inion County)0Damani StaleyLB6-0225SO-1LColumbia, S.C. (Ridge View)2Donell StanleyOL6-3315JR-2LFloydale, S.C. (Latta)6Chad TerrellWR6-3219SO-1LAlanta, Ga. (Tucker)8Joe ThomasDL6-2276JR-2LMiami Central)1Edridge ThompsonLB6-1229SR-1LHouston, Texas (White Station/ Coffeyville C.C.)8Will TommiePK | 8 | Will Register | TE | 6-4 | 251 | FR-RS | Chapin, S.C. (Chapin) |
| 0R.J. RoderickDB6-0207FR-HSSummerville, S.C. (Cane Bay)2Bailey RogersWR5-9167JR-TRPiedmont, S.C. (Wren/Furman)1Darius RushWR6-2184FR-HSKingstree, S.C. (C.E. Murray)1Deebo SamuelWR6-0210SR-3LInman, S.C. (Chapman)0Rick SandidgeDL6-5285FR-HSConcord, N.C. (Concord)2Michael ScarnecchiaQB6-3216SR-1LFleming Island, Fla. (Fleming Island)0Jason SennDB5-8186SR-SQBeaufort, S.C. (Beaufort)5Kobe SmithDL6-2295JR-2LLawrenceville, Ga. (Archer)9Matthew SmithLS6-0209FR-RSRoswell, Ga. (Roswell)8OrTre SmithWR6-4222SO-1LMount Pleasant, S.C. (Wando)3Shi SmithWR 5-10187SO-1LUnion, S.C. (Inion County)0Damani StaleyLB6-0225SO-1LColumbia, S.C. (Ridge View)2Donell StanleyOL6-3315JR-2LFloydale, S.C. (Latta)6Chad TerrellWR6-3219SO-1LAlanta, Ga. (Tucker)8Joe ThomasDL6-2276JR-2LMiami Central)1Edridge ThompsonLB6-1229SR-1LHouston, Texas (White Station/ Coffeyville C.C.)8Will TommiePK | 6 | Jordan Rhodes | OL | 6-4 | 325 | FR-RS | Fairburn, Ga. (Creekside) |
| 2 Bailey Rogers WR 5-9 167 JR-TR Piedmont, S.C. (Wren/Furman) 1 Darius Rush WR 6-2 184 FR-HS Kingstree, S.C. (C.E. Murray) 1 Deebo Samuel WR 6-2 184 FR-HS Concord, N.C. (Concord) 2 Michael Scarnecchia QB 6-3 216 SR-1L Fleming Island, Fla. (Fleming Island) 3 Matchael Scarnecchia QB 6-3 216 SR-1L Fleming Island, Fla. (Fleming Island) 4 Jason Senn DB 5-8 186 SR-SQ Beaufort, S.C. (Beaufort) 5 Kobe Smith DL 6-2 295 JR-2L Lawrenceville, Ga. (Archer) 9 Matthew Smith LS 6-0 209 FR-RS Roswell, Ga. (Roswell) 8 OrTre Smith WR 6-4 222 SO-1L Union, S.C. (Union County) 0 Damani Staley LB 6-0 25 SO-1L Alanta, Ga. (Tucker) 4 Darl Staley DL 6-1 245 SO-1L Alanta, Ga. (Tucker) | _ | | | | | | |
| 1Darius RushWR $6-2$ 184 FR-HSKingstree, S.C. (C.E. Murray)1Deebo SamuelWR $6-2$ 10 SR-3LInman, S.C. (Chapman)0Rick SandidgeDL $6-5$ 285 FR-HSConcord, N.C. (Concord)2Michael ScarnecchiaQB $6-3$ 216 SR-1LFleming Island, Fla. (Fleming Island)0Jason SennDB $5-8$ 186 SR-SQBeaufort, S.C. (Beaufort)5Kobe SmithDL $6-2$ 295 JR-2LLawrenceville, Ga. (Archer)9Matthew SmithLS $6-0$ 209 FR-RSRoswell, Ga. (Archer)9Matthew SmithLS $6-0$ 209 FR-RSRoswell, Ga. (Archer)9Matthew SmithLS $6-0$ 225 SO-1LMount Pleasant, S.C. (Wando)3Shi SmithWR $6-1$ 225 SO-1LColumbia, S.C. (Inion County)0Damani StaleyLB $6-0$ 225 SO-1LColumbia, S.C. (Latta)2Donell StanleyOL $6-3$ 315 JR-2LFloydale, S.C. (Latta)6Chad TerrellWR $6-3$ 219 SO-1LAlanta, Ga. (Tucker)7Keir ThomasDL $6-2$ 276 JR-2LMiami, Fla. (Miami Central)1Eldridge ThompsonLB $6-1$ 229 SR-1LHouston, Texas (White Station/ Coffeyville C.C.)8Will TommiePK $5-10$ 167JR-TRGree | | - | | | | | |
| 1Deebo SamuelWR6-0210SR-3LInman, S.C. (Chapman)0Rick SandidgeDL6-5285FR-HSConcord, N.C. (Concord)2Michael ScarrecchiaQB6-3216SR-1LFleming Island, Fla. (Fleming Island)0Jason SennDB5-8186SR-SQBeaufort, S.C. (Beaufort)5Kobe SmithDL6-2295JR-2LLawrenceville, Ga. (Archer)9Matthew SmithLS6-0209FR-RSRoswell, Ga. (Roswell)8OrTre SmithWR6-4222SO-1LMount Pleasant, S.C. (Wando)9Shi SmithWR5-10187SO-1LUnion, S.C. (Union County)0Damani StaleyLB6-0225SO-1LColumbia, S.C. (Latta)2Donell StanleyOL6-3315JR-2LFloydale, S.C. (Latta)5Aaron SterlingDL6-1245SO-1LAtlanta, Ga. (Tucker)6Chad TerrellWR6-3219SO-1LBogue Chitto, Miss. (North Pauldin7Joe ThomasDL6-2276JR-2LMiami, Fla. (Miami Central)1Eldridge ThompsonLB6-1229SR-1LHouston, Texas (White Station/ Coffeyville C.C.)8Will TommiePK5-10167JR-TRGreenwood, S.C. (Emerald/Tusculu5A.J. TurnerRB6-0190FR-HSMelbourne, Fla. (Melbourne Central Catholic) <td></td> <td>, e</td> <td></td> <td></td> <td></td> <td>-</td> <td></td> | | , e | | | | - | |
| 0Rick SandidgeDL6-5285FR-HSConcord, N.C. (Concord)2Michael ScarnecchiaQB6-3216SR-1LFleming Island, Fla. (Fleming Island,0Jason SennDB5-8186SR-SQBeaufort, S.C. (Beaufort)5Kobe SmithDL6-2209FR-RSRoswell, Ga. (Archer)9Matthew SmithLS6-0209FR-RSRoswell, Ga. (Roswell)8OrTre SmithWR6-4222SO-1LMount Pleasant, S.C. (Wando)3Shi SmithWR5-10187SO-1LUnion, S.C. (Union County)0Damani StaleyLB6-0225SO-1LColumbia, S.C. (Latta)2Donell StanleyOL6-3315JR-2LFloydale, S.C. (Latta)5Aaron SterlingDL6-1245SO-1LBogue Chitto, Miss. (North Pauldin8Joe ThomasWR5-9183FR-HSHoschtron, Ga. (Mill Creek)5Keir ThomasDL6-2276JR-2LMiami, Fla. (Miami Central)1Eldridge ThompsonLB6-1209SR-1LHouston, Texas (White Station/ Coffeyville C.C.)8Will TommiePK5-10167JR-TRGreenwold, S.C. (Emerald/Tusculu5A.J. TurnerRB5-10195JR-2LClifton, Va. (Centreville)0Jay UrichQB6-5210FR-RSRuelbourne, Fla. (Melbourne Central Catholic) | | | | | | | |
| 2Michael ScarnecchiaQB6-3216SR-1LFleming Island, Fla. (Fleming Island, Pland, Fla. (Fleming Island, Pland, Pland, Pland, Pland, Pland, Pland, Pland, Pland, Pland, Pland, Pland, | | | | | | | • |
| 0Jason SennDB5-8186SR-SQBeaufort, S.C. (Beaufort)5Kobe SmithDL $6-2$ 295JR-2LLawrenceville, Ga. (Archer)9Matthew SmithLS $6-0$ 209FR-RSRoswell, Ga. (Roswell)8OrTre SmithWR $6-4$ 222SO-1LMount Pleasant, S.C. (Wando)3Shi SmithWR $5-10$ 187SO-1LUnion, S.C. (Union County)0Damani StaleyLB $6-0$ 225SO-1LColumbia, S.C. (Ridge View)2Donell StanleyOL $6-3$ 315JR-2LFloydale, S.C. (Latta)5Aaron SterlingDL $6-1$ 245SO-1LAtlanta, Ga. (Tucker)6Chad TerrellWR $6-3$ 219SO-1LBogue Chitto, Miss. (North Pauldin8Joe ThomasWR $5-9$ 183FR-HSHoschton, Ga. (Mill Creek)5Keir ThomasDL $6-2$ 276JR-2LMiami, Fla. (Miami Central)1Eldridge ThompsonLB $6-1$ 229SR-1LHouston, Texas (White Station/ Coffeyville C.C.)8Will TommiePK $5-10$ 167JR-TRGreenwood, S.C. (Emerald/Tusculu5A.J. TurnerRB $5-10$ 195JR-2LClifton, Va. (Centreville)0Jay UrichQB $6-5$ 210FR-RSGreenville, S.C. (Wren)1Lavonte ValentineRB $6-0$ 209FR-HSMulcker, Ga. (Tucker) </td <td></td> <td></td> <td></td> <td></td> <td></td> <td></td> <td></td> | | | | | | | |
| 5Kobe SmithDL $6-2$ 295 JR-2LLawrenceville, Ga. (Archer)9Matthew SmithLS $6-0$ 209 FR-RSRoswell, Ga. (Roswell)8OrTre SmithWR $6-4$ 222 SO-1LMount Pleasant, S.C. (Wando)3Shi SmithWR $5-10$ 187 SO-1LUnion, S.C. (Union County)0Damani StaleyLB $6-0$ 225 SO-1LColumbia, S.C. (Ridge View)2Donell StanleyOL $6-3$ 315 JR-2LFloydale, S.C. (Latta)5Aaron SterlingDL $6-1$ 245 SO-1LAlanta, Ga. (Tucker)6Chad TerrellWR $6-3$ 219 SO-1LBogue Chitto, Miss. (North Pauldin7Joe ThomasWR $5-9$ 183 FR-HSHoschton, Ga. (Mill Creek)5Keir ThomasDL $6-2$ 276 JR-2LMiami, Fla. (Miami Central)1Eldridge ThompsonLB $6-1$ 229 SR-1LHouston, Texas (White Station/ Coffeyville C.C.)8Will TommiePK $5-10$ 167 JR-TRGreenwood, S.C. (Emerald/Tusculu5A.J. TurnerRB $5-10$ 167 JR-TRGreenwood, S.C. (Wren)1Lavonte ValentineRB $6-0$ 190 FR-HSMelbourne, Fla. (Melbourne, Fla.6Jay UrichQB $6-5$ 210 FR-HSSucker, Ga. (Morgan County)3Parker WhiteLB $6-0$ 209 | | | | | | | |
| 9 Matthew Smith LS 6-0 209 FR-RS Roswell, Ga. (Roswell) 8 OrTre Smith WR 6-4 222 SO-1L Mount Pleasant, S.C. (Wando) 3 Shi Smith WR 5-0 225 SO-1L Union, S.C. (Union County) 0 Damani Staley LB 6-0 225 SO-1L Columbia, S.C. (Ridge View) 2 Donell Stanley OL 6-3 315 JR-2L Floydale, S.C. (Latta) 5 Aaron Sterling DL 6-1 245 SO-1L Atlanta, Ga. (Tucker) 6 Chad Terrell WR 6-3 219 SO-1L Bogue Chitto, Miss. (North Pauldin 8 Joe Thomas WR 5-9 183 FR-HS Hostton, Ga. (Mill Creek) 5 Keir Thomas DL 6-2 276 JR-2L Miami, Fla. (Miami Central) 1 Eldridge Thompson LB 6-1 229 SR-1L Houston, Texas (White Station/ Coffeyville C.C.) 8 Will Tommie PK 5-10 167 JR-TR Greenwood, S.C. (Emerald/Tusculu Coffey | | - | | | | | |
| 8 OrTre Smith WR 6-4 222 SO-1L Mount Pleasant, S.C. (Wando) 3 Shi Smith WR 5-10 187 SO-1L Union, S.C. (Union County) 0 Damani Staley LB 6-0 225 SO-1L Columbia, S.C. (Ridge View) 2 Donell Stanley OL 6-3 315 JR-2L Floydale, S.C. (Latta) 5 Aaron Sterling DL 6-1 245 SO-1L Atlanta, Ga. (Tucker) 6 Chad Terrell WR 6-3 219 SO-1L Bogue Chitto, Miss. (North Pauldin 8 Joe Thomas WR 5-9 183 FR-HS Hoschton, Ga. (Mill Creek) 5 Keir Thomas DL 6-2 276 JR-2L Miami, Fla. (Miami Central) 1 Eldridge Thompson LB 6-1 229 SR-1L Houston, Texas (White Station/ Coffeyville C.C.) 8 Will Tommie PK 5-10 167 JR-TR Greenwood, S.C. (Emerald/Tusculu 5 A.J. Turner RB 5-10 195 JR-2L Clifton, Va. (Centreville) </td <td></td> <td></td> <td></td> <td></td> <td></td> <td></td> <td></td> | | | | | | | |
| 3 Shi Smith WR 5-10 187 SO-1L Union, S.C. (Union County) 0 Damani Staley LB 6-0 225 SO-1L Columbia, S.C. (Ridge View) 2 Donell Stanley OL 6-3 315 JR-2L Floydale, S.C. (Latta) 5 Aaron Sterling DL 6-1 245 SO-1L Atlanta, Ga. (Tucker) 6 Chad Terrell WR 6-3 219 SO-1L Bogue Chitto, Miss. (North Pauldin 8 Joe Thomas WR 5-9 183 FR-HS Hoschton, Ga. (Mill Creek) 5 Keir Thomas DL 6-2 276 JR-2L Miami, Fla. (Miami Central) 1 Eldridge Thompson LB 6-1 229 SR-1L Houston, Texas (White Station/ Coffeyville C.C.) 8 Will Tommie PK 5-10 167 JR-TR Greenwood, S.C. (Emerald/Tusculu 5 A.J. Turner RB 5-10 195 JR-2L Clifton, Va. (Centreville) 0 Jay Urich QB 6-5 210 FR-HS Melbourne, Fla. (Melbourne Central Catholic) | - | | | | | | |
| 0 Damani Staley LB 6-0 225 SO-1L Columbia, S.C. (Ridge View) 2 Donell Stanley OL 6-3 315 JR-2L Floydale, S.C. (Latta) 5 Aaron Sterling DL 6-1 245 SO-1L Atlanta, Ga. (Tucker) 6 Chad Terrell WR 6-3 219 SO-1L Bogue Chitto, Miss. (North Pauldin 8 Joe Thomas WR 5-9 183 FR-HS Hoschton, Ga. (Mill Creek) 5 Keir Thomas DL 6-2 276 JR-2L Miami, Fla. (Miami Central) 1 Eldridge Thompson LB 6-1 229 SR-1L Houston, Texas (White Station/ Coffeyville C.C.) 8 Will Tommie PK 5-10 167 JR-TR Greenwood, S.C. (Emerald/Tusculu 5 A.J. Turner RB 5-10 195 JR-2L Clifton, Va. (Centreville) 0 Jay Urich QB 6-5 210 FR-HS Melbourne, Fla. 1 Lavonte Valentine RB 6-0 190 FR-HS Buford, S.C. (Buford) | | | | | | | |
| 2 Donell Stanley OL 6-3 315 JR-2L Floydale, S.C. (Latta) 5 Aaron Sterling DL 6-1 245 SO-1L Atlanta, Ga. (Tucker) 6 Chad Terrell WR 6-3 219 SO-1L Bogue Chitto, Miss. (North Pauldin 8 Joe Thomas WR 5-9 183 FR-HS Hoschton, Ga. (Mill Creek) 5 Keir Thomas DL 6-2 276 JR-2L Miami, Fla. (Miami Central) 1 Eldridge Thompson LB 6-1 229 SR-1L Houston, Texas (White Station/ Coffeyville C.C.) 8 Will Tommie PK 5-10 167 JR-TR Greenwood, S.C. (Emerald/Tusculu 5 A.J. Turner RB 5-10 195 JR-2L Clifton, Va. (Centreville) 0 Jay Urich QB 6-5 210 FR-HS Melbourne, Fla. 1 Lavonte Valentine RB 6-0 190 FR-HS Buford, S.C. (Buford) 4 M.J. Webb DL 6-3 288 FR-S Rutledge, Ga. (Morgan County) | | | | | | | |
| 5 Aaron Sterling DL 6-1 245 SO-1L Atlanta, Ga. (Tucker) 6 Chad Terrell WR 6-3 219 SO-1L Bogue Chitto, Miss. (North Pauldin 8 Joe Thomas WR 5-9 183 FR-HS Hoschton, Ga. (Mill Creek) 5 Keir Thomas DL 6-2 276 JR-2L Miami, Fla. (Miami Central) 1 Eldridge Thompson LB 6-1 229 SR-1L Houston, Texas (White Station/ Coffeyville C.C.) 8 Will Tommie PK 5-10 167 JR-TR Greenwood, S.C. (Emerald/Tusculu Coffeyville C.C.) 8 Will Tommie PK 5-10 167 JR-TR Greenwood, S.C. (Wren) 1 Lavonte Valentine RB 6-1 195 JR-2L Clifton, Va. (Centreville) 0 Jay Urich QB 6-5 10 PR-HS Melbourne, Fla. (Melbourne Central Catholic) RB 6-0 195 FR-HS Sufferd, S.C. (Buford) 4 M.J. Webb DL 6-3 288 FR-S Rutledge, Ga. (Morgan County) <td></td> <td>,</td> <td></td> <td></td> <td></td> <td></td> <td>e</td> | | , | | | | | e |
| 6 Chad Terrell WR 6-3 219 SO-1L Bogue Chitto, Miss. (North Pauldin 8 Joe Thomas WR 5-9 183 FR-HS Hoschton, Ga. (Mill Creek) 5 Keir Thomas DL 6-2 276 JR-2L Miami, Fla. (Miami Central) 1 Eldridge Thompson LB 6-1 229 SR-1L Houston, Texas (White Station/ Coffeyville C.C.) 8 Will Tommie PK 5-10 167 JR-TR Greenwood, S.C. (Emerald/Tusculu 5 A.J. Turner RB 5-10 195 JR-ZL Clifton, Va. (Centreville) 0 Jay Urich QB 6-5 210 FR-RS Greenville, S.C. (Wren) 1 Lavonte Valentine RB 6-0 190 FR-HS Melbourne, Fla. 6 Josh Vann WR 5-10 185 FR-HS Buford, S.C. (Buford) 4 M.J. Webb DL 6-3 288 FR-RS Rutedge, Ga. (Morgan County) 3 Parker White PK 6-5 200 SO-1L Mount Pleasant, S.C. (Wando) | | - | | | | | - |
| 8 Joe Thomas WR 5-9 183 FR-HS Hoschton, Ga. (Mill Creek) 5 Keir Thomas DL 6-2 276 JR-2L Miami, Fla. (Miami Central) 1 Eldridge Thompson LB 6-1 229 SR-1L Houston, Texas (White Station/ Coffeyville C.C.) 8 Will Tommie PK 5-10 167 JR-TR Greenwood, S.C. (Emerald/Tusculu 5 A.J. Turner RB 5-10 195 JR-2L Clifton, Va. (Centreville) 0 Jay Urich QB 6-5 210 FR-RS Greenville, S.C. (Wren) 1 Lavonte Valentine RB 6-0 190 FR-HS Melbourne, Fla. 6 Noah Vincent LB 6-0 209 FR-HS Buford, S.C. (Buford) 4 M.J. Webb DL 6-3 288 FR-RS Rutledge, Ga. (Morgan County) 3 Parker White PK 6-5 200 SO-11 Mount Pleasant, S.C. (Wando) 1 Jamyest Williams DB 5-8 182 SO-11 Dacula, Ga. (Grayson) 7 | | e | | | | | |
| 5 Keir Thomas DL 6-2 276 JR-2L Miami, Fla. (Miami Central) 1 Eldridge Thompson LB 6-1 229 SR-1L Houston, Texas (White Station/ Coffeyville C.C.) 8 Will Tommie PK 5-10 167 JR-TR Greenwood, S.C. (Emerald/Tusculu 5 A.J. Turner RB 5-10 195 JR-2L Clifton, Va. (Centreville) 0 Jay Urich QB 6-5 210 FR-RS Greenville, S.C. (Wren) 1 Lavonte Valentine RB 6-0 190 FR-HS Melbourne, Fla. 6 Josh Vann WR 5-10 185 FR-HS Tucker, Ga. (Tucker) 6 Noah Vincent LB 6-0 209 FR-HS Buford, S.C. (Buford) 4 M.J. Webb DL 6-3 288 FR-RS Rutelege, Ga. (Morgan County) 3 Parker White PK 6-5 200 SO-1L Mount Pleasant, S.C. (Wando) 1 Jamyest Williams DB 5-8 182 SO-1L Dacula, Ga. (Grayson) | 6 | Chad Terrell | WR | 6-3 | 219 | SO-1L | Bogue Chitto, Miss. (North Paulding) |
| 1 Eldridge Thompson LB 6-1 229 SR-1L Houston, Texas (White Station/ Coffeyville C.C.) 8 Will Tommie PK 5-10 167 JR-TR Greenwood, S.C. (Emerald/Tusculu 5 A.J. Turner RB 5-10 195 JR-2L Clifton, Va. (Centreville) 0 Jay Urich QB 6-5 210 FR-SS Greenville, S.C. (Wren) 1 Lavonte Valentine RB 6-0 190 FR-HS Melbourne, Fla. 0 Jay Urich LB 6-0 185 FR-HS Tucker, Ga. (Tucker) 1 Lavonte Valentine RB 6-0 209 FR-HS Buford, S.C. (Buford) 4 M.J. Webb DL 6-3 288 FR-RS Ruteldge, Ga. (Morgan County) 3 Parker White PK 6-5 200 SO-11 Mount Pleasant, S.C. (Wando) 1 Jamyest Williams DB 5-8 182 SO-11 Dacula, Ga. (Grayson) 7 Ty'Son Williams RB 6-0 219 JR-11 Sumter, S.C. (Crestwood/N. Carolin <td>8</td> <td>Joe Thomas</td> <td>WR</td> <td>5-9</td> <td>183</td> <td>FR-HS</td> <td>Hoschton, Ga. (Mill Creek)</td> | 8 | Joe Thomas | WR | 5-9 | 183 | FR-HS | Hoschton, Ga. (Mill Creek) |
| Kill Tommie PK 5-10 167 JR-TR Greenwood, S.C. (Emerald/Tusculu 5 A.J. Turner RB 5-10 195 JR-ZL Clifton, Va. (Centreville) 0 Jay Urich QB 6-5 210 FR-RS Greenville, S.C. (Wren) 1 Lavonte Valentine RB 6-0 190 FR-HS Melbourne, Fla. 0 Jay Urich QB 6-5 10 185 FR-HS Multourne, Central Catholic) 6 Josh Vann WR 5-10 185 FR-HS Tucker, Ga. (Tucker) 6 Noah Vincent LB 6-0 209 FR-HS Buford, S.C. (Buford) 4 M.J. Webb DL 6-3 288 FR-RS Rutledge, Ga. (Morgan County) 3 Parker White PK 6-5 200 SO-11 Mount Pleasant, S.C. (Wando) 1 Jamyest Williams DB 5-8 182 SO-11 Dacula, Ga. (Grayson) 7 Ty'Son Williams RB 6-0 219 JR-11 Sumter, S.C. (Crestwood/N. Carolin 1 | 5 | Keir Thomas | DL | 6-2 | 276 | JR-2L | Miami, Fla. (Miami Central) |
| 8 Will Tommie PK 5-10 167 JR-TR Greenwood, S.C. (Emerald/Tusculu 5 A.J. Turner RB 5-10 195 JR-ZL Clifton, Va. (Centreville) 0 Jay Urich QB 6-5 210 FR-RS Greenville, S.C. (Wren) 1 Lavonte Valentine RB 6-0 190 FR-HS Melbourne, Fla. 6 Josh Vann WR 5-10 185 FR-HS Tucker, Ga. (Tucker) 6 Noah Vincent LB 6-0 209 FR-HS Buford, S.C. (Buford) 4 M.J. Webb DL 6-3 288 FR-RS Rutledge, Ga. (Morgan County) 3 Parker White PK 6-5 200 SO-11 Mount Pleasant, S.C. (Wando) 1 Jamyest Williams DB 5-8 182 SO-11 Dacula, Ga. (Grayson) 7 TySon Williams RB 6-0 219 JR-11 Sumter, S.C. (Crestwood/N. Carolin 1 Donovan Wirt LB 6-1 222 SO-TR Raeford, N.C. (Hoke County/ UNC-Pembr | 1 | Eldridge Thompson | LB | 6-1 | 229 | SR-1L | Houston, Texas (White Station/ |
| 5 A.J. Turner RB 5-10 195 JR-2L Clifton, Va. (Centreville) 0 Jay Urich QB 6-5 210 FR-RS Greenville, S.C. (Wren) 1 Lavonte Valentine RB 6-0 190 FR-HS Melbourne, Fla. 6 Josh Vann WR 5-10 185 FR-HS Tucker, Ga. (Tucker) 6 Noah Vincent LB 6-0 209 FR-HS Buford, S.C. (Buford) 4 M.J. Webb DL 6-3 288 FR-RS Rutedge, Ga. (Morgan County) 3 Parker White PK 6-5 200 SO-11 Mount Pleasant, S.C. (Wando) 1 Jamyest Williams DB 5-8 182 SO-11 Dacula, Ga. (Grayson) 7 Ty'Son Williams RB 6-0 219 JR-11 Sumter, S.C. (Crestwood/N. Carolin 1 Donovan Wirt LB 6-1 222 SO-TR Raeford, N.C. (Hoke County/ UNC-Pembroke) UNC-Pembroke) UNC-Pembroke) VUNC-Pembroke) VUNC-Pembroke) 8 D.J. Wonnum <td></td> <td></td> <td></td> <td></td> <td></td> <td></td> <td>Coffeyville C.C.)</td> | | | | | | | Coffeyville C.C.) |
| 0 Jay Urich QB 6-5 210 FR-RS Greenville, S.C. (Wren) 1 Lavonte Valentine RB 6-0 190 FR-HS Melbourne, Fla. (Melbourne Central Catholic) 6 Josh Vann WR 5-10 185 FR-HS Tucker, Ga. (Tucker) 6 Noah Vincent LB 6-0 209 FR-HS Buford, S.C. (Buford) 4 M.J. Webb DL 6-3 288 FR-RS Rutledge, Ga. (Morgan County) 3 Parker White PK 6-5 200 SO-1L Mount Pleasant, S.C. (Wando) 1 Jamyest Williams DB 5-8 182 SO-1L Dacula, Ga. (Grayson) 7 Ty'Son Williams RB 6-0 219 JR-1L Sumter, S.C. (Crestwood/N. Carolin 1 Donovan Wirt LB 6-1 222 SO-TR Raeford, N.C. (Hoke County/ UNC-Pembroke) 8 D.J. Wonnum DL 6-5 258 JR-2L Stone Mountain, Ga. (Stephenson) 9 Dylan Wonnum OL 6-5 310 FR-HS Tucker, Ga. (Tucker) | 8 | Will Tommie | PK | 5-10 | 167 | JR-TR | Greenwood, S.C. (Emerald/Tusculum) |
| 0 Jay Urich QB 6-5 210 FR-RS Greenville, S.C. (Wren) 1 Lavonte Valentine RB 6-0 190 FR-HS Melbourne, Fla. (Melbourne Central Catholic) 6 Josh Vann WR 5-10 185 FR-HS Tucker, Ga. (Tucker) 6 Noah Vincent LB 6-0 209 FR-HS Buford, S.C. (Buford) 4 M.J. Webb DL 6-3 288 FR-RS Rutledge, Ga. (Morgan County) 3 Parker White PK 6-5 200 SO-1L Mount Pleasant, S.C. (Wando) 1 Jamyest Williams DB 5-8 182 SO-1L Dacula, Ga. (Grayson) 7 Ty'Son Williams RB 6-0 219 JR-1L Sumter, S.C. (Crestwood/N. Carolin 1 Donovan Wirt LB 6-1 222 SO-TR Raeford, N.C. (Hoke County/ UNC-Pembroke) 8 D.J. Wonnum DL 6-5 258 JR-2L Stone Mountain, Ga. (Stephenson) 9 Dylan Wonnum OL 6-5 310 FR-HS Tucker, Ga. (Tucker) | 5 | A.J. Turner | | | | - | |
| RB 6-0 190 FR-HS Melbourne, Fla. (Melbourne Central Catholic) 6 Josh Vann WR 5-10 185 FR-HS Tucker, Ga. (Tucker) 6 Noah Vincent LB 6-0 209 FR-HS Buford, S.C. (Buford) 4 M.J. Webb DL 6-3 288 FR-RS Rutledge, Ga. (Morgan County) 3 Parker White PK 6-5 200 SO-1L Mount Pleasant, S.C. (Wando) 1 Jamyest Williams DB 5-8 182 SO-1L Dacula, Ga. (Grayson) 7 Ty'Son Williams RB 6-0 219 JR-1L Sumter, S.C. (Crestwood/N. Carolin 1 Donovan Wirt LB 6-1 222 SO-TR Raeford, N.C. (Hoke County/ UNC-Pembroke) 8 D.J. Wonnum DL 6-5 258 JR-2L Stone Mountain, Ga. (Stephenson) 9 Dylan Wonnum OL 6-5 310 FR-HS Tucker, Ga. (Tucker) Alexander Woznick PK 5-11 166 SO-11 Greenville, S.C. (Eastside) | | | | | | | |
| Melbourne Central Catholic) Melbourne Central Catholic) Melbourne Central Catholic) Noah Vincent LB 6-0 209 FR-HS Tucker, Ga. (Tucker) M.J. Webb DL 6-3 288 FR-RS Rutledge, Ga. (Morgan County) Parker White PK 6-5 200 SO-1L Mount Pleasant, S.C. (Wando) Jamyest Williams DB 5-8 182 SO-1L Dacula, Ga. (Grayson) Ty'Son Williams RB 6-0 219 JR-1L Sumter, S.C. (Crestwood/N. Carolin Donovan Wirt LB 6-1 222 SO-TR Raeford, N.C. (Hoke County/ UNC-Pembroke) Sold. Wonnum DL 6-5 310 FR-HS Tucker, Ga. (Tucker) Pylan Wonnum OL 6-5 310 FR-HS Tucker, Ga. (Tucker) Alexander Woznick PK 5-11 166 SO-1L Greenville, S.C. (Eastside) | | | ~ | | | | |
| 6 Josh Vann WR 5-10 185 FR-HS Tucker, Ga. (Tucker) 6 Noah Vincent LB 6-0 209 FR-HS Buford, S.C. (Buford) 4 M.J. Webb DL 6-3 288 FR-RS Rutledge, Ga. (Morgan County) 3 Parker White PK 6-5 200 SO-1L Mount Pleasant, S.C. (Wando) 1 Jamyest Williams DB 5-8 182 SO-1L Dacula, Ga. (Grayson) 7 Ty'Son Williams RB 6-0 219 JR-1L Sumter, S.C. (Crestwood/N. Carolin 1 Donovan Wirt LB 6-1 222 SO-TR Raeford, N.C. (Hoke County/ UNC-Pembroke) 8 D.J. Wonnum DL 6-5 258 JR-2L Stone Mountain, Ga. (Stephenson) 9 Dylan Wonnum OL 6-5 310 FR-HS Tucker, Ga. (Tucker) Alexander Woznick PK 5-11 166 SO-1L Greenville, S.C. (Eastside) | | | | . • | | | |
| 6 Noah Vincent LB 6-0 209 FR-HS Buford, S.C. (Buford) 4 M.J. Webb DL 6-3 288 FR-RS Rutledge, Ga. (Morgan County) 3 Parker White PK 6-5 200 SO-1L Mount Pleasant, S.C. (Wando) 1 Jamyest Williams DB 5-8 182 SO-1L Dacula, Ga. (Grayson) 7 Ty'Son Williams RB 6-0 219 JR-1L Sumter, S.C. (Crestwood/N. Carolin 1 Donovan Wirt LB 6-1 222 SO-TR Raeford, N.C. (Hoke County/ UNC-Pembroke) 8 D.J. Wonnum DL 6-5 258 JR-2L Stone Mountain, Ga. (Stephenson) 9 Dylan Wonnum OL 6-5 310 FR-HS Tucker, Ga. (Tucker) 2 Alexander Woznick PK 5-11 166 SO-1L Greenville, S.C. (Eastside) | 6 | Josh Vann | W/D | 5-10 | 185 | EB-He | . , |
| 4 M.J. Webb DL 6-3 288 FR-RS Rutledge, Ga. (Morgan County) 3 Parker White PK 6-5 200 SO-1L Mount Pleasant, S.C. (Wando) 1 Jamyest Williams DB 5-8 182 SO-1L Dacula, Ga. (Grayson) 7 Ty'Son Williams RB 6-0 219 JR-1L Sumter, S.C. (Crestwood/N. Carolin 1 Donovan Wirt LB 6-1 222 SO-TR Raeford, N.C. (Hoke County/ UNC-Pembroke) 8 D.J. Wonnum DL 6-5 258 JR-2L Stone Mountain, Ga. (Stephenson) 9 Dylan Wonnum OL 6-5 310 FR-HS Tucker, Ga. (Tucker) 2 Alexander Woznick PK 5-11 166 SO-1L Greenville, S.C. (Eastside) | | - | | | | | |
| 3 Parker White PK 6-5 200 SO-1L Mount Pleasant, S.C. (Wando) 1 Jamyest Williams DB 5-8 182 SO-1L Dacula, Ga. (Grayson) 7 Ty'Son Williams RB 6-0 219 JR-1L Sumter, S.C. (Vando) 1 Donovan Wirt LB 6-1 222 SO-TR Raeford, N.C. (Hoke County/ UNC-Pembroke) 8 D.J. Wonnum DL 6-5 258 JR-2L Stone Mountain, Ga. (Stephenson) 9 Dylan Wonnum OL 6-5 310 FR-HS Tucker, Ga. (Tucker) 2 Alexander Woznick PK 5-11 166 SO-1L Greenville, S.C. (Eastside) | | | | | | | |
| 1 Jamyest Williams DB 5-8 182 SO-1L Dacula, Ga. (Grayson) 7 Ty'Son Williams RB 6-0 219 JR-1L Sumter, S.C. (Crestwood/N. Carolin 1 Donovan Wirt LB 6-1 222 SO-TR Raeford, N.C. (Hoke County/ UNC-Pembroke) 8 D.J. Wonnum DL 6-5 258 JR-2L Stone Mountain, Ga. (Stephenson) 9 Dylan Wonnum OL 6-5 310 FR-HS Tucker, Ga. (Tucker) 2 Alexander Woznick PK 5-11 166 SO-1L Greenville, S.C. (Eastside) | | | | | | | · · · · · · · · · · · · · · · · · · · |
| 7 Ty'Son Williams RB 6-0 219 JR-1L Sumter, S.C. (Crestwood/N. Carolii 1 Donovan Wirt LB 6-1 222 SO-TR Raeford, N.C. (Hoke County/ UNC-Pembroke) 8 D.J. Wonnum DL 6-5 258 JR-2L Stone Mountain, Ga. (Stephenson) 9 Dylan Wonnum OL 6-5 310 FR-HS Tucker, Ga. (Tucker) 2 Alexander Woznick PK 5-11 166 SO-1L Greenville, S.C. (Eastside) | | | | | | | |
| 1 Donovan Wirt LB 6-1 222 SO-TR Raeford, N.C. (Hoke County/ UNC-Pembroke) 8 D.J. Wonnum DL 6-5 258 JR-2L Stone Mountain, Ga. (Stephenson) 9 Dylan Wonnum OL 6-5 310 FR-HS Tucker, Ga. (Tucker) 2 Alexander Woznick PK 5-11 166 SO-1L Greenville, S.C. (Eastside) | | | | | | | - |
| WNC-Pembroke) 8 D.J. Wonnum 9 Dylan Wonnum 0 C 6-5 2 Alexander Woznick V Solution UNC-Pembroke) UNC-Pembroke) V DL 0 D.5 2 Alexander Woznick V Solution So | 7 | Ty'Son Williams | RB | 6-0 | 219 | JR-1L | Sumter, S.C. (Crestwood/N. Carolina) |
| 8 D.J. Wonnum DL 6-5 258 JR-2L Stone Mountain, Ga. (Stephenson) 9 Dylan Wonnum OL 6-5 310 FR-HS Tucker, Ga. (Tucker) 2 Alexander Woznick PK 5-11 166 SO-1L Greenville, S.C. (Eastside) | 1 | Donovan Wirt | LB | 6-1 | 222 | SO-TR | Raeford, N.C. (Hoke County/ |
| 9 Dylan Wonnum OL 6-5 310 FR-HS Tucker, Ga. (Tucker) 2 Alexander Woznick PK 5-11 166 SO-1L Greenville, S.C. (Eastside) | | | | | | | UNC-Pembroke) |
| 2 Alexander Woznick PK 5-11 166 SO-1L Greenville, S.C. (Eastside) | 8 | D.J. Wonnum | DL | 6-5 | 258 | JR-2L | Stone Mountain, Ga. (Stephenson) |
| 2 Alexander Woznick PK 5-11 166 SO-1L Greenville, S.C. (Eastside) | 9 | Dylan Wonnum | OL | 6-5 | 310 | FR-HS | Tucker, Ga. (Tucker) |
| | | | | | | | |
| | | | | | | | |
| | _ | | | | | | |

NUMERICAL ROSTER

| | .Name | | | | - | Hometown (High/Last School) | | . Name |
|----------|------------------------------|-----|------|---------|-------|---|-----------------|------------------------------|
| | Deebo Samuel | | | | | Inman, S.C. (Chapman) | | Jason Senn |
| 1 | Nick Harvey | DB | 5-10 | 190 | 5K-1K | Lancaster, Texas (Richmond Travis/ | | Caleb Jeneret |
| 3 | K.C. Crosby | TF | 6-1 | 229 | SR-31 | Texas A&M) Bamberg, S.C. (Bamberg-Ehrhardt) | | Rosendo Lou Alexander Wo |
| | Javon Kinlaw | | | | | Charleston, S.C. (Goose Creek/Jones C.C.) | | Parker White |
| | - | | | | - | Ellenwood, Ga. (Cedar Grove) | | Sherrod Gree |
| | Darius Douglas | | | | | Moncks Corner, S.C. (Berkeley) | | Ben Asbury |
| | Rico Dowdle | ~ | | | | Asheville, N.C. (A.C. Reynolds) | | , |
| 5 | Keir Thomas | | | | - | Miami, Fla. (Miami Central) | 45 | Spencer Eason |
| 6 | T.J. Brunson | LB | 6-1 | 240 | JR-2L | Columbia, S.C. (Richland Northeast) | 46 | Patrick Reedy |
| 6 | Josh Vann | WR | 5-10 | 185 | FR-HS | Tucker, Ga. (Tucker) | 46 | Noah Vincen |
| 7 | Dakereon Joyner | QB | 6-1 | 208 | FR-HS | North Charleston, S.C. (Fort Dorchester) | 47 | Jaylan Foster |
| 7 | Jaycee Horn | DB | 6-1 | 195 | FR-HS | Alpharetta, Ga. (Alpharetta) | 47 | Cole Hanna |
| 8 | D.J. Wonnum | DL | 6-5 | 258 | JR-2L | Stone Mountain, Ga. (Stephenson) | 48 | Sean McGoni |
| | Randrecous Davis | | | | | Atlanta, Ga. (Mays) | 48 | Will Tommie |
| 9 | Keisean Nixon | | | | | Compton, Calif. (Salesian/Az. Western) | $\frac{49}{50}$ | Matthew Smi |
| | Jay Urich | ~ | | | | Greenville, S.C. (Wren) | 50 | |
| | R.J. Roderick | | | | | Summerville, S.C. (Cane Bay) | | Griffin Gentr |
| 11 | Eldridge Thompson | LD | 0-1 | 229 | SK-IL | Houston, Texas (White Station/ Coffeyville C.C.) | | Maxwell Iyan Donovan Wii |
| 11 | Corbett Glick | OB | 6-1 | 203 | FR-HS | Columbia, S.C. (Hammond School) | 71 | Donovan wn |
| | Michael Scarnecchia | ~ | | | | Fleming Island, Fla. (Fleming Island) | 52 | Kingsley Enag |
| | Shi Smith | | | | | Union, S.C. (Union County) | | Ernest Jones |
| | Deshaun Fenwick | | | | | Bradenton, Fla. (Braden River) | | Jovaughn Gw |
| 15 | Evan Hinson | TE | 6-4 | 230 | SO-1L | Deltona, Fla. (Deltona) | 55 | Christian Pell |
| 15 | Aaron Sterling | DL | 6-1 | 245 | SO-1L | Atlanta, Ga. (Tucker) | 57 | Jazuun Outla |
| 16 | Rashad Fenton | DB | 5-11 | 188 | SR-3L | Miami, Fla. (Miami Carol City) | 59 | Alex DeLoach |
| 16 | Bailey Hart | WR | 6-3 | 178 | SO-SQ | Mount Pleasant, S.C. (Wando) | 60 | Chandler Far |
| | Javon Charleston | | | | - | Gurnee, Ill. (Warren) | | Javion Dunca |
| 17 | Danny Gordon | QB | 6-0 | 211 | SR-1L | Worthington, Ohio (Worthington/ | | Cameron Joh |
| 19 | OrTre Smith | W/D | 6 / | | SO 11 | Miami (Ohio)) Mount Pleasant, S.C. (Wando) | 63 66 | Blake Campe Will Putnam |
| | Jake Bentley | | | | | Opelika, Ala. (Opelika) | 68 | Wyatt Campl |
| | Brad Johnson | | | | | Pendleton, S.C. (Pendleton) | | Hank Manos |
| | Joseph Charlton | Р | | | | Columbia, S.C. (A.C. Flora) | 71 | Eric Douglas |
| 21 | Jamyest Williams | DB | 5-8 | 182 | SO-1L | Dacula, Ga. (Grayson) | 72 | Donell Stanle |
| 22 | Steven Montac | DB | 5-10 | 186 | SR-2L | Covington, Ga. (Newton/Coffeyville C.C.) | 73 | Summie Carl |
| 23 | Korey Banks | DB | 5-11 | 191 | SO-1L | Tyrone, Ga. (Sandy Creek) | 74 | Dennis Daley |
| 24 | Israel Mukuamu | DB | 6-4 | 200 | FR-HS | Bossier City, La. (Parkway) | | |
| 25 | A.J. Turner | | | | - | Clifton, Va. (Centreville) | | Jordon Carty |
| | Jaylin Dickerson | | | | | Southern Pines, N.C. (Pinecrest) | | Jordan Rhode |
| 27 | Ty'Son Williams | | | | | Sumter, S.C. (Crestwood/N. Carolina) | 77 | Malik Young Zack Bailow |
| | Joe Thomas J.T. Ibe | | | | | Hoschton, Ga. (Mill Creek) Mansfield, Texas (Mansfield/Rice) | $\frac{78}{79}$ | Zack Bailey Dylan Wonni |
| | Damani Staley | | | | | Columbia, S.C. (Ridge View) | 81 | Darius Rush |
| | Jamel Cook | | | | | Miami, Fla. (Miami Central/ | 82 | Bailey Rogers |
| | | | | | | Southern California) | 83 | Chavis Dawk |
| 31 | Lavonte Valentine | RB | 6-0 | 190 | FR-HS | Melbourne, Fla. | 84 | Kyle Markwa |
| | | | | | | (Melbourne Central Catholic) | 85 | Michael Almo |
| 32 | Caleb Kinlaw | RB | 5-10 | 198 | SR-1L | Goose Creek, S.C. (Goose Creek/ | 86 | Chad Terrell |
| | | | | | | Pearl River C.C.) | 87 | Kiel Pollard |
| 32 | Kevin Pickens | DB | 5-8 | 177 | JR-HS | Anderson, S.C. (T.L. Hanna) | 88 | Will Register |
| | Zay Brown | | | | | Athens, Ga. (Clarke Central) | 89 | Bryan Edward |
| | Slade Carroll | | | | | Lexington, S.C. (Lexington) | | Rick Sandidg |
| | Mon Denson Daniel Fennell | | | | - | LaGrange, Ga. (LaGrange) | 91 92 | Shameik Blac |
| 35 35 | Trey Adkins | | | | | Loganville, Ga. (Grayson) Simpsonville, S.C. (Hillcrest) | 92 93 | Tyreek Johnso Jesus Gibbs |
| | Jonathan Gipson | | | | | Hoschton, Ga. (Mill Creek) | | M.J. Webb |
| | Dawson Hoffman | | | | | Spartanburg, S.C. (Dorman) | | Kobe Smith |
| | Eddie Buckhouse | | | | | Florence, S.C. (Trinity-Byrnes Collegiate) | | Josh Belk |
| | Jacob August | | | | | Columbia, S.C. (Cardinal Newman/ | | Jabari Ellis |
| | - | | | | | Fork Union) | | |
| | | | | | | | | |

| No | Name | Pos. | Ht. | Wt. | YrExp | Hometown (High/Last School) |
|------------|----------------------|------|------|-----|--------|--|
| í0 | Jason Senn | | | | - | Beaufort, S.C. (Beaufort) |
| | Caleb Jenerette | | | | - | Aynor, S.C. (Aynor) |
| | Rosendo Louis Jr. | | | | | Deerfield Beach, Fla. (Deerfield Beach) |
| | Alexander Woznick | | | | | Greenville, S.C. (Eastside) |
| | Parker White | | | | | Mount Pleasant, S.C. (Wando) |
| | | | | | | |
| | Sherrod Greene | | | | | Rocky Mount, N.C. (Rocky Mount) |
| Ð | Ben Asbury | LS | 6-0 | 199 | SR-IL | Atlanta, Ga. (Holy Innocents' Episcopal/ |
| | | | | | | Berry College) |
| 15 | Spencer Eason-Riddle | | | | ~ | Raleigh, N.C. (Leesville Road) |
| í6 | Patrick Reedy | ΤE | 6-7 | 240 | FR-HS | Columbia, S.C. (Cardinal Newman) |
| <u>í6</u> | Noah Vincent | LB | 6-0 | 209 | FR-HS | Buford, S.C. (Buford) |
| í7 | Jaylan Foster | DB | 5-10 | 184 | SO-SQ | Duncan, S.C. (Byrnes/Gardner-Webb) |
| í7 | Cole Hanna | РК | 5-7 | 170 | FR-HS | Norcross, Ga. (Norcross) |
| í8 | Sean McGonigal | LB | 6-1 | 221 | FR-RS | Myrtle Beach, S.C. (Myrtle Beach) |
| í8 | Will Tommie | РК | 5-10 | 167 | JR-TR | Greenwood, S.C. (Emerald/Tusculum) |
| í9 | Matthew Smith | LS | 6-0 | 209 | FR-RS | Roswell, Ga. (Roswell) |
| | Sadarius Hutcherson | | | | | Huntingdon, Tenn. (Huntingdon) |
| | Griffin Gentry | | | | | Birmingham, Ala. (Homewood) |
| | Maxwell Iyama | | | | | Murfreesboro, Tenn. (Siegel) |
| | Donovan Wirt | | | | | Raeford, N.C. (Hoke County/ |
| . 1 | 20110yali wilt | LD | 0-1 | | 50-1K | UNC-Pembroke) |
| ` 1 | Kingdon En al | ים | 6 4 | 205 | EDITC | |
| | Kingsley Enagbare | | | | | Atlanta, Ga. (Hapeville Charter) |
| | Ernest Jones | | | | | Waycross, Ga. (Ware County) |
| | Jovaughn Gwyn | | | | | Charlotte, N.C. (Harding University) |
| | Christian Pellage | | | | - | Brooksville, Fla. (Nature Coast Tech) |
| 57 | Jazuun Outlaw | DL | 6-2 | 238 | SO-SQ | Dillon, S.C. (Dillon) |
| | Alex DeLoach | LB | 6-3 | 209 | FR-RS | Summerville, S.C. (Ashley Ridge) |
| 60 | Chandler Farrell | OL | 6-3 | 290 | SO-1L | Summerville, S.C. (Summerville) |
| 61 | Javion Duncan | DL | 5-11 | 273 | SR-1L | Simpsonville, S.C. (Woodmont/Citadel) |
| 51 | Cameron Johnson | OL | 6-6 | 289 | SO-SQ | Bennettsville, S.C. (Marlboro County) |
| 63 | Blake Camper | OL | 6-8 | 309 | SR-3L | Virginia Beach, Va. (Frank W. Cox) |
| 66 | Will Putnam | OL | 6-5 | 297 | SO-SQ | Harrisburg, N.C. (Hickory Ridge) |
| 68 | Wyatt Campbell | | | | ~ | Elgin, S.C. (Lugoff-Elgin) |
| | Hank Manos | | | | | Chapin, S.C. (Chapin) |
| | Eric Douglas | | | | | Charlotte, N.C. (Mallard Creek) |
| | Donell Stanley | | | | | Floydale, S.C. (Latta) |
| | Summie Carlay | | | | - | Laurens, S.C. (Laurens) |
| | Dennis Daley | | | | | Columbia, S.C. (Ridge View/ |
| T | Conno Daity | OL | 0-0 | 524 | JIC-IL | ÷ |
| 75 | Jandan Carr | OT | 67 | 215 | ED DC | Georgia Military) |
| | Jordon Carty | | | | | Lauderdale Lakes, Fla. (South Broward) |
| | Jordan Rhodes | | | | | Fairburn, Ga. (Creekside) |
| | Malik Young | | | | | Pelzer, S.C. (Woodmont) |
| | Zack Bailey | | | | | Summerville, S.C. (Summerville) |
| '9 | Dylan Wonnum | OL | 6-5 | 310 | FR-HS | Tucker, Ga. (Tucker) |
| 31 | Darius Rush | | | | | Kingstree, S.C. (C.E. Murray) |
| 32 | Bailey Rogers | WR | 5-9 | 167 | JR-TR | Piedmont, S.C. (Wren/Furman) |
| 33 | Chavis Dawkins | WR | 6-2 | 220 | JR-2L | Duncan, S.C. (Byrnes) |
| 34 | Kyle Markway | TE | 6-4 | 242 | JR-1L | St. Louis, Mo. (St. John Vianney) |
| 35 | Michael Almond | K/P | 6-3 | 225 | JR-2L | North Augusta, S.C. (Westminster) |
| 36 | Chad Terrell | | | | | Bogue Chitto, Miss. (North Paulding) |
| | Kiel Pollard | | | | | Moultrie, Ga. (Colquitt County) |
| | Will Register | | | | - | Chapin, S.C. (Chapin) |
| | Bryan Edwards | | | | | Conway, S.C. (Conway) |
| | Rick Sandidge | | | | | Concord, N.C. (Concord) |
| | e | | | | | |
| | Shameik Blackshear | | | | | Bluffton, S.C. (Bluffton) |
| | Tyreek Johnson | | | | | Sumter, S.C. (Lakewood) |
| | Jesus Gibbs | | | | | Dumfries, Va. (Potomac) |
| | M.J. Webb | | | | | Rutledge, Ga. (Morgan County) |
| | Kobe Smith | | | | | Lawrenceville, Ga. (Archer) |
| 6 | Josh Belk | DL | 6-3 | 359 | FR-TR | Richburg, S.C. (Lewisville/Clemson) |
|)9 | Jabari Ellis | DL | 6-3 | 280 | JR-JC | Vance, S.C. (Lake Marion/ |
| | | | | | | Georgia Military) |
| | | | | | | |

LE

South Carolina Depth Chart (Updated at the end of preseason fall camp)

| Offense | | | | | | | | |
|---------|----------------|---|-------------|------------|----------------|--|--|--|
| WR | | Deebo Samuel Josh Vann | | | | Inman, S.C. Tucker, Ga. | | |
| WR | | Shi Smith Randrecous Davis | | | | Union, S.C. Atlanta, Ga. | | |
| WR | | Bryan Edwards OrTre Smith | 6-3 6-4 | 220 222 | JR-2L SO-1L | Conway, S.C. Mt. Pleasant, S.C. | | |
| LT | | Dennis Daley Malik Young | | | | Columbia, S.C. Pelzer, S.C. | | |
| LG | | Zack Bailey Jovaughn Gwyn | | | | Summerville, S.C. Charlotte, N.C. | | |
| OC | | Donell Stanley Chandler Farrell | | | 2 | Floydale, S.C. Summerville, S.C. | | |
| RG | | Sadarius Hutcherson Jordan Rhodes | | | | Huntingdon, Tenn. Fairburn, Ga. | | |
| RT | | Blake Camper Dylan Wonnum | | | | Virginia Beach, Va. Tucker, Ga. | | |
| TE | | K.C. Crosby Kiel Pollard | | 229 235 | | Bamberg, S.C. Moultrie, Ga. | | |
| TE | | Jacob August Kyle Markway | | - | | Columbia, S.C. St. Louis, Mo. | | |
| QB | | Jake Bentley Michael Scarnecchia | | 224 216 | | Opelika, Ala. Fleming Island, Fla. | | |
| RB | OR 27 OR 25 | Rico Dowdle Ty'Son Williams A.J. Turner Mon Denson | 6-0 5-10 | 219 195 | JR-1L JR-2L | Asheville, N.C. Sumter, S.C. Clifton, Va. LaGrange, Ga. | | |

| | | De | fen | se | | |
|----------|------|-----------------------|------|-----|-------|-----------------------|
| DE | 15 | Aaron Sterling | 6-1 | 245 | SO-1L | Atlanta, Ga. |
| | 91 | Shameik Blackshear | 6-5 | 270 | JR-2L | Bluffton, S.C. |
| DT | | Javon Kinlaw | | | | Charleston, S.C. |
| | 95 | Kobe Smith | 6-2 | 295 | JR-2L | Lawrenceville, Ga. |
| DT | - | Keir Thomas | | | 2 | Miami, Fla. |
| | 52 | Kingsley Enagbare | 6-4 | 285 | FR-HS | Atlanta, Ga. |
| BUCK | | D.J. Wonnum | | | - | Stone Mountain, Ga. |
| | | Daniel Fennell | | | | Loganville, Ga. |
| OR | . 19 | Brad Johnson | 6-2 | 250 | SO-1L | Pendleton, S.C. |
| SLB | | Bryson Allen-Williams | | | | |
| | 35 | Daniel Fennell | 6-2 | 246 | JR-2L | Loganville, Ga. |
| MLB | 6 | T.J. Brunson | | | | Columbia, S.C. |
| | 42 | Rosendo Louis Jr. | 6-2 | 240 | FR-HS | Deerfield Beach, Fla. |
| WLB | 44 | Sherrod Greene | 6-1 | 228 | SO-1L | Rocky Mount, N.C. |
| | 11 | Eldridge Thompson | 6-1 | 229 | SR-1L | Houston, Texas |
| СВ | 9 | Keisean Nixon | 5-10 | 193 | SR-1L | Compton, Calif. |
| | 7 | Jaycee Horn | 6-1 | 195 | FR-HS | Alpharetta, Ga. |
| <i>S</i> | 22 | Steven Montac | 5-10 | 186 | SR-2L | Covington, Ga. |
| | 21 | Jamyest Williams | 5-8 | 182 | SO-1L | Dacula, Ga. |
| <i>S</i> | 29 | J.T. Ibe | 5-10 | 191 | SR-TR | Mansfield, Texas |
| <u> </u> | 1 | Nick Harvey | 5-10 | 190 | SR-TR | Lancaster, Texas |
| СВ | 16 | Rashad Fenton | 5-11 | 188 | SR-3L | Miami, Fla. |
| | 24 | Israel Mukuamu | 6-4 | 200 | FR-HS | Bossier City, La. |
| N | 7 | Jaycee Horn | 6-1 | 195 | FR-HS | Alpharetta, Ga. |
| 14 | | Jamyest Williams | | | | Dacula, Ga. |

| | Specialists | | | | | | | |
|----|--|---|---|-----|--------------------------------------|--|---|--|
| PK | 43 Parker White42 Alexander Woznick | - | SO-1L Mt Pleasant, S.C. SO-1L Greenville, S.C. | KOR | 1 Deebo Samuel 25 A.J. Turner | | SR-3L Inman, S.C. JR-2L Clifton, Va. | |
| KO | 43 Parker White 42 Alexander Woznick | - | SO-1L Mt Pleasant, S.C. SO-1L Greenville, S.C. | PR | 89 Bryan Edwards 1 Nick Harvey | | JR-2L Conway, S.C. SR-TR Lancaster, Texas | |
| P | 20 Joseph Charlton 85 Michael Almond | | JR-1L Columbia, S.C. JR-2L N. Augusta, S.C. | | 17 Danny Gordon 85 Michael Almond | | SR-1L Worthington, Ohio JR-2L N. Augusta, S.C. | |
| LS | 45 Ben Asbury 49 Matthew Smith | | SR-1L Atlanta, Ga. FR-RS Roswell, Ga. | | | | | |

SOUTH CAROLINA FOOTBALL 2018

CAROLINA HEAD COACH



WILL MUSCHAMP

Head Coach Third Year at South Carolina



MUSCHAMP

| Full Name: William Larry Muschamp |
|-----------------------------------|
| Born: August 3, 1971 |
| Hometown: Rome, Ga. |
| Wife: Carol |
| Children: Jackson and Whit |
| College: Georgia (1994) |
| Auburn (1996) |

COACHING EXPERIENCE

| 2016-18 | South Carolina Head Coach |
|---------|-----------------------------|
| 2015 | Auburn Defensive Coord. |
| 2011-14 | Florida Head Coach |
| 2008-10 | Texas DC/Linebackers |
| 2006-07 | Auburn DC/Defensive Backs |
| 2005 | Miami (NFL) AHC/Defense |
| 2001-04 | LSU DC/Linebackers |
| 2000 | Valdosta State DC/DBs |
| 1999 | Eastern Kentucky Def. Backs |
| 1998 | West Georgia Def. Backs |
| 1995-96 | Auburn Graduate Assistant |
| | |

BOWL EXPERIENCE

| 2018 | Outback |
|------|-----------------------------|
| 2016 | Birmingham |
| 2013 | Sugar |
| 2012 | Gator |
| 2010 | BCS National Championship |
| 2009 | Fiesta |
| 2007 | Chick-fil-A |
| 2007 | Cotton |
| 2005 | Capital One |
| 2004 | Sugar/National Championship |
| 2003 | Cotton |
| 2002 | Sugar |
| 1996 | Independence |
| 1996 | Outback |
| 1993 | Citrus |
| 1991 | Independence |

Will Muschamp is in his third season directing the Gamecocks' football fortunes in 2018. Muschamp was introduced as the University of South Carolina's 34th head football coach on December 7, 2015.

In his first season in Columbia, Muschamp guided the Gamecocks to a 6-7 mark and a spot in the Birmingham Bowl. The Gamecocks doubled their win total from the previous season while increasing their SEC wins from one to three. The Gamecocks started as many true freshman (7) as any school in the country, and were the only Division I school to have true freshmen lead the team in both passing (Jake Bentley) and rushing (Rico Dowdle). Seventy-six of the Gamecocks' 113-man Birmingham Bowl roster (67.3 percent) were either freshmen or sophomores in Muschamp's first campaign.

His second season brought more success, as the team won nine games for just the seventh time in school history, was the only Power 5 school to have a multiple win total increase in each of the last two seasons, finished second in the SEC East and earned a secondstraight bowl appearance. The season culminated with an Outback Bowl victory over Michigan on New Year's Day.

Regarded as an outstanding defensive mind, Muschamp is a 23-year coaching veteran, including 15 years in the Southeastern Conference. In six seasons as a head coach, all in the SEC, Muschamp owns a 43-32 record, a .573 winning percentage. With a 15-11 mark at South Carolina, he matched Joe Morrison and Steve Spurrier for the most wins in their first two seasons at the helm. His previous head coaching experience came at the University of Florida where he posted a 28-21 record from 2011-14. He led the Gators to three bowl games in his four seasons in



Gainesville and was recognized as the SEC Coach of the Year in 2012 after guiding Florida to an 11-2 record and a Top-10 finish.

As an assistant coach, the Rome, Ga., native has worked in two national championship games (2003 and 2009), winning with LSU in 2003, and coached in a pair of BCS bowl games following the 2008 and 2012 seasons. He has coached in and won three conference championship games, twice in the SEC and once in the Big 12. He was a finalist for the 2007 Broyles Award, presented to the nation's top assistant coach.

Prior to his arrival in Columbia, Muschamp most recently served as the defensive coordinator at Auburn University in 2015, his third stint as an SEC defensive coordinator. He also held that title with Auburn from 2006-07 and at LSU from 2002-04. In his six seasons as an SEC defensive coordinator, Muschamp's units ranked among the nation's Top-10 in total defense and in scoring defense five times.

Muschamp's first full-time coaching experience in the SEC came at LSU. He was the Tigers' linebacker coach for one season before being elevated to defensive coordinator from 2002-04. His 2003 defense helped the Tigers to the national championship by leading the nation both in scoring defense (11.0 ppg) and total defense (252.0 ypg), while finishing second nationally in pass efficiency defense (89.8) and third in rushing defense (67.0 ypg).

Prior to taking the reins at Florida, Muschamp served as the defensive coordinator at Texas from 2008-10. Under his guidance, the Longhorn defense ranked No. 1 in the nation with 119 sacks and ranked in the Top-10 nationally allowing 2.9 yards per rushing attempt (third), 96.7 rushing yards per game (fourth) and 297.4 yards per game (seventh), all Big 12 bests during that span. In 2009, Texas played in the BCS National Championship game. Under Muschamp's tutelage, Brian Orakpo won the 2008 Rotary Lombardi, Bronko Nagurski and Ted Hendricks awards. In the 2009 and 2010 NFL Drafts, Muschamp had a combined eight players drafted, seven in the first four rounds, including first-rounders Brian Orakpo and Earl Thomas.

In four of his nine seasons as an FBS defensive coordinator, his teams have allowed less than 100 rushing yards per game and twice led the nation in rushing defense. His 2003 LSU defense led the country by allowing 67 yards per game on the ground, the best mark by an SEC team in the 2000s, while Texas gave up just 73.1 yards on the ground in 2009 to pace the nation.

A 1994 Georgia graduate, Muschamp moved immediately into coaching, working as a GA at Auburn from 1995-96, while earning his master's degree. He served as a secondary coach at West Georgia (1998) and Eastern Kentucky (1999) before moving into his first defensive coordinator position at Valdosta State for the 2000 season, where he helped the Blazers to a 10-2 record and the Gulf South title.

Muschamp also logged a stint in the NFL, working as the Miami Dolphins Assistant Head Coach for Defense in 2005 under Nick Saban.

During his playing career at Georgia, Muschamp earned his way from walkon to scholarship player by the spring of his redshirt freshman season and eventually was named co-captain as a senior. A safety on the gridiron, he earned a spot on the SEC Academic Honor Roll in 1993.

Born August 3, 1971, Muschamp and his wife, the former Carol Davis, have two sons, Jackson and Whit.



MUSCHAMP BY THE NUMBERS

Muschamp Head Coach Year-by-Year

| | | Overall | Conference | Conference | |
|------|----------------|---------|------------|--------------|-----------------|
| Year | School | Record | Record | Finish | Bowl |
| 2011 | Florida | 7-6 | 3-5 | 3rd in East | Taxslayer Gator |
| 2012 | Florida | 11-2 | 7-1 | T1st in East | Sugar |
| 2013 | Florida | 4-8 | 3-5 | 5th in East | - |
| 2014 | Florida | 6-5 | 4-4 | 3rd in East | - |
| 2016 | South Carolina | 6-7 | 3-5 | 5th in East | Birmingham |
| 2017 | South Carolina | 9-4 | 5-3 | 2nd in East | Outback |
| 2018 | South Carolina | 1-0 | 0-0 | | |
| | Florida | 28-21 | 17-15 | | |
| | South Carolina | a 16-11 | 8-8 | | |
| | Overall | 44-32 | 25-23 | | |

Muschamp vs. Opponents

| Alabama 0-2 | Louisiana Tech1-0 |
|------------------------|-----------------------|
| Arkansas2-0 | Louisville0-1 |
| Auburn0-1 | Marshall 0-0 |
| Bowling Green 1-0 | Massachusetts1-0 |
| Chattanooga0-0 | Miami (Fla.)0-1 |
| Clemson | Michigan1-0 |
| Coastal Carolina1-0 | Mississippi State 0-1 |
| East Carolina1-0 | Missouri |
| Eastern Kentucky 1-0 | NC State 1-0 |
| Eastern Michigan 1-0 | Ohio State 1-0 |
| Florida Atlantic 1-0 | South Carolina1-3 |
| Florida1-1 | Tennessee 6-0 |
| Florida State1-3 | Texas A&M 1-2 |
| Furman 1-0 | Toledo1-0 |
| Georgia 1-5 | UAB1-0 |
| Georgia Southern 0-1 | USF 0-1 |
| Jacksonville State 1-0 | Vanderbilt 5-1 |
| Kentucky 4-2 | Western Carolina 1-0 |
| Louisiana 1-0 | Wofford1-0 |
| LSU 1-3 | TOTALS 44-32 |
| | |

| | 1,140040114000000 |
|-----|-----------------------|
| 0-0 | Miami (Fla.)0-1 |
| 0-2 | Michigan1-0 |
| 1-0 | Mississippi State 0-1 |
| 1-0 | Missouri |
| 1-0 | NC State 1-0 |
| 1-0 | Ohio State1-0 |
| 1-0 | South Carolina1-3 |
| 1-1 | Tennessee 6-0 |
| 1-3 | Texas A&M1-2 |
| 1-0 | Toledo |
| 1-5 | UAB1-0 |
| 0-1 | USF 0-1 |
| 1-0 | Vanderbilt |
| 4-2 | Western Carolina1-0 |
| 1-0 | Wofford1-0 |
| 1-3 | TOTALS 44-32 |
| - | |
| | |

| Muschamp vs. the SEC | | | | | | | |
|----------------------|-------------------|--|--|--|--|--|--|
| Alabama | Mississippi State | | | | | | |

Muschamp in Bowl Games (10-6)

| Year | Team | Position | Bowl | Opponent Result |
|------|-------------|-------------|-----------------------|---------------------|
| 1991 | Georgia | Safety | Independence | Arkansas W, 24-15 |
| 1993 | Geogia | Safety | Citrus | Ohio State W, 21-14 |
| 1996 | Auburn | Grad. Asst. | Outback | Penn State L, 14-43 |
| 1996 | Auburn | Grad. Asst. | Independence | Army W, 32-29 |
| 2002 | LSU | Linebackers | Sugar | Illinois W, 47-34 |
| 2003 | LSU | Def. Coord. | Cotton | Texas L, 30-35 |
| 2004 | LSU | Def. Coord. | Sugar/Nat'l Champ. | Oklahoma W, 21-14 |
| 2005 | LSU | Def. Coord. | Capital One | Iowa L, 25-30 |
| 2007 | Auburn | Def. Coord. | Cotton | Nebraska W, 17-14 |
| 2007 | Auburn | Def. Coord. | Chick-fil-A | Clemson W, 23-20 |
| 2009 | Texas | Def. Coord. | Fiesta | Ohio State W, 24-21 |
| 2010 | Texas | Def. Coord. | National Championship | Alabama L, 21-37 |
| 2012 | Florida | Head Coach | Gator | Ohio State W, 24-17 |
| 2013 | Florida | Head Coach | Sugar | Louisville L, 23-33 |
| 2016 | S. Carolina | Head Coach | Birmingham | USF (ot) L, 39-46 |
| 2018 | S. Carolina | Head Coach | Outback | Michigan W, 26-19 |

NFL Drafted Players Coached by Will Muschamp School Player Position Year Rd. Pick Team

| School | Player | Position | | | | Team |
|---|--|---|------------------------------|---------------|----------------------|---|
| LSU | Bradie James | Linebacker | 2003 | 4 | | Cowboys |
| LSU | Norman Lejeune | Defensive Back | 2003 | 7 | 244 | Eagles |
| LSU | Marquise Hill | Defensive End | 2004 | 2 | 63 | Patriots |
| LSU | Chad Lavalais | Defensive Tackle | 2004 | 5 | 142 | Falcons |
| _SU | Marcus Spears | Defensive End | 2005 | 1 | 11 | Cowboys |
| LSU | Corey Webster | Cornerback | 2005 | 2 | 43 | Giants |
| LSU | Travis Daniels | Defensive Back | 2005 | 4 | 104 | Dolphins |
| LSU | Claude Wroten | Defensive Tackle | 2006 | 3 | 68 | Rams |
| LSU | Kyle Williams | Defensive Tackle | 2006 | 5 | 134 | Bills |
| LSU | Melvin Oliver | Defensive End | 2006 | 6 | 197 | 49ers |
| Auburn | Will Herring | Linebacker | 2000 | 5 | 161 | Seahawks |
| | | | | | | |
| Auburn | David Irons | Cornerback | 2007 | 6 | 194 | Falcons |
| Auburn | Quentin Groves | Defensive End | 2008 | 2 | 52 | Jaguars |
| Auburn | Patrick Lee | Cornerback | 2008 | 2 | 60 | Packers |
| Auburn | Pat Sims | Defensive Tackle | 2008 | 3 | 77 | Bengals |
| Auburn | Jonathan Wilhite | Cornerback | 2008 | 4 | 129 | Patriots |
| Auburn | Sen'Derrick Marks | Defensive Tackle | 2009 | 2 | 62 | Titans |
| Auburn | Jerraud Powers | Cornerback | 2009 | 3 | 92 | Colts |
| Auburn | Walter McFadden | Cornerback | 2010 | 5 | 138 | Raiders |
| Auburn | Nick Fairley | Defensive Tackle | 2010 | 1 | 13 | Lions |
| | | | | | | |
| Auburn | Zach Clayton | Defensive Tackle | 2011 | 7 | 212 | Titans |
| Fexas | Brian Orakpo | Defensive End | 2009 | 1 | 13 | Redskins |
| Texas | Roy Miller | Defensive Tackle | 2009 | 3 | 81 | Buccanee |
| Гexas | Henry Melton | Defensive End | 2009 | 4 | 105 | Bears |
| Texas | Earl Thomas | Safety | 2010 | 1 | 14 | Seahawks |
| Texas Texas | Sergio Kindle | Defensive End | 2010 | 2 | 43 | Ravens |
| Texas | | Defensive End | 2010 | 2 | 49 | Raiders |
| гелаб Гота- | Lamarr Houston | | | | | |
| Texas | Roddrick Muckelroy | Linebacker | 2010 | 4 | 131 | Bengals |
| Texas | Aaron Williams | Cornerback | 2011 | 2 | 34 | Bills |
| Texas | Curtis Brown | Cornerback | 2011 | 3 | 95 | Steelers |
| Texas | Sam Acho | Defensive End | 2011 | 4 | 103 | Cardinals |
| Texas | Chykie Brown | Cornerback | 2011 | 5 | 164 | Ravens |
| Florida | Jaye Howard | Defensive Tackle | 2012 | 4 | 114 | Seahawks |
| Texas | Keenan Robinson | Linebacker | 2012 | 4 | 119 | Redskins |
| Florida | Chris Rainey | Running Back | 2012 | 5 | 159 | Steelers |
| | | | | | | |
| Texas | Emmanuel Acho | Linebacker | 2012 | 6 | 204 | Browns |
| Texas | Kheeston Randall | Defensive Tackle | 2012 | 7 | 215 | Dolphins |
| Fexas | Kenny Vaccaro | Safety | 2013 | 1 | 15 | Saints |
| Florida | Sharrif Floyd | Defensive Tackle | 2013 | 1 | 23 | Vikings |
| Florida | Matt Elam | Safety | 2013 | 1 | 32 | Ravens |
| Florida | Jonathan Bostic | Linebacker | 2013 | 2 | 50 | Bears |
| Florida | Jordan Reed | Tight End | 2013 | 3 | 85 | Redskins |
| Texas | Alex Okafor | Defensive End | 2013 | 4 | 103 | Cardinals |
| Florida | Jelani Jenkins | Linebacker | 2013 | 4 | 105 | Dolphins |
| Florida | Mike Gillislee | | 2013 | 5 | 164 | |
| | | Running Back | | 5 | | Dolphins |
| Florida | Caleb Sturgis | Kicker | 2013 | | 166 | Dolphins |
| Iorida | Josh Evans | Safety | 2013 | 6 | 169 | Jaguars |
| Florida | Dominique Easley | Defensive Tackle | 2014 | 1 | 29 | Patriots |
| Florida | Jaylen Watkins | Cornerback | 2014 | 4 | 101 | Eagles |
| Florida | Ronald Powell | Linebacker | 2014 | 5 | 169 | Saints |
| Florida | John Halapio | Offensive Guard | 2014 | | 179 | Patriots |
| Florida | Dante Fowler Jr. | Linebacker | 2015 | 1 | 3 | Jaguars |
| Florida | D.J. Humphries | Offensive Tackle | 2015 | 1 | 24 | Cardinals |
| Florida | Chaz Green | Offensive Tackle | 2015 | 3 | 91 | Cowboys |
| | | | 2015 | | | |
| Florida | Matt Jones | Running Back | 2017 | 3 | 95 | Redskins |
| Florida | Max Garcia | Center | 2015 | 4 | | Broncos |
| Florida | Neiron Ball | Linebacker | 2015 | 5 | 161 | Raiders |
| Florida | Andre Dubose | Wide Receiver | 2015 | 7 | 221 | Raiders |
| Florida | Trent Brown | Offensive Tackle | 2015 | 7 | 244 | 49ers |
| Florida | Vernon Hargreaves III | | 2016 | 1 | 11 | Buccanee |
| Florida | Keanu Neal | Safety | 2016 | | 17 | Falcons |
| Florida | Jonathan Bullard | Defensive End | 2016 | | 72 | Bears |
| Florida | Antonio Morrison | Linebacker | 2010 | | 125 | Colts |
| | | | 2010 | | 120 | Chiefs |
| Florida | Demarcus Robinson | Wide Receiver | | | | |
| Auburn | Blake Countess | Cornerback | 2016 | | 196 | Eagles |
| Florida | Kelvin Taylor | Running Back | 2016 | | 211 | 49ers |
| Florida | Alex McCalister | Linebacker | 2016 | 7 | 240 | Eagles |
| Florida | Jarrad Davis | Linebacker | 2017 | 1 | 21 | Lions |
| Florida | Quincy Wilson | Cornerback | 2017 | 2 | 46 | Colts |
| Florida | Teez Tabor | Cornerback | 2017 | 2 | 53 | Lions |
| Florida | Marcus Maye | Safety | 2017 | 2 | 39 | Jets |
| Florida | Alex Anzalone | Linebacker | 2017 | 3 | 76 | Saints |
| Auburn | Montravius Adams | Defensive Tackle | 2017 | 3 | 93 | Packers |
| | | | | | | |
| Auburn | Carl Lawson | Outside Linebacker | | 4 | 116 | Bengals |
| Florida | David Sharpe | Offensive Tackle | 2017 | 4 | 129 | Raiders |
| Florida | Caleb Brantley | Defensive Tackle | 2017 | 6 | 185 | Browns |
| | Rudy Ford | Safety | 2017 | 6 | 208 | Cardinals |
| Auburn | | Defensive Tackle | 2017 | 7 | 228 | |
| | Joey Ivie | | | | 235 | Redskins |
| Florida | Joey Ivie Joshua Holsey | | 2017 | | | |
| Florida Auburn | Joshua Holsey | Defensive Back | 2017 | 7 | | |
| Florida Auburn 5. Carolina | Joshua Holsey Hayden Hurst | Defensive Back Tight End | 2018 | 1 | 25 | Ravens |
| Florida Auburn 5. Carolina Florida | Joshua Holsey Hayden Hurst Taven Bryan | Defensive Back Tight End Defensive Tackle | 2018 2018 | 1 1 | 25 29 | Ravens Jaguars |
| Florida Auburn 5. Carolina Florida Florida | Joshua Holsey Hayden Hurst Taven Bryan Duke Dawson | Defensive Back Tight End Defensive Tackle Cornerback | 2018 2018 2018 | 1 1 2 | 25 29 56 | Ravens Jaguars Patriots |
| Florida Auburn 5. Carolina Florida Florida Auburn | Joshua Holsey Hayden Hurst Taven Bryan Duke Dawson Carlton Davis | Defensive Back Tight End Defensive Tackle Cornerback Cornerback | 2018 2018 2018 2018 | $\frac{1}{2}$ | 25 29 56 63 | Ravens Jaguars Patriots Buccanee |
| Auburn Florida Auburn 5. Carolina Florida Florida Auburn Florida | Joshua Holsey Hayden Hurst Taven Bryan Duke Dawson | Defensive Back Tight End Defensive Tackle Cornerback | 2018 2018 2018 | 1 1 2 | 25 29 56 | Ravens Jaguars |



U.

| | | Most Points Scored |
|----------------------|---|---------------------------------|
| 1. | 49 | vs Coastal Carolina |
| 2. | 48 | vs Arkansas |
| 3. | 44 | vs Western Carolina 11/19/16 |
| 4. | 39 | vs USF (Birmingham)12/29/16 |
| 5. | 35 | vs NC State (Charlotte)09/02/17 |
| | | Fewest Points Allowed |
| 1. | 9 | at Tennessee 10/14/17 |
| 2. | 10 | at Vanderbilt09/01/16 |
| | 10 | vs Wofford11/18/17 |
| 4. | 13 | at Missouri09/09/17 |
| 5. | 15 | vs East Carolina09/17/16 |
| | 15 | vs Coastal Carolina09/09/18 |
| | | Most First Downs |
| 1. | 32 | vs Coastal Carolina09/09/18 |
| 2. | 28 | vs Western Carolina 11/19/16 |
| 3. | 27 | vs USF (Birmingham)12/29/16 |
| 4. | 26 | vs Vanderbilt |
| 5. | 24 | vs Florida11/11/17 |
| | Fe | west First Downs Allowed |
| 1. | 12 | vs Florida11/11/17 |
| 2. | 14 | at Vanderbilt09/01/16 |
| | 14 | vs Wofford 11/18/17 |
| 4. | 16 | vs Tennessee |
| | 16 | at Tennessee 10/14/17 |
| | | Most Rushing Attempts |
| 1. | 56 | vs Western Carolina 11/19/16 |
| 2. | 49 | vs Tennessee 10/29/16 |
| , | 49 | vs Missouri 11/05/16 |
| 4. | 47 | vs Florida11/11/17 |
| 5. | 44 | vs UMass 10/22/16 |
| | Орр | . Fewest Rushing Attempts |
| 1. | | |
| | 22 | vs Florida11/11/17 |
| 2. | 23 | vs Vanderbilt10/28/17 |
| 2. 3. | 23 28 | vs Vanderbilt |
| 2. 3. 4. | 23 28 32 | vs Vanderbilt |
| 2. 3. | 23 28 32 33 | vs Vanderbilt |
| 2. 3. 4. | 23 28 32 | vs Vanderbilt |
| 2. 3. 4. | 23 28 32 33 | vs Vanderbilt |
| 2. 3. 4. 5. | 23 28 32 33 33 422 | vs Vanderbilt |
| 2. 3. 4. 5. | 23 28 32 33 33 33 422 263 | vs Vanderbilt |
| 2. 3. 4. 5. | 23 28 32 33 33 422 263 220 | vs Vanderbilt |
| 2. 3. 4. 5. | 23 28 32 33 33 33 422 263 | vs Vanderbilt |

| | Few | vest Rushing Yards Allowed |
|----|-------|---------------------------------|
| 1. | 74 | vs Michigan (Tampa)01/01/18 |
| 2. | 78 | vs Florida11/11/17 |
| 3. | 80 | vs Louisiana Tech09/23/17 |
| 4. | 89 | vs NC State (Charlotte)09/02/17 |
| 5. | 106 | vs Arkansas10/07/17 |
| | | Most Passes Attempted |
| 1. | 43 | vs USF (Birmingham)12/29/16 |
| 2. | 39 | at Mississippi State09/10/16 |
| 3. | 37 | vs Kentucky09/16/17 |
| 4. | 36 | vs Georgia10/09/16 |
| | 36 | at Georgia11/04/17 |
| | | Most Passes Completed |
| 1. | 32 | vs USF (Birmingham)12/29/16 |
| 2. | 26 | vs Georgia10/09/16 |
| 3. | 25 | vs Coastal Carolina09/09/18 |
| 4. | 24 | vs Kentucky09/16/17 |
| 5. | 22 | vs Texas A&M 10/01/16 |
| | 22 | vs Missouri11/05/16 |
| | 22 | vs Louisiana Tech09/23/17 |
| | 22 | vs Wofford11/18/17 |
| | Орро | nents Fewest Pass Attempts |
| 1. | 9 | vs Wofford11/18/17 |
| 2. | 17 | vs Georgia10/09/16 |
| 3. | 18 | vs Western Carolina11/19/16 |
| | 18 | vs Coastal Carolina09/09/18 |
| 5. | 19 | at Kentucky09/24/16 |
| | 19 | at Tennessee 10/14/17 |
| O | ppone | ents Fewest Passes Completed |
| 1. | 5 | vs Georgia10/09/16 |
| | 5 | vs Wofford11/18/17 |
| 3. | 7 | vs Western Carolina11/19/16 |
| 4. | 8 | at Vanderbilt09/01/16 |
| 5. | 11 | at Kentucky |
| | 11 | at Tennessee 10/14/17 |
| | | Most Passing Yards |
| 1. | 390 | vs USF (Birmingham)12/29/16 |
| 2. | 304 | vs Kentucky09/16/17 |
| 3. | 295 | vs Louisiana Tech09/23/17 |
| 4. | 294 | vs Coastal Carolina |
| 5. | 288 | vs Georgia10/09/16 |
| | Oppo | onents Fewest Passing Yards |
| 1. | 29 | vs Georgia10/09/16 |
| 2. | 72 | vs Wofford11/18/17 |
| 3. | 73 | at Vanderbilt09/01/16 |
| 4. | 112 | vs Coastal Carolina09/09/18 |
| 5. | 131 | vs Western Carolina11/19/16 |

MUSCHAMP BESTS AT CAROLINA

| | Μ | lost Yards Total Offens | se |
|----|---------|-------------------------|----------|
| 1. | 588 | vs Western Carolina | 11/19/16 |
| 2. | 557 | vs Coastal Carolina | 09/09/18 |
| 3. | 481 | vs. USF (Birmingham) | 12/29/16 |
| 4. | 469 | vs Florida | 11/11/17 |
| 5. | 438 | vs Louisiana Tech | 09/23/17 |
| 0 | ppone | nts Fewest Yards Total | Offense |
| 1. | 227 | vs Wofford | 11/18/17 |
| 2. | 238 | vs Coastal Carolina | 09/09/18 |
| 3. | 242 | at Vanderbilt | 09/01/16 |
| 4. | 253 | at Tennessee | |
| 5. | 277 | vs Michigan (Tampa) | 01/01/18 |
| E | Best Pi | unting Average (Min. 3 | Punts) |
| 1. | 52.7 | vs Clemson | 11/25/17 |
| 2. | 49.4 | vs Georgia | 10/09/16 |
| 3. | 49.1 | at Mississippi State | 09/10/16 |
| 4. | 48.0 | vs Vanderbilt | 10/28/17 |
| 5. | 46.7 | vs NC State (Charlotte) | 09/02/17 |
| | Μ | lost Time of Possessio | n |
| 1. | 37:36 | at Missouri | 09/09/17 |
| 2. | 36:10 | vs Missouri | 11/05/16 |
| 3. | 36:09 | vs Western Carolina | 11/19/16 |
| 4. | 35:54 | vs Tennessee | 10/29/16 |
| 5. | 35:41 | vs Florida | 11/11/17 |
| | Long | est Scoring Drive: By | Yards |
| 1. | 98 | vs Missouri | 11/05/16 |
| | 98 | vs Western Carolina | |
| 3. | 97 | vs Louisiana Tech | 09/23/17 |
| | 95 | at Tennessee | 10/14/17 |
| 5. | 90 | vs Georgia | 10/09/16 |
| | Long | est Scoring Drive: By | Time |
| 1. | 9:12 | at Tennessee | 10/14/17 |
| 2. | 7:10 | vs Wofford | 11/18/17 |
| 3. | 6:28 | at Tennessee | 10/14/17 |
| 4. | 6:06 | at Missouri | 09/09/17 |
| | 6:06 | at Louisiana Tech | 09/23/17 |
| | Long | jest Scoring Drive: By | Plays |
| 1. | 16 | vs Louisiana Tech | 09/23/17 |
| | 16 | at Tennessee | 10/14/17 |
| 3. | 14 | vs NC State (Charlotte) | |
| | 14 | vs Coastal Carolina | 09/09/18 |
| 5. | 13 | at Mississippi State | 09/10/16 |
| | 12 | | 11/0//17 |

13 at Georgia......11/04/17



ASSISTANT COACHES



SIDELINES

PRESS BOX



Bobby Bentley *Running Backs* Third Year



Coleman Hutzler Special Teams Coordinator/ Linebackers Third Year



Travaris Robinson Defensive Coordinator/ Defensive Backs Third Year



Lance Thompson Assistant Head Coach - Defense/ Defensive Line Third Year



Pat Washington *Tight Ends* Third Year



Eric Wolford Offensive Line Third Year



Kyle Krantz Nickels/ SAM Linebackers Third Year



Bryan McClendon Offensive Coordinator/ Wide Receivers Third Year





Dan Werner *Quarterbacks* First Year



2018 STATISTICS

| | SC | OPP | RUSHING | G Att (| Gain Loss | Net | Avg | TD Long | Avg/G |
|--|----------------------|----------------------|----------------------|---|-------------------------|--------------|--------------|-----------|--------------|
| SCORING | 49 | 15 | Rico Dowdle | | 105 0 | 105 | 7.0 | - | 105.0 |
| Points Per Game | 49.0 | 15.0 | Ty'Son Williams | 1 11 | 82 0 | 82 | 7.5 | 1 21 | 82.0 |
| Points Off Turnovers | 0 | 0 | Slade Carroll | 1 4 | 46 0 | 46 | 11.5 | 0 28 | |
| FIRST DOWNS | 32 | 20 | A.J. Turner | 1 2 | 24 0 | 24 | 12.0 | 0 17 | |
| Rushing | 16 | 10 | Deebo Samuel | $\begin{array}{ccc}1&1\\1&4\end{array}$ | $ 11 0 \\ 8 9 $ | 11 -1 | 11.0 -0.2 | 0 11 | |
| Passing | 15 | 5 | Jake Bentley TEAM | 1 4 1 | 8 9 0 4 | -1 -4 | -0.2 -4.0 | 0 5 | |
| Penalty | 1 | 5 | Total | | 276 13 | 263 | 6.9 | | 263.0 |
| RUSHING YARDAGE | 263 | 126 | Opponents | | 157 31 | 126 | 3.2 | | 126.0 |
| Yards gained rushing | 276 | 157 | | | | | | | |
| Yards lost rushing | 13 | 31 | | G Effic | Cmp-Att- | Int P | ct Yds | TD Lng | g Avg/G |
| Rushing Attempts | 38 | 39 | , , | 1 193.79 | | | | | - |
| Average Per Rush | 6.9 | 3.2 | Michael Scarnecchia | | | 50 | | | |
| Average Per Game | 263.0 | 126.0 | | 1 189.13 | | | | | |
| TDs Rushing PASSING YARDAGE | 2 294 | 0 112 | Opponents | 1 142.82 | 13-18-0 | 72. | .2 112 | 1 20 | 112.0 |
| | 25-35-0 | 13-18-0 | RECEIVING | G No. | Yds | Avg | TD | Long | Avg/G |
| Comp-Att-Int Average Per Pass | 23-33-0 8.4 | 6.2 | | 1 7 | 56 | 8.0 | 1 | 15 | 56.0 |
| Average Per Catch | 0.4 11.8 | 8.6 | | 1 4 | 61 | 15.2 | 0 | 20 | 61.0 |
| Average Per Catch Average Per Game | 294.0 | 112.0 | | 1 4 | 53 | 13.2 | 1 | 24 | 53.0 |
| TDs Passing | 294.0 5 | 112.0 | | 1 2 | 12 | 6.0 | 1 | 8 | 12.0 |
| TOTAL OFFENSE | 557 | 238 | J | 1 2 | 10 | 5.0 | 0 | 8 | 10.0 |
| Total Plays | 73 | 290 57 | Randrecous Davis | | 27 | 27.0 | 1 | 27 | 27.0 |
| Average Per Play | 7.6 | 4.2 | | 1 1 | 22 | 22.0 | 1 | 22 | 22.0 |
| Average Per Game | 557.0 | 238.0 | | 1 1 | 15 | 15.0 | 0 | 15 | 15.0 |
| KICK RETURNS: #-Yards | 5-107 | 0-0 | , | $ 1 1 \\ 1 1 $ | 14 13 | 14.0 13.0 | 0 0 | 14 13 | 14.0 13.0 |
| PUNT RETURNS: #-Yards | 1-3 | 0-0 | • | 1 1 | 13 | 13.0 | 0 | 15 | 13.0 |
| INT RETURNS: #-Yards | 0-0 | 0-0 | | 1 25 | 294 | 11.8 | 5 | 27 | 294.0 |
| KICK RETURN AVERAGE | 21.4 | 0.0 | | 1 13 | 112 | 8.6 | 1 | 20 | 112.0 |
| PUNT RETURN AVERAGE | 3.0 | 0.0 | | | | | | | |
| INT RETURN AVERAGE | 0.0 | 0.0 | PUNT RETURNS | No. | Yds | Avg | TD | Long | |
| FUMBLES-LOST | 2-0 | 1-1 | Bryan Edwards | 1 | 3 | 3.0 | 0 | 3 | |
| PENALTIES-Yards | 9-99 | 4-36 | Total | 1 | 3 | 3.0 | 0 | 3 | |
| Average Per Game | 99.0 | 36.0 | Opponents | 0 | 0 | 0.0 | 0 | 0 | |
| PUNTS-Yards | 1-46 | 4-160 | INTERCEPTION | S No. | Yds | Avg | TD | Long | |
| Average Per Punt | 46.0 | 40.0 | Total | 0 | 0 | 0.0 | 0 | Long 0 | |
| Net punt average | 46.0 | 34.2 | Opponents | Ő | ů 0 | 0.0 | Õ | ů 0 | |
| KICKOFFS-Yards | 8-520 | 5-282 | - 11 | | | | | | |
| Average Per Kick | 65.0 40.0 | 56.4 | | | | | | | |
| Net kick average TIME OF POSSESSION/Game | 40.0 30:02 | 35.0 20.58 | | | | | | | |
| 3RD-DOWN Conversions | 50:02 | 29:58 2/9 | | | | | | | |
| 3rd-Down Pct | 56% | 219 | | | | | | | |
| 4TH-DOWN Conversions | 2/3 | 0/0 | | | | | | | |
| 4th-Down Pct | 67% | 0% | | | | | | | |
| SACKS BY-Yards | 3-19 | 1-9 | | | | | | | |
| MISC YARDS | 0 | 0 | | | | | | | |
| TOUCHDOWNS SCORED | 7 | 1 | | | | | | | |
| FIELD GOALS-ATTEMPTS | 0-0 | 3-3 | | | | | | | |
| ON-SIDE KICKS | 0-0 | 0-0 | | | | | | | |
| RED-ZONE SCORES | (4-4) 100% | (3-3) 100% | | | | | | | |
| RED-ZONE TOUCHDOWNS | (4-4) 100% | (1-3) 33% | | | | | | | |
| PAT-ATTEMPTS | (7-7) 100% | (0-0) 0% | | | | | | | |
| ATTENDANCE | 75126 | 0 | | | | | | | |
| Games/Avg Per Game | 1/75126 | 0/0 | | | | | | | |
| SCORE BY QUARTERS 1st | 2nd 3rd 4th | Total | | | | | | | |
| South Carolina 14 | 14 14 7 | 49 | | | | | | | |
| Opponents 0 | 3 3 9 | 15 | | | | | | | |
| | | | | | | | | | |
| | | | | | | | | | |

2018 STATISTICS

| KICK RETURNS | | No. | Yds | Avg | r TI | ~ | Long | | |
|------------------|-----|-----|------|------|------|------|----------|-----|--------|
| A.J. Turner | | 3 | 62 | 20.7 | , | 0 | 27 | | |
| Deebo Samuel | | 2 | 45 | 20.7 | | 0 | 25 | | |
| Total | | 5 | 107 | 21.4 | | 0 | 2) 27 | | |
| _ | | - | 0 | 0.0 | - | 0 | | | |
| Opponents | | 0 | U | 0.0 | , | U | 0 | | |
| FUMBLE RETUR | RNS | No. | Yds | Avg | t TI | D | Long | | |
| Total | | 0 | 0 | 0.0 |) | 0 | ŏ | | |
| Opponents | | 0 | 0 | 0.0 |) | 0 | 0 | | |
| | | | | | | | | | |
| | | | | PA] | [s | | | | |
| SCORING 1 | D | FGs | Kick | Rush | Rcv | Pass | DXP | Saf | Points |
| Rico Dowdle | 2 | 0-0 | 0-0 | 0-0 | 0 | 0-0 | 0 | 0 | 12 |
| Parker White | 0 | 0-0 | 7-7 | 0-0 | 0 | 0-0 | 0 | 0 | 7 |
| Ty'Son Williams | 1 | 0-0 | 0-0 | 0-0 | 0 | 0-0 | 0 | 0 | 6 |
| Kiel Pollard | 1 | 0-0 | 0-0 | 0-0 | 0 | 0-0 | 0 | 0 | 6 |
| Randrecous Davis | 1 | 0-0 | 0-0 | 0-0 | 0 | 0-0 | 0 | 0 | 6 |
| Deebo Samuel | 1 | 0-0 | 0-0 | 0-0 | 0 | 0-0 | 0 | 0 | 6 |
| Bryan Edwards | 1 | 0-0 | 0-0 | 0-0 | 0 | 0-0 | 0 | 0 | 6 |
| Total | 7 | 0-0 | 7-7 | 0-0 | 0 | 0-0 | 0 | 0 | 49 |
| Opponents | 1 | 3-3 | 0-0 | 0-1 | 0 | 0-0 | 0 | 0 | 15 |

FIELD GOALS M-A Pct 01-19 20-29 30-39 40-49 50+ Lg Blk

| FG SEQUENCE | South Carolina | Opponents |
|----------------------------|------------------------|----------------|
| Coastal Carolina | - | (39),(45),(27) |
| Numbers in (parentheses) i | ndicate field goal was | made. |

| PUNTING | No. | Yds | Avg L | ong | ТВ | FC | C I20 | 50+ | Blkd |
|-----------------|-----|-----|-------|-----|----|----|-------|------|------|
| Joseph Charlton | 1 | 46 | 46.0 | 46 | 0 | | 1 0 | 0 | 0 |
| Total | 1 | 46 | 46.0 | 46 | 0 | 1 | L 0 | 0 | 0 |
| Opponents | 4 | 160 | 40.0 | 44 | 1 | 2 | 20 | 0 | 0 |
| | | | | | | | | | |
| KICKOFFS | No. | Yds | Avg | T | B | OB | Retn | Net | YdLn |
| Parker White | 5 | 325 | 65.0 | | 5 | 0 | | | |
| Will Tommie | 3 | 195 | 65.0 | | 3 | 0 | | | |
| Total | 8 | 520 | 65.0 | | 8 | 0 | 0 | 40.0 | 25 |
| Opponents | 5 | 282 | 56.4 | | 0 | 0 | 107 | 35.0 | 30 |

| TOTAL OFFENSE | G | Plays | J | Rush | Pass | Т | otal | Avg/G |
|------------------|---|-------|-----|------|------|----|------|-------|
| Jake Bentley | 1 | 33 | | -1 | 250 | | 249 | 249.0 |
| Rico Dowdle | 1 | 15 | | 105 | 0 | | 105 | 105.0 |
| Ty'Son Williams | 1 | 11 | | 82 | 0 | | 82 | 82.0 |
| Slade Carroll | 1 | 4 | | 46 | 0 | | 46 | 46.0 |
| M. Scarnecchia | 1 | 6 | | 0 | 44 | | 44 | 44.0 |
| A.J. Turner | 1 | 2 | | 24 | 0 | | 24 | 24.0 |
| Deebo Samuel | 1 | 1 | | 11 | 0 | | 11 | 11.0 |
| TEAM | 1 | 1 | | -4 | 0 | | -4 | -4.0 |
| Total | 1 | 73 | | 263 | 294 | | 557 | 557.0 |
| Opponents | 1 | 57 | | 126 | 112 | 2 | 238 | 238.0 |
| | | | | | | | | |
| ALL PURPOSE | G | Rush | Rec | | KOR | IR | Tot | Avg/G |
| Rico Dowdle | 1 | 105 | 22 | 0 | 0 | 0 | 127 | 127.0 |
| Deebo Samuel | 1 | 11 | 56 | 0 | 45 | 0 | 112 | 112.0 |
| Ty'Son Williams | 1 | 82 | 15 | 0 | 0 | 0 | 97 | 97.0 |
| A.J. Turner | 1 | 24 | 0 | 0 | 62 | 0 | 86 | 86.0 |
| Shi Smith | 1 | 0 | 61 | 0 | 0 | 0 | 61 | 61.0 |
| Bryan Edwards | 1 | 0 | 53 | 3 | 0 | 0 | 56 | 56.0 |
| Slade Carroll | 1 | 46 | 0 | 0 | 0 | 0 | 46 | 46.0 |
| Randrecous Davis | 1 | 0 | 27 | 0 | 0 | 0 | 27 | 27.0 |
| K.C. Crosby | 1 | 0 | 14 | 0 | 0 | 0 | 14 | 14.0 |
| Bailey Hart | 1 | 0 | 13 | 0 | 0 | 0 | 13 | 13.0 |
| Kiel Pollard | 1 | 0 | 12 | 0 | 0 | 0 | 12 | 12.0 |
| OrTre Smith | 1 | 0 | 11 | 0 | 0 | 0 | 11 | 11.0 |
| Josh Vann | 1 | 0 | 10 | 0 | 0 | 0 | 10 | 10.0 |
| Jake Bentley | 1 | -1 | 0 | 0 | 0 | 0 | -1 | -1.0 |
| TEAM | 1 | -4 | 0 | 0 | 0 | 0 | -4 | -4.0 |
| Total | 1 | 263 | 294 | 3 | 107 | 0 | 667 | 667.0 |
| Opponents | 1 | 126 | 112 | 0 | 0 | 0 | 238 | 238.0 |

22

U.S.

2018 DEFENSIVE STATS

| | | | | -Tackles | | | -Sacks- | Pass Def | | | Fumbles Blkd | | | ł |
|----|-----------------------|----|------|----------|-------|---------|----------|----------|------|-----|---------------|----|------|-----|
| No | . PLAYER | GP | Solo | Ast | Total | TFL/Yds | No-Yards | Int-Yds | BrUp | QBH | Rcv-Yds | FF | Kick | Saf |
| 6 | T.J. Brunson | 1 | 6 | | 6 | | | | | | | | | |
| 4 | Bryson Allen-Williams | 1 | 4 | 1 | 5 | 3.0-10 | 1.0-7 | | | 1 | | | | |
| 3 | Javon Kinlaw | 1 | 4 | 1 | 5 | 1.5-3 | 0.5-2 | | | | | | | |
| 8 | D.J. Wonnum | 1 | 2 | 1 | 3 | 1.0-3 | | | | | | | | |
| 1 | Nick Harvey | 1 | 3 | | 3 | | | | | | | | | |
| 7 | Jaycee Horn | 1 | 2 | 1 | 3 | 1.0-7 | 1.0-7 | | | | | | | |
| 21 | Jamyest Williams | 1 | 2 | 1 | 3 | | | • | • | | | | | |
| 42 | Rosendo Louis Jr. | 1 | 1 | 1 | 2 | | | | | | 1-0 | | | |
| 9 | Keisean Nixon | 1 | 2 | | 2 | | | | | | | | | |
| 10 | R.J. Roderick | 1 | 1 | 1 | 2 | | | | | | | | | |
| 52 | Kingsley Enagbare | 1 | 1 | 1 | 2 | | | • | | | | | | |
| 95 | Kobe Smith | 1 | 1 | | 1 | | | • | • | | | | | |
| 15 | Aaron Sterling | 1 | 1 | | 1 | | | • | • | | | | | |
| 90 | Rick Sandidge | 1 | 1 | | 1 | | | • | • | | | | | |
| 53 | Ernest Jones | 1 | | 1 | 1 | | | | | | | | | |
| 5 | Keir Thomas | 1 | 1 | | 1 | | | | | | | • | | |
| 29 | J.T. Ibe | 1 | 1 | | 1 | | | | | | | | | |
| 35 | Daniel Fennell | 1 | | 1 | 1 | | | | | | | | | |
| 94 | M.J. Webb | 1 | 1 | | 1 | | | | | | | | | |
| 22 | Steven Montac | 1 | | 1 | 1 | 0.5-3 | 0.5-3 | • | | • | • | • | • | |
| 19 | Brad Johnson | 1 | | 1 | 1 | | | | | | | | | |
| 16 | Rashad Fenton | 1 | 1 | • | 1 | | | • | | | | | | |
| 91 | Shameik Blackshear | 1 | 1 | • | 1 | 1.0-1 | | • | | | | | | |
| 30 | Damani Staley | 1 | | 1 | 1 | | | • | | | | | | |
| 44 | Sherrod Greene | 1 | 1 | • | 1 | • | | • | • | | | • | | |
| 11 | Eldridge Thompson | 1 | 1 | | 1 | | | • | • | | | | | |
| 23 | Korey Banks | 1 | 1 | • | 1 | | | | • | | | | • | |
| 96 | Josh Belk | 1 | | 1 | 1 | • | • | • | • | | • | • | • | • |
| | Total | 1 | 39 | 14 | 53 | 8-27 | 3-19 | • | • | 1 | 1-0 | • | • | • |
| | Opponents | 1 | 55 | 12 | 67 | 1.0-9 | 1-9 | • | 4 | | | 1 | • | • |

| 2018 DEFE | NSIVE | STA | TS | _ | | | | | | | | |
|-----------------------|-------|-----|-----|-----|-----|----|----|-----|----------|------|----------|----|
| TOTAL TACKLES | UA-A | ТОТ | CCU | UGA | MAR | VU | UK | MIZ | A&M TENN | MISS | FLA CHAT | CU |
| T.J. Brunson | 6-0 | 6 | 6-0 | | | | | | | | | |
| Bryson Allen-Williams | 4-1 | 5 | 4-1 | | | | | | | | | |
| Javon Kinlaw | 4-1 | 5 | 4-1 | | | | | | | | | |
| Nick Harvey | 3-0 | 3 | 3-0 | | | | | | | | | |
| Jamyest Williams | 2-1 | 3 | 2-1 | | | | | | | | | |
| Jaycee Horn | 2-1 | 3 | 2-1 | | | | | | | | | |
| D.J. Wonnum | 2-1 | 3 | 2-1 | | | | | | | | | |
| Keisean Nixon | 2-0 | 2 | 2-0 | | | | | | | | | |
| R.J. Roderick | 1-1 | 2 | 1-1 | | | | | | | | | |
| Kingsley Enagbare | 1-1 | 2 | 1-1 | | | | | | | | | |
| Rosendo Louis Jr. | 1-1 | 2 | 1-1 | | | | | | | | | |
| J.T. Ibe | 1-0 | 1 | 1-0 | | | | | | | | | |
| Eldridge Thompson | 1-0 | 1 | 1-0 | | | | | | | | | |
| Sherrod Greene | 1-0 | 1 | 1-0 | | | | | | | | | |
| Kobe Smith | 1-0 | 1 | 1-0 | | | | | | | | | |
| Aaron Sterling | 1-0 | 1 | 1-0 | | | | | | | | | |
| Rick Sandidge | 1-0 | 1 | 1-0 | | | | | | | | | |
| Korey Banks | 1-0 | 1 | 1-0 | | | | | | | | | |
| Rashad Fenton | 1-0 | 1 | 1-0 | | | | | | | | | |
| Keir Thomas | 1-0 | 1 | 1-0 | | | | | | | | | |
| Josh Belk | 0-1 | 1 | 0-1 | | | | | | | | | |
| Ernest Jones | 0-1 | 1 | 0-1 | | | | | | | | | |
| Daniel Fennell | 0-1 | 1 | 0-1 | | | | | | | | | |
| Damani Staley | 0-1 | 1 | 0-1 | | | | | | | | | |
| Steven Montac | 0-1 | 1 | 0-1 | | | | | | | | | |
| Brad Johnson | 0-1 | 1 | 0-1 | | | | | | | | | |
| M.J. Webb | 1-0 | 1 | 1-0 | | | | | | | | | |
| Shameik Blackshear | 1-0 | 1 | 1-0 | | | | | | | | | |

| | | | | | | | | | | JJIA | | | |
|-------------|----|-------|-----------|---------------|---------------|--------|-----|-----------|--------|------|--------|-----|---------|
| _ | _ | 1st | Rushing | Passing | Total Offense | Punts | | Penalties | | | | 3rd | Time of |
| Team | | Downs | No-Yds-TD | C-A-I-Yds-TD | Play-Yds-TD | No-Avg | | No-Yds | No-Yds | | No-Yds | Dns | Poss |
| Coastal | 15 | 20 | 39-126-0 | 13-18-0-112-1 | 57-238-1 | 4-34.2 | 1-1 | 4-36 | 0-0 | 0-0 | 0-0 | 2-9 | 29:58 |
| SC | 49 | 32 | 38-263-2 | 25-35-0-294-5 | 73-557-7 | 1-46.0 | 2-0 | 9-99 | 5-107 | 1-3 | 0-0 | 5-9 | 30:02 |
| Georgia | | | | | | | | | | | | | |
| S. Carolina | | | | | | | | | | | | | |
| Marshall | | | | | | | | | | | | | |
| S. Carolina | | | | | | | | | | | | | |
| S. Carolina | | | | | | | | | | | | | |
| Vanderbilt | | | | | | | | | | | | | |
| S. Carolina | | | | | | | | | | | | | |
| Kentucky | | | | | | | | | | | | | |
| Missouri | | | | | | | | | | | | | |
| S. Carolina | | | | | | | | | | | | | |
| Texas A&M | | | | | | | | | | | | | |
| S. Carolina | | | | | | | | | | | | | |
| Tennessee | | | | | | | | | | | | | |
| S. Carolina | | | | | | | | | | | | | |
| S. Carolina | | | | | | | | | | | | | |
| Ole Miss | | | | | | | | | | | | | |
| S. Carolina | | | | | | | | | | | | | |
| Florida | | | | | | | | | | | | | |
| Chattanooga | | | | | | | | | | | | | |
| S. Carolina | | | | | | | | | | | | | |
| S. Carolina | | | | | | | | | | | | | |
| Clemson | | | | | | | | | | | | | |

2018 South Carolina Game-by-Game Starters

South Carolina Offense

| POS. | CCU | GEORGIA | MARSH | VANDY | KENT | MIZZOU | TAMU | TENN | MISS | FLORIDA | CHAT | CLEMSON |
|---|---|---------|-------|-------|------|---------|---------|----------|------|---------|------|---------|
| WR | Samuel | | | | | | | | | | | |
| WR | Edwards | | | | | | | | | | | |
| WR | S. Smith | | | | | | | | | | | |
| TE | Crosby | | | | | | | | | | | |
| LT | Daley | | | | | | | | | | | |
| LG | Bailey | | | | | | | | | | | |
| OC | Stanley | | | | | | | | | | | |
| RG | Hutcherso | n | | | | | | | | | | |
| RT | Camper | | | | | | | | | | | |
| QB | Bentley | | | | | | | | | | | |
| ТВ | Dowdle | | | | | | | | | | | |
| | | | | | c | 10 | 1. F | ` | | | | |
| | | | | | 30 | uth Car | olina L | verense | | | | |
| | | | | | | | | | | | | |
| | | GEORGIA | MARSH | VANDY | KENT | MIZZOU | TAMU | TENN | MISS | FLORIDA | CHAT | CLEMSON |
| DE | Allen-Willia | | MARSH | VANDY | KENT | MIZZOU | TAMU | TENN | MISS | FLORIDA | CHAT | CLEMSON |
| DT | Allen-Willia J. Kinlaw | | MARSH | VANDY | KENT | MIZZOU | TAMU | TENN | MISS | FLORIDA | CHAT | CLEMSON |
| DE DT DT | Allen-Willia J. Kinlaw Thomas | ms | MARSH | VANDY | KENT | MIZZOU | TAMU | TENN | MISS | FLORIDA | CHAT | CLEMSON |
| DE DT DT DE | Allen-Willia J. Kinlaw | ms | MARSH | VANDY | KENT | MIZZOU | TAMU | TENN | MISS | FLORIDA | CHAT | CLEMSON |
| DE DT DT DE LB | Allen-Willia J. Kinlaw Thomas DJ Wonnu - | ms | MARSH | VANDY | KENT | MIZZOU | TAMU | TENN | MISS | FLORIDA | CHAT | CLEMSON |
| DE DT DT DE LB LB | Allen-Willia J. Kinlaw Thomas DJ Wonnu - Brunson | ms | MARSH | VANDY | KENT | MIZZOU | TAMU | TENN | MISS | FLORIDA | CHAT | CLEMSON |
| DE DT DT DE LB LB LB | Allen-Willia J. Kinlaw Thomas DJ Wonnu - Brunson Greene | ms | MARSH | VANDY | KENT | MIZZOU | TAMU | TENN | MISS | FLORIDA | CHAT | CLEMSON |
| DE DT DT DE LB LB LB CB | Allen-Willia J. Kinlaw Thomas DJ Wonnu - Brunson Greene Nixon | ms | MARSH | VANDY | KENT | MIZZOU | TAMU | TENN | MISS | FLORIDA | CHAT | CLEMSON |
| DE DT DT DE LB LB LB CB S | Allen-Willia J. Kinlaw Thomas DJ Wonnu - Brunson Greene Nixon Montac | ms | MARSH | VANDY | KENT | MIZZOU | TAMU | TENN | MISS | FLORIDA | CHAT | CLEMSON |
| DE DT DE LB LB LB CB S S | Allen-Willia J. Kinlaw Thomas DJ Wonnu - Brunson Greene Nixon Montac Ibe | ms | MARSH | VANDY | KENT | MIZZOU | TAMU | TENN | MISS | FLORIDA | CHAT | CLEMSON |
| DE DT DT DE LB LB LB CB S | Allen-Willia J. Kinlaw Thomas DJ Wonnu - Brunson Greene Nixon Montac Ibe Fenton | ms | MARSH | VANDY | KENT | MIZZOU | TAMU | TENN | MISS | FLORIDA | CHAT | CLEMSON |

2018 STATS/STARTERS

U.

Individual Rushing (Att-Yds/TD)

| PLAYER | TOT | CCU | UGA | MARSH VANDY | UK | MIZZOU | TAMU | TENN | OLEMISS FLORIDA CHATT CLEMSON |
|-----------------|----------|----------|-----|-------------|----|--------|------|------|-------------------------------|
| Rico Dowdle | 15-105/1 | 15-105/1 | | | | | | | |
| Ty'Son Williams | 11-82/1 | 11-82/1 | | | | | | | |
| Slade Carroll | 4-46/0 | 4-46/0 | | | | | | | |
| A.J. Turner | 2-24/0 | 2-24/0 | | | | | | | |
| Deebo Samuel | 1-11/0 | 1-11/0 | | | | | | | |
| Jake Bentley | 41/0 | 41/0 | | | | | | | |
| TEAM | 14/0 | 14/0 | | | | | | | |
| | | | | | | | | | |

Individual Passing (Cmp-Att-Int-Yds-TD)

| | BENTLEY | SCARNECCHIA | | | |
|-------------|-----------------------------------|-------------|--|--|--|
| Coastal | 22-29-0-250-4 | 3-6-0-44-1 | | | |
| Georgia | | | | | |
| Marshall | | | | | |
| Vanderbilt | | | | | |
| Kentucky | | | | | |
| Missouri | | | | | |
| Texas A&M | | | | | |
| Tennessee | | | | | |
| Ole Miss | | | | | |
| Florida | | | | | |
| Chattanooga | | | | | |
| Clemson | | | | | |
| | | | | | |
| | Individual Receiving (Rec-Yds/TD) | | | | |

| PLAYER | тот | CCU | UGA | MARSH VANDY | UK | MIZZOU TAMU | TENN OLEMISS FLORIDA CHATT CLEMSON |
|-----------------|-----------|--------|-----|-------------|----|-------------|------------------------------------|
| Shi Smith | 4-61/0 | 4-61/0 | UUA | | UK | MILLOU IAMO | TENIX OLEMISSTEORIDA CHATT CLEMSON |
| Deebo Samuel | 7-56/1 | 7-56/1 | | | | | |
| Bryan Edwards | 4-53/1 | 4-53/1 | | | | | |
| Randrecous Davi | is 1-27/1 | 1-27/1 | | | | | |
| Rico Dowdle | 1-22/1 | 1-22/1 | | | | | |
| Ty'Son Williams | 1-15/0 | 1-15/0 | | | | | |
| K.C. Crosby | 1-14/0 | 1-14/0 | | | | | |
| Bailey Hart | 1-13/0 | 1-13/0 | | | | | |
| Kiel Pollard | 2-12/1 | 2-12/1 | | | | | |
| OrTre Smith | 1-11/0 | 1-11/0 | | | | | |
| Josh Vann | 2-10/0 | 2-10/0 | | | | | |

| Game-by-Game Leaders | | | | | | | |
|---|-----------------------------------|----------------------------------|----------------------------------|-------------------------------------|---------------------------------|--|--|
| Opponent Coastal Georgia Marshall | Rushing Dowdle 15-105/1 | Passing Bentley 22-29-0-250-4 | Receiving (No.) Samuel 7-56-1 | Receiving (Yds.) S. Smith 4-61-0 | Tackles Brunson 6-0-6 | | |
| Vanderbilt | | | | | | | |
| Kentucky Missouri | | | | | | | |
| Texas A&M | | | | | | | |
| Tennessee Ole Miss | | | | | | | |
| Florida | | | | | | | |
| Chattanooga | | | | | | | |
| Clemson | | | | | | | |

LE

2017 SCORING DRIVES

South Carolina

| Coastal Carolina | Qtr | Plays | Yards | ТОР | Result |
|-------------------------------------|-----|-------|-------|------|--------|
| Dowdle 5-yard run | 1 | 8 | 80 | 2:58 | TD |
| Pollard 8-yard pass from Bentley | 1 | 10 | 69 | 4:38 | TD |
| Edwards 24-yard pass from Bentley | 2 | 14 | 72 | 5:58 | TD |
| Dowdle 22-yard pass from Bentley | 2 | 5 | 76 | 0:45 | TD |
| T. Williams 9-yard run | 3 | 7 | 64 | 3:00 | TD |
| Samuel 8-yard pass from Bentley | 3 | 11 | 77 | 3:47 | TD |
| Davis 27-yard pass from Scarnecchia | 4 | 7 | 89 | 3:04 | TD |

Opponents

| Coastal Carolina | Qtr | Plays | Yards | ТОР | Result |
|------------------------------------|-----|-------|-------|------|--------|
| Biscardi 39-yard field goal | 2 | 15 | 53 | 8:01 | FG |
| Biscardi 45-yard field goal | 3 | 9 | 47 | 4:57 | FG |
| Heiligh 8-yard pass from Carpenter | 4 | 7 | 68 | 3:43 | TD |
| Biscardi 27-yard field goal | 4 | 10 | 66 | 3:51 | FG |

2018 EXPLOSIVE PLAYS

Running Plays (15+ Yards)

| No. | Yds | Rusher | Opponent | Qtr | Play Result | Drive Result |
|-----|-----|-------------|----------|-----|-------------|--------------|
| 1. | 29 | Dowdle | Coastal | 1 | First Down | TD |
| 2. | 17 | Turner | Coastal | 1 | First Down | TD |
| 3. | 21 | T. Williams | Coastal | 4 | First Down | TD |
| 4. | 17 | T. Williams | Coastal | 4 | First Down | TD |
| 5. | 28 | Carroll | Coastal | 4 | First Down | Final |

Passing Plays (20+ Yards)

| No. | Yds | Connection | Opponent | Qtr | Play Result | Drive Result |
|-----|-----|-------------------|----------|-----|-------------|--------------|
| 1. | 24 | Bentley-Edwards | Coastal | 2 | TD | TD |
| 2. | 22 | Bentley-Dowdle | Coastal | 2 | TD | TD |
| 3. | 20 | Bentley-S. Smith | Coastal | 3 | First Down | TD |
| 4. | 27 | Scarnecchia-Davis | Coastal | 4 | TD | TD |

Kick Returns (30+ yards)

Yds Returner

Opponent Qtr Drive Result

Punt Returns (20+ yards)

Opponent

Yds Returner

Qtr Drive Result

INT/Fumble Returns (20+ yards)

Opponent

Yds Returner

Qtr Play Drive Result

Qtr

Special Teams/Defensive Scores

Opponent

Yds Player

Play



Carolina Team Game Highs

| 38 | vs Coastal Carolina (Sep 01, 2018) |
|-----|---|
| 263 | vs Coastal Carolina (Sep 01, 2018) |
| 6.9 | vs Coastal Carolina (Sep 01, 2018) |
| 2 | vs Coastal Carolina (Sep 01, 2018) |
| 35 | vs Coastal Carolina (Sep 01, 2018) |
| 25 | vs Coastal Carolina (Sep 01, 2018) |
| 294 | vs Coastal Carolina (Sep 01, 2018) |
| 8.4 | vs Coastal Carolina (Sep 01, 2018) |
| 5 | vs Coastal Carolina (Sep 01, 2018) |
| 73 | vs Coastal Carolina (Sep 01, 2018) |
| 557 | vs Coastal Carolina (Sep 01, 2018) |
| 7.6 | vs Coastal Carolina (Sep 01, 2018) |
| 49 | vs Coastal Carolina (Sep 01, 2018) |
| 3 | vs Coastal Carolina (Sep 01, 2018) |
| 32 | vs Coastal Carolina (Sep 01, 2018) |
| 9 | vs Coastal Carolina (Sep 01, 2018) |
| - | vs Coastal Carolina (Sep 01, 2018) |
| | vs Coastal Carolina (Sep 01, 2018) |
| - | vs Coastal Carolina (Sep 01, 2018) |
| | vs Coastal Carolina (Sep 01, 2018) |
| | vs Coastal Carolina (Sep 01, 2018) vs Coastal Carolina (Sep 01, 2018) |
| 5 | vs Coastai Caronna (Sep 01, 2018) |
| | 263 6.9 2 35 25 294 8.4 5 73 557 7.6 49 3 |

Carolina Individual Game Highs

| • | | |
|-------------------|--------|--|
| Rushes | 15 | Rico Dowdle vs Coastal Carolina (Sep 01, 2018) |
| Yards Rushing | 105 | Rico Dowdle vs Coastal Carolina (Sep 01, 2018) |
| TD Rushes | 1 | Ty'Son Williams vs Coastal Carolina (Sep 01, 2018) |
| | | Rico Dowdle vs Coastal Carolina (Sep 01, 2018) |
| Long Rush | 29 | Rico Dowdle vs Coastal Carolina (Sep 01, 2018) |
| Pass attempts | 29 | Jake Bentley vs Coastal Carolina (Sep 01, 2018) |
| Pass completions | 22 | Jake Bentley vs Coastal Carolina (Sep 01, 2018) |
| Yards Passing | 250 | Jake Bentley vs Coastal Carolina (Sep 01, 2018) |
| TD Passes | 4 | Jake Bentley vs Coastal Carolina (Sep 01, 2018) |
| Long Pass | 27 | Michael Scarnecchia vs Coastal Carolina (Sep 01, 2018) |
| Receptions | 7 | Deebo Samuel vs Coastal Carolina (Sep 01, 2018) |
| Yards Receiving | 61 | Shi Smith vs Coastal Carolina (Sep 01, 2018) |
| TD Receptions | 1 | Rico Dowdle vs Coastal Carolina (Sep 01, 2018) |
| | | Randrecous Davis vs Coastal Carolina (Sep 01, 2018) |
| | | Kiel Pollard vs Coastal Carolina (Sep 01, 2018) |
| | | Bryan Edwards vs Coastal Carolina (Sep 01, 2018) |
| | | Deebo Samuel vs Coastal Carolina (Sep 01, 2018) |
| Long Reception | 27 | Randrecous Davis vs Coastal Carolina (Sep 01, 2018) |
| Punts | 1 | Joseph Charlton vs Coastal Carolina (Sep 01, 2018) |
| Punting Avg | 46.0 | Joseph Charlton vs Coastal Carolina (Sep 01, 2018) |
| Long Punt | 46 | Joseph Charlton vs Coastal Carolina (Sep 01, 2018) |
| Long Punt Return | 3 | Bryan Edwards vs Coastal Carolina (Sep 01, 2018) |
| Long Kickoff Retu | ırn 27 | A.J. Turner vs Coastal Carolina (Sep 01, 2018) |
| Tackles | 6 | T.J. Brunson vs Coastal Carolina (Sep 01, 2018) |
| Sacks | 1.0 | Bryson Allen-Williams vs Coastal Carolina (Sep 01, 2018) |
| | | Jaycee Horn vs Coastal Carolina (Sep 01, 2018) |
| Tackles For Loss | 3.0 | Bryson Allen-Williams vs Coastal Carolina (Sep 01, 2018) |

Opponent Team Game Highs

| Rushes | 12 | Marcus Outlow vs Coastal Carolina (Sep 01, 2018) |
|------------------|------|---|
| Yards Rushing | 59 | Marcus Outlow vs Coastal Carolina (Sep 01, 2018) |
| Long Rush | 20 | Marcus Outlow vs Coastal Carolina (Sep 01, 2018) |
| Pass attempts | 13 | Kilton Anderson vs Coastal Carolina (Šep 01, 2018) |
| Pass completions | 11 | Kilton Anderson vs Coastal Carolina (Sep 01, 2018) |
| Yards Passing | 91 | Kilton Anderson vs Coastal Carolina (Sep 01, 2018) |
| TD Passes | 1 | Bryce Carpenter vs Coastal Carolina (Sep 01, 2018) |
| Long Pass | 20 | Kilton Anderson vs Coastal Carolina (Sep 01, 2018) |
| Receptions | 6 | Malcolm Williams vs Coastal Carolina (Sep 01, 2018) |
| Yards Receiving | 49 | Malcolm Williams vs Coastal Carolina (Sep 01, 2018) |
| TD Receptions | 1 | Jaivon Heiligh vs Coastal Carolina (Sep 01, 2018) |
| Long Reception | 20 | Malcolm Williams vs Coastal Carolina (Sep 01, 2018) |
| Field Goals | 3 | Massimo Biscardi vs Coastal Carolina (Sep 01, 2018) |
| Long Field Goal | 45 | Massimo Biscardi vs Coastal Carolina (Sep 01, 2018) |
| Punts | 4 | Charles Ouverson vs Coastal Carolina (Sep 01, 2018) |
| Punting Avg | 40.0 | Charles Ouverson vs Coastal Carolina (Sep 01, 2018) |
| Long Punt | 44 | Charles Ouverson vs Coastal Carolina (Sep 01, 2018) |
| Tackles | 8 | Silas Kelly vs Coastal Carolina (Sep 01, 2018) |
| Sacks | 1.0 | Silas Kelly vs Coastal Carolina (Sep 01, 2018) |
| Tackles For Loss | 1.0 | Silas Kelly vs Coastal Carolina (Sep 01, 2018) |
| | | |

Opponent Individual Game Highs

| Rushes | 39 | vs Coastal Carolina (Sep 01, 2018) |
|------------------|------|------------------------------------|
| Yards Rushing | 126 | vs Coastal Carolina (Sep 01, 2018) |
| Yards Per Rush | 3.2 | vs Coastal Carolina (Sep 01, 2018) |
| Pass attempts | 18 | vs Coastal Carolina (Sep 01, 2018) |
| Pass completions | 13 | vs Coastal Carolina (Sep 01, 2018) |
| Yards Passing | 112 | vs Coastal Carolina (Sep 01, 2018) |
| Yards Per Pass | 6.2 | vs Coastal Carolina (Sep 01, 2018) |
| TD Passes | 1 | vs Coastal Carolina (Sep 01, 2018) |
| Total Plays | 57 | vs Coastal Carolina (Sep 01, 2018) |
| Total Offense | 238 | vs Coastal Carolina (Sep 01, 2018) |
| Yards Per Play | 4.2 | vs Coastal Carolina (Sep 01, 2018) |
| Points | 15 | vs Coastal Carolina (Sep 01, 2018) |
| Sacks By | 1 | vs Coastal Carolina (Sep 01, 2018) |
| First Downs | 20 | vs Coastal Carolina (Sep 01, 2018) |
| Penalties | 4 | vs Coastal Carolina (Sep 01, 2018) |
| Penalty Yards | 36 | vs Coastal Carolina (Sep 01, 2018) |
| Turnovers | 1 | vs Coastal Carolina (Sep 01, 2018) |
| Punts | 4 | vs Coastal Carolina (Sep 01, 2018) |
| Punting Avg | 40.0 | vs Coastal Carolina (Sep 01, 2018) |
| Long Punt | 44 | vs Coastal Carolina (Sep 01, 2018) |
| | | |

U.C.

THE LAST TIME IT HAPPENED

The Last Time South Carolina..

SHUT OUT AN OPPONENT: 34-0, vs NC State (8/28/08)

WAS SHUT OUT: 18-0, vs. Georgia (9/9/06)

SCORED ON A SAFETY: vs UCF (9/26/15)

ALLOWED A SAFETY: at Mississippi State (10/15/11)

FORCED 4+ TURNOVERS: 5, vs. Michigan (1/1/18)

FORCED 5+ TURNOVERS: 5, vs. Michigan (1/1/18)

FORCED 6+ TURNOVERS: 6, vs. Clemson (11/30/13)

RETURNED A KICKOFF FOR A TD: Deebo Samuel, 97 yards vs. Missouri (9/9/17)

ALLOWED KICK RET. FOR A TD: Detrez Newsome, 93 yards vs. Western Carolina (11/19/16)

ALLOWED 2 KICK RET. FOR TDs: Darrius Sims at Vanderbilt, 91 and 100 yards (9/20/14)

RETURNED A PUNT FOR A TD: Ace Sanders, 63 yards vs. Michigan (1/1/13)

ALLOWED A PUNT RET. FOR A TD: Lito Sheppard, Florida, 57 yards $(11/11/\hat{00})$

RETURNED AN INT FOR A TD: Keisean Nixon, Arkansas, 45 yards (10/7/17)

ALLOWED AN INT FOR A TD: Tajee Fullwood, 47 yards, USF (12/29/16)

RETURNED A FUMBLE FOR A TD: T.J. Brunson, 73 yards, Arkansas (10/7/17)

ALLOWED FUMBLE RET. FOR A TD: Jason LeDoux, LSU, 15 yards (10/18/03)

HAD A DEFENSIVE PLAYER SCORE TWO TOUCHDOWNS IN A GAME: Melvin Ingram at Georgia, 68-yard fake punt & 5-yard fumble recovery (9/10/11)

SCORED THREE DEFENSIVE TOUCHDOWNS IN A GAME: vs. Arkansas (10/7/17)

HAD A PLAYER RUSH, PASS AND **RECEIVE A TD IN A GAME:** Pharoh Cooper, vs. Tennessee (11/1/14)

RAN A FAKE PUNT FOR A TD: Melvin Ingram, 68 yards at Georgia (9/10/11)

HAD A PLAYER PASS FOR 300+ YDS: 304, Jake Bentley, vs Kentucky (9/16/17)

HAD A PLAYER PASS FOR 350+ YDS: 390, Jake Bentley, vs USF (12/29/16)

402, Dylan Thompson, at Auburn (10/25/14)

HAD A PLAYER PASS FOR 450+ YDS: 473, Steve Taneyhill vs. Mississippi State (10/14/95)

HAD A PLAYER COMP. 30+ PASSES: 32, Jake Bentley vs USF (12/29/16)

HAD A PLAYER ATT. 40+ PASSES: 43, Jake Bentley vs USF (12/29/16)

HAD A PLAYER ATT. 50+ PASSES: 50, Dylan Thompson, at Auburn (10/25/14)

HAD A PLAYER RUSH FOR 150+ YDS 226, Rico Dowdle vs. Western Carolina (11/19/16)

HAD A PLAYER RUSH FOR 200+ YDS: 226, Rico Dowdle vs. Western Carolina (11/19/16)

HAD A PLAYER RUSH FOR 250+ YDS 278, Brandon Bennett vs. East Tennessee State (10/5/91)

HAD TWO PLAYERS RUSH FOR 100+ YARDS: Mike Davis (111) and David Williams (110) vs. Furman (10/18/14)

HAD A PLAYER WITH 150+ YARDS **RECEIVING:** 190, Deebo Samuel, vs USF (12/29/16)

HAD A PLAYER WITH 200+ YARDS **RECEIVING:** 233, Pharoh Cooper, vs. Tennessee

HAD TWO PLAYERS WITH 100 YARDS RECEIVING: Pharoh Cooper (191) and Jerell Adams

(11/1/14)

(105), vs Citadel (11/21/15) HAD TWO PLAYERS WITH 10+ **RECEPTIONS:**

Bruce Ellington (10) and Mike Davis (10), at Missouri (10/26/13)

HAD A PLAYER WITH 500+ YARDS TOTAL OFFENSE: 512, Steve Taneyhill vs. Mississippi State (10/14/95)

HAD A PLAYER RUSH AND PASS FOR 100 YARDS EACH: Lorenzo Nuñez, vs. UCF, 123 rush, 184 pass (09/26/15)

HAD A PLAYER SCORE 4+ TDs: 5, Sidney Rice vs. FAU (9/23/06)

HAD A PLAYER PASS FOR 4 TDs: 4, Jake Bentley vs. Coastal Carolina (9/1/18)

HAD A PLAYER PASS FOR 5 TDs: 5, Dylan Thompson, at Auburn (10/25/14)

HAD A PLAYER RUSH FOR 3 TDs: 3, Mike Davis at Kentucky (10/4/14)

HAD A PLAYER CATCH 3+ TDs: 3, Alshon Jeffery vs. Kentucky (10/10/09)

HAD A PLAYER CATCH 4+ TDs: 5, Sidney Rice vs. Fla. Atlantic (9/23/06)

HAD A PLAYER PASS FOR 400+ YDS: | HAD A PLAYER CATCH 5+ TDs: 5, Sidney Rice vs. Fla. Atlantic (9/23/06)

> HAD A PLAYER ACCOUNT FOR 4+ TDs: 4, 233, Pharoh Cooper, vs. Tennessee (11/1/14)

HAD A PLAYER KICK 4 FGs: 4, Elliott Fry vs. Vanderbilt (10/17/15)

HAD A PLAYER KICK 5+ FGs: 5, Spencer Lanning at Georgia (9/12/09)

HAD A PLAYER WITH 2 INTs: 2, T.J. Holloman vs. UCF (9/26/15)

HAD A PLAYER WITH 3 INTs: 3, Patrick Hinton vs. NC State (10/29/88)

BLOCKED A FIELD GOAL ATT .: Javon Kinlaw at Missouri (9/9/17)

RETURNED A BLOCKED FIELD GOAL ATTEMPT FOR A TD: Captain Munnerlyn at Kentucky, 81 yards, (10/11/08)

BLOCKED A PAT: D.J. Wonnum vs. Vanderbilt (10/28/17)

RETURNED AN EXTRA POINT FOR A DEFENSIVE PAT: Victor Hampton at Florida (10/20/12)

BLOCKED A PUNT: Carlton Heard at Florida (11/15/14)

RETURNED A BLOCKED PUNT FOR A TD: Derek Watson vs Florida, 2 yds, (11/11/00)

BLOCKED A PUNT AND FIELD GOAL IN THE SAME GAME: at Florida (11/15/14)

HAD A PUNT BLOCKED: at Kentucky (9/29/12)

HAD A FIELD GOAL BLOCKED: vs. Michigan (1/1/13)

HAD A PAT BLOCKED: vs. Kentucky (10/8/11)

ALLOWED PAT TO BE RETURNED FOR 2 POINTS: Denzil Ware, vs. Kentucky (9/12/15)

MISSED A PAT: vs. Kentucky (9/16/17)

FAILED A PAT ATTEMPT: vs. Tennessee (10/14/17)

MADE A 2-PT CONVERSION: Jake Bentley pass to Hayden Hurst, USF (12/29/16)

ATTEMPTED A 2-PT CONVERSION: vs Michigan (1/1/18)

RECOVERED OWN ONSIDE KICK: at Auburn (10/25/14)

HAD LESS THAN 50 YDS RUSHING: 43, vs. Georgia (11/4/17)

HAD 300+ YARDS RUSHING: 422, vs. Western Caroilna (11/19/16)

HAD 600+ TOTAL NET YARDS: 625, vs. Tennessee (11/1/14)

HAD A 50+ YARD RUN: 75, A.J. Turner vs. Texas A&M (10/1/16)

HAD A 50+ YARD RECEPTION: 53. Jake Bentley to Shi Smith, vs. Michigan (1/1/18)

The Last an **Opponent Had.**

TEAM ...

LESS THAN 50 YARDS RUSHING: 26, vs UCF (9/26/15) 200+ YARDS RUSHING: 242, vs. Georgia (11/4/17) 300+ YARDS RUSHING: 326, vs. Georgia (10/9/16) LESS THAN 100 YARDS PASSING: 72, vs. Wofford (11/18/17) 400+ YARDS PASSING: 415, vs. North Carolina State (9/2/17) LESS THAN 200 TOTAL NET YARDS: 183, at Florida (10/20/12) 500+ TOTAL NET YARDS: 504, vs. North Carolina State (9/2/17) 600+ TOTAL NET YARDS: 622, at Clemson (11/26/16)

INDIVIDUAL... 350+ YARDS PASSING: 415, Ryan Finley, N.C. State (9/2/17) 400+ YARDS PASSING: 415, Ryan Finley, N.C. State (9/2/17) 150+ YARDS RUSHING: 195, Nick Fitzgerald, Miss. State (9/10/16) 200+ YARDŠ RUSHING: 246, Mark Ingram, at Alabama (10/17/09) 250+ YARDS RUSHING: 321, Darren McFadden, Arkansas (11/3/07)300+ YARDS RUSHING: 321, Darren McFadden, Arkansas (11/3/07)200+ YARDS RECEIVING: 217, Darvin Adams, Auburn (12/4/10) 50+ YARD RUN: 54, Stephen Johnson, Kentucky (9/16/17) 50+ YARD RECEPTION: 61, Bryant to Renfrow, Clemson (11/25/17) MADE 4+ FIELD GOALS: 4, Quinn Nordin, Michigan (1/1/18) **RUSHED FOR 4+ TOUCHDOWNS:** 4, Chad Jasmin, Clemson (11/21/03) PASSED FOR 4+ TOUCHDOWNS: 6, DeShaun Watson, Clemson (11/26/16)

TWO PLAYERS WITH ... 100+ YARDS RUSHING: vs Georgia, Sony Michel (133) and Nick Chubb (121), (10/9/16)

100+ YARDS RECEIVING: UCF, Mike Walker (105) & Brandon Marshall (102), (9/1/05)



2018 GAME RECAPS



South Carolina 49 Coastal Carolina 15

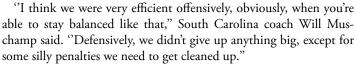


September 1, 2018 Williams-Brice Stadium Columbia, S.C. 75,126



COLUMBIA, S.C. (AP) — Jake Bentley threw for four touchdowns, Rico Dowdle scored twice and South Carolina beat Coastal Carolina 49-15 Saturday in a season opener for each team.

The Gamecocks didn't show any sign of their historical pattern of letting smaller opponents hang around. South Carolina scored in the first three minutes, twice in the first 10 and put the game away on its third touchdown with 6:03 to go before halftime.



South Carolina rolled up 557 yards of offense and six different players scored. Receiver Deebo Samuel, recovered from a broken leg that ended his season after just three games last year, made a onehanded grab in the corner of the end zone.

Dowdle broke 100 yards for the fourth time in his career while Ty'Son Williams rushed 11 times for 82 yards. Samuel caught seven balls and Shi Smith led the Gamecocks with 61 yards receiving.

Coastal Carolina was held to 238 yards.

"I think we played hard against what I think is one of the better teams in the country. I think it took us a while to get used to their speed on both sides of the ball," Coastal coach Joe Moglia said. "They were able to control the line of scrimmage, especially when their offense was on the field."

Top South Carolina defensive lineman D.J. Wonnum injured his left ankle in the third quarter and was taken to the locker room. Muschamp said that it was a sprained ankle and from what he knew Saturday, Wonnum will be fine for the next game.

South Carolina defensive back Nick Harvey was ejected for targeting and will miss the first half of the next game.

GAME CHANGER

South Carolina scored on each of its first three possessions and six of its first seven drives, taking a 42-6 lead after three quarters of play. Rico Dowdle had a pair of touchdowns, one on the ground and one in the air. The Gamecocks had 32 first downs on the day and had 557 yards overall.

KEY STAT

557 — South Carolina had 263 yards on the ground and 294 in the air in the victory over Coastal Carolina. Rico Dowdle had 105 rushing yards while quarterback Jake Bentley was 22-for-29 for 250 yards and four TDs. The 557 yards were the most by the Gamecocks since amassing 588 yards on Nov. 19, 2016 against Western Carolina.

| South Caro | olina | 14 | 14 | | | | |
|-----------------|---|---------------|---------------|-----------------|---------------|---------------------|--|
| | | | 14 | 14 | 7 | 49 | |
| SCORING SUMMARY | | | | | | | |
| 1st 12:02 SC | Dowdle 5 | 5-yard run (| White kick) (| (8-80-2:58) | | 7-0 | |
| 1st 5:02 SC | Pollard 8 | -yard pass fr | om Bentley (| White kick) | (10-69-4:38 |) 14-0 | |
| 2nd 12:01 CCU | Biscardi 39-yard field goal (15-53-8:01) | | | | | | |
| 2nd 6:03 SC | Edwards | 24-yard pass | s from Bentle | y (14-72-5:5 | (8) | 21-3 | |
| 2nd 0:14 SC | Dowdle 2 | 22-yard pass | from Bentle | y (5-76-0:45) |) | 28-3 | |
| 3rd 10:03 CCU | Biscardi 4 | 45-yard field | goal (9-47-4 | :57) | | 28-6 | |
| 3rd 6:52 SC | T. Willia | ms 9-yard ru | ın (White kie | :k) (7-64-3:0 | 0) | 35-6 | |
| 3rd 3:47 SC | Samuel 8-yard pass from Bentley (White kick) (11-77-3:47) | | | | | ⁷) 42-6 | |
| 4th 9:49 CCU | Heiligh 8 | -yard pass fi | rom Carpern | ter (rush faile | ed) 7-68-3:4 | 3) 42-12 | |
| 4th 6:45 SC | Davis 27 | -yard pass fr | om Scarnecc | hia (White k | ick) (7-89-3: | :04) 49-12 | |
| 4th 2:54 CCU | Biscardi 2 | 27-yard field | goal (10-66 | -3:51) | | 49-15 | |

TEAM STATISTICS

| | CCU | SC |
|--------------------------|--------------|---------|
| First Downs | 20 | 32 |
| Rushing | 10 | 16 |
| Passing | 5 | 15 |
| Penalty | 5 | 1 |
| Net Yards Rushing | 126 | 263 |
| Rushing Attempts | 39 | 38 |
| Net Yards Passing | 112 | 294 |
| CmpAttInt. | 13-18-0 | 25-35-0 |
| Total Offense Yards | 238 | 557 |
| Total Offense Plays | 57 | 73 |
| Fumbles: NoLost | 1-1 | 2-0 |
| Penalties: NoYards | 4-36 | 9-99 |
| Punts-Yards | 4-160 | 1-46 |
| Avg. Yards Per Punt | 40.0 | 46.0 |
| Punt Returns: NoYards | 0-0 | 1-3 |
| Kickoff Returns: NoYards | 0-0 | 5-107 |
| Interceptions: NoYards | 0-0 | 0-0 |
| Possession Time | 29:58 | 30:02 |
| Third Down Conversions | 2-9 | 5-9 |
| Fourth Down Conversions | 0-0 | 2-3 |
| Red Zone Scores-Chances | 3-3 | 4-4 |
| Sacks By: NoYards | 1-9 | 3-19 |
| PAT Kicks | 0-0 | 7-7 |
| Field Goals | 3-3 | 0-0 |
| INDIVIDUA | L STATISTICS | |

RUSHING: CCU: Outlow 12-59; Marable 5-29; Hairston 3-22; James 3-9; Anderson 10-8; Williams 2-4; Tyler 1-3; Carpenter 1-(-5); Team 1-(-5). **SC:** Dowdle 15-105; T. Williams 11-82; Carroll 4-46; Turner 2-24; Samuel 1-11; Bentley 4-(-1); Team 1-(-4).

PASSING: CCU: Anderson 11-13-0-91; Carpenter 2-5-0. **SC:** Bentley 22-29-0-250; Scarnecchia 3-6-0-44.

RECEIVING: CCU: Williams 6-49; Tyler 3-23; Heiligh 2-21; Miller 2-19. **SC:** Samuel 7-56; S. Smith 4-61; Edwards 4-53; Pollard 2-12; Vann 2-10; Davis 1-27; Dowdle 1-22; T. Williams 1-15; Crosby 1-14; Hart 1-13; O. Smith 1-11.

PUNT RETURNS: CCU: None. SC: Edwards 1-3.

KICKOFF RETURNS: CCU: None. SC: Turner 3-62; Samuel 2-45.

INTERCEPTION RETURNS: CCU: None. **SC:** None.





- 2018 Manning Award Watch List
- 2018 Maxwell Award Watch List
- 2018 Davey O'Brien Award Watch List
- 2018 Johnny Unitas Golden Arm Award Watch List
- 2017-18 SEC Sportsmanship Award
- 2018 Outback Bowl MVP

CAREER VS. GEORGIA

• Went 21-for-35 for 227 yards, a touchdown and two interceptions last season

QUICK HITS

• Went 22-for-29 against Coastal Carolina for 250 yards and a career-best four touchdowns

• Moved into the Carolina career top-10 in both completions and passing touchdowns with his performance against CCU

- Named a permanent team captain prior to the 2017 season
- Has started 21 consecutive games at quarterback for the Gamecocks
- Ranked 26th on College Football News' 2018 Preseason SEC Top-30 list

• Owns a 14-7 career record as a starter, including a 7-4 mark in SEC games

• Needs six victories to become the sixth Gamecock in history to win 20 games as starting quarterback

• Named the 2017-18 winner of the SEC Sportsmanship Award for the compassion he showed following the Gamecocks' thrilling win over Tennessee

BENTLEY'S CAREER STATISTICS

| -Passing- | - | | | | | |
|-----------|----------|------------|------|-------|----|------|
| Year | GP/GS | C-A-I | Pct. | Yds | TD | Lg |
| 2016 | 7/7 | 125-190-4 | 65.8 | 1,420 | 9 | 47 |
| 2017 | 13/13 | 245-394-12 | 62.2 | 2,794 | 18 | 68 |
| 2018 | 1/1 | 22-29-0 | 75.9 | 250 | 4 | 24 |
| Total | 21/21 | 392-613-16 | 63.9 | 4,464 | 31 | 68 |
| -Rushing | <u> </u> | | | | | |
| Year | GP/GS | Rush | Yds | Avg | TD | Long |
| 2016 | 7/7 | 50 | -15 | -0.3 | 0 | 16 |
| 2017 | 13/13 | 73 | 85 | 1.2 | 6 | 24 |
| 2018 | 1/1 | 4 | -1 | -0.2 | 0 | 5 |
| Total | 21/21 | 127 | 69 | 0.5 | 6 | 24 |
| -Receivin | g– | | | | | |
| Year | GP/GS | Rec | Yds | Avg | TD | Long |
| 2016 | 7/7 | 1 | 12 | 12.0 | 0 | 12 |
| 2017 | 13/13 | 0 | 0 | | 0 | |
| 2018 | 1/1 | 0 | 0 | | 0 | |
| Total | 21/21 | 1 | 12 | 12.0 | 0 | 12 |

BENTLEY'S SEASON HIGHS

| Pass Attempts | 29 • Coastal Carolina, 2018 |
|--------------------|------------------------------|
| Pass Completions | 22 • Coastal Carolina, 2018 |
| Passing Yards | 250 • Coastal Carolina, 2018 |
| Passing Touchdowns | 4 • Coastal Carolina, 2018 |
| Long Pass | 24 • Coastal Carolina, 2018 |
| Carries | 4 • Coastal Carolina, 2018 |
| Long Rush | 5 • Coastal Carolina, 2018 |

BENTLEY'S CAREER HIGHS

9

| Pass Attempts | 43 • USF, 2016 |
|--------------------|-----------------------------|
| Pass Completions | 32 • USF, 2016 |
| Passing Yards | <u> 390 • USF, 2016</u> |
| Passing Touchdowns | 4 • Coastal Carolina, 2018 |
| Long Pass | 68 • Kentucky, 2017 |
| Carries | 10 • Tennessee, 2016 |
| | 10 • USF, 2016 |
| Rushing Yards | 47 • Vanderbilt, 2017 |
| Rushing Touchdowns | 2 • Vanderbilt, 2017 |
| | 2 • Florida, 2017 |
| | 2 • Wofford, 2017 |
| Long Rush | 24 • Louisiana Tech, 2017 |
| Receptions | 1 • Western Carolina, 2016 |
| Yards Receiving | 12 • Western Carolina, 2016 |
| Long Reception | 12 • Western Carolina, 2016 |

BENTLEY'S 2018 GAME-BY-GAME STATISTICS

| Opp. | GS | Com-Att-Int | Pct. | Yds | TD | Long | Rush-Yds-TD |
|---------------------|----|-------------|------|-----|----|------|-------------|
| Coastal | * | 22-29-0 | 75.9 | 250 | 4 | 24 | 4-(-1)-0 |
| Georgia | | | | | | | |
| Marshall | | | | | | | |
| <u>at Vanderbil</u> | t | | | | | | |
| <u>at Kentucky</u> | | | | | | | |
| Missouri | | | | | | | |
| Texas A&M | | | | | | | |
| Tennessee | | | | | | | |
| at Ole Miss | | | | | | | |
| <u>at Florida</u> | | | | | | | |
| <u>Chattanooga</u> | ı | | | | | | |
| at Clemson | | | | | | | |

BENTLEY IN THE CAROLINA RECORD BOOKS Single-Game

| Single-Game | | | | |
|------------------|------------|-------|------|-----------------------------------|
| Category | No. (Gam | e) | | Rank |
| Pass Completions | 32 (USF, 2 | .016) | | 4th |
| Passing Yards | 390 (USF, | 2016) | | 7th |
| Single-Season | | | | |
| Category | No. (Year) | | Rank | Up Next |
| Completion Pct. | 65.8% (20 | 16) | 4th | |
| | 62.2% (20 | 17) | 10th | |
| Completions | 245 (2017 |) | 4th | |
| Attempts | 394 (2017 |) | 4th | |
| Passing Yards | 2,794 (20) | 17) | 7th | |
| Passing TDs | 18 (2017) | | 11th | |
| Career | | | | |
| Category | No. | Ran | k | Up Next |
| Completion Pct. | 63.9% | 2nd | | 1. Connor Shaw, 65.5% (2010-13) |
| Completions | 392 | 8th | | 7. Anthony Wright, 432 (1995-98) |
| Passing Yards | 4,464 | 11t | 1 | 10. Bobby Fuller, 4,896 (1990-91) |
| Passing TDs | 31 | 9th | | 8. Tommy Suggs, 34 (1968-70) |

1L



• 2015, 2016, 2017 SEC Academic Honor Roll

QUICK HITS

• Saw the most significant action of his collegiate career against Coastal Carolina, completing 3-of-6 passes for 44 yards, including a 27-yard touchdown pass to Randrecous Davis

• Honored as the Dr. Harris Pastides Outstanding Student-Athlete following the 2017 season

SCARNECCHIA'S CAREER STATISTICS

| Year | GP/GS | C-A-I | Pct. | Yds | TD | Lg | |
|-------|-------|-------|-------|-----|----|----|--|
| 2015 | 1/0 | 1-1-0 | 100.0 | 9 | 0 | 9 | |
| 2016 | | | DNP | | | | |
| 2017 | 2/0 | 0-0-0 | | 0 | 0 | | |
| 2018 | 1/0 | 3-6-0 | 50.0 | 44 | 1 | 27 | |
| Total | 4/0 | 4-7-0 | 57.1 | 53 | 1 | 27 | |

SCARNECCHIA'S SEASON HIGHS

| 6 • Coastal Carolina, 2018 |
|-----------------------------|
| 3 • Coastal Carolina, 2018 |
| 44 • Coastal Carolina, 2018 |
| 1 • Coastal Carolina, 2018 |
| 27 • Coastal Carolina, 2018 |
| |

SCARNECCHIA'S CAREER HIGHS

| Pass Attempts | 6 • Coastal Carolina, 2018 |
|--------------------|-----------------------------|
| Pass Completions | 3 • Coastal Carolina, 2018 |
| Passing Yards | 44 • Coastal Carolina, 2018 |
| Passing Touchdowns | 1 • Coastal Carolina, 2018 |
| Long Pass | 27 • Coastal Carolina, 2018 |
| Rushing Attempts | 1 • LSU, 2015 |

SCARNECCHIA'S 2018 GAME-BY-GAME STATISTICS

| Opp. | GS | Com-Att-Int | Pct. | Yds | TD | Long R | ush-Yds-TD |
|----------------------|----|-------------|------|-----|----|--------|------------|
| Coastal | * | 3-6-0 | 50.0 | 44 | 1 | 27 | 0-0-0 |
| Georgia | | | | | | | |
| Marshall | | | | | | | |
| <u>at Vanderbilt</u> | t | | | | | | |
| at Kentucky | | | | | | | |
| Missouri | | | | | | | |
| Texas A&M | | | | | | | |
| Tennessee | | | | | | | |
| at Ole Miss | | | | | | | |
| at Florida | | | | | | | |
| <u>Chattanooga</u> | ı | | | | | | |
| at Clemson | | | | | | | |
| | | | | | | | |





• 2016, 2017 SEC Academic Honor Roll

CAREER VS. GEORGIA

Carried the ball three times for nine yards in 2017

QUICK HITS

• Did not play against Coastal Carolina

• Did not see game action in his first two seasons before carrying the ball 41 times for

152 yards and two touchdowns (both vs. Florida) in 2017

• Missed spring drills due to a knee injury

DENSON'S CAREER STATISTICS

-Rushing-

| 2018 0/0 0 0 Total 13/0 41 152 3.7 2 24 -Receiving- Year GP/GS Rec Yds Avg TD Long 2017 13/0 1 4 4.0 0 4 2018 0/0 0 0 0 | ICuomn | 5 | | | | | | |
|--|----------|-------|------|-----|-----|----|------|--|
| 2018 0/0 0 0 Total 13/0 41 152 3.7 2 24 -Receiving- Year GP/GS Rec Yds Avg TD Long 2017 13/0 1 4 4.0 0 4 2018 0/0 0 0 0 | Year | GP/GS | Rush | Yds | Avg | TD | Long | |
| Total 13/0 41 152 3.7 2 24 -Receiving- Year GP/GS Rec Yds Avg TD Long 2017 13/0 1 4 4.0 0 4 2018 0/0 0 0 0 | 2017 | 13/0 | 41 | 152 | 3.7 | 2 | 24 | |
| -Receiving- Year GP/GS Rec Yds Avg TD Long 2017 13/0 1 4 4.0 0 4 2018 0/0 0 0 0 | 2018 | 0/0 | 0 | 0 | | 0 | | |
| Year GP/GS Rec Yds Avg TD Long 2017 13/0 1 4 4.0 0 4 2018 0/0 0 0 0 | Total | 13/0 | 41 | 152 | 3.7 | 2 | 24 | |
| <u>2017 13/0 1 4 4.0 0 4</u> 2018 0/0 0 0 0 | -Receive | ing– | | | | | | |
| 2018 0/0 0 0 0 | Year | GP/GS | Rec | Yds | Avg | TD | Long | |
| | 2017 | 13/0 | 1 | 4 | 4.0 | 0 | 4 | |
| Total 13/0 1 4 4.0 0 4 | 2018 | 0/0 | 0 | 0 | | 0 | | |
| | Total | 13/0 | 1 | 4 | 4.0 | 0 | 4 | |

DENSON'S SEASON HIGHS


| Carries | |
|--------------------|--|
| Yards Rushing | |
| Long Rush | |
| Rushing Touchdowns | |

DENSON'S CAREER HIGHS

| Carries | 13 • Florida, 2017 |
|--------------------|--------------------|
| Yards Rushing | 61 • Florida, 2017 |
| Long Rush | 24 • Florida, 2017 |
| Rushing Touchdowns | 2 • Florida, 2017 |
| Receptions | 1 • Wofford, 2017 |
| Receiving Yards | 4 • Wofford, 2017 |
| Long Reception | 4 • Wofford, 2017 |

DENSON'S 2018 GAME-BY-GAME STATISTICS

| Орр. | GS | Rush | Yds | Avg | TD | Rec | Yds | Avg | TD |
|---------------------|----|------|-----|-----|----|-----|-----|-----|----|
| Coastal | | | | DNP | | | | | |
| Georgia | | | | | | | | | |
| Marshall | | | | | | | | | |
| <u>at Vanderbil</u> | t | | | | | | | | |
| at Kentucky | | | | | | | | | |
| Missouri | | | | | | | | | |
| Texas A&M | | | | | | | | | |
| Tennessee | | | | | | | | | |
| at Ole Miss | | | | | | | | | |
| <u>at Florida</u> | | | | | | | | | |
| Chattanoog | a | | | | | | | | |
| at Clemson | | | | | | | | | |



• 2018 Doak Walker Award Watch List

• 2016 2nd Team Freshman All-SEC - Athlon Sports

CAREER VS. GEORGIA

• Missed the 2017 contest with an injury

• Rushed the ball seven times for 30 yards and a touchdown in 2016

QUICK HITS

• Led the Gamecocks with 105 rushing yards on 15 carries against Coastal Carolina; his 105 yards rank 12th in Carolina history in season openers

• Scored a five-yard rushing touchdown on the opening drive of the game against the Chanticleers and added a 22-yard receiving touchdown just before halftime

• Became the school's 44th 1,000-yard career rusher during the 2017 season

• Missed the final five games of the 2017 regular season but returned for the Outback Bowl, where he carried the ball six times for 45 yards and added three receptions for 32 yards

DOWDLE'S CAREER STATISTICS

| –Rushin | ig- | | | | | | |
|---------------------|---------------------|---------------|-------------------------|-------------------|---------------------|------------|--|
| Year | GP/GS | Rush | Yds | Avg | TD | Long | |
| 2016 | 9/7 | 133 | 764 | 5.7 | 6 | 44 | |
| 2017 | 8/4 | 66 | 251 | 3.8 | 2 | 30 | |
| 2018 | 1/1 | 15 | 105 | 7.0 | 1 | 29 | |
| Total | 18/12 | 214 | <i>1,120</i> | 5.2 | 9 | 44 | |
| n • • | | | | | | | |
| -Receivi | ing– | | | | | | |
| -Receive Year | ing- GP/GS | Rec | Yds | Avg | TD | Long | |
| | 0 | Rec 15 | Yds 55 | Avg 3.7 | TD 1 | Long 19 | |
| Year | GP/GS | | Yds 55 128 | 0 | TD 1 | 0 | |
| Year 2016 | GP/GS 9/7 | 15 | 55 | 3.7 | TD 1 1 | 19 | |

DOWDLE'S SEASON HIGHS

| Carries | 15 • Coastal Carolina, 2018 |
|------------------------|------------------------------|
| Yards Rushing | 105 • Coastal Carolina, 2018 |
| Long Rush | 29 • Coastal Carolina, 2018 |
| Rushing Touchdowns | 1 • Coastal Carolina, 2018 |
| 100-yard Rushing Games | 1 time |
| Receptions | 1 • Coastal Carolina, 2018 |
| Yards Receiving | 22 • Coastal Carolina, 2018 |
| Long Reception | 22 • Coastal Carolina, 2018 |
| Receiving Touchdowns | 1 • Coastal Carolina, 2018 |
| | |

DOWDLE'S CAREER HIGHS

| Carries | 27 • Tennessee, 2016 |
|------------------------|------------------------------|
| | 27 • Missouri, 2016 |
| Yards Rushing | 226 • Western Carolina, 2016 |
| Long Rush | 40 • Tennessee, 2016 |
| Rushing Touchdowns | 2 • Western Carolina, 2016 |
| 100-yard Rushing Games | 4 times |
| Receptions | 3 • 4 times |
| Yards Receiving | 51 • NC State, 2017 |
| Long Reception | 34 • NC State, 2017 |
| Receiving Touchdowns | 1 • 4 times |
| | |

DOWDLE'S 2018 GAME-BY-GAME STATISTICS Opp. GS Rush Yds Avg TD Rec Yds Avg TD <u>Coastal</u> 15 105 7.0 22 22.0 Georgia <u>Marshall</u> at Vanderbilt at Kentucky Missouri Texas A&M Tennessee at Ole Miss <u>at Florida</u> Chattanooga <u>at Clemson</u>

DOWDLE IN THE CAROLINA RECORD BOOKS

| Single-Game | | | | | |
|---------------|----------|-------------|------------|-----------------|--------------|
| Category | No. (Gai | ne) | | Rank | |
| Rushing Yards | 226 (We | stern Carol | ina, 2016) | 6th | |
| Career | | | | | |
| Category | No. | Rank | | | Up Next |
| Rushing Yards | 1,120 | 39th | 38. Demetr | is Summers, 1,1 | 25 (2003-04) |

PLAYER NOTES - RB

JR

27

1L



• 2016 2nd Team Freshman All-SEC - Athlon Sports

CAREER VS. GEORGIA

• Picked up 30 yards on 11 rushes in 2016

• Led the Gamecocks with 35 yards on eight carries last season

QUICK HITS

• Became the 43rd player in school history to rush for 1,000 yards in his career when he crossed the barrier late in the 2017 season

TURNER'S CAREER STATISTICS

| –Rushin | ig- | | | | | |
|----------|---------|-----------|-------|------|----|------|
| Year | GP/GS | Rush | Yds | Avg | TD | Long |
| 2016 | 12/4 | 116 | 497 | 4.3 | 3 | 75 |
| 2017 | 13/6 | 98 | 531 | 5.4 | 3 | 30 |
| 2018 | 1/0 | 2 | 24 | 12.0 | 0 | 17 |
| Total | 26/10 | 216 | 1,052 | 4.9 | 6 | 75 |
| -Receivi | ing– | | | | | |
| Year | GP/GS | Rec | Yds | Avg | TD | Long |
| 2016 | 12/4 | 21 | 143 | 6.8 | 1 | 18 |
| 2017 | 13/6 | 18 | 117 | 6.5 | 0 | 15 |
| 2018 | 1/0 | 0 | 0 | | 0 | |
| Total | 26/10 | <i>39</i> | 260 | 6.7 | 1 | 18 |
| –Kick R | eturns– | | | | | |
| Year | GP/GS | No. | Yds | Avg | TD | Long |
| 2016 | 12/4 | 13 | 321 | 24.7 | 0 | 80 |
| 2017 | 13/6 | 11 | 188 | 17.1 | 0 | 28 |
| 2018 | 1/0 | 3 | 62 | 20.7 | 0 | 27 |
| Total | 26/10 | 27 | 571 | 21.1 | 0 | 80 |

TURNER'S SEASON HIGHS

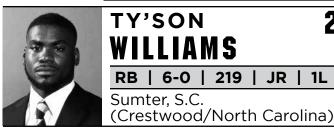
| Carries | 2 • Coastal Carolina, 2018 |
|---------------|-----------------------------|
| Yards Rushing | 24 • Coastal Carolina, 2018 |
| Long Rush | 17 • Coastal Carolina, 2018 |

TURNER'S CAREER HIGHS

| Carries | 22 • Florida, 2017 |
|------------------------|-----------------------------|
| Yards Rushing | 136 • Florida, 2017 |
| Long Rush | 75 • Texas A&M, 2016 |
| Rushing Touchdowns | 1 • 6 times |
| 100-yard Rushing Games | 3 times |
| Receptions | 4 • three times |
| Yards Receiving | 36 • Florida, 2017 |
| Long Reception | 18 • twice |
| Receiving Touchdowns | 1 • Mississippi State, 2016 |
| Kick Return Yards | 80 • East Carolina, 2016 |
| Long Kick Return | 80 • East Carolina, 2016 |
| | |

TURNER'S 2018 GAME-BY-GAME STATISTICS

| Opp. | GS | Rush | Yds | Avg | TD | Rec | Yds | Avg | TD |
|---------------------|----|------|-----|------|----|-----|-----|-----|----|
| Coastal | | 2 | 24 | 12.0 | 0 | 0 | 0 | | 0 |
| Georgia | | | | | | | | | |
| Marshall | | | | | | | | | |
| at Vanderbil | t | | | | | | | | |
| <u>at Kentucky</u> | | | | | | | | | |
| Missouri | | | | | | | | | |
| Texas A&M | | | | | | | | | |
| Tennessee | | | | | | | | | |
| at Ole Miss | | | | | | | | | |
| <u>at Florida</u> | | | | | | | | | |
| <u>Chattanoog</u> a | a | | | | | | | | |
| at Clemson | | | | | | | | | |
| | | | | | | | | | |



CAREER VS. GEORGIA

• Rushed three times for eight yards in 2017

QUICK HITS

• Carried the ball 11 times for 82 yards and a touchdown in the win over Coastal Carolina

RB | 6-0 | 219 |

• Ranked second on the team with 95 carries and 471 rushing yards in 2017

• Led the Gamecocks in rushing in the 2017 contests against Missouri, Louisiana Tech, Texas A&M and Clemson

T. WILLIAMS' CAREER STATISTICS Duchi

| -Rushing | g | | | | | | |
|-------------------------------|----------------------|-----------------|--------------------------------|-----------------|----------------|-----------|--|
| Year | GP/GS | Rush | Yds | Avg | TD | Long | |
| 2015* | 6/0 | 19 | 57 | 3.0 | 0 | 8 | |
| 2016 | | DN | <u> IP - Redshir</u> | t | | | |
| 2017 | 12/3 | 95 | 471 | 5.0 | 1 | 35 | |
| 2018 | 1/0 | 11 | 82 | | 1 | 21 | |
| Total | 19/3 | 125 | 610 | 4.9 | 2 | 35 | |
| -Receiving | n.~ | | | | | | |
| -Receivin | ng– | | | | | | |
| Year | GP/GS | Rec | Yds | Avg | TD | Long | |
| | 0 | Rec 1 | Yds 0 | Avg 0.0 | TD 0 | Long 0 | |
| Year | GP/GS | 1 | | 0.0 | | • | |
| Year 2015* | GP/GS | 1 | 0 | 0.0 | | • | |
| Year 2015* 2016 | GP/GS 6/0 | 1 DN | 0 JP - Redshir | 0.0 t | | 0 | |
| Year 2015* 2016 2017 | GP/GS 6/0 12/3 | 1 DN | 0 <u>IP - Redshir</u> 32 | 0.0 t 2.7 | | 0 13 | |

T. WILLIAMS' SEASON HIGHS

| Carries | 11 • Coastal Carolina, 2018 |
|--------------------|-----------------------------|
| Yards Rushing | 82 • Coastal Carolina, 2018 |
| Long Rush | 21 • Coastal Carolina, 2018 |
| Rushing Touchdowns | 1 • Coastal Carolina, 2018 |
| Receptions | 1 • Coastal Carolina, 2018 |
| Receiving Yards | 15 • Coastal Carolina, 2018 |
| Long Reception | 15 • Coastal Carolina, 2018 |
| | |

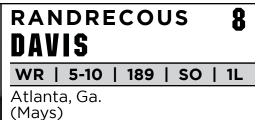
T. WILLIAMS' CAREER HIGHS

| 14 • Missouri, 2017 |
|-----------------------------|
| 14 • Texas A&M, 2017 |
| 95 • Louisiana Tech, 2017 |
| 35 • Louisiana Tech, 2017 |
| 1 • Louisiana Tech, 2017 |
| 1 • Coastal Carolina, 2018 |
| 2 • Kentucky, 2017 |
| 2 • Louisiana Tech, 2017 |
| 2 • Clemson, 2017 |
| 15 • Coastal Carolina, 2018 |
| 15 • Coastal Carolina, 2018 |
| 1 • Arkansas, 2017 |
| |

T. WILLIAMS' 2018 GAME-BY-GAME STATISTICS

| Орр. | GS | Rush | Yds | Avg | TD | Rec | Yds | Avg | TD |
|---------------------|----|------|-----|-----|----|-----|-----|------|----|
| Coastal | | 11 | 82 | 7.5 | 1 | 1 | 15 | 15.0 | 0 |
| Georgia | | | | | | | | | |
| Marshall | | | | | | | | | |
| <u>at Vanderbil</u> | t | | | | | | | | |
| at Kentucky | | | | | | | | | |
| Missouri | | | | | | | | | |
| Texas A&M | | | | | | | | | |
| Tennessee | | | | | | | | | |
| at Ole Miss | | | | | | | | | |
| <u>at Florida</u> | | | | | | | | | |
| <u>Chattanoog</u> a | ı | | | | | | | | |
| at Clemson | | | | | | | | | |





QUICK HITS

• Found the end zone for the first time as a Gamecock with a 27-yard touchdown reception from Michael Scarnecchia against Coastal Carolina

• Broke out in the 2018 Outback Bowl, catching four passes after entering the game with six career receptions in 12 appearances

• Has been hampered by injuries throughout his time at Carolina, missing the final nine games of the 2016 season and most of 2018 spring practice after undergoing sports hernia surgery

DAVIS' CAREER STATISTICS

-Receiving-

| Year | GP/GS | Rec | Yds | Avg | TD | Long |
|------------------------------|----------------------|-----------------------|----------------------|-------------------|----------------|-----------------------|
| 2016* | 2/1 | 3 | 45 | 15.0 | 0 | 26 |
| 2017 | 11/2 | 7 | 55 | 7.9 | 0 | 13 |
| 2018 | 1/0 | 1 | 27 | 27.0 | 1 | 27 |
| Total | 14/3 | 11 | 127 | 11.5 | 1 | 27 |
| –Rushin | ~ | | | | | |
| -Rushim | g- | | | | | |
| Year | GP/GS | Rush | Yds | Avg | TD | Long |
| | 0 | Rush | Yds 7 | Avg 7.0 | TD 0 | Long 7 |
| Year | GP/GS | Rush 1 2 | Yds 7 6 | 0 | | Long 7 5 |
| Year 2016* | GP/GS 2/1 | Rush 1 2 0 | 7 | 7.0 | 0 | Long 7 5 |
| Year 2016* 2017 | GP/GS 2/1 11/2 | 1 2 | 7 6 | <u>7.0</u> 3.0 | 0 | 75 |

* - Granted a redshirt season

DAVIS' SEASON HIGHS

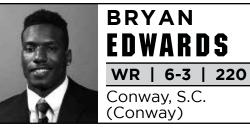
| Receptions | <u>1 • Coastal Carolina, 2018</u> |
|----------------------|-----------------------------------|
| Yards Receiving | 27 • Coastal Carolina, 2018 |
| Long Reception | 27 • Coastal Carolina, 2018 |
| Receiving Touchdowns | 1 • Coastal Carolina, 2018 |

DAVIS' CAREER HIGHS

| Receptions | 4 • Michigan, 2017 |
|----------------------|-----------------------------|
| Yards Receiving | 32 • East Carolina, 2016 |
| Long Reception | 27 • Coastal Carolina, 2018 |
| Receiving Touchdowns | 1 • Coastal Carolina, 2018 |
| Carries | 1 • East Carolina, 2016 |
| | 1 • Louisiana Tech, 2017 |
| | 1 • Clemson, 2017 |
| Yards Rushing | 7 • East Carolina, 2016 |
| Long Rush | 7 • East Carolina, 2016 |

DAVIS' 2018 GAME-BY-GAME STATISTICS

| Opp. | GS | Rec | Yds | Avg | TD | Rush | Yds | Avg | TD |
|--------------------|----|-----|-----|------|----|------|-----|-----|----|
| Coastal | | 1 | 27 | 27.0 | 1 | 0 | 0 | | 0 |
| Georgia | | | | | | | | | |
| Marshall | | | | | | | | | |
| <u>at Vanderbi</u> | lt | | | | | | | | |
| at Kentucky | , | | | | | | | | |
| Missouri | | | | | | | | | |
| Texas A&M | | | | | | | | | |
| Tennessee | | | | | | | | | |
| at Ole Miss | | | | | | | | | |
| <u>at Florida</u> | | | | | | | | | |
| Chattanoog | a | | | | | | | | |
| at Clemson | | | | | | | | | |



- 2016 2nd Team Freshman All-America Athlon Sports
- 2016 1st Team Freshman All-SEC Athlon Sports

CAREER VS. GEORGIA

- Made three catches for 35 yards in 2016
- Hauled in seven catches for 62 yards and a touchdown in 2017

QUICK HITS

• Caught four passes for 53 yards and his 10th career touchdown vs. Coastal

• Ranked fifth in the SEC with 4.9 receptions per game and seventh in the league with 61.0 receiving yards per game in 2017

89

2L

JR

EDWARDS' CAREER STATISTICS

| -Receivi | ng- | | | | | | |
|------------------|-----------------------|----------------------------|-----------------------|------|--------------------------|------|---|
| Year | GP/GS | Rec | Yds | Avg | TD | Long | |
| 2016 | 12/12 | 44 | 590 | 13.4 | 4 | 42 | _ |
| 2017 | 13/13 | 64 | 793 | 12.4 | 5 | 41 | _ |
| 2018 | 1/1 | 4 | 53 | 13.2 | 1 | 24 | _ |
| Total | 26/26 | 112 | 1,436 | 12.8 | 10 | 42 | |
| | | | | | | | |
| -Rushin | g- | | | | | | |
| –Rushin Year | g- GP/GS | Rush | Yds | Avg | TD | Long | |
| | 0 | Rush 0 | Yds 0 | Avg | TD 0 | Long | _ |
| Year | GP/GS | Rush 0 4 | Yds 0 19 | | TD 0 | Ũ | _ |
| Year 2016 | GP/GS 12/12 | Rush 0 4 0 | 0 | | TD 0 0 0 | | _ |

EDWARDS' SEASON HIGHS

| Receptions | <u>4 • Coastal Carolina, 2018</u> |
|----------------------|-----------------------------------|
| Yards Receiving | 53 • Coastal Carolina, 2018 |
| Long Reception | 24 • Coastal Carolina, 2018 |
| Receiving Touchdowns | 1 • Coastal Carolina, 2018 |

EDWARDS' CAREER HIGHS

| Receptions | 8 • Vanderbilt, 2016 |
|--------------------------|----------------------------|
| - | 8 • Wofford, 2017 |
| Yards Receiving | 122 • Louisiana Tech, 2017 |
| Long Reception | 42 • East Carolina, 2016 |
| Receiving Touchdowns | 1 • 10 times |
| 100-yard Receiving Games | 2 times |
| Carries | 1 • 4 times |
| Yards Rushing | 11 • Arkansas, 2017 |

EDWARDS' 2018 GAME-BY-GAME STATISTICS

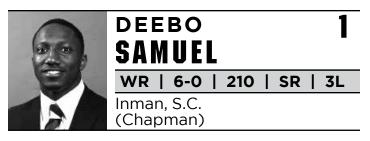
| Орр. | GS | Rec | Yds | Avg | TD | Rush | Yds | Avg | TD |
|--------------------|-----|-----|-----|------|----|------|-----|-----|----|
| Coastal | * | 4 | 53 | 13.2 | 1 | 0 | 0 | | 0 |
| Georgia | | | | | | | | | |
| Marshall | | | | | | | | | |
| <u>at Vanderbi</u> | ilt | | | | | | | | |
| <u>at Kentuck</u> | y | | | | | | | | |
| Missouri | • | | | | | | | | |
| Texas A&N | 1 | | | | | | | | |
| Tennessee | | | | | | | | | |
| at Ole Miss | 6 | | | | | | | | |
| at Florida | | | | | | | | | |
| Chattanoo | ga | | | | | | | | |
| at Clemson | i | | | | | | | | |

EDWARDS IN THE CAROLINA RECORD BOOKS

| Single-Season | | | |
|-----------------|------------|------|--------------------------------------|
| Category | No. (Year) | Rank | Up Next |
| Receptions | 64 (2017) | 8th | |
| Career | | | |
| Category | No. | Rank | Up Next |
| Receptions | 112 | 12th | 11. Stanley Pritchett, 116 (1992-95) |
| Receiving Yards | 1,436 | 17th | 16. Eddie Miller, 1,464 (1988-91) |



PLAYER NOTES - WR



• 2018 Preseason 1st Team All-America (AP) - ESPN

- 2018 Preseason 1st Team All-America (AP) The Athletic
- 2018 Preseason 2nd Team All-America (AP) Associated Press
- 2018 Preseason 2nd Team All-America (WR) Athlon Sports
- 2018 Preseason 2nd Team All-America (KR) Athlon Sports
- 2018 Preseason 2nd Team All-America (ATH) Sporting News
- 2018 Preseason 2nd Team All-America (WR) C.S. Madness
 2018 Preseason 2nd Team All-America (KR) C.S. Madness
- 2018 Preseason 1st Team All-SEC (WR) Coaches
- 2018 Preseason 1st Team All-SEC (AP) Coaches
- 2018 Preseason 1st Team All-SEC (RS) Coaches
- 2018 Preseason 1st Team All-SEC (WR) SEC Media
- 2018 Preseason 1st Team All-SEC (AP) SEC Media
- 2018 Preseason 1st Team All-SEC (RS) SEC Media
- 2018 Preseason 1st Team All-SEC (WR) Athlon Sports
- 2018 Preseason 1st Team All-SEC (KR) Athlon Sports
- 2018 Preseason 1st Team All-SEC (WR) College Football News
- 2018 Fred Biletnikoff Award Watch List
- 2018 Maxwell Award Watch List
- SEC Special Teams Player of the Week 9/2/17, 9/9/17
- Paul Hornung Award Honor Roll selection 9/2/17, 9/9/17

CAREER VS. GEORGIA

- Caught two passes for 20 yards in the 2015 game
- Had a big day in the 2016 matchup, with four receptions for 90 yards and a nineyard rushing touchdown

• Missed the 2017 game with an injury

QUICK HITS

 Returned to the lineup against Coastal Carolina and caught seven passes for 56 yards, including an acrobatic eight-yard touchdown reception

- Enters the Georgia game as Carolina's career leader in kick return average, at 33.0
- Moved into Carolina's career top-20 in receptions during the Coastal Carolina win
- Ranked 18th on Sports Illustrated's 2018 Preseason College Football Top-100 list
- Ranked 22nd on College Football News' 2018 Preseason SEC Top-30 list

• Was on his way to a record-breaking 2017 season before suffering a broken leg in the fourth quarter of the Kentucky game

SAMUEL'S CAREER STATISTICS

| -Receivi | ng– | | | | | |
|----------|--------------|-----------|-------|------|----|------|
| Year | GP/GS | Rec | Yds | Avg | TD | Long |
| 2015 | 5/3 | 12 | 161 | 13.4 | 1 | 48 |
| 2016 | 10/10 | 59 | 783 | 13.3 | 1 | 47 |
| 2017 | 3/3 | 15 | 250 | 16.7 | 3 | 68 |
| 2018 | 1/1 | 7 | 56 | 8.0 | 1 | 15 |
| Total | <i>19/17</i> | <i>93</i> | 1,250 | 13.4 | 6 | 68 |
| –Rushin | g- | | | | | |
| Year | GP/GS | Rush | Yds | Avg | TD | Long |
| 2015 | 5/3 | 0 | 0 | | 0 | |
| 2016 | 10/10 | 15 | 98 | 6.5 | 6 | 23 |
| 2017 | 3/3 | 2 | 30 | 15.0 | 1 | 25 |
| 2018 | 1/1 | 1 | 11 | 11.0 | 0 | 11 |
| Total | <i>19/17</i> | 18 | 139 | 7.7 | 7 | 25 |
| -Kick R | eturns– | | | | | |
| Year | GP/GS | No. | Yds | Avg | TD | Long |
| 2015 | 5/3 | 1 | 24 | 24.0 | 0 | 23 |
| 2016 | 10/10 | 16 | 431 | 26.9 | 1 | 100 |
| 2017 | 3/3 | 2 | 194 | 97.0 | 2 | 97 |
| 2018 | 1/1 | 2 | 45 | 22.5 | 0 | 25 |
| Total | <i>19/17</i> | 21 | 694 | 33.0 | 3 | 100 |

SAMUEL'S SEASON HIGHS

| Receptions | 7 • Coastal Carolina, 2018 |
|----------------------|-----------------------------|
| Yards Receiving | 56 • Coastal Carolina, 2018 |
| Long Reception | 15 • Coastal Carolina, 2018 |
| Receiving Touchdowns | 1 • Coastal Carolina, 2018 |
| Carries | 1 • Coastal Carolina, 2018 |
| Yards Rushing | 11 • Coastal Carolina, 2018 |
| Long Rush | 11 • Coastal Carolina, 2018 |
| Kick Returns | 2 • Coastal Carolina, 2018 |
| Kick Return Yards | 45 • Coastal Carolina, 2018 |
| Long Kick Return | 25 • Coastal Carolina, 2018 |

SAMUEL'S CAREER HIGHS

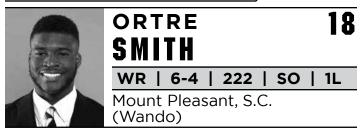
| Receptions | 14 • USF, 2016 |
|--------------------------|------------------------------|
| Yards Receiving | 190 • USF, 2016 |
| Long Reception | 68 • Kentucky, 2017 |
| Receiving Touchdowns | 2 • NC State, 2017 |
| 100-yard Receiving Games | 5 times |
| Carries | 5 • Western Carolina, 2016 |
| Yards Rushing | 31 • UMass, 2016 |
| Long Rush | 25 • Missouri, 2017 |
| Rushing Touchdowns | 2 • Western Carolina, 2016 |
| Kick Returns | 6 • Clemson, 2016 |
| Kick Return Yards | 194 • Western Carolina, 2016 |
| Long Kick Return | 100 • Western Carolina, 2016 |
| Pass Attempts | 1 • Clemson, 2016 |
| Pass Completions | 1 • Clemson, 2016 |
| Passing Yards | 33 • Clemson, 2016 |
| Passing Touchdowns | 1 • Clemson, 2016 |
| Long Pass | 33 • Clemson, 2016 |

SAMUEL'S 2018 GAME-BY-GAME STATISTICS

| Opp. | GS | Rec | Yds | Avg | TD | Rush | Yds | Avg | TD |
|-------------------|----|-----|-----|-----|----|------|-----|------|----|
| Coastal | * | 7 | 56 | 8.0 | 1 | 1 | 11 | 11.0 | 0 |
| Georgia | | | | | | | | | |
| Marshall | | | | | | | | | |
| at Vanderbil | t | | | | | | | | |
| at Kentucky | | | | | | | | | |
| Missouri | | | | | | | | | |
| Texas A&M | | | | | | | | | |
| Tennessee | | | | | | | | | |
| at Ole Miss | | | | | | | | | |
| <u>at Florida</u> | | | | | | | | | |
| Chattanooga | ı | | | | | | | | |
| at Clemson | | | | | | | | | |

SAMUEL IN THE CAROLINA RECORD BOOKS

| Single-Game | | | |
|------------------|-------------|-----------------|-----------------------------------|
| Category | No. (Game | e) | Rank |
| Long Kick Return | 100 (Weste | rn Carolina, 20 | 016) School Record |
| Receptions | 14 (USF, 20 | 016) | School Record |
| Receiving Yards | 190 (USF, 2 | 2016) | 8th |
| Long Kick Return | 97 (NC Sta | te, 2017) | 8th |
| Long Kick Return | 97 (Missou | ri, 2017) | 8th |
| Single-Season | | | |
| Category | No. (Year) | Rank | Up Next |
| Kick Return TDs | 2 (2017) | School I | Record |
| Career | | | |
| Category | No. | Rank | Up Next |
| Receptions | 93 | 20th | 19. Harold Green, 94 (1986-89) |
| Receiving Yards | 1,250 | 23rd | 22. Damiere Byrd, 1,265 (2011-14) |
| 100-Yd Rec Gms | 5 | 9th | 7. Philip Logan, 6 (1974-77) |
| | | | 7. Troy Williamson, 6 (2002-04) |
| Kick Return Avg. | 33.0 | School Recor | d |
| Kick Return TDs | 3 | School Record | d |
| | | | |



CAREER VS. GEORGIA

• Caught three passes for 36 yards as a freshman in 2017

QUICK HITS

• Made one catch against Coastal Carolina, for 11 yards

• Ranked 25th nationally among FBS freshmen in 2017 with three receiving TDs

• Listed fourth among freshmen in the SEC in 2017 with 2.3 catches per game and sixth with 25.1 receiving yards per game

O. SMITH'S CAREER STATISTICS

| Year | GP/GS | Rec | Yds | Avg | TD | Long | |
|-------|-------|-----|-----|------|----|------|--|
| 2017 | 13/10 | 30 | 326 | 10.9 | 3 | 28 | |
| 2018 | 1/0 | 1 | 11 | 11.0 | 0 | 11 | |
| Total | 14/10 | .31 | 337 | 10.9 | .3 | 28 | |

O. SMITH'S SEASON HIGHS

| Receptions | 1 • Coastal Carolina, 2018 |
|-----------------|-----------------------------|
| Yards Receiving | 11 • Coastal Carolina, 2018 |
| Long Reception | 11 • Coastal Carolina, 2018 |

O. SMITH'S CAREER HIGHS

| Receptions | 5 • Florida, 2017 |
|----------------------|---------------------------|
| Yards Receiving | 60 • Florida, 2017 |
| Long Reception | 28 • Louisiana Tech, 2017 |
| Receiving Touchdowns | 1 • Kentucky, 2017 |
| | 1 • Louisiana Tech, 2017 |
| | 1 • Texas A&M, 2017 |

O. SMITH'S 2018 GAME-BY-GAME STATISTICS

| Opp. | GS | Rec | Yds | Avg | TD | Rush | Yds | Avg | TD |
|--------------------|-----|-----|-----|------|----|------|-----|-----|----|
| Coastal | | 1 | 11 | 11.0 | 0 | 0 | 0 | | 0 |
| Georgia | | | | | | | | | |
| Marshall | | | | | | | | | |
| <u>at Vanderbi</u> | ilt | | | | | | | | |
| at Kentuck | y | | | | | | | | |
| Missouri | - | | | | | | | | |
| Texas A&N | 1 | | | | | | | | |
| Tennessee | | | | | | | | | |
| at Ole Miss | 6 | | | | | | | | |
| <u>at Florida</u> | | | | | | | | | |
| Chattanoo | ga | | | | | | | | |
| at Clemson | i | | | | | | | | |



CAREER VS. GEORGIA

• Made two receptions last season for 28 yards

QUICK HITS

• Led the Gamecocks with 61 receiving yards on four catches vs. Coastal Carolina

- Ranked 25th nationally among FBS freshmen in 2017 with three receiving TDs
- Listed third among freshmen in the SEC with 2.4 catches per game and third with 34.1 receiving yards per game

S. SMITH'S CAREER STATISTICS

| -Receivi | ng– | | | | | | |
|--------------|-------------|-----|-----|------|----|------|---|
| Year | GP/GS | Rec | Yds | Avg | TD | Long | |
| 2017 | 12/7 | 29 | 409 | 14.1 | 3 | 53 | |
| 2018 | 1/1 | 4 | 61 | 15.2 | 0 | 20 | |
| Total | <i>13/8</i> | 33 | 470 | 14.2 | 3 | 53 | |
| -Kick Re | eturns– | | | | | | |
| Year | GP/GS | No. | Yds | Avg | TD | Long | |
| | | | | | | Long | |
| 2017 | 12/7 | 5 | 76 | 15.2 | 0 | 25 | |
| 2017 2018 | 12/7 1/1 | 5 | | • | 0 | 0 | _ |

S. SMITH'S SEASON HIGHS

| Receptions | 4 • Coastal Carolina, 2018 |
|-----------------|-----------------------------|
| Yards Receiving | 61 • Coastal Carolina, 2018 |
| Long Reception | 20 • Coastal Carolina, 2018 |

S. SMITH'S CAREER HIGHS

| Receptions | 5 • Vanderbilt, 2017 |
|----------------------|----------------------|
| Yards Receiving | 86 • Texas A&M, 2017 |
| Long Reception | 53 • Michigan, 2017 |
| Receiving Touchdowns | 1 • Texas A&M, 2017 |
| | 1 • Vanderbilt, 2017 |
| | 1 • Michigan, 2017 |
| Kick Returns | 3 • Michigan, 2017 |
| Kick Return Yards | 43 • Wofford, 2017 |
| Long Kick Return | 25 • Wofford, 2017 |
| | 25 • Michigan, 2017 |


S. SMITH'S 2018 GAME-BY-GAME STATISTICS

| Opp. | GS | Rec | Yds | Avg | TD | Rush | Yds | Avg | TD |
|--------------------|----|-----|-----|------|----|------|-----|-----|----|
| Coastal | * | 4 | 61 | 15.2 | 0 | 0 | 0 | | 0 |
| <u>Georgia</u> | | | | | | | | | |
| Marshall | | | | | | | | | |
| <u>at Vanderbi</u> | lt | | | | | | | | |
| <u>at Kentucky</u> | 7 | | | | | | | | |
| Missouri | | | | | | | | | |
| Texas A&M | - | | | | | | | | |
| Tennessee | | | | | | | | | |
| <u>at Ole Miss</u> | | | | | | | | | |
| <u>at Florida</u> | | | | | | | | | |
| Chattanoog | a | | | | | | | | |
| at Clemson | | | | | | | | | |



PLAYER NOTES - WR/TE





QUICK HITS

• Made two receptions for 10 yards in his debut, against Coastal Carolina

• U.S. Army All-American Bowl participant who also competed at The Opening Finals camp

 \bullet Ranked as the No. 25 wide receiver prospect in the country in 247's national composite rankings, and 146th-best prospect nationally

• Rivals ranks him as the 24th-best player in Georgia, the 37th-best wide receiver in the country and No. 191 overall

VANN'S CAREER STATISTICS

| Year | GP/GS | Rec | Yds | Avg | TD | Long |
|------|-------|-----|-----|-----|----|------|
| 2018 | 1/0 | 2 | 10 | 5.0 | 0 | 8 |

VANN'S SEASON HIGHS

| Receptions | 2 • Coastal Carolina, 2018 |
|-----------------|-----------------------------|
| Yards Receiving | 10 • Coastal Carolina, 2018 |
| Long Reception | 8 • Coastal Carolina, 2018 |

VANN'S CAREER HIGHS

| Receptions | 2 • Coastal Carolina, 2018 |
|-----------------|-----------------------------|
| Yards Receiving | 10 • Coastal Carolina, 2018 |
| Long Reception | 8 • Coastal Carolina, 2018 |

VANN'S 2018 GAME-BY-GAME STATISTICS

| Opp. | GS | Rec | Yds | Avg | TD | Rush | Yds | Avg | TD |
|---------------------|----|-----|-----|-----|----|------|-----|-----|----|
| Coastal | | 2 | 10 | 5.0 | 0 | 0 | 0 | | 0 |
| <u>Georgia</u> | | | | | | | | | |
| Marshall | | | | | | | | | |
| <u>at Vanderbil</u> | t | | | | | | | | |
| <u>at Kentucky</u> | | | | | | | | | |
| Missouri | | | | | | | | | |
| Texas A&M | | | | | | | | | |
| Tennessee | | | | | | | | | |
| <u>at Ole Miss</u> | | | | | | | | | |
| <u>at Florida</u> | | | | | | | | | |
| <u>Chattanoog</u> | a | | | | | | | | |
| at Clemson | | | | | | | | | |



JACOB 40 AUGUST TE | 6-6 | 252 | SR | 3L Columbia, S.C. (Cardinal Newman/Fork Union)

• 2016, 2017 SEC Academic Honor Roll

CAREER VS. GEORGIA

 \bullet Hauled in one pass for a 10-yard gain in 2015 and one reception for eight yards in 2016

QUICK HITS

- Was placed on scholarship at the start of the 2016 spring season
- Set career highs with six receptions and 68 yards in 2017

• Has played in 26 consecutive games at the start of 2018

| AUGU | ST'S CARE | ER STAT | ISTICS | | | |
|-------|-----------|---------|--------|------|----|------|
| Year | GP/GS | Rec | Yds | Avg | TD | Long |
| 2015 | 5/3 | 4 | 38 | 9.5 | 1 | 13 |
| 2016 | 13/1 | 5 | 52 | 10.4 | 0 | 29 |
| 2017 | 13/3 | 6 | 68 | 11.3 | 0 | 19 |
| 2018 | 1/0 | 0 | 0 | | 0 | |
| Total | 32/7 | 15 | 158 | 10.5 | 1 | 29 |

AUGUST'S SEASON HIGHS

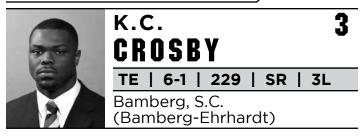
| Receptions | |
|-----------------|--|
| Yards Receiving | |
| Long Reception | |
| | |

AUGUST'S CAREER HIGHS

| Receptions | 2 • UCF, 2015 |
|----------------------|-------------------------|
| | 2 • East Carolina, 2016 |
| | 2 • Tennessee, 2017 |
| Yards Receiving | 29 • Kentucky, 2016 |
| Long Reception | 29 • Kentucky, 2016 |
| Receiving Touchdowns | 1 • UCF, 2015 |

AUGUST'S 2018 GAME-BY-GAME STATISTICS

| Opp. | GS | Rec | Yds | Avg | TD | Rush | Yds | Avg | TD |
|-------------------|-----|-----|-----|-----|----|------|-----|-----|----|
| Coastal | | 0 | 0 | | 0 | 0 | 0 | | 0 |
| <u>Georgia</u> | | | | | | | | | |
| Marshall | | | | | | | | | |
| at Vanderbi | ilt | | | | | | | | |
| <u>at Kentuck</u> | y | | | | | | | | |
| Missouri | | | | | | | | | |
| Texas A&N | 1 | | | | | | | | |
| Tennessee | | | | | | | | | |
| at Ole Miss | i | | | | | | | | |
| at Florida | | | | | | | | | |
| Chattanoo | ga | | | | | | | | |
| at Clemson | 0 | | | | | | | | |



• 2018 John Mackey Award Watch List

CAREER VS. GEORGIA

 \bullet Caught three passes for 17 yards in 2016 before missing the 2017 game with an injury

QUICK HITS

• Caught one pass for 14 yards against Coastal Carolina

Missed the final six games of the 2017 regular season after suffering a broken leg vs.
Arkansas, though he returned for limited duty in the Outback Bowl win over Michigan
Enters the season ranked seventh in Carolina history among tight ends with four receiving touchdowns

CROSBY'S CAREER STATISTICS

| Year | GP/GS | Rec | Yds | Awa | TD | Long |
|--------------|-------|-----|-----|------------|----|------|
| | | Rec | 145 | Avg | 10 | Long |
| <u>2014*</u> | 1/0 | 0 | 0 | 0.0 | 0 | |
| 2015 | 10/0 | 0 | 0 | 0.0 | 0 | |
| 2016 | 13/9 | 23 | 217 | 9.4 | 4 | 35 |
| 2017 | 7/1 | 2 | 11 | 6.5 | 0 | 6 |
| 2018 | 1/1 | 1 | 14 | 14.0 | 0 | 14 |
| Total | 31/11 | 26 | 242 | <i>9.3</i> | 4 | 35 |
| * 0 | , ,,, | | | | | |

* - Granted a redshirt season

CROSBY'S SEASON HIGHS

| Receptions | 1 • Coastal Carolina, 2018 |
|-----------------|-----------------------------|
| Yards Receiving | 14 • Coastal Carolina, 2018 |
| Long Reception | 14 • Coastal Carolina, 2018 |

CROSBY'S CAREER HIGHS

| Receptions | 4 • East Carolina, 2016 |
|----------------------|-------------------------|
| | 4 • Texas A&M, 2016 |
| Yards Receiving | 51 • Texas A&M, 2016 |
| Long Reception | 35 • Tennessee, 2016 |
| Receiving Touchdowns | 1 • 4 times |

CROSBY'S 2018 GAME-BY-GAME STATISTICS

| Opp. | GS | Rec | Yds | Avg | TD | Rush | Yds | Avg | TD |
|--------------|----|-----|-----|------|----|------|-----|-----|----|
| Coastal | * | 1 | 14 | 14.0 | 0 | 0 | 0 | | 0 |
| Georgia | | | | | | | | | |
| Marshall | | | | | | | | | |
| at Vanderbil | t | | | | | | | | |
| at Kentucky | | | | | | | | | |
| Missouri | | | | | | | | | |
| Texas A&M | | | | | | | | | |
| Tennessee | | | | | | | | | |
| at Ole Miss | | | | | | | | | |
| at Florida | | | | | | | | | |
| Chattanoog | a | | | | | | | | |
| at Clemson | | | | | | | | | |

CROSBY IN THE CAROLINA RECORD BOOKS

| Single-Season (Tight Ends) | | | | | | | | |
|----------------------------|------------|------|----------------------------------|--|--|--|--|--|
| Category | No. (Year) | Rank | Up Next | | | | | |
| Receiving TDs | 4 (2016) | 2nd | | | | | | |
| Career (Tight Ends | s) | | | | | | | |
| Category | No. | Rank | Up Next | | | | | |
| Receiving TDs | 4 | 8th | 7. Wesleye Saunders, 6 (2007-09) | | | | | |



KYLE 84 MARKWAY TE | 6-4 | 242 | JR | 1L St. Louis, Mo. (St. John Vianney) St. Louis, Mo.

QUICK HITS

• Looking for a return to form in 2018 after missing most of the past two seasons with injuries

 \bullet Played in all 12 games as a freshman in 2015 with catches against Missouri, Texas A&M and Florida

MARKWAY'S CAREER STATISTICS

| Year | GP/GS | Rec | Yds | Avg | TD | Long | |
|-------------------------------|-------|-----|-----|------|----|------|--|
| 2015 | 12/1 | 3 | 57 | 19.0 | 0 | 27 | |
| 2016* | 0/0 | 0 | 0 | | 0 | | |
| 2017 | 2/0 | 0 | 0 | | 0 | | |
| 2018 | 1/0 | 0 | 0 | | 0 | | |
| Total | 15/1 | 3 | 57 | 19.0 | 0 | 27 | |
| * - Granted a redshirt season | | | | | | | |

MARKWAY'S SEASON HIGHS

| Receptions | |
|-----------------|--|
| Yards Receiving | |
| Long Reception | |
| | |

MARKWAY'S CAREER HIGHS

| Receptions | 1 • Missouri, 2015 |
|-----------------|----------------------|
| | 1 • Texas A&M, 2015 |
| | 1 • Florida, 2015 |
| Yards Receiving | 27 • Texas A&M, 2015 |
| Long Reception | 27 • Texas A&M, 2015 |



• 2016, 2017 SEC Academic Honor Roll

CAREER VS. GEORGIA

• Picked up his first career reception, for 18 yards, in 2016

QUICK HITS

• Scored his first career touchdown, an eight-yard grab, in the Coastal win

POLLARD'S CAREER STATISTICS

| Year | GP/GS | Rec | Yds | Avg | TD | Long |
|-------|-------|-----|-----|------|----|------|
| 2016 | 12/0 | 1 | 18 | 18.0 | 0 | 18 |
| 2017 | 13/0 | 1 | 4 | 4.0 | 0 | 4 |
| 2018 | 1/0 | 2 | 12 | 6.0 | 1 | 8 |
| Total | 26/0 | 4 | 34 | 8.5 | 1 | 18 |

POLLARD'S SEASON HIGHS

| Receptions | <u>2 • Coastal Carolina, 2018</u> |
|----------------------|-----------------------------------|
| Yards Receiving | 12 • Coastal Carolina, 2018 |
| Long Reception | 8 • Coastal Carolina, 2018 |
| Receiving Touchdowns | 1 • Coastal Carolina, 2018 |

POLLARD'S CAREER HIGHS

| Receptions | 2 • Coastal Carolina, 2018 |
|----------------------|----------------------------|
| Yards Receiving | 18 • Georgia, 2016 |
| Long Reception | 18 • Georgia, 2016 |
| Receiving Touchdowns | 1 • Coastal Carolina, 2018 |



Preseason 2nd Team All-SEC - Athlon Sports

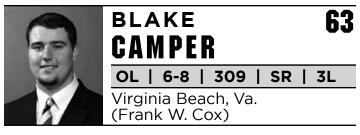
- Preseason 3rd Team All-SEC Coaches
- Preseason 3rd Team All-SEC SEC Media
- 2015 SEC All-Freshman Team Coaches
- 2017 SEC Academic Honor Roll

QUICK HITS

- Started at left guard vs. Coastal Carolina
- Has played in 35 games over the past three seasons, making 27 starts (16 at left guard, eight at right tackle and three at center)

BAILEY'S CAREER STATISTICS

GP/GS: 2015: 12/5 **2016:** 13/13 **2017:** 9/8 **2018:** 1/1 **Total:** 35/27



QUICK HITS

• Started at right tackle vs. Coastal Carolina

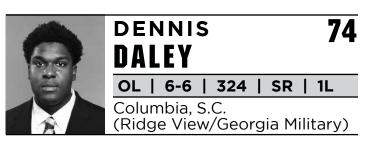
 \bullet Owns five career starts at the right tackle position, including nods against Tennessee and Michigan in 2017

CAMPER'S CAREER STATISTICS

GP/GS: 2015: 12/1 **2016:** 6/1 **2017:** 13/2 **2018:** 1/1

Total: 32/5

Total: 13/12



• 2017 SEC Academic Honor Roll

QUICK HITS

- Started at left tackle vs. Coastal Carolina
- Debuted against Missouri in 2016 and earned his first start against Kentucky the week after; has remained in the starting lineup ever since
- Earned JUCO All-America honors in his final season at Georgia Military College

DALEY'S CAREER STATISTICS GP/GS: 2017: 12/11 | 2018: 1/1



CHANDLER 60 FARRELL OL | 6-3 | 290 | SO | 1L Summerville, S.C. (Summerville)

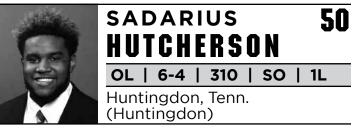
• 2017 SEC Academic Honor Roll

QUICK HITS

- Played at center vs. Coastal Carolina
- Saw action in the second half of 2017 victories over Arkansas and Wofford

FARRELL'S CAREER STATISTICS GP/GS: 2017: 2/0 | 2018: 1/0

Total: 3/0



• 2017 SEC Academic Honor Roll

QUICK HITS

- Started at right guard vs. Coastal Carolina
- Made his collegiate debut in the 2017 Louisiana Tech win and went on to play in the season's final 10 games

HUTCHERSON'S CAREER STATISTICS

GP/GS: 2017: 10/4 **2018:** 1/1

Total: 11/5

(Latta)





2018 Rimington Award Watch List

• 2014, 2015 SEC Academic Honor Roll

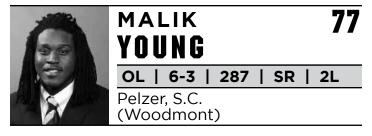
QUICK HITS

• Started at center vs. Coastal Carolina

• Owns 14 career starts, including 10 at left guard, three at right guard and one at center

STANLEY'S CAREER STATISTICS

Total: 26/14 **GP/GS: 2015:** 12/0 | **2016:** 1/1* | **2017:** 12/12 | **2018:** 1/1 * - Granted a redshirt season



QUICK HITS

• Saw action at left tackle vs. Coastal Carolina

• Started four games in 2017 (two at left tackle, two at right tackle) before injuring his ankle against Texas A&M

• Briefly transitioned to the defensive side of the ball during 2018 spring camp before moving back to offense for the start of fall camp

YOUNG'S CAREER STATISTICS

GP/GS: 2015: 3/0 **2016:** 13/8 **2017:** 5/4 **2018:** 1/0 Total: 22/12



96 JOSH BELK DL | 6-3 | 359 I FR TR Richburg, S.C. (Lewisville/Clemson)

QUICK HITS

72

2L

• Made one tackle in his college debut, a win over Coastal Carolina.

• Granted immediate eligibility by the NCAA after transferring from Clemson after the 2018 spring semester

• A national top-100 player by ESPN.com, he ranks No. 88 nationally, second in the state of South Carolina and the fifth-best among defensive tackles in the nation by that website

• Rated No. 139 nationally by Rivals, including No. 3 in the state and No. 11 nationally among defensive tackles

• Played in the U.S. Army All-America Game

BELK'S CAREER STATISTICS

Year GP/GS UT AT TT TFL QBS INT PBU QBH FF FR 2018 1/0 0 1 0.0-0 0.0-0 0 0 0 0 0

BELK'S SEASON HIGHS

Tackles

1 • Coastal Carolina, 2018

BELK'S CAREER HIGHS Tackles

1 • Coastal Carolina, 2018

BELK'S 2018 GAME-BY-GAME STATISTICS

| Орр. | GS | UT | AT | TT | TFL | QBS | Misc. |
|--------------|----|----|----|----|-----|-----|-------|
| Coastal | | 0 | 1 | 1 | | | |
| Georgia | | | | | | | |
| Marshall | | | | | | | |
| at Vanderbil | t | | | | | | |
| at Kentucky | | | | | | | |
| Missouri | | | | | | | |
| Texas A&M | | | | | | | |
| Tennessee | | | | | | | |
| at Ole Miss | | | | | | | |
| at Florida | | | | | | | |
| Chattanooga | ı | | | | | | |
| at Clemson | | | | | | | |





QUICK HITS

• Saw significant snaps against Coastal Carolina, tallying one tackle for loss

• Talented athlete who has made some strides after overcoming a rash of injuries that limited his activity early in his career

• Moved into the regular defensive line rotation for the first time in 2017, appearing in seven of the season's final eight games and tallying three solo stops against Clemson

BLACKSHEAR'S CAREER STATISTICS

| Year | GP/GS | UT | AT | ΤТ | TFL | QBS | INT | PBU | QBH | FF | FR |
|-------------------------------|-------|----|----|----|-------|-------|-----|-----|-----|----|----|
| 2015* | 2/0 | 1 | 1 | 2 | 0.0-0 | 0.0-0 | 0 | 0 | 0 | 0 | 0 |
| 2016 | 9/0 | 2 | 0 | 2 | 1.0-1 | 0.0-0 | 0 | 0 | 0 | 0 | 0 |
| 2017 | 8/0 | 4 | 2 | 6 | 0.0-0 | 0.0-0 | 0 | 0 | 0 | 0 | 0 |
| 2018 | 1/0 | 1 | 0 | 1 | 1.0-1 | 0.0-0 | 0 | 0 | 0 | 0 | 0 |
| Total | 20/0 | 8 | 3 | 11 | 2.0-2 | 0.0-0 | 0 | 0 | 0 | 0 | 0 |
| * - Granted a redshirt season | | | | | | | | | | | |

BLACKSHEAR'S SEASON HIGHS

| Tackles | 1 • Coastal Carolina, 2018 |
|------------------|------------------------------|
| Tackles for Loss | 1.0 • Coastal Carolina, 2018 |
| | |

BLACKSHEAR'S CAREER HIGHS

| Tackles | 3 • Clemson, 2017 |
|------------------|-------------------------------|
| Tackles for Loss | 1.0 • Mississippi State, 2016 |
| | 1.0 • Coastal Carolina, 2018 |

BLACKSHEAR'S 2018 GAME-BY-GAME STATISTICS

| Opp. | GS | UT | AT | TT | TFL | QBS | Misc. |
|---------------------|----|----|----|----|-------|-----|-------|
| Coastal | | 1 | 0 | 1 | 1.0-1 | | |
| Georgia | | | | | | | |
| Marshall | | | | | | | |
| <u>at Vanderbil</u> | t | | | | | | |
| <u>at Kentucky</u> | | | | | | | |
| Missouri | | | | | | | |
| Texas A&M | | | | | | | |
| Tennessee | | | | | | | |
| at Ole Miss | | | | | | | |
| <u>at Florida</u> | | | | | | | |
| Chattanoog | a | | | | | | |
| at Clemson | | | | | | | |





QUICK HITS

• Made his Gamecock debut against Coastal Carolina

• Credited with 22 tackles, including 9.0 tackles for loss and 4.0 sacks in 2017 at Georgia Military

• Considered the 13th best JUCO defensive tackle in the country and No. 47 overall last season

ELLIS' CAREER STATISTICS

| Year | GP/GS | UT | AT | TT | TFL | QBS | INT | PBU | QBH | FF | FR | |
|------|-------|----|----|----|-------|-------|-----|-----|-----|----|----|--|
| 2018 | 1/0 | 0 | 0 | 0 | 0.0-0 | 0.0-0 | 0 | 0 | 0 | 0 | 0 | |

ELLIS' SEASON HIGHS

Tackles

ELLIS' CAREER HIGHS

Tackles

ELLIS' 2018 GAME-BY-GAME STATISTICS

| Opp. | GS | UT | AT | ТТ | TFL | QBS | Misc. |
|--------------|----|----|----|----|-----|-----|-------|
| Coastal | | 0 | 0 | 0 | | | |
| Georgia | | | | | | | |
| Marshall | | | | | | | |
| at Vanderbil | t | | | | | | |
| at Kentucky | | | | | | | |
| Missouri | | | | | | | |
| Texas A&M | | | | | | | |
| Tennessee | | | | | | | |
| at Ole Miss | | | | | | | |
| at Florida | | | | | | | |
| Chattanooga | ι | | | | | | |
| at Clemson | - | | | | | | |



QUICK HITS

• Made two tackles in his Gamecock debut, a win over Coastal Carolina

• Named the Class AA Defensive Player of the Year and first-team all-state while prepping at Hapeville Charter Academy in Atlanta

• Ranked as the 10th-best strong-side defensive end in the nation and the 29th-best player in the state of Georgia by 247's national composite rankings

• Rivals ranked him as the 36th-best player in Georgia and the 24th-best strong-side defensive end in the nation

ENAGBARE'S CAREER STATISTICS

| Year | GP/GS | UT | AT | TT | TFL | QBS | INT | PBU | QBH | FF | FR | |
|-------------|-------|----|----|----|-------|-------|-----|-----|-----|----|----|--|
| <u>2018</u> | 1/0 | 1 | 1 | 2 | 0.0-0 | 0.0-0 | 0 | 0 | 0 | 0 | 0 | |

ENAGBARE'S SEASON HIGHS

Tackles

2 • Coastal Carolina, 2018

ENAGBARE'S CAREER HIGHS

Tackles

2 • Coastal Carolina, 2018

ENAGBARE'S 2018 GAME-BY-GAME STATISTICS ODD. GS UT AT TT TFL OBS

| Opp. | GS | UT | AT | TT | TFL | QBS | Misc. | |
|--------------|----|----|----|----|-----|-----|-------|--|
| Coastal | | 1 | 1 | 2 | | | | |
| Georgia | | | | | | | | |
| Marshall | | | | | | | | |
| at Vanderbil | t | | | | | | | |
| at Kentucky | | | | | | | | |
| Missouri | | | | | | | | |
| Texas A&M | | | | | | | | |
| Tennessee | | | | | | | | |
| at Ole Miss | | | | | | | | |
| at Florida | | | | | | | | |
| Chattanoog | a | | | | | | | |
| at Clemson | | | | | | | | |
| | | | | | | | | |



• 2016, 2017 SEC Academic Honor Roll

CAREER VS. GEORGIA

• Logged one tackle in 2017

QUICK HITS

- Made one tackle in the win over Coastal Carolina
- Saw his role gradually increase over the course of the 2017 season, culminating with a career day in the Outback Bowl win over Michigan
- Credited with a career-high seven tackles including 2.0 tackles for loss against the Wolverines

• Named the Harold White GPA Award winner for the defense at the Garnet & Black spring game

FENNELL'S CAREER STATISTICS

| Year | GP/GS | UT | AT | TT | TFL | QBS | INT | PBU | QBH | FF | FR | |
|-------|-------|----|----|----|--------|--------|-----|-----|-----|----|----|--|
| 2016 | 6/0 | 1 | 0 | 1 | 0.0-0 | 0.0-0 | 0 | 0 | 0 | 0 | 0 | |
| 2017 | 13/2 | 20 | 8 | 28 | 5.5-26 | 3.0-18 | 0 | 0 | 0 | 0 | 0 | |
| 2018 | 1/0 | 0 | 1 | 1 | 0.0-0 | 0.0-0 | 0 | 0 | 0 | 0 | 0 | |
| Total | 20/2 | 21 | 9 | 30 | 5.5-26 | 3.0-18 | 0 | 0 | 0 | 0 | 0 | |

FENNELL'S SEASON HIGHS Tackles

1 • Coastal Carolina, 2018

FENNELL'S CAREER HIGHS

| Tackles | 7 • Michigan, 2017 |
|------------------|----------------------------|
| Tackles for Loss | 2.0 • Michigan, 2016 |
| Sacks | 1.0 • Louisiana Tech, 2017 |
| | 1.0 • Tennessee, 2017 |
| | 1.0 • Florida, 2017 |

FENNELL'S 2018 GAME-BY-GAME STATISTICS

| Opp. | GS | UT | AT | ТТ | TFL | QBS | Misc. |
|--------------------|----|----|----|----|-----|-----|-------|
| Coastal | | 0 | 1 | 1 | | | |
| <u>Georgia</u> | | | | | | | |
| Marshall | | | | | | | |
| at Vanderbi | lt | | | | | | |
| <u>at Kentucky</u> | 7 | | | | | | |
| Missouri | | | | | | | |
| Texas A&M | | | | | | | |
| Tennessee | | | | | | | |
| at Ole Miss | | | | | | | |
| <u>at Florida</u> | | | | | | | |
| Chattanoog | a | | | | | | |
| at Clemson | | | | | | | |





QUICK HITS

- Came up with one tackle in the Coastal Carolina win
- Saw action in the final 11 games of his freshman season in 2017

• Made two tackles against both Wofford and Clemson with his first career sack coming against the Terriers

JOHNSON'S CAREER STATISTICS

| Year | GP/GS | UT | AT | TT | TFL | QBS | INT | PBU | QBH | FF | FR | |
|-------|-------|----|----|----|--------|--------|-----|-----|-----|----|----|--|
| 2017 | 11/0 | 4 | 1 | 5 | 1.0-12 | 1.0-12 | 0 | 0 | 2 | 0 | 0 | |
| 2018 | 1/0 | 0 | 1 | 1 | 0.0-0 | 0.0-0 | 0 | 0 | 0 | 0 | 0 | |
| Total | 12/0 | 4 | 2 | 6 | 1.0-12 | 1.0-12 | 0 | 0 | 2 | 0 | 0 | |

JOHNSON'S SEASON HIGHS

| Tackles | 1 • Coastal Carolina, 2018 |
|---------|----------------------------|
| | |

JOHNSON'S CAREER HIGHS

| Tackles | 2 • Wofford, 2017 |
|------------------|---------------------|
| | 2 • Clemson, 2017 |
| Tackles for Loss | 1.0 • Wofford, 2017 |
| Sacks | 1.0 • Wofford, 2017 |
| QB Hurries | 1 • Texas A&M, 2017 |
| | 1 • Florida, 2017 |

JOHNSON'S 2018 GAME-BY-GAME STATISTICS

| Opp. | GS | UT | AT | TT | TFL | QBS | Misc. | |
|---------------------|----|----|----|----|-----|-----|-------|--|
| <u>Coastal</u> | | 0 | 1 | 1 | | | | |
| <u>Georgia</u> | | | | | | | | |
| Marshall | | | | | | | | |
| at Vanderbil | t | | | | | | | |
| <u>at Kentucky</u> | | | | | | | | |
| Missouri | | | | | | | | |
| Texas A&M | | | | | | | | |
| Tennessee | | | | | | | | |
| at Ole Miss | | | | | | | | |
| <u>at Florida</u> | | | | | | | | |
| <u>Chattanoog</u> a | a | | | | | | | |
| at Clemson | | | | | | | | |
| | | | | | | | | |



JAVON KINLAW DL | 6-6 | 305 | JR I 1L Charleston, S.C. (Goose Creek/Jones C.C.)

• 2018 Preseason 3rd Team All-SEC - Athlon Sports

CAREER VS. GEORGIA

• Made three tackles and picked up a fumble in 2017

QUICK HITS

• Had a big game in the season-opening win over Coastal Carolina, with a career-best five tackles and his first career half-sack

• Saw his impact increase toward the end of the 2017 season, including four-tackle days against Florida and Wofford and a crucial fumble recovery in the Outback Bowl win over Michigan

J. KINLAW'S CAREER STATISTICS

| Year | GP/GS | UT | AT | TT | TFL | QBS | INT | PBU | QBH | FF | FR | |
|-------|-------|----|----|----|--------|-------|-----|-----|-----|----|----|--|
| 2017 | 13/10 | 12 | 8 | 20 | 2.0-7 | 0.0-0 | 0 | 3 | 0 | 1 | 2 | |
| 2018 | 1/1 | 4 | 1 | 5 | 1.5-3 | 0.5-2 | 0 | 0 | 0 | 0 | 0 | |
| Total | 14/11 | 16 | 9 | 25 | 3.5-10 | 0.5-2 | 0 | 3 | 0 | 1 | 2 | |

J. KINLAW'S SEASON HIGHS

| Tackles | 5 • Coastal Carolina, 2018 |
|------------------|------------------------------|
| Tackles for Loss | 1.5 • Coastal Carolina, 2018 |
| Sacks | 0.5 • Coastal Carolina, 2018 |

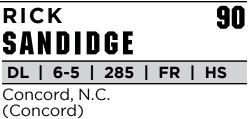
J. KINLAW'S CAREER HIGHS

| Tackles | 5 • Coastal Carolina, 2018 |
|---------------------|------------------------------|
| Tackles for Loss | 1.5 • Coastal Carolina, 2018 |
| Sacks | 0.5 • Coastal Carolina, 2018 |
| Pass Breakups | 2 • Missouri, 2017 |
| Forced Fumbles | 1 • Michigan, 2017 |
| Fumble Recoveries | 1 • Georgia, 2017 |
| | 1 • Michigan, 2017 |
| Blocked Field Goals | 1 • Missouri, 2017 |
| | |

J. KINLAW'S 2018 GAME-BY-GAME STATISTICS

| Орр. | GS | UT | AT | ТТ | TFL | QBS | Misc. |
|--------------------|----|----|----|----|-------|-------|-------|
| Coastal | * | 4 | 1 | 5 | 1.5-3 | 0.5-2 | |
| <u>Georgia</u> | | | | | | | |
| Marshall | | | | | | | |
| <u>at Vanderbi</u> | lt | | | | | | |
| <u>at Kentucky</u> | 7 | | | | | | |
| Missouri | | | | | | | |
| Texas A&M | | | | | | | |
| Tennessee | | | | | | | |
| at Ole Miss | | | | | | | |
| <u>at Florida</u> | | | | | | | |
| Chattanoog | a | | | | | | |
| at Clemson | · | | | | | | |





QUICK HITS

• Logged one tackle in his collegiate debut against Coastal Carolina

Participated in the Shrine Bowl of the Carolinas

• Rivals ranks him as the second-best defensive tackle in the country, the third-best player in the state and No. 45 nationally

• Considered the sixth-best player in North Carolina, the 14th-best defensive tackle in the country and No. 141 overall by 247Sports composite ranking

SANDIDGE'S CAREER STATISTICS

| Year GP/GS | UT | AT | TT | TFL | QBS | INT | PBU | QBH | FF | FR | |
|------------|----|----|----|-------|-------|-----|-----|-----|----|----|--|
| 2018 1/0 | 1 | 0 | 1 | 0.0-0 | 0.0-0 | 0 | 0 | 0 | 0 | 0 | |

SANDIDGE'S SEASON HIGHS

Tackles

Tackles

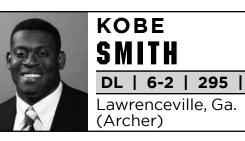
1 • Coastal Carolina, 2018

SANDIDGE'S CAREER HIGHS

1 • Coastal Carolina, 2018

SANDIDGE'S 2018 GAME-BY-GAME STATISTICS

| Opp. | GS | UT | AT | TT | TFL | QBS | Misc. | |
|---------------------|----|----|----|----|-----|-----|-------|--|
| Coastal | | 1 | 0 | 1 | | | | |
| <u>Georgia</u> | | | | | | | | |
| Marshall | | | | | | | | |
| at Vanderbil | t | | | | | | | |
| <u>at Kentucky</u> | | | | | | | | |
| Missouri | | | | | | | | |
| Texas A&M | | | | | | | | |
| Tennessee | | | | | | | | |
| <u>at Ole Miss</u> | | | | | | | | |
| <u>at Florida</u> | | | | | | | | |
| <u>Chattanoog</u> a | a | | | | | | | |
| at Clemson | | | | | | | | |
| | | | | | | | | |



• 2017 SEC Academic Honor Roll

QUICK HITS

Tackles

• Came up with one tackle in the Coastal Carolina win

• Named the Harold White GPA Award winner for the defense at the 2018 Garnet & Black spring game

• Played in all 13 games as a sophomore in 2017, tallying 13 tackles, 1.5 tackles for loss and a quarterback hurry

K. SMITH'S CAREER STATISTICS

| Year | GP/GS | UT | AT | ТТ | TFL | QBS | INT | PBU | QBH | FF | FR |
|-------|-------|----|----|----|-------|-------|-----|-----|-----|----|----|
| 2016 | 11/0 | 2 | 2 | 4 | 0.0-0 | 0.0-0 | 0 | 0 | 0 | 0 | 0 |
| 2017 | 13/0 | 6 | 7 | 13 | 1.5-2 | 0.0-0 | 0 | 0 | 1 | 0 | 0 |
| 2018 | 1/0 | 1 | 0 | 1 | 0.0-0 | 0.0-0 | 0 | 0 | 0 | 0 | 0 |
| Total | 25/0 | 9 | 9 | 18 | 1.5-2 | 0.0-0 | 0 | 0 | 1 | 0 | 0 |

K. SMITH'S SEASON HIGHS

1 • Coastal Carolina, 2018

95

2L

JR

K. SMITH'S CAREER HIGHS

| Tackles | 2 • 5 times |
|-------------------|-----------------------|
| Tackles for Loss | 1.0 • Texas A&M, 2017 |
| <u>QB Hurries</u> | 1 • Florida, 2017 |

K. SMITH'S 2018 GAME-BY-GAME STATISTICS



JR



CAREER VS. GEORGIA

• Came up with four tackles in 2017 as a freshman

QUICK HITS

• Tallied one tackle in the win over Coastal Carolina

• Played in all 13 games last season, making 23 stops with 3.0 tackles for loss and a pair of sacks

• Set his career high with four tackles at Georgia and logged sacks against Florida and Clemson

STERLING'S CAREER STATISTICS

| Year | GP/GS | UT | AT | TT | TFL | QBS | INT | PBU | QBH | FF | FR |
|-------|-------|----|----|----|--------|--------|-----|-----|-----|----|----|
| 2017 | 13/0 | 12 | 11 | 23 | 3.0-18 | 2.0-16 | 0 | 0 | 2 | 0 | 0 |
| 2018 | | | | | | | | | | | |
| Total | 13/0 | 12 | 11 | 23 | 3.0-18 | 2.0-16 | 0 | 0 | 2 | 0 | 0 |

STERLING'S SEASON HIGHS

Tackles

<u>1 • Coastal Carolina, 2018</u> **THOM** <u>Tackles</u>

STERLING'S CAREER HIGHS

| STERENTO S CAREER THOUS | |
|-------------------------|---------------------|
| Tackles | 4 • Georgia, 2017 |
| Tackles for Loss | 1.0 • Florida, 2017 |
| | 1.0 • Clemson, 2017 |
| Sacks | 1.0 • Florida, 2017 |
| | 1.0 • Clemson, 2017 |
| QB Hurries | 1 • Missouri, 2017 |
| | 1 • Florida, 2017 |

STERLING'S 2018 GAME-BY-GAME STATISTICS

| Орр. | GS | UT | AT | TT | TFL | QBS | Misc. | |
|---------------------|----|----|----|----|-----|-----|-------|--|
| Coastal | | 1 | 0 | 1 | | | | |
| Georgia | | | | | | | | |
| Marshall | | | | | | | | |
| <u>at Vanderbil</u> | t | | | | | | | |
| <u>at Kentucky</u> | | | | | | | | |
| Missouri | | | | | | | | |
| Texas A&M | | | | | | | | |
| Tennessee | | | | | | | | |
| at Ole Miss | | | | | | | | |
| <u>at Florida</u> | | | | | | | | |
| Chattanooga | a | | | | | | | |
| at Clemson | | | | | | | | |



CAREER VS. GEORGIA

- Logged one tackle in 2016
- Had a big day in last season's matchup, with seven tackles, including 1.5 TFL

THOMAS

Miami, Fla. (Miami Central)

DL | 6-2 | 276

QUICK HITS

• Got the start and made one tackle in the Coastal Carolina victory

KEIR

- Played in all 13 games making 11 starts last season, when he was primarily used at defensive end, but also slid into the interior of the line
- Credited with 38 tackles including 4.5 tackles for loss and a pair of sacks in 2017

THOMAS' CAREER STATISTICS

| Year | GP/GS | UT | AT | ТТ | TFL | QBS | INT | PBU | QBH | FF | FR | |
|-------|-------|----|----|----|--------|--------|-----|-----|-----|----|----|---|
| 2016 | 13/2 | 15 | 9 | 24 | 4.0-15 | 2.0-7 | 0 | 0 | 1 | 1 | 0 | |
| 2017 | 13/11 | 17 | 21 | 38 | 4.5-11 | 2.0-3 | 0 | 0 | 3 | 1 | 0 | |
| 2018 | 1/1 | 1 | 0 | 1 | 0.0-0 | 0.0-0 | 0 | 0 | 0 | 0 | 0 | |
| Total | 27/14 | 33 | 30 | 63 | 8.5-26 | 4.0-10 | 0 | 0 | 4 | 2 | 0 | _ |

THOMAS' SEASON HIGHS

1 • Coastal Carolina, 2018

5

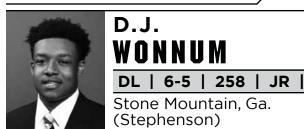
2L

THOMAS' CAREER HIGHS

| Tackles | 7 • Georgia, 2017 |
|------------------|----------------------|
| Tackles for Loss | 2.0 • NC State, 2017 |
| Sacks | 1.0 • 4 times |
| QB Hurries | 1 • 4 times |
| Forced Fumbles | 1 • UMass, 2016 |
| | 1 • Tennessee, 2017 |

THOMAS' 2018 GAME-BY-GAME STATISTICS

| Opp. | GS | UT | AT | TT | TFL | QBS | Misc. | |
|--------------|----|----|----|----|-----|-----|-------|--|
| Coastal | * | 1 | 0 | 1 | | | | |
| Georgia | | | | | | | | |
| Marshall | | | | | | | | |
| at Vanderbil | t | | | | | | | |
| at Kentucky | | | | | | | | |
| Missouri | | | | | | | | |
| Texas A&M | | | | | | | | |
| Tennessee | | | | | | | | |
| at Ole Miss | | | | | | | | |
| at Florida | | | | | | | | |
| Chattanoog | a | | | | | | | |
| at Clemson | | | | | | | | |



- 2018 Chuck Bednarik Award Watch List
- 2018 Ted Hendricks Award Watch List
- 2018 Preseason 3rd Team All-SEC Athlon Sports
- 2016 2nd Team Freshman All-SEC Athlon Sports
- SEC Defensive Player of the Week 10/9/17, 10/16/17
- 2017 SEC Academic Honor Roll

CAREER VS. GEORGIA

- Tallied one tackle in the 2016 game
- Had a monster game last season with nine tackles, 1.0 sack and 1.5 tackles for loss

QUICK HITS

• Made three tackles against Coastal Carolina, including 1.0 for loss, before leaving the game with a sprained ankle

• One of just three sophomores who have been named a permanent team captain in school history

• Ranked eighth in the SEC in tackles for loss last season, with 13.0

• Collected four tackles, a tackle for loss, two pass breakups and a quarterback hurry in the 2017 win over Arkansas, earning his first SEC weekly honor

• Earned SEC Defensive Lineman of the Week honors for the second-straight game after recording six tackles and two sacks in the 2017 win over Tennessee

D.J. WONNUM'S CAREER STATISTICS

| Year | GP/GS | UT | AT | TT | TFL | QBS | INT | PBU | QBH | FF | FR | |
|-------|-------|----|----|----|---------|--------|-----|-----|-----|----|----|--|
| 2016 | 13/0 | 16 | 16 | 32 | 3.5-14 | 1.5-12 | 0 | 0 | 2 | 0 | 0 | |
| 2017 | 13/13 | 32 | 25 | 57 | 13.0-50 | 6.0-37 | 0 | 5 | 2 | 0 | 0 | |
| 2018 | 1/1 | 2 | 1 | 3 | 1.0-3 | 0.0-0 | 0 | 0 | 0 | 0 | 0 | |
| Total | 27/14 | 50 | 42 | 92 | 17.5-67 | 7.5-49 | 0 | 5 | 4 | 0 | 0 | |

D.J. WONNUM'S SEASON HIGHS

| Tackles | 3 • Coastal Carolina, 2018 |
|------------------|------------------------------|
| Tackles for Loss | 1.0 • Coastal Carolina, 2018 |

D.J. WONNUM'S CAREER HIGHS

| Tackles | 9 • Georgia, 2017 |
|------------------|-----------------------|
| Tackles for Loss | 3.0 • NC State, 2017 |
| Sacks | 2.0 • Tennessee, 2017 |
| Pass Breakups | 2 • Arkansas, 2017 |
| | 2 • Clemson, 2017 |
| QB Hurries | 2 • Texas A&M, 2016 |
| Blocked PATs | 1 • Vanderbilt, 2017 |
| | |

D.J. WONNUM'S 2018 GAME-BY-GAME STATISTICS

| Opp. | GS | UT | AT | TT | TFL | QBS | Misc. |
|---------------------|----|----|----|----|-------|-----|-------|
| Coastal | * | 2 | 1 | 3 | 1.0-3 | | |
| Georgia | | | | | | | |
| Marshall | | | | | | | |
| <u>at Vanderbil</u> | t | | | | | | |
| <u>at Kentucky</u> | | | | | | | |
| Missouri | | | | | | | |
| Texas A&M | | | | | | | |
| Tennessee | | | | | | | |
| at Ole Miss | | | | | | | |
| <u>at Florida</u> | | | | | | | |
| Chattanooga | ı | | | | | | |
| at Clemson | | | | | | | |
| | | | | | | | |



8

2L

BRYSON ALLEN-WILLIAMS LB | 6-1 | 230 | SR | 3L Ellenwood, Ga. (Cedar Grove)

• 2018 Vice Chair SEC Football Leadership Council

• 2015 SEC Academic Honor Roll

CAREER VS. GEORGIA

- \bullet Picked up six tackles, including 0.5 for loss, in the 2015 matchup
- Led the Gamecocks with nine tackles, including 1.0 for loss, in 2016
- Missed the 2017 game with an injury

QUICK HITS

• Logged five tackles, including a career-high 3.0 for loss, plus a sack in the win over Coastal Carolina

• Granted a fifth year of eligibility after a season-ending shoulder injury derailed his 2017 campaign after three games

• Participated in non-contact drills during the 2017 spring season while continuing to rehab from the injury

ALLEN-WILLIAMS' CAREER STATISTICS

| Year | GP/GS | UT | AT | TT | TFL | QBS | INT | PBU | QBH | FF | FR |
|-------|-----------|----|----|-----|---------|--------|-----|-----|-----|----|----|
| 2014 | 12/2 | 18 | 9 | 27 | 2.5-12 | 0.5-3 | 0 | 0 | 5 | 1 | 1 |
| 2015 | 12/1 | 14 | 9 | 23 | 3.5-9 | 0.0-0 | 1 | 0 | 1 | 0 | 0 |
| 2016 | 13/7 | 46 | 29 | 75 | 8.5-38 | 2.0-20 | 2 | 1 | 1 | 1 | 1 |
| 2017* | * 3/3 | 5 | 5 | 10 | 3.0-15 | 2.0-14 | 1 | 1 | 1 | 0 | 1 |
| 2018 | 1/1 | 4 | 1 | 5 | 3.0-10 | 1.0-7 | 0 | 0 | 1 | 0 | 0 |
| Total | 41/14 | 87 | 53 | 140 | 20.5-84 | 5.5-44 | 4 | 2 | 9 | 2 | 3 |
| * C. | anted a m | | + | | | | | | | | |

* - Granted a redshirt season

ALLEN-WILLIAMS' SEASON HIGHS

| Tackles | 5 • Coastal Carolina, 2018 |
|------------------|------------------------------|
| Tackles for Loss | 3.0 • Coastal Carolina, 2018 |
| Sacks | 1.0 • Coastal Carolina, 2018 |
| QB Hurries | 1 • Coastal Carolina, 2018 |

ALLEN-WILLIAMS' CAREER HIGHS

| Tackles | 12 • Clemson, 2016 |
|-------------------|------------------------------|
| Tackles for Loss | 3.0 • Coastal Carolina, 2018 |
| Sacks | 1.0 • 4 times |
| Interceptions | 1 • 4 times |
| Pass Breakups | 1 • Texas A&M, 2016 |
| | 1 • Missouri, 2017 |
| QB Hurries | 2 • Missouri, 2014 |
| Forced Fumbles | 1 • Florida, 2014 |
| | 1 • Florida, 2016 |
| Fumble Recoveries | 1 • Vanderbilt, 2014 |
| | 1 • Florida, 2016 |
| | 1 • NC State, 2017 |

ALLEN-WILLIAMS' 2018 GAME-BY-GAME STATISTICS

| Opp. | GS | UT | AT | TΤ | TFL | QBS | Misc. |
|--------------------|----|----|----|----|--------|-------|-------|
| Coastal | * | 4 | 1 | 5 | 3.0-10 | 1.0-7 | 1 QBH |
| Georgia | | | | | | | |
| Marshall | | | | | | | |
| <u>at Vanderbi</u> | lt | | | | | | |
| <u>at Kentucky</u> | 7 | | | | | | |
| Missouri | | | | | | | |
| Texas A&M | | | | | | | |
| Tennessee | | | | | | | |
| at Ole Miss | | | | | | | |
| <u>at Florida</u> | | | | | | | |
| <u>Chattanoog</u> | a | | | | | | |
| at Clemson | | | | | | | |





2018 Wuerffel Trophy Watch List

- 2018 Preseason 2nd Team All-SEC Athlon Sports
- 2017 All-Bowl Team Associated Press

CAREER VS. GEORGIA

- Came up with two tackles as a freshman in 2016
- Picked up seven tackles in 2017

QUICK HITS

• Led the Gamecocks with six tackles in the victory over Coastal Carolina

- Started all 13 games as a sophomore in 2017 and ranked second on the team with 88 tackles
- \bullet Tied for the SEC lead and tied for fourth nationally with three fumble recoveries in 2017

• Scored his first career touchdown in the 2017 win over Arkansas, recovering a Razorback fumble and racing 73 yards to paydirt.

• Posted a game-high 13 tackles with his first two career sacks in the Outback Bowl win over Michigan to earn a spot on the Associated Press All-Bowl Team

BRUNSON'S CAREER STATISTICS

| Year GP/G | S UT | AT | ТТ | TFL | QBS | INT | PBU | QBH | FF | FR |
|-------------|--------------|-----------|-----|--------|--------|-----|-----|-----|----|----|
| 2016 11/0 | 8 | 4 | 12 | 0-0-0 | 0.0-0 | 0 | 0 | 1 | 0 | 0 |
| 2017 13/13 | 53 | 35 | 88 | 4.5-23 | 2.0-16 | 0 | 0 | 2 | 0 | 3 |
| 2018 1/1 | 6 | 0 | 6 | 0.0-0 | 0.0-0 | 0 | 0 | 0 | 0 | 0 |
| Total 25/14 | é 6 7 | <i>39</i> | 106 | 4.5-23 | 2.0-16 | 0 | 0 | 3 | 0 | 3 |

BRUNSON'S SEASON HIGHS

Tackles

6 • Coastal Carolina, 2018

BRUNSON'S CAREER HIGHS

| Tackles | 16 • NC State, 2017 |
|-------------------|----------------------|
| Tackles for Loss | 2.0 • Michigan, 2017 |
| Sacks | 2.0 • Michigan, 2017 |
| QB Hurries | 1 • Texas A&M, 2016 |
| - | 1 • Vanderbilt, 2017 |
| | 1 • Wofford, 2017 |
| Fumble Recoveries | 2 • Arkansas, 2017 |

BRUNSON'S 2018 GAME-BY-GAME STATISTICS

| Орр. | GS | UT | AT | TT | TFL | QBS | Misc. |
|----------------------|----|----|----|----|-----|-----|-------|
| Coastal | * | 6 | 0 | 6 | | | |
| Georgia | | | | | | | |
| Marshall | | | | | | | |
| <u>at Vanderbilt</u> | : | | | | | | |
| at Kentucky | | | | | | | |
| Missouri | | | | | | | |
| Texas A&M | | | | | | | |
| Tennessee | | | | | | | |
| at Ole Miss | | | | | | | |
| <u>at Florida</u> | | | | | | | |
| <u>Chattanoog</u> a | L | | | | | | |
| at Clemson | | | | | | | |



SHERROD4GREENE1LB | 6-1 | 228 | SO | 1LRocky Mount, N.C.
(Rocky Mount)

QUICK HITS

Tackles

Tackles

Earned the opening day start against Coastal Carolina and made one tackle
Collected 22 tackles including 18 solo stops as a true freshman, when he played in 10 games before missing three of the final five contests with injuries

GREENE'S CAREER STATISTICS

| Year | GP/GS | UT | AT | TT | TFL | QBS | INT | PBU | QBH | FF | FR | |
|-------|-------|----|----|----|-------|-------|-----|-----|-----|----|----|---|
| 2017 | 10/2 | 18 | 4 | 22 | 0.0-0 | 0.0-0 | 0 | 0 | 0 | 0 | 0 | _ |
| 2018 | 1/1 | 1 | 0 | 1 | 0.0-0 | 0.0-0 | 0 | 0 | 0 | 0 | 0 | |
| Total | 11/3 | 19 | 4 | 23 | 0.0-0 | 0.0-0 | 0 | 0 | 0 | 0 | 0 | |

GREENE'S SEASON HIGHS


1 • Coastal Carolina, 2018

GREENE'S CAREER HIGHS

5 • Clemson, 2017

GREENE'S 2018 GAME-BY-GAME STATISTICS

| Opp. | GS | UT | AT | ТТ | TFL | QBS | Misc. | |
|--------------|----|----|----|----|-----|-----|-------|--|
| Coastal | * | 1 | 0 | 1 | | | | |
| Georgia | | | | | | | | |
| Marshall | | | | | | | | |
| at Vanderbil | t | | | | | | | |
| at Kentucky | | | | | | | | |
| Missouri | | | | | | | | |
| Texas A&M | | | | | | | | |
| Tennessee | | | | | | | | |
| at Ole Miss | | | | | | | | |
| at Florida | | | | | | | | |
| Chattanooga | a | | | | | | | |
| at Clemson | | | | | | | | |





1 • Coastal Carolina, 2018

QUICK HITS

Came up with one tackle in his collegiate debut, against Coastal Carolina
Was the 59th-ranked outside linebacker prospect in the country and 84th-best overall prospect in Georgia according to 247's national composite rankings

JONES' CAREER STATISTICS

| Year | GP/GS | UT | AT | TT | TFL | QBS | INT | PBU | QBH | FF | FR | |
|------|-------|----|----|---------|-------|-------|-----|-----|-----|----|----|--|
| 2018 | 1/0 | 0 | 1 | 1 | 0.0-0 | 0.0-0 | 0 | 0 | 0 | 0 | 0 | |
| | | | | | | | | | | | | |
| | | | | | | | | | | | | |

JONES' SEASON HIGHS

 Tackles
 1 • Coastal Carolina, 2018

JONES' CAREER HIGHS

Tackles

| JONES' 2018 GAME-BY-GAME STATISTICS | | | | | | | | | | |
|-------------------------------------|----|----|----|----|-----|-----|-------|--|--|--|
| Opp. | GS | UT | AT | TT | TFL | QBS | Misc. | | | |
| Coastal | | 0 | 1 | 1 | | | | | | |
| <u>Georgia</u> | | | | | | | | | | |
| Marshall | | | | | | | | | | |
| <u>at Vanderbil</u> | t | | | | | | | | | |
| <u>at Kentucky</u> | | | | | | | | | | |
| Missouri | | | | | | | | | | |
| Texas A&M | | | | | | | | | | |
| Tennessee | | | | | | | | | | |
| at Ole Miss | | | | | | | | | | |
| <u>at Florida</u> | | | | | | | | | | |
| Chattanoog | a | | | | | | | | | |
| at Clemson | | | | | | | | | | |
| | | | | | | | | | | |



ROSENDO 42 LOUIS JR. LB | 6-2 | 240 | FR | HS Deerfield Beach, Fla. (Deerfield Beach)

QUICK HITS

• Made a fumble recovery and added two tackles in his collegiate debut, a win over Coastal Carolina

• Listed as the 22nd-ranked inside linebacker prospect in the nation by 247's composite rankings, and the No. 72 player from Florida for the class of 2018

• Rated as the No. 19 inside linebacker prospect by Rivals

LOUIS' CAREER STATISTICS

| Year | GP/GS | UT | AT | TT | TFL | QBS | INT | PBU | QBH | FF | FR |
|-------------|-----------|--------|-------|-----|-------|-------|-----|---------------|-----------------|---------------|---------|
| 2018 | 1/0 | 1 | 1 | 2 | 0.0-0 | 0.0-0 | 0 | 0 | 0 | 0 | 1 |
| | IS' SEA | SON | I HIG | GHS | | | | | | | |
| Tack | es | | | | | | | <u>2 • Co</u> | <u>astal Ca</u> | <u>arolin</u> | a, 2018 |
| <u>Fuml</u> | ole Recov | veries | | | | | | 1 • Co | astal Ca | arolin | a, 2018 |

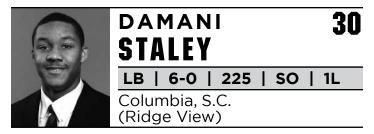
LOUIS' CAREER HIGHS

| Tackles | 2 • Coastal Carolina, 2018 |
|-------------------|----------------------------|
| Fumble Recoveries | 1 • Coastal Carolina, 2018 |

LOUIS' 2018 GAME-BY-GAME STATISTICS

| Орр. | GS | UT | AT | TT | TFL | QBS | Misc. | |
|---------------------|----|----|----|----|-----|-----|-------|--|
| Coastal | | 1 | 1 | 2 | | | 1 FR | |
| <u>Georgia</u> | | | | | | | | |
| Marshall | | | | | | | | |
| <u>at Vanderbil</u> | t | | | | | | | |
| at Kentucky | , | | | | | | | |
| Missouri | | | | | | | | |
| Texas A&M | | | | | | | | |
| Tennessee | | | | | | | | |
| at Ole Miss | | | | | | | | |
| at Florida | | | | | | | | |
| Chattanoog | a | | | | | | | |
| at Clemson | | | | | | | | |
| | | | | | | | | |





QUICK HITS

• Logged one tackle against Coastal Carolina, seeing the most significant action of his college career to date

• Did not record any statistics over six appearances in 2017

STALEY'S CAREER STATISTICS

| Year | GP/GS | UT | AT | TΤ | TFL | QBS | INT | PBU | QBH | FF | FR |
|-------|-------|----|----|----|-------|-------|-----|-----|-----|----|----|
| 2017 | 6/0 | 0 | 0 | 0 | 0.0-0 | 0.0-0 | 0 | 0 | 0 | 0 | 0 |
| 2018 | 1/0 | 0 | 1 | 1 | 0.0-0 | 0.0-0 | 0 | 0 | 0 | 0 | 0 |
| Total | 7/0 | 0 | 1 | 1 | 0.0-0 | 0.0-0 | 0 | 0 | 0 | 0 | 0 |

STALEY'S SEASON HIGHS

Tackles

1 • Coastal Carolina, 2018

STALEY'S CAREER HIGHS

Tackles

1 • Coastal Carolina, 2018

STALEY'S 2018 GAME-BY-GAME STATISTICS

| Opp. | GS | UT | AT | TT | TFL | QBS | Misc. |
|--------------|----|----|----|----|-----|-----|-------|
| Coastal | | 0 | 1 | 1 | | | |
| Georgia | | | | | | | |
| Marshall | | | | | | | |
| at Vanderbil | t | | | | | | |
| at Kentucky | | | | | | | |
| Missouri | | | | | | | |
| Texas A&M | | | | | | | |
| Tennessee | | | | | | | |
| at Ole Miss | | | | | | | |
| at Florida | | | | | | | |
| Chattanooga | a | | | | | | |
| at Clemson | | | | | | | |
| | | | | | | | |



ELDRIDGE THOMPSON LB | 6-1 | 229 | SR | 1L Houston, Texas (White Station/Coffeyville C.C.)

CAREER VS. GEORGIA

• Made one tackle in 2017

QUICK HITS

• Came up with one tackle in the win over Coastal Carolina

• Played in all 12 regular-season games last season, making 10 tackles including eight solo stops, before missing the Outback Bowl

THOMPSON'S CAREER STATISTICS

| Year | GP/GS | UT | AT | ТТ | TFL | QBS | INT | PBU | QBH | FF | FR | |
|-------|-------|----|----|----|-------|-------|-----|-----|-----|----|----|--|
| 2017 | 12/0 | 8 | 2 | 10 | 0.0-0 | 0.0-0 | 0 | 0 | 0 | 0 | 0 | |
| 2018 | 1/0 | 1 | 0 | 1 | 0.0-0 | 0.0-0 | 0 | 0 | 0 | 0 | 0 | |
| Total | 13/0 | 9 | 2 | 11 | 0.0-0 | 0.0-0 | 0 | 0 | 0 | 0 | 0 | |

THOMPSON'S SEASON HIGHS

| Tackles 1 • Coastal Carolina, 2018 |
|------------------------------------|
|------------------------------------|

THOMPSON'S CAREER HIGHS Tackles

| 2 • Arkansas, 2017 |
|--------------------|
| 2 • Wofford, 2017 |
| 2 • Clemson, 2017 |
| |

THOMPSON'S 2018 GAME-BY-GAME STATISTICS

| Opp. | GS | UT | AT | TT | TFL | QBS | Misc. |
|--------------------|----|----|----|----|-----|-----|-------|
| Coastal | | 1 | 0 | 1 | | | |
| Georgia | | | | | | | |
| Marshall | | | | | | | |
| at Vanderbilt | t | | | | | | |
| <u>at Kentucky</u> | | | | | | | |
| Missouri | | | | | | | |
| Texas A&M | | | | | | | |
| Tennessee | | | | | | | |
| at Ole Miss | | | | | | | |
| at Florida | | | | | | | |
| Chattanooga | ı | | | | | | |
| at Clemson | | | | | | | |





QUICK HITS

- Made his collegiate debut in the win over Coastal Carolina
- Was expected to play a significant role in 2017 before an August shoulder injury required surgery and forced him to miss the season
- Did not participate in 2018 spring drills while recovering from his injury
- \bullet Rated the 27th-best player in the state and the 55th-best safety in the country by Rivals in 2016
- Ranked as the 37th-best player in North Carolina and the 93rd-best safety in the nation by 247Sports in 2016

DICKERSON'S CAREER STATISTICS

| Year | GP/GS | UT | AT | ТТ | TFL | QBS | INT | PBU | QBH | FF | FR | |
|------|-------|----|----|----|-------|-------|-----|-----|-----|----|----|--|
| 2018 | 1/0 | 0 | 0 | 0 | 0.0-0 | 0.0-0 | 0 | 0 | 0 | 0 | 0 | |

DICKERSON'S SEASON HIGHS

Tackles

DICKERSON'S CAREER HIGHS Tackles

DICKERSON'S 2018 GAME-BY-GAME STATISTICS

| Opp. | GS | UT | AT | TT | TFL | QBS | Misc. | |
|---------------------|----|----|----|----|-----|-----|-------|--|
| Coastal | | 0 | 0 | 0 | | | | |
| Georgia | | | | | | | | |
| Marshall | | | | | | | | |
| at Vanderbil | t | | | | | | | |
| at Kentucky | | | | | | | | |
| Missouri | | | | | | | | |
| Texas A&M | | | | | | | | |
| Tennessee | | | | | | | | |
| at Ole Miss | | | | | | | | |
| <u>at Florida</u> | | | | | | | | |
| <u>Chattanoog</u> a | a | | | | | | | |
| at Clemson | | | | | | | | |
| | | | | | | | | |



^{• 2018} Preseason 4th Team All-SEC - Athlon Sports

CAREER VS. GEORGIA

• Posted seven tackles in 2017

QUICK HITS

- Made one tackle in the win over Coastal Carolina
- Owns a 24.8-yard career kick return average, second in school history

FENTON'S CAREER STATISTICS

-Defense-

| Year | GP/GS | UT | AT | ТТ | TFL | QBS | INT | PBU | QBH | FF | FR |
|-------|----------|------------|----|-----|-------|-------|-----|-----|-----|-----|----|
| 2015 | 10/0 | 2 | 0 | 2 | 0.0-0 | 0.0-0 | 0 | 0 | 0 | 0 | 0 |
| 2016 | 12/7 | 26 | 12 | 38 | 1.5-7 | 0.5-4 | 1 | 5 | 0 | 1 | 0 |
| 2017 | 13/11 | 42 | 6 | 48 | 1.0-1 | 0.0-0 | 1 | 8 | 1 | 0 | 1 |
| 2018 | 1/1 | 1 | 0 | 1 | 0.0-0 | 0.0-0 | 0 | 0 | 0 | 0 | 0 |
| Total | 36/19 | 71 | 18 | 89 | 2.5-8 | 1.5-7 | 2 | 13 | 1 | 1 | 1 |
| -Kicl | c Return | s – | | | | | | | | | |
| Year | GI | P/GS | | No. | Yds | Α | vg | T | D | Lon | g |
| 2015 | 1 | 0/0 | | 14 | 365 | 20 | 5.Ī | | 1 | 9 | 6 |
| 2016 | 1 | 2/7 | | 2 | 72 | 30 | 5.0 | | 0 | 5 | 0 |
| 2017 | 1. | 3/11 | | 10 | 209 | 20 |).9 | | 0 | 3 | 1 |
| 2018 | | 1/1 | | 0 | 0 | | | | 0 | - | |
| Total | 30 | 6/19 | | 26 | 646 | 24 | í.8 | | 1 | 9 | 6 |

FENTON'S SEASON HIGHS

Tackles

FENTON'S CAREER HIGHS

| Tackles | 7 • Texas A&M, 2017 |
|-------------------|-----------------------|
| | 7 • Georgia, 2017 |
| Tackles for Loss | 1.0 • Missouri, 2016 |
| | 1.0 • Florida, 2017 |
| Sacks | 0.5 • Tennessee, 2016 |
| Interceptions | 1 • Missouri, 2016 |
| - | 1 • Wofford, 2017 |
| Pass Breakups | 4 • Vanderbilt, 2017 |
| QB Hurries | 1 • Michigan, 2017 |
| Forced Fumbles | 1 • Vanderbilt, 2016 |
| Fumble Recoveries | 1 • NC State, 2017 |
| Kick Return Yards | 118 • LSU, 2015 |

1 • Coastal Carolina, 2018

FENTON'S 2018 GAME-BY-GAME STATISTICS

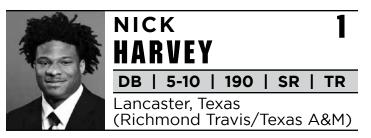
| Орр. | GS | UT | AT | TT | TFL | QBS | Misc. | |
|-------------|----|----|----|----|-----|-----|-------|--|
| Coastal | * | 1 | 0 | 1 | | | | |
| Georgia | | | | | | | | |
| Marshall | | | | | | | | |
| at Vanderbi | lt | | | | | | | |
| at Kentucky | 7 | | | | | | | |
| Missouri | | | | | | | | |
| Texas A&M | | | | | | | | |
| Tennessee | | | | | | | | |
| at Ole Miss | | | | | | | | |
| at Florida | | | | | | | | |
| Chattanoog | a | | | | | | | |
| at Clemson | | | | | | | | |
| | | | | | | | | |

FENTON IN THE CAROLINA RECORD BOOKS

| No. (Ga | me) | Rank |
|---------|----------------|------------------------------------|
| 96 (LSU | J, 2015) | 10th |
| | | |
| No. | Rank | Up Next |
| 24.8 | 2nd | 1. Deebo Samuel, 33.0 (2015-Pres.) |
| | 96 (LSU No. | |







QUICK HITS

• Made three tackles vs. Coastal Carolina in his Gamecock debut but was ejected for targeting in the fourth quarter and will miss the first half of the Georgia game

• Joined the Gamecocks as a graduate transfer from Texas A&M and will be eligible to play his final season of college football in 2018

• Redshirted in 2017 but started 12 games at cornerback in 2016, leading the Aggies with 10 pass breakups

• Returned a punt for a touchdown in Texas A&M's 2016 win over Prairie View

HARVEY'S CAREER STATISTICS

| Year G | P/GS | UT | AT | TΤ | TFL | QBS | INT | PBU | QBH | FF | FR |
|---|---------------------|-----------------------------------|---------------------------------------|-----------------------|----------------------------------|------------------|-------------------|-----|------------------|--------|---------------|
| -Defen | se– | | | | | | | | | | |
| 2014* | 13/1 | 10 | 4 | 14 | 1.0-3 | 0.0-0 | 0 | 0 | 0 | 0 | 0 |
| <u>2015*</u> | 13/0 | 19 | 10 | 29 | 2.0-2 | 0.0-0 | 0 | 4 | 0 | 0 | 0 |
| <u>2016* 1</u> | 2/12 | 46 | 20 | 66 | 1.5-1 | 0.0-0 | 1 | 10 | 0 | 0 | 1 |
| 2017 DNP - Redshirt | | | | | | | | | | | |
| 2018 | 1/0 | 3 | 0 | 3 | 0.0-0 | 0.0-0 | 0 | 0 | 0 | 0 | 0 |
| Total 3 | 39/13 | 78 | 34 | 112 | 4.5-6 | 0.0-0 | 1 | 14 | 0 | 0 | 1 |
| -Punt Returns- | | | | | | | | | | | |
| | | | | | | | | | | | |
| Year | GI | P/GS | | No. | Yds | A | vg | Т | D | Lon | g |
| Year 2014* | _ | P/GS 3/1 | | No. 4 | Yds 62 | | vg 5.5 | Т | D 0 | | g 0 |
| | 1 | | | | | 15 | 0 | T | | 3 | 0 |
| 2014* | 1 | 3/1 | - | | 62 | 15 | 5.5 | T | 0 | 3 | 0 |
| 2014* 2015* | 1 | 3/1 3/0 | · · · · · · · · · · · · · · · · · · · | 4 1 1 | 62 2 | | 5.5 2.0 | T | 0 | 3 | 0 2 |
| 2014* 2015* 2016* | 1 1 12 | 3/1 3/0 | · · | 4 1 1 | 62 2 73 | | 5.5 2.0 | | 0 | 3 | 0 2 |
| 2014* 2015* 2016* 2017 | 1 1 12 | 3/1 3/0 2/12 | · · | 4 1 1 D | 62 2 73 NP - Redst | 15 73 1111 | 5.5 2.0 | T | 0 0 1 | 3 7 | 0 2 |
| 2014* 2015* 2016* 2017 2018 | 1 12 12 38 | 3/1 3/0 2/12 1/0 8/13 | | 4 1 1 D 0 | 62 2 73 NP - Redsh 0 | 15 73 1111 | 5.5 2.0 3.0 | T | 0 0 1 0 | 3 7 | 0 2 3 |

HARVEY'S SEASON HIGHS

| Tackles | 3 • Coastal Carolina, 2018 |
|-----------------------|-----------------------------|
| HARVEY'S CAREER HIGHS | |
| Tackles | 11 • UCLA, 2016 |
| Tackles for Loss | 1.5 • UCLA, 2016 |
| | |
| Interceptions | 1 • Mississippi State, 2016 |
| Pass Breakups | 2 • Arkansas, 2016 |
| | 2 • Tennessee, 2016 |
| | 2 • New Mexico State, 2016 |
| Fumble Recoveries | 1 • Prairie View • 2016 |

HARVEY'S 2018 GAME-BY-GAME STATISTICS

| Opp. | GS | UT | AT | TT | TFL | QBS | Misc. |
|--------------|----|----|----|----|-----|-----|-------|
| Coastal | | 3 | 0 | 3 | | | |
| Georgia | | | | | | | |
| Marshall | | | | | | | |
| at Vanderbil | t | | | | | | |
| at Kentucky | | | | | | | |
| Missouri | | | | | | | |
| Texas A&M | | | | | | | |
| Tennessee | | | | | | | |
| at Ole Miss | | | | | | | |
| at Florida | | | | | | | |
| Chattanooga | 1 | | | | | | |
| at Clemson | | | | | | | |





QUICK HITS

• Started at nickel in the victory over Coastal Carolina, becoming just the seventh Gamecock true freshman to start the opener since 2009

• Collected three tackles and a sack in the win over the Chanticleers

Selected as an Under Armour All-American and attended The Opening Finals camp
Listed as the No. 22 cornerback prospect in the country, and 247's national composite

rankings put him as the No. 206 overall recruit for the class of 2018

• Rivals ranks him as the 23rd-best player in Georgia, the 20th-best cornerback in the country and No. 189 overall

HORN'S CAREER STATISTICS

| Year GP/GS | UT | AT | TT | TFL | QBS | INT | PBU | QBH | FF | FR | |
|------------|----|----|----|-------|-------|-----|-----|-----|----|----|--|
| 2018 1/1 | 2 | 1 | 3 | 1.0-7 | 1.0-7 | 0 | 0 | 0 | 0 | 0 | |

HORN'S SEASON HIGHS

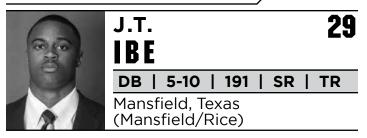
| Tackles | 3 • Coastal Carolina, 2018 |
|------------------|------------------------------|
| Tackles for Loss | 1.0 • Coastal Carolina, 2018 |
| Sacks | 1.0 • Coastal Carolina, 2018 |

HORN'S CAREER HIGHS

| Tackles | <u>3 • Coastal Carolina, 2018</u> |
|------------------|-----------------------------------|
| Tackles for Loss | 1.0 • Coastal Carolina, 2018 |
| Sacks | 1.0 • Coastal Carolina, 2018 |

HORN'S 2018 GAME-BY-GAME STATISTICS

| Opp. | GS | UT | AT | ТТ | TFL | QBS | Misc. |
|---------------------|----|----|----|----|-------|-------|-------|
| Coastal | * | 2 | 1 | 3 | 1.0-7 | 1.0-7 | |
| <u>Georgia</u> | | | | | | | |
| Marshall | | | | | | | |
| at Vanderbil | t | | | | | | |
| <u>at Kentucky</u> | | | | | | | |
| Missouri | | | | | | | |
| Texas A&M | | | | | | | |
| Tennessee | | | | | | | |
| at Ole Miss | | | | | | | |
| <u>at Florida</u> | | | | | | | |
| <u>Chattanoog</u> a | ı | | | | | | |
| at Clemson | | | | | | | |



• 2015, 2016, 2017 Conference USA Commissioner's Honor Roll

QUICK HITS

• Started his Gamecock debut, a win over Coastal Carolina, and made the first tackle of the game for Carolina

• Played in 32 games over three years with Rice, including 26 starting nods, before joining the Gamecocks as a graduate transfer

IBE'S CAREER STATISTICS

| Year GP/GS | UT | AT | TT | TFL | QBS | INT | PBU | QBH | FF | FR |
|-------------|-----------|----|-----|--------|-------|-----|-----|-----|----|----|
| 2015* 12/9 | 28 | 9 | 37 | 2.5-9 | 0.0-0 | 0 | 1 | 0 | 0 | 0 |
| 2016* 10/7 | 32 | 10 | 42 | 1.5-3 | 0.0-0 | 0 | 4 | 0 | 1 | 1 |
| 2017* 10/10 | 32 | 10 | 42 | 1.0-1 | 0.0-0 | 0 | 3 | 0 | 1 | 1 |
| 2018 1/1 | 1 | 0 | 1 | 0.0-0 | 0.0-0 | 0 | 0 | 0 | 0 | 0 |
| Total 33/27 | <i>93</i> | 29 | 122 | 5.0-13 | 0.0-0 | 0 | 8 | 0 | 2 | 2 |
| * - at Rice | | | | | | | | | | |

IBE'S SEASON HIGHS

Tackles

1 • Coastal Carolina, 2018

IBE'S CAREER HIGHS

| Tackles | 13 • Pittsburgh, 2017 |
|-------------------|-------------------------|
| Tackles for Loss | 1.0 • 4 times |
| Pass Breakups | 2 • Baylor, 2016 |
| Forced Fumbles | 1 • Pittsburgh, 2017 |
| | 1 • Southern Miss, 2016 |
| Fumble Recoveries | 1 • Pittsburgh, 2017 |
| | 1 • Southern Miss, 2016 |

IBE'S 2018 GAME-BY-GAME STATISTICS

| Opp. | GS | UT | AT | ТТ | TFL | QBS | Misc. |
|--------------|----|----|----|----|-----|-----|-------|
| Coastal | * | 1 | 0 | 1 | | | |
| Georgia | | | | | | | |
| Marshall | | | | | | | |
| at Vanderbil | t | | | | | | |
| at Kentucky | , | | | | | | |
| Missouri | | | | | | | |
| Texas A&M | | | | | | | |
| Tennessee | | | | | | | |
| at Ole Miss | | | | | | | |
| at Florida | | | | | | | |
| Chattanoog | a | | | | | | |
| at Clemson | | | | | | | |
| | | | | | | | |



22

2L

CAREER VS. GEORGIA

• Logged one tackle in 2016

• Came up with six tackles and a forced fumble in 2017

QUICK HITS

• Started a season-opener for the first time as a Gamecock and made his first career half-sack in the win over Coastal Carolina

• Versatile defensive back who can play safety and nickel and could also see spot duty at cornerback in his final season

• Was hampered by a foot injury for the first four games of 2017 but recovered to lead the team with three interceptions

MONTAC'S CAREER STATISTICS

| Year | GP/GS | UT | AT | TT | TFL | QBS | INT | PBU | QBH | FF | FR |
|-------|-------|----|----|----|-------|-------|-----|-----|-----|----|----|
| 2016 | 11/6 | 23 | 16 | 39 | 0.5-1 | 0.0-0 | 0 | 3 | 0 | 2 | 1 |
| 2017 | 10/2 | 14 | 5 | 19 | 1.0-8 | 0.0-0 | 3 | 2 | 1 | 1 | 0 |
| 2018 | 1/1 | 0 | 1 | 1 | 0.5-3 | 0.5-3 | 0 | 0 | 0 | 0 | 0 |
| Total | 22/0 | 37 | 22 | 50 | 20.12 | 05.3 | 3 | 5 | 1 | 3 | 1 |

MONTAC'S SEASON HIGHS

| Tackles | 1 • Coastal Carolina, 2018 |
|------------------|------------------------------|
| Tackles for Loss | 0.5 • Coastal Carolina, 2018 |
| Sacks | 0.5 • Coastal Carolina, 2018 |

MONTAC'S CAREER HIGHS

| Tackles | 9 • Florida, 2016 |
|-------------------|------------------------------|
| Tackles for Loss | 1.0 • Clemson, 2017 |
| Sacks | 0.5 • Coastal Carolina, 2018 |
| Interceptions | 1 • Vanderbilt, 2017 |
| | 1 • Clemson, 2017 |
| | 1 • Michigan, 2017 |
| Pass Breakups | 1 • 5 times |
| QB Hurries | 1 • Michigan, 2017 |
| Forced Fumbles | 1 • Missouri, 2016 |
| | 1 • USF, 2016 |
| | 1 • Georgia, 2017 |
| Fumble Recoveries | 1 • USF, 2016 |

MONTAC'S 2018 GAME-BY-GAME STATISTICS

| Орр. | GS | UT | AT | ТT | TFL | QBS | Misc. |
|--------------|----|----|----|----|-------|-------|-------|
| Coastal | * | 0 | 1 | 1 | 0.5-3 | 0.5-3 | |
| Georgia | | | | | | | |
| Marshall | | | | | | | |
| at Vanderbil | t | | | | | | |
| at Kentucky | | | | | | | |
| Missouri | | | | | | | |
| Texas A&M | | | | | | | |
| Tennessee | | | | | | | |
| at Ole Miss | | | | | | | |
| at Florida | | | | | | | |
| Chattanooga | ı | | | | | | |
| at Clemson | | | | | | | |





QUICK HITS

• Made his collegiate debut in the win over Coastal Carolina

• Rivals ranked him as the 19th-best player in the state of Louisiana and the 35th-best safety in the country

MUKUAMU'S CAREER STATISTICS

| Year | GP/GS | UT | AT | TT | TFL | QBS | INT | PBU | QBH | FF | FR | |
|------|-------|----|----|----|-------|-------|-----|-----|-----|----|----|--|
| 2018 | 1/0 | 0 | 0 | 0 | 0.0-0 | 0.0-0 | 0 | 0 | 0 | 0 | 0 | |

MUKUAMU'S SEASON HIGHS


Tackles

MUKUAMU'S CAREER HIGHS

<u>Tackles</u>

MUKUAMU'S 2018 GAME-BY-GAME STATISTICS

| Opp. | GS | UT | AT | ТТ | TFL | QBS | Misc. |
|--------------|----|----|----|----|-----|-----|-------|
| Coastal | | 0 | 0 | 0 | | | |
| Georgia | | | | | | | |
| Marshall | | | | | | | |
| at Vanderbil | t | | | | | | |
| at Kentucky | | | | | | | |
| Missouri | | | | | | | |
| Texas A&M | | | | | | | |
| Tennessee | | | | | | | |
| at Ole Miss | | | | | | | |
| at Florida | | | | | | | |
| Chattanooga | ı | | | | | | |
| at Clemson | | | | | | | |
| | | | | | | | |



KEISEAN9NIXONDB | 5-10 | 193 | SR | 1LCompton, Calif.
(Salesian/Arizona Western)

QUICK HITS

• Earned the opening day start against Coastal Carolina and made two tackles

• Was responsible for three turnovers despite limited playing time in 2017, including an interception returned for a touchdown against Arkansas

• Worked his way into the starting lineup in the Outback Bowl against Michigan, recording four tackles

• Played for rapper Snoop Dogg in the Snoop Youth Football League, a Pop Warnerage conference in California

NIXON'S CAREER STATISTICS

| Year | GP/GS | UT | AT | ТТ | TFL | QBS | INT | PBU | QBH | FF | FR | |
|-------|-------|----|----|----|-------|-------|-----|-----|-----|----|----|--|
| 2017 | 12/1 | 7 | 1 | 8 | 0.0-0 | 0.0-0 | 2 | 0 | 0 | 0 | 1 | |
| 2018 | 1/1 | 2 | 0 | 2 | 0.0-0 | 0.0-0 | 0 | 0 | 0 | 0 | 0 | |
| Total | 13/2 | 9 | 1 | 10 | 0.0-0 | 0.0-0 | 2 | 0 | 0 | 0 | 1 | |

NIXON'S SEASON HIGHS Tackles

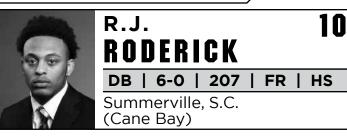
2 • Coastal Carolina, 2018

NIXON'S CAREER HIGHS

| Tackles | 4 • Michigan, 2017 |
|-------------------|---------------------|
| Interceptions | 1 • Arkansas, 2017 |
| | 1 • Clemson, 2017 |
| Fumble Recoveries | 1 • Texas A&M, 2017 |

NIXON'S 2018 GAME-BY-GAME STATISTICS

| Opp. | GS | UT | AT | TT | TFL | QBS | Misc. |
|---------------------|----|----|----|----|-----|-----|-------|
| Coastal | * | 2 | 0 | 2 | | | |
| Georgia | | | | | | | |
| Marshall | | | | | | | |
| <u>at Vanderbil</u> | t | | | | | | |
| at Kentucky | | | | | | | |
| Missouri | | | | | | | |
| Texas A&M | | | | | | | |
| Tennessee | | | | | | | |
| at Ole Miss | | | | | | | |
| at Florida | | | | | | | |
| Chattanoog | a | | | | | | |
| at Clemson | | | | | | | |



QUICK HITS

• Marked down for two tackles in his college debut, a victory over Coastal Carolina

- Was an option quarterback at Cane Bay HS, scoring 10 touchdowns in only six
- games as a senior • Selected to the Shrine Bowl of the Carolinas
- Ranked No. 21 among the Palmetto state's recruits for 2018, and is the 95th-ranked safety in the nation according to 247's composite rankings
- Rivals ranked him as the 18th-best player in the state of South Carolina

RODERICK'S CAREER STATISTICS

| Year | GP/GS | UT | AT | ТТ | TFL | QBS | INT | PBU | QBH | FF | FR | |
|-------------|-------|----|----|----|-------|-------|-----|-----|-----|----|----|--|
| <u>2018</u> | 1/0 | 1 | 1 | 2 | 0.0-0 | 0.0-0 | 0 | 0 | 0 | 0 | 0 | |

RODERICK'S SEASON HIGHS

Tackles

2 · Coastal Carolina, 2018

RODERICK'S CAREER HIGHS

Tackles

2 • Coastal Carolina, 2018

м.

RODERICK'S 2018 GAME-BY-GAME STATISTICS Onn GS UT AT TT TEI OBC

| Opp. | GS | UI | AI | 11 | IFL | QBS | IVIISC. | |
|---------------------|----|----|----|----|-----|-----|---------|--|
| Coastal | | 1 | 1 | 2 | | | | |
| <u>Georgia</u> | | | | | | | | |
| Marshall | | | | | | | | |
| <u>at Vanderbil</u> | t | | | | | | | |
| at Kentucky | , | | | | | | | |
| Missouri | | | | | | | | |
| Texas A&M | | | | | | | | |
| Tennessee | | | | | | | | |
| at Ole Miss | | | | | | | | |
| at Florida | | | | | | | | |
| Chattanoog | a | | | | | | | |
| at Clemson | | | | | | | | |
| | | | | | | | | |



21 JAMYEST WILLIAMS DB | 5-8 | 182 SO | 1L Dacula, Ga. (Grayson)

2017 SEC All-Freshman Team - Coaches

CAREER VS. GEORGIA

Posted three tackles including one for loss last year

QUICK HITS

Tackles

- Made three tackles in the triumph over Coastal Carolina
- Repped at safety during fall camp but has also seen time at nickel and cornerback
- Named to the SEC All-Freshman Team in 2017 after logging 38 tackles plus important interceptions in victories over Missouri and Florida

• Missed two of the final three games in 2017 plus 2018 spring drills after suffering a shoulder injury in the Florida game

J. WILLIAMS' CAREER STATISTICS

| Year | GP/GS | UT | AT | TT | TFL | QBS | INT | PBU | QBH | FF | FR | |
|-------|-------|----|----|----|-------|-------|-----|-----|-----|----|----|--|
| 2017 | 11/6 | 32 | 6 | 38 | 4.0-6 | 0.0-0 | 2 | 1 | 1 | 0 | 1 | |
| 2018 | 1/0 | 2 | 1 | 3 | 0.0-0 | 0.0-0 | 0 | 0 | 0 | 0 | 0 | |
| Total | 12/6 | 34 | 7 | 41 | 4.0-6 | 0.0-0 | 2 | 1 | 1 | 0 | 1 | |

J. WILLIAMS' SEASON HIGHS

J. WILLIAMS' CAREER HIGHS

| Tackles | 10 • Texas A&M, 2017 |
|-------------------|-----------------------|
| Tackles for Loss | 2.0 • Texas A&M, 2017 |
| Interceptions | 1 • Missouri, 2017 |
| | 1 • Florida, 2017 |
| Pass Breakups | 1 • Missouri, 2017 |
| QB Hurries | 1 • Texas A&M, 2017 |
| Fumble Recoveries | 1 • Kentucky, 2017 |

J. WILLIAMS' 2018 GAME-BY-GAME STATISTICS

| Opp. | GS | UT | AT | TT | TFL | QBS | Misc. |
|---------------------|----|----|----|----|-----|-----|-------|
| Coastal | | 2 | 1 | 3 | | | |
| Georgia | | | | | | | |
| Marshall | | | | | | | |
| <u>at Vanderbil</u> | t | | | | | | |
| <u>at Kentucky</u> | r | | | | | | |
| Missouri | | | | | | | |
| Texas A&M | | | | | | | |
| Tennessee | | | | | | | |
| at Ole Miss | | | | | | | |
| <u>at Florida</u> | | | | | | | |
| <u>Chattanoog</u> | a | | | | | | |
| at Clemson | | | | | | | |



PLAYER NOTES - SP. TEAMS

20

1L





(Holy Innocents/Berry College)

• 2017 SEC Academic Honor Roll

QUICK HITS

- Serves as Carolina's primary long snapper
- Missed spring drills in 2018 after undergoing offseason knee surgery

• Played three games as a tight end in 2014 as a true freshman at Berry College in Rome, Ga.

ASBURY'S CAREER STATISTICS

| Year | GP | UT | AT | TT | TFL | QBS | INT | PBU | QBH | FF | FR |
|-------|----|----|----|----|-------|-------|-----|-----|-----|----|----|
| 2017 | 13 | 0 | 0 | 0 | 0.0-0 | 0.0-0 | 0 | 0 | 0 | 0 | 0 |
| 2018 | 1 | 0 | 0 | 0 | 0.0-0 | 0.0-0 | 0 | 0 | 0 | 0 | 0 |
| Total | 14 | 0 | 0 | 0 | 0.0-0 | 0.0-0 | 0 | 0 | 0 | 0 | 0 |

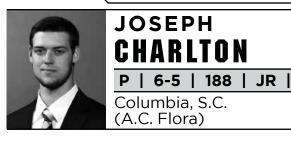


• 2017 SEC Academic Honor Roll

QUICK HITS

• Serves as Carolina's primary holder on field goal and point after attempts

• Transferred to Carolina from Miami (Ohio), where he was a walk-on member of the football program in 2014.



- 2018 Preseason 2nd Team All-SEC Athlon Sports
- 2018 Preseason 2nd Team All-SEC SEC Media
- 2018 Ray Guy Award Watch List
- 2017 SEC Academic Honor Roll

CAREER VS. GEORGIA

• Averaged 40.0 yards per punt on three attempts last season

QUICK HITS

- Had one punt against Coastal Carolina, for 46 yards
- Earned preseason All-SEC honors prior to the start of the 2018 season
- \bullet Ranked sixth in the SEC and 30th in the nation in punting, averaging 43.5 yards per punt last season

• Booted a 73-yard punt against Mizzou, the longest by a Gamecock since Marty Simpson had a 79-yard effort in 1992

CHARLTON'S CAREER STATISTICS

| Year | GP | No. | Yards | Avg. | Long | ТВ | FC | I20 | 50+ | |
|-------|----|-----|-------|------|------|----|----|-----|-----|--|
| 2017 | 13 | 55 | 2,390 | 43.5 | 73 | 4 | 13 | 15 | 17 | |
| 2018 | 1 | 1 | 46 | 46.0 | 46 | 0 | 1 | 0 | 0 | |
| Total | 14 | 56 | 2,436 | 43.5 | 73 | 4 | 14 | 15 | 17 | |

CHARLTON'S SEASON HIGHS

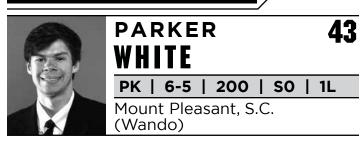
| Punts | <u>1 • Coastal Carolina, 2018</u> |
|-----------------|-----------------------------------|
| Long Punt | 46 • Coastal Carolina, 201 |
| Punting Average | 46.0 • Coastal Carolina, 2018 |

CHARLTON'S CAREER HIGHS

| Punts | <u>8 • Michigan, 2017</u> |
|-----------------|---------------------------|
| Long Punt | 73 • Missouri, 2017 |
| Punting Average | 52.7 • Clemson, 2017 |

CHARLTON'S 2018 GAME-BY-GAME STATISTICS

| Opp. | Punts | Yards | Avg. | Long | TB | FC | I20 |
|---------------|-------|-------|------|------|----|----|-----|
| Coastal | 1 | 46 | 46.0 | 46 | 0 | 1 | 0 |
| Georgia | | | | | | | |
| Marshall | | | | | | | |
| at Vanderbilt | | | | | | | |
| at Kentucky | | | | | | | |
| Missouri | | | | | | | |
| Texas A&M | | | | | | | |
| Tennessee | | | | | | | |
| at Ole Miss | | | | | | | |
| at Florida | | | | | | | |
| Chattanooga | | | | | | | |
| at Clemson | | | | | | | |



CAREER VS. GEORGIA

• Went 1-for-2 on field goals, connecting from 25-yards out but missing from 46 last season

QUICK HITS

- Was perfect on seven extra point efforts against Coastal Carolina
- Owns 47n touchbacks on 68 career kickoffs, including a 3-for-3 mark in 2018

• Joined the Gamecocks as a walk-on in January of 2017 as assumed the team's place-

kicking duties in the fourth game of the season, against Louisiana Tech

• Was 10-for-11 on kicks inside of 40 yards and perfect on 26 PAT attempts in 2017, when he led the Gamecocks with 68 points

WHITE'S CAREER STATISTICS

| -Place | kicking- | | | | | | | | |
|--------|----------|------|-------|-------|-------|---------------|-----|------|-----|
| Year | GI | , I | G-A | Pct | Long | g PAT | Г-А | Pts. | |
| 2017 | 13 | 1 | 4-25 | .560 | 47 | 7 26- | -26 | 68 | |
| 2018 | 1 | | 0-0 | | | - | 7-7 | 7 | |
| Total | 13 | ; 1 | 4-25 | .560 | 47 | 7 <i>33</i> . | -33 | 75 | |
| -Field | Goals– | | | | | | | | |
| Year | M-A | Pct | 01-19 | 20-29 | 30-39 | 40-49 | 50+ | Lg | Blk |
| 2017 | 14-25 | .560 | 0-0 | 6-6 | 4-5 | 4-12 | 0-2 | 47 | 0 |
| 2018 | 0-0 | | 0-0 | 0-0 | 0-0 | 0-0 | 0-0 | | 0 |
| Total | 14-25 | .560 | 0-0 | 6-6 | 4-5 | 4-12 | 0-2 | 47 | 0 |

WHITE'S SEASON HIGHS

| Points | 7 • Coastal Carolina, 2018 |
|-----------------------|----------------------------|
| Extra Points Made | 7 • Coastal Carolina, 2018 |
| Field Goals Made | |
| Field Goals Attempted | |
| Long Field Goal | |

WHITE'S CAREER HIGHS

| Points | 12 • Arkansas, 2017 |
|-----------------------|----------------------------|
| Extra Points Made | 7 • Coastal Carolina, 2018 |
| Field Goals Made | 3 • Tennessee, 2017 |
| Field Goals Attempted | 4 • Arkansas, 2017 |
| Longest Field Goal | 47 • Tennessee, 2017 |

WHITE'S 2018 GAME-BY-GAME STATISTICS

| Opp. | FGM-A | 1-19 | 20-29 | 30-39 | 40-49 | 50+ | Lg | Blk |
|--------------------|-------|------|-------|-------|-------|-----|----|-----|
| Coastal | 0-0 | 0-0 | 0-0 | 0-0 | 0-0 | 0-0 | | |
| Georgia | | | | | | | | |
| Marshall | | | | | | | | |
| at Vanderbilt | | | | | | | | |
| at Kentucky | | | | | | | | |
| Missouri | | | | | | | | |
| Texas A&M | | | | | | | | |
| Tennessee | | | | | | | | |
| at Ole Miss | | | | | | | | |
| <u>at Florida</u> | | | | | | | | |
| <u>Chattanooga</u> | | | | | | | | |
| at Clemson | | | | | | | | |