# SOUTH CAROLINA (0-0) VS\_ EASTERN ILLINOIS (0-1)

# CAROLINA **GAME NOTES**



**2021 SOUTH CAROLINA SCHEDULE** 

# **ON THE AIR**

TELEVISION	
National Broadcast	ESPN+/SECN+
Play-by-Play	Bill Roth
Analyst	Chris Doering
Sideline	Alex Chappell
RADIO	
Gamecock IMG Sports Network	
Play-by-Play	Todd Ellis
Analyst	Tommy Suggs
Sideline	Jamar Nesbit
National Radio	
Satellite RadioSi	rius 135/XM 192
Location	Columbia, S.C.

# **QUICK FACTS**

Founded	
Enrollment	
Stadium	Williams-Brice Stadium
Capacity	77 559

# **COACHING STAFF**

Defensive Backs	Head CoachShane BeamerAlma MaterVirginia Tech (2000)Overall Record0-0 (1st year)Record at South Carolina0-0 (1st year)Offensive LineGreg Adkins
Tight EndsErik Kimrey* Assoc. HC/Special Teams CoordPete Lembo Defensive LineJimmy Lindsey Outside LBs/Defensive EndsMike Peterson Offensive Coord./QBsMarcus Satterfield* Wide ReceiversJustin Stepp Defensive Coord./Inside LBsClayton White Director of Strength & ConditioningLuke Day	
Assoc. HC/Special Teams Coord Pete Lembo Defensive Line Jimmy Lindsey Outside LBs/Defensive Ends Mike Peterson Offensive Coord./QBsMarcus Satterfield* Wide ReceiversJustin Stepp Defensive Coord./Inside LBsClayton White Director of Strength & ConditioningLuke Day	Running Backs Montario Hardesty
Defensive LineJimmy Lindsey Outside LBs/Defensive EndsMike Peterson Offensive Coord./QBsMarcus Satterfield* Wide ReceiversJustin Stepp Defensive Coord./Inside LBsClayton White Director of Strength & ConditioningLuke Day	Tight EndsErik Kimrey*
Outside LBs/Defensive Ends Mike Peterson Offensive Coord /QBsMarcus Satterfield* Wide ReceiversJustin Stepp Defensive Coord /Inside LBsClayton White Director of Strength & ConditioningLuke Day	Assoc. HC/Special Teams Coord Pete Lembo
Offensive Coord./QBsMarcus Satterfield* Wide ReceiversJustin Stepp Defensive Coord./Inside LBsClayton White Director of Strength & ConditioningLuke Day	Defensive LineJimmy Lindsey
Wide ReceiversJustin Stepp Defensive Coord./Inside LBsClayton White Director of Strength & ConditioningLuke Day	Outside LBs/Defensive Ends Mike Peterson
Defensive Coord./Inside LBsClayton White Director of Strength & ConditioningLuke Day	Offensive Coord./QBsMarcus Satterfield*
Director of Strength & ConditioningLuke Day	Wide Receivers Justin Stepp
	Defensive Coord./Inside LBsClayton White
	Director of Strength & ConditioningLuke Day

\*In the Press Box on Game Day

# COMMUNICATIONS

Associate AD/CommunicationsSteve Fink Fink EmailSteve Fink	
•	
Fink Office	
Fink Cell	
Fink Twitter@SteveFink_SID	
Associate Communications DirKent Reichert	
Associate Communications Dir Michael DeBates	
Official Website www.gamecocksonline.com	
Twitter@GamecockFB	

@GamecockFBInfo



















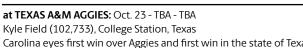












vs FLORIDA GATORS: Nov. 6 - TBA - TBA Williams-Brice Stadium (77,559), Columbia, S.C. Carolina has scored at least 24 pts in last 4 games after not scoring that many in prior 6

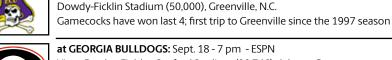
at MISSOURI TIGERS: Nov. 13 - TBA - TBA Faurot Field/Memorial Stadium (62,621), Columbia, Mo. Tigers hold slim 6-5 advantage for the Mayor's Cup Trophy

vs AUBURN TIGERS: Nov. 20 - TBA - TBA Williams-Brice Stadium (77,559), Columbia, S.C. Gamecocks defeated Tigers in 2020 for first time since 1933

vs CLEMSON TIGERS: Nov. 27 - TBA - TBA Williams-Brice Stadium (77,559), Columbia, S.C. Palmetto state bragging rights not played in 2020 for first time since 1908









Williams-Brice Stadium (77,559), Columbia, S.C. First gridiron meeting between the two schools

at EAST CAROLINA PIRATES: Sept. 11 - Noon - ESPN2

Vince Dooley Field at Sanford Stadium (92,746), Athens, Ga. Gamecocks upset the Bulldogs in double-OT on their last trip to Athens in 2019

vs KENTUCKY WILDCATS: Sept. 25 - TBA - TBA Williams-Brice Stadium (77,559), Columbia, S.C. Gamecocks hold an 18-13-1 all-time advantage, including 9-5-1 at Williams-Brice

vs TROY TROJANS: Oct. 2 - TBA - TBA Williams-Brice Stadium (77,559), Columbia, S.C. Carolina has won all three previous contests, including a 69-24 win in 2010

at TENNESSEE VOLUNTEERS: Oct. 9 - TBA - TBA Neyland Stadium (102,455), Knoxville, Tenn. Gamecocks have won 3 of the last 5 and 6 of the last 11 against the Volunteers

vs VANDERBILT COMMODORES: Oct. 16 - TBA - TBA Williams-Brice Stadium (77,559), Columbia, S.C. Carolina has dominated the series, winning 12-straight and 26 of 30 overall

Carolina eyes first win over Aggies and first win in the state of Texas since 1957

# THE OPPONENT



# **EASTERN ILLINOIS**

# 0-1 Overall; 0-0 OVC

Head Coach Alma Mater	0
Eastern Illinois Record	
Career Record	2-17 (3rd year)
Football Contact	Rich Moser
Email	rlmoster@eiu.edu
Office	
Cell	
Official Website	wwwcom

# **Panthers Schedule**

at Indiana State	L, 21-26
at South Carolina	6 pm
at Dayton	Noon
vs Illinois State	6 pm
at Tennessee Tech*	1:30 pm
at Murray State*	4 pm
vs UT Martin*	2 pm
vs Tennessee State*	2 pm
at Southeast Missouri*	1 pm
at Austin Peay*	2 pm
vs Murray State*	Noon
	at South Carolina at Dayton vs Illinois State at Tennessee Tech* at Murray State* vs UT Martin* vs Tennessee State* at Southeast Missouri* at Austin Peay*

\*-OVC game

# Series Capsule

Series History	.First Meeting
In Columbia	N/Ā
In Charleston, III.	N/A
At Neutral Site	N/A
First Meeting	N/A
Last Meeting	N/A
Last 5 Games	0-0
Last 10 Games	0-0
Beamer vs. Eastern Illinois	0-0
Cushing vs. South Carolina	0-0

# **Series Superlatives**

Most Points - SC	N/A
Most Points - EIU	N/A
Most Points - Combined	N/A
Biggest Margin Victory - SC	N/A
Biggest Margin Victory - EIU	N/A
Longest Winning Streak - SC	N/A
Longest Winning Streak - EIU	N/A

CAROLINA VS. EASTERN ILLINOIS: This is the first time that South Carolina and Eastern Illinois have met on the gridiron.

GAMECOCKS VS. THE OVC: This week's game against Eastern Illinois marks the Gamecocks firstever versus a team from the Ohio Valley Conference. The schools that make up the seven-team OVC include Austin Peay, Eastern Illinois, Murray State, Southeast Missouri State, Tennessee State, Tennessee Tech and UT-Martin.

THE HEAD COACH: Panther head coach Adam Cushing is in his third season in Charleston. The 2002 University of Chicago grad has compiled a 2-17 mark

ONE UNDER THEIR BELT: Eastern Illinois opened the 2021 season last Saturday at Indiana State, dropping a 26-21 decision. Otto Kuhns completed 14-of-29 passes for 253 yards, but was picked off twice and was sacked five times. Tyler Ringwood caught five passes for 116 yards.

SPRING FEVER: Eastern Illinois did not compete in the fall of 2020, but rather played in the spring of 2021. The Panthers posted a 1-5 mark, with the lone winning coming against Tennessee Tech by a 28-20 score. Losses came to #21 Southeast Missouri (47-7), at UT Martin (28-15), at Tennessee State (21-20), at #17 Murray State (41-27) and vs #12 Jacksonville State (44-23).

NOT THE FIRST TIME: Eastern Illinois is no stranger to playing road games against FBS opponents. They most recently traveled to Indiana in 2019 and dropped a 52-0 decision. The last time they met an SEC school was in 2018 when they fell at Arkansas by a 55-20 count. Their last win over an FBS opponent came in the 2016 season, a 21-17 win over Miami (Ohio).

17 AND 18 AREN'T WALKING THRU THAT DOOR: In 2009 EIU retired its first football number with the No. 17 formerly worn by Tony Romo being retired at homecoming against Tennessee Tech. In 2010 Sean Payton's No. 18 was retired during the season opening contest against Central Arkansas.

TOP CROWDS: Eastern Illinois has played in front of 60,000 or more fans four times in its history. Here are the top-10 crowds to watch Panther Football: 10 2000 at Donn State

1.	Oct. 10, 2009at	Penn State	.04,488
2.	Sept. 4, 2010at	lowa	.70,585
3.	Sept. 1, 2018at	Arkansas	.63,342
4.	Sept. 6, 2008at	Illinois	.60,131
5.	Sept. 10, 2005at	BYU	.52,630
6.	Sept. 8, 2007at	Purdue	.52,504
7.	Sept. 13, 2003at	Missouri	.49,440
8.	Sept. 14, 2002at	Kansas State	.45,642
9.	Sept. 2, 2006at	Illinois	.45,555
10.	Aug. 28, 2014at	Minnesota	.44,344

NON-CONFERENCE SUCCESS: The Gamecocks are 32-11 in their last 43 non-conference games, with six of the 11 losses in that stretch coming against Clemson.

THE POWER OF FIVE: Since the turn of the century, the Gamecocks have a 46-4 mark against teams not currently in a Power-5 conference. The only four losses in that stretch came to UConn in the 2010 Papajohns.com Bowl, to The Citadel in 2015, to South Florida in the 2016 Birmingham Bowl and to Appalachian State in 2019. It should be noted

# By the Numbers (2020)

	SC	EIU
Record	2-8	1-5
Points/Game	23.5	20.0
Opp. Points/Game	36.0	33.5
Rushing Attempts	369	206
Yards Rushing/Game	167.9	129.8
Yards Per Rush	4.6	3.8
Opp. Rushing Attempts	398	226
Opp. Yards Rush/Game	195.4	134.2
Opp. Yards/Rush	4.9	3.6
Passes Attempted	295	204
Passes Completed	175	98
Yards Pass/Game	187.2	190.7
Opp. Passes Attempted	290	200
Opp. Passes Completed	193	122
Opp. Yards Pass/Game	256.1	258.3
Total Plays	664	410
Total Offense	3551	1923
Avg. Yards/Game	355.1	320.5
Avg. Yards/Play	5.3	4.7
Opp. Total Plays	688	426
Opp. Total Offense	4515	2355
Opp. Total Yards/Game	451.5	392.5
Opp. Total Yards/Play	6.6	5.5
Zrd Down Conv	7607	റാത
3rd Down Conv.	36%	22%
Opp. 3rd Down Conv. 4th Down Conv.	48% 17-23	41% 10-31
Opp. 4th Down Conv.	8-15	7-13
Opp. 4th Down Conv.	0-13	7-13
Avg. Poss. Time/Game	29:21	28:59

that UConn was in the Big East, which was a BCS automatic qualifier during the 2009 season.

PROTECT THIS HOUSE: Carolina has won 31 of its last 36 home games against non-conference foes. The Gamecocks had won a school-record 22-straight home wins against non-conference opponents from 2008 to 2015 before dropping the final two games of the 2015 regular season to The Citadel and Clemson.

2021 HALL OF FAME CLASS: Ten new members have been elected to the University of South Carolina Athletics Hall of Fame, sponsored by the Association of Lettermen.

The 2021 class includes John Abraham, Mike Durrah and Connor Shaw from football, Michael Roth from baseball, Scotti Ward from men's basketball, Brantley Southers and head coach Nancy Wilson from women's basketball, Ron Willis from track & field, volleyball coach Kim (Hudson) Williams and Athletics Director Dr Mike McGee

Since the University of South Carolina Athletics Hall of Fame was created in 1967, 197 members, including these 10, have been selected by the University of South Carolina Association of Lettermen.

These individuals will be inducted into the Hall of Fame on Thursday, October 14, and recognized at the South Carolina-Vanderbilt football game on Saturday, October 16. More information regarding the induction ceremony, including ticket information, will be announced at a later date.

# 2020 SEC Standings

	EA	STE	RN	DIVI	SION
--	----	-----	----	------	------

	SEC	РСТ	PF	PA	ALL	PCT	PF	PA
Georgia	8-2	.800	412	263	8-4	.667	478	370
Florida	7-2	.778	299	179	8-2	.800	323	200
Missouri	5-5	.500	267	323	5-5	.500	267	323
Kentucky	4-6	.400	217	264	5-6	.455	240	285
Tennessee	3-7	.300	215	301	3-7	.300	215	301
S. Carolina	2-8	.200	235	360	2-8	.200	235	360
Vanderbilt	0-9	.000	133	336	0-9	.000	133	336

### WESTERN DIVISION

 SEC
 PC
 PF
 ALL
 PCT
 PF
 PA

 Alabama
 10-01.00
 495
 181-01.00
 630
 252

 Texas A&W
 8-1
 889
 285
 190
 9-1
 900
 326
 217

 Aubama
 6-4
 .00
 285
 190
 9-1
 .000
 326
 217

 Aubama
 6-5
 .500
 320
 349
 5-5
 .500
 320
 247

 LSU
 6-50
 .500
 320
 340
 5-50
 .500
 343
 344

 Ole Miss
 3-7
 .300
 257
 349
 3-70
 .300
 257
 349

 Miss State
 3-7
 .300
 207
 249
 3-70
 .300
 257
 349

# This Week in the SEC Games of September 2

Bowling Green at Tennessee, 8 pm

# Games of September 4

Eastern Illinois at South Carolina, 7 pm Louisiana-Monroe at Kentucky, Noon Rice at Arkansas, 2 pm Alabama vs Miami (Atlanta), 3:30 Louisiana Tech at Mississippi State, 4 pm Central Michigan at Missouri, 4 pm Akron at Auburn, 7 pm Florida Atlantic at Florida, 7:30 pm Georgia vs Clemson (Charlotte), 7:30 pm Kent State at Texas A&M, 8 pm LSU at UCLA, 8:30 pm

Games of September 6 LouisvIIe at Ole Miss, 8 pm

# Next Week in the SEC Games of September 11

South Carolina at East Carolina, Noon Alabama State at Auburn, Noon Pittsburgh at Tennessee, Noon Florida at South Florida, 1 pm UAB at Georgia, 3:30 pm Mercer at Alabama, 4 pm Texas at Arkansas, 7 pm NC State at Mississippi State, 7 pm Missouri at Kentucky, 7:30 pm Austin Peay at Ole Miss, 7:30 pm McNeese State at LSU, 8 pm Vanderbilt at Colorado State, 10 pm

All times Eastern



# A South Carolina win over Eastern Illinois would...

◆ Get the Shane Beamer Era at South Carolina off on the right foot and end the Gamecocks' six-game losing streak. Carolina's last win came on Oct. 17, 2020 versus Auburn.

◆ Improve the Gamecocks' record in season openers to 85-39-4, including a 72-20-4 mark when opening the season at home.

- ♦ Improve the Gamecocks to 33-11 in their last 44 contests against teams outside of the SEC.
- ◆ Improve the Gamecocks to 47-4 against non-Power 5 schools since the turn of the century.

**QUICKLY:** The Shane Beamer Era at the University of South Carolina begins as the Gamecocks (0-0, 0-0 SEC) host the FCS-level Eastern Illinois Panthers (0-1, 0-0 OVC) on Saturday, Sept. 4. Game time is set for 7 pm and the contest will be streamed live on ESPN+ and SECN+.

**OVER THE AIRWAVES:** Bill Roth, the longtime playby-play voice of the Virginia Tech Hokies will call the action for the livestream. He will be joined in the booth by former Florida Gator standout Chris Doering. Alex Chappell will patrol the sidelines. The familiar voices of Carolina Hall of Famers Todd Ellis and Tommy Suggs handle the call for the Gamecock Radio Network with Jamar Nesbit on the sidelines.

**AND WE'RE OFF:** 2021 marks the 128th season of intercollegiate football at the University of South Carolina, dating back to 1892. It is the 115th-consecutive year in which South Carolina has competed on the gridiron. The University did not field a team in either 1893 or 1906. Carolina owns an all-time record of 614-595-44, a .508 winning percentage.

*IT JUST MEANS MORE:* The 2020 season marks South Carolina's 30th year in the Southeastern Conference. South Carolina and Arkansas joined the league prior to the 1992 campaign. The Gamecocks earned the SEC Eastern Division title in the 2010 season. The Gamecocks are 99-134-1 (.425) all-time in SEC regular-season play.

2020 IN REVIEW: South Carolina concluded its 127th season of intercollegiate football in 2020 with a record of 2-8, in a scheduled that included only SEC contests due to COVID-19. The highlight of the season was a 30-22 win over No.15/14 Auburn on Oct. 17. Three of the Gamecocks' eight losses were to teams that finished the season in the top-15 in the A.P.'s final poll, including No. 4 Texas A&M, No. 7 Georgia and No. 13 Florida. Carolina running back Kevin Harris led the SEC in rushing at 113.8 yards per game. Harris and defensive end Kingsley Enagbare earned first-team All-SEC honors, while cornerback Jaycee Horn was a second-team pick. Linebacker Mohamed Kaba and punter Kai Kroeger were named to the SEC Coaches' All-Freshman Team.

**NEW SHERRIFF IN TOWN:** On Dec. 6, 2020, Athletics Director Ray Tanner announced the hiring of **Shane Beamer** as the 36th head football coach in Carolina history. Beamer, who served on Steve Spurrier's staff in Columbia from 2007-10, most recently was the assistant head coach for offense, tight ends and H-backs coach at the University of Oklahoma. This marks Coach Beamer's first head coaching assignment. He has been an assistant coach at seven FBS schools for 21 seasons. During his career, he has coached in 17 bowl games, including a College Football Playoff National Championship Game, has posted 18 non-losing

seasons, six of those with double-digit victories, and his teams have won 62.9 percent of its games. He is the son of Hall of Fame coach Frank Beamer.

**THAT'S A RECORD:** South Carolina fans have responded to Coach Shane Beamer's energy and positivity by setting a school record of 8,699 new football season tickets sold. The previous record for new season ticket sales in one season was 8,323 in 2019. Total season tickets sold for the 2021 campaign are approaching 40,000.

THE ASSISTANT COACHES: Nine of the 10 on-field assistant coaches are first-time members of the South Carolina Football staff. On the offensive side of the ball. Coach Beamer selected Marcus Satterfield to serve as the offensive coordinator/ quarterbacks coach. Greg Adkins is the offensive line coach, Montario Hardesty in the running back coach, Erik Kimrey serves as the tight ends coach and Justin Stepp oversees the wide receivers. On the defensive side of the ball, Clayton White takes over as the defensive coordinator/inside linebackers coach. He is assisted by defensive line coach Jimmy Lindsey and defensive backs coach Torrian Gray. Mike Peterson is the lone holder from the previous staff. He is in charge of the outside linebackers and defensive ends. In addition, Pete Lembo was hired as associate head coach/special teams coordinator.

THEY DO THE HEAVY LIFTING: The entire strength and conditioning staff was overhauled for a second-straight year, with Luke Day now in charge. Joining Day on his staff are Byron Jerideau, Chip Morton, Mitch Okey and Nate Sedergren.

**FOR OPENERS:** Through 127 years of intercollegiate football, the Gamecocks have compiled an 84-39-4 record in season openers, a winning percentage of .677. In the 95 seasons in which the Gamecocks have opened at home, the record is a very impressive 71-20-4. That translates into a .768 winning mark. In 28 seasons in which the Gamecocks have opened on the road, they are 10-18 for a .357 winning percentage. South Carolina opened the 2011, 2015, 2017 and 2019 seasons at a neutral site, posting a 3-1 record.

		T POINTS SCORED OLINA IN SEASON		
1.	56	East Carolina	2011	56-37
	56	Citadel	1985	56-17
3.	53	Erskine	1938	53-0
4.	49	Coastal Carolina	2018	49-15
5.	48	Newberry	1944	48-0
6.	47	Erskine	1924	47-0
7.	46	Newberry	1948	46-0
8.	45	Furman	1978	45-10
	45	Emory & Henry	1937	45-7
10.	41	Southern Miss	2010	41-13
	41	Pacific	1982	41-6
	41	Georgia Tech	1973	41-28
	41	Erskine	1926	41-0

# **National Polls**

# **Associated Press**

	Associated	1633	
1.	Alabama (47)	0-0	1548
2.	Oklahoma (6)	0-0	1462
3.	Clemson (6)	0-0	1447
4.	Ohio State (1)	0-0	1393
5.	Georgia (3)	0-0	1364
6.	Texas A&M	0-0	1223
7.	Iowa State	0-0	1160
8.	Cincinnati	0-0	1014
9.	Notre Dame	0-0	1009
10.	North Carolina	0-0	999
11.	Oregon	0-0	968
12.	Wisconsin	0-0	743
13.	Florida	0-0	728
14.	Miami (Fla.)	0-0	663
15.	Southern California	0-0	660
16.	LSU	0-0	631
17.	Indiana	0-0	549
18.	lowa	0-0	513
19.	Penn State	0-0	456
20.	Washington	0-0	449
21.	Texas	0-0	350
22.	Coastal Carolina	0-0	232
23.	Louisiana	0-0	208
24.	Utah	0-0	176
25.	Arizona State	0-0	125

# Coaches

1.	Alabama (63)	0-0	1621
2.	Clemson	0-0	1508
3.	Oklahoma (2)	0-0	1481
4.	Ohio State	0-0	1435
5.	Georgia	0-0	1386
6.	Texas A&M	0-0	1286
7.	Notre Dame	0-0	1139
8.	Iowa State	0-0	1131
9.	North Carolina	0-0	999
10.	Cincinnati	0-0	979
11.	Florida	0-0	870
12.	Oregon	0-0	842
13.	LSU	0-0	664
14.	Southern California	0-0	655
15.	Wisconsin	0-0	654
16.	Miami (Fla.)	0-0	575
17.	Indiana	0-0	573
18.	lowa	0-0	554
19.	Texas	0-0	427
20.	Penn State	0-0	422
21.	Washington	0-0	404
22.	Oklahoma State	0-0	216
23.	Louisiana	0-0	153
24.	Coastal Carolina	0-0	150
25.	Ole Miss	0-0	149

**OPENING DAY BESTS:** Here are the top opening day individual performances in South Carolina football history:

football history:			
10	0-yard	Rushing Games In Season Openers	
1.	187	Duce Staley, UCF (1996)	
2.	160	Harold Green, Duke (1989)	
3.	153	George Rogers, Pacific (1980)	
4.	120	Brandon Bennett, Georgia (19994)	
5.	118	Derek Watson, NC State (1999)	
6.	115	Mike Davis, North Carolina (2013)	
7.	114	Derek Watson, N. Mexico St. (2000)	
8.	113	Mike Dingle, Duke (1990)	
	113	Carl West, Pacific (1980)	
10.	112	Marcus Lattimore, E. Carolina (2011)	
11.	110	Marcus Lattimore, Vanderbilt (2012)	
12.	105	Rico Dowdle, Coastal Carolina (2018)	
13.	104	Carl Brazell, Wofford (1955)	
14.	103	Earl Clary, Duke (1931)	
15.	102	Jeff Grantz, Georgia Tech (1973)	
16.	101	Mike Davis, NC State (2008)	
17.	100	Harold Green, North Carolina (1988)	
20	0-varc	Passing Games In Season Openers	
1.	405	Steve Taneyhill, Georgia (1994)	
2.	366	Dylan Thompson, Texas A&M (2014)	
3.	330	Blake Mitchell, UCF (2005)	
4.	329	Todd Ellis, Appalachian State (1987)	
5.	318	Bill Troup, Virginia (1972)	
6.	290	Todd Ellis, North Carolina (1988)	
	290	Collin Hill, Tennessee (2020)	
8.	250	Jake Bentley, Coastal Carolina (2018)	
9.	238	Allen Mitchell, The Citadel (1984)	
10.	236	Anthony Wright, UCF (1996)	
11.	220	Phil Petty, Boise State (2001)	
12.	215	Jake Bentley, NC State (2017)	
100	)-yard	Receiving Games In Season Openers	
1.	146	Ira Hillary, The Citadel (1984)	
2.	140	Jackie Brown, Virginia (1972)	
	140	Shi Smith, Tennessee (2020)	
4.	134	Stanley Pritchett, Georgia (1995)	
5.	120	Zola Davis, UCF (1997)	
6.	113	Nick Jones, Texas A&M (2014)	
7.	110	Mike Haggard, Virginia (1972)	
8.	106	Alshon Jeffery, Southern Miss (2010)	
9.	101	Bryan Edwards, Vanderbilt (2016)	

**THEY'RE BACK:** The Gamecocks have 49 returning letterwinners to open the 2021 fall season. The lettermen consist of 22 offensive players, 23 on defense and four special teams players.

**RETURNING STARTERS:** The Gamecocks list 14 returning starters from the 2020 squad, seven on offense, five on defense and both specialists. The returning offensive starters are OC **Eric Douglas**, RG **Jovaughn Gwyn**, RB **Kevin Harris**, WR **Xavier Legette**, LT **Jakai Moore**, TE **Nick Muse** and RT **Dylan Wonnum**. The returning defensive starters are DT **Jabari Ellis**, DE **Kingsley Enagbare**, DT **Zacch Pickens**, S **RJ. Roderick** and LB **Damani Staley**. The specialists are P **Kai Kroeger** and PK **Parker White**.

*GONE BUT NOT FORGOTTEN:* The Gamecocks said good-bye to 20 letterwinners including 10 starters off last year's team, four on offense and six on defense. The departed starters include QB **Collin Hill**, LG **Sadarius Hutcherson**, FB **Adam Prentice**, and WR **Shi Smith** on the offensive side of the ball, and CB **John Dixon**, CB **Jaycee Horn**, LB **Ernest Jones**, DB **Israel Mukuamu**, N **Jammie Robinson** and DE **Keir Thomas** on defense. **EVERY TIME OUT:** The Gamecocks had seven players start all 10 games in 2020 including OC **Eric Douglas**, G **Jovaughn Gwyn**, RB **Kevin Harris**, LG **Sadarius Hutcherson**, TE **Nick Muse**, RT **Dylan Wonnum** and N **Jammie Robinson**. Gwyn (21-consecutive starts), Wonnum (13), Douglas (10), Harris (10) and Muse (10) return in 2021.

IT'S A NUMBERS GAME: Carolina returns 86 percent of its rushing yards, 23 percent of its passing yards and 60 percent of its receiving yards from 2019. Kevin Harris (1,139 yards) and Rashad Amos (99 yards) are the top returning rushers, while Nick Muse (425 yards) and Kevin Harris (159 yards) are the top returning receivers. The Gamecocks top returning passer is Luke Doty (405 yards). Three of the squad's top eight tacklers return for the 2021 season, including Damani Staley (51 tackles), Jaylan Foster (43) and Zacch Pickens (35 tackles). Kingsley Enagbare returns after leading the team in tackles for loss (7.0) and sacks (6.0), while Cam Smith was one of three Gamecocks to log two interceptions.

SUPER SENIORS: The Gamecocks list eight players whose eligibility would have expired had not the NCAA allowed the 2020 season to be a "free" year. Those "super" seniors are LB Spencer Eason-Riddle, DT Jabari Ellis, DB Jaylan Foster, TE Nick Muse, QB Zeb Noland, LB Damani Staley, EDGE Aaron Sterling and PK Parker White.

**ONE FOR THE THUMB:** With the NCAA rule allowing for an extra year, three Gamecocks - LB **Damani Staley**, EDGE **Aaron Sterling** and PK **Parker White** - can become the first players in school history to letter five times in their career.

UTILIZING THE PORTAL: The Gamecocks' roster features 10 scholarship transfers, including seven who enrolled at Carolina in January. The list includes WR Ahmarean Brown (Georgia Tech), QB Jason Brown (St. Francis, Pa.), DT Keem Green (Nebraska), WR E.J. Jenkins (St. Francis, Pa.), DB David Spaulding (Georgia Southern), EDGE Jordan Strachan (Georgia State) and LB Debo Williams (Delaware). QB Zeb Noland (North Dakota State), DB Carlins Platel (Assumption) and DB Tyrese Ross (Washington State) joined the roster in the fall.

*I FEEL A DRAFT:* The Gamecocks had four players from the 2020 team selected in the 2021 NFL Draft. Cornerback **Jaycee Horn** was the first defensive player off the board and the eighth pick overall, going to the Carolina Panthers. Linebacker **Ernest Jones** was a third-round selection by the Los Angeles Rams. Wide receiver **Shi Smith** (Carolina) and Defensive back **Israel Mukuamu** (Dallas) were sixth-round selections.

**MORE DRAFT NEWS: Jaycee Horn** was selected by Carolina with the eighth pick in the first round of the NFL Draft. Horn became the Gamecocks' 15th first-round NFL draft pick and the 10th since 2000. The Gamecocks have produced a selection in 19 of the last 20 NFL Drafts.

**COACH SPEAK:** The SEC Coaches tabbed EDGE **Kingsley Enagbare** to their preseason All-SEC firstteam unit. RB **Kevin Harris** was a second-team selection, while TE **Nick Muse** and DL **Zacch Pickens** were selected to the preseason third-team unit by the league's 14 coaches.

# **GAME NOTES**

# **Career Start Chart**

Player	'16	'17	'18	'19	'20	All
Sherrod Greene	-	2	13	9	1	25
Dylan Wonnum	-	-	7	7	10	24
R.J. Roderick	-	-	5	11	6	22
Jovaughn Gwyn	-	-	RS	11	10	21
Aaron Sterling	-	0	4	11	3	18
Eric Douglas	-	RS	0	1	10	11
Nick Muse	-	WM	WM	1	10	11
OrTre Smith	-	10	0	1	0	11
Kevin Harris	-	-	-	0	10	10
Jabari Ellis	JC	JC	RS	1	8	9
Kingsley Enagbare	-	-	0	1	8	9
Xavier Legette	-	-	-	3	6	9
Jakai Moore	-	-	-	2	6	8
Damani Staley	-	0	0	0	8	8
Josh Vann	-	-	1	3	4	8
Zacch Pickens	-	-	-	0	7	7
Jaylan Foster	GW	RS	0	0	5	5
Jalen Brooks	-	-	W	W	4	4
Jaylen Nichols	-	-	-	4	0	4
Tonka Hemingway	-	-	-	-	3	3
Brad Johnson	-	0	2	RS	1	3
Mohamed Kaba	-	-	-	RS	3	3
Cam Smith	-	-	-	RS	3	3
Jazston Turnetine	-	-	JC	JC	3	3
Luke Doty	-	-	-	-	2	2
Rodricus Fitten	-	-	-	RS	2	2
Dakereon Joyner	-	-	RS	0	2	2
Hank Manos	-	-	1/RS	1	0	2
M.J. Webb	-	RS	0	0	2	2
Vershon Lee	-	-	-	-	1	1
Note: South Carolina Star RS-Redshirt JC-Junior College GW-Gardner-Webb WM-William & Mary W-Wingate	rts Onl	У				

WEARING THE PATCH: Nineteen Gamecocks, have their undergraduate degrees in hand. The list includes: Wyatt Campbell, Devontae Davis, Eric Douglas, Jabari Ellis, Kingsley Enagbare, Jaylan Foster, Spencer Eason-Riddle, Sherrod Greene, Tyreek Johnson, Hank Manos, Sean McGonigal, Zeb, Noland, Carlins Platel, Darius Rush, Or'Tre Smith, Damani Staley, M.J. Webb, Parker White and Dylan Wonnum. Eason-Riddle has both a bachelor's and master's degree.

**NFL TIES:** Dylan Wonnum is the younger brother of former Gamecock, D.J. Wonnum, who is with the Minnesota Vikings. **Nick Muse's** older brother, Tanner, is a member of the Las Vegas Raiders.

**WORKING OVERTIME:** The Gamecocks are 3-4 in games decided in overtime in their history:

Date	Opponent	W/L	Score	No. of OT
09/27/03	at Tennessee	L	20-23	1
10/27/07	at Tennessee	L	24-27	1
10/26/13	at Missouri	W	27-24	2
11/01/14	vs Tennessee	L	42-45	1
11/15/14	at Florida	W	23-20	1
12/29/16	USF (Birmingham)	L	39-46	1
10/12/19	at Georgia	W	20-17	2

**COLOR WHEEL:** They play for the Garnet & Black, but the Gamecocks have three Browns (Ahmarean, Jahmar and Jason), two Green(e)s (Keem and Sherrod), and two Whites (Parker and ZaQuandre, along with defensive coordinator Clayton), on the roster.

**WELCOME TO THE COCKPIT:** The University of South Carolina Athletics Department is excited to announce a new brand identity for its official student section across all sports, The Cockpit. Through their dedication, support and energy, South Carolina students have shown that they're the best student fans in all of college athletics. Through The Cockpit, all Carolina students will be able to unite together under one identity to bring their passion to a new level while they're supporting the Gamecocks across all sports.

**UP NEXT:** The Gamecocks will travel to Greenville, N.C. next Saturday for a noon contest with the East Carolina Pirates. The game will be televised on ESPN2. South Carolina has won the last four games to take a 14-5 lead in the all-time series. This will be their first trip to Greenville since the 1997 season, a 26-0 Gamecock win.

# Offense

**SATT ATTACK:** The Gamecock offense is under the direction of **Marcus Satterfield**. Satterfield most recently was part of Matt Rhule's staff with the Carolina Panthers. He and Coach Beamer first knew each other as graduate assistants at Tennessee.

**DOTY WAS QB1:** Sophomore **Luke Doty** came out of the spring as the projected starter at quarterback and did nothing to change that early in fall camp. However, the Myrtle Beach, S.C. product suffered a mid-foot sprain midway through camp and is questionable for the opener. Doty started the final two games of the 2020 campaign and played in eight games overall. He completed 43of-71 passes (60.6 pct.) for 405 yards with two touchdowns. He also rushed 41 times for 91 yards.

WHO GETS THE MOVIE RIGHTS?: In what could be taken straight from a Hollywood script, Zeb Noland transitioned from graduate assistant to active player this fall, and is expected to get the starting nod in the opener. Noland, who began his career at Iowa State, then transferred to North Dakota State where he played behind Trey Lance, joined the Carolina staff as a G.A. in late May. When Doty was injured, the wheels were put into motion to get Noland back on the field for one final season. Noland played in seven games in the spring for the Bison, completing 51-of-100 passes for 721 yards with five touchdowns and six interceptions. In two seasons at Iowa State (2017-18), he completed 106-of-176 passes (60.2 pct.) for 1,255 yards with six touchdowns and two picks in nine contests. His best performance came against Oklahoma on Sept. 15, 2018, when he completed 25-of-36 passes for 360 yards with two touchdowns.

WHAT CAN BROWN DO FOR YOU?: Jason Brown, a transfer from FCS-level St. Francis (Pa.), joined the squad in the spring to compete in the quarterback room. He played in 18 games, making a dozen starts for the Red Flash, completing 253-of-411 passes (61.6 pct.) for 3,124 yards with 28 touchdowns and just six interceptions. AN EMBARRASSMENT OF RICHES: New running backs coach Montario Hardesty inherited a room that could be as talented as just about any in the country. Kevin Harris, MarShawn Lloyd, ZaQuandre White, Juju McDowell and Rashad Amos provide Hardesty with numerous options.

HARRIS THE WORKHORSE: Junior Kevin Harris burst onto the scene a year ago, rushing for 1,138 yards in just 10 games, earning first-team All-SEC accolades while leading the conference in rushing. He is the school's career leader in rushing average per carry at 6.4 for those backs with at least 1,000 career rushing yards. He is tied for 10th on the school's all-time list with 19 rushing touchdowns. He already ranks 31st in school history with 1,317 career rushing yards, just 19 yards behind A.J. Turner for 30th place. Harris has been slowed in fall camp after have a minor procedure on his back.

**THAT WILL DO HER, LLOYD:** Gamecock fans have been waiting patiently for the debut of **MarShawn Lloyd**, who suffered a knee injury on the second day of fall camp in 2020. Lloyd was a highly-regarded talent when he joined the squad. Lloyd, a redshirt freshman, is the self-proclaimed "Lightning" to Harris's "Thunder."

WHITE DOES NOT MEAN INVISIBLE: Not talked about a lot, but ZaQuandre White has done nothing but impress the new coaches since they've come aboard with his enthusiasm and competitive nature. A running back who started his career at Florida State, White looks to make a mark in his fifth collegiate season. He carried just 16 times a year ago for 59 yards, but was instrumental on special teams.

WHO DOESN'T LOVE JUJU?: One of the favorites among his teammates in fall camp was freshman running back Juju McDowell. The diminutive Mc-Dowell brings a different dimension to the attack and could also factor in the kick return game.

WHO WILL STEPP UP FOR JUSTIN?: New wide receivers coach Justin Stepp is looking for that next great wide receiver in a room that has seen Deebo Samuel, Bryan Edwards and Shi Smith serve as the number one option over the past three seasons, before each took his game to the next level.

**BROOKS WAS HERE:** Jalen Brooks returns for his second year at Carolina and looks to make an impact after catching 11 passes a year ago. His journey started at Wingate, then he spent a semester at Tarleton State before joining the Gamecocks. He did not gain NCAA eligibility until the fifth game of the 2020 season.

# True Freshman to Start Season Opener\*

2009 2010 2011 2014 2014 2016 2018 2019 2019	Stephon Gilmore Marcus Lattimore Jadeveon Clowney Bryson Allen-Williams Al Harris Bryan Edwards Jaycee Horn John Dixon
2019	Jammie Robinson

\*Since 2009

# **GAME NOTES**

**DK IS BETTER THAN OK:** Junior **Dakereon Joyner**, who began his Gamecock career at quarterback, continues to make strides at wide receiver and could make a huge impact this season. He was the co-Offensive Player of the Spring and can make plays with the ball in his hand.

**DOWN BY THE RIVER:** Senior Josh Vann has shown excellent hands and has the most career catches among the wideouts with 47 career receptions. If the fall camp is any indication, he is poised to have a breakout season.

**THE PIZZA MAN DELIVERS: Trey Adkins**, who was delivering pizzas to help pay for his tuition as a walk-on wide receiver, was placed on scholar-ship for the 2021 season. Adkins, who has been sidelined with a knee sprain during fall camp, has caught five passes for 78 yards, a 15.6-yard average in his career.

**GO DEEP YOUNG MAN:** Georgia Tech transfer **Ahmarean Brown** brings the ability to stretch the field. In two seasons in the ACC, Brown averaged 18.1 yards per catch with eight touchdowns. He tied Calvin Johnson's mark for most receiving TDs by a freshman at Tech with seven in 2019.

**AN ORTRE SIGHTING: OrTre Smith** is back and could be a "wild card" in the receiving corps. He caught 30 passes as a freshman in 2017, but has just 12 catches since, as injuries have taken a toll.

# 2020 Carolina Rankings

<b>Category</b>	<b>Avg./No.</b> 23.5 167.9 187.2 115.47 355.1	<b>SEC</b>	NCAA
Scoring Offense		10	98
Rushing Offense		6	60
Passing Offense		13	104
Passing Efficiency		13	105
Total Offense		10	96
Scoring Defense	36.0	12	105
Rushing Defense	195.4	13	95
Passing Defense	256.1	7	97
Pass Eff. Defense	159.11	13	118
Total Defense	451.5	10	105
Kickoff Returns	19.7	8	73
Opp. Kickoff Returns	25.2	12	115
Punt Returns	3.6	14	108
Opp. Punt Returns	12.8	13	110
Net Punting	38.4	11	72
Fumbles Recovered	3	14	94
Fumbles Lost	6	6	67
Passes Intercepted	8	10	46
Passes Had Intercepte	9	7	81
Turnovers Gained	11	11	76
Turnovers Lost	15	8	82
Turnover Margin	-0.40	9	93
Sacks	1.4	12	109
Sacks Allowed	2.7	11	96
Tackles for Loss	3.9	13	121
Tackles for Loss Allow	ed 7.8	14	116
3rd Down Percentage	.365	10	97
Opp. 3rd Down Pct.	.484	13	117
4th Down Percentage	.739	1	11
Opp. 4th Down Pct.	.533	5	55
Penalties/Game	5.0	2	25
Penalty Yards/Game	43.7	2	27
Time of Possession	29:21	10	73

**NICK'S MUSINGS:** "Super Senior" **Nick Muse** is back for another campaign. A preseason All-SEC tight end candidate who began his career at William & Mary, Muse caught 30 passes a season ago, most among the returning players. His best performance came in the Georgia game last year when he caught eight passes for 131 yards.

**RING MY BELL:** Regarded as a "Swiss Army Knife," sophomore **Jaheim Bell** could lineup just about anywhere on offense. Listed as a tight end, Bell showed he could also run the ball effectively in the spring game.

JENKINS IS A MATCHUP NIGHTMARE: Listed at 6-7 and 243 pounds, E.J. Jenkins is a problem for defensive coordinators. He has worked at both wide receiver and tight end during fall camp after catching 39 passes for 779 yards for FCS St. Francis (Pa.) in 2019, the last time he was on the field. He and quarterback Jason Brown have played together since high school.

**EXPERIENCED O-LINE:** New offensive line coach **Greg Adkins** has experience to work with, as eight of his linemen have made starts for the Gamecocks. The projected starters of LT **Jazton Turnetine** (3 starts), LG **Jaylen Nichols** (4), OC **Eric Douglas** (11), RT **Jovaughn Gwyn** (21) and RT **Dylan Wonnum** (24) have combined for 63 starts. **Jakai Moore** (8), **Hank Manos** (2) and **Vershon Lee** (1) have also earned a starting assignment. Only nine schools have more offensive linemen who have started games entering the 2021 season than the Gamecocks' eight. Gwyn and Wonnum have both received some preseason All-SEC recognition.

# Defense

**4-2-5 IS RIGHT WITH WHITE:** New defensive coordinator **Clayton White** brings a 4-2-5 scheme to Columbia. A three-time nominee for the Broyles Award as the nation's top assistant coach, White most recently served as the defensive coordinator at Western Kentucky.

**LONG LIVE THE KING:** Senior EDGE **Kingsley (JJ) Enagbare** has gained most of the off-season attention, and rightly so. A 2020 first-team All-SEC selection, Enagbare has not rested on his laurels, but was named the 2021 Rex Enright Defensive Player of the Spring for Carolina Football. With 17.0 career tackles for loss including 10.5 sacks over the past three seasons, Enagbare has put himself in position to possibly become the third Gamecock defensive player in as many years to be an NFL first-round draft pick, following in the shoes of Javon Kinlaw and Jaycee Horn.

**EASY PICKENS:** If you're looking for someone to possibly have a breakout season, look no further than junior defensive tackle **Zacch Pickens**. Pickens logged 35 tackles a season ago and, along with **Jabari Ellis**, will be a force in the interior of the Carolina defensive line. Pickens, who has received some pre-season All-SEC mentions, was named the Most Improved Player of the Spring for the Defense.

**GETTING IN THE SACK:** The Gamecocks look to have an aggressive defense that will be able to cause havoc in the backfield and get to the quarterback more frequently. EDGE rusher **Kingsley Enagbare** is a returning All-SEC selection, and the Gamecocks added the nation's sack leader from a season ago in **Jordan Strachan**. Enagbare led the Gamecocks with 6.0 sacks, ranking second in the SEC with 0.75 sacks per game a year ago. Strachan had a Georgia State school record 10.5 sacks, tying for first in the FBS. Here are the sack number for the returning players:

SACKS	2020	CAREER
Jordan Strachan	10.5	10.5
Kingsley Enagbare	6.0	10.5
Aaron Sterling	0.5	9.5
Brad Johnson	0.0	3.5
Jabari Ellis	0.5	1.5
Zacch Pickens	1.0	1.0
R.J. Roderick	0.0	1.0
Jaylin Dickerson	0.5	0.5
Hot Rod Fitten	0.5	0.5
Sherrod Greene	0.0	0.5
Rick Sandidge	1.0	1.5

*GREENE IS BACK:* Senior **Sherrod Greene** returns to bolster the Carolina linebacking corps. Greene started 22 games for the Gamecocks in 2018 and 2019, and was the starter entering the 2020 season, but suffered a fracture in his hip in the opener against Tennessee and missed the remainder of the season. He has logged 131 career tackles including 9.5 tackles for loss and owns 25 career starts.

**REVAMPED SECONDARY:** The defensive secondary took the biggest hit in the offseason, as Jaycee Horn and israel Mukuamu both gave up their eligibility to turn pro while Jammie Robinson, John Dixon and Shilo Sanders all elected to transfer. The Carolina coaches hit the transfer portal hard and brought in several players who could contribute immediately, including **B.J. Gibson** (Navy) **Carlins Platel** (Assumption), **Tyrese Ross** (Washington State), and **David Spaulding** (Georgia Southern). Platel, Ross and Spaulding are all listed on the twodeep to open the season.

**RODERICK HAS THE EXPERIENCE:** Senior safety **R.J. Roderick** is the most experienced of the defensive backs. The Summerville, S.C. product is a two-year returning starter whio has appeared in 31 games over the past three seasons, making 22 starts. He owns 134 career tackles and a pair of interceptions.

**PICK THIS:** The Gamecocks intercepted eight passes in 10 games a year ago, with **Cam Smith**, Jaycee Horn and Israel Mukuamu each netting two. Horn (Carolina) and Mukuamu (Dallas) are now playing on Sundays. Here are the numbers for the returning players

INTERCEPTIONS	2020	CAREER			
R.J. Roderick	0	2			
Cam Smith	2	2			
Jaylin Dickerson	1	1			
Sherrod Greene	1	1			
David Spaulding	1	1			

# GAME NOTES

# Preseason Accolades

### Jaylin Dickerson Allstate AFCA Good Works

Spencer Eason-Riddle Wuerffel Trophy Watch List

### **Kingsley Enagbare**

SEC Coaches 1st Team All-SEC Phil Steele 1st team All-SEC Athlon Sports 1st Team All-SEC USA Today 1st Team All-SEC SEC Media 1st Team All-SEC CFN 1st team All-SEC Bednarik Award Watch List Bronko Nagurski Trophy Watch List Senior Bowl Watch List No. 26 on CFN's SEC Top 30

### Jaylan Foster

Senior Bowl Watch List

### Sherrod Greene

Senior Bowl Watch List

### Jovaughn Gwyn

Phil Steele 4th team All-SEC

### **Kevin Harris**

2nd Team College Football America Yearbook Preseason Dream Team Pro Football Network 3rd Team All-America Athlon Sports 4th Team All-America CFN SEC Offensive Player of the Year CFN 1st team All-SEC Athlon Sports 1st Team All-SEC USA Today 1st Team All-SEC SEC Coaches 2nd team All-SEC Phil Steele 2nd team All-SEC SEC Media 2nd Team All-SEC Maxwell Award Watch List Doak Walker Award Watch List CFPA National Performer of the Year Trophy Watch List No. 3 on CFN's SEC Top 30

### Kai Kroeger

Ray Guy Award Watch List

### Nick Muse

Phil Steele 2nd team All-SEC SEC Coaches 3rd Team All-SEC Athlon Sports 3rd Team All-SEC SEC Media 3rd Team All-SEC John Mackey Award Watch List Senior Bowl Watch List

### Zacch Pickens

SEC Coaches 3rd Team All-SEC Phil Steele 3rd team All-SEC Athlon Sports, 4th Team All-SEC

### Jordan Strachan

Butkus Award Watch List Senior Bowl Watch List

### Dylan Wonnum

Athlon Sports 4th Team All-SEC Senior Bowl Watch List

# **Special Teams**

WHITE ON THE MONEY: Parker White is the first four-year returning starter in school history. He took advantage of the NCAA ruling to allow him to return for a sixth year and fifth season. White is on a quest to become the school's all-time leading scorer. With 290 points, he needs 70 more to surpass Elliott Fry's school record of 359 points scored. He has converted 35-of-40 (87.5 pct.) field goal attempts from inside 40 yards and owns a career long of 50 yards. He finished the 2020 season tied for eighth among active kickers with 56 career field goals. White owns five fourth-quarter or overtime game-winning field goals in his career, providing the deciding points in wins over Louisiana Tech (2017), Tennessee (2017), Missouri (2018), Tennessee (2018) and Georgia (2019).

FIELD GOALS MADE

FIELD GOALS ATTEMPTED

1. Elliott Fry (2013-16) ....

5. Ryan Succop (2005-08)...

2

4

T5.

2.

3.

4.

5.

2.

3.

4.

PATs MADE

1. Collin Mackie (1987-90) ......

Elliott Fry (2013-16) ......

3. Parker White (2017-20)......

Mark Fleetwood (1981-83).....

Parker White (2017-20).....

Parker White (2017-20)...... 122

Rvan Succop (2005-08).....

Reed Morton (1993-96) .....

Reed Morton (1993-96) .....

1. Collin Mackie (1987-90) .....

Elliott Fry (2013-16) .....

Scott Hagler (1983-86).....

Collin Mackie (1987-90) ......

Ryan Succop (2005-08)....

KROEGER KICKS IT: Sophomore Kai Kroeger returns to handle the punting chores for the Gamecocks this season. The second-year punter was named to the SEC Coaches' all-Freshman team in 2020. He averaged 43.3 yards per punt with a long of 53 yards. He registered seven punts of 50 or more yards, put eight of his 39 punts inside the 20 and had just 2 touchbacks. Kroeger also handles the holder duties on placements with short snapper Matthew Bailey and placekicker Parker White.

# **CAROLINA CAREER LEADERS**

.72

66

49

.39

.39

.98

.88

69

.54

.161

.117

.114

104

### PATs ATTEMPTED

1.	Elliott Fry (2013-16)	
2.	Parker White (2017-20)	
3.	Scott Hagler (1983-86)	118
4.	Collin Mackie (1987-90)	115
	Ryan Succop (2005-08)	
	, , , ,	

### PAT PERCENTAGE (Min. 40 Made)

1.	Adam Yates (2008-12)	
2.	Elliott Fry (2013-16)	
3.	Scott Hagler (1983-86)	992≠≠—
4.	Collin Mackie (1987-90)	
5.	Parker White (2017-20)	

### POINTS SCORED

1.	Elliott Fry (2013-16)	359
2.	Collin Mackie (1987-90)	330
3.	Parker White (2017-20)	290
4.	Ryan Succop (2005-08)	251
5.	Marcus Lattimore (2010-12)	246

# **Pronunciation Guide**

Rashad Amos Ahmarean Brown Ger-Cari Caldwell Luke Doty Kingsley Enagbare Rodricus Fitten Colten Gauthier	ah-MAR-e-un jer-CAR-ee DOE-tee ee-NAG-bar-ee rod-REAK-cuss	Xavier Legette Jakai Moore Keveon Mullins Carlins Platel Jordan Strachan Chad Terrell Jazston Turnetine	juh-KIGH KEE-vee-on pluh-TELL STRAHN tur-ELL
Colten Gauthier		Jazston TurnetineJAZZ-	
Dakereon Joyner		Dylan Wonnum	WAH-num

# **Tracking the 2021 Opponents**

Opponent (Date vs. SC)	2020	This Week	Next Week
vs Eastern Illinois (9/4)	1-5	at South Carolina	at Dayton
at East Carolina (9/11)	3-6	vs Appalachian State (9/2)	vs South Carolina
at Georgia (9/18)	8-2	vs Clemson (Charlotte)	vs UAB
vs Kentucky (9/25)	5-6	vs Louisiana-Monroe	vs Missouri
vs Troy (10/2)	5-6	vs Southern	vs Liberty
at Tennessee (10/9)	3-7	vs Bowling Green	vs Pittsburgh
vs Vanderbilt (10/16)	0-9	vs East Tennessee State	at Colorado State
at Texas A&M (10/23)	9-1	vs Kent State	at Colorado (Denver)
vs Florida (11/6)	8-4	vs Florida Atlantic	at South Florida
at Missouri (11/13)	5-5	vs Central Michigan	at Kentucky
vs Auburn (11/20)	6-5	vs Akron	vs Alabama State
vs Clemson (11/27)	10-2	vs Georgia (Charlotte)	vs South Carolina State



# **Media Services**

# Weekly Press Conference:

Head Coach Shane Beamer conducts a weekly press conference at 1:15 pm ET on Tuesdays. The University of South Carolina communications office will make Coach Beamer's weekly press conference available for the media via an FTP site. For more information, contact Matt Freed at mfreed@mailbox. sc.edu.

# Weekly Teleconference:

Head Coach Shane Beamer conducts a weekly teleconference at 7:15 pm ET on Sundays. Please contact Steve Fink at finksc@mailbox.sc.edu for the phone number and passcode to participate.

# SEC Teleconference:

The Southeastern Conference will host a weekly press teleconference each Wednesday from Sept. 1 through Nov. 24. The teleconference, open to the media, will feature the head coach from each team every week. Coach Beamer's scheduled time is 12:10 pm ET. Contact the SEC Media Relations office at for the number and passcode.

# **Carolina Calls:**

Carolina Calls with Head Coach Shane Beamer is on the airwaves on most Thursdays throughout the season. Hosted by the voice of Carolina Football and Gamecock Hall of Famer, Todd Ellis, the show will originate from a new location this year – Backstreets Grill, located at 2400 Devine Street in Columbia. The show airs from 7-8 pm ET and is carried on the flagship station of the Gamecocks, WNKT-FM, across the Palmetto State on the Gamecock Radio Network and over the internet at GamecocksOnline.com.

# **Television Show:**

The Gamecock Football with Shane Beamer show airs at 11:30 am and 6:30 pm on Sundays on Bally Sports Southeast,

# Gamecocks in the NFL

Name	Team	Position
Jerrell Adams	Tampa Bay Buccaneers	Tight End
Zack Bailey	Minnesota Vikings	Offensive Guard
T.J. Brunson	New York Giants	Linebacker
Damiere Byrd	Chicago Bears	Wide Receiver
A.J. Cann	Jacksonville Jaguars	Offensive Guard
Joseph Charlton	Carolina Panthers	Punter
Jadeveon Clowney	Cleveland Browns	Defensive End
Jared Cook	Los Angeles Chargers	Tight End
Pharoh Cooper	Jacksonville Jaguars	Wide Receiver
Dennis Daley	Carolina Panthers	Offensive Tackle
Mike Davis	Atlanta Falcons	Running Back
Rico Dowdle**	Dallas Cowboys	Running Back
Bryan Edwards	Las Vegas Raiders	Wide Receiver
Rashad Fenton	Kansas City Chiefs	Cornerback
Stephon Gilmore	New England Patriots	Cornerback
Jaycee Horn	Carolina Panthers	Cornerback
Hayden Hurst	Atlanta Falcons	Tight End
Melvin Ingram	Pittsburgh Steelers	Linebacker
Ernest Jones	Los Angeles Rams	Linebacker
Javon Kinlaw	San Francisco 49ers	Defensive Tackle
Chris Lammons	Kansas City Chiefs	Cornerback
Kyle Markway	Cleveland Browns	Tight End
Skai Moore	Indianapolis Colts	Linebacker
Israel Mukuamu	Dallas Cowboys	Defensive Back
Keisean Nixon	Las Vegas Raiders	Cornerback
Deebo Samuel	San Francisco 49ers	Wide Receiver
Brandon Shell	Seattle Seahawks	Offensive Tackle
Kobe Smith	Tampa Bay Buccaneers	Defensive Tackle
Shi Smith	Carolina Panthers	Wide Receiver
Taylor Stallworth	Indianapolis Colts	Defensive Tackle
Donell Stanley	Tampa Bay Buccaneers	Offensive Lineman
Ryan Succop	Tampa Bay Buccaneers	Placekicker
D.J. Wonnum	Minnesota Vikings	Defensive End

\*Practice Squad \*\*Injured Reserve

# **Carolina Football Radio Affiliates**

Aiken/Augusta	WYBO-FM	92.9	Lake City	WHYM-AM	1260
Allendale	WDOG-FM	93.5	Myrtle Beach	WSEA-FM	100.3
Camden	WCAM-AM	1590	Newberry	WKDK-AM	1240
Charleston	WTMZ-FM	98.9	Rock Hill/	WRHM-FM	107.1
Chesterfield	WVSZ-FM	107.3	Lancaster		
Columbia	WNKT-FM	107.5	Seneca	WSNW-AM	1150
Florence	WFRK-FM	95.3	Seneca	WSNW-FM	94.1
Gaffney	WZZQ-AM	1500	Spartanburg	WSPG-AM	1400
Gaffney	WZZQ-FM	104.3	Spartanburg	WSPG-FM	98.3
Greenville	WROO-FM	104.9	Sumter	WIBZ-FM	95.5
Greenwood	WCZZ-AM	1090	Union	WBCU-AM	1460
Greenwood	WCZZ-FM	102.7	Union	WBCU-FM	103.5

# Weekly South Carolina Football Media Availability

SUNDAY	MONDAY	TUESDAY	WEDNESDAY	THURSDAY	FRIDAY	SATURDAY
Practice is sched- uled for 6 pm. Head coach Shane Beamer holds a teleconference at 7:15 p.m. ET. No player availability. Deadline for Tues- day's player inter- view requests is 5 pm.	The team is scheduled for its NCAA-mandated off day. No me- dia availability for coaches or play- ers.	Practice is sched- uled for 9:30 am. A limited num- ber of requested players will be available following practice. Coach Beamer holds a 1:15 pm press conference.	Practice is sched- uled for 9:30 am. Coach Beamer is on the SEC con- ference call at 12:10 p.m. ET. OC Marcus Satterfield and DC Clayton White hold a press conference begin- ning at 12:20 pm.	Practice is sched- uled for 9:30 am. There is no post- practice availabil- ity. Coach Shane Beamer's weekly radio show is from 7-8 p.m. ET from Backstreets Grill on Devine Street.	Head coach Shane Beamer, OC Mar- cus Satterfield, DC Clayton White and selected play- ers are available for network tele- vision only.	Head coach Shane Beamer and se- lected players will be available via Zoom following the game. The Gamecocks' lock- er room is closed.

98 Mitch Jeter

72 Trai Jones

19 Brad Johnson

92 Tyreek Johnson

14 Connor Jordan

40 William Joyce

### No.Name POS. HT WT CL EXP Hometown (High/Last School) Ν 49 Dave Adams TE 6-2 230 R-FR HS Gadsden, S.C. (Blythewood) 16 Trev Adkins WR 5-11 182 R-JR 2L Simpsonville, S.C. (Hillcrest) 7 23 Rashad Amos RB 6-2 222 R-FR SQ Fayetteville, Ga. (Sandy Creek) 34 Matthew Bailey LS 6-2 210 R-SO 1L Deland, Fla. (Deland) 3 DL 6-3 312 FR HS Goldsboro, N.C. (Eastern Wayne) 93 Nick Barrett 5 48 James Bartholomew WR 5-9 180 R-SR TR Hilton Head, S.C. (Hilton Head Christian/Illinois) 0 Jaheim Bell TE 6-3 232 SO 1L Lake City, Fla. (Valdosta) 1 31 O'Mega Blake WR 6-3 182 FR HS Rock Hill, S.C. (South Pointe) WR 6-2 202 SR 1L Harrisburg, N.C. (Hickory Ridge/ 3 Jalen Brooks 8 Tarleton State) 7 Ahmarean Brown WR 5-9 165 JR TR Tampa, Fla. (Jefferson/Georgia Tech) 3 8 Jahmar Brown DB 6-1 208 R-SO 1L Fort Lauderdale, Fla. (St. Thomas Aquinas) 15 Jason Brown QB 6-3 229 R-SR TR Fredericksburg, Va. (Chancellor/ 1 St. Francis [Pa.]) 5 3 Jordan Burch EDGE 6-6 268 SO 1L Columbia, S.C. (Hammond School) 6 43 Joseph Byrnes 6-0 183 FR HS Camden, S.C. (Camden) DB 8 89 Ger-Cari Caldwell WR 6-5 200 SO 1L Rock Hill, S.C. (Northwestern) 8 68 Wyatt Campbell OL 6-6 305 R-JR SQ Elgin, S.C. (Lugoff-Elgin) 50 Andrew Colasurdo LB 6-1 230 FR HS Inman, S.C. (Chapman) 17 La'Dareven Craig DB 6-1 172 FR HS Mobile, Ala, (Baker) 97 Devontae Davis DL 6-4 300 R-SR SQ New Ellenton, S.C. (Silver Bluff/ Georgia Military) 5 6-5 302 FR HS Fairburn, Ga. (Creekside) 60 Jordan Davis OL 24 Marcellas Dial DB 6-0 190 R-SO JC Woodruff, S.C. (Woodruff/ Georgia Military) 4 Jaylin Dickerson DB 6-1 197 R-JR 2L Southern Pines, N.C. (Pinecrest) 4 Luke Doty QB 6-1 210 SO 1L Myrtle Beach, S.C. (Myrtle Beach) 71 Eric Douglas OL 6-4 308 R-SR 3L Charlotte, N.C. (Mallard Creek) 210 R-FR SQ Columbia, S.C. (Hammond School) 32 Bradley Dunn RB 5-9 45 Spencer Eason-Riddle LB 6-0 230 R-SR 3L Raleigh, N.C. (Leesville Road) 8 13 Gilber Edmond EDGE 6-5 250 R-FR SQ Fort Pierce, Fla. (Westwood) 1 99 Jabari Ellis DL 6-3 278 R-SR 2L Vance, S.C. (Lake Marion/ 8 Georgia Military) 1 Kingsley Enagbare EDGE 6-4 265 SR 3L Atlanta, Ga. (Hapeville Charter) 2 33 Kolbe Fields LB 6-1 225 FR HS New Orleans, La. (Archbishop Rummel) 3 16 Hot Rod Fitten EDGE 6-2 251 R-SO 1L Atlanta, Ga. (Booker T. Washington) 5 47 King-Demenian Ford DB 6-2 207 R-FR HS Blythewood, S.C. (Blythewood) 25 O'Donnell Fortune DB 6-1 180 R-FR SQ Sumter, S.C. (Sumter) 2 12 Jaylan Foster DB 5-10 195 R-SR 1L Duncan, S.C. (Byrnes/Gardner-Webb) 58 Mark Fox OL 6-4 305 R-SO SQ Miami, Fla. (Northwestern) 10 Colten Gauthier QB 6-3 217 FR HS Bethlehem, Ga. (Hebron Christian 8 Academy) ç 6-4 209 R-SO TR Marietta, Ga. (Walton/Navy) 36 B.J. Gibson DB 6-4 312 R-SR TR Sumter, S.C. (Sumter/Nebraska) z 11 Keem Green DI 44 Sherrod Greene LB 6-1 230 R-SR 3L Rocky Mount, N.C. (Rocky Mount) 8 26 Landon Grier DB 5-9 170 R-FR SQ Fort Lauderdale, Fla. (St. Thomas Aquinas) 1 54 Jovaughn Gwyn 6-3 300 R-JR 2L Charlotte, N.C. (Harding University) OL 2 47 Cole Hanna PΚ 5-8 183 R-JR SQ Norcross, Ga. (Norcross) 34 Cam Hardy DB 6-1 190 FR HS Frisco, Texas (Reedy) RB 5-10 220 JR 2L Hinesville, Ga. (Bradwell Institute) 20 Kevin Harris Z 26 Nathan Harris-Waynick RB Sumter, S.C. (Sumter) 5-10 210 FR HS 28 Jake Helfrich OB 6-0 190 FR HS Charlotte, N.C. (Providence Day) 91 Tonka Hemingway DL 6-3 300 SO 1L Conway, S.C. (Conway) 61 Colin Henrich OL 6-3 305 FR HS Leesburg, Va. (IMG Academy) 5 45 Alex Herrera K/P 6-0 187 R-SO SQ Columbia, S.C. (Spring Valley) 8 18 Dominick Hill DB 6-2 200 SO 1L Orlando, Fla. (Jones) 7 14 Joev Hunter DB 6-1 200 R-FR SQ Atlanta, Ga. (Sandy Creek) 95 Alex Huntley DL 6-4 305 R-FR SQ Blythewood, S.C. (Hammond School) 13 E.J. Jenkins WR 6-7 243 R-SR TR Fredericksburg, Va. (Chancellor/ St. Francis [Pa.])

PK 5-11 190 SO 1L Salisbury, N.C. (Cannon School)

K/P 6-3 220 FR HS Spartanburg, S.C. (Spartanburg)

LB 6-3 240 R-SR 3L Pendleton, S.C. (Pendleton)

EDGE 6-4 270 R-SO SQ Sumter, S.C. (Lakewood)

OL 6-3 305 R-FR SQ Abbeville, S.C. (Abbeville)

QB 6-4 208 R-SO SQ Raleigh, N.C. (Millbrook)

5         Dakereon Joyner         WR         6-1         207         Revion NEC (Clinton)           32         Mahame Kaba         E         6-2         25         SO         Monroe, N.C. (Wake Forest)           35         Kai Kroeger         P         6-4         307         SO         Winder Kerter           17         Xavier Legette         WR         6-1         217         JR         2.0         Wallins, S.C. (Mullins)           1         MasRhavn Lloyd         R8         5-9         215         RFX         SO         Vinlington, Del. (DeMatha)           2         Rosend Couis, Jr.         B         6-2         200         R/R         SC         Chapin, S.C. (Chaption)           31         Bam Martin-Scott         B         6-2         200         R/R         SO         Myelte Bach, S.C. (Myrtle Bach)           43         Sean McGongal         C         6-3         200         FR         HS         Brenoyna, Mach (Hirfman)           84         Sean McGongal         C         5-3         200         FR         HS         Brenoyna, Mach (Hirfman)           84         Sean McGongal         C         5-2         327         SR         AS         Brenoyna, Mach (Hirfman)	No.Name	POS.	нт	wт	CL EXP	Hometown (High/Last School)
12       Taevon Kenion       TE       6-4       245       RS-O       Q       Monroe, NLC (Wake Forest)         39       Kai Kroeger       CI       6-4       307       SO       11       Vace Forest)         17       Xavier Legette       VI       R-64       307       SO       Willings, CC (Mullins)         11       MarShawn Loyd       RB       5-9       215       R-R       SO       Willings, CC (Matha)         12       Kavier Logette       VIR       6-1       217       JR       Z       Mullins, SC (Mullins)         13       Mark Manos       CI       6-4       300       R/R       SQ       Creanity, SC (Cassillo)         21       Juju McDowell       RB       5-9       177       FR       HS       Eesburg, Ga (Lee County)         48       Sean McGragen       CL       6-6       312       RSO       YO       Willebach, SC (Multifman)         61       Jania Morton       WR       5-8       127       FR       HS       Birmingham, Ala, (Huffman)         61       Anoro Morton       WR       5-8       122       RSO       For Londerake, Fla.       (St Thomas Aguinas)         9       Nick Muse       TE <t< td=""><td>5 Dakereon Joyner</td><td>WR</td><td>6-1</td><td>207</td><td>R-JR 2L</td><td>N. Charleston, S.C. (Fort Dorchester)</td></t<>	5 Dakereon Joyner	WR	6-1	207	R-JR 2L	N. Charleston, S.C. (Fort Dorchester)
39         81         Constraint         Constraint         Constraint         Constraint           17         Xavier Legettte         VIR         8         5-9         215         R-R         120         Mullins, SC, (Mullins)           1         Marshawn Lloyd         R         5-9         215         R-R         120         Deerfeld Beach, Fla. (Deerfeld Beach, Fla. (Deerfeld Beach, Fla. (Deerfeld Beach, Fla. (Deerfeld Beach, Fla. (Deerfeld Beach, SC. (Chapin)           31         Bam Martin-Scott         LB         6-2         230         JR         JC         FortWayne, Ind. (Snider/ Dodge City CO)           31         Bam Martin-Scott         LB         6-2         240         R-R         NL         Lesburg, Ca. (Lee County)           43         San McGonigal         EDCE         6-3         22         R-N         N. Notewitte         Notewitte           5         Jaki Moron         OL         6-3         22         R-N         I. Memphin, Ban, Alu         Notewitte           6         Vincent Murphy         OL         6-2         22         SC         Fort Lauderdale, Fla. (St. Thomas Aquinas)           9         Nick Muse         TE         6-5         27         JR         Charottenton, N.C. (South Point/ Williman)	32 Mohamed Kaba	LB	6-2	235	SO 1L	Clinton, N.C. (Clinton)
53         Version Lee         OL         6-4         307         SO         1         Woodbridge, Va. (Freedom)           17         Xavier Legetter         WR         6-1         217         IR         2         Multims, SC. (Multins)           14         MarShaw Mangum         WR         6-0         195         R/R         SQ         Virtuing Soc. (Chaptin)           31         Barn Martin-Scott         LB         6-2         200         R/R         SQ         Chapin, SC. (Chaptin)           31         Barn Martin-Scott         LB         2         200         R/R         SQ         Chapin, SC. (Chaptin)           31         Barn Martin-Scott         LB         2         200         R/R         SQ         Chapin, SC. (Myrtie Beach, SC. (Myrtie Beach)           43         Sean McGonigal         CL         6-5         240         R/R         SQ         SQ         Charlon Multifwan)           31         Aaron Morton         WR         5-8         242         SR         R         L         Barlon Multifwan)           31         Aaron Morton         WR         5-8         242         SR         R         L         Barlon Multifwan)           31         So         <	12 Traevon Kenion	TE	6-4	245	R-SO SQ	Monroe, N.C. (Wake Forest)
17       Xavier Legette       WR       6-1       217       JR       21       Mullins, SC. (Mullins)         1       MaShawn Lloyd       WR       6-2       240       RR       Deerfeld Beach, Fla.         24       Rosendo Louis Jr.       IB       6-2       240       RR       Deerfeld Beach, Fla.         95       Payton Mangrum       WR       6-0       195       FR SQ       Chapin, S.C. (Chapin)         31       Barn Martin-Scott       IB       6-2       230       JR.J.       CortWayne, Ind. (Sinder/ Dodge City CO         21       Juju McDowell       RB       5-9       177       FR       HS       Control         43       Sean McGonigal       EDCE       6-3       322       RSO       I. Moleswille, Va (Pattiot)         64       Jonarus Morgan       OL       6-3       322       RSO       I. Memphis, Tenn. (Whitebach)         76       Vincent Mullins       TE       6-5       327       JR       I. Charlotte, NC (Myers Park)         8       Zeb Noland       QB       6-2       327       JR       J. Charlotte, NC (Myers Park)         8       Zeb Noland       QB       6-2       327       JR       J. Charlotte, NC (Myers Park) </td <td>39 Kai Kroeger</td> <td>Р</td> <td>6-4</td> <td>195</td> <td>SO 1L</td> <td>Lake Forest, III. (Lake Forest)</td>	39 Kai Kroeger	Р	6-4	195	SO 1L	Lake Forest, III. (Lake Forest)
1         MarShawn Lloyd         RB         5-9         215         R-FR         SQ         Willmington, Del. (DeMatha)           42         Rosendo Louis Jr.         LB         6-2         240         R/R         SQ         Chaprin, SC. (Chaprin)           55         Payton Margum         WR         6-0         195         R/R         SQ         Chaprin, SC. (Chaprin)           31         Barn Martin-Scott         LB         6-2         230         R         IC         Fort Wayne, Ind. (Snider/ Dodge City CC)           31         Barn Martin-Scott         LB         6-2         212         R/SC         Myrtle Beach, SC. (Myrtle Beach)           51         Jabia Moroo         LC         6-5         320         FR         HS         Birmingham, Ala, (Huffman)           81         Anono Morton         WR         5-8         275         FR         HS         Birmingham, Ala, (Huffman)           61         Anononoton         WR         5-8         275         SR         12         Bernont, NC. (South Point/           62         Javie Multins         TE         6-5         249         SR         21         Barloreson, SC. (TL Hana)           62         Javie Multins         Carloreson, SC. (TL Hana)	53 Vershon Lee	OL	6-4	307	SO 1L	Woodbridge, Va. (Freedom)
42         Rosendo Louis Jr.         LB         6-2         240         R-JR         11         Deerfield Beach, Fla.           55         Payton Mangrum         WR         6-0         195         R-RR <sq< td="">         Creenville, S.C. (Eastide)           71         Hank Manos         OL         6-4         200         R-R<sq< td="">         Chaptin, S.C. (Chapin)           71         Barn Martin-Scott         LB         6-2         240         R-SR<sq< td="">         Chaptin, S.C. (Chapin)           71         Jama Moron         CL         6-5         320         R-R         R-S         Birningham, Ala, (Huffman)           81         Aron Moron         WR         5-8         175         FR         HS         Encinnatio, Ohio (Ueodand)           80         Keveon Mullins         TE         6-5         327         JR         L         Barbant, Ohio (Ueodand)           70         Nicet Muse         TE         6-5         327         JR         L         Barbant, NC (South Point/           71         Isalah Norris         DB         6-0         170         JR         LC         Anderson, S.C. (TL Hanna)           72         Jsalah Norris         DB         6-1         205         GR         R</sq<></sq<></sq<>	17 Xavier Legette	WR	6-1	217	JR 2L	Mullins, S.C. (Mullins)
Bit Payton Mangrum         WR         6-0         19         R-FR SQ         Crearwille, SC. (Clastside)           31         Bam Martin-Scott         LB         6-2         230         JR         JC         Fort Wayne, Ind. (Snider/ Dodge City CC)           21         Juju McDowell         RB         5-9         177         FR         HS         Leesburg, Ga. (Lee County)           8         sean McConigal         DCL         6-5         312         Nokeyon         Marking, Ga. (Lee County)           51         Jakai Moorn         CL         6-5         322         FR         HS         Birmingham, Ala. (Huffman)           81         Aaron Morton         WR         5-8         127         SR         HS         Dirningham, Ala. (Huffman)           81         Aaron Morton         WR         5-8         240         SN         Charlotte, NC, (Myers Park)           80         Nornis         DB         6-0         170         JR         ZL         Charlotte, NC, (Myers Park)           81         Zab Nornis         DB         6-0         170         JR         Z         Charlotte, NC, (Myers Park)           82         Zab Noland         OB         6-2         230         JR         L	1 MarShawn Lloyd	RB	5-9	215	R-FR SQ	Wilmington, Del. (DeMatha)
85         Payton Mangrum         WR         6-0         195         F.R. SQ         Greenville, S.C. (Eastside)           11         Barn Martin-Scott         LB         6-2         230         R.R. SQ         Chapin, S.C. (Chapin)           21         Juju McDowell         RB         5-9         17         F.R         HS         Leesburg Ga (Lee County)           48         Sean McGonigal         DCE         6-2         240         RS         Nokesville, Va, (Paritot)           64         JonDarius Morgan         OL         6-3         320         F.R         HS         Birningham, Ala (Huffman)           81         Aaron Morton         WR         5-8         175         F.R         HS         Dicionati, Ohio (Loveland)           76         Vincent Murphy         OL         6-2         312         RS-D         Leebinotan         Chio Loveland)           75         Jaylen Nichols         OL         6-5         327         JR         2         Charlonzak Quinas)           71         Islah Norris         DB         6-1         205         R         R         Delmota Assisting           72         Jaylan Nichols         OL         6-4         305         JR         2	42 Rosendo Louis Jr.	LB	6-2	240	R-JR 1L	Deerfield Beach, Fla.
10         Hank Manos         OL         6-4         300         RJR         SQ         Chapin, SLC.(Chapin)           31         Barn Martin-Scott         LB         6-2         20         JR         JC         Fort Wayne, Ind. (Snider/ Dodge City CC)           21         Juju McDowell         RB         5-9         177         FR         HS         Leesburg Ga. (Lee County)           41         Baron Morton         CG         51         248         Now         Noteworth With Heads           51         Jakai Moorton         WR         5-8         175         FR         HS         Birmingham, Ala. (Huffman)           81         Aaron Morton         WR         5-8         249         SR         1         Bernhott, NC. (South Point/ William & Mary)           50         Nick Muse         TE         6-5         249         SR         1         Calortet, NC. (Myers Park)           8         Zab Noland         OB         6-2         232         TR         12         Charlotte, NC. (Myers Park)           8         Zab Noland         OB         6-2         235         GR         12         Anderson, SC. (TL Hanna)           21         Jaalah Norris         DB         6-1         205 </td <td></td> <td></td> <td></td> <td></td> <td></td> <td>(Deerfield Beach)</td>						(Deerfield Beach)
31         Barn Martin-Scott         LB         6-2         230         JR         JC         Fort Wayne, Ind. (Snider/ Dodge City CC)           21         Juju McDowell         RB         5-9         177         FR         HS         Dodge City CC)           21         Juju McDowell         RB         5-9         177         FR         HS         Decompage           55         Jakai Moore         OL         6-3         320         FR         HS         Dimingham, Ala, (Huffman)           81         Jaron Morton         WR         5-8         175         FR         HS         Cincinnati, Ohio (Loveland)           80         Keveon Mullins         TE         6-2         212         RS OS         Fort Lauderdale, Fla.         St. Thomas Aguinas)           9         Nick Muse         TE         6-5         249         SR         2         Belmont, N.C. (South Point/ William & Mary)           52         Jaylen Nichols         OL         6-6         237         JR         2         Charderson, S.C. (TL, Hanna/ Ceorgia Military)           6         Zacch Pickens         DL         6-4         305         JR         2         Anderson, S.C. (TL, Hanna/ Ceorgia Military)           6         Zacch Picke	85 Payton Mangrum	WR	6-0	195	R-FR SQ	Greenville, S.C. (Eastside)
1         Juju McDowell         RB         5-9         177         FR         HS         Leesburg Ga (Lee County)           21         Juju McDowell         EDE         6-2         240         RS         Control         VR         FS         Control         VR         FS         Control         VR         FS         Control         VR         FS         Information Control         VR         FS         Total March         KR         FS         Total March         VR         FS         Total March         KR         FS         Total March         VR         FS         Total March         FS         FS<	70 Hank Manos	OL	6-4	300	R-JR SQ	
1         Juju McDowell         RB         5-9         1.77         FR         HS         Leesburg Ga (Lee County)           48         Sean McGonigal         DCG         6-2         240         RSR SQ         Myrtle Beach, SC. (Myrtle Beach)           55         Jakai Moran         OL         6-3         320         FR         HS         Birmingham, Ala. (Huffman)           81         Aaron Morton         WR         5-8         1.75         FR         HS         Dirichingham, Ala. (Huffman)           80         Neveon Mullis         TE         6-5         242         SR         Dirichingham, Ala. (Huffman)           76         Vincent Murphy         OL         6-2         232         GR         TR         Batom NC. (South Point/ William & Mary)           72         Jaylen Nichols         OL         6-5         227         JR         2.         Charlotte, N.C. (Myres Park)           73         Sabal Norris         DB         6-0         107         JR         2.         Anderson, S.C. (TL Hanna)           71         Isalah Norris         DB         6-1         205         R         RE         Keverth Mass. (Keverth/Assumption)           74         Ronolesonter         LB         5-1	31 Bam Martin-Scott	LB	6-2	230	JR JC	
48 Sean McGonigal         EDCE         6-2         240         PSS 14         Nokesville, Va. (Patriot)           51 Jakai Moore         OL         6-6         312         RSO         1         Nokesville, Va. (Patriot)           61 JonDarius Morgan         OL         6-5         320         FR         HS         Enringham, Ala, (Huffman)           80 Keveon Mullins         TE         6-5         322         RSO         1         Memphis, Tenn. (Whitehaven)           76 Vincent Murphy         OL         6-2         312         RSO         1         Memphis, Tenn. (Whitehaven)           52 Jaylen Nichols         OL         6-5         327         JR         2L         Charlotte, N.C. (South Point/ William & Mary)           52 Jaylen Nichols         OL         6-5         327         JR         Z         Charlotte, N.C. (Myers Park)           8         Zeb Naland         QB         6-2         320         GR         TR         Wathinsville, Ga. (Occenee County/ North Dakota State)           21         Isaiah Norris         DB         6-0         JR         JR         JC         Anderson, S.C. (TL, Hanna)           21         Carch Pickens         DL         6-1         205         GR         TR         Everett, Ma						<b>e</b> , , ,
55 Jakai Moore       OL       6-6       312       RSD       11       Nokesville, Va. (Patriot)         64 JonDarius Morgan       OL       6-6       312       RSD       11       Nokesville, Va. (Patriot)         64 JonDarius Morgan       VR       S-8       175       RR       ISC (Inchat, Ohio (Loveland)         80 Keveon Mullins       TE       6-5       324       RSD       11       Memphis, Tenn. (Whitehaven)         76 Vincent Murphy       OL       6-5       322       GR       TK       Belmont, N.C. (South Point/ William & Mary)         52 Jaylen Nichols       OL       6-5       322       GR       TR       Mathinsville, Ga. (Oconee County/ North Dakota State)         71       Isala Norris       DB       6-0       170       JR       JL       Anderson, S.C. (TL Hanna)         62       Cacch Pickens       DL       6-4       305       JR       2L       Anderson, S.C. (TL Hanna)         61       Carlins Platel       DB       6-1       120       RFR       TK       Fort Mill, Sc. (Fort Mill/Charleston So.)         64       Cole Rasmussen       LS       5-11       120       RFR       TK       Fort Mill, Sc. (Fort Mill/Charleston So.)         63       Sam Reynolds						
64         JonDarius Morgan         OL         6-3         320         FR         HS         Birmingham, Ala. (Huffman)           81         Aaron Morton         WR         5-8         125         FR         HS         Cincinnati, Ohio (Loveland)           80         Keveon Mullins         TE         6-3         242         SS         SU         Memphis, Tenn, (Whitehaven)           64         Vincent Murphy         OL         6-5         327         JR         2L         Belmont, NC. (South Point/ William & Mary)           52         Jaylen Nichols         OL         6-5         327         JR         2L         Charlotte, N.C. (Myers Park)           8         Zeb Noland         QB         6-2         320         JR         JL         Charlotte, N.C. (Myers Park)           7         Isaiah Norris         DB         6-0         170         JR         JC         Anderson, S.C. (TL Hanna)           6         Zacch Pickens         DL         6-1         205         GR         TR         Fort Mill, Calcecond Hall)           7         Karopowers         WR         5-1         210         R-FR         Fort Mill, Calcecond Hall)           7         Karopowers         WR         5-1	-				-	
81 Aaron Morton         WR         5-8         175         FR         HS         Cincinnati, Ohio (Loveland)           80 Keveon Mullins         TE         6-3         242         R>SO 11         Memphis, Tenn. (Whitehaven)           76 Vincent Murphy         OL         6-2         312         R>SO 10         Memphis, Tenn. (Whitehaven)           9 Nick Muse         TE         6-5         249         SR         2L         Belmont, NC. (South Point/ William & Mary)           52 Jaylen Nichols         OL         6-5         327         JR         2L         Charlotte, NC. (Myers Park)           8         Zeb Noland         QB         6-2         232         GR         TR         Watkinsville, Ga. (Occnee County/ North Dakota State)           7         Isaiah Norris         DB         6-0         170         JR         JC         Anderson, SC. (TL Hanna)           12 carlins Platel         DB         6-1         205         FR         HS         Columbia, SC. (Werett Mass. (Everett Mass. (Mass Mass)) <t< td=""><td></td><td></td><td></td><td></td><td></td><td></td></t<>						
80 Keveon Mullins       TE       6-3       242       R-SO       SQ       Fort Lauderdale, Fla.         76 Vincent Murphy       OL       6-5       312       R-SO       SQ       Fort Lauderdale, Fla.         9       Nick Muse       TE       6-5       327       JR       2L       Charlotte, NC. (South Point/William & Many)         52       Jaylen Nichols       OL       6-5       327       JR       2L       Charlotte, NC. (Myers Park)         8       Zeb Noland       QB       6-2       232       GR       TR       Watkinsville, Ga. (Oconee County/North Dakota State)         27       Isalah Norris       DB       6-1       205       GR       TR       Everett. Mass. (Everett/Assumption)         40       Ronnie Porter       LB       6-1       205       R       HS       FR       FX       Coorgia Military)         6       Cale Rasmussen       LS       5-11       210       R-FR       FR       SC       Columbia, SC. (Fort Mil/Charleston So.)         83       Patrick Reedy       TE       6-7       260       R-R       SC       Columbia, SC. (Grad Bay)       6-6       So       Summerville, SC. (Care Bay)       6-6       So       Sumareville, SC. (Care Bay)       6-6<						0 1 1
76     Vincent Murphy     OL     6-2     312     R-SO     Fort Lauderdale, Fla. (St. Thomas Aquinas)       9     Nick Muse     TE     6-5     327     JR     21     Belmont, N.C. (South Point/ William & Mary)       52     Jaylen Nichols     OL     6-5     327     JR     21     Charlotte, N.C. (Myers Park)       8     Zeb Noland     QB     6-2     323     GR     TR     Wathinsville, Ga. (Oconee County/ North Dakota State)       27     Isaiah Norris     DB     6-0     170     JR     JC     Anderson, S.C. (TL Hanna/ Georgia Military)       6     Zacch Pickens     DL     6-4     305     FR     HS     Columbia, S.C. (Heathwood Hall)       40     Ronnie Porter     LB     6-1     205     GR     TR     FK erett, Mass. (Everett/Assumption)       40     Ronnie Porter     LB     6-1     205     GR     TR     TK     FK ot Mills.C) (Fort Mulls.Charletson So.)       83     Patrick Reedy     TE     6-7     260     RJR     KS     Calumbia, S.C. (Cardinal Newman)       33     Sam Reynolds     WR     5-8     185     FR     KB     Sabaster, Ala. (Thompson)       24     Eriq Rice     WR     5-9     163     RFR     SQ <t< td=""><td></td><td></td><td></td><td></td><td></td><td></td></t<>						
9         Nick Muse         TE         6-5         249         SR         2.1         Belmont, N.C. (South Point/William & Mary)           52         Jaylen Nichols         OL         6-5         327         JR         21.         Charlotte, N.C. (South Point/William & Mary)           52         Jaylen Nichols         OL         6-5         327         JR         21.         Charlotte, N.C. (Myers Park)           8         Zeb Noland         QB         6-2         232         GR         TR         Watkinsville, Ga. (Oconee County/ North Dakota State)           27         Isalah Norris         DB         6-1         205         GR         TR Everett, Mass. (Everett/Assumption)           40         Ronnie Porter         LB         6-1         205         GR         TR Everett, Mass. (Everett/Assumption)           40         Ronnie Porter         LB         6-1         120         FR         TR         FortMill, Sc. (Act Inana)           35         Batrick Reedy         TE         6-7         120         FR         TR         FortMill, Sc. (Act Inana)           36         Hunter Rogers         LS         6-1         187         FR         SQ         Columbia, SC. (Claine Naveman)           30         Ryaroderick <td></td> <td></td> <td></td> <td></td> <td></td> <td></td>						
9         Nick Muse         TE         6-5         249         SR         2.L         Belmont, N.C. (South Point/ Williams Mary)           52         Jaylen Nichols         OL         6-5         327         JR         2L         Charlotte, N.C. (Myers Park)           8         Zeb Noland         OB         6-2         322         GR         TR         Watkinsville, Ga. (Oconee County/ North Dakota State)           27         Isalah Norris         DB         6-0         170         JR         I.         Anderson, S.C. (TL, Hanna)           21         Garins Platel         DB         6-1         205         GR         TR         Everett, Mass, (Everett/Assumption)           40         Ronnie Porter         LB         6-1         230         FR         HS         Columbia, S.C. (Heathwood Hall)           44         Rico Powers         WR         6-2         127         SR         Abaster, Ala, (Thompson)           44         Frid Rice         WR         6-1         187         FR         HS         Columbia, S.C. (Carlinal Newman)           33         Sam Reynolds         WR         5-9         RA         Summerville, S.C. (Ac. Flora)           10         R.J. Roderick         DB         6-1	76 Vincent Murphy	OL	6-2	512	R-SO SQ	
Instruct         Instruct         Instruct         Instruct         William & Mary)           52         Jaylen Nichols         OL         6-5         327         JR         2L         Charlotte, N.C. (Myers Park)           8         Zeb Noland         QB         6-2         232         GR         TR         Watkinsville, Ga. (Oconee County/ Nrth Dakota State)           27         Isaiah Norris         DB         6-1         205         GR         TR         Everett, Mass. (Everett/Assumption)           40         Ronnie Porter         LB         6-1         205         GR         TR         Everett, Mass. (Everett/Assumption)           40         Ronnie Porter         LB         6-1         205         GR         TR         Everett, Mass. (Everett/Assumption)           44         Grole Rasmussen         LS         5-11         210         R-FR         TR         FortMill, Sc. (Ac. Flora)           35         Sam Reynolds         WR         5-8         185         FR         HS         Alabaster, Ala. (Thompson)           24         Eriq Rice         WR         5-8         185         SR         LS         Gumbia, S.C. (Clarp man)           20         Rveres Ros         DB         6-0         2					<u></u>	
52         Jaylen Nichols         OL         6-5         327         JR         2.1         Charlotte, N.C. (Myers Park)           8         Zeb Noland         QB         6-2         232         GR         TR         Watkinsville, Ga. (Oconee County/ North Dakota State)           27         Isalah Norris         DB         6-0         170         JR         JZ         Anderson, S.C. (TL. Hanna)           21         Carlins Platel         DB         6-1         205         GR         TR         Everett, Mass. (Everett/Assumption)           40         Ronnie Porter         LB         6-1         205         GR         TR         Everett, Mass. (Everett/Assumption)           40         Ronnie Porter         LB         6-1         207         FR         HS         Columbia, S.C. (Heathwood Hall)           84         Rico Powers         WR         6-2         187         FR         HS         Alabater, Ala. (Thompson)           35         amseynolds         WR         5-8         185         FR         HS         Alabater, Ala. (Thompson)           36         Hunter Rogers         LS         6-1         197         FR< SQ	9 Nick Muse	ΙĿ	6-5	249	SR 2L	
8         Zeb Noland         QB         6-2         232         GR         TR         Watkinsville, Ga. (Oconee County/ North Dakota State)           27         Isaiah Norris         DB         6-0         170         JR         JC         Anderson, SC. (TL. Hanna/ Georgia Military)           6         Zacch Pickens         DL         6-4         305         JR         2L         Anderson, SC. (TL. Hanna)           10         Carlins Platel         DB         6-1         230         FR         Everett, Mass. (Everett/Assumption)           40         Ronnie Porter         LB         6-1         230         FR         HS         Columbia, SC. (Heathwood Hall)           44         Rico Powers         WR         5-2         187         FR         FK         Columbia, SC. (Carlinal Newman)           35         Barn Reynolds         WR         5-8         185         FR         HS         Columbia, SC. (AC. Flora)           10         RJ. Roderick         DB         6-0         207         SR         3L         Summerville, SC. (Cane Bay)           57         Will Rogers         DL         6-4         300         R-SO SQ         Hampton, Ga. (Lovejoy)           19         Barn Sullins         DB		~	6.5	707	10 01	
North Dakota State)           27 Isaiah Norris         DB         6-0         170         JR         JC         Anderson, S.C. (T.L. Hanna/ Georgia Military)           6 Zacch Pickens         DL         6-4         305         JR         2.         Anderson, S.C. (T.L. Hanna)           21 Carlins Platel         DB         6-1         205         GR         TR         Everett, Mass. (Everett/Assumption)           40 Ronnie Porter         LB         6-1         230         FR         HS         Columbia, S.C. (Heathwood Hall)           84 Rico Powers         WR         6-2         187         SO         1.         Atlanta, Ga. (Hapeville Charter)           46 Cole Rasmussen         LS         5-11         120         R-FR         FOrt Mill, Charleston So.           35 Sam Reynolds         WR         5-8         185         FR         HS         Alabster, Ala. (Thompson)           24 Eriq Rice         WR         6-1         187         FR         FS         Columbia, SC. (Ac. Flora)           10         RJ. Roderick         MR         5-9         163         R-FR SQ         Columbia, SC. (Ac. Flora)           10         RJ. Roderick         DB         6-2         197         R-FR SQ         Columbia, SC. (Maton) <td></td> <td></td> <td></td> <td>-</td> <td></td> <td></td>				-		
27       Isaiah Norris       DB       6-0       170       JR       JC       Anderson, S.C. (T.L. Hanna) Georgia Military)         6       Zacch Pickens       DL       6-4       305       JR       2 L       Anderson, S.C. (T.L. Hanna)         10       Ranine Porter       LB       6-1       230       FR       HS       Columbia, S.C. (Heathwood Hall)         84       Rico Powers       WR       6-2       187       SO       1L       Atlanta, Ga. (Hapewille Charter)         46       Cole Rasmussen       LS       5-11       210       R-FR       TR       Fort Mill, SC. (Gardinal Newman)         33       Sam Reynolds       WR       5-8       185       FR       HS       Columbia, S.C. (Ac. Flora)         10       R.J. Roderick       DB       6-0       207       SR       St.       Summerville, S.C. (Cane Bay)         35       Marter Rogers       LS       6-1       187       R-FR       SQ       Inman, S.C. (Charpman)         20       Tyrese Ross       DB       6-2       197       R-FR       SQ       Inman, S.C. (Charpman)         20       Tyrese Ross       DB       6-2       195       R-FR       SQ       Inman, S.C. (Marion)      <	8 Zeb Noland	QB	6-2	252	GR IR	
Georgia Military)           6         Zacch Pickens         DL         6-4         305         JR         2L         Anderson, S.C. (T.L. Hanna)           11         Garlins Platel         DB         6-1         205         GR         TR         Everett, Mass. (Everett/Assumption)           40         Ronnie Porter         LB         6-1         230         FR         HS         Columbia, S.C. (Heathwood Hall)           44         Rico Powers         WR         5-2         187         SO         1L         Atlanta, Ga. (Hapeville Charter)           46         Cole Rasmussen         LS         5-11         210         R-FR         TK         Fort Mill, SC. (Fort Mill/Charleston So.)           35         Sam Reynolds         WR         5-8         185         FR         HS         Columbia, SC. (AC. Flora)           10         RJ. Roderick         DB         6-0         207         SR         3L         Summerville, SC. (AC. Flora)           10         RJ. Roderick         DB         6-2         197         SR FR         SQ         Hampton, Ga. (Lovejoy)           19         Ben Rollins         WR         5-9         163         R-FR         SQ         Atlasson/IIE, Fla. (Westlake/	27 Janiah Namia		<b>C</b> 0	170		,
6       Zacch Pickens       DL       6-4       305       JR       21.       Anderson, S.C. (T.L. Hanna)         21       Garlins Platel       DB       6-1       205       GR       TR       Everett, Mass. (Everett, Mass.)         40       Rononie Porter       LB       6-1       230       FR       HS       Columbia, S.C. (Heathwood Hall)         44       Rico Powers       WR       5-2       120       R-FR       TK       Fort Mill, S.C. (Fort Mill/Charleston So.)         83       Patrick Reedy       TE       6-7       260       R-JR       SQ       Columbia, S.C. (Ac. Flora)         10       RJ. Roderick       DB       6-0       207       SR       3.       Summerville, S.C. (Ac. Flora)         10       RJ. Roderick       DB       6-0       207       SR       3.       Summerville, SC. (Cane Bay)         56       Hunter Rogers       LS       6-1       197       R-FR       SQ       Iohanbia, SC. (Ac. Flora)         10       RJ. Roderick       DB       6-2       197       SR       Columbia, SC. (Ac. Flora)         10       RJ. Roderick       DB       6-2       197       R-FR       SQ       Iohanbia, SC. (Maclen)         17 </td <td>27 Isaian Norris</td> <td>DR</td> <td>6-0</td> <td>170</td> <td>JK JC</td> <td></td>	27 Isaian Norris	DR	6-0	170	JK JC	
21       Carlins Platel       DB       6-1       205       GR       TR       Everett, Mass. (Everett, Assumption)         40       Ronnie Porter       LB       6-1       230       FR       HS       Columbia, S.C. (Heathwood Hall)         84       Rico Powers       WR       6-2       187       SO       1L       Atlanta, Ga. (Hapeville Charter)         46       Cole Rasmussen       LS       5-11       210       R-FR       TR       Fort Mill, Sc. (Gardinal Newman)         33       Sam Reynolds       WR       5-8       185       FR       HS       Alabaster, Ala. (Thompson)         24       Eriq Rice       WR       6-1       187       FR       FS       Columbia, S.C. (Ac, Flora)         10       R.J. Roderick       DB       6-0       207       SR       R.       January Sc. (Care Bay)         36       Hunter Rogers       LS       6-1       197       R-FR <sq< td="">       Columbia, S.C. (Charpman)         20       Tyrese Ross       DB       6-2       195       R-JR<zl< td="">       Kingstree, S.C. (CE. Murray)         88       Jesse Sanders       TE       6-3       242       R-FR<sq< td="">       Aiken, SC. (South Aiken)         90       TJ. Sanders</sq<></zl<></sq<>	6 Zassh Diskons	DI	C 1	705		-
40         Ronnie Porter         LB         6-1         230         FR         HS         Columbia, S.C. (Heathwood Hall)           84         Rico Powers         WR         6-2         187         SO         1.L         Atlanta, Ga. (Hapeville Charter)           46         Cole Rasmussen         LS         5-11         210         R-FR         TR         Fort Mill, S.C. (Fort Mill/Charleston So.)           83         Patrick Reedy         TE         6-7         260         R-JR         SQ         Columbia, S.C. (Cardinal Newman)           33         Sam Reynolds         WR         5-8         185         FR         HS         Alabatter, Ala. (Thompson)           24         Eriq Rice         WR         6-1         197         R-FR         SQ         Columbia, SC. (Cardinal Newman)           36         Hunter Rogers         LS         6-1         197         R-FR         SQ         Inman, SC. (Cardinal Newman)           37         Will Rogers         DL         6-4         300         R-SO         SQ         Inman, SC. (Cardinal Newman)           36         Hartus Rush         DB         6-2         195         R-JR         ZL         Kingstree, SC. (CE. Murray)           38         Jesse Sander						
84 Rico Powers         WR         6-2         187         SO         1L         Atlanta, Ga. (Hapeville Charter)           46 Cole Rasmussen         LS         5-11         210         R-FR         TR         Fort Mill, S.C. (Fort Mill/Charleston So.)           83 Patrick Reedy         TE         6-7         260         R-JR         SQ         Columbia, S.C. (Cardinal Newman)           33 Sam Reynolds         WR         5-8         185         FR         HS         Alabaster, Ala. (Thompson)           24 Eriq Rice         WR         6-1         187         FR         HS         Columbia, S.C. (Care Bay)           36 Hunter Rogers         LS         6-1         197         R-FR SQ         Columbia, S.C. (Cane Bay)           36 Hunter Rogers         DL         6-4         300         R-SO SQ         Hampton, Ga. (Lovejoy)           19 Ben Rollins         WR         5-9         163         R-FR SQ         Inman, S.C. (Chapman)           20         Tyrese Ross         DB         6-2         195         R-JR 2L         Kingstree, SC. (C.E. Murray)           88         Jesse Sanders         TE         6-3         242         R-FR SQ         Aiken, SC. (Mortanion)           5         KLS Sandidge         DL						
46         Cole Rasmussen         LS         5-11         210         R-FR         TR         Fort Mill, S.C. (Fort Mill/Charleston So.)           83         Patrick Reedy         TE         6-7         260         R-JR         SQ         Columbia, S.C. (Cardinal Newman)           33         Sam Reynolds         WR         5-8         185         FR         HS         Columbia, S.C. (AC. Flora)           10         R.J. Roderick         DB         6-0         207         SR         3L         Summerville, S.C. (Cane Bay)           36         Hunter Rogers         LS         6-1         197         R-FR SQ         Columbia, S.C. (Spring Valley)           57         Will Rogers         DL         6-4         300         R-SO         SQ         Hampton, Ga. (Lovejoy)           19         Ben Rollins         WR         5-9         163         R-FR <sq< td="">         Inman, S.C. (Chapman)           20         Tyrese Ross         DB         6-2         195         R-IR         ZL         Kingstree, S.C. (CLE. Murray)           88         Jesse Sanders         TE         6-5         302         SR         3L         Concord, N.C. (Concord)           55         Kick Sandidge         DL         6-5</sq<>						
83Patrick ReedyTE6-7260R-JRSQColumbia, S.C. (Cardinal Newman)33Sam ReynoldsWR5-8185FRHSAlabaster, Ala. (Thompson)24Eriq RiceWR6-1187FRHSColumbia, S.C. (Ac. Flora)10R.J. RoderickDB6-0207SR3LSummerville, S.C. (Cane Bay)36Hunter RogersLL6-1197R-FRSQColumbia, S.C. (Spring Valley)57Will RogersDL6-4300R-SO SQHampton, Ga. (Lovejoy)19Ben RollinsWR5-9163R-FRSQInman, SC. (Chapman)20Tyrese RossDB6-0200R-JRTRJacksonville, Fla. (Westlake/ Washington State)28Darius RushDB6-2195R-JRSQConcord, NC. (Concord)35KLJ ScottLB6-1220FRHSConcord, N.C. (Concord)36KLJ ScottLB6-1187R-SO1LBlythewood, SC. (Westwood)37Gam SmithDB6-1187R-SO1LBlythewood, SC. (Westwood)38Orire SmithWR6-2210R-FRSQWest Columbia, SC. (Airport)30Damani StaleyLB6-1120R-FRSQWest Columbia, SC. (Wardo)29David SpauldingDB6-1120R-FRSQWest Columbia, SC. (Mige View)15 <td></td> <td></td> <td></td> <td></td> <td></td> <td></td>						
33       Sam Reynolds       WR       5-8       185       FR       HS       Alabaster, Ala. (Thompson)         24       Eriq Rice       WR       6-1       187       FR       HS       Columbia, S.C. (A.C. Flora)         10       R.J. Roderick       DB       6-0       207       SR       3.L       Summerville, S.C. (Cane Bay)         36       Hunter Rogers       LS       6-1       197       R-FR SQ       Columbia, S.C. (Ac, Flora)         19       Ben Rollins       WR       5-9       163       R-FR SQ       Inman, S.C. (Chapman)         20       Tyrese Ross       DB       6-0       200       R-JR       Ra Kacsonville, Fla. (Westlake/ Washington State)         28       Darius Rush       DB       6-2       195       R-JR       ZL       Kingstree, S.C. (CE. Murray)         88       Jesse Sanders       TE       6-3       202       R-R       SQ       Aiken, S.C. (South Aiken)         90       TJ. Sanders       DL       6-5       300       FR       HS       Graenwood, S.C. (Greenwood)         82       Eric Shaw       TE       6-5       212       SO       1L       Rethown, Ala. (Reeltown)         9       Cam Smith       DB<						
24Eriq RiceWR6-1187FRHSColumbia, S.C. (A.C. Flora)10R.J. RoderickDB6-0207SR3LSummerville, S.C. (Cane Bay)36Hunter RogersLS6-1197R-FRSQColumbia, S.C. (Spring Valley)57Will RogersDL6-4300R-SOSQHampton, Ga. (Lovejoy)19Ben RollinsWR5-9163R-FRSQInman, SC. (Chapman)20Tyrese RossDB6-0200R-JRTRJacksonville, Fla. (Westlake/ Washington State)28Darius RushDB6-2195R-JR2LKingstree, S.C. (CE. Murray)88Jesse SandersTE6-3242R-FRSQAlken, S.C. (Marion)5Rick SandidgeDL6-5302SR3LConcord, N.C. (Concord)35K.J. ScottLB6-1187R-SO1LBlythewood, S.C. (Westwood)36Orire SmithDB6-4227R-SC1LBlythewood, S.C. (Westwood)37SandidigeDE6-1195R-SOTRRiceboro, Ga. (Bradwell Institute/ Georgia Southern)30Damani StaleyLB6-1240SR4LColumbia, S.C. (Rirport)30Damani StaleyLB6-1240SR4LColumbia, S.C. (Rirport)30Damani StaleyLB6-1240SR4LColumbia, S.C. (Rirport)<	,					
10R.J. RoderickDB6-0207SR3.LSummerville, S.C. (Cane Bay)36Hunter RogersLS6-1197R-FRSQColumbia, S.C. (Spring Valley)57Will RogersDL6-4300R-SO SQHampton, Ga. (Lovejoy)19Ben RollinsWR5-9163R-FR SQInman, S.C. (Chapman)20Tyrese RossDB6-0200R-JRTRJacksonville, Fla. (Westlake/ Washington State)28Darius RushDB6-2195R-JRZLKingstree, S.C. (C.E. Murray)88Jesse SandersTE6-3242R-FR SQAiken, S.C. (South Aiken)90T.J. SandersDL6-5300FRHSMarion, S.C. (Marion)5Rick SandidgeDL6-5302SR3LConcord, N.C. (Concord)35K.J. ScottLB6-1120FRHSGreenwood, S.C. (Westwood)38OrTire SmithDB6-1187R-SO1LBlythewood, S.C. (Wando)39Dariud SpauldingDB6-1197R-SCXCWest Columbia, S.C. (Ridge View)36Araon SterlingEDGE6-2250SR4LColumbia, S.C. (Ridge View)30Damani StaleyLB6-1240SR4LColumbia, S.C. (Ridge View)30Damani StaleyLB6-1240SRRLAtlanta, Ga. (Camden County/ Georgia State)	•					
36Hunter RogersLS6-1197R-FRSQColumbia, SC. (Spring Valley)57Will RogersDL6-4300R-SOSQHampton, Ga. (Lovejoy)19Ben RollinsWR5-9163R-FRSQInman, S.C. (Chapman)20Tyrese RossDB6-0200RJRRJacksonville, Fla. (Westlake/ Washington State)28Darius RushDB6-2195R-JR2LKingstree, SC. (C.E. Murray)84Jesse SandersTE6-3242R-FRSQAiken, SC. (South Aiken)90T.J. SandersDL6-5302SR3LConcord, N.C. (Concord)5Kick SandidgeDL6-5302SR3LConcord, N.C. (Concord)82Eric ShawTE6-5212SO1LReeltown, Ala. (Reeltown)9Gam SmithDB6-1187R-SO1LBiythewood, SC. (Westwood)18OrTre SmithWR6-4227R-SR2LMount Pleasant, SC. (Wando)29David SpauldingDB6-1195R-SORRiceboro, Ga. (Bradwell Institute/ Georgia Southern)20Bruce StaleyRB5-10210R-FRSQWest Columbia, SC. (Ripport)30Damani StaleyLB6-1240SR4LAtlanta, Ga. (Tucker)7Jordan StrachanEDGE6-2250SRTRKingsland, Ga. (Camden	· · · · ·					
57       Will Rogers       DL       6-4       300       R-SO SQ       Hampton, Ga. (Lovejoy)         19       Ben Rollins       WR       5-9       163       R-FR SQ       Inman, S.C. (Chapman)         20       Tyrese Ross       DB       6-0       200       R-JR       TR       Jacksonville, Fla. (Westlake/ Washington State)         28       Darius Rush       DB       6-2       195       R-JR       2L       Kingstree, S.C. (CE. Murray)         88       Jesses Sanders       TE       6-3       242       R-FR SQ       Aiken, S.C. (South Aiken)         90       T.J. Sanders       DL       6-5       300       FR       HS       Marion, S.C. (Marion)         5       Rick Sandidge       DL       6-5       212       SO       1L       Reltown, Ala. (Reeltown)         90       T.J. Sanders       DL       6-5       212       SO       1L       Reltown, Ala. (Reeltown)         91       Gam Smith       DB       6-1       187       R-SO       TR       Riceboro, Ga. (Bradwell Institute/ Georgia Southern)         22       Bruce Staley       RB       5-10       210       R-FR SQ       West Columbia, Sc. (Airport)         30       Damani Staley						
19Ben RollinsWR5-9163R-FRSQInman, S.C. (Chapman)20Tyrese RossDB6-0200R-JRTRJacksonville, Fla. (Westlake/ Washington State)28Darius RushDB6-2195R-JR2LKingstree, S.C. (C.E. Murray)88Jesse SandersTE6-3242R-FRSQAiken, S.C. (South Aiken)90T.J. SandersDL6-5300FRHSMarion, S.C. (Marion)5Rick SandidgeDL6-5302SR3LConcord, N.C. (Concord)35K.J. ScottLB6-1220FRHSGreenwood, S.C. (Meenwood)82Eric ShawTE6-5212SO1LReeltown, Ala. (Reeltown)9Cam SmithDB6-1187R-SO1LBitythewood, S.C. (Westwood)18OrTre SmithWR6-4227R-SR2LMount Pleasant, S.C. (Mando)29David SpauldingDB6-1195R-SOTRRiceboro, Ga. (Bradwell Institute/ Georgia Southern)22Bruce StaleyRB5-10210R-FRSQWest Columbia, S.C. (Airport)30Damani StaleyLB6-1240SR4LColumbia, S.C. (Rige View)15Aaron SterlingEDGE6-2250SRTKKingsland, Ga. (Camden County/ Georgia State)51Chuck StricklandOL6-2267R-FR <t< td=""><td>0</td><td></td><td></td><td></td><td></td><td></td></t<>	0					
20Tyrese RossDB6-0200R-JRTRJacksonville, Fla. (Westlake/ Washington State)28Darius RushDB6-2195R-JR2LKingstree, S.C. (C.E. Murray)88Jesse SandersTE6-3242R-FRSQAiken, S.C. (South Aiken)90T.J. SandersDL6-5300FRHSMarion, S.C. (Marion)5Rick SandidgeDL6-5302SR3LConcord, N.C. (Concord)35K.J. ScottLB6-1220FRHSGreenwood, S.C. (Greenwood)82Eric ShawTE6-5212SO1LReeltown, Ala. (Reeltown)9Cam SmithDB6-1127RS2LMount Pleasant, S.C. (Wando)18OrTre SmithWR6-4227R-SR2LMount Pleasant, S.C. (Wando)29David SpauldingDB6-1195R-SOTRRiceboro, Ga. (Bradwell Institute/ Georgia Southern)22Bruce StaleyRB5-10210R-FRSQWest Columbia, S.C. (Airport)30Damani StaleyLB6-1240SR4LColumbia, S.C. (Ridge View)15Aaron SterlingEDGE6-5250R-SRTRKingsland, Ga. (Camden County/ Georgia State)51Chuck StricklandOL6-2267R-FRSQSpartanburg, S.C. (Byrnes)86Chad TerrellWR6-3222R-S	0					
Washington State)           28         Darius Rush         DB         6-2         195         R-JR         2L         Kingstree, S.C. (C.E. Murray)           88         Jesse Sanders         TE         6-3         242         R-FR         SQ         Aiken, S.C. (South Aiken)           90         T.J. Sanders         DL         6-5         300         FR         HS         Marion, S.C. (Marion)           5         Rick Sandidge         DL         6-5         302         SR         3L         Concord, N.C. (Concord)           35         K.J. Scott         LB         6-1         220         FR         HS         Greenwood, S.C. (Westwood)           82         Eric Shaw         TE         6-5         212         SO         1L         Reeltown, Ala. (Reeltown)           9         Cam Smith         DB         6-1         187         R-SC         TR         Riceboro, Ga. (Bradwell Institute/ Georgia Southern)           22         Bruce Staley         RB         5-10         210         R-FR         SQ         West Columbia, SC. (Airport)           30         Damani Staley         LB         6-1         240         SR         4L         Atlanta, Ga. (Tucker)           7 <t< td=""><td>20 Tyrese Ross</td><td></td><td></td><td></td><td></td><td>-</td></t<>	20 Tyrese Ross					-
28Darius RushDB6-2195R-JR2LKingstree, S.C. (C.E. Murray)88Jesse SandersTE6-3242R-FRSQAiken, S.C. (South Aiken)90T.J. SandersDL6-5300FRHSMarion, S.C. (Marion)5Rick SandidgeDL6-5302SR3LConcord, N.C. (Concord)35K.J. ScottLB6-1220FRHSGreenwood, S.C. (Greenwood)82Eric ShawTE6-5212SO1LReeltown, Ala. (Reeltown)9Cam SmithDB6-1187R-SO1LBlythewood, S.C. (Westwood)18OrTre SmithWR6-4227R-SR2LMount Pleasant, S.C. (Wando)29David SpauldingDB6-1195R-SOTRRiceboro, Ga. (Bradwell Institute/ Georgia Southern)22Bruce StaleyRB5-10210R-FR <sq< td="">West Columbia, S.C. (Airport)30Damani StaleyLB6-1240SR4LAtlanta, Ga. (Tucker)7Jordan StrachanEDGE6-2250SRKKingsland, Ga. (Camden County/ Georgia State)51Chuck StricklandOL6-2267R-FR<sq< td="">Spartanburg, S.C. (Byrnes)86Chad TerrellWR6-3222R-SRZL7Jordan TurnetineOL6-7342SRL62Tyshawn Wannamaker OL6-4</sq<></sq<>	,					
88Jesse SandersTE6-3242R-FRSQAiken, SC. (South Aiken)90T.J. SandersDL6-5300FRHSMarion, SC. (Marion)5Rick SandidgeDL6-5302SR3LConcord, N.C. (Concord)35K.J. ScottLB6-1220FRHSGreenwood, SC. (Greenwood)82Eric ShawTE6-5212SO1LReeltown, Ala. (Reeltown)9Cam SmithDB6-1187R-SO1LBlythewood, SC. (Westwood)18OrTre SmithWR6-4227R-SR2LMount Pleasant, SC. (Wando)29David SpauldingDB6-1195R-SOTRRiceboro, Ga. (Bradwell Institute/ Georgia Southern)22Bruce StaleyRB5-10210R-FRSQWest Columbia, SC. (Airport)30Damani StaleyLB6-1240SR4LColumbia, S.C. (Airport)30Damani StaleyLB6-1240SR4LColumbia, S.C. (Airport)30Damani StarchanEDGE6-2250SR4LAtlanta, Ga. (Tucker)7Jordan StrachanEDGE6-5250R-FRSQSpartanburg, S.C. (Byrnes)86Chad TerrellWR6-3222R-SR2LBogue Chitto, Miss. (North Paulding)75Jazston TurnetineOL6-7342SR1LEllenwood, Ga. (Stockbridge/ <td>28 Darius Rush</td> <td>DB</td> <td>6-2</td> <td>195</td> <td>R-JR 2L</td> <td></td>	28 Darius Rush	DB	6-2	195	R-JR 2L	
90T.J. SandersDL6-5300FRHSMarion, S.C. (Marion)5Rick SandidgeDL6-5302SR3LConcord, N.C. (Concord)35K.J. ScottLB6-1220FRHSGreenwood, S.C. (Greenwood)82Eric ShawTE6-5212SO1LReltown, Ala. (Reeltown)9Cam SmithDB6-1187R-SO1LBlythewood, S.C. (Westwood)18OrTre SmithWR6-4227R-SR2LMount Pleasant, S.C. (Wando)29David SpauldingDB6-1195R-SOTRRiceboro, Ga. (Bradwell Institute/ Georgia Southern)22Bruce StaleyRB5-10210R-FRSQWest Columbia, S.C. (Airport)30Damani StaleyLB6-1240SR4LColumbia, S.C. (Ridge View)15Aaron SterlingEDGE6-2250SR4LAtlanta, Ga. (Tucker)7Jordan StrachanEDGE6-5250R-SRTRKingsland, Ga. (Camden County/ Georgia State)51Chuck StricklandOL6-7342SR1LEllenwood, Ga. (Stockbridge/ Hutchinson CC)6Josh VannWR5-11190SR3LTucker, Ga. (Tucker)61Josh VannWR5-11190SR3LTucker, Ga. (Morgan County)41Darryle WareLB6-1217R-FRSQCha		TE			R-FR SQ	<b>e</b>
5Rick SandidgeDL6-5302SR3LConcord, N.C. (Concord)35K.J. ScottLB6-1220FRHSGreenwood, S.C. (Greenwood)82Eric ShawTE6-5212SO1LReeltown, Ala. (Reeltown)9Cam SmithDB6-1187R-SO1LBlythewood, S.C. (Westwood)18OrTre SmithWR6-4227R-SR2LMount Pleasant, S.C. (Wando)29David SpauldingDB6-1195R-SOTRRiceboro, Ga. (Bradwell Institute/ Georgia Southern)22Bruce StaleyRB5-10210R-FRSQWest Columbia, S.C. (Airport)30Damani StaleyLB6-1240SR4LColumbia, S.C. (Ridge View)15Aaron SterlingEDGE6-2250SR4LAtlanta, Ga. (Tucker)7Jordan StrachanEDGE6-5250R-SRTRKingsland, Ga. (Camden County/ Georgia State)51Chuck StricklandOL6-2267R-FRSQSpartanburg, S.C. (Byrnes)86Chad TerrellWR6-3222R-SR1LEllenwood, Ga. (Stockbridge/ Hutchinson CC)6Josh VannWR5-11190SR3LTucker, Ga. (Tucker)62Tyshawn Wannamaker OL6-4314R-FRSQCharleston, S.C. (Calhoun County)41Darryle WareLB6-1217R-FR	90 T.J. Sanders		6-5			Marion, S.C. (Marion)
82Eric ShawTE6-5212SO1LReeltown, Ala. (Reeltown)9Cam SmithDB6-1187R-SO1LBlythewood, S.C. (Westwood)18OrTre SmithWR6-4227R-SR2LMount Pleasant, S.C. (Wando)29David SpauldingDB6-1195R-SOTRRiceboro, Ga. (Bradwell Institute/ Georgia Southern)22Bruce StaleyRB5-10210R-FRSQWest Columbia, S.C. (Airport)30Damani StaleyLB6-1240SR4LColumbia, S.C. (Ridge View)15Aaron SterlingEDGE6-2250SR4LAtlanta, Ga. (Tucker)7Jordan StrachanEDGE6-5250R-SRTRKingsland, Ga. (Camden County/ Georgia State)51Chuck StricklandOL6-2267R-FRSQSpartanburg, S.C. (Byrnes)86Chad TerrellWR6-3222R-SR2LBogue Chitto, Miss. (North Paulding)75Jazston TurnetineOL6-7342SR1LEllenwood, Ga. (Stockbridge/ Hutchinson CC)6Josh VannWR5-11190SR3LTucker, Ga. (Tucker)62Tyshawn Wannamaker OL6-4314R-FRSQSt. Matthews, S.C. (Calhoun County)41Darryle WareLB6-1217R-FRSQCharleston, S.C. (Fort Dorchester)94M.J. WebbDL6-3 </td <td>5 Rick Sandidge</td> <td>DL</td> <td>6-5</td> <td>302</td> <td>SR 3L</td> <td>Concord, N.C. (Concord)</td>	5 Rick Sandidge	DL	6-5	302	SR 3L	Concord, N.C. (Concord)
9Cam SmithDB6-1187R-SO1.1Blythewood, S.C. (Westwood)18OrTre SmithWR6-4227R-SR2.1Mount Pleasant, S.C. (Wando)29David SpauldingDB6-1195R-SOTRRiceboro, Ga. (Bradwell Institute/ Georgia Southern)22Bruce StaleyRB5-10210R-FRSQWest Columbia, S.C. (Airport)30Damani StaleyLB6-1240SR4LColumbia, S.C. (Ridge View)15Aaron SterlingEDGE6-2250SR4LAtlanta, Ga. (Tucker)7Jordan StrachanEDGE6-5250R-SRTRKingsland, Ga. (Camden County/ Georgia State)51Chuck StricklandOL6-2267R-FRSQSpartanburg, S.C. (Byrnes)86Chad TerrellWR6-3222R-SR2LBogue Chitto, Miss. (North Paulding)75Jazston TurnetineOL6-7342SR1LEllenwood, Ga. (Stockbridge/ Hutchinson CC)6Josh VannWR5-11190SR3LTucker, Ga. (Tucker)61Josh VannWR5-13120SR3LTucker, Ga. (Morgan County)41Darryle WareLB6-1217R-FRSQCharleston, S.C. (Calhoun County)43Parker WhitePK6-5205R-SR4LMount Pleasant, S.C. (Wando)11ZaQuandre WhiteRB	35 K.J. Scott	LB	6-1	220	FR HS	Greenwood, S.C. (Greenwood)
18OrTre SmithWR6-4227R-SR2LMount Pleasant, S.C. (Wando)29David SpauldingDB6-1195R-SCTRRiceboro, Ga. (Bradwell Institute/ Georgia Southern)22Bruce StaleyRB5-10210R-FRSQWest Columbia, S.C. (Airport)30Damani StaleyLB6-1240SR4LColumbia, S.C. (Ridge View)15Aaron SterlingEDGE6-2250SR4LAtlanta, Ga. (Tucker)7Jordan StrachanEDGE6-5250SRTRKingsland, Ga. (Carnden County/ Georgia State)51Chuck StricklandOL6-2267R-FRSQSpartanburg, S.C. (Byrnes)86Chad TerrellWR6-3222R-SR2LBogue Chitto, Miss. (North Paulding)75Jazston TurnetineOL6-7342SR1LEllenwood, Ga. (Stockbridge/ Hutchinson CC)6Josh VannWR5-11190SR3LTucker, Ga. (Tucker)62Tyshawn Wannamaker OL6-4314R-FRSQSt Matthews, S.C. (Calhoun County)41Darryle WareLB6-1217R-FRSQCharleston, S.C. (Fort Dorchester)94M.J. WebbDL6-3310R-SR4LMount Pleasant, S.C. (Wando)11ZaQuandre WhiteRB6-1215R-SR1LMount Pleasant, S.C. (Wando)11ZaQuandre White <td< td=""><td>82 Eric Shaw</td><td>TE</td><td>6-5</td><td>212</td><td>SO 1L</td><td>Reeltown, Ala. (Reeltown)</td></td<>	82 Eric Shaw	TE	6-5	212	SO 1L	Reeltown, Ala. (Reeltown)
29David SpauldingDB6-1195R-SOTRRiceboro, Ga. (Bradwell Institute/ Georgia Southern)22Bruce StaleyRB5-10210R-FRSQWest Columbia, S.C. (Airport)30Damani StaleyLB6-1240SR4LColumbia, S.C. (Ridge View)15Aaron SterlingEDGE6-2250SR4LAtlanta, Ga. (Tucker)7Jordan StrachanEDGE6-5250SR4LAtlanta, Ga. (Camden County/ Georgia State)51Chuck StricklandOL6-2267R-FRSQSpartanburg, S.C. (Byrnes)86Chad TerrellWR6-3222R-SR2LBogue Chitto, Miss. (North Paulding)75Jazston TurnetineOL6-7342SR1LEllenwood, Ga. (Stockbridge/ Hutchinson CC)6Josh VannWR5-11190SR3LTucker, Ga. (Tucker)62Tyshawn Wannamaker OL6-4314R-FRSQStathews, S.C. (Calhoun County)41Darryle WareLB6-1217R-FRSQCharleston, S.C. (Fort Dorchester)94M.J. WebbDL6-3310R-SR4LMount Pleasant, S.C. (Wando)11ZaQuandre WhiteRB6-1215R-SR1LGape Coral, Fla. (North Fort Myers/ Iowa Western C.C)0Debo WilliamsLB6-1235R-FRTRSmyrna, Del. (Smyrna/Delaware)	9 Cam Smith	DB	6-1	187	R-SO 1L	Blythewood, S.C. (Westwood)
22Bruce StaleyRB5-10210R-FRSQWest Columbia, S.C. (Airport)30Damani StaleyLB6-1240SR4LColumbia, S.C. (Ridge View)15Aaron SterlingEDGE6-2250SR4LAtlanta, Ga. (Tucker)7Jordan StrachanEDGE6-5250SR4LAtlanta, Ga. (Camden County/< Georgia State)51Chuck StricklandOL6-2267R-FRSQSpartanburg, S.C. (Byrnes)86Chad TerrellWR6-3222R-SR2LBogue Chitto, Miss. (North Paulding)75Jazston TurnetineOL6-7342SR1LEllenwood, Ga. (Stockbridge/ Hutchinson CC)6Josh VannWR5-11190SR3LTucker, Ga. (Tucker)62Tyshawn Wannamaker OL6-4314R-FRSQStathathews, S.C. (Calhoun County)41Darryle WareLB6-1217R-FRSQCharleston, S.C. (Fort Dorchester)94M.J. WebbDL6-3310R-SR2LRutledge, Ga. (Morgan County)43Parker WhitePK6-5205R-SR4LMount Pleasant, S.C. (Wando)11ZaQuandre WhiteRB6-1215R-SR1LCape Coral, Fla. (North Fort Myers/ Iowa Western C.C)0Debo WilliamsLB6-1235R-FRTRSmyrna, Del. (Smyrna/Delaware)	18 OrTre Smith	WR	6-4	227	R-SR 2L	Mount Pleasant, S.C. (Wando)
22Bruce StaleyRB5-10210R-FRSQWest Columbia, S.C. (Airport)30Damani StaleyLB6-1240SR4LColumbia, S.C. (Ridge View)15Aaron SterlingEDGE6-2250SR4LAtlanta, Ga. (Tucker)7Jordan StrachanEDGE6-5250SRTRKingsland, Ga. (Camden County/< Georgia State)51Chuck StricklandOL6-2267R-FRSQSpartanburg, S.C. (Byrnes)86Chad TerrellWR6-3222R-SR2LBogue Chitto, Miss. (North Paulding)75Jazston TurnetineOL6-7342SR1LEllenwood, Ga. (Stockbridge/ Hutchinson CC)6Josh VannWR5-11190SR3LTucker, Ga. (Tucker)62Tyshawn Wannamaker OL6-4314R-FRSQCharleston, S.C. (Galhoun County)41Darryle WareLB6-1217R-FRSQCharleston, S.C. (Gorthonchester)94M.J. WebbDL6-3310R-SR2LRutledge, Ga. (Morgan County)43Parker WhitePK6-5205R-SR4LMount Pleasant, S.C. (Wando)11ZaQuandre WhiteRB6-1215R-SR1LCape Coral, Fla. (North Fort Myers/ Iowa Western C.C)0Debo WilliamsLB6-1235R-FRTRSmyrna, Del. (Smyrna/Delaware)	29 David Spaulding	DB	6-1	195	R-SO TR	Riceboro, Ga. (Bradwell Institute/
30Damani StaleyLB6-1240SR4LColumbia, S.C. (Ridge View)15Aaron SterlingEDGE6-2250SR4LAtlanta, Ga. (Tucker)7Jordan StrachanEDGE6-5250SRTRKingsland, Ga. (Camden County/< Georgia State)51Chuck StricklandOL6-2267R-FRSQSpartanburg, S.C. (Byrnes)86Chad TerrellWR6-3222R-SR2LBogue Chitto, Miss. (North Paulding)75Jazston TurnetineOL6-7342SR1LEllenwood, Ga. (Stockbridge/ Hutchinson CC)6Josh VannWR5-11190SR3LTucker, Ga. (Tucker)62Tyshawn Wannamaker OL6-4314R-FRSQSt. Matthews, S.C. (Calhoun County)41Darryle WareLB6-1217R-FRSQCharleston, S.C. (Fort Dorchester)94M.J. WebbDL6-3310R-SR2LRutledge, Ga. (Morgan County)43Parker WhitePK6-5205R-SR4LMount Pleasant, S.C. (Wando)11ZaQuandre WhiteRB6-1215R-SR1LCape Coral, Fla. (North Fort Myers/ Iowa Western C.C)0Debo WilliamsLB6-1235R-FRTRSmyrna, Del. (Smyrna/Delaware)						Georgia Southern)
15Aaron Sterling Jordan StrachanEDGE6-2250SR4LAtlanta, Ga. (Tucker)7Jordan StrachanEDGE6-5250R-SRTRKingsland, Ga. (Camden County/ Georgia State)51Chuck StricklandOL6-2267R-FRSQSpartanburg, SC. (Byrnes)86Chad TerrellWR6-3222R-SR2LBogue Chitto, Miss. (North Paulding)75Jazston TurnetineOL6-7342SR1LEllenwood, Ga. (Stockbridge/ Hutchinson CC)6Josh VannWR5-11190SR3LTucker, Ga. (Tucker)62Tyshawn Wannamaker OL6-4314R-FRSQSt. Matthews, S.C. (Calhoun County)41Darryle WareLB6-1217R-FRSQCharleston, S.C. (Fort Dorchester)94M.J. WebbDL6-3310R-SR2LRutledge, Ga. (Morgan County)43Parker WhitePK6-5205R-SR4LMount Pleasant, S.C. (Wando)11ZaQuandre WhiteRB6-1215R-SR1LCape Coral, Fla. (North Fort Myers/ Iowa Western C.C)0Debo WilliamsLB6-1235R-FRTRSmyrna, Del. (Smyrna/Delaware)	22 Bruce Staley	RB	5-10	210	R-FR SQ	West Columbia, S.C. (Airport)
7Jordan StrachanEDGE6-5250R-SRTRKingsland, Ga. (Camden County/ Georgia State)51Chuck StricklandOL6-2267R-FRSQSpartanburg, S.C. (Byrnes)86Chad TerrellWR6-3222R-SR2LBogue Chitto, Miss. (North Paulding)75Jazston TurnetineOL6-7342SR1LEllenwood, Ga. (Stockbridge/ Hutchinson CC)6Josh VannWR5-11190SR3LTucker, Ga. (Tucker)62Tyshawn Wannamaker OL6-4314R-FRSQSt. Matthews, S.C. (Calhoun County)41Darryle WareLB6-1217R-FRSQCharleston, S.C. (Fort Dorchester)94M.J. WebbDL6-3310R-SR2LRutledge, Ga. (Morgan County)43Parker WhitePK6-5205R-SR4LMount Pleasant, S.C. (Wando)11ZaQuandre WhiteRB6-1215R-SR1LCape Coral, Fla. (North Fort Myers/ Iowa Western C.C)0Debo WilliamsLB6-1235R-FRTRSmyrna, Del. (Smyrna/Delaware)	30 Damani Staley	LB	6-1	240	SR 4L	Columbia, S.C. (Ridge View)
51       Chuck Strickland       OL       6-2       267       R-FR       SQ       Spartanburg, S.C. (Byrnes)         66       Chad Terrell       WR       6-3       222       R-SR       2       Bogue Chitto, Miss. (North Paulding)         75       Jazston Turnetine       OL       6-7       342       SR       1       Ellenwood, Ga. (Stockbridge/ Hutchinson CC)         6       Josh Vann       WR       5-11       190       SR       3L       Tucker, Ga. (Tucker)         62       Tyshawn Wannamaker       6-4       314       R-FR       SQ       St. Matthews, S.C. (Calhoun County)         41       Darryle Ware       LB       6-1       217       R-FR       SQ       Charleston, S.C. (Fort Dorchester)         94       M.J. Webb       DL       6-3       310       R-SR       2       Rutledge, Ga. (Morgan County)         43       Parker White       PK       6-5       205       R-SR       4       Mount Pleasant, S.C. (Wando)         11       ZaQuandre White       RB       6-1       215       R-SR       1       Cape Coral, Fla. (North Fort Myers/ Iowa Western C.C)         0       Debo Williams       LB       6-3       235       R-FR       TK       Smyrna, Del	15 Aaron Sterling	EDGE	6-2	250	SR 4L	Atlanta, Ga. (Tucker)
51Chuck StricklandOL6-2267R-FRSQSpartnaburg, S.C. (Byrnes)86Chad TerrellWR6-3222R-SR2LBogue Chitto, Miss. (North Paulding)75Jazston TurnetineOL6-7342SR1LEllenwood, Ga. (Stockbridge/ Hutchinson CC)6Josh VannWR5-11190SR3LTucker, Ga. (Tucker)62Tyshawn Wannamaker OL6-4314R-FRSQSt. Matthews, S.C. (Calhoun County)41Darryle WareLB6-1217R-FRSQCharleston, S.C. (Fort Dorchester)94M.J. WebbDL6-3310R-SR2LRutledge, Ga. (Morgan County)43Parker WhitePK6-5205R-SR4LMount Pleasant, S.C. (Wando)11ZaQuandre WhiteRB6-1215R-SR1LCape Coral, Fla. (North Fort Myers/ Iowa Western C.C)0Debo WilliamsLB6-1235R-FRTRSmyrna, Del. (Smyrna/Delaware)	7 Jordan Strachan	EDGE	6-5	250	R-SR TR	Kingsland, Ga. (Camden County/
86Chad TerrellWR6-3222R-SR2LBogue Chitto, Miss. (North Paulding)75Jazston TurnetineOL6-7342SR1LEllenwood, Ga. (Stockbridge/ Hutchinson CC)6Josh VannWR5-11190SR3LTucker, Ga. (Tucker)62Tyshawn Wannamaker OL6-4314R-FRSQSt. Matthews, S.C. (Calhoun County)41Darryle WareLB6-1217R-FRSQCharleston, S.C. (Fort Dorchester)94M.J. WebbDL6-3310R-SR2LRutledge, Ga. (Morgan County)43Parker WhitePK6-5205R-SR4LMount Pleasant, S.C. (Wando)11ZaQuandre WhiteRB6-1215R-SR1LCape Coral, Fla. (North Fort Myers/ Iowa Western C.C.)0Debo WilliamsLB6-1235R-FRTRSmyrna, Del. (Smyrna/Delaware)						Georgia State)
75Jazston TurnetineOL6-7342SR1LEllenwood, Ga. (Stockbridge/ Hutchinson CC)6Josh VannWR5-11190SR3LTucker, Ga. (Tucker)62Tyshawn Wannamaker OL6-4314R-FRSQSt. Matthews, S.C. (Calhoun County)41Darryle WareLB6-1217R-FRSQCharleston, S.C. (Fort Dorchester)94M.J. WebbDL6-3310R-SR2LRutledge, Ga. (Morgan County)43Parker WhitePK6-5205R-SR4LMount Pleasant, S.C. (Wando)11ZaQuandre WhiteRB6-1215R-SR1LCape Coral, Fla. (North Fort Myers/ lowa Western C.C.)0Debo WilliamsLB6-1235R-FRTRSmyrna, Del. (Smyrna/Delaware)	51 Chuck Strickland	OL	6-2	267	R-FR SQ	Spartanburg, S.C. (Byrnes)
6       Josh Vann       WR       5-11       190       SR       3L       Tucker, Ga. (Tucker)         62       Tyshawn Wannamaker OL       6-4       314       R-FR       SQ       St. Matthews, S.C. (Calhoun County)         11       Darryle Ware       LB       6-1       217       R-FR       SQ       Charleston, S.C. (Fort Dorchester)         94       M.J. Webb       DL       6-3       310       R-SR       2L       Rutledge, Ga. (Morgan County)         43       Parker White       PK       6-5       205       R-SR       4L       Mount Pleasant, S.C. (Wando)         11       ZaQuandre White       RB       6-1       215       R-SR       1L       Cape Coral, Fla. (North Fort Myers/ Iowa Western C.C.)         0       Debo Williams       LB       6-1       235       R-FR       TR       Smyrna, Del. (Smyrna/Delaware)	86 Chad Terrell	WR	6-3	222	R-SR 2L	Bogue Chitto, Miss. (North Paulding)
6Josh VannWR5-11190SR3LTucker, Ga. (Tucker)62Tyshawn Wannamaker6-4314R-FRSQSt. Matthews, S.C. (Calhoun County)41Darryle WareLB6-1217R-FRSQCharleston, S.C. (Fort Dorchester)94M.J. WebbDL6-3310R-SR2LRutledge, Ga. (Morgan County)43Parker WhitePK6-5205R-SR4LMount Pleasant, S.C. (Wando)11ZaQuandre WhiteRB6-1215R-SR1LCape Coral, Fla. (North Fort Myers/< Iowa Western C.C.)0Debo WilliamsLB6-3235R-FRTRSmyrna, Del. (Smyrna/Delaware)	75 Jazston Turnetine	OL	6-7	342	SR 1L	Ellenwood, Ga. (Stockbridge/
62Tyshawn Wannamaker OL6-4314R-FR SQSt. Matthews, S.C. (Calhoun County)41Darryle WareLB6-1217R-FR SQCharleston, S.C. (Fort Dorchester)94M.J. WebbDL6-3310R-SR 2LRutledge, Ga. (Morgan County)43Parker WhitePK6-5205R-SR 4LMount Pleasant, SC. (Wando)11ZaQuandre WhiteRB6-1215R-SR 1LCape Coral, Fla. (North Fort Myers/ Iowa Western C.C.)0Debo WilliamsLB6-1235R-FR TRSmyrna, Del. (Smyrna/Delaware)						
41       Darryle Ware       LB       6-1       217       R-FR SQ       Charleston, S.C. (Fort Dorchester)         94       M.J. Webb       DL       6-3       310       R-SR 2L       Rutledge, Ga. (Morgan County)         43       Parker White       PK       6-5       205       R-SR 4L       Mount Pleasant, S.C. (Wando)         11       ZaQuandre White       RB       6-1       215       R-SR 1L       Cape Coral, Fla. (North Fort Myers/ Iowa Western C.C.)         0       Debo Williams       LB       6-1       235       R-FR TR       Smyrna, Del. (Smyrna/Delaware)						
94       M.J. Webb       DL       6-3       310       R-SR       2L       Rutledge, Ga. (Morgan County)         43       Parker White       PK       6-5       205       R-SR       4L       Mount Pleasant, S.C. (Wando)         11       ZaQuandre White       RB       6-1       215       R-SR       1L       Cape Coral, Fla. (North Fort Myers/ Iowa Western C.C.)         0       Debo Williams       LB       6-1       235       R-FR       TR       Smyrna, Del. (Smyrna/Delaware)	,			314	R-FR SQ	
43 Parker White       PK       6-5       205       R-SR       4L       Mount Pleasant, S.C. (Wando)         11 ZaQuandre White       RB       6-1       215       R-SR       1L       Cape Coral, Fla. (North Fort Myers/ Iowa Western C.C.)         0 Debo Williams       LB       6-1       235       R-FR       TR       Smyrna, Del. (Smyrna/Delaware)						
11 ZaQuandre White     RB     6-1     215     R-SR     1L     Cape Coral, Fla. (North Fort Myers/ lowa Western C.C.)       0 Debo Williams     LB     6-1     235     R-FR     TR     Smyrna, Del. (Smyrna/Delaware)						
Iowa Western C.C.) 0 Debo Williams LB 6-1 235 R-FR TR Smyrna, Del. (Smyrna/Delaware)						
0 Debo Williams LB 6-1 235 R-FR TR Smyrna, Del. (Smyrna/Delaware)	11 ZaQuandre White	RB	6-1	215	R-SR 1L	
79 Dylan Wonnum OL 6-5 308 SR 3L Tucker, Ga. (Tucker)						
	79 Dylan Wonnum	OL	<del>6-</del> 5	508	SK 3L	iucker, Ga. (lucker)

ALPHABETICAL ROSTER

# NUMERICAL ROSTER

	IUMERICA		72		X.			
No	o.Name	POS.	ΗТ	wт	CL	EXP	Hometown (High/Last School)	No.
	Jaheim Bell	TE	6-3	232	SO	1L	Lake City, Fla. (Valdosta)	31
	Debo Williams	LB	6-1		R-FR		Smyrna, Del. (Smyrna/Delaware)	32
	Kingsley Enagbare MarShawn Lloyd	EDGE RB	6-4 5-9	265	SR R-FR	3L	Atlanta, Ga. (Hapeville Charter) Wilmington, Del. (DeMatha)	32 33
	Jalen Brooks	WR	6-2	202	SR	3Q 1L	Harrisburg, N.C. (Hickory Ridge/	33
3	Jordan Burch	EDGE	6-6	268	SO	1L	Tarleton State) Columbia, S.C. (Hammond School)	34
	Jaylin Dickerson	DB	6-1	197			Southern Pines, N.C. (Pinecrest)	34
	Luke Doty	QB	6-1	210	SO	1L	Myrtle Beach, S.C. (Myrtle Beach)	35
5	Rick Sandidge	DL	6-5	302	SR	3L	Concord, N.C. (Concord)	36
_5	Dakereon Joyner	WR	6-1	207	R-JR	2L	N. Charleston, S.C. (Fort Dorchester)	36
	Josh Vann		5-11		SR	3L	Tucker, Ga. (Tucker)	39
	Zacch Pickens	DL	6-4	305	JR	2L	Anderson, S.C. (T.L. Hanna)	40
	Jordan Strachan	EDGE			R-SR		Kingsland, Ga. (Camden County/ Georgia State)	40 41
	Ahmarean Brown	WR	5-9	165	JR	TR	Tampa, Fla. (Jefferson/Georgia Tech)	42
8	Zeb Noland	QB	6-2	232	GR	TR	Watkinsville, Ga. (Oconee County/ North Dakota State)	43
8	Jahmar Brown	DB	6-1	208	R-SO	1L	Fort Lauderdale, Fla. (St. Thomas Aquinas)	43 44
9	Nick Muse	TE	6-5	249	SR	2L	Belmont, N.C. (South Point/	45
							William & Mary)	45
	Cam Smith	DB	6-1		R-SO		Blythewood, S.C. (Westwood)	46
	R.J. Roderick Colten Gauthier	DB	6-0 6-3	207 217	SR FR	3L HS	Summerville, S.C. (Cane Bay) Bethlehem, Ga. (Hebron Christian	47
10	Conten Gautillei	QB	0-3	217	ΓK	сIJ	Academy)	47
11	ZaQuandre White	RB	6-1	215	R-SR	1L	Cape Coral, Fla. (North Fort Myers/	-0
							Iowa Western C.C.)	48
11	Keem Green	DL	6-4	312	R-SR	TR	Sumter, S.C. (Sumter/Nebraska)	49
	Jaylan Foster				R-SR		Duncan, S.C. (Byrnes/Gardner-Webb)	50
	Traevon Kenion	TE	6-4		R-SO			51
15	E.J. Jenkins	WR	6-7	245	R-SR	IR	Fredericksburg, Va. (Chancellor/ St. Francis [Pa.])	52 53
	Gilber Edmond	EDGE			R-FR			54
	Joey Hunter	DB	6-1				Atlanta, Ga. (Sandy Creek)	55
	Connor Jordan Aaron Sterling	QB EDGE	6-4 6-2	208 250	R-SO SR	SQ 4L	Raleigh, N.C. (Millbrook) Atlanta, Ga. (Tucker)	57
	Jason Brown	QB	6-3		R-SR		Fredericksburg, Va. (Chancellor/	60
		~-					St. Francis [Pa.])	61
16	Trey Adkins	WR	5-11	182	R-JR	2L	Simpsonville, S.C. (Hillcrest)	62
16	Hot Rod Fitten	EDGE						64
	Xavier Legette	WR					Mullins, S.C. (Mullins)	68
	La'Dareyen Craig	DB	6-1	172	FR			70
	OrTre Smith Dominick Hill	WR DB	6-4 6-2	227	R-SR SO	2L 1L	Mount Pleasant, S.C. (Wando) Orlando, Fla. (Jones)	71
	Brad Johnson	LB	6-3		R-SR		Pendleton, S.C. (Pendleton)	75
	Ben Rollins	WR	5-9		R-FR			
20	Tyrese Ross	DB	6-0	200	R-JR	TR	Jacksonville, Fla. (Westlake/	76
							Washington State)	
	Kevin Harris	RB		220		2L	Hinesville, Ga. (Bradwell Institute)	79
	Carlins Platel	DB	6-1	205	GR	TR	Everett, Mass. (Everett/Assumption)	80
	Juju McDowell Bruce Staley	RB RB	5-9 5-10	177 210	FR R-FR	HS SO	Leesburg, Ga. (Lee County) West Columbia, S.C. (Airport)	81
	Rashad Amos	RB	6-2				Fayetteville, Ga. (Sandy Creek)	83
	Marcellas Dial	DB	6-0		R-SO		Woodruff, S.C. (Woodruff/	84
							Georgia Military)	85
	Eriq Rice	WR	6-1	187	FR		Columbia, S.C. (A.C. Flora)	86
	O'Donnell Fortune	DB	6-1				Sumter, S.C. (Sumter)	88
26	Landon Grier	DB	5-9	170	K-FR	SQ	Fort Lauderdale, Fla.	89
26	Nathan Harris-Wayni	ck RR	5-10	210	FR	нς	(St. Thomas Aquinas) Sumter, S.C. (Sumter)	90 91
	Isaiah Norris	DB	5-10 6-0	170	JR	JС	Anderson, S.C. (T.L. Hanna/	91
		20	50	1,0	513	20	Georgia Military)	93
28	Darius Rush	DB	6-2	195	R-JR	2L	Kingstree, S.C. (C.E. Murray)	94
28	Jake Helfrich	QB	6-0	190	FR	HS	-	95
29	David Spaulding	DB	6-1	195	R-SO	TR	Riceboro, Ga. (Bradwell Institute/ Georgia Southern)	97
30	Damani Staley	LB	6-1	240	SR	4L	Columbia, S.C. (Ridge View)	98
31	Bam Martin-Scott	LB	6-2	230	JR	JC	Fort Wayne, Ind. (Snider/	99
							Dodge City CC)	

No	.Name	POS.	нт	wт	CL	EXP	Hometown (High/Last School)
31	O'Mega Blake	WR	6-3	182	FR	HS	Rock Hill, S.C. (South Pointe)
32	Mohamed Kaba	LB	6-2	235	SO	1L	Clinton, N.C. (Clinton)
32	Bradley Dunn	RB	5-9	210	R-FR	SQ	Columbia, S.C. (Hammond School)
33	Sam Reynolds	WR	5-9	185	FR	HS	Alabaster, Ala. (Thompson)
33	Kolbe Fields	LB	6-1	225	FR	HS	New Orleans, La.
							(Archbishop Rummel)
	Matthew Bailey	LS	6-2		R-SO		Deland, Fla. (Deland)
	Cam Hardy	DB	6-1	190	FR	HS	Frisco, Texas (Reedy)
	K.J. Scott B.J. Gibson	LB DB	6-1 6-4	220 209	FR R-SO	HS TD	Greenwood, S.C. (Greenwood) Marietta, Ga. (Walton/Navy)
	Hunter Rogers	LS	6-4 6-1	197	R-FR		Columbia, S.C. (Spring Valley)
	Kai Kroeger	 P	6-4	195	SO	1L	Lake Forest, III. (Lake Forest)
	William Joyce	K/P	6-3	220	FR	HS	Spartanburg, S.C. (Spartanburg)
	Ronnie Porter	LB	6-1	230	FR	HS	Columbia, S.C. (Heathwood Hall)
41	Darryle Ware	LB	6-1	217	R-FR	SQ	Charleston, S.C. (Fort Dorchester)
42	Rosendo Louis Jr.	LB	6-2	240	R-JR	1L	Deerfield Beach, Fla.
							(Deerfield Beach)
43	Parker White	PK	6-5	205	R-SR	4L	Mount Pleasant, S.C. (Wando)
	Joseph Byrnes	DB	6-0	183		HS	Camden, S.C. (Camden)
	Sherrod Greene	LB	6-1		R-SR		Rocky Mount, N.C. (Rocky Mount)
	Spencer Eason-Riddle		6-0		R-SR		Raleigh, N.C. (Leesville Road)
	Alex Herrera	K/P	6-0		R-SO		Columbia, S.C. (Spring Valley) Fort Mill, S.C. (Fort Mill/Charleston So.)
	Cole Rasmussen Cole Hanna	LS PK	5-11 5-8	183	R-FR R-JR		Norcross, Ga. (Norcross)
	King-Demenian Ford		6-2	207	R-FR		Blythewood, S.C. (Blythewood)
	James Bartholomew		5-9	180	R-SR		Hilton Head, S.C.
10	sumes buildioloniew		55	100	IN SIX		(Hilton Head Christian/Illinois)
48	Sean McGonigal	EDGE	6-2	240	R-SR	SQ	Myrtle Beach, S.C. (Myrtle Beach)
	Dave Adams	TE	6-2	230	R-FR		Gadsden, S.C. (Blythewood)
50	Andrew Colasurdo	LB	6-1	230	FR	HS	Inman, S.C. (Chapman)
51	Chuck Strickland	OL	6-2	267	R-FR	SQ	Spartanburg, S.C. (Byrnes)
52	Jaylen Nichols	OL	6-5	327	JR	2L	Charlotte, N.C. (Myers Park)
53	Vershon Lee	OL	6-4	307	SO	1L	Woodbridge, Va. (Freedom)
	Jovaughn Gwyn	OL	6-3	300	R-JR		Charlotte, N.C. (Harding University)
	Jakai Moore	OL	6-6		R-SO		Nokesville, Va. (Patriot)
	Will Rogers	DL	6-4		R-SO		Hampton, Ga. (Lovejoy)
	Mark Fox	OL	6-4		R-SO		Miami, Fla. (Northwestern)
	Jordan Davis Colin Henrich	OL OL	6-5 6-3	302 305	FR FR	HS HS	Fairburn, Ga. (Creekside) Leesburg, Va. (IMG Academy)
	Tyshawn Wannamake		6-4		R-FR		St. Matthews, S.C. (Calhoun County)
	JonDarius Morgan	OL	6-3	320	FR	HS	Birmingham, Ala. (Huffman)
	Wyatt Campbell	OL	6-6	305	R-JR		Elgin, S.C. (Lugoff-Elgin)
	Hank Manos	OL	6-4	300	R-JR		Chapin, S.C. (Chapin)
	Eric Douglas	OL	6-4	308	R-SR	3L	Charlotte, N.C. (Mallard Creek)
72	Trai Jones	OL	6-3	305	R-FR	SQ	Abbeville, S.C. (Abbeville)
75	Jazston Turnetine	OL	6-7	342	SR	1L	Ellenwood, Ga. (Stockbridge/
							Hutchinson CC)
76	Vincent Murphy	OL	6-2	312	R-SO	SQ	Fort Lauderdale, Fla.
		<u>.</u>					(St. Thomas Aquinas)
	Dylan Wonnum	OL	6-5	308	SR	3L	Tucker, Ga. (Tucker)
	Keveon Mullins	TE	6-3		R-SO FR	HS	Memphis, Tenn. (Whitehaven) Cincinnati, Ohio (Loveland)
	Aaron Morton Eric Shaw	WR TE	5-8 6-5	175 212	SO	1L	Reeltown, Ala. (Reeltown)
	Patrick Reedy	TE	6-7	260	R-JR		Columbia, S.C. (Cardinal Newman)
	Rico Powers	WR	6-2	187	SO	1L	Atlanta, Ga. (Hapeville Charter)
	Payton Mangrum	WR	6-0		R-FR		Greenville, S.C. (Eastside)
	Chad Terrell	WR	6-3	222	R-SR		Bogue Chitto, Miss. (North Paulding)
88	Jesse Sanders	TE	6-3	242	R-FR	SQ	Aiken, S.C. (South Aiken)
89	Ger-Cari Caldwell	WR	6-5	200	SO	1L	Rock Hill, S.C. (Northwestern)
90	T.J. Sanders	DL	6-5	300	FR	HS	Marion, S.C. (Marion)
	Tonka Hemingway	DL	6-3	300	SO	1L	Conway, S.C. (Conway)
	•	EDGE			R-SO		Sumter, S.C. (Lakewood)
	Nick Barrett	DL	6-3	312	FR	HS	Goldsboro, N.C. (Eastern Wayne)
	M.J. Webb	DL	6-3	310	R-SR		Rutledge, Ga. (Morgan County)
	Alex Huntley	DL	6-4	305	R-FR		Blythewood, S.C. (Hammond School)
97	Devontae Davis	DL	6-4	300	R-SR	SQ	New Ellenton, S.C. (Silver Bluff/
00	Mitch Jeter	pı⁄	5-11	100	SO	1L	Georgia Military) Salisbury, N.C. (Cannon School)
	Jabari Ellis	PK DL	5-11 6-3		R-SR		Vance, S.C. (Lake Marion/
	Subur Enis		55	270	1, 21,	26	Georgia Military)
							5 ····· //

# **DEPTH CHART**

		Offe	ens	se		
WR		Jalen Brooks Xavier Legette	6-2 6-1			Harrisburg, N.C. Mullins, S.C.
WR	5 7	Dakereon Joyner Ahmarean Brown		207 165	JR-2L JR-TR	N. Charleston, S.C. Tampa, Fla.
WR		Josh Vann Ger-Cari Caldwell OrTre Smith	6-5	200	SR-3L SO-1L SR-2L	Tucker, Ga. Rock Hill, S.C. Mt. Pleasant, S.C.
LT		Jazston Turnetine Jakai Moore				Ellenwood, Ga. Nokesville, Va.
LG		Jaylen Nichols Vershon Lee			JR-2L SO-1L	Charlotte, N.C. Woodbridge, Va.
ος		Eric Douglas Vincent Murphy				Charlotte, N.C. Ft. Lauderdale, Fla.
RG		Jovaughn Gwyn Wyatt Campbell			JR-2L JR-SQ	Charlotte, N.C. Elgin, S.C.
RT		Dylan Wonnum Tyshawn Wannamaker			SR-3L FR-RS	Tucker, Ga. St. Matthews, S.C.
ΤΕ		Nick Muse E.J. Jenkins		249 243	SR-2L SR-TR	Belmont, N.C. Fredericksburg, Va.
ΤΕ	12	Jaheim Bell Traevon Kenion Keveon Mullins	6-4	245	so-sq	Lake City, Fla. Monroe, N.C. Memphis, Tenn.
QB		Zeb Noland Jason Brown		232 229		Watkinsville, Ga. Fredericksburg, Va.
RB	or 1 or 21	ZaQuandre White MarShawn Lloyd Juju McDowell Kevin Harris		215 177	SR-1L FR-RS FR-HS JR-2L	Cape Coral, Fla. Wilmington, Del. Leesburg, Ga. Hinesville, Ga.

CLASS DISTINCTION: The SEC student-athlete classification subgroup recom-
mended that schools advance student-athletes forward on their rosters as
usual, adding a year on at the end of their eligibility. This more closely mirrors
academic progress and is also consistent with criteria for a number of awards.
Advancing a student-athlete also includes advancing him to the designation
of redshirt freshman redshirt sophomore, etc.

		Def	ens	se		
DE		Aaron Sterling Jordan Burch				Atlanta, Ga. Columbia, S.C.
DT		Jabari Ellis Tonka Hemingway				Vance, S.C. Conway, S.C.
DT	-	Zacch Pickens Alex Huntley				Anderson, S.C. Blythewood, S.C.
BUCK	1 7	Kingsley Enagbare Jordan Strachan			SR-3L SR-TR	Atlanta, Ga. Kingsland, Ga.
NICK		David Spaulding Carlins Platel				Riceboro, Ga. Everett, Mass.
MLB	30	Sherrod Greene Damani Staley Debo Williams	6-1	240	SR-3L SR-4L FR-TR	Rocky Mount, N.C. Columbia, S.C. Smyrna, Del.
WLB	32	Brad Johnson Mohamed Kaba Darryle Ware	6-2	235	SO-1L	Pendleton, S.C. Clinton, N.C. Charleston, S.C.
СВ		Marcellas Dial Dominic Hill				Woodruff, S.C. Orlando, Fla.
SS	<b>or</b> 10	Jaylin Dickerson R.J. Roderick Jahmar Brown	6-0	207	SR-3L	Southern Pines, N.C. Summerville, S.C. Ft. Lauderdale, Fla.
FS		Jaylan Foster Tyrese Ross		195 200	SR-1L JR-TR	Duncan, S.C. Jacksonville, Fla.
СВ		Darius Rush Cam Smith			JR-2L SO-1L	Kingstree, S.C. Blythewood, S.C.

		Spec	ciali	sts	
РК		Parker White Mitch Jeter			Mt. Pleasant, S.C. Salisbury, N.C.
КО	15	Parker White Mitch Jeter			Mt. Pleasant, S.C. Salisbury, N.C.
Р		Kai Kroeger Alex Herrera			Lake Forest, III. Columbia, S.C.
LS		Matthew Bailey Hunter Rogers			Deland, Fla. Columbia, S.C.
Н		Kai Kroeger Alex Herrera			Lake Forest, III. Columbia, S.C.
KOR	5 21	Dakereon Joyner Juju McDowell			N. Charleston, S.C. Leesburg, Ga.
PR	6 7	Josh Vann Ahmarean Brown		190 165	Tucker, Ga. Tampa, Fla.

Shane Beamer, considered to be one of the rising stars among coaches in college football, was named the University of South Carolina's 36th head football coach on Dec. 6, 2020.

Beamer, 44, has been an assistant coach at seven Football Bowl Subdivision schools for 21 seasons. During his career, he has coached in 17 bowl games, including a College Football Playoff National Championship Game, has posted 18 non-losing seasons, six of those with double-digit victories and his teams have won 63.0 percent of its games.

Beamer has been a part of building programs throughout his career. He has been a part of three coaching staffs, where the head coach was in his first or second season at the school. He joined Sylvester Croom's staff at Mississippi State in his first season, Kirby Smart's program at Georgia in his first season, and Lincoln Riley's unit at Oklahoma in his second season.

He comes to Carolina from Oklahoma, where he has served as the assistant head coach for offense, coaching tight ends and H-backs, for the last three seasons. In 2020, Oklahoma ranked sixth in the country in scoring (43.0), 11th in total offense (494.7) and 14th in passing offense (315.0). The Sooners led the nation in yards per play (8.0) and ranked third in total offense (537.6) and fourth in passing efficiency rating (187.0) in 2019. Oklahoma led the nation in total offense (570.3), scoring offense (48.4) and yards per play (FBS-record 8.6), and ranked second in passing eficiency rating (194.9) in 2018.

The Charleston, S.C. native, returns to one of his previous coaching stops, having been with the Gamecocks for four seasons (2007-10). In 2007, he served as the outside linebackers coach and co-special teams coordinator. He mentored the cornerbacks in 2008, then coached the Spurs and strong safeties and was both the special teams coordinator and recruiting coordinator in 2009 and 2010 under Steve Spurrier.

In 2009 at South Carolina, Beamer was nominated for the Frank Broyles Award, which goes annually to the nation's top assistant coach. His special teams' units recorded five blocked kicks that season, tying for the SEC lead and tying for the eighth-highest total in the nation. He also helped coach a defensive unit that ranked third in the SEC and 15th in



the country in total defense, and second in the league and eighth in the country in passing defense.

As the Gamecocks' recruiting coordinator, his 2009 class was ranked 12th-best by both Rivals and Scout, and the 2010 and 2011 classes were ranked in the Top 25.

During Beamer's tenure as recruiting coordinator at Carolina, nine of his signees were selected in the NFL draft. Those include first round selection Stephen Gilmore (Buffalo Bills) and second round selections Alshon Jeffery (Chicago Bears) and D.J. Swearinger (Houston Texans).

The Gamecocks all-time winningest quarterback, Connor Shaw, and rushing touchdown leader, Marcus Lattimore, were also in the 2010 class.

Prior to his arrival in Norman, Beamer spent two seasons on the staff at Georgia as tight ends coach and special teams coordinator under Kirby Smart. The Bulldogs posted a 21-7 combined record with Beamer on staff. In 2017, the Bulldogs won the SEC Championship and finished second in the nation, falling in the CFP title game to Alabama in overtime. His special teams ranked eighth nationally in net punting (41.7), and 20th in kickoff returns (23.5) while blocking four kicks.

The son of Hall of Fame coach, Frank Beamer, he worked with his father as the associate head coach and running backs coach at Virginia Tech from 2011-15. In his first year, he coached David Wilson, who broke the Tech single-season rushing record and was named All-American and ACC Player of the Year and went on to become a first-round NFL draft selection by the New York Giants. Shane served as the Hokies' acting head coach in the 2014 Military Bowl win while his father watched from the press box following throat surgery.

Beamer's first full-time coaching position was at Mississippi State, joining the Bulldogs in 2004 as cornerbacks coach and recruiting coordinator. In his first two seasons at State, he guided three defensive backs to SEC All-Freshman Team accolades. He maintained the recruiting coordinator title but made the move to running backs coach in the spring of 2006 where he tutored running back Anthony Dixon to SEC All-Freshman honors.

Beamer spent three seasons (2001-03) as a graduate assistant at Tennessee, helping with the cornerbacks, coaching the placekickers, punters, and long snappers, and assisting in all special teams areas. He also oversaw game opponent scouting while earning a master's degree in sport management in December 2003.

Before joining the staff at Tennessee, he worked one season (2000) as a graduate assistant at Georgia Tech, helping with the Yellow Jacket quarterbacks and wide receivers.

A 2000 graduate of Virginia Tech, Beamer was a member of five bowl teams (1995-99 seasons) and three Big East Conference championship squads on the Hokie football team as a long snapper and wide receiver. He was a long snapper on the 1999 Tech team that played for the BCS National Championship.

Beamer and his wife, Emily, are the parents of three children - two daughters, Sutton and Olivia, both born in Columbia, and a son, Hunter, born in Blacksburg, Va.

# **HEAD COACH**

		Beamer Th	nroug	h the	Years	
Year	School	Position	Record	Conf.	Head Coach	Bowl Game
<u>1995</u>	Virginia Tech	WR/Long Snapper	10-2	6-1	Frank Beamer	Sugar
1996	Virginia Tech	WR/Long Snapper	10-2	6-1	Frank Beamer	Orange
<u>1997</u>	Virginia Tech	WR/Long Snapper	7-5	5-2	Frank Beamer	Gator
<u>1998</u>	Virginia Tech	WR/Long Snapper	9-3	5-2	Frank Beamer	Music City
1999	Virginia Tech	WR/Long Snapper	11-1	7-0	Frank Beamer	Sugar
2000	Georgia Tech	Graduate Assistant	9-3	6-2	George O'Leary	Peach
<u>2001</u>	Tennessee	Graduate Assistant	11-2	7-1	Phillip Fulmer	Citrus
2002	Tennessee	Graduate Assistant	8-5	5-3	Phillip Fulmer	Peach
<u>2003</u>	Tennessee	Graduate Assistant	10-3	6-2	Phillip Fulmer	Peach
2004	Mississippi State	Cornerbacks/RC	3-8	2-6	Sylvester Croom	-
2005	Mississippi State	Cornerbacks/RC	3-8	1-7	Sylvester Croom	-
2006	Mississippi State	Running Backs/RC	3-9	1-7	Sylvester Croom	-
2007	South Carolina	OLB/Co-ST Coord.	6-6	3-5	Steve Spurrier	-
2008	South Carolina	Cornerbacks	7-6	4-4	Steve Spurrier	Outback
2009	South Carolina	Spurs/SS/STC/RC	7-6	3-5	Steve Spurrier	Papajohns.com
2010	South Carolina	Spurs/SS/STC/RC	9-5	5-3	Steve Spurrier	Chick-fil-A
2011	Virginia Tech	AHC/Running Backs	11-3	7-1	Frank Beamer	Sugar
2012	Virginia Tech	AHC/Running Backs	7-6	4-4	Frank Beamer	Russell Athletic
2013	Virginia Tech	AHC/Running Backs	8-5	5-3	Frank Beamer	Sun
2014	Virginia Tech	AHC/Running Backs	7-6	3-5	Frank Beamer	Military
2015	Virginia Tech	AHC/Running Backs	7-6	4-4	Frank Beamer	Independence
<u>2016</u>	Georgia	Tight Ends/STC	8-5	4-4	Kirby Smart	Liberty
2017	Georgia	Tight Ends/STC	13-2	7-1	Kirby Smart	Rose (CFP)/
	-	-				CFP Championship
<u>2018</u>	Oklahoma	AHC/TE/H-Backs	12-2	8-1	Lincoln Riley	Orange (CFP)
2019	Oklahoma	AHC/TE/H-Backs	12-2	8-1	Lincoln Riley	Peach (CFP)
<u>2020</u>	Oklahoma	AHC/TE/H-Backs	9-2	6-2	Lincoln Riley	Cotton
	Virginia Tech	Player	47-13	29-6	_	
	Georgia Tech	Graduate Assistant	9-3	6-2	_	
	Tennessee	Graduate Assistant	29-10	18-6	_	
	Mississippi State	Assistant Coach	9-25	4-20		- 0
	South Carolina	Assistant Coach	29-23	15-17	_	all a
	Virginia Tech	Assistant Coach	40-26	23-17	_	
	Georgia	Assistant Coach	21-7	11-5		T
	Oklahoma	Assistant Coach	33-6	22-4	_	(and
	TOTAL	Player	47-13	29-6	_	(All and a second s
	TOTAL	Graduate Assistant	38-13	24-8		100 m
	TOTAL	Assistant Coach	132-87	75-63	_	

217-113 128-77

# The Beamer File

Full Name: Shane Oakley Beamer
Born: March 31, 1977 in Charleston, S.C.
Hometown: Blacksburg, Va.
Wife: Emily
Children: Sutton, Olivia and Hunter
High School: Blacksburg (1995)
College: Virginia Tech (1999)
Tennessee (2003)

# **Beamer in Bowl Games**

OVERALL

Year	School	Opponent	Bowl Game	Result
1995	Virginia Tech	Texas	Sugar	W, 28-10
<u>1996</u>	Virginia Tech	Nebraska	Orange	L, 21-41
<u>1997</u>	Virginia Tech	North Carolina	Gator	L, 3-42
<u>1998</u>	Virginia Tech	Alabama	Music City	W, 38-7
<u>1999</u>	Virginia Tech	Florida State	Sugar	L, 29-46
2000	Georgia Tech	LSU	Peach	L, 14-28
2001	Tennessee	Michigan	Citrus	W, 45-17
2002	Tennessee	Maryland	Peach	L, 3-30
2003	Tennessee	Clemson	Peach	L, 14-27
2008	South Carolina	lowa	Outback	L, 10-31
2009	South Carolina	UConn	Papajohns.com	L, 7-20
2010	South Carolina	Florida State	Chick-fil-A	L, 17-26
2011	Virginia Tech	Michigan	Sugar	L, 20-23
2012	Virginia Tech	Rutgers	Russell Athletic	W, 13-10
2013	Virginia Tech	UCLA	Sun	L, 12-42
2014	Virginia Tech	Cincinnati	Military	W, 33-17
2015	Virginia Tech	Tulsa	Independence	W, 55-52
2016	Georgia	TCU	Liberty	W, 31-23
2017	Georgia	Oklahoma	Rose (CFP)	W, 54-48
	-	Alabama	CFP Championship	L, 23-26
2018	Oklahoma	Alabama	Orange (CFP)	L, 34-45
2019	Oklahoma	LSU	Peach (CFP)	L, 28-63

# ASSISTANT COACH CAPSULES











# MARCUS SATTERFIELD Offensive Coordinator/ Quarterback Coach

# ◆ First year at South Carolina.

- Most recently was on Matt Rhule's staff with the NFL Carolina Panthers.
- Has previous head coaching experience at Tennessee Tech.
- Worked with Coach Beamer when both were graduate assistants at Tennessee.

# GREG ADKINS Offensive Line Coach

### First year at South Carolin

- First year at South Carolina.
   Most recently was the offensive line coach at Marshall.
- Has previous SEC coaching experience at Tennessee and Georgia.
- Boasts NFL coaching experience with the Bufflao Bills.
- A 1990 graduate of Marshall where he played as an offensive lineman.

# MONTARIO HARDESTY Running Backs Coach

- First year at South Carolina.
- Most recently was the wide receivers coach at Charlotte.
- Running back who played his collegiate ball at Tennessee, graduating in 2009.
- Was a second-round pick by the Cleveland Browns in the 2010 NEL Draft
- A native of New Bern, N.C.

# ERIK KIMREY Tight Ends Coach

♦ First year at South Carolina.

- First year at south Carolina.
   Local product who has spent his entire life in Columbia.
- Highly successful high school coach who won 12 state title in 17 years at The Hammond School.
- Played quarterback in college at South Carolina.
- Best remembered for throwing "The Fade" to beat Mississippi St.

# JUSTIN STEPP Wide Receivers Coach

- First year at South Carolina.
  Most recently sered as the wide
- receivers coach at Arkansas.
  Was a finalist for the 2017
- FootballScoop Wide Receivers Coach of the Year award.
- Local product who was raised in the Columbia area and attended Pelion High School.
- Twin brother, Josh, is an assistant coach at Georgia State.











# CLAYTON WHITE Defensive Coordinator/ Inside Linebackers Coach First year at South Carolina.

- Most recently served as the defensive coordinator at Western Kentucky.
- A three-time nominee for the Broyles Award as the nation's top assistant coach.
- Played in the NFL for three seasons after graduating from NC State in 2001.

# TORRIAN GRAY Defensive Backs Coach

- First year at South Carolina.
- Most recently worked as the cornerbacks coach at Florida.
- Boasts NFL coaching experience with Washington and Chicago.
- A 1990 graduate of Virginia Tech, he coached for the Hokies for 10 years (1006-15).
- Was a second-round draft pick of the Minnesota Vikings and played three seasons in the NFL.

# JIMMY LINDSEY Defensive Line Coach

- First year at South Carolina.
   Most recently was on Lovie Smith's staff at Illinois.
- Worked on the Western Kentucky staff with Clayton White from 2017-19.
- Was born in Cheraw, S.C. and grew up in Morven, N.C.
- Has participated in the NFL's Minority Coaching Internship program with four teams.

# MIKE PETERSON Outside Linebackers/ Defensive Ends Coach

- Sixth year at South Carolina.
- Is the lone holdover from Will Muschamp's staff.
- Logged 14 seasons in the NFL including stints with Indianapolis, Jacksonville and Atlanta.
- A member of the 1996 Florida National Championship team.
- Established the Mike Peterson Foundation in 2004.

# PETE LEMBO Associate Head Coach/ Special Teams Coordinator

- First year at South Carolina.
  - Most recently spent two seasons at Memphis.
- Regarded as one of the top special teams coordinators in college football.
- Has head coaching experience at Ball State, Elon and Lehigh.
- Nominated for the Broyles Award in 2019.
- 2021 SOUTH CAROLINA FOOTBALL GAME NOTES

# 2020 STATISTICS

	SC	OPP	RUSHING G	Att Ga	ain Loss	s Net	Avg	TD Lor	ng Avg/G
SCORING	235	360		85 11		) 1138	6.2		88 113.8
Points Per Game	23.5	36.0	Deshaun Fenwick 8		09 12		5.5		3 37.1
Points Off Turnovers	38	52	Rashad Amos 3	18 1	.03 4	99	5.5	0 3	34 33.0
FIRST DOWNS	195	234	Luke Doty 8	41 1	.49 58	91	2.2	0 1	7 11.4
Rushing	84	113	Dakereon Joyner10	2	61 C	61	30.5	1 4	7 6.1
Passing	94	106	ZaQuandre White 9	16	69 10	) 59	3.7	0 2	21 6.6
Penalty	17	15	Shi Smith 9	6	12 6	6	1.0	0	6 0.7
RUSHING YARDAGE	1679	1954	Ryan Hilinski 2	2	1 1	. 0	0.0	0	1 0.0
Yards gained rushing	1941	2127	TEAM 3	2	06	5 -6	-3.0	0	0 -2.0
Yards lost rushing	262	173	Collin Hill 8		59 125	-66	-1.5	4 1	.2 -8.2
Rushing Attempts Average Per Rush	369 4.6	398 4.9	Total 103	69 19	41 262	1679	4.6	21 8	88 167.9
Average Per Game	4.0 167.9	4.9 195.4	Opponents 103	98 21	27 173	1954	4.9	23 7	9 195.4
TDs Rushing	21	23							
PASSING YARDAGE	1872	2561	PASSING G	Effic	Cmp-Att	-Int Po	t Yds	TD Lr	ng Avg/G
Comp-Att-Int	175-295-9	193-290-8			127-21				57 176.4
Average Per Pass	6.3	8.8	, ,	09.32					55 50.6
Average Per Catch	10.7	13.3	, ,	14.27			7 34		24 17.0
Average Per Game	187.2	256.1	Shi Smith 9	0.00					0 0.0
TDs Passing	8	21	0	84.80					22 2.2
TOTAL OFFENSE	3551	4515			175-29				7 187.2
Total Plays	664	688	Opponents 101	59.11	193-29	0-8 66.	6 2561	21 9	1 256.1
Average Per Play	5.3	6.6							
Average Per Game	355.1	451.5		No.	Yds	Avg	TD	Long	Avg/G
KICK RETURNS: #-Yards	13-256	18-453	Shi Smith 9	57	633	11.1	4	36	70.3
PUNT RETURNS: #-Yards	8-29	12-153	Nick Muse 10	30	425	14.2	1	35	42.5
INT RETURNS: #-Yards	8-90 19.7	9-139 25.2	Kevin Harris 10	21	159	7.6	1	17	15.9
KICK RETURN AVERAGE PUNT RETURN AVERAGE	3.6	12.8	Deshaun Fenwick 8	14	108	7.7	0	20	13.5
INT RETURN AVERAGE	5.0 11.2	12.8	Jalen Brooks 6	11	100	9.1	0	27	16.7
FUMBLES-LOST	15-6	11-3	Josh Vann 10	10	88	8.8	1	16	8.8
PENALTIES-Yards	50-437	57-540	Xavier Legette 6	7	113	16.1	0	42	18.8
Average Per Game	43.7	54.0	Dakereon Joyner10	7	55	7.9	1	30	5.5
PUNTS-Yards	39-1690	31-1351	Keveon Mullins 5 Rashad Amos 3	3 3	110 13	36.7 4.3	0 0	57 6	22.0 4.3
Average Per Punt	43.3	43.6	Trey Adkins 6	2	20	4.5 10.0	0	0 10	4.5 3.3
Net punt average	38.4	42.0	Rico Powers 9	2	20 19	9.5	0	10	2.1
KICKOFFS-Yards	50-2886	65-3887	Adam Prentice 10	2	13	6.5	0	14	1.3
Average Per Kick	57.7	59.8	ZaQuandre White 9	2	-4	-2.0	0	0	-0.4
Net kick average	37.2	40.9	Collin Hill 8	2	-14	-7.0	0	0	-1.8
TIME OF POSSESSION/Game		30:39	Jaheim Bell 5	1	29	29.0	0	29	5.8
3RD-DOWN Conversions	50/137	61/126	Ger-Cari Caldwell 6	1	5	5.0	0	5	0.8
3rd-Down Pct	36%	48%	Total 10	_	1872	10.7	8	57	187.2
4TH-DOWN Conversions 4th-Down Pct	<b>17/23</b> 74%	<b>8/15</b> 53%	Opponents 10			13.3	21	91	256.1
SACKS BY-Yards	14-84	<b>27-150</b>						• -	
MISC YARDS	14-04	0	PUNT RETURNS	No.	Yds	Avg	TD	Long	
TOUCHDOWNS SCORED	29	47	Jammie Robinson	7	30	4.3	0	16	
FIELD GOALS-ATTEMPTS	11-19	11-13	Cam Smith	1	-1	-1.0	0	0	
ON-SIDE KICKS	0-0	0-0	Total	8	29	3.6	0	16	
	(24-29) 83%	(41-47) 87%	Opponents	12	153	12.8	0	52	
<b>RED-ZONE TOUCHDOWNS</b>	(21-29) 72%	(32-47) 68%							
PAT-ATTEMPTS	(26-27) 96%	(45-46) 98%	INTERCEPTIONS	No.	Yds	Avg	TD	Long	
ATTENDANCE	77075	63859	Cam Smith	2	0	0.0	0	0	
Games/Avg Per Game	5/15415	5/12772	Jaycee Horn	2	34	17.0	0	34	
Neutral Site Games		0/0	Israel Mukuamu	2	56	28.0	0	56	
			Jaylin Dickerson	1	0	0.0	0	0	
			Jammie Robinson	1	0	0.0	0	0	
	0md 7.4 44		Total	8	90	11.2	0	56	
SCORE BY QUARTERS 1st South Carolina 34	2nd 3rd 41	t <b>h OT Total</b> 58 - 235	Opponents	9	139	15.4	2	45	
		66 - 360							
	102 32 0	JUU - JUU							

2020 STATIST	ICS															
KICK RETURNS	No.	Yds	Avg	TD	Long			TOTAL OFFENSE	G	i Plays	s F	Rush	Pass	Т	otal	Avg/G
Dakereon Joyner	7	165	23.6	0	52			Collin Hill	8	3 258	3	-66	1411	1	345	168.1
Shi Smith	3	47	15.7	0	31			Kevin Harris	10	) 185	5 1	138	0	1	138	113.8
ZaQuandre White	2	24	12.0	0	23			Luke Doty	8	3 112	2	91	405		496	62.0
Jalen Brooks	1	20	20.0	0	20			Deshaun Fenwick	< 8	s 54	1	297	0		297	37.1
Total	13	256	19.7	0	52			Rashad Amos	3	5 18	3	99	0		99	33.0
Opponents	18	453	25.2	1	93			Dakereon Joyner	10	) 2	2	61	0		61	6.1
								ZaQuandre White	e 9	) 16	5	59	0		59	6.6
FUMBLE RETURNS	No.	Yds	Avg	TD	Long			Ryan Hilinski	2			0	34		34	17.0
Jordan Burch	1	7	7.0	0	7			Kai Kroeger	10			0	22		22	2.2
Total	1	7	7.0	0	7			Shi Smith	9			6	0		6	0.7
Opponents	1	4	4.0	0	4			TEAM	3		2	-6	0		-6	-2.0
					1			Total	10			.679	1872		551	355.1
	56-		PATs ·	D.	-  ass DXP !	- fr		Opponents	10	688	5 1	.954	2561	4	515	451.5
SCORING TD Kevin Harris 16	<b>FGs</b> 0-0	<b>кіск</b> 0-0	Rush F		ass DXP: 0-0 0				c	Rush	Dec	00		п	Tat	Ave (C
		26-27	0-0			0	96 59	ALL PURPOSE	<b>G</b> 10	1138	<b>Rec</b>	PR	KOR	<b>IR</b> 0		Avg/G
	11-19 0-0		0-0			0	59 24	Kevin Harris	10 9		159 633	0	0		1297	129.7 76.2
Shi Smith 4 Collin Hill 4	0-0	0-0 0-0	0-0		0-0 0 0-1 0	0 0	24 24	Shi Smith Nick Muse	9 10	6 0	425	0 0	47 0	0	686 425	76.2 42.5
Dakereon Joyner 2	0-0	0-0	0-0		0-0 0	0	24 12	Deshaun Fenwick		297	425 108	0	0	0 0	425	42.5 50.6
Nick Muse 1	0-0	0-0	0-0		0-0 0	0	8	Dakereon Joyner		61	55	0	165	0	281	28.1
Deshaun Fenwick 1	0-0	0-0	0-0		0-0 0	0	6	Jalen Brooks	6	0	100	0	20	0	120	20.1
Josh Vann 1	0-0	0-0	0-0		0-0 0	0	6	Xavier Legette	6	0	113	0	0	0	113	18.8
Luke Doty 0	0-0	0-0	0-0		1-1 0	0	0	Rashad Amos	3	99	13	0	0	0	112	37.3
1		26-27	0-0		1-2 0	Õ	235	Keveon Mullins	5	0	110	0	0	0	110	22.0
Opponents 47			0-0		0-1 0	0	360	Luke Doty	8	91	0	0	0	0	91	11.4
								Josh Vann	10	0	88	0	0	0	88	8.8
FIELD GOALS M-A	A Pct	01-19	20-293	60-39 <i>4</i>	40-49 50+	Lg	Blk	ZaQuandre White	e 9	59	-4	0	24	0	79	8.8
Parker White 11-1	9 57.9	0-0	0-0	3-5	8-10 0-4	48	0	Israel Mukuamu	6	0	0	0	0	56	56	9.3
								Jaycee Horn	7	0	0	0	0	34	34	4.9
FG SEQUENCE	S	outh Ca	rolina	C	Opponents	5		Jammie Robinsoi	n10	0	0	30	0	0	30	3.0
Tennessee		(35),(4			46,(27)			Jaheim Bell	5	0	29	0	0	0	29	5.8
Florida		(45)			(26)			Trey Adkins	6	0	20	0	0	0	20	3.3
Vanderbilt		(42),53,			29			Rico Powers	9	0	19	0	0	0	19	2.1
Auburn		(39)		(3	5),(38),(22	2)		Adam Prentice	10	0	13	0	0	0	13	1.3
LSU	L.	54,(45),3			(27)			Ger-Cari Caldwell		0	5	0	0	0	5	0.8
Texas A&M		44,(48	8)		-			Cam Smith	8	0	0	-1	0	0	-1	-0.1
Ole Miss		-			(22)			TEAM	3	-6	0	0	0	0	-6	-2.0
Missouri		(47)			(20)			Collin Hill	8	-66	-14	0	0 25 6	0	-80	-10.0
Georgia		(39),5			(32)			Total Opponents		1679 1 1954 2		29	256			392.6 526.0
Kentucky Numbers in (parent	heses	38,(47) indicat (		goal v	(22),(41) vas made.			Opponents	10	1954 /	2301	122	455	123	5200	520.0
PUNTING No.	Yds	Δινσ Ι	ong T	BF	C 120 50	)+ '	Bikd									
	1690	43.3		2 1		7	0									
•	1690	43.3		2 1		7	Ő									
Opponents 31				1 13		9	0									
KICKOFFS No.	Yds	Avg	ТВ	OB	Retn Ne	et N	<b>/dL</b> n									
Mitch Jeter 41	2386	58.2	22	4												
Parker White 9	500	55.6	1	0												
	2886		23	4	453 37.		27									
Opponents 65	3887	59.8	39	2	256 40.	9	24									

# **2020 DEFENSIVE STATISTICS**

			Tackles	;		-Sacks-	Pass	s Def		Fumb	les	Blkd	
No. PLAYER	GP	Solo	Ast	Total	TFL/Yds	No-Yards	Int-Yds	BrUp	QBH	Rcv-Yds	FF	Kick	Saf
53 Ernest Jones	9	42	44	86	5.0-15	1.0-1			3	1-0	1		
7 Jammie Robinsc	n 10	47	27	74	2.0-3		1-0	4	1				
30 Damani Staley	10	28	23	51	0.5-1			1	1				
27 Jaylan Foster	10	25	18	43	2.0-2								
6 Zacch Pickens	10	16	19	35	2.5-18	1.0-12			1				
22 John Dixon	10	28	6	34				5		1-0			
21 Shilo Sanders	9	23	9	32	1.0-1			1					
5 Keir Thomas	7	19	13	32	5.5-22	3.0-14				•			
52 Kingsley Enagba	re 8	16	14	30	7.0-42	6.0-40			2		3		
99 Jabari Ellis	10	11	16	27	3.0-8	0.5-1			2				
94 M.J. Webb	10	9	17	26	1.0-1			1					
10 R.J. Roderick	6	16	7	23	1.0-1			1	1				
4 Jaylin Dickerson	8	10	10	20	1.5-9	0.5-3	1-0						
3 Jordan Burch	8	9	10	19	2.5-7					1-7			
1 Jaycee Horn	7	10	6	16	1.0-2		2-34	6					
91 Tonka Hemingw	ay 10	11	5	16	1.0-2			2	1		1		
9 Cam Smith	, 8	10	6	16			2-0	2					
32 Mohamed Kaba	9	4	9	13	0.5-3								
24 Israel Mukuamu	6	6	4	10			2-56						
15 Aaron Sterling	4	4	5	9	0.5-2	0.5-2							
19 Brad Johnson	6	3	5	8			•						
28 Darius Rush	8	7	1	8									
10 Rodricus Fitten	6	3	5	8	0.5-3	0.5-3							
41 Darryle Ware	2	4	2	6									
, 11 ZaQuandre Whit		3	3	6									
8 Jahmar Brown	1	3	3	6									
40 Noah Vincent	2	3	2	5									
90 Rick Sandidge	9	4	1	5	1.0-8	1.0-8							
25 O'Donnell Fortu		2	1	3									
93 Joseph Anderso		1	2	3									
46 Adam Prentice	10	2	-	2									
45 Spencer Eason-R		2		2							•		
55 Gilber Edmond	2		2	2	. ·					. ·			
80 Keveon Mullins	5		2	2					•		•		•
31 Chandler Farrell	10	•	2	2		-	•			•	•		•
95 Alex Huntley	10		1	1									
39 Kai Kroeger	10	. 1	-	1						•	•	•	•
71 Eric Douglas	10	1	•	1			•		•		•	•	
23 Jaheim Bell	5	1		1	•	•	•		•	•		•	
44 Sherrod Greene	1	1		1	•				•	•		•	
17 Xavier Legette	6	1	•	1	•	•	•	•	•	•	•	•	•
14 Deshaun Fenwic		Ţ	1	1	•	•	•	•	•	·	•	•	•
9 Nick Muse	10 IN	•	1	1	•	•	•	•	•	·	•	•	•
20 Kevin Harris	10	1		1	•	•	•	•	•	•	•	•	
Total	10 10	<u> </u>	302	689	39-150	14-84	8-90	23	12	3-7	5	•	•
		376	268	644	78-269	14-84 27-150	8-90 9-139	25 37	36	5-7 6-4	5 7	1	•
Opponents	10	5/0	208	044	10-209	27-130	9-128	57	20	0-4	/	T	•

# 2020 DEFENSIVE STATISTICS

2020 DEFENSI	VE STA	TISTIC	S									
TOTAL TACKLES	UA-A	тот	TENN	FLA	VANDY	AUB	LSU	A&M	MISS	MIZZ	UGA	UK
Ernest Jones	42-44	86	7-4	2-3	7-6	5-2	8-11	3-2	5-13	5-2	0-1	DNP
Jammie Robinson	47-27	74	5-0	3-3	4-3	6-1	4-8	7-0	5-6	5-0	5-5	3-1
Damani Staley	28-23	51	2-0	0-2	1-4	4-2	1-4	3-3	-	9-3	2-2	6-3
Jaylan Foster	25-18	43	1-0	0-1	3-2	-	-	7-0	3-5	6-2	4-5	1-3
Zacch Pickens	16-19	35	4-1	0-1	1-0	0-1	1-4	5-1	1-7	-	3-0	1-4
John Dixon	28-6	34	1-0	4-1	2-0	2-1	3-1	4-0	4-1	2-0	4-1	2-1
Keir Thomas	19-13	32	2-0	1-5	DNP	8-0	1-3	3-0	2-4	2-1	DNP	DNP
Shilo Sanders	23-9	32	1-2	0-1	5-1	9-1	3-1	DNP	0-2	1-0	-	4-1
Kingsley Enagbare	16-14	30	5-4	2-1	1-0	2-0	0-4	1-1	3-3	2-1	DNP	DNP
Jabari Ellis	11-16	27	2-1	0-2	0-2	0-1	0-1	1-0	3-7	1-0	2-1	2-1
M.J. Webb	9-17	26	-	-	1-1	-	0-3	3-2	0-3	1-1	1-2	3-5
R.J. Roderick	16-7	23	3-0	2-2	1-2	5-0	3-1	DNP	2-2	DNP	DNP	DNP
Jaylin Dickerson	10-10	20	2-0	2-3	DNP	1-0	1-4	0-1	-	2-1	2-1	DNP
Jordan Burch	9-10	19	1-0	2-0	3-2	0-2	2-3	1-2	0-1	-	DNP	DNP
Cam Smith	10-6	16	-	1-1	0-1	DNP	DNP	1-0	3-1	2-2	2-1	1-0
Jaycee Horn	10-6	16	1-0	2-3	1-0	2-1	1-2	2-0	1-0	DNP	DNP	DNP
Tonka Hemingway	11-5	16	-	1-0	-	-	2-0	3-1	1-1	1-0	2-0	1-3
Mohamed Kaba	4-9	13	DNP	-	0-2	-	-	-	-	0-2	3-2	1-3
Israel Mukuamu	6-4	10	2-0	1-1	0-2	DNP	0-1	-	3-0	DNP	DNP	DNP
Aaron Sterling	4-5	9	1-0	0-3	2-1	DNP	1-1	DNP	DNP	DNP	DNP	DNP
Rodricus Fitten	3-5	8	DNP	DNP	-	-	DNP	-	DNP	-	2-4	1-1
Brad Johnson	3-5	8	1-0	0-1	-	1-2	0-2	1-0	DNP	DNP	DNP	DNP
Darius Rush	7-1	8	-	-	3-1	-	-	2-0	-	DNP	DNP	2-0
Darryle Ware	4-2	6	DNP	DNP	DNP	DNP	DNP	DNP	DNP	DNP	1-1	3-1
ZaQuandre White	3-3	6	-	DNP	-	-	0-1	1-0	0-1	0-1	2-0	-
Jahmar Brown	3-3	6	DNP	DNP	DNP	DNP	3-3	DNP	DNP	DNP	DNP	DNP
Rick Sandidge	4-1	5	-	DNP	2-1	-	-	-	-	2-0	-	-
Noah Vincent	3-2	5	DNP	DNP	DNP	DNP	DNP	DNP	DNP	DNP	1-1	2-1
O'Donnell Fortune	2-1	3	DNP	DNP	DNP	DNP	DNP	DNP	DNP	-	-	2-1
Joseph Anderson	1-2	3	DNP	DNP	DNP	DNP	DNP	DNP	-	-	1-0	0-2
Keveon Mullins	0-2	2	-	0-1	0-1	-	-	DNP	DNP	DNP	DNP	DNP
Adam Prentice	2-0	2					-			-	-	2-0
Chandler Farrell	0-2	2	-	-	-	-	-	-	-	-	0-2	-
Spencer Eason-Riddle	2-0	2	-	-	2-0	-	DNP	DNP	DNP	DNP	DNP	DNP
Gilber Edmond	0-2	2	DNP	DNP	DNP	DNP	DNP	DNP	DNP	DNP	0-1	0-1
Alex Huntley	0-1	1	DNP	DNP	DNP	DNP	DNP	0-1	DNP	DNP	DNP	DNP
Jaheim Bell	1-0	1	DNP	DNP	DNP	DNP	DNP	-	-	-	1-0	-
Kai Kroeger	1-0	1	-	-	-	-	-	-	-	-	1-0	-
Nick Muse	0-1	1	-	0-1	-	-	-	-	-	-	-	-
Eric Douglas	1-0	1	-	-	-	-		1-0	-	-	-	-
Deshaun Fenwick	0-1	1	-	-	-	-	-	-	0-1	-	DNP	DNP
Kevin Harris	1-0	1	-	-	-	-	-	-	-	-	-	1-0
Sherrod Greene	1-0	1	1-0	DNP	DNP	DNP	DNP	DNP	DNP	DNP	DNP	DNP
Xavier Legette	1-0	1	-	-	-	-	-	1-0	DNP	DNP	DNP	DNP

# 2020 STATISTICS/STARTERS

		1st	Rushing	Passing	Total Offense	Punts	Fumbles	Penalties	KO Ret.	Punt Ret.	Int. Ret.	3rd	Time of
Team	Score	Downs	No-Yds-TD	C-A-I-Yds-TD	Play-Yds-TD	No-Avg	No-Lost	No-Yds	No-Yds	No-Yds	No-Yds	Dns	Poss
Tennessee	31	21	33-133-2	20-32-0-261-1	65-394-3	6-40.5	1-0	6-50	2-66	1-20	1-32	1-11	25:10
S. Carolina	27	22	35-89-2	25-39-1-290-1	74-379-3	6-35.2	2-1	4-40	0-0	1-(-1)	0-0	6-15	34:50
S. Carolina	24	25	36-117-1	28-47-0-212-2	83-329-3	4-41.8	2-1	6-55	1-0	0-0	1-0	6-17	36:23
Florida	38	18	24-80-1	21-29-1-268-4	53-348-5	2-49.5	1-1	4-44	2-21	2-42	0-0	4-9	23:37
S. Carolina	41	18	39-289-5	16-24-0-196-0	63-485-5	2-48.5	1-1	4-20	1-31	3-30	1-0	6-14	31:27
Vanderbilt	7	15	33-76-0	18-27-1-173-1	60-249-1	6-40.2	3-1	2-21	5-104	2-16	0-0	1-11	28:33
Auburn	22	27	36-209-1	24-47-3-272-1	83-481-2	2-45.5	0-0	9-89	1-23	0-0	1-1	7-16	28:43
S. Carolina	30	20	43-153-3	15-24-1-144-1	67-297-4	5-48.4	1-0	5-39	1-16	1-3	3-34	7-13	31:17
S. Carolina	24	17	29-169-2	12-22-1-234-1	51-403-3	1-50.0	0-0	7-55	1-17	0-0	1-56	3-10	22:26
LSU	52	29	54-276-3	17-21-1-265-2	75-541-5	0-0.0	1-0	10-79	2-118	0-0	1-45	8-10	37:34
Texas A&M	48	26	45-264-2	17-27-0-266-5	72-530-7	2-49.0	0-0	2-25	0-0	3-3	2-13	12-16	38:21
S. Carolina	3	9	25-50-0	12-28-2-100-0	53-150-0	5-41.2	1-0	1-5	2-33	1-(-6)	0-0	3-14	21:39
S. Carolina	42	27	39-318-5	17-29-1-230-1	68-548-6	2-44.5	1-0	4-53	3-60	0-0	0-0	5-11	29:19
Ole Miss	59	31	48-195-4	28-32-0-513-4	80-708-8	1-44.0	3-1	6-45	2-30	0-0	1-0	7-13	30:41
Missouri	17	19	34-98-1	21-33-1-203-1	67-301-2	7-43.6	1-0	7-77	0-0	2-17	1-8	8-16	28:34
S. Carolina	10	18	36-114-1	20-33-1-169-0	69-283-1	7-44.7	0-0	11-85	1-23	1-1	1-0	6-16	31:26
Georgia	45	24	46-332-4	10-16-1-139-2	62-471-6	1-50.0	0-0	6-50	2-62	2-55	1-40	8-10	31:09
S. Carolina	16	18	43-83-1	18-22-1-190-1	65-273-2	4-46.0	3-0	2-10	1-1	0-0	1-0	4-13	28:51
S. Carolina	18	21	44-297-1	12-27-1-107-1	71-404-2	3-43.7	4-3	6-75	2-75	1-2	0-0	4-14	25:49
Kentucky	41	24	45-291-5	17-26-0-201-0	71-492-5	4-45.0	1-0	5-60	2-29	0-0	1-0	5-14	34:11

# 2020 South Carolina Game-by-Game Starters

					Off	ense				
POS	. TENN	FLORIDA	VANDY	AUBURN	LSU	TAMU	OLE MISS	MIZZOU	GEORGIA	KENTUCKY
WR	S. Smith	-	S. Smith							
WR	Legette	Legette	Legette	Legette	Legette	Legette	Brooks	Brooks	Brooks	Brooks
WR	Joyner	Vann	Joyner	-	-	-	-	Vann	Vann	Vann
TE	Muse									
LT	Wonnum	Wonnum	Wonnum	Turnetine	Turnetine	Turnetine	Moore	Moore	Moore	Moore
LG	Hutcherson									
с	Douglas									
RG	Gwyn									
RT	Moore	Moore	Lee	Wonnum						
QB	C. Hill	Doty	Doty							
ТВ	Harris									
FB	-	-	-	Prentice	Prentice	Prentice	Prentice	-	Prentice	-
					Defe	ense				
POS	. TENN	FLORIDA	VANDY	AUBURN	LSU	TAMU	OLE MISS	MIZZOU	GEORGIA	KENTUCKY
DE	Sterling	Sterling	Sterling	Hemingway	Hemingway	Thomas	Thomas	Thomas	Ellis	Hemingway
DT	Ellis	Ellis	Ellis	Ellis	Pickens	Ellis	Ellis	Ellis	Webb	Webb
DT	Thomas	Thomas	Pickens	Thomas	Thomas	Pickens	Pickens	Pickens	Pickens	Pickens
DE	Enagbare	Fitten	Fitten							
B	Jones	D. Staley								
В	Greene	D. Staley	-	D. Staley	D. Staley	Kaba				
LB	-	-	Johnson	-	-	-	Roderick	Kaba	Kaba	-
СВ	Horn	C. Smith	C. Smith	C. Smith						
S	Roderick	Roderick	Roderick	Roderick	Roderick	Foster	Foster	Foster	Foster	Foster
S	S. Sanders	Mukuamu	Robinson	S. Sanders	S. Sanders	Mukuamu	Mukuamu	Robinson	Robinson	S. Sanders
СВ	Mukuamu	Dixon	Mukuamu	Dixon						
ΝΙΚ	Robinson	Robinson	_	Robinson	Robinson	Robinson	Robinson	-	_	Robinson

# 2020 South Carolina Game-by-Game Captains

TENN C. Hill Hutcherson Thomas P. White VANDY Ellis Hutcherson Prentice Sterling

FLORIDA

Douglas

D. Staley

Thomas

Horn

AUBURNLSUB. JohnsonHornJonesHutchersonMusePrenticeS. SmithThomas

**TAMU** Douglas Ellis Hutcherson B. Johnson

OLE MISS Foster Harris Horn S. Smith MIZZOU GEORGIA Ellis Senior Class Harris Hutcherson Thomas KENTUCKY Hutcherson S. Smith

# 2021 SOUTH CAROLINA FOOTBALL GAME NOTES



			Ind	ividua	l Rushi	ng (Att	-Yds/Tl	D)			
PLAYER	TOTAL	TENN	FLA	VANDY	AUB	LSU	A&M	MISS	MIZZ	UGA	UK
Kevin Harris	185-1138/15	13-55/1	22-100/1	21-171/2	25-83/2	12-126/2	13-39/0	25-243/5	16-58/0	17-53/1	21-210/1
Deshaun Fenwi	ck 54-297/1	6-31/0	6-32/0	5-28/0	12-68/0	7-49/0	4-0/0	9-82/0	5-7/1	DNP	DNP
Rashad Amos	18-99/0	DNP	DNP	DNP	DNP	-	DNP	DNP	DNP	6-39/0	12-60/0
Luke Doty	41-91/0	DNP	-	1-2/0	DNP	1-6/0	2-7/0	1-3/0	11-59/0	1515/0	10-29/0
Dakereon Joyne	er 2-61/1	-	-	1-47/1	1-14/0	-	-	-	-	-	-
ZaQuandre Whi	ite 16-59/0	7-19/0	DNP	2-29/0	-	-	2-5/0	-	-	5-6/0	-
Shi Smith	6-6/0	24/0	-	1-2/0	-	1-4/0	1-6/0	-	-	DNP	12/0
Ryan Hilinski	2-0/0	DNP	DNP	11/0	DNP	DNP	1-1/0	DNP	DNP	DNP	DNP
TEAM	26/0	DNP	DNP	11/0	15/0	DNP	DNP	DNP	-	DNP	DNP
Collin Hill	4366/4	712/1	815/0	6-12/2	47/1	816/0	28/0	410/0	410/0	DNP	DNP

# Individual Passing (Cmp-Att-Int-Yds-TD)

	DOTY	HILINSKI	HILL	S. SMITH	KROEGER
Tennessee	DNP	DNP	25-39-1-290-1	0-0-0-0	0-0-0-0
Florida	0-0-0-0	DNP	28-47-0-212-2	0-0-0-0	0-0-0-0
Vanderbilt	0-0-0-0	0-0-0-0-0	16-24-0-196-0	0-0-0-0	0-0-0-0
Auburn	DNP	DNP	15-24-1-144-1	0-0-0-0	0-0-0-0
LSU	0-0-0-0	DNP	12-22-1-234-1	0-0-0-0	0-0-0-0-0
Texas A&M	0-1-0-0-0	4-6-34-0-0	8-21-2-66-0	0-0-0-0	0-0-0-0-0
Ole Miss	0-0-0-0	DNP	17-28-1-230-1	0-1-0-0-0	0-0-0-0
Missouri	14-23-1-130-0	DNP	6-10-0-39-0	0-0-0-0	0-0-0-0
Georgia	18-22-1-190-1	DNP	DNP	DNP	0-0-0-0
Kentucky	11-25-1-85-1	DNP	DNP	0-1-0-0-0	1-1-0-22-0

# Individual Receiving (Rec-Yds/TD)

PLAYER	TOTAL	TENN	FLA	VANDY	AUB	LSU	A&M	MISS	MIZZ	UGA	UK
Shi Smith	57-633/4	10-140/1	12-85/1	4-46/0	8-76/1	2-68/0	7-64/0	10-117/1	1-9/0	DNP	3-28/0
Nick Muse	30-425/1	4-50/0	2-21/0	5-85/0	2-29/0	1-17/0	1-6/0	1-19/0	6-67/0	8-131/1	-
Kevin Harris	21-159/1	1-9/0	4-27/1	4-29/0	2-21/0	2-13/0	-	-	3-13/0	4-30/0	1-17/0
Xavier Legette	7-113/0	4-61/0	1-22/0	2-30/0	-	-	-	DNP	DNP	DNP	DNP
Keveon Mullins	3-110/0	-	1-9/0	-	-	2-101/0	DNP	DNP	DNP	DNP	DNP
Deshaun Fenwick	14-108/0	4-45/0	5-24/0	-	-	2-19/0	-	1-4/0	2-16/0	DNP	DNP
Jalen Brooks	11-100/0	DNP	DNP	DNP	DNP	1-3/0	-	3-47/0	3-25/0	3-14/0	1-11/0
Josh Vann	10-88/1	-	1-5/0	1-6/0	1-11/0	1-5/1	2-20/0	1-14/0	2-22/0	1-5/0	-
Dakereon Joyner	7-55/1	-	-	-	13/0	1-8/0	1-7/0	-	-	-	4-43/1
Jaheim Bell	1-29/0	DNP	DNP	DNP	DNP	DNP	-	1-29/0	-	-	-
Trey Adkins	2-20/0	DNP	DNP	-	DNP	DNP	-	-	2-20/0	-	-
Rico Powers	2-19/0	-	2-19/0	-	-	DNP	-	-	-	-	-
Adam Prentice	2-13/0	-	-	-	1-10/0	-	1-3/0	-	-	-	-
Rashad Amos	3-13/0	DNP	DNP	DNP	DNP	-	DNP	DNP	DNP	1-5/0	2-8/0
G. Caldwell	1-5/0	DNP	DNP	-	-	DNP	DNP	-	-	1-5/0	-
ZaQuandre White	24/0	14/0	DNP	-	-	-	-	-	-	-	1-0/0
Collin Hill	214/0	1-11/0	-	-	-	-	-	-	13/0	DNP	DNP

# Game-by-Game Leaders

Opponent	Rushing	Passing	Receiving (No.)	Receiving (Yds.)	Tackles
Tennessee	Harris 13-55/1	C. Hill 25-39-1-290-1	S. Smith 10-140-1	S. Smith 10-140-1	Jones 7-4-11
Florida	Harris 22-100/1	C. Hill 28-47-0-212-2	S. Smith 12-85-1	S. Smith 12-85-1	Robinson 3-3-6/Thomas 1-5-6
Vanderbilt	Harris 21-171-2	C. Hill 16-24-0-196-0	Muse 5-85-0	Muse 5-85-0	Jones 7-6-13
Auburn	Harris 25-83/2	C. Hill 15-24-1-144-1	S. Smith 8-76-1	S. Smith 8-76-1	Sanders 9-1-10
LSU	Harris 12-126/2	C. Hill 12-22-1-234-1	Four with 2	Mullins 2-101-0	Jones 8-11-19
Texas A&M	Harris 13-49/0	C. Hill 8-21-2-66-0	S. Smith 7-64-0	S. Smith 7-64-0	Foster & Robinson 7-0-7
Ole Miss	Harris 25-243/5	C. Hill 17-28-1-230-1	S. Smith 10-117-1	S. Smith 10-117-1	Jones 5-13-18
Missouri	Doty 11-59/0	Doty 14-23-1-130-0	Muse 6-67-0	Muse 6-67-0	Staley 9-3-12
Georgia	Harris 17-55/1	Doty 18-22-1-190-1	Muse 8-131-1	Muse 8-131-1	Robinson 5-5-10
Kentucky	Harris 21-210/1	Doty 11-25-1-85-1	Joyner 4-43-1	Joyner 4-43-1	Staley 6-3-9

# 2021 SOUTH CAROLINA FOOTBALL GAME NOTES



# **2020 SCORING DRIVES**

# South Carolina

Tonnoccoo	Otr	Diave	Yards	TOP	Result
Tennessee	Qtr	Plays			
Harris 3-yard run	1	11	75	5:01	TD
S. Smith 29-yard pass from C. Hill	3	4	75	2:01	TD
C. Hill 1-yard run	3	10	71	3:22	TD
P. White 35-yard field goal	4	9	69	3:55	FG
P. White 45-yard field goal	4	9	57	3:55	FG
P. White 45-yard held goal	4	9	57	5.55	FG
<b>F</b> 1. (1)	~		V. 1	TOP	D
Florida	Qtr	Plays	Yards	TOP	Result
Harris 2-yard run	1	12	75	6:56	TD
S. Smith 3-yard pass from C. Hill	2	9	48	4:31	TD
P. White 45-yaerd field goal	3	11	47	4:16	FG
Harris 9-yard pass from C. Hill	4	11	39	3:49	TD
	-	11	55	5.45	1D
Vanderbilt	Qtr	Plays	Yards	ТОР	Result
P. White 43-yard field goal		13	42		FG
	1			6:58	
C. Hill 1-yard run	2	12	96	6:08	TD
Harris 25-yard run	3	2	34	0:29	TD
C. Hill 10-yard run	3	9	75	4:39	TD
P. White 40-yard field goal	3	7	26	2:52	FG
	4	, 1			
Harris 88-yard run			88	0:12	TD
Joyner 47-yard run	4	1	47	0:13	TD
A	<u></u>	Diama	Vauda	TOD	Desult
Auburn	Qtr	Plays	Yards	TOP	Result
Harris 3-yard run	2	5	29	2:00	TD
C. Hill 1-yard run	2	11	49	4:28	TD
S. Smith 10-yard pass from C. Hill	3	9	75	3:51	TD
Harris 8-yard run	3	1	8	0:05	TD
P. White 39-yard field goal	4	9	58	4:28	FG
LSU	Qtr	Plays	Yards	ТОР	Result
Harris 45-yard run	1	3	75	0:54	TD
P. White 45-yard field goal	2	4	7	1:25	FG
Harris 1-yard run	3	9	74	3:37	TD
Vann 5-yard pass from C. Hill	4	7	75	2:05	TD
Texas A&M	Qtr	Plays	Yards	TOP	Result
P. White 48-yard field goal	4	13	43	6:06	FG
	~ ·	-			
Ole Miss	Qtr	Plays	Yards	ТОР	Result
Ole Miss S. Smith 11-yard pass from C. Hill	<b>Qtr</b> 1	<b>Plays</b> 10	<b>Yards</b> 75	<b>TOP</b> 5:36	<b>Result</b> TD
S. Smith 11-yard pass from C. Hill Harris 46-yard run	1 2	10 4	75 75	5:36 1:29	TD TD
S. Smith 11-yard pass from C. Hill Harris 46-yard run Harris 1-yard run	1 2 2	10 4 10	75 75 79	5:36 1:29 5:54	TD TD TD
S. Smith 11-yard pass from C. Hill Harris 46-yard run Harris 1-yard run Harris 1-yard run	1 2 2 3	10 4 10 10	75 75 79 75	5:36 1:29 5:54 4:50	TD TD TD TD
S. Smith 11-yard pass from C. Hill Harris 46-yard run Harris 1-yard run Harris 1-yard run Harris 44-yard run	1 2 2 3 3	10 4 10 10 2	75 75 79 75 76	5:36 1:29 5:54 4:50 0:55	TD TD TD TD TD TD
S. Smith 11-yard pass from C. Hill Harris 46-yard run Harris 1-yard run Harris 1-yard run	1 2 2 3	10 4 10 10	75 75 79 75	5:36 1:29 5:54 4:50	TD TD TD TD
S. Smith 11-yard pass from C. Hill Harris 46-yard run Harris 1-yard run Harris 1-yard run Harris 44-yard run Harris 12-yard run	1 2 3 3 4	10 4 10 10 2 7	75 75 79 75 76 75	5:36 1:29 5:54 4:50 0:55 3:21	TD TD TD TD TD TD
S. Smith 11-yard pass from C. Hill Harris 46-yard run Harris 1-yard run Harris 1-yard run Harris 44-yard run Harris 12-yard run <b>Missouri</b>	1 2 3 3 4 <b>Qtr</b>	10 4 10 10 2 7 Plays	75 75 79 75 76 75 <b>Yards</b>	5:36 1:29 5:54 4:50 0:55 3:21 <b>TOP</b>	TD TD TD TD TD TD <b>Result</b>
S. Smith 11-yard pass from C. Hill Harris 46-yard run Harris 1-yard run Harris 1-yard run Harris 44-yard run Harris 12-yard run <b>Missouri</b> P. White 47-yard field goal	1 2 3 4 <b>Qtr</b> 3	10 4 10 2 7 <b>Plays</b> 10	75 75 79 75 76 75	5:36 1:29 5:54 4:50 0:55 3:21 <b>TOP</b> 3:47	TD TD TD TD TD TD
S. Smith 11-yard pass from C. Hill Harris 46-yard run Harris 1-yard run Harris 1-yard run Harris 44-yard run Harris 12-yard run <b>Missouri</b>	1 2 3 3 4 <b>Qtr</b>	10 4 10 10 2 7 Plays	75 75 79 75 76 75 <b>Yards</b>	5:36 1:29 5:54 4:50 0:55 3:21 <b>TOP</b>	TD TD TD TD TD TD <b>Result</b>
S. Smith 11-yard pass from C. Hill Harris 46-yard run Harris 1-yard run Harris 1-yard run Harris 44-yard run Harris 12-yard run <b>Missouri</b> P. White 47-yard field goal Fenwick 1-yard run	1 2 3 3 4 <b>Qtr</b> 3 4	10 4 10 2 7 <b>Plays</b> 10 13	75 75 79 75 76 75 <b>Yards</b> 43 77	5:36 1:29 5:54 4:50 0:55 3:21 <b>TOP</b> 3:47 4:28	TD TD TD TD TD TD TD FG TD
S. Smith 11-yard pass from C. Hill Harris 46-yard run Harris 1-yard run Harris 1-yard run Harris 44-yard run Harris 12-yard run <b>Missouri</b> P. White 47-yard field goal Fenwick 1-yard run <b>Georgia</b>	1 2 3 4 <b>Qtr</b> 3 4 <b>Qtr</b> 3 4 <b>Qtr</b>	10 4 10 2 7 <b>Plays</b> 10 13 <b>Plays</b>	75 75 79 75 76 75 <b>Yards</b> 43 77 <b>Yards</b>	5:36 1:29 5:54 4:50 0:55 3:21 <b>TOP</b> 3:47 4:28 <b>TOP</b>	TD TD TD TD TD TD TD <b>Result</b> FG TD <b>Result</b>
S. Smith 11-yard pass from C. Hill Harris 46-yard run Harris 1-yard run Harris 1-yard run Harris 44-yard run Harris 12-yard run <b>Missouri</b> P. White 47-yard field goal Fenwick 1-yard run	1 2 3 3 4 <b>Qtr</b> 3 4	10 4 10 2 7 <b>Plays</b> 10 13	75 75 79 75 76 75 <b>Yards</b> 43 77	5:36 1:29 5:54 4:50 0:55 3:21 <b>TOP</b> 3:47 4:28	TD TD TD TD TD TD TD FG TD
S. Smith 11-yard pass from C. Hill Harris 46-yard run Harris 1-yard run Harris 1-yard run Harris 44-yard run Harris 12-yard run <b>Missouri</b> P. White 47-yard field goal Fenwick 1-yard run <b>Georgia</b> Harris 1-yard run	1 2 3 4 <b>Qtr</b> 3 4 <b>Qtr</b> 3 4 <b>Qtr</b>	10 4 10 2 7 <b>Plays</b> 10 13 <b>Plays</b>	75 75 79 75 76 75 <b>Yards</b> 43 77 <b>Yards</b>	5:36 1:29 5:54 4:50 0:55 3:21 <b>TOP</b> 3:47 4:28 <b>TOP</b>	TD TD TD TD TD TD TD <b>Result</b> FG TD <b>Result</b>
S. Smith 11-yard pass from C. Hill Harris 46-yard run Harris 1-yard run Harris 1-yard run Harris 44-yard run Harris 12-yard run Missouri P. White 47-yard field goal Fenwick 1-yard run Georgia Harris 1-yard run P. White 39-yard field goal	1 2 3 4 <b>Qtr</b> 3 4 <b>Qtr</b> 2 2	10 4 10 10 2 7 <b>Plays</b> 10 13 <b>Plays</b> 8 11	75 75 79 75 76 75 <b>Yards</b> 43 77 <b>Yards</b> 65 57	5:36 1:29 5:54 4:50 0:55 3:21 <b>TOP</b> 3:47 4:28 <b>TOP</b> 2:26 5:20	TD TD TD TD TD TD TD FG TD <b>Result</b> TD FG
S. Smith 11-yard pass from C. Hill Harris 46-yard run Harris 1-yard run Harris 1-yard run Harris 44-yard run Harris 12-yard run <b>Missouri</b> P. White 47-yard field goal Fenwick 1-yard run <b>Georgia</b> Harris 1-yard run	1 2 3 4 <b>Qtr</b> 3 4 <b>Qtr</b> 2	10 4 10 10 2 7 <b>Plays</b> 10 13 <b>Plays</b> 8	75 75 79 75 76 75 <b>Yards</b> 43 77 <b>Yards</b> 65	5:36 1:29 5:54 4:50 0:55 3:21 <b>TOP</b> 3:47 4:28 <b>TOP</b> 2:26	TD TD TD TD TD TD TD <b>Result</b> FG TD <b>Result</b> TD
S. Smith 11-yard pass from C. Hill Harris 46-yard run Harris 1-yard run Harris 1-yard run Harris 44-yard run Harris 12-yard run Missouri P. White 47-yard field goal Fenwick 1-yard run Georgia Harris 1-yard run P. White 39-yard field goal Muse 7-yard pass from Doty	1 2 3 4 <b>Qtr</b> 3 4 <b>Qtr</b> 2 2 4	10 4 10 2 7 <b>Plays</b> 10 13 <b>Plays</b> 8 11 11	75 75 76 75 Yards 43 77 Yards 65 57 98	5:36 1:29 5:54 4:50 0:55 3:21 <b>TOP</b> 3:47 4:28 <b>TOP</b> 2:26 5:20 5:26	ТD ТD TD TD TD TD <b>Result</b> FG TD <b>Result</b> TD FG TD FG TD
S. Smith 11-yard pass from C. Hill Harris 46-yard run Harris 1-yard run Harris 1-yard run Harris 12-yard run Harris 12-yard run Missouri P. White 47-yard field goal Fenwick 1-yard run Georgia Harris 1-yard run P. White 39-yard field goal Muse 7-yard pass from Doty Kentucky	1 2 3 4 <b>Qtr</b> 3 4 <b>Qtr</b> 2 2 4 <b>Qtr</b>	10 4 10 2 7 <b>Plays</b> 10 13 <b>Plays</b> 8 11 11 <b>Plays</b>	75 79 75 76 75 <b>Yards</b> 43 77 <b>Yards</b> 65 57 98 <b>Yards</b>	5:36 1:29 5:54 4:50 0:55 3:21 <b>TOP</b> 3:47 4:28 <b>TOP</b> 2:26 5:20 5:26 <b>TOP</b>	TD TD TD TD TD TD TD <b>Result</b> TD FG TD FG TD <b>Result</b>
S. Smith 11-yard pass from C. Hill Harris 46-yard run Harris 1-yard run Harris 1-yard run Harris 12-yard run Harris 12-yard run Missouri P. White 47-yard field goal Fenwick 1-yard run Ceorgia Harris 1-yard run P. White 39-yard field goal Muse 7-yard pass from Doty Kentucky P. White 47-yard field goal	1 2 3 4 <b>Qtr</b> 3 4 <b>Qtr</b> 2 4 <b>Qtr</b> 1	10 4 10 10 2 7 <b>Plays</b> 10 13 <b>Plays</b> 8 11 11 <b>Plays</b> 6	75 79 75 76 75 <b>Yards</b> 43 77 <b>Yards</b> 65 57 98 <b>Yards</b> 10	5:36 1:29 5:54 4:50 0:55 3:21 <b>TOP</b> 3:47 4:28 <b>TOP</b> 2:26 5:20 5:26 <b>TOP</b> 2:25	TD TD TD TD TD TD TD <b>Result</b> TD FG TD <b>Result</b> FG
S. Smith 11-yard pass from C. Hill Harris 46-yard run Harris 1-yard run Harris 1-yard run Harris 44-yard run Harris 12-yard run Missouri P. White 47-yard field goal Fenwick 1-yard run P. White 39-yard field goal Muse 7-yard pass from Doty Kentucky P. White 47-yard field goal Harris 15-yard run	1 2 3 4 <b>Qtr</b> 3 4 <b>Qtr</b> 2 2 4 <b>Qtr</b> 1 3	10 4 10 2 7 <b>Plays</b> 10 13 <b>Plays</b> 8 11 11 <b>Plays</b> 6 7	75 79 75 76 75 <b>Yards</b> 43 77 <b>Yards</b> 65 57 98 <b>Yards</b> 10 86	5:36 1:29 5:54 4:50 0:55 3:21 <b>TOP</b> 3:47 4:28 <b>TOP</b> 2:26 5:20 5:26 5:20 5:26 <b>TOP</b> 2:25 2:03	TD TD TD TD TD TD TD TD <b>Result</b> TD FG TD <b>Result</b> FG TD
S. Smith 11-yard pass from C. Hill Harris 46-yard run Harris 1-yard run Harris 1-yard run Harris 12-yard run Harris 12-yard run Missouri P. White 47-yard field goal Fenwick 1-yard run Ceorgia Harris 1-yard run P. White 39-yard field goal Muse 7-yard pass from Doty Kentucky P. White 47-yard field goal	1 2 3 4 <b>Qtr</b> 3 4 <b>Qtr</b> 2 4 <b>Qtr</b> 1	10 4 10 10 2 7 <b>Plays</b> 10 13 <b>Plays</b> 8 11 11 <b>Plays</b> 6	75 79 75 76 75 <b>Yards</b> 43 77 <b>Yards</b> 65 57 98 <b>Yards</b> 10	5:36 1:29 5:54 4:50 0:55 3:21 <b>TOP</b> 3:47 4:28 <b>TOP</b> 2:26 5:20 5:26 <b>TOP</b> 2:25	TD TD TD TD TD TD TD <b>Result</b> TD FG TD <b>Result</b> FG

Орро	ne	nts			
<b>Tennessee</b> Guarantano 1-yard run Gray 12-yard run Cimaglia 27-yard field goal Palmer 32-yard pass from Guarantano	<b>Qtr</b> 1 3 4	<b>Plays</b> 7 8 8 4	<b>Yards</b> 90 74 65 75	<b>TOP</b> 2:34 2:32 2:14 1:13	Result TD TD FG TD
Florida Pierce 2-yard run Pitts 18-yard pass from Trask McPherson 26-yard field goal Pitts 4-yard pass from Trask Whittemore 4-yard pass from Trask Toney 57-yard pass from Trask	<b>Qtr</b> 1 2 2 3 3	Plays 8 5 13 5 4 3	<b>Yards</b> 75 69 54 52 37 58	<b>TOP</b> 4:19 2:31 5:53 1:46 1:36 1:22	Result TD TD FG TD TD TD
Vanderbilt Johnson 22-yard pass from Seals	<b>Qtr</b> 3	Plays 9	<b>Yards</b> 75	<b>TOP</b> 3:59	Result TD
Auburn Carlson 35-yard field goal Stove 11-yard pass from Nix Bigsby 2-yard run Carlson 38-yard field goal Carlson 22-yard field goal	<b>Qtr</b> 1 2 3 4	Plays 14 7 7 11 7	<b>Yards</b> 62 56 75 54 70	<b>TOP</b> 4:57 2:01 2:25 4:38 2:34	Result FG TD TD FG FG
LSU Finley 1-yard run York 27-yard field goal Marshall Jr. 7-yard pass from Finley Marshall Jr. 51-yard pass from Finley Davis-Price 4-yard run Emery Jr. 3-yard run	<b>Qtr</b> 1 2 2 3 4	Plays 16 10 9 5 8 10	<b>Yards</b> 75 66 65 75 77 58	<b>TOP</b> 7:26 4:35 4:03 1:39 4:13 5:09	Result TD FG TD TD TD TD TD
<b>Texas A&amp;M</b> Smith 3-yard pass from Mond Wydermyer 15-yard pass from Mond Wydermyer 7-yard pass from Mond Mond 15-yard run Achane 52-yard pass from Mond Achane 3-yard run Wright 42-yard pass from King	<b>Qtr</b> 1 2 3 3 4 4	Plays 12 10 6 7 1 15 8	<b>Yards</b> 52 70 73 75 52 80 75	<b>TOP</b> 5:57 5:47 2:51 3:56 0:09 8:02 4:53	Result TD TD TD TD TD TD TD
Ole Miss Drummond 3-yard pass from Corral Corral 3-yard run Ealy 15-yard pass from Corral Logan 22-yard field goal Conner 2-yard run Ealy 12-yard run Moore 91-yard pass from Corral Ealy 5-yard run Moore 25-yard pass from Corral	<b>Qtr</b> 1 2 2 3 3 4 4 4	Plays 14 8 11 5 12 4 2 8 4	<b>Yards</b> 57 63 75 57 75 75 94 80 24	<b>TOP</b> 4:32 3:20 4:40 0:44 4:26 1:48 0:45 3:08 1:40	Result TD TD FG TD TD TD TD TD TD TD
<b>Missouri</b> Dove 20-yard pass from Beazelak Rountree 1-yard run Mevis 20-yard field goal	<b>Qtr</b> 1 2 2	<b>Plays</b> 4 6 10	<b>Yards</b> 46 58 54	<b>TOP</b> 1:42 2:55 1:30	<b>Result</b> TD TD FG
<b>Georgia</b> McKitty 6-yard pass from Daniels Cook 5-yard run White 22-yard run Cook 29-yard run White 3-yard run Podlesny 32-yard field goal Smith 31-yard pass from Daniels	<b>Qtr</b> 1 1 2 3 3 4	Plays 7 9 5 7 3 12 2	<b>Yards</b> 65 82 78 65 13 50 31	<b>TOP</b> 2:50 4:34 2:22 3:52 1:21 4:09 1:04	Result TD TD TD TD TD FG TD
Kentucky Ruffolo 22-yard field goal Rodriguez 1-yard run Rose 8-yard run Rodriguez 2-yard run Ruffolo 41-yard field goal Wilson 1-yard run Rodriguez 79-yard run	<b>Qtr</b> 1 1 2 2 3 4	Plays 12 2 5 7 4 13 1	<b>Yards</b> 75 26 81 39 10 75 79	<b>TOP</b> 5:20 0:28 2:01 3:26 0:42 7:32 0:12	Result FG TD TD TD FG TD TD

# Running Plays (10+ Yards)

No.	Yds	Rusher	Opponent	Qtr	Play Result	Drive Result
1.	13	Fenwick	Tennessee	4	First Down	FG
1. 2.	13	Harris	Tennessee	4	First Down	FG
z. 3.	10	Harris	Tennessee	4	First Down	FG
J. 4.	11	Harris	Florida	1	First Down	TD
4. 5.	12	Fenwick	Florida	2	First Down	TD
5. 6.	12	C. Hill	Florida	4	First Down	Downs
0. 7.	12	Fenwick	Vanderbilt	2	First Down	Missed FG
7. 8.	12	Harris	Vanderbilt	2	First Down	Half
9.	25	Harris	Vanderbilt	3	TD	TD
9. 10.	10	Harris	Vanderbilt	3	First Down	TD
10.	10	C. Hill	Vanderbilt	3	TD	TD
12.	88	Harris	Vanderbilt	4	TD	TD
13.	47	Joyner	Vanderbilt	4	TD	TD
14.	21	Z. White	Vanderbilt	4	First Down	Fumble
15.	19	Harris	Auburn	3	First Down	TD
15. 16.	19	Fenwick	Auburn	3	First Down	TD
10.	14	Joyner	Auburn	3	First Down	INT
18.	45	Harris	LSU	1	TD	TD
10.	19	Fenwick	LSU	2	First Down	INT
20.	21	Fenwick	LSU	2	First Down	Missed FG
21.	49	Harris	LSU	3	First Down	TD
22.	28	Harris	Texas A&M	2	First Down	Missed FG
23.	12	Harris	Ole Miss	1	First Down	TD
24.	14	Harris	Ole Miss	1	First Down	TD
25	11	Harris	Ole Miss	2	First Down	TD
26.	46	Harris	Ole Miss	2	TD	TD
27.	33	Fenwick	Ole Miss	2	First Down	TD
28.	13	Harris	Ole Miss	3	First Down	TD
29.	15	Harris	Ole Miss	3	First Down	TD
30.	32	Harris	Ole Miss	3	First Down	TD
31.	44	Harris	Ole Miss	3	TD	TD
32.	22	Fenwick	Ole Miss	4	First Down	TD
33.	11	Fenwick	Ole Miss	4	First Down	TD
34.	12	Harris	Ole Miss	4	TD	TD
35.	19	Harris	Ole Miss	4	First Down	Punt
36.	14	Doty	Missouri	3	First Down	FG
37.	13	Harris	Missouri	3	First Down	FG
38.	10	Harris	Missouri	3	First Down	Punt
39.	12	Doty	Missouri	3	Second Down	Punt
40.	17	Doty	Missouri	4	First Down	TD
41.	13	Harris	Georgia	2	First Down	FG
42.	34	Amos	Georgia	4	First Down	TD
43.	20	Harris	Kentucky	1	First Down	Missed FG
44.	13	Harris	Kentucky	1	First Down	Missed FG
45.	10	Harris	Kentucky	2	First Down	INT
46.	33	Harris	Kentucky	3	First Down	TD
47.	10	Harris	Kentucky	3	First Down	TD
48.	15	Harris	Kentucky	3	TD	TD
49.	59	Harris	Kentucky	3	First Down	Missed FG
50.	18	Amos	Kentucky	4	First Down	TD
51.	15	Doty	Kentucky	4	First Down	Fumble
		,	,			

# Passing Plays (20+ Yards)

No.	Yds	Connection	Opponent	Qtr	Play Result	Drive Result
1.	20	C. Hill-S. Smith	Tennessee	1	First Down	TD
2.	20	C. Hill-S. Smith	Tennessee	1	First Down	TD
3.	42	C. Hill-Legette	Tennessee	3	First Down	TD
4.	29	C. Hill-S. Smith	Tennessee	3	TD	TD
5.	20	C. Hill-Fenwick	Tennessee	3	First Down	TD
6.	22	C. Hill-Legette	Florida	1	First Down	TD
7.	20	C. Hill-S.Smith	Florida	3	First Down	Fumble
8.	21	C. Hill-Legette	Vanderbilt	2	First Down	Missed FG
9.	32	C. Hill-Muse	Vanderbilt	2	First Down	TD
10.	29	C. Hill-Muse	Vanderbilt	3	First Down	TD
11.	20	C. Hill-S. Smith	Vanderbilt	3	First Down	TD
12.	20	C. Hill-Muse	Auburn	2	First Down	Punt
13.	32	C. Hill-S. Smith	Auburn	4	First Down	FG
14.	36	C. Hill-S. Smith	LSU	1	First Down	TD
15.	44	C. Hill-Mullins	LSU	2	First Down	Missed FG
16.	57	C. Hill-Mullins	LSU	3	First Down	Missed FG
17.	32	C. Hill-S. Smith	LSU	4	First Down	TD
18.	24	Hilinski-S.Smith	Texas A&M	4	First Down	FG
19.	36	C. Hill-S. Smith	Ole Miss	2	First Down	TD
20.	29	C. Hill-Bell	Ole Miss	3	First Down	TD
21.	27	C. Hill-Brooks	Ole Miss	4	First Down	Downs
22.	25	Doty-Muse	Missouri	4	First Down	TD
23.	35	Doty-Muse	Georgia	1	First Down	TD
24.	20	Doty-Muse	Georgia	3	First Down	INT
25.	24	Doty-Muse	Georgia	4	First Down	TD
26.	22	Kroeger-Joyner	Kentucky	4	First Down	TD
27.	30	Doty-Joyner	Kentucky	4	TD	TD

INT/Fumble Returns (20+ yards)							
<b>No.</b> 1. 2.	<b>Yds</b> 34 56	<b>Returner</b> Horn Mukuamu	<b>Opponent</b> Auburn LSU	<b>Qtr</b> 3 2	<b>Play</b> INT INT	<b>Drive Result</b> TD FG	
	S	pecial 1	eams/Def	ensiv	ve Sco	ores	
No.	Yds	Player	Opponent	Qtr		Play	
		Kick	Returns (3	0+ y	ards)		
<b>No.</b> 1. 2.	<b>Yds</b> 31 52		Returns (3 Opponent Vanderbilt Kentucky	<b>0+ y</b> Qtr 1 1	Driv	<b>re Result</b> Punt FG	
1.	31	<b>Returner</b> S. Smith Joyner	<b>Opponent</b> Vanderbilt	<b>Qtr</b> 1 1	Driv	r <b>e Result</b> Punt FG	

# 2020 Drive Chart Summary

South	Carolina	l I									Oppor	ents									
Opp.	Drives	TD	FG	MissFG	Punt	Downs	Fum	INT	Half	3-Out	Opp.	Drives	TD	FG	MissFG	Punt	Downs	Fum	INT	Half	3-Out
TENN	13	3	2	0	6	0	0	1	1	4	TENN	13	3	1	1	6	1	0	0	1	4
FLA	11	3	1	0	4	1	1	0	1	3	FLA	11	5	1	0	2	0	1	1	1	3
VANDY	13	5	2	1	2	0	1	0	2	2	VANDY	12	1	0	1	6	2	1	1	0	6
AUB	11	4	1	0	5	0	0	1	0	2	AUB	12	2	3	0	2	1	0	3	1	2
LSU	10	3	1	3	1	1	0	1	0	1	LSU	9	5	1	0	0	0	0	1	2	0
A&M	11	0	1	1	5	0	0	2	2	4	A&M	10	7	0	0	2	1	0	0	0	1
MISS	11	6	0	0	2	2	0	1	0	3	MISS	12	8	1	0	1	0	1	0	1	1
MIZ	11	1	1	0	7	1	0	1	0	3	MIZ	12	2	1	0	7	0	0	1	1	3
UGA	10	2	1	1	4	0	0	1	1	3	UGA	10	6	1	0	1	0	0	1	1	1
UK	12	2	1	2	3	0	3	1	0	4	UK	13	5	2	0	4	1	0	0	1	0
тот	113	29	11	8	39	5	5	9	7	29	TOT	114	44	11	2	31	6	3	8	9	21

# **Carolina Team Game Highs**

Rushes	44	at Kentucky (Dec 05, 2020)
Yards Rushing	318	at Ole Miss (Nov 14, 2020)
Yards Per Rush	8.2	at Ole Miss (Nov 14, 2020)
TD Rushes	5	at Vanderbilt (Oct 10, 2020)
		at Ole Miss (Nov 14, 2020)
Pass attempts	47	at Florida (Oct. 3, 2020)
Pass completions	28	at Florida (Oct. 3, 2020)
Yards Passing	290	vs Tennessee (Sep 26, 2020)
Yards Per Pass	10.6	at LSU (Oct 24, 2020)
TD Passes	2	at Florida (Oct. 3, 2020)
Total Plays	83	at Florida (Oct. 3, 2020)
Total Offense	548	at Ole Miss (Nov 14, 2020)
Yards Per Play	8.1	at Ole Miss (Nov 14, 2020)
Points	42	at Ole Miss (Nov 14, 2020)
Sacks By	3	at Vanderbilt (Oct 10, 2020)
		vs Auburn (Oct 17, 2020)
First Downs	27	at Ole Miss (Nov 14, 2020)
Penalties	11	vs Missouri (Nov 21, 2020)
Penalty Yards	85	vs Missouri (Nov 21, 2020)
Turnovers	4	at Kentucky (Dec 05, 2020)
Interceptions By	3	vs Auburn (Oct 17, 2020)
Punts	7	vs Missouri (Nov 21, 2020)
Punting Avg	50.0	at LSU (Oct 24, 2020)
Long Punt	53	vs Auburn (Oct 17, 2020)
Punts inside 20	3	vs Auburn (Oct 17, 2020)
Long Punt Return	16	at Vanderbilt (Oct 10, 2020)

# Carolina Individual Game Highs

Rushes	25	Kevin Harris vs Auburn (Oct 17, 2020)
		Kevin Harris at Ole Miss (Nov 14, 2020)
Yards Rushing	243	Kevin Harris at Ole Miss (Nov 14, 2020)
TD Rushes	5	Kevin Harris at Ole Miss (Nov 14, 2020)
Long Rush	88	Kevin Harris at Vanderbilt (Oct 10, 2020)
Pass attempts	47	Collin Hill at Florida (Oct. 3, 2020)
Pass completions	28	Collin Hill at Florida (Oct. 3, 2020)
Yards Passing	290	Collin Hill vs Tennessee (Sep 26, 2020)
TD Passes	2	Collin Hill at Florida (Oct. 3, 2020)
Long Pass	57	Collin Hill at LSU (Oct 24, 2020)
Receptions	12	Shi Smith at Florida (Oct. 3, 2020)
Yards Receiving	140	Shi Smith vs Tennessee (Sep 26, 2020)
TD Receptions	1	8 players tied
Long Reception	57	Keveon Mullins at LSU (Oct 24, 2020)
Field Goals	2	Parker White vs Tennessee (Sep 26, 2020)
		Parker White at Vanderbilt (Oct 10, 2020)
Long Field Goal	48	Parker White vs Texas A&M (Nov 07, 2020)
Punts	7	Kai Kroeger vs Missouri (Nov 21, 2020)
Punting Avg	50.0	Kai Kroeger at LSU (Oct 24, 2020)
Long Punt	53	Kai Kroeger vs Auburn (Oct 17, 2020)
Punts inside 20	3	Kai Kroeger vs Auburn (Oct 17, 2020)
Long Punt Return	16	Jammie Robinson at Vanderbilt (Oct 10, 2020)
Long Kickoff Returr	า 52	Dakereon Joyner at Kentucky (Dec 05, 2020)
Tackles	19	Ernest Jones at LSU (Oct 24, 2020)
Sacks	2.0	K. Enagbare vs Tennessee (Sep 26, 2020)
		Keir Thomas vs Auburn (Oct 17, 2020)
Tackles For Loss	3.0	Ernest Jones at Vanderbilt (Oct 10, 2020)
Interceptions	2	Jaycee Horn vs Auburn (Oct 17, 2020)

<b>Opponent Team Game Highs</b>
---------------------------------

Rushes	54	at LSU (Oct 24, 2020)
Yards Rushing	332	vs Georgia (Nov 28, 2020)
Yards Per Rush	7.2	vs Georgia (Nov 28, 2020)
TD Rushes	5	at Kentucky (Dec 05, 2020)
Pass attempts	47	vs Auburn (Oct 17, 2020)
Pass completions	28	at Ole Miss (Nov 14, 2020)
Yards Passing	513	at Ole Miss (Nov 14, 2020)
Yards Per Pass	16.0	at Ole Miss (Nov 14, 2020)
TD Passes	5	vs Texas A&M (Nov 07, 2020)
Total Plays	83	vs Auburn (Oct 17, 2020)
Total Offense	708	at Ole Miss (Nov 14, 2020)
Yards Per Play	8.9	at Ole Miss (Nov 14, 2020)
Points	59	at Ole Miss (Nov 14, 2020)
Sacks By	5	at LSU (Oct 24, 2020)
First Downs	31	at Ole Miss (Nov 14, 2020)
Penalties	10	at LSU (Oct 24, 2020)
Penalty Yards	89	vs Auburn (Oct 17, 2020)
Turnovers	3	vs Auburn (Oct 17, 2020)
Interceptions By	2	vs Texas A&M (Nov 07, 2020)
Punts	7	vs Missouri (Nov 21, 2020)
Punting Avg	50.0	vs Georgia (Nov 28, 2020)
Long Punt	56	at Vanderbilt (Oct 10, 2020)
Punts inside 20	5	vs Tennessee (Sep 26, 2020)
		vs Missouri (Nov 21, 2020)
Long Punt Return	52	vs Georgia (Nov 28, 2020)

# **Opponent Individual Game Highs**

Rushes	22	Turion Davis Drise at 1511 (Oct 24, 2020)
Yards Rushing	22 139	Tyrion Davis-Price, at LSU (Oct 24, 2020) Chris Rodriguez, at Kentucky (Dec 05, 2020)
TD Rushes	159	
	-	Chris Rodriguez, at Kentucky (Dec 05, 2020)
Long Rush	79	Chris Rodriguez, at Kentucky (Dec 05, 2020)
Pass attempts	47	Bo Nix, vs Auburn (Oct 17, 2020)
Pass completions	28	Matt Corral, at Ole Miss (Nov 14, 2020)
Yards Passing	513	Matt Corral, at Ole Miss (Nov 14, 2020)
TD Passes	4	Kyle Trask, vs Florida (Oct 03, 2020)
		Kellen Mond, vs Texas A&M (Nov 07, 2020)
		Matt Corral, at Ole Miss (Nov 14, 2020)
Long Pass	91	Matt Corral, at Ole Miss (Nov 14, 2020)
Receptions	13	Elijah Moore, at Ole Miss (Nov 14, 2020)
Yards Receiving	225	Elijah Moore, at Ole Miss (Nov 14, 2020)
TD Receptions	2	Kyle Pitts, vs Florida (Oct 03, 2020)
		Terrace Marshall, at LSU (Oct 24, 2020)
		Jalen Wydermyer, vs Texas A&M (Nov 07, 2020)
		Elijah Moore, at Ole Miss (Nov 14, 2020)
Long Reception	91	Elijah Moore, at Ole Miss (Nov 14, 2020)
Field Goals	3	Anders Carlson, vs Auburn (Oct 17, 2020)
Long Field Goal	41	Matt Ruffolo, at Kentucky (Dec 05, 2020)
Punts	7	Grant McKinniss, vs Missouri (Nov 21, 2020)
Punting Avg	50.0	Jake Camarda, vs Georgia (Nov 28, 2020)
Long Punt	56	Harrison Smith, at Vanderbilt (Oct 10, 2020)
Punts inside 20	5	Paxton Brooks, vs Tennessee (Sep 26, 2020)
		Grant McKinniss, vs Missouri (Nov 21, 2020)
Long Punt Return	52	Kearis Jackson, vs Georgia (Nov 28, 2020)
Long Kickoff Returr	ו 93	Trey Palmer, at LSU (Oct 24, 2020)
Tackles	14	Nick Bolton, vs Missouri (Nov 21, 2020)
Sacks	3.0	BJ Ojulari, at LSU (Oct 24, 2020)
Tackles For Loss	3.0	BJ Ojulari, at LSU (Oct 24, 2020)
Interceptions	1	9 players with 1

# THE LAST TIME IT HAPPENED

# The Last Time South Carolina...

SHUT OUT AN OPPONENT: 34-0, vs NC State (8/28/08)

WAS SHUT OUT: 28-0, vs. Virginia (12/29/18)

SCORED ON A SAFETY: vs UCF (9/26/15)

ALLOWED A SAFETY: at Mississippi State (10/15/11)

**FORCED 4+ TURNOVERS:** 4, at Georgia (10/12/19)

**FORCED 5+ TURNOVERS:** 5, vs. Michigan (1/1/18)

**FORCED 6+ TURNOVERS:** 6, vs. Clemson (11/30/13)

RETURNED A KICKOFF FOR A TD: Deebo Samuel, 90 yards at Ole Miss (11/3/18)

ALLOWED KICK RET. FOR A TD: Trey Palmer, 93 yards vs. LSU (10/24/20)

ALLOWED 2 KICK RET. FOR TDs: Darrius Sims at Vanderbilt, 91 and 100 yards (9/20/14)

**RETURNED A PUNT FOR A TD:** Ace Sanders, 63 yards vs. Michigan (1/1/13)

ALLOWED A PUNT RET. FOR A TD: Daniel Bituli, Tennessee, 29 yards (10/26/19)

**RETURNED AN INT FOR A TD:** Israel Mukuamu, Georgia, 53 yards (10/12/19)

ALLOWED AN INT FOR A TD: Eli Ricks, LSU, 45 yards (10/24/20)

**RETURNED A FUMBLE FOR A TD:** Deebo Samuel, 0 yards, Akron (12/1/18)

**ALLOWED FUMBLE RET. FOR A TD:** Cale Garrett, Missouri, 0 yards (9/21/19)

HAD A DEFENSIVE PLAYER SCORE TWO TOUCHDOWNS IN A GAME: Melvin Ingram at Georgia, 68-yard fake punt & 5-yard fumble recovery (9/10/11)

SCORED THREE DEFENSIVE TOUCHDOWNS IN A GAME: vs. Arkansas (10/7/17)

HAD A PLAYER RUSH, PASS AND RECEIVE A TD IN A GAME: Pharoh Cooper, vs. Tennessee (11/1/14)

RAN A FAKE PUNT FOR A TD: Melvin Ingram, 68 yards at Georgia (9/10/11)

HAD A PLAYER PASS FOR 300+ YDS: 325, Ryan Hilinski, vs. Appalachian State (11/9/19) HAD A PLAYER PASS FOR 350+ YDS: 510, Jake Bentley, at Clemson (11/24/18)

HAD A PLAYER PASS FOR 400+ YDS: 510, Jake Bentley, at Clemson (11/24/18)

HAD A PLAYER PASS FOR 450+ YDS: 510, Jake Bentley, at Clemson (11/24/18)

HAD A PLAYER PASS FOR 500+ YDS: 510, Jake Bentley, at Clemson (11/24/18)

HAD A PLAYER COMP. 30+ PASSES: 32, Ryan Hilinski, vs. Appalachian State (11/9/19)

HAD A PLAYER ATT. 40+ PASSES: 57, Ryan Hilinski, vs. Appalachian State (11/9/19)

HAD A PLAYER ATT. 50+ PASSES: 57, Ryan Hilinski, vs. Appalachian State (11/9/19)

HAD A PLAYER RUSH FOR 150+ YDS: 210, Kevin Harris vs. Kentucky (12/5/20)

HAD A PLAYER RUSH FOR 200+ YDS: 210, Kevin Harris vs. Kentucky (12/5/20)

HAD A PLAYER RUSH FOR 250+ YDS: 278, Brandon Bennett, vs. East Tennessee State (10/5/91)

HAD TWO PLAYERS RUSH FOR 100+ YARDS: Tavien Feaster (107) and Rico Dowdle (102) vs. Kentucky (9/28/19)

HAD A PLAYER WITH 150+ YARDS RECEIVING: 156, Shi Smith, at Tennessee (10/26/19)

HAD A PLAYER WITH 200+ YARDS RECEIVING: 210, Deebo Samuel, at Clemson (11/24/18)

HAD TWO PLAYERS WITH 100 YARDS RECEIVING: Deebo Samuel (210) and Shi Smith (109) at Clemson (11/24/18)

HAD TWO PLAYERS WITH 10+ RECEPTIONS: Bruce Ellington (10) and Mike Davis (10), at Missouri (10/26/13)

HAD A PLAYER WITH 500+ YARDS TOTAL OFFENSE: 512, Steve Taneyhill vs. Mississippi State (10/14/95)

HAD A PLAYER RUSH AND PASS FOR 100 YARDS EACH: Lorenzo Nuñez, vs. UCF, 123 rush, 184 pass (09/26/15)

HAD A PLAYER SCORE 4+ TDs: 5, Kevin Harris, at Ole Miss (11/14/20)

HAD A PLAYER PASS FOR 4 TDs: 5, Jake Bentley, at Clemson (11/24/18)

HAD A PLAYER PASS FOR 5 TDs: 5, Jake Bentley, at Clemson (11/24/18) HAD A PLAYER RUSH FOR 3 TDs: 5, Kevin Harris, at Ole Miss (11/14/20)

HAD A PLAYER CATCH 3+ TDs: 3, Deebo Samuel at Clemson (11/24/18)

HAD A PLAYER CATCH 4+ TDs: 5, Sidney Rice vs. Fla. Atlantic (9/23/06)

HAD A PLAYER CATCH 5+ TDs: 5, Sidney Rice vs. Fla. Atlantic (9/23/06)

HAD A PLAYER ACCOUNT FOR 4+ TDs: 5, 243, Kevin Harris, at Ole Miss (11/14/20)

HAD A PLAYER KICK 4 FGs: 4, Elliott Fry vs. Vanderbilt (10/17/15)

HAD A PLAYER KICK 5+ FGs: 5, Spencer Lanning at Georgia (9/12/09)

HAD A PLAYER WITH 2 INTs: 2, Jaycee Horn vs. Auburn (10/17/20)

HAD A PLAYER WITH 3 INTs: 3, Israel Mukuamu at Georgia (10/12/19)

**BLOCKED A FIELD GOAL ATT.:** DJ Wonnum at Georgia (10/12/19)

RETURNED A BLOCKED FIELD GOAL ATTEMPT FOR A TD: Captain Munnerlyn at Kentucky, 81 yards, (10/11/08)

**BLOCKED A PAT:** Kingsley Enagbare vs. Chattanooga (11/17/18)

RETURNED AN EXTRA POINT FOR A DEFENSIVE PAT: Victor Hampton at Florida (10/20/12)

**BLOCKED A PUNT:** Carlton Heard at Florida (11/15/14)

RETURNED A BLOCKED PUNT FOR A TD: Derek Watson vs Florida, 2 yds, (11/11/00)

BLOCKED A PUNT AND FIELD GOAL IN THE SAME GAME: at Florida (11/15/14)

HAD A PUNT BLOCKED: at Tennessee (10/26/19)

HAD A FIELD GOAL BLOCKED: vs. Michigan (1/1/13)

HAD A PAT BLOCKED: vs. Georgia (11/28/20)

ALLOWED PAT TO BE RETURNED FOR 2 POINTS: Denzil Ware, vs. Kentucky (9/12/15)

MISSED A PAT: vs. Kentucky (9/16/17)

FAILED A PAT ATTEMPT: vs. Tennessee (10/14/17)

MADE A 2-PT CONVERSION: Nick Muse pass from Luke Doty, vs Kentucky (12/5/20)

MADE A PAIR OF 2-PT CONVERSIONS: vs. Texas A&M (10/13/18) ATTEMPTED A 2-PT CONVERSION: vs Kentucky (12/5/20)

**RECOVERED OWN ONSIDE KICK:** at Auburn (10/25/14)

HAD LESS THAN 50 YDS RUSHING: 45, at Texas A&M (11/16/19)

HAD 300+ YARDS RUSHING: 318, at Ole Miss (11/14/20)

HAD 600+ TOTAL NET YARDS: 775, vs Charleston Southern (9/7/19)

HAD A 50+ YARD RUN: 59, Kevin Harris vs. Kentucky (12/5/20)

HAD A 50+ YARD RECEPTION: 57, Collin HIII to Keveon Mullins, at LSU (10/24/20)

# The Last an Opponent Had...

*TEAM...* LESS THAN 50 YARDS RUSHING: 26, vs UCF (9/26/15) **300+ YARDS RUSHING:** 332, vs. Georgia (11/28/20) LESS THAN 100 YARDS PASSING: 76, vs. Vanderbilt (11/2/19) **400+ YARDS PASSING:** 513, at Ole Miss (11/14/20) LESS THAN 200 TOTAL NET YARDS: 189, vs. Vanderbilt (11/2/19) **500+ TOTAL NET YARDS:** 708, at Ole Miss (11/14/20) **600+ TOTAL NET YARDS:** 708, at Ole Miss (11/14/20)

INDIVIDUAL... 350+ YARDS PASSING: 513, Matt Corral, Ole Miss (11/14/20) 400+ YARDS PASSING: 513, Matt Corral, Ole Miss (11/14/20) 150+ YARDS RUSHING: 159, Jordan Scarlett, Florida (11/10/18) 200+ YARDS RUSHING: 246, Mark Ingram, at Alabama (10/17/09) 250+ YARDS RUSHING: 321, Darren McFadden, Ark. (11/3/07) 300+ YARDS RUSHING: 321, Darren McFadden, Ark. (11/3/07) 200+ YARDS RECEIVING: 225, Elijah Moore, Ole Miss (11/14/20) 50+ YARD RUN: 79, Chris Rodriguez, Kentucky (12/5/20) 50+ YARD RECEPTION: 91, Matt Corral to Elijah Moore, Ole Miss (11/14/20)MADE 4+ FIELD GOALS: 4, Seth Small, Texas A&M (11/16/19) **RUSHED FOR 4+ TOUCHDOWNS:** 4 Chad Jasmin Clemson (11/21/03) PASSED FOR 4+ TOUCHDOWNS: 4, Matt Corral, Ole Miss (11/14/20)

TWO PLAYERS WITH... 100+ YARDS RUSHING: at Kentucky, Chris Rodriguez (139) and Asim Rose (101), (12/5/20) 100+ YARDS RECEIVING: Ole Miss, Elijah Moore (225) & Braylon Sanders (141), (11/14/20)

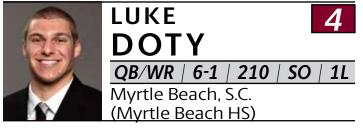
2021 SOUTH CAROLINA FOOTBALL GAME NOTES



# PINER PIGES



# THE QUARTERBACKS



# 2020-21 SEC First-Year Academic Honor Roll

# QUICK HITS

Played in eight games in 2020, making a pair of starts... completed 43-of-71 passes (60.6 percent) for 405 yards with two touchdowns and three interceptions... also rushed 41 times for 91 yards with a long of 17... split reps early in camp between quarterback and wide receiver... made his debut as a wide receiver at Florida... saw his first action at quarterback in the win at Vanderbilt and had one carry for two yards... also saw brief action at LSU, Texas A&M and Ole Miss... took over the starting role after halftime against Missouri... completed 14-of-23 passes for 130 yards and rushed 11 times for an additional 59 yards against the Tigers... made his first career start against Georgia... was 18-of-22 for 190 yards... completed his first career touchdown pass, a 7-yarder to Nick Muse... made his second start in the season finale at Kentucky... completed 11-of-25 passes for 85 yards with a touchdown... named to the SEC First-Year Academic Honor Roll.

# DOTY'S CAREER STATISTICS

-Receiv	ing–					
Year	GP/GS	Rec	Yds	Avg	TD	Lg
2020	8/2	-	-	-	-	-
2021						
Total						
–Rushin	ισ-					
Year	GP/GS	Rush	Yds	Avg	TD	١σ
					ID	Lg
2020	8/2	41	91	2.2	-	17
<u>2021</u>						
Total						
Daccin	-					
–Passin	•			N/L	-	• •
Year	GP/GS	C-A-I	Pct.	Yds	TD	Lg
2020	8/2	43-71-3	60.6	405	1	35
2021						

# 

Total

DOLY'S 2021 SEASON HIGHS
Pass Completions
Pass Attempts
Passing Yards
Passing Touchdowns
Long Pass
Carries
Yards Rushing
Long Rush
-

### DOTY'S CAREER HIGHS

Pass Completions	18 • vs. Georgia (11/28/20)
Pass Attempts	25 • at Kentucky (12/5/20)
Passing Yards	190 • vs. Georgia (11/28/20)
Passing Touchdowns	1 • 2x, last at Kentucky (12/5/20)
Long Pass	35 • vs. Georgia (11/28/20)
Carries	15 • vs. Georgia (11/28/20)
Yards Rushing	59 • vs. Missouri (11/21/20)
Long Rush	17 • vs. Missouri (11/21/20)



# DOTY 2021 GAME-BY-GAME STATISTICS Opp. GS Com-Att-Int Pct. Yds TD Long Rush-Yds-TD vs. ElU (9/4) at ECU (9/11) at ECU (9/11) at ECU (9/18) at ECU (9/18) at UGA (9/18) ys. UK (9/25) ys. UK (9/25) ys. TROY (10/2) at TENN (10/9) ys. VAN (10/16) at A&M (10/23) ys. FLA (11/6) at MIZ (11/13) ys. AUB (11/20) at MIZ (11/13) at A&M (10/23) at MIZ (11/20) at MIZ (11/2

vs. CLEM (11/20)







### **QUICK HITS**

Joined the Gamecock squad in late May as a graduate assistant for offense... was activated to the playing roster midway through fall camp, using his final (sixth) year of eligibility... began his collegiate career at lowa State and later transferred to North Dakota State.

### **NOLAND'S CAREER STATISTICS** -Passing-

	5					
Year	GP/GS	C-A-I	Pct.	Yds	TD	Lg
2016*	-	-	-	-	-	-
2017^	4/1	36-66-1	54.5	533	2	67
2018^	5/4	70-110-1	63.6	722	4	57T
2019#	8/-	9-14-0	64.3	120	1	29
2020#	7/7	51-100-6	51.0	721	5	81T
2021						
Total	24/12	166-290-8	57.2	2,096	12	81T
-Rushin	g–					
Year	GP/GS	Rush	Yds	Avg	TD	Lg
2016*	-	-	-	-	-	-
2017^	4/1	1	-9	-9	-	-
2018^	5/4	7	-13	-1.9	-	28
2019#	8/-	1	-2	-2.0	-	-
	7/7	16	19	1.2	1	8
2020#	,,,,					
2020# <u>2021</u>	,,,,					

# - at NDSU

### NOLAND'S 2021 SEASON HIGHS

Pass Completions
Pass Attempts
Passing Yards
Passing Touchdowns
Long Pass
Carries
Yards Rushing
Rushing Touchdowns
Long Rush
-

### NOLAND'S CAREER HIGHS

Pass Completions	^26 • at Akron (9/22/18)
Pass Attempts	^36 • vs. Oklahoma (9/15/18)
Passing Yards	^360 • vs. Oklahoma (9/15/18)
Passing Touchdwons	^#2 • 3x, last at Missouri State (3/6/21)
Long Pass	*81T • at Missouri State (3/6/21)
Carries	#4 • 2x, last at Northern Iowa (4/10/21)
Yards Rushing	^16 • at TCU (9/29/18)
Long Rush	^28 • at TCU (9/29/18)
Rushing Touchdowns	#1 • at Southern Illinois (2/27/21)

<sup>^</sup>at lowa State #at NDSU

NOLAND 2021 GAME-BY-GAME STATISTICS Opp. GS Com-Att-Int Pct. Yds TD Long Rush-Yds-TD vs. EIU (9/4) at ECU (9/11) at UGA (9/18) vs. UK (9/25) vs. TROY (10/2) at TENN (10/9) vs. VAN (10/16)

at A&M (10/23) BYE WEEK (10/31) vs. FLA (11/6) at MIZ (11/13)

vs. AUB (11/20) vs. CLEM (11/27)

8

TR

# THE RUNNING BACKS



# 2020 First Team All-SEC (AP) ; Second Team All-SEC (Coaches)

## QUICK HITS

Became the first Gamecock to lead the SEC in rushing yards per game (113.8) while logging the fifth-best single-season rushing total in school history (1,138) despite playing in just 10 games, all starts in 2020... notched the 11th 1,000-yard rushing season in school history and the first since Mike Davis in 2013... his 113.8yard average ranks fifth in school history... was a first-team All-SEC selection by the Associated Press, a second-team performer according to the league's coaches and Associated Press, a second-team performer according to the league's coaches and Phil Steele, and a third-team selection by ProFootballFocus... recorded five 100-yard rushing games, including a pair of 200-yard games, and set a school record with five rushing touchdowns at Ole Miss... ranked seventh in the nation in rushing yards, 11th in rushing yards per game and 23rd in rushing yards per carry (6.15)... tied for fifth in the country with 15 rushing touchdowns and eighth with 16 TDs overall... scored 16 of the Gamecocks' 29 touchdowns... ranked fourth in the Score died for sixth in school history, while his 15 rushing touchdowns and 16 TDs overall both tied for second in scoring at 9.6 points per game... his 96 points scored tied for sixth in school history, while his 15 rushing touchdowns and 16 TDs overall both tied for second in school annals... one of only four players to have multiple 200-yard rushing games, joining Jaret Patterson (Buffalo), Michael Carter (North Carolina) and Mohamed Ibrahim (Minnesota)... made his first career start against Tennessee... notched first career 100-yard game in SEC play with 22 carries for 100 yards and a TD at Florida... also caught a TD pass in that contest... rushed 21 times for 171 yards (8.1 ypc) at Vanderbilt along with two TD... included was a careerlong, 88-yard TD run, the longest run by a Gamecock since Bobby Wallace in 2006, tied for the fourth-longest run in school history, and tied for the sixth-longest run from scrimmage in the FBS in 2020... led the team with 12 carries for 126 yards and two TDs at LSU... turned in the best game of his career at Ole Miss, setting the and two TDs at LSU... turned in the best game of his career at Ole Miss, setting the school record with five rushing TDs while matching his career high with 25 rushes for a career-best 243 yards, the fifth-highest single-game total in school history... tied the school record with 30 points scored in a game... averaged 9.7 yards per carry and had TD runs of 46 and 44 yards against the Rebels... finished the season with a 21-carry, 210-yard effort at Kentucky... joined George Rogers (3) and Marcus Lattimore (2) as only Gamecocks with multiple 200-yard games in a career, and the only player to have multiple 200-yard games in a single season.

# HARRIS' CAREER STATISTICS

–Rushin	ig-						
Year	GP/GS	Rush	Yds	Avg	TD	Lg	
2019	6/0	21	179	<b>Avg</b> 8.5	4	<b>lg</b> 75T	
2020	10/10	185	1,138	6.2	15	88T	
2021			,				
Total	16/10	206	1,317	6.0	19	88T	_
-Receiv	ing–						
–Receiv Year	ing– GP/GS	Rec	Yds	Avg	TD	Lg	
		Rec 3	<b>Yds</b> 26	<b>Avg</b> 8.7	TD	<b>Lg</b> 11	
Year	GP/GS			<b>Avg</b> 8.7 7.6	<b>TD</b> 1	<b>Lg</b> 11 17	
<b>Year</b> 2019	<b>GP/GS</b> 6/0	3	26		<b>TD</b> 1		

### HARRIS' 2021 SEASON HIGHS

<u>MARKIS ZUZI SEASUN HIUHS</u>
Carries
Yards Rushing
Long Rush
Rushing Touchdowns
Receptions
Receiving Yards
Long Reception
Receiving Touchdowns

### HARRIS' CAREER HIGHS

Carries	25 • 2X, last at Ole Miss (11/24/20)
Yards Rushing	243 • at Ole Miss (11/24/20)
Long Rush	88T • at Vanderbilt (10/10/20)
Rushing Touchdowns	5 • at Ole Miss (11/24/20)
Receptions	4 • 3x, last vs. Georgia (11/28/20)
Receiving Yards	30 • vs. Georgia (11/28/20)
Long Reception	17 • at Kentucky (12/5/20)
Receiving Touchdowns	1 • at Florida (10/3/20)

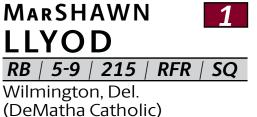
HARRIS' 2021 GAME-BY-GAME STATISTICS								
<u>Opp.</u>	GS Rus	h Yds	Avg	TD	Rec	Yds	Avg	TD
<u>vs. EIU (9/4)</u>								
<u>at ECU (9/11)</u>								
<u>at UGA (9/18)</u>								
vs. UK (9/25)								
vs. TROY (10/2)	)							
<u>at TENN (10/9)</u>								
vs. VAN (10/16)	)							
at A&M (10/23)								
			BYE WEE	EK (10/	′31)			
vs. FLA (11/6)								
<u>at MIZ (11/13)</u>								
vs. AUB (11/20)	)							
vs. CLEM (11/2	7)							





# THE RUNNING BACKS





### **QUICK HITS**

• Highly-regarded talent who begins his second year with the squad... missed all of the 2020 season with a torn ACL and was limited this spring... expected to compete with All-SEC running back Kevin Harris for carries... could give the Gamecocks one of the best one-two punches in the nation... impressed the coaches in his limited practice time with an explosive lower body, great lateral change in direction and outstanding vision.

### LLOYD'S CAREER STATISTICS

–Rushin	g-						
Year	GP/GS	Rush	Yds	Avg	TD	Lg	
2020*	-	-	-	-	-	-	
2021							
Total							
-Receiv	ing-						
Year	GP/GS	Rec	Yds	Avg	TD	Lg	
2020*	-	-	-	-	-	-	
2021							
Total							

### \* - Granted a redshirt season

<u>LLYOD'S 2021 S</u>	EASON HIGI	HS						
Carries								
Yards Rushing								
Long Rush								
Rushing Toucho	downs							
<b>Receptions</b>								
Receiving Yards								
Long Reception	1							
<u>LLYOD'S 2021 (</u>				TD		×1.		TD
Opp.	GS Rush	Yds	Avg	TD	кес	Yds	Avg	TD
<u>vs. EIU (9/4)</u>								
<u>at ECU (9/11)</u>								
<u>at UGA (9/18)</u>								
vs. UK (9/25)								
vs. TROY (10/2)	)							
at TENN (10/9)								
vs. VAN (10/16)	۱							
	/							
at A&M (10/23)	/							
at A&M (10/23)	1	B	YE WEE	K (10/	31)			
at A&M (10/23)	/	B	YE WEE	K (10/	31)			
	1	B	YE WEE	K (10/	(31)			

vs. CLEM (11/27)





### QUICK HITS

Played running back, receiver, defensive back and returned kicks and punts for the Trojans of Lee County High School in Leesburg, Ga... graduated in 2021... helped his team advance through the Georgia Class AAAAAA playoffs... considered the 67th player in the state of Georgia, the 42nd-best running back in the country and No. 756 overall, according to 247Sports Composite... Rivals ranked him as the 68th-best player in the Peach State and the No. 13 all-purpose back in the country.

### McDOWELL'S CAREER STATISTICS

	VLLL J CAN		<u>mes</u>			
–Rushin						
Year	GP/GS	Rush	Yds	Avg	TD	Lg
2021						
–Receiv	ing_					
Year	GP/GS	Rec	Yds	Avg	TD	Lg
2021						-0
	VELL'S 202	1 SEASON	HIGHS			
Carries						
Yards R						
Long Ru						
	<u>g Touchdov</u>	wns				
Reception	ng Yards					
	ception					
McDOV	VELL'S 202	1 GAME-B	Y-GAME STA	ATISTICS		
Орр.	G	S Rush	Yds Av	g TD I	Rec Yds	Avg TD
<u>vs. EIU (</u>	(9/4)					
at ECU (	9/11)					
at UGA (	(9/18)					
vs. UK (	9/25)					
vs. TRO	Y (10/2)					
at TENN	(10/9)					
vs. VAN	(10/16)					
at A&M						
	、 <i>··· == 1</i>		BYE W	/EEK (10/3:	1)	
vs. FLA	(11/6)					
at MIZ (						
vs. AUB	11/13)					
	11/13) ( <b>11/20)</b>					



# 2021 Most Improved Player of the Spring - Offense

# **QUICK HITS**

"Quan" is in his second season with the Gamecocks... versatile performer who has played both running back and linebacker during his collegiate career which began at Florida State... also used on special teams... high energy guy who plays with emotion... was impressive in the spring, earning Most Improved Player honors for the offense, as selected by the coaches... JUCO transfer who appeared in nine games in 2020... used on offense, defense and special teams... began the season of trunping back. at running back... made his debut against Tennessee in the season-opener, rushing a season-high seven times for 19 yards... also had one reception in that contest... did not play at Florida... had two carries for a season-best 29 yards at Vanderbilt, including a career-long 21-yard burst... added two carries versus Texas A&M and five rushes against Georgia... had two kickoff returns, one against Missouri and one against Georgia... credited with six tackles on the season, including two against Georgia.

# WHITE'S CAREER STATISTICS

-Rushing								
Year	GP/GS	Rush	Yds	Avg	T	D	Lį	g
2017*^	-	-	-	-		-		-
2018^	11/0	-	-	-		-		-
2020	8/0	16	59	3.7		-	23	1
2021								
Total	19/0	16	59	3.7		-	2:	1
–Receivi	ng–							
Year	GP/GS	Rec	Yds	Avg	T	D	Lį	g
2017*^	-	-	-	-		-		-
2018^	11/0	-	-	-		-		-
2020	8/0	1	-4	-4.0		-		-
2021								
Total	19/0	1	-4	-4.0		-		-
-Defens	ive-							
Year GP	/GS UT	AT TT	TFL	QBS IN	IT PBU	QBH	FF	FR
2017*^			-	-		-	-	-
2018^ 11	l/0 10	12 22	-	-		-	-	-
2020 8	/0 3	36	-	-		-	-	-
<u>2021</u>								
Total 19	9/0 13	15 28	0.0	0.0	0 0	0	0	0

\* - Granted a redshirt season

^ - at Florida State

## WHITE'S 2021 SEASON HIGHS

Yards Rushing Long Rush
Rushing Touchdowns
Receptions
Receiving Yards
Long Reception

### WHITE'S CAREER HIGHS

Carries	<u>7 • vs. Tennessee (9/26/20)</u>
Yards Rushing	29 • at Vanderbilt (10/10/20)
Long Rush	21 • at Vanderbilt (10/10/20)
Rushing Touchdowns	
Receptions	1 • vs. Tennessee (9/26/20)
Receiving Yards	-4 • vs. Tennessee (9/26/20)
Long Reception	-4 • vs. Tennessee (9/26/20)

WHITE'S 2021	GAME-BY-G	AME STA	TISTICS					
Орр.	GS Rush	Yds	Avg	TD	Rec	Yds	Avg	TD
<u>vs. EIU (9/4)</u>								
at ECU (9/11)								
<u>at UGA (9/18)</u>								
vs. UK (9/25)								
vs. TROY (10/2	)							
at TENN (10/9)								
vs. VAN (10/16	5)							
at A&M (10/23)								
		B	<u>YE WEE</u>	K (10/	′31)			
vs. FLA (11/6)								
<u>at MIZ (11/13)</u>								
vs. AUB (11/20								
vs. CLEM (11/2	7)							







### QUICK HITS

Wide receiver who is in his second year in Columbia... joined the team in the fall of 2020... extremely hard worker and excellent leader in the wide receiver room... began his career at Division II Wingate in North Carolina and also had a brief stint at Tarleton State in Texas... caught 52 passes for 1,048 yards and 10 TDs in two seasons at Wingate... has made four Division I starts... recognized as the South Carolina Spirit Award winner at the 2021 Garnet & Black Spring Game... Did not gain NCAA eligibility until the fifth game of the season om 2020... played in each of the final six games, starting the final four... caught 11 passes for 100 yards... made his first start at Ole Miss and hauled in three passes for a season-high 47 yards... also had three receptions against Missouri and Georgia.

# **BROOKS' CAREER STATISTICS**

–Receiv	ing–					
Year	GP/GS	Rec	Yds	Avg	TD	Lg
2020	6/4	11	100	9.1	-	27
2021						
Total						
–Rushin	ıg–					
–Rushin Year	ng- GP/GS	Rush	Yds	Avg	TD	Lg
		Rush	Yds -	Avg	TD -	Lg -
Year	GP/GS			•	TD -	-

### **BROOKS' 2021 SEASON HIGHS**

Receptions	
Yards Receiving	
Long Reception	
Receiving Touchdowns	

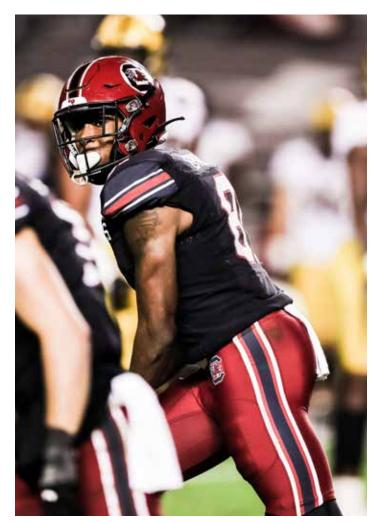
### **BROOKS' CAREER HIGHS**

Receptions	3 • 3x, last vs. Georgia (11/28/20)
Yards Receiving	47 • at Ole Miss (11/14/20)
Long Reception	27 • at Ole Miss (11/14/20)
Receiving Touchdowns	

### BROOKS' 2021 GAME-BY-GAME STATISTICS

Opp.		Rush		Avg	TD	Rec	Yds	Avg	TD
vs. EIU (9/4)									
<u>at ECU (9/11)</u>									
<u>at UGA (9/18)</u>									
<u>vs. UK (9/25)</u>									
vs. TROY (10/2)									
<u>at TENN (10/9)</u>									
vs. VAN (10/16)									
at A&M (10/23)									
			B	YE WEE	K (10/	31)			
<u>vs. FLA (11/6)</u>									
<u>at MIZ (11/13)</u>									
vs. AUB (11/20)									
vs. CLEM (11/2)	7)								









# 2021 Joe Morrison Co-Offensive Player of the Spring 2021 Jim Carlen Special Teams Player of the Spring 2021 Harold White GPA Award - Offense

**QUICK HITS** Versatile performer who is in his second year working full-time at the wide receiver position... previously spent time at quarterback... has also been used as the deep returner on kickoffs... playmaker who is talented with the ball in his hands... extremely smart and a hard worker... great leader in the receiver room... had a great spring in which he was named the Joe Morrison co-Offensive Player of the Spring, along with Nick Muse, was the Jim Carlen Special Teams Player of the Spring and garnered the Harold White GPA Award for the offense... played in all 10 games making three starts in 2020... caught seven passes for 55 yards and a touchdown... also rushed twice for 61 yards and a score... returned seven kicks for 165 yards, a 23.6-yard average... made his first career start at wide receiver in the season-opener versus Tennessee... took a reverse 47 yards to paydirt in the win at Vanderbilt... had one carry for 14 yards and caught his first pass against Auburr... led the team with a career-high four catches for 43 yards on two kick returns, including a career-long 52-yarder, against the Wildcats.

Lg 1 25
25
Long 11 41 47T
47T
Long
Long
13 30T
30T
Long 52

### \* - Granted a redshirt season

### JOYNER'S 2021 SEASON HIGHS

Receptions
Yards Receiving
Long Reception
Receiving Touchdowns
Carries
Yards Rushing
Long Rush
Kickoff Returns
Kickoff Return Yards
Long Kickoff Return
-
IOYNER'S CAREER HIGHS

JOINER J CARLER HIGHJ	
Pass Completions	6 • 2x, last at Georgia (10/12/19)
Pass Attempts	12 • at Georgia (10/12/19)
Passing Yards	89 • at Missouri (9/21/19)
Long Pass	25 • at Texas A&M (11/16/19)
Carries	6 • 2x, last vs. Vanderbilt (11/2/19)
Yards Rushing	53 • vs. Char. So. (9/7/19)
Long Rush	47T • at Vanderbilt (10/10/20)
Rushing Touchdowns	1 •2x, last at Vanderbilt (10/10/20)
Receptions	4 • at Kentucky (12/5/20)
Yards Receiving	43 • at Kentucký (12/5/20)
Long Reception	30T • at Kentucký (12/5/20)
Receiving Touchdowns	1 • at Kentucký (12/5/20)

JOYNER'S 2021	GAME-BY-G		TATISTIC	s		
Орр.	GS Rush	Yds	Avg	TD	Rec	Yds
vs. EIU (9/4)						
at ECU (9/11)						
at UGA (9/18)						
vs. UK (9/25)						

vs. TROY (10/2)	
<u>at TENN (10/9)</u>	
<u>vs. VAN (10/16)</u>	
at A&M (10/23)	
	BYE WEEK (10/31)
<u>vs. FLA (11/6)</u>	
at MIZ (11/13)	
vs. AUB (11/20)	

Avg TD





# THE WIDE RECEIVERS





### QUICK HITS

Transfer wide receiver from Georgia Tech who joined the team in January... blessed with excellent speed... expected to make an immediate impact as a deep threat... also a candidate to handle punt returns... appeared in 19 games for the Yellow Jackets over two seasons, catching 32 passes for 579 yards and eight touchdowns... averaged 18.1 yards per reception... also rushed for one touchdown and threw for another... started each of the first seven games for Georgia Tech in 2020 before sitting out the final three games with an injury... caught 11 passes for 183 yards, 16.6 yards per catch, with one touchdown... also had two carries with a touchdown and one punt returm... best game came against Boston College when he matched his career-high with four receptions for a career-best 75 yards and a touchdown... also had a two-yard TD run in that contest... had a 40-yard reception at Syracuse... completed a nine-yard pass for a touchdown against Louisville.

### BROWN'S CAREER STATISTICS

-Receivi	ing–					
Year	GP/GS	Rec	Yds	Avg	TD	Long
2019*	12/10	21	396	18.9	7	59
2020*	7/7	11	183	16.6	1	40
2021						
Total	19/17	32	579	18.1	8	59

### \* - at Georgia Tech

### BROWN'S 2020 SEASON HIGHS

Receptions
Yards Receiving
Long Reception
Receiving Touchdowns
Kickoff Return Yards
Long Kickoff Return

### BROWN'S CAREER HIGHS

Soston College (10/24/20)
Boston College (10/24/20)
59 • at Virginia (11/9/19)
• vs. N.C. State (11/21/19)
Soston College (10/24/20)
1 • vs. Louisville (10/9/20)

### BROWN'S 2021 GAME-BY-GAME STATISTICS

Орр.	GS	Rush	Yds	Avg	TD	Rec	Yds	Avg	<u>TD</u>
vs. EIU (9/4)									
at ECU (9/11)									
<u>at UGA (9/18)</u>									
vs. UK (9/25)									
vs. TROY (10/2)									
at TENN (10/9)									
vs. VAN (10/16)	)								
at A&M (10/23)									
			B	YE WEE	K (10/	′31)			
vs. FLA (11/6)									
<u>at MIZ (11/13)</u>									
vs. AUB (11/20)									
	->								

vs. CLEM (11/27)





# <u>QUICK HITS</u>

Athletic wide receiver who looks to take the next step after spending the last two seasons honing his skills at the position... should be a factor in the wide receiver corps in 2021... could also be a candidate for kick return duties... showed flashes, but needs to gain consistency in his performance... was not healthy in the spring... has appeared in 17 games with nine career starts... has 16 career receptions for 193 yards (12.1 per catch) with one touchdown... Appeared in six games in 2020, all starts... started the first six contests before injuries sidelined him for the final four games... caught seven passes for 113 yards, an average of 16.1 per catch... best game came in the season opener against Tennessee when he grabbed four passes for a career-high 61 yards, including a career-long 42-yard reception... had a pair of catches for 30 yards at Vanderbilt... named to the SEC Fall Academic Honor Roll.l

### LEGETTE'S CAREER STATISTICS

-Receiv	ing–						
Year	GP/GS	Rec	Yds	Avg	TD	Long	
2019	11/3	9	80	8.9	1	20T	
2020	6/6	7	113	16.1	-	42	
2021							
Total	17/9	16	193	12.1	1	42	
–Kicoff	Returns-						
Year	GP/GS	No.	Yds	Avg	TD	Long	
2019	11/3	4	113	28.3	-	50	
2020	6/6	-	-	-	-	-	
2021							

### LEGETTE'S 2021 SEASON HIGHS

Receptions
Yards Receiving
Long Reception
Receiving Touchdowns
Kickoff Return Yards
Long Kickoff Return

### LEGETTE'S CAREER HIGHS

Receptions	5 • vs. App State (11/9/19)
Yards Receiving	61 • vs. Tennessee (9/26/20)
Long Reception	42 • vs. Tennessee (9/26/20)
Receiving Touchdowns	1 • vs. Vanderbilt (11/2/19)
Kickoff Return Yards	74 • at Texas A&M (11/16/19)
Long Kickoff Return	50 • at Texas A&M (11/16/19)

### LEGETTE'S 2021 GAME-BY-GAME STATISTICS

<u>Орр.</u>	GS	Rush	Yds	Avg	TD	Rec	Yds	Avg	TD
<u>vs. EIU (9/4)</u>									
<u>at ECU (9/11)</u>									
<u>at UGA (9/18)</u>									
<u>vs. UK (9/25)</u>									
vs. TROY (10/2)	)								
<u>at TENN (10/9)</u>									
<u>vs. VAN (10/16</u>	)								
<u>at A&amp;M (10/23)</u>									
			B	YE WEE	K (10/	′31)			
<u>vs. FLA (11/6)</u>									
<u>at MIZ (11/13)</u>									
vs. AUB (11/20)	)								
vs. CLEM (11/2	7)								



### QUICK HITS

Transfer from St. Francis, an FCS school in Pennsylvania, where he was coached by Chris Villarrial... enrolled at Carolina in mid-March and went through spring drills, missing the shortened spring season due to COVID at St. Francis... hybrid-type player who worked at both wide receiver and tight end and can be used in multiple situations... a big target, expected to make an immediate contribution to the receiving corps... hauled in 44 passes for 831 yards for the Red Flash.

### JENKINS' CAREER STATISTICS

-Receivin	1g–					
Year	GP	Rec	Yds	Avg	TD	Long
2017*	-	-	-	-	-	-
2018^	9	5	52	10.4	1	30
2019^	12	39	779	20.4	13	79T
2020	-	-	-	-	-	-
2021						
Total	21	44	831	18.9	14	79T

\* - Granted a redshirt

^ - at FCS St. Francis (Pa.)

## JENKINS' 2021 SEASON HIGHS

Receptions	
Yards Receiving	
Long Reception	
Receiving Touchdowns	

### JENKINS' CAREER HIGHS

Receptions	^9 • vs. Wagner (11/23/19)
Yards Receiving	^128 • vs. Wagner (11/23/19)
Long Reception	^79T • at Long Island (10/16/19)
Receiving Touchdowns	^3 • vs. Wagner (11/23/19)

^ - at FCS St. Francis (Pa.)

JENKINS' 2021				ATISTIC	S				
Орр.	GS	Rush	Yds	Avg	TD	Rec	Yds	Avg	TD
<u>vs. EIU (9/4)</u>									
<u>at ECU (9/11)</u>									
<u>at UGA (9/18)</u>									
<u>vs. UK (9/25)</u>									
vs. TROY (10/2	)								
<u>at TENN (10/9)</u>									
<u>vs. VAN (10/16</u>	)								
at A&M (10/23)									
			B	<u>YE WEE</u>	<u>K (10/</u>	<u>′31)</u>			
vs. FLA (11/6)									
<u>at MIZ (11/13)</u>									
vs. AUB (11/20	)								
vs. CLEM (11/2	7)								





### QUICK HITS

Fifth-year wide receiver who hopes to be back to full speed after dealing with a knee injury and COVID concerns... provides a big target when he's fully healthy... has appeared in 24 games including 11 starts... owns 42 career receptions for 420 yards and four touchdowns, with 30 of the catches coming in 2017 as a true freshman... opted out of the 2020 season due to COVID concerns.

# **BROWN'S CAREER STATISTICS**

-Receivi	ng–					
Year	GP/GS	Rec	Yds	Avg	TD	Long
2017	13/10	30	326	10.9	3	28T
2018*	2/-	3	25	8.3	-	11
2019	9/1	9	69	7.7	1	17
2020^	-	-	-	-	-	-
2021						
Total	24/11	42	420	10.0	4	28T

\* - granted medical redshirt

^ - opted out due to COVID

### SMITH'S 2021 SEASON HIGHS

Receptions
Yards Receiving
Long Reception
Receiving Touchdowns
Kickoff Return Yards
Long Kickoff Return

### SMITH'S CAREER HIGHS

Receptions	5 • vs. Florida (11/11/17)
Yards Receiving	60 • vs. Florida (11/11/17)
Long Reception	28T • vs. La. Tech (9/23/17)
Receiving Touchdowns	1 • 4x, last vs. Florida (10/19/19)

### SMITH'S 2021 GAME-BY-GAME STATISTICS

Орр.	GS	Rush	Yds	Avg	TD	Rec	Yds	Avg	TD
vs. EIU (9/4)									
<u>at ECU (9/11)</u>									
<u>at UGA (9/18)</u>									
vs. UK (9/25)									
vs. TROY (10/2)									
at TENN (10/9)									
vs. VAN (10/16)	)								
at A&M (10/23)									
			B	YE WEE	K (10/	′31)			
vs. FLA (11/6)									
<u>at MIZ (11/13)</u>									
vs. AUB (11/20)									
vs. CLEM (11/2)	7)								

# THE WIDE RECEIVERS



# • 2019 Most Improved Player in the Spring - Offense • 2019, 2020 SEC Academic Honor Roll

### **QUICK HITS**

Fourth-year wide receiver who is the most experienced player of the unit... has appeared in 32 games over the past three seasons making eight starts... owns 47 career receptions for 377 yards with a pair of touchdowns.... qppeared in all 10 games making four starts... earned starts against Florida and in each of the final three games of the season against Missouri, Georgia and Kentucky... had two receptions each against Texas A&M and Missouri... scored his lone touchdown of the season at LSU... named to the SEC Fall Academic Honor Roll.

# VANN'S CAREER STATISTICS

-Receiv	ing-						
Year	GP/GS	Rec	Yds	Avg	TD	Long	
2018	13/1	18	118	6.6	1	16	
2019	9/3	19	171	9.0	0	19	
2020	10/4	10	88	8.8	1	16	
2021							
Total	32/8	47	377	8.0	2	19	
–Rushir	ıg–						
Year	GP/GS	Rush	Yds	Avg	TD	Long	
2018	13/1	1	5	5.0	0	5	
2019	9/3	1	5	5.0	0	5	
2020	10/4	-	-	-	-	-	
<u>2021</u>							
Total	32/8	2	10	5.0	0	5	
–Punt R	eturns-						
Year	GP/GS	No.	Yds	Avg	TD	Long	
2018	13/1	-	-	-	-	-	
2019	9/3	2	24	12.0	0	22	
2020	10/4	-	-	-	-	-	
2021							
Total	32/8	2	24	12.0	0	22	
<u>VANN'S</u>	2021 SEAS	ON HIGHS	5				
Recepti							
Yards R	eceiving						
	eception						

Long Reception
Receiving Touchdowns
Carries
Yards Rushing
Long Rush
Punt Returns
Punt Return Yards
Long Punt Return

### VANN'S CAREER HIGHS

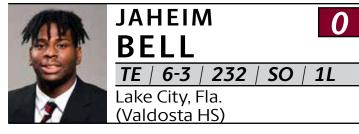
Receptions	4 • twice, last vs. Alabama (9/14/19)
Yards Receiving	33 • vs. Florida (9/19/19)
Long Reception	19 • twice, last at Tennessee (10/26/19)
Receiving Touchdowns	1 • 2x, last at LSU (10/24/20)
Carries	1 • 2x, last vs. Vanderbilt (11/2/19)
Yards Rushing	5 • 2x, last vs. Vanderbilt (11/2/19)
Long Rush	5 • 2x, last vs. Vanderbilt (11/2/19)
Punt Returns	2 • vs. Char. So. (9/7/19)
Punt Return Yards	24 • vs. Char. So. (9/7/19)
Long Punt Return	22 • vs. Char. So. (9/7/19)

VANN'S 2021 C	GAME-BY-GAN	<b>NE STA</b>	TISTICS					
<u>Орр.</u>	GS Rush	Yds	Avg	TD	Rec	Yds	Avg	TD
<u>vs. EIU (9/4)</u>								
<u>at ECU (9/11)</u>								
<u>at UGA (9/18)</u>								
vs. UK (9/25)								
vs. TROY (10/2	)							
<u>at TENN (10/9)</u>								
vs. VAN (10/16	)							
at A&M (10/23)								
		B	YE WEE	K (10/	′31)			
<u>vs. FLA (11/6)</u>								
<u>at MIZ (11/13)</u>								
vs. AUB (11/20	)							
vs. CLEM (11/2	7)							





# THE TIGHT ENDS



# • 2020-21 SEC First-Year Academic Honor Roll

## QUICK HITS

Second-year tight end... got his first taste of SEC football in the second half of the 2020 season as a true freshman... considered an outstanding athlete who could be used in multiple ways... able to block on the perimeter and run pass routes... can also carry the ball, as he showed in the spring game when he rushed seven times for 42 yards and a touchdown... has excellent strength.... limited at the beginning of the 2020 season after undergoing surgery to repair a torn meniscus in his left knee... made his collegiate debut in game six against Texas A&M... appeared in each of the final five games of the season... caught one pass, a 29-yard reception, at Ole Miss... named to the SEC First-Year Academic Honor Roll.

### **BELL'S CAREER STATISTICS**

_

### BELL'S 2021 SEASON HIGHS

Receptions	
Yards Receiving	
Long Reception	
Receiving Touchdowns	

### **BELL'S CAREER HIGHS**

Receptions	1 • at Ole Miss (11/14/20)
Yards Receiving	29 • at Ole Miss (11/14/20)
Long Reception	29 • at Ole Miss (11/14/20)
Receiving Touchdowns	

### BELL'S 2021 GAME-BY-GAME STATISTICS

Орр.	GS	Rush	Yds	Avg	TD	Rec	Yds	Avg	TD
<u>vs. EIU (9/4)</u>									
<u>at ECU (9/11)</u>									
<u>at UGA (9/18)</u>									
<u>vs. UK (9/25)</u>									
vs. TROY (10/2)									
<u>at TENN (10/9)</u>									
vs. VAN (10/16)	)								
at A&M (10/23)									
			B	YE WEE	K (10/	31)			
<u>vs. FLA (11/6)</u>									
<u>at MIZ (11/13)</u>									
vs. AUB (11/20)									
vs. CLEM (11/27	7)								



### • 2019, 2020 SEC Academic Honor Roll

### QUICK HITS

Tight end prospect who is in his third season with the Gamecocks... had a fantastic spring... understands the offense on a high level... all-round tight end who brings something to both the running game and the passing game... has appeared in six contests over his first two seasons with no statistics.

### KENION'S CAREER STATISTICS

Year	GP/GS	Rec	Yds	Avg	TD	Long
2019*	3/0	-	-	-	-	-
2020	3/0	-	-	-	-	-
2021						
Total	6/0	0	0	0.0	0	0

\* - Granted a redshirt season

### KENION'S 2021 SEASON HIGHS

Receptions
Yards Receiving
Long Reception
Receiving Touchdowns

### KENION'S CAREER HIGHS

Receptions	
Yards Receiving	
Long Reception	
Receiving Touchdowns	

### KENION'S 2021 GAME-BY-GAME STATISTICS

Орр.	GS	Rush	Yds	Avg	TD	Rec	Yds	Avg	TD
<u>vs. EIU (9/4)</u>									
<u>at ECU (9/11)</u>									
<u>at UGA (9/18)</u>									
<u>vs. UK (9/25)</u>									
vs. TROY (10/2)									
<u>at TENN (10/9)</u>									
<u>vs. VAN (10/16)</u>	)								
<u>at A&amp;M (10/23)</u>									
			B	YE WEE	K (10/	31)			
vs. FLA (11/6)									
<u>at MIZ (11/13)</u>									
<u>vs. AUB (11/20)</u>									
vs. CLEM (11/2)	7)								

## THE TIGHT ENDS



## 2020 SEC Academic Honor Roll

## QUICK HITS

Third-year player who transitioned from a wide receiver position to tight end in the spring of 2020... has more of an "H-Back" body type... brings a speed factor on the perimeter... gaining confidence in his blocking... showed flashes and could be primed for a breakout season... appeared in five games in 2020 after making the transition from wide receiver to tight end... had three catches for 110 yards, a gaudy 36.7-yard average... made his debut in the season opener against Tennessee... caught his first pass, a nine-yard reception, at Florida... tallied two catches for 101 yards at LSU, including a career-long 57-yard reception... injured his foot on that play and was sidelined for the remainder of the season... named to the SEC Fall Academic Honor Roll.

## MULLINS' CAREER STATISTICS

Year	GP/GS	Rec	Yds	Avg	TD	Long
2019*	-	-	-	-	-	-
2020	5/0	3	110	36.7	-	57
2021						
Total	5/0	3	110	36.7	0	57

## \* - Granted a redshirt season

## MULLINS' 2021 SEASON HIGHS

Receptions	_
Yards Receiving	_
Long Reception	_
Receiving Touchdowns	_


## **MULLINS' CAREER HIGHS**

Receptions	2 • at LSU (10/24/20)
Yards Receiving	101 • at LSU (10/24/20)
Long Reception	57 • at LSU (10/24/20)
Receiving Touchdowns	

## MULLINS' 2021 GAME-BY-GAME STATISTICS

Орр.	GS	Rush	Yds	Avg	TD	Rec	Yds	Avg	TD
vs. EIU (9/4)				_					
<u>at ECU (9/11)</u>									
<u>at UGA (9/18)</u>									
<u>vs. UK (9/25)</u>									
vs. TROY (10/2)									
at TENN (10/9)									
vs. VAN (10/16)									
at A&M (10/23)									
			B	YE WEE	K (10/	31)			
<u>vs. FLA (11/6)</u>									
<u>at MIZ (11/13)</u>									
vs. AUB (11/20)									
vs. CLEM (11/27	7)								





2021 Joe Morrison Co-Offensive Player of the Spring

• 2019, 2020 SEC Academic Honor Roll

## **QUICK**HITS

Tight end who is taking advantage of the NCAA rule allowing him to return for a fifth season despite never taking a redshirt year... joined the Gamecocks at the start of fall camp in 2019 following a transfer from William & Mary... is the Gamecocks' top returning receiver and expected to play a significant role in the offense again in 2021... a willing blocker who has shown agility after the catch... sets the tone in the tight end room... coming off an outstanding spring in which he shared Joe Morrison Offensive Player of the Spring honors with Dakereon Joyner... has 47 receptions for 583 yards in two seasons at Carolina and 81 catches for 1,091 yards spanning a four-year career... named to Athlon magazine's 2021 preseason All-SEC third team and Phil Steele's preseason All-SEC second team.

## **MUSE'S CAREER STATISTICS**

Year	GP/GS	Rec	Yds	Avg	TD	Long
2017*	6/1	4	55	13.8	1	30
2018*	7/3	30	453	15.1	1	71
2019	8/1	17	158	9.3	-	21
2020	10/10	30	425	14.2	1	35
2021						
Total	31/15	81	1,091	13.5	3	71

\* - at William & Mary

## MUSE'S 2021 SEASON HIGHS

Receptions
Yards Receiving
Long Reception
Receiving Touchdowns
Receiving Touchdowns

## **MUSE'S CAREER HIGHS**

Receptions	8 • 2x, last vs. Georgia (11/28/20)
	*vs. Maine (10/20/18)
Yards Receiving	131 • vs. Georgia (11/28/20)
Long Reception	*71 • at Virginia Tech (9/8/18)
Receiving Touchdowns	1 • 3x, last vs. Georgia (11/28/20)

## \* - at William & Mary

MUSE'S 2021 G Opp.		-BY-GAI Rush	ME STA Yds	TISTICS Avg	TD	Rec	Yds	Avg	TD
vs. EIU (9/4)				-					
<u>at ECU (9/11)</u>									
<u>at UGA (9/18)</u>									
vs. UK (9/25)									
vs. TROY (10/2)	)								
<u>at TENN (10/9)</u>									
vs. VAN (10/16)	)								
at A&M (10/23)									
			B	YE WEE	K (10/	′31)			
<u>vs. FLA (11/6)</u>									
<u>at MIZ (11/13)</u>									
vs. AUB (11/20)	)								
vs. CLEM (11/2	7)								

## THE OFFENSIVE LINE



 2019 Co-Most Improved Player in the Spring - Offense
 2017, 2018, 2019, 2020 SEC Academic Honor Roll 2017 Offensive Scout Team Award

## QUICK HITS

Redshirt senior who is the returning starter at center and the leader of the offensive line... intelligent player who makes the offensive line calls... had played primarily at guard prior making the switch to center for the 2020 season... appeared in 31 games over the past three seasons, making 11 starts... has been on the SEC academic honor roll every year... started all 10 games in 2020... part of the offensive line that helped Kevin Harris become the first Gamecock to rush for 1,000 yards in a season since 2013... nominated for the Rimington Award.

DOUGLAS' CAREER STATISTICS GP/GS: 2018: 12/0 | 2019: 9/1 | 2020: 10/10 | 2021: / Total: 31/11



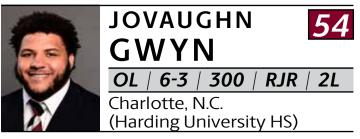
## 2019, 2020 SEC Academic Honor Roll

## QUICK HITS

The returning starter at the left tackle position... has the ability to play either the left or right tackle... sat out spring ball after undergoing surgery for turf toe on his left foot... has appeared in 11 games, making eight starts... has made four career starts at left tackle and four at right tackle... appeared in eight games making six starts om 2020... started each of the first two games (Tennessee and Florida) at right tackle... came off the bench to play in two of the next four contests... moved to left tackle and started the final four games (Ole Miss, Missouri, Georgia and Kentucky) at that position... helped pave the way for Kevin Harris to become Carolina's first 1,000-yard rusher since 2013.

RSO

<u>MOORE'S CAREER STATISTICS</u> GP/GS: \*2019: 3/2 | 2020: 7/5 | 2021: /



## 2021 Gamecock Toughness Award - Offense 2018, 2019, 2020 SEC Academic Honor Roll

## QUICK HITS

Redshirt junior offensive lineman who is a two-year starter at right guard... candidate for all-SEC honors... has all the physical traits... considered one of the strongest players on the squad... is explosive and can run... powerful and tough... leader by example... earned the Gamecock Toughness Award in the spring... has played in 23 games in his career, including 21-consecutive starts entering the 2021 season... named to the preseason All-SEC fourth-team unit by Phil Steele ... started all 10 games at right guard in 2020... part of the offensive line that helped Kevin Harris become the first Gamecock to rush for 1,000 yards in a season since 2013...

## GWYN's CAREER STATISTICS

**<u>GP/GS: \*2018: 1/0 | 2019: 12/11 | 2020: 9/9 | 2021</u>: /</u> <b>Total:** 22/20

\* - Granted a redshirt season



## **QUICK HITS**

Third-year offensive lineman who moved inside in the spring where he worked exclusively at left guard and is expected to start... made steady improvements... will be a multi-positional player, who can play either guard or tackle... has appeared in 15 games over his first two campaigns including four starts at right tackle as a true freshman... played in all 10 games in 2020, primarily on special teams, as a backup offensive lineman.

## NICHOLS' CAREER STATISTICS

**GP/GS: 2019:** 5/4 | **2020:** 8/0 | **2021**: /

Total: 13/4

Total: 10/7

## THE OFFENSIVE LINE



## 2020 SEC Academic Honor Roll

## **QUICK HITS**

Fourth-year player who is expected to be the starter at left tackle in 2021... has upside and continues to develop... former junior college player who has one year of experience at the Division I level... enrolled early in January and appeared in six games making three starts in 2020... all of his action came at left tackle... made his debut in the season opener against Tennessee... earned his first start in the win over Auburn... also made starts against LSU and Texas A&M... saw action in a reserve role against Vanderbilt and Georgia.

## TURNETINE'S CAREER STATISTICS

**GP/GS: 2020:** 6/3 | **2021**: /

Total: 6/3





• 2021 Dodie Academic MVP

- 2021 President's Outstanding Student-Athlete Award
- 2020 Wuerffel Trophy Nominee
- 2018 First Team Freshman All-American (247Sports)
- 2018 SEC All-Freshman Team (Coaches)
- 2018, 2019, 2020 SEC Academic Honor Roll

## **QUICK HITS**

Fourth-year offensive lineman who is a three-year starter at right tackle... a leader on the offensive line and an all-star candidate... named to Athlon's preseason fourth-team All-SEC unit... recognized as the President's Outstanding Student-Athlete at the 2021 spring game... honored as the Dodie Academic MVP at the 2021 all-sports gala... has appeared in 26 games and has made 24 starts over the past three seasons... was an SEC All-Freshman and Freshman All-American in 2018... started all 10 games in 2020... part of the offensive line that helped Kevin Harris become the first Gamecock to rush for 1,000 yards in a season since 2013... started the first three games at left tackle before being switched back to the right tackle spot for the final seven games... younger brother of former Gamecock and current Minnesota Viking, D.J. Wonnum

## D. WONNUM'S CAREER STATISTICS

**GP/GS:** 2018: 9/7 | 2019: 7/7 | 2020: 9/9 | 2021: /

Total: 25/23



## • 2020 SEC Academic Honor Roll

## **QUICK HITS**

Highly-touted local product who got his first taste of SEC football last fall... has all the tools to be a difference maker... explosive athlete, extremely smart and versatile player who can do a lot of things on the football field... checks all the boxes - strength, speed and size - and is very coachable... expected to make significant strides in his second year with the program... coached in high school by current Gamecocks' tight ends coach Erik Kimrey and was also high school teammates with fellow Gamecock defensive lineman Alex Huntley... played in eight games at the BUCK position and on special teams as a true freshman... recorded 19 tackles including 2.5 tackles for loss... credited with a tackle for loss in the opener against Tennessee and also in week two at Florida... logged a season-high five tackles in the win at Vanderbilt... also had a fumble recovery in that contest with the Commodores... matched his careerhigh with five stops at LSU, including a half tackle for loss... missed the final two contests due to a hand injury

<u>BURC</u>	'H'S CAR	REER S	STATIS	STICS							
Year	GP/GS	UT	AT	TT	TFL	QBS	INT	PBU	QBH	FF	FR
2020	8/0	9	10	19	2.5-7	-	-	-	-	-	1
<u>2021</u>											
Total											

## BURCH'S 2021 SEASON HIGHS

Tackles	
Tackles for Loss	
Sacks	
QB Hurries	
Fumble Recoveries	
<b>BURCH'S CAREER HIGHS</b>	

Tackles	5 • 2x, last at LSU (10/24)
Tackles for Loss	1.0 • 2x, last at Florida (10/3)
Sacks	
QB Hurries	
Fumble Recoveries	1 • at Vanderbilt (10/10)

## BURCH'S 2021 GAME-BY-GAME STATISTICS

Орр.	GS	UT	AT	TT	TFL	QBS	Misc.
vs. EIU (9/4)							
at ECU (9/11)							
<u>at UGA (9/18)</u>							
<u>vs. UK (9/25)</u>							
vs. TROY (10/2)	)						
<u>at TENN (10/9)</u>							
vs. VAN (10/16	)						
at A&M (10/23)							
			B	YE WEE	EK (10/31	.)	
vs. FLA (11/6)							
at MIZ (11/13)							
vs. AUB (11/20)	)						
vs. CLEM (11/2	7)						





## QUICK HITS

Defensive lineman who begins his fourth season in Columbia and sixth overall... took advantage of the extra year of eligibility granted by the NCAA to become a "Super Senior"... team leader on and off the field... has played in 22 games in his Gamecock career over the past three seasons including nine starts... owns 40 career tackles including 4.5 tackles for loss... played in all 10 games in 2020, making eight starts along the defensive line... started at defensive tackle in seven contests and at defensive end against Georgia... did not start against either LSU or Kentucky... credited with 27 tackles including 3.0 tackles for loss... 10 of his 27 tackles came at Ole Miss... previous high in a game was three tackles.

## ELLIS' CAREER STATISTICS

Year GP/GS	UT	AT	TT	TFL	QBS	INT	PBU	QBH	FF	FR
2018* 4/0	2	4	6	1.5-4	1.0-3	-	-	-	-	-
2019 8/1	6	1	7	-	-	-	1	-	-	-
2020 10/8	11	16	27	3.0-8	0.5-1	-	-	2	-	-
2021										
Total 22/9	19	21	40	4.5-12	1.5-4	0	1	2	0	0

\* - Granted a redshirt season

## FLUS' 2021 SEASON HIGHS

Tackles	
Tackles for Loss	
Sacks	
QB Hurries	

## ELLIS' CAREER HIGHS

Tackles	10 • at Ole Miss (11/14/20)
Tackles for Loss	1.0 • 3x, last at Ole Miss (11/14/20)
Sacks	1.0 • vs. Virginia (12/29/18)
QB Hurries	1 • 2x, last vs. Georgia (11/28/20)

## ELLIS' 2021 GAME-BY-GAME STATISTICS

Орр.	GS	UT	AT	TT	TFL	QBS	Misc.
<u>vs. EIU (9/4)</u>							
at ECU (9/11)							
<u>at UGA (9/18)</u>							
vs. UK (9/25)							
vs. TROY (10/2	)						
<u>at TENN (10/9)</u>							
vs. VAN (10/16	j)						
at A&M (10/23)							
			B	E WEE	K (10/31	)	
vs. FLA (11/6)							
<u>at MIZ (11/13)</u>							
vs. AUB (11/20	)						
vs. CLEM (11/2	7)						



- 2021 Rex Enright Defensive Player of the Spring
- 2020 First-Team All-SEC (Coaches & Phil Steele)
- 2020 Second-Team All-SEC (Associated Press)

## **QUICK HITS**

A returning all-conference performer, "JJ" had a breakout season in 2020... has shown a knack for getting to the quarterback... naturally instinctive and athletic with an excellent skill set... veteran in the room, is learning how to be a leader and bring the younger guys along with him... was a standout in the spring, earning the Rex Enright Defensive Player of the Spring honors, as selected by the coaches... has appeared in 32 games, making nine starts... owns 17.0 career tackles for loss and 10.5 sacks... named to Athlon magazine's and Phil Steele's 2021 preseason All-SEC first team... played and started eight games at the BUCK position in 2020... led the team with 6.0 sacks and with three forced fumbles... ranked second in the SEC in both sacks (0.75) and fumbles forced (0.38) per game... tied for 30th in the country in sacks per game and tied for 13th in fumbles forced per game... accounted for nearly half of the team's 14 sacks and 60 percent of the fumbles forced... logged 30 tackles overall, including a team-high 7.0 tackles for loss... also had a pair of quarterback hurries... got off to a fast start with, 2.5 tackles for loss, a pair of sacks and a forced fumble while recording a career-high nine tackles in the season opener against Tennessee..

## ENAGBARE'S CAREER STATISTICS

E10/100		C/ 11/12	-11.011		1100							
Year G	iP/GS	UT	AT	ΤT	TFL	QBS	INT	PBU	QBH	FF	FR	
2018	12/0	12	8	20	3.0-11	1.0-7	-	2	3	-	-	
2019 1	12/1	16	11	27	7.0-32	3.5-18	-	-	3	-	-	
2020	8/8	16	14	30	7.0-42	6.0-40	-	-	2	3	-	
2021												
Total 3	32/9	44	33	77	17.0-85	10.5-65	0	2	8	3	0	

## ENAGBARE'S 2021 SEASON HIGHS

Tackles
Tackles for Loss
Sacks
QB Hurries
Forced Fumbles
Pass Breakups

## ENAGBARE'S CAREER HIGHS

Tackles	9 • vs. Tennessee (9/26/20)
Tackles for Loss	2.5 • vs. Tennessee (9/26/20)
Sacks	2.0 • vs. Tennessee (9/26/20)
QB Hurries	3 • vs. Akron (12/1/18)
Forced Fumbles	1 • 3x, last at Ole Miss (11/14/20)
Pass Breakups	2 • vs. Chattanooga (11/17/18)
Blocked PATs	1 • vs. Chattanooga (11/17/18)

OBS

Misc

ENAGBARE'S 2	<u>021 G</u> A	AME-B	RY-GA	<u>ME STA</u>	TISTICS
Opp.	GS	UT	AT	TT	TFI

<u>opp</u> .	05	01				QDJ	IVIISC.
vs. EIU (9/4)							
at ECU (9/11)							
<u>at UGA (9/18)</u>							
<u>vs. UK (9/25)</u>							
vs. TROY (10/2)							
<u>at TENN (10/9)</u>							
<u>vs. VAN (10/16)</u>							
at A&M (10/23)							
			B	E WEE	K (10/31	)	
vs. FLA (11/6)							
<u>at MIZ (11/13)</u>							
vs. AUB (11/20)							
vs. CLEM (11/2)	7)						





## QUICK HITS

Second-year player who is looking to build off a very solid rookie season... expected to be even more of a factor with a year in the weight room... has the size, quickness, athleticism, and bring a lot of versatility to the table... transitioned to the interior of the line in the spring and held up well... has added quality weight... earned the Gamecock Toughness Award for the defense in the spring as selected by the coaches... Saw action in all 10 games, making three starts at defensive end in his first season with the Garnet & Black... made his collegiate debut in the season-opener against Tennessee and credited with a pass break up... credited with his first tackle and a forced fumble at Florida... made his first career start in the win over Auburn... responded with a pass break up and a quarterback hurry in that contest... notched his first tackle for loss in a start at LSU... logged a season high with four tackles against Texas A&M... started at Kentucky and matched his high with four tackles... played basketball and baseball for the Conway Tigers in high school and; was a first team all-state selection after averaging 20.0 points per game... older brother Junior played college ball at Michigan and three seasons in the NFL for the Kansas City Chiefs.

### HEMINGWAY'S CAREER STATISTICS

	50		51/11	JIICJ							
Year GP/GS	UT	AT	TT	TFL	QBS	INT	PBU	QBH	FF	FR	
2020 10/3	11	5	16	1.0-2	-	-	2	1	1	-	
2021											_
Total											

#### HEMINGWAY'S 2021 SEASON HIGHS

Tackles
Tackles for Loss
Sacks
QB Hurries
Forced Fumbles
Pass Breakups

## HEMINGWAY'S CAREER HIGHS

Tackles	4 • 2x, last at Kentucky (12/5/20)
Tackles for Loss	1.0 • at LSU (10/24/20)
Sacks	
QB Hurries	1 • vs. Auburn (10/17/20)
Forced Fumbles	1 • at Florida (10/3/20)
Pass Breakups	1 • 2x, last vs. Auburn (10/17/20)

## HEMINGWAY'S 2021 GAME-BY-GAME STATISTICS

Орр.	GS	UT	AT	TT	TFL	QBS	Misc.
vs. EIU (9/4)							
at ECU (9/11)							
<u>at UGA (9/18)</u>							
<u>vs. UK (9/25)</u>							
vs. TROY (10/2)	)						
at TENN (10/9)							
vs. VAN (10/16)	)						
at A&M (10/23)							
			B	YE WEE	EK (10/31	L)	
vs. FLA (11/6)							
at MIZ (11/13)							
vs. AUB (11/20)	)						
vs. CLEM (11/2)	7)						





- 2021 Most Improved Player of the Spring Defense
- 2021 Harold White GPA Award Defense
- 2019 Freshman Honorable Mention All-American (PFF)
- 2019 SEC All-Freshman Team (Coaches)
- 2019, 2020 SEC Academic Honor Roll

## **QUICK HITS**

Third-year player who still has a tremendous upside... big and athletic... has worked hard on his technique... solidified his role as a leader of the unit in the spring... named Most Improved of the defensive players in the spring by the coaching staff... also garnered the Harold White GPA Award for the defense... expected to be a stalwart on the defensive line... earned Freshman All-SEC honors and honorable mention Freshman All-America accolades in 2019... has appeared in all 22 games over the past two seasons with seven starts... credited with 51 tackles...named to Athlon magazine's 2021 preseason All-SEC fourth team and Phil Steele's preseason All-SEC third team.

## PICKENS' CAREER STATISTICS

<u>PICKENS' CAI</u>	REER	SIAI	ISTIC:	2						
Year GP/GS	UT	AT	TT	TFL	QBS	INT	PBU	QBH	FF	FR
2019 12/0	8	8	16	-	-	-	-	1	-	-
2020 10/7	16	19	35	2.5-18	1.0-12	-	-	1	-	-
2021										
Total 22/7	24	27	51	2.5-18	1.0-12	-	-	2	-	-
PICKENS' 202	21 SE	ASO	N HIC	iHS						
Tackles										
Tackles for L	oss									
Sacks										
<b>QB</b> Hurries										
PICKENS' CA	REER	HIGH	IS							
Tackles						8	• at O	le Miss	(11/	14/20)
Tackles for L	oss				1.0 •	2x, las	st vs. C	Georgia	(11/	28/20)
Sacks								Georgia		
<b>QB</b> Hurries					1•	2x, las	t vs. M	lissouri	(11/	21/20)
PICKENS' 202	21 GA	AME-	BY-G/	AME STAT	ISTICS					
Орр.	C	ĩS	UT	AT TT	TFL		QBS	M	isc.	
vs. EIU (9/4)										
at ECU (9/11)										
at LICA (0/10										

<u>at UGA (9/18)</u>	
<u>vs. UK (9/25)</u>	
vs. TROY (10/2)	
<u>at TENN (10/9)</u>	
vs. VAN (10/16)	
at A&M (10/23)	
	BYE WEEK (10/31)
vs. FLA (11/6)	
at MIZ (11/13)	

## vs. AUB (11/20) vs. CLEM (11/27)



## • 2020 SEC Academic Honor Roll

## QUICK HITS

Second year defensive lineman who is very flexible and powerful in his lower body... brings a great attitude and preparation to the game... known by his nickname "Boogie"... true freshman who redshirted in his first season with the Gamecocks in 2020... appeared in one game, seeing action against Texas A&M... recorded one tackle... coached in high school by current Gamecocks' tight ends coach Erik Kimrey and was also high school teammates with fellow Gamecock defensive lineman Jordan Burch

SO

## HUNTLEY'S CAREER STATISTICS

Year	GP/GS	UT	AT	TT	TFL	QBS	INT	PBU	QBH	FF	FR
2020	1/-	0	1	1	-	-	-	-	-	-	-
2021											
Total											

## HUNTLEY'S 2021 SEASON HIGHS

Tackles	
Tackles for Loss	
Sacks	
QB Hurries	
HUNTLEY'S CAREER HIGHS	
Tackles	1 • vs. Texas A&M (11/7/20)
Tackles for Loss	
Sacks	

**QB** Hurries

## HUNTLEY'S 2021 GAME-BY-GAME STATISTICS

HOMILLI 5202			U/U/U		IJIICJ		
Орр.	GS	UT	AT	TT	TFL	QBS	Misc.
<u>vs. EIU (9/4)</u>							
at ECU (9/11)							
at UGA (9/18)							
vs. UK (9/25)							
vs. TROY (10/2	2)						
at TENN (10/9)							
vs. VAN (10/16	5)						
at A&M (10/23)	)						
			B	YE WEI	EK (10/31	l)	
vs. FLA (11/6)							
at MIZ (11/13)							
vs. AUB (11/20	))						
vs. CLEM (11/2							





## **QUICK HITS**

"Super Senior" who is taking advantage of the NCAA rule allowing him to return for a fifth year... looks to get back to his 2019 form after a knee injury derailed his 2020 season... has a knack for being around the ball and instincts to get off blocks... has played in 37 games, making 18 career starts... owns 87 career tackles including 16.5 tackles for loss and 9.5 sacks... missed the final five games of the 2020 season with a knee injury.

## STERLING'S CAREER STATISTICS

Year GP/GS	UT	AT	TT	TFL	QBS	INT	PBU	QBH	FF	FR
2017 13/0	12	11	23	3.0-18	2.0-16	-	-	2	-	-
2018 8/4	13	2	15	3.0-13	1.0-10	-	-	3	-	1
2019 12/11	19	21	40	10.0-44	6.0-34	-	2	4	1	1
2020 4/3	4	5	9	0.5-2	0.5-2	-	-	-	-	-
2021										
Total 37/18	48	39	87	16.5-77	9.5-65	0	2	9	1	2

## STERLING'S 2021 SEASON HIGHS

Tackles	
Tackles for Loss	
Sacks	
QB Hurries	
Pass Breakups	
Forced Fumbles	

## STERLING'S CAREER HIGHS

Tackles	7 • at Tennessee (10/26/19)
Tackles for Loss	2.0 • 3x, last vs. Vanderbilt (11/2/19)
Sacks	2.0 • vs. Vanderbilt (11/2/19)
QB Hurries	1 • 9x, last at Texas A&M (11/16/19)
Fumble Recoveries	1 • 2x, last vs. Kentucky (9/28/19)
Forced Fumbles	1 • at Missouri (9/21/19)
Pass Breakups	1 • 2x, last at Georgia (10/12/19)

### STERLING'S 2021 GAME-BY-GAME STATISTICS

Орр.	GS	UT	AT	TT	TFL	QBS	Misc.
vs. EIU (9/4)							
at ECU (9/11)							
<u>at UGA (9/18)</u>							
vs. UK (9/25)							
vs. TROY (10/2)							
<u>at TENN (10/9)</u>							
vs. VAN (10/16)	)						
at A&M (10/23)							
			B	E WEE	EK (10/31	)	
vs. FLA (11/6)							
<u>at MIZ (11/13)</u>							
vs. AUB (11/20)	)						
vs. CLEM (11/2)	7)						





## QUICK HITS

Transfer from Georgia State where he was originally a walk-on for former Gamecock assistant coach Shawn Elliott... developed into a third-team All-Sun Belt Conference performer after leading the nation in sacks in 2020... enrolled at Carolina in January and went through spring drills, but was hampered by a hamstring injury... loves to work and has made a commitment to his craft... surname is pronounced STRAHN... tied for first in FBS with a school-record 10.5 sacks... average of 1.05 sacks per game ranked seventh in the nation and fourth among players with at least six games played... also set the school record with 14.0 tackles for loss, ranking second in the Sun Belt with 1.4 TFLs per game... tied for the Sun Belt lead with two fumble recoveries and was second with three forced fumbles... part of a Georgia State defense that set a school record with 35 sacks... started all 10 games, totaling 41 tackles.

## SANDIDGE'S CAREER STATISTICS

Year GP/GS	UT	AT	TT	TFL	QBS	INT	PBU	QBH	FF	FR	
2018* 12/4	17	19	36	1.5-6	-	-	1	1	-	1	
2019* 1/1	1	0	1	-	-	-	-	-	-	-	
2020*10/10	24	17	41	14.0-64	10.5-59	-	-	4	3	2	
2021											
Total 23/15	42	36	78	15.5-70	10.5-59	0	1	5	3	3	

\* - at Georgia State

## STRACHAN'S 2021 SEASON HIGHS

Tackles	
Tackles for Loss	
Sacks	
<b>OB</b> Hurries	

#### STRACHAN'S CAREER HIGHS

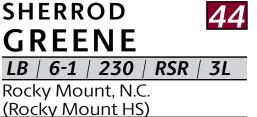
Tackles	6 • at App. State (11/14/20)
Tackles for Loss	3.0 • at Troy (10/24/20)
	3.0 • at South Alabama (11/21/20)
Sacks	2.5 • at Troy (10/24/20)
QB Hurries	3 • vs. Western Kentucky (12/26/20)
Fumble Recoveries	2 • at Troy (10/24/20)
Forced Fumbles	1 • 3x, last vs. Georgia Southern (11/28/20)

#### STRACHAN'S 2021 GAME-BY-GAME STATISTICS

Орр.	GS	UT	AT	TT	TFL	QBS	Misc.
vs. EIU (9/4)							
<u>at ECU (9/11)</u>							
<u>at UGA (9/18)</u>							
vs. UK (9/25)							
vs. TROY (10/2)	)						
<u>at TENN (10/9)</u>							
vs. VAN (10/16	)						
at A&M (10/23)							
			B	YE WE	EK (10/31	)	
vs. FLA (11/6)							
at MIZ (11/13)							
VS ALIB (11/20)	)						

<u>vs. AUB (11/20)</u> vs. CLEM (11/27)





## • 2019 Jim Carlen Special Teams Player of the Spring • 2017, 2018, 2019, 2020 SEC Academic Honor Roll

## **QUICK HITS**

Two-year starter who returns for another campaign after his 2020 season was cut short by injury... instinctive player who is quick sideline-to-sideline... worked at the MIKE linebacker in the spring... has appeared in 36 games over the past four seasons with 25 starts, the most on the squad... collected 131 tackles with 9.5 tackles for loss... owns an interception, a fumble recovery and a forced fumble along with three quarterback hurries... a regular member of the SEC academic honor rolls.

## GREENE'S CAREER STATISTICS

Year GP/GS	UT	AT	TT	TFL	QBS	INT	PBU	QBH	FF	FR
2017 10/2	18	4	22	-	-	-	-	-	-	-
2018 13/13	32	41	73	3.0-6	-	1	2	1	1	1
2019 12/9	24	11	35	6.5-18	0.5-0	-	-	2	-	-
2020 1/1	1	0	1	-	-	-	-	-	-	-
2021										
Total 36/25	75	56	131	9.5-24	0.5-0	1	2	3	1	1

## **GREENE'S 2021 SEASON HIGHS**

Tackles
Tackles for Loss
Sacks
Interceptions
Pass Breakups
•

## **GREENE'S CAREER HIGHS**

Tackles	12 • vs. Texas A&M (10/13/18)
Tackles for Loss	3.0 • vs. App. State (11/9/19)
Sacks	0.5 • vs. App. State (11/9/19)
Interceptions	1 • vs. Missouri (10/6/18)
Pass Breakups	1 • vs. Akron (12/1/18)
	vs. Texas A&M (10/13/18)
Forced Fumbles	1 • vs. Akron (12/1/18)
Fumble Recoveries	1 • vs. Akron (12/1/18)
QB Hurries	1 • twice, last vs. Kentucky (9/28/19)

## GREENE'S 2021 GAME-BY-GAME STATISTICS

Орр.	GS	UT	AT	TT	TFL	QBS	Misc.
vs. EIU (9/4)							
at ECU (9/11)							
<u>at UGA (9/18)</u>							
<u>vs. UK (9/25)</u>							
vs. TROY (10/2)	)						
<u>at TENN (10/9)</u>							
vs. VAN (10/16)	)						
<u>at A&amp;M (10/23)</u>							
			B	YE WEE	EK (10/31	)	
<u>vs. FLA (11/6)</u>							
<u>at MIZ (11/13)</u>							
vs. AUB (11/20)	)						
vs. CLEM (11/2	7)						





2020 SEC Coaches All-Freshman Team

• 2020 SEC Academic Honor Roll

## **QUICK HITS**

Sophomore linebacker who earned SEC All-Freshman honors from the league's 14 coaches in 2020... could play an even greater role this season... big and physical... considered to have great instincts and toughness... played in nine games, making three starts in 2020 coming off an ACL injury his senior year of high school... recorded 13 tackles including a half tackle for loss... made his debut on special teams at Florida... logged his first two tackles at Vanderbilt... started each of the final three games against Missouri, Georgia and Kentucky... posted a season-high five tackles against Georgia and finished with four stops at Kentucky... named to the SEC First-Year Academic Honor Roll.

## KABA'S CAREER STATISTICS

Year	GP/GS	UT	AT	TT	TFL	QBS	INT	PBU	QBH	FF	FR
2020	9/3	4	9	13	0.5-3	-	-	-	-	-	-
2021											
Total											
KABA	'S 2021	SEAS	SON	HIGHS							
<u>KABA</u> Tackle		SEAS	SON F	HIGHS							
Tackle			SON F	HIGHS							
Tackle	es es for L		SON F	HIGHS							
Tackle Tackle Sacks	es es for L	oss	5 <u>0N F</u>	HIGHS							

## KABA'S CAREER HIGHS

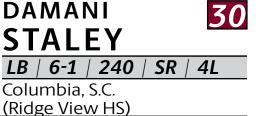
Tackles	<u>5 • vs. Georgia (11/28)</u>
Tackles for Loss	0.5 • at Vanderbilt (10/10)
Sacks	
Interceptions	
Pass Breakups	

## KARA'S 2021 CAME-RV-CAME STATISTICS

<u>0 nn</u>	GS	UT	AT	TT	TFL	QBS	Misc.
Opp.	03	01	AI	- 11	IFL	QBS	IVIISC.
<u>vs. EIU (9/4)</u>							
<u>at ECU (9/11)</u>							
<u>at UGA (9/18)</u>							
<u>vs. UK (9/25)</u>							
vs. TROY (10/2	)						
<u>at TENN (10/9)</u>							
<u>vs. VAN (10/16</u>	j)						
<u>at A&amp;M (10/23)</u>							
			B	YE WE	EK (10/31	)	
vs. FLA (11/6)							
<u>at MIZ (11/13)</u>							
vs. AUB (11/20	)						
vs. CLEM (11/2	7)						

## THE LINEBACKERS





## **QUICK HITS**

"Super Senior" linebacker who is back for a second senior season and his fifth year as a Gamecock... returning starter at linebacker... fast, smart football player. who is always around the ball... has appeared in 38 games over the past four seasons with eight starts, collecting 104 tackles... appeared in all 10 games, making eight starts in 2020 ... finished third on the squad with 51 tackles... made his first career start at Florida... recorded six tackles, including a half tackle for loss and a pass breakup against Texas A&M... led the team with a career-high 12 tackles including eight solo stops versus Missouri... registered a team-high nine tackles in the season finale at Kentucky.

## STALEY'S CAREER STATISTICS

Year	GP/GS	UT	AT	TT	TFL	QBS	INT	PBU	QBH	FF	FR	
2017	6/0	-	-	-	-	-	-	-	-	-	-	
2018	13/0	13	18	31	-	-	-	-	-	-	2	
2019	9/0	12	10	22	2.0-3	-	-	1	-	-	-	
<u>2020</u>	10/8	28	23	51	0.5-1	-	-	1	-	-	-	
Total	38/8	53	51	104	2.5-4	0.0-0	0	2	0	0	2	

## STALEY'S 2021 SEASON HIGHS

Tackles
Tackles for Loss
Sacks
Interceptions
Pass Breakups

#### STALEY'S CAREER HIGHS

Tackles	12 • vs. Missouri (11/21/20)
Tackles for Loss	1.0 • twice, last at Missouri (9/21/19)
Fumble Recoveries	1 • vs. Virginia (12/29/18)
	1 • vs. Chattanooga (11/17/18)
Pass Breakups	1 • vs. Kentucky (9/28)

#### STALEY'S 2021 GAME-BY-GAME STATISTICS GS UT AT TT TFL QBS Misc. Opp. vs. EIU (9/4) at ECU (9/11) at UGA (9/18) vs. UK (9/25) vs. TROY (10/2) at TENN (10/9) vs. VAN (10/16) at A&M (10/23) BYE WEEK (10/31) vs. FLA (11/6) at MIZ (11/13) vs. AUB (11/20) vs. CLEM (11/27)





## **QUICK HITS**

Fifth-year linebacker... the lone returning permanent team captain from 2020... figures to challenge for a starting role after being hampered by injuries for much of the last two seasons... regarded as a physical and aggressive player who covers a lot of ground... shared Most Improved honors for special teams in the spring with Josh Vann... has appeared in 34 games including three starts... has 3.5 sacks to his credit along with six quarterback hurries.

## JOHNSON'S CAREER STATISTICS

Year GP/G	S UT	AT	TT	TFL	QBS	INT	PBU	QBH	FF	FR	
2017 11/0	) 4	1	5	1.0-12	1.0-12	-	-	2	0	0	
2018 13/2	2 13	11	24	2.5-11	2.5-11	-	1	4	1	1	
2019* 4/0	0	1	1	-	-	-	-	-	-	-	
2020 6/0	3	5	8	-	-	-	-	-	-	-	
2021											
Total 34/2	2 20	18	38	3.5-23	3.5-23	0	1	6	1	1	

\* - granted redshirt year

## JOHNSON'S 2021 SEASON HIGHS

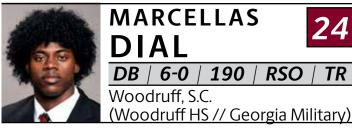
Tackles
Tackles for Loss
Sacks
QB Hurries
Pass Breakups

#### JOHNSON'S CAREER HIGHS

Tackles	4 • 2x, at Clemson (11/24/18)
	vs. Akron (12/1/18)
Tackles for Loss	1.5 • vs. Akron (12/1/18)
Sacks	1.5 • vs. Akron (12/1/18)
Quarterback Hurries	2 • vs. Akron (12/1/18)
Pass Breakups	1 • vs. Akron (12/1/18)
Forced Fumbles	1 • vs. Akron (12/1/18)
Fumble Recoveries	1 • at Clemson (11/24/18)

## JOHNSON'S 2021 GAME-BY-GAME STATISTICS

Орр.	GS	UT	AT	TT	TFL	QBS	Misc.
<u>vs. EIU (9/4)</u>							
at ECU (9/11)							
<u>at UGA (9/18)</u>							
<u>vs. UK (9/25)</u>							
vs. TROY (10/2)	)						
<u>at TENN (10/9)</u>							
vs. VAN (10/16	)						
<u>at A&amp;M (10/23)</u>							
			B١	<u>(E WEE</u>	K (10/31	)	
<u>vs. FLA (11/6)</u>							
<u>at MIZ (11/13)</u>							
vs. AUB (11/20)	)						
vs. CLEM (11/2	7)						



## QUICK HITS

Junior college defensive back who enrolled at South Carolina in January after spending the previous year and a half at Georgia Military College in Milledgeville... showed solid improvement as the spring progressed... very coachable... has three years of eligibility remaining.

#### **DIAL'S CAREER STATISTICS** Year GP/GS UT AT TT TFL QBS INT PBU QBH FF FR 2021 ---DIAL'S 2021 SEASON HIGHS **Tackles** Tackles for Loss Interceptions Pass Breakups DIAL'S 2021 GAME-BY-GAME STATISTICS TFL QBS Misc. GS UT AT Opp. TT vs. EIU (9/4) at ECU (9/11) at UGA (9/18) vs. UK (9/25) vs. TROY (10/2) at TENN (10/9) vs. VAN (10/16)

# at A&M (10/23) BYE WEEK (10/31) vs. FLA (11/6) at MIZ (11/13) vs. AUB (11/20) ys. CLEM (11/27)



## • 2019 Scout Team Award - Special Teams

## <u>QUICK HITS</u>

Former walk-on who used the NCAA ruling to return for a sixth year... placed on scholarship prior to the start of the 2020 season... will challenge for a starting role at the free safety position... also an excellent special teams performer... possesses good football IQ... has played in 16 games over the past three seasons, starting five... began his career at Gardner-Webb.

## FOSTER'S CAREER STATISTICS

Year	GP/GS	UT	AT	TT	TFL	QBS	INT	PBU	QBH	FF	FR	
2018	3/0	2	0	2	-	-	-	-	-	-	-	
2019	3/0	0	0	0	-	-	-	-	-	-	-	
2020	10/5	25	18	43	2.0-2	-	-	-	-	-	-	
Total	16/5	27	18	45	2.0-2	0.0-0	0	0	0	0	0	

## FOSTER'S 2021 SEASON HIGHS

Tackles Tackles for Loss Interceptions Pass Breakups

## FOSTER'S CAREER HIGHS

Tackles	<u>9 • vs. Georgia (11/28/20)</u>
Tackles for Loss	2.0 • vs. Missouri (11/21/20)
Interceptions	
Pass Breakups	

## FOSTER'S 2021 GAME-BY-GAME STATISTICS

Орр.	GS	UT	AT	TT	TFL	QBS	Misc.
vs. EIU (9/4)							
at ECU (9/11)							
<u>at UGA (9/18)</u>							
<u>vs. UK (9/25)</u>							
vs. TROY (10/2)	)						
at TENN (10/9)							
<u>vs. VAN (10/16</u>	)						
at A&M (10/23)							
			B	E WEE	K (10/31	.)	
vs. FLA (11/6)							
at MIZ (11/13)							
vs. AUB (11/20	)						
vs. CLEM (11/2	7)						





## **QUICK HITS**

Second-year cornerback who will look to see more regular action in the secondary and on special teams this year... talented player with upside... earned a letter his first year on campus, appearing in the final five games, mostly on special teams.

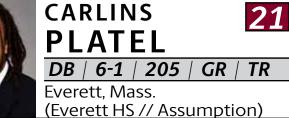
## HILL'S CAREER STATISTICS

Year	GP/GS	UT	AT	TT	TFL	QBS	INT	PBU	QBH	FF	FR
2020	5/0	-	-	-	-	-	-	-	-	-	-
2021											
Total	5/0	0	0	0	0.0-0	0.0-0	0	0	0	0	0
HILL'S	5 2021	SEAS	ON H	IGHS							

Tackles	
Tackles for Loss	
Interceptions	
Pass Breakups	
Interceptions	

#### HILL'S 2021 GAME-BY-GAME STATISTICS GS UT AT TT TFL QBS Opp. Misc. vs. EIU (9/4) at ECU (9/11) at UGA (9/18) vs. UK (9/25) vs. TROY (10/2) at TENN (10/9) vs. VAN (10/16) at A&M (10/23) BYE WEEK (10/31) vs. FLA (11/6) at MIZ (11/13) vs. AUB (11/20) vs. CLEM (11/27)





## QUICK HITS

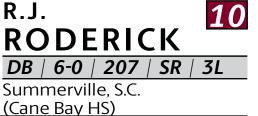
Graduate transfer from Division II Assumption University in Worchester, Mass., a member of the Northeast-10 Conference... arrived in Columbia in the summer... expected to contribute in the secondary in his first season with the Gamecocks... has some position flexibility from a corner/nickel standpoint... logged seven career interceptions... Tommy Galt, who was part of the Gamecocks' football staff from 2010-12, serves as the Greyhounds offensive coordinator/offensive line coach.

## PLATEL'S CAREER STATISTICS

Year	GP/GS	UT	AT	TT	TFL	QBS	INT	PBU	QBH	FF	FR	
2021	-	-	-	-	-	-	-	-	-	-	-	
<u>PLAT</u> Tackl	<u>EL'S 202</u>	21 SE	ASON	HIGH	<u>IS</u>							
Tackl	es for L											_
	ception											_
Pass	Breaku	JS										-
PLAT	EL'S 202	21 GA	ME-B	Y-GAN	ME STATIS	TICS						

					100		
Орр.	GS	UT	AT	TT	TFL	QBS	Misc.
vs. EIU (9/4)							
at ECU (9/11)							
at UGA (9/18)							
vs. UK (9/25)							
vs. TROY (10/2)							-
at TENN (10/9)							
vs. VAN (10/16)	)						
at A&M (10/23)							-
<u>acriant (10/20)</u>			B	E WEE	EK (10/31	)	
vs. FLA (11/6)							
at MIZ (11/13)							
vs. AUB (11/20)							
vs. CLEM (11/27							
<u>vs. cecivi (11/2/</u>	-						





## QUICK HITS

Returning two-year starter at safety... has appeared in 31 games over the past three seasons, making 22 starts... with his experience, looks to take control of the defense from a communication and leadership standpoint... owns 134 career tackles with a pair of interceptions.

## RODERICK'S CAREER STATISTICS

Year GP/GS	UT	AT	TT	TFL	QBS	INT	PBU	QBH	FF	FR
2018 13/5	36	20	56	-	-	-	1	-	2	-
2019 12/11	38	17	55	3.5-12	1.0-8	2	1	-	-	-
2020 6/6	16	7	21	1.0-1	-	-	1	1	-	-
2021										
Total 31/22	90	44	134	4.5-13	1.0-8	2	3	1	2	0

## **RODERICK'S 2021 SEASON HIGHS**

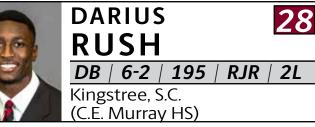
Tackles	
Tackles for Loss	
Sacks	
Interceptions	
Pass Breakups	
QB Hurries	

## **RODERICK'S CAREER HIGHS**

Tackles	<u>13 • at Ole Miss (11/3/18)</u>
Tackles for Loss	1.0 • 3x, last at Florida (10/3/20)
Sacks	1.0 • vs. Alabama (9/19)
Interceptions	1 • 2x, last vs. Vanderbilt (11/2/19)
Pass Breakups	1 • 3x, last at Vanderbilt (10/10/20)
Forced Fumbles	1 • vs. Virginia (12/29/18)
	1 • vs. Akron (12/1/18)
QB Hurries	1 • vs. Tennessee (9/26/20)

## RODERICK'S 2021 GAME-BY-GAME STATISTICS

RODERICK 3 20	ZI UA	IVIE-D	I-UAI	VIE SIA	1131163		
Орр.	GS	UT	AT	TT	TFL	QBS	Misc.
vs. EIU (9/4)							
<u>at ECU (9/11)</u>							
at UGA (9/18)							
vs. UK (9/25)							
vs. TROY (10/2)	)						
at TENN (10/9)							
vs. VAN (10/16	)						
at A&M (10/23)							
			B١	E WEE	EK (10/31	)	
vs. FLA (11/6)							
at MIZ (11/13)							
vs. AUB (11/20	)						
vs. CLEM (11/2							



## • 2018, 2019 SEC Academic Honor Roll

## QUICK HITS

Fourth-year player who has spent the past two seasons working at cornerback... has some safety/corner flexibility... possesses size and length... came to Carolina as a wide receiver... missed the spring after undergoing shoulder surgery... has played in 20 games, primarily on special teams.

## RUSH'S CAREER STATISTICS

NO ST	1 3 CHILL	<u> </u>	71131	105								
Year	GP/GS	UT	AT	TT	TFL	QBS	INT	PBU	QBH	FF	FR	
2018	* -/-	-	-	-	-	-	-	-	-	-	-	
2019	12/0	2	1	3	-	-	-	-	-	-	-	
<u>2020</u>	8/0	7	1	8	-	-	-	-	-	-	-	
Total	20/0	9	2	11	0.0-0	0.0-0	0	0	0	0	0	

\* - Granted a redshirt season

#### **RUSH'S 2021 SEASON HIGHS**

Tackles	
Tackles for Loss	
Interceptions	
Pass Breakups	

## **RUSH'S CAREER HIGHS**

Tackles	4 • at Vanderbilt (10/10/20)
Tackles for Loss	
Interceptions	
Pass Breakups	
•	

<u>RUSH'S 2021 G</u>	AME-E	<u> BY-GA</u>	ME ST	ATISTI	<u>cs</u>		
Орр.	GS	UT	AT	TT	TFL	QBS	Misc.
vs. EIU (9/4)							
<u>at ECU (9/11)</u>							
<u>at UGA (9/18)</u>							
vs. UK (9/25)							
vs. TROY (10/2	)						
<u>at TENN (10/9)</u>							
<u>vs. VAN (10/16</u>	)						
at A&M (10/23)							
			B١	E WEE	K (10/31	)	
vs. FLA (11/6)							
<u>at MIZ (11/13)</u>							
vs. AUB (11/20	)						
vs. CLEM (11/2	7)						





## **QUICK HITS**

Transfer defensive back from Georgia Southern who enrolled at Carolina in January and went through spring drills... played cornerback and on special teams at Georgia Southern... expected to compete for playing time in a wideopen secondary in his first season with the Garnet & Black.

## SPAULDING'S CAREER STATISTICS

Year GP/GS	UT	AT	TT	TFL	QBS	INT	PBU	QBH	FF	FR
2019* -	-	-	-	-	-	-	-	-	-	-
2020 8/0	4	3	7	-	-	1	1	-	-	-
2021										
Total 8/0	4	3	7	-	-	1	1	-	-	-

\* - Granted a redshirt season

## SPAULDING'S 2021 SEASON HIGHS

Tackles	
Tackles for Loss	
Interceptions	
Pass Breakups	
•	

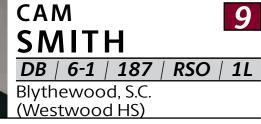
SPAULDING'S CAREER HIGHS	
Tackles	4 • vs. App. State (12/12/20)
Tackles for Loss	
Interceptions	1 • vs. App. State (12/12/20)
Pass Breakups	1 • at Georgia State (11/28/20)

## SPAULDING'S 2021 GAME-BY-GAME STATISTICS

Орр.	GS	UT	AT	TT	TFL	QBS	Misc.
vs. EIU (9/4)							
at ECU (9/11)							
<u>at UGA (9/18)</u>							
<u>vs. UK (9/25)</u>							
vs. TROY (10/2)							
at TENN (10/9)							
vs. VAN (10/16)	)						
at A&M (10/23)							
			B١	E WEE	K (10/31	.)	
vs. FLA (11/6)							
at MIZ (11/13)							

vs. AUB (11/20) vs. CLEM (11/27)





## QUICK HITS

Third-year defensive back who enters the fall as a favorite to hold down a starting role at cornerback... talented player who runs extremely well with a great change of direction... has a pair of interceptions for his career... saw action in eight games, making three starts in 2020... missed the Auburn and LSU contests with a leg injury... credited with 16 tackles... tied for the team lead with two interceptions and added two pass breakups... notched his first career interception at Vanderbilt... recorded a season-high four tackles at Ole Miss and matched that with four stops against Missouri... recorded his second pick in that contest with the Tigers, which was his first career start... added three tackles against Georgia.

## SMITH'S CAREER STATISTICS

Year GP/GS	UT	AT	TT	TFL	QBS	INT	PBU	QBH	FF	FR
2019* 3/0	5	2	7	-	-	-	-	-	-	-
2020 8/3	7	5	12	-	-	2	2	-	-	-
2021										
Total 11/3	12	7	19	-	-	2	2	-	-	-

\* - Granted a redshirt season

## SMITH'S 2021 SEASON HIGHS

Tackles	
Tackles for Loss	
Interceptions	
Pass Breakups	

## SMITH'S CAREER HIGHS

lackies	0 • VS. Cridi. SO. (9/7/19)
Tackles for Loss	
Interceptions	1 • 2x, last vs. Missouri (11/21/20)
Pass Breakups	1 • 2X, last at Kentucky (12/5/20)
Forced Fumbles	

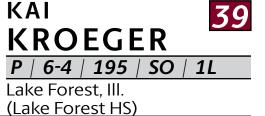
 $C_{\text{A}} = C_{\text{A}} = C_{\text{A}}$ 

#### SMITH'S 2021 GAME-BY-GAME STATISTICS

Орр.	GS	UT	AT	TT	TFL	QBS	Misc.
<u>vs. EIU (9/4)</u>							
at ECU (9/11)							
<u>at UGA (9/18)</u>							
<u>vs. UK (9/25)</u>							
vs. TROY (10/2	)						
<u>at TENN (10/9)</u>							
<u>vs. VAN (10/16</u>	)						
<u>at A&amp;M (10/23)</u>							
			B١	E WEE	K (10/31	.)	
<u>vs. FLA (11/6)</u>							
<u>at MIZ (11/13)</u>							
<u>vs. AUB (11/20</u>	)						
vs. CLEM (11/2	7)						

## THE SPECIALISTS





- 2020 SEC Coaches All-Freshman Team
- 2020 SEC Academic Honor Roll
- SEC Special Teams Player of the Week 10/19/20

## QUICK HITS

Second-year punter who was named to the SEC Coaches' All-Freshman team in 2020... became the first scholarship punter for the program since Joseph Charlton committed as part of the 2015 class... very coachable... improving his accuracy and hang time... good athlete who is also a very good holder... True freshman who enrolled in August and won the starting punting duties during fall camp in 2020... also served as the holder on placements... averaged 43.3-yards per punt... boomed 39 punts for 1,690 yards with a long of 53... totaled seven punts of 50-plus yards and placed eight inside the 20 with just two touchbacks... ranked eighth in the SEC in punting average... got off to a slow start, with his first 10 punts over two games averaging just 37.8 yards... averaged 45.2 yards the rest of the season... averaged a single-game best 48.5 yards on two punts in the rain at Vanderbilt... boomed five punts for 242 yards (48.4 avg.) including a season-best 53-yarder, with three balls spotted inside the 20 in the win over Auburn, earning him SEC Special Teams Player of the Week honors... averaged 44.5 yards on two punts against Texas A&M, then averaged 44.7 yards on a season-high seven punts against Missouri... averaged 46.0 yards on four punts, including a 52-yarder, against Georgia... completed his lone pass of the season, a 22-yarder to Dakeron Joyner on a fake punt for a first down at Kentucky.

## KROEGER'S CAREER STATISTICS

Year	GP	No.	Yards	Avg.	Long	ТВ	FC	120	50+	
2020	10	39	1,690	43.3	53	2	15	8	7	
2021										
Total										

## KROEGER'S 2021 SEASON HIGHS

Punts	
Long Punt	
Punting Average	
•••	

## KROEGER'S CAREER HIGHS

Punts	7 • vs. Missouri (11/21)
Long Punt	53 • vs. Auburn (10/17)
Punting Average	48.5 • at Vanderbilt (10/10)

## KROEGER'S 2021 GAME-BY-GAME STATISTICS

Орр.	Punts	Yards	Avg.	Long	TB	FC	120
<u>vs. EIU (9/4)</u>							
at ECU (9/11)							
<u>at UGA (9/18)</u>							
vs. UK (9/25)							
vs. TROY (10/2)							
at TENN (10/9)							
vs. VAN (10/16)							
at A&M (10/23)							
			BYE WEE	K (10/31)			
vs. FLA (11/6)							
<u>at MIZ (11/13)</u>							
vs. AUB (11/20)							
<u>vs. CLEM (11/27)</u>							





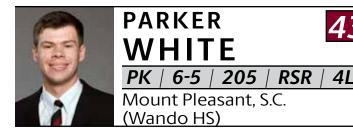
## **QUICK HITS**

Second-year kicker who is a candidate to handle kickoffs again while competing for placekicking duties... has shown outstanding leg strength on field goals and on kickoffs... a leading candidate to handle the kickoff duties and will compete for the No. 2 placekicking chores behind Parker White... could be a situational long field goal kicker... kicked off 41 times for 2,386 yards in 2020, a 58.2 -yard average with 22 touchbacks (53.6 pct).

## JETER'S CAREER STATISTICS

Placekicking-         Year       GP       FG-A       Pct       Long       PAT-A       Pts.         2020       9       - </th
2020       9       -
2021       Total         -Field Goals-       Year         Year       M-A       Pct       01-19       20-29       30-39       40-49       50+       Lg       E         2020       - </td
Total         - Field Goals-         Year       M-A       Pct       01-19       20-29       30-39       40-49       50+       Lg       E         2020       -
Year         M-A         Pct         01-19         20-29         30-39         40-49         50+         Lg         E           2020         - <td< td=""></td<>
Year         M-A         Pct         01-19         20-29         30-39         40-49         50+         Lg         E           2020         - <td< td=""></td<>
2020       -       2021       - </td
2021 Total -Kickoffs- Year No. Yds Avg. TB OB 2020 41 2,386 58.2 22 4 2021
Total           -Kickoffs-           Year         No.         Yds         Avg.         TB         OB           2020         41         2,386         58.2         22         4           2021         4         2021         4         2021         4
-Kickoffs- Year No. Yds Avg. TB OB 2020 41 2,386 58.2 22 4 2021
Year         No.         Yds         Avg.         TB         OB           2020         41         2,386         58.2         22         4           2021         4         2021         4         4
Year         No.         Yds         Avg.         TB         OB           2020         41         2,386         58.2         22         4           2021         4         2021         4         4
2020 41 2,386 58.2 22 4 2021
2021
JETER'S 2021 SEASON HIGHS
Points
Extra Points Made
Field Goals Made
Field Goals Attempted
Long Field Goal
JETER'S 2021 GAME-BY-GAME STATISTICS
Opp. FGM-A 1-19 20-29 30-39 40-49 50+ Lg Blk
<u>vs. EIU (9/4)</u>
at ECU (9/11)
at UGA (9/18)
<u>vs. UK (9/25)</u>
<u>vs. TROY (10/2)</u>
at TENN (10/9)
vs. VAN (10/16)
at A&M (10/23)
BYE WEEK (10/31)
BYE WEEK (10/31) vs. FLA (11/6)
vs. FLA (11/6)

# THE SPECIALISTS



- 2021 Harold White GPA Award Special Teams
- SEC Special Teams Player of the Week 10/8/18
- 2017, 2018, 2019, 2020 SEC Academic Honor Roll

## QUICK HITS

Four-year returning starter, the first in school history... took advantage of the NCAA ruling to allow him to return for a sixth year and fifth season... on a quest to become the school's all-time leading scorer... with 290 points, needs 70 more to surpass Elliott Fry's school record of 359 points scored... ranks among the top-3 in school history in field goals made (56) and attempted (82) and PATs made (122) and attempted (124)... ranks fifth PAT percentage (.984)... has converted 35-of-40 (87.5 pct.) field goal attempts from inside 40 yards... has a career long of 50 yards... finished the 2020 season tied for eighth among active kickers with 56 career field goals... owns five fourth-quarter or overtime game-winning field goals in his career, providing the deciding points in wins over Louisiana Tech (2017), Tennessee (2017), Missouri (2018), Tennessee (2018) and Georgia (2019)... has also kicked off 93 times in his career.

## WHITE'S CAREER STATISTICS

-Place	kicking-	-							
Year	GF	<b>)</b>	FG-A	Pct	Long	g PA	T-A	Pts.	
2017	13	5 1	4-25	.560	47	7 26	-26	68	
2018	13	51	3-16	.813	42	2 45	-46	84	
2019	12	2 1	8-22	.818	50	) 25	-25	79	
2020	10	) 1	1-19	.579	48	3 26	-27	59	
<u>2021</u>									
Total	48	8 5	6-82	.683	50	) 122-1	124	290	
–Field	Goals-								
Year	M-A	Pct	01-19	20-29	30-39	40-49	50+	Lg	Blk
2017	14-25	.560		C C					
		.500	-	6-6	4-5	4-12	0-2	47	-
2018	13-16	.813	1-1	6-6 5-5	4-5 5-6	4-12 2-4	0-2	47 42	-
2018 2019	13-16 18-22		1-1 -						- - -
		.813	1-1 - -	5-5	5-6	2-4	-	42	- - -
2019	18-22	.813 .818	1-1 - -	5-5	5-6 6-7	2-4 6-6	1-4	42 50	
2019 2020	18-22	.813 .818	1-1 - - <b>1-1</b>	5-5 5-5 -	5-6 6-7	2-4 6-6	1-4	42 50	- - - 0
2019 2020 <u>2021</u>	18-22 11-19	.813 .818 .579	-	5-5 5-5 -	5-6 6-7 3-5	2-4 6-6 8-10	1-4 0-4	42 50 48	- -
2019 2020 <u>2021</u>	18-22 11-19 <b>56-82</b>	.813 .818 .579	-	5-5 5-5 -	5-6 6-7 3-5	2-4 6-6 8-10	1-4 0-4	42 50 48	- -

Year	No.	Yds	Avg.	ТВ	OB	
2017	65	4,172	64.2	44	2	
2018	19	1,226	64.5	12	-	
2019	-	-	-	-	-	
2020	9	500	55.6	1	-	
2021						
Total	93	5,898	63.4	57	2	

## WHITE'S 2021 SEASON HIGHS

Points	
Extra Points Made	
Field Goals Made	
Field Goals Attempted	
Long Field Goal	

## WHITE'S CAREER HIGHS

Points	13 • vs. Missouri (10/6/18)
	at Vanderbilt (9/22/18)
Extra Points Made	7 • vs. Coastal Carolina (9/1/18)
Field Goals Made	3 • 5x, last vs. App. State (11/9/19)
Field Goals Attempted	4 • 3x, last at LSU (10/24/20)
Longest Field Goal	50 • vs. App. State (11/9/19)
Field Goals Made Field Goals Attempted	3 • 5x, last vs. App. State (11/9/19) 4 • 3x, last at LSU (10/24/20)

## WHITE'S 2021 GAME-BY-GAME STATISTICS

Орр.	FGM-A	1-19	20-29	30-39	40-49	50+	Lg	Blk
vs. EIU (9/4)								
<u>at ECU (9/11)</u>								
<u>at UGA (9/18</u>	)							
vs. UK (9/25	)							
vs. TROY (10	/2)							
at TENN (10/9	at TENN (10/9)							
<u>vs. VAN (10/</u>	16)							
<u>at A&amp;M (10/2</u>	23)							
			BYE	E WEEK	(10/31)			
vs. FLA (11/6	5)							
<u>at MIZ (11/13</u>								
vs. AUB (11/	20)							

vs. CLEM (11/27)

F

P



## **CAROLINA CAREER LEADERS**

IELI	D GOALS MADE	
1.	Collin Mackie (1987-90)72	
2.	Elliott Fry (2013-16)66	
3.	Parker White (2017-20)	
4.	Ryan Succop (2005-08)	
T5.	Mark Fleetwood (1981-83)	
	Reed Morton (1993-96)	
IELI	D GOALS ATTEMPTED	
1.	Collin Mackie (1987-90)98	
2.	Elliott Fry (2013-16)	
3.	Parker White (2017-20)	
4.	Ryan Succop (2005-08)	
5.	Reed Morton (1993-96)54	
PATs	MADE	
1.	Elliott Fry (2013-16)161	
2.	Parker White (2017-20)121	
3.	Scott Hagler (1983-86)	
4.	Collin Mackie (1987-90)114	
5.	Ryan Succop (2005-08)	

PATs	ATTEMPTED	

1.	Elliott Fry (2013-16)	162
2.	Parker White (2017-20)	123
3.	Scott Hagler (1983-86)	118

- 4. Collin Mackie (1987-90)..... .115 106
- 5. Ryan Succop (2005-08).

#### PAT PERCENTAGE (Min. 40 Made)

1.	Adam Yates (2008-12)	1.000
2.	Elliott Fry (2013-16)	
3.	Scott Hagler (1983-86)	
4.	Collin Mackie (1987-90)	
5.	Parker White (2017-20)	984

## POINTS SCORED

1.	Elliott Fry (2013-16)	359
2.	Collin Mackie (1987-90)	330
3.	Parker White (2017-20)	286
4.	Ryan Succop (2005-08)	251
5.	Marcus Lattimore (2010-12)	246

## WHITE'S LATE-GAME HEROICS

DATE	OPPONENT	QTR	TIME	SCORE AT TIME	FG YDS.	FINAL
09/23/17	vs Louisiana Tech	4	0:04	14-16	31	17-16
10/14/17	at Tennessee	4	5:17	9-9	21	15-9
10/06/18	vs Missouri	4	0:02	34-35	33	37-35
10/27/18	vs Tennessee	4	5:52	24-24	25	27-24
10/12/19	at Georgia	2OT	-	17-17	24	20-17

