

SOUTH CAROLINA (6-6) VS. NORTH CAROLINA (6-6) **SOUTH CAROLINA GAME NOTES**



2021 SOUTH CAROLINA SCHEDULE

vs EASTERN ILLINOIS PANTHERS: Sept. 4 - 7 pm - ESPN+/SECN+ SC 46, EIU 0 Williams-Brice Stadium (77,559), Columbia, S.C. SC: 1-0; 0-0 SEC Noland throws 4 TD passes in debut as SC pitches shutout, snappinig 6-game slide.

at EAST CAROLINA PIRATES: Sept. 11 - Noon - ESPN2	SC 20, ECU 17
Dowdy-Ficklin Stadium (50,000), Greenville, N.C.	SC: 2-0; 0-0 SEC
White's 36-yard FG as time expires lifts Carolina to a 2-0 start for the	ne 1st time since 2017.

at #2/2 GEORGIA BULLDOGS: Sept. 18 - 7 pm - ESPN	UGA 40, SC 13
Vince Dooley Field at Sanford Stadium (92,746), Athens, Ga.	SC: 2-1; 0-1 SEC
Gamecocks force 3 turnovers, but still fall to 2nd-ranked Bulldogs in	SEC lidlifter.

vs RV/RV KENTUCKY WILDCATS: Sept. 25 - 7 pm - ESPN2	UK 16, SC 10
Williams-Brice Stadium (77,559), Columbia, S.C.	SC: 2-2; 0-2 SEC
Carolina is plus-3 in turnovers, but held to 216 yards of offense in	defensive slugfest.

vs TROY TROJANS: Oct. 2 - 3:30 pm - SECN	SC 23, TROY 14
Williams-Brice Stadium (77,559), Columbia, S.C.	SC: 3-2; 0-2 SEC
Gamecocks force 4 turnovers including a Spaulding pick-6; Whi	ite adds 3 FGs in win.

at TENNESSEE VOLUNTEERS: Oct. 9 - Noon - ESPN2	UT 45, SC 20
Neyland Stadium (102,455), Knoxville, Tenn.	SC: 3-3; 0-3 SEC
Vols aided by 2 SC turnovers to open up a 28-0 first quarter lead and never look back.	

vs VANDERBILT COMMODORES: Oct. 16 - 4 pm - SECN	SC 21, VU 20
Williams-Brice Stadium (77,559), Columbia, S.C.	SC: 4-3; 1-3 SEC
Noland leads game-winning drive in final minute for 13th-straigh	nt victory over Vandy.

at #17/17 TEXAS A&M AGGIES: Oct. 23 - 7:30 pm - SECN	TAMU 44, SC 14
Kyle Field (102,733), College Station, Texas	SC: 4-4; 1-4 SEC
Aggies dominate in all three phases and roll to eighth-consecutive win in the series.	

vs FLORIDA GATORS: Nov. 6 - 7:30 pm - SECN	SC 40, UF 17
Williams-Brice Stadium (77,559), Columbia, S.C.	SC: 5-4; 2-4 SEC
Carolina rushes for 284 yards while holding the Gators to 82 on the ground in a rout.	

at MISSOURI TIGERS: Nov. 13 - 4 pm - SECN	MU 31, SC 28
Faurot Field/Memorial Stadium (62,621), Columbia, Mo.	SC: 5-5; 2-5 SEC
Badie rushes for 209 while SC is held to 57 yds rushing as Mayor's C	up stays in CoMo.

vs RV/RV AUBURN TIGERS: Nov. 20 - 7 pm - ESPN	SC 21, AU 17
Williams-Brice Stadium (77,559), Columbia, S.C.	SC: 6-5; 3-5 SEC
Gamecocks rally from early 14-point deficit to become bowl-eligible.	

vs RV/RV CLEMSON TIGERS: Nov. 27 - 7:30 pm - SECN	CU 30; SC 0
Williams-Brice Stadium (77,559), Columbia, S.C.	SC: 6-6; 3-5 SEC
Tigers blank the Gamecocks for their seventh-straight win in the series.	

vs NORTH CAROLINA TAR HEELS: Dec. 30 - 11:30 am - ESPN Bank of America Stadium (74,867), Charlotte, N.C. Gamecocks have won three of the last four and six of the last eight meetings.

ON THE AIR

TELEVISION		
National Broadcast	ESPN	
Play-by-Play	Anish Shroff	
Analyst	Mike Golic Jr.	
Sideline	Taylor McGregor	
RADIO		
National Broadcast	Bowl Season Radio	
Play-by-Play		
Analyst	John Denton	
Sideline	Molly Cotton	
Gamecock IMG Sports Network		
Play-by-Play	Todd Ellis	
Analyst	Tommy Suggs	
Sideline	Jamar Nesbit	
Satellite Radio	Sirius 137/XM 190	

QUICK FACTS

Location	Columbia, S.C.
Founded	
Enrollment	
Stadium	Williams-Brice Stadium
Capacity	

COACHING STAFF

Head Coach	Shane Beamer
Alma Mater	Virginia Tech (2000)
Overall Record	6-6 (1st year)
Record at South Carolina	6-6 (1st year)
Offensive Line	
Defensive Backs	Torrian Gray*
Running Backs	Montario Hardesty
Tight Ends	Erik Kimrey*
Assoc. HC/Special Teams Co	ord Pete Lembo
Defensive Line	Jimmy Lindsey
Outside LBs/Defensive Ends	s Mike Peterson
Offensive Coord./QBs	Marcus Satterfield*
Wide Receivers	Justin Stepp
Defensive Coord./Inside LBs	Clayton White
Director of Strength & Cond	itioningLuke Day
Head Football Athletic Train	erClint Haggard

*In the Press Box on Game Day

COMMUNICATIONS

Associate AD/CommunicationsStev	/e Fink
Fink Email finksc@mailbox.	sc.edu
Fink Office803-777	'-7987
Fink Cell)-5268
Fink Twitter@SteveFir	ιk_SID
Associate Communications Dir Kent Re	eichert
Associate Communications Dir Michael De	eBates
Official Website www.gamecocksonlin	e.com
Twitter@Gamec	ockFB:
@Gamecock	FBInfo



Carolina Schedule of Events

SATURDAY, DECEMBER 25

Team travels to Charlotte......All arrive by 6 pm *Coach Beamer media availability at team hotel* 6:30 pm Deadline to request players for Sunday's post-practice media availability - 6 pm (send requests to Steve Fink)

SUNDAY, DECEMBER 26

MONDAY, DECEMBER 27

TUESDAY, DECEMBER 28

Players' Community Event	9-9:45 am
Second Harvest Food Bank, 500 Spratt Stre	et #B
Practice – Charlotte Christian School	10:55 am
No media availability	
Coaches Reception Presented by Truist	5:30-7 pm
The Grand Bohemian Hotel, 201 W. Trade S	treet
Players Shopping Spree,	6-7:30 pm
Belk - SouthPark Mall, 4400 Sharon Road	

WEDNESDAY, DECEMBER 29

Media Day	10-11 am
Charlotte Convention Center, 501 S. Colleg	ge Street
Spouses' Outing	10 am- 2 pm
Belk - SouthPark Mall Children's Outing	10 am-4 pm
Dave & Buster's, 8361 Concord Mills Blvd.	
Team Walkthru - Bank of America Stadium.	12:15 pm
No media availability	

THURSDAY, DECEMBER 30

2021 Duke's Mayo Bowl	11:30 am
Bank of America Stadium, 800 S. Mint Street	
Team returns to Columbia	Post-game

Note-All times subject to change.

Credits: The 2021 South Carolina Duke's Mayo Bowl Media Guide was designed, written, compiled and edited by Steve Fink, Associate Athletics Director/Communications and Public Relations, with assistance from Kent Reichert and Michael DeBates. This guide is meant to serve as a supplement to the 2021 South Carolina Football Media Guide. Information is as of December 15, 2021. Photography provided by Juan Blas, Jenny Dilworth, Allen Sharpe and Wes Wilson. **On the Cover:** The front cover features (clockwise from the top) Jabari Ellis, ZaQuandre White, Parker White, Aaron Sterling, Jaylan Foster and Josh Vann, surrounding head coach Shane Beamer.

Hotel Information

The South Carolina football team and official travel party will headquarter at the **Hilton Charlotte Uptown**, located at 222 E. 3rd Street. Contact Kristen Lew (704) 444-5742 or kristen.lew@ hiltoncentercity.com. The North Carolina team and official travel party will stay at **The Westin Charlotte**, located at 601 S. College Street. Contact Natalie Yaspo (704) 335-2025 or Natalie.Yaspo@ marriott.com. The media hotel is the **Charlotte Marriott City Center**, located at 100 W. Trade Street. Phone: (704) 333-9000.

South Carolina Communications

Steve Fink, South Carolina Associate Athletics Director/Communications and Public Relations, **Kent Reichert**, Associate Director, and **Michael DeBates**, Associate Director, will accompany the team to Charlotte. Fink can be reached via cell phone at 803-240-5268 or email at finksc@mailbox.sc.edu. Reichert's cell number is 734-548-0878 and his email is kentr2@mailbox.sc.edu. DeBates' cell number is 712-348-5863 and his email is mdebates@mailbox.sc.edu.

Practices and Interviews

While in Charlotte, South Carolina will practice at **Charlotte Christian School**, located at 7301 Sardis Road. Head coach Shane Beamer will be available for a brief in-person media opportunity in the lobby of the team hotel in Charlotte on Saturday, Dec. 25, at 6:30 pm. Requested and approved players will be available following the practice on Sunday, Dec. 26, in a gaggle format. Please notify Steve Fink by 6 pm on Dec. 25 to request a specific player. Assistant coaches are not available for media interviews. Media members will be allowed to shoot the team stretch and the first few periods of practice (number TBD) on Monday, Dec. 27. Head coach Shane Beamer and five selected players will be available at the media day event in the Convention Center on Wednesday, Dec. 29. The post-game press conference will be conducted via Zoom. North Carolina will practice at **Providence Day School**, located at 5800 Sardis Road.

North Carolina Communications

For questions regarding North Carolina Football, contact either **Jeremy Sharpe**, Director of Football Communications, at 520-275-9895 or jsharpe7@unc.edu or **Mark Kimmel**, Associate Communications Director, 919-619-3344 or mkimmel@unc.edu.

Duke's Mayo Bowl Communications

For media inquiries pertaining to the Duke's Mayo Bowl, please contact **Miller Yoho**, Director of Communications and Marketing at miller@charlottesports.org or at 704-644-4047. For credentials or press box information, please contact **Frank Kay**, Director of Media Relations, by email at fkay@charlottesports.org or at 704-534-1617.

Carolina Football Communications Staff



Steve Fink Associate AD Communications/PR



Kent Reichert Associate Director Communications/PR



Michael DeBates Associate Director Communications/PR

		So	uth Caroli	na E	Bowl S	Score	board (9-1	4)	
Date	Bowl	Site	Opponent	Result	Score	Attend.	Head Coach	Record	Notes
Jan. 01, 1946	Gator	Jacksonville	Wake Forest	Lost	14-26	7,362	Johnnie McMillan	2-4-3	First bowl appearance
Dec. 30, 1969	Peach	Atlanta	West Virginia	Lost	3-14	48,452	Paul Dietzel	7-4	ACC Champion
Dec. 20, 1975	Tangerine	Orlando	Miami (Ohio)	Lost	7-20	20,247	Jim Carlen	7-5	Carlen's first team
Dec. 28, 1979	Hall of Fame	Birmingham	Missouri	Lost	14-24	62,785	Jim Carlen	8-4	First eight-win season
Dec. 29, 1980	Gator	Jacksonville	Pittsburgh	Lost	9-37	72,287	Jim Carlen	8-4	Rogers wins Heisman
Dec. 28, 1984	Gator	Jacksonville	Oklahoma State	Lost	14-21	82,138	Joe Morrison	10-2	Fire Ants & Black Magic
Dec. 31, 1987	Gator	Jacksonville	LSU	Lost	13-30	82,119	Joe Morrison	8-4	Black Magic returns
Dec. 28, 1988	Liberty	Memphis	Indiana	Lost	10-34	39,210	Joe Morrison	8-4	Started season 6-0
Jan. 02, 1995	Carquest	Miami	West Virginia	Won	24-21	50,833	Brad Scott	7-5	First bowl win
Jan. 01, 2001	Outback	Татра	Ohio State	Won	24-7	65,229	Lou Holtz	8-4	SEC's biggest turnaround
Jan. 01, 2002	Outback	Татра	Ohio State	Won	31-28	66,249	Lou Holtz	9-3	Back-to-back bowl wins
Dec. 30, 2005	Independence	Shreveport	Missouri	Lost	31-38	41,332	Steve Spurrier	7-5	Spurrier's first team
Dec. 29, 2006	Liberty	Memphis	Houston	Won	44-36	56,103	Steve Spurrier	8-5	Highest scoring bowl game
Jan. 01, 2009	Outback	Татра	lowa	Lost	10-31	55,117	Steve Spurrier	7-6	Return to New Year's Day bowl
Jan. 02, 2010	Papajohns.com	Birmingham	Connecticut	Lost	7-20	45,254	Steve Spurrier	7-6	First coach to four bowl games
Dec. 31, 2010	Chick-fil-A	Atlanta	Florida State	Lost	17-26	72,217	Steve Spurrier	9-5	SEC Eastern Division Champs
Jan. 02, 2012	Capital One	Orlando	Nebraska	Won	30-13	61,351	Steve Spurrier	11-2	Most wins in school history
Jan. 01, 2013	Outback	Татра	Michigan	Won	33-28	54,527	Steve Spurrier	11-2	Back-to-back 11-win seasons
Jan. 01, 2014	Capital One	Orlando	Wisconsin	Won	34-24	56,629	Steve Spurrier	11-2	Highest final ranking in history
Dec. 27, 2014	Independence	Shreveport	Miami (Fla.)	Won	24-21	38,242	Steve Spurrier	7-6	Seventh-straight winning season
Dec. 29, 2016	Birmingham	Birmingham	USF	Lost	39-46 OT	31,229	Will Muschamp	6-7	First overtime bowl game
Jan. 01, 2018	Outback	Татра	Michigan	Won	26-19	45,687	Will Muschamp	9-4	Overcame 16-point deficit
Dec. 29, 2018	Belk	Charlotte	Virginia	Lost	0-28	48,263	Will Muschamp	7-6	Blanked for 1st time since 2006
Dec. 26, 2020	Gasparilla	Татра	UAB	DNP	-	-	Mike Bobo (Interim) 2-8	Cancelled due to COVID-19

1995 Carquest- Steve Taneyhill 2001 Outback - Ryan Brewer 2002 Outback - Phil Petty 2006 Liberty - Blake Mitchell 2012 Capital One - Alshon Jeffery 2013 Outback - Ace Sanders 2014 Capital One - Connor Shaw 2014 Independence -

Pharoh Cooper/Skai Moore 2018 Outback - Jake Bentley South Carolina Bowl MVPs



Ryan Brewer



Ace Sanders

OUTBAC



Connor Shaw



Pharoh Cooper



BOWL RECORDS

		Most Points Scored
1. 2	44 39	vs Houston (2006 Liberty) vs USF (2016 Birmingham)
3.	34	vs Wisconsin (2014 Capital One)
		Most First Downs
1. 2. 3.	27 25 22	vs USF (2016 Birmingham) vs Houston (2006 Liberty) vs Florida State (2010 Chick-fil-A)
		Most Rushing Attempts
1. 2. 3.	51 47 45	vs Ohio State (2001 Outback) vs Missouri (1979 Hall of Fame) vs Michigan (2013 Outback)
		Most Yards Rushing
1. 2. 3.	218 189 148	vs Ohio State (2001 Outback) vs Houston (2006 Liberty) vs West Virginia (1995 Carquest)

South Carolina Team Bowl Records	South Caro	lina Team	Bowl Records
----------------------------------	------------	-----------	---------------------

		Most Pass Attempts	[
1. 2. 3.		vs Iowa (2009 Outback) vs LSU (1987 Gator) vs USF (2016 Birmingham)	
		Most Pass Completions	
1. 2. 3.	32 28 26 26	vs USF (2016 Birmingham) vs LSU (1987 Gator) vs Iowa (2009 Outback) vs West Virginia (1995 Carquest)	
		Most Interceptions Thrown	
1. 2.	4 3	vs LSU (1987 Gator) Five times	
		Most Yards Passing	
1. 2. 3.	390 323 321	vs USF (2016 Birmingham) vs Houston (2006 Liberty) vs Wisconsin (2014 Capital One)	
		Most Touchdown Passes	
1.	4 4 4	vs Houston (2006 Liberty) vs Michigan (2013 Outback) vs Wisconsin (2014 Capital One)	

Opponent Team Bowl Records

		Most Points Scored
1. 2. 3.	46 38 37	vs USF (2016 Birmingham) vs Missouri (2005 Independence) vs Bitteburgh (1980 Cater)
5.	57	vs Pittsburgh (1980 Gator) Most First Downs
1. 2. 3.	28 27 24 24	vs Virginia (2018 Belk) vs Houston (2006 Liberty) vs USF (2016 Birmingham) vs Wake Forest (1946 Gator)
		Most Rushing Attempts
1. 2. 3.	79 60 52	vs West Virginia (1969 Peach) vs Miami (Ohio) (1975 Tangerine) vs Missouri (1979 Hall of Fame)
		Most Yards Rushing

		Most Pass Attempts
1. 2. 3.	45 43 42	vs Michigan (2018 Outback) vs Missouri (2005 Independence) vs Oklahoma State (1984 Gator)
		Most Pass Completions
1. 2.	27 25 25	vs Houston (2006 Liberty) vs Michigan (2013 Outback) vs Oklahoma State (1984 Gator)
		Most Interceptions Thrown
1. 3.	3 3 2	vs Wisconsin (2014 Capital One) vs Pittsburgh (1980 Gator) Three times
		Most Yards Passing
	392 341 324	vs Houston (2006 Liberty) vs Michigan (2013 Outback) vs Ohio State 2002 Outback)
		Most Touchdown Passes
1.	3	Four times

		Most Plays
1. 2. 3.	84 80 77 77	vs LSU (1987 Gator) vs LSU (1987 Gator) vs USF (2016 Birmingham) vs. West Virginia (1995 Carquest)
		Most Yards Total Offense
1. 2. 3.	512 481 438	vs Houston (2006 Liberty) vs USF (2016 Birmingham) vs Wisconsin (2014 Capital One)
		Most Penalties
1. 2. 3.	10 9 8	vs. Iowa (2009 Outback) vs Houston (2006 Liberty) vs Ohio State (2002 Outback)
		Most Yards Penalized
1. 2.	100 93	vs Iowa (2009 Outback) vs Houston (2006 Liberty) vs Michigan (2018 Outback)

		Most Plays					
1. 2.	85	vs Oklahoma State (1984 Gator)					
z. 3.	83 80	vs Missouri (2005 Independence) vs USF (2016 Birmingham)					
		Most Yards Total Offense					
1.	575	vs Indiana 1988 (Liberty)					
2.	527	vs Houston (2006 Liberty)					
3.	504	vs Missouri (2005 Independence)					
	Most Penalties						
1.	11	vs Pittsburgh (1980 Gator)					
2.	10	vs LSU (1987 Gator)					
	10	Nebraska (2012 Capital One)					
		Most Yards Penalized					
1.	107	vs LSU (1987 Gator)					
2.	87	vs Missouri (2005 Independence)					
3.	73	vs Pittsburgh (1980 Gator)					

South Carolina Individual Bowl Records

Rushes: 27, George Rogers vs Pittsburgh (1980 Gator) Yards Rushing: 133, George Rogers vs Missouri (1979 Hall of Fame) Longest Run: 64, Connor Shaw vs Michigan (2013 Outback) Passes Attempted: 47, Todd Ellis vs LSU (1987 Gator) Passes Completed: 32, Jake Bentley vs USF (2016 Birmingham) Yards Passing: 390, Jake Bentley vs USF (2016 Birmingham) Touchdowns: 3, Ryan Brewer vs Ohio State (2001 Outback) Points: 18, Ryan Brewer vs Ohio State (2001 Outback) Points: 18, Ryan Brewer vs Ohio State (2001 Outback) Touchdowns Passing: 4, Blake Mitchell vs Houston (2006 Liberty) TDs Accounted For: 5, Connor Shaw vs Wisconsin (2014 Capital One) Longest Pass Completion: 78, twice: Connor Shaw to Alshon Jeffery vs Nebraska (2012 Capital One); Dylan Thompson to Pharoh Cooper

vs Miami (2014 Independence)

Pass Receptions: 14, Deebo Samuel vs USF (2016 Birmingham)
Yards Receiving: 191, Sidney Rice vs Missouri (2005 Independence)
Yards Total Offense: 381, Jake Bentley vs USF (2016 Birmingham)
Punts: 9, Rodney Price vs Indiana (1988 Liberty)
Punting Yards: 338, Rodney Price vs Indiana (1988 Liberty)

Punting Average: 47.7, Tyeler Dean vs Ohio State (2002 Outback) Longest Punt: 70, Tyeler Dean vs Ohio State (2002 Outback) Interceptions: 2, twice: Deandre' Eiland vs Ohio State (2001 Outback); Skai Moore vs Wisconsin (2014 Capital One)


Longest INT Return: 90, Dutch Brembs vs Wake Forest (1946 Gator)
Punt Returns: 3, 4 times, last: Chris Lammons vs Michigan (2018 Outback)
Punt Return Yards: 66, Ace Sanders vs Michigan (2013 Outback)
Longest Punt Return: 63, Ace Sanders vs Michigan (2013 Outback)
Longest Kickoff Return: 62, Shi Smith vs Virginia (2018 Belk)
Field Goals: 2, twice: Collin Mackie vs LSU (1987 Gator); Parker White vs Michigan (2018 Outback)

Longest Field Goal: 49, Collin Mackie vs LSU (1987 Gator) Longest Scoring Run: 17, Rico Dowdle vs Michigan (2018 Outback) Longest Scoring Pass: 78, Dylan Thompson to Pharoh Cooper vs Miami (2014 Independence)

Longest Scoring Play: 90-yard interception return, Dutch Brembs vs Wake Forest (1946 Gator)

2021 SOUTH CAROLINA DUKE'S MAYO BOWL GUIDE

THE OPPONENT



NORTH CAROLINA

6-6 Overall; 3-5 ACC

Head Coach Alma Mater	
North Carolina Record	
Career Record	265-137-1 (33rd year)
Football Contact	Jeremy Sharpe
Email	jsharpe7@unc.edu
Cell	
Official Website	www.goheels.com
Twitter	@UNCFootball

Tar Heels Schedule

Sept. 3	at Virginia Tech*	L, 10-17
Sept. 11	vs Georgia State	W, 59-17
Sept. 18	vs Virginia*	W, 59-39
Sept. 25	at Georgia Tech*	L, 22-45
Oct. 2	vs Duke*	
Oct. 9	vs Florida State*	L, 25-35
Oct. 16	vs Miami*	W, 45-42
Oct. 30	at Notre Dame	L, 34-44
Nov. 6	vs Wake Forest	W, 58-55
Nov. 11	at Pittsburgh*	(OT) L, 23-30
Nov. 20	vs Wofford	W, 34-14
Nov. 26	at NC State*	L, 30-34
Dec. 30	vs South Carolina	
	Duke's Mayo Bowl	

*-ACC Game

Series Capsule

Series History	UNC leads 35-19-4
In Columbia	UNC leads 14-10-1
In Chapel Hill	UNC leads 18-8-3
At Neutral Sites	UNC leads 3-1-0
First Meeting (1903 in Co	lumbia) UNC 17, SC 0
Last Meeting (2019 in Cha	arlotte)UNC 24, SC 20
Last SC Win (2015 in Char	lotte)SC 17, UNC 13
Last 5 Games	SC 3, UNC 2
Last 10 Games	SC 7, UNC 3
Beamer vs. North Carolina	a 0-0
Brown vs. South Carolina	

Series Superlatives

Most Points - South Carolina	
	SC 35, UNC 21
Most Points - North Carolina	
	UNC 48, SC 0
Most Points - Combined	
	SC 32, UNC 27
Biggest Margin Victory - SC	
	SC 27, UNC 5
Biggest Margin Victory - UNC	
	UNC 48, SC 0
Longest Winning Streak - SC	5 (1967-74)
Longest Winning Streak - UNC	5 (1903-11)
Current Streak UNC has	won 1 in a row

BATTLE OF THE CAROLINAS: The two flagship universities of the Carolinas - South Carolina and North Carolina - renew its rivalry on Thursday, Dec. 30, in the Duke's Mayo Bowl. This will mark the 59th meeting on the gridiron between these two bordering schools. North Carolina holds a 35-19-4 advantage in the all-time series, including a 3-1 mark when the game has been played at a neutral site. However, South Carolina has won three of the last four contests and six of the last eight overall.

BEAMER VERSUS THE HEELS: This will mark South Carolina head coach Shane Beamer's first meeting against the Tar Heels as a head coach.

MACK ATTACKS THE GAMECOCKS: North Carolina head coach Mack Brown is 2-3 against the Gamecocks, with the first four games coming during his first stint in Chapel Hill. The Gamecocks defeated the Tar Heels by scores of 31-10, 27-20 and 27-5 from 1988-90, before Brown and the Tar Heels tallied a 21-17 win during the 1991 season. Brown led UNC to a 24-20 win over Will Muschamp's Gamecocks to kick off the 2019 season in Charlotte.

THE LAST TIME THEY MET: True freshman quarterback Sam Howell threw for 245 yards and two touchdowns, Myles Wolfork had two late fourth quarter interceptions and North Carolina battled back to defeat South Carolina 24-20 on August 31, 2019 in Charlotte. The game marked Mack Brown's return to the sideline following a five-year hiatus. Howell capped second half drives of 98 and 95 yards with a 22-yard TD strike to Dyami Brown and a 17-yard scoring toss to Beau Corrales to give Brown his first win since 2013, when he coached at Texas. South Carolina held a 20-9 advantage heading into the final period, but was unable to secure the win. Attendance was 52,183.

THE LAST GAMECOCK WIN: The Gamecocks and Tar Heels opened the 2015 season at Charlotte's Bank of America Stadium on Sept. 3, with South Carolina posting a 17-13 win. The Tar Heels took a 13-10 lead into intermission, but **Shon Carson** broke a 48-yard run to paydirt early in the fourth quarter for the only score in the second half, lifting the Gamecocks to victory. Linebacker **Skai Moore** intercepted a pair of passes in the end-zone, including one in the game's final minutes to preserve the win. South Carolina did most of its damage on the ground, rushing for 254 yards. The announced attendance was 51,664.

CAROLINA ON MY MIND: The Gamecocks have 14 players on the current roster who played their high school ball in the state of North Carolina. Four players list Charlotte as their hometown - **Eric Douglas** played at Mallard Creek, **Jovaughn Gwyn** played for Harding University, **Jake Helfrich** prepped at Providence Day and **Jaylen Nichols** went to Myers Park. Others from the Tar Heel State include: **Nick Muse** (Belmont), **Mohamed Kaba** (Clinton), **Rick Sandidge** (Concord); **Nick Barrett** (Goldsboro), **Jalen Brooks** (Harrisburg), **Traevon Kenion** (Monroe); **Spencer Eason-Riddle** (Raleigh); **Sherrod Greene** (Rocky Mount); **Mitch Jeter** (Salisbury) and **Jaylin Dickerson** (Southern Pines).

NON-CONFERENCE SUCCESS: The Gamecocks are 35-12 in their last 47 non-conference games, with seven of the 12 losses coming against Clemson. Carolina is 3-1 in non-conference action in 2021 with wins over Eastern Illinois (46-0), East Carolina (20-17) and Troy (23-14) and a loss to Clemson.

By the Numbers

	SC	UNC
Record	6-6	6-6
Points/Game	21.3	36.4
Opp. Points/Game	24.2	31.6
Rushing Attempts	417	484
Yards Rushing/Game	121.8	219.7
Yards Per Rush	3.5	5.4
Opp. Rushing Attempts	456	453
Opp. Yards Rush/Game	178.9	169.9
Opp. Yards/Rush	4.7	4.5
Passes Attempted	345	361
Passes Completed	199	225
Yards Pass/Game	197.8	259.9
Opp. Passes Attempted	315	370
Opp. Passes Completed	184	222
Opp. Yards Pass/Game	178.8	237.7
Total Plays	762	845
Total Offense	3835	5755
Avg. Yards/Game	319.6	479.6
Avg. Yards/Play	5.0	6.8
Opp. Total Plays	771	823
Opp. Total Offense	4292	4891
Opp. Total Yards/Game	357.7	407.6
Opp. Total Yards/Play	5.6	5.9
3rd Down Conv.	34%	45%
Opp. 3rd Down Conv.	42%	41%
4th Down Conv.	14-28	10-19
Opp. 4th Down Conv.	4-9	10-17
Avg. Poss. Time/Game	30:06	29:13

GAMES PLAYED VS. SOUTH CAROLINA

Clemson	118
Georgia	74
North Carolina	
North Carolina State	
Wake Forest	
The Citadel	51

SC-UNC LAST 10 GAMES PLAYED						
Year	Date	W/L	Score	H/A		
1981	10/24	W	31-13	А		
1983	09/03	L	8-24	Н		
1988	09/03	W	31-10	Н		
1989	11/11	W	27-20	Α		
1990	09/08	W	27-5	Н		
1991	11/16	L	17-21	Α		
2007	10/13	W	21-15	А		
2013	08/29	W	27-10	Н		
2015	09/03	W	17-13	Ν		
2019	08/31	L	20-24	Ν		

THERE'S A CONNECTION: North Carolina defensive coordinator Jay Bateman was Pete Lembo's DC for nine years at Lehigh, Elon and Ball State. Lembo coaches special teams for the Gamecocks.

WHEN WILL I SEE YOU AGAIN? The Gamecocks and Tar Heels are scheduled to meet at Bank of America Stadium again to kick off the 2023 season on Sept. 2, 2023. The teams also have a home-andhome series booked for later in the decade, with the Tar Heels coming to Columbia in 2028, then the Gamecocks making the return trip to Chapel Hill in 2029.

2021 SEC Standings

EASTERN	DIVISION
---------	----------

					1010			
	SEC	PCT	PF	PA	ALL	PCT	PF	PA
Georgia	8-01	.000	321	66	12-1	.923	5121	24
Kentucky	5-3	.625	219	195	9-3	.750	400 2	265
Tennessee	4-4	.500	278	269	7-5	.583	4663	530
S. Carolina	3-5	.375	167	230	6-6	.500	2562	91
Missouri	3-5	.375	181	288	6-6	.500	3564	16
Florida	2-6	.250	211	212	6-6	500	382 3	519
Vanderbilt	0-8	.000	109	317	2-10	.167	1894	130

WESTERN DIVISION

 SEC
 PCT
 PF
 PA
 ALL
 PCT
 PF
 PA

 Alabama
 7-1
 .875
 298
 195
 12-1
 .923
 523
 263

 Ole Miss
 6-2
 .700
 246
 247
 -24
 .833
 431
 300

 Arkansas
 4-4
 .500
 210
 .77
 .844
 .667
 378
 288

 Texas A&M
 4-4
 .500
 212
 .70
 8.44
 .607
 378
 288

 Texas A&M
 4-4
 .500
 212
 .70
 8.44
 .607
 378
 288

 Auburn
 .54
 .500
 212
 .70
 8.43
 .501
 375
 .79
 .793
 .78
 .843
 .71
 .703

 Auburn
 .55
 .375
 179
 .704
 .600
 .500
 .525
 .600
 .500
 .525
 .744

The SEC in Bowl Games Lockheed Martin Armed Forces Bowl

Missouri vs Army Fort Worth, Texas - Dec. 22, 8 pm

Union Home Mortgage Gasparilla Bowl Florida vs UCF Tampa, Fla. - Dec. 23, 7 pm

TicketSmarter Birmingham Bowl Auburn vs Houston Birmingham, Ala. - Dec. 28, Noon

AutoZone Liberty Bowl Mississippi State vs Texas Tech Memphis, Tenn. - Dec. 28, 6:45 pm

Duke's Mayo Bowl South Carolina vs North Carolina Charlotte, N.C. - Dec. 30, 11:30 am

TransPerfect Music City Bowl Tennessee vs Purdue Nashville, Tenn. - Dec. 30, 3 pm

TaxSlayer Gator Bowl Texas A&M vs Wake Forest Jacksonville, Fla. - Dec. 31, 11 am

Goodyear Cotton Bowl Alabama vs Cincinnati Arlington, Texas - Dec. 31, 3:30 pm

Capital One Orange Bowl Georgia vs Michigan Miami, Fla. - Dec. 31, 7:30 pm

Outback Bowl Arkansas vs Penn State Tampa, Fla. - Jan. 1, Noon

VRBO Citrus Bowl Kentucky vs Iowa Orlando, Fla. - Jan. 1, 1 pm

Allstate Sugar Bowl Ole Miss vs Baylor New Orleans, La. - Jan. 1, 8:45 pm

TaxAct Texas Bowl LSU vs Kansas State Houston, Texas - Jan. 4, 9 pm

A South Carolina win over North Carolina would...

Be the Gamecocks' seventh win of the season, their high mark since winning seven in 2018.
 Surgers the Gamecocks and the left have been a service of the left have been as a service of the left have bee

◆ Surpass the Gamecocks' win total of the last two seasons combined.

◆ Improve the Gamecocks' record to 36-12 in their last 48 opportunities against non-conference opponents.

◆ Improve the Gamecocks' record in bowl games to 10-14.

YOU ARE LOOKING LIVE: After a two-year hiatus, South Carolina Football returns to postseason action. The Gamecocks (6-6, 3-5 SEC) will square off against the North Carolina Tar Heels (6-6, 3-5 ACC) in the 2021 Duke's Mayo Bowl on Thursday, Dec. 30. Game time is set for 11:30 am ET at Bank of America Stadium (74,867) in Charlotte, N.C.

OVER THE AIRWAVES: ESPN has the national television broadcast with Anish Shroff and Mike Golic Jr. in the booth and Taylor McGregor on the sidelines. Bowl Season Radio has the national radio broadcast with Kershaw, S.C., native Brian Estridge handling the play-by-play and "The Punter" John Denton serving as the analyst. Molly Cotton will be the sideline reporter. Carolina Hall of Famers Todd Ellis and Tommy Suggs handle the call for the Gamecock Radio Network with Jamar Nesbit on the sidelines.

A LITTLE HISTORY: 2021 marks the 128th season of intercollegiate football at the University of South Carolina dating back to 1892. It is the 115th-consecutive year in which South Carolina has competed on the gridiron. The University did not field a team in either 1893 or 1906. Carolina owns an all-time record of 620-601-44, a .508 winning pct.

IT JUST MEANS MORE: The 2021 season marked South Carolina's 30th year in the Southeastern Conference. South Carolina and Arkansas joined the league prior to the 1992 campaign. The Gamecocks earned the SEC Eastern Division title in the 2010 season. The win earlier this season over Vanderbilt was South Carolina's 100th conference victory since joining the SEC. They are 102-139-1 (.424) all-time in SEC regular-season play.

GOING BOWLING: The Gamecocks secured their sixth win of the season against Auburn, positioning themselves for their first bowl appearance since the 2018 season and their 24th overall. The Gamecocks are 9-14 all-time in bowl games, but have won nine of their last 15 after dropping their first eight bowl contests. **Shane Beamer** is the third-straight Gamecock head coach to take the team to a bowl game in his first season.

SAY SO LONG TO THE SUPER SENIORS: The Gamecocks have nine players who will have their eligibility expire after the bowl game. Those nine are Spencer Eason-Riddle, Jabari Ellis, Jaylan Foster, Nick Muse, Carlins Platel, Zeb Noland, Damani Staley, Aaron Sterling and Parker White.

HE GONE: EDGE **Kingsley Enagbare** and running back **ZaQuandre White** have elected to forego the bowl game to prepare for the NFL Draft.

GAMECOCKS IN THE QUEEN CITY: The Gamecocks are no stranger to Bank of America Stadium, as this will be their sixth appearance in the Queen City since 2011. Carolina is 3-2 in those contests, with four of the games being a season opener and the other coming during the bowl season. They defeated East Carolina (2011), North Carolina (2015) and NC State (2017) in season lid-lifters, before falling to Virginia in the 2018 Belk Bowl and to the Tar Heels in the 2019 opener when they played in back-to-back games at BOA Stadium.

BEEN HERE, DONE THAT: The Gamecocks last bowl appearance was played at Bank of America Stadium in Charlotte in the 2018 Belk Bowl. Virginia got the better of it on that Dec. 29 afternoon, defeating the Gamecocks by a 28-0 score.

SEASON IN REVIEW: The Gamecocks had an upand-down campaign in **Shane Beamer's** first year as the head coach. However, coming off a 2-8 season and with Vegas predicting just 3.5 wins, Coach Beamer's squad exceeded nearly everyone's expectations. Carolina got the season started with a pair of non-conference wins over FCS Eastern Illinois and East Carolina, then dropped their first two conference games to Georgia and Kentucky. The Gamecocks alternated wins and losses over the final eight games of the regular season, posting wins over Troy, Vanderbilt, Florida and Auburn, while suffering losses at Tennessee, at Texas A&M, at Missouri and versus Clemson.

FIRST YEAR SUCCESS: Shane Beamer had arguably the most success of any first-year head coach at the FBS level in 2021. Coming off a 2-8 campaign, Beamer led the Gamecocks to a 6-6 record for a three-game improvement. Marshall's Charles Huff and Boise State's Andy Avalos both recorded seven wins, but both of those squads actually had worse records in 2021 than in 2020. Beamer, Huff and Avalos were the only first-year head coaches to log at .500 or better regular season.

ONE FOR THE AGES: Shane Beamer turned in one of the better jobs by a first-year head coach in the SEC since the league was formed in 1933, improving the Gamecocks by three full games from 2020.

Name	School	Year	Final Record	Previous Year	Difference				
Johnny Vaught	Ole Miss	1947	9-2	2-7	+6.0				
Shug Jordan	Auburn	1951	5-5	0-10	+5.0				
Gerry DiNardo	Vanderbilt	1991	5-6	1-10	+4.0				
James Franklin	Vanderbilt	2011	6-7	2-10	+3.5				
Shane Beamer	South Carolina	2021	6-6*	2-8	+3.0				
Ray Graves	Florida	1960	9-2	5-4-1	+3.0				
Billy Kinard	Ole Miss	1971	10-2	7-4	+2.5				
Steve Sloan	Vanderbilt	1973	5-6	3-8	+2.0				
Tommy Tuberville	Ole Miss	1995	6-5	4-7	+2.0				
Sam Pittman	Arkansas	2020	3-7	2-10	+2.0				
Vince Dooley	Georgia	1964	7-3-1	4-5-1	+2.0				

National Polls

Associated Press

	ASSOCIATED	u 1 1 E 5 5	
1.	Alabama (50)	12-1	1535
2.	Michigan (9)	12-1	1480
3.	Georgia	12-1	1408
4.	Cincinnati (3)	13-0	1404
5.	Notre Dame	11-1	1280
6.	Baylor	11-2	1228
7.	Ohio State	10-2	1177
8.	Ole Miss	10-2	1101
9.	Oklahoma State	11-2	1060
10.	Utah	10-3	929
11.	Michigan State	10-2	895
12.	BYU	10-2	866
13.	Pittsburgh	11-2	838
14.	Oklahoma	10-2	807
15.	Oregon	10-3	594
16.	Louisiana	12-1	490
17.	lowa	10-3	446
18.	NC State	9-3	404
19.	Clemson	9-3	395
20.	Wake Forest	10-3	393
21.	Houston	11-2	358
22.	Arkansas	8-4	279
23.	Texas A&M	8-4	171
24.	UTSA	12-1	146
25.	Kentucky	9-3	129

AFCA Coaches

1.	Alabama (54)	12-1	1540
2.	Michigan (5)	12-1	1474
3.	Georgia	12-1	1420
4.	Cincinnati (3)	13-0	1392
5.	Notre Dame	11-1	1266
6.	Baylor	11-2	1204
7.	Ohio State	10-2	1170
8.	Ole Miss	10-2	1134
9.	Oklahoma State	11-2	1036
10.	Michigan State	10-2	903
11.	Utah	10-3	893
12.	Pittsburgh	11-2	886
13.	Oklahoma	10-2	853
14.	BYU	10-2	792
15.	Oregon	10-3	589
16.	lowa	10-3	561
17.	Louisiana	12-1	444
18.	NC State	9-3	436
19.	Wake Forest	10-3	389
20.	Kentucky	9-3	327
21.	Houston	11-2	315
22.	Clemson	9-3	252
23.	Texas A&M	8-4	239
24.	Arkansas	8-4	185
25.	UTSA	12-1	146

WE'RE NOT DEAD YET: The Gamecocks came from behind to win five games this season. Twice they rallied back from 14-0 deficits to beat East Carolina, 20-17, and Auburn, 21-17. The two 14-point come-from-behind wins ties for the seventh-best comeback wins in school history. It's the first time they've come back from two touchdown deficits to claim victory twice in the same season. Carolina has outscored its opponents by a 74-43 margin in the final period, and rallied late to defeat both East Carolina and Vanderbilt in the game's final minute.

THAT'S OUR BALL: The Gamecock defense has been outstanding in forcing turnovers all season. They have forced a turnover in 11of 12 games and two or more turnovers in eight of their 12 contests, including a season-high four against Troy and three each against Georgia, Kentucky and Missouri. For the season, South Carolina has forced 24 turnovers - 15 interceptions and nine fumble recoveries, ranking first in the SEC and tied with Baylor for 12th in the NCAA in turnovers gained. The 15 interceptions have the Gamecocks tied for first in the SEC and tied for 10th in the country.

THE BEST OFFENSE IS A GOOD DEFENSE: The Gamecock defense has scored four times this season, three on pick-sixes and one scoop-and-score. Jordan Burch picked off a pass and rumbled 61 yards to paydirt in the opener against Eastern IIlinois. That was Carolina's first pick-six since Israel Mukuamu went 53 yards for a score at Georgia in 2019 and the first for a Gamecock defensive lineman since Devin Taylor raced 48 yards at Arkansas in 2011. Damani Staley got the Gamecocks on the board with just a minute left in the first half on a 63-yard interception return at East Carolina. David Spaulding went 74 yards with an interception return in the final minute of the first half against Troy. Jabari Ellis recovered a fumble and rambled 18-yards for a score late in the first half vs. Florida. Carolina is 4-0 in games with a defensive score. The four defensive scores lead the SEC and ranks in a tie for sixth in the country.

WE'RE GOING THE OTHER WAY: Carolina has logged 297 interception return yards this season on 14 picks, just 47 yards off the record of 344 return yards, set in 1984 when the squad intercepted 23 passes. The 297 interception return yards is tied for the fifth-most in the NCAA this season.

NO PASSING ZONE: The Carolina pass defense was solid all season. In addition to the 15 interceptions, the Gamecocks surrendered an average of just 178.8 yards through the air, ranking second in the SEC and ninth in the country. The Gamecocks rank 28th in the country in pass efficiency defense.

FOR STARTERS: The Gamecocks have had 39 players make starts this season. Nine have started all 12 games, including Eric Douglas, Jovaughn Gwyn, and Nick Muse on offense, and Jabari Ellis, Kingsley Enagbare, Jaylan Foster, Brad Johnson, Zacch Pickens and Aaron Sterling on defense.

YOU GET A WIN AND YOU GET A WIN AND YOU GET A WIN: The Gamecocks are the only FBS team in the country that can boast three starting quarterbacks with two wins under their belts this season. Luke Doty (2-2), Zeb Noland (2-2) and Jason Brown (2-2) each have two wins as a starter.

TAKING AIM ON A SCHOOL RECORD: Placekicker Parker White has a chance to break a few school records in his final contest. White needs three points to tie Elliott Fry's record of 359 points scored. He needs two field goal attempts to match Collin Mackie's school mark of 98. He also needs three field goals made to tie Mackie's record of 72.

HE ALREADY HAS ONE RECORD: Parker White is the school's all-time leader in games played with 59, surpassing the previous mark of 57, set by linebacker Rodney Paulk (2006-11). White played in every game since the start of the 2017 season until the 2021 regular season finale against Clemson, in which he did not appear.

THE ALL-AMERICAN: Senior safety **Jaylan Foster** was named a Walter Camp second-team All-American and a Phil Steele third-team All-American after tying for the NCAA lead with five interceptions and leading the Gamecocks in tackles.

ALL-SEC: Jaylan Foster was recognized as a firstteam All-SEC selection by the AP, the league's 14 coaches USA TODAY and Phil Steele. **Cam Smith** earned second team All-SEC honors from the AP and ProFootballFocus and was a fourth-teamer from Steele. **Kingsley Enagbare** was first-team All-SEC according to PFF and second-team by Phil Steele. **JuJu McDowell** was a fourth-team selection by Steele as a kick returner. **Jaheim Bell** made PFF's All-SEC second team unit. **Parker White** was a second-teamer according to Steele and a thirdteam pick by PFF. **Josh Vann** earned honorable mention All-SEC honors from PFF.

FRESH FROSH: The Gamecocks had three representatives and four spots accounted for on the SEC Coaches' All-Freshman squad. Redshirt freshman **Tyshawn Wannamaker** and redshirt freshman **Alex Huntley** earned spots on the offensive and defensive line, respectively, while true freshman **Juju McDowell** was a Freshman All-SEC selection at both all-purpose back and return specialist.

Offense

SATT ATTACK: The Gamecock offense is under the direction of offensive coordinator **Marcus Satter-field**. Satterfield most recently was part of Matt Rhule's staff with the Carolina Panthers. He and Coach Beamer first met each other as graduate assistants at Tennessee under head coach Phillip Fulmer. Offensive line coach **Greg Adkins** was on that staff as well.

FO, FO FO: Moses Malone made that saying famous in the 1983 NBA Championship series, and it reappeared in 2021 with the South Carolina quarterback situation, where **Luke Doty**, **Zeb Noland** and **Jason Brown** have each made four starts. All three own 2-2 records as a starter this season. The last time Carolina started three different signal-callers in one year was in 2016 when Perry Orth (3 starts), Brandon McIlwain (3 starts) and Jake Bentley (7 starts) all took a game's first snap. The only other years since the turn of the century that Carolina used three starting quarterbacks in a season came in 2008 (Tommy Beecher-1, Chris Smelley-9 and Stephen Garcia-3) and in 2015 (Connor Mitch-2, Perry Orth-8 and Lorenzo Nunez-2).

LUKE, I WAS YOUR STARTER: Sophomore Luke Doty came out of the spring as the projected starter at quarterback and did nothing to change that early in fall camp. However, he suffered a mid-foot

GAME NOTES

Career Start Chart

Player	'17	'18	'19	'20	'21	All
, Jovaughn Gwyn	-	RS	11	10	12	33
R.J. Roderick	-	5	11	6	10	32
Aaron Sterling	0	4	11	3	12	30
Dylan Wonnum	-	7	7	10	6	30
Sherrod Greene	2	, 13	, 9	1	3	28
Eric Douglas	RS	0	1	10	12	23
Nick Muse		WM	1	10	12	23
Jabari Ellis	JC	RS	1	8	12	23
Kingsley Enagbare	-	0	1	8	12	21
Zacch Pickens			0	o 7	12	19
Josh Vann	-	- 1	3	4	12	19 19
	0	0	5 0	4 8	10	19
Damani Staley	-		-			
Jaylan Foster	RS	0	0	5	12	17
Kevin Harris	-	-	0	10	5	15
Brad Johnson	0	2	RS	1	12	15
Xavier Legette	-	-	3	6	4	13
Jakai Moore	-	-	2	6	3	11
Darius Rush	-	RS	0	0	11	11
Jalen Brooks	-	W	W	4	6	10
Jaylen Nichols	-	-	4	0	6	10
Cam Smith	-	-	RS	3	7	10
Jazston Turnetine	-	JC	JC	3	7	10
Vershon Lee	-	-	-	1	8	9
Dakereon Joyner	-	RS	0	2	6	8
Marcellas Dial	-	-	JC	JC	6	6
Luke Doty	-	-	-	2	4	6
Carlins Platel	А	А	А	RS	6	6
T. Wannamaker	-	-	-	RS	6	6
ZaQuandre White	RS	FSU	JC	-	6	6
David Spaulding	-	-	RS	GSU	5	5
Jaheim Bell	-	-	-	0	4	4
Jason Brown	RS	SF	SF	SF	4	4
Zeb Noland	ISU	ISU	NDS	NDS	4	4
Tonka Hemingway		-	-	3	0	3
Mohamed Kaba	-	-	RS	3	0	3
Hot Rod Fitten	-	-	RS	2	0	2
Traevon Kenion	-	-	RS	0	2	2
Hank Manos	-	1/RS	1	0	0	2
Juju McDowell	-	_	-	_	2	2
M.J. Webb	RS	0	0	2	0	2
Ahmarean Brown	_	-	GT	GT	1	1
Jahmar Brown	-	-	0	RS	1	1
Jaylin Dickerson	RS	0	RS	0	1	1
E.J. Jenkins	RS	SF	SF	SF	1	1
Note: South Carolina Star RS-Redshirt JC-Junior College A-Assumption FSU-Florida State GSU-Georgia Southern GW-Gardner-Webb GT-Georgia Tech ISU-Iowa State NDS-North Dakota State WM-William & Mary W-Wingate			51	51	-	-
SF-St. Francis (Pa)						

sprain in his left foot on August 13 and was sidelined for the first two games. He made his 2021 debut at Georgia in relief of an injured Zeb Noland and was the starter for the next four weeks, posting a 2-2 record with wins over Troy and Vanderbilt. He re-injured the foot in the win over Vanderbilt and underwent season-ending surgery on Oct. 21. For the season, he was 86-for-143 (60.1 pct.) for 975 yards with five TDs and three interceptions.

THE MOVIE RIGHTS ARE UP FOR GRABS: In what could be taken straight from a Hollywood script, Zeb Noland transitioned from graduate assistant to active player during preseason camp following a foot injury to Luke Doty, and started each of the first three games, winning two. Noland, who began his career at Iowa State, then transferred to North Dakota State where he played behind his best friend, Trey Lance, joined the Carolina staff as a G.A. in late May with one year of eligibility left. When Doty was first injured in August, the wheels were put into motion to get Noland back on the field for one final season. His first practice came on Aug. 17, one day after his 24th birthday. He made his fourth start of the season at Texas A&M, but suffered a meniscus tear in his right knee and underwent a minor surgical procedure on Oct. 26.

THE LONG AND WINDING ROAD: Zeb Noland began his career at lowa State. In two seasons in Ames (2017-18), he completed 106-of-176 passes (60.2 pct.) for 1,255 yards with six touchdowns and two picks in nine contests. His best performance came against Oklahoma on Sept. 15, 2018, when he completed 25-of-36 passes for 360 yards with two touchdowns. He played in seven games in the spring of 2021 for the North Dakota State Bison, completing 51-of-100 passes for 721 yards with five touchdowns and six interceptions.

COLONEL ZEBULIAH: Zeb Noland is 2-2 as the Gamecock starting quarterback with wins over Eastern Illinois and East Carolina. He became the first signal-caller to post victories in each of his first two starts since Jake Bentley in 2016. He is 50-for-89 (56.2 pct.) for 608 yards with six touchdowns and one interception in a Gamecock uniform. He threw four touchdown passes in his Gamecock debut against Eastern Illinois, the most for a Carolina QB since Bentley threw for five TDs at Clemson in 2018. He completed a 61-yard pass to Josh Vann on the first offensive series at Georgia, but cut his finger when had his hand stepped on early in the contest and was unable to continue in that game. He did not play again until replacing Luke Doty for the final drive against Vanderbilt and added another chapter to the fairy tale story.

ZEB TO THE RESCUE: Backup quarterback **Zeb Noland** was on the field for just 59 seconds of the Gamecocks' 21-20 win over Vanderbilt, but he made every second count. He completed 5-of-8 passes for 75 yards, including a 9-yarder to **Xavier Legette** with 37 seconds remaining for the gamewinner. It was Noland's first action since leaving the Georgia game in week 3 with a hand injury.

THE UNSINKABLE JASON BROWN: Jason Brown, a transfer from FCS-level St. Francis (Pa.), joined the squad in the spring to compete in the quarterback room. He began the season as the third-string signal-caller, but following a season-ending injury to Luke Doty and with Zeb Noland out following minor knee surgery, Brown was elevated to QB1 and made his first FBS start against Florida and his first overall since 2019. He started the final four games, posting wins over Florida and Auburn.

WHAT CAN BROWN DO FOR YOU?: A redshirt senior with one year of eligibility remaining, Jason Brown played in 18 games including a dozen starts for the St. Francis (Pa.) Red Flash in 2018-19, completing 253-of-411 passes (61.6 pct.) for 3,124 yards with 28 TDs and just six INTs. Prior to his first start against Florida, he saw limited duty this season, getting in second-half action in the season opener against Eastern Illinois (4-of-5, 45 yards), for one snap at Georgia, then seeing his most extensive duty at Texas A&M (8-of-14, 84 yards, 1 TD, 2 INT). For the season, he was 60-of-108 (55.6 pct.) for 721 yards with eight touchdowns and six picks. He threw a season-high three touchdowns versus Auburn. Brown has elected to try the transfer portal again and will not play in the bowl game.

BACKFIELD IN MOTION: First-year running backs coach **Montario Hardesty** inherited a talented room that includes **Kevin Harris, MarShawn Lloyd, Juju McDowell** and **ZaQuandre White**, four viable options to carry the pigskin. All have had their opportunities this season, with the carries ranging from a team-high 121 for Harris to 88 for White, 64 for Lloyd and 47 for McDowell. White has started six times this season while Harris has five starts and McDowell has two. White has led the team in rushing in six games, while Harris has led in four and McDowell in one. The Gamecocks logged three of their four longest runs of the year against Florida with White (54), Lloyd (40) and Harris (39) all breaking off explosive plays.

ZIS THE X-FACTOR: ZaQuandre White, who began his career at Florida State, has a team-leading 583 rushing yards on 88 carries, an impressive 6.6-yard average. After rushing for 128 yards in the season opener against Eastern Illinois, he had 10 carries for 39 yards over the next two contests, then did not have a carry in three-straight games before leading the team with a 12-carry, 65-yard performance against Vandy and an eight-carry, 59-yard effort at Texas A&M. He notched his second career 100-yard day with a 13-carry, 111-yard effort against Florida and led the team with 99 yards on 16 carries versus Auburn. He is fifth on the squad with 19 pass receptions for 202 yards as well. White has elected to forego the bowl game in order to prepare for the NFL Draft.

SINGLE-SEASON RUSHING AV	/ERAGE (Min. 40 Att.)
1. Steve Wadiak (1948)	8.2 (51 for 420)
2. Mike Caskey (1954)	6.7 (83 for 556)
3. Carl Brazell (1955)	6.6 (46 for 305)
ZaQuandre White (2021)	6.6 (88 for 583)

HARRIS HAS MADE HISTORY: Junior Kevin Harris burst onto the scene a year ago, rushing for 1,138 yards in just 10 games, earning first-team All-SEC accolades while leading the conference in rushing. He entered the season as the school's career leader in rushing average per carry at 6.4 for those backs with at least 1,000 career rushing yards. Harris was slowed in fall camp after have a minor procedure on his back over the summer, was not dressed for the opener due to illness and has been slowed by an ankle injury. He had just 237 yards rushing on 70 carries. 3.4 vards per tote, through eight games. The bye week did him well, as he looked like the Harris of 2020 against Florida, rushing 16 times for 128 yards, an average of 8.0 yards per carry. Harris leads the team with 121 carries, rushing for 477 yards. He ranks 23rd in school history with 1,794 career rushing yards. Rob DeBoer is 22nd with 1,810. He is tied for eighth on the school's all-time list with 22 rushing touchdowns.

HARRIS FINDS THE END ZONE: After scoring 15 rushing touchdowns a season ago, **Kevin Harris** reached the end zone twice at Tennessee, and added his third of the season at Missouri. Harris ranks tried for eighth on Carolina's all-time rushing touchdowns list with 22.

GAME NOTES

RUSHING TOUCHDOWNS-CAREER

RUSHING TOUCHDOWINS-CAREER	
1. Marcus Lattimore (2010-12)	
2. George Rogers (1977-80)	
Harold Green (1986-89)	
4. Brandon Bennett (1991-94)	27
Andrew Pinnock (1999-02)	27
6. Jeff Grantz (1973-75)	26
7. Cory Boyd (2003-07)	23
8. Jay Lynn Hodgin (1972-74)	22
Mike Davis (2012-14)	22
Kevin Harris (2019-21)	22

THAT WILL DO 'ER, LLOYD: Gamecock fans waited patiently for the debut of **MarShawn Lloyd**, who suffered a knee injury on the second day of fall camp in 2020. Lloyd was a highly-regarded talent when he joined the squad. He responded with a team-high 14 carries for 55 yards in his debut against Eastern Illinois. He had a career-best 40yard burst against Florida and has 64 carries for 228 yards this season with one touchdown.

JUJU ON THAT BEAT: Freshman running back Juju McDowell brings a different dimension to the attack with his quickness and toughness despite his small stature. He had his best game at East Carolina when he rushed for a game-high 71 yards on 11 carries, including 46 yards on seven totes in the deciding fourth quarter. He also logged a 63-yard kickoff return, setting up the game-tying score. That kick return was the longest for a Gamecock since Deebo Samuel raced 90 yards to paydirt on the opening kick against Ole Miss in 2018. For the

2021 Carolina Rankings

Category Scoring Offense	Avg./No. 21.3	SEC 13	NCAA 109
Rushing Offense	121.8	12	104
Passing Offense	197.8	13	96
Passing Efficiency	128.21	11	91
Total Offense	319.6	13	116
Scoring Defense	24.2	7	48
Rushing Defense	178.9	11	99
Passing Defense	178.8	2	9
Pass Eff. Defense	121.80	3	28
Total Defense	357.7	6	44
Kickoff Returns	23.95	6	27
Opp. Kickoff Returns	18.33	4	25
Punt Returns	9.38	7	51
Opp. Punt Returns	11.55	12	120
Net Punting	40.07	6	50
Fumbles Recovered	9	1	22
Fumbles Lost	12	14	122
Passes Intercepted	15	1	10
Passes Had Intercepte		8	77
Turnovers Gained	24	1	12
Turnovers Lost	23	14	122
Turnover Margin	0.08	6	60
Sacks	1.83	12	87
Sacks Allowed	2.42	10	81
Tackles for Loss	4.6	13	107
Tackles for Loss Allow		13	105
3rd Down Percentage	.338	13	110
Opp. 3rd Down Pct.	.421	12	103
4th Down Percentage	.483	12	80
Opp. 4th Down Pct.	.444	6	39
Penalties/Game	6.00	6	61
Penalty Yards/Game	48.08	6	46
Time of Possession	30:06	8	58

season, he has rushed 47 times for 196 yards. He also leads the team with 15 kickoff returns for 394 yards, a 26.3-yard average. McDowell was named to the SEC All-Freshman team by the league's coaches as both an all-purpose back and as a return specialist.

JUST GIVE ME THE BALL: With the clock winding down in the first half and the Gamecocks on the doorstep to tie the Auburn game, they turned to converted offensive lineman **Trai Jones**. Jones, a 6-3, 305-pounder who wears number 44 when he lines up at fullback, caught a three-yard pass from Jason Brown to knot the score heading into intermission. It was the first time that Jones had touched the ball in a game situation since he was a pre-teen. He was recognized as the SEC Freshman of the Week for his performance.

SPREADING THE WEALTH: The Gamecocks have seven receivers who have reached double-figures in pass receptions this season. **Josh Vann** leads the way with 43 catches, but **Jaheim Bell** (25), **Dakereon Joyner** (24), **Nick Muse** (20), **ZaQuandre White** (19), **Jalen Brooks** (14) and **Kevin Harris** (11) are also in double digits. In total, 18 players have caught a pass in 2021.

LIVIN' DOWN BY THE RIVER: Senior Josh Vann has developed into the top wide receiver under firstyear wide receivers coach Justin Stepp, coming out from the shadows of current NFL standouts **Deebo Samuel, Bryan Edwards** and **Shi Smith**. Vann, who earned fourth-team All-SEC honors from Phil Steele leads the team with 43 receptions for a team-high 679 yards, an average of 15.8-yards per catch, including a team-leading five touchdowns. He has 90 career receptions, which also leads the team and ranks in a tie for 25th in school history with Jim Mitchell and Ira Hillary.

REMEMBERING DEEBO: Josh Vann has a trio of 100-yard receiving games this season. With back-to-back games of 127 receiving yards at East Carolina and 128 at Georgia, he became the first Gamecock to record consecutive 100-yard receiving games since **Deebo Samuel** went for 112 vs Chattanooga and 210 at Clemson in 2018. He added a career-best seven-catch, 111-yard performance against Florida.

DK IS OK: Junior Dakereon Joyner, who began his Gamecock career at quarterback, is third on the squad with 24 receptions overall. He also sees some action at the wildcat quarterback position and has carried the ball eight times for 13 yards. He caught five passes in the win at East Carolina, including a touchdown grab on a 13-yard reception that tied the game late in the third quarter.

GETTING THE BAND BACK TOGETHER: With **Jason Brown** taking over the quarterback duties late in the season, his long-time pass-catching partner **E.J. Jenkins** saw his playing time increase. Jenkins, who made his first start against Florida, has seven catches for 110 yards and a touchdown. He had a 30-yard reception in the last game against Clemson. Brown and Jenkins played together at Chancellor High School in Fredericksburg, Va. and at FCS St. Francis (Pa.) before the pair transferred to Carolina in the spring.

NICK'S MUSINGS: Nick Muse was a preseason All-SEC tight end candidate who began his career at William & Mary. Muse caught 30 passes a season ago, most among the returning players. His best performance came in the Georgia game last year when he caught eight passes for 131 yards. In 2021 he has 20 catches for 222 yards and two TDs, including a season-long 29-yard reception in the game-winning drive against Vanderbilt. Muse has accepted an invitation to play in the 2022 East-West Shrine game following the season.

IT TOLLS FOR THEE: Regarded as a "Swiss Army Knife." sophomore Jaheim Bell has lined up just about everywhere, including the deep man on kick returns. A second-team All-SEC performer; according to PFF, he had the biggest game for a tight end in school history in the win over Vanderbilt, catching six passes for 136 yards with a touchdown. The 136 receiving yards for a tight end surpassed the previous mark of 134, set by Danny Smith in 1985. His score came from 82-yards out, tying for the 10th-longest reception in school history and was the longest since Jake Bentley hit Deebo Samuel on an 89-varder at Florida in 2018. He caught a touchdown pass in the opener against Eastern IIlinois and added a 48-yard reception in the win at East Carolina. For the season he is second on the squad with 25 catches for 338 yards, a 13.5-yard average with three scores.

LEFT SIDE, STRONG SIDE: Carolina has had eight different starters and six different starting offensive lines this season. The left side of the line has been more in flux with Jazston Turnetine (7 starts), Jakai Moore (3 starts) and Jaylen Nichols (2 starts) sharing duties at left tackle, while Vershon Lee (8 starts) and Nichols (4 starts) and have split the reps at left guard. The right side has been more stable with center Eric Douglas and right guard Jovaughn Gwyn both starting every game, while right tackle **Dylan Wonnum** started the first six contests before being sidelined with a back injury, giving way to Tyshawn Wannamaker (6 starts). Gwyn, a co-SEC Offensive Lineman of the Week last week, leads the squad with 33 career starts. Wannamaker was a Freshman All-SEC selection by the league's 14 coaches.

Defense

4-2-5 IS RIGHT WITH WHITE: First-year defensive coordinator **Clayton White** brought a 4-2-5 scheme to Columbia. A four-time nominee for the Broyles Award as the nation's top assistant coach including this season, White most recently served as the DC at Western Kentucky. He has the Gamecocks ranked 12th in the nation in turnovers gained, ninth in pass defense, 28th in pass efficiency defense, 44th in total defense and 48th in scoring defense.

A VAST IMPROVEMENT: The Carolina defense ranks 48th in the nation in scoring defense, allowing 24.2 points per game, with six of its 12 opponents scoring 17 points or less, including a shutout of Eastern Illinois. Last season, Carolina gave up 36.0 points per game and held just two of their 10 opponents to 17 points or less. They ranked 105th in the country in scoring defense when they had three starters (Jaycee Horn, Ernest Jones and Israel Mukuamu) who are now playing in the NFL.

JUST THE SACKS, MA'AM: EDGE rusher Kingsley Enagbare is a returning All-SEC selection, and the Gamecocks added the nation's sack leader from a season ago in Jordan Strachan. Enagbare led the

Preseason Accolades

Jaylin Dickerson Allstate AFCA Good Works

Spencer Eason-Riddle

Wuerffel Trophy List Senior Class Award Candidate Campbell Trophy Semifinalist

Kingsley Enagbare

SEC Coaches 1st Team All-SEC Phil Steele 1st team All-SEC Athlon Sports 1st Team All-SEC USA Today 1st Team All-SEC USA Today 1st Team All-SEC SEC Media 1st Team All-SEC CFN 1st team All-SEC Bednarik Award Semifinalist Bronko Nagurski Trophy Watch List Senior Bowl Watch List Ted Hendricks Watch List No. 26 on CFN's SEC Top 30

Jaylan Foster

Senior Bowl Watch List Jim Thorpe Award Semifinalist Burlsworth Trophy Candidate

Sherrod Greene

Senior Bowl Watch List

Jovaughn Gwyn

Phil Steele 4th team All-SEC

Kevin Harris

2nd Team College Football America Yearbook Preseason Dream Team Pro Football Network 3rd Team All-America Athlon Sports 4th Team All-America CFN SEC Offensive Player of the Year CFN 1st team All-SEC Athlon Sports 1st Team All-SEC USA Today 1st Team All-SEC SEC Coaches 2nd team All-SEC Phil Steele 2nd team All-SEC SEC Media 2nd Team All-SEC Maxwell Award Watch List Doak Walker Award Watch List CFPA National Performer of the Year Trophy Watch List No. 3 on CFN's SEC Top 30

Kai Kroeger

Ray Guy Award Watch List

Nick Muse

Phil Steele 2nd team All-SEC SEC Coaches 3rd Team All-SEC Athlon Sports 3rd Team All-SEC SEC Media 3rd Team All-SEC John Mackey Award Watch List Senior Bowl Watch List

Zacch Pickens

SEC Coaches 3rd Team All-SEC Phil Steele 3rd team All-SEC Athlon Sports, 4th Team All-SEC

Jordan Strachan

Butkus Award Watch List Senior Bowl Watch List

Dylan Wonnum

Athlon Sports 4th Team All-SEC Senior Bowl Watch List Gamecocks with 6.0 sacks, ranking second in the SEC with 0.75 sacks per game a year ago. Strachan had a Georgia State school record 10.5 sacks, tying for first in the FBS. Carolina has recorded 22 sacks in 2021, including a season-high six at Tennessee. That was the most sacks in a game since they notched seven against the Vols in 2017.

THREE IN DOUBLE FIGURES: The Gamecocks have three players who have recorded double-digits in career sacks with **Kingsley Enagbare** (15.0), **Aaron Sterling** (12.0) and **Jordan Strachan** (12.0) all in double figures. Here are the career sack numbers:

SACKS	2021	CAREER
Kingsley Enagbare	4.5	15.0
Aaron Sterling	2.5	12.0
Jordan Strachan	1.5	12.0
Brad Johnson	2.5	6.0
Zacch Pickens	3.5	4.5
Jabari Ellis	0.5	2.0
Jaylan Foster	2.0	2.0
Rick Sandidge	0.0	1.5
Jahmar Brown	1.0	1.0
Jordan Burch	1.0	1.0
Carlins Platel	1.0	1.0
R.J. Roderick	0.0	1.0
Darius Rush	1.0	1.0
Damani Staley	1.0	1.0
Jaylin Dickerson	0.0	0.5
Hot Rod Fitten	0.0	0.5
Sherrod Greene	0.0	0.5

LONG LIVE THE KING: Senior EDGE Kingsley (JJ) Enagbare was named a semifinalist for the Bednarik Award and is a first-team All-SEC selection according to PFF. He has been invited to play in the 2022 Reese's Senior Bowl and has opted out of the Duke's Mayo Bowl. With 24.0 career tackles for loss including 15.0 sacks, he moved into a fiveway tie for ninth on the school's all-time career sacks list. Enagbare has put himself in position to potentially become the third Gamecock defensive player in as many years to be an NFL first-round draft pick, following in the footsteps of Javon Kinlaw (49ers) and Jaycee Horn (Panthers).

CAREER SACKS

- 1. Eric Norwood (2006-09)
 29.0

 2. Andrew Provence (1980-82)
 26.0

 3. Jadeveon Clowney (2011-13)
 24.0

 4. John Abraham (1996-99)
 23.5

 5. Melvin Ingram (2007-11)
 21.5

 6. Devin Taylor (2009-12)
 18.5

 7. Cecil Caldwell (1997-00)
 15.5

 Cliff Matthews (2007-10)
 15.5

 9. Stacy Evans (1993-94)
 15.0

 Kalimba Edwards (1998-01)
 15.0

 George Gause (2001-04)
 15.0
 - Darius English (2012-16)......15.0 Kingsley Enagbare (2018-21)15.0

WHY JJ?: Kingsley Enagbare was tagged with the nickname "JU" as a youngster in deference to the children's television series Jay Jay the Jet Plane.

UNDER PRESSURE: In addition to his team-leading 7.0 tackles for loss and his team-best 4.5 sacks this season, **JJ Enagbare** has been credited with 11 of Carolina's 34 quarterback hurries.

BRAD IS A BAD MAN: Fifth-year senior **Brad Johnson** made a successful transition from defensive end to linebacker this season. He is second on the squad with 70 tackles, including 4.0 tackles for loss and 2.5 sacks. He posted a game-high nine tackles at East Carolina, then had a career-high 11 stops against Kentucky along with a fumble recovery. He also led the team with nine stops against Auburn. He intercepted the first pass of his career at Missouri and has a fumble recovery.

GONE GREENE: Fifth-year senior **Sherrod Greene**, the Gamecocks' top linebacker, suffered a serious lower leg injury on the second play from scrimmage at Georgia and missed the rest of the season after undergoing surgery. It's the second-straight year that the season ended prematurely for Greene, as he suffered a season-ending fracture in

his hip in the 2020 opener against Tennessee.

STALEY STEPS UP: With the loss of Sherrod Greene, **Damani Staley** stepped up. The Super Senior, who is the son of former Gamecock and NFL running back Duce Staley, is third on the team with 62 tackles, including a career-high nine stops against Kentucky and Clemson. He also has a pair of INTs, including a pick-six at East Carolina, and a fumble recovery. He gained his first career sack at Mizzou.

CLASS ACT: Linebacker Spencer Eason-Riddle was one of 30 candidates for the prestigious Senior CLASS Award. He was also a semifinalist for the Campbell Trophy and was nominated for the Wuerffel Trophy. Eason-Riddle owns two degrees, graduating in May 2019 with a bachelor's degree in public health and in May 2021 with a master's degree in health services policy and management. He has been a regular at the Dorn VA Medical Center and the oncology center of the Prisma Health Children's Hospital among other community service endeavors. He founded and developed the "Sandstorm Buddies Program" which matches student-athletes with cancer patients and their families, where they can serve in a mentor capacity. He also spearheaded a shoe drive in 2021, asking fellow student-athletes and staff to donate lightly worn shoes and cleats to the Boys and Girls Clubs of the Midlands so they can be used by area middle or high school students.

2021 In-Season Award Winners

Debo	Williams	Co-SEC Freshman of the Week	vs Eastern Illinois (Sept. 4)
Parker	White	Co-SEC Special Teams Player of the Week	at East Carolina (Sept. 11)
Kai Kro	beger	Ray Guy Award "Ray's 8"	vs Kentucky (Sept. 25)
Kai Kro	beger	SEC Special Teams Player of the Week	vs Vanderbilt (Oct. 16)
Kai Kro	beger	Ray Guy Award National Punter of the Week	vs Vanderbilt (Oct. 16)
Jaylan	Foster	Sporting News Midseason All-America Team	
Jaylan	Foster	Jim Thorpe Award Semifinalist	
Kingsl	ey Enagbare	Chuck Bednarik Award Semifinalist	
Parker	White	SEC Co-Special Teams Player of the Week	vs Florida (Nov. 6)
Jovau	ghn Gwyn	SEC Co-Offensive Player of the Week	vs Auburn (Nov. 20)
Trai Jo	nes	SEC Freshman of the Week	vs Auburn (Nov. 20)

2021 SOUTH CAROLINA DUKE'S MAYO BOWL GUIDE

GAME NOTES

TOP COVER CORNER: Cam Smith is considered the Gamecocks' top cover corner. Despite working through some injuries, both preseason and in-season, Smith earned second-team All-SEC honors according to both the AP and PFF, after collecting 41 tackles, including a career-high 10 at Missouri, and 11 pass breakups. He had three interceptions this season, and has five in his career. He ranks second in the SEC with 14 passes defended.

FOSTER HAS BEEN GOING BANANAS: "Super Senior" Jaylan Foster had an All-America campaign. A second-team Walter Camp All-American, has been named first-team All-SEC by the Associated Press, the league's coaches, Phil Steele and by USA TODAY. The former walk-on who began his career at Gardner-Webb, leads the team with 91 tackles, including a career-high 13 stops against Tennessee, and is tied for the NCAA lead with five interceptions. It's the most INTs by a Gamecock since Ko Simpson picked off six passes in 2004. He is 12th in the SEC in tackles per game. He forced a pair of fumbles in the win over Troy, both coming in the fourth quarter with the Trojans in Carolina territory, helping preserve the win. Foster was named a Sporting News Midseason All-American and was a semifinalist for the Jim Thorpe Award, which recognizes the nation's top defensive back.

PICK THIS: The Gamecocks are tied for 10th in the nation with 15 interceptions, including five by **Jay-Ian Foster**, three by **Cam Smith** and a trio of picksixes by **Jordan Burch**, **Damani Staley** and **David Spaulding**.

spuululing.		
INTERCEPTIONS	2021	CAREER
Jaylan Foster	5	5
Cam Smith	3	5
R.J. Roderick	0	2
David Spaulding	1	2
Damani Staley	2	2
Jordan Burch	1	1
Jaylin Dickerson	0	1
Sherrod Greene	0	1
Brad Johnson	1	1
Darius Rush	1	1
Jordan Strachan	1	1

Special Teams

BEAMER BALL 2.0: The Gamecocks have blocked three punts and a field goal this season. They blocked two punts in the season opener against Eastern Illinois, both by Debo Williams, then got another from Jahmar Brown in the win over Troy. Williams, who was named the SEC Freshman of the Week for his efforts, became the first SEC player to record two blocked punts in a game since Florida's Chris Rainey in 2010. Prior to the three this season, the Gamecocks had not blocked a punt since 2014. M.J. Webb blocked a field goal attempt at Texas A&M. The school single-season record for blocked kicks is eight, set in 1994. The three blocked punts are a high since blocking three in 2000. With four blocked kicks and three blocked punts, the Gamecocks are tied for the SEC lead in both categories and tied for ninth- and seventh-nationally in blocked kicks and blocked punts, respectively.

SPECIAL TEAMS SCORE: Carolina got a touchdown from its special teams when punter **Kai Kroeger** connected with **Payton Mangrum** on a 44-yard pass on a fake punt at Tennessee. Carolina has five non-offensive TDs this season.

CAROLINA CAREER LEADERS

66

49

39

39

98

.....88

69

54

161

117

<u>8</u> 7	S.	
e	2	

246

PATs A	TTEMPTED	
1.	Elliott Fry (2013-16)	
2.	Parker White (2017-21)	
3.	Scott Hagler (1983-86)	
4.	Collin Mackie (1987-90)	
5.	Ryan Succop (2005-08)	
PAT PE	RCENTAGE (Min. 40 Made)	
1.	Adam Yates (2008-12)	1.000
2.	Elliott Fry (2013-16)	
3.	Scott Hagler (1983-86)	
4.	Collin Mackie (1987-90)	
5.	Parker White (2017-21)	
POINT	S SCORED	
1.	Elliott Fry (2013-16)	
2.	Parker White (2017-21)	
3.	Collin Mackie (1987-90)	
4.	Ryan Succop (2005-08)	251

LONGEST FIELD GOALS

5.

	010			
1.	58	Mark Fleetwood	Georgia	09/25/82
2.	55	Ryan Succop	Vanderbilt	10/21/06
	55	Elliott Fry	Vanderbilt	09/01/16
4.	54	Scott Hagler	Clemson	11/23/85
	54	Ryan Succop	Arkansas	11/08/08
	54	Parker White	Kentucky	09/25/21

Marcus Lattimore (2010-12).....

KAI KROEGER CAN KICK: Second-year punter Kai Kroeger was named to the SEC Coaches' all-Freshman team in 2020. In 2021, Kroeger has punted 57 times for a 43.0-yard average with a long of 73 yards at Texas A&M, the longest in the SEC this season and tied for the 20th-longest punt in the country in 2021. He's had 14 punts of 50-plus yards with 21 inside the 20 and just two touchbacks. He was named to the "Ray's 8" list by the Ray Guy Award for his efforts against Kentucky when he placed four of five punts inside the 20. He averaged 56.8 yards on four punts vs. Vanderbilt, earning SEC Special Teams Player of the Week and Ray Guy National Punter of the Week honors. Kroeger who is also considered one of the top holders in the country, threw a 44-yard touchdown pass on a fake punt at Tennessee.

REMEMBERING THE 70s: Kai Kroeger has boomed a pair of punts this season that have traveled 70 yards or more. Since 1984, Carolina has recorded just five punts that have covered 70-plus yards. Here is the short list of which Kroeger is the only name listed twice:

Date	Punter	Opponent	Yards				
10/24/92	Marty Simpson	Vanderbilt	79				
09/09/17	Joseph Charlton	Missouri	73				
10/23/21	Kai Kroeger	Texas A&M	73				
10/16/21	Kai Kroeger	Vanderbilt	70				
01/01/02	Tyeler Dean	Ohio State	70				

Miscellaneous

YOUR MONEY'S NO GOOD HERE: Head coach Shane Beamer placed both linebacker **Darryle Ware** and deep snapper **Matthew Bailey** on scholarship on Sept 21 and 22, respectively. Bailey became the first recipient of the scholarship named in memory of Jake Panus.

MISSION ACCOMPLISHED: Twenty-five Gamecocks, will wear SEC Graduate patches in the bowl game. The list includes: Trey Adkins, Wyatt Campbell, Devontae Davis, Jaylin Dickerson, Eric Douglas, Spencer Eason-Riddle, Jabari Ellis, Jay-

WHITE ON THE MONEY: Parker White is the first four-year returning starter in school history. With 356 career points, he needs three to tie and four to surpass Elliott Ervis school record of 359 points.

Collin Mackie (1987-90)

FIELD GOALS MADE

2.

3

4

2.

3.

4.

5

1.

2.

3

4.

5.

PATs MADE

Τ5

1. Collin Mackie (1987-90)

Elliott Fry (2013-16)

FIELD GOALS ATTEMPTED 1. Collin Mackie (1987-90)......

Ryan Succop (2005-08)....

Elliott Fry (2013-16).....

Ryan Succop (2005-08)......

Scott Hagler (1983-86)......

Ryan Succop (2005-08).....

Elliott Fry (2013-16) ...

Parker White (2017-21)......69

Parker White (2017-21)......96

Mark Fleetwood (1981-83).....

Reed Morton (1993-96)

Reed Morton (1993-96)

to surpass Elliott Fry's school record of 359 points scored. He has converted 45-of-51 (88.2 pct.) field goal attempts from inside 40 yards and owns a career long of 54 yards. He is tied for fourth among active kickers with 69 career field goals. White owns six fourth-quarter or overtime game-winning field goals in his career.

PARKER'S BEEN NEARLY PERFECT: Parker White

has been nearly perfect this season, connecting on 13-of-14 field goal attempts and all 27 of his extra point attempts. He is the Gamecocks' leading scorer with 66 points. His career-long 54-yard field goal versus Kentucky ties for the 15th-longest in the country this season and tied for the fourth-longest in school history.

SEC ACCOLADES: Parker White has been recognized as the SEC Co-Special Teams Player of the Week twice this season - at East Carolina and versus Florida. He connected on a 39-yard gametying field goal with 6:46 remaining at ECU, then converted a 36-yard field goal as time expired to lift Carolina to the win. He earned the distinction again after the win over Florida when he hit on a career-high four field goals and scored a careerhigh 16 points. He became the first Gamecock to make four field goals in a game since 2015. He was also named the Co-SEC Special Teams Player of the Week for his efforts in the 2018 win over Missouri when he hit on all three of his field goal tries on a soggy field, including a 33-yard game-winner in the final seconds.

WHITE'S LATE-GAME HEROICS

DATE	OPPONENT	QTR	тіме	SCORE	FG YD	FINAL
09/23/17	vs LA Tech	4	0:04	14-16	31	17-16
10/14/17	at Tennessee	4	5:17	9-9	21	15-9
10/06/18	vs Missouri	4	0:02	34-35	33	37-35
10/27/18	vs Tennessee	4	5:52	24-24	25	27-24
10/12/19	at Georgia	2OT	-	17-17	24	20-17
09/11/21	at ECU	4	0:00	17-17	36	20-17

FROM WAY DOWNTOWN, BANG: Parker White drilled a 54-yard field late in the game against Kentucky. It was the longest of White's career, surpassing his previous long of 50 yards, set against Appalachian State in 2019. The 54-yard field goal matched the fourth-longest in school history.

lan Foster, Sherrod Greene, Brad Johnson, Tyreek Johnson, Dakereon Joyner, Hank Manos, Sean McGonigal, Nick Muse, Zeb Noland, Carlins Platel, Darius Rush, Damani Staley, Aaron Sterling, Jordan Strachan, Chad Terrell, M.J. Webb, Parker White and Dylan Wonnum.

NOT HIS FIRST RODEO: South Carolina head coach **Shane Beamer** is 1-0 as the head coach in bowl games. He served as Virginia Tech's acting head coach in the 2014 Military Bowl win while his father, Frank Beamer, watched from the press box following throat surgery. The Hokies posted a 33-17 win over Cincinnati that day. The game was held at Navy–Marine Corps Memorial Stadium on the campus of the United States Naval Academy in Annapolis, Md.

NFL TIES: Dylan Wonnum is the younger brother of former Gamecock, D.J. Wonnum, who is with the Minnesota Vikings. **Damani Staley** is the son of former South Carolina and NFL standout Duce Staley. Duce and walk-on running back **Bruce Staley** are first cousins. Duce is currently the assistant head coach/running backs coach for the Detroit Lions. **Landon Grier**'s father, Chris, is the general manager of the Miami Dolphins.

WORKING OVERTIME: The Gamecocks are 3-4 in games decided in overtime in their history:

0				,
Date	Opponent	W/L	Score	No. of OT
09/27/03	at Tennessee	L	20-23	1
10/27/07	at Tennessee	L	24-27	1
10/26/13	at Missouri	W	27-24	2
11/01/14	vs Tennessee	L	42-45	1
11/15/14	at Florida	W	23-20	1
12/29/16	USF (Birmingham)	L	39-46	1
10/12/19	at Georgia	W	20-17	2

National Polls

CFP Rankings

1.	Alabama	12-1
2	Michigan	12-1
3.	Georgia	12-1
4.	Cincinnati	13-0
5.	Notre Dame	11-1
6.	Ohio State	10-2
7.	Baylor	11-2
8.	Ole Miss	10-2
9.	Oklahoma State	11-2
10.	Michigan State	10-2
11.	Utah	10-3
12.	Pittsburgh	11-2
13.	BYU	10-2
14.	Oregon	10-3
15.	lowa	10-3
16.	Oklahoma	10-2
17.	Wake Forest	10-3
18.	NC State	9-3
19.	Clemson	9-3
20.	Houston	11-2
21.	Arkansas	8-4
22.	Kentucky	9-3
23.	Louisiana	12-1
24.	San Diego State	11-2
25.	Texas A&M	8-4

2021 Post-Season Award Winners

ALL-AMERICA/ALL-SEC		
Jaheim Bell	Tight End	Second Team All-SEC (PFF)
		Third-Team All-America (PFF)
Kingsley Enagbare	Defensive Line	First Team All-SEC (PFF)
Kingsley Enagbare	Defensive End	Second Team All-SEC (Phil Steele)
		Second Team All-America (Walter Camp)
		Third Team All-America (Phil Steele)
		First Team All-SEC (AP)
		First Team All-SEC (Coaches)
		First Team All-SEC (USA TODAY)
		First Team All-SEC (Phil Steele)
		Freshman All-SEC (Coaches)
		Fourth Team All-SEC (Phil Steele)
		Freshman All-SEC (Coaches)
		Freshman All-SEC (Coaches)
		Honorable Mention All-America (PFF)
		Second Team All-SEC (AP)
		Second Team All-SEC (PFF)
		Fourth Team All-SEC (Phil Stele)
		Honorable Mention All-SEC (PFF)
		onorable Mention All-America (Phil Steele)
		Second Team All-SEC (Phil Steele)
	Offensive Line	Freshman All-SEC (Coaches)
COACHES' CHOICE AWARDS		
Dr. Harris Pastides Outstanding Stud	ent-Athlete Award	Parker White
		Jaylin Dickerson & Spencer Eason-Riddle
Strength & Conditioning Award	Jayla	an Foster, Jovaughn Gwyn & Damani Staley
Overcoming Adversity Award	Carlins Platel, R.J. R	oderick, Aaron Sterling & ZaQuandre White
		Colin Henrich & Patrick Reedy
		Sean McGonigal
		King-Demenian Ford
	Kingsley Enag	gbare, Jordan Strachan and Dylan Wonnum
PLAYERS' CHOICE AWARDS		
Most Outstanding Senior Award		Jaylan Foster & Nick Muse
Most Inspirational Walk-On		Jaylan Foster
		Spencer Eason-Riddle & Zeb Noland
		Josh Vann
		Kingsley Enagbare & Jaylan Foster
		Parker White
Rex EIIIght Captains Award	J	abari Ellis, Kingsley Enagbare, Jaylan Foster,
		Jovaughn Gwyn, Parker White

SIGNING DAY: The school players durin	g the	earl	y sig	
				Tallahassee, Fla.
Kajuan Banks Stone Blanton				,
	LB			Jackson, Miss.
Ryan Brubaker	OL			Stevens, Pa.
Braden Davis	QB			Middletown, Del.
Nick Emmanwori	ATH	6-3	208	Irmo, S.C.
Emory Floyd Jr.	DB	6-1	165	Marietta, Ga.
Cason Henry	OL	6-6	290	Marietta, Ga.
Felix Hixon	DL	6-3	285	Jackson, Ga.
Kylic Horton	WR	6-3	180	Santee, S.C.
Grayson Mains	OL	6-5	265	Cumming, Ga.
D'Andre Martin	DL	6-5	290	Durham, N.C.
Keenan Nelson Jr.	DB	6-1	200	Philadelphia, Pa.
Anthony Rose	DB	6-3	180	Miami, Fla.
Landon Samson	WR	6-1	180	Southlake, Texas
Zavier Short	ATH	6-2	208	Chapin, S.C.
Bryan Thomas Jr.	EDGE	6-3	225	Windermere, Fla.
Demetrius Watson	DL	6-3	285	Charleston, S.C.
Donovan Westmoreland	EDGE	6-0	214	Griffin, Ga.
Jamaal Whyce	DL			Miami, Fla.
Peyton Williams	DB			Heath, Texas

BOOMER SOONERS: South Carolina added a pairof transfers from Oklahoma to their 2022 roster:Spencer RattlerQB6-1200Phoenix, Ariz.Austin StognerTE6-6251Plano, Texas

LOOKING AHEAD: The Gamecocks are scheduled to open the 2022 schedule at home on September 3 against Georgia State. Here is South Carolina's complete 2022 schedule:

September 3	vs Georgia State
September 10	at Arkansas*
	vs Georgia*
September 24	vs Charlotte
October 1	vs South Carolina State
October 8	at Kentucky*
October 15	OFF WEEK
October 22	vs Texas A&M*
October 29	vs Missouri*
November 5	at Vanderbilt*
November 12	at Florida*
November 19	vs Tennessee*
November 26	at Clemson
*-SEC Game	

collegepressbox

collegepressbox is the official media website for Division I football. Access and download game notes, quotes, statistics, media guides, headshots, logos and more for all FBS schools, conferences, postseason games, awards and the College Football Playoff. For access, please sign up at collegepressbox.com/register.

GAME NOTES

Beamer Trends

	2021
Overall	6-6
Home	5-2
Road	
Neutral	. 0-0
August	0-0
September	
October	
November	
December	0-0
January	0-0
Loading after 1st Quarter	11
Leading after 1st Quarter Tied after 1st Quarter	
Trailing after 1st Quarter	
Leading at Halftime	
Tied at Halftime	
Trailing at Halftime	. 1-6
Leading after 3rd Quarter	4-0
Tied after 3rd Quarter	
Trailing after 3rd Quarter	
When Scoring First	
When Opp. Scores First	2-5
Largest Halftime Lead	29
Largest Halftime Deficit	
Largest Come From Behind Win	14
Score 20-plus Points	6-2
Score 30-plus Points	
Opponents Score 20 or less	
Decided by 3 or less	2-1
Decided by 7 or less	3-2
Decided by 8 or less	3-2
Decided by 10 or less	4-2
Rush for 100-plus Yards	
Rush for 150-plus Yards	
Pass for 200-plus Yards	
Pass for 300-plus Yards	. 1-0
Total 400-plus Yards	3-0
Opp Buch 100 vards or loss	20
Opp. Rush 100 yards or less Opp. Pass 200 yards or less	
Opp. Total 300 yards or less	
Commit More Turnovers	
Commit Fewer Turnovers	
Commit Equal Turnovers	. 1-1
Lead in Time of Possession	5-2
Trail in Time of Possession	
Games with a Defensive Score	
Games with a Blocked Kick	. 2-1

Gamecocks in the NFL

Name	Team	Position
Zack Bailey*	Washington Football Team	Offensive Guard
T.J. Brunson**	New York Giants	Linebacker
Damiere Byrd	Chicago Bears	Wide Receiver
A.J. Cann**	Jacksonville Jaguars	Offensive Guard
Jadeveon Clowney	Cleveland Browns	Defensive End
Jared Cook	Los Angeles Chargers	Tight End
Dennis Daley	Carolina Panthers	Offensive Line
Mike Davis	Atlanta Falcons	Running Back
Rico Dowdle**	Dallas Cowboys	Running Back
Bryan Edwards	Las Vegas Raiders	Wide Receiver
Tavien Feaster*	Arizona Cardinals	Running Back
Rashad Fenton	Kansas City Chiefs	Cornerback
Elliott Fry*	Kansas City Chiefs	Placekicker
Stephon Gilmore	Carolina Panthers	Cornerback
Jaycee Horn	Carolina Panthers	Cornerback
Hayden Hurst	Atlanta Falcons	Tight End
Sadarius Hutcherson**	Tampa Bay Buccaneers	Offensive Guard
Melvin Ingram	Kansas City Chiefs	Linebacker
Ernest Jones	Los Angeles Rams	Linebacker
Javon Kinlaw	San Francisco 49ers	Defensive Tackle
Chris Lammons	Kansas City Chiefs	Cornerback
Skai Moore**	Indianapolis Colts	Linebacker
Israel Mukuamu	Dallas Cowboys	Defensive Back
Keisean Nixon**	Las Vegas Raiders	Defensive Back
Adam Prentice	New Orleans Saints	Fullback
Deebo Samuel	San Francisco 49ers	Wide Receiver
Brandon Shell	Seattle Seahawks	Offensive Tackle
Kobe Smith*	Tampa Bay Buccaneers	Defensive Tackle
Shi Smith	Carolina Panthers	Wide Receiver
Taylor Stallworth	Indianapolis Colts	Defensive Tackle
Ryan Succop	Tampa Bay Buccaneers	Placekicker
Ty'Son Williams	Baltimore Ravens	Running Back
D.J. Wonnum	Minnesota Vikings	Defensive End
*Practice Squad **Injured Reserve		

Carolina Football Radio Affiliates

Aiken/Augusta	WYBO-FM	
Allendale	WDOG-FM	
Camden	WCAM-AM	
Charleston	WTMZ-FM	
Chesterfield	WVSZ-FM	
Columbia	WNKT-FM	
Florence	WFRK-FM	
Gaffney	WZZQ-AM	
Gaffney	WZZQ-FM	
Greenville	WROO-FM	
Greenwood	WCZZ-AM	
Greenwood	WCZZ-FM	

Lake City	WHYM-AM	1260
Myrtle Beach	WSEA-FM	100.3
Newberry	WKDK-AM	
Rock Hill/	WRHM-FM	107.1
Lancaster		
Seneca	WSNW-AM	1150
Seneca	WSNW-FM	94.1
Spartanburg	WSPG-AM	1400
Spartanburg	WSPG-FM	
Sumter	WIBZ-FM	95.5
Union	WBCU-AM	1460
Union	WBCU-FM	103.5

Tracking the 2021 Opponents

Opponent (Date vs. SC)	Rec.	Last Game	Next Game (Bowl Site)
vs Eastern Illinois (9/4)	1-10	L, 20-13 vs Murray State	Season Complete
at East Carolina (9/11)	7-5	L, 35-13 vs Cincinnati	vs Boston College (Annapolis)
at Georgia (9/18)	12-1	L, 41-24 vs Alabama	vs Michigan (Miami Gardens)
vs Kentucky (9/25)	9-3	W, 52-21 at Louisville	vs Iowa (Orlando)
vs Troy (10/2)	5-7	L, 37-10 at Georgia State	Season Complete
at Tennessee (10/9)	7-5	W, 45-21 vs Vanderbilt	vs Purdue (Nashville)
vs Vanderbilt (10/16)	2-10	L, 45-21 at Tennessee	Season Complete
at Texas A&M (10/23)	8-4	L, 27-24 at LSU	vs Wake Forest (Jacksonville)
vs Florida (11/6)	6-6	W, 24-21 vs Florida State	vs UCF (Tampa)
at Missouri (11/13)	6-6	L, 34-17 at Arkansas	vs Army (Fort Worth)
vs Auburn (11/20)	6-6	L, 24-22 vs Alabama 4OT	vs Houston (Birmingham)
vs Clemson (11/27)	9-3	W, 30-0 at South Carolina	vs Iowa State (Orlando)
vs North Carolina (12/30)	6-6	L, 34-30 vs NC State	vs South Carolina (Charlotte)

2021 SOUTH CAROLINA DUKE'S MAYO BOWL GUIDE

THE LAST TIME THEY MET



North Carolina 24South Carolina 10South Carolina 20North Carolina 3

August 31, 2019 Bank of America Stadium Charlotte, N.C. 52,183



CHARLOTTE N.C. (AP) — True freshman quarterback Sam Howell threw for 245 yards and two touchdowns, Myles Wolfork had two late fourth quarter interceptions and North Carolina battled back to beat South Carolina 24-20 on Saturday in Mack Brown's return to the sideline following a five-year hiatus.

Howell capped second half drives of 98 and 95 yards with a 22-yard TD strike to Dyami Brown and a 17-yard scoring toss to Beau Corrales to give Brown his first win since 2013, when he coached at Texas.

Brown was holding back tears as

he was interviewed leaving the field after singing the school fight song with fans and raising his hands to them in victory.

"I don't usually (do that) but I thought I should because they stayed, they were loud," Brown said. ... I wanted to tell them thank you."

Later, Brown danced in the Tar Heels locker room.

The Tar Heels' defense was strong in the second half, and Wolfork sealed the win by intercepting Jake Bentley twice on South Carolina's final three possessions helping North Carolina register its first win over a power-conference opponent in a season opener since topping Indiana in 1997, Brown's final season in his first stint at the school.

The Tar Heels were remarkably conservative on offense in crucial situations in the first half, not wanting to put Howell in difficult situations. North Carolina ran 12 plays inside the South Carolina 25-yard line in the first half and 11 were runs. The only pass attempt resulted in a sack.

But as the game progressed, the Tar Heels began to take the handcuffs off Howell and he responded with two big TD passes and no major mistakes.

"We were very conservative with Sam Howell around the goal line early," Brown said. "And we felt like at halftime, he's a quarterback. We have to turn him loose. And he played a tremendous second half."

North Carolina did most of its damage on the ground though, rushing for 238 yards on 52 carries. Javonte Williams led the way with 102 yards on 18 carries.

"They are patient in their runs and we cut back and over-pursued," said South Carolina coach Will Muschamp.

Clemson graduate transfer Tavien Feaster, who won two national championship rings with the Tigers and ran for 1,109 yards and 13 touchdowns over the past two seasons, ran for 72 yards and a touchdown for the Gamecocks.

Bentley was limited to 142 yards passing.

GAME CHANGER

North Carolina scored on drives of 98 and 95 yards in the fourth quarter to overcome a 20-9 deficit for a 24-20 victory. The Tar Heels scored on passes of 22 and 17 yards, part of Sam Howell's 245 passing yards.

KEY STAT

483 – The Tar Heels gained 483 of total offense, compared to 270 for the Gamecocks. Javonte Williams had 102 rushing yards while Dazz Newsome had 74 yards receiving. North Carolina also has 33:42 time of possession.

30	uui	Cal	OIIIIa	10	2		U	20	
No	orth	Car	olina	3	3	3	15	24	
SCORING SUMMARY									
1st 11:30 SC White 32-vard field goal (9-58-3:30)								3-0	
1st	5:58	UNC	Ruggles 2	Ruggles 22-vard field goal (11-70-5:32)					
1st	3:09	SC	Feaster 34	Feaster 34-vard run (White kick) (7-75-2:49)					
2nd	7:24	SC	White 39-	White 39-yard field goal (9-48-3:32)					
2nd	1:50	UNC	Ruggles 2	Ruggles 24-yard field goal (11-68-5:34)					
3rd	7:55	7:55 UNC Ruggles 22-yard field goal (10-53-4:23)						13-9	
3rd	5:10	SC	Markway 22-yard pass from Bentley (White kick) (6-36-2:33)						
4th	14:27	UNC	Brown 22	Brown 22-yard pass from Howell (Howell rush) (7-98-2:20)					
4th	8:26	UNC	Corrales 1	7-yard pas	s from Howe	ell (Ruggles k	(ick) (7-95-3	17) 20-24	

TEAM STATISTICS

	SC	UNC
First Downs	15	24
Rushing	6	11
Passing	6	12
Penalty	3	1
Net Yards Rushing	128	238
Rushing Attempts	31	52
Net Yards Passing	142	245
CmpAttInt.	16-30-2	15-24-0
Total Offense Yards	270	483
Total Offense Plays	61	76
Fumbles: NoLost	0-0	2-1
Penalties: NoYards	9-75	10-90
Punts-Yards	5-216	5-208
Avg. Yards Per Punt	43.2	41.6
Punt Returns: NoYards	3-66	1-15
Kickoff Returns: NoYards	3-100	1-13
Interceptions: NoYards	0-0	2-33
Possession Time	26:07	33:42
Third Down Conversions	3-12	5-16
Fourth Down Conversions	0-0	1-2
Red Zone Scores-Chances	2-2	4-4
Sacks By: NoYards	3-24	3-19
PAT Kicks	2-2	1-1
Field Goals	2-3	3-4

INDIVIDUAL STATISTICS

RUSHING: SC: Feaster 13-72; Dowdle 11-62; Team 1-(-1); Bentley 6-(-5). **UNC**: J. Williams 18-102; Carter 16-77; A. Williams 4-53; Groves 1-8; Howell 10-6; Team 3-(-8).

PASSING: SC: Bentley 16-30-2-142. UNC: Howell 15-24-0-245.

RECEIVING: SC: S. Smith 5-55; Markway 2-37; Vann 2-16; Dowdle 2-12; Feaster 2-11; Joyner 2-4; Edwards 1-7. **UNC**: Newsome 4-74; Brown 4-69; Groves 3-35; Green 1-25; Corrales 1-17; J. Williams 1-15; Carter 1-10.

PUNT RETURNS: SC: Edwards 3-66. UNC: Rene 1-15.

KICKOFF RETURNS: SC: S. Smith 3-100. UNC: Carter 1-13.

INTERCEPTION RETURNS: SC: None. UNC: Wolfolk 2-33.

ALPHABETICAL ROSTER

No.Name	POS.	нт	wт	cı	FXP	Hometown (High/Last School)	No.
						-	32
49 Dave Adams	TE	6-2		R-FR		Gadsden, S.C. (Blythewood)	
16 Trey Adkins	WR	5-11	182	R-JR	2L	Simpsonville, S.C. (Hillcrest)	12
23 Rashad Amos	RB	6-2	222	R-FR	SQ	Fayetteville, Ga. (Sandy Creek)	39
34 Matthew Bailey	LS	6-2	210	R-SO	1L	Deland, Fla. (Deland)	53
50 Nick Barrett	DL	6-3	312	FR	HS	Goldsboro, N.C. (Eastern Wayne)	17
48 James Bartholomev	۸/ \M/R	5-9	180	R-SR	TR	Hilton Head, S.C.	1
to sumes burtholomer	• ••••	55	100	IN SIN			
						(Hilton Head Christian/Illinois)	85
0 Jaheim Bell	TE	6-3	232	SO	1L	Lake City, Fla. (Valdosta)	70
31 O'Mega Blake	WR	6-3	182	FR	HS	Rock Hill, S.C. (South Pointe)	31
3 Jalen Brooks	WR	6-2	202	SR	1L	Harrisburg, N.C. (Hickory Ridge/	
						Tarleton State)	21
7 Ahmarean Brown	WR	5-9	165	JR	TR	Tampa, Fla. (Jefferson/Georgia Tech)	48
3 Jordan Burch	EDGE		268	SO	1L	Columbia, S.C. (Hammond School)	55
43 Joseph Byrnes	DB	6-0	183	FR	HS	Camden, S.C. (Camden)	64
68 Wyatt Campbell	OL	6-6	305	R-JR	SQ	Elgin, S.C. (Lugoff-Elgin)	81
50 Andrew Colasurdo	LB	6-1	230	FR	HS	Inman, S.C. (Chapman)	9
17 La'Dareyen Craig	DB	6-1	172	FR	HS	Mobile, Ala. (Baker)	
97 Devontae Davis	DL	6-4		R-SR			
97 Devolitae Davis	DL	0-4	500	к-эк	SQ		52
						Georgia Military)	8
60 Jordan Davis	OL	6-5	302	FR	HS	Fairburn, Ga. (Creekside)	
24 Marcellas Dial	DB	6-0	190	R-SO	JC	Woodruff, S.C. (Woodruff/	27
						Georgia Military)	
4 Jaylin Dickorson	DB	6-1	197	R-JR	21	Southern Pines, N.C. (Pinecrest)	6
4 Jaylin Dickerson							
4 Luke Doty	QB	6-1	210	SO	1L	Myrtle Beach, S.C. (Myrtle Beach)	21
71 Eric Douglas	OL	6-4	308	R-SR	3L	Charlotte, N.C. (Mallard Creek)	40
32 Bradley Dunn	RB	5-9	210	R-FR	SQ	Columbia, S.C. (Hammond School)	84
45 Spencer Eason-Ridd	le LB	6-0	230	R-SR	3L	Raleigh, N.C. (Leesville Road)	46
13 Gilber Edmond	EDGE			R-FR		Fort Pierce, Fla. (Westwood)	83
99 Jabari Ellis	DL	6-3	278	R-SR	ZL	Vance, S.C. (Lake Marion/	33
						Georgia Military)	24
1 Kingsley Enagbare	EDGE	6-4	265	SR	3L	Atlanta, Ga. (Hapeville Charter)	10
33 Kolbe Fields	LB	6-1	225	FR	HS	New Orleans, La.	36
						(Archbishop Rummel)	57
16 Hot Rod Fitten	EDGE	6.2	251	R-SO	11	·	19
47 King-Demenian For	d DB	6-2	207	R-FR	HS	Blythewood, S.C. (Blythewood)	20
25 O'Donnell Fortune	DB	6-1	180	R-FR	SQ	Sumter, S.C. (Sumter)	
12 Jaylan Foster	DB	5-10	195	R-SR	1L	Duncan, S.C. (Byrnes/Gardner-Webb)	28
58 Mark Fox	OL	6-4	305	R-SO	SQ	Miami, Fla. (Northwestern)	88
10 Colten Gauthier	QB	6-3	217	FR	нс	Bethlehem, Ga. (Hebron Christian	90
10 conten duutiner	QD	05	217		115		
						Academy)	5
36 B.J. Gibson	DB	6-4	209	R-SO	TR	Marietta, Ga. (Walton/Navy)	35
11 Keem Green	DL	6-4	312	R-SR	TR	Sumter, S.C. (Sumter/Nebraska)	82
44 Sherrod Greene	LB	6-1	230	R-SR	3L	Rocky Mount, N.C. (Rocky Mount)	9
26 Landon Grier	DB	5-9	170	R-FR	SO	Fort Lauderdale, Fla.	29
						(St. Thomas Aquinas)	
E.A. Javanahar Course	~	67	700		21	• •	22
54 Jovaughn Gwyn	OL	6-3		R-JR		S ,.	22
47 Cole Hanna	PK	5-8	183	R-JR	SQ	Norcross, Ga. (Norcross)	30
34 Cam Hardy	DB	6-1	190	FR	HS	Frisco, Texas (Reedy)	15
20 Kevin Harris	RB	5-10	220	JR	2L	Hinesville, Ga. (Bradwell Institute)	7
26 Nathan Harris-Wayni	ck RB	5-10	210	FR	HS	Sumter, S.C. (Sumter)	
							F 1
28 Jake Helfrich	QB	6-0	190	FR	HS	Charlotte, N.C. (Providence Day)	51
91 Tonka Hemingway	DL	6-3	300	SO	1L	Conway, S.C. (Conway)	86
61 Colin Henrich	OL	6-3	305	FR	HS	Leesburg, Va. (IMG Academy)	75
40 Alex Herrera	K/P	6-0	187	R-SO	SQ	Columbia, S.C. (Spring Valley)	
14 Joey Hunter	DB	6-1		R-FR			6
95 Alex Huntley	DL	6-4		R-FR			62
13 E.J. Jenkins	WR	6-7	243	R-SR	ΤR	0	41
						St. Francis [Pa.])	94
98 Mitch Jeter	PK	5-11	190	SO	1L	Salisbury, N.C. (Cannon School)	43
19 Brad Johnson	LB	6-3		R-SR			11
92 Tyreek Johnson	EDGE			R-SO			
							~
44 Trai Jones	FB	6-3		R-FR			0
45 William Joyce	K/P	6-3	220	FR	HS	Spartanburg, S.C. (Spartanburg)	79
5 Dakereon Joyner	WR	6-1	207	R-JR	2L	N. Charleston, S.C. (Fort Dorchester)	
							•

ohamed Kaba aevon Kenion ii Kroeger irshon Lee arshon Lee arShawn Lloyd aryton Mangrum ank Manos im Martin-Scott ju McDowell an McGonigal kai Moore nDarius Morgan iron Morton ck Muse ylen Nichols b Noland	LB TE P OL WR RB WR OL LB RB EDGE OL OL OL	6-2 6-4 6-4 6-1 5-9 6-2 6-2 6-2 6-2 6-3 5-8 6-5	195 307 217 195 300 230 177 240 312	JR FR R-SR	1L 1L 2L SQ	Lake Forest, III. (Lake Forest) Woodbridge, Va. (Freedom) Mullins, S.C. (Mullins) Wilmington, Del. (DeMatha) Greenville, S.C. (Eastside)
i Kroeger irshon Lee avier Legette arShawn Lloyd ayton Mangrum ank Manos im Martin-Scott ju McDowell an McGonigal kai Moore nDarius Morgan aron Morton ck Muse	P OL WR RB UR LB RB EDGE OL OL UWR TE	6-4 6-1 5-9 6-0 6-4 6-2 5-9 6-2 6-6 6-3 5-8	195 307 217 195 300 230 177 240 312	SO JR R-FR R-FR JR JR FR R-SR	1L 1L 2L SQ SQ SQ JC	Lake Forest, III. (Lake Forest) Woodbridge, Va. (Freedom) Mullins, S.C. (Mullins) Wilmington, Del. (DeMatha) Greenville, S.C. (Eastside) Chapin, S.C. (Chapin) Fort Wayne, Ind. (Snider/
ershon Lee avier Legette arShawn Lloyd ayton Mangrum ank Manos im Martin-Scott ju McDowell an McGonigal kai Moore nDarius Morgan aron Morton ck Muse	OL WR RB UR LB EDGE OL OL WR TE	6-4 6-1 6-0 6-4 6-2 5-9 6-2 6-6 6-3 5-8	307 217 215 195 300 230 177 240 312	SO JR R-FR R-FR JR JR FR R-SR	1L 2L SQ SQ SQ JC	Woodbridge, Va. (Freedom) Mullins, S.C. (Mullins) Wilmington, Del. (DeMatha) Greenville, S.C. (Eastside) Chapin, S.C. (Chapin) Fort Wayne, Ind. (Snider/
avier Legette arShawn Lloyd ayton Mangrum ank Manos im Martin-Scott ju McDowell ian McGonigal kai Moore nDarius Morgan aron Morton ck Muse ylen Nichols	WR RB UR CL B EDGE OL OL WR TE	6-1 5-9 6-0 6-4 6-2 5-9 6-2 6-6 6-3 5-8	217 215 195 300 230 177 240 312	JR R-FR R-FR JR JR FR R-SR	2L SQ SQ SQ JC	Mullins, S.C. (Mullins) Wilmington, Del. (DeMatha) Greenville, S.C. (Eastside) Chapin, S.C. (Chapin) Fort Wayne, Ind. (Snider/
arShawn Lloyd nyton Mangrum ank Manos im Martin-Scott ju McDowell ian McGonigal kai Moore nDarius Morgan iron Morton ck Muse	RB UR OL LB EDGE OL OL WR TE	5-9 6-0 6-4 6-2 5-9 6-2 6-2 6-6 6-3 5-8	215 195 300 230 177 240 312	R-FR R-FR R-JR JR FR R-SR	SQ SQ SQ JC	Wilmington, Del. (DeMatha) Greenville, S.C. (Eastside) Chapin, S.C. (Chapin) Fort Wayne, Ind. (Snider/
yton Mangrum ank Manos im Martin-Scott ju McDowell an McGonigal kai Moore nDarius Morgan iron Morton ck Muse ylen Nichols	WR OL LB EDGE OL OL WR TE	6-0 6-4 6-2 5-9 6-2 6-6 6-3 5-8	195 300 230 177 240 312	R-FR R-JR JR FR R-SR	SQ SQ JC	Greenville, S.C. (Eastside) Chapin, S.C. (Chapin) Fort Wayne, Ind. (Snider/
ank Manos im Martin-Scott ju McDowell an McGonigal kai Moore nDarius Morgan aron Morton ck Muse ylen Nichols	OL LB EDGE OL OL WR TE	6-4 6-2 6-2 6-2 6-3 5-8	300 230 177 240 312	R-JR JR FR R-SR	SQ JC	Chapin, S.C. (Chapin) Fort Wayne, Ind. (Snider/
ank Manos im Martin-Scott ju McDowell an McGonigal kai Moore nDarius Morgan aron Morton ck Muse ylen Nichols	LB RB EDGE OL OL WR TE	6-2 5-9 6-2 6-6 6-3 5-8	230 177 240 312	JR FR R-SR	JC	Fort Wayne, Ind. (Snider/
ju McDowell an McGonigal kai Moore nDarius Morgan aron Morton ck Muse ylen Nichols	RB EDGE OL OL WR TE	5-9 6-2 6-6 6-3 5-8	177 240 312	FR R-SR		Fort Wayne, Ind. (Snider/
ju McDowell an McGonigal kai Moore nDarius Morgan aron Morton ck Muse ylen Nichols	RB EDGE OL OL WR TE	5-9 6-2 6-6 6-3 5-8	177 240 312	FR R-SR		
an McGonigal kai Moore nDarius Morgan Iron Morton ck Muse ylen Nichols	edge Ol Ol WR Te	6-2 6-6 6-3 5-8	240 312	R-SR	HS	
an McGonigal kai Moore nDarius Morgan Iron Morton ck Muse ylen Nichols	edge Ol Ol WR Te	6-2 6-6 6-3 5-8	312	R-SR		Leesburg, Ga. (Lee County)
kai Moore nDarius Morgan Iron Morton ck Muse ylen Nichols	OL OL WR TE	6-6 6-3 5-8	312		SO	Myrtle Beach, S.C. (Myrtle Beach)
nDarius Morgan Iron Morton ck Muse ylen Nichols	OL WR TE	6-3 5-8		R-SO		Nokesville, Va. (Patriot)
ron Morton ck Muse ylen Nichols	WR TE	5-8	320	FR	HS	Birmingham, Ala. (Huffman)
ck Muse ylen Nichols	TE		175	FR	HS	Cincinnati, Ohio (Loveland)
ylen Nichols			249	SR	2L	Belmont, N.C. (South Point/
-	OL	0-5	245	217	2L	William & Mary)
-	OL.	6-5	327	JR	2L	<i>,,</i>
						Charlotte, N.C. (Myers Park)
	QB	6-2	232	GR	TR	Watkinsville, Ga. (Oconee County/
tala Nia mi	00	<i>c</i> ^	170	15	10	North Dakota State)
aiah Norris	DB	6-0	170	JR	JC	Anderson, S.C. (T.L. Hanna/
	.	<i>c</i> .			~ .	Georgia Military)
cch Pickens	DL	6-4	305	JR	2L	Anderson, S.C. (T.L. Hanna)
rlins Platel	DB	6-1	205	GR	TR	
onnie Porter	LB	6-1	230	FR	HS	Columbia, S.C. (Heathwood Hall)
co Powers	WR	6-2	187	SO	1L	Atlanta, Ga. (Hapeville Charter)
le Rasmussen	LS	5-11	210	R-FR	TR	Fort Mill, S.C. (Fort Mill/Charleston So.)
trick Reedy	TE	6-7	260	R-JR	SQ	Columbia, S.C. (Cardinal Newman)
m Reynolds	WR	5-8	185	FR	HS	Alabaster, Ala. (Thompson)
iq Rice	WR	6-1	187	FR	HS	Columbia, S.C. (A.C. Flora)
I. Roderick	DB	6-0	207	SR	3L	Summerville, S.C. (Cane Bay)
unter Rogers	LS	6-1	197	R-FR	SQ	Columbia, S.C. (Spring Valley)
ill Rogers	DL	6-4	300	R-SO	SQ	Hampton, Ga. (Lovejoy)
en Rollins	WR	5-9	163	R-FR	SQ	Inman, S.C. (Chapman)
rese Ross	DB	6-0	200	R-JR	TR	Jacksonville, Fla. (Westlake/
						Washington State)
arius Rush	DB	6-2	195	R-JR	2L	Kingstree, S.C. (C.E. Murray)
sse Sanders	TE	6-3				
		6-5				Marion, S.C. (Marion)
-						Greenwood, S.C. (Greenwood)
						Reeltown, Ala. (Reeltown)
						Blythewood, S.C. (Westwood)
ivia spanians	טט	0-1	190	1-30	ı K	
uco Stalay	DD	E 10	210		50	Georgia Southern)
-						West Columbia, S.C. (Airport)
-						Columbia, S.C. (Ridge View)
0						Atlanta, Ga. (Tucker)
rdan Strachan	EDGE	6-5	250	R-SR	IR	Kingsland, Ga. (Camden County/
	_			_		Georgia State)
	OL	6-2	267			Spartanburg, S.C. (Byrnes)
ad Terrell	WR	6-3	222	R-SR	2L	
zston Turnetine	OL	6-7	342	SR	1L	Ellenwood, Ga. (Stockbridge/
						Hutchinson CC)
sh Vann	WR	5-11	190	SR	3L	Tucker, Ga. (Tucker)
shawn Wannamake	r OL	6-4	314	R-FR	SQ	St. Matthews, S.C. (Calhoun County)
arryle Ware	LB	6-1	217	R-FR	SQ	Charleston, S.C. (Fort Dorchester)
J. Webb	DL	6-3	310	R-SR	2L	Rutledge, Ga. (Morgan County)
rker White	PK	6-5				Mount Pleasant, S.C. (Wando)
Quandre White	RB	6-1				Cape Coral, Fla. (North Fort Myers/
		-	-		-	Iowa Western C.C.)
ebo Williams	R	6-1	235	R-FR	TR	Smyrna, Del. (Smyrna/Delaware)
						Tucker, Ga. (Tucker)
	co Powers ble Rasmussen trick Reedy m Reynolds q Rice l. Roderick unter Rogers ill Rogers in Rollins rese Ross arius Rush sse Sanders . Sanders	co Powers WR ble Rasmussen LS trick Reedy TE m Reynolds WR q Rice WR q Rice WR n Roderick DB unter Rogers LS ill Rogers DL n Rollins WR rese Ross DB urius Rush DB sse Sanders TE . Sanders DL d. Scott LB c Shaw WR m Smith DB wid Spaulding DB uce Staley RB mani Staley LB ron Sterling EDGE rda Terrell WR zston Turnetine OL shawn Wannamaker OL Urryle Ware LB J. Webb DL rker White PK Quandre White RB	co PowersWR6-2ble RasmussenLS5-11trick ReedyTE6-7m ReynoldsWR5-8q RiceWR6-1L RoderickDB6-0unter RogersLS6-1ill RogersDL6-4n RollinsWR5-9rese RossDB6-0urius RushDB6-2sse SandersTE6-3. SandersDL6-5. ScottLB6-1avid SpauldingDB6-1avid SpauldingDB6-1uce StaleyRB5-10mani StaleyLB6-1ron SterlingEDGE6-2rda TerrellWR6-3zston TurnetineOL6-7sh VannWR5-11shawn WannamakerOL6-3rker WhitePK6-5Quandre WhiteRB6-1abo WilliamsLB6-1abo WilliamsLB6-1	CO POWERS WR 6-2 187 De Rasmussen LS 5-11 210 trick Reedy TE 6-7 260 m Reynolds WR 5-8 185 q Rice WR 6-1 187 L Roderick DB 6-0 207 unter Rogers LS 6-1 197 Ill Rogers DL 6-4 300 m Rollins WR 5-9 163 rese Ross DB 6-0 200 misse Sanders TE 6-3 242 Sanders DE 6-5 300 ck Sandidge DL 6-5 302 Scott LB 6-1 187 wid Spaulding DB 6-1 187 wid Spaulding DB 6-1 195 uce Staley RB 5-10 210 mani Staley LB 6-1 240 ron Sterling EDCE 6-5 <td>Co Powers WR 6-2 187 SO De Rasmussen LS 5-11 210 R-FR trick Reedy TE 6-7 260 R-JR m Reynolds WR 5-8 185 FR q Rice WR 6-1 187 FR Roderick DB 6-0 207 SR Inter Rogers LS 6-1 197 R-FR Ill Rogers DL 6-4 300 R-SO mrous Rush DB 6-2 195 R-JR ses Sanders TE 6-3 242 R-FR Sanders DL 6-5 300 FR Scott LB 6-1 187 R-SO morid Spaulding DB 6-1 187 R-SO ron Sterling EDCE 6-2 210 R-FR ron Sterling EDGE 6-2 250 SR ron Sterling EDGE 6-5</td> <td>co PowersWR6-2187SO1.De RasmussenLS5-11210R-RTRtrick ReedyTE6-7260R-JRSQm ReynoldsWR5-8185FRHSq RiceWR6-1187FRHSL RoderickDB6-0207SR3LInter RogersLS6-1197R-FRSQill RogersDL6-4300R-SOSQn RollinsWR5-9163R-FRSQrus RushDB6-2195R-JR2Lsse SandersTE6-3200R-IHSC ShawWR6-5300FRHSc ShawWR6-1120R-FRSQmo SmithDB6-1120R-FRSQruce StaleyRB5-10210SR4Lron SterlingEDCE6-2250SR1Lron SterlingCDC6-7342SR1Lron StrachanCD6-7342SR1Lruck StricklandOL6-7342SR3Lshawn WannamakerCL6-7342SR3Lruck StricklandCL6-7342SR3Lruck StricklandCL6-7342SR3Lruck StricklandCL6-7342SR3Lruck StricklandCL<t< td=""></t<></td>	Co Powers WR 6-2 187 SO De Rasmussen LS 5-11 210 R-FR trick Reedy TE 6-7 260 R-JR m Reynolds WR 5-8 185 FR q Rice WR 6-1 187 FR Roderick DB 6-0 207 SR Inter Rogers LS 6-1 197 R-FR Ill Rogers DL 6-4 300 R-SO mrous Rush DB 6-2 195 R-JR ses Sanders TE 6-3 242 R-FR Sanders DL 6-5 300 FR Scott LB 6-1 187 R-SO morid Spaulding DB 6-1 187 R-SO ron Sterling EDCE 6-2 210 R-FR ron Sterling EDGE 6-2 250 SR ron Sterling EDGE 6-5	co PowersWR6-2187SO1.De RasmussenLS5-11210R-RTRtrick ReedyTE6-7260R-JRSQm ReynoldsWR5-8185FRHSq RiceWR6-1187FRHSL RoderickDB6-0207SR3LInter RogersLS6-1197R-FRSQill RogersDL6-4300R-SOSQn RollinsWR5-9163R-FRSQrus RushDB6-2195R-JR2Lsse SandersTE6-3200R-IHSC ShawWR6-5300FRHSc ShawWR6-1120R-FRSQmo SmithDB6-1120R-FRSQruce StaleyRB5-10210SR4Lron SterlingEDCE6-2250SR1Lron SterlingCDC6-7342SR1Lron StrachanCD6-7342SR1Lruck StricklandOL6-7342SR3Lshawn WannamakerCL6-7342SR3Lruck StricklandCL6-7342SR3Lruck StricklandCL6-7342SR3Lruck StricklandCL6-7342SR3Lruck StricklandCL <t< td=""></t<>

æ

NUMERICAL ROSTER

POS. HT WT CL EXP Hometown (High/Last School) SO 1L Clinton, N.C. (Clinton)

210 R-FR SQ Columbia, S.C. (Hammond School)

New Orleans, La. (Archbishop Rummel) Deland, Fla. (Deland)

209 R-SO TR Marietta, Ga. (Walton/Navy)

197 R-FR SQ Columbia, S.C. (Spring Valley)

SO 1L Lake Forest, Ill. (Lake Forest)

217 R-FR SQ Charleston, S.C. (Fort Dorchester)

5-11 210 R-FR TR Fort Mill, S.C. (Fort Mill/Charleston So.)

Hilton Head, S.C.

240 R-SR SQ Myrtle Beach, S.C. (Myrtle Beach)

FR HS Inman, S.C. (Chapman)

267 R-FR SQ Spartanburg, S.C. (Byrnes)

Frisco, Texas (Reedy)

Greenwood, S.C. (Greenwood)

Columbia, S.C. (Spring Valley)

Columbia, S.C. (Heathwood Hall)

Mount Pleasant, S.C. (Wando)

Rocky Mount, N.C. (Rocky Mount)

Camden, S.C. (Camden)

Abbeville, S.C. (Abbeville)

Norcross, Ga. (Norcross)

Raleigh, N.C. (Leesville Road)

Spartanburg, S.C. (Spartanburg)

Blythewood, S.C. (Blythewood)

(Hilton Head Christian/Illinois)

Goldsboro, N.C. (Eastern Wayne)

Gadsden, S.C. (Blythewood)

Charlotte, N.C. (Myers Park)

Woodbridge, Va. (Freedom)

Nokesville, Va. (Patriot)

Hampton, Ga. (Lovejoy)

Fairburn, Ga. (Creekside)

Miami, Fla. (Northwestern)

Leesburg, Va. (IMG Academy)

Birmingham, Ala. (Huffman)

Charlotte, N.C. (Mallard Creek)

Ellenwood, Ga. (Stockbridge/

Cincinnati, Ohio (Loveland)

Reeltown, Ala. (Reeltown)

SO 1L Atlanta, Ga. (Hapeville Charter)

Aiken, S.C. (South Aiken)

Marion, S.C. (Marion)

Georgia Military)

Georgia Military)

Conway, S.C. (Conway)

Rutledge, Ga. (Morgan County) 305 R-FR SQ Blythewood, S.C. (Hammond School)

New Ellenton, S.C. (Silver Bluff/

195 R-FR SQ Greenville, S.C. (Eastside)

270 R-SO SQ Sumter, S.C. (Lakewood)

PK 5-11 190 SO 1L Salisbury, N.C. (Cannon School)

6-3 278 R-SR 2L Vance, S.C. (Lake Marion/

Columbia, S.C. (Cardinal Newman)

Bogue Chitto, Miss. (North Paulding)

Chapin, S.C. (Chapin)

Hutchinson CC)

Tucker, Ga. (Tucker)

St. Matthews, S.C. (Calhoun County)

Charlotte, N.C. (Harding University)

Alabaster, Ala. (Thompson)

LB 6-2 235

RB 5-9

LB 6-1 225

LS 6-2

DB 6-1 190 FR HS

DB 6-4

LS 6-1

Ρ 6-4 195

LB 6-1 230

LB 6-1

PΚ 6-5 205

DB 6-0 183

LB 6-1 230

FB 6-3 185

5-9

6-1 220

6-0

6-0

5-8

6-2

5-9

EDGE 6-2 6-2

DL 6-3 312

OL 6-2

OL 6-5 327

OL 6-4 307 SO 1L

OL 6-3 300

OL 6-6

DL 6-4

OL 6-4

OL 6-5 302

OL 6-3 305

OL 6-6

OL 6-4

OL 6-4 308

OL 6-7 342 SR 11

OL 6-5 308

TE 6-7 260

WR 6-3

TE 6-3 242

DL 6-5 300 FR HS

DL 6-3 300

DL 6-3

DL 6-4

DL 6-4

EDGE 6-4

5-8

6-5

WR 6-2 187 WR 6-0

175

212

6-3 220

6-1 230

183

FR HS

FR HS

FR HS

210 R-SO 1L

187 R-SO SQ

FR HS

R-SR 4L

FR HS

R-SR 3L

FR HS

R-JR SQ

305 R-FR SO

230 R-SR 3L

207 R-FR HS

180 R-SR TR

230 R-FR HS

FR

HS

JR 2L

R-JR 2L

FR HS

FR HS

R-SR 3L

SR 3L

FR HS

SO 1L

R-JR SQ

R-FR SQ

SO 1L

222 R-SR 2L

310 R-SR 2L

300 R-SR SO

HS

305 R-JR SQ Elgin, S.C. (Lugoff-Elgin)

312 R-SO 1L

300 R-SO SQ

305 R-SO SQ

FR

300 R-JR SQ

6-4 314 R-FR SO

6-3 320

	.Name	POS.		WT			Hometown (High/Last School)		.Name	POS.
	Jaheim Bell	TE	6-3	232			Lake City, Fla. (Valdosta)		Mohamed Kaba	LB
	Debo Williams	LB					Smyrna, Del. (Smyrna/Delaware)		Bradley Dunn	RB
	Kingsley Enagbare	EDGE					Atlanta, Ga. (Hapeville Charter)		Sam Reynolds	WR
	MarShawn Lloyd	RB					Wilmington, Del. (DeMatha)	33	Kolbe Fields	LB
3	Jalen Brooks	WR	6-2	202	SR	1L	Harrisburg, N.C. (Hickory Ridge/	<u>-</u> .		
		50.05		260		41	Tarleton State)		Matthew Bailey	LS
	Jordan Burch	EDGE					Columbia, S.C. (Hammond School)		Cam Hardy	DB
	Jaylin Dickerson	DB	6-1		R-JR		Southern Pines, N.C. (Pinecrest)		K.J. Scott	LB
	Luke Doty	QB	6-1				Myrtle Beach, S.C. (Myrtle Beach)		B.J. Gibson	DB
	Rick Sandidge Dakereon Joyner	DL WR	6-5 6-1	302	SR R-JR		Concord, N.C. (Concord) N. Charleston, S.C. (Fort Dorchester)		Hunter Rogers	LS P
	Josh Vann		5-11		SR	3L	Tucker, Ga. (Tucker)		Kai Kroeger Alex Herrera	K/P
	Zacch Pickens	DL	6-4	305	JR		Anderson, S.C. (T.L. Hanna)		Ronnie Porter	LB
	Jordan Strachan						Kingsland, Ga. (Camden County/		Darryle Ware	LB
,	Soldan Strachan	LDGL	05	250	IX SIX		Georgia State)		Parker White	PK
7	Ahmarean Brown	WR	5-9	165	JR	TR	Tampa, Fla. (Jefferson/Georgia Tech)		Joseph Byrnes	DB
	Zeb Noland	QB		232			Watkinsville, Ga. (Oconee County/		Sherrod Greene	LB
0	200 Nolulia	QD	02	252	GI		North Dakota State)		Trai Jones	FB
9	Nick Muse	TE	6-5	249	SR	2L	Belmont, N.C. (South Point/		Spencer Eason-Ridd	
							William & Mary)		William Joyce	K/P
9	Cam Smith	DB	6-1	187	R-SO	1L	Blythewood, S.C. (Westwood)		Cole Rasmussen	LS
	R.J. Roderick	DB	6-0	207	SR		Summerville, S.C. (Cane Bay)		Cole Hanna	PK
10	Colten Gauthier	QB	6-3	217			Bethlehem, Ga. (Hebron Christian	47	King-Demenian Ford	d DB
							Academy)		James Bartholomev	
11	ZaQuandre White	RB	6-1	215	R-SR	1L	Cape Coral, Fla. (North Fort Myers/			
							Iowa Western C.C.)	48	Sean McGonigal	EDGE
11	Keem Green	DL	6-4	312	R-SR	TR	Sumter, S.C. (Sumter/Nebraska)	49	Dave Adams	TE
12	Jaylan Foster	DB	5-10	195	R-SR	1L	Duncan, S.C. (Byrnes/Gardner-Webb)	50	Nick Barrett	DL
12	Traevon Kenion	TE	6-4	245	R-SO	SQ	Monroe, N.C. (Wake Forest)	50	Andrew Colasurdo	LB
13	E.J. Jenkins	WR	6-7	243	R-SR	TR	Fredericksburg, Va. (Chancellor/	51	Chuck Strickland	OL
							St. Francis [Pa.])	52	Jaylen Nichols	OL
13	Gilber Edmond	EDGE	6-5	250	R-FR	SQ	Fort Pierce, Fla. (Westwood)	53	Vershon Lee	OL
14	Joey Hunter	DB	6-1	200	R-FR	SQ	Atlanta, Ga. (Sandy Creek)	54	Jovaughn Gwyn	OL
15	Aaron Sterling	EDGE	6-2	250	SR	4L	Atlanta, Ga. (Tucker)	55	Jakai Moore	OL
16	Trey Adkins	WR	5-11	182	R-JR	2L	Simpsonville, S.C. (Hillcrest)	57	Will Rogers	DL
16	Hot Rod Fitten	EDGE	6-2	251	R-SO	1L	Atlanta, Ga. (Booker T. Washington)	58	Mark Fox	OL
17	Xavier Legette	WR	6-1	217	JR	2L	Mullins, S.C. (Mullins)	60	Jordan Davis	OL
17	La'Dareyen Craig	DB	6-1	172			Mobile, Ala. (Baker)		Colin Henrich	OL
19	Brad Johnson	LB	6-3	240	R-SR	3L	Pendleton, S.C. (Pendleton)	62	Tyshawn Wannamak	er OL
	Ben Rollins	WR					Inman, S.C. (Chapman)		JonDarius Morgan	OL
20	Tyrese Ross	DB	6-0	200	R-JR	TR	Jacksonville, Fla. (Westlake/		Wyatt Campbell	OL
							Washington State)		Hank Manos	OL
	Kevin Harris	RB		220			Hinesville, Ga. (Bradwell Institute)		Eric Douglas	OL
	Carlins Platel	DB	6-1	205		TR		/5	Jazston Turnetine	OL
	Juju McDowell	RB	5-9	177			Leesburg, Ga. (Lee County)		Dular Manual	
	Bruce Staley Rashad Amos	RB					West Columbia, S.C. (Airport)		Dylan Wonnum	OL
		RB					Fayetteville, Ga. (Sandy Creek)		Aaron Morton	WR
24	Marcellas Dial	DB	6-0	190	R-SU	JC	Woodruff, S.C. (Woodruff/		Eric Shaw Patrick Reedy	WR TE
24	Eriq Rice	WR	6-1	187	ED	ЦС	Georgia Military) Columbia, S.C. (A.C. Flora)		Rico Powers	WR
	O'Donnell Fortune	DB	6-1				Sumter, S.C. (Sumter)		Payton Mangrum	WR
	Landon Grier	DB	5-9				Fort Lauderdale, Fla.		Chad Terrell	WR
20		00	55	170	K I K	20	(St. Thomas Aquinas)		Jesse Sanders	TE
26	Nathan Harris-Wayni	ck RB	5-10	210	FR	нс	Sumter, S.C. (Sumter)		T.J. Sanders	DL
	Isaiah Norris	DB	6-0	170	JR		Anderson, S.C. (T.L. Hanna/		Tonka Hemingway	DL
- '		20	20	0	5.1		Georgia Military)		Tyreek Johnson	EDGE
28	Darius Rush	DB	6-2	195	R-JR	21			M.J. Webb	DL
	Jake Helfrich	QB	6-0	190			Charlotte, N.C. (Providence Day)		Alex Huntley	DL
	David Spaulding	DB	6-1				Riceboro, Ga. (Bradwell Institute/		Devontae Davis	DL
	, , , , , , , , , , , , , , , , , , ,						Georgia Southern)			-
30	Damani Staley	LB	6-1	240	SR	4L	Columbia, S.C. (Ridge View)	98	Mitch Jeter	PK
	Bam Martin-Scott	LB		230	JR		Fort Wayne, Ind. (Snider/		Jabari Ellis	DL
							Dodge City CC)			
31	O'Mega Blake	WR	6-3	182	FR	HS	Rock Hill, S.C. (South Pointe)			
	-						•	1		

DEPTH CHART

		Offe	ens	se		
WR		Xavier Legette Trey Adkins	6-1 5-11	217 182	JR-2L JR-2L	Mullins, S.C. Simpsonville, S.C.
WR		Dakereon Joyner Ahmarean Brown		207 165	JR-2L JR-TR	N. Charleston, S.C. Tampa, Fla.
WR		Josh Vann E.J. Jenkins		190 243	SR-3L SR-TR	Tucker, Ga. Fredericksburg, Va.
LT	75	Jaylen Nichols Jazston Turnetine Jakai Moore	6-7	342	JR-2L SR-1L SO-1L	Ellenwood, Ga.
LG		Vershon Lee Jaylen Nichols		307 327		Woodbridge, Va. Charlotte, N.C.
ος		Eric Douglas Hank Manos			SR-3L JR-SQ	,
RG		Jovaughn Gwyn Hank Manos		300 300	JR-2L JR-SQ	Charlotte, N.C. Chapin, S.C.
RT		Tyshawn Wannamaker Jaylen Nichols		314 327	FR-RS JR-2L	St. Matthews, S.C. Charlotte, N.C.
TE	-	Nick Muse E.J. Jenkins		249 243	SR-2L SR-TR	Belmont, N.C. Fredericksburg, Va.
TE		Jaheim Bell Traevon Kenion				Lake City, Fla. Monroe, N.C.
QB	-	Zeb Noland Colten Gauthier	6-2 6-3			Watkinsville, Ga. Bethlehem, Ga.
RB		Kevin Harris MarShawn Lloyd Juju McDowell		215	JR-2L FR-RS FR-HS	Hinesville, Ga. Wilmington, Del. Leesburg, Ga.

Defense										
DE		Aaron Sterling Jordan Burch	6-2 250 SR-4L Atlanta, Ga. 6-6 268 SO-1L Columbia, S.C.							
DT	91	Jabari Ellis Tonka Hemingway M.J. Webb	6-3 278 SR-2L Vance, S.C. 6-3 300 SO-1L Conway, S.C. 6-3 310 SR-2L Rutledge, Ga.							
DT	-	Zacch Pickens Alex Huntley	6-4 305 JR-2L Anderson, S.C. 6-4 305 FR-RS Blythewood, S.C.							
BUCK	7 13	Jordan Strachan Gilber Edmond	6-5 250 SR-TR Kingsland, Ga. 6-5 250 FR-RS Fort Pierce, Fla.							
NICK	29 or 21	David Spaulding Carlins Platel	6-1 195 SO-TR Riceboro, Ga. 6-1 205 GR-TR Everett, Mass.							
MLB		Damani Staley Debo Williams	6-1 240 SR-4L Columbia, S.C. 6-1 235 FR-TR Smyrna, Del.							
WLB	32	Brad Johnson Mohamed Kaba Darryle Ware	6-3 240 SR-3L Pendleton, S.C. 6-2 235 SO-1L Clinton, N.C. 6-1 217 FR-RS Charleston, S.C.							
СВ		Cam Smith O'Donnell Fortune	6-1 187 SO-1L Blythewood, S.C. 6-1 180 FR-RS Sumter, S.C.							
SS		R.J. Roderick Tyrese Ross	6-0 207 SR-3L Summerville, S.C. 6-0 200 JR-TR Jacksonville, Fla.							
FS		Jaylan Foster Tyrese Ross	5-10 195 SR-1L Duncan, S.C. 6-0 200 JR-TR Jacksonville, Fla.							
СВ		Darius Rush Marcellas Dial	6-2 195 JR-2L Kingstree, S.C. 6-0 190 SO-JC Woodruff, S.C.							

Specialists									
РК		Parker White Mitch Jeter				Mt. Pleasant, S.C. Salisbury, N.C.			
КО	or 43	Mitch Jeter Parker White Alex Herrera	6-5	205	SR-4L	Salisbury, N.C. Mt. Pleasant, S.C. Columbia, S.C.			
Р		Kai Kroeger Alex Herrera				Lake Forest, III. Columbia, S.C.			
LS		Matthew Bailey Hunter Rogers				Deland, Fla. Columbia, S.C.			
Н		Kai Kroeger Alex Herrera				Lake Forest, III. Columbia, S.C.			
KOR		Juju McDowell Dakereon Joyner				Leesburg, Ga. N. Charleston, S.C.			
PR	-	Josh Vann Ahmarean Brown				Tucker, Ga. Tampa, Fla.			

Pronunciation Guide

CLASS DISTINCTION: The SEC student-athlete classification subgroup recommended that schools advance student-athletes forward on their rosters as usual, adding a year on at the end of their eligibility. This more closely mirrors academic progress and is also consistent with criteria for a number of awards. Advancing a student-athlete also includes advancing him to the designation of redshirt freshman redshirt sophomore, etc.





COACHING STAFF

Shane BEAMER

Shane Beamer, considered to be one of the rising stars among coaches in college football, was named the University of South Carolina's 36th head football coach on Dec. 6, 2020.

Beamer, 44, has been an assistant coach at seven Football Bowl Subdivision schools for 21 seasons. During his career, he has coached in 17 bowl games, including a College Football Playoff National Championship Game, has posted 18 non-losing seasons, six of those with double-digit victories and his teams have won 63.0 percent of its games.

Beamer has been a part of building programs throughout his career. He has been a part of three coaching staffs, where the head coach was in his first or second season at the school. He joined Sylvester Croom's staff at Mississippi State in his first season, Kirby Smart's program at Georgia in his first season, and Lincoln Riley's unit at Oklahoma in his second season.

He comes to Carolina from Oklahoma, where he has served as the assistant head coach for offense, coaching tight ends and H-backs, for the last three seasons. In 2020, Oklahoma ranked sixth in the country in scoring (43.0), 11th in total offense (494.7) and 14th in passing offense (315.0). The Sooners led the nation in yards per play (8.0) and ranked third in total offense (537.6) and fourth in passing efficiency rating (187.0) in 2019. Oklahoma led the nation in total offense (570.3), scoring offense (48.4) and yards per play (FBS-record 8.6), and ranked second in passing efficiency rating (194.9) in 2018.

The Charleston, S.C. native, returns to one of his previous coaching stops, having been with the Gamecocks for four seasons (2007-10). In 2007, he served as the outside linebackers coach and co-special teams coordinator. He mentored the cornerbacks in 2008, then coached the Spurs and strong safeties and was both the special teams coordinator and recruiting coordinator in 2009 and 2010 under Steve Spurrier.

In 2009 at South Carolina, Beamer was nominated for the Frank Broyles Award, which goes annually to the nation's top assistant coach. His special teams' units recorded five blocked kicks that season, tying for the SEC lead and tying for the eighth-highest total in the nation. He also helped coach a defensive unit that ranked third in the SEC and 15th in



the country in total defense, and second in the league and eighth in the country in passing defense.

As the Gamecocks' recruiting coordinator, his 2009 class was ranked 12th-best by both Rivals and Scout, and the 2010 and 2011 classes were ranked in the Top 25.

During Beamer's tenure as recruiting coordinator at Carolina, nine of his signees were selected in the NFL draft. Those include first round selection Stephen Gilmore (Buffalo Bills) and second round selections Alshon Jeffery (Chicago Bears) and D.J. Swearinger (Houston Texans).

The Gamecocks all-time winningest quarterback, Connor Shaw, and rushing touchdown leader, Marcus Lattimore, were also in the 2010 class.

Prior to his arrival in Norman, Beamer spent two seasons on the staff at Georgia as tight ends coach and special teams coordinator under Kirby Smart. The Bulldogs posted a 21-7 combined record with Beamer on staff. In 2017, the Bulldogs won the SEC Championship and finished second in the nation, falling in the CFP title game to Alabama in overtime. His special teams ranked eighth nationally in net punting (41.7), and 20th in kickoff returns (23.5) while blocking four kicks.

The son of Hall of Fame coach, Frank Beamer, he worked with his father as the associate head coach and running backs coach at Virginia Tech from 2011-15. In his first year, he coached David Wilson, who broke the Tech single-season rushing record and was named All-American and ACC Player of the Year and went on to become a first-round NFL draft selection by the New York Giants. Shane served as the Hokies' acting head coach in the 2014 Military Bowl win while his father watched from the press box following throat surgery.

Beamer's first full-time coaching position was at Mississippi State, joining the Bulldogs in 2004 as cornerbacks coach and recruiting coordinator. In his first two seasons at State, he guided three defensive backs to SEC All-Freshman Team accolades. He maintained the recruiting coordinator title but made the move to running backs coach in the spring of 2006 where he tutored running back Anthony Dixon to SEC All-Freshman honors.

Beamer spent three seasons (2001-03) as a graduate assistant at Tennessee, helping with the cornerbacks, coaching the placekickers, punters, and long snappers, and assisting in all special teams areas. He also oversaw game opponent scouting while earning a master's degree in sport management in December 2003.

Before joining the staff at Tennessee, he worked one season (2000) as a graduate assistant at Georgia Tech, helping with the Yellow Jacket quarterbacks and wide receivers.

A 2000 graduate of Virginia Tech, Beamer was a member of five bowl teams (1995-99 seasons) and three Big East Conference championship squads on the Hokie football team as a long snapper and wide receiver. He was a long snapper on the 1999 Tech team that played for the BCS National Championship.

Beamer and his wife, Emily, are the parents of three children - two daughters, Sutton and Olivia, both born in Columbia, and a son, Hunter, born in Blacksburg, Va.

HEAD COACH

YearSchoolPositionRecordConf.Head CoachBowl (1995)1995Virginia TechWR/Long Snapper10-26-1Frank BeamerSugar1996Virginia TechWR/Long Snapper10-26-1Frank BeamerOrang1997Virginia TechWR/Long Snapper10-26-1Frank BeamerOrang1997Virginia TechWR/Long Snapper7-55-2Frank BeamerGator1998Virginia TechWR/Long Snapper9-35-2Frank BeamerMusic1999Virginia TechWR/Long Snapper11-17-0Frank BeamerSugar2000Georgia TechGraduate Assistant9-36-2George O'LearyPeach2001TennesseeGraduate Assistant11-27-1Phillip FulmerCitrus2002TennesseeGraduate Assistant10-36-2Phillip FulmerPeach2003TennesseeGraduate Assistant10-36-2Phillip FulmerPeach2004Mississippi StateCornerbacks/RC3-81-7Sylvester Croom-2005Mississippi StateCornerbacks/RC3-91-7Sylvester Croom-2007South CarolinaOLB/Co-ST Coord.6-63-5Steve Spurrier-2008South CarolinaSpurs/SS/STC/RC7-63-5Steve SpurrierPapajor	Game
1996Virginia TechWR/Long Snapper10-26-1Frank BeamerOrang1997Virginia TechWR/Long Snapper7-55-2Frank BeamerGator1998Virginia TechWR/Long Snapper9-35-2Frank BeamerMusic1999Virginia TechWR/Long Snapper9-35-2Frank BeamerMusic1999Virginia TechWR/Long Snapper11-17-0Frank BeamerSugar2000Georgia TechGraduate Assistant9-36-2George O'LearyPeach2001TennesseeGraduate Assistant11-27-1Phillip FulmerCitrus2002TennesseeGraduate Assistant8-55-3Phillip FulmerPeach2003TennesseeGraduate Assistant10-36-2Phillip FulmerPeach2004Mississippi StateCornerbacks/RC3-82-6Sylvester Croom-2005Mississippi StateCornerbacks/RC3-81-7Sylvester Croom-2006Mississippi StateRunning Backs/RC3-91-7Sylvester Croom-2007South CarolinaOLB/Co-ST Coord.6-63-5Steve Spurrier-2008South CarolinaCornerbacks7-64-4Steve SpurrierOutbac	
1997Virginia TechWR/Long Snapper7-55-2Frank BeamerGator1998Virginia TechWR/Long Snapper9-35-2Frank BeamerMusic1999Virginia TechWR/Long Snapper11-17-0Frank BeamerSugar2000Georgia TechGraduate Assistant9-36-2George O'LearyPeach2001TennesseeGraduate Assistant11-27-1Phillip FulmerCitrus2002TennesseeGraduate Assistant8-55-3Phillip FulmerPeach2003TennesseeGraduate Assistant10-36-2Phillip FulmerPeach2004Mississippi StateCornerbacks/RC3-82-6Sylvester Croom-2005Mississippi StateCornerbacks/RC3-81-7Sylvester Croom-2006Mississippi StateRunning Backs/RC3-91-7Sylvester Croom-2007South CarolinaOLB/Co-ST Coord.6-63-5Steve Spurrier-2008South CarolinaCornerbacks7-64-4Steve SpurrierOutbac	
1998Virginia TechWR/Long Snapper9-35-2Frank BeamerMusic1999Virginia TechWR/Long Snapper11-17-0Frank BeamerSugar2000Georgia TechGraduate Assistant9-36-2George O'LearyPeach2001TennesseeGraduate Assistant11-27-1Phillip FulmerCitrus2002TennesseeGraduate Assistant8-55-3Phillip FulmerPeach2003TennesseeGraduate Assistant10-36-2Phillip FulmerPeach2004Mississippi StateCornerbacks/RC3-82-6Sylvester Croom-2005Mississippi StateCornerbacks/RC3-81-7Sylvester Croom-2006Mississippi StateRunning Backs/RC3-91-7Sylvester Croom-2007South CarolinaOLB/Co-ST Coord.6-63-5Steve Spurrier-2008South CarolinaCornerbacks7-64-4Steve SpurrierOutbac	e
1999Virginia TechWR/Long Snapper11-17-0Frank BeamerSugar2000Georgia TechGraduate Assistant9-36-2George O'LearyPeach2001TennesseeGraduate Assistant11-27-1Phillip FulmerCitrus2002TennesseeGraduate Assistant8-55-3Phillip FulmerPeach2003TennesseeGraduate Assistant10-36-2Phillip FulmerPeach2004Mississippi StateCornerbacks/RC3-82-6Sylvester Croom-2005Mississippi StateCornerbacks/RC3-81-7Sylvester Croom-2006Mississippi StateRunning Backs/RC3-91-7Sylvester Croom-2007South CarolinaOLB/Co-ST Coord.6-63-5Steve Spurrier-2008South CarolinaCornerbacks7-64-4Steve SpurrierOutbac	
2000Georgia TechGraduate Assistant9-36-2George O'LearyPeach2001TennesseeGraduate Assistant11-27-1Phillip FulmerCitrus2002TennesseeGraduate Assistant8-55-3Phillip FulmerPeach2003TennesseeGraduate Assistant10-36-2Phillip FulmerPeach2004Mississippi StateCornerbacks/RC3-82-6Sylvester Croom-2005Mississippi StateCornerbacks/RC3-81-7Sylvester Croom-2006Mississippi StateRunning Backs/RC3-91-7Sylvester Croom-2007South CarolinaOLB/Co-ST Coord.6-63-5Steve Spurrier-2008South CarolinaCornerbacks7-64-4Steve SpurrierOutbac	City
2001TennesseeGraduate Assistant11-27-1Phillip FulmerCitrus2002TennesseeGraduate Assistant8-55-3Phillip FulmerPeach2003TennesseeGraduate Assistant10-36-2Phillip FulmerPeach2004Mississippi StateCornerbacks/RC3-82-6Sylvester Croom-2005Mississippi StateCornerbacks/RC3-81-7Sylvester Croom-2006Mississippi StateRunning Backs/RC3-91-7Sylvester Croom-2007South CarolinaOLB/Co-ST Coord.6-63-5Steve Spurrier-2008South CarolinaCornerbacks7-64-4Steve SpurrierOutbacter	
2002TennesseeGraduate Assistant8-55-3Phillip FulmerPeach2003TennesseeGraduate Assistant10-36-2Phillip FulmerPeach2004Mississippi StateCornerbacks/RC3-82-6Sylvester Croom-2005Mississippi StateCornerbacks/RC3-81-7Sylvester Croom-2006Mississippi StateRunning Backs/RC3-91-7Sylvester Croom-2007South CarolinaOLB/Co-ST Coord.6-63-5Steve Spurrier-2008South CarolinaCornerbacks7-64-4Steve SpurrierOutbact	
2003TennesseeGraduate Assistant10-36-2Phillip FulmerPeach2004Mississippi StateCornerbacks/RC3-82-6Sylvester Croom-2005Mississippi StateCornerbacks/RC3-81-7Sylvester Croom-2006Mississippi StateRunning Backs/RC3-91-7Sylvester Croom-2007South CarolinaOLB/Co-ST Coord.6-63-5Steve Spurrier-2008South CarolinaCornerbacks7-64-4Steve SpurrierOutback	
2004Mississippi StateCornerbacks/RC3-82-6Sylvester Croom-2005Mississippi StateCornerbacks/RC3-81-7Sylvester Croom-2006Mississippi StateRunning Backs/RC3-91-7Sylvester Croom-2007South CarolinaOLB/Co-ST Coord.6-63-5Steve Spurrier-2008South CarolinaCornerbacks7-64-4Steve SpurrierOutbacks	
2005Mississippi StateCornerbacks/RC3-81-7Sylvester Croom-2006Mississippi StateRunning Backs/RC3-91-7Sylvester Croom-2007South CarolinaOLB/Co-ST Coord.6-63-5Steve Spurrier-2008South CarolinaCornerbacks7-64-4Steve SpurrierOutbacks	
2006 Mississippi State Running Backs/RC 3-9 1-7 Sylvester Croom - 2007 South Carolina OLB/Co-ST Coord. 6-6 3-5 Steve Spurrier - 2008 South Carolina Cornerbacks 7-6 4-4 Steve Spurrier Outback	
2007 South Carolina OLB/Co-ST Coord. 6-6 3-5 Steve Spurrier - 2008 South Carolina Cornerbacks 7-6 4-4 Steve Spurrier Outbacks	
2008 South Carolina Cornerbacks 7-6 4-4 Steve Spurrier Outba	
2000 South Carolina Source/SS/STC/DC 7.6 7.6 Stove Source Dapaie	ick
2009 south Carolina spurs sign K_{C} 7-0 5-5 sleve sputter Papal	ohns.com
2010 South Carolina Spurs/SS/STC/RC 9-5 5-3 Steve Spurrier Chick-	fil-A
2011 Virginia Tech AHC/Running Backs 11-3 7-1 Frank Beamer Sugar	
2012 Virginia Tech AHC/Running Backs 7-6 4-4 Frank Beamer Russel	ll Athletic
2013 Virginia Tech AHC/Running Backs 8-5 5-3 Frank Beamer Sun	
2014 Virginia Tech AHC/Running Backs 7-6 3-5 Frank Beamer Militar	ry
2015 Virginia Tech AHC/Running Backs 7-6 4-4 Frank Beamer Indep	endence
2016 Georgia Tight Ends/STC 8-5 4-4 Kirby Smart Libert	V
2017 Georgia Tight Ends/STC 13-2 7-1 Kirby Smart Rose (CFP)/
CFP Ch	ampionship
2018 Oklahoma AHC/TE/H-Backs 12-2 8-1 Lincoln Riley Orang	e (CFP)
2019 Oklahoma AHC/TE/H-Backs 12-2 8-1 Lincoln Riley Peach	(CFP)
2020 Oklahoma AHC/TE/H-Backs 9-2 6-2 Lincoln Riley Cotton	1
2021 South Carolina Head Coach 6-6 3-5	
Virginia Tech Player 47-13 29-6	
Georgia Tech Graduate Assistant 9-3 6-2	

Beamer Through the Years



The Beamer File

Full Name: Shane Oakley Beamer					
Born: March 31, 1977 in Charleston, S.C.					
Hometown: Blacksburg, Va.					
Wife: Emily					
Children: Sutton, Olivia and Hunter					
High School: Blacksburg (1995)					
College: Virginia Tech (1999)					
Tennessee (2003)					


Virginia Tech	Player	47-13	29-6
Georgia Tech	Graduate Assistant	9-3	6-2
Tennessee	Graduate Assistant	29-10	18-6
Mississippi State	Assistant Coach	9-25	4-20
South Carolina	Assistant Coach	29-23	15-17
Virginia Tech	Assistant Coach	40-26	23-17
Georgia	Assistant Coach	21-7	11-5
Oklahoma	Assistant Coach	33-6	22-4
TOTAL	Player	47-13	29-6
TOTAL	Graduate Assistant	38-13	24-8
TOTAL	Assistant Coach	132-87	75-63
TOTAL	Head Coach	6-6	3-5
OVERALL		223-119	131-82

Beamer in Bowl Games

Year	School	Opponent	Bowl Game	Result
1995	Virginia Tech	Texas	Sugar	W, 28-10
<u>1996</u>	Virginia Tech	Nebraska	Orange	L, 21-41
<u>1997</u>	Virginia Tech	North Carolina	Gator	L, 3-42
<u>1998</u>	Virginia Tech	Alabama	Music City	W, 38-7
<u>1999</u>	Virginia Tech	Florida State	Sugar	L, 29-46
2000	Georgia Tech	LSU	Peach	L, 14-28
2001	Tennessee	Michigan	Citrus	W, 45-17
2002	Tennessee	Maryland	Peach	L, 3-30
2003	Tennessee	Clemson	Peach	L, 14-27 🧉
2008	South Carolina	lowa	Outback	L, 10-31
2009	South Carolina	UConn	Papajohns.com	L, 7-20
<u>2010</u>	South Carolina	Florida State	Chick-fil-A	L, 17-26
2011	Virginia Tech	Michigan	Sugar	L, 20-23
2012	Virginia Tech	Rutgers	Russell Athletic	W, 13-10
<u>2013</u>	Virginia Tech	UCLA	Sun	L, 12-42
2014	Virginia Tech	Cincinnati	Military	W, 33-17
<u>2015</u>	Virginia Tech	Tulsa	Independence	W, 55-52
2016	Georgia	TCU	Liberty	W, 31-23
2017	Georgia	Oklahoma	Rose (CFP)	W, 54-48
		Alabama	CFP Championship	L, 23-26
<u>2018</u>	Oklahoma	Alabama	Orange (CFP)	L, 34-45
<u>2019</u>	Oklahoma	LSU	Peach (CFP)	L, 28-63

ASSISTANT COACHES











MARCUS SATTERFIELD **Offensive Coordinator/ Quarterback Coach**

First year at South Carolina.

- Most recently was on Matt Rhule's staff with the NFL Carolina Panthers.
- Has previous head coaching experience at Tennessee Tech.
- Worked with Coach Beamer when both were graduate assistants at Tennessee.

GREG ADKINS Offensive Line Coach

- First year at South Carolina. Most recently was the offensive line coach at Marshall.
- Has previous SEC coaching experience at Tennessee and Georgia.
- Boasts NFL coaching experience with the Bufflao Bills.
- A 1990 graduate of Marshall where he played as an offensive lineman.

MONTARIO HARDESTY Running Backs Coach

- First year at South Carolina.
- Most recently was the wide receivers coach at Charlotte.
- Running back who played his collegiate ball at Tennessee, graduating in 2009.
- Was a second-round pick by the Cleveland Browns in the 2010 NFL Draft.
- A native of New Bern, N.C.

ERIK KIMREY **Tight Ends Coach**

• First year at South Carolina.

- Local product who has spent his entire life in Columbia.
- Highly successful high school coach who won 12 state title in 17 years at The Hammond School.
- Played quarterback in college at South Carolina.
- Best remembered for throwing "The Fade" to beat Mississippi St.

JUSTIN STEPP Wide Receivers Coach

- First year at South Carolina. Most recently sered as the wide
- receivers coach at Arkansas. Was a finalist for the 2017
- FootballScoop Wide Receivers Coach of the Year award.
- Local product who was raised in the Columbia area and attended Pelion High School.
- Twin brother, Josh, is an assistant coach at Georgia State.











Defensive Backs Coach

- First year at South Carolina.
- cornerbacks coach at Florida.
- with Washington and Chicago.
- he coached for the Hokies for 10 years (1006-15).
- the Minnesota Vikings and played three seasons in the NFL.

JIMMY LINDSEY **Defensive Line Coach**

- First year at South Carolina. Most recently was on Lovie
- Worked on the Western Kentucky staff with Clayton White from 2017-19.
- Was born in Cheraw, S.C. and grew up in Morven, N.C.
- Has participated in the NFL's Minority Coaching Internship program with four teams.

Defensive Ends Coach

- Sixth year at South Carolina.
- Is the lone holdover from Will Muschamp's staff.
- Logged 14 seasons in the NFL including stints with Indianapolis, Jacksonville and Atlanta.
- A member of the 1996 Florida

PETE LEMBO Associate Head Coach/

- First year at South Carolina.
- Most recently spent two seasons at Memphis.
- Regarded as one of the top special teams coordinators in college football.
- Has head coaching experience at Ball State, Elon and Lehigh.
- Nominated for the Broyles Award in 2019



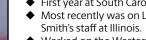
CLAYTON WHITE

Defensive Coordinator/ Inside Linebackers Coach

- First year at South Carolina. ٠ Most recently served as the defensive coordinator at Western Kentucky.
- A three-time nominee for the Broyles Award as the nation's top assistant coach.
- Played in the NFL for three seasons after graduating from NC State in 2001.

TORRIAN GRAY

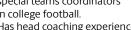
- Most recently worked as the
- Boasts NFL coaching experience
- A 1990 graduate of Virginia Tech,
- Was a second-round draft pick of




MIKE PETERSON Outside Linebackers/

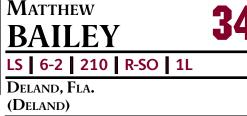
- National Championship team.
- Established the Mike Peterson Foundation in 2004.

Special Teams Coordinator









 Redshirt sophomore who handled the short snapping duties all season, working with placekicker Parker White and holder Kai Kroeger.

Played in 11 of 12 games... did not appear in the season finale against Clemson.

The unit converted all but one kicks during the season, hitting on 13-of-14 field goal attempts and all 27 extra point attempts.

Served as the deep snapper on punts with Kai Kroeger for the season's first eight games.

Named the first recipient of the Jake Panus scholarship on Sept. 22.





Named second-team All-SEC by ProFootballFocus.

 Regarded as a "Swiss Army Knife" who could line up just about anywhere, including the deep man on kickoff returns.

 Ranked second on the team in receptions (25) and receiving yards (338). while tying for second with three receiving touchdowns.

Averaged 13.5 yards per catch.

Had the biggest game for a tight end in school history against Vanderbilt when he caught six passes for a school record 136 yards and a touchdown, including an 82-vard touchdown reception.

Rushed four times for 19 yards and returned a kickoff 22 yards.

BELL'S CAREER STATISTICS

-			
-Rece	711	/Ir	۱σ
need			•8

<u>2021</u>

Total

Year	GP/GS	Rec	Yds	Avg	TD	Long	
2020	5/0	1	29	29.0	0	29	
2021	12/4	25	338	13.5	3	82	
Total	17/4	26	367	14.1	3	82	
–Rushin Year	GP/GS	Rush	Yds	Avg	TD	Long	
2020	5/0	0	0	0	0	0	

4.8

4.8

19

19

17/4**BELL'S 2021 SEASON HIGHS**

12/4

Receptions	6 • vs. Vanderbilt (10/16)
Yards Receiving	136 • vs. Vanderbilt (10/16)
Long Reception	82 • vs. Vanderbilt (10/16)
Receiving Touchdowns	1 • 3x, last vs. Florida (11/6)
Carries	2 • vs. EIU (9/4)
Yards Rushing	16 • vs. EIU (9/4)
Long Rush	10 • vs. EIU (9/4)

BELL'S CAREER HIGHS

Receptions	6 • vs. Vanderbilt (10/16/21)
Yards Receiving	136 • vs. Vanderbilt (10/16/21)
Long Reception	82 • vs. Vanderbilt (10/16/21)
Receiving Touchdowns	1 • 3x, last vs. Florida (11/6/21)
Carries	2 • vs. EIU (9/4/21)
Yards Rushing	16 • vs. EIU (9/4/21)
Long Rush	10 • vs. EIU (9/4/21)



Ahmarean 2() WR 5-9 165 JR TR TAMPA, FLA. (JEFFERSON/GEORGIA TECH)

Transfer from Georgia Tech who joined the team in January.

- Saw action in all 12 games, making one start.
- Caught seven passes for 43 yards.

◆ Logged two receptions for 15 yards in the season opener against Eastern Illinois.

Longest reception was a 12-yarder at Texas A&M.

Recorded one carry for no yards and two punt returns for four yards.

A. BROWN'S CAREER STATISTICS

-Receiving-

Receive	115					
Year	GP/GS	Rec	Yds	Avg	TD	Long
2019*	12/10	21	396	18.9	7	59
2020*	7/7	11	183	16.6	1	40
2021	12/1	7	43	6.1	0	12
Total	31/18	39	622	15.9	8	59

* - at Georgia Tech

A. BROWN'S 2021 SEASON HIGHS

Receptions	2 • 2x, last vs. Troy (10/2)
Yards Receiving	15 • vs. EIU (9/4)
Long Reception	12 • at Texas A&M (10/23)

A BROWN'S CAREER HIGHS

Receptions	4 • at Boston College (10/24/20)
Yards Receiving	75 • at Boston College (10/24/20)
Long Reception	59 • at Virginia (11/9/19)
Receiving Touchdowns	2 • vs. N.C. State (11/21/19)
Rushing Touchdowns	1 • at Boston College (10/24/20)
Passing Touchdowns	1 • vs. Louisville (10/9/20)



Transfer from FCS-level St. Francis (Pa.) who joined the squad in the spring to compete in the quarterback room.

Began the season as the third-string signal-caller, but following a seasonending injury to Luke Doty and with Zeb Noland out following minor knee surgery, was elevated to QB1 and made his first FBS start against Florida.

Saw limited duty early in the season, getting in second-half action in the season opener against Eastern Illinois (4-of-5 for 45 yards), for one snap at Georgia (0-for-1), then seeing his most extensive duty at Texas A&M (8-of-14 for 84 yards with a touchdown and two INTs).

◆ Started the final four games of the regular season... logged a 2-2 record as the starting quarterback with wins over Florida and Auburn.

◆ The Florida game was his first start since 2019 at St. Francis... responded by completing 14-of-24 passes for 175 yards with two TDs and no turnovers.

Threw a season-high three touchdowns in the win over Auburn.

Finished the regular season 60-of-108 (55.6 pct.) for 721 yards with eight TDs and six interceptions.

• Elected to enter his name into the transfer portal following the regular season and will be eligible immediately for his final season as a grad transfer.

BROWN'S FBS CAREER STATISTICS

–Passing	g					
Year	GP/GS	C-A-I	Pct.	Yds	TD	Lg
2021	7/4	60-108-6	55.6	721	8	50

10

10

0



BROWN'S 2021 SEASON HIGHS

16 • at Missouri (11/13)
24 • vs. Florida (11/6)
175 • vs. Florida (11/6)
3 • vs. Auburn (11/20)
50 • vs. Florida (11/6)
4 • at Missouri (11/13)
9 • at Texas A&M (10/23)
9 • at Texas A&M (10/23)



- Edge rusher who played in all 12 games.
- Credited with 21 tackles including 1.5 tackles for loss.
- Notched his first career sack in the win over Florida.

Returned an interception 61 yards for a score in the win over Eastern IIlinois.

- Posted a season-high four tackles against both Auburn and Clemson.
- Had three quarterback hurries and one pass break up.

BURCH'S CAREER STATISTICS

GP/GS	UT	AT	TT	TFL	QBS	INT	PBU	QBH	FF	FR	
8/0	9	10	19	2.5-7	0	0	0	0	0	1	
12/0	12	9	21	1.5-5	1.0-4	1	1	3	0	0	
20/0	21	19	40	4.0-12	1.0-4	1	1	3	0	1	
	8/0 12/0	8/0 9 12/0 12	8/0 9 10 12/0 12 9	8/09101912/012921	8/0910192.5-712/0129211.5-5	8/0 9 10 19 2.5-7 0 12/0 12 9 21 1.5-5 1.0-4	8/0 9 10 19 2.5-7 0 0 12/0 12 9 21 1.5-5 1.0-4 1	8/0 9 10 19 2.5-7 0 0 0 12/0 12 9 21 1.5-5 1.0-4 1 1	8/0 9 10 19 2.5-7 0 0 0 0 12/0 12 9 21 1.5-5 1.0-4 1 1 3	8/0 9 10 19 2.5-7 0 0 0 0 0 12/0 12 9 21 1.5-5 1.0-4 1 1 3 0	GP/GS UT AT TT TFL QBS INT PBU QBH FF FR 8/0 9 10 19 2.5-7 0 0 0 0 1 12/0 12 9 21 1.5-5 1.0-4 1 1 3 0 0 20/0 21 19 40 4.0-12 1.0-4 1 1 3 0 1

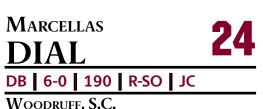
BURCH'S 2021 SEASON HIGHS

Tackles	4 • 2x, last vs. Clemson (11/27)
Tackles for Loss	1.5 • vs. Florida (11/6)
Sacks	1.0 • vs. Florida (11/6)
QB Hurries	3 • at Texas A&M (10/23)
Interceptions	1 • vs. EIU (9/4)
Pass Breakups	1 • at Tennessee (10/9)

BURCH'S CAREER HIGHS

Tackles	5 • 2x, last at LSU (10/24/20)
Tackles for Loss	1.5 • vs. Florida (11/6/21)
Sacks	1.0 • vs. Florida (11/6/21)
QB Hurries	3 • at Texas A&M (10/23)
Fumble Recoveries	1 • at Vanderbilt (10/10/20)
Interceptions	1 • vs. EIU (9/4/21)
Pass Breakups	1 • at Tennessee (10/9/21)





(WOODRUFF/GEORGIA MILITARY)

- ◆ Junior college transfer in his first season at South Carolina.
- Played in all 12 games, starting six at cornerback.
- Recorded 29 tackles including 21 solo stops.
- Credited with six pass breakups, including two each against Texas A&M and Florida.
- Logged four tackles on four occasions.

DIAL'S FBS CAREER STATISTICS

Year GP/GS	UT	AT	TT	TFL	QBS	INT	PBU	QBH	FF	FR
2021 12/6	21	8	29	0.0-0	0.0-0	0	6	0	1	1

THE GAMECOCKS

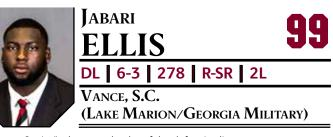
DIAL'S 2021 SEASON HIGHS	
Tackles	
Pass Breakups	

Tackles	4 • 4x, last vs. Auburn (11/20)
Pass Breakups	2 •2x, last vs Florida (11/6)
Fumbles Forced	1 • at Missouri (11/13)
Fumbles Recovered	1 • at Missouri (11/13)



♦ Offensive center who started all 12 games... has started 23 games in his career, including the last 22 in a row.

- Calls the offensive blocking schemes.
- Selected as a game captain for the East Carolina, Troy and Missouri games.



- "Super Senior" who was a leader of the defensive line.
- Selected by his teammates at one of five Rex Enright permanent team captains
- Recorded 36 tackles including 4.0 tackles for loss and a half-sack.
- Credited with a pair of fumble recoveries, including a "scoop and score" in the win over Florida.
- ◆ Notched a season-high six tackles in the win over Troy.
- Logged four quarterback hurries and a pass breakup.
- Served as a game captain for games against Troy, Texsas A&M and Clemson.

ELLIS' CAREER STATISTICS

Year	GP/GS	UT	AT	TT	TFL	QBS	INT	PBU	QBH	FF	FR	
2018	4/0	2	4	6	1.5-4	1.0-3	0	0	0	0	0	
2019	8/1	6	1	7	0.0-0	0.0-0	0	1	0	0	0	
2020	10/8	11	16	27	3.0-8	0.5-1	0	0	2	0	0	
<u>2021</u>	12/12	21	15	36	4.0-13	0.5-4	0	1	4	0	2	_
Total	34/21	40	36	76	8.5-25	2.0-8	0	2	6	0	2	

ELLIS' 2021 SEASON HIGHS

6 • vs. Troy (10/2)
<u> 1.5 • at Georgia (9/18)</u>
0.5 • at Georgia (9/18)
2 • vs. Florida (11/6)
1 • 2x, last vs. Florida (11/6)
1 • vs. Florida (11/6)

ELLIS' CAREER HIGHS

Tackles	10 • at Ole Miss (11/14/20)
Tackles for Loss	1.5 • at Georgia (9/18/21)
Sacks	1.0 • vs. Virginia (12/29/18)
QB Hurries	2 • vs. Florida (11/6/21)
Fumble Recoveries	1 • 2x, last vs. Florida (11/6/21)
Pass Breakups	1 • 2x, last vs. Florida (11/6/21)



KINGSLEY ENAGBARE EDGE | 6-4 | 265 | SR | 3L ATLANTA, GA. (HAPEVILLE CHARTER)

◆ Senior who was a first-team All-SEC and a third-team All-America selection by ProFootballFocus... earned second team All-SEC accolades from Phil Steele.

- Chuck Bednarik Award semifinalist.
- Selected by the Carolina coaches as one of three Nutrition Award winners.
- Selected by his teammates at the co-Joe Morrison Award winner as the

MVP on defense and the co-Steve Wadiak Award winner as the Team MVP. ◆ Selected by his teammates at one of five Rex Enright permanent team captains for the 2021 season.

 Recorded 44 tackles, including a team-high 7.0 tackles for loss and a teambest 4.5 sacks.

- ◆ Registered 11 of the squad's 34 quarterback hurries on the season.
- Credited with two pass breakups, a forced fumble and a fumble recovery.
- Served as a captain in contests versus Georgia, Texas A&M and Clemson.
- ◆ Earned first-team All-SEC honors in 2020.

• Preseason Nagurski Trophy, Senior Bowl and Ted Hendricks Watch Lists.

◆ Invited to play in the Reese's Senior Bowl... will not play in the Mayo Bowl.

ENAGBARE'S CAREER STATISTICS TEL OBS INT PBU QBH Year GP/GS UT FF FR AT TT 3.0-11 1.0-7 2018 12/0 12 8 20 0 2 3 0 0 2019 12/1 16 11 27 7.0-32 3.5-18 0 0 3 0 0 16 14 30 7.0-42 0 2 0 2020 8/8 6.0-40 0 3 2021 12/12 29 15 44 7.0-36 4.5-30 0 11 1 Total 44/21 73 48 12124.0-121 15.0-95 0 4 19 4 1

ENAGBARE'S 2021 SEASON HIGHS

Tackles	6 • 2x, last vs. Vanderbilt (10/16)
Tackles for Loss	2.0 • at ECU (9/11)
Sacks	2.0 • at ECU (9/11)
QB Hurries	3 • vs. Vanderbilt (10/16)
Forced Fumbles	1 • vs. Vanderbilt (10/16)
Fumble Recoveries	1 • vs. Kentucky (9/25)
Pass Breakups	2 • vs. Troy (10/2)

ENAGBARE'S CAREER HIGHS

Tackles	9 • vs. Tennessee (9/26/20)
Tackles for Loss	2.5 • vs. Tennessee (9/26/20)
Sacks	2.0 • 2x, last at ECU (9/11/21)
QB Hurries	3 • 2x, last vs. Vanderbilt (10/16/21)
Forced Fumbles	1 • 4x, last vs. Vanderbilt (10/16/21)
Fumble Recoveries	1 • vs. Kentucky (9/25/21)
Pass Breakups	2 • 2x, last vs. Troy (10/2/21)
Blocked PATs	1 • vs. Chattanooga (11/17/18)



◆ Earned second-team All-America honors from Walter Camp and third-team accolades from Phil Steele.

 \blacklozenge Named first-team All-SEC by the A.P., SEC Coaches, USA TODAY and Phil Steele.

 \blacklozenge Was a Sporting News Midseason first-team All-American and a Jim Thorpe Award Semifinalist.

 \blacklozenge Selected by the Carolina coaches as one of three Strength & Conditioning Award winners.

◆ Selected by his teammates as the co-Outstanding Senior Award, the Most Inspirational Walk-On, the co-Joe Morrison Award winner as the MVP of the defense, the co-Steve Wadiak Award winner as the Team MVP.

Named as one of five Rex Enright permanent team captains for 2021.
 Tied for the NCAA lead with five interceptions, the most for a Gamecock since 2004.

◆ Leads the team with 91 tackles and ranks 12th in the SEC in tackles per game with 7.58.

• Credited with 4.0 tackles for loss, a pair of sacks, two pass breakups two forced fumbles and a quarterback hurry.

◆ Notched double figures in tackles in three games - Tennessee (13), Kentucky (12) and Troy (11).

◆ Served as a game captain against Eastern Illinois, Kentucky, Tennessee, Florida, Auburn and Clemson.

• On the Senior Bowl watch list and nominated for the Burlsworth Trophy.

◆ Transferred from Gardner-Webb and walked on to the Gamecock program after his freshman year.

• Earned a scholarship prior to the start of the 2020 season.

FOSTER'S CAREER STATISTICS

Year GP/GS UT AT TT TFL QBS INT PBU QBH FF FI 2018 3/0 2 0 2 0.0-0 0.0-0 0	1001	2113 610		51711	101100	2							
2019 3/0 0 0 0.0-0 0.0-0 0 0 0 0 0 2020 10/5 25 18 43 2.0-2 0.0-0 0	Year	GP/GS	UT	AT	TT	TFL	QBS	INT	PBU	QBH	FF	FR	
2020 10/5 25 18 43 2.0-2 0.0-0 0	2018	3/0	2	0	2	0.0-0	0.0-0	0	0	0	0	0	
2021 12/12 62 28 91 5.0-17 2.0-12 5 2 1 2 (2019	3/0	0	0	0	0.0-0	0.0-0	0	0	0	0	0	
	2020	10/5	25	18	43	2.0-2	0.0-0	0	0	0	0	0	
Total 28/17 89 46 136 7.0-19 2.0-12 5 2 1 2	<u>2021</u>	12/12	62	28	91	5.0-17	2.0-12	5	2	1	2	0	_
	Total	28/17	89	46	136	7.0-19	2.0-12	5	2	1	2	0	

FOSTER'S 2021 SEASON HIGHS

Tackles	13 • at Tennessee (10/9)
Tackles for Loss	2.0 • at Tennessee (10/9)
Sacks	1.0 • 2x, last at Tennessee (10/9)
Interceptions	2 • at Georgia (9/18)
Pass Breakups	1 • 2x, last vs. Auburn (11/20)
Forced Fumbles	2 • vs. Troy (10/2)

FOSTER'S CAREER HIGHS

Tackles	13 • at Tennessee (10/9/21)
Tackles for Loss	2.0 • 2x, last at Tennessee (10/9/21)
Sacks	1.0 • 2x, last at Tennessee (10/9/21)
Interceptions	2 • at Georgia (9/18/21)
Pass Breakups	1 • 2x, last vs. Auburn (11/20/21)
Forced Fumbles	2 • vs. Troy (10/2/21)



◆ Right guard who was named the SEC Co-Offensive Lineman of the Week for his efforts in the win over Auburn.

◆ Selected by his teammates at one of five Rex Enright permanent team captains for the 2021 season.

◆ Selected by the Carolina coaches as one of three Strength & Conditioning Award winners.

- Consistently graded out as the Gamecocks' top offensive lineman.
- ♦ Has started 33-consecutive games, the most on the squad.

◆ Served as a game captain against Eastern Illinois, Kentucky, Tennessee, Florida and Auburn.



Junior running back who was plagued by injuries for much of the season.
Led the team in carries with 121 while finishing second on the squad with 477 rushing yards, an average of 3.9-yards per carry, with three touchdowns.

• Slowed in fall camp after undergoing a minor back procedure on his back over the summer and was not dressed for the opener due to illness... also hampered by a mid-season ankle injury.

Best game of the season came against Florida when he rushed 16 times for 128 yards, an average of 8.0 yards per carry.

Scored three touchdowns, including two against Tennessee, and is tied for eighth on the school's all-time list with 22 rushing TDs.

- ◆ Was a first-team All-SEC selection in 2020 after rushing for 1,138 yards.
- Ranks 23rd in school history with 1,794 rushing yards.

HARRIS' CAREER STATISTICS


–Rushin	g-						
Year	GP/GS	Rush	Yds	Avg	TD	Lg	
2019	6/0	21	179	8.5	4	75	
2020	10/10	185	1,138	6.2	15	88	
2021	11/5	121	477	3.9	3	39	
Total	27/15	327	1,794	5.5	22	88	
–Receivi	ing–						
–Receivi Year	ing– GP/GS	Rec	Yds	Avg	TD	Lg	
	0	Rec 3	Yds 26	Avg 8.7	TD 0	Lg 11	
Year	GP/GS						
Year 2019	GP/GS 6/0	3	26	8.7	0	11	

HARRIS' 2021 SEASON HIGHS

Carries	16 • 3x, last vs. Florida (11/6)
Yards Rushing	128 • vs. Florida (11/6)
Long Rush	39 • vs. Florida (11/6)
Rushing Touchdowns	2 • at Tennessee (10/9)
Receptions	4 • vs. Kentucky (9/25)
Receiving Yards	49 • vs. Troy (10/2)
Long Reception	30 • vs. Troy (10/2)

HARRIS' CAREER HIGHS

Carries	25 • 2x, last at Ole Miss (11/24/20)
Yards Rushing	243 • at Ole Miss (11/24/20)
Long Rush	88 • at Vanderbilt (10/10/20)
Rushing Touchdowns	5 • at Ole Miss (11/24/20)
Receptions	4 • 4x, last vs. Kentucky (9/25/21)
Receiving Yards	49 • vs. Troy (10/2/21)
Long Reception	30 • vs. Troy (10/2/21)
Receiving Touchdowns	1 • at Florida (10/3/20)
-	



Defensive lineman who was hampered much of the season by an ankle injury... was still able to see action in all 12 games.

Credited with six tackles including four solo stops.

HEMINGWAY'S CAREER STATISTICS

Year GP/GS	UT	AT	TT	TFL	QBS	INT	PBU	QBH	FF	FR
2020 10/3	11	5	16	1.0-2	0	0	2	1	1	0
2021 12/0	4	2	6	0	0	0	0	0	0	0
Total 22/3	15	7	22	1.0-2	0.0-0	0	2	1	1	0

HEMINGWAY'S 2021 SEASON HIGHS Tackles

<u>1 • 6x, last vs. Florida (11/6)</u>

HEMINGWAY'S CAREER HIGHS

Tackles	<u>4 • 2x, last at Kentucky (12/5/20)</u>
Tackles for Loss	1.0 • at LSU (10/24/20)
QB Hurries	1 • vs. Auburn (10/17/20)
Forced Fumbles	1 • at Florida (10/3/20)
Pass Breakups	1 • 2x, last vs. Auburn (10/17/20)



ALEX DL 6-4 305 R-FR SQ BLYTHEWOOD, S.C. (HAMMOND SCHOOL)

- Named to the Freshman All-SEC team by the league's 14 coaches.
- Appeared in all 12 games along the defensive line.
- Credited with nine tackles including seven solo stops.

LI INITI EV'S CADEED STATISTICS

HONTLET 5			11JII	<u> </u>							
Year GP/GS	UT	AT	TT	TFL	QBS	INT	PBU	QBH	FF	FR	
2020 1/0	0	1	1	0.0-0	0.0-0	0	0	0	0	0	
2021 12/0	7	2	9	0.0-0	0.0-0	0	0	0	0	0	
Total 13/0	7	3	10	0.0-0	0.0-0	0	0	0	0	0	

HUNTLEY'S 2021 SEASON HIGHS

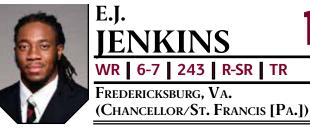
2 • 2x, last at Tennessee (10/9)

HUNTLEY'S CAREER HIGHS Tackles

Tackles

2 • 2x, last at Tennessee (10/9/21)

R-SR TR



Transfer from FCS-level St. Francis (Pa.) who joined the squad in the spring.

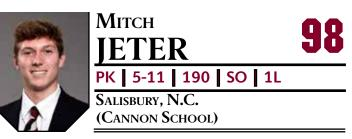
- Played both his high school ball and at St. Francis with Gamecocks teammate guarterback Jason Brown.
- Played in 11 games making one start.
- ◆ Caught seven passes for 110 yards, an average of 15.7 yards per catch.
- Longest reception was 30 yards in the regukar season finale vs. Clemson.
- Had two receptions, including a touchdown catch, against Troy.

JENKINS' FBS CAREER STATISTICS

-Receiv	'ing-					
Year	GP/GS	Rec	Yds	Avg	TD	Long
2021	11/1	7	110	15.7	1	30

JENKINS' 2021 SEASON HIGHS

Receptions	2 • vs. Troy (10/2)
Yards Receiving	30 • vs. Clemson (11/27)
Long Reception	30 • vs. Clemson (11/27)
Receiving Touchdowns	1 • vs. Troy (10/2)



• Sophomore kicker who handled the bulk of the kickoff chores for the Gamecocks for a second-straight season in 2021... appeared in 11 games.

- ◆ Took 44 of the team's 56 kickoffs on the season.
- ◆ Averaged 59.7-yards per kick on 44 kicks, with 21 for touchbacks (47.7 pct.).
- Connected on both of his extra point attempts against Eastern Illinois.
- Expected to replace Parker White as Carolina's placekicker in 2022.

JETER'S CAREER STATISTICS

–Placeki	cking–						
Year	ĞΡ	FG-A	Pct	Long	PAT-A	Pts.	
2020	9	0-0	-	-	0-0	0	
2021	11	0-0	-	-	2-2	2	
Total	20	0-0	-	0	2-2	2	
-Kickoff	S						
Year	No.	Yds	Avg.	ТВ	OB		
2020	41	2,386	58.2	22	4		
2021	44	2,627	59.7	21	0		
Total	85	5,013	59.0	43	4		

JETER'S 2021 SEASON HIGHS

Points	
Extra Points Made	



 Fifth-year player who transitioned to a linebacker position after playing defensive end throughout his career.

Finished second on the squad with 70 total tackles, including 41 solo stops. Credited with 4.0 tackles for loss and 2.5 sacks.

Logged an interception against Missouri and a fumble recovery against Kentucky.

Posted a game-high nine tackles at East Carolina, then had a career-high 11 stops against Kentucky... also led the team in tackles against Auburn with nine. Served as a team captain against Tennessee and Texas A&M.

JOHNSON'S CAREER STATISTICS

Year GP/GS	UT	AT	TT	TFL	QBS	INT	PBU	QBH	FF	FR
2017 11/0	4	1	5	1.0-12	1.0-12	0	0	2	0	0
2018 13/2	13	11	24	2.5-11	2.5-11	0	1	4	1	1
2019 4/0	0	1	1	0.0-0	0.0-0	0	0	0	0	0
2020 6/0	3	5	8	0.0-0	0.0-0	0	0	0	0	0
2021 12/12	41	29	70	4.0-23	2.5-20	1	0	0	0	1
Total 46/14	61	47	108	7.5-46	6.0-43	1	1	6	1	2

JOHNSON'S 2021 SEASON HIGHS

Tackles	11 • vs. Kentucky (9/25)
Tackles for Loss	2.0 • vs. EIU (9/4)
Sacks	1.0 • 2x, last at ECU (9/11)
Interceptions	1 • at Missouri (11/13)
Fumble Recoveries	1 • vs. Kentucky (9/25)

JOHNSON'S CAREER HIGHS

Tackles	11 • vs. Kentucky (9/25/21)
Tackles for Loss	2.0 • vs. EIU (9/4/21)
Sacks	1.5 • vs. Akron (12/1/18)
Quarterback Hurries	2 • vs. Akron (12/1/18)
Pass Breakups	1 • vs. Akron (12/1/18)
Interceptions	1 • at Missouri (11/13/21)
Forced Fumbles	1 • vs. Akron (12/1/18)
Fumble Recoveries	1 • 2x, last vs. Kentucky (9/25/21)



◆ An offensive lineman by trade, ended up seeing more action as a blocking fullback in 2021.

JES

305 R-FR SQ

◆ Appeared in eight games.

2 • vs. EIU (9/4)

2 • vs. EIU (9/4)

Played in just one of the first four games before he swapped his number 72 for number 44 and lined up in the backfield at Tennessee.

• Touched the ball once, catching a three-yard touchdown pass from Jason Brown late in the first half against Auburn to knot the game at 14... it was the first time he had touched the ball in a game since his pre-teen days.

Avg

30

TD

1


Lg

3

-Receiving-GP/GS Rec Yds Year 2021 8/0 1 3

JONES' 2021 SEASON HIGHS

Receptions	1 • vs. Auburn (11/20)
Receiving Yards	3 • vs. Auburn (11/20)
Long Reception	<u>3 • vs. Auburn (11/20)</u>
Receiving Touchdowns	1 • vs. Auburn (11/20)



Wide receiver who played in all 12 games making six starts.

- ♦ Was third on the team with 24 receptions for 221 yards and a touchdown.
- Rushed eight times for 13 yards and returned two kickoffs for 48 yards.

Caught five passes in the win at East Carolina, including a touchdown grab

on a 13-yard reception that tied the game late in the third quarter.

◆ Hauled in four passes for a season-high 40 yards at Tennessee.

Notched four receptions at Georgia.

• Served as a team captain in four games, including East Carolina, Tennessee, Vanderbilt and Auburn.

JOYNER'S CAREER STATISTICS

-Passing	-						
Year	GP/GS	C-A-I	Pct.	Yds	TD	Lg	
2018	1/0	1-2-0	50.0	1	0	1	
2019	8/0	16-28-0	57.1	168	0	25	_
Total	31/9	17-30-0	56.7	169	0	25	
-Rushing							
Year	GP/GS	Rush	Yds	Avg	TD	Long	
2018	1/0	3	24	8.0	0	11	
2019	8/0	29	107	3.7	1	41	
2020	10/3	2	61	30.5	1	47	
2021	12/6	8	13	1.6	0	6	
Total	31/9	42	205	4.9	2	47	
-Receivir	ng						
Year	GP/GS	Rec	Yds	A	TD	Lana	
				Avg	TD	Long	
2019	8/0	6	46	7.7	0	13	
2020	10/3	7	55	7.9	1	30	
2021	12/6	24	221	9.2	1	24	-
Total	31/9	37	322	8.7	2	30	
–Kick Re	turns–						
Year	GP/GS	No.	Yds	Avg	TD	Long	
2020	10/3	7	165	23.6	0	52	
2021	12/6	2	48	24.0	0	28	
Total	31/9	9	213	23.7	0	52	

JOYNER'S 2021 SEASON HIGHS

Receptions	5 • at ECU (9/11)
Yards Receiving	40 • at Tennessee (10/9)
Long Reception	24 • 2x, last at Tennessee (10/9)
Receiving Touchdowns	1 • at ECU (9/11)
Carries	3 • vs. EIU (9/4)
Yards Rushing	9 • vs. EIU (9/4)
Long Rush	6 • vs. EIU (9/4)
Kickoff Returns	2 • at ECU (9/11)
Kickoff Return Yards	48 • at ECU (9/11)
Long Kickoff Return	28 • at ECU (9/11)

JOYNER'S CAREER HIGHS

Pass Completions	6 • 2x, last at Georgia (10/12/19)
Pass Attempts	12 • at Georgia (10/12/19)
Passing Yards	89 • at Missouri (9/21/19)
Long Pass	25 • at Texas A&M (11/16/19)
Carries	6 • 2x, last vs. Vanderbilt (11/2/19)
Yards Rushing	53 • vs. Char. So. (9/7/19)
Long Rush	47 • at Vanderbilt (10/10/20)
Rushing Touchdowns	1 •2x, last at Vanderbilt (10/10/20)
Receptions	5 • at ECU (9/11/21)
Yards Receiving	43 • at Kentucky (12/5/20)
Long Reception	30 • at Kentucky (12/5/20)
Receiving Touchdowns	1 • 2x, last at ECU (9/11/21)
Kickoff Returns	2 • 4x, last at ECU (9/11/21)
Kickoff Return Yards	75 • at UK (12/5/20)
Long Kickoff Return	52 • at UK (12/5/20)



MOHAMED KABA LB | 6-2 | 235 | SO | 1L CLINTON, N.C. (CLINTON)

◆ Sophomore linebacker who saw action in all 12 games.

- Credited with 30 tackles including a pair of tackles for loss.
- ◆ Logged a season-high seven stops at Texas A&M, including a tackle for loss.
- Registered five tackles against both Auburn and Clemson.
- \blacklozenge 23 of his 30 tackles came in the season's final five games.

KABA'S CAREER STATISTICS

Year GP/GS	UT	AT	TT	TFL	QBS	INT	PBU	QBH	FF	FR	
2020 9/3	4	9	13	0.5-3	0.0-0	0	0	0	0	0	
2021 12/0	16	14	30	2.0-4	0.0-0	0	0	1	0	0	_
Total 21/3	20	23	43	2.5-7	0.0-0	0	0	1	0	0	

KABA'S 2021 SEASON HIGHS

Tackles	7 • at Texas A&M (10/23)
Tackles for Loss	1.0 • 2x, last vs. Auburn (11/20)
QB Hurries	1 • vs. EIU (9/4)

KABA'S CAREER HIGHS	
Tackles	7 • at Texas A&M (10/23/21)
Tackles for Loss	1.0 • 2x, last vs. Auburn (11/20/21)
<u>QB Hurries</u>	1 • vs. EIU (9/4/21)



◆ Redshirt sophomore who is considered one of the better blocking tight ends on the squad.

Played in all 12 games, including one start against Florida.

◆ Hauled in four passes for 49 yards, a 12.3 yard average.

◆ Best game came at Texas A&M when he caught two passes for 20 yards, including his first career touchdown.

◆ Had a season-long 18-yard reception against Florida.

KENION'S CAREER STATISTICS

Year	GP/GS	Rec	Yds	Avg	TD	Long	
2019	3/0	-	-	-	-	-	
2020	3/0	-	-	-	-	-	
2021	12/1	4	49	12.3	1	18	
Total	18/1	4	49	12.3	1	18	

KENION'S 2021 SEASON HIGHS

Receptions	2 • at Texas A&M (10/23)
Yards Receiving	20 • at Texas A&M (10/23)
Long Reception	18 • vs. Florida (11/6)
Receiving Touchdowns	1 • at Texas A&M (10/23)

KENION'S CAREER HIGHS

Receptions	2 • at Texas A&M (10/23/21)
Yards Receiving	20 • at Texas A&M (10/23/21)
Long Reception	18 • vs. Florida (11/6/21)
Receiving Touchdowns	1 • at Texas A&M (10/23/21)



Sophomore who averaged 43.0-yards per punt on 57 punts.

◆ Named the SEC Special Teams Player of the Week and Ray Guy National Punter of the Week for his efforts against Vanderbilt when he averaged 56.8 yards on four punts.

- ◆ Listed on "Ray's 8" list for his efforts against Kentucky when he placed four of five punts inside the 20.
- ◆ Logged 14 punts of 50-plus yards with 22 fair catches, 21 inside the 20 and just two touchbacks on 57 punts.
- ◆ Boomed a pair of punts that traveled 70-plus yards including a career-long 73-yarder at Texas A&M... also had a 70-yarder against Vanderbilt.
- ◆ Is the only Carolina punter to have a pair of 70-yard punts since 1984.
- ◆ Threw a 44-yard touchdown pass on a fake punt at Tennessee.
- ◆ Considered one of the nation's top holders on placements.

KROEGER'S CAREER STATISTICS

Year	GP	No.	Yards	Avg.	Long	ТВ	FC	120	50+	
2020	10	39	1,690	43.3	53	2	15	8	7	
2021	12	57	2,451	43.0	73	2	22	21	14	
Total	22	96	4,141	43.1	73	4	37	29	21	

KROEGER'S 2021 SEASON HIGHS

Punts	8 • at ECU (9/11)
Long Punt	73 • at Texas A&M (10/23)
Punting Average	56.8 • vs. Vanderbilt (10/16)
Long Pass	44 • at Tennessee (10/9)
Passing Touchdowns	1 • at Tennessee (10/9)

KROEGER'S CAREER HIGHS

Punts	8 • at ECU (9/11/21)
Long Punt	73 • at Texas A&M (10/23/21)
Punting Average	56.8 • vs. Vanderbilt (10/16/21)
Long Pass	44 • at Tennessee (10/9/21)
Passing Touchdowns	1 • at Tennessee (10/9/21)

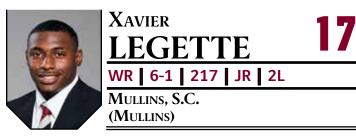




(Freedom)

◆ Appeared in all 12 games, making eight starts.

• Moved into the starting lineup at left guard against Troy in week five and did not relinquish his starting role for the remainder of the season.



◆ Junior wide receiver who played in 10 games, making four starts.

Credited with seven receptions for 56 yards and a touchdown.

◆ Hauled in the game-winning touchdown, a nine-yard reception, with 37 seconds remaining in a 21-20 win vs. Vanderbilt... started the game and finished with four catches for 31 yards in his first significant action of the season.

◆ Had a crucial 20-yard catch on a third down conversion in the second half of a 21-17 win vs. Auburn.

 \blacklozenge Missed some time during the season after being injured in an off-the-field accident.

LEGETTE'S CAREER STATISTICS

-Receiv	ing–						
Year	GP/GS	Rec	Yds	Avg	TD	Long	
2019	11/3	9	80	8.9	1	20T	
2020	6/6	7	113	16.1	0	42	
2021	10/4	7	56	8.0	1	20	
Total	27/13	23	249	10.8	2	42	
–Kickof	f Returns–						
–Kickof Year	f Returns– GP/GS	No.	Yds	Avg	TD	Long	
		No. 4	Yds 113	Avg 28.3	TD 0	Long 50	
Year	GP/GS			0		-	
Year 2019	GP/GS 11/3	4	113	0	0	-	
Year 2019 2020	GP/GS 11/3 6/6	4 0	113 0	0	0 0	50	

LEGETTE'S 2021 SEASON HIGHS

Receptions	4 • vs. Vanderbilt (10/16)
Yards Receiving	31 • vs. Vanderbilt (10/16)
Long Reception	20 • vs. Auburn (11/20)
Receiving Touchdowns	1 • vs. Vanderbilt (10/16)

LEGETTE'S CAREER HIGHS

Receptions	5 • vs. App State (11/9/19)
Yards Receiving	61 • vs. Tennessee (9/26/20)
Long Reception	42 • vs. Tennessee (9/26/20)
Receiving Touchdowns	1 • 2x, last vs. Vanderbilt (10/16/21)
Kickoff Return Yards	74 • at Texas A&M (11/16/19)
Long Kickoff Return	50 • at Texas A&M (11/16/19)



◆ Redshirt freshman who got his first taste of college football after sitting out the 2020 season with a torn ACL.

WILMINGTON, DEL.

5-9 215 R-FR SQ

◆ Appeared in all 12 games as he worked his way back into form.

(DeMatha)

MARSHAWN

- ◆ Was the Gamecocks' third-leading rushing with 64 carries for 227 yards and one touchdown.
- ◆ Caught three passes out of the backfield for 44 yards.

◆ Best game came in the opener against Eastern Illinois when he rushed 14 times for 55 yards... also had two receptions for 25 yards against the FCS Panthers.

◆ Longest run was a 40-yard burst against Florida.

RB

Scored his first career touchdown late in the Texas A&M contest.

LLOYD'S CAREER STATISTICS

–Rushir	ıg–					
Year	GP/GS	Rush	Yds	Avg	TD	Lg
2021	12/0	64	228	3.6	1	40
-Receiv	ving-					
Year	GP/GS	Rec	Yds	Avg	TD	Lg
2021	12/0	3	44	14.7	-	25

LLOYD'S 2021 SEASON HIGHS

Carries	14 • vs. EIU (9/4)
Yards Rushing	55 • vs. EIU (9/4)
Long Rush	40 • vs. Florida (11/6)
Rushing Touchdowns	1 • at Texas A&M (10/23)
Receptions	2 • vs. EIU (9/4)
Receiving Yards	25 • vs. EIU (9/4)
Long Reception	25 • vs. EIU (9/4)



◆ True freshman who was named to the Freshman All-SEC by the league's 14 coaches as both an all-purpose back and as a return specialist.

- ◆Earned fourth-team All-SEC honors as a kick returner from Phil Steele.
- ◆ Running back who was fourth on the squad with 47 carries for 196 yards with a touchdown.
- ◆ Caught eight passes out of the backfield for 45 yards.
- ◆ Returned 15 kickoffs for 394 yards, an average of 26.3-yards per return.
- ◆ Had the fourth-most kickoff return yards and the third-most kickoff returns in the SEC.

◆ Best game came at East Carolina when he rushed for a game-high 71 yards on 11 carries and returned a kickoff 63 yards, setting up the game-tying score in the fourth quarter.

McDOWELL'S CAREER STATISTICS

-Rushir	ng–					
Year	GP/GS	Rush	Yds	Avg	TD	Lg
2021	11/2	47	196	4.2	1	22
–Receiv	ing–					
Year	GP/GS	Rec	Yds	Avg	TD	Lg
2021	11/2	8	45	5.6	0	13
–Kick R	eturns–					
Year	GP/GS	No.	Yds	Avg	TD	Long
2021	11/2	15	394	26.3	0	63

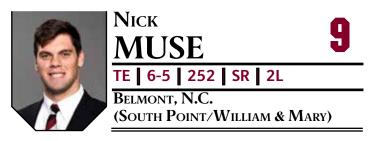
McDOWELL'S 2021 SEASON HIGHS

Carries	12 • vs. EIU (9/4)
Yards Rushing	71 • at ECU (9/11)
Long Rush	22 • at Tennessee (10/9)
Rushing Touchdowns	1 • vs. Florida (11/6)
Receptions	3 • vs. Troy (10/2)
Receiving Yards	16 • 2x, last vs. Troy (10/2)
Long Reception	13 • vs. Troy (10/2)
Kickoff Return Yards	81 • at Tennessee (10/9)
Long Kickoff Return	63 • at ECU (9/11)





- Offensive lineman who appeared in nine games, making three starts.
- Earmed starts at left tackle against Georgia, Kentucky and Troy.
- ♦ Has made 11 career starts.



Preseason All-SEC tight end candidate who started all 12 games.

 \blacklozenge Selected by his teammates as the co-Most Outstanding Senior Award winner.

- ◆ Fourth on the squad with 20 catches for 222 yards and a pair of TDs.
- ◆ Best game was a four-catch, 38-yard performance against Florida.
- ◆ Tallied 14 points on the season, scoring touchdowns against Eastern Illinois
- and Vanderbilt, and scoring on a two-point conversion against EIU.
- ◆ Served as a game captain against Eastern Illinois, Troy, Florida and Clemson.
- Preseason Mackey Award and Senior Bowl Watch Lists.
- ◆ Selected to play in the East-West Shrine Bowl.

MUSE'S FBS CAREER STATISTICS

Year	GP/GS	Rec	Yds	Avg	TD	Long
2019	8/1	17	158	9.3	-	21
2020	10/10	30	425	14.2	1	35
2021	12/12	20	222	11.1	2	29
Total	30/23	67	805	12.0	3	35

MUSE'S 2021 SEASON HIGHS

Receptions	4 • vs. Florida (11/6)
Yards Receiving	38 • vs. Florida (11/6)
Long Reception	29 • vs. Vanderbilt (10/16)
Receiving Touchdowns	1 • 2x, last vs. Vanderbilt (10/16)

MUSE'S CAREER HIGHS

Receptions	8 • vs. Georgia (11/28/20)
Yards Receiving	131 • vs. Georgia (11/28/20)
Long Reception	35 • vs. Georgia (11/28/20)
Receiving Touchdowns	1 • 3x, last vs. Vanderbilt (10/16/21)



JAYLEN52**NICHOLS**52OL6-5327JR2L2LCHARLOTTE, N.C.(MYERS PARK)

Versatile offensive lineman who appeared in nine games, making six starts.
 Started each of the first four games (Eastern Illinois, East Carolina, Georgia and Kentucky) at the left guard position.

Started each of the final two contests (Auburn and Clemson) at left tackle.
 Has made 10 career starts, with the other four coming at right tackle.



◆ Graduate transfer who joined the Gamecocks as a graduate assistant on the coaching staff in late May.

Selected by his teammates as the co-Above All Else Award winner.

◆ Transitioned from G.A. to active player during preseason camp following a foot injury to Luke Doty... his first practice came on Aug. 17, one day after his 24th birthday.

◆ Was 2-2 as the starting quarterback... started each of the first three games, winning two... made his fourth start of the season at Texas A&M, but suffered a meniscus tear in his right knee and underwent a minor surgical procedure on Oct. 26.

◆ Became the first signal-caller to post victories in each of his first two starts since Jake Bentley in 2016.

◆ Completed 50-of-89 passes (56.2 pct.) for 608 yards with six touchdowns and one interception in a Gamecock uniform.

◆ Threw four touchdown passes in his Gamecock debut against Eastern Illinois, the most for a Carolina QB since Bentley threw for five TDs at Clemson in 2018.

◆ Completed a 61-yard pass to Josh Vann on the first offensive series at Georgia, but cut his finger when had his hand stepped on early in the contest and was unable to continue in that game... did not play again until replacing Luke Doty for the final drive against Vanderbilt.

◆ Was on the field for just 59 seconds of the Gamecocks' 21-20 win over Vanderbilt, but he made every second count... completed 5-of-8 passes for 75 yards, including a 9-yarder to Xavier Legette with 37 seconds remaining for the game-winner.

◆ Played the final quarter against Clemson, completing 11-of-22 passes for 96 yards.

NOLAND'S CAREER STATISTICS

-rassing	_						
Year	GP/GS	C-A-I	Pct.	Yds	TD	Lg	
2017^	4/1	36-66-1	54.5	533	2	67	
2018^	5/4	70-110-1	63.6	722	4	57	
2019#	8/0	9-14-0	64.3	120	1	29	
2020#	7/7	51-100-6	51.0	721	5	81	
2021	6/4	50-89-1	56.2	608	6	61	
Total	30/16	216-379-9	57.0	2,693	18	81	

-Rushing	g						
Year	GP/GS	Rush	Yds	Avg	TD	Lg	
2017^	4/1	1	-9	-9	0	-	
2018^	5/4	7	-13	-1.9	0	28	
2019#	8/0	1	-2	-2.0	0	-	
2020#	7/7	16	19	1.2	1	8	
<u>2021</u>	6/4	18	-25	-1.4	0	12	
Total	30/16	43	-30	-0.7	1	28	

^ - at Iowa State # - at NDSU

<u>NOLAND'S 2021 SEASON HIGHS</u>	
Pass Completions	13 • 2x, last at ECU (9/11)
Pass Attempts	24 • at ECU (9/11)
Passing Yards	214 • at ECU (9/11)
Passing Touchdowns	4 • vs. EIU (9/4)
Long Pass	61 • at Georgia (9/18)
Carries	8 • at Texas A&M (10/23)
Yards Rushing	10 • vs. EIU (9/4)
Long Rush	10 • vs. EIU (9/4)
-	

NOLAND'S CAREER HIGHS

Pass Completions	^26 • at Akron (9/22/18)
Pass Attempts	^36 • vs. Oklahoma (9/15/18)
Passing Yards	^360 • vs. Oklahoma (9/15/18)
Passing Touchdwons	4 • vs. EIU (9/4/21)
Long Pass	*81 • at Missouri State (3/6/21)
Carries	8 • at Texas A&M (10/23/21)
Yards Rushing	^16 ● at TCU (9/29/18)
Long Rush	^28 • at TCU (9/29/18)
Rushing Touchdowns	#1 • at Southern Illinois (2/27/21)



 \blacklozenge Junior defensive tackle who was credited with 35 tackles including 4.5 tackles for loss.

Ranked second on the team with 3.5 sacks.

- \blacklozenge Credited with two quarterback hurries, a pass breakup and a fumble recovery.
- ◆ Logged a season-high seven tackles in the win over Vanderbilt.

• Served as a game captain against Troy and Missouri.

PICKENS' CAREER STATISTICS

Year GP/GS	UT	AT	TT	TFL	QBS	INT	PBU	QBH	FF	FR
2019 12/0	8	8	16	0.0-0	0.0-0	0	0	1	0	0
2020 10/7	16	19	35	2.5-18	1.0-12	0	0	1	0	0
2021 12/12	22	13	35	4.5-21	3.5-20	0	1	2	0	1
Total 34/19	46	40	86	7.0-39	4.5-32	0	1	4	0	1

PICKENS' 2021 SEASON HIGHS

Tackles	7 • vs. Vanderbilt (10/16)
Tackles for Loss	1.0 • 3x, last vs. Vanderbilt (10/16)
Sacks	1.0 • 3x, last vs. Vanderbilt (10/16)
QB Hurries	2 • vs. Vanderbilt (10/16)
Pass Breakups	1 • vs. Kentucky (9/25)
Fumble Recoveries	1 • vs. Troy (10/2)

PICKENS' CAREER HIGHS

Tackles	8 • at Ole Miss (11/14/20)
Tackles for Loss	1.0 • 7x, last vs. Vanderbilt (10/16)
Sacks	1.0 • 4x, last vs. Vanderbilt (10/16)
QB Hurries	2 • vs. Vanderbilt (10/16/21)
Pass Breakups	1 • vs. Kentucky (9/25/21)
Fumble Recoveries	1 • vs. Troy (10/2/21)



◆ Graduate transfer from Assumption University who will be playing in his final collegiate game in the Duke's Mayo Bowl.

 \blacklozenge Selected by the Carolina coaches as one of four Overcoming Adversity Award winners.

◆ Appeared in 11 games making six starts at the nickel position... did not play against Troy.

◆ Credited with 20 tackles, including 2.5 tackles for loss and a sack against Tennessee.

◆ Made a season-high four stops on two occasions - versus Kentucky and at Texas A&M.

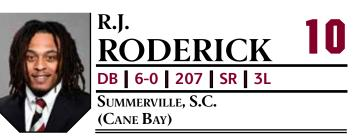
- ◆ Registered a pair of pass breakups, both against Auburn.
- Forced a pair of fumbles, both coming against Kentucky.

PLATEL'S CAREER STATISTICS

Year GP/GS	UT	AT	TT	TFL	QBS	INT	PBU	QBH	FF	FR
2021 11/6	14	6	20	2.5-7	1.0-6	0	2	0	2	0

PLATEL'S 2021 SEASON HIGHS

Tackles	4 • 2x, last at Texas A&M (10/23)
Tackles for Loss	1.0 • 2x, last at Tennessee (10/9)
Sacks	1.0 • at Tennessee (10/9)
Pass Breakups	2 • vs. Auburn (11/20)
Forced Fumbles	2 • vs. Kentucky (9/25)



◆ Senior safety who played and started in 11 of 12 games, missing the opener against Eastern Illinois.

 \blacklozenge Selected by the Carolina coaches as one of four Overcoming Adversity Award winners.

Ranks fourth on the squad in tackles with 58.

◆ Tied for the team lead with two forced fumbles, one each against Georgia and Kentucky... also recovered a fumble versus Auburn.

Credited with a season-high 10 tackles against Kentucky.

◆ Played his best against the better teams - in addition to his 10 tackles against Kentucky, he had eight stops at Georgia and seven each against Auburn and Clemson.

RODERICK'S CAREER STATISTICS

GP/GS	UT	AT	TT	TFL	QBS	INT	PBU	QBH	FF	FR	
13/5	36	20	56	0.0-0	0.0-0	0	1	0	2	0	
12/11	38	17	55	3.5-12	1.0-8	2	1	0	0	0	
6/6	16	7	21	1.0-1	0.0-0	0	1	1	0	0	
11/10	37	22	59	1.0-6	0.0-0	0	0	0	2	1	_
42/32	127	66	193	5.5-19	1.0-8	2	3	1	4	1	
	13/5 12/11 6/6 11/10	13/53612/11386/61611/1037	13/5362012/1138176/616711/103722	13/536205612/113817556/61672111/10372259	13/5 36 20 56 0.0-0 12/11 38 17 55 3.5-12 6/6 16 7 21 1.0-1 11/10 37 22 59 1.0-6	13/5 36 20 56 0.0-0 0.0-0 12/11 38 17 55 3.5-12 1.0-8 6/6 16 7 21 1.0-1 0.0-0 11/10 37 22 59 1.0-6 0.0-0	13/5 36 20 56 0.0-0 0.0-0 0 12/11 38 17 55 3.5-12 1.0-8 2 6/6 16 7 21 1.0-1 0.0-0 0 11/10 37 22 59 1.0-6 0.0-0 0	13/5 36 20 56 0.0-0 0.0-0 0 1 12/11 38 17 55 3.5-12 1.0-8 2 1 6/6 16 7 21 1.0-1 0.0-0 0 1 11/10 37 22 59 1.0-6 0.0-0 0 0	13/5 36 20 56 0.0-0 0.0-0 0 1 0 12/11 38 17 55 3.5-12 1.0-8 2 1 0 6/6 16 7 21 1.0-1 0.0-0 0 1 1 11/10 37 22 59 1.0-6 0.0-0 0 0	13/5 36 20 56 0.0-0 0.0-0 0 1 0 2 12/11 38 17 55 3.5-12 1.0-8 2 1 0 0 6/6 16 7 21 1.0-1 0.0-0 0 1 1 0 11/10 37 22 59 1.0-6 0.0-0 0 0 2	12/11 38 17 55 3.5-12 1.0-8 2 1 0 0 6/6 16 7 21 1.0-1 0.0-0 0 1 1 0 0

RODERICK'S 2021 SEASON HIGHS

10 • vs. Kentucky (9/25)
1.0 • vs. Vanderbilt (10/16)
1 • 2x, last Kentucky (9/25)
1 • vs. Auburn (11/20)

RODERICK'S CAREER HIGHS

Tackles	13 • at Ole Miss (11/3/18)
Tackles for Loss	1.0 • 4x, last vs. Vanderbilt (10/16/21)
Sacks	1.0 • vs. Alabama (9/19)
Interceptions	1 • 2x, last vs. Vanderbilt (11/2/19)
Pass Breakups	1 • 3x, last at Vanderbilt (10/10/20)
Forced Fumbles	1 • 4x, last at Kentucky (9/25/21)
Fumble Recoveries	1 • vs. Auburn (11/20/21)
QB Hurries	1 • vs. Tennessee (9/26/20)





(SPRING VALLEY)

Redshirt freshman snapper who took over the long snapping duties midway through the season.

◆ Local product who did not play in the first eight games.

Made his first appearance against Florida in week nine, snapping to punter Kai Kroeger.

Held that deep snapping role for the final four games.





Converted wide receiver who made his first start at cornerback in the season opener against Eastern Illinois.

Played in all 12 games starting 11.

- Credited with 25 tackles including 2.0 tackles for loss and a sack against Florida... also had a tackle for loss against Clemson.
- ◆ Broke up seven passes and had an interception at East Carolina.
- Matched his career high with four tackles against Missouri.
- Notched two pass breakups against both Auburn and Clemson.

RUSH'S CAREER STATISTICS

Year GP/GS	UT	AT	TT	TFL	QBS	INT	PBU	QBH	FF	FR	
2019 12/0	2	1	3	0.0-0	0.0-0	0	0	0	0	0	
2020 8/0	7	1	8	0.0-0	0.0-0	0	0	0	0	0	
2021 12/11	23	2	25	2.0-10	1.0-9	1	7	0	0	0	
Total 32/11	32	4	36	2.0-10	1.0-9	1	7	0	0	0	

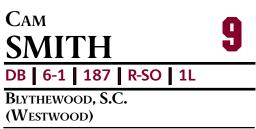
RUSH'S 2021 SEASON HIGHS

Tackles	4 • at Missouri (11/13)
Tackles for Loss	1.0 • 2x, last: vs. Clemson (11/27)
Sacks	1.0 • vs. Florida (11/6)
Interceptions	1 • at ECU (9/11)
Pass Breakups	2 • 2x, last: vs. Clemson (11/27)

RUSH'S CAREER HIGHS

Tackles	4 • 2x, last at Missouri (11/13/21)
Tackles for Loss	1.0 • 2x, last: vs. Clemson (11/27/21)
Sacks	1.0 • vs. Florida (11/6/21)
Interceptions	1 • at ECU (9/11/21)
Pass Breakups	2 • 2x last: vs. Clemson (11/27/21)
-	





Second-team All-SEC and Honorable Mention All-American as selected by ProFootballFocus.

♦Named second team All-SEC by the Associated Press and fourth team All-SEC by Phil Steele.

- Played in 11 contests, starting seven... did not appear against Tennessee.
- ◆ Led the team, was second in the SEC and 10th in the nation in passes defended with 14, including three interceptions.

- Ranks fourth in the SEC with three interceptions.
- ◆ Credited with 41 tackles, 31 of which were solo stops.
- Led the team with a career-high 10 tackles at Missouri.
- ♦ Had five tackles, two PBUs, a tackle for loss and a forced fumble in the 21-20 win vs. Vanderbilt.
- ◆ Notched a career-high three pass breakups at East Carolina. Had two pass breakups and an interception against Clemson.

• Recorded an interception in three of the last four games (Florida, Missouri and Clemson).

SMITH'S CAREER STATISTICS


Year GP/GS	UT	AT	TT	TFL	QBS	INT	PBU	QBH	FF	FR
2019 3/0	5	2	7	0.0-0	0.0-0	0	0	0	0	0
2020 8/3	10	6	16	0.0-0	0.0-0	2	2	0	0	0
2021 11/7	31	10	41	1.5-4	0.0-0	3	11	0	1	0
Total 22/10	46	18	64	1.5-4	0.0-0	5	13	0	1	0

SMITH'S 2021 SEASON HIGHS

Tackles	10 • at Missouri (11/13)
Tackles for Loss	1.0 • vs. Vanderbilt (10/16)
Interceptions	1 • 3x, last vs. Clemson (11/27)
Pass Breakups	3 • at ECU (9/11)
Forced Fumbles	1 • vs. Vanderbilt (10/16)

SMITH'S CAREER HIGHS

Tackles	10 • at Missouri (11/13/21)
Tackles for Loss	1.0 • vs. Vanderbilt (10/16/21)
Interceptions	1 • 5x, last vs. Clemson (11/27/21)
Pass Breakups	3 • at ECU (9/11/21)
Forced Fumbles	1 • vs. Vanderbilt (10/16/21)



Transfer from Georgia Southern who enrolled in the spring.

- Played in all 12 games, making five starts.
- Earned the starting assignment at the nickel position against Eastern Illinois, East Carolina, Kentucky, Troy and Tennessee.
- Credited with 22 tackles including 13 solo stops.
- Logged three pass breakups.

• Returned an interception 74 yards to paydirt in the win over Troy... also had a season-high five tackles against the Trojans.

Forced a fumble against Kentucky.

SPAULDING'S CAREER STATISTICS

Year GP/GS	UT	AT	TT	TFL	QBS	INT	PBU	QBH	FF	FR	
2020* 8/0	4	3	7	0.0-0	0.0-0	1	1	0	0	0	
2021 12/5	13	9	22	1.0-5	0.0-0	1	3	0	1	0	_
Total 20/5	17	12	29	1.0-5	0.0-0	2	4	0	1	0	

* - at Georgia Southern

SPAULDING'S 2021 SEASON HIGHS

Tackles	5 • vs. Troy (10/2)
Interceptions	1, vs. Troy (10/2)
Pass Breakups	1 • 3x, last at Missouri (11/13)
Forced Fumbles	1 • vs. Kentucky (9/25)

SPAULDING'S CAREER HIGHS

Tackles	5 • vs. Troy (10/2/21)
Interceptions	1 • 2x, last vs. Troy (10/2/21)
Pass Breakups	1 • 4x, last at Missouri (11/13/21)
Forced Fumbles	1 • vs. Kentucky (9/25/21)





West Columbia, S.C. (Airport)

◆ "Super Senior" who moved into a starting role in week 3 after a seasonending injury to Sherrod Greene.

 \blacklozenge Selected by the Carolina coaches as one of three Strength & Conditioning Award winners.

- ◆ Ranks third on the squad in tackles with 62.
- ◆ Registered 5.5 tackles for loss, second on the squad.

◆ Posted a career-high nine stops against Kentucky... matched that with nine against Clemson in the regular season finale.

• Logged a pair of interceptions, including a 63-yard "pick-six" at East Carolina, and had a fumble recovery.

◆ Sealed the win over Troy with a late interception.

♦ Notched 2.0 tackles for loss, including his first career sack at Missouri.

• Served as a team captain against Kentucky, Vanderbilt and Auburn.

STALEY'S CAREER STATISTICS

Year GP/GS	UT	AT	TT	TFL	QBS	INT	PBU	QBH	FF	FR
2017 6/0	0	0	0	0.0-0	0.0-0	0	0	0	0	0
2018 13/0	13	18	31	0.0-0	0.0-0	0	0	0	0	2
2019 9/0	12	10	22	2.0-3	0.0-0	0	1	0	0	0
2020 10/8	28	23	51	0.5-1	0.0-0	0	1	1	0	0
2021 12/10	38	24	62	5.5-21	1.0-8	2	1	0	0	1
Total 50/18	91	75	166	8.0-25	1.0-8	2	3	1	0	3

STALEY'S 2021 SEASON HIGHS

Tackles	9 • 2x, last: vs. Clemson (11/27)
Tackles for Loss	2.0 • at Missouri (11/13)
Sacks	1.0 • at Missouri (11/13)
Interceptions	1 • 2x, last vs. Troy (10/2)
Pass Breakups	1 • at Missouri (11/13)
Fumble Recoveries	1 • vs. Troy (10/2)

STALEY'S CAREER HIGHS

12 • vs. Missouri (11/21/20)
2.0 • at Missouri (11/13/21)
1.0 • at Missouri (11/13/21)
1 • 3x, last vs. Troy (10/2/21)
1 • 3x, last at Missouri (11/13/21)
1 • 2x, last vs. Troy (10/2/21)





• "Super Senior" who started all 12 games at a defensive end position.

 \blacklozenge Selected by the Carolina coaches as one of four Overcoming Adversity Award winners.

- ◆ Recorded 25 tackles, including 3.0 tackles for loss and 2.5 sacks.
- ◆ Credited with six quarterback hurries, including two versus Auburn.
- ◆ Forced a fumble late vs. Florida that Jabari Ellis returned for a score.
- ◆ Registered season-high five tackles at Texas A&M.
- Served as a team captain against Eastern Illinois, Georgia and Florida.

STERLING'S CAREER STATISTICS

Year GP/GS	UT	AT	TT	TFL	QBS	INT	PBU	QBH	FF	FR	
2017 13/0	12	11	23	3.0-18	2.0-16	0	0	2	0	0	
2018 8/4	13	2	15	3.0-13	1.0-10	0	0	3	0	1	
2019 12/11	19	21	40	10.0-44	6.0-34	0	2	4	1	1	
2020 4/3	4	5	9	0.5-2	0.5-2	0	0	0	0	0	
2021 12/12	15	10	25	3.0-20	2.5-19	0	0	6	1	0	
Total 49/30	63	49	112	19.5-97	12.0-84	0	2	15	2	2	

STERLING'S 2021 SEASON HIGHS

Tackles	5 • at Texas A&M (10/23)
Tackles for Loss	1.0 • 2x, last at Tennessee (10/9)
Sacks	1.0 • 2x, last at Tennessee (10/9)
QB Hurries	2 • vs. Auburn (11/20)

STERLING'S CAREER HIGHS

Tackles	7 • at Tennessee (10/26/19)
Tackles for Loss	2.0 • 3x, last vs. Vanderbilt (11/2/19)
Sacks	2.0 • vs. Vanderbilt (11/2/19)
QB Hurries	2 • vs. Auburn (11/20/21)
Fumble Recoveries	1 • 2x, last vs. Kentucky (9/28/19)
Forced Fumbles	1 • at Missouri (9/21/19)
Pass Breakups	1 • 2x, last at Georgia (10/12/19)



• Edge rusher who recorded 19 tackles including 4.5 tackles for loss and 1.5 sacks in his first season with the Gamecocks.

 \blacklozenge Selected by the Carolina coaches as one of three Nutrition Award winners.

Credited with five quarterback hurries and a pair of pass breakups.

◆ Recorded a season-high four tackles, a tackle for loss and a QB hurry at Texas A&M.

◆ Logged his first career interception and returned it 44 yards in a 21-20 win vs. Vanderbilt.

STRACHAN'S CAREER STATISTICS

Year GP/GS	UT	AT	TT	TFL	QBS	INT	PBU	QBH	FF	FR	
2018* 12/4	17	19	36	1.5-6	0.0-0	0	1	1	0	1	
2019* 1/1	1	0	1	0.0-0	0.0-0	0	0	0	0	0	
2020*10/10	24	17	41	14.0-64	10.5-59	0	0	4	3	2	
2021 12/0	13	6	19	4.5-22	1.5-11	1	2	5	0	0	_
Total 35/15	55	42	97	20.0-92	12.0-70	1	3	10	3	3	

* - at Georgia State

STRACHAN'S 2021 SEASON HIGHS

Tackles	4 • at Texas A&M (10/23)
Tackles for Loss	1.0 • 4x, last vs. Clemson (11/27)
Sacks	1.0 • at ECU (9/11)
QB Hurries	1 • 5x, last vs Clemson (11/27)
Pass Breakups	1 • 2x, last vs. Troy (10/2)
Interceptions	1 • vs. Vanderbilt (10/16)

STRACHAN'S CAREER HIGHS

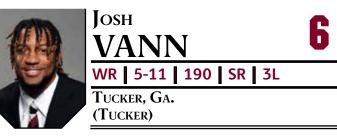
Tackles	6 • at App. State (11/14/20)
Tackles for Loss	3.0 • at Troy (10/24/20)
	3.0 • at South Alabama (11/21/20)
Sacks	2.5 • at Troy (10/24/20)
QB Hurries	3 • vs. Western Kentucky (12/26/20)
Fumble Recoveries	2 • at Troy (10/24/20)
Forced Fumbles	1 • 3x, last vs. Georgia Southern (11/28/20)
Pass Breakups	1 • 3x, last vs. Troy (10/2/21)
Interceptions	1 • vs. Vanderbilt (10/16/21)



Senior offensive tackle who saw action in 11 games, making seven starts.

◆ Started at left tackle in the first two games against Eastern Illinois and East Carolina... started for five-consecutive games at left tackle against Tennessee, Vanderbilt, Texas A&M, Florida and Missouri.

Former junior college player who is in his second season at Carolina.



◆ South Carolina's top receiver with 43 receptions for 679 yards and five touchdowns, all team highs.

- Named fourth team All-SEC by Phil Steele and Honorable Mention by PFF.
 Selected by his teammates as the Steve Spurrier Award winner as the team's offensive MVP.
- ◆ Averaged 15.8 yards per reception.

◆ Returned six punts for 71 yards, an average of 11.8 yards per return, with a long of 25 yards against Missouri.

• Logged three 100-yard receiving games, going over the century mark against East Carolina (127), Georgia (career high 128) and Florida (111).

◆ Became the first Gamecock with consecutive 100-yard receiving games since Deebo Samuel in 2018.

◆ Hauled in a career-high seven passes in the win over Florida.

◆ Served as the team captain against Texas A&M.

His 90 career receptions places him in the top 25 in school history.

VANN'S CAREER STATISTICS


–Receiv	-Receiving-									
Year	GP/GS	Rec	Yds	Avg	TD	Long				
2018	13/1	18	118	6.6	1	16				
2019	9/3	19	171	9.0	0	19				
2020	10/4	10	88	8.8	1	16				
<u>2021</u>	12/12	43	679	15.8	5	61				
Total	44/20	90	1,056	11.7	7	61				
–Rushin	ig-									
Year	GP/GS	Rush	Yds	Avg	TD	Long				
2018	13/1	1	5	5.0	0	5				
2019	9/3	1	5	5.0	0	5				
2020	10/4	0	0	-	0	-				
2021	12/12	5	63	12.6	0	34				
Total	44/20	7	73	10.4	0	34				
–Punt R										
Year	GP/GS	No.	Yds	Avg	TD	Long				
2018	13/1	0	0	-	0	-				
2019	9/3	2	24	12.0	0	22				
2020	10/4	0	0	-	0	-				
2021	12/12	6	71	11.8	0	25				
Total	44/20	8	95	11.9	0	25				

VANN'S 2021 SEASON HIGHS

Receptions	7 • vs. Florida (11/6)
Yards Receiving	128 • at Georgia (9/18)
Long Reception	61 • at Georgia (9/18)
Receiving Touchdowns	1 • 5x, last vs. Auburn (11/20)
Carries	2 • vs. Troy (10/2)
Yards Rushing	52 • vs. Troy (10/2)
Long Rush	34 • vs. Troy (10/2)
Punt Returns	1 • 6x, last at Missouri (11/13)
Punt Return Yards	25 • at Missouri (11/13)
Long Punt Return	25 • at Missouri (11/13)

VANN'S CAREER HIGHS	
Receptions	7 • vs. Florida (11/6)
Yards Receiving	128 • at Georgia (9/18/21)
Long Reception	61 • at Georgia (9/18/21)
Receiving Touchdowns	1 • 7x, last vs. Auburn (11/21)
Carries	2 • vs. Troy (10/2/21)

Yards Rushing	52 • vs. Troy (10/2/21)
Long Rush	34 • vs. Troy (10/2/21)
Punt Returns	2 • vs. Char. So. (9/7/19)
Punt Return Yards	25 • at Missouri (11/13)
Long Punt Return	25 • at Missouri (11/13)



◆ Redshirt freshman who played in all 12 games, making six starts at the right tackle position.

◆ Named to the Freshman All-SEC by the league's 14 coaches.

◆ Moved into the starting lineup midway through the season following an injury to Dylan Wonnum, and held that position throughout the remainder of the season.



Walk-on linebacker who saw action in 10 games.

◆ Credited with four tackles, logging stops against Georgia, Troy, Texas A&M and Florida.

◆ Had a pass breakup against Georgia.

WARE'S CAREER STATISTICS

Year	GP/GS	UT	AT	TT	TFL	QBS	INT	PBU	QBH	FF	FR
2020	2/0	4	2	6	0.0-0	0.0-0	0	0	0	0	0
<u>2021</u>	10/0	2	2	4	0.0-0	0.0-0	0	1	0	0	0
Total	12/0	6	4	10	0.0-0	0.0-0	0	1	0	0	0

WARE'S 2021 SEASON HIGHS

Tackles	1.0 • 4x, last vs. Clemson (11/27)
Pass Breakups	1 •Georgia (9/18)

WARE'S CAREER HIGHS

 Tackles
 4 • at Kentucky (12/5/20)

 Pass Breakups
 1 • Georgia (9/18/21)



Veteran defensive tackle who played in all 12 games.

- Credited with 23 total tackles including 13 solo stops.
- Notched 1.0 tackle for loss... blocked a field goal attempt at Texas A&M.
- ◆ Logged a career-high four tackles against Troy and at Tennessee.


WEBE	3'S CARE	ER S	TATIS	TICS							
Year	GP/GS	UT	AT	TT	TFL	QBS	INT	PBU	QBH	FF	FR
2018	9/0	1	3	4	0.5-0	0.0-0	0	0	1	0	0
2019					-DNP-						
2020	10/2	9	17	26	1.0-1	0.0-0	0	1	0	0	0
<u>2021</u>	12/0	13	10	23	1.0-0	0.0-0	0	0	0	0	0
Total	31/2	23	30	53	2.5-1	0.0-0	0	1	1	0	0

WEBB'S 2021 SEASON HIGHS

Tackles Tackles for Loss 4 • 2x, last: at Tennessee (10/9) 0.5 • 2x, last: at Texas A&M (10/23)

WEBB'S CAREER HIGHS

Tackles	8 • at Kentucky (12/5/20)
Tackles for Loss	1.0 • at Vanderbilt (10/10/20)
Quarterback Hurries	1 • at Ole Miss (11/3/18)
Pass Breakups	1 • at Ole Miss (11/14/20)



◆Named second-team All-SEC and Honorable Mention All-America by Phil Steele.

Named third-team All-SEC by ProFootballFocus.

◆ Selected by the Carolina coaches as the Dr. Harris Pastides Outstanding Student-Athlete Award winner.

◆ Selected by his peers as the Jim Carlen Award winner, as the MVP of the special teams.

Named one of five Rex Enright permanent team captains.

◆ "Super Senior" missed just one kick all season, converting 13-of-14 field goal attempts and all 27 extra point attempts, for a team-high 66 points.

◆ Set the school record for games played with 59... had his streak of 59-consecutive games played snapped when he did not appear against Clemson in the 2021 regular season finale.

◆ Was twice named the SEC Co-Special Teams Player of the Week, earning that recognition against East Carolina when he converted a 36-yard gamewinning field goal as time expired, and again against Florida when he hit on a career-high four field goals and scored a career-high 16 points.

Booted a career-long 54-yard field goal against Kentucky.

◆ Ranks second on the school's all-time points list with 356, just three off the school record of 359.

◆ Also ranks second in school history in field goals made, field goals attempted, PATs made and PATs attempted.

◆ Tied for fourth among current Division I kickers with 69 field goals made.

♦ Owns six fourth-quarter or overtime game-winning field goals in his career, providing the deciding points in wins over Louisiana Tech (2017), Tennessee (2017), Missouri (2018), Tennessee (2018), Georgia (2019) and ECU (2021)

Served as a game captain against Kentucky and Missouri.

144

6.042

96

48.0

62.9

57

2

P. WHITE'S CAREER STATISTICS

-Place	kicking-			-					
Year GP FG-A		Pct	Long	PA	T-A	Pts.			
2017	13	13 14-25		.560	47	26	-26	68	
2018	13	1	3-16	.813	42	45-46		84	
2019	12	1	8-22	.818	50	25	-25	79	
2020	10	1	1-19	.579	48	26-27		59	
2021	11	11 13-14		.929	54	27-27		66	
Total	59	6	9-96	.719	54	149-151		356	
	Goals–								
Year	M-A	Pct	01-19	20-29	30-39	40-49	50+	Lg	Blk
2017	14-25	.560	-	6-6	4-5	4-12	0-2	47	-
2018	13-16	.813	1-1	5-5	5-6	2-4	-	42	-
2019	18-22	.818	-	5-5	6-7	6-6	1-4	50	-
2020	11-19	.579	-	-	3-5	8-10	0-4	48	-
2021	13-14	.929	-	2-2	8-9	2-2	1-1	54	_
Total	65-92	.707	1-1	18-18	26-32	22-34	2-11	54	0
–Kicko	.#c								
			Vda	A	т				
Year	No		Yds	Avg.	TI		OB		
2017	65		,172	64.2	4		2		
2018	19	1	,226	64.5	12	Z	-		
2019	-		-	-		-	-		
2020	9		500	55.6		1	-		

P. WHITE'S 2021 SEASON HIGHS

Points	16 • vs. Florida (11/6)
Extra Points Made	4 • 2x, last at Missouri (11/13)
Field Goals Made	4 • vs. Florida (11/6)
Field Goals Attempted	4 • vs. Florida (11/6)
Long Field Goal	54 • vs. Kentucky (9/25)

P. WHITE'S CAREER HIGHS

Points	16 • vs. Florida (11/6/21)
Extra Points Made	7 • vs. Coastal Carolina (9/1/18)
Field Goals Made	4 • vs. Florida (11/6/21)
Field Goals Attempted	4 • 4x, last vs. Florida (11/6/21)
Long Field Goal	54 • vs. Kentucky (9/25/21)
•	





◆ Gamecocks' top running back with 583 yards on 88 carries, an average of 6.6-yards per tote, tying for the third-best mark in school history.

◆ Selected by the Carolina coaches as one of four Overcoming Adversity Award winners.

◆ Played in all 12 games, making six starts... started each of the first two games, then started each of the final four regular season contests.

- Caught 19 passes out of the backfield for 202 yards, 10.6 per catch.
- Tied for the team lead with five TDs, two rushing and three receiving.

◆ Opened the season with a career-best 128-yard effort against Eastern Illinois... included was a season-long 63-yard scoring burst in his first career start.

- Led the team with 12 carries for 65 yards, all in the second half, vs. Vandy.
- ◆ Logged his second 100-yard rushing game with a 13-carry, 111-yard effort

against Florida, including a 54-yard run to setup the team's first touchdown. ◆ Led the team with 60 rushing yards and a TD at Missouri... also had three

catches for 48 yards, including a career-long, 38-yard TD reception.

◆ Led the team with 168 all-purpose yards - 99 rushing yards and a careerhigh 69 yards receiving against Auburn... had a 28-yard receiving TD and a career-long 40-yard catch against the Tigers.

Named a game captain for the Missouri contest.

Has elected to forego the bowl game to prepare for the NFL Draft.

Z. WHITE'S CAREER STATISTICS

-Rushing							
Year	GP/GS	Rush	Yds	Avg	TD	Lg	
2017	2017 -Redshirted-						
2018^	11/0	0	0	-	0	-	
2019	2019 -Junior College-						
2020	9/0	16	59	3.7	0	21	
2021	12/6	88	583	6.6	2	63	
Total	32/6	104	642	6.2	2	63	
-Receiving-							
Year	GP/GS	Rec	Yds	Avg	TD	Lg	
Year 2017	•		Yds edshirted-	Avg	TD	Lg	
	•			Avg -	TD 0	Lg -	
2017	GP/GS	-R 0	edshirted-	-		Lg -	
2017 2018^	GP/GS	-R 0	edshirted- 0	-		Lg -	
2017 2018^ 2019	GP/GS 11/0	-R O -Ju	edshirted- 0 nior College	- 2-	0	Lg - - 40	


^ - at Florida State

Z. WHITE'S 2021 SEASON & CAREER HIGHS

Carries	16 • vs. Auburn (11/20)
Yards Rushing	128 • vs. EIU (9/4)
Long Rush	63 • vs. EIU (9/4)
Rushing Touchdowns	1 • 2x, last at Missouri (11/13)
Receptions	4 • 2x, last Texas A&M (10/23)
Receiving Yards	69 • vs. Auburn (11/20)
Long Reception	40 • vs. Auburn (11/20)
Receiving Touchdowns	1 • 3x, last vs. Auburn (11/20)

2021

Total



2021 STATISTICS

	SC	
SCORING		OPP 201
SCORING	256	291
Points Per Game	21.3	24.2
Points Off Turnovers	70	83
FIRST DOWNS	203	226
Rushing	86	118
Passing	96	93
Penalty	21	15
RUSHING YARDAGE	1462	2147
Yards gained rushing	1847	2377
Yards lost rushing	385	230
Rushing Attempts	417	456
Average Per Rush	3.5	4.7
Average Per Game	121.8	178.9
TDs Rushing	7	17
PASSING YARDAGE	2373	2145
Comp-Att-Int	199-345-11	184-315-15
Average Per Pass	6.9	6.8
Average Per Catch	11.9	11.7
Average Per Game	197.8	178.8
TDs Passing	20	15
TOTAL OFFENSE	3835	4292
Total Plays	762	771
Average Per Play	5.0	5.6
Average Per Game		357.7
-	319.6	
KICK RETURNS: #-Yards	20-479	24-440
PUNT RETURNS: #-Yards	10-93	11-127
INT RETURNS: #-Yards	15-297	11-63
KICK RETURN AVERAGE	24.0	18.3
PUNT RETURN AVERAGE	9.3	11.5
INT RETURN AVERAGE	19.8	5.7
FUMBLES-LOST	22-13	15-9
PENALTIES-Yards	72-577	56-521
Average Per Game	48.1	43.4
PUNTS-Yards	57-2451	58-2400
Average Per Punt	43.0	41.4
Net punt average	40.1	38.7
KICKOFFS-Yards	56-3278	58-3560
Average Per Kick	58.5	61.4
Net kick average	40.4	39.3
TIME OF POSSESSION/Game	30:06	29:54
3RD-DOWN Conversions	54/160	67/159
3rd-Down Pct	34%	42%
4TH-DOWN Conversions	14/28	4/9
4th-Down Pct	50%	44%
SACKS BY-Yards	22-145	29-201
MISC YARDS	0	0
TOUCHDOWNS SCORED	31	34
FIELD GOALS-ATTEMPTS	13-14	17-20
ON-SIDE KICKS	0-0	0-0
	(27-36) 75%	(31-35) 89%
RED-ZONE TOUCHDOWNS ((18-35) 51%
	(19-30) 35 % (9-29) 100%	(34-34) 100%
ATTENDANCE	488135	370980
Games/Avg Per Game	7/69734	5/74196
SCORE BY QUARTERS 1st	2nd 3rd 4	th OT Total
South Carolina 55	83 44	74 - 256
Opponents 104		43 - 291
- •		

RUSHING	G	Δtt	Gain	امد	Ne	ht.	Avg	тр	Long	Avg/G
ZaQuandre White		88	594	11	58		6.6	2	63	48.6
Kevin Harris	11	121	496	19			3.9	3	39	43.4
MarShawn Lloyd		64	274	46	22		3.6	1	40	19.0
Juju McDowell	11	47	211	15	19		4.2	1	22	17.8
Josh Vann	12	5	70	7	6		12.6	0	34	5.2
Luke Doty	5	34	99	, 80			0.6	0	23	3.8
Jaheim Bell	12	4	19	0			4.8	0	10	1.6
Dakereon Joyner		8	17	4			1.6	0	6	1.0
Bradley Dunn	1	2	4	0		4	2.0	0	2	4.0
Ahmarean Brown		1	0	0		0	0.0	0	0	0.0
Zeb Noland	6	18	45	70			-1.4	0	12	-4.2
TEAM	12	10	0	44			-4.4	0	0	-3.7
Jason Brown	7	15	18	89			-4.7	0	9	-10.1
Total	-		1847	385	146		3.5	7	63	121.8
Opponents			2377	230			4.7	17	45	178.9
opponentia		150		200	·					1,015
PASSING	G	Effi	ic Cmp	o-Att-	Int I	Pct	Yds	TD	Lng	Avg/G
Luke Doty		124.7		-143-		0.1	975	5		195.0
Jason Brown		124.9		-108-		5.6	721	8		103.0
Zeb Noland		133.5)-89-		6.2	608			101.3
		799.6		l-1-0		0.0	44			3.7
0		200.0)-1-1		0.0	0			0.0
		150.4		l-1-0		0.0	6			0.5
Colten Gauthier		259.6		l-1-0		0.0	19			19.0
ZaQuandre White		0.0)-1-0		0.0	0			0.0
			1199 1199							197.8
Opponents								15		178.8
opponential				515						1,010
RECEIVING	C	i Ne	o.	Yds	A	vg	TD	Lo	ng	Avg/G
Josh Vann	12	4		679	15		5		61	56.6
Jaheim Bell	12			338	13		3		82	28.2
Dakereon Joyner	12			221		0.2	1		24	18.4
Nick Muse	12			222	11		2		29	18.5
ZaQuandre White				202	10		3		40	16.8
Jalen Brooks	6			181	12		1		36	30.2
Kevin Harris	11		1	89		8.1	0		30	8.1
Juju McDowell	11		8	45		5.6	Ő		13	4.1
EJ Jenkins	11			110	15		1		30	10.0
Xavier Legette	g		, 7	56		s.0	1		20	6.2
Ahmarean Brown	12		, 7	43		5.1	0		12	3.6
Traevon Kenion	12		4	49	12		1		18	4.1
MarShawn Lloyd	12		3	44	14		0		25	3.7
Trey Adkins	7		2	20	10		0		19	2.9
Rico Powers	2		2	20 12		5.0	0		19	2.9 6.0
			1	44	44		1		44	0.0 3.7
Payton Mangrum OrTre Smith			1						44 15	
Trai Jones	5		1	15 3	15	5.0 5.0	0 1		15 3	3.0 0.4
Total	ء 12			3 73	11		20			0.4 197.8
Opponents	12			145	11		20 15			197.8
Opponents	12	. 10	94 Z	145	11	./	15		75	170.0
PUNT RETURNS		No.	Yd	S	Avg	т	D	Lo	ng	
Josh Vann		6	7		11.8	•	0		25	
Ahmarean Browi	n	2		4	2.0		Õ		0	
Jahmar Brown		1	1		15.0		0		0	
Debo Williams		1		3	3.0		0		0	
Total		10	9		9.3		ŏ		25	
Opponents		11	12		11.5		1		95	
opponents			12	,	11.5		-	•		
INTERCEPTIONS		No.	Yd	S	Avg	Т	D	Lo	ng	
Jaylan Foster		5	3		7.8	-	0		35	
Cam Smith		3		0	3.3		Õ		10	
Damani Staley		2	6		31.0		1		63	
Brad Johnson		1		6	6.0		0		6	
David Spaulding		1	7		74.0		1		74	
Darius Rush		1		1	1.0		0		1	
Jordan Strachan		1	4		44.0		0		44	
Jordan Burch		1	6		61.0		1		 61	
Total		15	29		19.8		3		74	
Opponents		11	6		5.7		0		38	
			5	-	2.7		-	•		

	2021 STATISTICS
KICK RETURNS No. Yds Avg TD Long	PUNTING No. Yds Avg Long TB FC 120 50+ Blkd
Juju McDowell 15 394 26.3 0 63	Kai Kroeger 57 2451 43.0 73 2 22 21 14 0
Dakereon Joyner 2 48 24.0 0 28	Total 57 2451 43.0 73 2 22 21 14 0
Jaheim Bell 1 22 22.0 0 22	Opponents 58 2400 41.4 60 3 22 20 15 3
Josh Vann 1 3 3.0 0 3	
Jalen Brooks 1 12 12.0 0 12 Total 20 479 24.0 0 63	KICKOFFSNo.YdsAvgTBOBRetnNetYdLnMitch Jeter44262759.7210
Opponents 24 440 18.3 0 32	Alex Herrera 9 507 56.3 2 1
opponents 24 440 10.5 0 52	Parker White 3 144 48.0 0 0
FUMBLE RETURNS No. Yds Avg TD Long	Total
Damani Staley 1 13 13.0 0 8	Opponents 58 3560 61.4 32 2 479 39.3 25
O'Donnell Fortune 1 8 8.0 0 8	
Jabari Ellis 1 18 18.0 1 18	OFFENSE G Plays Rush Pass Total Avg/G
Jahmar Brown 0 57 0.0 0 56	Luke Doty 5 177 19 975 994 198.8
Total	Jason Brown 7 123 -71 721 650 92.9
Opponents 2 11 5.5 1 16	Zeb Noland 6 107 -25 608 583 97.2 ZaQuandre White 12 89 583 0 583 48.6
PATs	Kevin Harris 11 121 477 0 477 43.4
SCORING TD FGs Kick Rush Rcv Pass DXP SafPoints	MarShawn Lloyd 12 64 228 0 228 19.0
Parker White 0 13-14 27-27 0-0 0 0-0 0 0 66	Juju McDowell 11 47 196 0 196 17.8
Josh Vann 5 0-0 0-0 0-0 0 0-0 0 0 30	Josh Vann 12 6 63 6 69 5.8
ZaQuandre White 5 0-0 0-0 0-0 0 0-0 0 0 30	Kai Kroeger 12 1 0 44 44 3.7
Jaheim Bell 3 0-0 0-0 0 0-0 0 18	Jaheim Bell 12 4 19 0 19 1.6
Kevin Harris 3 0-0 0-0 0-0 0 0-0 0 18	Colten Gauthier 1 1 0 19 19 19.0
Nick Muse 2 0-0 0-0 1-1 0 0-0 0 0 14	Dakereon Joyner 12 8 13 0 13 1.1
EJ Jenkins 1 0-0 0-0 0-0 0 0 0 6	Bradley Dunn 1 2 4 0 4 4.0
Xavier Legette 1 0-0 0-0 0-0 0 0-0 0 6	TEAM 12 10 -44 0 -44 -3.7
Traevon Kenion 1 0-0 0-0 0-0 0 0-0 6 MarShawn Llovd 1 0-0 0-0 0 0 0 6	Total 12 762 1462 2373 3835 319.6 Opponents 12 771 2147 2145 4292 357.7
MarShawn Lloyd 1 0-0 0-0 0-0 0 0-0 0 6 Payton Mangrum 1 0-0 0-0 0-0 0 0-0 0 6	Opponents 12 771 2147 2145 4292 357.7
Trai Jones 1 0-0 0-0 0-0 0 0-0 0 0 0 0 0 0 0	ALL PURPOSE G Rush Rec PR KOR IR Tot Avg/G
Juju McDowell 1 0-0 0-0 0-0 0 0-0 0 0 6	Josh Vann 12 63 679 71 3 0 816 68.0
Jordan Burch 1 0-0 0-0 0-0 0 0-0 0 0 6	ZaQuandre White 12 583 202 0 0 0 785 65.4
David Spaulding 1 0-0 0-0 0-0 0 0-0 0 0 6	Juju McDowell 11 196 45 0 394 0 635 57.7
Jalen Brooks 1 0-0 0-0 0-0 0 0-0 0 0 6	Kevin Harris 11 477 89 0 0 0 566 51.5
Damani Staley 1 0-0 0-0 0-0 0 0 0 6	Jaheim Bell 12 19 338 0 22 0 379 31.6
Dakereon Joyner 1 0-0 0-0 0-0 0 0-0 0 0 6	Dakereon Joyner 12 13 221 0 48 0 282 23.5 Marchaum Haud 12 239 44 0 0 272 227
Jabari Ellis 1 0-0 0-0 0-0 0-0 0 6 Mitch Jeter 0 0-0 2-2 0-0 0 0-0 2	MarShawn Lloyd 12 228 44 0 0 272 22.7 Nick Muse 12 0 222 0 0 222 18.5
Luke Doty 0 0-0 0-0 0-0 0 0-1 0 0 0	Jalen Brooks 6 0 12 0 222 0 0 222 10.5
Total	EJ Jenkins 11 0 110 0 0 0 110 10.0
Opponents 34 17-20 34-34 0-0 0 0-0 0 1 291	David Spaulding 12 0 0 0 0 74 74 6.2
	Damani Staley 12 0 0 0 0 62 62 5.2
	Jordan Burch 12 0 0 0 0 61 61 5.1
FIELD GOALS M-A Pct 01-1920-2930-3940-49 50+ Lg Blk	Xavier Legette 9 0 56 0 0 56 6.2
Parker White 13-14 92.9 0-0 2-2 8-9 2-2 1-1 54 0	Traevon Kenion 12 0 49 0 0 49 4.1 Absences Descent 12 0 47 4 0 0 47 7 0
FG SEQUENCE South Carolina Opponents	Ahmarean Brown 12 0 43 4 0 0 47 3.9 Payton Mangrum 12 0 44 0 0 44 3.7
FG SEQUENCESouth CarolinaOpponentsEastern Illinois(36)	Payton Mangrum 12 0 44 0 0 44 3.7 Jordan Strachan 12 0 0 0 44 44 3.7
East Carolina (39),(36) 44,(26)	Jaylan Foster 12 0 0 0 0 39 39 3.2
Georgia (37),(27) (36)	Trey Adkins 7 0 20 0 0 20 2.9
Kentucky (54) (43),(21),(27)	Luke Doty 5 19 0 0 0 0 19 3.8
Troy (23),(48),(37) -	OrTre Smith 5 0 15 0 0 0 15 3.0
Tennessee - (25)	Jahmar Brown 8 0 0 15 0 0 15 1.9
Vanderbilt 38 (42),(28)	Rico Powers 2 0 12 0 0 12 6.0
Texas A&M - (32),(28),47,(31)	Cam Smith 11 0 0 0 10 10 0.9
Florida (39),(35),(40),(39) (30)	Brad Johnson 12 0 0 0 0 6 6 0.5
Missouri - (19)	Bradley Dunn 1 4 0 0 0 0 4 4.0
Auburn - (37),25 Clemson - (29),(47),(49)	Debo Williams 12 0 0 3 0 3 0.2 Trai Jones 8 0 3 0 0 3 0.4
Numbers in (parentheses) indicate field goal was made.	Darius Rush 12 0 5 0 0 5 0.4
Turners in Querta escar marcare nela goar was made.	Zeb Noland 6 -25 0 0 0 1 1 0.1
	TEAM 12 -44 0 0 0 -44 -3.7
	Jason Brown 7 -71 0 0 0 0 -71 -10.1
	Total 12 1462 2373 03 470 207 4704 302 0

Total.....

12 1462 2373

Opponents..... 12 2147 2145 127 440 63 4922 410.2

93 479 297 4704 392.0

2021 DEFENSIVE STATISTICS

				Tackles-			-Sacks-	Pac	s Def		Fumb	loc	Blkd		
No	. PLAYER	GP	Solo	Ast	Total	TFL/Yds	No-Yards	Int-Yds		QBH	Rcv-Yds	FF	Kick	Saf	
12	Jaylan Foster	12	62	29	91	5.0-17	2.0-12	5-39	2	1		2	NICK	541	
12	Brad Johnson	12	41	29	70	4.0-23	2.5-20	1-6	2	1	1-0	2	•	•	
30	Damani Staley	12	38	24	62	5.5-21	1.0-8	2-62	1		1-13	•	•	•	
10	R.J. Roderick	11	37	24	59	1.0-6	1.0 0			·	1-0	2	•	·	
$\frac{10}{1}$	Kingsley Enagbare	12	29	15	44	7.0-36	4.5-30	•	2	. 11	1-0	1	•	•	-
9	Cam Smith	11	31	10	41	1.5-4	4.5 50	3-10	11	11		1		•	
99	Jabari Ellis	12	21	15	36	4.0-13	0.5-4	5 10	1	4	2-18	1		•	
6	Zacch Pickens	12	22	13	35	4.5-21	3.5-20		1	2	1-0	•	•	•	
<u>5</u> 32	Mohamed Kaba	12	16	15	30	2.0-4	5.5 20	•		1		•	•	•	-
24	Marcellas Dial	12	21	8	29	1.0-2	•	•	6	1	1-0	1	-	·	
15	Aaron Sterling	12	15	10	25	3.0-20	2.5-19	·	0	6	10	1	-	·	
28	Darius Rush	12	23	2	25	2.0-10	1.0-9	1-1	7	0	•		•	•	
<u>28</u> 94	M.J. Webb	12	13	10	23	1.0-0	1.0-9	1-1	/	•	•	•	. 1	•	-
94 29	David Spaulding	12	13	9	22	1.0-5	•	1-74	3	·	·	1	T	•	
29 3	Jordan Burch		12		22	1.0-5 1.5-5	1.0-4		1	z		T			
		12		9				1-61		3	·	ว	-	·	
21	Carlins Platel	10	14	6	20	2.5-7	1.0-6		2		•	2	-	•	_
7	Jordan Strachan	12	13	6	19	4.5-22	1.5-11	1-44	2	5		•		•	
8	Jahmar Brown	8	8	3	11	1.0-2	1.0-2	•	1	·	0-57	•	1	•	
95	Alex Huntley	12	7	2	9							•			
4	Jaylin Dickerson	7	9		9	1.0-7	•				•		•	•	-
44	Sherrod Greene	3	4	3	7	1.0-1						•			
0	Debo Williams	12	5	1	6		•		1		•	•	2		
91	Tonka Hemingway	12	4	2	6	•	•	·	•	·	·	•	·	•	
18	Dominick Hill	12	2	4	6	•	•	•	•	•	·		•	•	-
41	Darryle Ware	10	2	2	4				1	•			-		
97	Devontae Davis	7	3	1	4	0.5-1									
45	Spencer Eason-Riddl	le 12	2	2	4		•				•		•	•	
13	Gilber Edmond	6	1	2	3	0.5-0	•				•			•	_
25	O'Donnell Fortune	8	2	1	3	•	•	•	·	•	1-8	•	-	•	
9	Nick Muse	12	2	•	2	•	•	•	·	•	·	•	-	•	
98	Mitch Jeter	11	2	•	2	•	•	•	•	·	•			•	
0	Jaheim Bell	12	1		1	•	•	•	•					•	_
20	Kevin Harris	11	1	•	1	•	•	·	•	•	•		-	•	
33	Kolbe Fields	3	1		1								-		
ΤM		12	1		1	1.0-1						1			
48	Sean McGonigal	3	1		1							•	•		_
20	Tyrese Ross	7	1		1							·			
34	Matthew Bailey	11	1		1		•						-		
52	Jaylen Nichols	9		1	1		•	•	•	•	•		•	•	
53	Vershon Lee	11	1	•	1	•	•	•	•	-	•	•		•	_
11	Zaquandre White	12	1		1								-		
7	Ahmarean Brown	12	1		1								-		
12	Traevon Kenion	12	1		1								-		
92	Tyreek Johnson	1		1	1										
71	Eric Douglas	11		1	1										
42	Rosendo Louis Jr.	6		1	1					-					
5	Dakereon Joyner	12	1		1	•		•		-					
90	T.J. Sanders	1								1					
	Total	12	486	258	744	56-228	22-145	15-297	42	34	9-96	12	4	•	•
	Opponents	12	480	200	680	81-339	29-201	11-63	32	39	13-11	12		1	

2021 DEFENSIVE STATISTICS

TOTAL TACKLES	UA-A	тот	EIU	ECU	UGA	KENT	TROY	TENN	VU	TAMU	FLA	MIZZ	AUB	CU
Jaylan Foster	62-29	91	2-0	3-4	4-3	4-8	11-0	11-2	5-1	2-6	7-1	6-1	3-2	4-1
Brad Johnson	41-29	70	2-1	3-6	1-0	6-5	5-2	4-3	1-2	1-5	2-1	8-0	5-4	3-0
Damani Staley	38-24	62	3-1	2-2	4-3	5-4	2-2	1-2	3-2	4-2	1-1	5-0	1-3	7-2
R.J. Roderick	37-22	59	DNP	0-1	4-4	7-3	1-0	1-3	6-0	1-3	3-2	5-1	6-1	3-4
Kingsley Enagbare	29-15	44	1-0	2-0	2-3	3-3	3-1	4-1	4-3	2-2	1-1	3-0	2-1	2-0
Cam Smith	31-10	41	4-0	4-2	2-0	0-1	2-0	DNP	3-2	1-1	2-2	9-1	1-0	3-1
Jabari Ellis	21-15	36	-	1-4	2-3	2-2	5-1	2-1	1-1	2-1	1-0	1-0	1-1	3-1
Zacch Pickens	22-13	35	0-2	1-2	0-1	0-1	2-1	4-0	4-3	2-0	2-1	3-0	2-1	2-1
Mohamed Kaba	16-14	30	1-0	-	2-1	-	1-1	-	1-0	3-4	1-2	3-0	2-3	2-3
Marcellas Dial	21-8	29	-	1-0	1-1	-	1-1	3-1	2-2	2-2	4-0	3-0	3-1	1-0
Aaron Sterling	15-10	25	1-2	1-2	-	3-1	-	1-0	1-2	4-1	1-0	1-0	1-0	1-2
Darius Rush	23-2	25	0-1	1-0	2-0	1-1	2-0	2-0	3-0	2-0	2-0	4-0	2-0	2-0
M.J. Webb	13-10	23	1-1	1-0	-	-	3-1	3-1	1-1	0-2	1-1	2-0	1-1	0-2
David Spaulding	13-9	22	1-0	0-2	1-0	1-2	3-2	-	1-0	2-2	1-0	1-1	1-0	1-0
Jordan Burch	12-9	21	1-0	-	0-2	1-0	1-0	2-1	1-0	0-2	1-1	-	3-1	2-2
Carlins Platel	14-6	20	-	2-1	1-1	3-1	DNP	2-1	0-1	3-1	2-0	-	1-0	DNP
Jordan Strachan	13-6	19	1-0	1-1	2-0	-	0-1	2-0	-	2-2	2-0	1-0	0-1	2-1
Jahmar Brown	8-3	11	2-0	DNP	-	-	2-1	3-2	DNP	1-0	DNP	DNP	-	-
Alex Huntley	7-2	9	1-0	2-0	0-1	-	-	2-0	-	1-0	0-1	-	1-0	-
Jaylin Dickerson	9-0	9	2-0	4-0	2-0	-	-	-	1-0	DNP	DNP	DNP	DNP	DNP
Sherrod Greene	4-3	7	2-0	2-3	-	DNP	DNP	DNP	DNP	DNP	DNP	DNP	DNP	DNP
Debo Williams	5-1	6	1-0	-	-	-	-	-	2-0	2-0	0-1	-	-	-
Dominick Hill	2-4	6	0-1	-	2-0	-	-	0-2	-	0-1	-	-	-	-
Tonka Hemingway	4-2	6	-	1-0	0-1	1-0	-	1-0	-	0-1	1-0	-	-	-
Devontae Davis	3-1	4	-	-	1-0	DNP	DNP	-	-	2-1	DNP	-	DNP	DNP
Darryle Ware	2-2	4	-	DNP	1-0	-	1-0	-	-	0-1	0-1	-	DNP	-
Spencer Eason-Riddle	2-2	4	0-1	-	-	-	-	-	-	-	1-0	1-0	0-1	-
Gilber Edmond	1-2	3	DNP	-	-	DNP	DNP	1-0	DNP	0-2	-	DNP	-	DNP
O'Donnell Fortune	2-1	3	DNP	-	-	-	1-0	-	DNP	-	-	DNP	1-1	DNP
Mitch Jeter	2-0	2	-	DNP	-	-	-	-	-	-	1-0	-	-	1-0
Nick Muse	2-0	2	-	-	1-0	-	-	1-0	-	-	-	-	-	-
Zaquandre White	1-0	1	-	-	-	-	-	1-0	-	-	-	-	-	-
Traevon Kenion	1-0	1	-	-	-	-	-	-	-	-	-	-	1-0	
Vershon Lee	1-0	1	-	-	-	-	DNP	-	1-0	-	-	-	-	-
Jaylen Nichols	0-1	1	-	0-1	-	-	DNP	DNP	-	DNP	-	-	-	-
Matthew Bailey	1-0	1	-	-	1-0	-	-	-	-	-	-	-	-	DNP
, Rosendo Louis Jr.	0-1	1	0-1	DNP	_	-	-	-	-	DNP	DNP	DNP	DNP	DNP
Tyrese Ross	1-0	1	1-0	-	-	DNP	DNP	DNP	DNP	-	-	-	DNP	DNP
, Kolbe Fields	1-0	1	DNP	DNP	DNP	DNP	DNP	DNP	-	DNP	1-0	-	DNP	DNP
Sean McGonigal	1-0	1	1-0	DNP	DNP	DNP	DNP	DNP	DNP	DNP	DNP	DNP	-	-
Ahmarean Brown	1-0	1	-	-	-	-	-	1-0	-	-	-	-	-	
Eric Douglas	0-1	1	_	0-1	-	-	_	-	-	-	-	-	-	DNP
Kevin Harris	1-0	1	DNP	-	1-0	-	-	_	-	-	_	_	-	-
TEAM	1-0	1	-	1-0	-	-	-	-	-	-	-	-	-	_
Dakereon Joyner	1-0	1	-	-	-	_	-	_	1-0	_	-	_	_	
Tyreek Johnson	0-1	1	0-1	DNP	DNP	DNP	DNP	DNP	DNP	DNP	DNP	DNP	DNP	DNP
Jaheim Bell	1-0	1	-	-	-	-	-	-	-	-	-	-	1-0	-
Junchin Dell	тU	Т				-	-		-				10	

2021 STATISTICS/STARTERS

		1st	Rushing	Passing	Total Offense	Punts	Fumbles	Penalties	KO Ret.	Punt Ret.	Int. Ret.	3rd	Time of
Team	Score	Downs	No-Yds-TD	C-A-I-Yds-TD	Play-Yds-TD	No-Avg	No-Lost	No-Yds	No-Yds	No-Yds	No-Yds	Dns	Poss
E. Illinois	0	9	22-31-0	13-22-2-78-0	44-109-0	8-32.6	0-0	5-45	1-21	0-0	0-0	0-9	25:20
S. Carolina	46	23	47-254-1	18-27-0-185-4	74-439-5	2-42.0	1-1	8-61	1-3	2-9	2-66	7-14	34:40
S. Carolina	20	16	39-99-0	13-24-1-225-1	63-324-1	8-40.8	3-2	7-55	3-111	0-0	2-63	2-12	31:01
E. Carolina	17	12	38-116-1	12-25-2-152-1	63-268-2	9-46.7	1-0	3-20	1-21	2-6	1-0	2-16	28:59
S. Carolina	13	13	34-90-0	14-29-1-214-1	63-304-1	5-41.8	1-1	9-70	1-12	0-0	2-35	8-17	31:57
Georgia	40	26	31-184-2	24-35-2-307-3	66-491-5	3-51.7	1-1	7-52	2-44	1-0	1-9	9-12	28:03
Kentucky	16	22	44-230-1	15-22-1-102-0	66-332-1	3-40.7	4-2	4-29	0-0	0-0	0-0	6-12	35:36
S. Carolina	10	12	26-58-0	17-25-0-158-1	51-216-1	5-42.8	0-0	5-45	1-19	1-7	1-(-1)	3-12	24:24
Troy	14	21	31-145-2	22-38-2-163-0	69-308-2	5-33.8	2-2	2-16	3-62	0-0	0-0	8-15	29:32
S. Carolina	23	19	28-101-0	20-34-0-255-1	62-356-1	2-38.5	5-3	10-93	1-28	4-20	2-73	4-13	30:28
S. Carolina	20	22	41-153-2	21-34-1-217-1	75-370-3	5-45.6	2-1	5-35	3-81	0-0	0-0	7-16	33:55
Tennessee	45	24	49-247-3	17-23-0-225-3	72-472-6	5-44.0	0-0	2-30	1-18	2-33	1-0	12-17	26:05
Vanderbilt	20	15	39-106-1	11-21-1-206-1	60-312-2	6-48.2	3-1	3-15	3-35	0-0	2-16	5-14	31:13
S. Carolina	21	17	32-112-0	22-35-2-317-3	67-429-3	4-56.8	2-2	10-78	1-22	1-12	1-44	7-13	28:47
S. Carolina	14	13	31-71-1	15-26-2-114-1	57-185-2	7-46.9	5-1	6-57	1-36	1-20	1-0	3-13	24:30
Texas A&M	44	26	53-290-2	12-26-1-187-2	79-477-4	2-51.0	0-0	8-90	0-0	2-95	2-0	6-14	35:28
Florida	17	13	26-82-0	17-30-1-258-2	56-340-2	5-43.8	1-1	6-64	4-78	1-(-4)	0-0	3-10	23:42
S. Carolina	40	21	42-284-1	14-24-0-175-2	66-459-3	3-35.7	1-0	1-5	2-45	0-0	1-0	2-12	36:18
S. Carolina	28	20	35-57-3	16-30-1-193-2	65-250-4	4-35.5	2-2	5-35	0-0	1-25	2-16	6-13	26:08
Missouri	31	20	46-258-1	15-23-2-180-2	69-438-3	4-38.2	1-1	8-90	5-70	0-0	1-0	7-14	33:52
Auburn	17	22	33-191-1	17-32-0-188-1	65-379-2	4-39.2	2-1	3-25	3-65	2-0	1-38	6-14	29:25
S. Carolina	21	15	41-149-0	10-15-1-157-3	56-306-3	6-43.3	0-0	3-25	3-60	0-0	0-0	1-9	30:35
Clemson	30	17	43-265-3	9-19-1-99-0	62-364-3	4-33.2	0-0	5-45	1-26	1-(-3)	2-0	3-12	31:35
S. Carolina	0	12	20-43-0	19-42-2-163-0	62-206-0	6-40.0	1-0	3-20	3-62	0-0	1-0	4-16	28:25

2021 South Carolina Game-by-Game Starters

						Offer	ise					
POS.	EIU	ECU	UGA	KENT	TROY	TENN	VANDY	TAMU	FLA	MIZZ	AUB	CLEM
WR	Brooks	Brooks	Brooks	Brooks	Brooks	Brooks	Legette	Legette	Jenkins	Legette	A. Brown	Legette
WR	Vann	Vann	Vann	Vann	Vann	Vann	-	Vann	Vann	Vann	Vann	Vann
WR	-	Joyner	Joyner	-	Joyner	-	Joyner	Joyner	-	Joyner	-	-
TE	Bell	-	-	Bell	-	-	Bell	-	Kenion	-	Kenion	Bell
TE	Muse	Muse	Muse	Muse	Muse	Muse	Muse	Muse	Muse	Muse	Muse	Muse
LT	Turnetine	Turnetine	Moore	Moore	Moore	Turnetine	Turnetine	Turnetine	Turnetine	Turnetine	Nichols	Nichols
LG	Nichols	Nichols	Nichols	Nichols	Lee	Lee	Lee	Lee	Lee	Lee	Lee	Lee
с	Douglas	Douglas	Douglas	Douglas	Douglas	Douglas	Douglas	Douglas	Douglas	Douglas	Douglas	Douglas
RG	Gwyn	Gwyn	Gwyn	Gwyn	Gwyn	Gwyn	Gwyn	Gwyn	Gwyn	Gwyn	Gwyn	Gwyn
RT	Wonnum	Wonnum	Wonnum	Wonnum	Wonnum	Wonnum	Wannamake	r Wannamaker		Wannamaker		Wannamaker
QB	Noland	Noland	Noland	Doty	Doty	Doty	Doty	Noland	Jas. Brown	Jas. Brown	Jas. Brown	Jas. Brown
RB	Z. White	Z. White	Harris	Harris	Harris	Harris	Harris	McDowell	Z. White	Z. White	Z. White	Z. White
RB	-	-	-	-	-	McDowell	-	-	-	-	-	-
						Defen	se					
POS.	EIU	ECU	UGA	KENT	TROY	TENN	VANDY	TAMU	FLA	MIZZ	AUB	CLEM
DE	Sterling	Sterling	Sterling	Sterling	Sterling	Sterling	Sterling	Sterling	Sterling	Sterling	Sterling	Sterling
DT	Ellis	Ellis	Ellis	Ellis	Ellis	Ellis	Ellis	Ellis	Ellis	Ellis	Ellis	Ellis
DT	Pickens	Pickens	Pickens	Pickens	Pickens	Pickens	Pickens	Pickens	Pickens	Pickens	Pickens	Pickens
DE	Enagbare	Enagbare	Enagbare	Enagbare	Enagbare	Enagbare	Enagbare	Enagbare	Enagbare	Enagbare	Enagbare	Enagbare
LB	Johnson	Johnson	Johnson	Johnson	Johnson	Johnson	Johnson	Johnson	Johnson	Johnson	Johnson	Johnson
LB	Greene	Greene	Greene	D. Staley	D. Staley	D. Staley	D. Staley	D. Staley	D. Staley	D. Staley	D. Staley	D. Staley
LB	-	-	D. Staley	-	-	-	-	-	-	-	-	-
NIK	Spaulding	Spaulding	-	Spaulding	Spaulding	Spaulding	Platel	Platel	Platel	Platel	Platel	Platel
CB	Dial	Dial	C. Smith	C. Smith	C. Smith	Dial	Dial	C. Smith	Dial	C. Smith	C. Smith	C. Smith
S	Dickerson	Roderick	Roderick	Roderick	Roderick	Jah. Brown	Roderick	Roderick	Roderick	Roderick	Roderick	Roderick
S	Foster	Foster	Foster	Foster	Foster	Foster	Foster	Foster	Foster	Foster	Foster	Foster
CB	Rush	Rush	Rush	Rush	Rush	Rush	Rush	Rush	Rush	Dial	Rush	Rush
			2021	1 South	n Carol	ina Gai	me-by-	Game	Capta	ins		
	EIU	ECU	UGA	KENT	TROY	TENN		TAMU	FLA	MIZZ	AUB	CLEM
	Foster	Dickerson	Enagbare	Foster	Douglas	Foster	Gwyn	Ellis	Foster	Douglas	Foster	Ellis
	Gwyn	Douglas	Sterling	Gwyn	Ellis	Gwyn	Joyner	Enagbare	Gwyn	Pickens	Gwyn	Enagbare
	Muse	Greene	Vann	D. Staley	Muse	Johnson	Roderick	Johnson	Muse	P. White	Joyner	Foster
	Sterling	Joyner	Wonnum	P. White	Pickens	Joyner	D. Staley	Vann	Sterling	Z. White	D. Staley	Muse

2021 SOUTH CAROLINA DUKE'S MAYO BOWL GUIDE

	Individual Rushing (Att-Yds/TD)												
PLAYER	TOTAL	EIU	ECU	UGA	KENT	TROY	UT	VANDY	A&M	FLA	MIZZOU	AUB	CLEM
Zaquandre White	88-583/2	12-128/1	5-8/0	5-31/0	-	-	-	12-65/0	8-59/0	13-111/0	10-60/1	16-99/0	7-22/0
Kevin Harris	121-477/3	DNP	7-23/0	16-31/0	12-38/0	11-49/0	16-61/2	6-35/0	2-0/0	16-128/0	14-36/1	13-63/0	8-13/0
MarShawn Lloyd	64-228/1	14-55/0	7-21/0	5-19/0	1-3/0	3-3/0	6-24/0	6-21/0	7-25/1	7-46/0	6-8/0	-	2-3/0
Juju McDowell	47-196/1	12-42/0	11-71/0	-	5-13/0	5-20/0	8-41/0	DNP	2-4/0	3-6/1	-	11/0	-
Josh Vann	5-63/0	-	1-10/0	-	-	2-52/0	-	17/0	-	-	-	1-8/0	-
Luke Doty	34-19/0	DNP	DNP	6-9/0	8-4/0	622/0	9-29/0	51/0	DNP	DNP	DNP	DNP	DNP
Jaheim Bell	4-19/0	2-16/0	-	-	-	-	-	1-0/0	-	-	1-3/0	-	-
Dakereon Joyner	8-13/0	3-9/0	2-2/0	-	-	-	11/0	-	-	-	-	2-3/0	-
Bradley Dunn	2-4/0	2-4/0	DNP	DNP	DNP	DNP	DNP	DNP	DNP	DNP	DNP	DNP	DNP
Ahmarean Brown	1-0/0	-	1-0/0	-	-	-	-	-	-	-	-	-	-
Zeb Noland	1825/0	2-1/0	434/0	2-0/0	DNP	DNP	DNP	-	8-3/0	DNP	DNP	DNP	2-5/0
TEAM	1044/0	-	12/0	-	-	11/0	11/0	11/0	329/0	-	-	310/0	-
Jason Brown	1571/0	110/0	DNP	-	DNP	DNP	DNP	DNP	1-9/0	37/0	450/0	513/0	1-0/0

Individual Passing (Cmp-Att-Int-Yds-TD)

BROWN	BURCH	DOTY	GAUTHIER	KROEGER	NOLAND	VANN	Z. WHITE
4-5-0-45-0	-	DNP	1-1-0-19-0	-	13-21-0-121-4	-	-
DNP	-	DNP	DNP	-	13-24-1-225-1	-	-
0-1-0-0-0	-	13-26-1-153-1	DNP	-	1-2-0-61-0	-	-
DNP	-	17-25-0-158-1	DNP	-	DNP	-	-
DNP	-	20-34-0-255-1	DNP	-	DNP	-	-
DNP	0-1-1-0-0	19-31-0-167-0	DNP	1-1-0-44-1	DNP	1-1-0-6-0	-
DNP	-	17-27-2-242-2	DNP	-	5-8-0-75-1	-	-
8-14-2-84-1	-	DNP	DNP	-	7-12-0-30-0	-	-
14-24-0-175-0	-	DNP	DNP	-	DNP	-	-
16-30-2-193-2	-	DNP	DNP	-	DNP	-	-
10-15-1-157-3	-	DNP	DNP	-	DNP	-	-
8-19-2-67-0	-	DNP	DNP	-	11-22-0-96-0	-	0-1-0-0-0
	DNP 0-1-0-0-0 DNP DNP DNP 8-14-2-84-1 14-24-0-175-0 16-30-2-193-2 10-15-1-157-3	4-5-0-45-0 - DNP - 0-1-0-00 - DNP - DNP - DNP 0-1-1-0-0 DNP - 8-14-2-84-1 - 14-24-0-175-0 - 16-30-2-193-2 - 10-15-1-157-3 -	4-5-0-45-0 - DNP DNP - DNP 0-1-0-00 - 13-26-1-153-1 DNP - 17-25-0-158-1 DNP - 20-34-0-255-1 DNP 0-1-1-0-0 19-31-0-167-0 DNP - 17-27-2-242-2 8-14-2-84-1 - DNP 14-24-0-175-0 - DNP 16-30-2-193-2 - DNP 10-15-1-157-3 - DNP	4-5-0-45-0 - DNP 1-1-0-19-0 DNP - DNP DNP 0-1-0-00 - 13-26-1-153-1 DNP DNP - 17-25-0-158-1 DNP DNP - 20-34-0-255-1 DNP DNP 0-1-1-0-0 19-31-0-167-0 DNP DNP - 17-27-242-2 DNP 8-14-2-84-1 - DNP DNP 14-24-0-175-0 - DNP DNP 16-30-2-193-2 - DNP DNP 10-15-1-157-3 - DNP DNP	4-5-0-45-0 - DNP 1-1-0-19-0 - DNP DNP DNP - 0-1-0-00 - 13-26-1-153-1 DNP - DNP - 17-25-0-158-1 DNP - DNP - 20-34-0-255-1 DNP - DNP 0-1-1-0-0 19-31-0-167-0 DNP 1-1-0-44-1 DNP - 17-27-242-2 DNP - 8-14-2-84-1 - DNP DNP - 14-24-0-175-0 - DNP DNP - 16-30-2-193-2 - DNP DNP - 10-15-1-157-3 - DNP DNP -	4-5-0-45-0 - DNP 1-1-0-19-0 - 13-21-0-121-4 DNP - DNP DNP - 13-24-1-225-1 0-1-0-00 - 13-26-1-153-1 DNP - 1-2-0-61-0 DNP - 17-25-0-158-1 DNP - DNP DNP - 20-34-0-255-1 DNP - DNP DNP 0-1-1-0-0 19-31-0-167-0 DNP 1-1-0-44-1 DNP DNP - 17-27-2-242-2 DNP - 5-8-0-75-1 8-14-2-84-1 - DNP DNP - 7-12-0-30-0 14-24-0-175-0 - DNP DNP - DNP 16-30-2-193-2 - DNP DNP DNP DNP 10-15-1-157-3 - DNP DNP DNP DNP	4-5-0-45-0 - DNP 1-1-0-19-0 - 13-21-0-121-4 - DNP - DNP DNP - 13-24-1-225-1 - 0-1-0-00 - 13-26-1-153-1 DNP - 1-2-0-61-0 - DNP - 17-25-0-158-1 DNP - DNP - DNP - 20-34-0-255-1 DNP - DNP - DNP 0-1-1-0-0 19-31-0-167-0 DNP - DNP - DNP 0-1-1-0-0 19-31-0-167-0 DNP - DNP - DNP 0-1-1-0-0 19-31-0-167-0 DNP - 5-8-0-75-1 - B-14-2-84-1 - DNP DNP - 5-8-0-75-1 - 14-24-0-175-0 - DNP DNP - DNP - 14-24-0-175-0 - DNP DNP - DNP - 16-30-2-193-2 - DNP DNP <td< td=""></td<>

Individua	Receiving	(Rec-Yds/TD)
mannada		

Josh Vann43-679/52-27/15-127/03-128/13-16/03-45/03-12/03-44/02-32/07-111/15-62/13-37/14-38/2Jaheim Bell25-338/32-11/11-48/01-2/0-2-41/04-43/06-136/11-3/02-8/12-28/0-4-24/2Nick Muse20-222/22-15/11-6/02-5/01-25/02-27/02-24/02-31/1-4-38/01-8/01-15/02-28/2Dakereon Joyner24-221/11-3/05-38/14-17/0-1-24/04-40/03-34/01-16/0-1-9/01-13/03-27Zaquandre Whit19-202/34-39/12-17/04-16/0-3-48/13-69/13-10Jalen Brooks14-181/11-18/0-3-54/04-63/13-20/03-26/0DNPDNPDNPDNPDNPEJ Jenkins7-110/1-DNP-1-13/02-28/1-1-16/0-3-48/13-69/13-10Kevin Harris11-89/0DNP-1-13/02-28/1-1-15/01-14/0-1-10/0-1-30Kevin Harris11-89/0DNP-1-8/04-13/02-24/02-11/01-9/01-2/0Juju McDowell8-45/01-4/01-11/0-2-20/11-18/0Juju McD							<u> </u>			-				
Jaheim Bell 25-338/3 2-11/1 1-48/0 1-2/0 - 2-41/0 4-43/0 6-136/1 1-3/0 2-8/1 2-28/0 - 4-24 Nick Muse 20-222/2 2-15/1 1-6/0 2-5/0 1-25/0 2-27/0 2-24/0 2-31/1 - 4-38/0 1-8/0 1-15/0 2-28 Dakereon Joyner 24-221/1 1-3/0 5-38/1 4-17/0 - 1-24/0 4-40/0 3-34/0 1-16/0 - 1-9/0 1-13/0 3-27 Zaquandre White 19-202/3 4-39/1 - - - - 2-17/0 4-16/0 - 3-48/1 3-69/1 3-13 Jalen Brooks 14-181/1 1-18/0 - 3-54/0 4-63/1 3-20/0 3-26/0 DNP	PLAYER	TOTAL	EIU	ECU	UGA	KENT	TROY	UT	VANDY	A&M	FLA	MIZZOU	AUB	CLEM
Nick Muse 20-22/2 2-15/1 1-6/0 2-5/0 1-25/0 2-27/0 2-24/0 2-31/1 - 4-38/0 1-8/0 1-15/0 2-28/2 Dakereon Joyner 24-221/1 1-3/0 5-38/1 4-17/0 - 1-24/0 4-40/0 3-34/0 1-16/0 - 1-9/0 1-13/0 3-27 Zaquandre White 19-202/3 4-39/1 - - - - 2-17/0 4-16/0 - 3-48/1 3-69/1 3-13 Jalen Brooks 14-181/1 1-18/0 - 3-54/0 4-63/1 3-20/0 3-26/0 DNP	Josh Vann	43-679/5	2-27/1	5-127/0	3-128/1	3-16/0	3-45/0	3-12/0	3-44/0	2-32/0	7-111/1	5-62/1	3-37/1	4-38/0
Dakereon Joyner 24-221/1 1-3/0 5-38/1 4-17/0 - 1-24/0 4-40/0 3-34/0 1-16/0 - 1-9/0 1-13/0 3-27 Zaquandre White 19-202/3 4-39/1 - - - - 2-17/0 4-16/0 - 3-48/1 3-69/1 3-13 Jalen Brooks 14-181/1 1-18/0 - 3-54/0 4-63/1 3-20/0 3-26/0 DNP DNP <td>Jaheim Bell</td> <td>25-338/3</td> <td>2-11/1</td> <td>1-48/0</td> <td>1-2/0</td> <td>-</td> <td>2-41/0</td> <td>4-43/0</td> <td>6-136/1</td> <td>13/0</td> <td>2-8/1</td> <td>2-28/0</td> <td>-</td> <td>4-24/0</td>	Jaheim Bell	25-338/3	2-11/1	1-48/0	1-2/0	-	2-41/0	4-43/0	6-136/1	13/0	2-8/1	2-28/0	-	4-24/0
Zaquandre White 19-202/3 4-39/1 - - - - 2-17/0 4-16/0 - 3-48/1 3-69/1 3-13 Jalen Brooks 14-181/1 1-18/0 - 3-54/0 4-63/1 3-20/0 3-26/0 DNP	Nick Muse	20-222/2	2-15/1	1-6/0	2-5/0	1-25/0	2-27/0	2-24/0	2-31/1	-	4-38/0	1-8/0	1-15/0	2-28/0
Jahn Brooks 14-181/1 1-18/0 - 3-54/0 4-63/1 3-20/0 3-26/0 DNP DN	Dakereon Joyner	24-221/1	1-3/0	5-38/1	4-17/0	-	1-24/0	4-40/0	3-34/0	1-16/0	-	1-9/0	1-13/0	3-27/0
EJ Jenkins 7-110/1 - DNP - 1-13/0 2-28/1 - 1-15/0 1-14/0 - 1-10/0 - 1-30 Kevin Harris 11-89/0 DNP - 1-8/0 4-13/0 2-49/0 2-12/0 1-9/0 - - - 1-20/0 DN Xavier Legette 7-56/1 - - DNP DNP - - 4-31/1 1-2/0 - 1-3/0 1-20/0 DN Traevon Kenion 4-49/1 - - - 1-11/0 - 2-20/1 1-18/0 -	Zaquandre White	19-202/3	4-39/1	-	-	-	-	-	2-17/0	4-16/0	-	3-48/1	3-69/1	3-13/0
Kevin Harris 11-89/0 DNP - 1-8/0 4-13/0 2-49/0 2-12/0 1-9/0 - - - 1-2/0 DNP Xavier Legette 7-56/1 - - DNP DNP - - 4-31/1 1-2/0 - 1-3/0 1-20/0 DN Traevon Kenion 4-49/1 - - - - 1-11/0 - 2-20/1 1-18/0 -<	Jalen Brooks	14-181/1	1-18/0	-	3-54/0	4-63/1	3-20/0	3-26/0	DNP	DNP	DNP	DNP	DNP	DNP
Xavier Legette 7-56/1 - DNP DNP - 4-31/1 1-2/0 - 1-3/0 1-20/0 DN Traevon Kenion 4-49/1 - - - 1-11/0 - 2-20/1 1-18/0 -	EJ Jenkins	7-110/1	-	DNP	-	1-13/0	2-28/1	-	1-15/0	1-14/0	-	1-10/0	-	1-30/0
Traevon Kenion 4-49/1 - - - - 1-11/0 - 2-20/1 1-18/0 -	Kevin Harris	11-89/0	DNP	-	1-8/0	4-13/0	2-49/0	2-12/0	1-9/0	-	-	-	-	12/0
Juju McDowell 8-45/0 1-4/0 - - 2-16/0 3-16/0 1-5/0 DNP 1-4/0 -	Xavier Legette	7-56/1	-	-	DNP	DNP	-	-	4-31/1	1-2/0	-	1-3/0	1-20/0	DNP
Payton Mangrum 1-44/1 - - - 1-44/1 - <td>Traevon Kenion</td> <td>4-49/1</td> <td>-</td> <td>-</td> <td>-</td> <td>-</td> <td>-</td> <td>1-11/0</td> <td>-</td> <td>2-20/1</td> <td>1-18/0</td> <td>-</td> <td>-</td> <td>-</td>	Traevon Kenion	4-49/1	-	-	-	-	-	1-11/0	-	2-20/1	1-18/0	-	-	-
MarShawn Lloyd 3-44/0 1-19/0 - - - - - - - 2-25/0 - - - - 2-25/0 - - - 1-12/0 - - 1-5/2 - - 1-5/2 - - 1-5/2 - - 1-5/2 - - 1-5/2 - - 1-5/2 - - 1-5/2 - - 1-5/2 - - 1-5/2 - - 1-5/2 - - 1-5/2 - - 1-5/2 - - 1-5/2 - - 1-5/2 - - 1-5/2 - 1-5/2 - 1-5/2 - 1-5/2 - 1-5/2 - 1-5/2 - 1-5/2 1	Juju McDowell	8-45/0	1-4/0	-	-	2-16/0	3-16/0	1-5/0	DNP	1-4/0	-	-	-	-
Ahmarean Brown 7-43/0 2-15/0 1-6/0 - - 2-5/0 - - 1-12/0 - - 1-5/0 Trey Adkins 2-20/0 1-19/0 DNP - DNP - - 1-1/0 - DNP DNP DNP OrTre Smith 1-15/0 1-15/0 - - - DNP DN	Payton Mangrum	1-44/1	-	-	-	-	-	1-44/1	-	-	-	-	-	-
Trey Adkins 2-20/0 1-19/0 DNP - DNP - - 1-1/0 - DNP DN OrTre Smith 1-15/0 1-15/0 - - - DNP	MarShawn Lloyd	3-44/0	1-19/0	-	-	-	-	-	-	-	-	2-25/0	-	-
OrTre Smith 1-15/0 1-15/0 - - - DNP DNP <th< td=""><td>Ahmarean Brown</td><td>7-43/0</td><td>2-15/0</td><td>1-6/0</td><td>-</td><td>-</td><td>2-5/0</td><td>-</td><td>-</td><td>1-12/0</td><td>-</td><td>-</td><td>-</td><td>1-5/0</td></th<>	Ahmarean Brown	7-43/0	2-15/0	1-6/0	-	-	2-5/0	-	-	1-12/0	-	-	-	1-5/0
Rico Powers 2-12/0 DNP	Trey Adkins	2-20/0	1-19/0	DNP	-	DNP	-	-	-	1-1/0	-	DNP	DNP	DNP
	OrTre Smith	1-15/0	1-15/0	-	-	-	-	DNP	DNP	DNP	DNP	DNP	DNP	DNP
Trai Jones 1-3/1 DNP DNP DNP 1-3/1 DN	Rico Powers	2-12/0	DNP	DNP	-	2-12/0	DNP	DNP	DNP	DNP	DNP	DNP	DNP	DNP
	Trai Jones	1-3/1	-	-	DNP	DNP	DNP	-	-	-	-	-	1-3/1	DNP

Game-by-Game Leaders

Opponent	Rushing	Passing	Receiving (No.)	Receiving (Yds.)	Tackles
EIU	Z. White 12-129/1	Noland 13-21-0-121-4	Z. White 4-39/1	Z. White 4-39/1	Smith 4-0-4/Staley 3-1-4
ECU	McDowell 11-71/0	Noland 13-24-1-225-1	Vann 5-127/0; Joyner 5-38/1	Vann 5-127/0	B. Johnson 3-6-9
UGA	Harris 16-31/0	Doty 13-26-1-153-1	Joyner 4-21/0	Vann 3-128/1	Roderick 4-4-8
KENT	Harris 12-38/0	Doty 17-25-0-158-1	Brooks 4-63/1; Harris 4-13/0	Brooks 4-63/1	Foster 4-8-12
TROY	Vann 2-52/0	Doty 20-34-0-255-1	Three with 3	Vann 3-45/0	Foster 11-0-11
TENN	Harris 16-61/2	Doty 19-31-1-167-0	Bell 4-43/0; Joyner 4-4/-0	Mangrum 4-44/1	Foster 11-2-13
VANDY	Z. White 12-65/0	Doty 17-27-2-242-2	Bell 6-136/1	Bell 6-136/1	Pickens 4-3-7
TAMU	Z. White 8-59/0	Jas. Brown 8-14-2-84-1	Z. White 4-16/0	Vann 2-32/0	Foster 2-5-7/Kaba 3-4-7
FLA	Harris 16-128/0	Jas. Brown 14-24-0-175-2	Vann 7-111/1	Vann 7-111/1	Foster 7-1-8
MIZZ	Z. White 10-60/1	Jas. Brown 16-30-1-193-2	Vannn 5-62/1	Vann 5-62/1	Smith 9-1-10
AUB	Z. White 16-99/0	Jas. Brown 10-15-1-157-3	Z. White 3-69/1; Vann 3-37-1	Z. White 3-69/1	Johnson 5-4-9
CLEM	Z. White 7-22/0	Noland 11-22-0-96-0	Vann 4-38/0; Bell 4-24/0	Vann 4-38/0	D. Staley 7-2-9

2021 SOUTH CAROLINA DUKE'S MAYO BOWL GUIDE

2021 SCORING DRIVES

C -		C	1
50	uth	Caro	lina
~ ~		- Cui U	

South	.ar				
Eastern Illinois	Qtr	Plays	Yards	TOP	Result
Muse 4-yard pass from Noland	1	7	27	3:33	TD
Bell 3-yard pass from Noland	1	10	43	5:04	TD
Vann 12-yard pass from Noland	2	7	38	4:00	TD
Z. White 10-yard pass from Noland	2	6	52	0:59	TD
P. White 36-yard field goal	3	14	66	6:12	FG
Z. White 63-yard run	4	4	86	1:51	TD
East Carolina	Qtr	Plays	Yards	TOP	Result
Joyner 13-yard pass from Noland	3	5	69	1:38	TD
P. White 39-yard field goal	4	5	12	1:50	FG
P. White 36-yard field goal	4	10	54	4:54	FG
Georgia	Qtr	Plays	Yards	TOP	Result
P. White 37-yard field goal	1	7	56	3:30	FG
P. White 27-yard field goal	1	4	3	1:39	FG
Vann 36-yard pass from Doty	4	5	46	2:01	TD
Kentucky	Qtr	Plays	Yards	ТОР	Result
Brooks 5-yard pass from Doty	3	10	75	4:08	TD
P. White 54-yard field goal	4	5	39	1:55	FG
Troy	Qtr	Plays	Yards	ТОР	Result
P. White 23-yard field goal	1	15	70	6:08	FG
Jenkins 16-yard pass from Doty	2	10	77	4:07	TD
P. White 48-yard field goal	3	4	-7	1:35	FG
P. White 37-yard field goal	4	12	53	5:57	FG
Tennessee	Qtr	Plays	Yards	ТОР	Result
Harris 6-yard run	2	7	75	3:36	TD
Mangrum 44-yard pass from Kroeger	3	7	59	3:18	TD
Harris 1-yard run	4	15	80	7:03	TD
Vanderbilt	Qtr	Plays	Yards	ТОР	Result
Muse 2-yard pass from Doty	1	12	75	5:11	TD
Bell 82-yard pass from Doty	1	2	75	0:56	TD
Legette 9-yard pass from Noland	4	8	75	0:59	TD
Texas A&M	Qtr	Plays	Yards	ТОР	Result
Lloyd 9-yard run	4	7	75	2:47	TD
Kenion 12-yard pass from Jas. Brown	4	9	59	1:45	TD
Florida	Qtr	Plays	Yards	ТОР	Result
P. White 39-yard field goal	1	13	65	7:02	FG
McDowell 2-yard run	1	5	75	2:08	TD
P. White 35-yard field goal	2	8	58	3:15	FG
Vann 24-yard pass from Jas. Brown	2	4	76	2:15	TD
P. White 40-yard field goal	2	8	62	3:47	FG
P. White 39-yard field goal	3	6	49	2:15	FG
Bell 8-yard pass from Jas. Brown	3	6	32	3:08	TD
Missouri	Qtr	Plays	Yards	ТОР	Result
Harris 2-yard run	1	8	45	0:48	TD
Vann 26-yard pass from Jas. Brown	2	1	75	7:50	TD
Z. White 38-yard pass from Jas. Brown	4	9	80	3:44	TD
Z. White 3-yard run	4	3	14	0:44	TD
Auburn	Qtr	Plays	Yards	ТОР	Result
Z. White 28-yard pass from Jas. Brown	2	10	67	5:06	TD
Jones 3-yard pass from Jas. Brown	2	6	35	2:37	TD
Vann 7-yard pass from Jas. Brown	3	6	67	3:37	TD
Clemson None	Qtr	Plays	Yards	тор	Result

Орро	ne	nts			
Eastern Illinois None	Qtr	Plays	Yards	TOP	Result
East Carolina	Qtr	Plays	Yards	ТОР	Result
Hatfield 75-yard pass from Snead	1	1	75	0:11	TD
Ahlers 3-yard rush Daffer 26-yard field goal	2 4	2 14	13 67	0:45 7:00	TD FG
Sana zo yara nela goal	•			1.00	
Georgia Cook 23-yard run	Qtr 1	Plays 6	Yards 75	TOP 2:39	Result TD
Burton 43-yard pass from Daniels	1	6	75	1:51	TD
Mitchell 38-yard pass from Daniels	2	11	90	4:36	TD
Podlesny 36-yard field goal	2	5	39	0:18	FG
White 5-yard run Cook 4-yard pass from Daniels	3 3	2 8	20 53	0:16 3:04	TD TD
Kentucky Smoke 15-yard run	Qtr 1	Plays 12	Yards 75	TOP 6:33	Result TD
Ruffolo 43-yard field goal	2	10	57	4:39	FG
Ruffolo 21-yard field goal	3	13	67	7:09	FG
Ruffolo 27-yard field goal	4	9	51	5:17	FG
Troy	Qtr	Plays	Yards	TOP	Result
Smith 35-yard run Woods 1-yard run	2 3	8 8	67 75	3:36 3:29	TD TD
Tennessee	Qtr	Plays	Yards	тор	Result
Hyatt 3-yard pass from Hooker	1	14	66	4:29	TD
Payton 39-yard pass from Hooker	1	3	57	0:35	TD
Hooker 11-yard run	1	5	80	1:18	TD
Jones Jr. 21-yard pass from Hooker	1 2	3 5	24 76	0:33	TD TD
Evans 45-yard run McGrath 25-yard field goal	2	5 11	70 64	1:43 1:58	FG
Whitehead 2-yard run	4	6	41	3:06	TD
Vanderbilt	Qtr	Plays	Yards	ТОР	Result
Bulovas 42-yard field goal	1	7	51	3:46	FG
Griffin 1-yard run	2 3	3	14 89	1:31	TD
Sheppard 52-yard pass from Wright Bulovas 28-yard field goal	4	8 8	89 38	3:39 3:32	TD FG
Texas A&M	Otr	Plays	Yards	ТОР	Result
Wydermyer 25-yard pass from Calzad	a 1	10	90	4:44	TD
Wydermyer 28-yard pass from Calzad		9	73	4:12	TD
Spiller 1-yard run	2	3	6	0:40	TD
Small 32-yard field goal Small 28-yard field goal	2 3	14 9	79 64	7:05 2:57	FG FG
Achane 35-yard run	3	5	74	2:33	TD
Small 31-yard field goal	4	5	20	1:21	FG
Florida	Qtr	Plays	Yards	ТОР	Result
Henderson 12-yard pass from Jones	1	5	75	1:32	TD
Howard 30-yard field goal Wells 9-yard pass from Jones	2 4	6 8	62 75	2:47 3:39	FG TD
Missouri Parker 2-yard pass from Bazelak	Qtr 2	Plays 12	Yards 79	TOP 5:22	Result TD
Cooper 60-yard pass from Bazelak	2	3	71	1:17	TD
Mevis 19-yard field goal	2	8	70	1:20	FG
Badie 19-yard run	4	10	61	5:00	TD
Auburn	Qtr	Plays	Yards	TOP	Result
Robertson 10-yard pass from Finley Bigsby 7-yard run	1 1	6 7	49 61	2:25 3:18	TD TD
Patton 37-yard field goal	3	9	63	4:17	FG
Clemson	Qtr	Plays	Yards	ТОР	Result
Shipley 29-yard run	1	7	73	3:11	TD
Potter 29-yard field goal	1	4	1	1:22	FG
Pace 34-yard run Potter 47-yard field goal	2 3	7 8	79 34	3:08 4:05	TD FG
Potter 49-yard field goal	4	6	27	4.05 3:41	FG
Mafah 6-yard run	4	6	25	3:13	TD

Running Plays (12+ Yards)

No.	Yds	Rusher	Opponent	Qtr	Play Result	Drive Result
1.	15	Lloyd	E. Illinois	1	First Down	TD
2.	15	Z. White	E. Illinois	2	First Down	TD
3.	15	Lloyd	E. Illinois	3	First Down	FG
4.	63	Z. White	E. Illinois	4	TD	TD
5.	16	McDowell	East Carolina	3	First Down	Punt
6.	15	McDowell	East Carolina	4	First Down	FG
7.	16	McDowell	East Carolina	4	First Down	FG
8.	16	Z. White	Georgia	4	First Down	Downs
9.	34	Vann	Troy	3	First Down	Punt
10.	18	Vann	Troy	4	First Down	Fumble
11.	22	McDowell	Tennessee	1	First Down	INT
12.	13	Harris	Tennessee	2	First Down	Punt
13.	23	Doty	Tennessee	3	First Down	TD
14.	14	Harris	Vanderbilt	2	Third Down	Punt
15.	19	Z. White	Vanderbilt	3	First Down	Fumble
16.	28	Z. White	Vanderbilt	3	First Down	Missed FG
17.	18	Lloyd	Vanderbilt	3	First Down	Missed FG
18.	20	Z. White	Texas A&M	4	First Down	TD
19.	15	Lloyd	Texas A&M	4	Second Down	INT
20.	12	Z. White	Florida	1	First Down	FG
21.	54	Z. White	Florida	1	First Down	TD
22.	39	Harris	Florida	2	First Down	FG
23.	40	Lloyd	Florida	3	First Down	FG
24.	13	Harris	Florida	3	First Down	FG
25.	22	Harris	Florida	4	First Down	Downs
26.	21	Z. White	Missouri	3	Fourth Down	Punt
27.	13	Lloyd	Missouri	3	First Down	Punt
28.	16	Harris	Auburn	1	First Down	INT
29.	16	Z. White	Auburn	2	First Down	TD
30.	33	Z. White	Auburn	4	First Down	Punt
31.	12	Noland	Clemson	4	First Down	Half

Kick Returns (30+ yards)

No.	Yds	Returner	Opponent	Qtr	Drive Result
1.	63	McDowell	East Carolina	4	FG
2.	39	McDowell	Tennessee	4	Downs
3.	36	McDowell	Texas A&M	1	Punt

Punt Returns (20+ yards)

No.	Yds	Returner	Opponent	Qtr	Drive Result
1.	20	Vann	Texas A&M	4	INT
2.	25	Vann	Missouri	2	Punt

Special Teams/Defensive Scores

No.	Yds	Player	Opponent	Qtr	Play
1.	61	Burch	E. Illinois	4	INT Return
2.	63	Staley	East Carolina	2	INT Return
3.	74	Spaulding	Troy	2	INT Return
4.	44	Mangrum	Tennessee	3	Fake Punt
5.	18	Ellis	Florida	2	Fumble Return

EXPLOSIVES/DRIVE SUMMARY

Passing Plays (18+ Yards)

No.	Yds	Connection	Opponent	Qtr	Play Result	Drive Result
1.	19	Noland-Lloyd	E. Illinios	3	First Down	FG
2.	18	Brown-Brooks	E. Illinois	3	First Down	Fumble
3.	19	Gauthier-Adkins	E. Illinois	4	First Down	Half
4.	26	Noland-Vann	East Carolina	1	First Down	Int
5.	48	Noland-Bell	East Carolina	1	First Down	Fumble
6.	26	Noland-Vann	East Carolina	1	Fumble	Fumble
7.	24	Noland-Vann	East Carolina	3	First Down	Punt
8.	45	Noland-Vann	East Carolina	3	First Down	TD
9.	61	Noland-Vann	Georgia	1	First Down	FG
10.	31	Doty-Vann	Georgia	2	First Down	Punt
11.	36	Doty-Vann	Georgia	4	TD	TD
12.	36	Doty-Brooks	Georgia	4	First Down	Downs
13.	19	Doty-Harris	Kentucky	2	First Down	Punt
14.	25	Doty-Muse	Kentucky	3	First Down	TD
15.	30	Doty-Brooks	Kentucky	4	First Down	FG
16.	24	Doty-Joyner	Troy	1	First Down	FG
17.	26	Doty-Bell	Troy	1	First Down	Downs
18.	30	Doty-Harris	Troy	2	First Down	Punt
19.	28	Doty-Vann	Troy	2	First Down	TD
20.	19	Doty-Harris	Troy	4	First Down	Fumble
21.	24	Doty-Joyner	Tennessee	2	First Down	TD
22.	44	Kroeger-Mangrum	Tennessee	3	TD	TD
23.	24	Doty-Bell	Tennessee	4	First Down	Downs
24.	28	Doty-Bell	Vanderbilt	3	Fumble	Fumble
24.	25	Doty-Vann	Vanderbilt	1	First Down	TD
25.	82	Doty-Bell	Vanderbilt	1	TD	TD
26.	29	Noland-Muse	Vanderbilt	4	First Down	TD
27.	21	Noland-Joyner	Vanderbilt	4	First Down	TD
28.	18	Noland-Vann	Texas A&M	1	First Down	Punt
29.	50	Brown-Vann	Florida	2	First Down	TD
30.	24	Brown-Vann	Florida	2	TD	TD
31.	18	Brown-Kenion	Florida	2	First Down	FG
32.	19	Brown-Muse	Florida	2	First Down	FG
33.	25	Brown-Lloyd	Missouri	1	First Down	TD
34.	26	Brown-Vann	Missouri	2	TD	TD
35.	38	Brown-Z. White	Missouri	4	TD	TD
36.	19	Brown-Vann	Auburn	1	First Down	INT
37.	28	Brown-Z. White	Auburn	2	TD	TD
38. 39.	40 20	Brown-Z. White	Auburn Auburn	3 4	First Down First Down	TD Punt
- 59. - 40.	20 30	Brown-Legette Brown-Jenkins	Clemson	4 2	First Down	Punt
40.	50 18	Brown-Bell	Clemson	2	First Down	Half
42.	22	Noland-Muse	Clemson	4	First Down	Half
				•		

INT/Fumble Returns (20+ yards)

No.	Yds	Returner	Returner Opponent		Play	Drive Result
1.	61	Burch	E. Illinois	4	INT	TD
2.	63	Staley	East Carolina	2	INT	TD
3.	35	Foster	Georgia	2	INT	FG
4.	74	Spaulding	Troy	2	INT	TD
5.	56	Brown	Troy	4	Fumble	Fumble
6.	44	Strachan	Vanderbilt	1	INT	Downs

2021 Drive Chart Summary

South	Carolina	ľ										
Opp.	Drives	TD	FG	MissFG	Punt	Downs	Fum	INT	SAF	Half	3-Out	
EIU	10	5	1	0	2	0	1	0	0	1	1	
ECU	15	1	2	0	8	0	2	1	0	1	4	
UGA	12	1	2	0	5	1	1	1	1	0	3	
KENT	10	1	1	0	5	3	0	0	0	0	4	
TROY	8	1	3	0	2	1	1	0	0	0	0	
TENN	12	3	0	0	5	2	1	1	0	0	3	
VANDY	′14	3	0	1	4	1	2	2	0	1	5	
TAMU	13	2	0	0	7	1	1	2	0	0	7	
FLA	11	3	4	0	3	1	0	0	0	0	2	
MIZZ	12	4	0	0	4	1	2	1	0	0	4	
AUB	11	3	0	0	6	0	0	1	0	1	2	
CLEM	13	0	0	0	6	3	0	2	0	2	7	
TOT	141	27	13	1	57	14	11	11	1	6	42	

Oppor	nents										
Орр.	Drives	TD	FG	MissFG	Punt	Downs	Fum	INT	SAF	Half	3-Out
EIU	11	0	0	0	8	0	0	2	0	1	4
ECU	15	2	1	1	9	0	0	2	0	0	6
UGA	13	5	1	0	3	0	1	2	0	1	0
KENT	11	1	3	0	3	0	2	1	0	1	2
TROY	12	2	0	0	5	0	2	2	0	1	2
TENN	13	6	1	0	5	0	0	0	0	1	3
VANDY	′ 14	2	2	0	6	1	1	1	0	1	6
TAMU	12	4	3	1	2	1	0	1	0	0	2
FLA	13	2	1	0	5	1	1	1	0	2	5
MIZZ	12	3	1	0	4	0	1	2	0	1	4
AUB	10	2	1	1	4	1	0	0	0	1	0
CLEM	12	3	3	0	4	1	0	1	0	0	4
TOT	148	32	17	3	58	5	8	15	0	10	38

Carolina Team Game Highs

Rushes	48	vs Eastern Illinois (Sep 04, 2021)
Yards Rushing	284	vs Florida (Nov 06, 2021)
Yards Per Rush	6.8	vs Florida (Nov 06, 2021)
TD Rushes	2	at Tennessee (Oct 09, 2021)
		at Missouri (Nov 13, 2021)
Pass attempts	42	vs Clemson (Nov 27, 2021)
Pass completions	22	vs Vanderbilt (Oct 16, 2021)
Yards Passing	317	vs Vanderbilt (Oct 16, 2021)
Yards Per Pass	10.5	vs Auburn (Nov 20, 2021)
TD Passes	4	vs Eastern Illinois (Sep 04, 2021)
Total Plays	75	vs Eastern Illinois (Sep 04, 2021)
		at Tennessee (Oct 09, 2021)
Total Offense	459	vs Florida (Nov 06, 2021)
Yards Per Play	7.0	vs Florida (Nov 06, 2021)
Points	46	vs Eastern Illinois (Sep 04, 2021)
Sacks By	6	at Tennessee (Oct 09, 2021)
First Downs	23	vs Eastern Illinois (Sep 04, 2021)
Penalties	10	vs Troy (Oct 02, 2021)
		vs Vanderbilt (Oct 16, 2021)
Penalty Yards	93	vs Troy (Oct 02, 2021)
Turnovers	4	vs Vanderbilt (Oct 16, 2021)
Interceptions By	2	vs Eastern III. (Sep 04, 2021)
		at East Carolina (Sep 11, 2021)
		at Georgia (Sep 18, 2021)
		vs Troy (Oct 02, 2021)
		at Missouri (Nov 13, 2021)
Punts	8	at East Carolina (Sep 11, 2021)
Punting Avg	56.8	vs Vanderbilt (Oct 16, 2021)
Long Punt	73	at Texas A&M (Oct 23, 2021)
Punts inside 20	4	vs Kentucky (Sep 25, 2021)
Long Punt Return	25	at Missouri (Nov 13, 2021)

Carolina Individual Game Highs

Rushes	16	Harris,Kevin at Georgia (Sep 18, 2021)
		Harris,Kevin at Tennessee (Oct 09, 2021)
		Harris,Kevin vs Florida (Nov 06, 2021)
		White,Zaquandre vs Auburn (Nov 20, 2021)
Yards Rushing	128	White,Zaquandre vs Eastern III. (Sep 04, 2021)
		Harris,Kevin vs Florida (Nov 06, 2021)
TD Rushes	2	Harris,Kevin at Tennessee (Oct 09, 2021)
Long Rush	63	White,Zaquandre vs Eastern III. (Sep 04, 2021)
Pass attempts	34	Doty,Luke vs Troy (Oct 02, 2021)
Pass completions	20	Doty,Luke vs Troy (Oct 02, 2021)
Yards Passing	255	Doty,Luke vs Troy (Oct 02, 2021)
TD Passes	4	Noland,Zeb vs Eastern III. (Sep 04, 2021)
Long Pass	82	Doty,Luke vs Vanderbilt (Oct 16, 2021)
Receptions	7	Vann,Josh vs Florida (Nov 06, 2021)
Yards Receiving	136	Bell, Jaheim vs Vanderbilt (Oct 16, 2021)
TD Receptions	1	20 with 1
Long Reception	82	Bell, Jaheim vs Vanderbilt (Oct 16, 2021)
Field Goals	4	White,Parker vs Florida (Nov 06, 2021)
Long Field Goal	54	White, Parker vs Kentucky (Sep 25, 2021)
Punts	8	Kroeger,Kai at East Carolina (Sep 11, 2021)
Punting Avg	56.8	Kroeger,Kai vs Vanderbilt (Oct 16, 2021)
Long Punt	73	Kroeger,Kai at Texas A&M (Oct 23, 2021)
Punts inside 20	4	Kroeger,Kai vs Kentucky (Sep 25, 2021)
Long Punt Return	25	Vann, Josh at Missouri (Nov 13, 2021)
Long Kickoff Retur	n 63	McDowell, Juju at East Carolina (Sep 11, 2021)
Tackles	13	Foster, Jaylan at Tennessee (Oct 09, 2021)
Sacks	2.0	Enagbare, Kingsley at East Carolina (Sep 11, 2021)
Tackles For Loss	2.0	Johnson, Brad vs Eastern III. (Sep 04, 2021)
		Enagbare, Kingsley at East Carolina (Sep 11, 2021)
		Foster, Jaylan at Tennessee (Oct 09, 2021)
		Staley,Damani at Missouri (Nov 13, 2021)
Interceptions	2	Foster, Jaylan at Georgia (Sep 18, 2021)
•		

Opponent Team Game Highs

Rushes	53	at Texas A&M (Oct 23, 2021)
Yards Rushing	290	at Texas A&M (Oct 23, 2021)
Yards Per Rush	6.2	vs Clemson (Nov 27, 2021)
TD Rushes	3	at Tennessee (Oct 09, 2021)
		vs Clemson (Nov 27, 2021)
Pass attempts	38	vs Troy (Oct 02, 2021)
Pass completions	24	at Georgia (Sep 18, 2021)
Yards Passing	307	at Georgia (Sep 18, 2021)
Yards Per Pass	9.8	vs Vanderbilt (Oct 16, 2021)
TD Passes	3	at Georgia (Sep 18, 2021)
		at Tennessee (Oct 09, 2021)
Total Plays	79	at Texas A&M (Oct 23, 2021)
Total Offense	491	at Georgia (Sep 18, 2021)
Yards Per Play	7.4	at Georgia (Sep 18, 2021)
Points	45	at Tennessee (Oct 09, 2021)
Sacks By	4	at Tennessee (Oct 09, 2021)
		vs Auburn (Nov 20, 2021)
First Downs	26	at Georgia (Sep 18, 2021)
		at Texas A&M (Oct 23, 2021)
Penalties	8	at Texas A&M (Oct 23, 2021)
		at Missouri (Nov 13, 2021)
Penalty Yards	90	at Texas A&M (Oct 23, 2021)
		at Missouri (Nov 13, 2021)
Turnovers	4	vs Troy (Oct 02, 2021)
Interceptions By	2	vs Vanderbilt (Oct 16, 2021)
		at Texas A&M (Oct 23, 2021)
		vs Clemson (Nov 27, 2021)
Punts	9	at East Carolina (Sep 11, 2021)
Punting Avg	51.7	at Georgia (Sep 18, 2021)
Long Punt	60	at Tennessee (Oct 09, 2021)
Punts inside 20	4	vs Eastern III. (Sep 04, 2021)
Long Punt Return	95	at Texas A&M (Oct 23, 2021)

Opponent Individual Game Highs

Rushes	34	Badie,Tyler, at Missouri (Nov 13, 2021)
Yards Rushing	209	Badie,Tyler, at Missouri (Nov 13, 2021)
TD Rushes	1	17 with 1
Long Rush	45	Evans,Tiyon, at Tennessee (Oct 09, 2021)
Pass attempts	38	Powell,Taylor, vs Troy (Oct 02, 2021)
Pass completions	23	Daniels,JT, at Georgia (Sep 18, 2021)
Yards Passing	303	Daniels,JT, at Georgia (Sep 18, 2021)
TD Passes	3	Daniels, JT, at Georgia (Sep 18, 2021)
		Hooker, Hendon, at Tennessee (Oct 09, 2021)
Long Pass	75	Snead,Tyler, at East Carolina (Sep 11, 2021)
Receptions	7	Robinson, Wan'Da, vs Kentucky (Sep 25, 2021)
		Jackson,Shedric, vs Auburn (Nov 20, 2021)
Yards Receiving	120	Sheppard,Will, vs Vanderbilt (Oct 16, 2021)
TD Receptions	2	Wydermyer, Jalen, at Texas A&M (Oct 23, 2021)
Long Reception	75	Hatfield, Jsi, at East Carolina (Sep 11, 2021)
Field Goals	3	Ruffolo,Matt, vs Kentucky (Sep 25, 2021)
		Small,Seth, at Texas A&M (Oct 23, 2021)
		Potter,B.T., vs Clemson (Nov 27, 2021)
Long Field Goal	49	Potter,B.T., vs Clemson (Nov 27, 2021)
Punts	9	Young,Jonn, at East Carolina (Sep 11, 2021)
Punting Avg	51.7	Camarda,Jake, at Georgia (Sep 18, 2021)
Long Punt	60	Brooks,Paxton, at Tennessee (Oct 09, 2021)
Punts inside 20	4	Neidhardt,Logen, vs Eastern III. (Sep 04, 2021)
Long Punt Return	95	Smith,Ainias, at Texas A&M (Oct 23, 2021)
Long Kickoff Retur	n 32	Abrams-Draine,K, at Missouri (Nov 13, 2021)
Tackles	14	Turnage, Brandon, at Tennessee (Oct 09, 2021)
Sacks	2.0	Johnson,Tyree, at Texas A&M (Oct 23, 2021)
Tackles For Loss	2.0	McDonald, Jayden, vs Troy (Oct 02, 2021)
		Turnage, Brandon, at Tennessee (Oct 09, 2021)
		Johnson,Tyree, at Texas A&M (Oct 23, 2021)
		McGuire, Isaiah, at Missouri (Nov 13, 2021)
Interceptions	2	Booth Jr.,Andre, vs Clemson (Nov 27, 2021)



The Last Time South Carolina...

SHUT OUT AN OPPONENT: 46-0, vs Eastern Illinois (9/4/21)

WAS SHUT OUT: 30-0, vs. Clemson (11/27/21)

SCORED ON A SAFETY: vs UCF (9/26/15)

ALLOWED A SAFETY: at Georgia (9/18/21)

FORCED 4+ TURNOVERS: 4, vs. Troy (10/2/21)

FORCED 5+ TURNOVERS: 5, vs. Michigan (1/1/18)

FORCED 6+ TURNOVERS: 6, vs. Clemson (11/30/13)

RETURNED A KICKOFF FOR A TD: Deebo Samuel, 90 yards at Ole Miss (11/3/18)

ALLOWED KICK RET. FOR A TD: Trey Palmer, 93 yards vs. LSU (10/24/20)

ALLOWED 2 KICK RET. FOR TDs: Darrius Sims at Vanderbilt, 91 and 100 yards (9/20/14)

RETURNED A PUNT FOR A TD: Ace Sanders, 63 yards vs. Michigan (1/1/13)

ALLOWED A PUNT RET. FOR A TD: Ainias Smith, 95 yards at Texas A&M (10/23/21)

RETURNED AN INT FOR A TD: David Spaulding, Troy, 74 yards (10/2/21)

ALLOWED AN INT FOR A TD: Eli Ricks, LSU, 45 yards (10/24/20)

RETURNED A FUMBLE FOR A TD: Jabari Ellis, Florida, 18 yards (11/6/21)

ALLOWED FUMBLE RET. FOR A TD: Trajan Jeffcoat, Missouri, 0 yards (11/13/21)

HAD A DEFENSIVE PLAYER SCORE TWO TOUCHDOWNS IN A GAME: Melvin Ingram at Georgia, 68-yard fake punt & 5-yard fumble recovery (9/10/11)

SCORED THREE DEFENSIVE TOUCHDOWNS IN A GAME: vs. Arkansas (10/7/17)

HAD A PLAYER RUSH, PASS AND RECEIVE A TD IN A GAME: Pharoh Cooper, vs. Tennessee (11/1/14)

HAD A FAKE PUNT FOR A TD: Kai Kroeger to Payton Mangrum, 44 yards, at Tennessee (10/9/21)

HAD A PLAYER PASS FOR 300+ YDS: 325, Ryan Hilinski, vs. Appalachian State (11/9/19)

HAD A PLAYER PASS FOR 350+ YDS: 510, Jake Bentley, at Clemson (11/24/18)

HAD A PLAYER PASS FOR 400+ YDS: 510, Jake Bentley, at Clemson (11/24/18)

HAD A PLAYER PASS FOR 450+ YDS: 510, Jake Bentley, at Clemson (11/24/18)

HAD A PLAYER PASS FOR 500+ YDS: 510, Jake Bentley, at Clemson (11/24/18)

HAD A PLAYER COMP. 30+ PASSES: 32, Ryan Hilinski, vs. Appalachian State (11/9/19)

HAD A PLAYER ATT. 40+ PASSES: 57, Ryan Hilinski, vs. Appalachian State (11/9/19)

HAD A PLAYER ATT. 50+ PASSES: 57, Ryan Hilinski, vs. Appalachian State (11/9/19)

HAD A PLAYER RUSH FOR 150+ YDS: 210, Kevin Harris vs. Kentucky (12/5/20)

HAD A PLAYER RUSH FOR 200+ YDS: 210, Kevin Harris vs. Kentucky (12/5/20)

HAD A PLAYER RUSH FOR 250+ YDS: 278, Brandon Bennett, vs. East Tennessee State (10/5/91)

HAD TWO PLAYERS RUSH FOR 100+ YARDS: Kevin Harris (128) and ZaQuandre White (111) vs. Florida (11/26/21)

HAD A PLAYER WITH 150+ YARDS RECEIVING: 156, Shi Smith, at Tennessee (10/26/19)

HAD A PLAYER WITH 200+ YARDS RECEIVING: 210, Deebo Samuel, at Clemson

(11/24/18)

HAD TWO PLAYERS WITH 100 YARDS RECEIVING: Deebo Samuel (210) and Shi Smith (109) at Clemson (11/24/18)

HAD TWO PLAYERS WITH 10+ RECEPTIONS:

Bruce Ellington (10) and Mike Davis (10), at Missouri (10/26/13)

HAD A PLAYER WITH 500+ YARDS TOTAL OFFENSE: 512, Steve Taneyhill vs. Mississippi State (10/14/95)

HAD A PLAYER RUSH AND PASS FOR 100 YARDS EACH: Lorenzo Nuñez, vs. UCF, 123 rush, 184 pass (09/26/15)

HAD A PLAYER SCORE 4+ TDs: 5, Kevin Harris, at Ole Miss (11/14/20)

HAD A PLAYER PASS FOR 4 TDs: 4, Zeb Noland, vs. E. Illinois (9/4/21)

HAD A PLAYER PASS FOR 5 TDs: 5, Jake Bentley, at Clemson (11/24/18) HAD A PLAYER RUSH FOR 3 TDs: 5, Kevin Harris, at Ole Miss (11/14/20)

HAD A PLAYER CATCH 3+ TDs: 3, Deebo Samuel at Clemson (11/24/18)

HAD A PLAYER CATCH 4+ TDs: 5, Sidney Rice vs. Fla. Atlantic (9/23/06)

HAD A PLAYER CATCH 5+ TDs: 5, Sidney Rice vs. Fla. Atlantic (9/23/06)

HAD A PLAYER ACCOUNT FOR 4+ TDs: 5, 243, Kevin Harris, at Ole Miss (11/14/20)

HAD A PLAYER KICK 4 FGs: 4, Parker White vs. Florida (11/6/21)

HAD A PLAYER KICK 5+ FGs: 5, Spencer Lanning at Georgia (9/12/09)

HAD A PLAYER WITH 2 INTs: 2, Jaylan Foster at Georgia (9/18/21)

HAD A PLAYER WITH 3 INTs: 3, Israel Mukuamu at Georgia (10/12/19)

BLOCKED A FIELD GOAL ATT.: MJ Webb at Texas A&M (10/23/21)

RETURNED A BLOCKED FIELD GOAL ATTEMPT FOR A TD: Captain Munnerlyn at Kentucky, 81 yards, (10/11/08)

BLOCKED A PAT: Kingsley Enagbare vs. Chattanooga (11/17/18)

RETURNED AN EXTRA POINT FOR A DEFENSIVE PAT: Victor Hampton at Florida (10/20/12)

BLOCKED A PUNT: Jahmar Brown vs. Troy (10/2/21)

BLOCKED TWO PUNTS IN A GAME: Debo Williams vs. E. Illinois (9/4/21) RETURNED A BLOCKED PUNT FOR A TD:

Derek Watson vs Florida, 2 yds, (11/11/00)

BLOCKED A PUNT AND FIELD GOAL IN THE SAME GAME: at Florida (11/15/14)

HAD A PUNT BLOCKED: at Tennessee (10/26/19)

HAD A FIELD GOAL BLOCKED: vs. Michigan (1/1/13)

HAD A PAT BLOCKED: vs. Georgia (11/28/20)

ALLOWED PAT TO BE RETURNED FOR 2 POINTS: Denzil Ware, vs. Kentucky (9/12/15)

MISSED A PAT: vs. Kentucky (9/16/17)

FAILED A PAT ATTEMPT: vs. Tennessee (10/14/17)

MADE A 2-PT CONVERSION: Nick Muse rush, vs. E. Illinois (9/4/21)

THE LAST TIME IT HAPPENED

MADE A PAIR OF 2-PT CONVERSIONS: vs. Texas A&M (10/13/18)

ATTEMPTED A 2-PT CONVERSION: at Tennessee (10/9/21)

RECOVERED OWN ONSIDE KICK: at Auburn (10/25/14)

HAD LESS THAN 50 YDS RUSHING: 43, vs. Clemson (11/27/21)

HAD 300+ YARDS RUSHING: 318, at Ole Miss (11/14/20)

HAD 600+ TOTAL NET YARDS: 775, vs Charleston Southern (9/7/19)

HAD A 50+ YARD RUN: 54, ZaQuandre White vs. Florida (11/6/21)

HAD A 50+ YARD RECEPTION: 50, Jason Brown to Josh Vann, vs. Florida (11/6/21)

The Last an Opponent Had...

TEAM... LESS THAN 50 YARDS RUSHING: 31, vs Eastern Illinois (9/4/21) **300+ YARDS RUSHING**: 332, vs. Georgia (11/28/20) LESS THAN 100 YARDS PASSING: 99, vs. Clemson (11/27/21) **400+ YARDS PASSING**: 513, at Ole Miss (11/14/20) LESS THAN 200 TOTAL NET YARDS: 109, vs. Eastern Illinois (9/4/21) **500+ TOTAL NET YARDS**: 708, at Ole Miss (11/14/20) **600+ TOTAL NET YARDS**: 708, at Ole Miss (11/14/20)

INDIVIDUAL... 350+ YARDS PASSING: 513, Matt Corral, Ole Miss (11/14/20) 400+ YARDS PASSING: 513, Matt Corral, Ole Miss (11/14/20) 150+ YARDS RUSHING: 164, Tank Bigsby, Auburn (11/20/21) 200+ YARDS RUSHING: 209, Tyler Badie, at Missouri (11/13/21) 250+ YARDS RUSHING: 321, Darren McFadden, Ark. (11/3/07) 300+ YARDS RUSHING: 321, Darren McFadden, Ark. (11/3/07) 200+ YARDS RECEIVING: 225, Elijah Moore, Ole Miss (11/14/20) 50+ YARD RUN: 79, Chris Rodriguez, Kentucky (12/5/20) 50+ YARD RECEPTION: 60, Connor Bazelak to Mookie Cooper, Missouri (11/13/21) MADE 4+ FIELD GOALS: 4, Seth Small, Texas A&M (11/16/19) **RUSHED FOR 4+ TOUCHDOWNS:** 4, Chad Jasmin, Clemson (11/21/03) PASSED FOR 4+ TOUCHDOWNS: 4, Matt Corral, Ole Miss (11/14/20)

TWO PLAYERS WITH... 100+ YARDS RUSHING: at Texas A&M, Devon Achane (154) and Isaiah Spiller (102), (10/23/21) 100+ YARDS RECEIVING: Ole Miss, Elijah Moore (225) & Braylon Sanders (141), (11/14/20)

2021 SOUTH CAROLINA DUKE'S MAYO BOWL GUIDE



South Carolina 46 Eastern Illinois 0



September 4, 2021 Williams-Brice Stadium Columbia, S.C. 64,868

COLUMBIA, S.C. (AP) — South Carolina coach turned quarterback Zeb Noland threw for four touchdowns on 13 completions as the Gamecocks beat Eastern Illinois 46-0 on Saturday night.

It was the debut for South Carolina coach Shane Beamer. He promised "Beamer Ball" just like his dad Frank Beamer played at Virginia Tech and his team delivered, holding the Panthers (0-2) to 109 yards and getting its first shutout in 13 years,

The Gamecocks version of Beamer Ball blocked two punts, picked off two passes with one going back for a 61-yard touchdown, ran a successful two-point trick play with the kicking team on the field after their first touchdown, converted all three fourth downs it tried including a fourthand-goal from the 3, had two sacks and hit hard.

"People talk about Beamer Ball — that's what it was. You have the ability to score on offense, defense or special teams no matter who is on the field. We want to have that mentality," Shane Beamer said.

Beamer, 44, brought joy and enthusiasm to a team that had lost six in a row and 11 of its past 14 games — at least for a night and against a Football Championship Subdivision opponent.

Beamer won his opener with an unusual quarterback. Noland came to Columbia this spring to be a graduate assistant after playing seven games for North Dakota State in a season delayed to spring 2021 because of COVID-19.

Chris Katrenick was 13-for-22 for 78 yards and Tyler Hamilton caught five passes for 32 yards for Eastern Illinois.

GAME CHANGER

Jaheim Bell caught a 3-yard pass from Zeb Noland with 5:04 left in the first, giving Carolina a 15-0 lead on its way to the shutout of the Panthers. It was Bell's first career touchdown.

KEY STAT

129 – ZaQuandre White led the Gamecocks with 129 yards rushing and a touchdown, including a 63-yard touchdown run with 10:24 left in the game. White also had 39 yards receiving, leading the Gamecocks in that category as well.

Eastern Illinois 0 0 0 0 0 South Carolina 15 14 3 14 46

SCORING SUMMARY

1st 3:25 SC Bell 3-yard pass from Noland (P. White kick) (10-43-5:04) 1 2nd 11:49 SC Vann 12-yard pass from Noland (P. White kick) (7-38-4:00) 2 2nd 0:34 SC Z. White 10-yard pass from Noland (P. White kick) (6-52-0:59) 2 3rd 3:10 SC P. White 36-yard field goal (14-66-6:12) 3 4th 10:24 SC Z. White 63-yard run (Jeter kick) (4-86-1:51) 3	8-0 15-0 22-0 29-0 32-0 39-0 46-0
--	---

TEAM STATISTICS

	EIU	SC
First Downs	9	22
Rushing	3	13
Passing	5	8
Penalty	1	1
Net Yards Rushing	31	254
Rushing Attempts	22	47
Net Yards Passing	78	185
CmpAttInt.	13-22-2	18-27-0
Total Offense Yards	109	439
Total Offense Plays	44	74
Fumbles: NoLost	0-0	1-1
Penalties: NoYards	5-45	8-61
Punts-Yards	8-261	2-84
Avg. Yards Per Punt	32.6	42.0
Punt Returns: NoYards	0-0	2-9
Kickoff Returns: NoYards	1-21	1-3
Interceptions: NoYards	0-0	2-66
Possession Time	25:20	34:40
Third Down Conversions	0-9	7-14
Fourth Down Conversions	1-1	3-3
Red Zone Scores-Chances	0-0	5-5
Sacks By: NoYards	1-11	2-14
PAT Kicks	0-0	5-5
Field Goals	0-0	1-1

INDIVIDUAL STATISTICS

RUSHING: EIU: Bey-Buie 5-12; Pierre 6-11; Young 4-4; Katrenick 6-3; Cooks Jr. 1-1. **SC**: Z. White 12-128; Lloyd 14-55; McDowell 12-42; Bell 2-16; Noland 1-10; Joyner 3-9; Dunn 2-4; Jas. Brown 1-(-10).

PASSING: EIU: Kaatrenick 13-22-2-78. **SC**: Noland 13-21-0-121; Jas. Brown 4-5-0-45; Gauthier 1-1-0-19.

RECEIVING: EIU: Hamilton 5-32; Manaves 2-21; Richards 2-12; Pierre 2-6; Cooks Jr. 1-9; Lofton 1-(-2). **SC**: Z. White 4-39; Vann 2-27; Muse 2-15; A. Brown 2-15; Bell 2-11; Lloyd 1-19; Adkins 1-19; Brooks 1-18; O. Smith 1-15; McDowell 1-4; Joyner 1-3.

PUNT RETURNS: EIU: None. SC: Vann 1-6, Williams 1-3.

KICKOFF RETURNS: EIU: Manaves 1-21. SC: Vann 1-3.

INTERCEPTION RETURNS: EIU: None. SC: Foster 1-5; Burch 1-61.



South Carolina 20 East Carolina 17



GREENVILLE, N.C. (AP) — Parker White kicked a 36-yard field goal as time expired as South Carolina rallied from 14 down to beat East Carolina 20-17 on Saturday, earning its first road win under first-year coach Shane Beamer.

Damani Staley had a 63-yard interception return for a touchdown just before halftime to give the Gamecocks a needed spark after trailing 14-0 in a mistake-filled opening half. Former graduate assistant Zeb Noland also had a game-tying touchdown pass to Dakereon Joyner in the back of the end zone late in the third quarter.

In the end, the Gamecocks (2-0) did enough to give themselves a shot, then rode the legs of Juju McDowell - who gained 45 yards on six carries on South Carolina's final 10-play drive - to set up White's winner that had the Gamecocks spilling onto the field from the sideline to celebrate.

South Carolina won despite committing three turnovers in its first five drives, including a goal-line fumble that went through the end zone for a turnover in the first half.

Tyler Snead hit on a 75-yard trick-play touchdown pass to Jsi Hatfield on the game's first offensive snap for the Pirates (0-2), while Holton Ahlers also ran for a short touchdown for the 14-0 lead. But East Carolina struggled to generate consistent offense, with Ahlers completing 11 of 24 passes for just 77 yards and two interceptions.

The Pirates were hosting a Southeastern Conference team for the first time since South Carolina's last visit here in 1997.

GAME CHANGER

The Gamecock defense stopped East Carolina on a 3rd-and-5 to force a punt, giving the Gamecocks the ball for its game-winning drive. Jaylan Foster and David Spaulding made the tackle to hold ECU's Tyler Sneed to just a one-yard gain.

KEY STAT

54 – The Gamecocks ended the game on a 10-play, 54-yard drive that ended with Parker White's sixth career game-winning field goal. JuJu Mc-Dowell had 45 yards rushing on that final drive.

South Carolina			0	7		6	20
East Carolina			7	7	0	3	17
SCORING SUMMARY							
1st	14:43 E	ECU Hatfield 7	Hatfield 75-vard pass from Snead (Daffer kick) (1-75-0:17) 0-7				
2nd	11:53 E	ECU Ahlers 3-ya	Ahlers 3-yard run (Daffer kick) (2-13-0:45) 0-14				
2nd	1:00 9	SC Staley 63-	Staley 63-yard interception return (P. White kick) 7-1				
3rd	0:46 \$	SC Joyner 13-	Joyner 13-yard pass from Noland (P. White kick) (5-72-1:38) 14-1				
4th	8:46 E	CU Duffer 26-	Duffer 26-yard field goal (14-67-7:00)				
4th	6:46 \$	SC P. White 39	P. White 39-vard field goal (5-12-1:50)				17-17
4th	0:00 \$	SC P. White 30	5-yard field	l goal (10-54	1-4:54)		20-17

TEAM STATISTICS

	SC	ECU
First Downs	15	12
Rushing	10	6
Passing	4	5
Penalty	1	1
Net Yards Rushing	99	116
Rushing Attempts	39	38
Net Yards Passing	225	152
CmpAttInt.	13-24-1	12-25-2
Total Offense Yards	324	268
Total Offense Plays	63	63
Fumbles: NoLost	3-2	1-0
Penalties: NoYards	7-55	3-20
Punts-Yards	8-326	9-420
Avg. Yards Per Punt	40.8	46.7
Punt Returns: NoYards	0-0	2-6
Kickoff Returns: NoYards	3-111	1-21
Interceptions: NoYards	2-64	1-0
Possession Time	31:01	28:59
Third Down Conversions	2-12	2-16
Fourth Down Conversions	0-0	1-1
Red Zone Scores-Chances	2-2	2-2
Sacks By: NoYards	5-41	3-23
PAT Kicks	2-2	2-2
Field Goals	2-2	1-2

INDIVIDUAL STATISTICS

RUSHING: SC: McDowell 11-71; Harris 7-23; Lloyd 7-21; Vann 1-10; Z. White 5-8; Joyner 2-2; A. Brown 1-0; Team 1-(-2); Noland 4-(-34). **ECU**: Harris 14-70; Mitchell 14-42; Ahlers 10-4.

PASSING: SC: Noland 13-24-1-225. **ECU**: Ahlers 11-24-2-77; Snead 1-1-0-75.

RECEIVING: SC: Vann 5-127; Joyner 5-38; Bell 1-48; A. Brown 1-6; Muse 1-6. **ECU**: Snead 5-35; Hatfield 2-90; Johnson 2-15; Mitchell 2-7; Harris 1-5.

PUNT RETURNS: SC: None. ECU: Snead 2-6.

KICKOFF RETURNS: SC: Joyner 2-48; McDowell 1-63. ECU: Snead 1-21.

INTERCEPTION RETURNS: SC: Staley 1-63; Rush 1-0. ECU: Saba 1-0.



#2/2 Georgia 40 South Carolina 13



September 18, 2021 Sanford Stadium Athens, Ga. 92,746



ATHENS, GA. (AP) — JT Daniels returned to the lineup with three touchdown passes, Georgia's fearsome defense nearly made it three-straight games without allowing a TD and the No. 2 Bulldogs romped to a 40-13 victory over South Carolina on Saturday night.

Daniels completed 23-of-31 for 303 yards, including scoring throws of 43 yards to Jermaine Burton, 38 yards to freshman Adonai Mitchell and 4 yards to James Cook.

Georgia (3-0, 1-0 Southeastern Conference) finally gave up a touchdown while on defense when Luke Doty, getting the ball on the Bulldogs' side of the field after a fumble, connected with Josh Vann on a 36-yard touchdown pass with 10:55 remaining.

To that point, the only touchdown against Georgia this season had come on an interception return.

With Doty playing for the first time this season, South Carolina (2-1, 0-1) gave up three sacks and a safety, along with two turnovers that led to Georgia touchdowns.

Daniels sat out a 56-7 victory over UAB with an oblique injury, watching as backup Stetson Bennett tied a school record with five touchdown passes.

Daniels wasted no time re-establishing his hold on the No. 1 spot, completing a 21-yard pass to Brock Bowers on his very first snap and guiding the Bulldogs to the end zone on their first two possessions.

Bennett got a shot the third time the Bulldogs had the ball. He promptly threw an interception that was returned to the Georgia 12, setting up a field goal.

Daniels returned to the game and didn't leave until early in the fourth quarter with the outcome no longer in doubt.

After punting the ball away in the closing seconds of the first half and content to settle for a 21-6 lead, Georgia wound up scoring five more points.

Backed up on their own 1, the Gamecocks explicably attempted to throw out of the end zone. Doty was sacked by Jordan Davis and Nolan Smith for a safety.

Then, after receiving the free kick, Daniels completed three passes for 39 yards to set up Jack Podlesny's 36-yard field goal as time expired, sending Georgia to the locker room up 26-6.

Georgia put it away in opening minute of the second half, again sparked by a huge defensive play.

Doty's pass was picked off by Derion Kendrick, who returned it to the South Carolina 20. Zamir White ripped off a 15-yard run, then took it in from the 5 to pad the lead to 33-6.

Cook had two touchdowns, also scoring on a 23-yard run.

GAME CHANGER

Jaylan Foster picked off a JT Daniels pass at the Georgia 47 and returned it 35 yards to the Bulldog 12. Carolina was not able to punch it in the end zone, as Parker White's 27-yard field goal made it 14-6 Georgia with 1:34 left in the first quarter. The Bulldogs responded with a second quarter touchdown drive, a safety and a field goal as the Gamecocks did not get any closer in their first loss of 2021.

KEY STAT

128 – Josh Vann went over 100 yards receiving for the second straight game, hauling in three passes which included a 36-yard touchdown reception in the fourth quarter. Vann had 127 receiving yards last week vs. East Carolina.

South Carolina	6	0	0	7	13
Georgia	14	12	14	0	40

SCORING SUMMARY

1st	12:21	UGA	Cook 23-yard run (Podlesny kick) (6-75-2:39)	0-7
1st	8:51	SC	P. White 37-yard field goal (7-56-3:30)	3-7
1st	7:00	UGA	Burton 43-yard pass from Daniels (Podlesny kick) (6-75-1:51)	3-14
1st	1:34	SC	P. White 27-yard field goal (4-3-1:39)	6-14
2nd	6:06	UGA	Mitchell 38-yard pass from Daniels (Podlesny kick) (11-90-4:36)) 6-21
2nd	0:24	UGA	Team 1-yard Safety (Doty tackled in end zone)	6-23
2nd	0:01	UGA	Podlesny 36-yard field goal (5-39-0:18)	6-26
3rd	13:57	UGA	White 5-yard run (Podlesny kick) (2-20-0:16)	6-33
3rd	7:37	UGA	Cook 4-yard pass from Daniels (Podlesny kick) (8-53-3:04)	6-40
4th	10:55	SC	Vann 36-yard pass from Doty (P. White kick) (5-46-2:01)	13-40

TEAM STATISTICS

	SC	UGA	
<u>First Downs</u>	13	26	
Rushing	5	8	
Passing	7	16	
Penalty	1	2	
Net Yards Rushing	96	184	
Rushing Attempts	34	31	
Net Yards Passing	214	307	
CmpAttInt.	14-29-1	24-35-2	
Total Offense Yards	310	491	
Total Offense Plays	63	66	
Fumbles: NoLost	1-1	1-1	
Penalties: NoYards	9-70	7-52	
Punts-Yards	5-209	3-155	
Avg. Yards Per Punt	41.8	51.7	
Punt Returns: NoYards	0-0	1-0	
Kickoff Returns: NoYards	1-12	2-44	
Interceptions: NoYards	2-35	1-9	
Possession Time	31:57	28:03	
Third Down Conversions	8-17	9-12	
Fourth Down Conversions	0-1	0-0	
Red Zone Scores-Chances	2-3	3-3	
Sacks By: NoYards	1-7	3-9	
PAT Kicks	1-1	5-5	
Field Goals	2-2	1-1	
	AL STATISTICS		

INDIVIDUAL STATISTICS

RUSHING: SC: Harris 16-31; Z. White 5-31; Lloyd 5-19; Doty 6-15; Noland 2-0. **UGA**: Milton 10-66; White 8-51; Cook 4-51; Bennett 1-12; McIntosh 4-9; Edwards 1-4; Team 2-(-2); Daniels 1-(-7).

PASSING: SC: Doty 13-26-1-153; Noland 1-2-0-61; Jas. Brown 0-1-0-0. **UGA**: Daniels 23-31-1-303; Bennett 1-3-1-4; Team 0-1-0-0.

RECEIVING: SC: Joyner 4-17; Vann 3-128; Brooks 3-54; Muse 2-5; Harris1-8; Bell 1-2. **UGA**: Bowers 5-53; Mitchell 4-77; Cook 4-20; Burton 3-70; McIntosh 3-35; Jackson 2-17; Rosemy-Jacksaint 1-19; McConkey 1-12; Milton 1-4.

PUNT RETURNS: SC: None. UGA: Jackson 1-0.

KICKOFF RETURNS: SC: Brooks 1-12. UGA: McIntosh 2-44.

INTERCEPTION RETURNS: SC: Foster 2-35. UGA: Kendrick 1-9.

GM

Kentucky 16KentuckySouth Carolina 10South Carolina



COLUMBIA, S.C. (AP) — Matt Ruffolo made three field goals to help Kentucky beat South Carolina 16-10 on Saturday night.

Despite its three turnovers, Kentucky (4-0, 2-0 Southeastern Conference) beat South Carolina (2-2, 1-1) for the seventh time in eight years, and set up a collision course toward next week's matchup at home against No. 11 Florida.

"We just have to worry about ourselves. We got to prove to each other and the team that we can go out there and compete with anybody who steps on the field," said Kentucky linebacker DeAndre Square, who led the Wildcats with eight tackles. "It's not about anybody else, it's about us."

Chris Rodriguez Jr. ran for 144 yards on 26 carries for the Wildcats. Will Levis was 15-of-22 passing for 102 yards and threw an interception.

Kavosiey Smoke scored on 15-yard touchdown run on the first series of the game, capping a 12-play, 75-yard drive for Kentucky. Ruffolo's 41-yard field goal to end the second quarter gave the Wildcats a 10-0 lead.

Luke Doty threw a threw a 5-yard touchdown pass to Jalen Brooks early in the third quarter for South Carolina. Ruffalo made field goals from 21 and 27 yards before Parker White's 54-yard field goal capped the scoring with 2:31 remaining.

Doty was 17-of-25 passing for 158 yards. Kevin Harris was held to just 38 yards rushing on 12 carries.

South Carolina recovered fumbles on back-to-back Kentucky possessions but couldn't get any points despite going for it twice on fourth down. Each time, a dropped pass ended the drive.

"If you just look at some things, our turning the ball over, there's no excuse for it. The ball bouncing to the other team sometimes, there's no controlling that," Kentucky coach Bob Stoops said. "When I first got here, we couldn't play a lick of defense, but we led the country in fumbles. With some of those fumbles (this year), we just can't do it."

The Gamecocks' defense has recovered multiple takeaways in every game but the offense hasn't been able to take advantage. After scoring 46 points over hapless Eastern Illinois in its opener, South Carolina has a mere 43 points since.

"I don't know. There's a lot. We ran the ball 26 times for 58 yards. Not good enough," South Carolina coach Shane Beamer said. "Each week's different, and right now, it ain't good enough."

GAME CHANGER

Kentucky had three field goals on the night, the final one with 4:26 left in the game that gave the Wildcats a 16-7 lead. Carolina answered with a field goal of its own, a career-high 54-yard field goal from Parker White, but the Wildcats were able to salt the clock and earn the six-point win.

KEY STAT

144 – Kentucky's Chris Rodriguez had 26 carries for 144 yards on the night as the Wildcat offense accounted for 230 rushing yards in the win. Rodriguez averaged 5.5 yards per carry.

			-				
South Carolina		0	0	7	3	10	
	SCORING SUMMARY						
1st	1st 8:27 UK Smoke 15-yard run (Ruffolo kick) (12-75-6:33)						0-7
2nd	0:00 UK Ruffolo 43-yard field goal (10-57-4:39)					0-10	
3rd 10:52 SC Brooks 5-yard pass from Doty (P. White kick) (10-75-4:08)					7-10		
3rd	3:43 UK	Ruffolo 21-yard field goal (13-67-7:09)				7-13	
4th	4:26 UK	Ruffolo 27	-yard field	goal (9-51-5	5:17)		7-16

3

4th 2:31 SC P. White 54-yard field goal (5-39-1:55) 10-16

TEAM STATISTICS

· 	UK	SC
First Downs	22	12
Rushing	13	2
Passing	7	9
Penalty	2	1
Net Yards Rushing	230	58
Rushing Attempts	44	26
Net Yards Passing	102	158
CmpAttInt.	15-22-1	17-25-0
Total Offense Yards	332	216
Total Offense Plays	66	51
Fumbles: NoLost	4-2	0-0
Penalties: NoYards	4-29	5-45
Punts-Yards	3-122	5-214
<u>Avg. Yards Per Punt</u>	40.7	42.8
Punt Returns: NoYards	0-0	1-7
Kickoff Returns: NoYards	0-0	1-19
Interceptions: NoYards	0-0	1-(-1)
Possession Time	35:36	24:24
Third Down Conversions	6-12	3-12
Fourth Down Conversions	0-0	0-3
Red Zone Scores-Chances	3-3	1-1
Sacks By: NoYards	2-12	0-0
PAT Kicks	1-1	1-1
Field Goals	3-3	1-1

INDIVIDUAL STATISTICS

RUSHING: UK: Rodriguez Jr. 26-144; Smoke 9-50; Levis 5-30; Robinson 1-5; Ali 2-2; Team 1-(-1). **SC**: Harris 12-38; McDowell 5-13; Doty 8-4; Lloyd 1-3.

PASSING: UK: Levis 15-22-1-102. SC: Doty 17-25-0-158.

RECEIVING: UK: Robinson 7-65; Ali 4-14; Rodriguez Jr. 2-5; Bates 1-15; Smoke 1-3. **SC**: Brooks 4-63; Harris 4-13; Vann 3-16; McDowell 2-16; Powers 2-12; Muse 1-25; Jenkins 1-13.

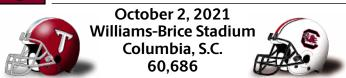
PUNT RETURNS: UK: None. SC: Vann 1-7.

KICKOFF RETURNS: UK: None. SC: McDowell 1-19.

INTERCEPTION RETURNS: UK: None. SC: Foster 1-(-1).



South Carolina 23 Troy 14 Sout



COLUMBIA, S.C. (AP) — South Carolina's offensive consternation still isn't cured. The Gamecocks have scored one rushing touchdown in five games.

But as long as the Gamecocks' defense can pick up the slack, as they did with their third touchdown of the year against Troy, they can continue to work on it without feeling too bad.

David Spaulding returned an interception 74 yards for a touchdown, Parker White kicked three field goals and South Carolina overcame several mistakes in the second half to hold off the Trojans 23-14 on Saturday.

White booted a 37-yard field goal in the fourth quarter with just over two minutes left to make it a two-possession lead and Damani Staley intercepted Taylor Powell with less than 30 seconds to play.

"I don't know about you guys, I feel like I aged about 40 years during that game," said South Carolina coach Shane Beamer, who saw his Gamecocks score one defensive TD and should have scored another. "We talk about playing smart football. We didn't do a great job of that today."

The Gamecocks (3-2) led 17-7 at halftime after Spaulding's return. Yet the Trojans (2-3) wouldn't go away and South Carolina's inability to take advantage of its numerous chances to score helped Troy stay in it.

"The key to the game, obviously, the turnovers. Seemed to be the difference," Troy coach Chip Lindsey said. "We matched their intensity, we matched their physicality, I thought. At the end of the day, we can't put the ball on the ground."

The Gamecocks still haven't found a solution for their sputtering running game, but quarterback Luke Doty completed 20 of 34 passes for 255 yards and a touchdown with no interceptions and one fumble.

The Gamecocks blocked a Troy punt in the third quarter but only got a field goal out of a possession starting at the Trojans' 23-yard line. Then after an interception by South Carolina's Jahmar Brown was wiped by a booth review, the nuttiness began.

The Gamecocks forced a punt but Ahmarean Brown muffed the catch. Troy set up for a third-and-9 on the next possession. The Gamecocks' Jaylan Foster sacked Powell on a safety blitz and the ball squirted loose. Staley retrieved it and tried to run, but was tripped.

The ball again tumbled to the turf and Brown picked it up and began running. He easily out-paced the rest of the field for a touchdown, except Brown flipped the ball to the referee a split-second before he crossed the goal line and it rolled out of bounds.

Touchback. Not touchdown.

South Carolina held again, forced a punt, and again tried to drive for the game-clinching score. Doty had the ball knocked out of his hand and the Trojans recovered.

The Gamecocks got it right back after Foster forced a fumble and Zacch Pickens recovered.

South Carolina managed to hold onto the ball and drove 53 yards in 12 plays for White's last field goal. The sixth-year "super senior" hasn't missed a kick all year and mentioned Samson in the post-game as he showed up with a bushy beard. He has vowed not to shave or cut his hair until he misses one.

GAME CHANGER

David Spaulding returned an interception 74 yards for a touchdown to give the Gamecocks a 17-7 lead heading into halftime. It is the third interception return for a touchdown by rthe Gamecocks this season.

KEY STAT

255 – Luke Doty set a career high with 255 passing yards and completed passes to nine different receivers. Doty was 20-for-34 with a touchdown in the win over the Trojans.

поу			/	V		
South Car	olina 3	14	3	3	23	
SCORING SUMMARY						
1st 8:52 SC P. White 23-yard field goal (15-70-6:08)					3-0	
2nd 14:30 TROY Smith 35-yard run (Buce kick) (8-67-3:36)				3-7		
2nd 4:12 SC Jenkinns 16-yard pass from Doty (P. White kick) (10-77-4:07)				:07) 10-7		
2nd 0:28 SC Spaulding 74-yard interception return (P. White kick)				17-7		
3rd 11:25 TROY	d 11:25 TROY Woods 1-yard run (Buce kick) (8-75-3:29)				17-14	
3rd 4:43 SC	P. White 48-yard fie	ld goal (4-(-7)	-1:35)		20-14	

 3rd
 4:43
 SC
 P. White 48-yard field goal (4-(-7)-1:35)

 4th
 2:20
 SC
 P. White 37-yard field goal (12-53-5:57)

TEAM STATISTICS

23-14

	TROY	SC
<u>First Downs</u>	21	19
Rushing	8	5
Passing	10	14
Penalty	3	0
Net Yards Rushing	145	101
Rushing Attempts	31	28
Net Yards Passing	163	255
CmpAttInt.	22-38-2	20-34-0
Total Offense Yards	308	356
Total Offense Plays	69	62
Fumbles: NoLost	2-2	5-3
Penalties: NoYards	2-16	10-93
Punts-Yards	5-169	2-77
Avg. Yards Per Punt	33.8	38.5
Punt Returns: NoYards	0-0	4-20
Kickoff Returns: NoYards	3-62	1-28
Interceptions: NoYards	0-0	2-73
Possession Time	29:32	30:28
Third Down Conversions	8-15	4-13
Fourth Down Conversions	0-0	2-3
Red Zone Scores-Chances	1-2	3-3
Sacks By: NoYards	3-22	2-13
PAT Kicks	2-2	2-2
Field Goals	0-0	3-3

INDIVIDUAL STATISTICS

RUSHING: TROY: Smith 19-102; Woods 9-49; Todd 1-11; Powell 2-(-17). **SC**: Vann 2-52; Harris 11-49; McDowell 5-20; Lloyd 3-3; Team 1-(-1); Doty 6-(-22).

PASSING: TROY: Powell 22-38-2-163. SC: Doty 20-34-0-255.

RECEIVING: TROY: Johnson 6-49; Todd 4-33; Barber 3-36; Smith 3-14; Lewis 2-26; Whittemore 1-4; Stoudemire 1-4; Lewis 1-2; Billingsley 1-(-5). **SC**: Vann 3-45; Brooks 3-20; McDowell 3-16; Harris 2-49; Bell 2-41; Jenkins 2-28; Muse 2-27; A. Brown 2-5; Joyner 1-24.

PUNT RETURNS: TROY: None. **SC**: A. Brown 2-4; J. Brown 1-15; Vann 1-1.

KICKOFF RETURNS: TROY: Colvin 2-48; Woods 1-14. SC: McDowell 1-28.

INTERCEPTION RETURNS: TROY: None. **SC**: Spaulding 1-74; Staley 1-(-1).



Tennessee 45South Carolina0South Carolina 20Tennessee28



October 9, 2021 Neyland Stadium Knoxville, Tenn. 89,437



KNOXVILLE, TENN. (AP) — Hendon Hooker threw for 225 yards and three touchdowns to lead Tennessee to a 45-20 Southeastern Conference victory over South Carolina Saturday.

The Volunteers (4-2, 2-1) led 35-0 in the second quarter before the Gamecocks (3-3, 0-3) staged a recovery

Vols' running back Tiyon Evans rushed for 119 yards and a touchdown before leaving midway through the third quarter with an injury.

South Carolina's Kevin Harris scored from a yard out to start the fourth quarter. A missed two-point conversion made the score 38-20. Tennessee's offense generated just 25 offensive yards in the third quarter. Len'Neth Whitehead, replacing the injured Evans at running back, scored Tennessee's last TD from two yards.

Trailing by 31 midway through the third quarter, South Carolina had fourth-and-9 on the Tennessee 44. Punter Kai Kroeger hit wide-open Payton Mangrum with what turned out to be a scoring pass and a 38-14 difference.

A 28-0 first-quarter lead blossomed to 38-7 by halftime. Hooker completed 15 of 20 passes for 217 yards and three scores in the first 30 minutes.

As the Vols were leading 28-0 with just under six minutes left in the first half, Evans found a seam up the middle and won the race to the end zone for a 45-yard TD and 35-0 Tennessee lead. With just over 2 minutes left in the half, South Carolina finally got on the board. Luke Doty's 24-yard pass to Dakereon Joyner was the key play in a 75-yard drive that was culminated by a 6-yard run by Harris.

Tennessee's Jalin Hyatt scored the game's first touchdown when he caught a slant from Hooker from three yards to cap a 66-yard drive. Less than three minutes later, Hooker connected with JaVonta Payton from 39 yards for a 14-0 advantage.

Before the first quarter ran out, Tennessee upped the score to 21-0. South Carolina had the ball inside the Vols' 5-yard line when receiver Jalen Brooks threw a pass that was intercepted in the end zone by Jaylen McCollough. Five plays later Hooker scored on an 11-yard run. With 12 seconds left in the first quarter, the Vols made it 28-0. Four plays after a Gamecocks fumble, Hooker hit Velus Jones for a 21-yard score.

GAME CHANGER

With Tennessee leading 14-0, Carolina drove down to the Volunteer one-yard line but a halfback pass from Jordan Burch was intercepted by Jaylen McCollough in the end zone. Tennessee then went 80 yards in five plays to go up 21-0.

KEY STAT

28 – The Volunteers scored 28 points in the first quarter with 227 yards of total offense in the first 15 minutes. Hendon Hooker was 10-for-13 for 164 yards and three touchdown passes while also recording a rushing touchdown.

.	50	uun	Carv	Jiiia	U		-	U	20
	Tennessee		28	10	0	7	45		
	SCORING SUMMARY								
	1st	9:18	UT	Hyatt 3-ya	rd pass fro	m Hooker (I	McGrath kick	<) (14-66-4:2	29) 0-7
	1st	6:46	UT	Payton 39	-yard pass	from Hooke	er (McGrath I	kick) (3-57-0):35) 0-14
	1st	0:58	UT	Hooker 11	-yard run	(McGrath kic	:k) (5-80-1:18	8)	0-22
	1st	0:12	UT	Jones Jr. 2	1-yard pas	s from Hook	ker (McGrath	kick) (3-24-	-0:33) 0-28
	2nd	5:40	UT	Evans 45-	/ard run (N	(Arath kick)	(5-76-1:43)		0-3
	2nd	2:04	SC	Harris 6-ya	ard run (P. V	White kick) (7-75-3:36)		7-3
	2nd	0:00	UT	McGrath 2	5-yard fiel	d goal (11-6	4-1:58)		7-38
-	3rd	7:15	SC	Mangrum	44-yard pa	ass from Kro	eger (P. Whit	te kick) (7-5	9-3:18)14-3
	4th	12:19	SC	Harris 1-ya	ard run (pa	ss failed) (15	5-80-7:03)		20-38
2	4th	4:45	UT	Whitehea	d 2-yard ru	n (McGrath	kick) (6-41-3	:06)	20-4

7

TEAM STATISTICS

I EAIVI S	TATISTICS	
	SC	UT
<u>First Downs</u>	22	24
Rushing	10	15
Passing	10	8
Penalty	2	1
Net Yards Rushing	153	247
Rushing Attempts	41	49
Net Yards Passing	217	225
CmpAttInt.	21-34-1	17-23-0
Total Offense Yards	370	472
Total Offense Plays	75	72
Fumbles: NoLost	2-1	0-0
Penalties: NoYards	5-35	2-30
Punts-Yards	5-228	5-220
Avg. Yards Per Punt	45.6	44.0
Punt Returns: NoYards	0-0	2-33
Kickoff Returns: NoYards	3-81	1-18
Interceptions: NoYards	0-0	1-0
Possession Time	33:55	26:05
Third Down Conversions	7-16	12-17
Fourth Down Conversions	2-4	0-0
Red Zone Scores-Chances	2-4	4-4
Sacks By: NoYards	6-25	4-23
PAT Kicks	2-2	6-6
Field Goals	0-0	1-1

INDIVIDUAL STATISTICS

RUSHING: SC: Harris 16-61; McDowell 8-41; Doty 9-29; Lloyd 6-24; Joyner 1-(-1); Team 1-(-1). **UT**: Evans 16-119; Hooker 20-66; White-head 10-41; Jones Jr. 1-15; Pierce 2-6.

PASSING: SC: Doty 19-31-0-167; Burch 0-1-1-0; Kroeger 1-1-0-44; Vannn 1-1-0-6. **UT**: Hooker 17-23-0-225.

RECEIVING: SC: Bell 4-43; Joyner 4-40; Brooks 3-26; Vann 3-12; Muse 2-24; Harris 2-12; Mangrum 1-44; Kenion 1-11; McDowell 1-5. **UT**: Jones Jr. 6-103; Tillman 6-59; Hyatt 3-21; Payton 1-39; Fant 1-3.

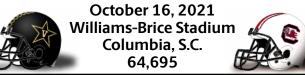
PUNT RETURNS: SC: None. UT: Jones 2-33.

KICKOFF RETURNS: SC: McDowell 3-81. UT: Campbell 1-18.

INTERCEPTION RETURNS: SC: None. UT: McCollough 1-0.



South Carolina 21 Vanderbilt 20



COLUMBIA, S.C. (AP) — Zeb Noland's played more than enough football to be ready when called on and cherish the moments of success. The former graduate assistant did both to rally South Carolina to its first Southeastern Conference win in more than year.

Noland entered on the Gamecocks' final drive and led a 75-yard touchdown drive, connecting with Xavier Legette on a 9-yard scoring pass with 37 seconds left for a 21-20 win over Vanderbilt on Saturday night.

But there was Noland, calm and confident, leading South Carolina (4-3, 1-3 SEC) to snap its nine-game losing streak against conference opponents.

Gamecocks coach Shane Beamer said Noland came in when Luke Doty was feeling some soreness in a foot injury he sustained this summer at practice. Noland started the first three games before Doty took over in the middle of a 40-13 loss to Georgia last month. Noland hadn't played since then.

Noland's message in the huddle was simple: "Keep me clean. I got you. That's what I said, and let's roll."

Noland got the Gamecocks rolling with a 29-yard pass to tight end Nick Muse to get into Vanderbilt territory.

He had completions of 15 yards to Josh Vann and 21 yards to Dakereon Joyner to the Commodores' 9. On Noland's winning throw, Legette ran to the back of the end zone and got open for the winning score.

Parker White made the extra point to send Vanderbilt, which held a 20-14 lead with less than two minutes left, to its 16th straight loss against SEC opponents.

Noland is not worried about when he'll play again, just about making sure he does what he can to be a good team and prepare Doty or anyone in the quarterback room for the next game.

Noland began his college career at Iowa State, moving on to North Dakota State where he was a teammate of San Francisco 49ers passer Trey Lance before accepting Beamer's offer to join the staff here.

Noland was convinced to put the pads back on when Doty hurt his foot this past August.

It looked like the Commodores would be the ones celebrating after Joseph Bulovas hit a 28-yard field goal with 1:36 to go for a 20-14 lead. Vanderbilt's defense had held South Carolina scoreless for nearly 49 minutes.

But Noland gave South Carolina the winning spark and Beamer his first SEC victory since taking over the program last December.

Vanderbilt quarterback Mike Wright threw for 206 yards including a 52-yard touchdown pass to Will Sheppard for a 17-14 lead in the third quarter that held up until the final seconds.

Vanderbilt broke its season-long scoring drought against the SEC with Bulovas' 42-yard field goal in the opening quarter. The Commodores added their first TD in league play when Rocko Griffin Jr. ran in from a yard out to take advantage of a South Carolina fumble and cut the lead to 14-10.

GAME CHANGER

Carolina's defense forced Vanderbilt into two turnovers and just 312 yards of total offense in the game. The Gamecocks capped off the game with a sack fumble from Kingsley Enagbare and a recovery from Jabari Ellis at the Vanderbilt 4-yard line.

KEY STAT

75 – The Gamecocks went on an eight-play, 75-yard drive to take a 21-20 lead with 37 seconds left in the game. The drive ended with a 9-yard pass from Zeb Noland to Xavier Legette in the back of the end zone. Legette had four catches for 31 yards in the game.
 Vanderbilt
 3
 7
 7
 3
 20

 South Carolina
 14
 0
 0
 7
 21

SCORING SUMMARY

1st 1st	9:49 6:03	VU	Muse 2-yard pass from Doty (P. White kick) (12-75-5:11) Bulovas 42-yard field goal (7-51-3:46)	7-0 7-3
1st	5:07	SC	Bell 82-yard pass from Doty (P. White kick) (2-75-0:56)	14-3
2nd	2:53	VU	Griffin 1-yard run (Bulovas kick) (3-14-1:31)	14-10
3rd	5:17	VU	Sheppard 52-yard pass from Wright (Bulovas kick) (8-89-3:39)	14-17
4th	1:36	VU	Bulovas 28-yard field goal (8-38-3:32)	14-20
4th	0:37	SC	Legette 9-yard pass from Noland (P. White kick) (8-75-0:59)	21-20

TEAM STATISTICS

-	VU	SC	
First Downs	15	17	
Rushing	8	8	
Passing	5	9	
Penalty	2	0	
Net Yards Rushing	106	112	
Rushing Attempts	39	32	
Net Yards Passing	206	317	
CmpAttInt.	11-21-1	22-35-2	
Total Offense Yards	312	429	
Total Offense Plays	60	67	
Fumbles: NoLost	3-1	2-2	
Penalties: NoYards	3-15	10-78	
Punts-Yards	6-289	4-227	
Avg. Yards Per Punt	48.2	56.8	
Punt Returns: NoYards	0-0	1-12	
Kickoff Returns: NoYards	3-35	1-22	
Interceptions: NoYards	2-16	1-44	
Possession Time	31:13	28:47	
Third Down Conversions	5-14	7-13	
Fourth Down Conversions	0-1	0-1	
Red Zone Scores-Chances	2-3	2-5	
Sacks By: NoYards	1-12	2-13	
PAT Kicks	2-2	3-3	
Field Goals	2-2	0-1	

INDIVIDUAL STATISTICS

RUSHING: VU: Griffin 18-57; Wright 15-41; Smith 5-9; Team 1-(-1). **SC**: Z. White 12-65; Harris 6-35; Lloyd 6-21; Bell 1-0; Doty 5-(-1), Team 1-(-1); Vann 1- (-7).

PASSING: VU: Wright 11-21-1-206. **SC**: Doty 17-27-2-242; Noland 5-8-0-75.

RECEIVING: VU: Sheppard 3-120; Johnson 2-46; Pierce 2-23; Smith 3-18; Boddie 2-(-1). **SC**: Bell 6-136; Legette 4-31; Vann 3-44; Joyner 3-34; Muse 2-31; Z. White 2-17; Jenkins 1-15; Harris 1-9.

PUNT RETURNS: VU: None. SC: Vann 1-12.

KICKOFF RETURNS: VU: Griffin 2-20; Ziglor 1-15. SC: Bell 1-22.

INTERCEPTION RETURNS: VU: Barr 1-17; Jenkins 1-(-1). **SC**: Strachan 1-44.

GM 8

#17/17 Texas A&M 44 South Carolina 14

October 23, 2021 Kyle Field College Station, Texas 103,889



BRYAN-COLLEGE STATION, TEXAS (AP) — Ainias Smith had a 95-yard punt return for a touchdown and Jalen Wydermyer added two TD catches as No. 17 Texas A&M built a huge first-half lead and coasted to a 44-14 rout of South Carolina Saturday night.

The star rushing duo of Isaiah Spiller and Devone Achane continued to do damage for the Aggies. They combined for 256 yards and two touch-downs a week after rushing for 292 yards and three touchdowns.

Texas A&M (6-2, 3-2 SEC) raced to a 31-0 lead by halftime, and Achane's 35-yard touchdown run made it 41-0 late in the third. It was the third straight victory for Texas A&M, which knocked off top-ranked Alabama two weeks ago before beating Missouri last week.

Zach Calzada had 187 yards passing with two touchdowns for the Aggies.

South Carolina graduate assistant-turned-quarterback Zeb Noland had a tough night before he was benched for Jason Brown early in the fourth quarter. Noland managed just 30 yards passing and had a snap fly over his head that the Aggies recovered and turned into a touchdown in the second quarter.

Noland started the first three games but was hurt Sept. 18 against Georgia and didn't play again until leading a game-winning drive in the last minute against Vanderbilt last Saturday. Luke Doty was injured against the Commodores and is out for the season after having foot surgery this week.

Brown led the Gamecocks (4-4, 1-4) on two touchdown drives after replacing Noland, but also threw an interception in the end zone.

Smith gave A&M an early lead with his punt return TD in the first quarter. It was the longest punt return for a touchdown in the FBS this season and the longest for the Aggies since Dustin Harris had a 96-yard return for a TD in 2012 against South Carolina State.

Jaylan Foster grabbed his NCAA-leading fifth interception later in the first, but the Gamecocks couldn't move the ball after the turnover and had to punt.

The Aggies extended the lead to 14-0 when Wydermyer grabbed a 25yard touchdown reception on their next possession.

Wydermyer made it 21-0 when he grabbed a short pass and barreled through several defenders for a 28-yard score with about 10 1/2 minutes left in the first half.

He had 75 yards receiving to give him 1,306 in his career, passing Martellus Bennett (1,246) for most by a tight end in school history.

It looked like Noland had his coaching hat back on three plays after Wydermyer's second TD when he was so preoccupied yelling and gesturing at his teammates to get set that he didn't realize the ball had been snapped and it sailed over his head.

The ball rolled all the way to the South Carolina 6 - a loss of 19 yards - before Aaron Hansford pounced on it to give A&M the ball. The Aggies cashed in on the mistake three plays later on a 1-yard TD run by Spiller that made it 28-0.

GAME CHANGER

Carolina fumbled on a bad snap to Texas A&M's six-yard line, where the Aggies recovered. Isaiah Spiller scored on a one-yard rushing touchdown as the Aggies took a 28-0 lead.

KEY STAT

268 – The Aggies outgained the Gamecocks 268-11 in the first half, scoring four touchdowns and a field goal to take a 31-0 halftime lead. Ainias Smith had a 95-yard punt return for a touchdown and Jalen Wy-dermyer caught touchdown passes of 25 and 28 yards.

South Carolina	0	0	0	14	14
Texas A&M	14	17	10	3	44

SCORING SUMMARY

1st 12:30 TAMU	Smith 95-yard punt return (Small kick)	0-7
1st 0:57 TAMU	Wydermyer 25-yard pass from Calzada (Small kick) (10-90-4:44) 0-14
2nd 10:36 TAMU	Wydermyer 28-yard pass from Calzada (Small kick) (9-73-4:12)	0-21
2nd 8:36 TAMU	Spiller 1-yard run (Small kick) (3-6-0:40)	0-28
2nd 0:00 TAMU	Small 32-yard field goal (14-79-7:05)	0-31
3rd 12:03 TAMU	Small 28-yard field goal (9-64-2:57)	0-34
3rd 3:01 TAMU	Achane 35-yard run (Small kick (5-74-2:33)	0-41
4th 14:54 TAMU	Small 31-yard field goal (5-20-1:21)	0-44
4th 12:07 SC	Lloyd 9-yard run (P. White kick) (7-75-2:47)	7-44
4th 0:12 SC	Kenion 12-yard pass from Jas. Brown (P. White kick) (9-59-1:45)	14-44

TEAM STATISTICS					
·	SC	TAMU			
First Downs	13	26			
Rushing	3	13			
Passing	7	11			
Penalty	3	2			
Net Yards Rushing	71	290			
Rushing Attempts	31	53			
Net Yards Passing	114	187			
CmpAttInt.	15-26-2	12-26-1			
Total Offense Yards	185	477			
Total Offense Plays	57	79			
Fumbles: NoLost	5-1	0-0			
Penalties: NoYards	6-57	8-90			
Punts-Yards	7-328	2-102			
Avg. Yards Per Punt	46.9	51.0			
Punt Returns: NoYards	1-20	2-95			
Kickoff Returns: NoYards	1-36	0-0			
Interceptions: NoYards	1-0	2-0			
Possession Time	24:30	35:28			
Third Down Conversions	3-13	6-14			
Fourth Down Conversions	0-1	0-1			
Red Zone Scores-Chances	2-2	5-5			
Sacks By: NoYards	0-0	3-18			
PAT Kicks	2-2	5-5			
Field Goals	0-0	3-4			

INDIVIDUAL STATISTICS

RUSHING: SC: Z. White 8-59; Lloyd 7-25; Jas. Brown 1-9; McDowell 2-4; Noland 8-3; Harris 2-0, Team 3-(-29). **TAMU**: Achane 20-154; Spiller 18-102; Daniels 7-23; Brown 1-7; Johnson 6-6; Team 1-(-2).

PASSING: SC: Jas. Brown 8-14-2-84; Noland 7-12-0-30. **TAMU**: Calzada 12-24-1-187; Bost 0-2-0-0.

RECEIVING: SC: Z. White 4-16; Vann 2-32; Kenion 2-20; Joyner 1-16; Jenkins 1-14; A. Brown 1-12; McDowell 1-4; Legette 1-2; Adkins 1-1; Bell 1-(-3). **TAMU**: Wydermyer 4-75; Spiller 3-20; Smith 2-28; Preston 1-33; Demas 1-27; Chapman 1-4.

PUNT RETURNS: SC: Vann 1-20. TAMU: Smith 2-95.

KICKOFF RETURNS: SC: McDowell 1-36. TAMU: None.

INTERCEPTION RETURNS: SC: Foster 1-0. **TAMU**: Chappell 1-0; Harmon 1-0.



South Carolina 40 Florida 17



COLUMBIA, S.C. (AP) — When Shane Beamer accepted the South Carolina job last December, he recalled his days as Steve Spurrier's assistant and the big wins and raucous atmosphere when the Gamecocks were rolling.

The first-year coach got his first true taste of that with Spurrier in the building as the Gamecocks routed Florida 40-17 on Saturday night.

First-time starter Jason Brown threw for two touchdowns, Kevin Harris and ZaQuandre White each rushed for over 100 yards and South Carolina's defense held the potent Gators' attack to just 82 yards rushing.

"I remember days and nights like this," when he was here from 2007-2010 as the Gamecocks won their only SEC Eastern Division in that final season, Beamer said.

"We're not there yet," Beamer cautioned. "We're still a work in progress, but we took a big step tonight."

A step that few expected out of South Carolina (5-4, 2-4 Southeastern Conference). The Gamecocks were routed at Texas A&M 44-14 two weeks ago and saw its starting quarterback Zeb Noland undergo knee surgery.

The Gators (4-5, 2-5) entered averaging 242 yards a game on the ground and 483 yards of total offense, third best in the SEC. But South Carolina became the first team this season to outgain them, 459-340.

Parker White had a career-best four field goals and defensive tackle Jabari Ellis had an 18-yard fumble recovery touchdown to put South Carolina up 30-10 at halftime.

"The fair just left town and I still feel like I'm on a rollercoaster," Ellis said of following the A&M loss with the biggest win of the season.

Brown became the Gamecocks' third starting passer this season and the FCS transfer made his first Southeastern Conference start an eyeopening one.

"He's always prepared himself for the moment," Gamecocks' receiver Josh Vann said.

Brown, who last played at St. Francis, steadily led South Carolina on five first-half scoring drives for a 30-10 lead at the break.

Brown looked like an SEC veteran as he filled in after grad-assistant coach turned quarterback Noland continued his recovery from knee surgery last week. It's probably not Brown's last start at South Carolina after what he showed in this one.

"Just like that, I was the next guy up," Brown said. "At this level, there's no excuses, you've got to be ready to play."

Emory Jones completed 17 of 30 passes for 258 yards and two touchdowns. He also threw an interception and the fumble that went for a score.

Harris, a 1,000-yard rusher last season, finished with 128 yards while White had 111.

Florida coach Dan Mullen said his team has struggled, losing four of the past five and three straight for the first time since 2017.

"You go look throughout the season, there's a lot of little things that have gone wrong," Mullen said. "We're not doing things that you play winning football at."

GAME CHANGER

Aaron Sterling forced a fumble at the Florida 20 and Jabari Ellis returned it 18 yards for a touchdown to give Carolina a 30-10 lead on Florida with 1:13 left in the first half. The Gamecocks scored 30 in the first half, the most in a half since the second half of the Vanderbilt game in 2020.

KEY STAT

459 – The Gamecocks had a season high 459 yards in the game. The Gamecocks rushed for 284 yards on 42 attempts while Jason Brown completed 14 passes for 175 yards and a pair of TDs in the win.

Florida	7	3	0	7	17
South Carolina	10	20	10	0	40

			SCORING SUMMARY	
1st	6:19	SC	P. White 39-yard field goal (13-65-7:02)	3-0
1st	4:47	UF	Henderson 12-yard pass from Jones (Howard kick) (5-75-1:32)) 3-7
1st	2:39	SC	McDowell 2-yard run (P. White kick) (5-75-2:08)	10-7
2nd	14:53	UF	Howard 30-yard field goal (6-62-2:47)	10-10
2nd	11:31	SC	P. White 35-yard field goal (8-58-3:15)	13-10
2nd	8:02	SC	Vann 24-yard pass from Jas. Brown (P. White kick) (4-76-2:15)	20-10
2nd	1:13	SC	P. White 40-yard field goal (8-62-3:47)	23-10
2nd	0:46	SC	Ellis 18-yard fumble return (P. White kick)	30-10
3rd	8:04	SC	P. White 39-yard field goal (6-49-2:15)	33-10
3rd	2:53	SC	Bell 8-yard pass from Jas. Brown (P. White kick) (6-32-3:08)	40-10
4th	14:14	UF	Wells 9-yard pass from Jones (Howard kick) (8-75-3:39)	40-17

TEAM STATISTICS

	UF	SC
First Downs	13	21
Rushing	4	13
Passing	9	6
Penalty	0	2
Net Yards Rushing	82	284
Rushing Attempts	26	42
Net Yards Passing	258	175
CmpAttInt.	17-30-1	14-24-0
Total Offense Yards	340	459
Total Offense Plays	56	66
Fumbles: NoLost	1-1	1-0
Penalties: NoYards	6-64	1-5
Punts-Yards	5-219	3-107
Avg. Yards Per Punt	43.8	35.7
Punt Returns: NoYards	1-(-4)	0-0
Kickoff Returns: NoYards	4-78	2-45
Interceptions: NoYards	0-0	1-0
Possession Time	23:42	36:18
Third Down Conversions	3-10	2-12
Fourth Down Conversions	0-1	2-3
Red Zone Scores-Chances	3-3	4-5
Sacks By: NoYards	1-2	2-13
PAT Kicks	2-2	4-4
Field Goals	1-1	4-4

INDIVIDUAL STATISTICS

RUSHING: UF: Pierce 6-39; Jones 11-26; Davis 6-17; Copeland 1-2; Wright 2-(-2). **SC**: Harris 16-128; Z. White 13-111; Lloyd 7-46; McDowell 3-6; Jas. Brown 3-(-7).

PASSING: UF: Jones 17-30-1-258. SC: Jas. Brown 14-24-0-175.

RECEIVING: UF: Shorter 5-92; Burke 2-73; Zipperer2-30; Wells 2-18; Copeland 2-9; Fraziars 1-16; Henderson 1-12; Pierce 1-5; Davis 1-3. **SC**: Vann 7-111; Muse 4-38; Bell 2-8; Kenion 1-18.

PUNT RETURNS: UF: Henderson 1-(-4). SC: None.

KICKOFF RETURNS: UF: Davis 3-64; Henderson 1-14. SC: McDowell 2-45.

INTERCEPTION RETURNS: UF: None. SC: Smith 1-0.



Missouri 31 South Carolina 28

November 13, 2021 Memorial Stadium Columbia, Mo. 44,092



COLUMBIA, MO. (AP) — Tyler Badie rushed 34 times for 209 yards and a touchdown and Missouri held off South Carolina's fourth-quarter charge to defeat the Gamecocks 31-28 on Saturday.

The Tigers (5-5, 2-4 Southeastern Conference) built a 17-point lead when Badie scored on a 19-yard run with 12:31 left in the game. That's when the opportunistic Gamecocks (5-5, 2-5 SEC) made things interesting by converting two Missouri turnovers into touchdowns and slicing the deficit to three points with 4:32 left. But they never saw the ball again, thanks to Badie, who rushed for 63 yards on the final drive.

The game turned late in the third quarter when blitzing safety Martez Manuel jarred the ball from South Carolina quarterback Jason Brown and defensive end Trajan Jeffcoat recovered in the end zone to give the Tigers a 10-point lead. Missouri's Connor Bazelak completed 15 of 23 passes for 180 yards and two touchdowns. Mookie Cooper had three catches for 72 yards and a touchdown.

Brown, who was making his second start of the year, completed 16 of 30 passes for 193 yards, with two touchdowns and two interceptions. Josh Vann had five catches for 62 yards and a touchdown. But the Gamecocks rushed for just 57 yards against a defense that entered the game allowing 270 yards per game on the ground.

GAME CHANGER

Missouri recovered a fumble in the end zone with 4:28 left in the third quarter as Trajan Jeffcoat picked up the Jason Brown fumble to give Missouri a 24-14 lead. Carolina scored 14 straight points in the fourth quarter to cut the lead to three, but Missouri ran out the clock on its last drive to pick up the win.

KEY STAT

209 – Tyler Badie recorded 209 yards rushing for Missouri in the Tigers' win over Carolina on 34 carries. It's the first 200-yard rusher against Carolina's defense since Mark Ingram of Alabama had 246 yards on Oct. 17, 2009.

South Car	7 7	7	0	14	28	
Missouri	0	17	7	7	31	
SCORING SUMMARY						
1st 10:22 SC	Harris 2-ya	rd run (P. V	/hite kick) (8	-45-0:48)		7-0
2nd 14:26 MU	Parker 2-ya	rd pass fro	m Bazelak (I	Mevis kick) (12-79-5:22)	7-7
2nd 12:09 MU	Cooper 60-	yard pass	from Bazelal	k (Mevis kick) (3-71-1:17	[,]) 7-14
2nd 4:19 SC	Vann 26-ya	rd pass fro	m Jas. Brow	n (P. White k	ick) (13-75-	7:50) 14-14
2nd 0.00 MIZ	Mevis 19-v	ard field or	nal (8-70-1·2	0)		14-17

2nd	12:09 MU	Cooper 60-yard pass from Bazelak (Mevis kick) (3-71-1:17)	7-14
2nd	4:19 SC	Vann 26-yard pass from Jas. Brown (P. White kick) (13-75-7:50)	14-14
2nd	0:00 MIZ	Mevis 19-yard field goal (8-70-1:20)	14-17
3rd	4:28 MIZ	Jeffcoat fumble recovery in end zone (Mevis kick)	14-24
4th	12:31 MIZ	Badie 19-yard run (Mevis kick) (10-61-5:00)	14-31
4th	6:56 SC	Z. White 38-yard pass from Jas. Brown (P. White kick) (9-80-3:44)	21-31
4th	4:32 SC	Z. White 3-yard run (P. White kick) (3-14-0:44)	28-31

TEAM STATISTICS

	SC	MU	
<u>First Downs</u>	20	20	
Rushing	7	14	
Passing	7	6	
Penalty	6	0	
Net Yards Rushing	57	258	
Rushing Attempts	35	46	
Net Yards Passing	193	180	
CmpAttInt.	16-30-1	15-23-2	
Total Offense Yards	250	438	
Total Offense Plays	65	69	
Fumbles: NoLost	2-2	1-1	
Penalties: NoYards	5-35	8-90	
Punts-Yards	4-142	4-153	
Avg. Yards Per Punt	35.5	38.2	
Punt Returns: NoYards	1-25	0-0	
Kickoff Returns: NoYards	0-0	5-70	
Interceptions: NoYards	2-16	1-0	
Possession Time	26:08	33:52	
Third Down Conversions	6-13	7-14	
Fourth Down Conversions	2-3	0-0	
Red Zone Scores-Chances	2-3	3-4	
Sacks By: NoYards	1-8	3-48	
PAT Kicks	4-4	4-4	
Field Goals	0-0	1-1	

INDIVIDUAL STATISTICS

RUSHING: SC: Z. White 10-60; Harris 14-36; Lloyd 6-8; Bell 1-3; Jas. Brown 4-(-50). **MU**: Badie 34-209; Cox 3-16; Lovett 1-15; Wilson 2-10; Chism 1-10; Cook 2-5; Cooper 1-2; Team 1-(-1); Bazelak 1-(-8).

PASSING: SC: Jas. Brown 16-30-1-193. MU: Bazelak 15-23-2-180.

RECEIVING: SC: Vann 5-62; Z. White 3-48; Bell 2-28; Lloyd 2-25; Jenkins 1-10; Joyner 1-9; Muse 1-8; Legette 1-3. **MU**: Badie 5-22; Cooper 3-72; Parker 2-19; Dove 2-16; Smith 1-47; Chism 1-4; Hea 1-0.

PUNT RETURNS: SC: Vann 1-25. MU: None.

KICKOFF RETURNS: SC: None. MU: Abrams-Draine 3-70; Carlies 1-0; Chism 1-0.

INTERCEPTION RETURNS: SC: Smith 1-10; Johnson 1-6. **MU**: Abrams-Draine 1-0.



South Carolina 21 Auburn 17

1 2

2



COLUMBIA, S.C. (AP) — It's not his ultimate goal at South Carolina, but first-year coach Shane Beamer couldn't hold back the tears after his Gamecocks became bowl eligible with a 21-17 win over Auburn on Saturday night.

Beamer said at practice this week, he got sad watching the first team he's even been in charge of, afraid they might lose their last two and have just a week-and-a-half left together.

"Thank God that's not the case," Beamer said getting emotional again in his postgame news conference. "I'm so happy."

The Gamecocks (6-5, 3-5 Southeastern Conference) fought back in this one. For the second week in a row, Auburn (6-5, 3-4) dominated early and jumped out to a big lead - this time 14-0 - but saw it evaporate as their defense suddenly lost its edge.

"We've got to show up in games and play four quarters," said Auburn coach Bryan Harsin, whose team blew a 28-3 lead to Mississippi State last week.

ZaQuandre White, who finished the game with 99 yards running had just three yards on the ground when Auburn led by 14

But the Gamecocks scored touchdowns on their next two drives with White running for 37 yards and popping uncovered out of the backfield for a 28-yard TD on a 4th-and-3 that turned the momentum of the game around.

It was nothing fancy, Beamer said.

"We talked about this being big boy SEC football," Beamer said. "We literally lined up in the second half and ran the same two plays over and over and over and over again.

Auburn appeared to have one last chance, but a review of several minutes determined a South Carolina punt barley brushed Jaylon Simpson's leg with 2:11 to go and the Gamecocks ran the clock out

Auburn lost its third game in a row even though Tank Bigsby ran for a season best 164 yards on 22 carries. LSU transfer T.J. Finley made his first start for his new team, going 17-for-32 passing for 188 yards after Bo Nix was lost for the season with a broken ankle.

South Carolina made a bowl last season with a 2-8 record, but it was canceled because of COVID-19.

"This is just the start," Beamer said. "Our goal isn't to just win six games and go to a bowl."

GAME CHANGER

Auburn led 14-7 in the second quarter and had fourth and 1 at its 35yard line. The Tigers went for it and failed on the fourth down and the Gamecocks responded with a six-play, 35-yard touchdown drive that ended with a 1-yard pass from Jason Brown to Trai Jones.

KEY STAT

99 — Zaquandre White led the Gamecocks' rushing attack with 99 yards on 16 carries and added three catches for 69 yards and a touchdown. Carolina had 149 net rushing yards as Kevin Harris added 63 yards in the win, clinching bowl eligibility for Carolina.

Auburn	14	0	3	0	17
South Carolina	0	14	7	0	21

SCORING SUMMARY

lst	8:45	AU	Robertson 10-yard pass from Finley (Patton kick) (6-49-2:25)	0-7
lst	2:37	AU	Bigsby 7-yard run (Patton kick) (7-61-3:18)	0-14
2nd	6:15	SC	Z. White 28-yard pass from Jas. Brown (P. White kick) (10-67-5:06) 7-14
2nd	0:24	SC	Jones 3-yard pass from Jas. Brown (P. White kick) (6-35-2:37)	14-14
ßrd	8:40	AU	Patton 37-yard field goal (9-63-4:17)	14-17

3rd 4:57 SC Vann 7-yard pass from Jas. Brown (P. White kick) (6-67-3:37)

TEAM STATISTICS

21-17

	AU	SC
<u>First Downs</u>	22	15
Rushing	13	7
Passing	8	7
Penalty	1	1
Net Yards Rushing	191	149
Rushing Attempts	33	41
Net Yards Passing	188	157
CmpAttInt.	17-32-0	10-15-1
Total Offense Yards	379	306
Total Offense Plays	65	56
Fumbles: NoLost	2-1	0-0
Penalties: NoYards	3-25	3-25
Punts-Yards	4-157	6-260
Avg. Yards Per Punt	39.2	43.3
Punt Returns: NoYards	2-0	0-0
Kickoff Returns: NoYards	3-65	3-60
Interceptions: NoYards	1-38	0-0
Possession Time	29:25	30:35
Third Down Conversions	6-14	1-9
Fourth Down Conversions	1-2	1-1
Red Zone Scores-Chances	3-4	2-3
Sacks By: NoYards	4-16	1-8
PAT Kicks	2-2	3-3
Field Goals	1-2	0-0

INDIVIDUAL STATISTICS

RUSHING: AU: Bigsby 22-164; Hunter 4-18; Finley 6-7; Robertson 1-2. **SC**: Z. White 16-99; Harris 13-63; Vann 1-8; Joyner 2-3; McDowell 1-(-1); Team 3-(-10); Jas. Brown 5-(-13).

PASSING: AU: Finley 17-32-1-188. SC: Jas. Brown 10-15-1-157.

RECEIVING: AU: Jackson 7-111; J. Johnson 3-27; Robertson 3-18; Bigsby 1-24; Shivers 1-10; Hunter 1-1; M. Johnson Jr. 1-(-3). **SC**: Z. White 3-69; Vann 3-37; Legette 1-20; Muse 1-15; Joyner 1-13; Jones 1-3.

PUNT RETURNS: AU: Robertson 1-1; Simpson 1-(-1). SC: None.

KICKOFF RETURNS: AU: Hunter 3-65. SC: McDowell 3-60.

INTERCEPTION RETURNS: AU: Kaufman 1-38. SC: None.

GM 12

Clemson 30 South Carolina 0



COLUMBIA, S.C. (AP) — Will Shipley ran for 128 yards and a touchdown and Clemson's defense smothered South Carolina for its seventhstraight win in the Palmetto State rivalry 30-0 on Saturday night.

The Tigers (9-3; No. 23 CFP) won their fifth straight this season and matched the longest win streak in the series that they set from 1934-40.

Clemson's defense limited South Carolina (6-6) to 206 yards, its second lowest output this season. It was the Tigers' first rivalry shutout since a 45-0 win in 1989 and its first time holding an opponent scoreless since a 49-0 win over The Citadel in 2020.

The Tigers outrushed the Gamecocks 265 to 43. "There's nothing more demoralizing than to have the ball run on you," Clemson offensive coordinator Tony Elliott said.

The lone drama at the end was whether South Carolina could put points on the board. With five seconds left, quarterback Zeb Noland ran 12 yards to the Clemson 3 before getting tackled by Jeremiah Trotter Jr.

Clemson's bench jumped from the sidelines to celebrate the shutout and the landmark win in a game that's the most anticipated sporting event in South Carolina each year.

"I want to apologize to our fans for that performance," first-year South Carolina coach Shane Beamer said after the program was shutout for the first time since a 28-0 loss to Virginia in the Belk Bowl three seasons ago. "It starts with me as head coach."

Shipley went past 100 yards for a second straight game and third time this season, the most by a Tigers freshman since his position coach, C.J. Spiller, had five such games in 2006.

Clemson had seen its chance at a seventh straight appearance in the Atlantic Coast Conference title game end with No. 24 North Carolina State's win over North Carolina on Friday night. The Tigers made sure they wouldn't lose their grip on the state against the Gamecocks.

D.J. Uiagalelei ran for 22 yards on third down to keep the Tigers' first drive going before Shipley broke free for a 29-yard touchdown run.

In the second quarter up 10-0, Clemson again called on its revived rushing attack - the Tigers ran for a season-best 333 yards a week ago in a 48-27 win over No. 21 Wake Forest - to wear down South Carolina.

Kobe Pace shot through the line for a twisting, 34-yard run to the end zone to extend the lead.

Uiagalelei struggled passing against South Carolina's defense as he went 9 of 19 for 99 yards with an interception. It was Uiagalelei's lowest passing output this season.

Clemson's defense, as it had done much of the year, guaranteed the offensive output would hold up.

South Carolina, which had beaten Florida and Auburn earlier this month, managed just 75 yards in the opening half. Quarterback Jason Brown threw for only 53 yards and was intercepted twice, both by cornerback Andrew Booth Jr.

Brown finished 8-of-19 passing for 67 yards and was replaced by Noland, the grad assistant coach turned quarterback, in the fourth quarter.

GAME CHANGER

Kobe Pace gave Clemson a 17-0 lead with 12:10 left in the first half on a 34-yard touchdown run. It was a seven-play, 79-yard drive that lasted 3:08. Pace had 58 of Clemson's 265 rushing yards on the night.

KEY STAT

206 – Clemson's defense held Carolina to 206 total yards, with just 43 yards on the ground, as the Tigers held Carolina off the scoreboard.

Clemson	10	7	3	10	30
South Carolina	0	0	0	0	0

			SCORING SUMMARY	
1st	11:44	CU	Shipley 29-yard run (Potter kick) (7-73-3:11)	0-7
1st	2:40	CU	Potter 29-yard field goal (4-1-1:22)	0-10
2nd	12:10	CU	Pace 34-yard run (Potter kick) (7-79-3:08)	0-17
3rd	9:05	CU	Potter 47-yard field goal (8-34-4:05)	0-20
4th	12:24	CU	Potter 49-yard field goal (6-27-3:41)	0-23
4th	2:30	CU	Mafaah 6-yard runn (Potter kick) (6-25-3:13)	0-30

TEAM STATISTICS

-	CU	SC	
<u>First Downs</u>	17	12	
Rushing	13	4	
Passing	4	7	
Penalty	0	1	
Net Yards Rushing	265	43	
Rushing Attempts	43	20	
Net Yards Passing	99	163	
CmpAttInt.	9-19-1	19-42-2	
Total Offense Yards	364	206	
Total Offense Plays	62	62	
Fumbles: NoLost	0-0	1-0	
Penalties: NoYards	5-45	3-20	
Punts-Yards	4-133	6-240	
Avg. Yards Per Punt	33.2	40.0	
Punt Returns: NoYards	1-(-3)	0-0	
Kickoff Returns: NoYards	1-26	3-62	
Interceptions: NoYards	2-0	1-0	
Possession Time	31:35	28:25	
Third Down Conversions	3-12	4-16	
Fourth Down Conversions	1-2	2-5	
Red Zone Scores-Chances	2-2	0-1	
Sacks By: NoYards	1-7	0-0	
PAT Kicks	3-3	0-0	
Field Goals	3-3	0-0	

INDIVIDUAL STATISTICS

RUSHING: CU: Shipley 19-128; Paace 7-58; Mafah 11-43; Uiagalelei 5-33; Rencher 1-3. **SC**: Z. White 7-22; Harris 8-13; Noland 2-5; Lloyd 2-3; Jas. Brown 1-0.

PASSING: CU: Uiagelelei 9-19-1-99. **SC**: Noland 11-22-0-96; Jas. Brown 8-19-2-67; Z. White 0-1-0-0.

RECEIVING: CU: D. Collins 2-50; B. Collins 2-9; Swinney 2-1; Brown 1-26; Pace 1-11; Ajou 1-2. **SC**: Vann 4-38; Bell 4-24; Joyner 3-27; Z. White 3-13; Muse 2-28; Jenkins 1-30; A. Brown 1-5; Harris 1-(-2).

PUNT RETURNS: CU: Brown 1-(-3). SC: None.

KICKOFF RETURNS: CU: Shipley 1-26. SC: McDowell 3-62.

INTERCEPTION RETURNS: CU: Booth Jr. 2-0. SC: C. Smith 1-0.

