

G A M E C O C K S



SOUTH CAROLINA

VOLLEYBALL





TABLE OF CONTENTS

- ✓ Career Records - All-Time (pg. 3-4)
- ✓ Career Records - Rally-Scoring Era (pg. 5-6)
- ✓ Statistical Milestones (pg. 7-11)
- ✓ Single-Season Records - Sideout-Scoring Era (pg. 12)
- ✓ Single-Season Records - Rally-Scoring (pg. 13-14)
- ✓ Single-Season SEC Records - All Time (pg. 15)
- ✓ Single-Season SEC Records - Sideout Scoring (pg. 16)
- ✓ Single-Season SEC Records - Rally Scoring (pg. 17)
- ✓ Year-by-Year Percentage Leaders (pg. 18)
- ✓ Individual Match Records - All-Time (pgs. 19-21)
- ✓ Individual Match Records - Rally Scoring (pgs. 22-23)
- ✓ Team Match Records - All-Time (pg. 24)
- ✓ Team Match Records - Rally Scoring (pg. 25)
- ✓ Year-By-Year Team Statistics (pg. 26)
- ✓ Team/Individual Notables / "Last Times" (pg. 27)
- ✓ Year-by-Year Stat Leaders (pgs. 28-29)
- ✓ Class Records - All-Time (pg. 30)
- ✓ Class Records - Rally Scoring (pg. 31)
- ✓ Miscellaneous Records (pg. 32)
- ✓ Program Hall of Famers (pg. 33)
- ✓ Major National Awards (pg. 34-35)
- ✓ SEC Yearly Honors (pg. 36)
- ✓ SEC Specialty Awards (pg. 37)
- ✓ Additional Awards/Honors (pgs. 38-39)
- ✓ Year-By-Year Record/Coaching Records (pg. 40)
- ✓ Year-by-Year Conference Standings (pgs. 41-43)
- ✓ Year-by-Year Results (pgs. 44-53)
- ✓ All-Time Series Records (pgs. 54-57)
- ✓ Head-to-Head Records by Conference (pg. 58)
- ✓ Carolina Volleyball Center Information (pg. 59)
- ✓ All Time Numerical Roster (pgs. 60-64)
- ✓ All-Time Letterwinners (pg. 65-66)
- ✓ Year-by-Year Season Statistics (pgs. 67-77)

QUICK FACTS

Location..... Columbia, S.C.
Founded.....1801
Enrollment.....35,468
Colors.....Garnet (PMS 202C) & Black
Nickname..... Gamecocks
Mascot..... Cockey
Affiliation..... NCAA Division I
Conference..... Southeastern (SEC)
President..... Harris Pastides (Interim)
Athletics Director..... Ray Tanner
Senior Associate AD/SWA..... Judy Van Horn

Home Court..... Carolina Volleyball Center
Home Court Capacity.....1600
First Season.....1974
Overall Program Record..... 866-684 (.559)
First SEC Season.....1991
Overall Conference Record..... 229-310 (.425)
First Season In Carolina VB Center.....1996
Record in Carolina VB Center..... 231-126 (.647)
NCAA Tournament Appearances.....10
 '84, '95, '97, '98, '00, '01, '02, '18, '19, '21



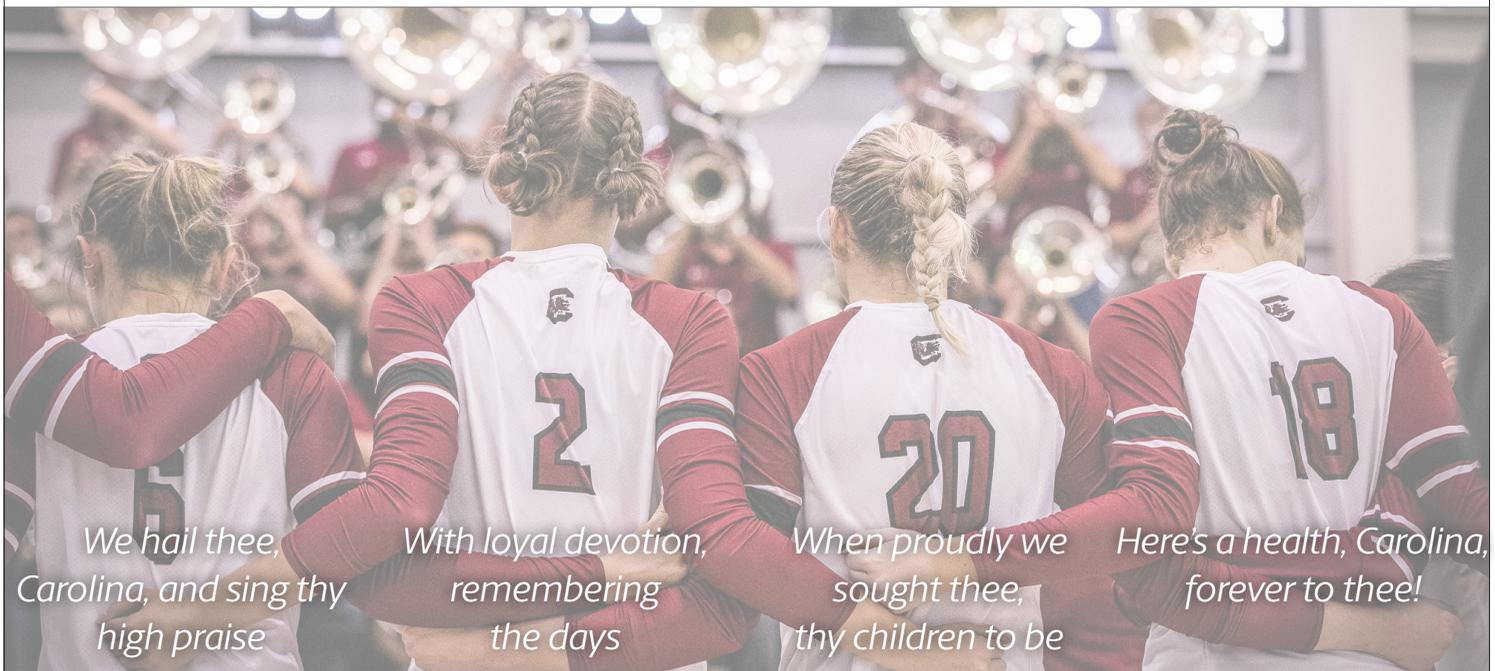
MEDIA INFORMATION

Director of Communications/PR..... Steve Fink
Volleyball Contact..... Joe Kepler
Office Phone..... (803) 777-5539
Email..... keplerj@mailbox.sc.edu
Department Website..... GamecocksOnline.com
Dept. Facebook..... /GamecocksOnline
Dept. Twitter..... @GamecocksOnline
Mailing Address..... 1304 Heyward Street
 Rice Athletics Center
 Columbia, S.C. 29208

SOCIAL MEDIA



Twitter.....@GamecockVolley
Instagram.....@GamecockVB
Facebook...../GamecockVolleyball



*We hail thee,
 Carolina, and sing thy
 high praise*

*With loyal devotion,
 remembering
 the days*

*When proudly we
 sought thee,
 thy children to be*

*Here's a health, Carolina,
 forever to thee!*

CAREER RECORDS - ALL-TIME

KILLS

| # | Name (Years) | Kills |
|-----|--------------------------------|-------|
| 1. | Lori Rowe (1983-86) | 1,855 |
| 2. | Shonda Cole (2003-06) | 1,775 |
| 3. | Juliette Thévenin (2010-13) | 1,590 |
| 4. | Mikayla Shields (2016-19) | 1,537 |
| 5. | Cally Plummer (1998-02) | 1,295 |
| 6. | Heather Larkin (1994-97) | 1,293 |
| 7. | Amy Iannocari (1991-94) | 1,231 |
| 8. | Kim DeNeve (1986-89) | 1,179 |
| 9. | Mikayla Robinson (2017-21) | 1,173 |
| 10. | Ivana Kujundzic (2006-09) | 1,133 |
| 11. | Berna Dwyer (1999-02) | 1,107 |
| 12. | Lora Myers (1987-90) | 1,100 |
| 13. | Stephanie Pflughaupt (1986-89) | 1,093 |
| 14. | Caryn Case (1988-91) | 1,080 |
| 15. | Danika Taylor (1998-99) | 1,024 |
| 16. | Megan Laughlin (2007-10) | 1,021 |

KILLS PER SET

(Min. 500 Kills)

| # | Name (Years) | (K-SP) K/S |
|-----|-----------------------------|------------------|
| 1. | Shonda Cole (2003-06) | (1,775-417) 4.26 |
| 2. | Juliette Thévenin (2010-13) | (1,590-391) 4.07 |
| 3. | Lori Rowe (1983-86) | (1,855-507) 3.66 |
| 4. | Kori Ermigarat (1994-95) | (842-233) 3.61 |
| 5. | Mikayla Shields (2016-) | (1,537-447) 3.44 |
| 6. | Cally Plummer (1998-02) | (1,295-378) 3.42 |
| 7. | Heather Larkin (1994-97) | (1,293-395) 3.27 |
| 8. | Crystal Moore (1997-99) | (754-240) 3.14 |
| 9. | Kim DeNeve (1986-89) | (1,179-381) 3.09 |
| 10. | Berna Dwyer (1999-02) | (1,107-366) 3.02 |

ATTACKS

| # | Name (Years) | Attacks |
|-----|-----------------------------|---------|
| 1. | Shonda Cole (2003-06) | 4,181 |
| 2. | Juliette Thévenin (2010-13) | 4,076 |
| 3. | Lori Rowe (1983-86) | 3,874 |
| 4. | Mikayla Shields (2016-) | 3,645 |
| 5. | Amy Iannocari (1991-94) | 3,487 |
| 6. | Cally Plummer (1998-02) | 3,165 |
| 7. | Ivana Kujundzic (2006-09) | 3,047 |
| 8. | Heather Larkin (1994-97) | 2,958 |
| 9. | Caryn Case (1988-91) | 2,936 |
| 10. | Lora Myers (1987-90) | 2,825 |

HITTING PERCENTAGE

(Min. 1,000 Attacks)

| # | Name (Years) | (K-E-A) Pct. |
|-----|--------------------------|------------------------|
| 1. | Lori Rowe (1983-86) | (1,855-298-3,874) .402 |
| 2. | Ashley Edlund (1995-98) | (517-92-1,200) .354 |
| 3. | Niece Curry (2001-03) | (704-213-1,495) .328 |
| 4. | M. Robinson (2017-21) | (1,173-385-2,429) .324 |
| 5. | Belita Salters (2005-08) | (892-299-1,903) .312 |
| 6. | Libby Ralston (1989-92) | (699-225-1,572) .302 |
| 7. | Mikayla Shields (2016-) | (1,537-461-3,645) .295 |
| 8. | Sam Alban (1999-02) | (844-316-1,877) .281 |
| 9. | Heather Larkin (1994-97) | (1,293-463-2,958) .281 |
| 10. | S. Pflughaupt (1986-89) | (1,093-432-2,413) .274 |

ASSISTS

| # | Name (Years) | Assists |
|-----|----------------------------|---------|
| 1. | Ashley Edlund (1995-98) | 5,177 |
| 2. | Megan Hosp (1999-02) | 4,689 |
| 3. | Tammy Correll (1987-90) | 4,563 |
| 4. | Courtney Koehler (2016-19) | 3,663 |
| 5. | Julie Morrison (1984-87) | 3,602 |
| 6. | Jodi Thompson (1991-94) | 3,237 |
| 7. | Taylor Bruns (2009-12) | 2,858 |
| 8. | Shellie Higgins (1983-84) | 2,544 |
| 9. | Kelly Morrow (1993-96) | 2,136 |
| 10. | Aubrey Ezell (2015-18) | 2,082 |

ASSISTS PER SET

(Min. 500 Assists)

| # | Name (Years) | (A-SP) A/S |
|-----|---------------------------|-------------------|
| 1. | Megan Hosp (1999-02) | (4,689-387) 12.12 |
| 2. | Ashley Edlund (1995-98) | (5,177-430) 12.04 |
| 3. | Tammy Correll (1987-90) | (4,563-447) 10.21 |
| 4. | Shellie Higgins (1983-84) | (2,544-254) 10.02 |
| 5. | Katelyn Panzau (2003-04) | (1,857-194) 9.57 |
| 6. | Denson-Dorman (2008-09) | (2,044-215) 9.51 |
| 7. | Julie Morrison (1984-87) | (3,602-385) 9.36 |
| 8. | Courtney Koehler (2016-) | (3,663-439) 8.34 |
| 9. | Taylor Bruns (2009-12) | (2,858-377) 7.58 |
| 10. | Jodi Thompson (1991-94) | (3,237-495) 6.54 |

SERVICE ACES

| # | Name (Years) | Aces |
|-----|----------------------------|------|
| 1. | Cally Plummer (1998-02) | 233 |
| 2. | Teri Montoya (1983-84) | 214 |
| 3. | Aubrey Ezell (2015-18) | 212 |
| 4. | Tammy Correll (1987-90) | 190 |
| 5. | Lori Rowe (1983-86) | 186 |
| 6. | Jodi Thompson (1991-94) | 162 |
| 7. | Megan Hosp (1999-02) | 132 |
| 8. | Ashley Edlund (1995-98) | 130 |
| 9. | Kim Brown (1983-84) | 129 |
| 10. | Colleen McKenzie (1985-88) | 119 |

ACES PER SET

(Min. 75 Aces)

| # | Name (Years) | (A-SP) A/S |
|-----|---------------------------|----------------|
| 1. | Teri Montoya (1983-84) | (214-254) 0.84 |
| 2. | Cally Plummer (1998-02) | (233-378) 0.62 |
| 3. | Kim Brown (1983-84) | (129-254) 0.51 |
| 4. | Aubrey Ezell (2015-18) | (212-448) 0.47 |
| 5. | Shellie Higgins (1983-84) | (116-254) 0.46 |
| 6. | Tammy Correll (1987-90) | (190-447) 0.43 |
| 7. | Lori Rowe (1983-86) | (186-507) 0.37 |
| 8. | Crystal Moore (1997-99) | (82-240) 0.34 |
| 9. | Megan Hosp (1999-02) | (132-387) 0.34 |
| 10. | Jodi Thompson (1991-94) | (162-495) 0.33 |

DIGS

| # | Name (Years) | Digs |
|-----|-----------------------------|-------|
| 1. | Sarah Cline (2006-09) | 1,464 |
| 2. | Diane Denton (1985-88) | 1,462 |
| 3. | Aubrey Ezell (2015-18) | 1,460 |
| 4. | Hannah Lawing (2007-10) | 1,334 |
| 5. | Jodi Thompson (1991-94) | 1,332 |
| 6. | Amy Iannocari (1991-94) | 1,196 |
| 7. | Ashley Edlund (1995-98) | 1,160 |
| 8. | Megan Hosp (1999-02) | 1,079 |
| 9. | Shani Abshier (1994-97) | 1,049 |
| 10. | Juliette Thévenin (2010-13) | 1,012 |
| 11. | Paige Wheeler (2010-12) | 1,001 |

DIGS PER SET

(Min. 500 Digs)

| # | Name (Years) | (D-SP) D/S |
|-----|----------------------------|------------------|
| 1. | Fernanda Laires (1996-97) | (839-208) 4.03 |
| 2. | M. Christiaansen (2013-14) | (921-231) 3.99 |
| 3. | Kori Ermigarat (1994-95) | (920-233) 3.95 |
| 4. | Paige Wheeler (2010-12) | (1,001-280) 3.58 |
| 5. | Sarah Cline (2006-09) | (1,464-422) 3.47 |
| 6. | Hannah Lawing (2007-10) | (1,334-398) 3.35 |
| 7. | Aubrey Ezell (2015-18) | (1,448-445) 3.26 |
| 8. | Crystal Moore (1997-99) | (765-240) 3.19 |
| 9. | Diane Denton (1985-88) | (1,462-477) 3.06 |
| 10. | Katie Gerst (1992-94) | (986-334) 2.95 |

SOLO BLOCKS

| # | Name (Years) | Solo Blocks |
|-----|--------------------------------|-------------|
| 1. | Stephanie Pflughaupt (1986-89) | 264 |
| 2. | Lori Rowe (1983-86) | 191 |
| 3. | Amy Collinsworth (1990-93) | 117 |
| 4. | Libby Ralston (1989-92) | 110 |
| 5. | Mikayla Robinson (2017-21) | 95 |
| 6. | Jennifer Guess (1990-93) | 79 |
| 7. | Heather Larkin (1994-97) | 74 |
| 8. | Ellie Ruprich (2020-) | 71 |
| 9. | Belita Salters (2005-08) | 65 |
| 10. | Lorri Anderson (1984-85) | 62 |

BLOCK ASSISTS

| # | Name (Years) | Block Assists |
|-----|--------------------------------|---------------|
| 1. | Stephanie Pflughaupt (1986-89) | 461 |
| 2. | Lori Rowe (1983-86) | 450 |
| 3. | Mikayla Robinson (2017-21) | 401 |
| 4. | Darian Dozier (2012-15) | 380 |
| 5. | Amy Collinsworth (1990-93) | 358 |
| 6. | Heather Larkin (1994-97) | 344 |
| 7. | Jennifer Guess (1990-93) | 328 |
| 8. | Lori Drost (1994-97) | 306 |
| 9. | Belita Salters (2005-08) | 305 |
| 10. | Sam Alban (1999-02) | 285 |

TOTAL BLOCKS

| # | Name (Years) | Total Blocks |
|-----|--------------------------------|--------------|
| 1. | Stephanie Pflughaupt (1986-89) | 725 |
| 2. | Lori Rowe (1983-86) | 641 |
| 3. | Mikayla Robinson (2017-21) | 496 |
| 4. | Amy Collinsworth (1990-93) | 475 |
| 5. | Darian Dozier (2012-15) | 427 |
| 6. | Heather Larkin (1994-97) | 418 |
| 7. | Jennifer Guess (1990-93) | 407 |
| 8. | Libby Ralston (1989-92) | 383 |
| 9. | Belita Salters (2005-08) | 370 |
| 10. | Lori Drost (1994-97) | 349 |

BLOCKS PER SET

(Min. 150 Blocks)

| # | Name (Years) | (B-SP) B/S |
|-----|------------------------------|-----------------------|
| 1. | S. Pflughaupt (1986-89) | (725-455) 1.59 |
| 2. | Dee Dee Fortman (1995-97) | (248-196) 1.27 |
| 3. | Lori Rowe (1983-86) | (641-507) 1.26 |
| 4. | Sue Little (1983) | (162-131) 1.24 |
| 5. | Libby Ralston (1989-92) | (383-310) 1.24 |
| 6. | Danika Taylor (1998-99) | (238-206) 1.16 |
| 7. | Ellie Ruprich (2020-) | (326-286) 1.14 |
| 8. | Lauren Ford (2003-05) | (280-251) 1.12 |
| 9. | Heather Larkin (1994-97) | (418-395) 1.06 |
| 10. | Amy Collinsworth (1990-93) | (475-450) 1.06 |

POINTS

| # | Name (Years) | Points |
|-----|--------------------------------|---------|
| 1. | Lori Rowe (1983-86) | 2,457.0 |
| 2. | Shonda Cole (2003-06) | 2,029.0 |
| 3. | Mikayla Shields (2016-) | 1,791.5 |
| 4. | Juliette Thévenin (2010-13) | 1,744.5 |
| 5. | Cally Plummer (1998-2002) | 1,681.0 |
| 6. | Stephanie Pflughaupt (1986-89) | 1,679.5 |
| 7. | Heather Larkin (1994-97) | 1,636.0 |
| 8. | Mikayla Robinson (2017-21) | 1,468.5 |
| 9. | Kim DeNeve (1986-89) | 1,401.5 |
| 10. | Berna Dwyer (1999-2002) | 1,399.0 |

POINTS PER SET (Min. 750 Points)

| # | Name (Years) | (P-SP) P/S |
|-----|-----------------------------|--------------------|
| 1. | Shonda Cole (2003-06) | (2,029.0-417) 4.87 |
| 2. | Lori Rowe (1983-86) | (2,457.0-507) 4.85 |
| 3. | Juliette Thévenin (2010-13) | (1,744.5-391) 4.46 |
| 4. | Cally Plummer (1998-2002) | (1,681.0-378) 4.44 |
| 5. | Heather Larkin (1994-97) | (1,636.0-395) 4.14 |
| 6. | Kori Ermigarat (1994-95) | (946.5-233) 4.06 |
| 7. | Mikayla Shields (2016-) | (1,791.5-447) 4.01 |
| 8. | Berna Dwyer (1999-2002) | (1,399.0-366) 3.82 |
| 9. | Crystal Moore (1997-99) | (892.5-240) 3.72 |
| 10. | S. Pflughaupt (1986-89) | (1,679.5-455) 3.69 |



CAREER RECORDS - ALL-TIME

MATCHES PLAYED

| # | Name (Years) | Matches |
|----|----------------------------|---------|
| 1. | Lori Rowe (1983-86) | 144 |
| 2. | Jodi Thompson (1991-94) | 138 |
| 3. | Amy Iannocari (1991-94) | 134 |
| 4. | Jennifer Guess (1990-93) | 133 |
| 5. | Amy Collinsworth (1990-93) | 132 |
| 6. | Mikayla Robinson (2017-21) | 136 |
| 7. | Ashley Edlund (1995-98) | 123 |
| 8. | Darian Dozier (2012-15) | 122 |
| | Mikayla Shields (2017-19) | 122 |
| | Courtney Koehler (2017-19) | 122 |

SETS PLAYED

| # | Name (Years) | Sets |
|-----|--------------------------------|------|
| 1. | Lori Rowe (1983-86) | 507 |
| 2. | Jodi Thompson (1991-94) | 495 |
| 3. | Mikayla Robinson (2017-21) | 500 |
| 4. | Diane Denton (1985-88) | 477 |
| 5. | Stephanie Pflughaupt (1986-89) | 455 |
| 6. | Amy Collinsworth (1990-93) | 450 |
| 7. | Aubrey Ezell (2015-18) | 448 |
| 8. | Mikayla Shields (2017-19) | 447 |
| | Tammy Correll (1987-90) | 447 |
| 10. | Amy Iannocari (1991-94) | 443 |

NOTE: Box scores are only available from 1993 to the present. Limited records prior to 1993 were also used to compile records. No formal statistics are available until the 1983 season.

CAREER RECORDS - RALLY-SCORING ERA *

KILLS

| # | Name (Years) | Kills |
|-----|-----------------------------|-------|
| 1. | Shonda Cole (2003-06) | 1,775 |
| 2. | Juliette Thévenin (2010-13) | 1,590 |
| 3. | Mikayla Shields (2016-19) | 1,537 |
| 4. | Mikayla Robinson (2017-21) | 1,173 |
| 5. | Ivana Kujundzic (2006-09) | 1,133 |
| 6. | Megan Laughlin (2007-10) | 1,021 |
| 7. | Belita Salters (2004-08) | 892 |
| 8. | Darian Dozier (2012-15) | 808 |
| 9. | Dessaa Legros (2013-16) | 798 |
| 10. | Sarah Blomgren (2012-15) | 785 |

KILLS PER SET

(Min. 200 Sets Played)

| # | Name (Years) | K/S |
|-----|---------------------------------|-------------|
| 1. | Shonda Cole (2003-06) | 4.26 |
| 2. | Juliette Thévenin (2010-13) | 4.07 |
| 3. | Mikayla Shields (2016-19) | 3.44 |
| 4. | Ivana Kujundzic (2006-09) | 2.91 |
| 5. | Riley Whitesides (2020-) | 2.70 |
| 6. | Marija Milosevic (2005-06) | 2.64 |
| 7. | Megan Laughlin (2007-10) | 2.59 |
| 8. | Dessaa Legros (2013-16) | 2.49 |
| 9. | Belita Salters (2004-08) | 2.45 |
| 10. | Lynae Vanden Hull (2002-06) | 2.43 |

ATTACKS

| # | Name (Years) | Attacks |
|-----|---------------------------------|--------------|
| 1. | Shonda Cole (2003-06) | 4,181 |
| 2. | Juliette Thévenin (2010-13) | 4,076 |
| 3. | Mikayla Shields (2016-19) | 3,645 |
| 4. | Ivana Kujundzic (2006-09) | 3,047 |
| 5. | Megan Laughlin (2007-10) | 2,556 |
| 6. | Koko Atoa-Williams (2013-16) | 2,436 |
| 7. | Mikayla Robinson (2017-21) | 2,429 |
| 8. | Dessaa Legros (2013-16) | 2,293 |
| 9. | Hannah Lawing (2007-10) | 2,232 |
| 10. | Riley Whitesides (2020-) | 2,189 |

HITTING PERCENTAGE

(Min. 1,000 Attacks)

| # | Name (Years) | (K-E-A) Pct. |
|----|-----------------------------|-----------------------|
| 1. | Niece Curry (2001-03) | (704-213-1,495) .328 |
| 2. | Mikayla Robinson (2017-21) | (1173-385-2429) .324 |
| 3. | Belita Salters (2005-08) | (892-299-1,903) .312 |
| 4. | Mikayla Shields (2016-19) | (1537-461-3,645) .295 |
| 5. | Darian Dozier (2012-15) | (808-274-1,984) .269 |
| 6. | Claire Edwards (2016-19) | (629-235-1,538) .256 |
| | Cara Howley (2010-12) | (479-191-1,123) .256 |
| 8. | Megan Laughlin (2007-10) | (1021-381-2,556) .250 |
| 9. | Lauren Ford (2003-05) | (596-260-1,349) .249 |
| | Juliette Thévenin (2010-13) | (1590-575-4,076) .249 |

ASSISTS

| # | Name (Years) | Assists |
|-----|---------------------------------|--------------|
| 1. | Courtney Koehler (2016-19) | 3,663 |
| 2. | Taylor Bruns (2009-12) | 2,858 |
| 3. | Aubrey Ezell (2015-18) | 2,082 |
| 4. | Bridget Denson-Dorman (2008-09) | 2,044 |
| 5. | Iris Santos (2003-06) | 2,040 |
| 6. | Katelyn Panzau (2003-04) | 1,857 |
| 7. | Kellie McNeil (2013-14) | 1,535 |
| 8. | Petra Lorenzi (2005-08) | 1,248 |
| 9. | Mallory Dixon (2020-21) | 1,133 |
| 10. | Claire Wilson (2021-) | 1,044 |

ASSISTS PER SET

(Min. 150 Sets Played)

| # | Name (Years) | A/S |
|-----|------------------------------|-------------|
| 1. | Katelyn Panzau (2003-04) | 9.57 |
| 2. | B. Denson-Dorman (2008-09) | 9.51 |
| 3. | Courtney Koehler (2016-19) | 8.34 |
| 4. | Kellie McNeil (2013-14) | 7.79 |
| 5. | Taylor Bruns (2009-12) | 7.58 |
| 6. | Mallory Dixon (2020-21) | 6.40 |
| 7. | Iris Santos (2003-06) | 5.51 |
| 8. | Claire Wilson (2021-) | 5.09 |
| 9. | Aubrey Ezell (2015-18) | 4.65 |
| 10. | Petra Lorenzi (2005-08) | 4.07 |

SERVICE ACES

| # | Name (Years) | Aces |
|-----|-----------------------------|------|
| 1. | Aubrey Ezell (2015-18) | 212 |
| 2. | Mikayla Shields (2016-19) | 99 |
| 3. | Ivana Kujundzic (2006-09) | 96 |
| 4. | Megan Laughlin (2007-10) | 95 |
| 5. | Lynae Vanden Hull (2002-06) | 94 |
| 6. | Iris Santos (2003-06) | 87 |
| 7. | Sarah Morgan (2002-05) | 86 |
| 8. | Taylor Bruns (2009-12) | 85 |
| 9. | Shonda Cole (2003-06) | 81 |
| 10. | Juliette Thévenin (2010-13) | 77 |

ACES PER SET

(Min. 150 Sets Played)

| # | Name (Years) | A/S |
|----|-----------------------------|------|
| 1. | Aubrey Ezell (2015-18) | 0.47 |
| 2. | Lynae Vanden Hull (2002-06) | 0.31 |
| 3. | Camilla Covas (2019-22) | 0.25 |
| | Ivana Kujundzic (2006-09) | 0.25 |
| 5. | Megan Laughlin (2007-10) | 0.24 |
| | Iris Santos (2003-06) | 0.24 |
| 7. | Taylor Bruns (2009-12) | 0.23 |
| 8. | Marija Milosevic (2005-06) | 0.22 |
| | Lauren Ford (2003-05) | 0.22 |
| | Sarah Morgan (2002-05) | 0.22 |
| | Mikayla Shields (2016-) | 0.22 |

DIGS

| # | Name (Years) | Digs |
|-----|---------------------------------|-------|
| 1. | Sarah Cline (2006-09) | 1,464 |
| 2. | Aubrey Ezell (2015-18) | 1,460 |
| 3. | Hannah Lawing (2007-10) | 1,334 |
| 4. | Juliette Thévenin (2010-13) | 1,012 |
| 5. | Paige Wheeler (2010-12) | 1,001 |
| 6. | Sarah Morgan (2002-05) | 972 |
| 7. | Dinelia Concepcion (2005-08) | 948 |
| 8. | Mikaela Christiaansen (2013-14) | 921 |
| 9. | Megan Kirkland (2013-16) | 918 |
| 10. | Mikayla Shields (2016-) | 909 |

DIGS PER SET

(Min. 150 Sets Played)

| # | Name (Years) | D/S |
|-----|------------------------------|------|
| 1. | M. Christiaansen (2013-14) | 3.99 |
| 2. | Paige Wheeler (2010-12) | 3.58 |
| 3. | Sarah Cline (2006-09) | 3.47 |
| 4. | Hannah Lawing (2007-10) | 3.35 |
| 5. | Aubrey Ezell (2015-18) | 3.26 |
| 6. | Addie Bryant (2018-19) | 2.77 |
| 7. | Megan Kirkland (2013-16) | 2.60 |
| 8. | Juliette Thévenin (2010-13) | 2.59 |
| 9. | Dinelia Concepcion (2005-08) | 2.53 |
| 10. | Bethanie Thomas (2011-12) | 2.51 |

SOLO BLOCKS

| # | Name (Years) | Solo Blocks |
|-----|------------------------------|-------------|
| 1. | Mikayla Robinson (2017-21) | 95 |
| 2. | Ellie Ruprich (2020-) | 71 |
| 3. | Belita Salters (2005-08) | 65 |
| 4. | Claire Edwards (2016-) | 48 |
| 5. | Darian Dozier (2012-2015) | 47 |
| 6. | Megan Laughlin (2007-10) | 46 |
| 7. | Shonda Cole (2003-06) | 41 |
| 8. | Mikayla Shields (2016-199) | 38 |
| 9. | Nicole Miller (2002-05) | 37 |
| 10. | Jacqy Angermiller (2013-16) | 36 |

BLOCK ASSISTS

| # | Name (Years) | Block Assists |
|-----|------------------------------|---------------|
| 1. | Mikayla Robinson (2017-21) | 401 |
| 2. | Darian Dozier (2012-15) | 380 |
| 3. | Belita Salters (2005-08) | 305 |
| 4. | Claire Edwards (2016-19) | 268 |
| 5. | Shonda Cole (2003-06) | 264 |
| 6. | Ellie Ruprich (2020-) | 255 |
| 7. | Jacqy Angermiller (2013-16) | 254 |
| 8. | Lauren Ford (2003-05) | 250 |
| 9. | Nicole Miller (2002-05) | 244 |
| 10. | Mikayla Shields (2016-) | 235 |

TOTAL BLOCKS

| # | Name (Years) | Total Blocks |
|-----|------------------------------|--------------|
| 1. | Mikayla Robinson (2017-21) | 496 |
| 2. | Darian Dozier (2012-Present) | 427 |
| 3. | Belita Salters (2005-08) | 370 |
| 4. | Ellie Ruprich (2020-) | 326 |
| 5. | Claire Edwards (2016-19) | 316 |
| 6. | Shonda Cole (2003-06) | 305 |
| 7. | Jacqy Angermiller (2013-16) | 290 |
| 8. | Nicole Miller (2002-05) | 281 |
| 9. | Lauren Ford (2003-05) | 280 |
| 10. | Mikayla Shields (2016-19) | 273 |

BLOCKS PER SET

(Min. 150 Sets Played)

| # | Name (Years) | B/S |
|-----|------------------------------|-------------|
| 1. | Ellie Ruprich (2020-) | 1.14 |
| 2. | Lauren Ford (2003-05) | 1.12 |
| 3. | Belita Salters (2004-08) | 1.02 |
| 4. | Darian Dozier (2012-15) | 1.00 |
| 5. | Mikayla Robinson (2017-21) | 0.99 |
| 6. | Nicole Miller (2002-05) | 0.91 |
| 7. | Jacqy Angermiller (2013-16) | 0.90 |
| 8. | Claire Edwards (2016-19) | 0.82 |
| 9. | Shonda Cole (2003-06) | 0.73 |
| 10. | Teresa Stenlund (2008-11) | 0.63 |

POINTS

| # | Name (Years) | Points |
|-----|-----------------------------|---------|
| 1. | Shonda Cole (2003-06) | 2,029.0 |
| 2. | Mikayla Shields (2016-19) | 1,791.5 |
| 3. | Juliette Thévenin (2010-13) | 1,744.5 |
| 4. | Mikayla Robinson (2017-21) | 1,468.5 |
| 5. | Ivana Kujundzic (2006-09) | 1,345.0 |
| 6. | Megan Laughlin (2007-10) | 1,253.5 |
| 7. | Belita Salters (2004-08) | 1,120.5 |
| 8. | Darian Dozier (2012-15) | 1,065.0 |
| 9. | Lynae Vanden Hull (2002-06) | 926.5 |
| 10. | Sarah Blomgren (2012-15) | 891.0 |

CAREER RECORDS - RALLY-SCORING ERA *

POINTS PER SET

(Min. 150 Sets Played)

| # | Name (Years) | P/S |
|-----|---------------------------------|-------------|
| 1. | Shonda Cole (2003-06) | 4.87 |
| 2. | Juliette Thévenin (2010-13) | 4.46 |
| 3. | Mikayla Shields (2016-) | 4.01 |
| 4. | Ivana Kujundzic (2006-09) | 3.46 |
| 5. | Lauren Ford (2003-05) | 3.22 |
| 6. | Megan Laughlin (2007-10) | 3.18 |
| 7. | Riley Whitesides (2020-) | 3.08 |
| | Belita Salters (2004-08) | 3.08 |
| 9. | Marija Milosevic (2005-06) | 3.02 |
| 10. | Lynae Vanden Hull (2002-06) | 3.02 |

SERVE RECEPTIONS

| # | Name (Years) | Receptions |
|-----|---------------------------------|--------------|
| 1. | Hannah Lawing (2007-10) | 2,361 |
| 2. | Juliette Thévenin (2010-13) | 2,164 |
| 3. | Sarah Cline (2006-09) | 2,028 |
| 4. | Ivana Kujundzic (2006-09) | 1,756 |
| 5. | Jess Vastine (2017-20) | 1,681 |
| 6. | Koko Atoa-Williams (2013-16) | 1,664 |
| 7. | Riley Whitesides (2020-) | 1,585 |
| 8. | Dinelia Concepcion (2005-08) | 1,501 |
| 9. | Megan Kirkland (2013-16) | 1,398 |
| 10. | Paige Wheeler (2010-12) | 1,364 |

SERVE RECEPTION PERCENTAGE

(Min. 1,000 Receptions)

| # | Name (Years) | Pct. |
|-----|---------------------------------|------|
| 1. | Bethanie Thomas (2011-12) | .959 |
| 2. | Megan Kirkland (2013-16) | .957 |
| 3. | Ivana Kujundzic (2006-09) | .955 |
| 4. | Addie Bryant (2018-19) | .953 |
| 5. | Mikaela Christiaansen (2013-14) | .951 |
| 6. | Hannah Lawing (2007-10) | .950 |
| | Riley Whitesides (2020-) | .950 |
| 8. | Paige Wheeler (2010-12) | .948 |
| 9. | Sarah Cline (2006-09) | .947 |
| 10. | Juliette Thévenin (2010-13) | .946 |

MATCHES PLAYED

| # | Name (Years) | Matches |
|-----|------------------------------|---------|
| 1. | Mikayla Robinson (2017-21) | 136 |
| 2. | Darian Dozier (2012-15) | 122 |
| | Mikayla Shields (2017-19) | 122 |
| | Courtney Koehler (2017-19) | 122 |
| 5. | Aubrey Ezell (2015-18) | 121 |
| 6. | Sarah Cline (2006-09) | 120 |
| 7. | Taylor Bruns (2009-12) | 117 |
| 8. | Shonda Cole (2003-06) | 116 |
| | Claire Edwards (2016-19) | 116 |
| 10. | Dinelia Concepcion (2005-08) | 114 |
| | Hannah Lawing (2007-10) | 114 |

SETS PLAYED

| # | Name (Years) | Sets |
|-----|-----------------------------|------|
| 1. | Mikayla Robinson (2017-21) | 500 |
| 2. | Aubrey Ezell (2015-18) | 448 |
| 3. | Mikayla Shields (2017-19) | 447 |
| 4. | Courtney Koehler (2017-19) | 439 |
| 5. | Darian Dozier (2012-15) | 427 |
| 6. | Sarah Cline (2006-09) | 422 |
| 7. | Shonda Cole (2003-06) | 417 |
| 8. | Hannah Lawing (2007-10) | 398 |
| 9. | Megan Laughlin (2007-10) | 394 |
| 10. | Juliette Thévenin (2010-13) | 391 |

* Players listed have not played at all before 2001, when scoring changed from sideout to rally.

From 2001-07, sets went to 30 points instead of 25.



1000-KILLS CLUB

WILSON
K1
Cuba

GAMECOCK VOLLEYBALL
1000 KILLS CLUB



Lori Rowe (1983-86)
1,855



Shonda Cole (2003-06)
1,775



Juliette Thévenin (2010-13)
1,590



Mikayla Shields (2016-19)
1,537



Cally Plummer (1998-02)
1,295



Heather Larkin (1994-97)
1,293



Amy Iannocari (1991-94)
1,231



Kim DeNeve (1986-89)
1,179



Mikayla Robinson (2017-21)
1,173



Ivana Kujundzic (2006-09)
1,133



Berna Dwyer (1999-02)
1,107



Lora Myers (1987-90)
1,100



Stephanie Pflughaupt (1986-89)
1,093



Caryn Case (1988-91)
1,080



Danika Taylor (1998-99)
1,024



Megan Laughlin (2007-10)
1,021



1000-DIGS CLUB

GAMECOCK VOLLEYBALL
1000 DIGS CLUB



Sarah Cline (2006-09)
1,464



Diane Denton (1985-88)
1,462



Aubrey Ezell (2015-18)
1,460



Hannah Lawing (2007-10)
1,334



Jodi Thompson (1991-94)
1,332



Amy Iannocari (1991-94)
1,196



Ashley Edlund (1995-98)
1,160



Megan Hosp (1999-02)
1,079



Shani Abshier (1994-97)
1,049



Juliette Thévenin (2010-13)
1,012



Paige Wheeler (2010-12)
1,001



3000-ASSISTS CLUB

GAMECOCK VOLLEYBALL
3000 ASSISTS CLUB



Ashley Edlund (1995-98)
5,177



Megan Hosp (1999-02)
4,689



Tammy Correll (1987-90)
4,563



Courtney Koehler (2016-19)
3,663



Julie Morrison (1984-87)
3,602



Jodi Thompson (1991-94)
3,237



400-BLOCKS CLUB

GAMECOCK VOLLEYBALL
400 BLOCKS CLUB



Stephanie Pflughaupt (1986-89)
725



Lori Rowe (1983-96)
641



Mikayla Robinson (2017-21)
496



Amy Collinsworth (1994-97)
475



Darian Dozier (2012-15)
427



Heather Larkin (1994-97)
418



Jennifer Guess (1989-92)
407



150-ACES CLUB

GAMECOCK VOLLEYBALL
150 ACES CLUB



Cally Plummer (1998-02)
233



Teri Montoya (1983-84)
214



Aubrey Ezell (2015-18)
212



Tammy Correll (1987-90)
190



Lori Rowe (1983-96)
186



Jodi Thompson (1991-94)
162

SINGLE-SEASON RECORDS - SIDEOUT-SCORING ERA

KILLS

| Rank | Name (Year) | Kills |
|------|------------------------|-------|
| 1. | Lori Rowe (1983) | 553 |
| 2. | Amy Iannoccarri (1994) | 542 |
| 3. | Lori Rowe (1986) | 497 |
| 4. | Lora Myers (1990) | 484 |
| 5. | Kori Ermigarat (1994) | 477 |
| 6. | Caryn Case (1990) | 462 |
| 7. | Lori Rowe (1985) | 459 |
| 8. | Caryn Case (1991) | 391 |
| 9. | Kim DeNeve (1988) | 380 |
| | Heather Larkin (1997) | 380 |

KILLS PER SET (Min. 75 Sets)

| Rank | Name (Year) | (K-SP) K/S |
|------|------------------------|----------------|
| 1. | Lori Rowe (1983) | (553-131) 4.22 |
| 2. | Lori Rowe (1986) | (497-121) 4.11 |
| 3. | Amy Iannoccarri (1994) | (542-132) 4.11 |
| 4. | Heather Larkin (1997) | (380-95) 4.00 |
| 5. | Lora Myers (1990) | (484-124) 3.90 |
| 6. | Kori Ermigarat (1994) | (477-131) 3.64 |
| 7. | Kori Ermigarat (1995) | (365-102) 3.58 |
| 8. | Cally Plummer (2000) | (311-87) 3.57 |
| 9. | Caryn Case (1990) | (462-131) 3.53 |
| 10. | Kim DeNeve (1988) | (380-109) 3.49 |

ATTACKS

| Rank | Name (Year) | Attacks |
|------|------------------------|---------|
| 1. | Amy Iannoccarri (1994) | 1,338 |
| 2. | Caryn Case (1990) | 1,281 |
| 3. | Kori Ermigarat (1994) | 1,248 |
| 4. | Lora Myers (1990) | 1,184 |
| 5. | Lori Rowe (1983) | 1,145 |
| 6. | Caryn Case (1991) | 1,059 |
| 7. | Lori Rowe (1986) | 1,045 |
| 8. | Fernanda Lares (1996) | 994 |
| 9. | Kori Ermigarat (1995) | 990 |
| 10. | Amy Iannoccarri (1993) | 888 |

HITTING PERCENTAGE (Min. 450 Attacks)

| Rank | Name (Year) | (K-E-A) Pct. |
|------|-----------------------|----------------------|
| 1. | Lori Rowe (1983) | (553-53-1,145) .437 |
| 2. | Lori Rowe (1985) | (459-90-856) .431 |
| 3. | S. Pflughaupt (1989) | (305-70-587) .400 |
| 4. | Berna Dwyer (2000) | (319-77-640) .378 |
| 5. | Lori Rowe (1986) | (497-102-1,045) .378 |
| 6. | Lori Rowe (1984) | (346-53-828) .354 |
| 7. | Libby Ralston (1990) | (322-89-664) .351 |
| 8. | Sue Little (1983) | (286-91-624) .313 |
| 9. | Heather Larkin (1997) | (380-125-834) .306 |
| | Sam Alban (2000) | (226-79-481) .306 |

ASSISTS

| Rank | Name (Year) | Assists |
|------|------------------------|---------|
| 1. | Tammy Correll (1988) | 1,597 |
| 2. | Tammy Correll (1990) | 1,482 |
| 3. | Ashley Edlund (1995) | 1,404 |
| 4. | Julie Morrison (1986) | 1,315 |
| 5. | Shellie Higgins (1984) | 1,301 |
| 6. | Julie Morrison (1985) | 1,291 |
| 7. | Megan Hosp (2000) | 1,280 |
| 8. | Ashley Edlund (1997) | 1,276 |
| 9. | Ashley Edlund (1996) | 1,261 |
| 10. | Shellie Higgins (1983) | 1,243 |

ASSISTS PER SET (Min. 75 Sets)

| Rank | Name (Year) | (A-SP) A/S |
|------|-----------------------|-------------------|
| 1. | Ashley Edlund (1997) | (1,276-99) 12.89 |
| 2. | Ashley Edlund (1995) | (1,404-110) 12.76 |
| 3. | Megan Hosp (2000) | (1,280-101) 12.67 |
| 4. | Tammy Correll (1988) | (1,597-133) 12.01 |
| 5. | Tammy Correll (1989) | (1,137-98) 11.60 |
| 6. | Ashley Edlund (1996) | (1,261-110) 11.46 |
| 7. | Megan Hosp (1999) | (1,078-95) 11.35 |
| 8. | Tammy Correll (1990) | (1,482-131) 11.31 |
| 9. | Ashley Edlund (1998) | (1,236-111) 11.14 |
| 10. | Julia Morrison (1986) | (1,315-120) 10.96 |

ACES

| Rank | Name (Year) | Aces |
|------|------------------------|------|
| 1. | Teri Montoya (1983) | 141 |
| 2. | Cally Plummer (1998) | 86 |
| 3. | Shellie Higgins (1983) | 80 |
| 4. | Kim Brown (1983) | 77 |
| 5. | Teri Montoya (1984) | 73 |
| 6. | Tammy Correll (1990) | 66 |
| 7. | Lora Myers (1990) | 62 |
| 8. | Lori Rowe (1983) | 61 |
| 9. | Tammy Correll (1988) | 58 |
| 10. | Julie Morrison (1985) | 57 |

ACES PER SET (Min. 75 Sets)

| Rank | Name (Year) | (A-SP) A/S |
|------|------------------------|----------------|
| 1. | Teri Montoya (1983) | (141-131) 1.08 |
| 2. | Cally Plummer (1998) | (86-111) 0.77 |
| 3. | Shellie Higgins (1983) | (80-131) 0.61 |
| 4. | Teri Montoya (1984) | (73-123) 0.59 |
| | Kim Brown (1983) | (77-131) 0.59 |
| 6. | Cally Plummer (2000) | (47-87) 0.54 |
| 7. | Lora Myers (1990) | (62-124) 0.50 |
| | Tammy Correll (1990) | (66-131) 0.50 |
| 9. | Tammy Correll (1989) | (45-98) 0.46 |
| 10. | Julie Morrison (1985) | (57-127) 0.45 |

DIGS

| Rank | Name (Year) | Digs |
|------|------------------------|------|
| 1. | Diane Denton (1987) | 525 |
| 2. | Kori Ermigarat (1994) | 479 |
| 3. | Diane Denton (1988) | 474 |
| 4. | Fernanda Lares (1996) | 470 |
| 5. | Kori Ermigarat (1995) | 441 |
| 6. | Amy Iannoccarri (1994) | 433 |
| 7. | Shani Abshier (1995) | 395 |
| 8. | Caryn Case (1990) | 388 |
| 9. | Jodi Thompson (1993) | 382 |
| 10. | Katie Gerst (1994) | 380 |

DIGS PER SET (Min. 75 Sets)

| Rank | Name (Year) | (D-SP) D/S |
|------|------------------------|----------------|
| 1. | Diane Denton (1987) | (525-114) 4.61 |
| 2. | Kori Ermigarat (1995) | (441-102) 4.32 |
| 3. | Fernanda Lares (1996) | (470-110) 4.27 |
| 4. | Diane Denton (1988) | (474-115) 4.12 |
| 5. | Fernanda Lares (1997) | (369-98) 3.77 |
| 6. | Shani Abshier (1995) | (395-106) 3.73 |
| 7. | Kori Ermigarat (1994) | (479-131) 3.66 |
| 8. | Crystal Moore (1999) | (261-77) 3.39 |
| 9. | Amy Iannoccarri (1993) | (377-112) 3.37 |
| 10. | Megan Hosp (2000) | (337-106) 3.34 |

BLOCK SOLOS

| Rank | Name (Year) | Block Solos |
|------|-----------------------------|-------------|
| 1. | Stephanie Pflughaupt (1988) | 95 |
| 2. | Lori Rowe (1985) | 65 |
| 3. | Stephanie Pflughaupt (1987) | 64 |
| 4. | Libby Ralston (1990) | 56 |
| | Stephanie Pflughaupt (1989) | 56 |
| 6. | Stephanie Pflughaupt (1986) | 49 |
| 7. | Lori Rowe (1983) | 46 |
| | Amy Collinsworth (1990) | 46 |
| 9. | Lori Rowe (1984) | 41 |
| 10. | Lori Rowe (1986) | 39 |

BLOCK ASSISTS

| Rank | Name (Year) | Block Assists |
|------|-----------------------------|---------------|
| 1. | Lori Rowe (1983) | 195 |
| 2. | Stephanie Pflughaupt (1988) | 175 |
| 3. | Sue Little (1983) | 137 |
| 4. | Amy Collinsworth (1991) | 128 |
| 5. | Libby Ralston (1990) | 115 |
| 6. | Jennifer Guess (1991) | 111 |
| 7. | Shellie Higgins (1983) | 109 |
| 8. | Cindy Robarge (1998) | 108 |
| 9. | Katie Gerst (1994) | 107 |
| 10. | Danika Taylor (1998) | 106 |
| | Jennifer Guess (1993) | 106 |


TOTAL BLOCKS

| Rank | Name (Year) | Total Blocks |
|------|-----------------------------|--------------|
| 1. | Stephanie Pflughaupt (1988) | 270 |
| 2. | Lori Rowe (1983) | 241 |
| 3. | Libby Ralston (1990) | 171 |
| 4. | Amy Collinsworth (1991) | 166 |
| 5. | Sue Little (1983) | 162 |
| 6. | Stephanie Pflughaupt (1989) | 159 |
| 7. | Stephanie Pflughaupt (1987) | 153 |
| 8. | Lori Rowe (1985) | 151 |
| 9. | Amy Collinsworth (1990) | 145 |
| 10. | Stephanie Pflughaupt (1986) | 143 |

BLOCKS PER SET (Min. 75 Sets)

| Rank | Name (Year) | (B-SP) B/S |
|------|-----------------------------|----------------|
| 1. | Stephanie Pflughaupt (1988) | (270-131) 2.06 |
| 2. | Lori Rowe (1983) | (241-131) 1.84 |
| 3. | Stephanie Pflughaupt (1989) | (159-99) 1.61 |
| 4. | Dee Dee Fortman (1995) | (117-77) 1.52 |
| 5. | Libby Ralston (1991) | (129-91) 1.42 |
| 6. | Libby Ralston (1990) | (171-122) 1.40 |
| 7. | Stephanie Pflughaupt (1987) | (153-114) 1.34 |
| 8. | Stephanie Pflughaupt (1986) | (143-111) 1.29 |
| 9. | Amy Collinsworth (1991) | (166-131) 1.27 |
| 10. | Sue Little (1983) | (162-131) 1.24 |

Note: Season statistics were not officially kept until 1983.



Lori Rowe (10) holds more single season and career records than any other member of the program. The Quebec native is the only Gamecock to surpass 450 kills in three consecutive seasons - only one other member of the program has been able to reach 450 kills in back-to-back seasons.

SINGLE-SEASON RECORDS - RALLY-SCORING ERA

KILLS

| # | Name (Year) | Kills |
|-----|--------------------------|-------|
| 1. | Shonda Cole (2006) | 703 |
| 2. | Juliette Thévenin (2013) | 466 |
| 3. | Juliette Thévenin (2012) | 453 |
| 4. | Mikayla Shields (2017) | 429 |
| 5. | Shonda Cole (2005) | 414 |
| 6. | Mikayla Shields (2019) | 405 |
| 7. | Ivana Kujundzic (2008) | 401 |
| 8. | Shonda Cole (2004) | 379 |
| 9. | Mikayla Shields (2018) | 362 |
| 10. | Kyla Manning (2021) | 357 |

KILLS PER SET (Min. 75 Sets)

| # | Name (Year) | (K-SP) K/S |
|-----|--------------------------|----------------|
| 1. | Shonda Cole (2006) | (703-122) 5.76 |
| 2. | Juliette Thévenin (2013) | (466-102) 4.57 |
| 3. | Juliette Thévenin (2012) | (453-105) 4.31 |
| 4. | Shonda Cole (2005) | (414-99) 4.18 |
| 5. | Shonda Cole (2004) | (379-94) 4.03 |
| 6. | Mikayla Shields (2017) | (429-116) 3.70 |
| 7. | Cally Plummer (2001) | (339-92) 3.68 |
| 8. | Juliette Thévenin (2011) | (321-88) 3.65 |
| 9. | Juliette Thévenin (2010) | (350-96) 3.65 |
| 10. | Ivana Kujundzic (2008) | (401-111) 3.61 |

ATTACKS

| # | Name (Year) | Attacks |
|-----|---------------------------|---------|
| 1. | Shonda Cole (2006) | 1,541 |
| 2. | Juliette Thévenin (2013) | 1,173 |
| 3. | Juliette Thévenin (2012) | 1,073 |
| 4. | Ivana Kujundzic (2008) | 1,051 |
| 5. | Mikayla Shields (2017) | 1,045 |
| 6. | Koko Atoa-Williams (2014) | 991 |
| 7. | Shonda Cole (2004) | 976 |
| 8. | Dessaa Legros (2015) | 973 |
| 9. | Shonda Cole (2005) | 957 |
| 10. | Ivana Kujundzic (2007) | 954 |

HITTING PERCENTAGE (Min. 350 Attacks)

| # | Name (Year) | (K-E-A) Pct. |
|-----|-----------------------------|--------------------------|
| 1. | Niece Curry (2002) | (335-69-658) .404 |
| 2. | Belita Salters (2008) | (338-80-664) .389 |
| 3. | Berna Dwyer (2002) | (299-81-615) .354 |
| 4. | Mikayla Robinson (2019) | (277-86-566) .337 |
| 5. | Belita Salters (2007) | (306-89-657) .330 |
| 6. | Ellie Ruprich (2022) | (141-27-350) .326 |
| 7. | Mikayla Shields (2019) | (405-108-938) .317 |
| 8. | Darian Dozier (2015) | (247-71-561) .314 |
| 9. | Megan Laughlin (2008) | (256-81-568) .301 |
| 10. | Mikayla Shields (2016) | (341-108-757) .308 |

ASSISTS

| # | Name (Year) | Assists |
|-----|------------------------------|---------|
| 1. | Megan Hosp (2002) | 1,218 |
| 2. | Aubrey Ezell (2015) | 1,167 |
| 3. | Courtney Koehler (2017) | 1,123 |
| 4. | Courtney Koehler (2018) | 1,121 |
| 5. | Bridget Denson-Dorman (2008) | 1,120 |
| 6. | Megan Hosp (2001) | 1,113 |
| 7. | Courtney Koehler (2019) | 1,031 |
| 8. | Iris Santos (2006) | 978 |
| 9. | Taylor Bruns (2011) | 971 |
| 10. | Taylor Bruns (2012) | 953 |

ASSISTS PER SET (Min. 75 Sets)

| # | Name (Year) | (A-SP) A/S |
|-----|------------------------------|-------------------|
| 1. | Megan Hosp (2002) | (1,218-99) 12.30 |
| 2. | Megan Hosp (2001) | (1,113-92) 12.10 |
| 3. | Iris Santos (2006) | (978-86) 11.37 |
| 4. | Bridget Denson-Dorman (2008) | (1,120-106) 10.57 |
| 5. | Aubrey Ezell (2015) | (1,167-114) 10.24 |
| 6. | Kellie McNeil (2013) | (834-82) 10.17 |
| 7. | Courtney Koehler (2018) | (1,121-112) 10.01 |
| 8. | Courtney Koehler (2017) | (1,123-116) 9.68 |
| 9. | Taylor Bruns (2011) | (971-102) 9.52 |
| 10. | Taylor Bruns (2012) | (953-102) 9.34 |

SERVICE ACES

| # | Name (Year) | Aces |
|----|--------------------------|------|
| 1. | Aubrey Ezell (2018) | 75 |
| 2. | Megan Hosp (2002) | 53 |
| 3. | Cally Plummer (2001) | 50 |
| | Cally Plummer (2002) | 50 |
| 5. | Aubrey Ezell (2017) | 49 |
| 6. | Aubrey Ezell (2015) | 47 |
| | Shonda Cole (2006) | 47 |
| 8. | Megan Laughlin (2007) | 42 |
| | Lynae Vanden Hull (2003) | 42 |
| | Mikayla Shields (2019) | 42 |

ACES PER SET (Min. 75 Sets)

| # | Name (Year) | (A-SP) A/S |
|-----|--------------------------|---------------|
| 1. | Aubrey Ezell (2018) | (75-112) 0.67 |
| 2. | Cally Plummer (2002) | (50-88) 0.57 |
| 3. | Cally Plummer (2001) | (50-92) 0.54 |
| 4. | Megan Hosp (2002) | (53-99) 0.54 |
| 5. | Aubrey Ezell (2017) | (49-116) 0.42 |
| 6. | Aubrey Ezell (2015) | (47-114) 0.41 |
| 7. | Megan Laughlin (2007) | (42-106) 0.40 |
| 8. | Lynae Vanden Hull (2003) | (42-107) 0.39 |
| 9. | Aubrey Ezell (2016) | (41-106) 0.39 |
| 10. | Shonda Cole (2006) | (47-122) 0.39 |

DIGS

| # | Name (Year) | Digs |
|-----|------------------------------|------------|
| 1. | Mikaela Christiaansen (2014) | 535 |
| 2. | Aubrey Ezell (2017) | 527 |
| 3. | Hannah Lawing (2010) | 523 |
| 4. | Sarah Cline (2009) | 498 |
| 5. | Paige Wheeler (2011) | 475 |
| 6. | Jenna Hampton (2022) | 460 |
| 7. | Addie Bryant (2019) | 434 |
| 8. | Paige Wheeler (2012) | 414 |
| 9. | Aubrey Ezell (2018) | 406 |
| 10. | Mikaela Christiaansen (2013) | 386 |

DIGS PER SET (Min. 75 Sets)

| # | Name (Year) | (D-SP) D/S |
|-----|------------------------------|-----------------------|
| 1. | Hannah Lawing (2010) | (523-107) 4.89 |
| 2. | Sarah Cline (2009) | (498-109) 4.57 |
| 3. | Paige Wheeler (2011) | (475-104) 4.57 |
| 4. | Aubrey Ezell (2017) | (527-116) 4.54 |
| 5. | Mikaela Christiaansen (2014) | (535-123) 4.35 |
| 6. | Jenna Hampton (2022) | (460-106) 4.34 |
| 7. | Paige Wheeler (2012) | (414-106) 3.91 |
| 8. | Sarah Cline (2008) | (384-100) 3.84 |
| 9. | Addie Bryant (2019) | (434-114) 3.81 |
| 10. | Sarah Cline (2007) | (384-98) 3.76 |

SOLO BLOCKS

| # | Name (Year) | Solo Blocks |
|----|-----------------------------|-------------|
| 1. | Belita Salters (2007) | 33 |
| 2. | Ellie Ruprich (2022) | 29 |
| 3. | Ellie Ruprich (2021) | 27 |
| 4. | Mikayla Robinson (2019) | 26 |
| 5. | Megan Laughlin (2007) | 23 |
| | Mikayla Robinson (2018) | 23 |
| 7. | Oby Anadi (2022) | 20 |
| 8. | Darian Dozier (2015) | 18 |
| 9. | Nicole Miller (2005) | 17 |
| | Mikayla Shields (2017) | 17 |
| | Mikayla Robinson (2017) | 17 |

BLOCK ASSISTS

| # | Name (Year) | Block Assists |
|-----|-----------------------------|---------------|
| 1. | Darian Dozier (2014) | 127 |
| 2. | Darian Dozier (2013) | 107 |
| | Lauren Ford (2004) | 107 |
| 4. | Mikayla Robinson (2019) | 106 |
| 5. | Ellie Ruprich (2022) | 101 |
| 6. | Oby Anadi (2022) | 100 |
| 7. | Mikayla Robinson (2017) | 104 |
| 8. | Niece Curry (2002) | 99 |
| 9. | Claire Edwards (2019) | 98 |
| 10. | Belita Salters (2007) | 95 |
| | Nicole Miller (2004) | 95 |

TOTAL BLOCKS

| # | Name (Year) | Total Blocks |
|-----|-----------------------------|--------------|
| 1. | Darian Dozier (2014) | 141 |
| 2. | Mikayla Robinson (2019) | 132 |
| 3. | Ellie Ruprich (2022) | 130 |
| 4. | Belita Salters (2007) | 128 |
| 5. | Mikayla Robinson (2017) | 121 |
| 6. | Oby Anadi (2022) | 120 |
| 7. | Lauren Ford (2004) | 118 |
| 8. | Darian Dozier (2013) | 115 |
| 9. | Niece Curry (2002) | 114 |
| 10. | Ellie Ruprich (2021) | 112 |

BLOCKS PER SET (Min. 75 Sets)

| # | Name (Year) | (B-SP) B/S |
|-----|-----------------------------|-----------------------|
| 1. | Ellie Ruprich (2022) | (130-102) 1.27 |
| | Lauren Ford (2004) | (118-93) 1.27 |
| 3. | Belita Salters (2007) | (128-106) 1.21 |
| 4. | Darian Dozier (2014) | (141-120) 1.17 |
| | Mikayla Robinson (2019) | (132-113) 1.17 |
| 6. | Niece Curry (2002) | (114-99) 1.15 |
| 7. | Oby Anadi (2022) | (120-106) 1.13 |
| | Nicole Miller (2005) | (105-93) 1.13 |
| 9. | Nicole Miller (2004) | (106-96) 1.10 |
| 10. | Berna Dwyer (2002) | (102-93) 1.10 |
| | Ellie Ruprich (2021) | (112-102) 1.10 |

SERVE RECEPTIONS

| # | Name (Years) | Receptions |
|-----|--------------------------------|------------|
| 1. | Riley Whitesides (2022) | 762 |
| 2. | Hannah Lawing (2010) | 742 |
| 3. | Bethanie Thomas (2012) | 700 |
| 4. | Jess Vastine (2019) | 695 |
| 5. | Juliette Thévenin (2013) | 674 |
| 6. | Ivana Kujundzic (2007) | 667 |
| 7. | Lauren McCutcheon (2021) | 644 |
| 8. | Mikaela Christiaansen (2013) | 633 |
| 9. | Hannah Lawing (2009) | 627 |
| 10. | Juliette Thévenin (2012) | 624 |

SERVE RECEPTION PERCENTAGE (Min. 500 Receptions)

| # | Name (Years) | Pct. |
|-----|-------------------------|------|
| 1. | Bethanie Thomas (2012) | .967 |
| 2. | Kyla Manning (2021) | .965 |
| 3. | Jenna Hampton (2022) | .964 |
| | Megan Kirkland (2016) | .964 |
| 5. | Sarah Cline (2009) | .963 |
| 6. | Riley Whitesides (2022) | .962 |
| 7. | Addie Bryant (2019) | .961 |
| | Ivana Kujundzic (2007) | .961 |
| 9. | Ivana Kujundzic (2008) | .957 |
| 10. | Hannah Lawing (2008) | .956 |

POINTS

| # | Name (Year) | K-SA-BS-BA | Points |
|-----|--------------------------|--------------|--------|
| 1. | Shonda Cole (2006) | 703-47-15-76 | 803.0 |
| 2. | Juliette Thévenin (2013) | 466-16-1-36 | 501.0 |
| 3. | Mikayla Shields (2017) | 429-2-7-58 | 495.0 |
| 4. | Juliette Thévenin (2012) | 453-15-13-24 | 493.0 |
| 5. | Mikayla Shields (2019) | 379-40-7-59 | 484.5 |
| 6. | Shonda Cole (2005) | 414-8-13-72 | 471.0 |
| 7. | Ivana Kujundzic (2008) | 401-35-15-35 | 468.5 |
| 8. | Shonda Cole (2004) | 379-26-7-74 | 449.0 |
| 9. | Mikayla Shields (2018) | 362-29-9-51 | 425.5 |
| 10. | Niece Curry (2002) | 335-25-15-99 | 424.5 |

POINTS PER SET (Min. 75 Sets)

| # | Name (Year) | (PT-SP) P/S |
|-----|--------------------------|------------------|
| 1. | Shonda Cole (2006) | (803.0-122) 6.58 |
| 2. | Juliette Thévenin (2013) | (501.0-102) 4.91 |
| 3. | Shonda Cole (2004) | (449.0-94) 4.78 |
| 4. | Shonda Cole (2005) | (471.0-99) 4.76 |
| 5. | Juliette Thévenin (2012) | (493.0-105) 4.70 |
| 6. | Cally Plummer (2001) | (414.0-92) 4.50 |
| 7. | Niece Curry (2002) | (424.5-99) 4.29 |
| 8. | Cally Plummer (2002) | (376.0-88) 4.27 |
| | Mikayla Shields (2017) | (495.0-116) 4.27 |
| 10. | Mikayla Shields (2019) | (455.5-106) 4.25 |



SINGLE-SEASON RECORDS - RALLY-SCORING ERA

SETS PLAYED

| # | Name (Year) | Sets |
|-----|--|------|
| 1. | Mikaela Christiaansen (2014) <i>Alexcis Thomson (2006)</i> | 123 |
| 3. | Dinelia Concepcion (2006) <i>Shonda Cole (2006)</i> | 122 |
| 5. | Koko Atoa-Williams (2014) | 121 |
| 6. | Darian Dozier (2014) | 120 |
| 7. | Mikayla Shields (2017) <i>Courtney Koehler (2017)</i> <i>Aubrey Ezell (2017)</i> | 116 |
| 10. | <i>Kellie McNeil (2014)</i> <i>Mikayla Robinson (2017)</i> <i>Sarah Cline (2006)</i> | 115 |

** From 2001-2007, sets went to 30 points instead of 25
Current season stats in italics*

SINGLE-SEASON SEC RECORDS (SINCE 1991)

KILLS

| Rank | Name (Year) | Kills |
|------|----------------------------|-------|
| 1. | Shonda Cole (2006) | 495 |
| 2. | Juliette Thevenin (2012) | 295 |
| 3. | Kyla Manning (2020-21) | 273* |
| 4. | Ivana Kujundzic (2008) | 264 |
| 5. | Mikayla Shields (2017) | 263 |
| | Ivana Kujundzic (2007) | 263 |
| 7. | Riley Whitesides (2020-21) | 261* |
| 8. | Juliette Thevenin (2010) | 255 |
| 9. | Shonda Cole (2005) | 241 |
| 10. | Amy Iannocari (1994) | 238 |

KILLS PER SET (Min. 45 Sets)

| Rank | Name (Year) | (K-SP) K/S |
|------|--------------------------|---------------|
| 1. | Shonda Cole (2006) | (435-70) 5.95 |
| 2. | Juliette Thevenin (2012) | (295-67) 4.40 |
| 3. | Amy Iannocari (1994) | (238-55) 4.33 |
| 4. | Juliette Thevenin (2013) | (222-53) 4.19 |
| 5. | Heather Larkin (1997) | (194-47) 4.13 |
| 6. | Shonda Cole (2005) | (241-62) 3.89 |
| 7. | Kori Ermigarat (1994) | (222-57) 3.89 |
| 8. | Cally Plummer (2000) | (182-47) 3.87 |
| 9. | Berna Dwyer (2000) | (177-46) 3.85 |
| 10. | Shonda Cole (2004) | (207-54) 3.83 |

ATTACKS

| Rank | Name (Year) | Attacks |
|------|----------------------------|---------|
| 1. | Shonda Cole (2006) | 1,041 |
| 2. | Kyla Manning (2020-21) | 769* |
| 3. | Juliette Thevenin (2012) | 731 |
| 4. | Ivana Kujundzic (2007) | 728 |
| 5. | Ivana Kujundzic (2008) | 714 |
| 6. | Mikayla Shields (2017) | 684 |
| 7. | Juliette Thevenin (2010) | 679 |
| 8. | Riley Whitesides (2020-21) | 677* |
| 9. | Kyla Manning (2021) | 623 |
| 10. | Amy Iannocari (1994) | 603 |

HITTING PERCENTAGE (Min. 300 Attacks)

| Rank | Name (Year) | (K-E-A) Pct. |
|------|----------------------------|-------------------|
| 1. | Niece Curry (2002) | (181-34-350) .420 |
| 2. | Berna Dwyer (2002) | (165-40-328) .381 |
| 3. | Belita Salters (2008) | (223-57-447) .371 |
| 4. | Berna Dwyer (2000) | (177-46-356) .368 |
| 5. | Mikayla Shields (2019) | (229-53-516) .341 |
| 6. | Mikayla Robinson (2020-21) | (207-65-428) .332 |
| 7. | Sam Alban (2002) | (150-29-306) .330 |
| 8. | Heather Larkin (1994) | (136-38-301) .326 |
| 9. | Mikayla Robinson (2019) | (147-45-315) .324 |
| 10. | Belita Salters (2007) | (224-67-489) .321 |

ASSISTS

| Rank | Name (Year) | Assists |
|------|------------------------------|---------|
| 1. | Ashley Edlund (1995) | 831 |
| 2. | Bridget Denson-Dorman (2008) | 785 |
| 3. | Courtney Koehler (2017) | 706 |
| 4. | Aubrey Ezell (2015) | 677 |
| 5. | Courtney Koehler (2018) | 675 |
| 6. | Ashley Edlund (1996) | 655 |
| 7. | Megan Hosp (2002) | 650 |
| 8. | Ashley Edlund (1997) | 646 |
| 9. | Megan Hosp (2000) | 636 |
| 10. | Mallory Dixon (2020-21) | 634* |

ASSISTS PER SET (Min. 45 Sets)

| Rank | Name (Year) | (A-SP) A/S |
|------|-------------------------|----------------|
| 1. | Megan Hosp (2000) | (636-47) 13.53 |
| 2. | Ashley Edlund (1995) | (811-61) 13.29 |
| 3. | Ashley Edlund (1996) | (655-50) 13.10 |
| 4. | Ashley Edlund (1997) | (646-50) 12.92 |
| 5. | Megan Hosp (2002) | (650-53) 12.26 |
| 6. | Ashley Edlund (1998) | (596-52) 11.46 |
| 7. | Megan Hosp (1999) | (591-52) 11.37 |
| 8. | B. Denson-Dorman (2008) | (785-73) 10.75 |
| 9. | Kelly Morrow (1993) | (494-47) 10.51 |
| 10. | Aubrey Ezell (2015) | (677-67) 10.10 |

ACES

| Rank | Name (Year) | Aces |
|------|-------------------------|------|
| 1. | Cally Plummer (1998) | 50 |
| 2. | Aubrey Ezell (2015) | 37 |
| 3. | Aubrey Ezell (2018) | 35 |
| 4. | Megan Hosp (2002) | 34 |
| 5. | Cally Plummer (2002) | 32 |
| 6. | Shonda Cole (2006) | 29 |
| 7. | Camilla Covas (2020-21) | 27* |
| 8. | Mallory Dixon (2020-21) | 26* |
| 9. | Megan Laughlin (2007) | 25 |
| | Mikayla Shields (2019) | 25 |

ACES PER SET (Min. 45 Sets)

| Rank | Name (Year) | (A-SP) A/S |
|------|--------------------------|--------------|
| 1. | Cally Plummer (1998) | (50-52) 0.96 |
| 2. | Megan Hosp (2002) | (34-53) 0.64 |
| 3. | Aubrey Ezell (2015) | (37-67) 0.55 |
| 4. | Aubrey Ezell (2017) | (35-68) 0.51 |
| 5. | Heather Larkin (1997) | (23-47) 0.49 |
| | Cally Plummer (2000) | (23-47) 0.49 |
| 7. | Lynae Vanden Hull (2003) | (24-55) 0.44 |
| | Ashley Edlund (1997) | (22-50) 0.44 |
| 9. | Mikayla Shields (2019) | (25-61) 0.41 |
| 10. | Berna Dwyer (1999) | (21-52) 0.40 |

DIGS

| Rank | Name (Year) | Digs |
|------|------------------------------|------------|
| 1. | Mikaela Christiaansen (2014) | 337 |
| 2. | Aubrey Ezell (2017) | 332 |
| 3. | Hannah Lawing (2010) | 330 |
| 4. | Jenna Hampton (2022) | 317 |
| 5. | Paige Wheeler (2011) | 309 |
| 6. | Sarah Cline (2009) | 303 |
| 7. | Sarah Cline (2008) | 290 |
| 8. | Sarah Cline (2007) | 263 |
| | Addie Bryant (2019) | 263 |
| 10. | Alexcis Thomson (2006) | 249 |

DIGS PER SET (Min. 45 Sets)

| Rank | Name (Year) | (D-SP) D/S |
|------|------------------------------|----------------------|
| 1. | Fernanda Laires (1996) | (243-50) 4.86 |
| 2. | Hannah Lawing (2010) | (330-71) 4.65 |
| 3. | Aubrey Ezell (2017) | (332-72) 4.61 |
| 4. | Jenna Hampton (2022) | (317-70) 4.53 |
| 5. | Mikaela Christiaansen (2014) | (337-76) 4.43 |
| 6. | Paige Wheeler (2011) | (309-70) 4.41 |
| 7. | Sarah Cline (2009) | (303-70) 4.33 |
| 8. | Addie Bryant (2019) | (263-61) 4.31 |
| 9. | Fernanda Laires (1997) | (208-49) 4.24 |
| 10. | Kori Ermigarat (1995) | (221-53) 3.98 |

BLOCKS SOLO

| Rank | Name (Year) | Blocks Solo |
|------|-----------------------------|-------------|
| 1. | Ellie Ruprich (2021) | 20 |
| 2. | Ellie Ruprich (2022) | 19 |
| 3. | Mikayla Robinson (2019) | 18 |
| 4. | Belita Salters (2007) | 17 |
| 5. | DeeDee Fortman (1995) | 16 |
| 6. | Mikayla Robinson (2018) | 15 |
| | Ellie Ruprich (2020-21) | 15* |
| | Mikayla Robinson (2020-21) | 15* |
| 9. | Heather Larkin (1995) | 13 |
| | Libby Ralston (1991) | 13 |

BLOCK ASSISTS

| Rank | Name (Year) | Block Assists |
|------|-------------------------|---------------|
| 1. | Mikayla Robinson (2019) | 78 |
| 2. | Belita Salters (2007) | 77 |
| 3. | DeeDee Fortman (1995) | 75 |
| 4. | Ivana Kujundzic (2006) | 72 |
| 5. | Oby Anadi (2022) | 71 |
| 6. | Ellie Ruprich (2020-21) | 69* |
| 7. | Mikayla Robinson (2017) | 67 |
| | Lauren Ford (2004) | 67 |
| 9. | Darian Dozier (2014) | 66 |
| 10. | Ellie Ruprich (2021) | 64 |

TOTAL BLOCKS

| Rank | Name (Year) | Total Blocks |
|------|-------------------------|--------------|
| 1. | Mikayla Robinson (2019) | 96 |
| 2. | Belita Salters (2007) | 94 |
| 3. | DeeDee Fortman (1995) | 91 |
| 4. | Ellie Ruprich (2020-21) | 84* |
| | Ellie Ruprich (2021) | 84 |
| 6. | Oby Anadi (2022) | 83 |
| 7. | Ellie Ruprich (2022) | 82 |
| 8. | Mikayla Robinson (2017) | 79 |
| 9. | Ivana Kujundzic (2006) | 76 |
| 10. | Lauren Ford (2004) | 75 |

BLOCKS PER SET (Min. 45 Sets)

| Rank | Name (Year) | (B-SP) B/S |
|------|-------------------------|---------------------|
| 1. | DeeDee Fortman (1995) | (91-57) 1.60 |
| 2. | Mikayla Robinson (2019) | (96-61) 1.57 |
| 3. | Cally Plummer (2000) | (64-47) 1.36 |
| 4. | Lauren Ford (2004) | (76-56) 1.34 |
| 5. | Ellie Ruprich (2021) | (84-65) 1.29 |
| 6. | Cindy Robarge (1998) | (64-51) 1.25 |
| | Jennifer Guess (1993) | (60-48) 1.25 |
| 8. | Belita Salters (2007) | (94-76) 1.24 |
| | Heather Larkin (1994) | (59-49) 1.20 |
| 10. | Niece Curry (2002) | (63-53) 1.19 |
| | Oby Anadi (2022) | (83-70) 1.19 |

PLEASE NOTE: From 2001 through 2007, sets went to 30 points instead of 25.

1991-2001, the SEC season was 14 matches
2002-2005, the SEC season was 16 matches
2006-2012, the SEC season was 20 matches
2013-Present, the SEC season is 18 matches

* - IN 2020-21, THE SEC HELD A CONFERENCE-ONLY, 24-GAME SCHEDULE DUE TO THE COVID-19 PANDEMIC

SINGLE-SEASON SEC RECORDS - SIDEOUT ERA ONLY

KILLS

| Rank | Name (Year) | Kills |
|------|------------------------|-------|
| 1. | Amy Iannoccaro (1994) | 238 |
| 2. | Kori Ermigarat (1994) | 222 |
| 3. | Heather Larkin (1997) | 194 |
| 4. | Heather Larkin (1996) | 190 |
| 5. | Cally Plummer (2000) | 182 |
| 6. | Heather Larkin (1995) | 181 |
| 7. | Berna Dwyer (2000) | 177 |
| 8. | Fernanda Laires (1996) | 176 |
| 9. | Berna Dwyer (1999) | 172 |
| 10. | Cally Plummer (1998) | 172 |

**KILLS PER SET
(Min. 45 Sets)**

| Rank | Name (Year) | (K-SP) K/S |
|------|------------------------|---------------|
| 1. | Amy Iannoccaro (1994) | (238-55) 4.33 |
| 2. | Heather Larkin (1997) | (194-47) 4.13 |
| 3. | Kori Ermigarat (1994) | (222-57) 3.89 |
| 4. | Cally Plummer (2000) | (182-47) 3.87 |
| 5. | Berna Dwyer (2000) | (177-46) 3.85 |
| 6. | Heather Larkin (1996) | (190-50) 3.80 |
| 7. | Fernanda Laires (1996) | (176-50) 3.52 |
| 8. | Cally Plummer (1998) | (172-52) 3.31 |
| 9. | Berna Dwyer (1999) | (172-52) 3.31 |
| 10. | Crystal Moore (1997) | (147-46) 3.20 |

ATTACKS

| Rank | Name (Year) | Attacks |
|------|------------------------|---------|
| 1. | Amy Iannoccaro (1994) | 603 |
| 2. | Kori Ermigarat (1994) | 560 |
| 3. | Fernanda Laires (1996) | 510 |
| 4. | Berna Dwyer (1999) | 473 |
| 5. | Kori Ermigarat (1995) | 447 |
| 6. | Heather Larkin (1997) | 439 |
| 7. | Heather Larkin (1995) | 435 |
| 8. | Cally Plummer (2000) | 434 |
| 9. | Jodi Thompson (1993) | 433 |
| 10. | Lyndy Stevens (1995) | 429 |

**HITTING PERCENTAGE
(Min. 175 Attacks)**

| Rank | Name (Year) | (K-E-A) Pct. |
|------|-----------------------|-------------------|
| 1. | Berna Dwyer (2000) | (177-46-356) .368 |
| 2. | Heather Larkin (1994) | (136-38-301) .326 |
| 3. | Ashley Edlund (1995) | (74-13-194) .314 |
| 4. | Heather Larkin (1997) | (194-60-439) .305 |
| 5. | Libby Ralston (1991) | (87-32-182) .302 |
| 6. | Heather Larkin (1996) | (190-66-416) .298 |
| 7. | Lori Drost (1997) | (103-30-249) .293 |
| 8. | Sam Alban (2000) | (103-38-222) .293 |
| 9. | Cindy Robarge (1995) | (157-57-347) .288 |
| 10. | Katie Gerst (1994) | (147-38-384) .284 |

ASSISTS

| Rank | Name (Year) | Assists |
|------|----------------------|---------|
| 1. | Ashley Edlund (1995) | 811 |
| 2. | Ashley Edlund (1996) | 655 |
| 3. | Ashley Edlund (1997) | 646 |
| 4. | Megan Hosp (2000) | 636 |
| 5. | Ashley Edlund (1998) | 596 |
| 6. | Megan Hosp (1999) | 591 |
| 7. | Kelly Morrow (1993) | 494 |
| 8. | Jodi Thompson (1992) | 423 |
| 9. | Jodi Thompson (1994) | 403 |
| 10. | Jodi Thompson (1991) | 382 |

**ASSISTS PER SET
(Min. 45 Sets)**

| Rank | Name (Year) | (A-SP) A/S |
|------|----------------------|----------------|
| 1. | Megan Hosp (2000) | (636-47) 13.53 |
| 2. | Ashley Edlund (1995) | (811-61) 13.29 |
| 3. | Ashley Edlund (1996) | (655-50) 13.10 |
| 4. | Ashley Edlund (1997) | (646-50) 12.92 |
| 5. | Ashley Edlund (1998) | (596-52) 11.46 |
| 6. | Megan Hosp (1999) | (591-52) 11.37 |
| 7. | Kelly Morrow (1993) | (494-47) 10.51 |
| 8. | Jodi Thompson (1992) | (423-49) 8.63 |
| 9. | Jodi Thompson (1991) | (382-49) 7.79 |
| 10. | Jodi Thompson (1994) | (403-55) 7.33 |

ACES

| Rank | Name (Year) | Aces |
|------|-----------------------|------|
| 1. | Cally Plummer (1998) | 50 |
| 2. | Heather Larkin (1997) | 23 |
| 3. | Cally Plummer (1998) | 23 |
| 4. | Ashley Edlund (1997) | 22 |
| 5. | Berna Dwyer (1999) | 21 |
| 6. | Ashley Edlund (1995) | 20 |
| 7. | Ashley Edlund (1998) | 19 |
| 8. | Sara Heri (1998) | 19 |
| 9. | Cary Beeson (1995) | 18 |
| 10. | Heather Larkin (1995) | 17 |

ACES PER SET (Min. 45 Sets)

| Rank | Name (Year) | (A-SP) A/S |
|------|------------------------|--------------|
| 1. | Cally Plummer (1998) | (50-52) 0.96 |
| 2. | Heather Larkin (1997) | (23-47) 0.49 |
| 3. | Cally Plummer (2000) | (23-47) 0.49 |
| 4. | Ashley Edlund (1997) | (22-50) 0.44 |
| 5. | Berna Dwyer (1999) | (21-52) 0.40 |
| 6. | Sarah Heri (1998) | (19-51) 0.37 |
| 7. | Ashley Edlund (1998) | (19-52) 0.37 |
| 8. | Crystal Moore (1997) | (16-46) 0.35 |
| 9. | Ashley Edlund (1995) | (20-61) 0.33 |
| 10. | Fernanda Laires (1997) | (16-49) 0.33 |

DIGS

| Rank | Name (Year) | Digs |
|------|------------------------|------|
| 1. | Fernanda Laires (1996) | 243 |
| 2. | Shani Abshier (1995) | 228 |
| 3. | Kori Ermigarat (1995) | 221 |
| 4. | Kori Ermigarat (1994) | 221 |
| 5. | Fernanda Laires (1997) | 208 |
| 6. | Amy Iannoccaro (1994) | 201 |
| 7. | Shani Abshier (1996) | 196 |
| 8. | Ashley Edlund (1995) | 192 |
| 9. | Katie Gerst (1994) | 175 |
| 10. | Cally Plummer (2000) | 174 |

DIGS PER SET (Min. 45 Sets)

| Rank | Name (Year) | (D-SP) D/S |
|------|------------------------|---------------|
| 1. | Fernanda Laires (1996) | (243-50) 4.86 |
| 2. | Fernanda Laires (1997) | (208-49) 4.24 |
| 3. | Kori Ermigarat (1995) | (221-53) 3.98 |
| 4. | Shani Abshier (1996) | (228-50) 3.92 |
| 5. | Kori Ermigarat (1994) | (221-57) 3.88 |
| 6. | Shani Abshier (1995) | (228-61) 3.74 |
| 7. | Megan Hosp (2000) | (174-47) 3.70 |
| 8. | Amy Iannoccaro (1994) | (201-55) 3.65 |
| 9. | Ashley Edlund (1995) | (192-61) 3.15 |
| 10. | Amy Iannoccaro (1993) | (150-48) 3.13 |

BLOCKS SOLO

| Rank | Name (Year) | Blocks Solo |
|------|-------------------------|-------------|
| 1. | DeeDee Fortman (1995) | 16 |
| 2. | Heather Larkin (1995) | 13 |
| 3. | Libby Ralston (1991) | 13 |
| 4. | Heather Larkin (1997) | 12 |
| 5. | Danika Taylor (1999) | 12 |
| 6. | Sam Alban (2000) | 10 |
| 7. | Heather Larkin (1994) | 10 |
| 8. | Jennifer Guess (1993) | 10 |
| 9. | Cindy Robarge (1998) | 9 |
| 10. | Berna Dwyer (1999) | 8 |
| | Heather Larkin (1996) | 8 |
| | Katie Gerst (1994) | 8 |
| | Amy Collinsworth (1993) | 8 |

BLOCK ASSISTS

| Rank | Name (Year) | Block Assists |
|------|-----------------------|---------------|
| 1. | DeeDee Fortman (1995) | 75 |
| 2. | Cally Plummer (2000) | 59 |
| 3. | Cindy Robarge (1998) | 55 |
| 4. | Heather Larkin (1995) | 55 |
| 5. | DeeDee Fortman (1997) | 53 |
| 6. | Katie Gerst (1994) | 52 |
| 7. | Danika Taylor (1998) | 51 |
| 8. | Jennifer Guess (1993) | 50 |
| 9. | Lori Drost (1996) | 49 |
| 10. | Heather Larkin (1994) | 49 |

TOTAL BLOCKS

| Rank | Name (Year) | Total Blocks |
|------|-----------------------|--------------|
| 1. | DeeDee Fortman (1995) | 91 |
| 2. | Heather Larkin (1995) | 68 |
| 3. | Cally Plummer (2000) | 64 |
| 4. | Cindy Robarge (1998) | 64 |
| 5. | Katie Gerst (1994) | 60 |
| 6. | Jennifer Guess (1993) | 60 |
| 7. | DeeDee Fortman (1997) | 59 |
| 8. | Heather Larkin (1994) | 59 |
| 9. | Danika Taylor (1998) | 57 |
| 10. | Berna Dwyer (1999) | 56 |
| | Lori Drost (1996) | 56 |

BLOCKS PER SET (Min. 45 Sets)

| Rank | Name (Year) | (B-SP) B/S |
|------|-----------------------|--------------|
| 1. | DeeDee Fortman (1995) | (91-57) 1.60 |
| 2. | Cally Plummer (2000) | (64-47) 1.36 |
| 3. | Cindy Robarge (1998) | (64-51) 1.25 |
| 4. | Jennifer Guess (1993) | (60-48) 1.25 |
| 5. | Heather Larkin (1994) | (59-49) 1.20 |
| 6. | DeeDee Fortman (1997) | (59-50) 1.18 |
| 7. | Heather Larkin (1995) | (68-59) 1.15 |
| 8. | Heather Larkin (1997) | (53-47) 1.13 |
| 9. | Lori Drost (1996) | (56-50) 1.12 |
| 10. | Danika Taylor (1998) | (57-52) 1.10 |

PLEASE NOTE: South Carolina joined the Southeastern Conference starting in the 1991 season. The conference schedule consisted of 14 matches.

SINGLE-SEASON SEC RECORDS - RALLY SCORING ERA ONLY

KILLS

| # | Name (Year) | Kills |
|-----|----------------------------|-------|
| 1. | Shonda Cole (2006) | 495 |
| 2. | Juliette Thevenin (2012) | 295 |
| 3. | Kyla Manning (2020-21) | 273* |
| 4. | Ivana Kujundzic (2008) | 264 |
| 5. | Mikayla Shields (2017) | 263 |
| | Ivana Kujundzic (2007) | 263 |
| 7. | Riley Whitesides (2020-21) | 261* |
| 8. | Juliette Thevenin (2010) | 255 |
| 9. | Shonda Cole (2005) | 241 |
| 10. | Kyla Manning (2021) | 232 |

KILLS PER SET (Min. 45 Sets)

| # | Name (Year) | (K-SP) K/S |
|-----|--------------------------|---------------|
| 1. | Shonda Cole (2006) | (435-70) 5.95 |
| 2. | Juliette Thevenin (2012) | (295-67) 4.40 |
| 3. | Juliette Thevenin (2013) | (222-53) 4.19 |
| 4. | Shonda Cole (2005) | (241-62) 3.89 |
| 5. | Shonda Cole (2004) | (207-54) 3.83 |
| 6. | Mikayla Shields (2019) | (229-61) 3.75 |
| 7. | Mikayla Shields (2017) | (263-72) 3.65 |
| 8. | Kyla Manning (2021) | (232-64) 3.62 |
| 9. | Juliette Thevenin (2010) | (255-71) 3.59 |
| 10. | Ivana Kujundzic (2008) | (264-74) 3.57 |

ATTACKS

| # | Name (Year) | Attacks |
|-----|----------------------------|---------|
| 1. | Shonda Cole (2006) | 1,041 |
| 2. | Kyla Manning (2020-21) | 769* |
| 3. | Juliette Thevenin (2012) | 731 |
| 4. | Ivana Kujundzic (2007) | 728 |
| 5. | Ivana Kujundzic (2008) | 714 |
| 6. | Mikayla Shields (2017) | 684 |
| 7. | Juliette Thevenin (2010) | 679 |
| 8. | Riley Whitesides (2020-21) | 677* |
| 9. | Kyla Manning (2021) | 623 |
| 10. | Koko Atoa-Williams (2014) | 594 |

HITTING PERCENTAGE (Min. 300 Attacks)

| # | Name (Year) | (K-E-A) Pct. |
|-----|----------------------------|-------------------|
| 1. | Niece Curry (2002) | (181-34-350) .420 |
| 2. | Berna Dwyer (2002) | (165-40-328) .381 |
| 3. | Belita Salters (2008) | (223-57-447) .371 |
| 4. | Mikayla Shields (2019) | (229-53-516) .341 |
| 5. | Mikayla Robinson (2020-21) | (207-65-428) .332 |
| 6. | Sam Alban (2002) | (150-29-306) .330 |
| 7. | Mikayla Robinson (2019) | (147-45-315) .324 |
| 8. | Belita Salters (2007) | (224-67-489) .321 |
| 9. | Darian Dozier (2015) | (84-34-329) .313 |
| 10. | Mikayla Robinson (2018) | (148-49-328) .302 |

ASSISTS

| # | Name (Year) | Assists |
|-----|------------------------------|---------|
| 1. | Bridget Denson-Dorman (2008) | 785 |
| 2. | Courtney Koehler (2017) | 706 |
| 3. | Aubrey Ezell (2015) | 677 |
| 4. | Courtney Koehler (2018) | 675 |
| 5. | Megan Hosp (2002) | 650 |
| 6. | Mallory Dixon (2020-21) | 634* |
| 7. | Taylor Bruns (2012) | 616 |
| 8. | Taylor Bruns (2011) | 599 |
| 9. | Courtney Koehler (2019) | 582 |
| 10. | Bridget Denson-Dorman (2009) | 533 |

ASSISTS PER SET (Min. 45 Sets)

| # | Name (Year) | (A-SP) A/S |
|-----|------------------------------|----------------|
| 1. | Megan Hosp (2002) | (650-53) 12.26 |
| 2. | Bridget Denson-Dorman (2008) | (785-73) 10.75 |
| 3. | Aubrey Ezell (2015) | (677-67) 10.10 |
| 4. | Courtney Koehler (2018) | (675-68) 9.93 |
| 5. | Courtney Koehler (2017) | (706-72) 9.81 |
| 6. | Taylor Bruns (2012) | (616-64) 9.62 |
| 7. | Katelyn Panzau (2003) | (490-51) 9.61 |
| 8. | Courtney Koehler (2019) | (582-61) 9.54 |
| 9. | Katelyn Panzau (2004) | (499-56) 8.91 |
| 10. | Taylor Bruns (2011) | (599-69) 8.68 |

SERVICE ACES

| # | Name (Year) | Aces |
|-----|--------------------------|------|
| 1. | Aubrey Ezell (2015) | 37 |
| 2. | Aubrey Ezell (2018) | 35 |
| 3. | Megan Hosp (2002) | 34 |
| 4. | Cally Plummer (2002) | 32 |
| 5. | Shonda Cole (2006) | 29 |
| 6. | Camilla Covas (2020-21) | 27* |
| 7. | Mallory Dixon (2020-21) | 26* |
| 8. | Megan Laughlin (2007) | 25 |
| 9. | Mikayla Shields (2019) | 25 |
| 10. | Aubrey Ezell (2017) | 24 |
| | Lynae Vanden Hull (2003) | 24 |
| | Kyla Manning (2020-21) | 24* |

ACES PER SET (Min. 45 Sets)

| # | Name (Year) | (A-SP) A/S |
|-----|--------------------------|--------------|
| 1. | Megan Hosp (2002) | (34-53) 0.64 |
| 2. | Aubrey Ezell (2015) | (37-67) 0.55 |
| 3. | Aubrey Ezell (2018) | (35-68) 0.51 |
| 4. | Lynae Vanden Hull (2003) | (24-55) 0.44 |
| 5. | Mikayla Shields (2019) | (25-61) 0.41 |
| 6. | Shonda Cole (2006) | (29-70) 0.38 |
| 7. | Camilla Covas (2020-21) | (27-74) 0.36 |
| 8. | Megan Laughlin (2007) | (25-76) 0.33 |
| | Aubrey Ezell (2017) | (24-72) 0.33 |
| 10. | Lynae Vanden Hull (2004) | (16-50) 0.32 |

DIGS

| # | Name (Year) | Digs |
|-----|------------------------------|------|
| 1. | Mikaela Christiaansen (2014) | 337 |
| 2. | Aubrey Ezell (2017) | 332 |
| 3. | Hannah Lawing (2010) | 330 |
| 4. | Jenna Hampton (2022) | 317 |
| 5. | Paige Wheeler (2011) | 309 |
| 6. | Sarah Cline (2009) | 303 |
| 7. | Sarah Cline (2008) | 290 |
| 8. | Sarah Cline (2007) | 263 |
| | Addie Bryant (2019) | 263 |
| 10. | Alexcis Thomson (2006) | 249 |

DIGS PER SET (Min. 45 Sets)

| # | Name (Year) | (D-SP) D/S |
|-----|------------------------------|---------------|
| 1. | Hannah Lawing (2010) | (330-71) 4.65 |
| 2. | Aubrey Ezell (2017) | (332-72) 4.61 |
| 3. | Jenna Hampton (2022) | (317-70) 4.53 |
| 4. | Mikaela Christiaansen (2014) | (337-76) 4.43 |
| 5. | Paige Wheeler (2011) | (309-70) 4.41 |
| 6. | Sarah Cline (2009) | (303-70) 4.33 |
| 7. | Addie Bryant (2019) | (263-61) 4.31 |
| 8. | Sarah Cline (2008) | (290-74) 3.92 |
| 9. | Sarah Cline (2007) | (263-68) 3.87 |
| 10. | Yajaira Cadet (2002) | (200-52) 3.85 |

SOLO BLOCKS

| # | Name (Year) | Solo Blocks |
|----|----------------------------|-------------|
| 1. | Ellie Ruprich (2021) | 20 |
| 2. | Ellie Ruprich (2022) | 19 |
| 3. | Mikayla Robinson (2019) | 18 |
| 4. | Belita Salters (2007) | 17 |
| 5. | Mikayla Robinson (2018) | 15 |
| | Ellie Ruprich (2020-21) | 15* |
| | Mikayla Robinson (2020-21) | 15* |
| 8. | Mikayla Robinson (2017) | 12 |
| | Darian Dozier (2015) | 12 |
| | Oby Anadi (2022) | 12 |

BLOCK ASSISTS

| # | Name (Year) | Block Assists |
|-----|-------------------------|---------------|
| 1. | Mikayla Robinson (2019) | 78 |
| 2. | Belita Salters (2007) | 77 |
| 3. | Ivana Kujundzic (2006) | 72 |
| 4. | Oby Anadi (2022) | 71 |
| 5. | Ellie Ruprich (2020-21) | 69* |
| 6. | Mikayla Robinson (2017) | 67 |
| | Lauren Ford (2004) | 67 |
| 8. | Darian Dozier (2014) | 66 |
| 9. | Ellie Ruprich (2021) | 64 |
| 10. | Ellie Ruprich (2022) | 63 |

TOTAL BLOCKS

| # | Name (Year) | Total Blocks |
|-----|-------------------------|--------------|
| 1. | Mikayla Robinson (2019) | 96 |
| 2. | Belita Salters (2007) | 94 |
| 3. | Ellie Ruprich (2020-21) | 84* |
| | Ellie Ruprich (2021) | 84 |
| 5. | Oby Anadi (2022) | 83 |
| 6. | Ellie Ruprich (2022) | 82 |
| 7. | Mikayla Robinson (2017) | 79 |
| 8. | Ivana Kujundzic (2006) | 76 |
| 9. | Lauren Ford (2004) | 75 |
| 10. | Darian Dozier (2014) | 74 |

BLOCKS PER SET (Min. 45 Sets)

| # | Name (Year) | (B-SP) B/S |
|----|-------------------------|--------------|
| 1. | Mikayla Robinson (2019) | (96-60) 1.57 |
| 2. | Lauren Ford (2004) | (76-56) 1.34 |
| 3. | Ellie Ruprich (2021) | (84-65) 1.29 |
| 4. | Belita Salters (2007) | (94-76) 1.24 |
| 5. | Oby Anadi (2022) | (83-70) 1.19 |
| | Niece Curry (2002) | (63-53) 1.19 |
| 7. | Ellie Ruprich (2022) | (82-70) 1.17 |
| 8. | Nicole Miller (2004) | (65-56) 1.16 |
| 9. | Mikayla Robinson (2017) | (79-72) 1.10 |
| | Darian Dozier (2015) | (64-58) 1.10 |
| | Berna Dwyer (2002) | (55-50) 1.10 |

POINTS

| # | Name (Year) | K-SA-BS-BA | Points |
|-----|----------------------------|--------------|--------|
| 1. | Shonda Cole (2006) | 435-29-8-45 | 494.5 |
| 2. | Juliette Thevenin (2012) | 295-10-11-12 | 322.0 |
| 3. | Kyla Manning (2020-21) | 273-24-6-21 | 313.5* |
| 4. | Ivana Kujundzic (2008) | 264-23-7-27 | 307.5 |
| 5. | Mikayla Shields (2017) | 263-15-8-33 | 302.5 |
| 6. | Ivana Kujundzic (2007) | 263-15-4-29 | 296.5 |
| 7. | Riley Whitesides (2020-21) | 261-11-5-32 | 293.0* |
| 8. | Juliette Thevenin (2010) | 255-22-5-18 | 291.0 |
| 9. | Belita Salters (2007) | 224-0-17-77 | 279.5 |
| 10. | Mikayla Shields (2019) | 229-25-5-39 | 278.5 |

POINTS PER SET (Min. 45 Sets)

| # | Name (Year) | (PT-SP) P/S |
|-----|--------------------------|-----------------|
| 1. | Shonda Cole (2006) | (494.5-77) 6.42 |
| 2. | Juliette Thevenin (2012) | (322.0-67) 4.81 |
| 3. | Shonda Cole (2004) | (248.0-54) 4.59 |
| 4. | Mikayla Shields (2019) | (278.5-61) 4.57 |
| 5. | Juliette Thevenin (2013) | (241.0-53) 4.55 |
| 6. | Shonda Cole (2005) | (276.0-62) 4.45 |
| 7. | Niece Curry (2002) | (230.5-53) 4.35 |
| 8. | Mikayla Shields (2017) | (302.5-72) 4.20 |
| 9. | Berna Dwyer (2002) | (209.5-50) 4.19 |
| 10. | Ivana Kujundzic (2008) | (307.5-74) 4.16 |

*NOTE: From 2001 to 2007, sets went to 30 points instead of 25.
2002-2005, the SEC season was 16 matches
2006-2012, the SEC season was 20 matches
2013-Present, the SEC season is 18 matches

* IN 2020-21, THE SEC HELD A CONFERENCE-ONLY, 24-GAME SCHEDULE DUE TO THE COVID-19 PANDEMIC.

Current season stats in *italics*

YEAR-BY-YEAR STAT PERCENTAGE LEADERS

KILL SHARES*

| YEAR | NAME | INDIV. | TEAM | PCT. |
|-------------|--------------------|------------|-------------|-------------|
| 1984 | Lori Rowe | 346 | 1493 | 23.1 |
| 1985 | Lori Rowe | 459 | 1554 | 29.3 |
| 1986 | Lori Rowe | 497 | 1625 | 30.5 |
| 1987 | Diane Denton | 357 | 1462 | 24.4 |
| 1988 | Kim DeNeve | 380 | 1917 | 19.8 |
| 1989 | S. Pflughaupt | 305 | 1368 | 17.9 |
| 1990 | Lora Myers | 484 | 1813 | 26.6 |
| 1991 | Caryn Case | 391 | 1566 | 24.9 |
| 1992 | Diane Mitchell | 276 | 1406 | 19.6 |
| 1993 | Jennifer Guess | 324 | 1542 | 21.0 |
| 1994 | Amy Iannocari | 542 | 2022 | 26.8 |
| 1995 | Kori Ermigarat | 365 | 1727 | 21.1 |
| 1996 | Heather Larkin | 368 | 1656 | 22.2 |
| 1997 | Heather Larkin | 380 | 1654 | 22.9 |
| 1998 | Cally Plummer | 353 | 1674 | 21.1 |
| 1999 | Berna Dwyer | 300 | 1376 | 21.8 |
| 2000 | Berna Dwyer | 319 | 1674 | 18.5 |
| 2001 | Cally Plummer | 339 | 1499 | 22.6 |
| 2002 | Niece Curry | 335 | 1601 | 20.9 |
| 2003 | Lynae Vanden Hull | 314 | 1569 | 20.0 |
| 2004 | Shonda Cole | 379 | 1363 | 27.8 |
| 2005 | Shonda Cole | 414 | 1436 | 28.8 |
| 2006 | Shonda Cole | 703 | 1826 | 38.4 |
| 2007 | Ivana Kujundzic | 349 | 1620 | 21.5 |
| 2008 | Ivana Kujundzic | 401 | 1822 | 26.3 |
| 2009 | Ivana Kujundzic | 295 | 1429 | 20.6 |
| 2010 | Juliette Thévenin | 350 | 1323 | 26.4 |
| 2011 | Juliette Thévenin | 321 | 1378 | 23.2 |
| 2012 | Juliette Thévenin | 453 | 1486 | 30.4 |
| 2013 | Juliette Thévenin | 466 | 1377 | 33.8 |
| 2014 | Taylr McNeil | 324 | 1456 | 22.2 |
| 2015 | Dessaa Legros | 349 | 1464 | 23.8 |
| 2016 | Mikayla Shields | 341 | 1360 | 25.1 |
| 2017 | Mikayla Shields | 429 | 1419 | 30.2 |
| 2018 | Mikayla Shields | 362 | 1411 | 25.6 |
| 2019 | Mikayla Shields | 405 | 1469 | 27.5 |
| 20-21 | Kyla Manning | 273 | 1074 | 25.4 |
| 2021 | Kyla Manning | 357 | 1303 | 27.3 |
| 2022 | Lauren McCutcheon | 272 | 1300 | 20.9 |

DIG SHARES*

| YEAR | NAME | INDIV. | TEAM | PCT. |
|-------------|----------------------|------------|-------------|-------------|
| 1984 | Teri Montoya | 289 | 1333 | 21.7 |
| 1985 | Colleen McKenzie | 194 | 1156 | 16.8 |
| 1986 | Diane Denton | 300 | 1234 | 24.3 |
| 1987 | Diane Denton | 525 | 1796 | 29.2 |
| 1988 | Diane Denton | 474 | 2271 | 20.9 |
| 1989 | Deana Hagaman | 288 | 1506 | 19.1 |
| 1990 | Caryn Case | 388 | 1844 | 21.0 |
| 1991 | Caryn Case | 309 | 1534 | 20.1 |
| 1992 | Jodi Thompson | 362 | 2044 | 17.7 |
| 1993 | Jodi Thompson | 382 | 2078 | 18.4 |
| 1994 | Kori Ermigarat | 479 | 2429 | 19.7 |
| 1995 | Kori Ermigarat | 441 | 2095 | 21.0 |
| 1996 | Fernanda Laires | 470 | 1921 | 24.5 |
| 1997 | Fernanda Laires | 369 | 1818 | 20.3 |
| 1998 | Milica Perovic | 280 | 1624 | 17.2 |
| 1999 | Crystal Moore | 261 | 1443 | 18.1 |
| 2000 | Megan Hosp | 337 | 1780 | 18.9 |
| 2001 | Cally Plummer | 256 | 1326 | 19.3 |
| 2002 | Yajaira Cadet | 320 | 1457 | 21.9 |
| 2003 | Sarah Morgan | 264 | 1563 | 16.9 |
| 2004 | Sarah Morgan | 267 | 1382 | 19.3 |
| 2005 | Sarah Morgan | 261 | 1394 | 18.7 |
| 2006 | Alexcis Thomson | 385 | 1770 | 21.8 |
| 2007 | Sarah Cline | 368 | 1827 | 20.1 |
| 2008 | Sarah Cline | 384 | 1684 | 22.8 |
| 2009 | Sarah Cline | 498 | 1757 | 28.3 |
| 2010 | Hannah Lawing | 523 | 1617 | 32.3 |
| 2011 | Paige Wheeler | 475 | 1745 | 27.2 |
| 2012 | Paige Wheeler | 414 | 1604 | 25.8 |
| 2013 | M. Christiaansen | 386 | 1482 | 26.0 |
| 2014 | M. Christiaansen | 535 | 1832 | 29.2 |
| 2015 | Megan Kirkland | 328 | 1671 | 19.6 |
| 2016 | Megan Kirkland | 349 | 1413 | 24.7 |
| 2017 | Aubrey Ezell | 527 | 1542 | 34.2 |
| 2018 | Aubrey Ezell | 406 | 1453 | 27.9 |
| 2019 | Addie Bryant | 434 | 1479 | 29.3 |
| 20-21 | Camilla Covas | 232 | 1071 | 21.7 |
| 2021 | Morgan Carter | 299 | 1243 | 24.0 |
| 2022 | Jenna Hampton | 460 | 1079 | 35.3 |

TOTAL BLOCK SHARES*

| YEAR | NAME | INDIV. | TEAM | PCT. |
|-------------|----------------------|------------|--------------|-------------|
| 1984 | Lorri Anderson | 124 | 330 | 37.6 |
| 1985 | Lori Rowe | 151 | 295.5 | 51.1 |
| 1986 | S. Pflughaupt | 143 | 317 | 45.1 |
| 1987 | S. Pflughaupt | 153 | 266.5 | 57.4 |
| 1988 | S. Pflughaupt | 270 | 452 | 59.7 |
| 1989 | S. Pflughaupt | 159 | 260.5 | 61.0 |
| 1990 | Libby Ralston | 171 | 383 | 44.6 |
| 1991 | Amy Collinsworth | 166 | 411 | 40.4 |
| 1992 | Jennifer Guess | 98 | 274 | 35.8 |
| 1993 | Jennifer Guess | 131 | 285.5 | 45.9 |
| 1994 | Katie Gerst | 128 | 315 | 40.6 |
| 1995 | Heather Larkin | 120 | 304 | 39.5 |
| 1996 | Lori Drost | 111 | 238.5 | 46.5 |
| 1997 | Dee Dee Fortman | 109 | 236 | 46.2 |
| 1998 | Danika Taylor | 124 | 264 | 46.9 |
| 1999 | Danika Taylor | 114 | 225.5 | 50.6 |
| 2000 | Sam Alban | 102 | 257.5 | 39.6 |
| 2001 | Sam Alban | 67 | 193.5 | 34.6 |
| 2002 | Niece Curry | 114 | 257.5 | 44.3 |
| 2003 | Lauren Ford | 97 | 246 | 39.9 |
| 2004 | Lauren Ford | 118 | 256 | 46.1 |
| 2005 | Nicole Miller | 105 | 301.5 | 34.8 |
| 2006 | Belita Salters | 104 | 296 | 35.1 |
| 2007 | Belita Salters | 128 | 245 | 52.2 |
| 2008 | Belita Salters | 87 | 193 | 45.1 |
| 2009 | Teresa Stenlund | 48 | 134 | 35.8 |
| 2010 | Teresa Stenlund | 69 | 167 | 41.3 |
| 2011 | Teresa Stenlund | 73 | 146.5 | 49.8 |
| 2012 | Cara Howley | 72 | 189 | 38.1 |
| 2013 | Darian Dozier | 115 | 235.5 | 48.8 |
| 2014 | Darian Dozier | 141 | 285 | 49.5 |
| 2015 | Darian Dozier | 104 | 235 | 44.3 |
| 2016 | Alicia Starr | 80 | 245 | 32.6 |
| 2017 | Mikayla Robinson | 121 | 252.5 | 47.9 |
| 2018 | Mikayla Robinson | 99 | 204 | 48.5 |
| 2019 | Mikayla Robinson | 132 | 273 | 48.4 |
| 20-21 | Ellie Ruprich | 84 | 173 | 48.5 |
| 2021 | Ellie Ruprich | 112 | 236.5 | 47.3 |
| 2022 | Ellie Ruprich | 130.0 | 278.5 | 46.6 |

* - To calculate a player's share of a particular stat, their personal single-season total is divided by the team's total to find the percentage they are responsible for.

INDIVIDUAL MATCH RECORDS - ALL-TIME

KILLS

3-SET MATCHES

| Rank | Name | Opponent (Date) | Kills |
|------|-------------------|-------------------------------|-------|
| 1. | Shonda Cole | Georgia (11/15/2006) | 27 |
| 2. | Amy Iannocari | Kentucky (10/30/1994) | 23 |
| 3. | Shonda Cole | Arkansas (10/27/2006) | 22 |
| 4. | Juliette Thévenin | Montana (8/26/2011) | 21 |
| | Cally Plummer | LSU (9/22/2000) | 21 |
| | Heather Larkin | North Carolina St. (9/6/1997) | 21 |
| | Shani Abshier | Kentucky (11/17/1996) | 21 |
| | Lori Rowe | South Florida (10/7/1983) | 21 |
| | Lori Rowe | Appalachian St. (9/17/1983) | 21 |
| 10. | Juliette Thévenin | FIU (8/30/2013) | 20 |
| | Juliette Thévenin | Western Carolina (9/20/2013) | 20 |

4-SET MATCHES

| Rank | Name | Opponent (Date) | Kills |
|------|-----------------------------|------------------------------------|-------|
| 1. | Shonda Cole | Florida (9/17/2006) | 35 |
| 2. | Shonda Cole | College of Charleston (11/22/2006) | 29 |
| | Shonda Cole | Tennessee (11/12/2006) | 29 |
| 4. | Hannah Lawing | Harvard (9/12/2009) | 28 |
| | Amy Iannocari | Florida (11/13/1994) | 28 |
| 6. | Lori Rowe | Tennessee Tech (9/30/1983) | 26 |
| | Dessaa Legros | Tennessee (10/28/2016) | 26 |
| | Mikayla Shields | Duke (9/2/2017) | 26 |
| | Juliette Thévenin | Robert Morris (9/21/2013) | 26 |
| 10. | 4x, Last: Juliette Thévenin | Ole Miss (10/20/2013) | 25 |

5-SET MATCHES

| Rank | Name | Opponent (Date) | Kills |
|------|-------------------|-------------------------|-------|
| 1. | Shonda Cole | TCU (8/25/2006) | 37 |
| 2. | Shonda Cole | Auburn (9/15/2006) | 36 |
| | Shonda Cole | Clemson (8/31/2006) | 36 |
| 4. | Shonda Cole | St. John's (9/8/2006) | 32 |
| | Lori Rowe | Louisville (10/28/1983) | 32 |
| 6. | Shonda Cole | Alabama (10/1/2006) | 31 |
| 7. | Juliette Thévenin | Clemson (9/6/2013) | 30 |
| 8. | Mikayla Shields | Missouri (11/8/2017) | 29 |
| 9. | Marija Milosevic | Georgia (10/30/2005) | 28 |
| | Lori Rowe | Memphis (11/22/1986) | 28 |
| | Lori Rowe | Georgia (10/1/1983) | 28 |

ATTACKS

3-SET MATCHES

| Rank | Name | Opponent (Date) | Attacks |
|------|-------------------|---------------------------|---------|
| 1. | Cally Plummer | Tennessee (11/3/2000) | 54 |
| 2. | Amy Iannocari | Kentucky (10/30/1994) | 53 |
| 3. | Shonda Cole | Kentucky (10/8/2006) | 52 |
| 4. | Juliette Thévenin | Montana (8/26/2011) | 50 |
| | Kori Ermigarat | Xavier (9/1/1995) | 50 |
| 6. | Shonda Cole | Charleston (9/15/05) | 47 |
| | Lyndy Stevens | Kentucky (10/20/95) | 47 |
| 8. | Fernanda Laires | Arkansas (10/27/96) | 46 |
| | Lyndy Stevens | Mississippi St. (10/8/95) | 46 |
| 10. | Shonda Cole | Ole Miss (11/5/2006) | 45 |
| | Ivana Kujundzic | Tennessee (10/10/2008) | 45 |

4-SET MATCHES

| Rank | Name | Opponent (Date) | Attacks |
|------|-------------------|------------------------------------|---------|
| 1. | Shonda Cole | Tennessee (11/12/2006) | 73 |
| 2. | Shonda Cole | North Carolina (11/27/2004) | 72 |
| 3. | Shonda Cole | College of Charleston (11/22/2006) | 65 |
| | Shonda Cole | Alabama (11/17/2006) | 65 |
| | Shonda Cole | Florida (9/17/2006) | 65 |
| 6. | Heather Larkin | Georgia (9/26/1997) | 59 |
| | Marija Milosevic | Arkansas (9/24/2006) | 59 |
| 8. | Shonda Cole | Connecticut (9/4/2004) | 58 |
| | Juliette Thévenin | Ole Miss (10/20/2013) | 58 |
| | Ivana Kujundzic | Mississippi St. (10/30/2009) | 58 |

5-SET MATCHES

| Rank | Name | Opponent (Date) | Attacks |
|------|-------------------|----------------------------|---------|
| 1. | Kori Ermigarat | Maryland (9/16/1995) | 75 |
| 2. | Juliette Thévenin | Clemson (9/6/2013) | 73 |
| | Juliette Thévenin | Alabama (11/16/2012) | 73 |
| | Amy Iannocari | Louisiana Tech (9/19/1992) | 73 |
| 5. | Shonda Cole | Auburn (9/15/2006) | 71 |
| 6. | Lori Rowe | Louisville (10/28/1983) | 70 |
| 7. | Fernanda Laires | Arkansas (11/23/1996) | 69 |
| 8. | Shonda Cole | Auburn (10/22/2006) | 68 |

| | | | |
|-----|-------------|----------------------------|----|
| 9. | Kim DeNeve | Washington St. (9/23/1988) | 67 |
| 10. | Shonda Cole | TCU (8/25/2006) | 65 |
| | Shonda Cole | St. John's (9/8/2006) | 65 |

HITTING PERCENTAGE

3-SET MATCHES (MINIMUM FOUR ATTACKS PER SET)

| Rank | Name | Opponent (Date) | (K-E-A) Pct. |
|------|------------------|---------------------------------|----------------|
| 1. | Lori Rowe | Appalachian St. (9/17/1983) | (21-1-23) .870 |
| 2. | Belita Salters | Arkansas (10/31/2008) | (12-0-14) .857 |
| 3. | Mikayla Robinson | Mercer (8/25/2017) | (12-1-13) .846 |
| 4. | Belita Salters | Mississippi St. (11/23/2008) | (15-0-19) .789 |
| 5. | Sam Alban | Kentucky (9/20/2002) | (13-0-17) .765 |
| 6. | Lori Rowe | East Carolina (11/12/1983) | (11-0-15) .733 |
| | Megan Laughlin | South Carolina St. (10/23/2008) | (11-0-15) .733 |
| 8. | McKenzie Moorman | Alabama (10/27/2019) | (12-0-17) .706 |
| | Lori Rowe | Chattanooga (10/8/1983) | (12-0-17) .706 |
| 10. | Mikayla Robinson | Clemson (8/25/2018) | (10-1-13) .692 |
| | Iris Santos | Charlotte (9/6/2005) | (9-0-13) .692 |
| | Sam Alban | Creighton (9/7/2002) | (9-0-13) .692 |

4-SET MATCHES (MINIMUM FOUR ATTACKS PER SET)

| Rank | Name | Opponent (Date) | (K-E-A) Pct. |
|------|------------------|-----------------------------|----------------|
| 1. | Niece Curry | American (12/5/2002) | (18-1-22) .773 |
| 2. | Darian Dozier | Alabama (11/8/2015) | (17-0-24) .708 |
| 3. | Berna Dwyer | LSU (10/6/2002) | (17-0-25) .680 |
| 4. | Mikayla Shields | William & Mary (9/17/2016) | (15-2-21) .619 |
| 5. | Danika Taylor | Mississippi St. (9/25/1998) | (16-0-26) .615 |
| 6. | Berna Dwyer | Georgia (11/17/2002) | (19-2-29) .586 |
| 7. | Niece Curry | LSU (10/6/2002) | (21-3-31) .581 |
| 8. | McKenzie Moorman | Sacred Heart (8/26/22) | (19-4-27) .556 |
| 9. | Lori Rowe | N.C. St. (10/1/1983) | (17-0-31) .548 |

5-SET MATCHES (MINIMUM FOUR ATTACKS PER SET)

| Rank | Name | Opponent (Date) | (K-E-A) Pct. |
|------|------------------|-----------------------------|----------------|
| 1. | Megan Kent | ETSU (8/25/2012) | (13-1-20) .600 |
| 2. | Mikayla Robinson | Georgia (9/22/2021) | (15-2-22) .591 |
| 3. | Sam Alban | New Mexico (9/8/2000) | (19-3-28) .571 |
| 4. | Niece Curry | Clemson (9/10/2002) | (15-1-25) .560 |
| 5. | Sarah Blomgren | Mississippi St. (10/4/2014) | (20-2-33) .545 |
| 6. | Belita Salters | UNLV (8/30/2008) | (21-2-35) .543 |
| 7. | Belita Salters | Rhode Island (9/5/2008) | (17-2-28) .536 |
| 8. | Crystal Moore | Kansas St. (9/20/97) | (18-3-30) .500 |
| 9. | Danika Taylor | Clemson (9/28/99) | (15-2-27) .481 |
| 10. | Crystal Moore | Kentucky (10/24/97) | (23-2-44) .477 |

ASSISTS

3-SET MATCHES

| Rank | Name | Opponent (Date) | Assists |
|------|------------------|-----------------------------------|---------|
| 1. | Megan Hosp | LSU (9/22/2000) | 64 |
| 2. | Ashley Edlund | Kentucky (10/20/1995) | 59 |
| 3. | Megan Hosp | Tennessee (11/3/2000) | 55 |
| 4. | Jodi Thompson | Kentucky (10/30/1994) | 54 |
| 5. | Ashley Edlund | Arkansas (11/22/1997) | 53 |
| | Kelly Morrow | Appalachian St. (9/24/1993) | 53 |
| 7. | Megan Hosp | Georgia (11/2/2001) | 52 |
| 8. | Alexcis Thomson | Georgia (11/15/2006) | 50 |
| | B. Denson-Dorman | College of Charleston (9/12/2008) | 50 |
| 10. | Aubrey Ezell | Georgia (10/14/2015) | 49 |

4-SET MATCHES

| Rank | Name | Opponent (Date) | Assists |
|------|----------------|-----------------------------|---------|
| 1. | Megan Hosp | Arkansas (9/24/2000) | 72 |
| 2. | Ashley Edlund | Mississippi St. (9/27/1996) | 71 |
| 3. | Ashley Edlund | Alabama (10/6/1996) | 70 |
| | Ashley Edlund | Georgia (11/12/1995) | 70 |
| 5. | Megan Hosp | Auburn (10/22/1999) | 69 |
| 6. | Megan Hosp | North Carolina (12/6/2002) | 65 |
| 7. | Iris Santos | Florida (9/17/2006) | 60 |
| 8. | Iris Santos | Houston (9/16/2005) | 57 |
| 9. | Katelyn Panzau | Clemson (9/9/2003) | 56 |
| | Kellie McNeil | Furman (9/7/2013) | 56 |

5-SET MATCHES

| Rank | Name | Opponent (Date) | Assists |
|------|----------------|--------------------------------|---------|
| 1. | Tammy Correll | George Washington (11/12/1988) | 84 |
| 2. | Julie Morrison | North Carolina St. (11/7/1986) | 74 |
| 3. | Megan Hosp | Northern Illinois (9/8/2000) | 65 |
| 4. | Iris Santos | Auburn (10/22/2006) | 64 |
| | Megan Hosp | Michigan (9/17/1999) | 64 |

INDIVIDUAL MATCH RECORDS - ALL-TIME

| | | | |
|----|-----------------|------------------------|----|
| 7. | Ashley Edlund | Kentucky (11/5/1995) | 64 |
| | Alexcis Thomson | Auburn (10/22/2006) | 62 |
| | Aubrey Ezell | Tennessee (10/18/2015) | 62 |
| | Iris Santos | TCU (9/25/2006) | 62 |
| | Iris Santos | Clemson (8/31/2006) | 62 |

SERVICE ACES

3-SET MATCHES

| Rank | Name | Opponent (Date) | Aces |
|------|-------------------------|-----------------------|------|
| 1. | Megan Hosp | Creighton (9/7/2002) | 8 |
| | Cally Plummer | Auburn (10/11/1998) | 8 |
| 3. | Ashley Edlund | Alabama (10/9/1998) | 7 |
| | Mallory Dixon | Auburn (11/10/2021) | 7 |
| 4. | 10x, Last: Aubrey Ezell | Ole Miss (11/16/2018) | 6 |

4-SET MATCHES

| Rank | Name | Opponent (Date) | Aces |
|------|------------------------|-----------------------------|------|
| 1. | Cally Plummer | Clemson (10/10/2001) | 8 |
| | Amy Collinsworth | Jacksonville (9/6/1991) | 8 |
| 3. | Aubrey Ezell | Rice (8/31/2018) | 7 |
| 4. | Jordan Bradosky | The Citadel (9/26/2010) | 6 |
| | Cally Plummer | Arkansas (10/4/2002) | 6 |
| | Cally Plummer | North Carolina (11/24/2001) | 6 |
| | Cally Plummer | Kentucky (11/8/1998) | 6 |
| | Cally Plummer | LSU (10/22/1998) | 6 |
| | Cally Plummer | Florida (10/2/1998) | 6 |
| 10. | 3x, Last: Aubrey Ezell | Ole Miss (10/2/2015) | 5 |

5-SET MATCHES

| Rank | Name | Opponent (Date) | Aces |
|------|---------------------------|----------------------------|------|
| 1. | Lori Rowe | Cincinnati (10/29/1983) | 9 |
| 2. | Courtney Koehler | Texas A&M (11/9/2018) | 6 |
| | Aubrey Ezell | Miami (Ohio) (9/8/2017) | 6 |
| | Taylor Bruns | BYU (8/28/2010) | 6 |
| | Shonda Cole | Alabama (10/1/2006) | 6 |
| | Kim DeNeve | Washington St. (9/23/1988) | 6 |
| 7. | 9x, Last: Mikayla Shields | Clemson (9/12/2019) | 5 |

DIGS

3-SET MATCHES

| Rank | Name | Opponent (Date) | Digs |
|------|----------------|-----------------------------|------|
| 1. | Kori Ermigarat | Kentucky (10/20/1995) | 30 |
| 2. | Hannah Lawing | Furman (9/10/2010) | 26 |
| | Kori Ermigarat | UNC Greensboro (9/6/1995) | 26 |
| | Jodi Thompson | Mercer (9/4/1993) | 26 |
| 5. | Amy Iannocari | Appalachian St. (9/24/1993) | 25 |
| 6. | Hannah Lawing | Clemson (9/3/2010) | 24 |
| 7. | Fernanda Lares | Kentucky (11/17/96) | 23 |
| | Jenna Hampton | Missouri (10/2/22) | 23 |
| 9. | Hannah Lawing | Ole Miss (9/24/2010) | 22 |
| | Sarah Cline | Georgia (10/16/2009) | 22 |

4-SET MATCHES

| Rank | Name | Opponent (Date) | Digs |
|------|-----------------------|------------------------------|------|
| 1. | Mikaela Christiaansen | Georgia (11/23/2014) | 33 |
| 2. | Yajaira Cadet | North Carolina (12/6/2002) | 30 |
| | Kori Ermigarat | Georgia (11/12/1995) | 30 |
| 4. | Paige Wheeler | Elon (9/3/2011) | 28 |
| | Paige Wheeler | Georgia (11/20/2011) | 28 |
| | Dinelia Concepcion | Alabama (11/17/2006) | 28 |
| 7. | Fernanda Lares | LSU (10/25/1996) | 27 |
| | Mikaela Christiaansen | Mississippi St. (10/24/2014) | 27 |
| | Fernanda Lares | Alabama (10/6/1996) | 27 |
| 10. | 4x, Last: Sarah Cline | Harvard (9/12/2009) | 26 |

5-SET MATCHES

| Rank | Name | Opponent (Date) | Digs |
|------|----------------|-----------------------------------|------|
| 1. | Hannah Lawing | Mississippi St. (11/13/2010) | 38 |
| 2. | Sarah Cline | Arkansas (11/2/2007) | 36 |
| | Jodi Thompson | Louisiana Tech (9/19/1992) | 36 |
| 4. | Addie Bryant | Arkansas (10/13/2019) | 35 |
| 5. | Shani Abshier | Maryland (9/16/1995) | 33 |
| 6. | Diane Denton | Florida (10/11/1988) | 32 |
| 7. | Jenna Hampton | Clemson (9/6/22) | 31 |
| | Paige Wheeler | College of Charleston (9/10/2011) | 31 |
| | Hannah Lawing | BYU (8/28/2010) | 31 |
| | Fernanda Lares | Kentucky (10/24/97) | 31 |
| | Kori Ermigarat | Maryland (9/16/95) | 31 |
| | Diane Denton | North Carolina St. (11/7/86) | 31 |

SOLO BLOCKS

3-SET MATCHES

| Rank | Name | Opponent (Date) | Blocks |
|------|-------------------------|------------------------------|--------|
| 1. | Teresa Stenlund | Lipscomb (9/11/2010) | 5 |
| | Lori Rowe | Western Carolina (9/24/1983) | 5 |
| 3. | 6x, Last: Ellie Ruprich | Cincinnati (9/9/2022) | 4 |

4-SET MATCHES

| Rank | Name | Opponent (Date) | Blocks |
|------|----------------------|---------------------------|--------|
| 1. | Stephanie Pflughaupt | Charlotte (10/5/1988) | 9 |
| 2. | Stephanie Pflughaupt | Rice (10/18/1986) | 5 |
| 3. | Ellie Ruprich | Tennessee (10/8/2021) | 4 |
| | Mikayla Robinson | UCF (9/3/2021) | 4 |
| | Heather Larkin | Arkansas (10/5/1997) | 4 |
| | Katie Gerst | UNC Asheville (9/25/1993) | 4 |

5-SET MATCHES

| Rank | Name | Opponent (Date) | Blocks |
|------|---------------------------|--------------------------------|--------|
| 1. | Mikayla Robinson | Georgia (11/22/2019) | 5 |
| | Ellie Ruprich | Ole Miss (10/29/2021) | 5 |
| 3. | Juliette Thévenin | Alabama (11/16/2012) | 4 |
| | Lori Rowe | North Carolina (10/7/1983) | 4 |
| 5. | 8x, Last: Bethanie Thomas | East Tennessee St. (8/25/2012) | 3 |

BLOCK ASSISTS

3-SET MATCHES

| Rank | Name | Opponent (Date) | Blocks |
|------|-----------------|-----------------------------------|--------|
| 1. | Lori Rowe | College of Charleston (10/4/1983) | 11 |
| | Lori Rowe | Western Carolina (9/24/1983) | 11 |
| 3. | Dee Dee Fortman | Kentucky (10/20/2005) | 9 |
| | Dee Dee Fortman | Illinois St. (12/4/1997) | 9 |
| | Lori Rowe | Virginia Tech (11/18/1983) | 9 |

4-SET MATCHES

| Rank | Name | Opponent (Date) | Blocks |
|------|----------------------|----------------------------|--------|
| 1. | Libby Ralston | Jacksonville (9/6/1991) | 15 |
| 2. | Stephanie Pflughaupt | Georgia (9/14/1988) | 13 |
| 3. | Belita Salters | North Carolina (9/10/2005) | 10 |
| | Lauren Ford | Mississippi (10/8/2004) | 10 |
| | Berna Dwyer | Georgia (11/17/2002) | 10 |
| | Berna Dwyer | Arizona St. (9/6/2002) | 10 |
| | Dee Dee Fortman | Georgia (11/12/1995) | 10 |
| | Dee Dee Fortman | Tennessee (10/22/1995) | 10 |

5-SET MATCHES

| Rank | Name | Opponent (Date) | Blocks |
|------|----------------------|------------------------------|--------|
| 1. | Mikayla Robinson | Arkansas (10/13/2019) | 13 |
| 2. | Heather Larkin | Kentucky (10/7/1994) | 12 |
| 3. | Jacqy Angermiller | Eastern Kentucky (9/19/2014) | 11 |
| | Crystal Johnson | St. John's (9/8/2006) | 11 |
| 5. | Mikayla Shields | Arkansas (10/13/2019) | 10 |
| | Danika Taylor | Michigan (9/17/1999) | 10 |
| | Lori Drost | Maryland (9/16/1995) | 10 |
| | Stephanie Pflughaupt | Memphis (11/22/1986) | 10 |
| | Lori Rowe | Louisville (10/28/1983) | 10 |
| | Lori Rowe | Georgia (10/1/1983) | 10 |

TOTAL BLOCKS

3-SET MATCHES

| Rank | Name | Opponent (Date) | Blocks |
|------|------------------|------------------------------|--------|
| 1. | Lori Rowe | Western Carolina (9/24/1983) | 16.0 |
| 2. | Dee Dee Fortman | Kentucky (10/20/1995) | 12.0 |
| 3. | Dee Dee Fortman | Illinois St. (12/4/1997) | 10.0 |
| | Lori Rowe | Virginia Tech (11/18/83) | 10.0 |
| | Lori Rowe | South Florida (10/7/83) | 10.0 |
| 6. | Belita Salters | Auburn (10/21/2007) | 9.0 |
| | Mikayla Robinson | Auburn (11/24/2019) | 9.0 |
| | Ellie Ruprich | Cincinnati (9/9/22) | 9.0 |
| 9. | Darian Dozier | High Point (8/31/2013) | 8.0 |
| | Nicole Miller | Mercer (9/3/2005) | 8.0 |
| | Teresa Stenlund | UNC-Asheville (9/3/2011) | 8.0 |

4-SET MATCHES

| Rank | Name | Opponent (Date) | Blocks |
|------|----------------------|-------------------------|--------|
| 1. | Libby Ralston | Jacksonville (9/6/1991) | 16.0 |
| | Stephanie Pflughaupt | Georgia (9/14/1988) | 16.0 |
| 3. | Lauren Ford | Mississippi (10/8/2004) | 13.0 |
| 4. | Heather Larkin | Tennessee (10/14/1994) | 12.0 |



INDIVIDUAL MATCH RECORDS - ALL-TIME

| | | | |
|----|-----------------|----------------------------|------|
| 6. | Katie Gerst | UNC Asheville (9/25/1993) | 12.0 |
| | Alicia Starr | Kentucky (10/2/2016) | 11.0 |
| | Darian Dozier | Auburn (11/6/2015) | 11.0 |
| | Darian Dozier | Jacksonville (8/30/2014) | 11.0 |
| | Belita Salters | North Carolina (9/10/2005) | 11.0 |
| | Berna Dwyer | Georgia (11/17/2002) | 11.0 |
| | Dee Dee Fortman | Georgia (11/12/1995) | 11.0 |

5-SET MATCHES

| Rank | Name | Opponent (Date) | Blocks |
|------|-------------------|------------------------------|--------|
| 1. | Mikayla Robinson | Georgia (11/22/2019) | 14.0 |
| 2. | Mikayla Robinson | Arkansas (10/13/2019) | 13.0 |
| | Crystal Johnson | St. John's (9/8/2006) | 13.0 |
| 4. | Heather Larkin | Kentucky (10/7/1994) | 12.0 |
| | Lori Rowe | Memphis (11/22/1986) | 12.0 |
| | Ellie Ruprich | Ole Miss (10/29/2021) | 12.0 |
| 7. | Mikayla Robinson | Georgia (9/30/2018) | 11.0 |
| | Jacqy Angermiller | Eastern Kentucky (9/19/2014) | 11.0 |
| | Danika Taylor | Michigan (9/17/99) | 11.0 |
| | Lori Rowe | North Carolina (10/7/83) | 11.0 |

PLEASE NOTE: Box scores are only available from 1993 to the present. Limited historical records prior to 1993 were used to compile records as well.

In the span of just over a month during the 2019 season, Mikayla Robinson accounted for two of the top three highest single-game block totals in the program's history: 13 at Arkansas (10/13/19) and 14 at Georgia (11/22/19).



INDIVIDUAL MATCH RECORDS - RALLY-SCORING ERA

KILLS

3-SET MATCHES

| # | Name | Opponent (Date) | Kills |
|----|-------------------|------------------------------|-------|
| 1. | Shonda Cole | Georgia (11/15/2006) | 27 |
| 2. | Shonda Cole | Arkansas (10/27/2006) | 22 |
| 3. | Juliette Thévenin | Montana (8/26/2011) | 21 |
| 4. | Juliette Thévenin | FIU (8/30/2013) | 20 |
| | Juliette Thévenin | Western Carolina (9/20/2013) | 20 |

4-SET MATCHES

| # | Name | Opponent (Date) | Kills |
|----|-------------------|------------------------------------|-------|
| 1. | Shonda Cole | Florida (9/17/2006) | 35 |
| 2. | Shonda Cole | College of Charleston (11/22/2006) | 29 |
| | Shonda Cole | Tennessee (11/12/2006) | 29 |
| 4. | Hannah Lawing | Harvard (9/12/2009) | 28 |
| 5. | Dessaa Legros | Tennessee (10/28/2016) | 26 |
| | Mikayla Shields | Duke (9/2/2017) | 26 |
| | Juliette Thévenin | Robert Morris (9/21/2013) | 26 |

5-SET MATCHES

| # | Name | Opponent (Date) | Kills |
|----|-------------|-----------------------|-------|
| 1. | Shonda Cole | TCU (8/25/2006) | 37 |
| 2. | Shonda Cole | Auburn (9/15/2006) | 36 |
| | Shonda Cole | Clemson (8/31/2006) | 36 |
| 4. | Shonda Cole | St. John's (9/8/2006) | 32 |
| 5. | Shonda Cole | Alabama (10/1/2006) | 31 |

ATTACKS

3-SET MATCHES

| # | Name | Opponent (Date) | Attacks |
|----|-------------------|------------------------|---------|
| 1. | Shonda Cole | Kentucky (10/8/2006) | 52 |
| 2. | Juliette Thévenin | Montana (8/26/2011) | 50 |
| 3. | Shonda Cole | Charleston (9/15/05) | 47 |
| 4. | Shonda Cole | Ole Miss (11/5/2006) | 45 |
| | Ivana Kujundzic | Tennessee (10/10/2008) | 45 |

4-SET MATCHES

| # | Name | Opponent (Date) | Attacks |
|----|-------------|------------------------------------|---------|
| 1. | Shonda Cole | Tennessee (11/12/2006) | 73 |
| 2. | Shonda Cole | North Carolina (11/27/2004) | 72 |
| 3. | Shonda Cole | College of Charleston (11/22/2006) | 65 |
| | Shonda Cole | Alabama (11/17/2006) | 65 |
| | Shonda Cole | Florida (9/17/2006) | 65 |

5-SET MATCHES

| # | Name | Opponent (Date) | Attacks |
|----|-------------------|----------------------|---------|
| 1. | Juliette Thévenin | Clemson (9/6/2013) | 73 |
| | Juliette Thévenin | Alabama (11/16/2012) | 73 |
| 3. | Shonda Cole | Auburn (9/15/2006) | 71 |
| 4. | Ivana Kujundzic | Rice (9/11/2009) | 70 |
| 5. | Shonda Cole | Auburn (10/22/2006) | 68 |

HITTING PERCENTAGE

3-SET MATCHES (MINIMUM FOUR ATTACKS PER SET)

| # | Name | Opponent (Date) | (K-E-A) Pct. |
|----|------------------|---------------------------------|----------------|
| 1. | Belita Salters | Arkansas (10/31/2008) | (12-0-14) .857 |
| 2. | Mikayla Robinson | Mercer (8/25/2017) | (12-1-13) .846 |
| 3. | Belita Salters | Mississippi St. (11/23/2008) | (15-0-19) .789 |
| 4. | Sam Alban | Kentucky (9/20/2002) | (13-0-17) .765 |
| | Megan Laughlin | South Carolina St. (10/23/2008) | (11-0-15) .733 |

4-SET MATCHES (MINIMUM FOUR ATTACKS PER SET)

| # | Name | Opponent (Date) | (K-E-A) Pct. |
|----|-----------------|----------------------------|----------------|
| 1. | Niece Curry | American (12/5/2002) | (18-1-22) .773 |
| 2. | Darian Dozier | Alabama (11/8/2015) | (17-0-24) .708 |
| 3. | Berna Dwyer | LSU (10/6/2002) | (17-0-25) .680 |
| 4. | Mikayla Shields | William & Mary (9/17/2016) | (15-2-21) .619 |
| 5. | Berna Dwyer | Georgia (11/17/2002) | (19-2-29) .586 |

5-SET MATCHES (MINIMUM FOUR ATTACKS PER SET)

| # | Name | Opponent (Date) | (K-E-A) Pct. |
|----|------------------|-----------------------------|----------------|
| 1. | Megan Kent | ETSU (8/25/2012) | (13-1-20) .600 |
| 2. | Mikayla Robinson | Georgia (9/22/2021) | (15-2-22) .591 |
| 3. | Cara Howley | Arkansas (11/23/2012) | (15-3-21) .571 |
| 4. | Niece Curry | Clemson (9/10/2002) | (15-1-25) .560 |
| 5. | Sarah Blomgren | Mississippi St. (10/4/2014) | (20-2-33) .545 |

ASSISTS

3-SET MATCHES

| # | Name | Opponent (Date) | Assists |
|----|------------------|---------------------------------|---------|
| 1. | Megan Hosp | Georgia (11/2/2001) | 52 |
| 2. | Alexcis Thomson | Georgia (11/15/2006) | 50 |
| | B. Denson-Dorman | Coll. of Charleston (9/12/2008) | 50 |
| 4. | Aubrey Ezell | Georgia (10/14/2015) | 49 |
| 5. | Megan Hosp | Ole Miss (11/1/2002) | 46 |
| | Megan Hosp | Mississippi St. (11/3/2002) | 46 |

4-SET MATCHES

| # | Name | Opponent (Date) | Assists |
|----|----------------|----------------------------|---------|
| 1. | Megan Hosp | North Carolina (12/6/2002) | 65 |
| 2. | Iris Santos | Florida (9/17/2006) | 60 |
| 3. | Iris Santos | Houston (9/16/2005) | 57 |
| 4. | Katelyn Panzau | Clemson (9/9/2003) | 56 |
| | Kellie McNeil | Furman (9/7/2013) | 56 |

5-SET MATCHES

| # | Name | Opponent (Date) | Assists |
|----|-----------------|------------------------|---------|
| 1. | Iris Santos | Auburn (10/22/2006) | 64 |
| 2. | Alexcis Thomson | Auburn (10/22/2006) | 62 |
| | Aubrey Ezell | Tennessee (10/18/2015) | 62 |
| | Iris Santos | TCU (9/25/2006) | 62 |
| | Iris Santos | Clemson (8/31/2006) | 62 |

SERVICE ACES

3-SET MATCHES

| # | Name | Opponent (Date) | Aces |
|----|------------------------|-----------------------|------|
| 1. | Megan Hosp | Creighton (9/7/2002) | 8 |
| 2. | Mallory Dixon | Auburn (11/10/2021) | 7 |
| 3. | 8x, Last: Aubrey Ezell | Ole Miss (11/16/2018) | 6 |

4-SET MATCHES

| # | Name | Opponent (Date) | Aces |
|----|-----------------|-----------------------------|------|
| 1. | Cally Plummer | Clemson (10/10/2001) | 8 |
| 2. | Aubrey Ezell | Rice (8/31/2018) | 7 |
| 3. | Jordan Bradosky | The Citadel (9/26/2010) | 6 |
| | Cally Plummer | Arkansas (10/4/2002) | 6 |
| | Cally Plummer | North Carolina (11/24/2001) | 6 |

5-SET MATCHES

| # | Name | Opponent (Date) | Aces |
|----|-------------------------|----------------------------|------|
| 1. | Courtney Koehler | Texas A&M (11/9/2018) | 6 |
| | Aubrey Ezell | Miami (Ohio) (9/8/2017) | 6 |
| | Taylor Bruns | BYU (8/28/2010) | 6 |
| | Shonda Cole | Alabama (10/1/2006) | 6 |
| 5. | 8x, Last: Camilla Covas | Mississippi St. (2/5/2021) | 5 |

DIGS

3-SET MATCHES

| # | Name | Opponent (Date) | Digs |
|----|---------------|----------------------|------|
| 1. | Hannah Lawing | Furman (9/10/2010) | 26 |
| 2. | Hannah Lawing | Clemson (9/3/2010) | 24 |
| 3. | Jenna Hampton | Missouri (10/2/2022) | 23 |
| 4. | Hannah Lawing | Ole Miss (9/24/2010) | 22 |
| | Sarah Cline | Georgia (10/16/2009) | 22 |

4-SET MATCHES

| # | Name | Opponent (Date) | Digs |
|----|-----------------------|------------------------------|------|
| 1. | Mikaela Christiaansen | Georgia (11/23/2014) | 33 |
| 2. | Yajaira Cadet | North Carolina (12/6/2002) | 30 |
| 3. | Paige Wheeler | Elon (9/3/2011) | 28 |
| | Paige Wheeler | Georgia (11/20/2011) | 28 |
| | Dinelia Concepcion | Alabama (11/17/2006) | 28 |
| | Mikaela Christiaansen | Mississippi St. (10/24/2014) | 27 |

5-SET MATCHES

| # | Name | Opponent (Date) | Digs |
|----|---------------|-----------------------------------|------|
| 1. | Hannah Lawing | Mississippi St. (11/13/2010) | 38 |
| 2. | Sarah Cline | Arkansas (11/2/2007) | 36 |
| 3. | Addie Bryant | Arkansas (10/13/2019) | 35 |
| 4. | Jenna Hampton | Clemson (9/6/2022) | 31 |
| | Paige Wheeler | College of Charleston (9/10/2011) | 31 |
| | Hannah Lawing | BYU (8/28/2010) | 31 |

INDIVIDUAL MATCH RECORDS - RALLY-SCORING ERA

SOLO BLOCKS

| 3-SET MATCHES | | | |
|---------------|-------------------------|-----------------------|--------|
| # | Name | Opponent (Date) | Blocks |
| 1. | Teresa Stenlund | Lipscomb (9/11/2010) | 5 |
| 2. | 5x, Last: Ellie Ruprich | Cincinnati (9/9/2022) | 4 |

| 4-SET MATCHES | | | |
|---------------|----------------------|-----------------------|--------|
| # | Name | Opponent (Date) | Blocks |
| 1. | Mikayla Robinson | UCF (9/3/2021) | 4 |
| | Ellie Ruprich | Tennessee (10/8/2021) | 4 |
| 2. | 15x, Last: Oby Anadi | Florida (9/24/2022) | 3 |

| 5-SET MATCHES | | | |
|---------------|-------------------|-----------------------|--------|
| # | Name | Opponent (Date) | Blocks |
| 1. | Mikayla Robinson | Georgia (11/22/2019) | 5 |
| | Ellie Ruprich | Ole Miss (10/29/2021) | 5 |
| 3. | Juliette Thévenin | Alabama (11/16/2012) | 4 |

BLOCK ASSISTS

| 3-SET MATCHES | | | |
|---------------|---------------------------|------------------------|--------|
| # | Name | Opponent (Date) | Blocks |
| 1. | Darian Dozier | High Point (8/31/2013) | 8 |
| | Ellie Ruprich | Georgia (10/17/2020) | 8 |
| | Ellie Ruprich | Tennessee (11/7/2020) | 8 |
| 4. | 7x, Last: Holly Eastridge | Georgia (10/17/2020) | 7 |

| 4-SET MATCHES | | | |
|---------------|----------------|----------------------------|--------|
| # | Name | Opponent (Date) | Blocks |
| 1. | Belita Salters | North Carolina (9/10/2005) | 10 |
| | Lauren Ford | Mississippi (10/8/2004) | 10 |
| | Berna Dwyer | Georgia (11/17/2002) | 10 |
| | Berna Dwyer | Arizona St. (9/6/2002) | 10 |

| 5-SET MATCHES | | | |
|---------------|-------------------|------------------------------|--------|
| # | Name | Opponent (Date) | Blocks |
| 1. | Mikayla Robinson | Arkansas (10/13/2019) | 13 |
| 2. | Jacqy Angermiller | Eastern Kentucky (9/19/2014) | 11 |
| | Crystal Johnson | St. John's (9/8/2006) | 11 |
| 4. | Mikayla Shields | Arkansas (10/13/2019) | 10 |
| | Mikayla Robinson | Georgia (9/30/2018) | 10 |

TOTAL BLOCKS

| 3-SET MATCHES | | | |
|---------------|-----------------|--------------------------|--------|
| # | Name | Opponent (Date) | Blocks |
| 1. | Belita Salters | Auburn (10/21/2007) | 9.0 |
| | Ellie Ruprich | Georgia (10/17/2020) | 9.0 |
| | Ellie Ruprich | Tennessee (11/7/2020) | 9.0 |
| | Ellie Ruprich | Cincinnati (9/9/2022) | 9.0 |
| 5. | Darian Dozier | High Point (8/31/2013) | 8.0 |
| | Nicole Miller | Mercer (9/3/2005) | 8.0 |
| | Teresa Stenlund | UNC-Asheville (9/3/2011) | 8.0 |

| 4-SET MATCHES | | | |
|---------------|------------------------|-------------------------|--------|
| # | Name | Opponent (Date) | Blocks |
| 1. | Lauren Ford | Mississippi (10/8/2004) | 13.0 |
| 2. | 5x, Last: Alicia Starr | Kentucky (10/2/2016) | 11.0 |

| 5-SET MATCHES | | | |
|---------------|-------------------|------------------------------|--------|
| # | Name | Opponent (Date) | Blocks |
| 1. | Mikayla Robinson | Georgia (11/22/2019) | 14.0 |
| 2. | Mikayla Robinson | Arkansas (10/13/2019) | 13.0 |
| | Crystal Johnson | St. John's (9/8/2006) | 13.0 |
| 4. | Ellie Ruprich | Ole Miss (10/29/2021) | 12.0 |
| 5. | Mikayla Robinson | Georgia (9/30/2018) | 11.0 |
| | Jacqy Angermiller | Eastern Kentucky (9/19/2014) | 11.0 |

POINTS SCORED

| 3-SET MATCHES | | | |
|---------------|-------------------|------------------------------|--------|
| # | Name | Opponent (Date) | Points |
| 1. | Shonda Cole | Georgia (11/15/2006) | 35.0 |
| 2. | Shonda Cole | Arkansas (10/27/2006) | 24.5 |
| 3. | Juliette Thévenin | Montana (8/26/2011) | 23.0 |
| 4. | Shonda Cole | Texas A&M-C.C. (8/26/2006) | 22.0 |
| 5. | Juliette Thévenin | Western Carolina (9/20/2013) | 21.0 |

4-SET MATCHES

| # | Name | Opponent (Date) | Points |
|----|---------------|------------------------------------|--------|
| 1. | Shonda Cole | Florida (9/17/2006) | 38.0 |
| 2. | Shonda Cole | Tennessee (11/12/2006) | 34.0 |
| 3. | Shonda Cole | College of Charleston (11/22/2006) | 32.0 |
| 4. | Shonda Cole | Tennessee (10/6/2006) | 29.5 |
| 5. | Hannah Lawing | Harvard (9/12/2009) | 29.0 |

5-SET MATCHES

| # | Name | Opponent (Date) | Points |
|----|-------------|-----------------------|--------|
| 1. | Shonda Cole | TCU (8/25/2006) | 41.5 |
| 2. | Shonda Cole | Clemson (8/31/2006) | 39.5 |
| 3. | Shonda Cole | Auburn (9/15/2006) | 38.0 |
| 4. | Shonda Cole | Alabama (10/1/2006) | 37.5 |
| 5. | Shonda Cole | St. John's (9/8/2006) | 35.5 |

PLEASE NOTE: Box scores are only available from 1993 to the present. Limited historical records prior to 1993 were used to compile records as well. From 2001 through 2007, sets went to 30 points instead of 25

Current season accomplishments in **BOLD**



Shonda Cole's senior season in 2006 left an indelible mark in South Carolina's record book. From that season alone, Cole set the program's single-season records for kills, attacks and points, but also the single-game records for all three categories as well. As you can see, Cole also holds each of the top-five single-game records for most of those categories as well.

TEAM MATCH RECORDS - ALL-TIME

KILLS

3-SET MATCHES

| Rank | Opponent (Date) | Kills |
|------|-----------------------|-------|
| 1. | LSU (9/22/2000) | 76 |
| 2. | Tennessee (11/3/2000) | 74 |
| 3. | Kentucky (10/20/1995) | 69 |
| 4. | Clemson (9/16/1998) | 66 |
| | Arkansas (11/22/1997) | 66 |

4-SET MATCHES

| Rank | Opponent (Date) | Kills |
|------|-------------------------------|-------|
| 1. | Georgia (11/12/1995) | 88 |
| 2. | Arkansas (9/24/2000) | 86 |
| 3. | Florida (10/31/1997) | 83 |
| 4. | 4x, Last: Florida (9/17/2006) | 82 |

5-SET MATCHES

| Rank | Opponent (Date) | Kills |
|------|--------------------------------|-------|
| 1. | North Carolina St. (11/7/1986) | 99 |
| 2. | Arkansas (11/23/1996) | 86 |
| 3. | 4x, Last: Arkansas (11/2/2007) | 85 |

ATTACKS

3-SET MATCHES

| Rank | Opponent (Date) | Attacks |
|------|-----------------------------|---------|
| 1. | Arkansas (11/22/1997) | 179 |
| 2. | Tennessee (11/3/2000) | 177 |
| 3. | Mississippi St. (10/8/1995) | 171 |
| 4. | San Diego (9/13/2002) | 166 |
| 5. | LSU (9/22/2000) | 165 |

4-SET MATCHES

| Rank | Opponent (Date) | Attacks |
|------|-----------------------------|---------|
| 1. | USF (9/17/1994) | 235 |
| 2. | Arkansas (9/24/2000) | 223 |
| 3. | Kentucky (10/22/1993) | 220 |
| 4. | LSU (10/25/1996) | 219 |
| 5. | Mississippi St. (9/27/1996) | 218 |
| | Georgia (11/12/1995) | 218 |

5-SET MATCHES

| Rank | Opponent (Date) | Attacks |
|------|------------------------------|---------|
| 1. | Northern Illinois (9/8/2000) | 243 |
| 2. | Tennessee (11/11/2007) | 241 |
| | Maryland (9/16/1995) | 241 |
| 4. | Arkansas (11/2/2007) | 234 |
| 5. | Arkansas (11/23/1996) | 225 |

HITTING PERCENTAGE

3-SET MATCHES

| Rank | Opponent (Date) | (K-E-A) Pct. |
|------|------------------------------|----------------|
| 1. | S.C. State (10/23/2008) | (50-3-80) .587 |
| 2. | Liberty (9/1/2000) | (62-7-98) .561 |
| 3. | Mississippi St. (11/23/2008) | (48-3-84) .536 |
| 4. | Louisville (9/26/1986) | (N/A) .530 |
| 5. | Troy (9/7/2007) | (52-6-92) .500 |
| | Auburn (9/27/2002) | (53-8-90) .500 |

4-SET MATCHES

| Rank | Opponent (Date) | (K-E-A) Pct. |
|------|-----------------------------|------------------|
| 1. | Mississippi St. (9/25/1998) | (80-8-165) .436 |
| 2. | American (9/7/1996) | (44-7-85) .435 |
| 3. | Mississippi (10/16/2011) | (61-11-127) .394 |
| 4. | Arkansas (10/5/1997) | (73-7-170) .388 |
| 5. | North Carolina (11/24/2001) | (78-18-160) .375 |

5-SET MATCHES

| Rank | Opponent (Date) | (K-E-A) Pct. |
|------|--------------------------|------------------|
| 1. | Arkansas (11/23/2012) | (68-17-143) .357 |
| 2. | Missouri (11/8/2017) | (68-19-143) .343 |
| 3. | Kentucky (10/24/1997) | (81-17-187) .342 |
| 4. | Michigan St. (9/18/2004) | (64-17-143) .329 |
| 5. | Clemson (9/10/2002) | (74-22-162) .321 |

ASSISTS

3-SET MATCHES

| Rank | Opponent (Date) | Assists |
|------|-----------------------------|---------|
| 1. | LSU (9/22/2000) | 73 |
| 2. | Tennessee (11/3/2000) | 69 |
| 3. | Kentucky (10/20/1995) | 63 |
| 4. | Mississippi (11/21/1997) | 60 |
| 5. | Georgia (11/15/2006) | 58 |
| | Mississippi St. (11/3/2002) | 58 |

4-SET MATCHES

| Rank | Opponent (Date) | Assists |
|------|-----------------------------|---------|
| 1. | Arkansas (9/24/2000) | 81 |
| 2. | Florida (9/17/2006) | 76 |
| 3. | Alabama (10/6/1996) | 74 |
| 4. | LSU (10/25/1996) | 73 |
| | Mississippi St. (9/27/1996) | 73 |

5-SET MATCHES

| Rank | Opponent (Date) | Assists |
|------|--------------------------------|---------|
| 1. | North Carolina St. (11/7/1986) | 95 |
| 2. | Arkansas (11/2/2007) | 80 |
| 3. | Tennessee (11/11/2007) | 79 |
| | Northern Illinois (9/8/2000) | 79 |
| 5. | Auburn (9/14/2007) | 76 |

SERVICE ACES

3-SET MATCHES

| Rank | Opponent (Date) | Aces |
|------|------------------------|------|
| 1. | Auburn (10/17/2004) | 16 |
| | Alabama (9/29/2002) | 16 |
| | Creighton (9/7/2002) | 16 |
| | Auburn (10/11/1998) | 16 |
| 5. | Auburn (9/27/2002) | 15 |
| | Tennessee (10/26/1997) | 15 |

4-SET MATCHES

| Rank | Opponent (Date) | Aces |
|------|-----------------------------|------|
| 1. | Jacksonville (9/6/1991) | 22 |
| 2. | Kentucky (11/8/1998) | 16 |
| | Arkansas (10/5/1997) | 16 |
| | Western Carolina (9/3/1993) | 16 |
| 5. | Mississippi (10/12/1997) | 15 |

5-SET MATCHES

| Rank | Opponent (Date) | Aces |
|------|-------------------------------|------|
| 1. | Santa Clara (9/18/2003) | 15 |
| | New Mexico (9/8/2000) | 15 |
| | Washington St. (9/23/1988) | 15 |
| 4. | George Washington (9/20/2003) | 14 |
| 5. | Indiana (9/13/2003) | 13 |
| | Michigan (9/17/1999) | 13 |

DIGS

3-SET MATCHES

| Rank | Opponent (Date) | Digs |
|------|------------------------------|------|
| 1. | Mississippi St. (10/8/1995) | 96 |
| | UNC Greensboro (9/6/1995) | 96 |
| 3. | Kentucky (10/30/1994) | 92 |
| 4. | Appalachian St. (9/24/1993) | 91 |
| 5. | Mississippi St. (11/17/1995) | 89 |

4-SET MATCHES

| Rank | Opponent (Date) | Digs |
|------|------------------------------|------|
| 1. | Charlotte (10/26/1993) | 120 |
| 2. | Mississippi St. (9/27/1996) | 118 |
| 3. | LSU (10/25/1996) | 113 |
| 4. | Kentucky (10/22/1993) | 110 |
| 5. | Mississippi St. (10/22/2000) | 109 |

5-SET MATCHES

| Rank | Opponent (Date) | Digs |
|------|--------------------------------|------|
| 1. | Maryland (9/16/1995) | 136 |
| 2. | Mississippi St. (11/13/2010) | 114 |
| | George Washington (11/12/1988) | 114 |
| 4. | Arkansas (11/2/2007) | 108 |
| 5. | Tennessee (11/11/2007) | 106 |
| | Alabama (9/30/1994) | 106 |

SOLO BLOCKS

3-SET MATCHES

| Rank | Opponent (Date) | Block Solos |
|------|--------------------------------|-------------|
| 1. | Mercer (9/3/2005) | 9 |
| 2. | Georgia (10/24/2002) | 7 |
| 3. | 4x, Last: Lipscomb (9/11/2010) | 6 |

4-SET MATCHES

| Rank | Opponent (Date) | Block Solos |
|------|------------------------------|-------------|
| 1. | Charlotte (10/5/1988) | 17 |
| 2. | Illinois-Chicago (9/7/1996) | 12 |
| 3. | 3x, Last: Dayton (8/29/2008) | 8 |

5-SET MATCHES

| Rank | Opponent (Date) | Block Solos |
|------|------------------------------|-------------|
| 1. | Maryland (9/1/2007) | 7 |
| 2. | Mississippi St. (10/15/2006) | 6 |
| | Arkansas (9/25/2005) | 6 |
| | Memphis (11/22/1986) | 6 |
| 5. | 3x, Last: LSU (10/28/2007) | 5 |

BLOCK ASSISTS

3-SET MATCHES

| Rank | Opponent (Date) | Block Assists |
|------|-------------------------------|---------------|
| 1. | Tennessee (11/9/2005) | 28 |
| | Kentucky (10/20/1995) | 28 |
| 3. | 3x, Last: Auburn (10/31/2003) | 26 |

4-SET MATCHES

| Rank | Opponent (Date) | Block Assists |
|------|----------------------------|---------------|
| 1. | Georgia (11/12/1995) | 36 |
| 2. | Mississippi (10/8/2004) | 34 |
| 3. | North Carolina (9/10/2005) | 32 |
| 4. | Kentucky (10/16/1998) | 30 |
| | Tennessee (10/14/1994) | 30 |

5-SET MATCHES

| Rank | Opponent (Date) | Block Assists |
|------|------------------------------------|---------------|
| 1. | College of Charleston (9/7/1991) | 41 |
| 2. | Kentucky (10/7/1994) | 36 |
| 3. | Eastern Kentucky (9/19/2014) | 34 |
| | College of Charleston (10/20/1993) | 34 |
| 4. | St. John's (9/8/2006) | 30 |
| 5. | 5x, Last: Santa Clara (9/18/2003) | 28 |

TOTAL BLOCKS

3-SET MATCHES

| Rank | Opponent (Date) | Total Blocks |
|------|-----------------------|--------------|
| 1. | Kentucky (10/20/1995) | 18.0 |
| 2. | Mercer (9/3/2005) | 17.0 |
| 3. | Tennessee (11/9/2005) | 16.0 |
| | Auburn (11/24/2019) | 16.0 |
| 4. | Alabama (11/12/2022) | 14.5 |

4-SET MATCHES

| Rank | Opponent (Date) | Total Blocks |
|------|----------------------------|--------------|
| 1. | Tennessee (10/14/1994) | 22.0 |
| 2. | Mississippi (10/8/2004) | 21.0 |
| | Georgia (11/12/1995) | 21.0 |
| 4. | UNC Asheville (9/25/1993) | 20.0 |
| 5. | North Carolina (9/10/2005) | 19.0 |
| | American (12/5/2002) | 19.0 |

5-SET MATCHES

| Rank | Opponent (Date) | Total Blocks |
|------|------------------------------------|--------------|
| 1. | North Carolina (10/19/1988) | 22.0 |
| 2. | College of Charleston (9/7/1991) | 21.5 |
| 3. | College of Charleston (10/20/1993) | 21.0 |
| 4. | St. John's (9/8/2006) | 20.0 |
| | Memphis (11/22/1986) | 20.0 |

PLEASE NOTE: Box scores are only available from 1993 to the present. Limited historical records prior to 1993 were used to compile records as well.

TEAM MATCH RECORDS - RALLY-SCORING ERA

KILLS

3-SET MATCHES

| # | Opponent (Date) | Kills |
|----|----------------------------|-------|
| 1. | Purdue (9/7/01) | 62 |
| 2. | Georgia (11/15/06) | 61 |
| 3. | Mississippi St. (11/3/02) | 60 |
| 4. | Georgia (11/2/01) | 59 |
| 5. | Mississippi St. (10/21/11) | 57 |

4-SET MATCHES

| # | Opponent (Date) | Kills |
|----|---------------------------|-------|
| 1. | Florida (9/17/06) | 82 |
| | Houston (9/16/05) | 82 |
| 3. | North Carolina (11/24/01) | 78 |
| 4. | Michigan St. (8/31/02) | 76 |
| 5. | North Carolina (12/6/02) | 73 |

5-SET MATCHES

| # | Opponent (Date) | Kills |
|----|----------------------|-------|
| 1. | Arkansas (11/2/07) | 85 |
| 2. | Tennessee (11/11/07) | 82 |
| | Maryland (9/1/07) | 82 |
| 4. | Auburn (9/14/07) | 81 |
| 5. | Auburn (9/15/06) | 80 |

ATTACKS

3-SET MATCHES

| # | Opponent (Date) | Attacks |
|----|---------------------------------|---------|
| 1. | San Diego (9/13/02) | 166 |
| 2. | Montana (8/26/11) | 149 |
| 3. | Delaware (8/25/07) | 148 |
| 4. | College of Charleston (9/15/05) | 146 |
| 5. | George Washington (9/1/07) | 144 |

4-SET MATCHES

| # | Opponent (Date) | Attacks |
|----|---------------------------|---------|
| 1. | Arkansas (10/4/02) | 193 |
| 2. | North Carolina (12/6/02) | 192 |
| 3. | Michigan St. (8/31/02) | 191 |
| 4. | North Carolina (11/29/01) | 190 |
| | Arkansas (11/17/01) | 190 |

5-SET MATCHES

| # | Opponent (Date) | Attacks |
|----|----------------------------|---------|
| 1. | Tennessee (11/11/07) | 241 |
| 2. | Arkansas (11/2/07) | 234 |
| 3. | Maryland (9/1/07) | 223 |
| 4. | Mississippi St. (11/13/10) | 220 |
| 5. | Georgia (10/19/07) | 212 |

HITTING PERCENTAGE

3-SET MATCHES

| # | Opponent (Date) | (K-E-A) Pct. |
|----|----------------------------|----------------|
| 1. | SC St. (10/23/08) | (50-3-80) .587 |
| 2. | Mississippi St. (11/23/08) | (48-3-84) .536 |
| 3. | Troy (9/7/07) | (52-6-92) .500 |
| | Auburn (9/27/02) | (53-8-90) .500 |
| 5. | High Point (9/18/21) | (46-4-85) .494 |

4-SET MATCHES

| # | Opponent (Date) | (K-E-A) Pct. |
|----|---------------------------|------------------|
| 1. | Mississippi (10/16/11) | (61-11-127) .394 |
| 2. | Stony Brook (8/27/11) | (64-11-137) .387 |
| | North Carolina (11/24/01) | (78-18-159) .377 |
| 4. | Niagara (9/2/12) | (58-14-119) .370 |
| 5. | Houston (9/16/05) | (82-15-185) .362 |

5-SET MATCHES

| # | Opponent (Date) | (K-E-A) Pct. |
|----|--------------------------|------------------|
| 1. | Arkansas (11/23/12) | (68-17-143) .357 |
| 2. | Missouri (11/8/17) | (68-19-143) .343 |
| 3. | Michigan St. (9/18/04) | (64-17-143) .329 |
| 4. | Clemson (9/13/19) | (66-17-151) .325 |
| 5. | Washington St. (8/27/21) | (68-21-146) .322 |

OPPONENT HITTING PERCENTAGE

3-SET MATCHES

| # | Opponent (Date) | (K-E-A) Pct. |
|----|---------------------------|-------------------|
| 1. | S.C. St. (8/30/13) | (16-25-73) -.123 |
| 2. | Tennessee (11/8/02) | (26-28-108) -.019 |
| 3. | Loyola (Md.) (8/26/06) | (17-18-91) -.011 |
| 4. | Presbyterian (9/21/13) | (26-27-94) -.011 |
| 5. | Coastal Carolina (9/4/09) | (22-22-98) .000 |

4-SET MATCHES

| # | Opponent (Date) | (K-E-A) Pct. |
|----|---------------------------|------------------|
| 1. | Chas. Southern (9/19/15) | (41-32-166) .054 |
| 2. | Mississippi St. (9/30/07) | (53-36-181) .094 |
| 3. | Rice (9/7/07) | (52-36-167) .096 |
| 4. | Tennessee St. (9/1/06) | (41-27-140) .100 |
| 5. | Charlotte (9/4/18) | (31-108) .102 |

5-SET MATCHES

| # | Opponent (Date) | (K-E-A) Pct. |
|----|---------------------------|------------------|
| 1. | Santa Clara (9/18/03) | (51-39-176) .068 |
| 2. | George Wash. (9/20/03) | (49-36-183) .071 |
| 3. | Mississippi St. (9/22/17) | (51-38-165) .079 |
| 4. | Eastern Ky. (9/19/14) | (55-39-188) .085 |
| 5. | Alabama (11/16/12) | (53-32-194) .108 |

ASSISTS

3-SET MATCHES

| # | Opponent (Date) | Assists |
|----|---------------------------------|---------|
| 1. | Georgia (11/15/06) | 58 |
| | Mississippi St. (11/3/02) | 58 |
| 3. | Purdue (9/7/01) | 56 |
| 4. | Mississippi St. (10/21/11) | 55 |
| 5. | College of Charleston (9/12/08) | 54 |
| | Georgia (11/2/01) | 54 |

4-SET MATCHES

| # | Opponent (Date) | Assists |
|----|---------------------------|---------|
| 1. | Florida (9/17/06) | 76 |
| 2. | Houston (9/16/05) | 71 |
| 3. | Arkansas (11/17/01) | 68 |
| | North Carolina (12/6/02) | 68 |
| 5. | North Carolina (11/24/01) | 67 |
| | Michigan St. (8/31/02) | 67 |

5-SET MATCHES

| # | Opponent (Date) | Assists |
|----|----------------------|---------|
| 1. | Arkansas (11/2/07) | 80 |
| 2. | Tennessee (11/11/07) | 79 |
| 3. | Auburn (9/14/07) | 76 |
| 4. | Maryland (9/1/07) | 73 |
| 5. | Georgia (10/19/07) | 72 |

SERVICE ACES

3-SET MATCHES

| # | Opponent (Date) | Aces |
|----|-----------------------------|------|
| 1. | Alabama (9/29/02) | 16 |
| | Creighton (9/7/02) | 16 |
| | Auburn (10/17/04) | 16 |
| 4. | Auburn (9/27/02) | 15 |
| 5. | 3x, Last: Georgia (11/6/16) | 12 |

4-SET MATCHES

| # | Opponent (Date) | Aces |
|----|--------------------------------------|------|
| 1. | Clemson (10/10/01) | 14 |
| 2. | Tennessee (10/19/01) | 13 |
| | Auburn (10/16/05) | 13 |
| | The Citadel (9/26/10) | 13 |
| 5. | 7x, Last: Liberty and Rice (8/31/18) | 11 |

5-SET MATCHES

| # | Opponent (Date) | Aces |
|----|--------------------------------------|------|
| 1. | Santa Clara (9/18/03) | 15 |
| 2. | George Washington (9/03) | 14 |
| 3. | Indiana (9/13/03) | 13 |
| 4. | Clemson (9/10/02) | 12 |
| 5. | 4x, Last: Mississippi State (2/5/21) | 11 |

DIGS

3-SET MATCHES

| # | Opponent (Date) | Digs |
|----|---------------------|------|
| 1. | Winthrop (9/10/11) | 76 |
| | San Diego (9/13/02) | 76 |
| 3. | Montana (8/26/11) | 73 |
| 4. | Georgia (10/14/15) | 71 |
| 5. | Temple (8/27/11) | 67 |

4-SET MATCHES

| # | Opponent (Date) | Digs |
|----|--------------------------|------|
| 1. | North Carolina (12/6/02) | 86 |
| 2. | Harvard (9/12/09) | 85 |
| 3. | Michigan St. (8/31/02) | 81 |
| | Charleston (9/19/15) | 81 |
| 5. | Alabama (9/15/06) | 80 |
| | Georgia (11/23/14) | 80 |

5-SET MATCHES

| # | Opponent (Date) | Digs |
|----|---------------------------------|------|
| 1. | Mississippi St. (11/13/10) | 114 |
| 2. | Arkansas (11/2/07) | 108 |
| 3. | Tennessee (11/11/07) | 106 |
| 4. | College of Charleston (9/10/11) | 101 |
| 5. | Clemson (8/28/09) | 97 |

TOTAL BLOCKS

3-SET MATCHES

| # | Opponent (Date) | Total Blocks |
|----|---------------------------------|--------------|
| 1. | Mercer (9/3/05) | 17 |
| 2. | Tennessee (11/9/05) | 16 |
| | Auburn (11/24/19) | 16 |
| 4. | College of Charleston (8/26/16) | 15 |
| 5. | Alabama (11/12/22) | 14.5 |

4-SET MATCHES

| # | Opponent (Date) | Total Blocks |
|----|--------------------------|--------------|
| 1. | Ole Miss (10/8/04) | 21 |
| 2. | North Carolina (9/10/05) | 19 |
| | American (12/5/02) | 19 |
| 4. | Kansas (9/7/19) | 18 |
| 5. | Jacksonville (8/30/14) | 16 |
| | Arizona St. (9/6/02) | 16 |
| | Georgia (11/17/02) | 16 |

5-SET MATCHES

| # | Opponent (Date) | Total Blocks |
|----|---------------------|--------------|
| 1. | St. John's (9/8/06) | 20 |
| 2. | Georgia (9/28/22) | 18 |
| | Florida (9/25/22) | 18 |
| | Arkansas (10/13/19) | 18 |
| | Georgia (11/22/19) | 18 |

*NOTE: Box scores are only available from 1993 to today. Limited historical records prior to 1993 were used to compile records as well. * From 01-07, sets went to 30 points instead of 25*



YEARLY TEAM TOTALS

YEAR-BY-YEAR STATISTICAL TOTALS

| YEAR | MP | SP | K | K/S | ATT | PCT | AST | A/S | SA | SA/S | DIG | D/S | TB | B/S |
|------|-----------|------------|--------------|--------------|--------------|-------------|--------------|--------------|------------|-------------|--------------|--------------|--------------|-------------|
| 1983 | 38 | 131 | 1,644 | 12.55 | 3,898 | .313 | 1,385 | 10.57 | 438 | 3.34 | 1,382 | 10.55 | 475.0 | 3.63 |
| 1984 | 36 | 123 | 1,493 | 12.14 | 3,869 | .270 | 1,505 | 12.24 | 294 | 2.39 | 1,333 | 10.84 | 330.0 | 2.68 |
| 1985 | 35 | 132 | 1,554 | 11.77 | 3,527 | .247 | 1,590 | 12.05 | 267 | 2.02 | 1,156 | 8.76 | 295.5 | 2.24 |
| 1986 | 35 | 121 | 1,625 | 13.43 | 3,930 | .250 | 1,453 | 12.01 | 209 | 1.73 | 1,234 | 10.20 | 317.0 | 2.62 |
| 1987 | 30 | 114 | 1,462 | 12.82 | 3,659 | .221 | 1,386 | 12.16 | 201 | 1.76 | 1,796 | 15.75 | 266.5 | 2.34 |
| 1988 | 36 | 134 | 1,917 | 14.31 | 4,843 | .161 | 1,788 | 13.34 | 238 | 1.78 | 2,271 | 16.95 | 452.0 | 3.37 |
| 1989 | 30 | 100 | 1,368 | 13.68 | 3,528 | .218 | 1,237 | 12.37 | 194 | 1.94 | 1,506 | 15.06 | 260.5 | 2.61 |
| 1990 | 37 | 137 | 1,813 | 13.23 | 4,632 | .233 | 1,631 | 11.91 | 327 | 2.39 | 1,844 | 13.46 | 383.0 | 2.80 |
| 1991 | 37 | 132 | 1,566 | 11.86 | 4,037 | .183 | 1,421 | 10.77 | 259 | 1.96 | 1,534 | 11.62 | 411.0 | 3.11 |
| 1992 | 32 | 119 | 1,406 | 11.82 | 4,356 | .160 | 1,282 | 10.77 | 208 | 1.75 | 2,044 | 17.18 | 274.0 | 2.30 |
| 1993 | 33 | 117 | 1,542 | 13.18 | 4,538 | .180 | 1,342 | 11.47 | 211 | 1.80 | 2,078 | 17.76 | 285.5 | 2.44 |
| 1994 | 36 | 135 | 2,022 | 14.98 | 5,304 | .227 | 1,733 | 12.84 | 203 | 1.50 | 2,429 | 17.99 | 315.0 | 2.33 |
| 1995 | 32 | 110 | 1,727 | 15.70 | 4,533 | .222 | 1,504 | 13.67 | 175 | 1.59 | 2,095 | 19.05 | 304.0 | 2.76 |
| 1996 | 30 | 111 | 1,656 | 14.92 | 4,180 | .240 | 1,427 | 12.86 | 185 | 1.67 | 1,921 | 17.31 | 238.5 | 2.15 |
| 1997 | 29 | 99 | 1,654 | 16.71 | 4,069 | .262 | 1,375 | 13.89 | 194 | 1.96 | 1,818 | 18.36 | 236.0 | 2.38 |
| 1998 | 32 | 111 | 1,668 | 15.03 | 4,177 | .235 | 1,385 | 12.48 | 278 | 2.50 | 1,624 | 14.63 | 264.0 | 2.38 |
| 1999 | 26 | 95 | 1,376 | 14.48 | 3,673 | .186 | 1,214 | 12.78 | 179 | 1.88 | 1,443 | 15.19 | 225.5 | 2.37 |
| 2000 | 29 | 101 | 1,674 | 16.57 | 4,061 | .261 | 1,458 | 14.44 | 198 | 1.96 | 1,780 | 17.62 | 257.5 | 2.55 |
| 2001 | 26 | 92 | 1,499 | 16.29 | 3,555 | .252 | 1,341 | 14.58 | 186 | 2.02 | 1,326 | 14.41 | 193.5 | 2.10 |
| 2002 | 29 | 99 | 1,601 | 16.17 | 3,823 | .279 | 1,407 | 14.21 | 223 | 2.25 | 1,457 | 14.72 | 257.5 | 2.60 |
| 2003 | 30 | 111 | 1,569 | 14.14 | 4,184 | .199 | 1,409 | 12.69 | 199 | 1.79 | 1,563 | 14.08 | 246.0 | 2.22 |
| 2004 | 27 | 96 | 1,363 | 14.20 | 3,793 | .190 | 1,225 | 12.76 | 174 | 1.81 | 1,382 | 14.40 | 256.0 | 2.67 |
| 2005 | 27 | 100 | 1,436 | 14.36 | 3,649 | .230 | 1,309 | 13.09 | 152 | 1.52 | 1,394 | 13.94 | 301.5 | 3.02 |
| 2006 | 32 | 123 | 1,826 | 14.85 | 4,633 | .219 | 1,698 | 13.80 | 214 | 1.74 | 1,770 | 14.39 | 296.0 | 2.41 |
| 2007 | 29 | 106 | 1,620 | 15.28 | 4,442 | .216 | 1,504 | 14.19 | 159 | 1.50 | 1,827 | 17.24 | 245.0 | 2.31 |
| 2008 | 30 | 111 | 1,522 | 13.71 | 3,908 | .259 | 1,405 | 12.66 | 132 | 1.19 | 1,684 | 15.17 | 193.0 | 1.74 |
| 2009 | 30 | 109 | 1,429 | 13.11 | 4,118 | .202 | 1,323 | 12.14 | 114 | 1.05 | 1,757 | 16.12 | 134.0 | 1.23 |
| 2010 | 30 | 107 | 1,323 | 12.36 | 3,859 | .181 | 1,230 | 11.50 | 116 | 1.08 | 1,617 | 15.11 | 167.0 | 1.56 |
| 2011 | 30 | 104 | 1,378 | 13.25 | 3,840 | .226 | 1,287 | 12.38 | 103 | 0.99 | 1,745 | 16.78 | 146.5 | 1.41 |
| 2012 | 32 | 110 | 1,486 | 13.51 | 3,800 | .255 | 1,388 | 12.62 | 107 | 0.97 | 1,604 | 14.58 | 189.0 | 1.72 |
| 2013 | 31 | 108 | 1,377 | 12.75 | 3,709 | .207 | 1,285 | 11.90 | 80 | 0.74 | 1,482 | 13.72 | 235.5 | 2.18 |
| 2014 | 31 | 123 | 1,456 | 11.84 | 4,142 | .199 | 1,362 | 11.07 | 101 | 0.82 | 1,832 | 14.89 | 285.0 | 2.32 |
| 2015 | 31 | 114 | 1,464 | 12.84 | 3,980 | .209 | 1,362 | 11.95 | 134 | 1.18 | 1,671 | 14.66 | 235.0 | 2.06 |
| 2016 | 30 | 106 | 1,360 | 12.83 | 3,479 | .246 | 1,259 | 11.88 | 122 | 1.15 | 1,413 | 13.33 | 245.0 | 2.31 |
| 2017 | 30 | 116 | 1,419 | 12.23 | 3,752 | .228 | 1,335 | 11.51 | 140 | 1.21 | 1,542 | 13.29 | 252.5 | 2.18 |
| 2018 | 30 | 112 | 1,411 | 12.59 | 3,676 | .237 | 1,291 | 11.52 | 173 | 1.54 | 1,453 | 12.97 | 204.0 | 1.82 |
| 2019 | 32 | 114 | 1,469 | 12.89 | 3,720 | .258 | 1,346 | 11.81 | 136 | 1.19 | 1,479 | 12.97 | 273.0 | 2.39 |
| 2020 | 22 | 84 | 1,074 | 12.79 | 2,731 | .233 | 1,011 | 12.04 | 108 | 1.29 | 1,071 | 12.75 | 173.0 | 2.06 |
| 2021 | 29 | 103 | 1,303 | 12.65 | 3,385 | .243 | 1,192 | 11.57 | 130 | 1.26 | 1,243 | 12.07 | 236.5 | 2.30 |
| 2022 | 28 | 106 | 1,300 | 12.26 | 3,574 | .193 | 1,215 | 11.46 | 144 | 1.36 | 1,300 | 12.26 | 278.5 | 2.63 |

Overall season records in **bold italics**; Rally-scoring era (2001-present) records in *italics* (if different)



TEAM AND INDIVIDUAL NOTABLES

THE LAST TIME THE TEAM...

Lost the first game in a win Nov. 23, 2022 (Auburn)
Lost the first 2 games in a win Aug. 27, 2021 (Washington St.)
Was down 2-1 in a win Nov. 23, 2022 (Auburn)
Won the first game in a loss Oct. 8, 2022 (at Tennessee, 3-2)
Won the first two games in a loss Oct. 20, 2021 (LSU)
Previous: Sept. 7, 2013 (Winthrop)
Was up 2-1 in a loss Oct. 22, 2017 (Alabama)
Beat a ranked opponent Sept. 25, 2022 (#12 Florida)
Beat a ranked opponent in a true road game Sept. 14, 2003 (#14 Notre Dame, 3-1)
Beat a ranked opponent at a neutral site Dec. 6, 2019 (#10 Colorado State, 3-2)
Beat a top-10 opponent Nov. 4, 2021 (#5 Kentucky, 3-2)
Highest-Ranked Opponent Defeated #4 Florida (3-2, Nov. 12, 2020)
Started a season 10-0 2016 (12-0)
Longest Win Streak Oct. 15 - Nov. 18, 1983 (14)
Longest SEC Win Streak Sept. 20 - Oct. 25, 2002 (10)
Consecutive Sweep Streak Sept. 17 - Sept. 30, 1983 (9)
Consecutive SEC Sweep Streak Oct. 25 - Nov. 15, 2019 (5)
Longest Win Streak - True Road Oct. 15, 1983 - Sept. 22, 1984 (9)
Longest Win Streak - Home Oct. 14, 2001 - Oct. 24, 2002 (17)
Ranked in the top-25 Sept. 6, 2021
Highest top-25 ranking 17th (Oct. 1, 2001)
Opponent with < 40 points in a match* Sept. 17, 2016 (Gardner-Webb, 38)
Opponent with < 10 points in a set* Sept. 9, 2016 (Buffalo, 7)
Opponent with < 15 points in a set* Sept. 10, 2022 (Cincinnati, 14)

KILLS/ATTACKS

75 or more kills Nov. 11, 2007 (Tennessee, 82)
85 or more kills Nov. 2, 2007 (Arkansas, 85)
95 or more kills Nov. 7, 1986 (North Carolina State, 99)
200 or more attacks Nov. 13, 2010 (Mississippi St., 220)
225 or more attacks Nov. 11, 2007 (Tennessee, 241)
Opponent had less than 20 kills Aug. 30, 2013 (S.C. State, 16)
Out-killed and won Nov. 11, 2022 (at Alabama, 44-42)
Out-killed opponent and lost Oct. 23, 2022 (LSU, 41-38)

DIGS

80+ digs Oct. 8, 2022 (Tennessee, 86)
90+ digs Nov. 19, 2014 (Tennessee, 91)
100+ digs Sept. 10, 2011 (College of Charleston, 101)

15+ blocks Sept. 28, 2022 (Georgia, 18.0)
20+ blocks Sept. 8, 2006 (St. John's, 20.0)
Outblocked and won Nov. 23, 2022 (Auburn, 14.0-11.0)
Outblocked opponent and lost Nov. 12, 2022 (at Alabama, 14.5-11.0)

BLOCKS

SERVICE ACES

10+ aces Nov. 10, 2021 (Auburn, 10)
15+ aces Sept. 18, 2003 (Santa Clara, 15)
20+ aces Sept. 6, 1991 (Jacksonville, 22)

HITTING PERCENTAGE

Hit over .300 10 times in a season 2019 (10 times)
Hit over .300 Sept. 10, 2022 (Cincinnati, .486)
Hit over .400 Sept. 10, 2022 (Cincinnati, .486)
Hit over .500 Nov. 23, 2008 (Miss. State, .536)
Opponent hit over .300 Nov. 21, 2021 (Florida, .333)
Opponent hit over .350 Oct. 9, 2022 (Tennessee, .385)
Opponent hit over .450 Nov. 20, 2021 (Florida, .454)
Opponent hit less than .100 Oct. 24, 2021 (Alabama, .097)
Hit less than .100 Nov. 25, 2022 (Kentucky, -.010)
Hit less than .200 Sept. 25, 2022 (Florida, .152)
Hit less than .200 and won Oct. 19, 2022 (Mississippi State, .140)
Hit less than .150 and won Nov. 7, 2004 (Arkansas, .138)
Outhit the opponent and lost Sept. 3, 2022 (at Wake Forest)
Was outhit and won Sept. 25, 2022 (Florida)
Negative total hitting percentage Nov. 25, 2022 (Kentucky, -.010)
Opponent w/ negative total hitting % Sept. 21, 2013 (Presbyterian, -.011)

ASSISTS

80+ assists Nov. 2, 2007 (Arkansas, 80)
90+ assists Nov. 7, 1986 (North Carolina St., 95)

* In a standard 25-point game, best-of-five match

THE LAST TIME A GAMECOCK HAD...

Five players with 10+ kills Nov. 30, 2018 (vs. Colorado)
Previous: Aug. 24, 2012 (vs. East Tennessee State)
Three players with 15+ kills Nov. 18, 2018 (at LSU)
Previous: Sept. 5, 2008 (at Rhode Island)
Two players with 20+ kills Oct. 18, 2015 (at Tennessee)
No player w/10+ kills Nov. 12, 2022 (at Alabama)
20 or more kills Oct. 29, 2021 (Kyla Manning, 21 at Ole Miss)
25 or more kills Nov. 8, 2017 (Mikayla Shields, 29 vs. Missouri)
30 or more kills Sept. 6, 2013 (Juliette Thévenin, 30 at Clemson)
20+ kills and 20+ digs Sept. 6, 2014 (Taylr McNeil, 22 kills, 23 digs vs. Furman)
Had a triple-double Sept. 16, 2005 (Iris Santos, 12K, 57A, 13D vs. Houston)
Three players with a double-double Oct. 29, 2020 (vs. Auburn)
Four players with a double-double Oct. 1, 2022 (vs. Missouri)

ATTACKS

50 or more attempts Oct. 20, 2021 (Kyla Manning, 52 vs. LSU)
60 or more attempts Nov. 18, 2018 (Mikayla Shields, 61 at LSU)
Previous: Oct. 4, 2013 (Juliette Thévenin, 61 vs. Arkansas)
70 or more attempts Sept. 6, 2013 (Juliette Thévenin, 73 at Clemson)

DIGS

Five players with 10+ digs Nov. 18, 2018 (at LSU)
Three players with 15+ digs Sept. 1, 2017 (vs. UNCW)
Two players with 20+ digs Nov. 9, 2018 (at Texas A&M)
20 or more digs Nov. 23, 2022 (Jenna Hampton, 24 vs. Auburn)
25 or more digs Oct. 8, 2022 (Jenna Hampton, 28 at Tennessee)
30 or more digs Sept. 6, 2022 (Jenna Hampton, 31 at Clemson)
35 or more digs Oct. 13, 2019 (Addie Bryant, 35 at Arkansas)

10 or more total blocks Oct. 29, 2021 (Ellie Ruprich, 12 at Ole Miss)
15 or more total blocks Sept. 6, 1991 (Libby Ralston, 16 vs. Jacksonville)
3+ solo blocks Oct. 1, 2022 (Ellie Ruprich, 3 vs. Missouri)
5+ solo blocks Oct. 29, 2021 (Ellie Ruprich, 5 at Ole Miss)
Two players with 10+ blocks Oct. 13, 2019 (Robinson 13/Shields 10 at Arkansas)

BLOCKS

ACES

3 or more aces Nov. 11, 2022 (Lauren McCutcheon, 3 at Alabama)
5 or more aces Feb. 10, 2021 (Mallory Dixon, 5 vs. Texas A&M)
6+ aces Nov. 16, 2018 (Aubrey Ezell, 6 vs. Ole Miss)
7+ aces Nov. 10, 2021 (Mallory Dixon, 7 at Auburn)

HITTING PERCENTAGE (Min. 10 Kills)

.400 hitting percentage Nov. 23, 2022 (Ellie Ruprich, .455 and Alayna Johnson, .400 vs. Auburn)
.500 hitting percentage Nov. 6, 2022 (Kiune Fletcher, .500 vs. Ole Miss)
.600 hitting percentage Sept. 18, 2021 (Mikayla Robinson, .667 vs. High Point)
.700 hitting percentage March 6, 2021 (Riley Whitesides, .700 vs. Ole Miss)
.800 hitting percentage Aug. 25, 2017 (Mikayla Robinson, .846 vs. Mercer)
Previous: Sept. 17, 1983 (Lori Rowe, .870 vs. Appalachian St.)

ASSISTS

50 or more assists Oct. 29, 2021 (Claire Wilson, 50 at Ole Miss)
60 or more assists Nov. 30, 2018 (Courtney Koehler, 60 vs. Colorado)
70 or more assists Sept. 24, 2000 (Megan Hosp, 72 vs. Arkansas)
80+ assists Nov. 12, 1988 (Tammy Correll, 84 vs. George Washington)
Two players with 20+ assists Nov. 23, 2022 (Hans 30/Wilson 22 vs. Auburn)

Box scores are only available from 1993 to the present. Limited historical records prior to 1993 were used to aid in the composition of team match records as well.

YEAR-BY-YEAR STATISTICAL LEADERS

KILLS

| YEAR | NAME | GAMES/SETS | KILLS | K/S |
|---------|----------------------|------------|-------|------|
| 1983 | Lori Rowe | 131 | 553 | 4.22 |
| 1984 | Lori Rowe | 123 | 346 | 2.81 |
| 1985 | Lori Rowe | 132 | 459 | 3.48 |
| 1986 | Lori Rowe | 121 | 497 | 4.11 |
| 1987 | Diane Denton | 114 | 357 | 3.13 |
| 1988 | Kim DeNeve | 109 | 380 | 3.49 |
| 1989 | Stephanie Pflughaupt | 99 | 305 | 3.08 |
| 1990 | Lora Myers | 124 | 484 | 3.90 |
| 1991 | Caryn Case | 130 | 391 | 3.01 |
| 1992 | Diane Mitchell | 92 | 276 | 3.00 |
| 1993 | Jennifer Guess | 116 | 324 | 2.79 |
| 1994 | Amy Iannocari | 132 | 542 | 4.11 |
| 1995 | Kori Ermigarat | 102 | 365 | 3.58 |
| 1996 | Heather Larkin | 110 | 368 | 3.35 |
| 1997 | Heather Larkin | 95 | 380 | 4.00 |
| 1998 | Cally Plummer | 111 | 353 | 3.18 |
| 1999 | Berna Dwyer | 94 | 300 | 3.19 |
| 2000 | Berna Dwyer | 93 | 319 | 3.43 |
| 2001 | Cally Plummer | 92 | 339 | 3.68 |
| 2002 | Niece Curry | 99 | 335 | 3.38 |
| 2003 | Lynae Vanden Hull | 107 | 314 | 2.93 |
| 2004 | Shonda Cole | 94 | 379 | 4.03 |
| 2005 | Shonda Cole | 99 | 414 | 4.18 |
| 2006 | Shonda Cole | 122 | 703 | 5.76 |
| 2007 | Ivana Kujundzic | 105 | 349 | 3.32 |
| 2008 | Ivana Kujundzic | 111 | 401 | 3.61 |
| 2009 | Ivana Kujundzic | 74 | 295 | 3.99 |
| 2010 | Juliette Thévenin | 96 | 350 | 3.65 |
| 2011 | Juliette Thévenin | 88 | 321 | 3.65 |
| 2012 | Juliette Thévenin | 105 | 453 | 4.31 |
| 2013 | Juliette Thévenin | 102 | 466 | 4.57 |
| 2014 | Taylr McNeil | 106 | 324 | 3.06 |
| 2015 | Dessaa Legros | 114 | 349 | 3.14 |
| 2016 | Mikayla Shields | 105 | 341 | 3.25 |
| 2017 | Mikayla Shields | 116 | 429 | 3.70 |
| 2018 | Mikayla Shields | 112 | 362 | 3.23 |
| 2019 | Mikayla Shields | 114 | 405 | 3.55 |
| 2020-21 | Kyla Manning | 84 | 273 | 3.25 |
| 2021 | Kyla Manning | 102 | 357 | 3.50 |
| 2022 | Lauren McCutcheon | 104 | 272 | 2.62 |

HITTING PERCENTAGE (MIN. 300 ATT)

| YEAR | NAME | KILLS | ERR | ATT | PCT |
|---------|----------------------|-------|-----|-------|------|
| 1983 | Lori Rowe | 553 | 53 | 1,145 | .437 |
| 1984 | Lori Rowe | 346 | 53 | 828 | .354 |
| 1985 | Lori Rowe | 459 | 90 | 856 | .431 |
| 1986 | Lori Rowe | 497 | 102 | 1,045 | .378 |
| 1987 | Stephanie Pflughaupt | 308 | 111 | 729 | .270 |
| 1988 | Stephanie Pflughaupt | 323 | 154 | 721 | .234 |
| 1989 | Stephanie Pflughaupt | 305 | 70 | 587 | .400 |
| 1990 | Libby Ralston | 322 | 89 | 664 | .351 |
| 1991 | Libby Ralston | 201 | 85 | 430 | .270 |
| 1992 | Libby Ralston | 176 | 51 | 478 | .262 |
| 1993 | Jennifer Guess | 324 | 133 | 871 | .219 |
| 1994 | Katie Gerst | 334 | 93 | 866 | .278 |
| 1995 | Cindy Robarge | 248 | 91 | 569 | .276 |
| 1996 | Heather Larkin | 368 | 126 | 828 | .292 |
| 1997 | Heather Larkin | 380 | 125 | 834 | .306 |
| 1998 | Ashley Edlund | 161 | 28 | 362 | .367 |
| 1999 | Sam Alban | 219 | 101 | 504 | .234 |
| 2000 | Berna Dwyer | 319 | 77 | 640 | .378 |
| 2001 | Sam Alban | 145 | 46 | 332 | .298 |
| 2002 | Niece Curry | 335 | 69 | 658 | .404 |
| 2003 | Niece Curry | 200 | 75 | 463 | .270 |
| 2004 | Lauren Ford | 228 | 102 | 537 | .235 |
| 2005 | Shonda Cole | 414 | 145 | 957 | .281 |
| 2006 | Shonda Cole | 703 | 259 | 1,541 | .288 |
| 2007 | Belita Salters | 306 | 89 | 657 | .330 |
| 2008 | Belita Salters | 338 | 80 | 664 | .389 |
| 2009 | Meredith Moorhead | 203 | 65 | 582 | .237 |
| 2010 | Olivia Ryder | 141 | 52 | 390 | .228 |
| 2011 | Teresa Stenlund | 203 | 63 | 463 | .302 |
| 2012 | Cara Howley | 234 | 86 | 503 | .294 |
| 2013 | Darian Dozier | 214 | 70 | 521 | .276 |
| 2014 | Kellie McNeil | 121 | 39 | 318 | .258 |
| 2015 | Darian Dozier | 247 | 71 | 561 | .314 |
| 2016 | Mikayla Shields | 341 | 108 | 757 | .308 |
| 2017 | Mikayla Robinson | 260 | 95 | 542 | .304 |
| 2018 | Mikayla Robinson | 239 | 83 | 519 | .301 |
| 2019 | Mikayla Robinson | 277 | 86 | 566 | .337 |
| 2020-21 | Mikayla Robinson | 207 | 65 | 428 | .332 |
| 2021 | Mikayla Robinson | 190 | 56 | 374 | .358 |
| 2022 | Ellie Ruprich | 141 | 27 | 350 | .326 |



Lori Rowe
Four-Time Hit % Leader



Ashley Edlund
Four-Time Assists Leader

ASSISTS

| YEAR | NAME | GAMES/SETS | ASSISTS | A/S |
|---------|-----------------------|------------|---------|-------|
| 1983 | Shellie Higgins | 131 | 1,243 | 9.49 |
| 1984 | Shellie Higgins | 123 | 1,301 | 10.58 |
| 1985 | Julie Morrison | 127 | 1,291 | 10.17 |
| 1986 | Julie Morrison | 120 | 1,315 | 10.96 |
| 1987 | Julie Morrison | 97 | 930 | 9.59 |
| 1988 | Tammy Correll | 133 | 1,597 | 12.01 |
| 1989 | Tammy Correll | 98 | 1,137 | 11.60 |
| 1990 | Tammy Correll | 131 | 1,482 | 11.31 |
| 1991 | Jodi Thompson | 132 | 1,228 | 9.30 |
| 1992 | Jodi Thompson | 117 | 1,162 | 9.93 |
| 1993 | Kelly Morrow | 115 | 1,238 | 10.77 |
| 1994 | Kelly Morrow | 84 | 818 | 9.74 |
| 1995 | Ashley Edlund | 110 | 1,404 | 12.76 |
| 1996 | Ashley Edlund | 110 | 1,261 | 11.46 |
| 1997 | Ashley Edlund | 99 | 1,276 | 12.89 |
| 1998 | Ashley Edlund | 111 | 1,236 | 11.14 |
| 1999 | Megan Hosp | 95 | 1,078 | 11.35 |
| 2000 | Megan Hosp | 101 | 1,280 | 12.67 |
| 2001 | Megan Hosp | 92 | 1,113 | 12.10 |
| 2002 | Megan Hosp | 99 | 1,218 | 12.30 |
| 2003 | Katelyn Panzau | 105 | 1,069 | 10.18 |
| 2004 | Katelyn Panzau | 89 | 788 | 8.85 |
| 2005 | Iris Santos | 98 | 747 | 7.62 |
| 2006 | Iris Santos | 86 | 978 | 11.37 |
| 2007 | Jordan Bradosky | 102 | 651 | 6.38 |
| 2008 | Bridget Denson-Dorman | 106 | 1,120 | 10.57 |
| 2009 | Bridget Denson-Dorman | 109 | 924 | 8.48 |
| 2010 | Taylor Bruns | 104 | 759 | 7.30 |
| 2011 | Taylor Bruns | 102 | 971 | 9.52 |
| 2012 | Taylor Bruns | 102 | 953 | 9.34 |
| 2013 | Kellie McNeil | 82 | 834 | 10.17 |
| 2014 | Kellie McNeil | 115 | 701 | 6.10 |
| 2015 | Aubrey Ezell | 114 | 1,167 | 10.24 |
| 2016 | Aubrey Ezell | 106 | 726 | 6.85 |
| 2017 | Courtney Koehler | 116 | 1,123 | 9.68 |
| 2018 | Courtney Koehler | 112 | 1,121 | 10.01 |
| 2019 | Courtney Koehler | 114 | 1,031 | 9.04 |
| 2020-21 | Mallory Dixon | 84 | 634 | 7.55 |
| 2021 | Claire Wilson | 103 | 540 | 5.24 |
| 2022 | Dalaney Hans | 106 | 555 | 5.24 |



Juliette Thévenin
Four-Time Kills Leader



Megan Hosp
Four-Time Assists Leader

YEARLY STATISTICAL LEADERS



Aubrey Ezell
Four-Time Aces Leader




Sarah Morgan
Three-Time Digs Leader

ACES

| YEAR | NAME | GAMES/SETS | ACES | A/S |
|---------|-----------------------|------------|------|------|
| 1983 | Teri Montoya | 131 | 141 | 1.08 |
| 1984 | Teri Montoya | 123 | 73 | 0.59 |
| 1985 | Julie Morrison | 127 | 57 | 0.45 |
| 1986 | Lori Rowe | 121 | 38 | 0.31 |
| 1987 | Diane Denton | 114 | 39 | 0.34 |
| 1988 | Tammy Correll | 133 | 58 | 0.44 |
| 1989 | Tammy Correll | 98 | 45 | 0.46 |
| 1990 | Tammy Correll | 131 | 66 | 0.50 |
| 1991 | Jodi Thompson | 132 | 52 | 0.39 |
| 1992 | Jodi Thompson | 117 | 40 | 0.34 |
| 1993 | Jennifer Guess | 116 | 37 | 0.32 |
| 1994 | Jodi Thompson | 131 | 37 | 0.28 |
| 1995 | Ashley Edlund | 110 | 35 | 0.32 |
| 1996 | Heather Larkin | 110 | 37 | 0.34 |
| 1997 | Ashley Edlund | 99 | 32 | 0.32 |
| 1998 | Cally Plummer | 111 | 86 | 0.77 |
| 1999 | Berna Dwyer | 94 | 41 | 0.44 |
| 2000 | Cally Plummer | 87 | 47 | 0.54 |
| 2001 | Cally Plummer | 92 | 50 | 0.54 |
| 2002 | Megan Hosp | 99 | 53 | 0.54 |
| 2003 | Lynae Vanden Hull | 107 | 42 | 0.39 |
| 2004 | Katelyn Panzau | 89 | 31 | 0.35 |
| 2005 | Iris Santos | 98 | 32 | 0.33 |
| 2006 | Shonda Cole | 122 | 47 | 0.39 |
| 2007 | Megan Laughlin | 106 | 42 | 0.40 |
| 2008 | Ivana Kujundzic | 111 | 35 | 0.32 |
| 2009 | Ivana Kujundzic | 74 | 23 | 0.31 |
| 2010 | Juliette Thévenin | 96 | 29 | 0.30 |
| 2011 | Taylor Bruns | 102 | 25 | 0.25 |
| 2012 | Cara Howley | 107 | 27 | 0.25 |
| 2013 | Mikaela Christiaansen | 108 | 18 | 0.17 |
| 2014 | Kellie McNeil | 115 | 29 | 0.25 |
| 2015 | Aubrey Ezell | 114 | 47 | 0.41 |
| 2016 | Aubrey Ezell | 106 | 41 | 0.39 |
| 2017 | Aubrey Ezell | 116 | 49 | 0.42 |
| 2018 | Aubrey Ezell | 112 | 75 | 0.67 |
| 2019 | Mikayla Shields | 114 | 42 | 0.37 |
| 2020-21 | Camilla Covas | 74 | 27 | 0.36 |
| 2021 | Lauren McCutcheon | 103 | 27 | 0.26 |
| 2022 | Dalaney Hans | 106 | 32 | 0.30 |



Diane Denton
Three-Time Digs Leader



Darian Dozier
Four-Time Blocks Leader

TOTAL BLOCKS

| YEAR | NAME | GAMES/SETS | BLOCKS | B/S |
|---------|----------------------|------------|--------|------|
| 1983 | Lori Rowe | 131 | 241 | 1.84 |
| 1984 | Lorri Anderson | 123 | 124 | 1.01 |
| 1985 | Lori Rowe | 132 | 151 | 1.14 |
| 1986 | Stephanie Pflughaupt | 111 | 143 | 1.29 |
| 1987 | Stephanie Pflughaupt | 114 | 153 | 1.34 |
| 1988 | Stephanie Pflughaupt | 131 | 270 | 2.06 |
| 1989 | Stephanie Pflughaupt | 99 | 159 | 1.61 |
| 1990 | Libby Ralston | 122 | 171 | 1.40 |
| 1991 | Amy Collinsworth | 131 | 166 | 1.27 |
| 1992 | Jennifer Guess | 110 | 98 | 0.89 |
| 1993 | Jennifer Guess | 116 | 131 | 1.13 |
| 1994 | Katie Gerst | 131 | 128 | 0.98 |
| 1995 | Heather Larkin | 108 | 120 | 1.11 |
| 1996 | Lori Drost | 107 | 111 | 1.04 |
| 1997 | Dee Dee Fortman | 97 | 109 | 1.12 |
| 1998 | Danika Taylor | 111 | 124 | 1.12 |
| 1999 | Danika Taylor | 95 | 114 | 1.20 |
| 2000 | Sam Alban | 87 | 102 | 1.17 |
| 2001 | Sam Alban | 73 | 67 | 0.92 |
| 2002 | Niece Curry | 99 | 114 | 1.15 |
| 2003 | Lauren Ford | 99 | 97 | 0.98 |
| 2004 | Lauren Ford | 93 | 118 | 1.27 |
| 2005 | Nicole Miller | 93 | 105 | 1.13 |
| 2006 | Belita Salters | 114 | 104 | 0.91 |
| 2007 | Belita Salters | 106 | 128 | 1.21 |
| 2008 | Belita Salters | 107 | 87 | 0.81 |
| 2009 | Teresa Stenlund | 102 | 48 | 0.47 |
| 2010 | Teresa Stenlund | 99 | 69 | 0.70 |
| 2011 | Teresa Stenlund | 93 | 73 | 0.78 |
| 2012 | Cara Howley | 107 | 72 | 0.67 |
| 2013 | Darian Dozier | 108 | 115 | 1.06 |
| 2014 | Darian Dozier | 120 | 141 | 1.17 |
| 2015 | Darian Dozier | 103 | 104 | 1.01 |
| 2016 | Alicia Starr | 71 | 80 | 1.13 |
| 2017 | Mikayla Robinson | 115 | 121 | 1.05 |
| 2018 | Mikayla Robinson | 112 | 99 | 0.88 |
| 2019 | Mikayla Robinson | 114 | 132 | 1.17 |
| 2020-21 | Ellie Ruprich | 82 | 84 | 1.02 |
| 2021 | Ellie Ruprich | 102 | 112 | 1.10 |
| 2022 | Ellie Ruprich | 102 | 130 | 1.27 |

DIGS

| YEAR | NAME | GAMES/SETS | DIGS | D/S |
|---------|-----------------------|------------|------|------|
| 1983 | Teri Montoya | 131 | 292 | 2.23 |
| 1984 | Teri Montoya | 123 | 289 | 2.35 |
| 1985 | Colleen McKenzie | 132 | 194 | 1.47 |
| 1986 | Diane Denton | 116 | 300 | 2.59 |
| 1987 | Diane Denton | 114 | 525 | 4.61 |
| 1988 | Diane Denton | 115 | 474 | 4.12 |
| 1989 | Deana Hagaman | 95 | 288 | 3.03 |
| 1990 | Caryn Case | 131 | 388 | 2.96 |
| 1991 | Caryn Case | 130 | 309 | 2.38 |
| 1992 | Jodi Thompson | 117 | 362 | 3.09 |
| 1993 | Jodi Thompson | 115 | 382 | 3.32 |
| 1994 | Kori Ermigarat | 131 | 479 | 3.66 |
| 1995 | Kori Ermigarat | 102 | 441 | 4.32 |
| 1996 | Fernanda Lares | 110 | 470 | 4.27 |
| 1997 | Fernanda Lares | 98 | 369 | 3.77 |
| 1998 | Milica Perovic | 99 | 280 | 2.83 |
| 1999 | Crystal Moore | 77 | 261 | 3.39 |
| 2000 | Megan Hosp | 101 | 337 | 3.34 |
| 2001 | Cally Plummer | 92 | 256 | 2.78 |
| 2002 | Yajaira Cadet | 95 | 320 | 3.37 |
| 2003 | Sarah Morgan | 109 | 264 | 2.42 |
| 2004 | Sarah Morgan | 96 | 267 | 2.78 |
| 2005 | Sarah Morgan | 99 | 261 | 2.64 |
| 2006 | Alexcis Thomson | 123 | 385 | 3.13 |
| 2007 | Sarah Cline | 98 | 368 | 3.76 |
| 2008 | Sarah Cline | 100 | 384 | 3.84 |
| 2009 | Sarah Cline | 109 | 498 | 4.57 |
| 2010 | Hannah Lawing | 107 | 523 | 4.89 |
| 2011 | Paige Wheeler | 104 | 475 | 4.57 |
| 2012 | Paige Wheeler | 106 | 414 | 3.91 |
| 2013 | Mikaela Christiaansen | 108 | 386 | 3.57 |
| 2014 | Mikaela Christiaansen | 123 | 535 | 4.35 |
| 2015 | Megan Kirkland | 109 | 328 | 3.01 |
| 2016 | Megan Kirkland | 103 | 349 | 3.39 |
| 2017 | Aubrey Ezell | 116 | 527 | 4.54 |
| 2018 | Aubrey Ezell | 112 | 406 | 3.62 |
| 2019 | Addie Bryant | 114 | 434 | 3.81 |
| 2020-21 | Camilla Covas | 74 | 232 | 3.14 |
| 2021 | Morgan Carter | 93 | 299 | 3.22 |
| 2022 | Jenna Hampton | 106 | 460 | 4.34 |

CLASS RECORDS - ALL TIME

FRESHMAN

Matches Played: Lori Rowe (1983), 38
Sets Played: Three tied at 132

Kills

- Lori Rowe, 1983..... 553
- Fernanda Lares, 1996..... 357
- Cally Plummer, 1998..... 353

Kills Per Set

- Lori Rowe, 1983..... 4.22
- Juliette Thévenin, 2010..... 3.65
- Fernanda Lares, 1996..... 3.52

Attacks

- Lori Rowe, 1983..... 1,145
- Fernanda Lares, 1996..... 994
- Taylr McNeil, 2014..... 935

Hitting Percentage (Min. 250 Attacks)

- Lori Rowe, 1983..... (.437)
- Libby Ralston, 1990..... (.351)
- Ashley Edlund, 1995..... (.321)

Assists

- Ashley Edlund, 1995..... 1,404
- Kelly Morrow, 1993..... 1,238
- Jodi Thompson, 1991..... 1,228

Assists Per Set (Min. 125 Assists)

- Ashley Edlund, 1995..... 12.76
- Megan Hosp, 1999..... 11.35
- Kelly Morrow, 1993..... 10.77

Aces

- Cally Plummer, 1998..... 86
- Lori Rowe, 1983..... 61
- Jodi Thompson, 1991..... 52

Aces Per Set (Min. 25 Aces)

- Cally Plummer, 1998..... 0.77
- Lori Rowe, 1983..... 0.47
- Berna Dwyer, 1999..... 0.44

Digs

- Fernanda Lares, 1996..... 470
- Ashley Edlund, 1995..... 351
- Aubrey Ezell, 2015..... 309

Digs Per Set (Min. 125 Digs)

- Fernanda Lares, 1996..... 4.27
- Morgan Carter, 2021..... 3.22
- Ashley Edlund, 1995..... 3.19

Block Solos

- Libby Ralston, 1990..... 56
- Stephanie Pflughaupt, 1986..... 49
- Lori Rowe, 1983..... 46
- Amy Collinworth, 1990..... 46

Block Assists

- Lori Rowe, 1983..... 195
- Libby Ralston, 1990..... 115
- Mikayla Robinson, 2017..... 104

Total Blocks

- Lori Rowe, 1983..... 241
- Libby Ralston, 1990..... 171
- Amy Collinworth, 1990..... 145

Blocks Per Set (Min. 50 Blocks)

- Lori Rowe, 1983..... 1.84
- Dee Dee Fortman, 1995..... 1.52
- Libby Ralston, 1990..... 1.40

SOPHOMORE

Matches Played: A. Collinworth (1991), 37
Sets Played: Tammy Correll (1988), 133

Kills

- Mikayla Shields, 2017..... 429
- Shonda Cole, 2004..... 379
- Ivana Kujundzic, 2007..... 349

Kills Per Set

- Shonda Cole, 2004..... 4.03
- Mikayla Shields, 2017..... 3.70
- Juliette Thévenin, 2011..... 3.65

Attacks

- Mikayla Shields, 2017..... 1,045
- Koko Atoa-Williams, 2014..... 991
- Shonda Cole, 2004..... 976

Hitting Percentage (Min. 250 Attacks)

- Niece Curry, 2002..... (.404)
- Berna Dwyer, 2000..... (.378)
- Lori Rowe, 1984..... (.354)

Assists

- Tammy Correll, 1988..... 1,597
- Julie Morrison, 1985..... 1,291
- Megan Hosp, 2000..... 1,280

Assists Per Set (Min. 125 Assists)

- Megan Hosp, 2000..... 12.67
- Tammy Correll, 1988..... 12.01
- Ashley Edlund, 1996..... 11.46

Aces

- Tammy Correll, 1988..... 58
- Julie Morrison, 1985..... 57
- Cally Plummer, 2000..... 47

Aces Per Set (Min. 25 Aces)

- Cally Plummer, 2000..... 0.54
- Julie Morrison, 1985..... 0.45
- Tammy Correll, 1988..... 0.44

Digs

- Paige Wheeler, 2011..... 475
- Shani Abshier, 1995..... 395
- Fernanda Lares, 1997..... 369

Digs Per Set (Min. 125 Digs)

- Paige Wheeler, 2011..... 4.57
- Fernanda Lares, 1997..... 3.77
- Sarah Cline, 2007..... 3.76

Block Solos

- Stephanie Pflughaupt, 1987..... 64
- Lori Rowe, 1984..... 41
- Amy Collinworth, 1991..... 38

Block Assists

- Amy Collinworth, 1991..... 128
- Jennifer Guess, 1991..... 111
- Darian Dozier, 2013..... 107

Total Blocks

- Amy Collinworth, 1991..... 166
- Stephanie Pflughaupt, 1987..... 153
- Jennifer Guess, 1991..... 130

Blocks Per Set (Min. 50 Blocks)

- Libby Ralston, 1991..... 1.42
- Stephanie Pflughaupt, 1987..... 1.34
- Amy Collinworth, 1991..... 1.27

JUNIOR

Matches Played: Four (1983) tied at 38
Sets Played: Lori Rowe (1985), 132

Kills

- Kori Ermigarat, 1994..... 477
- Caryn Case, 1990..... 462
- Lori Rowe, 1985..... 459

Kills Per Set

- Juliette Thévenin, 2012..... 4.31
- Shonda Cole, 2005..... 4.18
- Cally Plummer, 2001..... 3.68

Attacks

- Caryn Case, 1990..... 1,281
- Kori Ermigarat, 1994..... 1,248
- Juliette Thévenin, 2012..... 1,073

Hitting Percentage (Min. 250 Attacks)

- Lori Rowe, 1985..... (.431)
- Ashley Edlund, 1997..... (.411)
- Belita Salters, 2007..... (.330)

Assists

- Julie Morrison, 1986..... 1,597
- Ashley Edlund, 1997..... 1,276
- Shellie Higgins, 1983..... 1,243

Assists Per Set (Min. 125 Assists)

- Ashley Edlund, 1997..... 12.89
- Megan Hosp, 2001..... 12.10
- Tammy Correll, 1989..... 11.60

Aces

- Teri Montoya, 1983..... 141
- Shellie Higgins, 1983..... 80
- Kim Brown, 1983..... 77

Aces Per Set (Min. 25 Aces)

- Teri Montoya, 1983..... 1.08
- Shellie Higgins, 1983..... 0.61
- Kim Brown, 1983..... 0.59

Digs

- Aubrey Ezell, 2017..... 527
- Diane Denton, 1987..... 525
- Kori Ermigarat, 1994..... 479

Digs Per Set (Min. 125 Digs)

- Diane Denton, 1987..... 4.61
- Aubrey Ezell, 2017..... 4.54
- Paige Wheeler, 2012..... 3.91

Block Solos

- Stephanie Pflughaupt, 1988..... 95
- Lori Rowe, 1985..... 65
- Belita Salters, 2007..... 33

Block Assists

- Stephanie Pflughaupt, 1988..... 175
- Darian Dozier, 2014..... 127
- Shellie Higgins, 1983..... 109

Total Blocks

- Stephanie Pflughaupt, 1988..... 270
- Lori Rowe, 1985..... 151
- Darian Dozier, 2014..... 141

Blocks Per Set (Min. 50 Blocks)

- Stephanie Pflughaupt, 1988..... 2.06
- Lauren Ford, 2004..... 1.27
- Ellie Ruprich, 2022..... 1.27

SENIOR

Matches Played: Sue Little (1983), 38
Sets Played: Amy Iannocari (1994), 132

Kills

- Shonda Cole, 2006..... 703
- Amy Iannocari, 1994..... 542
- Lori Rowe, 1986..... 497

Kills Per Set

- Shonda Cole, 2006..... 5.76
- Juliette Thévenin, 2013..... 4.57
- Lori Rowe, 1986..... 4.11
- Amy Iannocari, 1994..... 4.11

Attacks

- Shonda Cole, 2006..... 1,541
- Amy Iannocari, 1994..... 1,338
- Lora Myers, 1990..... 1,184

Hitting Percentage (Min. 250 Attacks)

- Stephanie Pflughaupt, 1989..... (.400)
- Belita Salters, 2008..... (.389)
- Lori Rowe, 1986..... (.378)

Assists

- Tammy Correll, 1990..... 1,482
- Shellie Higgins, 1984..... 1,301
- Ashley Edlund, 1998..... 1,236

Assists Per Set (Min. 125 Assists)

- Megan Hosp, 2002..... 12.30
- Iris Santos, 2006..... 11.37
- Tammy Correll, 1990..... 11.31

Aces

- Aubrey Ezell, 2018..... 75
- Teri Montoya, 1984..... 73
- Tammy Correll, 1990..... 66

Aces Per Set (Min. 25 Aces)

- Aubrey Ezell, 2018..... 0.67
- Teri Montoya, 1984..... 0.59
- Cally Plummer, 2002..... 0.57

Digs

- Mikaela Christiaansen, 2014..... 535
- Hannah Lawing, 2010..... 523
- Sarah Cline, 2009..... 498

Digs Per Set (Min. 125 Digs)

- Hannah Lawing, 2010..... 4.89
- Sarah Cline, 2009..... 4.57
- Mikaela Christiaansen, 2014..... 4.35

Block Solos

- Stephanie Pflughaupt, 1989..... 56
- Lori Rowe, 1986..... 39
- Jennifer Guess, 1993..... 25
- Sue Little, 1983..... 25

Block Assists

- Sue Little, 1983..... 137
- Cindy Robarge, 1998..... 108
- Jennifer Guess, 1993..... 106

Total Blocks

- Sue Little, 1983..... 162
- Stephanie Pflughaupt, 1988..... 159
- Jennifer Guess, 1993..... 131

Blocks Per Set (Min. 50 Blocks)

- Stephanie Pflughaupt, 1988..... 1.61
- Sue Little, 1983..... 1.24
- Danika Taylor, 1999..... 1.20

CLASS RECORDS - RALLY-SCORING ERA

FRESHMAN

Matches Played: Sarah Cline, 32 (2006)
Sets Played: Sarah Cline, 115 (2006)

Kills

1. Juliette Thévenin, 2010..... 350
2. Mikayla Shields, 2016..... 341
3. Taylr McNeil, 2014..... 324

Kills Per Set

1. Juliette Thévenin, 2010..... 3.65
2. Mikayla Shields, 2016..... 3.25
3. Riley Whitesides, 2020-21..... 3.11

Attacks

1. Taylr McNeil, 2014..... 935
2. Juliette Thévenin, 2010..... 934
3. Lynae Vanden Hull, 2003..... 847

Hitting Percentage (Min. 250 Attacks)

1. Mikayla Shields, 2016..... (.308)
2. Mikayla Robinson, 2017..... (.304)
3. Ellie Ruprich, 2020-21..... (.287)

Assists

1. Aubrey Ezell, 2015..... 1,167
2. Katelyn Panzau, 2003..... 1,069
3. Jordan Bradosky, 2007..... 651

Assists Per Set (Min. 250 Assists)

1. Aubrey Ezell, 2015..... 10.24
2. Katelyn Panzau, 2003..... 10.18
3. Helen Recaborde, 2013..... 6.93

Service Aces

1. Aubrey Ezell, 2015..... 47
2. Lynae Vanden Hull, 2003..... 42
3. Megan Laughlin, 2007..... 42

Aces Per Set (Min. 25 Aces)

1. Aubrey Ezell, 2015..... 0.41
2. Megan Laughlin, 2007..... 0.40
3. Lynae Vanden Hull, 2003..... 0.39

Digs

1. Aubrey Ezell, 2015..... 309
2. Morgan Carter, 2021..... 299
3. Bethanie Thomas, 2011..... 259

Digs Per Set (Min. 150 Digs)

1. Morgan Carter, 2021..... 3.22
2. Hannah Lawing, 2007..... 2.93
3. Aubrey Ezell, 2015..... 2.71

Solo Blocks

1. Megan Laughlin, 2007..... 23
2. Mikayla Robinson, 2017..... 17
3. Ellie Ruprich, 2020-21..... 15

Block Assists

1. Mikayla Robinson, 2017..... 104
2. Ivana Kujundzic, 2006..... 80
3. Megan Laughlin, 2007..... 75
- Jacqy Angermiller, 2013..... 75

Total Blocks

1. Mikayla Robinson, 2017..... 121
2. Megan Laughlin, 2007..... 98
3. Ivana Kujundzic, 2006..... 85

Blocks Per Set (Min. 50 Blocks)

1. Alicia Starr, 2016..... 1.18
2. Jacqy Angermiller, 2013..... 1.08
3. Mikayla Robinson, 2017..... 1.05

SOPHOMORE

Matches Played: Four tied with 32
Sets Played: Koko Atoa-Williams, 121 (2014)

Kills

1. Mikayla Shields, 2017..... 429
2. Shonda Cole, 2004..... 379
3. Ivana Kujundzic, 2007..... 349

Kills Per Set

1. Shonda Cole, 2004..... 4.03
2. Mikayla Shields, 2017..... 3.70
3. Juliette Thévenin, 2011..... 3.65

Attacks

1. Mikayla Shields, 2017..... 1,045
2. Koko Atoa-Williams, 2014..... 991
3. Shonda Cole, 2004..... 976

Hitting Percentage (Min. 250 Attacks)

1. Niece Curry, 2002..... (.404)
2. Frankie Vain, 2011..... (.320)
3. Megan Laughlin, 2008..... (.308)

Assists

1. Courtney Koehler, 2017..... 1,123
2. Kellie McNeil, 2013..... 834
3. Katelyn Panzau, 2004..... 788

Assists Per Set (Min. 250 Assists)

1. Kellie McNeil, 2013..... 10.17
2. Courtney Koehler, 2017..... 9.68
3. Katelyn Panzau, 2004..... 8.85

Service Aces

1. Aubrey Ezell, 2016..... 41
2. Hannah Lawing, 2008..... 32
3. Three tied..... 31

Aces Per Set (Min. 25 Aces)

1. Aubrey Ezell, 2016..... 0.39
2. Katelyn Panzau, 2004..... 0.35
3. Lauren Ford, 2003..... 0.31

Digs

1. Paige Wheeler, 2011..... 475
2. Sarah Cline, 2007..... 368
3. Dinelia Concepcion, 2006..... 288

Digs Per Set (Min. 150 Digs)

1. Paige Wheeler, 2011..... 4.57
2. Sarah Cline, 2007..... 3.76
3. Camilla Covas, 2020-21..... 3.14

Solo Blocks

1. Ellie Ruprich, 2021..... 27
2. Mikayla Robinson, 2018..... 23
3. **Oby Anadi, 2022..... 20**

Block Assists

1. Darian Dozier, 2013..... 107
2. **Oby Anadi, 2022..... 100**
3. Niece Curry, 2002..... 99

Total Blocks

1. **Oby Anadi, 2022..... 120**
2. Darian Dozier, 2013..... 115
3. Niece Curry, 2002..... 114

Blocks Per Set (Min. 50 Blocks)

1. Niece Curry, 2002..... 1.15
2. **Oby Anadi, 2022..... 1.13**
3. Crystal Johnson, 2005..... 1.10
- Ellie Ruprich, 2021..... 1.10

JUNIOR

Matches Played: Paige Wheeler, 32 (2012)
Sets Played: Darian Dozier, 120 (2014)

Kills

1. Juliette Thévenin, 2012..... 453
2. Shonda Cole, 2005..... 414
3. Ivana Kujundzic, 2008..... 401

Kills Per Set

1. Juliette Thévenin, 2012..... 4.31
2. Shonda Cole, 2005..... 4.18
3. Cally Plummer, 2001..... 3.68

Attacks

1. Juliette Thévenin, 2012..... 1,073
2. Ivana Kujundzic, 2008..... 1,051
3. Dessaa Legros, 2015..... 973

Hitting Percentage (Min. 250 Attacks)

1. Mikayla Robinson, 2019..... (.337)
2. Belita Salters, 2007..... (.330)
3. **Ellie Ruprich, 2022..... (.326)**

Assists

1. B. Denson-Dorman, 2008..... 1,120
2. Megan Hosp, 2001..... 1,113
3. Courtney Koehler, 2018..... 1,121

Assists Per Set (Min. 250 Assists)

1. Megan Hosp, 2001..... 12.10
2. B.Denson-Dorman, 2008..... 10.57
3. Courtney Koehler, 2018..... 10.01

Service Aces

1. Cally Plummer, 2001..... 50
2. Aubrey Ezell, 2017..... 49
3. Ivana Kujundzic, 2008..... 35

Aces Per Set (Min. 25 Aces)

1. Cally Plummer, 2001..... 0.54
2. Aubrey Ezell, 2017..... 0.42
3. Iris Santos, 2005..... 0.33

Digs

1. Aubrey Ezell, 2017..... 527
2. Paige Wheeler, 2012..... 414
3. Michaela Christiaansen, 2013..... 386

Digs Per Set (Min. 150 Digs)

1. Aubrey Ezell, 2017..... 4.54
2. Paige Wheeler, 2012..... 3.91
3. Sarah Cline, 2008..... 3.84

Solo Blocks

1. Belita Salters, 2007..... 33
2. **Ellie Ruprich, 2022..... 29**
3. Mikayla Robinson, 2019..... 26

Block Assists

1. Darian Dozier, 2014..... 127
2. Lauren Ford, 2003..... 107
3. Mikayla Robinson, 2019..... 106

Total Blocks

1. Darian Dozier, 2014..... 141
2. Mikayla Robinson, 2019..... 132
3. **Ellie Ruprich, 2022..... 130**

Blocks Per Set (Min. 50 Blocks)

1. Lauren Ford, 2004..... 1.27
2. **Ellie Ruprich, 2022..... 1.27**
3. Belita Salters, 2007..... 1.21
- Mikayla Robinson, 2019..... 1.17

SENIOR

Matches Played: Six tied, 32 (2 in '06, 4 in '19)
Sets Played: Alexcis Thomson, 123 (2006)

Kills

1. Shonda Cole, 2006..... 703
2. Juliette Thévenin, 2013..... 466
3. Mikayla Shields, 2019..... 405

Kills Per Set

1. Shonda Cole, 2006..... 5.76
2. Juliette Thévenin, 2013..... 4.57
3. Mikayla Shields, 2019..... 3.55

Attacks

1. Shonda Cole, 2006..... 1,541
2. Juliette Thévenin, 2013..... 1,173
3. Mikayla Shields, 2019..... 938

Hitting Percentage (Min. 250 Attacks)

1. Belita Salters, 2008..... (.389)
2. Mikayla Robinson, 2021..... (.358)
3. Berna Dwyer, 2002..... (.354)

Assists

1. Megan Hosp, 2002..... 1,218
2. Courtney Koehler, 2019..... 1,031
3. Iris Santos, 2006..... 978

Assists Per Set (Min. 250 Assists)

1. Megan Hosp, 2002..... 12.30
2. Iris Santos, 2006..... 11.37
3. Taylor Bruns, 2012..... 9.34

Service Aces

1. Aubrey Ezell, 2018..... 75
2. Megan Hosp, 2002..... 53
3. Shonda Cole, 2006..... 47

Aces Per Set (Min. 25 Aces)

1. Aubrey Ezell, 2018..... 0.69
2. Cally Plummer, 2002..... 0.57
3. Megan Hosp, 2002..... 0.54

Digs

1. Mikaela Christiaansen, 2014..... 535
2. Hannah Lawing, 2010..... 523
3. Sarah Cline, 2009..... 498

Digs Per Set (Min. 150 Digs)

1. Hannah Lawing, 2010..... 4.89
2. Sarah Cline, 2009..... 4.57
3. Mikaela Christiaansen, 2014..... 4.35

Solo Blocks

1. Darian Dozier, 2015..... 18
2. Nicole Miller, 2005..... 17
3. Shonda Cole, 2006..... 15
- Belita Salters, 2008..... 15
- Mikayla Robinson, 2020-21..... 15

Block Assists

1. Claire Edwards, 2019..... 98
2. Berna Dwyer, 2002..... 88
- Nicole Miller, 2005..... 88

Total Blocks

1. Claire Edwards, 2019..... 110
2. Nicole Miller, 2005..... 107
3. Darian Dozier, 2015..... 104

Blocks Per Set (Min. 50 Blocks)

1. Nicole Miller, 2005..... 1.13
2. Berna Dwyer, 2002..... 1.10
3. Darian Dozier, 2015..... 1.01

MISCELLANEOUS RECORDS

SOUTH CAROLINA TRIPLE-DOUBLES (SINCE 1993)*

| NAME | OPPONENT | DATE | STATS |
|-----------------|-----------------|------------|-------------------------------|
| Katie Gerst | Georgia | 10/16/1994 | 11 kills, 14 digs, 10 blocks |
| Ashley Edlund | Georgia | 9/24/1995 | 10 kills, 48 assists, 15 digs |
| Dee Dee Fortman | Tennessee | 10/22/1995 | 15 kills, 14 digs, 10 blocks |
| Dee Dee Fortman | Georgia | 11/12/1995 | 17 kills, 16 digs, 11 blocks |
| Heather Larkin | LSU | 10/5/1997 | 17 kills, 12 digs, 10 blocks |
| Ashley Edlund | Mississippi | 10/12/1997 | 11 kills, 48 assists, 12 digs |
| Ashley Edlund | Mississippi St. | 9/25/1998 | 11 kills, 63 assists, 12 digs |
| Megan Hosp | Nebraska | 12/3/2000 | 12 kills, 58 assists, 23 digs |
| Iris Santos | North Carolina | 9/10/2005 | 14 kills, 40 assists, 13 digs |
| Iris Santos | Houston | 9/16/2005 | 12 kills, 57 assists, 13 digs |



Ashley Edlund



Dee Dee Fortman



Iris Santos

Since 1993, six Gamecock players have turned in 10 triple-doubles, which are listed to the left. Ashley Edlund turned in three during her four-year career, one each during her freshman, junior and senior seasons. Dee Dee Fortman compiled two of the four triple-doubles that included blocks instead of assists, both coming during the 1995 season. Iris Santos turned in the last two, putting them together in consecutive weeks during the 2005 campaign.

DOUBLE-DOUBLE RECORDS

(SINCE 1993)*

CAREER

- Ashley Edlund (1995-98).....53
- Megan Hosp (1999-2002).....49
- Kori Ermigarat (1994-95).....43
- Juliette Thévenin (2010-2013).....40
- Ivana Kujundzic (2006-2009).....36
- Amy Iannocari (1991-94).....34
- Mikayla Shields (2016-19).....33
- Fernanda Laires (1996-97).....27
- Heather Larkin (1994-97).....27
- Aubrey Ezell (2015-18).....26
- Taylor Bruns (2009-12).....25
- Cally Plummer (1998-2002).....25
- Crystal Moore (1997-99).....25
- Iris Santos (2003-06).....25
- Jodi Thompson (1991-94).....24
- Courtney Koehler (2016-19).....24
- Hannah Lawing (2007-10).....23
- Katelyn Panzau (2003-04).....22
- Kelly Morrow (1993-96).....20
- B. Denson-Dorman (2008-09).....19
- Shani Abshier (1994-97).....18

SEASON

- Kori Ermigarat (1994).....24
- Amy Iannocari (1994).....23
- Ashley Edlund (1995).....20
- Fernanda Laires (1996).....19
- Kori Ermigarat (1995).....19
- Aubrey Ezell (2015).....18
- Ashley Edlund (1996).....16
- Megan Hosp (2000).....16
- Ivana Kujundzic (2008).....15
- Megan Hosp (2002).....15
- Juliette Thévenin (2011).....14
- Katie Gerst (1994).....14
- Kelly Morrow (1993).....13
- Taylor Bruns (2011).....12
- Hannah Lawing (2009).....12
- Ivana Kujundzic (2007).....12
- Jodi Thompson (1993).....12
- Jodi Thompson (1994).....12
- Katelyn Panzau (2004).....12
- Megan Hosp (1999).....12

20-KILL GAMES

(SINCE 1993)*

CAREER

- Juliette Thevenin (2010-13).....20
- Shonda Cole (2003-06).....18
- Ivana Kujundzic (2006-09).....10
- Mikayla Shields (2016-19).....9
- Cally Plummer (1998-02).....8
- Kori Ermigarat (1994-95).....7
- Dessaa Legros (2013-16).....6
- Heather Larkin (1994-97).....6
- Sarah Blomgren (2012-15).....3
- Crystal Moore (1997-99).....3
- Fernanda Laires (1996-97).....3

SEASON

- Juliette Thevenin (2013).....10
- Shonda Cole (2006).....10
- Mikayla Shields (2017).....6
- Shonda Cole (2005).....6
- Amy Iannocari (1994).....6
- Dessaa Legros (2015).....5
- Juliette Thevenin (2012).....5
- Ivana Kujundzic (2009).....4
- Heather Larkin (1997).....4
- Kori Ermigarat (1994).....4
- Sarah Blomgren (2015).....3
- Juliette Thevenin (2010).....3

20-DIG GAMES

(SINCE 1993)*

CAREER

- Fernanda Laires (1996-97).....13
- Kori Ermigarat (1994-95).....13
- Sarah Cline (2006-09).....10
- Aubrey Ezell (2015-18).....9
- Paige Wheeler (2011-12).....9
- Jodi Thompson (1993-94).....9
- Megan Kirkland (2013-16).....7
- Hannah Lawing (2007-10).....7
- Amy Iannocari (1993-94).....7
- Jenna Hampton (2022).....6

SEASON


- Fernanda Laires (1996).....9
- Jodi Thompson (1993).....7
- Kori Ermigarat (1995).....7
- Amy Iannocari (1993).....6
- Kori Ermigarat (1994).....6
- Jenna Hampton (2022).....6
- Aubrey Ezell (2017).....5
- Paige Wheeler (2011).....5
- Hannah Lawing (2010).....5
- Aubrey Ezell (2018).....4
- Megan Kirkland (2016).....4
- Paige Wheeler (2012).....4
- Sarah Cline (2007).....4

* Statistical record from prior to 1993 were not complete. More research will be done when match box scores are found.

SOUTH CAROLINA ATHLETICS HALL OF FAMERS




Ashley Edlund (1995-98)
HALL OF FAME CLASS OF 2010



Heather Larkin (1994-97)
HALL OF FAME CLASS OF 2012



Shonda Cole (2003-06)
HALL OF FAME CLASS OF 2016



Cally Plummer (1998-02)
HALL OF FAME CLASS OF 2019




Kim (Hudson) Williams (Coach, 1993-04)
HALL OF FAME CLASS OF 2021

MAJOR NATIONAL AWARDS/HONORS




ALL-AMERICANS



Mikayla Shields (2019)
Third Team

AVCA HONORABLE MENTION ALL-AMERICANS



Shonda Cole (2006)




Juliette Thévenin (2013)




Mikayla Shields (2017, 2018)


COSIDA ACADEMIC ALL-AMERICANS



Lori Rowe (1984, 1986)
SECOND TEAM



Shellie Higgins (1984)
FIRST TEAM



Katie Gerst (1994)
THIRD TEAM



Sarah Cline (2009)
SECOND TEAM



ALL-REGION HONOREES



Lorri Anderson
1985



Tammy Correll
1988



Stephanie Pflughaupt
1988



Ashley Edlund
1995, '96, '97, '98



Heather Larkin
1996, 1997



Berna Dwyer
2000



Megan Hosp
2000, '01, '02



Cally Plummer
2000, '01, '02



Niece Curry
2002



Shonda Cole
2006



Juliette Thévenin
2013



Mikayla Shields
2017, 2018, 2019



Mikayla Robinson
2019



Kyla Manning
2021

SEC YEARLY HONORS

ALL-SEC TEAM



Libby Ralston
1992



Jennifer Guess
1993



Amy Iannocari
1994



Kori Ermigarat
1994, 1995



Katie Gerst
1994



Heather Larkin
1994, '95, '96, '97



Ashley Edlund
1995, '96, '97, '98



Cindy Robarge
1996



Crystal Moore
1997



Cally Plummer
1998, '00, '01, '02



Berna Dwyer
1999, '00, '01, '02



Danika Taylor
1999



Sam Alban
2000



Megan Hosp
2000, '01, '02



Nadia Sefferovich
2001



Niece Curry
2002



Shonda Cole:
2004, '05, '06



Belita Salters
2008



Juliette Thévenin
2012, '13



Mikayla Shields
2017, '18, '19



Mikayla Robinson
2018, '19, '20-'21, '21



Kyla Manning
2021



Jenna Hampton
2022

SEC ALL-FRESHMAN TEAM



Marija Milosevic
2005



Megan Laughlin
2007



Juliette Thévenin
2010



Aubrey Ezell
2015



Mikayla Shields
2016



Mikayla Robinson
2017



Riley Whitesides
2020-21



Lauren McCutcheon
2021

SEC SPECIALTY AWARDS




Kim Williams (1997)
SEC Coach of the Year



Jenna Hampton (2022)
SEC Libero of the Year



Lynae Vanden Hull (2003)
SEC Freshman of the Year



Shani Abshier (1998)
H. Boyd McWhorter Post-Grad Scholarship



Sarah Cline (2009)
SEC Scholar-Athlete of the Year



ADDITIONAL AWARDS AND HONORS

AVCA All-Region Honorable Mention

| | |
|---------|---------------------------------|
| 2002 | Berna Dwyer |
| 2005 | Shonda Cole |
| 2008 | Bridget Denson-Dorman |
| | Ivana Kujundzic, Belita Salters |
| 2016 | Mikayla Shields |
| 2020-21 | Mikayla Robinson |
| 2021 | Mikayla Robinson |

AVCA Team Academic Award

2010, 2011, 2012, 2013, 2014, 2015, 2016, 2017, 2018, 2019, 2020, 2021, 2022

CoSIDA Academic All-America

| | |
|------|-------------------------------|
| 1984 | Shellie Higgins (First Team)* |
| | Lori Rowe (Second Team)* |
| 1986 | Lori Rowe (Second Team) |
| 1994 | Katie Gerst (Third Team) |
| 2009 | Sarah Cline (Second Team) |

* - Higgins and Rowe were the first two female academic all-Americans at South Carolina

CoSIDA Academic All-District

| | |
|---------|---------------------------------|
| 1984 | Shellie Higgins, Lori Rowe |
| 1986 | Lori Rowe |
| 1996 | Shani Abshier |
| 1997 | Shani Abshier |
| 1998 | Ashley Edlund |
| | Mandy Quarterman |
| 2002 | Sam Alban (Third Team) |
| | Megan Hosp (Third Team) |
| 2007 | Sarah Cline (Third Team) |
| 2008 | Sarah Cline (First Team) |
| 2009 | Sarah Cline (First Team) |
| 2016 | Megan Kirkland |
| 2017 | Mikayla Shields |
| 2020-21 | Kyla Manning |
| 2021 | Kyla Manning |
| 2022 | Kiune Fletcher, Ellie Ruprich, |
| | Riley Whitesides, Claire Wilson |

AVCA National Player of the Week

| | |
|------|--------------------|
| 2006 | Shonda Cole (9/19) |
|------|--------------------|

All-SCAIAW Team

| | |
|------|---------------------------|
| 1976 | Lauren Hughes, Vicki Mann |
|------|---------------------------|

SCAIAW All-Tournament Team

| | |
|------|---------------------------|
| 1977 | Linda Copela, Midge Cloer |
|------|---------------------------|

All-Metro Conference

| | |
|------|-------------------------------------|
| 1983 | Lori Rowe |
| 1984 | Lori Rowe |
| 1985 | Lori Rowe |
| 1986 | Julie Morrison, Lori Rowe |
| 1987 | Diane Denton |
| 1988 | Tammy Correll, Stephanie Pflughaupt |
| 1990 | Tammy Correll, Libby Ralston |

Metro Conference All-Tournament Team

| | |
|------|--------------------------------------|
| 1983 | Terri Montoya, Lori Rowe |
| 1984 | Shellie Higgins (MVP), Terri Montoya |
| | Lori Rowe |
| 1985 | Lorri Anderson, Lori Rowe |
| 1986 | Julie Morrison, Lori Rowe |
| 1987 | Diane Denton |
| 1988 | Kim Deneve |

SEC All-Tournament Team

| | |
|------|------------------------------|
| 1995 | Ashley Edlund, Cindy Robarge |
| 1996 | Ashley Edlund, Lori Drost |



Mikayla Robinson earned three weekly awards from the SEC in 2019 - defensive player of the week twice, and overall Player of the Week. Since joining the SEC in 1991, Shonda Cole (2006) and Riley Whitesides are the only Gamecocks to earn three or more awards in a single season.

SEC Weekly Award Winners

| | | |
|------|---------------------------|-------------------|
| 1994 | Amy Iannocari | 11/1 |
| 1995 | Dee Dee Fortman | 10/24 |
| 1996 | Heather Larkin | 10/8 |
| 1997 | Heather Larkin | 10/7 |
| | Ashley Edlund | 10/14 |
| 1998 | Cindy Robarge | 10/13 |
| 1999 | Milica Perovic | 9/28 |
| 2000 | Cally Plummer | 9/19 |
| 2001 | Megan Hosp | 9/4 |
| 2002 | Megan Hosp | 9/10 |
| | Sam Alban | 10/15 |
| 2004 | Lauren Ford (Offensive) | 10/12 |
| 2006 | Shonda Cole (O) | 9/18, 10/2, 10/13 |
| 2007 | Megan Laughlin (Freshman) | 10/8 |
| | Hannah Lawing (Defensive) | 10/29 |
| 2008 | Ivana Kujundzic (O) | 9/15 |
| | Belita Salters (O) | 11/24 |
| 2009 | Ivana Kujundzic (O) | 8/31 |
| | Sarah Cline (D) | 9/14 |
| 2010 | Hannah Lawing (D) | 8/30, 11/15 |
| | Juliette Thévenin (F) | 10/25 |
| 2011 | Juliette Thévenin (O) | 8/29 |
| | Paige Wheeler (D) | 11/7, 11/21 |
| 2012 | Juliette Thévenin (O) | 9/17 |
| 2013 | Juliette Thévenin (O) | 9/23 |
| 2014 | Mikaela Christiaansen (D) | 11/24 |

| | | |
|------|----------------------------|-----------------|
| 2015 | Aubrey Ezell (Setter) | 9/21, 10/5 |
| | Aubrey Ezell (F) | 10/19 |
| 2016 | Mikayla Shields (F) | 8/29 |
| 2018 | Mikayla Robinson (D) | 9/10, 10/1 |
| 2019 | Claire Edwards (D) | 9/9 |
| | McKenzie Moorman (F) | 10/28 |
| | Mikayla Robinson (D) | 10/28 |
| | Mikayla Robinson (POTW/D) | 11/25 |
| 2020 | Ellie Ruprich (F) | 10/19, 2/8 |
| | Riley Whitesides (F) | 11/17, 3/1, 3/8 |
| | Mikayla Robinson (D) | 2/1 |
| 2021 | Mikayla Robinson (POTW/O) | 8/30 |
| | Lauren McCutcheon (F) | 8/30 |
| | Lauren McCutcheon (POTW/F) | 9/20 |
| 2022 | Ellie Ruprich (D) | 9/12 |

South Carolina Student-Athlete of the Year (President's Award)

| | |
|---------|-----------------|
| 1997-98 | Shani Abshier |
| 1998-99 | Ashley Edlund |
| 2019-20 | Mikayla Shields |

SEC Academic Honor Roll

| | |
|----------|---|
| 1991 (5) | Amy Collinsworth, Tami Green, Tina Grutsch, Lee Anne Pieper, Libby Ralston |
| 1992 (7) | Amy Collinsworth, Tami Green, Tina Grutsch, Jennifer Guess, Amy Iannocari, Libby Ralston, Jodi Thompson |
| 1993 (7) | Cary Beeson, Amy Collinsworth, Katie Gerst, Tami Green, Jennifer Guess, Amy Iannocari, Jodi Thompson |
| 1994 (7) | Cary Beeson, Katie Gerst, Tami Green, Amy Iannocari, Kelly Morrow, Jodi Thompson, Anna Wasilewska |
| 1995 (3) | Shani Abshier, Cary Beeson, Kelly Morrow |
| 1996 (5) | Shani Abshier, Stacy Donham, Ashley Edlund, Kelly Morrow, Erin Toburen |
| 1997 (6) | Shani Abshier, Stacy Donham, Ashley Edlund, Dee Dee Fortman, Fernanda Laires, Erin Toburen |
| 1998 (4) | Ashley Edlund, Sara Heri, Kami Nordgaard, Mandy Quarterman |
| 1999 (6) | Sara Heri, Crystal Moore, Milica Perovic, Cally Plummer, Liz Price, Mandy Quarterman |
| 2000 (6) | Sam Alban, Sara Heri, Megan Hosp, Cally Plummer, Liz Price, Mandy Quarterman |
| 2001 (6) | Sam Alban, Berna Dwyer, Megan Hosp, Milica Perovic, Cally Plummer, Liz Price |
| 2002 (7) | Sam Alban, Niece Curry, Megan Hosp, Milica Perovic, Cally Plummer, Amy Pratt, Liz Price |
| 2003 (5) | Mariana Branquinho, Yajaira Cadet, Niece Curry, Sarah Morgan, Lynae Vanden Hull |
| 2004 (3) | Sarah Morgan, Alexcis Thomson, Lynae Vanden Hull |



ADDITIONAL AWARDS AND HONORS

2005 (5): Crystal Johnson, Nicole Miller, Sarah Morgan, Alexcis Thomson, Lynae Vanden Hull

2006 (6): Shonda Cole, Dinelia Concepcion, Crystal Johnson, Iris Santos, Alexcis Thomson, Lynae Vanden Hull

2007 (7): Channing Cantrell, Sarah Cline, Dinelia Concepcion, Christine Hauer, Ivana Kujundzic, Meredith Moorhead, Belita Salters

2008 (7): Jordan Bradosky, Sarah Cline, Dinelia Concepcion, Ivana Kujundzic, Megan Laughlin, Meredith Moorhead, Annie Thomas

2009 (12): Jordan Bradosky, Sarah Cline, Bridget Denson-Dorman, Ivana Kujundzic, Megan Laughlin, Hannah Lawing, Petra Lorenzi, Meredith Moorhead, Lindsey Roy, Olivia Ryder, Teresa Stenlund, Annie Thomas

2010 (10): Jordan Bradosky, Taylor Bruns, Brandi Byers, Christina Glover, Megan Laughlin, Hannah Lawing, Meredith Moorhead, Olivia Ryder, Teresa Stenlund, Annie Thomas

2011 (10): Taylor Bruns, Brandi Byers, Lindsey Craft, Christina Glover, Cara Howley, Megan Kent, Olivia Ryder, Teresa Stenlund, Juliette Thévenin, Paige Wheeler

2012 (10): Taylor Bruns, Lindsey Craft, Christina Glover, Cara Howley, Megan Kent, Lexie Pawlik, Olivia Ryder, Bethanie Thomas, Christina Vereb, Paige Wheeler

2013 (7): Sarah Blomgren, Mikaela Christiaansen, Lindsey Craft, Darian Dozier, Elizabeth Johnbull, Kellie McNeil, Juliette Thévenin

2014 (12): Jacqy Angermiller, Koko Atoa-Williams, Sarah Blomgren, Caroline Cann, Mikaela Christiaansen, Darian Dozier, Abby Feruck, Elizabeth Johnbull, Megan Kirkland, Katlyn McDaniel, Kellie McNeil, Taylor McNeil

2015 (8): Jacqy Angermiller, Koko Atoa-Williams, Sarah Blomgren, Joely Cabrera, Darian Dozier, Liz Johnbull, Megan Kirkland, Courtney McKeag

2016 (12): Jacqy Angermiller, Koko Atoa-Williams, Callie Brown, Joely Cabrera, Claire Edwards, Abreia Epps, Aubrey Ezell, Courtney Furlong, Megan Kirkland, Emma Lock, Courtney McKeag, Jesse Turner

2017 (12): Callie Brown, Claire Edwards, Abreia Epps, Aubrey Ezell, Courtney Furlong, Courtney Koehler, Emma Lock, Courtney McKeag, Savannah Murray, Mikayla Shields, Alicia Starr, Jesse Turner

2018 (12): Callie Brown, Claire Edwards, Aubrey Ezell, Courtney Furlong, Brooke Gostomski, Courtney Koehler, Emma Lock, Savannah Murray, Mikayla Shields, Alicia Starr, Jesse Turner, Jess Vastine

2019 (11): Lauren Bowers, Claire Edwards, Brooke

Gostomski, Courtney Koehler, Britt McLean, Mikayla Shields, Alicia Starr, Kaely Ann Thompson, Jess Vastine, Courtney Weber, Amari Wilson

2020 (12): Lauren Bowers, Gabby Brown, Camilla Covas, Holly Eastridge, Brooke Gostomski, Anna Holman, McKenzie Moorman, Kylee Stokes, Kaely Ann Thompson, Jess Vastine, Courtney Weber, Amari Wilson

2021 (13): Lauren Bowers, Gabby Brown, Camilla Covas, Caitlin Crawford, Mallory Dixon, Holly Eastridge, Kiune Fletcher, Kyla Manning, McKenzie Moorman, Ellie Ruprich, Janna Schlageter, Courtney Weber, Riley Whitesides

SEC First-Year Academic Honor Roll

2002-03 (2): Sarah Morgan, Lynae Vanden Hull

2003-04 (3): Katelyn Panzau, Iris Santos, Alexcis Thomson

2004-05 (1): Andie Evans

2005-06 (1): Dinelia Concepcion

2006-07 (3): Sarah Cline, Ivana Kujundzic, Meredith Moorhead

2007-08 (3): Jordan Bradosky, Megan Laughlin, Annie Thomas

2008-09 (2): Olivia Ryder, Teresa Stenlund

2009-10 (2): Taylor Bruns, Christina Glover

2010-11 (5): Lindsey Craft, Cara Howley, Megan Kent, Juliette Thévenin, Paige Wheeler

2011-12 (3): Lexie Pawlik, Bethanie Thomas, Christina Vereb

2012-13 (5): Sarah Blomgren, Litsa Darby, Darian Dozier, Maddie Frome, Elizabeth Johnbull

2013-14 (6): Jacqy Angermiller, Koko Atoa-Williams, Abby Feruck, Megan Kirkland, Erin Neuenfeldt, Helen Récaborde

2014-15 (2): Courtney McKeag, Allie Monserez

2015-16 (5): Madison Borowski, Callie Brown, Courtney Furlong, Emma Lock, Jesse Turner

2016-17 (4): Courtney Koehler, Savannah Murray, Mikayla Shields, Alicia Starr

2017-18 (2): Brooke Gostomski, Jess Vastine

2018-19 (4): Lauren Bowers, Brittany McLean, Courtney Weber, Amari Wilson

2019-20 (6): Gabby Brown, Camilla Covas, Holly Eastridge, Anna Holman, McKenzie Moorman, Kylee Stokes

2020-21 (7): Caitlin Crawford, Mallory Dixon, Kiune Fletcher, Kyla Manning, Ellie Ruprich, Janna Schlageter, Riley Whitesides

2021-22 (4): Oby Anadi, Lauren McCutcheon, Emmy Rollins, Claire Wilson

SEC Volleyball Community Service Team

2003Nicole Miller

2004Sarah Morgan

2005Nicole Miller

2006Lynae Vanden Hull

2007Sarah Cline

2008Olivia Ryder

2009Olivia Ryder

2010Christina Glover

2011Brandi Byers

2012Paige Wheeler

2013Sarah Blomgren

2014Megan Kirkland

2015Sarah Blomgren

2016Megan Kirkland

2017Courtney Furlong

2018Brooke Gostomski

2019Courtney Koehler

2020Courtney Weber

2021Courtney Weber

2022Oby Anadi

YEARLY COACHING RECORDS

| YEAR | HEAD COACH | OVERALL RECORD | | | | | | CONFERENCE RECORD | | | | POSTSEASON | |
|--------------|--------------------------|----------------|------------|-------------|------|------|---------|--------------------|--------------------|-------|--------------|---------------------------|-----------------------|
| | | WON | LOST | WIN % | HOME | ROAD | NEUTRAL | WON | LOST | WIN % | FINISH | | |
| 1974 | Vicki Hamilton | 10 | 11 | .476* | — | — | — | — | — | — | — | — | — |
| 1975 | Vicki Hamilton | 10 | 12 | .455* | — | — | — | — | — | — | — | — | 5th SCAIAW Tournament |
| 1976 | Kathy Graham | 22 | 13 | .629* | — | — | — | — | — | — | — | — | 3rd SCAIAW Tournament |
| 1977 | Kathy Graham | 47 | 9 | .839* | — | — | — | — | — | — | — | — | — |
| 1978 | Judy Martino | 36 | 11 | .766* | — | — | — | — | — | — | — | — | 1st SCAIAW Tournament |
| 1979 | Judy Martino | 8 | 18 | .308 | 1-5 | 1-2 | 6-11 | — | — | — | — | — | — |
| 1980 | Judy Martino | 9 | 21 | .300 | 3-6 | 2-3 | 4-12 | — | — | — | — | — | — |
| 1981 | Terrie Drake | 13 | 23 | .361* | — | — | — | — | — | — | — | — | — |
| 1982 | Terrie Drake | 13 | 25 | .342 | 5-6 | 1-5 | 7-14 | — | — | — | — | — | — |
| 1983 | Elaine Mozingo | 34 | 4 | .895 | 9-1 | 9-1 | 16-2 | 6 | 1 | .857 | 2nd Metro | — | — |
| 1984 | Bonnie Kenny | 28 | 8 | .778 | 8-3 | 10-3 | 10-2 | 5 | 2 | .714 | 3rd Metro | Metro Champ; NCAA 1st Rd. | — |
| 1985 | Bonnie Kenny | 18 | 17 | .514 | 7-2 | 5-5 | 6-10 | 5 | 1 | .833 | 2nd Metro | — | — |
| 1986 | Bonnie Kenny | 24 | 11 | .686 | 7-5 | 7-0 | 10-6 | 5 | 1 | .833 | 2nd Metro | — | — |
| 1987 | Bonnie Kenny | 15 | 15 | .500 | 7-2 | 4-7 | 4-6 | 3 | 3 | .500 | 4th Metro | — | — |
| 1988 | Bonnie Kenny | 24 | 12 | .667 | 9-7 | 9-3 | 6-2 | 4 | 2 | .667 | 3rd Metro | — | — |
| 1989 | Bonnie Kenny | 15 | 15 | .500 | 13-4 | 2-6 | 0-5 | 3 | 4 | .429 | 5th Metro | — | — |
| 1990 | Bonnie Kenny | 23 | 14 | .622 | 14-7 | 7-3 | 2-4 | 3 | 4 | .429 | 5th Metro | — | — |
| 1991 | Bonnie Kenny | 13 | 24 | .351 | 3-9 | 2-10 | 8-5 | 1 | 13 | .071 | 10th SEC | — | — |
| 1992 | Bonnie Kenny | 11 | 21 | .344 | 10-9 | 1-10 | 0-2 | 1 | 13 | .071 | 9th SEC | — | — |
| 1993 | Kim Williams | 15 | 18 | .455 | 7-7 | 1-7 | 7-4 | 4 | 10 | .286 | 7th SEC | — | — |
| 1994 | Kim Williams | 24 | 12 | .667 | 7-3 | 5-4 | 12-5 | 8 | 6 | .571 | 4th SEC | NIVC 2-2 | — |
| 1995 | Kim Williams | 21 | 11 | .656 | 10-2 | 6-7 | 5-2 | 8 | 6 | .571 | 3rd SEC East | NCAA 2nd Rd. | — |
| 1996 | Kim Williams | 22 | 8 | .733 | 12-3 | 5-5 | 5-0 | 10 | 4 | .714 | 2nd SEC East | — | — |
| 1997 | Kim Williams | 21 | 8 | .724 | 9-3 | 6-4 | 6-1 | 11 | 3 | .786 | 2nd SEC East | NCAA 2nd Rd. | — |
| 1998 | Kim Williams | 21 | 11 | .656 | 12-3 | 6-4 | 3-4 | 8 | 6 | .571 | 2nd SEC East | NCAA 1st Rd. | — |
| 1999 | Kim Williams | 14 | 12 | .538 | 7-2 | 6-4 | 3-4 | 8 | 6 | .571 | 2nd SEC East | — | — |
| 2000 | Kim Williams | 22 | 7 | .759 | 13-2 | 7-3 | 1-3 | 12 | 2 | .857 | 2nd SEC East | NCAA 2nd Rd. | — |
| 2001 | Kim Williams | 20 | 6 | .769 | 9-2 | 7-3 | 4-1 | 10 | 4 | .714 | 2nd SEC East | NCAA 1st Rd. | — |
| 2002 | Kim Williams | 22 | 7 | .759 | 12-1 | 7-4 | 3-2 | 14 | 2 | .875 | 2nd SEC East | NCAA 2nd Rd. | — |
| 2003 | Kim Williams | 12 | 18 | .400 | 5-7 | 4-8 | 3-3 | 6 | 10 | .375 | 4th SEC East | — | — |
| 2004 | Kim Williams | 12 | 15 | .444 | 5-7 | 3-8 | 4-0 | 5 | 11 | .313 | 4th SEC East | — | — |
| 2005 | Nancy Somera | 13 | 14 | .481 | 6-4 | 3-9 | 4-1 | 5 | 11 | .313 | 5th SEC East | — | — |
| 2006 | Nancy Somera | 15 | 17 | .469 | 6-8 | 3-9 | 6-0 | 8 | 12 | .400 | 4th SEC East | — | — |
| 2007 | Ben Somera | 14 | 15 | .483 | 8-5 | 3-9 | 3-1 | 7 | 13 | .350 | 4th SEC East | — | — |
| 2008 | Ben Somera | 21 | 9 | .700 | 12-2 | 5-7 | 4-0 | 12 | 8 | .600 | 4th SEC East | — | — |
| 2009 | Ben Somera | 14 | 16 | .467 | 6-7 | 5-8 | 3-1 | 5 | 15 | .250 | 5th SEC East | — | — |
| 2010 | Ben Somera | 7 | 23 | .233 | 6-8 | 1-11 | 0-4 | 4 | 16 | .200 | 5th SEC East | — | — |
| 2011 | Scott Swanson | 14 | 16 | .467 | 8-6 | 3-9 | 3-1 | 5 | 15 | .250 | 5th SEC East | — | — |
| 2012 | Scott Swanson | 18 | 14 | .563 | 11-6 | 4-8 | 3-0 | 6 | 14 | .300 | 6th SEC East | — | — |
| 2013 | Scott Swanson | 12 | 19 | .387 | 8-8 | 2-9 | 2-2 | 3 | 15 | .167 | T-11th SEC | — | — |
| 2014 | Scott Swanson | 17 | 14 | .548 | 9-6 | 6-6 | 2-2 | 7 | 11 | .389 | T-8th SEC | — | — |
| 2015 | Scott Swanson | 13 | 18 | .419 | 9-7 | 2-9 | 2-2 | 6 | 12 | .333 | 11th SEC | — | — |
| 2016 | Scott Swanson | 18 | 12 | .600 | 10-5 | 4-7 | 4-0 | 6 | 12 | .333 | T-9th SEC | — | — |
| 2017 | Scott Swanson | 9 | 6 | .600 | — | — | — | 2 | 1 | .667 | — | — | — |
| | Dottie Hampton (Interim) | 3 | 12 | .200 | 6-9 | 5-6 | 1-3 | 3 | 12 | .200 | T-12th SEC | — | — |
| 2018 | Tom Mendoza | 20 | 10 | .667 | 11-2 | 4-8 | 5-0 | 10 | 8 | .556 | T-5th SEC | NCAA 2nd Rd. | — |
| 2019 | Tom Mendoza | 20 | 12 | .625 | 10-3 | 6-6 | 4-3 | 11 | 7 | .611 | 6th SEC | NCAA 2nd Rd. | — |
| 2020 | Tom Mendoza | 12 | 10 | .545 | 8-4 | 4-6 | — | 12 | 10 | .545 | 6th SEC | — | — |
| 2021 | Tom Mendoza | 14 | 15 | .483 | 9-7 | 5-6 | 0-2 | 6 | 12 | .333 | 10th SEC | NCAA 1st Rd. | — |
| 2022 | Tom Mendoza | 13 | 15 | .464 | 11-3 | 2-11 | 0-1 | 7 | 11 | .389 | 9th SEC | — | — |
| TOTAL | 49 SEASONS | 866 | 684 | .559 | | | | 34-18 METRO | 229-310 SEC | | | | |

* - Records Incomplete. Box scores are only available from 1993 to the present. Limited historical records prior to 1993 were used to aid in the composition of team match records as well. Records may be incomplete or incorrect. Please contact South Carolina media relations with any physical records to reference.

The first South Carolina volleyball team was organized in 1967, however, no records are available from that year or the five years thereafter. Violet Meade is believed to have served as the head coach from 1967 to 1973, when the program was still classified as a club sport. The 1974 season is recognized as the first official season as a varsity sport. South Carolina had no conference affiliation until 1983 when it became a member of the Metro Conference. Carolina competed in the South Carolina Association of Intercollegiate Athletics for Women for an unknown period of time prior to joining the Metro. The Gamecocks joined the Southeastern Conference in 1991. The league split into two divisions, East and West, in 1995 but went away from divisions in 2013 and has not held a postseason conference tournament since 2006. South Carolina's lone conference title in 1984 came by winning the Metro Conference Tournament.

COACHING HISTORY

| TENURE | YRS | HEAD COACH | OVERALL | | | CONFERENCE | | |
|--------------|-----------|-------------------|------------|------------|-------------|------------|------------|-------------|
| | | | WON | LOST | PCT | WON | LOST | PCT |
| 1974-75 | 2 | Vicki Hamilton | 20 | 23 | .465 | — | — | — |
| 1976-77 | 2 | Kathy Graham | 69 | 22 | .758 | — | — | — |
| 1978-80 | 3 | Judy Martino | 53 | 50 | .515 | — | — | — |
| 1981-82 | 2 | Terrie Drake | 26 | 48 | .351 | — | — | — |
| 1983 | 1 | Elaine Mozingo | 34 | 4 | .895 | 6 | 1 | .857 |
| 1984-92 | 9 | Bonnie Kenny | 171 | 137 | .555 | 30 | 43 | .411 |
| 1993-04 | 12 | Kim Williams | 226 | 133 | .630 | 104 | 70 | .598 |
| 2005-06 | 2 | Nancy Somera | 28 | 31 | .475 | 13 | 23 | .361 |
| 2007-10 | 4 | Ben Somera | 56 | 63 | .471 | 28 | 52 | .350 |
| 2011-17 | 7 | Scott Swanson | 101 | 99 | .505 | 35 | 80 | .304 |
| 2017 | 1 | Dottie Hampton | 3 | 12 | .200 | 3 | 12 | .200 |
| 2018- | 5 | Tom Mendoza | 79 | 62 | .584 | 46 | 48 | .489 |
| TOTAL | 49 | 12 COACHES | 866 | 684 | .559 | 265 | 329 | .446 |



Bonnie Kenny
(1984-92)

Coached Carolina's 1st NCAA Tournament team (1984) and guided program's transition to the SEC in 1991.



Kim Williams
(1993-04)

The program's winningest coach (226 wins), and led the team to six NCAA tournaments in 12 seasons.



ALL-TIME CONFERENCE STANDINGS / POSTSEASON

| | | | | |
|-------------------|------|------|-------|------|
| Georgia | 6-12 | .333 | 15-14 | .517 |
| Auburn | 5-13 | .278 | 12-16 | .429 |
| Arkansas | 5-13 | .278 | 11-17 | .393 |
| Ole Miss | 4-14 | .222 | 14-18 | .438 |
| Mississippi State | 1-17 | .056 | 5-26 | .161 |

| 2019 | | | | |
|-----------------------|-------------|-------------|--------------|-------------|
| TEAM | SEC | PCT | ALL | PCT |
| Florida | 16-2 | .889 | 27-5 | .843 |
| Kentucky | 16-2 | .889 | 25-7 | .781 |
| Texas A&M | 13-5 | .722 | 23-8 | .742 |
| Missouri | 13-5 | .722 | 22-8 | .733 |
| Georgia | 12-6 | .667 | 20-10 | .667 |
| South Carolina | 11-7 | .611 | 20-11 | .645 |
| LSU | 9-9 | .500 | 15-13 | .535 |
| Tennessee | 9-9 | .500 | 15-13 | .535 |
| Ole Miss | 6-12 | .333 | 14-15 | .482 |
| Arkansas | 5-13 | .277 | 11-19 | .367 |
| Alabama | 4-14 | .222 | 12-17 | .414 |
| Mississippi State | 2-16 | .111 | 13-17 | .433 |
| Auburn | 1-17 | .056 | 7-22 | .241 |

| 2020-21* | | | | |
|-----------------------|--------------|-------------|--------------|-------------|
| TEAM | SEC | PCT | ALL | PCT |
| Kentucky | 19-1 | .950 | 19-1 | .950 |
| Florida | 19-3 | .864 | 19-3 | .864 |
| Missouri | 15-7 | .682 | 15-7 | .682 |
| Arkansas | 14-8 | .636 | 14-8 | .636 |
| Tennessee | 12-8 | .600 | 12-8 | .600 |
| South Carolina | 12-10 | .545 | 12-10 | .545 |
| Texas A&M | 9-9 | .500 | 9-9 | .500 |
| LSU | 9-13 | .409 | 9-13 | .409 |
| Georgia | 8-14 | .363 | 8-14 | .363 |
| Alabama | 7-15 | .318 | 7-15 | .318 |
| Mississippi State | 5-15 | .200 | 5-15 | .200 |
| Ole Miss | 1-19 | .050 | 1-19 | .050 |
| Auburn | 0-8 | .000 | 0-8 | .000 |

*Due to the COVID-19 Pandemic, the teams played a SEC-only schedule in 2020-21

| 2021 | | | | |
|-----------------------|-------------|-------------|--------------|-------------|
| TEAM | SEC | PCT | ALL | PCT |
| Kentucky | 17-1 | .944 | 25-5 | .833 |
| Mississippi State | 16-2 | .889 | 25-6 | .806 |
| Florida | 14-4 | .778 | 22-9 | .710 |
| Tennessee | 11-7 | .611 | 20-10 | .667 |
| Ole Miss | 10-8 | .556 | 21-9 | .700 |
| Arkansas | 10-8 | .556 | 20-11 | .645 |
| LSU | 9-9 | .500 | 13-14 | .481 |
| Georgia | 8-10 | .444 | 12-17 | .414 |
| Texas A&M | 7-11 | .389 | 14-14 | .500 |
| South Carolina | 6-12 | .333 | 14-15 | .483 |
| Auburn | 5-13 | .278 | 13-15 | .464 |
| Alabama | 2-16 | .111 | 10-20 | .333 |
| Missouri | 2-16 | .111 | 5-26 | .161 |

| 2022 | | | | |
|-----------------------|-------------|-------------|--------------|-------------|
| TEAM | SEC | PCT | ALL | PCT |
| Florida | 15-3 | .833 | 23-5 | .821 |
| Kentucky | 15-3 | .833 | 20-7 | .741 |
| Georgia | 13-5 | .722 | 22-7 | .759 |
| Arkansas | 11-7 | .611 | 20-8 | .714 |
| Tennessee | 11-7 | .611 | 17-13 | .567 |
| Auburn | 10-8 | .556 | 21-8 | .724 |
| LSU | 9-9 | .500 | 15-13 | .536 |
| Mississippi State | 8-10 | .444 | 15-13 | .536 |
| South Carolina | 7-11 | .389 | 13-15 | .464 |
| Ole Miss | 7-11 | .389 | 11-17 | .393 |
| Texas A&M | 5-13 | .278 | 13-16 | .448 |
| Alabama | 4-14 | .222 | 10-20 | .333 |
| Missouri | 2-16 | .111 | 9-19 | .321 |

NCAA TOURNAMENT RESULTS

| YEAR | ROUND | SITE | OPPONENT | RESULT, GAME SCORES |
|------|-------|------------------------|-------------------|--------------------------------------|
| 1984 | 1st | Durham, N.C. | Duke | L, 13-15, 8-15, 15-10, 9-15 |
| 1995 | 1st | Hempstead, N.Y. | Hofstra | W, 15-7, 15-10, 15-1 |
| | 2nd | College Station, Texas | Texas A&M | L, 6-15, 15-17, 12-15 |
| 1997 | 1st | Austin, Texas | Illinois State | W, 15-7, 15-7, 15-10 |
| | 2nd | Austin, Texas | Texas | L, 11-15, 3-15, 10-15 |
| 1998 | 1st | Austin, Texas | Colorado State | L, 15-6, 7-15, 7-15, 10-15, 12-15 |
| 2000 | 1st | Lincoln, Neb. | George Washington | W, 15-13, 15-10, 15-3 |
| | 2nd | Lincoln, Neb. | Nebraska | L, 11-15, 15-9, 15-13, 12-15, 13-15 |
| 2001 | 1st | Chapel Hill, N.C. | North Carolina | L, 25-30, 32-30, 25-30, 21-30 |
| 2002 | 1st | Chapel Hill, N.C. | American | W, 30-10, 30-28, 23-30, 30-19 |
| | 2nd | Chapel Hill, N.C. | North Carolina | L, 23-30, 30-28, 26-30, 23-30 |
| 2018 | 1st | Minneapolis, Minn. | Colorado | W, 34-32, 19-25, 25-12, 13-25, 15-13 |
| | 2nd | Minneapolis, Minn. | Minnesota | L, 12-25, 15-25, 15-25 |
| 2019 | 1st | Seattle, Wash. | Colorado State | W, 27-25, 17-25, 25-22, 14-25, 18-16 |
| | 2nd | Seattle, Wash. | Washington | L, 23-25, 24-26, 8-25 |
| 2021 | 1st | Atlanta, Ga. | Western Kentucky | L, 20-25, 13-25, 19-25 |

SEC TOURNAMENT RESULTS*

| YEAR | ROUND | SITE | OPPONENT | RESULT, GAME SCORES |
|------|-----------|--------------------|-------------------|--------------------------------------|
| 1991 | Quarters | Mobile, Ala. | Mississippi | L, 15-13, 6-15, 9-15, 12-15 |
| 1992 | Quarters | Birmingham, Ala. | Mississippi | L, 13-15, 7-15, 15-13, 12-15 |
| 1993 | Quarters | Birmingham, Ala. | Mississippi | W, 15-6, 13-15, 15-10, 15-10 |
| | Semifinal | Birmingham, Ala. | Georgia | L, 4-15, 1-15, 14-16 |
| 1994 | First | Gainesville, Fla. | Mississippi State | W, 15-6, 15-4, 15-5 |
| | Quarters | Gainesville, Fla. | Alabama | W, 17-15, 15-7, 15-7 |
| | Semifinal | Gainesville, Fla. | Florida | L, 9-15, 4-15, 5-15 |
| 1995 | First | Baton Rouge, La. | Mississippi State | W, 15-9, 16-14, 15-10 |
| | Quarters | Baton Rouge, La. | LSU | W, 8-15, 15-2, 15-10, 15-7 |
| | Semifinal | Baton Rouge, La. | Florida | L, 13-15, 9-15, 9-15 |
| 1996 | Quarters | Columbia, S.C. | Mississippi | W, 15-12, 11-15, 12-15, 15-9, 15-9 |
| | Semifinal | Columbia, S.C. | Arkansas | L, 12-15, 15-12, 15-13, 12-15, 11-15 |
| 1997 | Quarters | Athens, Ga. | Mississippi | W, 15-2, 18-16, 15-6 |
| | Semifinal | Athens, Ga. | Arkansas | L, 7-15, 7-15, 10-15 |
| 1998 | Quarters | Fayetteville, Ark. | Mississippi State | W, 15-13, 15-11, 15-7 |
| | Semifinal | Fayetteville, Ark. | Arkansas | L, 4-15, 5-15, 2-15 |
| 1999 | Quarters | Knoxville, Tenn. | Kentucky | L, 6-15, 8-15, 14-16 |
| 2000 | Quarters | Gainesville, Fla. | Georgia | L, 15-13, 10-15, 16-18, 15-7, 13-15 |
| 2001 | Quarters | Knoxville, Tenn. | Tennessee | W, 31-29, 20-30, 17-30, 30-27, 15-9 |
| | Semifinal | Knoxville, Tenn. | Arkansas | L, 30-28, 28-30, 28-30, 24-30 |
| 2002 | Quarters | Fayetteville, Ark. | Alabama | L, 24-30, 20-30, 23-30 |
| 2003 | Quarters | Columbia, S.C. | Alabama | L, 25-30, 22-30, 22-30 |
| 2004 | Quarters | Gainesville, Fla. | Florida | L, 7-30, 20-30, 22-30 |

*Tournament discontinued in 2006 in favor of double round-robin conference schedule

METRO CONFERENCE TOURNAMENT RESULTS

| YEAR | ROUND | SITE | OPPONENT | RESULT, GAME SCORES |
|------|-----------|--------------------|---------------|-------------------------------------|
| 1983 | Quarters | Louisville, Ky. | Virginia Tech | W, 15-9, 15-13, 15-0 |
| | Semifinal | Louisville, Ky. | Louisville | W, 11-15, 15-6, 15-10, 15-5 |
| | Final | Louisville, Ky. | Florida State | L, 15-13, 8-15, 9-15, 15-10, 4-15 |
| 1984 | Quarters | Columbia, S.C. | Tulane | W, 7-15, 15-9, 15-7, 15-8 |
| | Semifinal | Columbia, S.C. | Florida State | W, 15-11, 15-11, 15-11 |
| | Final | Columbia, S.C. | Louisville | W, 16-14, 15-12, 15-9 |
| 1985 | Quarters | Hattiesburg, Miss. | Virginia Tech | W, 14-16, 15-12, 15-12, 15-8 |
| | Semifinal | Hattiesburg, Miss. | Southern Miss | W, 13-15, 3-15, 15-11, 15-11, 15-2 |
| | Final | Hattiesburg, Miss. | Florida State | L, 1-15, 3-15, 15-13, 12-15 |
| 1986 | Quarters | Blacksburg, Va. | Southern Miss | W, 15-4, 15-8, 15-3 |
| | Semifinal | Blacksburg, Va. | Memphis | W, 16-14, 15-4, 15-15, 11-15, 15-12 |
| | Final | Blacksburg, Va. | Florida State | L, 15-7, 13-15, 3-15, 7-15 |
| 1987 | Quarters | Memphis, Tenn. | Louisville | W, 15-4, 15-10, 11-15, 15-4 |
| | Semifinal | Memphis, Tenn. | Florida State | W, 9-15, 4-15, 15-12, 8-15 |
| 1988 | Quarters | Cincinnati, Ohio | Virginia Tech | W, 15-9, 15-2, 15-1 |
| | Semifinal | Cincinnati, Ohio | Florida State | L, 8-15, 13-15, 6-15 |
| 1989 | Quarters | Tallahassee, Fla. | Louisville | L, 12-15, 9-15, 5-15 |
| 1990 | Quarters | Louisville, Ky. | Cincinnati | L, 15-8, 11-15, 7-15, 10-15 |



The 1984 Gamecocks were the first NCAA tournament team in program history. Under head coach Bonnie Kenny, Carolina earned its way to the tournament after winning the Metro Conference Tournament championship in straight sets over Louisville.

YEAR-BY-YEAR RESULTS

2016

Record: 18-12, 6-12 SEC
Final RPI: 112

Coach: Scott Swanson

| Date | H/A/N | Opponent | Game Scores | W/L |
|-------|-------|-----------------------|-----------------------------------|-----|
| 8/26 | A1 | College of Charleston | 25-22, 25-19, 26-24 | W |
| 8/27 | N1 | UT-Martin | 26-24, 25-13, 25-19 | W |
| 8/27 | N1 | Binghamton | 25-13, 28-26, 25-20 | W |
| 9/3 | H2 | Furman | 25-22, 25-19, 25-23 | W |
| 9/3 | H2 | Winthrop | 25-14, 25-12, 25-22 | W |
| 9/4 | H2 | Clemson | 25-23, 22-25, 25-21, 25-23 | W |
| 9/9 | N3 | Wake Forest | 25-23, 22-25, 22-20, 25-15-10 | W |
| 9/9 | N3 | Buffalo | 25-13, 25-20, 25-7 | W |
| 9/10 | A3 | Ga. Southern | 25-22, 16-25, 25-18, 25-27, 15-13 | W |
| 9/16 | H4 | Davidson | 25-16, 25-14, 25-21 | W |
| 9/17 | H4 | William & Mary | 25-21, 25-18, 21-25, 25-23 | W |
| 9/17 | H4 | Gardner-Webb | 25-10, 25-13, 25-15 | W |
| 9/21 | A | Missouri* | 12-25, 19-25, 16-25 | L |
| 9/28 | H | Tennessee* | 24-26, 25-12, 23-25, 25-22, 15-13 | W |
| 10/2 | H | Kentucky* | 22-25, 25-17, 30-32, 19-25 | L |
| 10/7 | A | Georgia* | 25-19, 19-25, 22-25, 18-25 | L |
| 10/9 | H | #11 Florida* | 14-25, 19-25, 19-25 | L |
| 10/14 | A | Texas A&M* | 6-25, 15-25, 18-25 | L |
| 10/16 | A | LSU* | 25-19, 20-25, 20-21, 25-22 | W |
| 10/21 | A | #21 Kentucky* | 11-25, 20-25, 29-31 | L |
| 10/28 | H | LSU* | 25-20, 23-25, 25-22, 25-23 | W |
| 10/30 | H | Texas A&M* | 20-25, 18-25, 19-25 | L |
| 11/4 | A | Mississippi St.* | 24-26, 20-25, 25-22, 25-18, 15-13 | W |
| 11/6 | H | Georgia* | 28-26, 25-18, 25-18 | W |
| 11/11 | A | #6 Florida* | 13-25, 20-15, 25-15 | L |
| 11/13 | H | #21 Missouri* | 25-20, 23-25, 26-24, 25-23 | W |
| 11/18 | H | Alabama* | 26-28, 19-25, 22-25 | L |
| 11/20 | A | Auburn* | 20-25, 25-27, 14-25 | L |
| 11/23 | H | Arkansas* | 23-25, 25-23, 24-26, 18-25 | L |
| 11/25 | A | Ole Miss* | 17-25, 16-25, 19-25 | L |

1=College of Charleston Invitational (Charleston, S.C.); **2**=Carolina Classic (Columbia, S.C.); **3**=Springhill Suites Invitational (St.sboro, Ga.); **4**=Gamecock Invitational (Columbia, S.C.); *=SEC match

2017

Record: 12-18, 5-13 SEC
Final RPI: 156

Coaches: Scott Swanson/Dottie Hampton

| Date | H/A/N | Opponent | Game Scores | W/L |
|-------|-------|------------------|-----------------------------------|-----|
| 8/25 | H1 | Mercer | 25-17, 26-24, 25-19 | W |
| 8/26 | H1 | Troy | 25-18, 25-20, 25-22 | W |
| 8/26 | H1 | North Florida | 25-19, 25-22, 25-17 | W |
| 9/1 | N2 | Northwestern | 25-13, 18-25, 18-25, 19-25 | L |
| 9/1 | N2 | UNC Wilmington | 25-17, 21-25, 21-25, 26-28 | L |
| 9/2 | A2 | Duke | 19-25, 25-20, 25-21, 25-16 | W |
| 9/8 | H3 | Eastern Kentucky | 25-20, 25-19, 26-24 | W |
| 9/8 | H3 | Miami (Ohio) | 25-21, 20-25, 25-15, 22-25, 11-15 | L |
| 9/9 | H3 | Radford | 25-12, 18-25, 13-25, 25-22, 9-15 | L |
| 9/15 | N4 | Georgia Southern | 25-17, 25-19, 25-21 | W |
| 9/16 | N4 | Texas Tech | 25-21, 25-27, 16-25, 23-25 | L |
| 9/16 | A4 | Clemson | 25-15, 25-21, 25-17 | W |
| 9/22 | A | Mississippi St.* | 19-25, 25-17, 26-24, 22-25, 15-6 | W |
| 9/29 | H | LSU* | 25-15, 17-25, 15-25, 20-25 | L |
| 10/1 | H | Tennessee* | 25-23, 17-25, 27-25, 25-17 | W |
| 10/6 | H | Georgia* | 25-22, 14-25, 19-25, 26-24, 10-15 | L |
| 10/13 | A | Arkansas* | 19-25, 15-25, 14-25 | L |
| 10/15 | H | Ole Miss* | 21-25, 25-23, 19-25 | L |

2018

Record: 20-10, 10-8 SEC
Final RPI: 35
NCAA Second Round

Coach: Tom Mendoza

| Date | H/A/N | Opponent | Game Scores | W/L |
|------|-------|--------------------------|-----------------------------------|-----|
| 8/24 | H1 | Texas A&M-Corpus Christi | 25-12, 25-23, 25-21 | W |
| 8/24 | H1 | ETSU | 25-23, 25-21, 25-23 | W |
| 8/25 | H1 | Clemson | 25-21, 25-22, 25-18 | W |
| 8/31 | N2 | Liberty | 25-15, 25-22, 22-25, 25-18 | W |
| 8/31 | A2 | Rice | 18-25, 12-25, 25-11, 24-26 | L |
| 9/1 | N2 | Houston Baptist | 25-14, 22-25, 25-22, 25-18 | W |
| 9/4 | H | Charlotte | 25-13, 25-18, 23-25, 25-10 | W |
| 9/8 | N3 | Liberty | 25-13, 25-23, 25-18 | W |
| 9/8 | A3 | Maryland | 25-23, 32-30, 18-25, 22-25, 15-10 | W |
| 9/9 | N3 | Colgate | 27-25, 25-20, 25-12 | W |
| 9/21 | H | Mississippi St.* | 25-17, 25-22, 25-18 | W |
| 9/23 | H | LSU* | 25-19, 25-22, 25-19 | W |
| 9/28 | A | Alabama* | 26-24, 28-26, 25-19 | W |
| 9/30 | A | Georgia* | 20-25, 18-25, 25-19, 25-17, 15-13 | W |
| 10/5 | A | Missouri* | 22-25, 11-25, 28-30 | L |
| 10/7 | H | Texas A&M* | 25-21, 22-25, 25-22, 25-14 | W |

1=Gamecock Invitational (Columbia, S.C.); **2**=Duke Invitational (Durham, N.C.); **3**=Carolina Classic (Columbia, S.C.); **4**=Clemson Challenge (Clemson, S.C.); *=SEC match

2019

Record: 20-12, 11-7 SEC
Final RPI: 39
NCAA Second Round
Coach: Tom Mendoza

| Date | H/A/N | Opponent | Game Scores | W/L |
|-------|-------|------------------|-----------------------------------|-----|
| 8/30 | N1 | Cincinnati | 21-25, 25-18, 20-25, 21-25 | L |
| 8/31 | N1 | Cleveland St. | 25-19, 13-25, 20-25, 25-23, 15-10 | W |
| 8/31 | A1 | #2 Pittsburgh | 21-25, 16-25, 20-25 | L |
| 9/6 | A2 | UCF | 21-25, 25-27, 23-25 | L |
| 9/7 | N2 | Kansas | 25-27, 27-25, 25-18, 25-13 | W |
| 9/8 | N2 | Albany | 25-15, 25-18, 25-8 | W |
| 9/10 | H | Charlotte | 25-16, 25-12, 25-22 | W |
| 9/12 | A3 | Clemson | 25-23, 25-20, 19-25, 22-25, 15-10 | W |
| 9/13 | N3 | #9 Wisconsin | 14-25, 18-25, 21-25 | L |
| 9/20 | H4 | Maryland | 21-25, 25-23, 27-25, 21-25, 15-12 | W |
| 9/22 | H4 | Kennesaw St. | 25-20, 31-29, 25-16 | W |
| 9/22 | H4 | High Point | 25-19, 26-24, 17-25, 25-18 | W |
| 9/27 | H | Georgia* | 25-22, 26-28, 25-27, 25-19, 13-15 | L |
| 9/29 | H | Auburn* | 25-19, 25-13, 25-17 | W |
| 10/4 | A | #15 Kentucky* | 14-25, 19-25, 19-25 | L |
| 10/6 | H | Mississippi St.* | 25-11, 25-23, 28-26 | W |
| 10/11 | A | Texas A&M* | 15-25, 17-25, 31-33 | L |
| 10/13 | A | Arkansas* | 23-25, 26-24, 25-18, 21-25, 15-10 | W |
| 10/16 | A | #13 Florida | 17-25, 19-25, 19-25 | L |
| 10/25 | H | Tennessee* | 25-15, 30-28, 25-16 | W |
| 10/27 | H | Alabama* | 25-15, 25-14, 25-19 | W |
| 11/1 | H | LSU* | 25-19, 25-20, 25-22 | W |
| 11/8 | A | Mississippi St.* | 25-21, 26-24, 25-21 | W |
| 11/10 | A | Ole Miss* | 25-21, 20-25, 25-18 | W |
| 11/15 | H | #17 Kentucky* | 19-25, 19-25, 13-25 | L |
| 11/17 | A | Missouri* | 21-25, 25-27, 21-25 | L |
| 11/22 | A | Georgia* | 19-25, 25-23, 25-19, 17-25, 15-13 | W |
| 11/24 | A | Auburn* | 25-17, 25-20, 25-19 | W |
| 11/27 | H | Texas A&M* | 22-25, 25-23, 22-25, 16-25 | L |
| 11/29 | H | Arkansas* | 25-19, 25-18, 25-22 | W |
| 12/6 | N5 | #10 Colorado St. | 27-25, 17-25, 25-22, 14-25, 18-16 | W |
| 12/7 | A5 | #9 Washington | 23-25, 24-26, 8-25 | L |

1=Panther Invitational (Pittsburgh, Pa.); **2**=UCF Invitational (Orlando, Fla.); **3**=Clemson Classic (Clemson, S.C.); **4**=Gamecock Invitational (Columbia, S.C.); **5**=NCAA Tournament (Seattle, Wash.); *=SEC match



The 2018 South Carolina team made a major turnaround under first-year head coach Tom Mendoza, winning 20 matches and making it to the NCAA tournament for the first time since 2002. The Gamecocks defeated Colorado in five sets in the first round of postseason play.



The Gamecocks enjoyed a standout season in 2019, winning 20 matches and culminating in a victory over No. 10 Colorado State in the opening round of the NCAA tournament. After the season, senior Mikayla Shields earned the program's first All-America honor, making the third team nationally.



YEAR-BY-YEAR RESULTS

2020-21[^]

Record: 12-10, 12-10 SEC

Final RPI: N/A

Coach: Tom Mendoza

| Date | H/A/N | Opponent | Game Scores | W/L |
|-------|-------|------------------|-------------------------------|-----|
| 10/17 | A | Georgia* | 25-21,25-19,25-23 | W |
| 10/18 | A | Georgia* | 25-21,19-25,23-25,21-25 | L |
| 10/28 | H | Auburn* | 25-15,25-16,25-20 | W |
| 10/29 | H | Auburn* | 25-22,21-25,25-20,25-23 | W |
| 11/6 | A | Tennessee* | 7-25,25-20,20-25,20-25 | L |
| 11/7 | A | Tennessee* | 25-16,25-23,25-23 | W |
| 11/11 | H | #4 Florida* | 17-25,17-25,22-25 | L |
| 11/12 | H | #4 Florida* | 25-21,17-25,21-25,25-13,15-12 | W |
| 1/29 | A | Alabama* | 25-17,22-25,25-21,25-22 | W |
| 1/30 | A | Alabama* | 23-25,25-13,17-25,25-18,15-9 | W |
| 2/4 | H | Mississippi St.* | 25-18,25-17,25-19 | W |
| 2/5 | H | Mississippi St.* | 25-16,27-25,18-25,20-25,15-9 | W |
| 2/10 | H | Texas A&M* | 20-25,22-25,25-16,16-25 | L |
| 2/11 | H | Texas A&M* | 25-17,16-25,21-25,21-25 | L |
| 2/26 | H | #25 Missouri* | 17-25,23-25,15-25 | L |
| 2/27 | H | #25 Missouri* | 30-28,20-25,25-23,25-18 | W |
| 3/6 | H | Ole Miss* | 25-19,26-24,25-19 | W |
| 3/7 | H | Ole Miss* | 18-25,30-28,25-20,25-13 | W |
| 3/13 | A | LSU* | 18-25,9-25,25-21,25-21,8-15 | L |
| 3/14 | A | LSU* | 25-27,22-25,19-25 | L |
| 3/19 | A | Arkansas* | 15-25,25-20,23-25,25-22,8-15 | L |
| 3/20 | A | Arkansas* | 22-25,20-25,22-25 | L |

*=SEC match

[^] - The 2020-21 season was a 24-game SEC-only schedule due to the COVID-19 Pandemic. No RPI was kept and the NCAA tournament was cut to 48 teams instead of 64.

2021

Record: 14-15, 6-12 SEC

Final RPI: 41

NCAA First Round

Coach: Tom Mendoza

| Date | H/A/N | Opponent | Game Scores | W/L |
|-------|-------|----------------------|-----------------------------------|-----|
| 8/27 | H1 | #18 Washington St. | 20-25, 25-27, 25-13, 25-21, 15-13 | W |
| 8/28 | H1 | #23 Rice | 26-24, 14-25, 25-23, 25-20 | W |
| 8/28 | H1 | #9 Pittsburgh | 16-25, 16-25, 23-25 | L |
| 9/2 | H2 | UCF | 25-18, 25-14, 28-26 | W |
| 9/2 | H2 | Clemson | 25-14, 25-23, 25-12 | W |
| 9/3 | H2 | UCF | 25-19, 25-20, 21-25, 25-23 | W |
| 9/9 | A3 | Kennesaw St. | 25-20, 25-17, 25-17 | W |
| 9/10 | N3 | Santa Clara | 26-24, 17-25, 16-25, 22-25 | L |
| 9/16 | A | Winthrop | 25-18, 25-18, 25-21 | W |
| 9/18 | H | High Point | 25-11, 25-11, 25-22 | W |
| 9/22 | H | Georgia* | 24-26, 25-17, 25-22, 17-25, 15-7 | W |
| 9/26 | A | Texas A&M* | 22-25, 22-25, 18-25 | L |
| 9/30 | A | Missouri* | 25-12, 25-17, 25-19 | W |
| 10/1 | A | Missouri* | 25-18, 23-25, 25-20, 25-21 | W |
| 10/8 | H | #22 Tennessee* | 21-25, 25-17, 23-25, 24-26 | L |
| 10/9 | H | #22 Tennessee* | 22-25, 20-25, 17-25 | L |
| 10/13 | A | Mississippi St.* | 23-25, 24-26, 25-18, 22-25 | L |
| 10/20 | H | LSU* | 25-23, 25-21, 16-25, 18-25, 12-15 | L |
| 10/23 | H | Alabama* | 19-25, 22-25, 22-25 | L |
| 10/24 | H | Alabama* | 25-17, 25-19, 26-24 | W |
| 10/29 | A | Ole Miss* | 25-22, 24-26, 18-25, 25-17, 13-15 | L |
| 10/30 | A | Ole Miss* | 15-25, 13-25, 20-25 | L |
| 11/4 | H | #5 Kentucky* | 26-24, 17-25, 13-25, 25-20, 15-12 | W |
| 11/5 | H | #5 Kentucky* | 16-25, 23-25, 11-25 | L |
| 11/10 | A | Auburn* | 25-23, 25-13, 25-22 | W |
| 11/20 | A | #20 Florida* | 14-25, 22-25, 16-25 | L |
| 11/21 | A | #20 Florida* | 12-12, 19-25, 20-25 | L |
| 11/26 | H | Arkansas* | 30-32, 18-25, 24-26 | L |
| 12/3 | N4 | #17 Western Kentucky | 20-25, 13-25, 19-25 | L |

1=Carolina Classic (Columbia, S.C.); 2=Palmetto Showdown (Columbia, S.C.); 3=KSU Classic (Kennesaw, Ga.); 4=NCAA Tournament (Atlanta, Ga.); *=SEC match

2022

Record: 13-14, 7-11 SEC

Coach: Tom Mendoza

| Date | H/A/N | Opponent | Game Scores | W/L |
|------|-------|----------------|----------------------------------|-----|
| 8/26 | H1 | Sacred Heart | 25-19, 19-25, 26-24, 25-18 | W |
| 8/26 | H1 | Omaha | 25-12, 25-21, 28-26 | W |
| 8/27 | H1 | Winthrop | 25-19, 25-17, 25-17 | W |
| 9/2 | A | North Carolina | 11-25, 23-25, 16-25 | L |
| 9/3 | A | Wake Forest | 25-22, 22-25, 25-27, 21-25 | L |
| 9/6 | A | Clemson | 22-25, 25-22, 23-25, 25-21, 8-15 | L |
| 9/9 | H | Cincinnati | 25-19, 34-32, 25-17 | W |
| 9/10 | H | Cincinnati | 25-18, 25-14, 25-14 | W |

| | | | | |
|-------|----|------------------|-----------------------------------|---|
| 9/16 | A2 | Miami (Fla.) | 25-23, 25-22, 20-25, 13-25, 15-11 | W |
| 9/17 | N2 | #20 Oregon | 15-25, 18-25, 14-25 | L |
| 9/24 | H | #12 Florida* | 18-25, 22-25, 25-16, 19-25 | L |
| 9/25 | H | #12 Florida* | 20-25, 25-21, 17-25, 25-22, 15-7 | W |
| 9/28 | A | Georgia* | 25-23, 20-25, 23-25, 26-24, 12-15 | L |
| 10/1 | H | Missouri* | 25-18, 20-25, 22-25, 25-19, 15-9 | W |
| 10/2 | H | Missouri* | 25-16, 25-20, 25-23 | W |
| 10/8 | A | Tennessee* | 27-25, 20-25, 22-25, 25-21, 13-15 | L |
| 10/19 | H | Mississippi St.* | 25-21, 25-18, 22-25, 16-25, 15-12 | W |
| 10/23 | A | LSU* | 18-25, 13-25, 21-25 | L |
| 10/28 | H | Texas A&M* | 24-26, 17-25, 25-22, 12-25 | L |
| 11/2 | A | Arkansas* | 17-25, 21-25, 17-25 | L |
| 11/5 | H | Ole Miss* | 22-25, 23-25, 27-25, 21-25 | L |
| 11/6 | H | Ole Miss* | 22-25, 25-19, 25-23, 25-18 | W |
| 11/11 | A | Alabama* | 30-28, 25-21, 25-19 | W |
| 11/12 | A | Alabama* | 25-27, 22-25, 26-28 | L |
| 11/23 | H | Auburn* | 24-26, 25-18, 20-25, 25-16, 15-10 | W |
| 11/25 | A | #16 Kentucky* | 17-25, 12-25, 21-25 | L |
| 11/26 | A | #16 Kentucky* | 21-25, 27-29, 16-25 | L |

1=Carolina Classic (Columbia, S.C.); 2=Hurricane Invitational (Miami, Fla.); *=SEC match



HISTORICAL HEAD-TO-HEAD RESULTS

| | | | | | |
|--|--|---|--|--|---|
| <p>Akron 1-0 8/24/2012 H W 3-0</p> <p>Alabama 25-32 9/21/1979 A L 0-2 9/20/1980 A W 2-1 9/25/1981 N L 0-2 10/9/1981 N L 0-2 10/16/1981 N L 0-2 10/4/1991 H L 1-3 11/23/1991 A L 1-3 10/11/1992 H L 2-3 10/1/1993 H W 3-0 11/19/1993 A L 1-3 9/30/1994 H W 3-2 11/18/1994 N W 3-0 10/15/1995 A L 1-3 10/6/1996 H W 3-1 10/17/1997 A W 3-0 10/9/1998 H W 3-0 10/24/1999 A L 1-3 10/13/2000 A W 3-0 10/28/2001 H W 3-0 9/29/2002 H W 3-0 10/18/2002 A W 3-0 11/22/2002 N L 0-3 11/2/2003 A L 1-3 11/21/2003 H L 0-3 10/15/2004 A L 0-3 10/14/2005 A L 0-3 11/13/2005 H W 3-2 10/1/2006 H L 2-3 11/17/2006 A L 1-3 9/28/2007 A L 1-3 11/18/2007 H W 3-0 10/5/2008 A W 3-0 11/21/2008 H W 3-0 9/25/2009 H L 2-3 11/1/2009 A L 1-3 10/10/2010 A L 0-3 11/12/2010 H W 3-1 10/14/2011 A L 0-3 11/6/2011 H W 3-0 10/12/2012 H L 1-3 11/16/2012 A W 3-2 11/15/2013 H L 0-3 10/12/2014 A L 1-3 11/9/2014 H L 2-3 11/8/2015 A L 1-3 11/22/2015 H L 1-3 11/18/2016 H L 0-3 10/22/2017 A L 2-3 11/17/2017 H W 3-1 9/28/2018 A W 3-0 10/27/2019 H W 3-0 1/29/2021 A W 3-1 1/30/2021 A W 3-2 10/23/2021 H L 0-3 10/24/2021 H W 3-0 11/11/2022 A W 3-0 11/12/2022 A L 0-3</p> <p>Albany 1-0 9/8/2019 N W 3-0</p> <p>American 3-0 9/9/1995 N W 3-1 9/7/1996 H W 3-1 12/5/2002 N W 3-1</p> <p>Appalachian St. 6-3 1975 — L 1-2 1975 — L 0-2 1976 — L 1-2 9/17/1983 H W 3-0 9/27/1991 N W 3-1 9/24/1993 H W 3-0 9/2/1995 H W 3-0 9/19/2000 H W 3-0 9/8/2007 H W 3-0</p> | <p>Arizona 0-2 9/9/1995 A L 0-3 8/31/1997 H L 0-3</p> <p>Arizona St. 2-2 9/10/1999 N L 0-3 9/1/2001 A W 3-2 9/6/2002 H W 3-1 8/29/2008 A L 0-3</p> <p>Arkansas 14-31 10/21/1994 A W 3-1 9/29/1995 H W 3-1 10/27/1996 A L 0-3 11/23/1996 H L 2-3 10/5/1997 H W 3-1 11/22/1997 N L 0-3 10/25/1998 H L 0-3 11/21/1998 A L 0-3 10/3/1999 A L 0-3 9/24/2000 A W 3-1 10/12/2001 H L 1-3 11/17/2001 N L 1-3 10/4/2002 A W 3-1 9/28/2003 A L 0-3 10/17/2003 H L 0-3 11/7/2004 H W 3-0 9/25/2005 A L 2-3 9/24/2006 A L 1-3 10/27/2006 H L 0-3 10/14/2007 A L 0-3 11/2/2007 H W 3-2 9/28/2008 A W 3-2 10/31/2008 H W 3-0 9/18/2009 A L 0-3 10/25/2009 H L 1-3 10/1/2010 H L 1-3 11/21/2010 A L 1-3 10/9/2011 H L 0-3 11/11/2011 A L 0-3 11/23/2012 H W 3-2 10/4/2013 H L 2-3 11/22/2013 A L 0-3 11/14/2014 A L 2-3 10/25/2015 H W 3-1 11/25/2015 A W 3-2 11/23/2016 H L 1-3 10/13/2017 A L 0-3 11/12/2017 H L 1-3 10/17/2018 A L 0-3 10/13/2019 A W 3-2 11/29/2019 H W 3-0 3/19/2021 A L 2-3 3/20/2021 A L 0-3 11/26/2021 H L 0-3 11/2/2022 A L 0-3</p> <p>Arkansas St. 0-2 9/22/1989 N L 0-3 9/7/1990 H L 1-3</p> <p>Auburn 30-19 11/4/1978 N W 2-0 9/8/1990 H L 1-3 10/20/1991 H L 2-3 10/4/1992 A L 0-3 11/20/1992 H L 0-3 10/31/1993 H W 3-1 10/2/1994 H L 2-3 10/13/1995 A L 0-3 10/4/1996 H W 3-2 10/19/1997 A W 3-0 10/11/1998 H W 3-0 10/22/1999 A W 3-1 10/15/2000 A W 3-0 10/26/2001 H W 3-0 9/27/2002 H W 3-0 10/20/2002 A W 3-0 10/31/2003 A W 3-0 10/17/2004 A W 3-0</p> | <p>10/16/2005 A W 3-1 11/11/2005 H W 3-1 9/15/2006 H W 3-2 10/22/2006 A W 3-2 9/14/2007 H L 2-3 10/21/2007 A W 3-0 10/19/2008 A W 3-1 11/7/2008 H W 3-1 10/18/2009 A L 1-3 11/6/2009 H W 3-0 10/17/2010 H L 0-3 11/5/2010 A L 0-3 10/2/2011 A L 0-3 11/18/2011 H W 3-1 9/21/2012 A L 1-3 10/26/2012 H L 0-3 10/27/2013 H L 0-3 10/5/2014 A W 3-2 11/16/2014 H L 2-3 10/9/2015 H L 0-3 11/6/2015 A L 1-3 11/20/2016 A L 0-3 10/18/2017 A W 3-1 10/29/2017 H L 1-3 11/4/2018 H W 3-1 9/29/2019 H W 3-0 11/23/2019 A W 3-0 10/28/2020 H W 3-0 10/29/2020 H W 3-1 11/10/2021 A W 3-0 11/23/2022 H W 3-2</p> <p>Ball St. 2-0 9/13/1986 H W 3-0 8/30/2003 N W 3-2</p> <p>Baylor 0-1 9/19/1992 N L 2-3</p> <p>Benedict 1-0 1976 — W 2-0</p> <p>Berry 1-0 11/4/1978 N W 2-0</p> <p>Binghamton 2-0 8/24/2007 N W 3-0 8/27/2016 N W 3-0</p> <p>Boise St. 2-0 9/14/1996 N W 3-2 8/25/2006 N W 3-0</p> <p>Boston College 3-0 10/15/1988 N W 3-0 8/25/2007 N W 3-0 9/5/2008 N W 3-0</p> <p>Bradley 0-1 9/21/1990 N L 1-3</p> <p>Buffalo 1-0 9/9/2016 N W 3-0</p> <p>BYU 0-1 8/28/2010 N L 2-3</p> <p>Campbell 2-0 9/7/1991 N W 3-0 9/12/2014 A W 3-0</p> <p>Catawba 1-0 10/20/1978 N W 2-0</p> <p>Catholic 0-1 10/27/1979 N L 1-2</p> <p>Charleston South. 7-0 10/2/1990 H W 3-0 9/28/1991 N W 3-0</p> | <p>9/11/1992 H W 3-0 9/11/1993 H W 3-0 9/2/1994 H W 3-0 9/1/1998 H W 3-0 9/19/2015 H W 3-1</p> <p>Charlotte 12-0 10/1/1982 H W 2-0 10/18/1983 H W 3-0 11/8/1983 A W 3-0 10/5/1988 H W 3-1 10/17/1989 A W 3-0 9/11/1990 H W 3-0 9/10/1991 A W 3-0 10/26/1993 H W 3-1 9/6/2005 H W 3-0 9/1/2006 N W 3-0 9/4/2018 H W 3-1 9/10/2019 H W 3-0</p> <p>Chattanooga 3-0 10/8/1983 N W 3-0 9/5/1998 H W 3-0 9/18/1998 A W 3-0</p> <p>Cincinnati 6-6 10/29/1983 A W 3-2 10/6/1984 H W 3-0 10/12/1985 A W 3-0 9/27/1986 H W 3-0 10/3/1987 A L 0-3 11/5/1988 H L 1-3 9/30/1989 A L 0-3 9/29/1990 H L 1-3 11/16/1990 N L 1-3 8/30/2019 N L 1-3 9/9/2022 H W 3-0 10/10/2022 H W 3-0</p> <p>The Citadel 2-0 9/26/2010 H W 3-1 9/20/2014 H W 3-0</p> <p>Clemson 43-25 10/7/1977 H W 2-0 10/18/1977 H W 2-0 9/26/1978 A W 2-0 11/11/1978 — W 3-0 10/17/1979 H W 2-0 11/10/1979 N L 0-3 9/19/1980 N W 2-0 10/7/1980 A W 3-2 10/20/1980 H L 1-2 11/8/1980 N L 0-3 9/12/1981 N L 0-2 10/27/1981 A L 1-3 11/7/1981 H L 1-2 11/13/1981 N L 1-3 11/14/1981 N W 3-0 9/21/1982 A L 1-3 10/2/1982 H L 0-2 10/9/1982 N L 0-2 11/3/1982 H L 0-2 10/8/1983 N W 3-0 10/12/1983 H W 3-0 11/4/1983 A W 3-1 9/14/1984 H W 3-0 10/2/1984 A W 3-1 9/25/1985 H W 3-0 10/23/1985 A W 3-0 9/16/1986 H W 3-0 10/14/1986 A W 3-1 9/23/1987 A W 3-1 10/28/1987 H W 3-0 9/21/1988 A W 3-0 10/26/1988 H W 3-1 9/2/1989 H W 3-2 10/19/1989 A L 1-3 8/31/1990 H W 3-1 9/1/1990 H W 3-1</p> | <p>9/18/1990 H W 3-0 9/17/1991 A L 1-3 10/20/1992 H L 2-3 9/22/1993 A L 0-3 11/8/1994 H L 0-3 10/24/1995 A W 3-0 9/18/1996 H W 3-0 9/23/1997 A L 0-3 9/16/1998 H W 3-0 9/28/1999 A L 2-3 9/13/2000 H W 3-0 10/10/2001 A W 3-1 9/10/2002 H W 3-2 9/9/2003 A L 1-3 9/7/2004 H W 3-0 9/13/2005 A L 0-3 8/31/2006 A W 3-2 9/12/2008 H W 3-2 8/28/2009 A W 3-2 9/3/2010 N L 0-3 9/9/2011 N L 0-3 9/7/2012 H W 3-0 9/6/2013 A L 2-3 9/5/2014 N L 1-3 9/4/2015 N W 3-1 9/4/2016 H W 3-1 9/16/2017 A W 3-0 8/25/2018 H W 3-0 9/12/2019 A W 3-2 9/3/2021 H W 3-0 9/6/2022 A L 2-3</p> <p>Cleveland St. 3-0 9/17/1994 N W 3-0 9/15/1995 N W 3-0 8/31/2019 N W 3-2</p> <p>Coastal Carolina 12-2 1975 — W 2-0 1976 — W 2-0 1976 — W 2-0 9/1/1989 H W 3-0 9/1/1990 H W 3-0 9/12/1992 H W 3-1 9/10/1993 H W 3-0 9/5/1998 H W 3-0 9/9/2005 N W 3-0 9/4/2009 H W 3-0 10/16/2012 A W 3-0 10/30/2013 H W 3-2 10/21/2014 A L 0-3 9/22/2015 H L 1-3</p> <p>Coker 1-0 1976 — W 2-0</p> <p>Coll. of Charleston 30-14 1975 — W 2-0 1975 — L 0-2 1976 — W 2-1 1976 — L 0-2 1976 — W 2-0 1976 — L 1-2 1976 — L 2-0 9/30/1978 — W 2-1 9/30/1978 — L 1-2 10/6/1978 H W 2-1 10/7/1978 H W 2-0 10/7/1978 H L 1-2 10/17/1978 — W 2-0 10/17/1979 H L 0-2 11/7/1979 A W 2-0 10/3/1980 H W 2-0 10/16/1980 H L 0-3 11/4/1980 A L 2-3 11/7/1981 H — — 10/1/1982 H W 2-0 10/19/1982 A L 2-3 11/3/1982 H L 1-2 10/4/1983 A W 3-0 10/19/1983 H W 3-0</p> | <p>10/30/1985 H W 3-2 9/24/1986 A W 3-0 10/14/1987 H W 3-1 11/12/1988 A W 3-0 9/19/1989 H W 3-1 8/31/1990 H W 3-0 10/30/1990 A W 3-0 9/7/1991 N W 3-2 9/24/1991 H W 3-1 10/7/1992 A W 3-1 9/11/1993 H W 3-1 10/20/1993 H L 2-3 9/3/1994 H W 3-0 9/22/1995 A W 3-0 10/22/1996 H W 3-0 9/15/2005 A L 0-3 11/22/2006 H L 1-3 9/12/2008 H W 3-0 9/29/2009 N W 3-2 9/4/2010 N L 2-3 9/10/2011 A W 3-2 8/26/2016 A W 3-0</p> <p>Colgate 1-0 9/9/2018 N W 3-0</p> <p>Colorado 1-1 9/15/1989 A L 0-3 11/30/2018 N W 3-2</p> <p>Colorado St. 1-1 12/4/1998 N L 2-3 12/6/2019 N W 3-2</p> <p>Columbia 2-0 1976 — W 2-0 10/17/1978 — W 2-0</p> <p>Concord 1-0 10/20/1978 N W 2-0</p> <p>Connecticut 1-0 9/4/2004 N W 3-1</p> <p>Converse 1-0 1976 — W 2-0</p> <p>Covenant 1-0 11/3/1978 N W 2-0</p> <p>Creighton 1-0 9/7/2002 H W 3-0</p> <p>Davidson 4-0 9/12/1994 H W 3-0 9/4/1995 A W 3-0 9/30/1998 H W 3-0 9/2/2011 H W 3-0 9/16/2016 H W 3-0</p> <p>Dayton 1-0 8/29/2008 N W 3-0</p> <p>Delaware 2-1 10/27/1979 N W 2-0 12/2/1994 N W 3-1 8/25/2007 N L 0-3</p> <p>Drexel 1-0 9/22/1990 N W 3-1</p> <p>Duke 8-10 11/17/1978 N L 1-2 10/20/1979 N W 1-0 10/24/1980 N L 0-2 10/16/1982 N L 1-2 9/17/1983 H W 3-0 9/21/1984 N L 0-3 11/10/1984 A W 3-0 12/1/1984 A L 1-3</p> |
|--|--|---|--|--|---|



HISTORICAL HEAD-TO-HEAD RESULTS

| | | | | | |
|---|---|---|---|---|--|
| <p>9/20/1985 N L 1-3 11/15/1985 A L 1-3 10/4/1986 H L 0-3 9/16/1988 A W 3-1 9/8/1989 H W 3-1 9/1/2000 H W 3-0 9/19/2003 H W 3-0 9/10/2004 A L 0-3 9/14/2013 A L 1-3 9/2/2017 A W 3-1</p> <p>East Carolina 8-2 1975 — L 1-2 10/6/1978 H W 2-0 10/7/1978 H W 2-0 10/7/1978 H W 2-0 10/21/1978 N W 2-1 10/5/1979 H L 1-2 10/27/1979 N W 2-0 10/3/1980 H W 2-0 11/12/1983 N W 3-0 9/18/2015 H W 3-0</p> <p>East Tennessee St. 5-3 1975 — L 1-2 9/10/1982 N W 2-1 9/23/1983 N W 3-0 11/9/1991 H W 3-2 9/26/1992 H L 0-3 9/18/1993 A L 0-3 8/25/2012 H W 3-2 8/24/2018 H W 3-0</p> <p>Eastern Illinois 0-1 9/24/1982 N L 1-2</p> <p>Eastern Kentucky 6-0 10/4/1987 A W 3-2 9/17/1988 N W 3-2 9/6/1996 H W 3-0 9/4/2009 H W 3-0 9/19/2014 H W 3-2 9/8/2017 H W 3-0</p> <p>Eastern Michigan 1-1 9/9/1989 H L 0-3 9/13/1996 N W 3-0</p> <p>Elon 2-0 9/3/2011 H W 3-1 9/13/2014 N W 3-0</p> <p>Erksine 10-0 1975 — W 2-0 1975 — W 2-0 1975 — W 2-1 1976 — W 2-0 1976 — W 2-0 1976 — W 2-0 10/3/1978 — W 2-0 10/3/1978 — W 2-0 10/6/1978 H W 2-0 10/31/1978 — W 2-0</p> <p>Flagler 1-0 10/10/1980 N W 2-0</p> <p>Florida 9-62 9/5/1984 A W 3-0 9/7/1985 N L 1-3 9/14/1985 H L 2-3 9/6/1986 N W 3-1 10/18/1986 A W 3-0 10/24/1987 A L 0-3 11/7/1987 H L 1-3 10/11/1988 H W 3-2 11/4/1989 A L 0-3 9/5/1990 H W 3-1 10/18/1991 H L 1-3 10/2/1992 A L 0-3</p> | <p>11/22/1992 H L 0-3 10/29/1993 H L 0-3 11/11/1994 A L 0-3 11/13/1994 H W 3-1 11/19/1994 A L 0-3 9/20/1995 H L 1-3 10/29/1995 A L 0-3 11/18/1995 N L 0-3 11/1/1996 A L 0-3 11/3/1996 H L 0-3 10/31/1997 H L 1-3 11/2/1997 A L 0-3 10/2/1998 H L 1-3 11/1/1998 A L 0-3 10/15/1999 A L 0-3 10/31/1999 H L 0-3 10/8/2000 A L 1-3 11/12/2000 H L 0-3 9/21/2001 H L 2-3 11/4/2001 A L 0-3 10/27/2002 H L 0-3 11/15/2002 A L 0-3 10/26/2003 A L 0-3 11/14/2003 H L 0-3 10/24/2004 H L 0-3 11/12/2004 A L 0-3 11/19/2004 A L 0-3 10/9/2005 A L 0-3 10/28/2005 H L 0-3 9/17/2006 H W 3-1 10/20/2006 A L 0-3 10/10/2007 A L 0-3 10/31/2007 H L 0-3 10/15/2008 A L 0-3 11/26/2008 H L 2-3 10/7/2009 H L 1-3 11/27/2009 A L 0-3 10/27/2010 A L 0-3 11/26/2010 H L 0-3 10/19/2011 H L 0-3 11/23/2011 A L 0-3 9/28/2012 H L 1-3 11/18/2012 A L 0-3 11/13/2013 A L 0-3 10/15/2014 H L 1-3 11/26/2014 A L 0-3 10/30/2015 H L 0-3 10/9/2016 H L 0-3 11/11/2016 A L 0-3 10/27/2017 A L 0-3 10/12/2018 H L 2-3 11/23/2018 A L 0-3 10/16/2019 A L 0-3 11/11/2020 H L 0-3 11/12/2020 H W 3-2 11/20/2021 A L 0-3 11/21/2021 A L 0-3 9/24/2022 H L 1-3 9/25/2022 H W 3-2</p> <p>Florida International 3-0 11/14/1986 N W 3-0 9/4/1999 N W 3-0 8/30/2013 H W 3-0</p> <p>Florida Southern 2-1 10/13/1978 N W 2-1 10/27/1978 N W 2-0 10/8/1982 N L 0-2</p> <p>Florida St. 9-17 10/23/1976 N L 1-2 10/15/1977 A W 2-1 1977 N W 2-1 1977 N W 2-0 10/13/1978 A L 0-2 10/14/1978 A W 2-1 9/21/1979 N L 0-2 10/9/1981 A L 0-2 10/7/1983 A L 0-3</p> | <p>10/15/1983 N L 2-3 11/19/1983 N L 2-3 10/27/1984 H L 2-3 11/17/1984 H W 3-0 10/4/1985 A W 3-2 11/24/1985 N L 1-3 10/3/1986 H L 1-3 11/22/1986 N L 1-3 9/25/1987 A L 2-3 11/20/1987 N L 1-3 9/30/1988 H W 3-0 11/19/1988 N L 0-3 11/3/1989 A L 0-3 10/6/1990 A L 0-3 9/3/1999 A W 3-0 9/2/2005 A W 3-1 9/9/2006 H L 2-3</p> <p>Florida Tech 0-2 10/27/1978 N L 0-2 10/28/1978 N L 0-2</p> <p>Francis Marion 9-0 1975 — W 2-0 1975 — W 2-0 1976 — W 2-0 1976 — W 2-1 10/31/1978 — W 2-0 10/1/1982 H W 2-0 10/27/1982 A W 3-1 11/10/1982 H W 3-1 9/27/1983 A W 3-0</p> <p>Furman 5-2 9/2/1989 H W 3-0 9/11/1992 H W 3-2 10/11/1994 H W 3-1 9/10/2010 H W 3-0 9/7/2013 N L 1-3 9/6/2014 N L 2-3 9/5/2015 A L 1-3 9/3/2016 H W 3-0</p> <p>Gardner-Webb 3-0 9/2/2011 H W 3-0 8/29/2014 H W 3-0 9/17/2016 H W 3-0</p> <p>George Mason 2-0 9/19/1997 N W 3-0 9/1/2012 A W 3-0</p> <p>George Washington 5-2 10/24/1980 N L 1-2 9/20/1986 N W 3-0 11/12/1988 H W 3-2 9/23/1990 A L 1-3 12/1/2000 N W 3-0 9/20/2003 H W 3-2 9/1/2007 N W 3-0</p> <p>Georgetown 1-1 10/26/1979 N L 0-2 8/31/2002 N W 3-0</p> <p>Georgia 26-52 1975 — L 1-2 10/23/1976 N L 1-2 11/4/1978 N W 3-1 10/5/1979 H L 1-2 9/11/1981 H L 1-2 10/3/1981 H L 1-2 9/10/1982 N L 0-2 10/16/1982 A L 1-2 10/1/1983 H L 2-3 9/28/1984 A L 0-3 9/7/1985 N L 0-3 10/5/1985 A L 0-3 9/13/1986 H L 1-3 10/21/1986 H L 0-3</p> | <p>9/19/1987 A L 0-3 9/14/1988 H L 1-3 10/14/1988 A L 1-3 11/10/1989 H L 0-3 10/24/1991 A L 0-3 11/6/1991 H L 0-3 10/15/1992 A L 0-3 10/29/1992 H L 0-3 10/5/1993 H L 0-3 11/9/1993 A L 0-3 11/26/1993 N L 0-3 10/16/1994 H L 1-3 11/4/1994 A L 2-3 9/24/1995 A L 1-3 11/12/1995 H W 3-1 10/18/1996 H W 3-0 11/9/1996 A W 3-1 9/26/1997 A W 3-1 11/16/1997 H L 1-3 11/13/1998 H L 2-3 11/14/1998 A L 1-3 11/4/1999 A L 0-3 11/6/1999 H W 3-1 10/6/2000 A W 3-1 11/10/2000 H W 3-0 11/18/2000 N L 2-3 9/23/2001 H W 3-0 11/2/2001 A W 3-0 10/24/2002 H W 3-0 11/17/2002 A W 3-1 10/24/2003 A L 1-3 11/16/2003 H L 1-3 10/22/2004 H L 1-3 11/14/2004 A L 0-3 10/7/2005 A L 2-3 10/30/2005 H L 2-3 9/27/2006 A W 3-0 11/15/2006 H W 3-0 9/16/2007 H L 0-3 10/19/2007 A L 2-3 9/21/2008 H W 3-0 10/24/2008 A L 2-3 10/16/2009 A W 3-0 11/8/2009 H L 0-3 10/15/2010 H L 1-3 11/7/2010 A L 0-3 9/30/2011 A L 0-3 11/20/2011 H W 3-1 9/14/2012 H W 3-0 10/11/2013 H L 0-3 11/10/2013 A L 0-3 11/23/2014 A W 3-1 10/14/2015 A W 3-0 10/7/2016 A L 1-3 11/6/2016 H W 3-0 10/6/2017 H L 2-3 9/30/2018 A W 3-2 10/21/2018 H W 3-1 9/27/2019 H L 2-3 11/22/2019 A W 3-2 10/17/2020 A W 3-0 10/18/2020 A L 1-3 9/22/2021 H W 3-2 9/28/2022 A L 2-3</p> <p>Georgia Southern 3-0 9/29/1992 H W 3-0 9/10/2016 A W 3-2 9/15/2017 N W 3-0</p> <p>Georgia St. 1-1 9/23/1989 N L 0-3 11/6/1990 A W 3-0</p> <p>Georgia Tech 4-1 10/14/1989 H W 3-0 11/5/1990 A W 3-1 9/6/1991 N L 1-3 9/10/1999 A W 3-2 8/30/2014 H W 3-1</p> | <p>Harvard 1-0 9/12/2009 N W 3-1</p> <p>Hawaii 0-1 10/9/1984 H L 0-3</p> <p>High Point 4-2 1975 — L 0-2 9/10/1982 N W 2-1 9/17/1982 N L 1-2 8/31/2013 H W 3-0 9/22/2019 H W 3-1 9/18/2021 H W 3-0</p> <p>Hofstra 2-0 11/29/1995 A W 3-0 8/31/2001 N W 3-0</p> <p>Houston 1-2 9/18/1987 N L 0-3 11/12/1993 H L 0-3 9/16/2005 N W 3-1</p> <p>Houston Baptist 1-0 9/1/2018 N W 3-1</p> <p>Illinois 0-2 9/5/1986 N L 0-3 8/28/2010 A L 0-3</p> <p>Illinois-Chicago 1-0 9/7/1996 H W 3-1</p> <p>Illinois St. 2-1 9/24/1988 A L 2-3 12/4/1997 N W 3-0 9/8/2001 N W 3-0</p> <p>Indiana 1-4 9/26/1980 N L 0-2 9/19/1987 N L 1-3 9/16/1989 N L 0-3 9/4/1999 N L 1-3 9/13/2003 N W 3-2</p> <p>Jacksonville 5-0 10/28/1978 A W 2-0 10/10/1981 N W 2-0 10/5/1990 A W 3-1 9/6/1991 N W 3-1 8/30/2014 H W 3-1</p> <p>James Madison 3-0 9/23/1983 N W 3-0 9/22/1984 N W 3-0 9/21/1985 N W 3-0</p> <p>Kansas 1-0 9/7/2019 N W 3-1</p> <p>Kansas St. 1-1 9/13/1996 A L 0-3 9/20/1997 N W 3-2</p> <p>Kennesaw St. 2-0 9/22/2019 H W 3-0 9/9/2021 A W 3-0</p> <p>Kent St. 1-0 9/25/1982 N W 2-0</p> <p>Kentucky 19-38 10/5/1979 H L 0-2 9/25/1981 A L 0-2 10/13/1985 A L 0-3 11/3/1991 A L 0-3 11/15/1991 H L 0-3 11/13/1992 A L 0-3 10/22/1993 H L 1-3</p> | <p>11/7/1993 A L 0-3 10/7/1994 A L 2-3 10/30/1994 H W 3-0 10/20/1995 H W 3-0 11/5/1995 A W 3-2 10/11/1996 A L 1-3 11/17/1996 H W 3-0 10/24/1997 H W 3-2 11/9/1997 A W 3-1 10/16/1998 A L 1-3 11/8/1998 H W 3-1 9/24/1999 H W 3-1 11/14/1999 A L 2-3 11/19/1999 N L 0-3 9/29/2000 H W 3-0 11/5/2000 A W 3-1 10/5/2001 A W 3-1 10/21/2001 H W 3-0 9/20/2002 H W 3-0 10/9/2002 A W 3-0 10/8/2003 H W 3-2 11/5/2003 A W 3-1 10/1/2004 H L 2-3 10/31/2004 A L 2-3 10/23/2005 H L 1-3 11/4/2005 A L 0-3 10/8/2006 A L 0-3 11/10/2006 H W 3-2 10/7/2007 H L 1-3 11/9/2007 A L 0-3 10/12/2008 H L 0-3 11/14/2008 A L 0-3 10/4/2009 H L 2-3 11/20/2009 A L 0-3 9/19/2010 A L 1-3 10/22/2010 H W 3-0 9/25/2011 H L 1-3 10/28/2011 A L 0-3 11/4/2012 A L 0-3 10/13/2013 H L 0-3 11/8/2013 A L 0-3 9/28/2014 H L 1-3 9/25/2015 H L 0-3 10/2/2016 H L 1-3 10/21/2016 A L 0-3 11/5/2017 A L 1-3 10/28/2018 A L 0-3 11/21/2018 H L 1-3 10/4/2019 A L 0-3 11/4/2021 H W 3-2 11/5/2021 H L 0-3 11/25/2022 A L 0-3 11/26/2022 A L 0-3</p> <p>Lake City CC 1-0 10/12/1979 N W 2-1</p> <p>Lander 4-0 1975 — W 2-0 1976 — W 2-0 1976 — W 2-0 1976 — W 2-0</p> <p>Liberty 4-0 9/1/2000 H W 3-0 9/13/2013 N W 3-0 8/31/2018 N W 3-1 9/8/2018 N W 3-0</p> <p>Limestone 1-0 1976 — W 2-0</p> <p>Lipscomb 0-1 9/11/2010 H L 0-3</p> <p>Long Beach St. 0-1 9/14/2002 A L 1-3</p> <p>Louisburg 1-0 10/21/1978 N W 2-0</p> |
|---|---|---|---|---|--|



HISTORICAL HEAD-TO-HEAD RESULTS

| | | | | | |
|---|--|--|---|---|--|
| <p>Louisiana-Lafayette1-0 9/12/1997 N W 3-0</p> <p>Louisiana-Monroe 1-0 9/6/1985 N W 3-1</p> <p>Louisiana Tech 2-1 10/18/1984 A W 3-1 9/19/1992 N L 2-3 9/13/1997 N W 3-0</p> <p>Louisville 6-7 9/25/1982 N L 0-2 10/28/1983 N W 3-2 11/18/1983 A W 3-1 10/5/1984 H L 1-3 11/17/1984 H W 3-0 10/11/1985 A L 1-3 9/26/1986 H W 3-0 10/2/1987 A W 3-2 11/20/1987 N W 3-1 11/4/1988 H L 0-3 9/29/1989 A L 2-3 11/17/1989 N L 0-3 9/28/1990 H L 2-3</p> <p>Loyola (Md.) 1-0 8/26/2006 N W 3-0</p> <p>LSU 17-29 10/13/1991 A L 0-3 10/23/1992 A L 0-3 11/8/1992 H L 0-3 10/17/1993 A L 0-3 10/23/1994 A W 3-0 10/1/1995 H L 1-3 11/17/1995 A W 3-1 10/25/1996 H W 3-1 10/3/1997 H W 3-0 10/23/1998 H W 3-1 10/1/1999 A W 3-1 9/22/2000 A W 3-0 10/14/2001 H W 3-1 10/6/2002 A W 3-1 9/26/2003 A W 3-0 10/19/2003 H L 1-3 11/5/2004 H L 1-3 9/23/2005 A L 2-3 9/22/2006 A L 0-3 10/29/2006 H L 1-3 9/21/2007 A L 0-3 10/28/2007 H W 3-2 9/19/2008 H W 3-0 10/26/2008 A L 2-3 10/9/2009 A L 0-3 11/15/2009 H L 0-3 10/3/2010 H L 0-3 11/19/2010 A L 0-3 10/7/2011 H L 1-3 11/13/2011 A L 2-3 9/23/2012 H W 3-2 10/7/2012 A L 0-3 11/24/2013 H L 0-3 10/31/2014 A L 1-3 11/29/2014 H L 1-3 9/27/2015 A L 0-3 10/16/2016 A W 3-1 10/28/2016 H W 3-1 9/29/2017 H L 1-3 9/23/2018 H W 3-0 11/18/2018 A L 3-2 11/1/2019 H W 3-0 3/13/2021 A L 2-3 3/14/2021 A L 0-3 10/20/2021 H L 2-3 10/23/2022 A L 0-3</p> <p>Mars Hill 1-0 9/10/1982 N W 2-1</p> | <p>Marshall 1-0 9/4/2004 N W 3-0</p> <p>Maryland 4-5 10/24/1980 A L 1-2 10/22/1982 A W 2-0 11/10/1984 N W 3-1 9/22/1990 A L 1-3 9/16/1995 N L 2-3 9/19/1997 A L 1-3 9/1/2007 N L 2-3 9/8/2018 A W 3-2 9/20/2019 H W 3-2</p> <p>Memphis 7-4 10/4/1980 H W 2-1 9/26/1981 N L 1-2 10/14/1983 N W 3-2 11/2/1984 A W 3-1 10/25/1985 H W 3-1 10/31/1986 A W 3-0 11/22/1986 N W 3-2 10/9/1987 H L 1-3 10/28/1988 A W 3-1 10/7/1989 H L 1-3 11/2/1990 H L 0-3</p> <p>Mercer 5-0 9/15/1990 N W 3-0 9/28/1991 N W 3-0 9/4/1993 H W 3-0 9/3/2005 N W 3-0 8/25/2017 H W 3-0</p> <p>Miami (Fla.) 2-3 10/27/1978 N W 2-0 10/12/1979 N L 0-2 9/19/1980 N L 1-2 10/17/1981 N L 0-2 9/16/2022 A W 3-2</p> <p>Miami (Ohio) 3-1 12/2/1994 N W 3-0 9/15/2000 H W 3-0 9/8/2001 A W 3-0 9/8/2017 H L 2-3</p> <p>Miami-Dade South 2-2 10/14/1978 N L 0-2 10/28/1978 N W 2-1 10/10/1980 N L 0-2 9/24/1983 N W 3-0</p> <p>Michigan 0-3 9/17/1999 H L 2-3 9/9/2000 A L 0-3 9/11/2015 A L 0-3</p> <p>Michigan St. 1-4 9/5/1986 N L 1-3 9/16/1995 A L 0-3 8/31/2002 A L 1-3 9/5/2003 H L 1-3 9/18/2004 H W 3-2</p> <p>Middle Tennessee 0-1 8/27/2010 N L 0-3</p> <p>Minnesota 2-2 10/8/1982 N L 0-2 9/7/1984 N W 3-2 9/8/1984 N W 3-1 12/1/2018 A L 0-3</p> <p>Mississippi 32-23 10/17/1987 N W 3-0 10/29/1988 A W 3-0 9/14/1990 N L 1-3 10/11/1991 A L 0-3 11/29/1991 N L 1-3</p> | <p>10/25/1992 A L 2-3 11/6/1992 H L 2-3 11/27/1992 N L 1-3 10/15/1993 A W 3-1 11/26/1993 N W 3-1 9/23/1994 A W 3-0 10/6/1995 H W 3-0 9/29/1996 A W 3-1 11/22/1996 H W 3-2 10/12/1997 H W 3-1 11/21/1997 N W 3-0 9/27/1998 A W 3-1 10/8/1999 H W 3-0 10/20/2000 H W 3-0 9/30/2001 A W 3-0 11/1/2002 H W 3-0 10/3/2003 H W 3-0 9/26/2004 H W 3-0 10/8/2004 A W 3-1 10/2/2005 H W 3-0 10/13/2006 H W 3-1 11/5/2006 A L 0-3 9/23/2007 A L 1-3 10/26/2007 H L 1-3 9/26/2008 A L 1-3 11/2/2008 H W 3-1 9/20/2009 A W 3-0 10/23/2009 H W 3-0 9/24/2010 H L 0-3 10/31/2010 A L 1-3 10/16/2011 A W 3-1 11/4/2011 H L 0-3 9/30/2012 H L 0-3 10/21/2012 A L 0-3 10/20/2013 A W 3-1 9/26/2014 H W 3-2 11/2/2014 A L 0-3 10/2/2015 A L 1-3 11/1/2015 H W 3-0 11/25/2016 A L 0-3 10/15/2017 H L 0-3 11/22/2017 A L 1-3 11/16/2018 H W 3-0 11/10/2019 A W 3-0 3/6/2021 H W 3-0 3/7/2021 H W 3-1 10/29/2021 A L 2-3 10/30/2021 A L 0-3 11/5/2022 H L 1-3 11/6/2022 H W 3-1</p> <p>Mississippi St. 39-14 10/22-23/1976 N L 1-2 10/27/1978 N W 2-1 9/30/1983 H W 3-0 10/6/1991 H L 0-3 11/22/1991 A L 1-3 10/9/1992 H W 3-2 10/3/1993 H W 3-0 11/20/1993 A L 2-3 9/25/1994 A L 2-3 11/18/1994 N W 3-0 10/8/1995 H W 3-0 11/17/1995 N W 3-0 9/27/1996 A W 3-1 10/10/1997 H W 3-0 9/25/1998 A W 3-1 11/20/1998 N W 3-0 10/10/1999 H W 3-1 10/22/2000 H W 3-1 9/28/2001 A W 3-0 11/3/2002 H W 3-0 10/5/2003 H W 3-0 9/24/2004 H L 0-3 10/10/2004 A W 3-0 9/30/2005 H W 3-1 10/15/2006 H L 2-3 11/3/2006 A L 0-3 9/30/2007 A W 3-1 11/16/2007 H W 3-0</p> | <p>10/3/2008 A W 3-0 11/23/2008 H W 3-0 9/27/2009 H W 3-0 10/30/2009 A L 1-3 10/8/2010 A W 3-2 11/13/2010 H W 3-2 9/18/2011 A L 2-3 10/21/2011 H W 3-0 10/19/2012 A W 3-0 11/9/2012 H W 3-0 10/18/2013 A L 0-3 10/3/2014 A W 3-0 10/24/2014 H W 3-1 10/4/2015 A L 2-3 11/20/2015 H W 3-0 11/4/2016 A W 3-2 9/22/2017 A W 3-2 11/24/2017 H L 1-3 9/21/2018 H W 3-0 10/6/2019 H W 3-0 11/6/2019 A W 3-0 2/4/2021 H W 3-0 2/5/2021 H W 3-2 10/13/2021 A L 1-3 10/19/2022 H W 3-2</p> <p>Miss. Univ. Women 0-2 9/21/1979 N L 0-2 9/19/1980 N L 0-2</p> <p>Missouri 8-9 11/2/2012 A L 0-3 9/27/2013 A L 0-3 11/17/2013 H L 0-3 10/26/2014 H W 3-1 11/27/2015 A L 0-3 9/21/2016 A L 0-3 11/13/2016 H W 3-1 11/8/2017 H L 2-3 10/5/2018 A L 0-3 11/2/2018 H W 3-2 11/17/2019 A L 0-3 2/26/2021 H L 0-3 2/27/2021 H W 3-1 9/30/2021 A W 3-0 10/1/2021 A W 3-1 10/1/2022 H W 3-2 10/2/2022 H W 3-0</p> <p>Missouri St. 1-0 9/4/1998 H W 3-2</p> <p>Montana 1-0 8/26/2011 N W 3-0</p> <p>Morehead St. 3-3 10/2/1981 H W 2-0 9/24/1982 N L 1-2 10/9/1982 N L 0-2 10/1/1983 H W 3-0 11/3/1984 A W 3-0 9/17/1988 N L 0-3</p> <p>Murray St. 1-0 9/18/1998 N W 3-0</p> <p>Navy 1-0 9/2/2012 N W 3-0</p> <p>Nebraska 0-1 12/3/2000 A L 2-3</p> <p>Nebraska-Omaha 1-0 8/28/2022 H W 3-0</p> <p>New Mexico 1-1 9/28/1985 N L 0-3 9/8/2000 N W 3-2</p> | <p>New Orleans 3-0 10/13/1978 N W 2-1 10/8/1988 A W 3-0 9/8/1995 N W 3-1</p> <p>Nicholls St. 3-0 10/25/1990 A W 3-1 9/5/1992 H W 3-0 9/16/1994 N W 3-2</p> <p>Niagara 1-0 9/2/2012 N W 3-1</p> <p>Norfolk St. 1-0 9/19/2014 H W 3-0</p> <p>North Carolina 7-17 10/29-30/1976 N L 1-2 10/15/1977 N L 0-2 11/18-19/1977 N L 0-2 11/18-19/1977 N L 0-1 10/14/1978 N W 2-0 11/17/1978 N L 0-2 9/26/1980 N L 0-2 10/3/1980 H L 0-2 10/9/1981 N L 0-2 10/8/1982 N L 0-2 10/7/1983 N W 3-2 11/9/1984 A W 3-1 9/14/1985 H L 1-3 9/21/1985 N L 0-3 11/14/1987 A L 0-3 10/19/1988 H W 3-2 9/7/1990 H L 2-3 11/24/2001 H W 3-1 11/29/2001 A L 1-3 12/6/2002 A L 1-3 9/7/2003 H W 3-1 11/29/2003 A L 0-3 11/27/2004 H L 1-3 9/10/2005 A W 3-1</p> <p>N.C. Central 1-0 8/29/2015 H W 3-0</p> <p>North Carolina St. 11-12 1975 — L 0-2 1976 — L 1-2 10/5/1979 H L 0-2 10/4/1980 H L 0-2 10/1/1982 H L 0-2 10/2/1982 H L 0-2 9/23/1983 A W 3-0 10/1/1983 H W 3-1 9/22/1984 A W 3-0 10/26/1984 H W 3-0 9/20/1985 A W 3-2 11/1/1985 H W 3-0 9/12/1986 H L 2-3 11/7/1986 A W 3-2 9/11/1987 H W 3-2 11/13/1987 A L 0-3 9/9/1988 H L 1-3 11/12/1989 H W 3-0 11/9/1990 H W 3-1 9/14/1991 A L 0-3 9/6/1997 H W 3-0 8/29/2015 H L 0-3 9/2/2022 A L 0-3</p> <p>North Carolina A&T1-0 9/1/1999 H W 3-0</p> <p>North Florida 2-0 9/13/2014 N W 3-1 8/26/2017 H W 3-0</p> <p>North Illinois 1-2 12/3/1994 N L 0-3 9/8/2000 N L 2-3</p> | <p>9/11/2004 N W 3-1</p> <p>Northern Iowa 0-1 8/29/2003 N L 0-3</p> <p>Northern Kentucky 0-3 11/17/1978 N L 0-2 10/20/1979 N L 1-3 9/26/1980 N L 0-2</p> <p>Northwestern 0-2 9/26/1981 N L 0-2 9/8/2017 N L 1-3</p> <p>Notre Dame 2-1 8/31/1996 A L 0-3 9/14/2003 A W 3-1 9/19/2004 H W 3-1</p> <p>Oakland 1-0 8/30/2002 N W 3-0</p> <p>Ohio 1-0 9/5/1992 H W 3-1</p> <p>Oklahoma 3-2 9/9/1994 A L 2-3 9/6/1996 H L 1-3 8/29/1997 H W 3-0 9/11/1998 A W 3-0 9/12/1998 A W 3-1</p> <p>Oral Roberts 3-1 11/1/1986 N L 1-3 9/2/1994 H W 3-0 9/3/1994 H W 3-0 9/22/2002 H W 3-0</p> <p>Oregon 0-1 9/17/2022 N L 0-3</p> <p>Pacific 1-1 9/12/1998 N L 0-3 9/7/2002 H W 3-0</p> <p>Pennsylvania 3-1 9/21/1985 N L 2-3 9/19/1986 N W 3-0 10/17/1986 N W 3-1 9/16/1988 N W 3-1</p> <p>Pepperdine 0-1 9/16/1989 N L 0-3</p> <p>Pittsburgh 1-5 10/27/1979 N L 0-2 10/25/1980 N L 1-2 9/2/2005 N W 3-1 9/11/2015 N L 1-3 8/31/2019 A L 0-3 8/28/2021 H L 0-3</p> <p>Presbyterian 1-0 9/21/2013 H W 3-0</p> <p>Princeton 1-0 10/27/1979 N W 2-0</p> <p>Providence 0-2 11/9/1984 N L 0-3 9/28/1985 N L 1-3</p> <p>Purdue 2-1 9/10/1994 N W 3-2 9/7/2001 N W 3-0 9/10/2005 N L 0-3</p> <p>Radford 0-1 9/9/2017 H L 2-3</p> |
|---|--|--|---|---|--|

THE CAROLINA VOLLEYBALL CENTER

The Gamecock volleyball program moved into its current facility in January 1996. Completed at a cost of \$4.6 million, the Carolina Volleyball Center (CVC) has also served as a practice venue for both the men's and women's basketball programs.

In addition to the 1,600-seat gymnasium, the facility includes offices for the volleyball and women's basketball staffs. In October of 2011, the volleyball staff received new offices lining the Park Street side, while the team gained a film room and lounge in the space that was once the Frank McGuire Room. The volleyball team's locker, athletic training and weight rooms are located in the Carolina Coliseum, which is adjacent to the CVC and connected via an underground tunnel that was renovated prior to the 2017 season.

Since first competing at the CVC in 1996, the Gamecocks have a 231-126 (.647) record. South Carolina has posted an 124-112 mark in SEC contests at the CVC, which comes out to a .525 winning percentage.

The Gamecocks drew the largest crowd in the gym's history on Aug. 25, 2018, when the team's match against rival Clemson was witnessed by a standing-room-only crowd of 3,458.

During the 2018 season, South Carolina welcomed in three of the top five crowds in the CVC's history and averaged 1,446 fans per game, also a record. Under head coach Tom Mendoza, the team is 49-18 at home.

GAMECOCKS AT THE CAROLINA VOLLEYBALL CENTER

| YEAR | SEC | | | OVERALL | | | TOP CROWD | AVERAGE |
|---------|------------|------------|-------------|------------|------------|-------------|---------------------|---------|
| | W | L | PCT | W | L | PCT. | | |
| 1996 | 5 | 1 | .833 | 11 | 3 | .786 | 1,284 (Clemson) | - |
| 1997 | 6 | 2 | .750 | 9 | 3 | .750 | 1,203 (Florida) | - |
| 1998 | 5 | 3 | .625 | 12 | 3 | .800 | 1,380 (Clemson) | - |
| 1999 | 5 | 1 | .833 | 7 | 2 | .778 | 894 (Florida) | - |
| 2000 | 5 | 1 | .833 | 15 | 2 | .882 | 1,582 (Florida) | - |
| 2001 | 6 | 2 | .750 | 9 | 2 | .818 | 1,793 (Florida) | - |
| 2002 | 7 | 1 | .875 | 12 | 1 | .923 | 1,276 (Florida) | 765 |
| 2003 | 3 | 5 | .375 | 5 | 7 | .417 | 1,024 (Florida) | 586 |
| 2004 | 2 | 6 | .250 | 5 | 7 | .417 | 787 (Florida) | 639 |
| 2005 | 4 | 4 | .500 | 6 | 4 | .600 | 793 (Alabama) | 422 |
| 2006 | 6 | 4 | .600 | 6 | 8 | .429 | 881 (Southern Cal) | 435 |
| 2007 | 5 | 5 | .500 | 8 | 5 | .615 | 812 (Tennessee) | 452 |
| 2008 | 8 | 2 | .800 | 12 | 2 | .857 | 1,032 (Clemson) | 454 |
| 2009 | 3 | 7 | .300 | 6 | 7 | .462 | 1,007 (Tennessee) | 614 |
| 2010 | 3 | 7 | .300 | 6 | 8 | .429 | 741 (Ole Miss) | 462 |
| 2011 | 4 | 6 | .400 | 8 | 6 | .571 | 1,068 (Tennessee) | 605 |
| 2012 | 4 | 6 | .400 | 11 | 6 | .647 | 1,512 (Clemson) | 693 |
| 2013 | 1 | 8 | .111 | 8 | 8 | .500 | 1,430 (Texas A&M) | 970 |
| 2014 | 3 | 6 | .333 | 9 | 6 | .600 | 1,807 (Ole Miss) | 1,239 |
| 2015 | 4 | 5 | .444 | 9 | 7 | .563 | 1,554 (N.C. State) | 1,089 |
| 2016 | 4 | 5 | .444 | 10 | 5 | .667 | 2,041 (Clemson) | 1,094 |
| 2017 | 2 | 7 | .222 | 6 | 9 | .400 | 1,925 (Mercer) | 1,293 |
| 2018 | 7 | 2 | .778 | 11 | 2 | .846 | 3,458 (Clemson) | 1,446 |
| 2019 | 6 | 3 | .667 | 10 | 3 | .769 | 1,721 (Charlotte) | 1,021 |
| 2020-21 | 8 | 4 | .667 | 8 | 4 | .667 | N/A* | -.* |
| 2021 | 3 | 6 | .333 | 9 | 7 | .563 | 1,875 (Pittsburgh) | 1,052 |
| 2022 | 5 | 3 | .625 | 11 | 3 | .786 | 1,724 (Cincinnati) | 1,134 |
| | 124 | 112 | .525 | 231 | 126 | .647 | 3,458 (2018) | |

*-Attendance was limited to player and staff guests only for the 2020-21 season

TOP 10 HOME CROWDS

| RANK | CROWD | OPPONENT (DATE) | SCORE | W/L |
|------|-------|---------------------------|-------|-----|
| 1. | 3,458 | Clemson (8/25/2018) | 3-0 | W |
| 2. | 2,579 | ETSU (8/24/2018) | 3-0 | W |
| 3. | 2,041 | Clemson (9/4/2016) | 3-1 | W |
| 4. | 1,925 | Mercer (8/25/2017) | 3-0 | W |
| 5. | 1,875 | Pittsburgh (8/28/2021) | 3-0 | L |
| 6. | 1,848 | Charlotte (9/4/2018) | 3-1 | W |
| 7. | 1,820 | Miami (Ohio) (9/8/17) | 3-2 | L |
| 8. | 1,819 | Tennessee (9/28/2016) | 3-2 | W |
| 9. | 1,807 | Ole Miss (9/26/2014) | 3-2 | W |
| 10. | 1,804 | North Florida (8/26/2017) | 3-0 | W |

GAMECOCK RECORDS AT THE CAROLINA VOLLEYBALL CENTER

(Team First, Individual Second)

| | | | |
|----------------------|-------------------------|-------------------|-------------|
| Kills | Player | Opponent | Date |
| 86 | — | Arkansas | 11/23/1996 |
| 36 | Shonda Cole | Auburn | 9/15/2006 |
| Attacks | Player | Opponent | Date |
| 234 | — | Arkansas | 11/2/2007 |
| 73 | Shonda Cole | Tennessee | 11/12/2006 |
| Hitting Pct. | Player | Opponent | Date |
| .587 | — | SC State | 10/23/2008 |
| .846 | Mikayla Robinson | Mercer | 8/25/2017 |
| Assists | Player | Opponent | Date |
| 80 | — | Arkansas | 11/2/2007 |
| 70 | Ashley Edlund | Alabama | 10/6/1996 |
| Aces | Player | Opponent | Date |
| 16, 5x | — | Alabama, last | 9/29/2002 |
| 8, 2x | Megan Hosp, last | Creighton | 9/7/2002 |
| Digs | Player | Opponent | Date |
| 114 | — | Mississippi State | 11/13/2010 |
| 38 | Hannah Lawing | Mississippi State | 11/13/2010 |
| Block Solos | Player | Opponent | Date |
| 12 | — | Illinois-Chicago | 9/7/1996 |
| 5 | Teresa Stenlund | Lipscomb | 9/11/2010 |
| Block Assists | Player | Opponent | Date |
| 34 | — | Eastern Kentucky | 9/19/2014 |
| 11, 2x | Jacqy Angermiller, last | Eastern Kentucky | 9/19/2014 |
| Total Blocks | Player | Opponent | Date |
| 20.0 | — | St. John's | 9/8/2006 |
| 13.0 | Crystal Johnson | St. John's | 9/8/2006 |

ALL-TIME NUMERICAL ROSTER



Debra Woods 1974
 Maureen Ahern 1979
 Debbie McClure 1981-82
 Blaine Dougherty 1988
 Stacy Thompson 1989
 Tammy Correll 1990
 Cary Beeson 1992-95
 Kathryn Stephenson 1996
 Crystal Moore 1997-1999
 Amy Pratt 2000
 Yajaira Cadet 2001-02
 Katelyn Panzau 2003-04
 Carolyn Rivers 2005
Ivana Kujundzic 2006-09
 Paige Wheeler 2010-12
 Helen Récaborde 2013
 Madison Borowski 2015
 Claire Edwards 2017-19
 Kylee Stokes 2020
 Lauren McCutcheon 2021-22



Shay Kelly 1974
 Theresa Green 1979-82
 Leisel Rhodes 1986
 Tammy Corell 1987-90
 Katie Gerst 1992
 Nickie Richmond 1994
 Stacy Donham 1995-97
 Amy Brenson 2002
Iris Santos 2003-06
 Lisa Shelley 2007
 Lindsey Roy 2008-09
 Lexie Pawlik 2011-12
 Erin Neuenfeldt 2013
 Joely Cabrera 2015-16
 Addie Bryant 2018-19
 Janna Schlageter 2020-22



Lee Branch 1975
 Lou-Ann Call 1981
 Patty Butler 1986
 Tami Rose 1987
 Amy Skidmore 1988
 Lee Anne Pieper 1990-91
Shani Abshier 1994-97
 Andy Filbeck 1998
 Julie Neiser 1999-2000
 Nicole Miller 2002
 Crystal Johnson 2003-06
 Dani Bedore 2007
 B. Denson-Dorman 2008-09
 Kellie Schmidt 2010-11
 Dessaa Legros 2013-16
 Jess Vastine 2017-20
 Caitlin Crawford 2021-22




Jane McDowell 1974
 Beth Coblentz 1979
 Gloria Mack 1980
 Mary Colson 1981
 Patricia Little 1982
 Colleen McKenzie 1986-88
 Caryn Case 1989-91
 Katie Gerst 1993-94
 Elizabeth Price 1998-2001
 Andie Evans 2004-05
 Sarah Cline 2006-09
Darian Dozier 2012-15
 Claire Edwards 2016
 Lauren Bowers 2018-21
 Megan Holland 2022



Midge Cloer 1974
 Mary Lee Ladue 1980-82
 Diana Denton 1986-88
 Tina Grutsch 1989-92
 Kelly Morrow 1993
 Lori Drost 1995-97
 Danika Taylor 1998-99
 Bridget White 2001
 Lynae Vanden Hull 2002-06
 Jordan Bradosky 2007-10
 Hanna Forst 2011
 Maddie Frome 2012
 Taylr McNeil 2014
Aubrey Ezell 2015-18
 Kyla Manning 2020-2021
 Tireh Smith 2022



Betty Walters 1974
 Sue Little 1982
 Kim DeNeve 1986-89
Amy Collinsworth 1990-93
 Anna Wasilewska 1995
 Erin O'Donnell 1996-97
 Jennifer Brose 1998
 Nadia Sefferovich 2000-02
 Amy Benson 2003
 Alexis Thomson 2004-06
 Hannah Lawing 2007-10
 Sarah Blomgren 2012-15
 Courtney Koehler 2016-19
 Madeline Swentor 2020
 Dalaney Hans 2022



ALL-TIME NUMERICAL ROSTER




Paulette Marsha 1974
 Pam Reutebuch 1979-80
 Margaret Vernier 1982-84
 Sue Fedinec 1986
 Lora Myers 1987-90
 Jodi Thompson 1991-93
Ashley Edlund 1995-98
 M. Branquinho 2000-03
 Marija Milosevic 2005-06
 Jordan Kennedy 2007
 Teresa Stenlund 2008-11
 Jacqy Angermiller 2013-16
 Brooke Gostomski 2017-18
 McKenzie Moorman 2019-22



Leila Frazier 1974
 Katie Howard 1979
 Kim Brown 1981-84
 Leslie Henry 1986
 Caryn Case 1988
 Jennifer Guess 1990-93
 Kelly Morrow 1995-96
 M. Quarterman 1997-2000
 Amy Pratt 2001-02
 Alexcis Thomson 2003
 D.Concepcion 2005-08
 Tory Shepherd 2009
 Cara Howley 2010-11
 Kellie McNeil 2013-14
Mikayla Shields 2016-19
 Mallory Dixon 2020-21



Brenda Smith 1974
 Gloria Mack 1979-82
 Beth Coblentz 1980
 Julie Morrison 1984-87
 Jennifer Wenzel 1988
 Amy Skidmore 1989-91
 Amy Iannocari 1992-93
Dee Dee Fortman 1995-97
 Bridget White 2002
 Petra Lorenzi 2005-08
 Christina Glover 2009-12
 Megan Kirkland 2013-16
 Ellie Ruprich 2020-22



Janice Regan 1974
 Linda James 1980
 Mary Colson 1982
Lori Rowe 1984-86
 Deana Hagaman 1988-90
 Amy Iannocari 1991
 Kori Ermigarat 1995
 Fernanda Laires 1996-97
 Milica Perovic 1998-2001
 Sarah Morgan 2003-05
 Megan Laughlin 2007-10
 Christina Vereb 2011-12
 M. Christiaansen 2013-14
 Emma Lock 2015-18
 Camilla Covas 2019-22



Shirley Jones 1974
 Star Burdell 1979
 Debbie McClure 1980
 Linda James 1981
 Carol Madsen 1982
 Renee Howard 1984
 S. Pflugaupt 1986-89
 Stacy Thompson 1990
Heather Larkin 1995-97
 Sam Alban 1999-2001
 Sarah Morgan 2002
 Lauren Ford 2003-05
 Christine Hauer 2006-07
 Olivia Ryder 2008-10
 Cara Howley 2012
 Allie Monserez 2014
 K. Atoa-Williams 2015-16
 Mikayla Robinson 2017-21
 Jenna Hampton 2022



Sunie Jackson 1974
 Alexis Homer 1979-80
 Nancy Bogedin 1982
 Lorri Anderson 1984-85
 Susan Anderson 1986
 Becky Cooper 1987-88
 Renee Polusky 1989
 Tamara Green 1990-93
 Erin Toburen 1995-96
 Berna Dwyer 1999-2002
 Nicole Miller 2003-05
 Erin Kennedy 2007
 Tory Anderson 2008-09
Juliette Thévenin 2010-13
 Courtney Furlong 2015-18
 Holly Eastridge 2019-22



ALL-TIME NUMERICAL ROSTER



Merryl Mix 1974
 Louann Call 1982
 Shellie Higgins 1984
 Kendyl Schaefer 1986-88
 Debra Drost 1989
 Ramona Griffith 1990-92
 Anna Wasilewska 1993
 Lyndy Stevens 1995-96
Nia Mackie 1998-2001
 M. Moorhead 2006-09
 Frankie Vain 2010-11
 Jenna Allen 2012
 Gabrielle Rubeis 2013
 Caroline Cann 2014
 Kaely Thompson 2018-20
 Alayna Johnson 2022



Chesta Diveley 1974
 Mari Cuomo 1979
 Kim Evans 1980-81
 Teri Montoya 1984
 Penny Stone 1988
 Tiffany Sohrweid 1989
 Diana Mitchell 1990-93
 Cindy Robarge 1995-98
 Megan Hosp 1999-2002
Shonda Cole 2003-06
 Brandi Byers 2009-11
 Katlyn McDaniel 2013-15
 Brittany McLean 2018-19
 Kiune Fletcher 2020-22



Kathy Burch 1979-?
 Ann Anderson 1979-80
 Kim Weaver 1981-83
 Toni Venturini 1984
 Lisa Guetzkow 1988
 Libby Ralston 1989-93
 Kami Nordgaard 1997-98
Niece Curry 2000-03
 Lindsey Craft 2010-13
 Jesse Turner 2015-18
 Anna Holman 2019
 Claire Wilson 2021-22



Annette Gibson 1974
 Leslie Fern 1979-80
Teletha Deleveaux 1981-82
 Bethanie Thomas 2011-12
 Koko Atoa-Williams 2013-14
 Savannah Murray 2016-18
 Oby Anadi 2021-22



Laura File 1974
Cally Plummer 1998-2002
 Kathryn Pearce 2010-11
 Elizabeth Johnbull 2012-15
 Caitlin Crawford 2020



Annie Thomas 2007-08
 Diara Lewis 2014
 Emmy Rollins 2021-22



ALL-TIME NUMERICAL ROSTER



Kira Speer 2012
Amari Wilson 2018-19



Belita Salters 2004-08
Taylor Bruns 2009-12
Abby Feruck 2013-14
Alicia Starr 2016-19
Riley Whitesides 2020-22



Nikki Bailey 1997-98
Litsa Darby 2012
J.Wilson-Talmadge 2013-14
Morgan Carter 2021



Caitlin Withers 2004
Channing Cantrell 2006-07
Megan Kent 2010-12
Abreia Epps 2016-17
Courtney Weber 2018-20
Morgan Carter 2022



Casie Slaughter 2010
Callie Brown 2015-18
Gabby Brown 2019-22



Cheryl Grindle 1975-77
Kylee Stokes 2019
Kimmie Thompson 2022






ALL-TIME NUMERICAL ROSTER



Courtney McKeag 2014-17



Sara Heri 1997-2000





LETTERWINNERS

— AAA —

- Shani Abshier 1994-97
 Maureen Ahern 1979
 Sam Alban 1999-02
 Jenna Allen 2012
 Oby Anadi 2021-22
 Anne Anderson 1979-80
 Lorri Anderson 1984-85
 Susan Anderson 1985-86
 Tory Anderson 2008-09
 Jacqy Angermiller 2013-16
 Koko Atoa-Williams 2013-16

— BBB —

- Dani Bedore 2007
 Cary Beeson 1992-95
 Amy Benson 2002-03
 Darlene Benson 1975-1976
 Sandy Benson 1977
 Sarah Blomgren 2012-15
 Nancy Bogedin 1982-83
 Jordan Bradosky 2007-10
 Lee Branch 1974-1975
 Mariana Branquinho 2000-03
 Lauren Bowers 2018-21
 Callie Brown 2015-18
 Gabby Brown 2019-22
 Kim Brown 1981-84
 Taylor Brunns 2009-12
 Addie Bryant 2018-19
 Kathy Burch 1979-?
 Star Burdell 1976-79
 Patty Butler 1985-86
 Brandi Byers 2009-11

— CCC —

- Joely Cabrera 2015-16
 Yajaira Cadet 2001-02
 Louann Call 1981-82
 Caroline Cann 2014
 Channing Cantrell 2007
 Morgan Carter 2021-22
 Caryn Case 1988-91
 Mikaela Christiaansen 2013-14
 Sarah Cline 2006-09
 Midge Cloer 1974-1975
 Beth Coblentz 1979-80
 Shonda Cole 2003-06
 Amy Collinworth 1990-93
 Mary Colson 1981-82
 Dinelia Concepcion 2005-08
 Becky Cooper 1987-88
 Linda Copeland 1975-77
 Tammy Correll 1987-90
 Mary Coumo 1979
 Camilla Covas 2019-22
 Lindsey Craft 2010-13
 Caitlin Crawford 2020-22
 Niece Curry 2001-03

— DDD —

- Litsa Darby 2012
 Teletha Deleveaux 1981-82
 Kim DeNeve 1986-89
 Bridget Denson-Dorman 2008-09
 Diane Denton 1985-88
 Chesta Diveley 1974
 Mallory Dixon 2020-21

- Stacy Donham 1995-97
 Blaine Dougherty 1988
 Darian Dozier 2012-15
 Robin Drain 1975-77
 Debra Drost 1989
 Lori Drost 1994-97
 Berna Dwyer 1999-02

— EEE —

- Holly Eastridge 2019-22
 Ashley Edlund 1995-98
 Claire Edwards 2016-19
 Abreia Epps 2016-17
 Kori Ermigarat 1994-95
 Andie Evans 2004
 Kim Evans 1977-81
 Aubrey Ezell 2015-18

— FFF —

- Sue Fedinec 1985-86
 Leslie Fern 1978-80
 Abby Feruck 2013-14
 Andy Filbeck 1998
 Laura File 1974
 Kiune Fletcher 2020-22
 Lauren Ford 2003-05
 Hanna Forst 2011
 Dee Dee Fortman 1995-97
 Leila Frazier 1974
 Maddie Frome 2012
 Courtney Furlong 2015-18

— GGG —

- Katie Gerst 1992-94
 Annette Gibson 1974-1975
 Christina Glover 2009-12
 Lisa Gore 1975
 Brooke Gostomski 2017-18
 Tami Green 1990-94
 Theresa Green 1979-82
 Ramona Griffith 1990-94
 Cheryl Grindle 1975-77
 Tina Grutsch 1989-92
 Jennifer Guess 1990-93
 Lisa Guetzkow 1988

— HHH —

- Deana Hagaman 1988-90
 Jenna Hampton 2022
 Dalaney Hans 2022
 Christine Hauer 2006-07
 Leslie Henry 1985-86
 Sara Heri 1997-00
 Shelli Higgins 1983-85
 Megan Holland 2022
 Anna Holman 2019
 Alexis Homer 1979-80
 Megan Hosp 1999-02
 Katie Howard 1979
 Renee Howard 1984-85
 Cara Howley 2011-12
 Lauren Hughes 1975-77

— III —

- Amy Iannocari 1991-94

— JJJ —

- Sunie Jackson 1974-75
 Lindi James 1980-81
 Elizabeth Johnbull 2012-15
 Alayna Johnson 2022
 Crystal Johnson 2004-06
 Shirley Jones 1974

— KKK —

- Shay Kelly 1974
 Erin Kennedy 2007
 Jordan Kennedy 2007
 Megan Kent 2010-12
 Megan Kirkland 2013-16
 Courtney Koehler 2016-19
 Ivana Kujundzic 2006-09

— LLL —

- Mary Lee Ladue 1980-83
 Fernanda Laires 1996-97
 Heather Larkin 1994-97
 Megan Laughlin 2007-10
 Hannah Lawing 2007-10
 Dessaa Legros 2013-16
 Patricia Little 1982
 Susan Little 1982-83
 Emma Lock 2015-18
 Petra Lorenzi 2005-08

— MMM —

- Gloria Mack 1979-82
 Nia Mackie 1998-01
 Carol Madsen 1982
 Vicki Mann 1975-77
 Kyla Manning 2020-21
 Paulette Marsha 1974-75
 Patti McClellan 1977-79
 Debbie McClure 1980-82
 Lauren McCutcheon 2021-22
 Katlyn McDaniel 2013-15
 Jane McDowell 1974
 Courtney McKeag 2014-17
 Colleen McKenzie 1985-88
 Brittany McLean 2018-19
 Kellie McNeil 2013-14
 Taylr McNeil 2014
 Sherry Messenger 1976-77
 Nicole Miller 2002-05
 Marija Milosevic 2005-06
 Diane Mitchell 1990-93
 Merryl Mix 1974
 Allie Monserez 2014
 Teri Montoya 1983-85
 Crystal Moore 1997-99
 Meredith Moorhead 2006-09
 McKenzie Moorman 2019-22
 Sarah Morgan 2002-05
 Julie Morrison 1984-87
 Kelly Morrow 1993-96
 Savannah Murray 2016-18
 Lora Myers 1987-90

— NNN —

- Julie Neiser 1999-00
 Erin Neuenfeldt 2013
 Kami Nordgaard 1997-98

— OOO —

- Erin O'Donnell 1997

— PPP —

- Katelyn Panzau 2003-04
 Lexie Pawlik 2011-12
 Kathryn Pearce 2010
 Milica Perovic 1998-01
 Stephanie Pflughaupt 1986-89
 Lee Anne Pieper 1990-91
 Cally Plummer 1998-02
 Renee Polusky 1989
 Amy Pratt 2001-02
 Liz Price 1998-01

— QQQ —

- Mandy Quarterman 1997-00

— RRR —

- Libby Ralston 1989-92
 Shelly Raptis 1983
 Helen Récaborde 2013
 Janis Regan 1974
 Cindy Renken 1980
 Pam Reutebuch 1979-80
 Liesl Rhodes 1986
 Carolyn Rivers 2005
 Cindy Robarge 1995-98
 Mikayla Robinson 2017-21
 Cindy Roe 1983
 Emmy Rollins 2021-22
 Tami Rose 1987
 Lori Rowe 1983-86
 Lindsey Roy 2009
 Gabrielle Rubeis 2013
 Ellie Ruprich 2020-22
 Olivia Ryder 2009-10

— SSS —

- Belita Salters 2005-08
 Iris Santos 2003-06
 Kendall Schaefer 1986-88
 Janna Schlageter 2020-22
 Kellie Schmidt 2011
 Nadia Sefferovich 2000-02
 Lisa Shelley 2007
 Mikayla Shields 2016-19
 Amy Skidmore 1988-91
 Brenda Smith 1974
 Sue Smith 1975
 Tireh Smith 2022
 Tiffany Sohrweid 1989
 Alicia Starr 2016-19
 Teresa Stenlund 2008-11
 Kathryn Stephenson 1996
 Lyndy Stevens 1995-96
 Kylee Stokes 2019-20
 Penny Stone 1988

— TTT —

- Danika Taylor 1998-99
 Verdell Taylor 1975-77
 Juliette Thévenin 2010-13
 Annie Thomas 2007-08
 Bethanie Thomas 2011-12
 Jodi Thompson 1991-94
 Kaely Ann Thompson 2018-20
 Kimmie Thompson 2022

LETTERWINNERS

Stacy Thompson.....1989-90
 Alexcis Thomson.....2003-06
 Erin Toburen.....1995-96
 Jesse Turner.....2015-18

— V V V —

Frankie Vain.....2010
 Lynae Vanden Hull.....2003-06
 Jess Vastine.....2017-20
 Toni Venturini.....1984-85
 Christina Vereb.....2012
 Margo Vernier.....1982-85

— W W W —

Betty Walters.....1974
 Anna Wasilewska.....1993-94
 Kim Weaver.....1981-83
 Courtney Weber.....2018-21
 Jennifer Wenzell.....1988
 Paige Wheeler.....2010-12
 Bridget White.....2001-02
 Riley Whitesides.....2020-22
 Amari Wilson.....2018-19
 Claire Wilson.....2021-22
 Jordan Wilson-Talmadge.....2013-14
 Caitlin Withers.....2004
 Debra Woods.....1974



THE 1974 U. S. C. WOMEN'S VOLLEYBALL TEAM

Sitting: (left to right) Co-Captains Annette Gibson, Debra Woods.
Kneeling: Lella Frazier, Laura File, Betty Walters, Merryli Mix, Midge Cloer, Lee Branch, Chesta Diveley.
Standing: Head Coach Vicki Hamilton, Paulette Marsha, Shirley Jones, Jane McDowell, Janis Regan, Brenda Smith, Shay Kelly, Sunie Jackson.

The 1974 season is recognized as the first official season as a varsity sport, with the first scholarship student-athletes on the roster for the 1975 season. Along with 1974 co-captain Debra Woods, Shirley Jones and Sunie Jackson (pictured above) are recognized as the program's first women of color in the varsity era.

YEAR-BY-YEAR INDIVIDUAL STATISTICS

2021 INDIVIDUAL STATISTICS

| NAME | MP | SP | KILL | K/G | ERR | ATT | PCT | AST | A/G | SA | SE | SA/G | RE | DIG | D/G | BS | BA | TB | B/G | BE | BHE |
|-------------------|----|-----|------|------|-----|-----|------|-----|------|----|----|------|----|-----|------|----|----|-----|------|----|-----|
| Kyla Manning | 29 | 102 | 357 | 3.50 | 126 | 947 | .244 | 18 | 0.18 | 21 | 69 | 0.21 | 18 | 204 | 2.00 | 8 | 46 | 54 | 0.53 | 4 | 2 |
| Riley Whitesides | 29 | 102 | 246 | 2.41 | 121 | 673 | .186 | 19 | 0.19 | 17 | 32 | 0.17 | 21 | 164 | 1.61 | 3 | 24 | 27 | 0.26 | 5 | 0 |
| Lauren McCutcheon | 29 | 103 | 221 | 2.15 | 69 | 641 | .237 | 20 | 0.19 | 27 | 22 | 0.26 | 36 | 226 | 2.19 | 11 | 54 | 65 | 0.63 | 9 | 3 |
| Mikayla Robinson | 22 | 78 | 190 | 2.44 | 56 | 374 | .358 | 1 | 0.01 | 0 | 1 | 0.00 | 0 | 6 | 0.08 | 14 | 60 | 74 | 0.95 | 3 | 1 |
| Ellie Ruprich | 29 | 102 | 139 | 1.36 | 46 | 360 | .258 | 8 | 0.08 | 9 | 6 | 0.09 | 0 | 31 | 0.30 | 27 | 85 | 112 | 1.10 | 7 | 1 |
| Claire Wilson | 29 | 103 | 40 | 0.39 | 18 | 102 | .216 | 540 | 5.24 | 7 | 17 | 0.07 | 0 | 73 | 0.71 | 2 | 23 | 25 | 0.24 | 1 | 7 |
| McKenzie Moorman | 18 | 39 | 37 | 0.95 | 25 | 109 | .110 | 1 | 0.03 | 0 | 0 | 0.00 | 0 | 8 | 0.21 | 0 | 5 | 5 | 0.13 | 2 | 0 |
| Kiune Fletcher | 22 | 61 | 31 | 0.51 | 10 | 83 | .253 | 0 | 0.00 | 0 | 0 | 0.00 | 0 | 17 | 0.28 | 0 | 18 | 18 | 0.30 | 1 | 1 |
| Oby Anadi | 13 | 34 | 19 | 0.56 | 8 | 47 | .234 | 0 | 0.00 | 0 | 0 | 0.00 | 0 | 5 | 0.15 | 5 | 18 | 23 | 0.68 | 4 | 0 |
| Mallory Dixon | 27 | 93 | 19 | 0.20 | 1 | 30 | .600 | 499 | 5.37 | 23 | 26 | 0.25 | 0 | 164 | 1.76 | 0 | 0 | 0 | 0.00 | 0 | 10 |
| Morgan Carter | 27 | 93 | 2 | 0.02 | 0 | 13 | .154 | 79 | 0.85 | 18 | 24 | 0.19 | 22 | 299 | 3.22 | 0 | 0 | 0 | 0.00 | 0 | 1 |
| Camilla Covas | 15 | 33 | 1 | 0.03 | 0 | 2 | .500 | 3 | 0.09 | 2 | 20 | 0.06 | 2 | 36 | 1.09 | 0 | 0 | 0 | 0.00 | 0 | 0 |
| Emmy Rollins | 1 | 2 | 1 | 0.50 | 0 | 2 | .500 | 0 | 0.00 | 0 | 0 | 0.00 | 0 | 0 | 0.00 | 0 | 0 | 0 | 0.00 | 0 | 0 |
| Courtney Weber | 1 | 1 | 0 | 0.00 | 0 | 0 | .000 | 2 | 2.00 | 0 | 0 | 0.00 | 0 | 0 | 0.00 | 0 | 0 | 0 | 0.00 | 0 | 0 |
| Janna Schlageter | 4 | 7 | 0 | 0.00 | 0 | 0 | .000 | 0 | 0.00 | 1 | 4 | 0.14 | 0 | 1 | 0.14 | 0 | 0 | 0 | 0.00 | 0 | 0 |
| Gabby Brown | 1 | 1 | 0 | 0.00 | 0 | 0 | .000 | 0 | 0.00 | 0 | 0 | 0.00 | 0 | 0 | 0.00 | 0 | 0 | 0 | 0.00 | 0 | 0 |
| Caitlin Crawford | 14 | 25 | 0 | 0.00 | 0 | 1 | .000 | 2 | 0.18 | 5 | 4 | 0.20 | 1 | 4 | 0.16 | 0 | 0 | 0 | 0.00 | 0 | 0 |
| Lauren Bowers | 11 | 21 | 0 | 0.00 | 0 | 1 | .000 | 0 | 0.00 | 0 | 0 | 0.00 | 0 | 5 | 0.24 | 0 | 0 | 0 | 0.00 | 0 | 0 |

2022 INDIVIDUAL STATISTICS

| NAME | MP | SP | KILL | K/G | ERR | ATT | PCT | AST | A/G | SA | SE | SA/G | RE | DIG | D/G | BS | BA | TB | B/G | BE | BHE |
|-------------------|----|-----|------|------|-----|-----|-------|-----|------|----|----|------|----|-----|------|----|-----|-----|------|----|-----|
| Lauren McCutcheon | 28 | 104 | 272 | 2.62 | 113 | 731 | .218 | 7 | 0.07 | 12 | 5 | 0.12 | 32 | 103 | 0.99 | 12 | 51 | 63 | 0.61 | 4 | 0 |
| Riley Whitesides | 27 | 101 | 268 | 2.65 | 149 | 839 | .142 | 9 | 0.09 | 23 | 58 | 0.23 | 29 | 165 | 1.63 | 4 | 35 | 39 | 0.39 | 4 | 0 |
| McKenzie Moorman | 25 | 90 | 250 | 2.78 | 121 | 601 | .215 | 3 | 0.03 | 0 | 1 | 0.00 | 2 | 28 | 0.31 | 3 | 53 | 56 | 0.62 | 4 | 0 |
| Kiune Fletcher | 26 | 86 | 157 | 1.83 | 91 | 414 | .159 | 2 | 0.02 | 0 | 0 | 0.00 | 0 | 38 | 0.44 | 7 | 47 | 54 | 0.63 | 5 | 2 |
| Ellie Ruprich | 27 | 102 | 141 | 1.38 | 27 | 350 | .326 | 6 | 0.06 | 13 | 14 | 0.13 | 0 | 43 | 0.42 | 29 | 101 | 130 | 1.27 | 3 | 1 |
| Oby Anadi | 28 | 106 | 100 | 0.94 | 39 | 251 | .243 | 4 | 0.04 | 3 | 11 | 0.05 | 0 | 14 | 0.13 | 20 | 100 | 120 | 1.13 | 19 | 0 |
| Alayna Johnson | 20 | 58 | 98 | 1.69 | 58 | 322 | .124 | 2 | 0.03 | 3 | 3 | 0.05 | 9 | 25 | 0.43 | 1 | 15 | 16 | 0.28 | 3 | 1 |
| Dalaney Hans | 28 | 106 | 7 | 0.07 | 3 | 24 | .167 | 555 | 5.24 | 32 | 26 | 0.30 | 0 | 168 | 1.58 | 0 | 0 | 0 | 0.00 | 0 | 4 |
| Gabby Brown | 3 | 8 | 3 | 0.38 | 1 | 9 | .222 | 0 | 0.00 | 0 | 0 | 0.00 | 0 | 0 | 0.00 | 0 | 1 | 1 | 0.12 | 0 | 0 |
| Janna Schlageter | 8 | 11 | 2 | 0.18 | 3 | 7 | -.143 | 0 | 0.00 | 0 | 3 | 0.00 | 2 | 2 | 0.18 | 0 | 0 | 0 | 0.00 | 0 | 0 |
| Claire Wilson | 27 | 102 | 2 | 0.02 | 1 | 7 | .143 | 504 | 4.94 | 24 | 44 | 0.24 | 0 | 131 | 1.28 | 0 | 2 | 2 | 0.02 | 1 | 7 |
| Jenna Hampton | 28 | 106 | 0 | 0.00 | 3 | 9 | -.333 | 100 | 0.94 | 10 | 31 | 0.09 | 19 | 460 | 4.34 | 0 | 0 | 0 | 0.00 | 0 | 0 |
| Camilla Covas | 24 | 84 | 0 | 0.00 | 1 | 6 | -.167 | 4 | 0.05 | 22 | 28 | 0.26 | 15 | 102 | 1.21 | 0 | 0 | 0 | 0.00 | 0 | 1 |
| Caitlin Crawford | 17 | 31 | 0 | 0.00 | 0 | 1 | .000 | 0 | 0.00 | 0 | 1 | 0.00 | 0 | 11 | 0.35 | 0 | 0 | 0 | 0.00 | 0 | 0 |
| Kimmie Thompson | 6 | 9 | 0 | 0.00 | 0 | 1 | .000 | 19 | 2.11 | 1 | 1 | 0.11 | 0 | 9 | 1.00 | 0 | 0 | 0 | 0.00 | 0 | 1 |
| Morgan Carter | 4 | 4 | 0 | 0.00 | 0 | 0 | .000 | 0 | 0.00 | 1 | 3 | 0.25 | 0 | 1 | 0.25 | 0 | 0 | 0 | 0.00 | 0 | 0 |
| Holly Eastridge | 2 | 2 | 0 | 0.00 | 1 | 2 | -.500 | 0 | 0.00 | 0 | 0 | 0.00 | 0 | 0 | 0.00 | 0 | 0 | 0 | 0.00 | 0 | 0 |
| Megan Holland | 1 | 2 | 0 | 0.00 | 0 | 0 | .000 | 0 | 0.00 | 0 | 0 | 0.00 | 0 | 0 | 0.00 | 0 | 0 | 0 | 0.00 | 0 | 0 |