SOUTH CAROLINA GAMECOCKS



FOOTBALL - 2022





Georgia State

Sept. 3

7:30 pm ET

W, 35-14

TELEVICION



@ #16 Arkansas

Sept. 10

Noon ET

1 30-44



Sept. 17

Noon ET



Charlotte Sept. 24 7:30 pm ET ESPNU W, 56-20



S.C. State @#13 Kentucky
Oct. 1 Oct. 8
Noon ET 7:30 pm ET
SEC Network
W. 50-10 W. 24-14



Texas A&M Oct. 22 7:30 pm ET SEC Network W 30-24













@ Clemsor Nov. 26 Noon ABC

ON THE AIR

IELEVISION				
Network	ESPN			
Play-by-Play	Chris Fowler			
Analyst	Kirk Herbstreit			
Sideline	Holly Rowe			
RADIO	·			
National RadioCollege Football Saturday Night				
	Sloane Martin			
Analyst	Mike Golic Jr.			
Local Radio	Gamecock Radio Network			
Play-by-Play	Todd Ellis			
Analyst	Tommy Suggs			
Sideline	Jamar Nesbit			
Satellite Radio	Sirius/XM 113 or 192			

QUICK FACTS

Location	Columbia, S.C.
Founded	1801
Enrollment	35,388

COACHING STAFF

COMMUNICATIONS

Associate AD/Communica	tionsSteve Fink
Fink Email	finksc@mailbox.sc.edu
Fink Office	803-777-7987
Fink Cell	803-240-5268
Fink Twitter	@SteveFink_SID
Associate Communications	DirectorKent Reichert
Assistant Communications	DirectorDavid Fox
Official Website www	v.gamecocksonline.com
Twitter	@GamecockFB



#5/5 Tennessee Volunteers (9-1, 5-1 SEC)



Saturday, Nov. 19, 2022 ◆ 7 pm ET Williams-Brice Stadium (77,559) ◆ Columbia, S.C.



QUICKLY: The South Carolina Gamecocks (6-4, 3-4 SEC) wrap up their 2022 home schedule and their 2022 Southeastern Conference slate when they host the No. 5/5 Tennessee Volunteers (9-1, 5-1 SEC) in an SEC Eastern Division showdown at Williams-Brice Stadium in Columbia, S.C. on Saturday, Nov. 19. Game time has been set for 7 pm ET.

OVER THE AIRWAVES: This week's contest will be televised nationally by ESPN. Chris Fowler (play-by-play) and Kirk Herbstreit (analyst) will be in the booth while Holly Rowe works the sidelines for the mothership. The contest is also being broadcast on national radio as the Learfield College Football Saturday Night game with Sloane Martin providing the play-by-play and Mike Golic Jr. serving as the analyst. The Gamecock Radio Network features Todd Ellis as the play-by-play voice with Tommy Suggs providing the color commentary. Jamar Nesbit patrols the sidelines for the Gamecock Radio Network.

SEC NATION IN THE HOUSE: SEC Network's weekly, traveling pre-game show, SEC Nation Presented by Academy Sports + Outdoors, will originate from The Horseshoe on the Carolina campus from 10 a.m. – noon ET, Saturday, Nov. 19, on SEC Network. Laura Rutledge hosts SEC Nation, joined by Paul Finebaum, Roman Harper, Jordan Rodgers and Tim Tebow for a weekly breakdown of the SEC football action to come. Additionally, Marty & McGee Presented by Old Trapper will be live on Saturday morning from 9-10 a.m. ET, The Horseshoe will also be home to The Paul Finebaum Show Presented by Johnsonville, with #FinebaumFriday live from 3-7 p.m. ET.

GAMECOCK REWIND: The Gamecocks opened the season with a non-conference win over Georgia State, then dropped a pair of SEC contests to ranked opponents, first at No. 16 Arkansas, then at home to topranked Georgia. The Gamecocks then put together a four-game winning streak, their longest since winning six in a row to end the 2013 season, including back-to-back conference wins at No. 13 Kentucky and at home versus preseason top-10 Texas A&M. After a disappointing home loss to Missouri, the Gamecocks bounced back with another road win at Vanderbilt, their fifth win in six games, becoming bowleligible for the second-straight season under head coach Shane Beamer. Carolina will be looking to rebound again following a 38-6 loss to Florida in The Swamp last week in the first leg of their regular-season ending "Orange Crush" stretch in which they play Florida, Tennessee and Clemson in successive weeks. No one in the country finishes the regular season with a tougher slate than South Carolina, as they host fifth-ranked Tennessee (9-1) and travel to ninth-ranked Clemson (9-1) in back-to-back games to end the 2022 regular season.

A LITTLE HISTORY: 2022 marks the 129th season of intercollegiate football at the University of South Carolina, dating back to 1892. It is the 116th-consecutive year in which Carolina has competed on the gridiron. The University did not field a team in either 1893 or 1906. Carolina owns an all-time record of 627-605-44, a .509 winning percentage.

THEY COME TO SEE THE GAMECOCKS PLAY: With a sellout announced for the Tennessee game, South Carolina will have sold out all five of its Saturday home games this season, generating crowds of 78,297 in the season opener against Georgia State, 78,212 against top-ranked Georgia, 77,982 versus Charlotte, 77,837 against Texas A&M and 77,578 versus Missouri. The only home game not sold out this season was the South Carolina State game, which was moved from Saturday to Thursday earlier that week due to Hurricane Ian. The Gamecocks rank 16th in the country in average attendance at 75,243.





TENNESSEE

Record: 9-1 (5-1 SEC)

Head Coach	Josh Heupel
Alma Mater	Oklahoma (2001)
Tennessee Record	16-7 (2nd year)
Career Record	44-15 (5th year)
Football Contact	Bill Martin
Email	billmartin@tennessee.edu
Office:	865-974-4167
Cell	662-418-3821
Official Website	www.utsports.com

Volunteers Schedule

Sept. 1	vs Ball State	W 59-10
Sept. 10	at #17 Pitt	VV, 54-27 OT
Sept. 17	vs Akron	W, 63-6
Sept. 24	vs #20 Florida*	W, 38-33
Oct. 1	OPEN	
Oct. 8	at #25 LSU*	W, 40-13
Oct. 15	vs #3 Alabama*	W, 52-49
Oct. 22	vs UT Martin	W, 65-24
Oct. 29	vs #19 Kentucky*	W, 44-6
Nov. 5	at #3 Georgia*	L, 13-27
Nov. 12	vs Missouri*	W, 66-24
Nov. 19	at South Carolina*	7 pm
Nov. 26	at Vanderbilt*	7:30 pm

^{*-}SEC game

Series Capsule

Carias History	UT loads 29 10 2
•	UT leads 28-10-2
	UT leads 10-7-2
In Knoxville	UT leads 18-3-0
First Meeting	SC 24, UT 0
	Oct. 29, 1903 in Columbia
Last Meeting	UT 45, SC 20
	Oct. 9, 2021 in Knoxville
Last Meeting in Columb	oiaUT 31, SC 27
	Sept. 26, 2020 in Columbia
Last Gamecock Win	SC 27, UT 24
	Oct. 27, 2018 in Columbia
Last 5 Games	UT 3, SC 2
Last 10 Games	UT 6, SC 4
Beamer vs. Tennessee	0-1
Heupel vs. South Caroli	na1-0

Series Superlatives

Most Points - SC	42 (45-42 OT; 2014)
Most Points - UT	56 (56-21; 1995)
Most Points - Combined	87 (2014)
	UT 45, SC 42 (OT)
Biggest Margin Victory - SC	24 (24-0; 1903)
Biggest Margin Victory - UT	54 (54-0; 1929)
Longest Winning Streak - SC	3 twice
	(2010-12; 2016-18)
Longest Winning Streak - UT	12 (1993-2004)
Current StreakL	JT has won 3 in a row

CAROLINA VS. TENNESSEE: This is the 41st gridiron meeting between the Gamecocks and Volunteers in a series that dates back to 1903. Tennessee leads the all-time series, 28-10-2, including a 10-7-2 mark in Columbia and an 18-3 advantage in Knoxville. The teams have met every year since Carolina joined the SEC for the 1992 season, with the Volunteers winning 21 of the 30 meetings as conference rivals. The Gamecocks defeated Tennessee just three times in a 105-year period from 1903-2007, but have won seven times in the last 14 years from 2008-21, including three of the last six contests.

IT FIGURES TO BE CLOSE: Eight of the last 10 contests (2012-21) have been decided by six points or less, with Carolina winning four games by 3, 3, 6 and 3 points and Tennessee winning four times by 2-, 3-, 3- and 4-point margins. Six of the last 10 games have been decided by three points or less.

TIGHT CONTESTS - LAST 10 YEARS						
Year	Date	Winner	Score	Score Site		
2012	10/27	SC	38-35	Columbia		
2013	10/19	UT	21-23	Knoxville		
2014	11/01	UT (OT)	42-45	Columbia		
2015	11/07	UT	24-27	Knoxville		
2016	10/29	SC	24-21	Columbia		
2017	10/14	SC	15-9	Knoxville		
2018	10/27	SC	27-24	Columbia		
2019	10/26	UT	21-41	Knoxville		
2020	09/26	UT	27-31	Columbia		
2021	10/09	UT	20-45	Knoxville		

WHATEVER IT TAKES: South Carolina has played seven overtime games in its history, logging a 3-4 mark in those contests that needed more than 60 minutes to decide. Tennessee has been the opponent in three of the seven overtime games and accounted for three of the Gamecocks' four overtime losses, all decided by a field goal.

THE LAST TIME THEY MET: Tennessee scored early and often in a 45-20 win over the Gamecocks in Knoxville on Oct. 9, 2021. The Volunteers put up 28 first-quarter points and scored the first 35, taking a 38-7 lead into intermission. Hendon Hooker was 17-of-23 for 225 yards with three touchdown passes and added 66 yards on 20 carries on the ground to lead UT. Luke Doty was 19-for-31 for 167 yards to Carolina. The Vols rolled up 472 yards of offense to 370 for the Gamecocks. For more on that game, turn to page 8 of these game notes.

THE LAST TIME THEY MET HERE: The Gamecocks opened the 2020 season at home on Sept. 26 and dropped a hard-fought 31-27 decision to No. 16/21 Tennessee. Carolina drove right down the field on its first possession to take a 7-0 lead. The Vols scored the next three touchdowns to open up a 21-7 advantage early in the third quarter, but the Gamecocks stormed back to tie the game at 21 and again at 24. Jarrett Guarantano hit Josh Palmer on a 32-yard scoring strike with 9:35 left in the contest for a 31-24 UT lead. The Gamecocks would get a Parker White 45-yard field goal with 3:16 to play, but after the defense got a late stop, a special teams miscue cost Carolina a final chance to score. The yards gained was pretty even, with UT outgaining the Gamecocks, 394-379, but the Vols won the turnover battle 2-0. Collin Hill completed 25-of-39 passes for 290 yards, with Shi Smith on the receiving end of 10 passes for 140 yards. For more on that game, turn to page 9 of these game notes.

By the Numbers						
	UT	SC				
Record	9-1	6-4				
Points/Game	47.4	28.6				
Opp. Points/Game	21.9	26.2				
Rushing Attempts	426	320				
Yards Rushing/Game	195.5	127.2				
Yards Per Rush	4.6	4.0				
Opp. Rushing Attempts	330	411				
Opp. Yards Rush/Game	104.5	182.0				
Opp. Yards/Rush	3.2	4.7				
Passes Attempted	322	295				
Passes Completed	230	194				
Yards Pass/Game	348.2	228.0				
Opp. Passes Attempted	407	291				
Opp. Passes Completed	253	161				
Opp. Yards Pass/Game	288.0	194.0				
Total Plays	748	615				
Total Offense	5437	3552				
Avg. Yards/Game	543.7	355.2				
Avg. Yards/Play	7.3	5.8				
Opp. Total Plays	737	702				
Opp. Total Offense	3925	3860				
Opp. Total Yards/Game	392.5	386.0				
Opp. Total Yards/Play	5.3	5.5				

LAST GAMECOCK WIN: Jake Bentley threw for 152 yards and a touchdown, Rico Dowdle rushed for 140 yards and a score, and the Carolina defense stopped Tennessee on downs twice in the final quarter as the Gamecocks rallied from a 12-point deficit for a 27-24 win in Columbia on Oct. 27, 2018. Parker White's 25-yard field goal with 5:52 remaining proved to be the difference.

46%

33%

18-27

12-24

26:28

38%

41%

8-16

7-14

27:46

3rd Down Conversions

4th Down Conversions

Avg. Poss. Time/Game

Opp. 3rd Down Conversions

Opp. 4th Down Conversions

GOOD OL' ROCKY TOP: Head coach Shane Beamer and offensive coordinator Marcus Satterfield were Tennessee G.A.'s in 2002 and 2003 under Phillip Fulmer. Running backs coach Montario Hardesty is a former UT running back, a 2009 grad and worked for the Vols in 2018 as a quality control coach. Offensive line coach Greg Adkins served on the UT staff from 2003-08. Kristin Coggin, Director of Football Nutrition, is a Pulaski, Tenn., native who was part of the Lady Vols rowing team. Defensive analyst **Shaq Wilson** and assistant strength coach Byron Jerideau, a pair of Carolina grads, both returned to their alma mater a year ago after a threeyear stint with the Vols as assistant directors of sports performance. Tight end Nate Adkins graduated from Bearden High School in Knoxville.

BEATING A RANKED OPPONENT: South Carolina's last win over a ranked opponent came earlier this season when they knocked off 13th-ranked Kentucky in Lexington by a 24-14 score. The last win over a ranked opponent at home came in the 2020 season when Carolina upset Auburn 30-22. Shane Beamer is 1-4 as a head coach against Top-25 teams, falling at No. 2 Georgia and at No. 17 Texas A&M during the 2021 campaign, then losing at 16th-ranked Arkansas and at home to topranked Georgia earlier this season before posting the aforementioned win at Kentucky.



2022 SEC Standings

EASTERN DIVISION

 SEC
 PCT
 PF
 ALL
 PCT
 PA

 Georgia
 7-0 ±000 285
 91 ±0-0 ±000 406
 116

 Tennessee
 5-1
 833 251 52
 9-1
 900 474
 219

 S. Carolina
 3-4
 2429 145 218
 6-4
 600
 326 262

 Florida
 3-4
 429 207 198
 6-4
 600
 323 200

 Kentucky
 3-4
 429 134 164
 6-4
 600
 232 259

 Vanderbit
 1-5
 286 134 178
 4-6
 400
 232 259

WESTERN DIVISION

	SEC	PCT	PF	PA	ALL	PCT	PF	PA
LSU	6-1	.857	200	169	8-2	.800	326	210
Alabama	5-2	.714	268	163	8-2	.800	406	189
Ole Miss	4-2	.667	197	184	8-2	.800	361	224
Miss State	3-4	.429	179	207	6-4	.600	312	261
Arkansas	2-4	.333	159	182	5-5	.500	299	289
Auburn	2-5	.286	151	215	4-6	.400	229	288
Texas A&M	1-6	.143	153	202	3-7	.300	215	228

Last Week in the SEC

- *Florida 38. South Carolina 6
- *Tennessee 66 Missouri 24
- *LSU 13. Arkansas 10
- *Vanderbilt 24, Kentucky 21
- *Alabama 30, Ole Miss 24
- *Georgia 45, Mississippi State 19
- *Auburn 13. Texas A&M 10

This Week in the SEC

*Tennessee at South Carolina, 7 pm

*Florida at Vanderbilt, Noon Austin Peay at Alabama, Noon ETSU at Mississippi State, Noon UMass at Texas A&M, Noon *Georgia at Kentucky, 3:30 pm Western Kentucky at Auburn, 4 pm *Ole Miss at Arkansas, 7:30 pm New Mexico State at Missouri, 7:30 pm UAB at LSU, 9 pm

Next Week in the SEC

November 24

*Mississippi State at Ole Miss, 7 pm **November 25**

*Arkansas at Missouri, 3:30 pm Florida at Florida State, 7:30 pm

November 26

South Carolina at Clemson, Noon

Georgia Tech at Georgia, Noon Louisville at Kentucky, 3 pm

- *Auburn at Alabama, 3:30 pm
- *LSU at Texas A&M, 7 pm
- *Tennessee at Vanderbilt, 7:30 pm

All times Eastern *-SEC Game



A South Carolina win over Tennessee would...

- ◆ Snap a three-game losing streak to the Vols in the series.
- ◆ Give the Gamecocks a .500 record in SEC play for the first time since going 4-4 in 2018.
- ♦ Give the Gamecocks a seventh regular-season win for the first time since 2018.
- ◆ Be the best win for the Gamecocks since they upset No. 3 Georgia in Athens on Oct. 12, 2019 by a 23-20 score in overtime.
- ♦ Be the best home win for the Gamecocks since defeating No. 5 Georgia, 35-7 in 2012.

THE LAST TIME OUT: Florida scored on each of its first four possessions to open up a 24-0 lead and never looked back in a 38-6 victory over South Carolina in The Swamp last Saturday. The Gators dominated on both sides of the ball, rolling up 515 yards of offense including 374 on the ground, to just 237 total yards for the Gamecocks. Carolina also turned the ball over three times in four plays to open the second half, thwarting any possible comeback bid.

DOWN AND OUT: The Gamecocks went into The Swamp short-handed, as their top two running backs, **MarShawn Lloyd** and **Christian Beal-Smith** did not make the trip to Gainesville. Lloyd has missed each of the last two contests with a deep thigh bruise, while Beal-Smith has been limited all season with injuries.

BELL IN THE BACKFIELD: With MarShawn Lloyd and Christian Beal-Smith both sidelined, the versatile Jaheim Bell has become RB1. He has 28 carries for 86 yards in the last two games, rushing 16 times for 56 yards at Vanderbilt and carrying a dozen times for 30 yards at Florida. Prior to the game at Vandy he logged just 19 carries all season.

KAI CAN DO IT ALL: Punter Kai Kroeger continues to impress, not only with his leg, but with his arm. A six-time "Ray's 8" weekly selection by the Ray Guy Award this season, Kroeger is also a perfect 3-for-3 passing in 2022 for 84 yards, including a 48-yard touchdown pass to Dakereon Joyner at Florida. Kroeger is now 5-for-5 in his career passing for 150 yards and two touchdowns.

SENIOR SALUTE: Twenty players are expected to take part in Senior Day ceremonies this week including Nate Adkins, Matt Bailey, Christian Beal-Smith, Jalen Brooks, Wyatt Campbell, Eric Douglas, Sherrod Greene, Jovaughn Gwyn, Brad Johnson, Dakereon Joyner, Hank Manos, Zacch Pickens, Devonni Reed, Darius Rush, Rick Sandidge, Austin Stogner, Chad Terrell, Josh Vann, M.J. Webb and Dylan Wonnum.

IT WOULD BE EPIC: Tennessee enters this week's game ranked fifth in the Associated Press poll. The Gamecocks have six wins against top-5 teams in their history. If Carolina is able to pull off the upset, it would be its best win since upsetting Georgia in Athens by a 23-20 score in overtime in 2019 and the best home win since topping No. 5 Georgia 35-7 in 2012. Here are the top wins in school history based on the A.P. rankings:

BEST WINS IN SOUTH CAROLINA HISTORY

No.	Date	Opponent A	P Rank	Score
1.	10/09/10	vs Alabama	1	35-21
2.	10/24/81	at North Carolin	a 3	31-13
	10/12/19	at Georgia	3	20-17
4.	09/24/09	vs Ole Miss	4	16-10
5.	10/06/12	vs Georgia	5	35-7
	10/26/13	at Missouri	5	27-24
7.	09/24/88	vs Georgia	6	23-10
	09/13/14	vs Georgia	6	38-35

BEAMER BALL: Under head coach **Shane Beamer** and special teams coordinator **Pete Lembo**, the Gamecocks have the best special teams in the country, ranking first in ESPN's special teams efficiency and in the top-10 in several categories:

Blocked Punts

	Kea Punts	
Rk	Team	
1.	Notre Dame	
2.	South Carolina	
	Rutgers	5
4.	Central Michigan	4
5.	6 teams tied	3
Bloc	ked Kicks	
Rk	Team	
1.	Notre Dame	7
2.	South Carolina	6
3.	Central Michigan	5
	Middle Tennessee State	5
	Rutgers	
Kick	off Returns	
Rk	Team	Avg.
1.	Miami (Fla.)	
2.	Mississippi State	
3.	Syracuse	
4.	Appalachian State	
5.	South Carolina	
	off Return Defense	23.02
Rk	Team	Λνα
1.	Missouri	_
2.	Northern Illinois	
2. 3.	Cincinnati	
3. 4.		
	Stanford	
5.	Navy	14.82
6.	Tennessee	15.60
7.	Northwestern	
8.	lowa	16.31
9.	South Carolina	
10.	Michigan	16.57
	t Returns	
Rk	Team	
1.	Duke	
2.	Kansas State	
3.	Alabama	19.27
4.	South Carolina	
5.	Fresno State	18.56
Net	Punting	
Rk	Team	Avg.
1.	Michigan	45.98
2.	Cincinnati	45.72
3.	Rutgers	
4.	Florida	
5.	Miami (Fla.)	
6.	South Carolina	

WE'RE GOING BOWLING: With six wins, the Gamecocks are bowl-eligible. Carolina is 10-14 in its 24 bowl games, They dropped their first eight bowl appearances, but are 10-6 since, including wins in six of their last eight bowl games. Shane Beamer is the third Gamecock head coach to take his team to a bowl game in each of his first two seasons, joining Steve Spurrier and Will Muschamp. Coach Beamer will have an opportunity to become the first Gamecock head coach to win a bowl game in each of his first two seasons at the helm.



National Polls

Associated Press

	/1550C/acca		
1.	Georgia (62)	10-0	1574
2.	Ohio State (1)	10-0	1501
3.	Michigan	10-0	1453
4.	TCU	10-0	1374
5.	Tennessee	9-1	1341
6.	LSU	8-2	1218
7.	Southern California	9-1	1152
8.	Alabama	8-2	1140
9.	Clemson	9-1	1055
10.	Utah	8-2	965
11	Penn State	8-2	882
12.	Oregon	8-2	856
13.	North Carolina	9-1	843
14.	Ole Miss	8-2	797
15.	Washington	8-2	693
16.	UCLA	8-2	648
17.	UCF	8-2	537
18.	Notre Dame	7-3	495
19.	Kansas State	7-3	468
20.	Florida State	7-3	386
21.	Tulane	8-2	273
22.	Cincinnati	8-2	237
23.	Coastal Carolina	9-1	143
24.	Oklahoma State	7-3	85
25.	Oregon State	7-3	81

AFCA Coaches

	AFCA COUCHES				
1.	Georgia (61)	10-0	1572		
2.	Ohio State (1)	10-0	1509		
3.	Michigan (1)	10-0	1445		
4.	TCU	10-0	1377		
5.	Tennessee	9-1	1332		
6.	Southern California	9-1	1214		
7.	LSU	8-2	1199		
8.	Alabama	8-2	1122		
9.	Clemson	9-1	1059		
10.	Utah	8-2	961		
11.	North Carolina	9-1	904		
12.	Penn State	8-2	859		
13.	Oregon	8-2	828		
14.	Ole Miss	8-2	824		
15.	Washington	8-2	670		
16.	UCLA	8-2	572		
17.	Kansas State	7-3	547		
18.	UCF	8-2	522		
19.	Notre Dame	7-3	412		
20.	Florida State	7-3	364		
21.	Cincinnati	8-2	236		
22.	Tulane	8-2	203		
23.	Coastal Carolina	9-1	179		
24.	Oklahoma State	7-3	115		
25.	NC State	7-3	89		

FOR STARTERS: The Gamecocks have used 40 different starters on offense (19) and defense (21) this season, ranking in a tie for seventh in the FBS in number of players making starts this season.

TURNOVERS WIN GAMES: After recording just one takeaway through the season's first three games while posting a 1-2 record, Carolina recorded 10 turnovers in its next four contests, all wins, including back-to-back three-interception games against Charlotte and South Carolina State, marking the first time since 2013 that they recorded three INTs in back-to-back games. They did not force a turnover in the loss to Missouri, but came up with four turnovers in the win at Vandy. They lost the turnover battle 3-1 at Florida. The Gamecocks are 5-0 this season when winning or breaking even in the turnover battle and 1-4 when committing more turnovers. They are plus-3 in turnovers in their six wins and negative-10 in their four losses.

	TO Gained	TO Lost	+/-
6 Wins	15	12	+3
4 Losses	1	11	-10
Total	16	23	-7

THIRD DOWN IS THE KEY DOWN: Success on third down and winning games go hand-in-hand. Here's a breakdown of how the Gamecocks have fared on third down in wins and in losses.

	OFFENSE		DEFENSE	
	3rd Down		3rd Down	
	Conv./Att.	Pct.	Conv./Att.	Pct.
6 Wins	31/74	.419	25/79	.316
4 Losses	15/47	.319	31/56	.554
Total	46/121	.380	56/135	.415

MISSING YOU: The Gamecock defense has had to overcome some key injuries with two starters, edge rusher Jordan Strachan and linebacker Mohamed Kaba, suffering season-ending ACL tears at Arkansas. Defensive back David Spaulding is out for the remainder of the season after undergoing foot surgery. Edge rusher Terrell Dawkins underwent knee surgery after the Georgia game and has not played since.

UTILIZING THE PORTAL: The Gamecocks' roster features nine scholarship transfers, six of whom enrolled at Carolina in January. The spring enrollees included RB Christian Beal-Smith (Wake Forest), RB Lovasea Carroll (Georgia), EDGE Terrell Dawkins (NC State), QB Spencer Rattler (Oklahoma), DB Devonni Reed (Central Michigan), and WR Antwane Wells Jr. (James Madison). TE Nate Adkins (East Tennessee State), WR Corey Rucker (Arkansas State) and TE Austin Stogner (Oklahoma) were added to the roster in the summer.

SUPER SENIORS: The Gamecocks list nine players (not including transfers) whose eligibility would have expired had not the NCAA allowed the 2020 season to be a "free" year. Those "super seniors" are WR Jalen Brooks, OL Eric Douglas, LB Sherrod Greene, LB Brad Johnson, EDGE Jordan Strachan, WR Chad Terrell, WR Josh Vann, DL M.J. Webb and OL Dylan Wonnum.

ONE FOR THE THUMB: With the NCAA COVID rule allowing for an extra year, four Gamecocks - OL Eric Douglas, LB Brad Johnson, WR Josh Vann and OL Dylan Wonnum - will become five-year letterwinners

TOTING THE SHEEPSKIN: The Gamecocks have 20 players who have their college degrees in hand.

Twelve players who wore the SEC Graduate patch in the Duke's Mayo Bowl returned for the 2022 season, including Wyatt Campbell, Eric Douglas, Sherrod Greene, Brad Johnson, Tyreek Johnson, Dakereon Joyner, Hank Manos, Darius Rush, Jordan Strachan, Chad Terrell, M.J. Webb and Dylan Wonnum. Jovaughn Gwyn and Jaylen Nichols graduated in May. Traevon Kenion graduated in August. In addition, Nate Adkins (East Tennessee State), Christian Beal-Smith (Wake Forest), Dante Miller (Columbia), Devonni Reed (Central Michigan) and Austin Stogner (Oklahoma) have degrees from other institutions.

LOOKING AHEAD: The Gamecocks wrap up the 2022 regular season when they travel to the Upstate to face the No. 9/9/ Clemson Tigers in the annual Palmetto Bowl on Saturday, Nov. 26.

Offense

SATT ATTACK: The Gamecock pro-style offense is in its second year under the direction of **Marcus Satterfield**. In his first season, Satt was able to cobble seven wins together with four different starting quarterbacks winning games. Prior to his arrival in Columbia, Satterfield most recently was part of Matt Rhule's staff with the Carolina Panthers. He and Coach Beamer first met each other as graduate assistants at Tennessee.

30-SOMETHING: The Gamecocks have tallied 30 or more points in six games this season. They scored 30 or more just three times in 13 games in 2021 and haven't scored 30 or more points more than six times in a season since 2018 when they accomplished the feat seven times.

QB1: Oklahoma transfer **Spencer Rattler** is the Gamecocks' number one signal-caller. Rattler, who joined the team in the spring and was the Joe Morrison Player of the Spring for the offense, is 180-for-277 (65.0 percent) for 1,982 yards with eight touchdowns and nine interceptions this season. His three TD passes at Vanderbilt was a season high. His 377 yards passing at Arkansas ranks as the 12th-best single game performance in school history. He has appeared in 33 games during his career, posting a 21-6 record as a starter, including a 6-4 mark at South Carolina. He has completed 68.3 percent of his career passes (541-for-792) for 6,563 yards with 48 touchdowns and 21 INTs.

DOTY IN THE BULLPEN: Junior Luke Doty was the projected starter at quarterback during preseason camp a year ago, but foot injuries derailed his season. The Myrtle Beach, S.C. product is fully healthy and has improved his game since that time. He has appeared in four games this season, completing 10-of-14 passes for 146 yards with two touchdowns and two interceptions. He also has a rushing TD. Doty has completed 61.0 percent of his passes (139-for-228) with nine touchdowns and eight interceptions in 17 career games. He is 2-4 as a starting QB.

MARSHAWN HAS BEEN MARVELOUS: MarShawn Lloyd has regained the trust in his surgically-repaired knee that cost him the 2020 season. He has logged a team-high 100 carries for 556 yards, 5.6 per carry. He ranks ninth in the SEC in rushing yards per game (69.5) and seventh in yards per carry. After carrying 27 times for 75 yards, 2.8 per carry, and two scores in the first three games, Lloyd rushed 73 times for 481 yards, 6.6 per carry, with seven



Career Start Chart

Player	'17	'18	'19	'20	'21	'22	All
Jovaughn Gwyn	-	RS	11	10	13	10	44
Dylan Wonnum	_	7	7	10	6	8	38
Sherrod Greene	2	13	9	1	3	8	36
Eric Douglas	RS	0	1	10	13	10	34
R.J. Roderick	-	5	11	6	11	1	34
Zacch Pickens	_	-	0	7	13	10	30
Brad Johnson	0	2	RS	1	13	8	24
Jalen Brooks	-	W	W	4	6	10	20
Josh Vann	_	1	3	4	12	0	20
Xavier Legette	_	_	3	6	4	6	19
Darius Rush	_	RS	0	0	12	7	19
Vershon Lee	_	-	-	1	9	7	17
Cam Smith	_	_	RS	3	7	7	17
Jakai Moore	_	_	2	6	3	5	16
Jaylen Nichols	_	_	4	0	7	4	15
Marcellas Dial	_	_	JC	JC	7	7	14
Jordan Burch	_	_	_	0	1	10	11
Spencer Rattler	_	_	ОК	OK	OK	10	10
T. Wannamaker	_	-	-	RS	7	3	10
Jaheim Bell	_	-	-	0	5	4	9
Nick Emmanwori	-	-	-	-	-	9	9
Tonka Hemingwa	y -	-	-	3	0	6	9
Dakereon Joyner	-	RS	0	2	7	0	9
Austin Stogner	-	-	ОК	ОК	ОК	9	9
Gilber Edmond	-	-	-	RS	0	8	8
MarShawn Lloyd	-	-	-	RS	0	8	8
DQ Smith	-	-	-	-	-	8	8
Nate Adkins	-	ET	ET	ET	ET	7	7
Devonni Reed	CM	CM		CM	CM	7	7
David Spaulding	-	-		GSO		2	7
Luke Doty	-	-	-	2	4	0	6
Mohamed Kaba	-	-	RS	3	0	2	5
M.J. Webb	RS	0	0	2	0	2	4
Trai Jones	-	-	-	RS	0	3	3
Antwane Wells Jr.	-	-	- CT	JM	JM	3	3
Ahmarean Brown	-	-	GT	GT	1	1	2
Hot Rod Fitten	-	-	RS	2	0	0	2
Alex Huntley	-	-	-	RS	0	2	2
Traevon Kenion Hank Manos	-	- 1 /DC	RS	0	2	0	2
	-	1/RS		0	0	0	2
Juju McDowell Jordan Strachan		- GST	- CCT	- CCT	2	0 2	2
Debo Williams	U21	-	U31		-		
Christian Beal-Smi	- th		WF	D WF	0 WF	2 1	2
Wyatt Campbell	LII-	0	0	0	0	1	1
O'Donnell Fortun		-	-	RS	0	1	1
B.J. Gibson	_	_	N	N	0	1	1
Note: South Carolina Sta	arts O		ı V	ı V	J	1	1
RS-Redshirt	., L3 UI	OK-0	Oklah				
JC-Junior College CM-Central Michigan				gia Sta a Tech			

CM-Central Michigan D-Delaware FT-Fast Tennessee State

GSO-Georgia Southern

JM-James Madison

GT-Georgia Tech N-Navy WF-Wake Forest W-Wingate

Career Receiving Leaders (by Receptions)

No. 1.	PLAYER Bryan Edwards	YEARS 2016-19	REC. 234	YDS 3,045
15.	Brandon Bennett	1991-94	111	984
16.	Ryan Brewer	1999-02	107	1,136
17.	Bruce Ellington	2011-13	106	1,586
18.	Philip Logan	1974-77	105	2,063
19.	Josh Vann	2018-22	104	1,218

rushing TDs over the next five contests. However, he has not played in either of the last two games while nursing a thigh bruise. He is third in the SEC with 11 TDs, including nine on the ground, which is tied for third in the SEC, and two receiving.

MOVIN' ON UP: With his next rushing touchdown, MarShawn Lloyd will move into the school's top-10 single-season list in both rushing TDs and touchdowns scored:

RUSHING TOUCHDOWNS

1.	Marcus Lattimore (2010)	17
2.	Harold Green (1987)	15
	Kevin Harris (2020)	15
4.	George Rogers (1980)	14
5.	Jeff Grantz (1975)	12
	Andrew Pinnock (2001)	12
7.	Derek Watson (2000)	
	Marcus Lattimore (2012)	
	Mike Davis (2013)	
10.	Marcus Lattimore (2011)	
11.	MarShawn Lloyd (2022)	9
TOU	CHDOWNS SCORED	
1.	Marcus Lattimore (2010)	
2.	Harold Green (1987)	
	Kevin Harris (2020)	
4.	George Rogers (1980)	14
5.	Sidney Rice (2005)	
	Deebo Samuel (2018)	13
7.	Jeff Grantz (1975)	
	Stanley Pritchett (1995)	
	Sterling Sharpe (1986)	12
	Derek Watson (2000)	12
	Andrew Pinnock (2001)	
12.	MarShawn Lloyd (2022)	11

JUJU ON THE FIELD: Juju McDowell was a Freshman All-SEC performer a year ago as an all-purpose back and return specialist and, despite his diminutive size, is tough as nails and elusive in space. He is second on the squad with 53 carries for 195 yards and has added 18 catches for 109 yards. In addition, he has five kickoff returns for 80 yards and is fifth on the team with 384 all-purpose yards.

TUNE IN TO CBS: Christian Beal-Smith joined the running back corps as a grad transfer from Wake Forest. He rushed for 1,871 yards over four seasons with the Demon Deacons. He has been limited to seven games due to injury but has had some success, carrying nine times for 55 yards and two scores against Charlotte and three times for a season-high 56 yards, including a season-best 52-yard TD run at Vanderbilt. For the season he has 34 carries for 146 yards with five rushing touchdowns.

WELLS CAN GO FAR: Wide receiver Antwane "Juice" Wells Jr., a junior transfer from James Madison, has become a favorite target for quarterback Spencer Rattler. He has been targeted 58 times and has a team-leading 43 receptions for 590 yards, a 13.7-yard average with four scores. He has nearly as many receptions (43) as the next two Gamecocks (46) have combined.

WELLS RUNS DEEP: Antwane Wells Jr.'s 189-vard receiving performance at Arkansas tied for the 10th-best single-game performance in school history and the most receiving yards in a game since Deebo Samuel went for 210 at Clemson in 2018. He was recognized by the East-West Shrine Bowl as the Breakout Offensive Player of the Week. He added a 110-yard effort at Vanderbilt, his second 100-yard performance of the year.

BROOKS IS NOT DONE: Wide receiver Jalen Brooks returned to the lineup this season after missing the final half of the 2021 season. The "Super Senior" has 28 catches for 415 yards, both second on the squad, for a team-best average of 14.8-yards per reception. He has led the team in receiving yards in four games.

VANN SHIFTS INTO GEAR: Josh Vann was Carolina's' top receiver in 2021. He had a breakout season catching 43 passes and now ranks 19th in school history with 104 career receptions. He's been relatively quiet so far this season with just 14 catches for 162 yards, but scored his first TD of the season at Vanderbilt. He has contributed on special teams with 10 punt returns for 151 yards, a 15.1-yard average, with a long of 37 at Florida. That average would tie for third in the NCAA ranking if he had enough returns to qualify.

IT TOLLS FOR THEE: Jaheim Bell is a do-it-all player who exploded in the 2021 Duke's Mayo Bowl. Bell owns the top-two receiving games by a tight end in school history, a 136-yard effort against Vanderbilt and a 159-yard performance against North Carolina in the bowl game. He can line up anywhere on the field, as he has 18 catches for 190 yards, including a 46-yard reception against Georgia, and 47 rushes for 150 yards with two scores this season, including 28 carries over the last two games with MarShawn Lloyd sidelined.

NO LIMITS FOR AUSTIN: Transfer Austin Stogner joined the squad this summer after graduating from Oklahoma, where he caught 47 passes over the past three seasons, most of them from Spencer Rattler. He recorded a season-high five receptions at Arkansas, a season-high 63 receiving yards versus Missouri and caught his lone TD pass of the year against South Carolina State. For the season, he has 18 receptions for 202 yards with one TD.

SON OF A COACH: Nate Adkins, the son of offensive line coach Greg Adkins, joined the team after graduating from East Tennessee State. Regarded as a tough, hard-nosed blocker, Adkins has also shown good hands and has a great understanding of the game. He has earned a start in seven games.

TEASLEY STEPS IN: Citing minor health issues, offensive line coach Greg Adkins has not been with the squad on game day for several weeks. Lonnie **Teasley**, who was working as an offensive analyst, has assumed the offensive line coaching duties on an interim basis in Adkins' absence.

LINE SHUFFLE: The Gamecocks have some depth along the offensive line, which, along with some minor injuries, has translated into several different starting lineups up front. Carolina has used six different starting offensive lines this season. Center Eric Douglas and right guard Jovaughn Gwyn are the only offensive linemen who have started every game this season.

THE O-LINE IS O-KAY: Carolina features an experienced offensive line with a combined 179 starts.

- ◆ LT Jaylen Nichols was the opening day starting left tackle. He has 15 career starts, four this season including the first two and the last two. He was named the co-Most Improved Player of the Spring for the offense
- ◆ LT Jakai Moore has started five games this season at left tackle and has 16 career starts. He also saw some action at left guard at Florida.
- ◆ LG Vershon Lee has started 17 games in his career, nine last season and the first seven in 2022.



- ◆ LG **Trai Jones** became a starter for the first time versus. Missouri and has now made three-straight starts
- ♦ OC **Eric Douglas** makes the calls for the O-line. He has made 34 starts, including the last 33 in a row. He has appeared in 54 games in his career, fourth on the school's all-time list.
- ◆ RG **Jovaughn Gwyn** is the Gamecocks' top offensive lineman. He has made 44-consecutive starts, third on the school's all-time list. A 2021 team captain, he was named the SEC's Offensive Lineman of the Week after the Kentucky win.
- ♦ RT **Dylan Wonnum** missed the second half of the season a year ago with a back injury. He started the first three games of 2022, two at right tackle and one at left tackle, but then missed the next two games with an injury before returning as the starter at right tackle for the last five contests. He has made 38 career starts. Brother, D.J., was a standout defensive end for Carolina and plays for the Minnesota Vikings.
- ◆ RT **Tyshawn Wannamaker** has started three games at right tackle in '22 and has 10 career starts.

Defense

CLAYTON'S CREW: Defensive coordinator **Clayton White** is a four-time nominee for the Broyles Award as the nation's top assistant coach. White's first foray in the SEC had Carolina allowing 24.0 points per game in 2021, down from 36.0 in 2020. The Gamecocks were especially strong in the sec-

2022 Carolina Rankings

Category Scoring Offense Rushing Offense Passing Offense Passing Efficiency Total Offense	Avg./No. 28.6 127.2 228.0 136.65 355.2	9 11 8 8 11	97 69 69 69 60 92
Scoring Defense	26.2	10	68
Rushing Defense	192.0	13	113
Passing Defense	194.0	4	29
Pass Eff. Defense	121.91	7	36
Total Defense	386.0	10	78
Kickoff Returns Opp. Kickoff Returns Punt Returns Opp. Punt Returns Net Punting	25.82	2	5
	16.43	3	9
	18.70	2	4
	2.60	2	14
	42.39	2	6
Fumbles Recovered	5	12	78
Fumbles Lost	12	14	129
Passes Intercepted	11	1	21
Passes Had Intercepte	ed 11	13	101
Turnovers Gained	16	4	42
Turnovers Lost	23	14	129
Turnover Margin	-0.70	13	117
Sacks Sacks Allowed Tackles for Loss Tackles for Loss Allow 3rd Down Percentage Opp. 3rd Down Pct. 4th Down Percentage Opp. 4th Down Pct.	1.60 2.30 4.90 ed 7.10 .380 .415 .500 .500	12 10 13 13 9 11 7	104 80 103 113 75 98 65 59
Penalties/Game	6.80	7	87
Penalty Yards/Game	62.60	10	103
Time of Possession	27:46	11	111

ondary, ranking seventh in the country in pass defense while forcing 24 turnovers, including 15 picks. This season, the Gamecocks are a tick up, allowing 26.2 points per game but lead the SEC with 11 interceptions, tying for 21st in the country.

THE RUN STOPS HERE: The interior of the defensive line is led by All-SEC candidate Zacch Pickens. Pickens was the 2022 Rex Enright co-Player of the Spring for the defense. The senior has appeared in all 45 games over the past four seasons, making 30 starts. He was on the SEC All-Freshman team in 2019. Pickens logged a career-high 12 stops at Arkansas and has 37 tackles overall.

EDGE JORDAN: EDGE rusher Jordan Burch, who was a high school teammate of Gamecock defensive tackle Alex Huntley, was the second-highest rated player to sign with Gamecocks, behind only Jadeveon Clowney. He notched a career-high 10 tackles at Arkansas and is third on the team with 47 stops, including 6.5 tackles for loss. He leads the team with 3.5 sacks and nine QB hurries.

EDMOND WRECKS 'EM: Gilber Edmond has been forced into more action with the injuries to **Jordan Strachan** and **Terrell Dawkins**. Edmond has responded with 33 tackles, including a team-high 8.0 tackles for loss, 2.0 sacks and a team-high nine quarterback hurries.

TONKA TOYS WITH 'EM: Tonka Hemingway has a knack for the ball. He has recovered a pair of fumbles, has scored on a two-point conversion and caught a 16-yard pass on a fake field goal. He has 3.0 sacks and 6.0 tackles for loss among his 25 stops.

GETTING IN THE SACK: Carolina has 16 sacks this season by nine different players, including six sacks in in the win over Kentucky. **Debo Williams** was credited with 1.5 sacks at Florida, the first of his career.

SACKS	2022	CAREER
Jordan Strachan	1.0	14.5
Zacch Pickens	1.5	6.5
Brad Johnson	0.0	6.0
Jordan Burch	3.5	4.5
Tonka Hemingway	3.0	3.0
Gilber Edmond	2.0	2.0
Sherrod Greene	1.5	2.0
Debo Williams	1.5	1.5
Devonni Reed	0.0	1.0
Darius Rush	0.0	1.0
T.J. Sanders	1.0	1.0
DQ Smith	1.0	1.0
Hot Rod Fitten	0.0	0.5

GREENE IS GOOD: Senior Sherrod Greene started 22 games for the Gamecocks in 2018 and 2019, and was the starter entering the 2020 season, but suffered a fracture in his hip in the opener against Tennessee and missed the remainder of the season. He was the starter again in 2021, but suffered a right ankle injury in game three at Georgia and missed the remainder of the season. He has logged 191 career tackles including 13.0 tackles for loss and owns 36 career starts, but had just eight tackles in four games in the 2020 and '21 seasons combined. He has registered 53 tackles, second on the squad, including 12 at Kentucky.

BRAD'S BACK: Brad Johnson is in his sixth year and his second at linebacker after transitioning from defensive end. Johnson was named a per-

manent team captain for the 2020 season. He has appeared in 56 contests, tying for third all-time, along with 24 starts. He was the defensive player of the game against Georgia State after recording five solo tackles and a quarterback hurry. His interception against Charlotte was a key play in the contest

ALL-EVERYTHING: Redshirt junior **Cam Smith** saw his name appear on nearly every All-America and All-SEC preseason team and several watch lists. Though he rarely gets balls thrown in his direction, Smith picked off his first pass of the season against Charlotte and now has six in his career. He owns five PBUs in 2022 and blocked a field goal attempt at Florida.

RUSH HOUR: At 6-2 and 200 pounds, Darius Rush possesses the size and length that make him an intriguing pro prospect. The former wide receiver turned cornerback had his best game against Texas A&M when he led the team with eight tackles, returned an interception 59 yards to set up a score and forced a fumble along with a pass breakup, earning SEC Defensive Player of the Week honors. He logged seven tackles and had his second INT of the year against Vanderbilt. He is tied for sixth in the SEC with 1.0 passes defended per game.

NICK AT NIGHT: True freshman Nick Emmanwori. a local product from Irmo, S.C., was inserted into the safety position in the first series of the season following an injury to R.J. Roderick, and has played regularly since. He became the first member of the freshman class of 2022 to earn a starting assignment. He has been in double-figures in tackles twice, logging 11 stops at Arkansas and a game- and career-high 14 tackles versus Georgia, all solo stops. It was the most tackles by a Gamecock since Ernest Jones collected 18 tackles at Ole Miss in 2020. He leads the team with 66 tackles, including an SEC-leading 51 solo stops, the most among freshmen in the FBS. The last freshman to lead the Gamecocks in tackles was **Skai Moore** in 2013. Emmanwori was named to Midseason True Freshman All-America first-team unit as selected by both On3 and CollegeFootballNews (CFN) and is one of 14 players named semifinalists for the Shaun Alexander Freshman of the Year Award.

SMITH IS WELL QUALIFIED: True freshman **DQ Smith**, another Columbia area product who played at Spring Valley HS, has become a regular in the starting lineup. A lightly recruited quarterback in high school, Smith has quickly adapted to the secondary and has responded with 38 tackles, including eight at Kentucky, an interception, a sack, a forced fumble and five pass breakups.

PICK THIS: The Gamecocks intercepted three passes against both Charlotte and South Carolina State and have 11 on the season.

INTERCEPTIONS	2022	CAREER
Cam Smith	1	6
Darius Rush	2	3
David Spaulding	1	3
Devonni Reed	0	3
Marcellas Dial	2	2
Sherrod Greene	1	2
Brad Johnson	1	2
Jordan Burch	0	1
O'Donnell Fortune	1	1
Bam Martin-Scott	1	1
DQ Smith	1	1
Jordan Strachan	0	1



Preseason Accolades

Jaheim Bell

Athlon Second-Team All-SEC Coaches Third-Team All-SEC SEC Media Third-Team All-SEC John Mackey Award Watch List

Jordan Burch

Coaches Fourth-Team All-SEC

Sherrod Greene

Butkus Award Watch List

Jovaughn Gwyn

Athlon Fourth-Team All-SEC Campbell Trophy Semifinalist

Dakereon Joyner

Athlon Fourth-Team All-SEC (AP) AFCA Good Works Team Nominee

Kai Kroeger

Athlon Fourth-Team All-SEC Ray Guy Award Watch List

MarShawn Lloyd

Wuerffel Trophy Watch List

Payton Mangrum

Burlsworth Trophy Nominee

Juju McDowell

Athlon Third-Team All-SEC Phil Steele Fourth-Team All-SEC

Zacch Pickens

Coaches Second-Team All-SEC SEC Media Second-Team All-SEC Phil Steele Third-Team All-SEC Athlon Third-Team All-SEC

Spencer Rattler

Maxwell Award Watch List Walter Camp Watch List Johnny Unitas Watch List Davey O'Brien Award Watch List CFPA National Performer of the Year Watch List

Corey Rucker

Biletnikoff Award Watch List

Cam Smith

Walter Camp First-Team All-America ESPN First-Team All-America Associated Press Second-Team All-America Phil Steele Second-Team All-America PFN Second-Team All-America Action Network Second-Team All-America Coaches First-Team All-SEC Phil Steele First-Team All-SEC Athlon First-Team All-SEC SEC Media Second-Team All-SEC Chuck Bednarik Watch List Bronki Nagurski Watch List Jim Thorpe Award Watch List

Austin Stogner

Phil Steele Fourth-Team All-SEC John Mackey Award Watch List Earl Campbell Tyler Rose Award Watch List

Josh Vann

Phil Steele Second-Team All-SEC Athlon Second-Team All-SEC Coaches Third-Team All-SEC SEC Media Third-Team All-SEC Athlon Fourth-Team All-SEC (PR)

Antwane Wells Jr.

Phil Steele Third-Team All-SEC

Dylan Wonnum

Phil Steele Second-Team All-SEC Outland Trophy Watch List

Special Teams

BLOCK THAT KICK: The Gamecocks have blocked a school-record five punts and one field goal this season. The six blocked kicks is the second-highest mark in school history, behind only the eight recorded in 1994. The Gamecocks have blocked 10 kicks in the last 23 games after logging just eight blocked kicks over the previous five years (2016-20) combined.

LEGETTE LEGS IT OUT: Xavier Legette was recognized as the SEC's Special Teams Player of the Week after returning the opening kick 100 yards against Texas A&M. It was the first kick return for a touchdown since Deebo Samuel went 90 yards at Ole Miss in 2018. Legette is averaging 31.5-yards per kick return which would lead the FBS, but he is one return shy of qualifying.

RESPECT FOR JETER: Mitch Jeter came into the season following in the huge footsteps left by Parker White, the school's all-time leading scorer. Jeter responded with 53- and 51-yard field goals on his first two career attempts. He became the first player in school history to boom a pair of 50-

yard field goals in the same game. He is a perfect 9-for-9 in field goal attempts this season.

KAI CAN KICK: Junior Kai Kroeger is averaging 45.5 yards per punt this season, 13th in the country, and 43.8 yards per punt in his career, second on the school's all-time list. Of his 142 career punts, 33 have traveled 50 or more yards with 53 inside the 20 and just nine touchbacks.

CAREER PUNTING AVERAGE (Min. 75 Punts)

- 1. Joseph Charlton (2015-19) ... 45.5 (171 for 7,786)
- 2. Kai Kroeger (2020-22) 43.9 (142 for 6,228)

COBRA KAI: Kai Kroeger has been listed on the Ray Guy Award's "Ray's 8" six times this season. He was the National Punter of the Week in week one for his efforts against Georgia State. He also made the "Ray's 8" list for his performance against Georgia, Texas A&M, Missouri, Vanderbilt and Florida. He was the SEC's co-Special Teams Player of the Week for his performance at Vanderbilt.

CHICKS DIG THE LONG BALL: Kai Kroeger owns the nation's third-longest punt this season, a career-long 79-yarder versus Georgia State. It was the longest punt for a Gamecock since Marty Simpson's 79-yarder against Vanderbilt in 1992.

2022 Award Winners

Kai Kroeger Kai Kroeger Antwane Wells Jr. Kai Kroeger Jovaughn Gwyn Shane Beamer Nick Emmanwori	Ray Guy Award "Ray's 8" Ray Guy Award National Punter of the Week East-West Shrine Bowl Breakout Offensive Player Ray Guy Award "Ray's 8" SEC Offensive Lineman of the Week Dodd Trophy Coach of the Week On3 Midseason True Freshman First-Team All-Amer	vs Georgia State (Sept. 3) vs Georgia State (Sept. 3) at Arkansas (Sept. 10) vs Georgia (Sept. 17) at Kentucky (Oct. 8) at Kentucky (Oct. 8)
Nick Emmanwori	CFN Midseason True Freshman First-Team All-Amer	rican
Darius Rush	SEC Defensive Player of the Week	vs Texas A&M (Oct. 22)
Xavier Legette	SEC Special Teams Player of the Week	vs Texas A&M (Oct. 22)
Kai Kroeger	Ray Guy Award "Ray's 8"	vs Texas A&M (Oct. 22)
Kai Kroeger	Ray Guy Award "Ray's 8"	vs Missouri (Oct. 29)
Nick Emmanwori	Shaun Alexander Freshman of the Year Semifinalist	t
Kai Kroeger Kai Kroeger Kai Kroeger	co-SEC Special Teams Player of the Week Ray Guy Award "Ray's 8" Ray Guy Award "Ray's 8"	at Vanderbilt (Nov. 5) at Vanderbilt (Nov. 5) at Florida (Nov. 12)

Pronunciation Guide

Rashad Amos	Traevon KenionTRAY-von KEN-ee-un Xavier LegetteZAY-v-ur la-GET Jakai Moorejuh-KIGH Devonni Reeddee-VAH-nee Akhnaton Shabazzahk-NOT-un shu-BAAZZ Jordan StrachanSTRAHN Chad Terrelltur-ELL Jamaal Whyce
Dakereon Joynerduh-CARE-ee-on	Dylan WonnumWAH-num

Tracking the 2022 Opponents

Opponent (Date vs. SC)	2022	Last Week (11/12)	This Week (11/19)
vs Georgia State (9/3)	4-6	L, 31-28 vs UL-Monroe	at James Madison
at Arkansas (9/10)	5-5	L, 13-10 vs LSU	vs Ole Miss
vs Georgia (9/17)	10-0	W, 45-19 at Mississippi State	at Kentucky
vs Charlotte (9/24)	2-9	L, 24-14 at Middle Tennessee	vs Louisiana Tech
vs South Carolina St. (10/1)	3-7	L, 28-14 at Howard	vs Norfolk State
at Kentucky (10/8)	6-4	L, 24-21 vs Vanderbilt	vs Georgia
vs Texas A&M (10/22)	3-7	L, 13-10 at Auburn	vs UMass
vs Missouri (10/29)	4-6	L, 66-24 at Tennessee	vs New Mexico State
at Vanderbilt (11/5)	4-6	W, 24-21 at Kentucky	vs Florida
at Florida (11/12)	6-4	W, 38-6 vs South Carolina	at Vanderbilt
vs Tennessee (11/19)	9-1	W, 66-24 vs Missouri	at South Carolina
at Clemson (11/26)	9-1	W, 31-16 vs Louisville	vs Miami (Fla.)



Tennessee 45

South Carolina 20



October 9, 2021 Neyland Stadium Knoxville, Tenn. 89,437



KNOXVILLE, TENN. (AP) — Hendon Hooker threw for 225 yards and three touchdowns to lead Tennessee to a 45-20 Southeastern Conference victory over South Carolina Saturday.

The Volunteers (4-2, 2-1) led 35-0 in the second quarter before the Gamecocks (3-3, 0-3) staged a recovery

Vols' running back Tiyon Evans rushed for 119 yards and a touchdown before leaving midway through the third quarter with an injury.

South Carolina's Kevin Harris scored from a yard out to start the fourth quarter. A missed two-point conversion made the score 38-20. Tennessee's offense generated just 25 offensive yards in the third quarter. Len'Neth Whitehead, replacing the injured Evans at running back, scored Tennessee's last TD from two yards.

Trailing by 31 midway through the third quarter, South Carolina had fourth-and-9 on the Tennessee 44. Punter Kai Kroeger hit wide-open Payton Mangrum with what turned out to be a scoring pass and a 38-14 difference.

A 28-0 first-quarter lead blossomed to 38-7 by halftime. Hooker completed 15 of 20 passes for 217 yards and three scores in the first 30 minutes $\frac{1}{2}$

As the Vols were leading 28-0 with just under six minutes left in the first half, Evans found a seam up the middle and won the race to the end zone for a 45-yard TD and 35-0 Tennessee lead. With just over 2 minutes left in the half, South Carolina finally got on the board. Luke Doty's 24-yard pass to Dakereon Joyner was the key play in a 75-yard drive that was culminated by a 6-yard run by Harris.

Tennessee's Jalin Hyatt scored the game's first touchdown when he caught a slant from Hooker from three yards to cap a 66-yard drive. Less than three minutes later, Hooker connected with JaVonta Payton from 39 yards for a 14-0 advantage.

Before the first quarter ran out, Tennessee upped the score to 21-0. South Carolina had the ball inside the Vols' 5-yard line when receiver Jalen Brooks threw a pass that was intercepted in the end zone by Jaylen McCollough. Five plays later Hooker scored on an 11-yard run. With 12 seconds left in the first quarter, the Vols made it 28-0. Four plays after a Gamecocks fumble, Hooker hit Velus Jones for a 21-yard score.

GAME CHANGER

With Tennessee leading 14-0, Carolina drove down to the Volunteer one-yard line but a halfback pass from Jordan Burch was intercepted by Jaylen McCollough in the end zone. Tennessee then went 80 yards in five plays to go up 21-0.

KEY STAT

28 – The Volunteers scored 28 points in the first quarter with 227 yards of total offense in the first 15 minutes. Hendon Hooker was 10-for-13 for 164 yards and three touchdown passes while also recording a rushing touchdown.

South Carolina	0	7	7	6	20
Tennessee	28	10	0	7	45

			SCORING SUMMART	
1st	9:18	UT	Hyatt 3-yard pass from Hooker (McGrath kick) (14-66-4:29)	0-7
1st	6:46	UT	Payton 39-yard pass from Hooker (McGrath kick) (3-57-0:35)	0-14
1st	0:58	UT	Hooker 11-yard run (McGrath kick) (5-80-1:18)	0-21
1st	0:12	UT	Jones Jr. 21-yard pass from Hooker (McGrath kick) (3-24-0:33)	0-28
2nd	5:40	UT	Evans 45-yard run (McGrath kick) (5-76-1:43)	0-35
2nd	2:04	SC	Harris 6-yard run (P. White kick) (7-75-3:36)	7-35
2nd	0:00	UT	McGrath 25-yard field goal (11-64-1:58)	7-38
3rd	7:15	SC	Mangrum 44-yard pass from Kroeger (P. White kick) (7-59-3:18)14-38
4th	12:19	SC	Harris 1-yard run (pass failed) (15-80-7:03)	20-38
4th	4:45	UT	Whitehead 2-yard run (McGrath kick) (6-41-3:06)	20-45

TEAM STATISTICS						
	SC	UT				
First Downs	22	24				
Rushing	10	15				
Passing	10	8				
Penalty	2	1				
Net Yards Rushing	153	247				
Rushing Attempts	41	49				
Net Yards Passing	217	225				
CmpAttInt.	21-34-1	17-23-0				
Total Offense Yards	370	472				
Total Offense Plays	75	72				
Fumbles: NoLost	2-1	0-0				
Penalties: NoYards	5-35	2-30				
<u>Punts-Yards</u>	5-228	5-220				
Avg. Yards Per Punt	45.6	44.0				
Punt Returns: NoYards	0-0	2-33				
Kickoff Returns: NoYards	3-81	1-18				
Interceptions: NoYards	0-0	1-0				
Possession Time	33:55	26:05				
Third Down Conversions	7-16	12-17				
Fourth Down Conversions	2-4	0-0				
Red Zone Scores-Chances	2-4	4-4				
Sacks By: NoYards	6-25	4-23				
PAT Kicks	2-2	6-6				
Field Goals	0-0	1-1				

INDIVIDUAL STATISTICS

RUSHING: SC: Harris 16-61; McDowell 8-41; Doty 9-29; Lloyd 6-24; Joyner 1-(-1); Team 1-(-1). **UT**: Evans 16-119; Hooker 20-66; Whitehead 10-41; Jones Jr. 1-15; Pierce 2-6.

PASSING: SC: Doty 19-31-0-167; Burch 0-1-1-0; Kroeger 1-1-0-44; Vannn 1-1-0-6. **UT**: Hooker 17-23-0-225.

RECEIVING: SC: Bell 4-43; Joyner 4-40; Brooks 3-26; Vann 3-12; Muse 2-24; Harris 2-12; Mangrum 1-44; Kenion 1-11; McDowell 1-5. **UT**: Jones Jr. 6-103; Tillman 6-59; Hyatt 3-21; Payton 1-39; Fant 1-3.

PUNT RETURNS: SC: None. UT: Jones 2-33.

KICKOFF RETURNS: SC: McDowell 3-81. UT: Campbell 1-18.

INTERCEPTION RETURNS: SC: None. UT: McCollough 1-0.





#16/21 Tennessee 31 South Carolina 27



September 26, 2020 Williams-Brice Stadium Columbia, S.C. 15,009



COLUMBIA, S.C. (AP) — Tennessee quarterback Jarrett Guarantano expected a difficult time at South Carolina. He also expected the 16th-ranked Vols to come out on top, no matter how hard things got.

The Vols squandered a two-touchdown lead in the second half and held on to defeat the Gamecocks 31-27 for their seventh straight victory.

The game wasn't decided until a Tennessee punt touched South Carolina's Cam Smith and the Vols' Jimmy Holiday recovered with 1:24 to go.

"When you go on the road in the SEC, nothing comes easy," Guarantano said. "You saw some of that today."

There was also plenty of Guarantano to see, as well. The fifth-year passer threw the tie-breaking touchdown to Josh Palmer with 9:35 left in the game, then stayed poised enough down the stretch to keep South Carolina at bay.

Tennessee looked to have the Southeastern Conference and season opener in hand when they went ahead 21-7 on Eric Gray's 12-yard scoring run on their opening drive of the third quarter.

But South Carolina rallied behind first-time starter quarterback Collin Hill with two touchdowns and a field goal to tie it at 24-all in the fourth quarter.

That's when Guarantano struck with back-to-back big plays for the deciding score.

Guarantano was heavily pressured when he got the ball to an all-alone Brandon Johnson for 33 yards inside South Carolina territory. The next play, Guarantano threw a picture perfect pass to Palmer for a 32-yard touchdown.

Palmer was grateful Guarantano trusted him with the play. "But it was just a traditional go route, beat the defender and caught it over the shoulder," he said.

South Carolina looked like it had a final chance when it forced a Tennessee punt with 90 seconds left. But the punt touched Cam Smith after it hit the ground, Holiday recovered and the Vols ran out the clock for the win.

Guarantano finished 19 of 31 for 259 yards. He also rushed for Tennessee's first touchdown.

South Carolina, with a new offensive coordinator in ex-Colorado State coach Mike Bobo and new quarterback in grad transfer Hill, showed some spark as it took the opening drive 75 yards for a touchdown on Kevin Harris' 3-yard run.

Linebacker Henry To'o To'o had a 32-yard interception return for a touchdown, catching the ball after it bounced off receiver Shi Smith's hands and tip-toeing down the sideline for the score.

Hill finished 25 of 39 passing for 290 yards and a touchdown. Smith had 10 catches for 140 yards for the Gamecocks.

Hill blamed himself for the interception, throwing the ball behind Smith where To'o To'o could make the defensive play.

"The play that sticks out to me is the pick six," Hill said. "You just can't turn the ball over."

GAME CHANGER

South Carolina was looking to get the ball back with a chance to win the game with a successful two-minute drill, but a fumble on a punt return gave the Volunteers the ball and clinched a 31-27 victory over the Gamecocks in both team's season opener.

KEY STAT

140 – Shi Smith had his second consecutive 100-yard game in a contest against Tennessee as he caught 10 passes for 140 yards and a touchdown in the 31-27 loss. Smith had 156 yards receiving against Tennessee last year, which is a career high.

Tennessee	7	7	10	7	31
South Carolina	7	0	14	6	27

			SCORING SUMMARY	
1st	9::59	SC	Harris 3-yard run (P. White kick) (11-75-5:01)	7-0
1st	3:07	UT	Guarantano 1-yard run (Cimaglia kick) (7-90-2:34)	7-7
2nd	13:22	UT	To'o To'o 32-yard interception return (Cimaglia kick)	7-14
3rd	12:28	UT	Gray 12-yard run (Cimaglia kick) (8-74-2:32)	7-21
3rd	10:27	SC	S. Smith 29-yard pass from C. Hill (P. White kick) (4-75-2:01)	14-21
3rd	4:32	SC	C. Hill 1-yard run (P. White kick) (10-71-3:22)	21-21
3rd	2:18	UT	Cimaglia 27-yard field goal (8-65-2:14)	21-24
4th	10:48	SC	P. White 35-yard field goal (9-69-3:55)	24-24
4th	9:35	UT	Palmer 32-yard pass from Guarantano (Cimaglia kick) (4-75-1:13)	24-31
4th	3:16	SC	P. White 45-yard field goal (9-57-3:55)	27-31

TEAM STATISTICS							
	UT	SC					
First Downs	21	22					
Rushing	6	5					
Passing	13	15					
Penalty	2	2					
Net Yards Rushing	133	89					
Rushing Attempts	33	35					
Net Yards Passing	261	290					
CmpAttInt.	20-32-0	25-39-1					
Total Offense Yards	394	379					
Total Offense Plays	65	74					
Fumbles: NoLost	1-0	2-1					
Penalties: NoYards	6-50	4-40					
<u>Punts-Yards</u>	6-243	6-211					
Avg. Yards Per Punt	40.5	35.2					
Punt Returns: NoYards	1-20	1-(-1)					
Kickoff Returns: NoYards	2-66	0-0					
Interceptions: NoYards	1-32	0-0					
Possession Time	25:10	34:50					
Third Down Conversions	1-11	6-15					
Fourth Down Conversions	0-1	0-0					
Red Zone Scores-Chances	3-4	3-3					
Sacks By: NoYards	4-21	2-13					
PAT Kicks	4-4	3-3					
Field Goals	1-2	2-2	_				

INDIVIDUAL STATISTICS

RUSHING: UT: Chandler 13-86; Gray 12-40; Guarantano 5-12; Team 3-(-5). **SC**: Harris 13-55; Fenwick 6-31; Z. White 7-19; S. Smith 2-(-4); C. Hill 7-(-12).

PASSING: UT: Guarantano 19-31-0-259; Brooks 1-1-0-2. **SC**: C. Hill 25-39-1-290.

RECEIVING: UT: Palmer 6-85; Jones 5-29; Johnson 3-73; Keyton 2-20; Gray 1-31; Fant 1-11; Chandler 1-10; Albright 1-2. **SC**: S. Smith 10-140; Legette 4-61; Muse 4-50; Fenwick 4-45; Harris 1-9; Z. White 1-(-4); C. Hill 1-(-11).

PUNT RETURNS: UT: Gray 1-20. **SC**: C. Smith 1-(-1).

KICKOFF RETURNS: UT: Jones 2-66. SC: None.

INTERCEPTION RETURNS: UT: To'o To'o 1-32. **SC**: None.



Media Services

Weekly Press Conference:

Head Coach Shane Beamer conducts a weekly press conference at 1:30 pm ET on Tuesdays. The University of South Carolina communications office will make Coach Beamer's weekly press conference available for the media via an FTP site

Weekly Teleconference:

Head Coach Shane Beamer conducts a weekly teleconference at 7:15 pm ET on Sundays. Please contact Steve Fink at finksc@mailbox.sc.edu for the phone number and passcode to participate.

SEC Teleconference:

The Southeastern Conference will host a weekly press teleconference each Wednesday from Aug. 31 through Nov. 16. The teleconference, open to the media, will feature the head coach from each team every week. Coach Beamer's scheduled time is 12:10 pm ET. Contact the SEC Media Relations office for the number and passcode.

Carolina Calls:

Carolina Calls with Head Coach Shane Beamer is on the airwaves on most Thursdays throughout the season. Hosted by the voice of Carolina Football and Gamecock Hall of Famer, Todd Ellis, the show will originate from a new location this year — Backstreets Grill, located at 2400 Devine Street in Columbia. The show airs from 6-7 pm ET and is carried on the flagship station of the Gamecocks, WNKT-FM, across the Palmetto State on the Gamecock Radio Network and over the internet at GamecocksOnline.com.

Television Show:

The Gamecock Football with Shane Beamer show airs Sundays at 11:30 am and 6:30 pm on Bally Sports Southeast and locally on WACH-FOX at 10:30 pm..

GAMECOCKS+ is a brand new subscription streaming platform featuring original video content that brings you even closer to the teams, student-athletes and coaches you

GAMECOCKS+ will feature original storytelling content – above and beyond the already high-level video that fans have come to expect and enjoy – including new, never-before-seen, behind-the-scenes access, exclusive interviews, archival footage showcasing iconic moments, and more!

All Gamecock Club Members will have free access to this subscription, and all other subscribers will also receive Gamecock Club membership.

Gamecoc	ks in t	he NFL

Name	Team	Position
Zack Bailey*	Los Angeles Chargers	Offensive Guard
Damiere Byrd	Atlanta Falcons	Wide Receiver
A.J. Cann	Houston Texans	Offensive Guard
Jadeveon Clowney	Cleveland Browns	Defensive End
Dennis Daley	Tennessee Titans	Offensive Tackle
Mike Davis	Baltimore Ravens	Running Back
Rico Dowdle	Dallas Cowboys	Running Back
Bryan Edwards	Atlanta Falcons	Wide Receiver
Kingsley Enagbare	Green Bay Packers	Edge
Rashad Fenton	Atlanta Falcons	Cornerback
Stephon Gilmore	Indianapolis Colts	Cornerback
Kevin Harris	New England Patriots	Running Back
Jaycee Horn	Carolina Panthers	Cornerback
Hayden Hurst	Cincinnati Bengals	Tight End
Melvin Ingram	Miami Dolphins	Linebacker
Ernest Jones	Los Angeles Rams	Linebacker
Javon Kinlaw	San Francisco 49ers	Defensive Tackle
Chris Lammons	Kansas City Chiefs	Cornerback
Israel Mukuamu	Dallas Cowboys	Defensive Back
Nick Muse*	Minnesota Vikings	Tight End
Keisean Nixon	Green Bay Packers	Cornerback
Carlins Platel#	Pittsburgh Steelers	Defensive Back
Adam Prentice	New Orleans Saints	Fullback
Deebo Samuel	San Francisco 49ers	Wide Receiver
Brandon Shell*	Miami Dolphins	Offensive Tackle
Kobe Smith*	Atlanta Falcons	Defensive Tackle
Shi Smith	Carolina Panthers	Wide Receiver
Taylor Stallworth*	Kansas City Chiefs	Defensive Tackle
Ryan Succop	Tampa Bay Buccaneers	Placekicker
D.J. Wonnum	Minnesota Vikings	Defensive End

*-Practice Squad #-Injured Reserve

Carolina Football Radio Affiliates

Aiken/Augusta	WYBO-FM	92.9	Myrtle Beach	WSEA-FM	100.3
Allendale	WDOG-FM	93.5	Newberry	WKDK-AM	1240
Camden	WCAM-AM	1590	Rock Hill/		
Charleston	WTMZ-FM	98.9	Lancaster	WRHM-FM	107.1
Chesterfield	WVSZ-FM	107.3	Seneca	WSNW-AM	1150
Columbia	WNKT-FM	107.5	Seneca	WSNW-FM	94.1
Florence	WFRK-FM	95.3	Spartanburg	WSPG-AM	1400
Gaffney	WZZQ-AM	1500	Spartanburg	WSPG-FM	98.3
Gaffney	WZZQ-FM	104.3	Sumter	WIBZ-FM	95.5
Greenville	WROO-FM	104.9	Union	WBCU-AM	1460
Greenwood	WCZZ-AM	1090	Union	WBCU-FM	103.5
Lake City	WHYM-AM	1260			

Weekly South Carolina Football Media Availability

SUNDAY	MONDAY	TUESDAY	WEDNESDAY	THURSDAY	FRIDAY	SATURDAY
Practice is scheduled for 6 pm. Head coach Shane Beamer holds a teleconference at 7:15 p.m. ET. No player availability. Deadline for Tuesday's player interview requests is 5 pm.	The team is scheduled for its NCAA-mandated off day. No media availability for coaches or players.	Practice is sched- uled for 9:30 am. A limited num- ber of requested players will be available following practice. Coach Beamer holds a weekly 1:30 pm press conference.	Practice is scheduled for 9:30 am. Coach Beamer is on the SEC conference call at 12:10 p.m. ET. OC Marcus Satterfield and DC Clayton White hold a weekly press conference beginning at 12:20 pm.	Practice is sched- uled for 9:30 am. There is no post- practice availabil- ity. Coach Shane Beamer's weekly radio show is from 6-7 p.m. ET from Backstreets Grill on Devine Street.	Head coach Shane Beamer, OC Mar- cus Satterfield, DC Clayton White and selected play- ers are available for network tele- vision only.	Head coach Shane Beamer and se- lected players will be available in person follow- ing the game. The Gamecocks' lock- er room is closed.



No.Name		200		14/7	-CI	E)/D	
14 Nate Adkins	No.Name						-
East Tennessee State 237 Rashad Amos							
23 Rashad Amos R8 6-2 27 R-SO SQ Fayetteville, Ga (Sandy Creek)	TT Nace Nakins		0 5	232	GIV		· ·
15 Tanner Bailley	23 Rashad Amos	RB	6-2	227	R-SO	SQ	′
33 Kajuan Banks	34 Matthew Bailey	LS	6-2	215	R-JR	2L	Deland, Fla. (Deland)
93 Nick Barrett 8 Christian Beal-Smith 8 B 5-9 205 GR TR Winston-Salem, N.C. (East Forsyth' Wake Forest) 0 Jaheim Bell 7 E 6-3 232 JR 2L Lake City, Fla. (Valdosta) 31 DJ Bladk 8 MR 6-1 195 FR HS Inman, S.C. (Chapman) 30 Jace Blackshear 8 DB 5-8 183 FR HS Hilton Head, S.C. (Whitton Head Christian Academy) 89 O'Mega Blake 8 WR 6-2 190 RFR SQ Rock HILL, S.C. (South Pointre) 52 Stone Blanton 18 6-2 235 FR HS Jackson, Miss. (Madison-Ridgeland Academy) 13 Jalen Brooks 8 WR 6-2 205 S-SR 2L Harrisburg, N.C. (Hickory Ridge/Tarleton State) 10 Ahmarean Brown 8 WR 6-2 205 FR HS Stevens, Pa. (Gocalico) 10 Ahmarean Brown 8 GL 6-6 295 FR HS Stevens, Pa. (Gocalico) 13 Joseph Bymes 14 Ge 6-6 275 JR 2L Columbia, S.C. (Hammond School) 15 Jordan Burch 16 G-6 295 FR FR SQ Camden, S.C. (Wando/Alabama) 15 Jordan Burch 16 G-6 295 FR FR SQ Camden, S.C. (Wando/Alabama) 16 Jordan Burch 17 Ryan Brubaker 18 G-1 240 RFR SQ Camden, S.C. (Camden) 18 Hoavea Carroll 19 Jalen Daniels 10 B 6-1 240 RFR SQ (Binn, S.C. (Hammond School) 10 Joseph Bymes 10 B 6-1 240 RFR SQ (Binn, S.C. (Lugoff-Elgin) 11 Braden Davis 12 GB 6-2 205 FR HS Middletown, Del. (Middletown) 10 Jordan Davis 10 Jordan Davis 11 Braden Davis 12 GB 6-1 210 JR 12 Myrte Beach, S.C. (Myrtle Beach) 13 Jarel Davis 14 Terrell Davkins 15 DGE 6-4 250 RJR TR Concord, N.C. (Cox Mill/NC State) 15 Braden Davis 16 Gliber Edmond 17 Eric Douglas 18 Gliber Edmond 18 GG 6-2 207 RSO SQ Glumbia, S.C. (Hammond School) 19 Luke Doty 10 Like Doty 10 B 6-1 210 JR 12 Myrte Beach, S.C. (Myrtle Beach) 11 Eric Douglas 12 Like Chromond 13 Braden Davis 14 Green 15 Green 16 G-1 250 RSR TR SQ Garburn, R.G. (Creelside) 16 Hot Roof fitten 16 G-6 250 SR RSO LL Fort Pierce, Fla. (Westwood) 17 Eric Douglas 18 Gliber Edmond 19 G-6 207 RSO SQ Glumbia, S.C. (Hammond School) 19 Gliber Edmond 10 G-6 300 FR RSQ Charlette, N.C. (Modruff) 10 Horry Floyd 10 GR 6-1 215 RSR SQ SQ Glumbia, S.C. (Harmond School) 10 Green 10 Horry Floyd 10 GR 6-1 210 RSR SQ SQ Glumbi	15 Tanner Bailey	QB	6-1	205	FR	HS	Gordo, Ala. (Gordo)
Section Company Comp	,	DB	5-10	185	FR		
Wake Foresty							
Daheim Bell	8 Christian Beal-Smith	RB	5-9	205	GR	TR	· ·
DJ Black	O Jahaim Pall	TE	<i>c</i> z	272	ID	21	, , , , , , , , , , , , , , , , , , ,
Both Display Section Display Section Display							,, ,
Hilton Head Christian Academy							
Section Sect	30 Juce Blackshear	00	5 0	103		115	
Academy	89 O'Mega Blake	WR	6-2	190	R-FR	SQ	
13 Jalen Brooks	52 Stone Blanton	LB	6-2	235	FR	HS	Jackson, Miss. (Madison-Ridgeland
Tarleton State Tarleton S							Academy)
Namarean Brown	13 Jalen Brooks	WR	6-2	205	S-SR	2L	Harrisburg, N.C. (Hickory Ridge/
73 Ryan Brubaker							Tarleton State)
September Company Co							
Sordan Burch SDGE 6-6 275	•						
As Joseph Byrmes DB 6-0 195 R-FR SQ Camden, S.C. (Camden)	,						
Record R							
Andrew Colasurdo							
Ceorgia Andrew Colasurdo LB 6-1 240 R-FR SQ Inman, S.C. (Chapman)							
29 Jalen Daniels							
11 Braden Davis OL 6-5 205 FR HS Middletown, Del. (Middletown)	41 Andrew Colasurdo	LB	6-1	240	R-FR	SQ	• .
Terrell Dawkins	29 Jalen Daniels	QB	6-4	215	FR	HS	San Diego, Calif. (Lincoln)
4 Terrell Dawkins EDGE 6-4 250 R-JR TR Concord, N.C. (Cox Mill/NC State) 24 Marcellas Dial DB 6-0 192 R-JR 1L Woodruff, S.C. (Woodruff/Georgia Military) 9 Luke Doty QB 6-1 210 JR 2L Myrtle Beach, S.C. (Myrtle Beach) 71 Eric Douglas OL 6-4 297 S-SR 4L Charlotte, N.C. (Mallard Creek) 32 Bradley Dunn RB 5-9 210 R-SO SQ Columbia, S.C. (Hammond School) 8 Gilber Edmond EDGE 6-5 250 R-SO SQ Columbia, S.C. (Hammond School) 10 Hot Rod Fitten EDGE 6-2 250 R-SO IL Fort Pierce, Fla. (Westwood) 11 Emory Floyd DB 6-4 185 FR HS Immo, S.C. (Irmo) 11 Emory Floyd DB 6-1 185 FR HS Marietta, Ga. (Booker T. Washington) 11 Emory Floyd DB 6-1 185 FR HS Marietta, Ga. (Bilythewood) 25 O'Donnell Fortune DB 6-2 207 R-SO SQ Blythewood, S.C. (Blythewood) 25 O'Donnell Fortune DB 6-1 185 R-FR SQ Bethlehem, Ga. (Helpron Christian Academy) 36 B.J. Gibson DB 6-4 215 R-FR SQ D. L. Souther, Sc. (Sumter) 4 Charlotte	11 Braden Davis	QB	6-5	205	FR	HS	Middletown, Del. (Middletown)
24 Marcellas Dial DB 6-0 192 R-JR 1L Woodruff, S.C. (Woodruff/ Georgia Military) 9 Luke Doty QB 6-1 210 JR 2L Myrtle Beach, S.C. (Myrtle Beach) 71 Eric Douglas OL 6-4 297 S-SR 4L Charlotte, N.C. (Mallard Creek) 32 Bradley Dunn RB 5-9 210 R-SO SQ Columbia, S.C. (Hammond School) 8 Gilber Edmond EDGE 6-5 250 R-SO 1L Fort Pierce, Fla. (Westwood) 11 Remanwori DB 6-4 218 FR HS Irmo, S.C. (Irmo) 12 Hot Rod Fitten EDGE 6-2 250 R-JR 2L Atlanta, Ga. (Booker T. Washington) 11 Emory Floyd DB 6-1 185 FR HS Marietta, Ga. (Hillgrove) 12 Hot Rod Fitten EDGE 6-2 250 R-JR 2L Atlanta, Ga. (Hillgrove) 13 Emory Floyd DB 6-1 185 FR HS Marietta, Ga. (Hillgrove) 14 King-Demenian Ford DB 6-2 215 R-JR SQ Biythewood, S.C. (Blythewood) 15 O'Donnell Fortune DB 6-1 185 R-SO IL Sumter, S.C. (Sumter) 16 Otten Gauthier QB 6-3 215 R-JR SQ Bethlehem, Ga. (Hebron Christian Academy) 16 BJ. Gibson DB 6-4 215 R-JR SQ Marietta, Ga. (Walton/Navy) 17 Ale Sherrod Greene LB 6-1 233 S-SR 3L Rocky Mount, N.C. (Rocky Mount) 18 Honap Adquinas DB 6-1 193 R-FR SQ Fort Lauderdale, Fla. (St. Thomas Aquinas) 19 Jovaughn Gwyn OL 6-3 300 R-SR SL Charlotte, N.C. (Harding University) 10 Jovaughn Gwyn DL 6-3 300 R-FR SQ Sumter, S.C. (Belton-Honea Path) 17 Jorka Hemingway DL 6-3 305 R-FR SQ Sumter, S.C. (Sumter) 19 Jonka Hemingway DL 6-3 305 R-FR SQ Leesburg, Va. (IMG Academy) 17 Jorka Hemrich OL 6-3 305 R-FR SQ Leesburg, Va. (IMG Academy) 18 Joey Hunter DB 6-1 200 R-SO SQ Atlanta, Ga. (Sandy Creek) 19 Salex Huntley DL 6-4 305 R-SO SQ Atlanta, Ga. (Sandy Creek) 19 Joey Hunter DB 6-1 200 R-SO SQ Atlanta, Ga. (Sandy Creek) 10 Jyreek Johnson LB 6-2 238 S-SO LL Blythewood, S.C. (Ham	60 Jordan Davis	OL	6-5	305	R-FR	SQ	Fairburn, Ga. (Creekside)
Georgia Military) 9 Luke Doty QB 6-1 210 JR 2L Myrtle Beach, S.C. (Myrtle Beach) 71 Eric Douglas QL 6-4 297 S-SR 4L Charlotte, N.C. (Mallard Creek) 32 Bradley Dunn RB 5-9 210 R-SO SQ Columbia, S.C. (Hammond School) 8 Gilber Edmond EDGE 6-5 250 R-SO 1L Fort Pierce, Fla. (Westwood) 21 Nick Emmanwori DB 6-4 218 FR HS Imro, S.C. (Irmo) 16 Hot Rod Fitten EDGE 6-2 250 R-R 2L Atlanta, Ga. (Booker T. Washington) 11 Emory Floyd DB 6-1 185 FR HS Marietta, Ga. (Hillgrove) 47 King-Demenian Ford DB 6-2 207 R-SO SQ Blythewood, S.C. (Blythewood) 25 O'Donnell Fortune DB 6-1 185 R-R SQ Bethlehem, Ga. (Hebron Christian Academy) 36 B.J. Gibson DB 6-4 215 R-JR SQ Bethlehem, Ga. (Hebron Christian Academy) 36 B.J. Gibson DB 6-4 215 R-JR SQ Marietta, Ga. (Walton/Navy) 44 Sherrod Greene LB 6-1 233 S-SR 3L Rocky Mount, N.C. (Rocky Mount) 26 Landon Grier DB 5-9 185 R-SO SQ Fort Lauderdale, Fla. (St. Thomas Aquinas) 54 Jovaughn Gwyn OL 6-3 300 R-SR 3L Charlotte, N.C. (Harding University) 65 Jackson Hall OL 6-3 300 R-SR SL Charlotte, N.C. (Harding University) 26 Nathan Harris-Waynick RB 5-10 205 R-FR SQ Sumter, S.C. (Sumter) 91 Tonka Hemingway DL 6-3 305 R-FR SQ Leesburg, Va. (IMG Academy) 77 Colin Henrich OL 6-3 300 FR HS Marietta, Ga. (Walton) 40 Alex Herrera K/P 6-0 195 R-JR SQ Leesburg, Va. (IMG Academy) 75 Cason Henry OL 6-4 305 R-FR SQ Leesburg, Va. (IMG Academy) 76 Flix Hixon DL 6-3 300 FR HS Marietta, Ga. (Walton) 40 Alex Herrera K/P 6-0 195 R-JR SQ Leesburg, Va. (IMG Academy) 79 Flix Hixon DL 6-3 300 FR HS Sackson, Ga. (Jackson) 20 Kylic Horton WR 6-4 205 FR HS Salteu, Jackson, Ga. (Jackson) 20 Kylic Horton WR 6-4 205 FR HS Salteu, N.C. (Clannon School) 98 Mitch Jeter PK 5-10 195 JR 2L Salisbury, N.C. (Cannon School) 19 Brad Johnson LB 6-2 238 S-SQ IL Sumter, S.C. (Spertanburg) 5 Dakereon Joyner WR 6-1 215 R-SR SQ Leinton, N.C. (Clinton)							
9 Luke Doty QB 6-1 210 JR 2L Myrtle Beach, S.C. (Myrtle Beach) 71 Eric Douglas OL 6-4 297 S-SR 4L Charlotte, N.C. (Mallard Creek) 32 Bradley Dunn RB 5-9 210 R-SO SQ Columbia, S.C. (Hammond School) 8 Gilber Edmond EDGE 6-2 250 R-SO 1L Fort Pierce, Fla. (Westwood) 21 Nick Emmanwori DB 6-4 218 FR HS Irmo, S.C. (Irmo) 16 Hot Rod Fitten DB 6-1 185 FR HS Marietta, Ga. (Booker T. Washington) 11 Emory Floyd DB 6-1 185 R-SO SQ Blythewood, S.C. (Blythewood) 47 King-Demenian Ford DB 6-2 207 R-SO SQ Blythewood, S.C. (Blythewood) 47 King-Demenian Ford DB 6-2 217 R-SO SQ Blythewood, S.C. (Blythewood) 47 Colten Gauthier DB 6-2 218 R-SO SQ Bethlehem, Ga. (Hebron Christian Academy)	24 Marcellas Dial	DB	6-0	192	R-JR	1L	
Tric Douglas	O. Luka Datu	OD	<i>c</i> 1	210	ID	21	- ·
32 Bradley Dunn RB 5-9 210 R-SO SQ Columbia, S.C. (Hammond School) 8 Gilber Edmond EDGE 6-5 250 R-SO 1L Fort Pierce, Fla. (Westwood) 21 Nick Emmanwori DB 6-4 218 FR HS Irmo, S.C. (Irmo) 16 Hot Rod Fitten EDGE 6-2 250 R-JR 2L Atlanta, Ga. (Booker T. Washington) 11 Emory Floyd DB 6-1 185 FR HS Marietta, Ga. (Hillgrove) 47 King-Demenian Ford DB 6-2 207 R-SO SQ Blythewood, S.C. (Blythewood) 25 O'Donnell Fortune DB 6-1 185 R-SO SQ Blythewood, S.C. (Sumter) 4 Colten Gauthier QB 6-3 215 R-FR SQ Bethlehem, Ga. (Hebron Christian Academy) 36 B.J. Gibson DB 6-4 215 R-JR SQ Bethlehem, Ga. (Walton/Navy) 44 Sherrod Greene LB 6-1 233 S-SR 3L Rocky Mount, N.C. (Rocky Mount, N.C. (Rocky	,						
8 Gilber Edmond EDGE 6-5 250 R-SO 1L Fort Pierce, Fla. (Westwood) 21 Nick Emmanwori DB 6-4 218 FR HS Irmo, S.C. (Irmo) 16 Hot Rod Fitten EDGE 6-2 250 R-JR 2L Atlanta, Ga. (Booker T. Washington) 11 Emory Floyd DB 6-1 185 FR HS Marietta, Ga. (Hillgrove) 47 King-Demenian Ford DB 6-1 185 FR HS Marietta, Ga. (Hillgrove) 25 O'Donnell Fortune DB 6-1 185 R-SO DL Sumter, S.C. (Sumter) 4 Colten Gauthier QB 6-3 215 R-FR SQ Bethlehem, Ga. (Hebron Christian Academy) 36 B.J. Gibson DB 6-4 215 R-JR SQ Bethlehem, Ga. (Walton/Navy) 44 Sherrod Greene LB 6-1 233 S-SR 3L Rocky Mount, N.C. (Rocky Mount) 26 Landon Grier DB 5-9 185 R-SO SQ Fort Lauderdale, Fla. (St. Thomas Aquinas) 54 Jovaughn Gwyn OL 6-3 300 RR HS Honea Path, SC. (Belton-Honea Path)	9						, , ,
21 Nick Emmanwori DB 6-4 218 FR HS Irmo, S.C. (Irmo) 16 Hot Rod Fitten EDGE 6-2 250 R-JR 2L Atlanta, Ga. (Booker T. Washington) 11 Emory Floyd DB 6-1 185 FR HS Marietta, Ga. (Hillgrove) 47 King-Demenian Ford DB 6-2 207 R-SO SQ Blythewood, S.C. (Blythewood) 25 O'Donnell Fortune DB 6-1 185 R-SO SQ Blythewood, S.C. (Sumter) 4 Colten Gauthier QB 6-3 215 R-FR SQ Bethlehem, Ga. (Hebron Christian Academy) 36 B.J. Gibson DB 6-4 215 R-JR SQ Marietta, Ga. (Walton/Navy) 44 Sherrod Greene LB 6-1 233 S-SR 3L Rocky Mount, N.C. (Rocky Mount) 26 Landon Grier DB 5-9 185 R-SO Q Fort Lauderdale, Fla. (St. Thomas Aquinas) 54 Jovaughn Gwyn OL 6-3 300 R-R SL Charlotte, N.C. (Harding Universit	· · · · · · · · · · · · · · · · · · ·						
11 Emory Floyd DB 6-1 185 FR HS Marietta, Ga. (Hillgrove) 47 King-Demenian Ford DB 6-2 207 R-SO SQ Blythewood, S.C. (Blythewood) 25 O'Donnell Fortune DB 6-1 185 R-SO 1L Sumter, S.C. (Sumter) 4 Colten Gauthier QB 6-3 215 R-FR SQ Bethlehem, Ga. (Hebron Christian Academy) 36 B.J. Gibson DB 6-4 215 R-JR SQ Marietta, Ga. (Walton/Navy) 44 Sherrod Greene LB 6-1 233 S-SR 3L Rocky Mount, N.C. (Rocky Mount) 26 Landon Grier DB 5-9 185 R-SO SQ Fort Lauderdale, Fla. (St. Thomas Aquinas) 54 Jovaughn Gwyn OL 6-3 300 R-SR 3L Charlotte, N.C. (Harding University) 65 Jackson Hall OL 6-3 300 FR HS Honea Path, S.C. (Belton-Honea Path) 34 Cam Hardy DB 6-1 193 R-FR SQ Frisco, Texas (Reedy) 26 Nathan Harris-Waynick RB 5-10 205 R-FR SQ Sumter,							
47 King-Demenian Ford DB 6-2 207 R-SO SQ Blythewood, S.C. (Blythewood) 25 O'Donnell Fortune DB 6-1 185 R-SO 1L Sumter, S.C. (Sumter) 4 Colten Gauthier QB 6-3 215 R-FR SQ Bethlehem, Ga. (Hebron Christian Academy) 36 B.J. Gibson DB 6-4 215 R-JR SQ Marietta, Ga. (Walton/Navy) 44 Sherrod Greene LB 6-1 233 S-SR 3L Rocky Mount, N.C. (Rocky Mount) 26 Landon Grier DB 5-9 185 R-SO SQ Fort Lauderdale, Fla. (St. Thomas Aquinas) 54 Jovaughn Gwyn OL 6-3 300 R-SR 3L Charlotte, N.C. (Harding University) 65 Jackson Hall OL 6-3 300 FR HS Honea Path, S.C. (Belton-Honea Path) 34 Cam Hardy DB 6-1 193 R-FR SQ Frisco, Texas (Reedy) 26 Nathan Harris-Waynick RB 5-10 205 R-FR SQ Sumter, S.C. (Sumter) </td <td>16 Hot Rod Fitten</td> <td>EDGE</td> <td>6-2</td> <td>250</td> <td>R-JR</td> <td>2L</td> <td>Atlanta, Ga. (Booker T. Washington)</td>	16 Hot Rod Fitten	EDGE	6-2	250	R-JR	2L	Atlanta, Ga. (Booker T. Washington)
25 O'Donnell Fortune DB 6-1 185 R-SO 1L Sumter, S.C. (Sumter) 4 Colten Gauthier QB 6-3 215 R-FR SQ Bethlehem, Ga. (Hebron Christian Academy) 36 B.J. Gibson DB 6-4 215 R-JR SQ Marietta, Ga. (Walton/Navy) 44 Sherrod Greene LB 6-1 233 S-SR 3L Rocky Mount, N.C. (Rocky Mount) 26 Landon Grier DB 5-9 185 R-SO SQ Fort Lauderdale, Fla. (St. Thomas Aquinas) 54 Jovaughn Gwyn OL 6-3 300 R-SR 3L Charlotte, N.C. (Harding University) 65 Jackson Hall OL 6-3 300 FR HS Honea Path, S.C. (Belton-Honea Path) 34 Cam Hardy DB 6-1 193 R-FR SQ Frisco, Texas (Reedy) 26 Nathan Harris-Waynick RB 5-10 205 R-FR SQ Sumter, S.C. (Sumter) 91 Tonka Hemingway DL 6-3 305 R-FR SQ Sumter, S.C. (Sumter) <tr< td=""><td>11 Emory Floyd</td><td>DB</td><td>6-1</td><td>185</td><td>FR</td><td>HS</td><td>Marietta, Ga. (Hillgrove)</td></tr<>	11 Emory Floyd	DB	6-1	185	FR	HS	Marietta, Ga. (Hillgrove)
4 Colten Gauthier QB 6-3 215 R-FR SQ Bethlehem, Ga. (Hebron Christian Academy) 36 B.J. Gibson DB 6-4 215 R-JR SQ Marietta, Ga. (Walton/Navy) 44 Sherrod Greene LB 6-1 233 S-SR 3L Rocky Mount, N.C. (Rocky Mount) 26 Landon Grier DB 5-9 185 R-SO SQ Fort Lauderdale, Fla. (St. Thomas Aquinas) 54 Jovaughn Gwyn OL 6-3 300 R-SR 3L Charlotte, N.C. (Harding University) 65 Jackson Hall OL 6-3 300 FR HS Honea Path, S.C. (Belton-Honea Path) 34 Cam Hardy DB 6-1 193 R-FR SQ Frisco, Texas (Reedy) 26 Nathan Harris-Waynick RB 5-10 205 R-FR SQ Sumter, S.C. (Sumter) 91 Tonka Hemingway DL 6-3 295 JR 2L Conway, S.C. (Conway) 77 Colin Henrich OL 6-3 305 R-FR SQ Leesburg, Va. (IMG Academy) <tr< td=""><td>47 King-Demenian Ford</td><td>DB</td><td>6-2</td><td>207</td><td>R-SO</td><td>SQ</td><td>Blythewood, S.C. (Blythewood)</td></tr<>	47 King-Demenian Ford	DB	6-2	207	R-SO	SQ	Blythewood, S.C. (Blythewood)
Academy) 36 B.J. Gibson DB 6-4 215 R-JR SQ Marietta, Ga. (Walton/Navy) 44 Sherrod Greene LB 6-1 233 S-SR 3L Rocky Mount, N.C. (Rocky Mount) 26 Landon Grier DB 5-9 185 R-SO SQ Fort Lauderdale, Fla. (St. Thomas Aquinas) 54 Jovaughn Gwyn OL 6-3 300 R-SR 3L Charlotte, N.C. (Harding University) 65 Jackson Hall OL 6-3 300 FR HS Honea Path, S.C. (Belton-Honea Path) 34 Cam Hardy DB 6-1 193 R-FR SQ Frisco, Texas (Reedy) 26 Nathan Harris-Waynick RB 5-10 205 R-FR SQ Sumter, S.C. (Sumter) 91 Tonka Hemingway DL 6-3 305 R-FR SQ Leesburg, Va. (IMG Academy) 77 Colin Henrich OL 6-6 300 FR HS Marietta, Ga. (Walton) 40 Alex Herrera K/P 6-0 195 R-JR 1L Columbia, S.C. (Spring Valley) 50 Felix Hixon DL 6-3 300 FR HS Jackson, Ga. (Jackson) 20 Kylic Horton WR 6-4 205 FR HS Santee, S.C. (Clarendon Hall) 14 Joey Hunter DB 6-1 200 R-SO SQ Atlanta, Ga. (Sandy Creek) 95 Alex Huntley DL 6-4 305 R-SO 1L Blythewood, S.C. (Hammond School) 98 Mitch Jeter PK 5-10 195 JR 2L Salisbury, N.C. (Cannon School) 19 Brad Johnson LB 6-2 238 S-SR 4L Pendleton, S.C. (Pendleton) 10 Tyreek Johnson EDGE 6-3 265 R-JR 1L Sumter, S.C. (Lakewood) 72 Trai Jones OL 6-2 308 R-SO 1L Abbeville, S.C. (Spartanburg) 5 Dakereon Joyner WR 6-1 215 R-SR 3L N. Charleston, S.C. (Fort Dorchester) 32 Mohamed Kaba LB 6-2 239 JR 2L Clinton, N.C. (Clinton)		DB					
36 B.J. Gibson DB 6-4 215 R.JR SQ Marietta, Ga. (Walton/Navy) 44 Sherrod Greene LB 6-1 233 S-SR 3L Rocky Mount, N.C. (Rocky Mount) 26 Landon Grier DB 5-9 185 R-SO SQ Fort Lauderdale, Fla. 54 Jovaughn Gwyn OL 6-3 300 R-SR 3L Charlotte, N.C. (Harding University) 65 Jackson Hall OL 6-3 300 FR HS Honea Path, S.C. (Belton-Honea Path) 34 Cam Hardy DB 6-1 193 R-FR SQ Frisco, Texas (Reedy) 26 Nathan Harris-Waynick RB 5-10 205 R-FR SQ Sumter, S.C. (Sumter) 91 Tonka Hemingway DL 6-3 295 JR 2L Conway, S.C. (Conway) 77 Colin Henrich OL 6-3 305 R-FR SQ Leesburg, Va. (IMG Academy) 75 Cason Henry OL 6-6 300 FR HS Marietta, Ga. (Walton) 40 Alex Herrera K/P	4 Colten Gauthier	QB	6-3	215	R-FR	SQ	· ·
44 Sherrod Greene LB 6-1 233 S-SR 3L Rocky Mount, N.C. (Rocky Mount) 26 Landon Grier DB 5-9 185 R-SO SQ Fort Lauderdale, Fla. 54 Jovaughn Gwyn OL 6-3 300 R-SR 3L Charlotte, N.C. (Harding University) 65 Jackson Hall OL 6-3 300 FR HS Honea Path, S.C. (Belton-Honea Path) 34 Cam Hardy DB 6-1 193 R-FR SQ Frisco, Texas (Reedy) 26 Nathan Harris-Waynick RB 5-10 205 R-FR SQ Sumter, S.C. (Sumter) 91 Tonka Hemingway DL 6-3 295 JR 2L Conway, S.C. (Conway) 77 Colin Henrich OL 6-3 305 R-FR SQ Leesburg, Va. (IMG Academy) 75 Cason Henry OL 6-6 300 FR HS Marietta, Ga. (Walton) 40 Alex Herrera K/P 6-0 195 R-JR L Columbia, S.C. (Spring Valley) 50 Felix Hixon	76 B L C'I	DD		045	D 1D		
26 Landon Grier DB 5-9 185 R-SO SQ Fort Lauderdale, Fla. 54 Jovaughn Gwyn OL 6-3 300 R-SR 3L Charlotte, N.C. (Harding University) 65 Jackson Hall OL 6-3 300 FR HS Honea Path, S.C. (Belton-Honea Path) 34 Cam Hardy DB 6-1 193 R-FR SQ Frisco, Texas (Reedy) 26 Nathan Harris-Waynick RB 5-10 205 R-FR SQ Sumter, S.C. (Sumter) 91 Tonka Hemingway DL 6-3 295 JR 2L Conway, S.C. (Conway) 77 Colin Henrich OL 6-3 305 R-FR SQ Leesburg, Va. (IMG Academy) 75 Cason Henry OL 6-6 300 FR HS Marietta, Ga. (Walton) 40 Alex Herrera K/P 6-0 195 R-JR 1L Columbia, S.C. (Spring Valley) 50 Felix Hixon DL 6-3 300 FR HS Santee, S.C. (Clarendon Hall) 14 Joey Hunter D							
54 Jovaughn Gwyn OL 6-3 300 R-SR 3L Charlotte, N.C. (Harding University) 65 Jackson Hall OL 6-3 300 FR HS Honea Path, S.C. (Belton-Honea Path) 34 Cam Hardy DB 6-1 193 R-FR SQ Frisco, Texas (Reedy) 26 Nathan Harris-Waynick RB 5-10 205 R-FR SQ Sumter, S.C. (Sumter) 91 Tonka Hemingway DL 6-3 295 JR 2L Conway, S.C. (Conway) 77 Colin Henrich OL 6-3 305 R-FR SQ Leesburg, Va. (IMG Academy) 75 Cason Henry OL 6-6 300 FR HS Marietta, Ga. (Walton) 40 Alex Herrera K/P 6-0 195 R-JR 1L Columbia, S.C. (Spring Valley) 50 Felix Hixon DL 6-3 300 FR HS Sackson, Ga. (Jackson) 20 Kylic Horton WR 6-4							
54 Jovaughn Gwyn OL 6-3 300 R-SR 3L Charlotte, N.C. (Harding University) 65 Jackson Hall OL 6-3 300 FR HS Honea Path, S.C. (Belton-Honea Path) 34 Cam Hardy DB 6-1 193 R-FR SQ Frisco, Texas (Reedy) 26 Nathan Harris-Waynick RB 5-10 205 R-FR SQ Sumter, S.C. (Sumter) 91 Tonka Hemingway DL 6-3 295 JR 2L Conway, S.C. (Conway) 77 Colin Henrich OL 6-3 305 R-FR SQ Leesburg, Va. (IMG Academy) 75 Cason Henry OL 6-6 300 FR HS Marietta, Ga. (Walton) 40 Alex Herrera K/P 6-0 195 R-JR 1L Columbia, S.C. (Spring Valley) 50 Felix Hixon DL 6-3 300 FR HS Jackson, Ga. (Jackson) 20 Kylic Horton WR 6-4	20 Landon Gnei	DD	5-5	103	11-30	JQ	· ·
65 Jackson Hall OL 6-3 300 FR HS Honea Path, S.C. (Belton-Honea Path) 34 Cam Hardy DB 6-1 193 R-FR SQ Frisco, Texas (Reedy) 26 Nathan Harris-Waynick RB 5-10 205 R-FR SQ Sumter, S.C. (Sumter) 91 Tonka Hemingway DL 6-3 295 JR 2L Conway, S.C. (Conway) 77 Colin Henrich OL 6-3 305 R-FR SQ Leesburg, Va. (IMG Academy) 75 Cason Henry OL 6-6 300 FR HS Marietta, Ga. (Walton) 40 Alex Herrera K/P 6-0 195 R-JR 1L Columbia, S.C. (Spring Valley) 50 Felix Hixon DL 6-3 300 FR HS Jackson, Ga. (Jackson) 20 Kylic Horton WR 6-4 205 FR HS Santee, S.C. (Clarendon Hall) 14 Joey Hunter DB 6-1 20	54 Jovaughn Gwyn	OL	6-3	300	R-SR	3L	· · · · · · · · · · · · · · · · · · ·
26 Nathan Harris-Waynick RB 5-10 205 R-FR SQ Sumter, S.C. (Sumter) 91 Tonka Hemingway DL 6-3 295 JR 2L Conway, S.C. (Conway) 77 Colin Henrich OL 6-3 305 R-FR SQ Leesburg, Va. (IMG Academy) 75 Cason Henry OL 6-6 300 FR HS Marietta, Ga. (Walton) 40 Alex Herrera K/P 6-0 195 R-JR 1L Columbia, S.C. (Spring Valley) 50 Felix Hixon DL 6-3 300 FR HS Jackson, Ga. (Jackson) 20 Kylic Horton WR 6-4 205 FR HS Santee, S.C. (Clarendon Hall) 14 Joey Hunter DB 6-1 200 R-SO SQ Atlanta, Ga. (Sandy Creek) 95 Alex Huntley DL 6-4 305 R-SO 1L Blythewood, S.C. (Hammond School) 98 Mitch Jeter PK 5-10 195 JR 2L Salisbury, N.C. (Cannon School) 19 Brad Johnson LB 6-2 238 S-SR 4L Pendleton, S.C. (Pendleton) 10 Tyreek Johnson	,		6-3	300	FR	HS	Honea Path, S.C. (Belton-Honea Path)
91 Tonka Hemingway DL 6-3 295 JR 2L Conway, S.C. (Conway) 77 Colin Henrich OL 6-3 305 R-FR SQ Leesburg, Va. (IMG Academy) 75 Cason Henry OL 6-6 300 FR HS Marietta, Ga. (Walton) 40 Alex Herrera K/P 6-0 195 R-JR 1L Columbia, S.C. (Spring Valley) 50 Felix Hixon DL 6-3 300 FR HS Jackson, Ga. (Jackson) 20 Kylic Horton WR 6-4 205 FR HS Santee, S.C. (Clarendon Hall) 14 Joey Hunter DB 6-1 200 R-SO SQ Atlanta, Ga. (Sandy Creek) 95 Alex Huntley DL 6-4 305 R-SO 1L Blythewood, S.C. (Hammond School) 98 Mitch Jeter PK 5-10 195 JR 2L Salisbury, N.C. (Cannon School) 19 Brad Johnson LB 6-2 238 S-SR 4L Pendleton, S.C. (Pendleton) 10 Tyreek Johnson	34 Cam Hardy	DB	6-1	193	R-FR	SQ	Frisco, Texas (Reedy)
77 Colin Henrich OL 6-3 305 R-FR SQ Leesburg, Va. (IMG Academy) 75 Cason Henry OL 6-6 300 FR HS Marietta, Ga. (Walton) 40 Alex Herrera K/P 6-0 195 R-JR 1L Columbia, S.C. (Spring Valley) 50 Felix Hixon DL 6-3 300 FR HS Jackson, Ga. (Jackson) 20 Kylic Horton WR 6-4 205 FR HS Santee, S.C. (Clarendon Hall) 14 Joey Hunter DB 6-1 200 R-SO SQ Atlanta, Ga. (Sandy Creek) 95 Alex Huntley DL 6-4 305 R-SO 1L Blythewood, S.C. (Hammond School) 98 Mitch Jeter PK 5-10 195 JR 2L Salisbury, N.C. (Cannon School) 19 Brad Johnson LB 6-2 238 S-SR 4L Pendleton, S.C. (Pendleton) 10 Tyreek Johnson EDGE 6-3 265 R-JR 1L Sumter, S.C. (Lakewood) 72 Trai Jones	26 Nathan Harris-Wayni	ck RB	5-10	205	R-FR	SQ	Sumter, S.C. (Sumter)
75 Cason Henry OL 6-6 300 FR HS Marietta, Ga. (Walton) 40 Alex Herrera K/P 6-0 195 R-JR 1L Columbia, S.C. (Spring Valley) 50 Felix Hixon DL 6-3 300 FR HS Jackson, Ga. (Jackson) 20 Kylic Horton WR 6-4 205 FR HS Santee, S.C. (Clarendon Hall) 14 Joey Hunter DB 6-1 200 R-SO SQ Atlanta, Ga. (Sandy Creek) 95 Alex Huntley DL 6-4 305 R-SO 1L Blythewood, S.C. (Hammond School) 98 Mitch Jeter PK 5-10 195 JR 2L Salisbury, N.C. (Cannon School) 19 Brad Johnson LB 6-2 238 S-SR 4L Pendleton, S.C. (Pendleton) 10 Tyreek Johnson EDGE 6-3 265 R-JR 1L Sumter, S.C. (Lakewood) 72 Trai Jones OL 6-2 308 R-SO 1L Abbeville, S.C. (Abbeville) 45 William Joyce	91 Tonka Hemingway	DL	6-3	295	JR	2L	Conway, S.C. (Conway)
40 Alex Herrera K/P 6-0 195 R-JR 1L Columbia, S.C. (Spring Valley) 50 Felix Hixon DL 6-3 300 FR HS Jackson, Ga. (Jackson) 20 Kylic Horton WR 6-4 205 FR HS Santee, S.C. (Clarendon Hall) 14 Joey Hunter DB 6-1 200 R-SO SQ Atlanta, Ga. (Sandy Creek) 95 Alex Huntley DL 6-4 305 R-SO 1L Blythewood, S.C. (Hammond School) 98 Mitch Jeter PK 5-10 195 JR 2L Salisbury, N.C. (Cannon School) 19 Brad Johnson LB 6-2 238 S-SR 4L Pendleton, S.C. (Pendleton) 10 Tyreek Johnson EDGE 6-3 265 R-JR 1L Sumter, S.C. (Lakewood) 72 Trai Jones OL 6-2 308 R-SO 1L Abbeville, S.C. (Abbeville) 45 William Joyce P 6-3 215 R-FR SQ Spartanburg, S.C. (Fort Dorchester) 32 Mo							- 1
50 Felix Hixon DL 6-3 300 FR HS Jackson, Ga. (Jackson) 20 Kylic Horton WR 6-4 205 FR HS Santee, S.C. (Clarendon Hall) 14 Joey Hunter DB 6-1 200 R-SO SQ Atlanta, Ga. (Sandy Creek) 95 Alex Huntley DL 6-4 305 R-SO 1L Blythewood, S.C. (Hammond School) 98 Mitch Jeter PK 5-10 195 JR 2L Salisbury, N.C. (Cannon School) 19 Brad Johnson LB 6-2 238 S-SR 4L Pendleton, S.C. (Pendleton) 10 Tyreek Johnson EDGE 6-3 265 R-JR 1L Sumter, S.C. (Lakewood) 72 Trai Jones OL 6-2 308 R-SO 1L Abbeville, S.C. (Abbeville) 45 William Joyce P 6-3 215 R-FR SQ Spartanburg, S.C. (Spartanburg) 5 Dakereon Joyner WR 6-1 215 R-SR 3L N. Charleston, S.C. (Fort Dorchester) 32 Mohamed Kaba LB 6-2 239 JR 2L Clinton, N.C. (Clinton)	•						
20 Kylic Horton WR 6-4 205 FR HS Santee, S.C. (Clarendon Hall) 14 Joey Hunter DB 6-1 200 R-SO SQ Atlanta, Ga. (Sandy Creek) 95 Alex Huntley DL 6-4 305 R-SO 1L Blythewood, S.C. (Hammond School) 98 Mitch Jeter PK 5-10 195 JR 2L Salisbury, N.C. (Cannon School) 19 Brad Johnson LB 6-2 238 S-SR 4L Pendleton, S.C. (Pendleton) 10 Tyreek Johnson EDGE 6-3 265 R-JR 1L Sumter, S.C. (Lakewood) 72 Trai Jones OL 6-2 308 R-SO 1L Abbeville, S.C. (Abbeville) 45 William Joyce P 6-3 215 R-FR SQ Spartanburg, S.C. (Spartanburg) 5 Dakereon Joyner WR 6-1 215 R-SR 3L N. Charleston, S.C. (Fort Dorchester) 32 Mohamed Kaba LB 6-2 239 JR 2L Clinton, N.C. (Clinton)							
14 Joey Hunter DB 6-1 200 R-SO SQ Atlanta, Ga. (Sandy Creek) 95 Alex Huntley DL 6-4 305 R-SO 1L Blythewood, S.C. (Hammond School) 98 Mitch Jeter PK 5-10 195 JR 2L Salisbury, N.C. (Cannon School) 19 Brad Johnson LB 6-2 238 S-SR 4L Pendleton, S.C. (Pendleton) 10 Tyreek Johnson EDGE 6-3 265 R-JR 1L Sumter, S.C. (Lakewood) 72 Trai Jones OL 6-2 308 R-SO 1L Abbeville, S.C. (Abbeville) 45 William Joyce P 6-3 215 R-FR SQ Spartanburg, S.C. (Spartanburg) 5 Dakereon Joyner WR 6-1 215 R-SR 3L N. Charleston, S.C. (Fort Dorchester) 32 Mohamed Kaba LB 6-2 239 JR 2L Clinton, N.C. (Clinton)							
95 Alex Huntley DL 6-4 305 R-SO 1L Blythewood, S.C. (Hammond School) 98 Mitch Jeter PK 5-10 195 JR 2L Salisbury, N.C. (Cannon School) 19 Brad Johnson LB 6-2 238 S-SR 4L Pendleton, S.C. (Pendleton) 10 Tyreek Johnson EDGE 6-3 265 R-JR 1L Sumter, S.C. (Lakewood) 72 Trai Jones OL 6-2 308 R-SO 1L Abbeville, S.C. (Abbeville) 45 William Joyce P 6-3 215 R-FR SQ Spartanburg, S.C. (Spartanburg) 5 Dakereon Joyner WR 6-1 215 R-SR 3L N. Charleston, S.C. (Fort Dorchester) 32 Mohamed Kaba LB 6-2 239 JR 2L Clinton, N.C. (Clinton)							
98 Mitch Jeter PK 5-10 195 JR 2L Salisbury, N.C. (Cannon School) 19 Brad Johnson LB 6-2 238 S-SR 4L Pendleton, S.C. (Pendleton) 10 Tyreek Johnson EDGE 6-3 265 R-JR 1L Sumter, S.C. (Lakewood) 72 Trai Jones OL 6-2 308 R-SO 1L Abbeville, S.C. (Abbeville) 45 William Joyce P 6-3 215 R-FR SQ Spartanburg, S.C. (Spartanburg) 5 Dakereon Joyner WR 6-1 215 R-SR 3L N. Charleston, S.C. (Fort Dorchester) 32 Mohamed Kaba LB 6-2 239 JR 2L Clinton, N.C. (Clinton)	•						•
19 Brad Johnson LB 6-2 238 S-SR 4L Pendleton, S.C. (Pendleton) 10 Tyreek Johnson EDGE 6-3 265 R-JR 1L Sumter, S.C. (Lakewood) 72 Trai Jones OL 6-2 308 R-SO 1L Abbeville, S.C. (Abbeville) 45 William Joyce P 6-3 215 R-FR SQ Spartanburg, S.C. (Spartanburg) 5 Dakereon Joyner WR 6-1 215 R-SR 3L N. Charleston, S.C. (Fort Dorchester) 32 Mohamed Kaba LB 6-2 239 JR 2L Clinton, N.C. (Clinton)	•						· · · · · · · · · · · · · · · · · · ·
10 Tyreek JohnsonEDGE 6-3265R-JR1LSumter, S.C. (Lakewood)72 Trai JonesOL 6-2308R-SO 1LAbbeville, S.C. (Abbeville)45 William JoyceP 6-3215R-FR SQSpartanburg, S.C. (Spartanburg)5 Dakereon JoynerWR 6-1215R-SR 3LN. Charleston, S.C. (Fort Dorchester)32 Mohamed KabaLB 6-2239JR 2LClinton, N.C. (Clinton)							•
45 William Joyce P 6-3 215 R-FR SQ Spartanburg, S.C. (Spartanburg) 5 Dakereon Joyner WR 6-1 215 R-SR 3L N. Charleston, S.C. (Fort Dorchester) 32 Mohamed Kaba LB 6-2 239 JR 2L Clinton, N.C. (Clinton)							
5 Dakereon Joyner WR 6-1 215 R-SR 3L N. Charleston, S.C. (Fort Dorchester) 32 Mohamed Kaba LB 6-2 239 JR 2L Clinton, N.C. (Clinton)	72 Trai Jones	OL	6-2	308	R-SO	1L	Abbeville, S.C. (Abbeville)
32 Mohamed Kaba LB 6-2 239 JR 2L Clinton, N.C. (Clinton)	45 William Joyce	Р	6-3	215	R-FR	SQ	Spartanburg, S.C. (Spartanburg)
	•						
12 Iraevon Kenion IE 6-4 245 R-JR 1L Monroe, N.C. (Wake Forest)							
	12 Iraevon Kenion	ΙE	6-4	245	K-JR	ΊL	ivionroe, N.C. (Wake Forest)

Nο	.Name	POS.	нт	W/T	CI	FYP	Hometown (High/Last School)
	Kai Kroeger	P P		207	JR		Lake Forest, Ill. (Lake Forest)
	Vershon Lee	OL.		308	JR	2L	
	Xavier Legette	WR		220	SR	3L	
	Daniel Lester	PK		212	FR		Land O' Lakes, Fla. (Sunlake)
	MarShawn Lloyd	RB					Wilmington, Del. (DeMatha)
	Grayson Mains	OL		300			Cumming, Ga. (Lambert)
	Payton Mangrum	WR					Greenville, S.C. (Eastside)
	Hank Manos	OL			R-SR		
99	D'Andre Martin	DL		305			Durham, N.C. (Life Christian Academy)
22	Bam Martin-Scott	LB	6-2	235			Fort Wayne, Ind. (Snider/
							Dodge City C.C.)
35	Chase McCracken	RB	5-10	208	FR	HS	Hilton Head, S.C. (Hilton Head Island)
21	Juju McDowell	RB	5-9	180	SO	1L	Bainbridge, Ga. (Lee County)
25	Dante Miller	RB	5-9	200	GR	TR	Rockingham, N.C. (Richmond/
							Columbia)
	Jakai Moore	OL		305			Nokesville, Va. (Patriot)
_	JonDarius Morgan	OL					Birmingham, Ala. (Huffman)
	Joseph Morris	WR					Camden, S.C. (Camden/N. Greenville)
	Aaron Morton	WR					Cincinnati, Ohio (Loveland)
	Keenan Nelson Jr.	DB		200			Philadelphia, Pa. (St. Joseph's Prep)
	Jaylen Nichols	OL		322	SR	3L	
23	Isaiah Norris	DB	5-11	185	R-JR	SQ	Anderson, S.C. (T.L. Hanna/
_	Zacch Pickens	DL	<i>C</i> 1	305	SR	71	Georgia Military) Anderson, S.C. (T.L. Hanna)
	Ronnie Porter	LB					Columbia, S.C. (Heathwood Hall)
	Cole Rasmussen						Fort Mill, S.C. (Fort Mill/Charleston So.)
	Spencer Rattler			215			Phoenix, Ariz. (Pinnacle/Oklahoma)
	Devonni Reed	-		200	GR		Detroit, Mich. (Belleville/
J	Devolili Need	DD	J-11	200	GIV	111	Central Michigan)
24	Eriq Rice	WR	6-1	195	R-FR	SO	Columbia, S.C. (A.C. Flora)
	Hunter Rogers	LS					Columbia, S.C. (Spring Valley)
	Ben Rollins	WR					Inman, S.C. (Chapman)
	Anthony Rose	DB		190			Miami, Fla. (Miami Central)
	Tyrese Ross	DB			R-SR		Jacksonville, Fla. (Westlake/
	,						Washington State)
16	Corey Rucker	WR	6-1	212	JR	TR	Bentonia, Miss. (Yazoo County/
							Arkansas State)
28	Darius Rush	DB	6-2	200	R-SR	3L	Kingstree, S.C. (C.E. Murray)
82	Landon Samson	WR	6-0	195	FR	HS	Southlake, Texas (Southlake Carroll)
88	Jesse Sanders	TE	6-3	245	R-SO	SQ	Aiken, S.C. (South Aiken)
90	T.J. Sanders	DL	6-5	300	R-FR	SQ	Marion, S.C. (Marion)
35	Akhnaton Shabazz	LB	6-0	225	FR	HS	Marietta, Ga. (Harrison)
22	Zavier Short	TE	6-2	220	FR	HS	Chapin, S.C. (Chapin)
9	Cam Smith	DB	6-0	188	R-JR	2L	Blythewood, S.C. (Westwood)
27	DQ Smith	DB	6-1	212	FR	HS	Columbia, S.C. (Spring Valley)
29	David Spaulding	DB	6-1	197	R-JR	1L	, ,
							Georgia Southern)
18	Austin Stogner	TE	6-5	250	GR	TR	Plano, Texas (Prestonwood
_		FDGE	٠.	0.45	c cp	41	Christian/Oklahoma)
7	Jordan Strachan	EDGE	0-5	245	2-2K	1L	Kingsland, Ga. (Camden County/ Georgia State)
67	Chase Sweigart	OL	6-6	305	FR	HS	Chapin, S.C. (Chapin)
	Chad Terrell	TE			S-SR		
	Bryan Thomas Jr.	EDGE					Windermere, Fla. (Foundation
	,						Academy)
27	D.J. Twitty	RB	6-0	225	R-SR	TR	
6	Josh Vann	WR	5-11	192	S-SR	4L	Tucker, Ga. (Tucker)
66	Mac Walters	OL	6-6	290	FR	HS	Myrtle Beach, S.C. (Myrtle Beach)
62	Tyshawn Wannamake	r OL	6-3	308	R-SO	1L	St. Matthews, S.C. (Calhoun County)
42	Darryle Ware	LB	6-1	228	R-SO	1L	Charleston, S.C. (Fort Dorchester)
64	Demetrius Watson	DL	6-3	290	FR	HS	Charleston, S.C. (Fort Dorchester)
94	M.J. Webb	DL	6-3	313	S-SR	3L	Rutledge, Ga. (Morgan County)
3	Antwane Wells Jr.	WR	6-1	207	JR	TR	Richmond, Va. (Highland Springs/
							James Madison)
15	Donovan Westmoreland	l LB	6-1	228	FR	HS	Griffin, Ga. (Griffin)
54	Jamaal Whyce	DL	6-3	305	FR	HS	Miami, Fla. (Florida Christian)
	Debo Williams	LB	6-1	237	R-SO		
	Peyton Williams	DB		200	FR		Heath, Texas (Rockwall-Heath)
79	Dylan Wonnum	OL	6-5	305	S-SR	4L	Tucker, Ga. (Tucker)



No	.Name	POS.	нт	W/T	CI	FYP	Hometown (High/Last School)	No	.Name	POS.
	Jaheim Bell	TE		232			Lake City, Fla. (Valdosta)		Jace Blackshear	DB
	Debo Williams	LB					Smyrna, Del. (Smyrna/Delaware)	. 50	Jace Blacksfiedi	DD
								71	Dayston Williams	DD
	MarShawn Lloyd	RB					Wilmington, Del. (DeMatha)		Peyton Williams	DB
5	Devonni Reed	DB	5-11	200	GR	IK	Detroit, Mich. (Belleville/		DJ Black	WR
							Central Michigan)		Mohamed Kaba	LB
3	Antwane Wells Jr.	WR	6-1	207	JR	TR	Richmond, Va. (Highland Springs/		Bradley Dunn	RB
_							James Madison)	33	Kajuan Banks	DB
4	Terrell Dawkins	EDGE	6-4	250	R-JR	TR	Concord, N.C. (Cox Mill/NC State)	34	Matthew Bailey	LS
4	Colten Gauthier	QB	6-3	215	R-FR	SQ	Bethlehem, Ga. (Hebron Christian	34	Cam Hardy	DB
							Academy)	35	Chase McCracken	RB
5	Dakereon Joyner	WR	6-1	215	R-SR	3L	N. Charleston, S.C. (Fort Dorchester)	35	Akhnaton Shabazz	LB
5	Jordan Burch	EDGE	6-6	275	JR	2L	Columbia, S.C. (Hammond School)	36	B.J. Gibson	DB
	Josh Vann	W/R	5-11	192			Tucker, Ga. (Tucker)		Hunter Rogers	LS
	Zacch Pickens	DL		305	SR		Anderson, S.C. (T.L. Hanna)		Kai Kroeger	P
							Kingsland, Ga. (Camden County/		Alex Herrera	K/P
,	JOIGAII Stractian	LDGL	0-5	243	3-31	IL	Georgia State)		Ronnie Porter	LB
7	Cooper Dottler	OB	C 1	215	ח וח	TD	•			
	Spencer Rattler						Phoenix, Ariz. (Pinnacle/Oklahoma)		Andrew Colasurdo	LB
8	Christian Beal-Smith	RB	5-9	205	GR	IR	Winston-Salem, N.C. (East Forsyth/		Darryle Ware	LB
							Wake Forest)		Daniel Lester	PK
8	Gilber Edmond	EDGE	6-5	250	R-SO	1L	Fort Pierce, Fla. (Westwood)	43	Joseph Byrnes	DB
9	Cam Smith	DB	6-0	188	R-JR	2L	Blythewood, S.C. (Westwood)	44	Nate Adkins	TE
9	Luke Doty	QB	6-1	210	JR	2L	Myrtle Beach, S.C. (Myrtle Beach)	l I		
10	Ahmarean Brown	WR	5-9	167	SR	1L	Tampa, Fla. (Jefferson/Georgia Tech)	44	Sherrod Greene	LB
10	Tyreek Johnson	EDGE	6-3	265	R-JR		Sumter, S.C. (Lakewood)	45	Colin Bryant	LB
	Braden Davis		6-5				Middletown, Del. (Middletown)		William Joyce	Р
	Emory Floyd			185	FR		Marietta, Ga. (Hillgrove)		Cole Rasmussen	LS
	Traevon Kenion	TE					Monroe, N.C. (Wake Forest)		Bryan Thomas Jr.	EDGE
								40	Diyan momas Ji.	LDUL
	Anthony Rose	DB		190			Miami, Fla. (Miami Central)	-		
13	Jalen Brooks	WR	6-2	205	S-SR	2L	Harrisburg, N.C. (Hickory Ridge/		King-Demenian Ford	DB
							Tarleton State)	49	Dave Adams	TE
14	Joey Hunter	DB	6-1	200	R-SO	SQ	Atlanta, Ga. (Sandy Creek)	50	Felix Hixon	DL
14	Lovasea Carroll	RB	6-2	205	R-FR	TR	Warrenton, Ga (IMG Academy/	52	Jaylen Nichols	OL
							Georgia)	52	Stone Blanton	LB
15	Tanner Bailey	QB	6-1	205	FR	HS	Gordo, Ala. (Gordo)	l I		
	Donovan Westmoreland	-	6-1				Griffin, Ga. (Griffin)	53	Vershon Lee	OL
							Atlanta, Ga. (Booker T. Washington)		Jovaughn Gwyn	OL
			6-1		JR		Bentonia, Miss. (Yazoo County/		Jamaal Whyce	DL
10	Corey Rucker	VVK	0-1	212	JK	IK	•		,	
							Arkansas State)		Jakai Moore	OL
17	Xavier Legette	WR	6-3		SR		Mullins, S.C. (Mullins)	57	Grayson Mains	OL
18	Austin Stogner	TE	6-5	250	GR	TR	Plano, Texas (Prestonwood	60	Jordan Davis	OL
							Christian/Oklahoma)	62	Tyshawn Wannamake	er OL
18	Keenan Nelson Jr.	DB	6-1	200	FR	HS	Philadelphia, Pa. (St. Joseph's Prep)	64	JonDarius Morgan	OL
19	Brad Johnson	LB	6-2	238	S-SR	4L	Pendleton, S.C. (Pendleton)	64	Demetrius Watson	DL
19	Ben Rollins	WR					Inman, S.C. (Chapman)	65	Jackson Hall	OL
	Tyrese Ross	DB					Jacksonville, Fla. (Westlake/	_	Mac Walters	OL
	1,105011055		0 0				Washington State)		Chase Sweigart	OL
20	Kulis Horton	WD	<i>C</i> 1	205	ED	ыс	-		_	OL
	Kylic Horton			205			Santee, S.C. (Clarendon Hall)		Wyatt Campbell	
	Juju McDowell	RB		180	SO		Bainbridge, Ga. (Lee County)		Hank Manos	OL
	Nick Emmanwori	DB		218			Irmo, S.C. (Irmo)		Eric Douglas	OL
22	Bam Martin-Scott	LB	6-2	235	R-JR	SQ	Fort Wayne, Ind. (Snider/		Trai Jones	OL
							Dodge City C.C.)		Ryan Brubaker	OL
22	Zavier Short	TE	6-2	220	FR	HS	Chapin, S.C. (Chapin)	75	Cason Henry	OL
23	Isaiah Norris	DB	5-11	185	R-JR	SQ	Anderson, S.C. (T.L. Hanna/	77	Colin Henrich	OL
							Georgia Military)		Dylan Wonnum	OL
23	Rashad Amos	RB	6-2	227	R-S∩	SO	Fayetteville, Ga. (Sandy Creek)		Wyatt Campbell	TE
	Marcellas Dial	DB					Woodruff, S.C. (Woodruff/		Aaron Morton	WR
24	iviai CeiidS Didi	טט	0-0	172	אנייו	ΤL				
	F : D:	14.5		40-	D ==		Georgia Military)		Landon Samson	WR
_	Eriq Rice	WR					Columbia, S.C. (A.C. Flora)		Payton Mangrum	WR
25	Dante Miller	RB	5-9	200	GR	TR	Rockingham, N.C. (Richmond/	_	Chad Terrell	TE
							Columbia)	87	Joseph Morris	WR
25	O'Donnell Fortune	DB	6-1	185	R-SO	1L	Sumter, S.C. (Sumter)	88	Jesse Sanders	TE
26	Landon Grier	DB	5-9	185	R-SO	SQ	Fort Lauderdale, Fla.	89	O'Mega Blake	WR
							(St. Thomas Aguinas)		T.J. Sanders	DL
26	Nathan Harris-Waynic	k RR	5-10	205	R-FP	SO	Sumter, S.C. (Sumter)		Tonka Hemingway	DL
	•							_	Nick Barrett	
	D.J. Twitty	RB					Inman, S.C. (Chapman/E. Tenn. State)			DL
	DQ Smith	DB					Columbia, S.C. (Spring Valley)		M.J. Webb	DL
	Darius Rush	DB					Kingstree, S.C. (C.E. Murray)		Alex Huntley	DL
29	David Spaulding	DB	6-1	197	R-JR	1L	Riceboro, Ga. (Bradwell Institute/	98	Mitch Jeter	PK
							Georgia Southern)	99	D'Andre Martin	DL
29	Jalen Daniels	QB	6-4	215	FR	HS	San Diego, Calif. (Lincoln)			

	.Name		HT				Hometown (High/Last School)
30	Jace Blackshear	DB	5-8	183	FR	HS	Hilton Head, S.C.
	5						(Hilton Head Christian Academy)
	Peyton Williams	DB		200	FR		Heath, Texas (Rockwall-Heath)
	DJ Black	WR		195	FR		Inman, S.C. (Chapman)
	Mohamed Kaba	LB		239	JR		Clinton, N.C. (Clinton)
	Bradley Dunn	RB					Columbia, S.C. (Hammond School)
	Kajuan Banks	DB	5-10		FR		Tallahassee, Fla. (Godby)
	Matthew Bailey Cam Hardy	LS DB		215193			Deland, Fla. (Deland)
	Chase McCracken	RB	5-10		FR		Frisco, Texas (Reedy) Hilton Head, S.C. (Hilton Head Island)
	Akhnaton Shabazz	LB		225	FR		Marietta, Ga. (Harrison)
_	B.J. Gibson	DB		215			Marietta, Ga. (Walton/Navy)
	Hunter Rogers	LS					Columbia, S.C. (Spring Valley)
	Kai Kroeger	Р		207	JR		Lake Forest, III. (Lake Forest)
	Alex Herrera	K/P		195			Columbia, S.C. (Spring Valley)
	Ronnie Porter	LB					Columbia, S.C. (Heathwood Hall)
_	Andrew Colasurdo	LB		240			Inman, S.C. (Chapman)
	Darryle Ware	LB					Charleston, S.C. (Fort Dorchester)
	Daniel Lester	PK		212	FR		Land O' Lakes, Fla. (Sunlake)
	Joseph Byrnes	DB	6-0	195	R-FR		Camden, S.C. (Camden)
44	Nate Adkins	TE	6-3	252	GR	TR	Knoxville, Tenn. (Bearden/
							East Tennessee State)
44	Sherrod Greene	LB	6-1	233	S-SR	3L	Rocky Mount, N.C. (Rocky Mount)
45	Colin Bryant	LB	6-3	225	R-FR	TR	Mt. Pleasant, S.C. (Wando/Alabama)
45	William Joyce	Р	6-3	215	R-FR	SQ	Spartanburg, S.C. (Spartanburg)
46	Cole Rasmussen	LS	5-11	210	R-SO	SQ	Fort Mill, S.C. (Fort Mill/Charleston So.)
46	Bryan Thomas Jr.	EDGE	6-2	230	FR	HS	Windermere, Fla. (Foundation
							Academy)
47	King-Demenian Ford	DB	6-2	207	R-SO	SQ	Blythewood, S.C. (Blythewood)
49	Dave Adams	TE	6-2	230	R-SO	SQ	Gadsden, S.C. (Blythewood)
50	Felix Hixon	DL		300	FR	HS	Jackson, Ga. (Jackson)
52	Jaylen Nichols	OL	6-5	322	SR	3L	Charlotte, N.C. (Myers Park)
52	Stone Blanton	LB	6-2	235	FR	HS	Jackson, Miss. (Madison-Ridgeland
							Academy)
	Vershon Lee	OL		308	JR		Woodbridge, Va. (Freedom)
	Jovaughn Gwyn	OL			R-SR		
	Jamaal Whyce	DL		305	FR		Miami, Fla. (Florida Christian)
	Jakai Moore	OL		305		2L	, , ,
_	Grayson Mains	OL		300	FR		Cumming, Ga. (Lambert)
	Jordan Davis	OL		305			Fairburn, Ga. (Creekside)
	Tyshawn Wannamake			312	R-SO		
	JonDarius Morgan Demetrius Watson	OL					Birmingham, Ala. (Huffman)
	Jackson Hall	DL OL		290300	FR FR	HS	Charleston, S.C. (Fort Dorchester) Honea Path, S.C. (Belton-Honea Path)
	Mac Walters	OL		290	FR		Myrtle Beach, S.C. (Myrtle Beach)
	Chase Sweigart	OL		305	FR		Chapin, S.C. (Chapin)
	Wyatt Campbell	OL					Elgin, S.C. (Lugoff-Elgin)
	Hank Manos	OL			R-SR		
	Eric Douglas	OL		297		4L	1 ' ' '
_	Trai Jones	OL					Abbeville, S.C. (Abbeville)
	Ryan Brubaker	OL		280	FR		Stevens, Pa. (Cocalico)
	Cason Henry	OL		295	FR		Marietta, Ga. (Walton)
77	Colin Henrich	OL	6-3	305	R-FR		Leesburg, Va. (IMG Academy)
79	Dylan Wonnum	OL	6-5	305	S-SR	4L	Tucker, Ga. (Tucker)
80	Wyatt Campbell	TE	6-6	310	R-SR	SQ	Elgin, S.C. (Lugoff-Elgin)
81	Aaron Morton	WR	5-8	177	R-FR	SQ	Cincinnati, Ohio (Loveland)
82	Landon Samson	WR	6-0	195	FR	HS	Southlake, Texas (Southlake Carroll)
85	Payton Mangrum	WR	6-0	198	R-SO	1L	Greenville, S.C. (Eastside)
86	Chad Terrell	TE	6-3	227	S-SR	2L	Bogue Chitto, Miss. (North Paulding)
87	Joseph Morris	WR	6-0	195	R-FR	TR	Camden, S.C. (Camden/N. Greenville)
88	Jesse Sanders	TE	6-3	245	R-SO	SQ	Aiken, S.C. (South Aiken)
89	O'Mega Blake	WR	6-2	190	R-FR	SQ	Rock Hill, S.C. (South Pointe)
90	T.J. Sanders	DL	6-5	300	R-FR	SQ	Marion, S.C. (Marion)
91	Tonka Hemingway	DL	6-3	295	JR	2L	7
	Nick Barrett	DL		330	SO	1L	
	M.J. Webb	DL		313		3L	
	Alex Huntley	DL			R-SO	1L	
	Mitch Jeter	PK	5-10		JR	2L	Salisbury, N.C. (Cannon School)
99	D'Andre Martin	DL	6-4	305	FR	HS	Durham, N.C. (Life Christian Academy)



		Offe	ens	se		
WR		Xavier Legette Antwane Wells Jr.		220 207	SR-3L JR-TR	Mullins, S.C. Richmond, Va.
WR		Ahmarean Brown Dakereon Joyner		167 215	SR-1L SR-3L	Tampa, Fla. N. Charleston, S.C.
WR		Jalen Brooks Josh Vann			SR-2L SR-4L	Harrisburg, N.C. Tucker, Ga.
LT		Jaylen Nichols Jakai Moore			SR-3L JR-2L	Charlotte, N.C. Nokesville, Va.
LG		Trai Jones Vershon Lee			SO-1L JR-2L	Abbeville, S.C. Woodbridge, Va.
OC		Eric Douglas Hank Manos		297 303	SR-4L SR-1L	
RG		Jovaughn Gwyn Wyatt Campbell			SR-3L SR-SQ	Charlotte, N.C. Elgin, S.C.
RT		Dylan Wonnum Tyshawn Wannamaker				Tucker, Ga. St. Matthews, S.C.
TE		Austin Stogner Traevon Kenion			GR-TR JR-1L	Plano, Texas Monroe, N.C.
TE		Jaheim Bell Nate Adkins			JR-2L GR-TR	Lake City, Fla. Knoxville, Tenn.
QB		Spencer Rattler Luke Doty	6-1 6-1	215 210	JR-TR JR-2L	Phoenix, Ariz. Myrtle Beach, S.C.
RB	1 21 or 8	MarShawn Lloyd Juju McDowell Christian Beal-Smith	5-9	180	SO-1L	Wilmington, Del. Bainbridge, Ga. Winston-Salem, N.C.


		Det	fense	
EDGE	-	Jordan Burch Tyreek Johnson	6-6 275 6-3 265	Columbia, S.C. Sumter, S.C.
DT	-	Zacch Pickens M.J. Webb	6-4 305 6-3 313	Anderson, S.C. Rutledge, Ga.
DT o		Tonka Hemingway Alex Huntley	6-3 295 6-4 305	Conway, S.C. Blythewood, S.C.
EDGE	_	Gilber Edmond Bryan Thomas Jr.		Fort Pierce, Fla. Windermere, Fla.
MLB		Sherrod Greene Stone Blanton	6-1 233 6-2 235	,
WLB		Brad Johnson Debo Williams	6-2 238 6-1 237	Pendleton, S.C. Smyrna, Del.
NICK _c		Cam Smith DQ Smith	6-0 188 6-1 212	,
СВ		Marcellas Dial Kajuan Banks		Woodruff, S.C. Tallahassee, Fla.
SS		Nick Emmanwori DQ Smith		Irmo, S.C. Columbia, S.C.
FS o	_	Devonni Reed DQ Smith		Detroit, Mich. Columbia, S.C.
СВ		Darius Rush O'Donnell Fortune	6-2 200 6-1 185	Kingstree, S.C. Sumter, S.C.

	spe	Ciaii	212	•	
PK	 Mitch Jeter Alex Herrera			JR-1L JR-1L	Salisbury, N.C. Columbia, S.C.
КО	 Mitch Jeter Alex Herrera			JR-1L JR-1L	, ,
P	Kai Kroeger Alex Herrera				Lake Forest, III. Columbia, S.C.
LSN	Hunter Rogers Matthew Bailey				Columbia, S.C. Deland, Fla.
SSN	Hunter Rogers Matthew Bailey				Columbia, S.C. Deland, Fla.
Н	Kai Kroeger William Joyce				Lake Forest, III. Spartanburg, S.C.
KOR	Xavier Legette Juju McDowell				Mullins, S.C. Leesburg, Ga.
PR	Josh Vann Ahmarean Brown				Tucker, Ga. Tampa, Fla.

Specialists

CLASS DISTINCTION: The SEC student-athlete classification subgroup recommended that schools advance student-athletes forward on their rosters as usual, adding a year on at the end of their eligibility. This more closely mirrors academic progress and is also consistent with criteria for a number of awards. Advancing a student-athlete also includes advancing him to the designation of redshirt freshman redshirt sophomore, etc.







The Beamer File

Full Name: Shane Oakley Beamer **Born:** March 31, 1977 in Charleston, S.C.

Hometown: Blacksburg, Va.

Wife: Emily

Children: Sutton, Olivia and Hunter

High School: Blacksburg (1995)

Colleges: Virginia Tech (1999)

Tennessee (2003)

Shane Beamer, one of the rising stars among coaches in college football, begins his second season as the University of South Carolina's head coach in 2022. He was named the Gamecocks' 36th head football coach on Dec. 6, 2020.

Beamer had a successful first season in Columbia, improving the Gamecocks by 3.5 games, from a 2-8 mark in 2020 to a 7-6 campaign in 2021, including a convincing win over North Carolina in the Duke's Mayo Bowl. He tied the school record for wins by a first-year head coach, doubled the preseason's expected win total and surpassed the win total of the two previous seasons combined, earning him a share of the Steve Spurrier First-Year Coach of the Year Award, presented by the Football Writers Association of America (FWAA). Safety Jaylan Foster earned All-America honors and

three players were selected in the NFL Draft following his inaugural season.

Prior to his first head coaching stint, Beamer had been an assistant coach at seven Football Bowl Subdivision schools for 21 seasons. During his career as an assistant, he coached in 17 bowl games, including a College Football Playoff National Championship Game, posted 18 non-losing seasons, six of those with double-digit victories, and his teams won 63 percent of its games. He has coached all three phases of the game - offense, defense and special teams.

Beamer is not new to South Carolina. The Charleston, S.C. native, served as an assistant coach with the Gamecocks for four seasons from 2007-10 under head coach Steve Spurrier. In 2007, he served as the outside linebackers coach and co-special teams coordinator. He mentored the cornerbacks in 2008, then coached the Spurs and strong safeties and was both the special teams coordinator and recruiting coordinator in 2009 and 2010, setting the foundation for the most successful run in Gamecock Football history.

In 2009 at South Carolina, Beamer was nominated for the Frank Broyles Award, which goes annually to the nation's top assistant coach. His special teams' units recorded five blocked kicks that season, tying for the SEC lead and tying for the eighth-highest total in the nation. He also helped coach a defensive unit that ranked third in the SEC and 15th in the country in total defense, and second in the league and eighth in the country in passing defense.

As the Gamecocks' recruiting coordinator, his 2009 class was ranked 12thbest in the country, and the 2010 and 2011 classes were ranked in the Top 25.

During his tenure as recruiting coordinator, nine Gamecocks were selected in the NFL Draft, including first round selection Stephen Gilmore (Buffalo) and second round picks Alshon Jeffery (Chicago) and D.J. Swearinger (Houston).

The Gamecocks all-time winningest quarterback, Connor Shaw, and rushing touchdown leader, Marcus Lattimore, were also in the 2010 class.

Beamer has been a part of building programs throughout his career. He has been on three coaching staffs where the head coach was in his first or second season at the school. He joined Sylvester Croom's staff at Mississippi State in his first season, Kirby Smart's program at Georgia in his first season, and Lincoln Riley's unit at Oklahoma in his second season.

Beamer came to Carolina from Oklahoma, where he served as the assistant head coach for offense and mentored the tight ends and H-backs for three highly-successful seasons. In 2020, Oklahoma ranked sixth in the country in scoring (43.0), 11th in total offense (494.7) and 14th in passing offense (315.0). In 2019, the Sooners led the nation in yards per play (8.0) and ranked third in total offense (537.6) and fourth in passing efficiency rating (187.0). Oklahoma led the nation in total offense (570.3), scoring offense (48.4) and yards per play (FBS-record 8.6), and ranked second in passing efficiency rating (194.9) in 2018.

Prior to his arrival in Norman, Beamer spent two seasons on the staff at Georgia as tight ends coach and special teams coordinator under Kirby Smart. The Bulldogs posted a 21-7 combined record with Beamer on staff. In 2017, the Bulldogs won the SEC Championship and finished second in the nation, falling in the CFP title game to Alabama in overtime. His special teams ranked eighth nationally in net punting (41.7), and 20th in kickoff returns (23.5) while blocking four kicks.

The son of Hall of Fame coach, Frank Beamer, he worked with his father as the associate head coach and running backs coach at Virginia Tech from 2011-15. In his first year, he coached David Wilson, who broke the Tech single-season rushing record and was named All-American and ACC Player of the Year and went on to become a first-round NFL draft selection by the New York Giants. Shane served as the Hokies' acting head coach in the 2014 Military Bowl win while his father watched from the press box following throat surgery.

Beamer's first full-time coaching position was at Mississippi State, joining the Bulldogs in 2004 as cornerbacks coach and recruiting coordinator. In his first two seasons at State, he guided three defensive backs to SEC All-Freshman Team accolades. He maintained the recruiting coordinator title but made the move to running backs coach in the spring of 2006 where he tutored running back Anthony Dixon to SEC All-Freshman honors.

Beamer spent three seasons (2001-03) as a graduate assistant at Tennessee, helping with the cornerbacks, coaching the placekickers, punters, and long snappers, and assisting in all special teams areas. He also oversaw game opponent scouting while earning a master's degree in sport management in December 2003.

Before joining the staff at Tennessee, he worked one season (2000) as a graduate assistant at Georgia Tech, helping with the Yellow Jacket quarter-backs and wide receivers.

A December 1999 graduate of Virginia Tech, Beamer was a member of five bowl teams (1995-99 seasons) and three Big East Conference championship squads on the Hokie football team as a long snapper and wide receiver. He was a long snapper on the 1999 Virginia Tech team that played for the BCS National Championship.

Beamer and his wife, Emily, are the parents of three children - two daughters, Sutton and Olivia, both born in Columbia, and a son, Hunter, born in Blacksburg, Va.



Beamer Through the Years Record School **Position** Conf. **Head Coach Bowl Game** Year Virginia Tech WR/Long Snapper 1995 10-2 6-1 Frank Beamer Sugar 1996 Virginia Tech WR/Long Snapper 10-2 6-1 Frank Beamer Orange 1997 Virginia Tech WR/Long Snapper 7-5 5-2 Frank Beamer Gator 9-3 5-2 <u>1998</u> WR/Long Snapper Frank Beamer Music City Virginia Tech 1999 Virginia Tech WR/Long Snapper 11-1 7-0 Frank Beamer Sugar 2000 Georgia Tech **Graduate Assistant** 9-3 6-2 George O'Leary Peach 2001 **Graduate Assistant** 11-2 <u>Tennessee</u> 7-1 Phillip Fulmer Citrus 2002 <u>Tennessee</u> **Graduate Assistant** 8-5 5-3 Phillip Fulmer Peach 2003 10-3 6-2 Peach Tennessee Graduate Assistant Phillip Fulmer 2004 Mississippi State Cornerbacks/RC 3-8 2-6 Sylvester Croom <u> 2005</u> Mississippi State Cornerbacks/RC <u>3-8</u> 1-7 Sylvester Croom 2006 Running Backs/RC 3-9 1-7 Mississippi State Sylvester Croom 2007 South Carolina OLB/Co-ST Coord. 6-6 3-5 Steve Spurrier 2008 South Carolina 7-6 4-4 Cornerbacks <u>Outback</u> Steve Spurrier 2009 Spurs/SS/STC/RC 7-6 3-5 South Carolina Steve Spurrier Papajohns.com 2010 South Carolina Spurs/SS/STC/RC 9-5 5-3 Steve Spurrier Chick-fil-A AHC/Running Backs 2011 Virginia Tech 11-3 7-1 Frank Beamer Sugar 2012 Virginia Tech AHC/Running Backs 7-6 4-4 Frank Beamer Russell Athletic 2013 AHC/Running Backs 8-5 5-3 Frank Beamer Sun Virginia Tech 2014 7-6 3-5 Frank Beamer Virginia Tech AHC/Running Backs Military Independence 2015 Virginia Tech AHC/Running Backs 7-6 4-4 Frank Beamer 2016 Tight Ends/STC 8-5 4-4 Kirby Smart Georgia Liberty 2017 Georgia Tight Ends/STC 13-2 7-1 Kirby Smart Rose (CFP)/ CFP Championship 2018 12-2 8-1 Lincoln Riley Oklahoma AHC/TE/H-Backs Orange (CFP) 2019 <u>Oklahoma</u> AHC/TE/H-Backs 12-2 8-1 Lincoln Riley Peach (CFP) <u>Oklahoma</u> 2020 AHC/TE/H-Backs 9-2 6-2 Lincoln Riley Cotton 2021 South Carolina Head Coach 7-6 3-5 Shane Beamer Duke's Mayo 2022 3-4 South Carolina Head Coach 6-4

TOTALS

Virginia Tech	Player	47-13	29-6
Georgia Tech	Graduate Assistant	9-3	6-2
Tennessee	Graduate Assistant	29-10	18-6
Mississippi State	Assistant Coach	9-25	4-20
South Carolina	Assistant Coach	29-23	15-17
Virginia Tech	Assistant Coach	40-26	23-17
Georgia	Assistant Coach	21-7	11-5
Oklahoma	Assistant Coach	33-6	22-4
South Carolina	Head Coach	13-10	6-9
TOTAL	Player	47-13	29-6
TOTAL	Graduate Assistant	38-13	24-8
TOTAL	Assistant Coach	132-87	75-63
TOTAL	Head Coach	13-10	6-9
OVERALL		230-123	134-86
	Georgia Tech Tennessee Mississippi State South Carolina Virginia Tech Georgia Oklahoma South Carolina TOTAL TOTAL TOTAL TOTAL	Georgia Tech Tennessee Mississippi State South Carolina Virginia Tech Georgia Oklahoma South Carolina Assistant Coach Assistant Coach Assistant Coach Assistant Coach Assistant Coach Mead Coach TOTAL	Georgia TechGraduate Assistant9-3TennesseeGraduate Assistant29-10Mississispipi StateAssistant Coach9-25South CarolinaAssistant Coach29-23Virginia TechAssistant Coach40-26GeorgiaAssistant Coach21-7OklahomaAssistant Coach33-6South CarolinaHead Coach13-10TOTALPlayer47-13TOTALGraduate Assistant38-13TOTALAssistant Coach132-87TOTALHead Coach13-10



Beamer in Bowl Games

Year	School	Opponent	Bowl Game	Result
1995	Virginia Tech	Texas	Sugar	W, 28-10
1996	Virginia Tech	Nebraska	Orange	L, 21-41
1997	Virginia Tech	North Carolina	Gator	L, 3-42
1998	Virginia Tech	Alabama	Music City	W, 38-7
1999	Virginia Tech	Florida State	Sugar	L, 29-46
2000	Georgia Tech	LSU	Peach	L, 14-28
2001	Tennessee	Michigan	Citrus	W, 45-17
2002	Tennessee	Maryland	Peach	L, 3-30
2003	Tennessee	Clemson	Peach	L, 14-27
2008	South Carolina	lowa	Outback	L, 10-31
2009	South Carolina	UConn	Papajohns.com	L, 7-20
2010	South Carolina	Florida State	Chick-fil-A	L, 17-26
2011	Virginia Tech	Michigan	Sugar	L, 20-23
2012	Virginia Tech	Rutgers	Russell Athletic	W, 13-10
2013	Virginia Tech	UCLA	Sun	L, 12-42
2014	Virginia Tech	Cincinnati	Military	W, 33-17
2015	Virginia Tech	Tulsa	Independence	W, 55-52
2016	Georgia	TCU	Liberty	W, 31-23
2017	Georgia	Oklahoma	Rose (CFP)	W, 54-48
		Alabama	CFP Championship	L, 23-26
2018	Oklahoma	Alabama	Orange (CFP)	L, 34-45
2019	Oklahoma	LSU	Peach (CFP)	L, 28-63
2021	South Carolina	North Carolina	Duke's Mayo	W, 38-21

Under Beamer

	2022	All
Overall	6-4	13-10
Home	4-2	9-4
Road	2-2	3-6
Neutral	0-0	1-0
August	0-0	0-0
September	3-2	5-4
October	2-1	4-3
November	1-1	3-3
December	0-0	1-0
January	0-0	0-0
Leading after 1st Quarter	4-0	9-1
Tied after 1st Quarter	1-0	1-0
Trailing after 1st Quarter	1-4	3-9
Leading at Halftime	5-0	10-0
Tied at Halftime	1-0	2-0
Trailing at Halftime	0-4	1-10
Leading after 3rd Quarter	6-0	11-0
Tied after 3rd Quarter	0-0	1-0
Trailing after 3rd Quarter	0-4	1-10
When Scoring First	6-0	11-1
When Opp. Scores First	0-4	2-9
Largest Halftime Lead	22	29
Largest Halftime Deficit	24	31
Come From Behind Win	3	14
Score 20-plus Points	6-1	13-3
Score 30-plus Points	5-1	8-1
Opponents Score 20 or less	s 4-0	10-1
Decided by 3 or less	0-0	2-1
Decided by 7 or less	1-0	4-2
Decided by 8 or less	1-0	4-2
Decided by 10 or less	2-0	6-2
Rush for 100-plus Yards	5-0	11-1
Rush for 150-plus Yards	4-0	7-1
Pass for 200-plus Yards	4-2	8-4
Pass for 300-plus Yards	0-1	1-1
Total 400-plus Yards	3-1	7-1
Opp. Rush 100 yards or less Opp. Pass 200 yards or less Opp. Total 300 yards or less	3-1	3-0 7-5 4-0
Commit More Turnovers	1-4	3-7
Commit Fewer Turnovers	2-0	5-2
Commit Equal Turnovers	3-0	5-1
Lead in Time of Possession	1-0	7-2
Trail in Time of Possession	5-4	6-8
Games with a Def. Score	0-0	4-0
Games with a Blocked Kick	3-1	5-2







MARCUS SATTERFIELD Offensive Coordinator/ Quarterback Coach

- Second year at South Carolina.
- ◆ Won games with four different starting quarterbacks in 2021.
- Most recently was on Matt Rhule's staff with the NFL Carolina Panthers.
- Has previous head coaching experience at Tennessee Tech.
- Worked with Beamer when both were GAs at Tennessee.



CLAYTON WHITE Defensive Coordinator/ Inside Linebackers Coach

- Second year at South Carolina.
- Scoring defense improved from 105th to 46th in one year.
- Most recently served as the DC at Western Kentucky.
- ◆ A four-time nominee for the Broyles Award including 2021.
- Played in the NFL for three seasons after graduating from NC State in 2001.



GREG ADKINS Offensive Line Coach

- Second year at South Carolina.
- Most recently was the offensive line coach at Marshall.
- Has previous SEC coaching experience at Tennessee and Georgia.
- Boasts NFL coaching experience with the Buffalo Bills.
- A 1990 graduate of Marshall where he played as an offensive lineman.



TORRIAN GRAY


Defensive Backs Coach

- Second year at South Carolina.
- The Gamecocks led the SEC and ranked seventh in the country in pass defense in 2021.
- Most recently worked as the cornerbacks coach at Florida.
- ▶ Boasts NFL coaching experience with Washington and Chicago.
- Coached at his alma mater (Virginia Tech) for 10 years following his NFL career.



MONTARIO HARDESTY Running Backs Coach

- Second year at South Carolina.
- Had two players invited to the NFL Combine in 2022.
- Most recently was the wide receivers coach at Charlotte.
- Running back who played his collegiate ball at Tennessee...
- Was a second-round pick by the Cleveland Browns in the 2010 NFL Draft.
- ◆ A native of New Bern, N.C.



JIMMY LINDSEY Defensive Line Coach

- ◆ Second year at South Carolina.
- Most recently was on Lovie Smith's staff at Illinois.
- Worked on the Western Kentucky staff with Clayton White from 2017-19.
- Was born in Cheraw, S.C. and grew up in Morven, N.C.
- Has participated in the NFL's Minority Coaching Internship program with four teams.



JUSTIN STEPP

Wide Receivers Coach

- Second year at South Carolina.
- Most recently sered as the wide receivers coach at Arkansas.
- Was a finalist for the 2017
 FootballScoop Wide Receivers
 Coach of the Year award.
- Local product who was raised in the Columbia area and attended Pelion High School.
- ◆ Twin brother, Josh, is an assistant coach at Louisville.



STERLING LUCAS Outside Linebackers/ Defensive Ends Coach

- First year at South Carolina.
- Orangeburg, S.C. native who joined the staff in January.
- Spent 2021 as an assistant defensive line coach for the Jacksonville Jaguars.
- Spent five seasons (2016-20) with the Baltimore Ravens.
- .◆ Began his coaching career at his alma mater, NC State



JODY WRIGHT

Tight Ends Coach

- First year at South Carolina.Joined the staff in February.
- Spent he past two seasons in the NFL with the New York Football Giants.
- Last worked at the collegiate level in 2018 at UAB.
- Owns four national championship rings in two stints at Alabama under Nick Saban.
- Played at Jacksonville State.



PETE LEMBO Associate Head Coach/ Special Teams Coordinator

- Second year at South Carolina.
- Most recently spent two seasons at Memphis.
- Regarded as one of the top special teams coordinators in college football.
- Has head coaching experience at Ball State, Elon and Lehigh.
- Nominated for the Broyles Award in 2019.



Reed

Rush

Reed

Rush

Reed

Rush

Reed

Dial

Reed

Dial

		1st	Rushing	Passing	Total Offense	Punts	Fumbles	Penalties	KO Ret.	Punt Ret.	Int. Ret.	3rd	Time of
Team	Score	Downs	No-Yds-TD	C-A-I-Yds-TD	Play-Yds-TD	No-Avg	No-Lost	No-Yds	No-Yds	No-Yds	No-Yds	Dns	Poss
Georgia St.	14	14	40-200-1	7-29-1-111-1	69-311-2	9-35.6	0-0	8-75	1-0	0-0	2-5	5-17	24:44
S. Carolina	35	19	32-79-1	23-37-2-227-1	69-306-2	7-49.1	0-0	5-70	0-0	5-96	1-3	3-14	35:16
S. Carolina	30	23	29-40-3	24-39-1-377-1	68-417-4	3-34.7	5-2	5-41	2-55	0-0	0-0	3-10	25:22
Arkansas	44	28	65-295-5	18-21-0-162-1	86-457-6	3-35.7	0-0	10-121	1-34	1-13	1-0	9-16	34:38
Georgia	48	30	35-208-3	21-30-0-339-3	65-547-6	2-49.5	1-0	3-20	1-19	3-8	3-42	5-9	30:40
S. Carolina	7	17	30-92-0	19-34-3-214-1	64-306-1	5-44.4	2-0	5-60	1-25	1-21	0-0	4-13	29:20
Charlotte	20	21	29-79-0	20-35-3-213-3	64-292-3	4-44.2	1-0	6-51	5-77	0-0	1-(-1)	8-14	33:28
S. Carolina	56	28	40-295-6	19-26-1-250-1	66-545-7	0-0.0	1-1	10-67	2-52	2-8	3-18	5-8	26:32
S.C. State	10	13	40-145-1	7-18-3-75-0	58-220-1	7-34.4	2-0	12-117	1-7	0-0	2-0	1-12	30:54
S. Carolina	50	21	31-185-5	24-30-2-219-2	61-404-7	2-37.5	3-1	5-57	3-56	1-30	3-63	5-10	29:06
S. Carolina	24	15	42-179-2	14-19-1-177-1	61-356-3	4-41.5	2-1	4-26	1-24	2-35	1-9	6-14	28:55
Kentucky	14	18	36-121-0	15-27-1-178-2	63-299-2	6-33.3	1-1	5-25	0-0	1-11	1-0	3-12	31:05
Texas A&M	24	23	28-129-1	25-47-1-269-1	75-398-2	6-39.5	2-1	8-38	2-25	4-14	0-0	5-14	33:08
S. Carolina	30	13	35-118-3	12-25-0-168-0	60-286-3	6-49.0	2-2	6-62	1-100	1-4	1-59	8-16	26:52
Missouri	23	20	43-143-2	17-26-0-224-0	69-367-2	4-39.0	0-0	6-45	1-16	1-(-3)	1-0	8-16	36:35
S. Carolina	10	14	23-32-1	20-30-1-171-0	53-203-1	6-43.5	2-1	5-45	3-60	0-0	0-0	5-13	23:25
S. Carolina	38	17	35-208-1	20-28-0-284-4	63-492-5	5-53.6	1-1	12-116	2-37	0-0	2-5	4-12	29:13
Vanderbilt	27	24	41-226-1	18-33-2-228-3	74-454-4	2-51.5	3-2	5-37	2-52	1-(-1)	0-0	3-10	30:47
S. Carolina	6	11	23-44-0	19-27-0-193-1	50-237-1	6-45.0	3-3	11-82	2-30	1-37	0-0	3-11	23:40
Florida	38	26	54-374-3	13-25-0-141-2	79-515-5	2-58.0	4-1	7-50	0-0	3-0	0-0	9-15	36:20
Tennessee													
S. Carolina													
S. Carolina													
Clemson													

2022 South Carolina Game-by-Game Starters

						0	ffense					
POS.	GSU	ARK	UGA	CHAR	SCSU	KENT	TAMU	MIZZOU	VANDY	FLORIDA	TENN	CLEMSON
WR	Brooks	Brooks	Brooks	Brooks	Brooks	Brooks	Brooks	Brooks	Brooks	Brooks		
WR	Legette	Legette	Legette	A. Brown	Legette	Wells Jr.	Wells Jr.	Wells Jr.	Legette	Legette		
TE	Bell	Bell (WR)	Adkins	Adkins	Adkins	Adkins	Bell	Adkins	Adkins	Adkins		
TE	Stogner	Stogner	Stogner	Stogner	Stogner	Campbell	Stogner	Stogner	Stogner	Stogner		
LT	Nichols	Nichols	Wonnum	Moore	Moore	Moore	Moore	Moore	Nichols	Nichols		
LG	Lee	Lee	Lee	Lee	Lee	Lee	Lee	Jones	Jones	Jones		
C	Douglas	Douglas	Douglas	Douglas	Douglas	Douglas	Douglas	Douglas	Douglas	Douglas		
RG	Gwyn	Gwyn	Gwyn	Gwyn	Gwyn	Gwyn	Gwyn	Gwyn	Gwyn	Gwyn		
RT	Wonnum	Wonnum	Wannamaker	Wannamaker	Wannamaker	Wonnum	Wonnum	Wonnum	Wonnum	Wonnum		
QB	Rattler	Rattler	Rattler	Rattler	Rattler	Rattler	Rattler	Rattler	Rattler	Rattler		
RB	Lloyd	Lloyd	Lloyd	Lloyd	Lloyd	Lloyd	Lloyd	Lloyd	Beal-Smith	Bell		
						De	efense					
POS.	GSU	ARK	UGA	CHAR	SCSU	KENT	TAMU	MIZZOU	VANDY	FLORIDA	TENN	CLEMSON
EDGE	Burch	Burch	Burch	Burch	Burch	Burch	Burch	Burch	Burch	Burch		
DT	Pickens	Pickens	Pickens	Pickens	Pickens	Pickens	Pickens	Pickens	Pickens	Pickens		
DT	Huntley	Huntley	Webb	Webb	Hemingway	Hemingway	Hemingway	Hemingway	Hemingway	Hemingway		
EDGE	Strachan	Strachan	Edmond	Edmond	Edmond	Edmond	Edmond	Edmond	Edmond	Edmond		
LB	Johnson	Johnson	Johnson	Johnson	Johnson	Johnson	Johnson	Williams	Johnson	Williams		
LB	Kaba	Kaba	Greene	Greene	Greene	Greene	Greene	Greene	Greene	Greene		
NIK	C. Smith	Dial	DQ Smith	DQ Smith	DQ Smith	DQ Smith	DQ Smith	DQ Smith	DQ Smith	DQ Smith		
CB	Dial	C. Smith	Dial	Fortune	C. Smith	C. Smith	C. Smith	C. Smith	C Smith	Dial		
S	Roderick	Emmanwori	Emmanwori	Emmanwori	Emmanwori	Emmanwori	Emmanwori	Emmanwori	Emmanwori	Emmanwori		

2022 South Carolina Game-by-Game Captains

Rush

Reed

Rush

Gibson

Rush

Reed

Rush

GSU	ARK	UGA	CHAR	SCSU	KENT	TAMU	MIZZOU	VANDY	FLORIDA	TENN	CLEMSON
Gwyn	Brooks	Gwyn	A. Brown	Douglas	Gwyn	Greene	Adkins	Gwyn	Burch		
Joyner	B. Johnson	Pickens	Douglas	Greene	Lloyd	Gwyn	Kroeger	Pickens	Gwyn		
Pickens	Kaba	Rattler	Hemingway	Gwyn	Pickens	Hemingway	Legette	Rush	Joyner		
Strachan	Rattler	Webb	Reed	Legette	Rattler	Rattler	Pickens	Vann	Pickens		

Spaulding Spaulding

Dial



	s.c	ODD	RUSHING C	G Att G	ain Lo	cc Not	Λνα	TD Lan	- Ava/C
SCORING	SC 286	OPP 262				ss Net 43 556	Avg 5.6	TD Long 9 49	
Points Per Game	28.6	26.2	Juju McDowell 10			18 195	3.7	2 2	
Points Off Turnovers	62	20.2 44	Jaheim Bell 10			10 150	3.2	2 18	
FIRST DOWNS	178	217	Christian Beal-Smith	7 34	158	12 146	4.3	5 52	2 20.9
	76	107	Luke Doty 4	4 5	63	0 63	12.6	1 1	
Rushing	83	86		6 6	39	1 38	6.3	0 2	
Passing	19	24	Jalen Brooks 10		40	4 36	12.0	1 2	
Penalty RUSHING YARDAGE	19 1272	1920	Dakereon Joyner 10		28	0 28 1 27	7.0 9.0	0 13	
	1520	2148	Xavier Legette 10 Antwane Wells Jr.10		28 9	1 27 0 9	9.0		9 2.7
Yards lost rushing		2146	Ahmarean Brown10		9	0 9	9.0		0.9
Yards lost rushing	248			8 1	9	0 9	9.0		5 1.1
Rushing Attempts	320	411	Spencer Rattler 10			51 8	0.1	2 1	
Average Per Rush	4.0	4.7	Hunter Rogers 10		5	0 5	5.0		5 0.5
Average Per Game	127.2	192.0	Nate Adkins 10	0 1	1	0 1	1.0	0	0.1
TDs Rushing	22	17	TEAM 10		0	8 -8	-1.6		0.8
PASSING YARDAGE	2280	1940		0 320 1		48 1272	4.0		2 127.2
Comp-Att-Int	194-295-11	161-291-11	Opponents 10	0 411 2	148 2	28 1920	4.7	17 8	5 192.0
Average Per Pass	7.7	6.7	DACCINIC			44 L.4 D.	4 V-1.	TD 1	A /C
Average Per Catch	11.8	12.0	PASSING G			tt-Int Po			
Average Per Game	228.0	194.0	Spencer Rattler 10 Luke Doty 4) 128.12 1 177.60					
TDs Passing	12	16		+ 177.00) 445.20					
TOTAL OFFENSE	3552	3860	Dakereon Joyner 10						
Total Plays	615	702	,			95-1165.			
Average Per Play	5.8	5.5	Opponents 10						
Average Per Game	355.2	386.0							
KICK RETURNS: #-Yards	17-439	14-230	RECEIVING G	i No.	Yds	Avg	TD	Long	Avg/G
PUNT RETURNS: #-Yards	10-187	15-39	Antwane Wells Jr. 10		590	13.7	4	68	59.0
INT RETURNS: #-Yards	11-157	11-46	Jalen Brooks 10		415	14.8	0	54	41.5
KICK RETURN AVERAGE	25.8	16.4	Austin Stogner 10		202	11.2	1	25	20.2
PUNT RETURN AVERAGE	18.7	2.6	Jaheim Bell 10		190	10.6	0	46	19.0
INT RETURN AVERAGE	14.3	4.2	Juju McDowell 10 MarShawn Lloyd 8		109 173	6.1 10.2	0 2	21 43	10.9 21.6
FUMBLES-LOST	21-12	14-5	Ahmarean Brown 10		157	9.8	0	26	15.7
PENALTIES-Yards	68-626	70-579	Josh Vann 10		162	11.6	1	21	16.2
Average Per Game	62.6	57.7	Xavier Legette 10		82	8.2	1	29	8.2
PUNTS-Yards	44-2004	45-1756	Dakereon Joyner 10) 3	72	24.0	1	48	7.2
Average Per Punt	45.5	39.0	Christian Beal-Smith 7	7 3	19	6.3	0	9	2.7
Net punt average	42.4	33.8	Traevon Kenion 10) 2	33	16.5	1	20	3.3
KICKOFFS-Yards	54-3206	51-3104	Nate Adkins 10		8	4.0	0	6	8.0
Average Per Kick	59.4	60.9	Corey Rucker 2		52	52.0	1	52	26.0
Net kick average	38.3	36.5	Tonka Hemingway 10		16	16.0	0	16	1.6
TIME OF POSSESSION/Gam		32:14	Total 10		2280 1940	11.8 12.0	12 16	68 78	228.0 194.0
3RD-DOWN Conversions	46/121	56/135	Opponents 10	161	1940	12.0	10	70	194.0
3rd-Down Pct	38%	41%	PUNT RETURNS	No.	Yds	Avg	TD	Long	
4TH-DOWN Conversions	8/16	7/14	Josh Vann	10	151	15.1	0	37	
4th-Down Pct	50%	50%	Ahmarean Brown	0	10	0.0	1	10	
SACKS BY-Yards	16-106	23-151	DQ Smith	0	26	0.0	1	26	
MISC YARDS	0	0	Total	10	187	18.7	2	37	
TOUCHDOWNS SCORED	37	33	Opponents	15	39	2.6	0	13	
FIELD GOALS-ATTEMPTS	9-9	10-15				_			
RED-ZONE SCORES	(31-38) 82%	(34-41) 83%	INTERCEPTIONS	No.	Yds	Avg	TD	Long	
RED-ZONE TOUCHDOWNS		(27-41) 66%	Darius Rush	2	59 3	29.5	0	59 z	
PAT-ATTEMPTS	(27-29) 93%		Marcellas Dial Sherrod Greene	2 1	26	1.5 26.0	0	3 26	
ATTENDANCE	451457	252056	O'Donnell Fortune		5	5.0	0	5	
Games/Avg Per Game	6/75243	4/63014	Brad Johnson	1	15	15.0	0	15	
Neutral Site Games	0//3243	4/63014 0/0	Bam Martin-Scott	1	37	37.0	0	37	
iveutial Site Gailles		0/0	David Spaulding	1	9	9.0	0	9	
SCODE BY OLIADTEDS 14	et 2nd Zud 44	h OT Total	Cam Smith	1	0	0.0	0	0	
•	st 2nd 3rd 41		DQ Smith	1	3	3.0	0	3	
		69 - 286 61 - 262	Total	11	157	14.3	0	59	
Opponents 6	6 76 59 6	51 - 262	Opponents	11	46	4.2	0	42	
			į.						



KICK RETURNS	No.	Yds	Avg	TD	Lor	ng		TOTAL OFFENSE	G	Plays	s R	ush	Pass	To	otal	Avg/G
Xavier Legette	11	347	31.5	1	10	_		Spencer Rattler	10			8	1982	19	990	199.0
Juju McDowell	5	80	16.0	0	2	27		MarShawn Lloyd	8	100) !	556	0		556	69.5
Dakereon Joyner	1	12	12.0	0	1	12		Luke Doty	4	19)	63	146		209	52.2
Total	17	439	25.8	1	10	00		Juju McDowell	10	53	3 1	195	0		195	19.5
Opponents	14	230	16.4	0	3	34		Jaheim Bell	10			150	0		150	15.0
			_					Christian Beal-Sm				146	0		146	20.9
FUMBLE RETURNS	No.	Yds	Avg	TD	Lor	_		Dakereon Joyner				28	68		96	9.6
Tonka Hemingway	2	32	16.0	0	1	17		Kai Kroeger	10		3	0	84		84	8.4
Tyreek Johnson	1 1	0	0.0	0		0		Dante Miller	10			38 36	0		38 36	6.3
Zacch Pickens Alex Huntley	1	0	0.0	0		0		Jalen Brooks Xavier Legette	10 10		3	27	0		36 27	3.6 2.7
Total	5	32	6.4	0	1	ι 7		Ahmarean Browr				9	0		9	0.9
Opponents	12	22	1.8	0		11		Antwane Wells Ji				9	0		9	0.9
орропента	12	~~	1.0	U	-			Rashad Amos	8			9	0		9	1.1
			PATs		-			Hunter Rogers	10			5	0		5	0.5
SCORING TD	FGs		Rush F			KP Saf	Points	Nate Adkins	10			1	0		1	0.1
MarShawn Lloyd11	0-0	0-0	0-0		0-0	0 0	66	TEAM	10		5	-8	0		-8	-0.8
Mitch Jeter 0	9-9	24-26	0-0	0 (0-0	0 0	51	Total	10	615	5 12	272	2280	3.	552	355.2
Christian Beal-Smith 5	0-0	0-0	0-0	0 (0-0	0 0	30	Opponents	10	702	2 19	920	1940	38	360	386.0
Antwane Wells Jr. 4	0-0	0-0	0-0	-	0-0	0 0	24									
Jaheim Bell 2	0-0	0-0	1-1		0-0	0 0		ALL PURPOSE		Rush	Rec	PR	KOR	IR		Avg/G
Spencer Rattler 2	0-0	0-0	1-1		1-2	0 0		MarShawn Lloyd		556	173	0	0	0	729	91.1
Juju McDowell 2	0-0	0-0	0-0		0-0	0 0		Antwane Wells Jr		9	590	0	0	0	599	59.9
Xavier Legette 2	0-0	0-0	0-0		0-0	0 0		Xavier Legette	10	27	82	0	347	0	456	45.6
Traevon Kenion 1	0-0 0-0	0-0 0-0	1-1 0-0		0-0 0-0	0 0		Jalen Brooks	10	36 105	415	0	0 80	0	451 384	45.1
Ahmarean Brown 1 Luke Doty 1	0-0	0-0	0-0		0-0 0-0	0 0		Juju McDowell Jaheim Bell	10 10	195 150	109 190	0	0	0	340	38.4 34.0
Austin Stogner 1	0-0	0-0	0-0		0-0	0 0		Josh Vann	10	0		155	0	0	317	31.7
Corey Rucker 1	0-0	0-0	0-0		0-0	0 0		Austin Stogner	10	0	202	0	0	0	202	20.2
Jalen Brooks 1	0-0	0-0	0-0		0-0	0 0		Ahmarean Brown		9	157	10	0	0	176	17.6
DQ Smith 1	0-0	0-0	0-0		0-0	0 0		Christian Beal-Smi		146	19	0	0	0	165	23.6
Dakereon Joyner 1	0-0	0-0	0-0	0 (0-0	0 0	6	Dakereon Joyner		28	72	0	12	0	112	11.2
Josh Vann 1	0-0	0-0	0-0	0 (0-0	0 0	6	Luke Doty	4	63	0	0	0	0	63	15.8
Alex Herrera 0	0-0	3-3	0-0	0 (0-0	0 0	3	Darius Rush	8	0	0	0	0	59	59	7.4
Tonka Hemingway 0	0-0	0-0	1-1	0 (0-0	0 0	2	Corey Rucker	2	0	52	0	0	0	52	26.0
TEAM 0	0-0	0-0	0-1		0-0	0 0		Dante Miller	6	38	0	0	0	0	38	6.3
Kai Kroeger 0	0-0	0-0	0-0		0-1	0 0		Bam Martin-Scot		0	0	0	0	37	37	3.7
Total 37		27-29	4-5		1-3	0 0		Traevon Kenion	10	0	33	0	0	0	33	3.3
Opponents 33	10-15	30-30	0-1	1 :	1-2	0 1	262	DQ Smith	10	0	0	26	0	3	29	2.9
FIELD COALS M	Λ D	01 10	20 20 7	0.70	40 40 5	- A . I	- DIL	Sherrod Greene	9	0	0	0	0	26	26	2.9
FIELD GOALS M-A				3-3	40-49 5			Tonka Hemingwa Brad Johnson		0	16	0	0	0 15	16 15	1.6 1.7
Mitch Jeter 9-9	9 100.0	0-0	4-4	5-5	0-0	Z-Z 3	5 0	David Spaulding	9 4	0	0	0	0	9	9	2.2
FG SEQUENCE	S	outh Ca	rolina	(Oppone	nts		Nate Adkins	10	1	8	0	0	0	9	0.9
Georgia St.	٥.	(53),(5		`	- -	.1113		Rashad Amos	8	9	0	0	0	0	9	9.1
Arkansas		(28)			50			Spencer Rattler	10	8	0	0	0	0	8	0.8
Georgia		` - '			(42),(2	1)		Hunter Rogers	10	5	0	0	0	0	5	0.5
Charlotte		(25),(2	27)		-			O'Donnell Fortur	ne 6	0	0	0	0	5	5	0.8
South Carolina St.		-			(21)			Marcellas Dial	10	0	0	0	0	3	3	0.3
Kentucky		(32)			45			TEAM	10	-8	0	0	0	0	-8	-0.8
Texas A&M		(23)			51),(26)			Total		1272 2		187				433.5
Missouri		(39)		(19),21,(50)),(32)		Opponents	10	1920 1	1940	39	230	46	4175	417.5
Vanderbilt		(31))		44	_										
Florida	41	- \ !!!		1	(28),3											
Numbers in (paren	uieses	, marcat	e neid	guai v	งสร เกลีย	ue.										
PUNTING No.	Yds	ΔναΙ	ong T	R =	C 120	50±	Blkd									
Kai Kroeger 44	2004	45.5			7 22	12	0									
		45.5			7 22	12	Ö									
Opponents 45				0 10		7	5									
• •			TD	OP	Doto	Not	VdI									
KICKOFFS No. Mitch Jeter 51	Yds 3115	Avg 61.1	TB 32	ОВ	Retn	Net	fuLN									
Alex Herrera 3	91	30.3	0	0												
Total 54	3206		32	1	16	38.3	26									
Opponents 51			30	2	18		28									
								•								



				-Tackles	;		-Sacks-	Pass	s Def		Fumb	les	Blkd	
No	. PLAYER	GP	Solo	Ast	Total	TFL/Yds	No-Yards	Int-Yds	BrUp	QBH	Rcv-Yds	FF	Kick	Saf
21	Nick Emmanwori	10	51	15	66	1.0-2			1	2				
44	Sherrod Greene	9	27	26	53	2.5-15	1.5-13	1-26						
5	Jordan Burch	10	25	22	47	6.5-31	3.5-23		2	9				
0	Debo Williams	10	26	15	41	4.5-16	1.5-9			3		1	1	
3	Devonni Reed	9	28	11	39	1.5-4			1					
27	DQ Smith	10	29	9	38	1.0-3	1.0-3	1-3	5	2		1		
6	Zacch Pickens	10	19	18	37	3.0-13	1.5-8		2	3	1-0			-
8	Gilber Edmond	10	13	20	33	8.0-35	2.0-23		•	9				-
19	Brad Johnson	9	25	8	33			1-15	•	3				
28	Darius Rush	8	22	10	32	2.0-14		2-59	6	1		1		-
24	Marcellas Dial	10	22	8	30	1.0-1		2-3	6					
91	Tonka Hemingway	10	14	11	25	6.0-20	3.0-13		1	3	2-32			
9	Cam Smith	9	17	2	19			1-0	5	2			1	
22	Bam Martin-Scott	10	10	4	14	1.0-2		1-37	3	1		1		
95	Alex Huntley	8	4	8	12				1		1-0			-
94	M.J. Webb	10	5	7	12	0.5-1								
25	O'Donnell Fortune	6	10	1	11			1-5				1		
7	Jordan Strachan	2	5	5	10	3.0-11	1.0-8							_
10	Tyreek Johnson	9	6	3	9	2.0-15					1-0			_
93	, Nick Barrett	10	2	7	9				1					_
90	T.J. Sanders	9	4	5	9	1.0-6	1.0-6		1	2				
32	Mohamed Kaba	2	5	3	8	0.5-1			1					_
1	R.J. Roderick	3	6	1	7	1.0-1								
36	BJ Gibson	5	7		7						_			
29	David Spaulding	4	5	2	7	1.0-8		1-9	3			1		
46	Bryan Thomas Jr.	7	3	3	6					2				
33	Kajuan Banks	10	2	4	6				1					
52	Stone Blanton	9	4	2	6	1.5-6			1					_
20	Tyrese Ross	4	2	3	5	0.5-1								
13	Jalen Brooks	10	3		3						_	1		
12	Traevon Kenion	10	2	1	3								1	
85	Payton Mangrum	10	2		2									
21	Juju McDowell	10	2		2									
7	Spencer Rattler	10	2		2									
4	Terrell Dawkins	3	1	1	2				-	-		-		-
17	Xavier Legette	10	2		2				-	-		-		-
36	Hunter Rogers	10	1	1	2	· · ·		· · · · · · · · · · · · · · · · · · ·	•	· ·	· ·			
8	Christian Beal-Smith	7	1		1			-	•			•		-
31	Peyton Williams	1	-	1	1			-	•			•		-
23	Isaiah Norris	3	1		1					•		•		
3	Antwane Wells Jr.	10	1		1	•				-		-		
6	Josh Vann	10	1	•	1	•		•	•	•	•	•	•	•
42	Darryle Ware	8		1	1	•		•	•			•		
43	Joseph Byrnes	2		1	1			-	•	•		•	•	-
1	MarShawn Lloyd	8	•	1	1	•	•	•	•	•	•		•	
16	Hot Rod Fitten	1	•	_	-	•	•	•	•	1	•	•	•	•
47	King-Demenian Ford		•		•	•	•	•		_	•	•	2	•
23	Rashad Amos	8	•		•	•	•	•		•	•	•	1	•
	Total	10	417	240	657	49-206	16-106	11-157	41	43	5-32	7	6	
	Opponents	10	410	146	556	71-260	23-150	11-46	20	44	12-22	15		1



TOTAL TACKLES	UA-A	тот	GSU	ARK	UGA	CHAR	SCST	KENT	TAMU	MIZZ	VANDY	FLA	TENN	CU
Nick Emmanwori	51-15	66	3-0	7-4	14-0	2-1	3-0	2-1	3-3	7-1	6-3	4-2		
Sherrod Greene	27-26	53	DNP	2-6	2-3	3-1	2-1	6-6	3-2	2-1	3-0	4-6		
Jordan Burch	25-22	47	3-2	4-6	0-1	2-1	1-1	3-3	3-4	2-0	3-1	4-3		
Debo Williams	26-15	41	3-2	2-2	1-1	6-0	1-0	-	3-0	4-5	3-1	3-4		
Devonni Reed	28-11	39	4-1	0-4	3-0	5-1	3-1	DNP	4-0	6-1	1-0	2-3		
DQ Smith	29-9	38	2-0	0-2	1-2	3-0	1-0	5-3	3-0	6-1	4-1	4-0		
Zacch Pickens	19-18	37	-	4-8	1-5	2-0	3-0	2-2	1-1	2-1	3-0	1-1		
Brad Johnson	25-8	33	5-0	2-4	2-1	1-1	3-0	4-1	5-1	DNP	3-0	-		
Gilber Edmond	13-20	33	2-2	1-3	1-1	2-3	2-1	1-6	0-2	3-0	1-0	0-2		
Darius Rush	22-10	32	1-0	1-3	2-0	DNP	DNP	2-2	6-2	3-1	6-1	1-1		
Marcellas Dial	22-8	30	3-0	1-2	4-1	3-0	3-0	2-1	2-0	2-1	0-1	2-2		
Tonka Hemingway	14-11	25	0-1	3-0	-	1-0	1-1	1-3	2-1	3-2	1-1	2-2		
Cam Smith	17-2	19	2-0	5-0	DNP	1-0	2-0	1-1	1-0	3-0	1-0	1-1		
Bam Martin-Scott	10-4	14	-	1-0	1-0	3-0	1-0	1-2	0-1	-	-	3-1		
M.J. Webb	5-7	12	1-0	0-2	1-1	1-0	0-3	-	1-1	-	-	1-0		
Alex Huntley	4-8	12	2-0	0-4	DNP	-	-	DNP	1-0	0-2	0-1	1-1		
O'Donnell Fortune	10-1	11	DNP	2-1	4-0	2-0	-	DNP	DNP	DNP	2-0	-		
Jordan Strachan	5-5	10	3-1	2-4	DNP	DNP								
Nick Barrett	2-7	9	-	0-2	0-1	1-0	1-1	0-1	-	0-2	-	-		
T.J. Sanders	4-5	9	-	0-2	-	DNP	0-1	-	0-1	1-0	1-0	2-1		
Tyreek Johnson	6-3	9	1-0	1-2	1-1	-	1-0	DNP	-	-	-	2-0		
Mohamed Kaba	5-3	8	3-1	2-2	DNP	DNP								
David Spaulding	5-2	7	-	DNP	DNP	DNP	DNP	3-2	1-0	1-0	DNP	DNP		
R.J. Roderick	6-1	7	2-0	DNP	DNP	-	4-1	DNP	DNP	DNP	DNP	DNP		
BJ Gibson	7-0	7	-	DNP	-	DNP	-	DNP	DNP	-	7-0	DNP		
Bryan Thomas Jr.	3-3	6	DNP	DNP	DNP	-	2-1	-	-	-	-	1-2		
Stone Blanton	4-2	6	-	-	0-1	DNP	1-0	-	2-0	-	1-0	0-1		
Kajuan Banks	2-4	6	-	0-1	1-0	1-1	_	-	_	_	_	0-2		
Tyrese Ross	2-3	5	-	DNP	DNP	DNP	-	DNP	DNP	-	DNP	2-3		
Jalen Brooks	3-0	3	-	-	1-0	-	-	-	-	-	-	2-0		
Traevon Kenion	2-1	3	-	-	0-1	1-0	-	-	-	-	-	1-0		
Juju McDowell	2-0	2	1-0	-	-	1-0	-	-	-	-	-	-		
Xavier Legette	2-0	2	-	-	-	1-0	-	-	1-0	-	-	-		
Hunter Rogers	1-1	2	-	0-1	1-0	-	-	-	-	-	-	-		
Terrell Dawkins	1-1	2	-	1-1	-	DNP	DNP	DNP	DNP	DNP	DNP	DNP		
Payton Mangrum	2-0	2	-	-	-	1-0	-	-	-	-	1-0	-		
Spencer Rattler	2-0	2	-	-	1-0	-	-	-	-	-	-	1-0		
Petyon Williams	0-1	1	DNP	DNP	DNP	DNP	0-1	DNP	DNP	DNP	DNP	DNP		
Antwane Wells Jr.	1-0	1	-	-	-	1-0	-	-	-	-	-	-		
Isaiah Norris	1-0	1	DNP	DNP	DNP	-	-	DNP	DNP	DNP	1-0	DNP		
Josh Vann	1-0	1	-	-	-	-	-	-	-	-	-	1-0		
Darryle Ware	0-1	1	DNP	DNP	-	0-1	-	-	-	-	-	-		
Christian Beal-Smith	1-0	1	DNP	-	-	-	-	DNP	-	1-0	-	DNP		
Joseph Byrnes	0-1	1	-	DNP	DNP	DNP	0-1	DNP	DNP	DNP	DNP	DNP		
MarShawn Lloyd	0-1	1	-	-	-	-	-	-	0-1	-	DNP	DNP		



Individual Rushing (Att-Yds/TD)													
PLAYER	TOTAL	GSU	ARK	UGA	CHAR	SCSU	KENT	TAMU	MIZZ	VANDY	FLA	TENN	CLEM
MarShawn Lloyd	100-556/9	11-30/1	7-23/1	9-22/0	15-169/3	11-80/1	22-110/1	18-92/2	7-30/0	DNP	DNP		
Juju McDowell	53-195/2	7-14/0	6-35/1	8-33/0	9-23/1	4-13/0	5-17/0	2-0/0	5-1/0	5-48/0	2-11/0		
Jaheim Bell	47-151/2	7-39/0	4-5/1	-	-	2-4/1	4-12/0	2-4/0	-	16-56/0	12-30/0		
Christian Beal-Smith	34-146/5	DNP	-	5-6/0	9-55/2	6-15/1	DNP	8-12/1	3-3/0	3-55/1	DNP		
Luke Doty	5-63/1	-	DNP	2-18/0	2-32/0	1-13/1	DNP	DNP	DNP	DNP	DNP		
Dante Miller	6-38/0	2-3/0	-	1-4/0	1-2/0	2-29/0	-	DNP	DNP	DNP	DNP		
Jalen Brooks	3-36/1	-	-	-	-	-	1-24/1	1-16/0	-	14/0	-		
Dakereon Joyner	4-28/0	-	-	1-3/0	-	-	-	-	-	1-8/0	2-17/0		
Xavier Legette	3-27/0	-	-	-	-	-	-	-	-	2-28/0	1-1/0		
Rashad Amos	1-9/0	-	-	-	1-9/0	-	-	-	DNP	DNP	-		
Ahmarean Brown	1-9/0	-	-	-	-	-	1-9/0	-	-	-	-		
Antwane Wells Jr.	1-9/0	-	-	-	-	-	-	-	-	1-9/0	-		
Spencer Rattler	55-8/2	412/0	12-23/0	2-8/0	3-5/0	5-31/1	8-7/0	46/0	8-2/1	3-13/0	6-13/0		
Hunter Rogers	1-5/0	1-5/0	-	-	-	-	-	-	-	-	-		
Nate Adkins	1-1/0	-	-	1-1/0	-	-	-	-	-	-	-		
TEAM	58/0	-	-	1-3/0	-	-	1-0/0	-	-	35/0	-		

Individual Passing (Cmp-Att-Int-Yds-TD)												
	RATTLER	KROEGER	DOTY	JOYNER								
GEORGIA STATE	22-37-2-227-1	0-0-0-0	0-0-0-0	0-0-0-0								
ARKANSAS	24-39-1-377-1	0-0-0-0	DNP	0-0-0-0								
GEORGIA	13-25-2-118-0	1-1-0-20-0	5-8-1-76-1	0-0-0-0								
CHARLOTTE	17-23-0-187-0	0-0-0-0	2-3-1-63-1	0-0-0-0								
SC STATE	21-27-2-212-2	0-0-0-0	3-3-0-7-0	0-0-0-0								
KENTUCKY	14-19-1-177-1	0-0-0-0	DNP	0-0-0-0								
TEXAS A&M	12-25-0-168-0	0-0-0-0	DNP	0-0-0-0								
MISSOURI	20-30-1-171-0	0-0-0-0	DNP	0-0-0-0								
VANDERBILT	18-26-0-200-3	1-1-0-16-0	DNP	1-1-0-68-1								
FLORIDA	18-26-0-145-0	1-1-0-48-1	DNP	0-0-0-0								
TENNESSEE												
CLEMSON												

Individual Receiving (Rec-Yds/TD)													
PLAYER	TOTAL	GSU	ARK	UGA	CHAR	SCSU	KENT	TAMU	MIZZ	VANDY	FLA	TENN	CLEM
Antwane Wells Jr.	43-590/4	7-55/0	8-189/1	-	2-27/0	7-38/0	3-66/1	3-37/0	7-52/0	4-110/2	2-16/0		
Jalen Brooks	28-415/0	4-88/0	2-29/0	5-53/0	3-67/0	3-61/0	3-37/0	-	1-5/0	4-45/0	3-30/0		
Austin Stogner	18-202/1	1-7/0	5-43/0	1-12/0	2-17/0	1-15/1	-	3-46/0	4-63/0	11/0	-		
Jaheim Bell	18-190/0	4-18/0	-	1-46/0	2-9/0	2-48/0	2-16/0	2-20/0	-	3-27/0	2-6/0		
MarShawn Lloyd	17-173/2	2-31/1	6-72/0	2-4/0	-	3-11/1	2-31/0	2-24/0	-	DNP	DNP		
Josh Vann	14-162/1	1-9/0	-	1-1/0	-	1-5/0	2-16/0	2-41/0	1-20/0	3-32/1	3-40/0		
Ahmarean Brown	16-157/0	1-1/0	1-18/0	2-27/0	3-55/0	1-11/0	1-7/0	-	3-3/0	1-16/0	3-19/0		
Juju McDowell	18-109/0	3-18/0	2-26/0	2-32/0	4-13/0	2-8/0	1-4/0	-	2-5/0	-	2-3/0		
Xavier Legette	10-82/1	-	-	2-9/0	1-4/0	1-7/0	-	-	2-23/0	2-33/1	2-6/0		
Dakereon Joyner	3-72/1	-	-	1-1/0	-	-	-	-	-	-	2-73/1		
Corey Rucker	1-52/1	DNP	DNP	DNP	1-52/1	-	DNP	DNP	DNP	DNP	DNP		
Traevon Kenion	2-33/1	-	-	2-33/1	-	-	-	-	-	-	-		
Christian Beal-Sm	ith3-19/0	DNP	-	-	1-6/0	2-13/0	DNP	-	-	-	DNP		
Tonka Hemingwa	y 1-16/0	-	-	-	-	-	-	-	-	1-16/0	-		
Nate Adkins	2-8/0	-	-	-	-	1-2/0	-	-	-	1-6/0	-		

Game-by-Game Leaders												
Opponent	Rushing	Passing	Receiving (No.)	Receiving (Yds.)	Tackles							
GEORGIA STATE	Bell 7-40-0	Rattler 23-27-2-227-1	Wells 7-55-0	Brooks 4-88-0	Five with							
ARKANSAS	McDowell 6-35-1	Rattler 24-39-1-377-1	Wells 8-189-1	Wells 8-189-1	Pickens 4-8-12							
GEORGIA	McDowell 8-33-0	Rattler 13-25-2-118-0	Brooks 5-53-0	Brooks 5-53-0	Emmanwori 14-0-14							
CHARLOTTE	Lloyd 15-169-3	Rattler 17-23-0-187-0	McDowell 4-13-0	Brooks 3-67-0	Williams 6-0-6/Reed 5-1-6							
SC STATE	Lloyd 11-80-1	Rattler 21-27-2-212-2	Wells 7-38-0	Brooks 3-61-0	Roderick 4-1-5							
KENTUCKY	Lloyd 22-110-1	Rattler 14-19-1-177-1	Wells 3-66-1/Brooks 3-37-0	Wells 3-66-1	Greene 6-6-12							
TEXAS A&M	Lloyd 18-92-2	Rattler 12-25-0-168-0	Stogner 3-46-0/Wells 3-37-0	Stogner 3-46-0	Rush 6-2-8							
MISSOURI	Lloyd 7-30-0	Rattler 20-30-1-171-0	Wells 7-52-0	Stogner 4-63-0	Williams 4-5-9							
VANDERBILT	Bell 16-56-0	Rattler 16-23-0-186-3	Wells 4-110-2/Brooks 4-45-0	Wells 4-110-2	Emmanwori 6-3-9							
FLORIDA	Bell 12-30-0	Rattler 18-26-0-145-0	Three with 3	Joyner 2-73-1	Greene 4-6-10							
TENNESSEE				•								
CLEMSON												



South	Card	olina			
Georgia State	Qtr	Plays	Yards	ТОР	Result
Lloyd 1-yard run	2	9	69	4:27	TD
Jeter 53-yard field goal	2	6	13	1:52	FG
Jeter 51-yard field goal	2	8	42	1:48 4:23	FG
Lloyd 16-yard pass from Rattler	5	9	75	4:25	TD
Arkansas	Qtr	Plays	Yards	TOP	Result
Jeter 28-yard field goal	1	6	65	3:10	FG
Lloyd 7-yard run	2	11	70	5:12	TD
Wells Jr. 62-yard pass from Rattler McDowell 1-yard run	3 4	8 3	88 76	2:55 1:14	TD TD
Bell 1-yard run	4	10	75	2:39	TD
·					
Georgia	Qtr	Plays	Yards	TOP	Result
Kenion 13-yard pass from Doty	4	6	45	2:11	TD
Charlotte	Qtr	Plays	Yards	TOP	Result
Jeter 25-yard field goal	1	9	54	5:01	FG
Lloyd 25-yard run	2	7	75	2:56	TD
Beal-Smith 1-yard run	2	9	60	2:58	TD
Jeter 27-yard field goal	2	9	85	1:27	FG
Lloyd 14-yard run	3	5	70	2:07	TD
LLoyd 7-yard run	3 3	2 5	7	0:11	TD
Beal-Smith 1-yard run McDowell 4-yard run	3 4	8	33 54	2:04 4:39	TD TD
Rucker 52-yard pass from Doty	4	3	53	1:16	TD
, , , , , , , , , , , , , , , , , , ,					
South Carolina State	Qtr	Plays	Yards	TOP	Result
Lloyd 5-yard pass from Rattler	1	6	53	3:03	TD
Bell 1-yard run	2	9	95	4:42	TD
Rattler 6-yard run	2	6 5	63 58	2:25	TD TD
Stogner 15-yard pass from Rattler Beal-Smith 1-yard run	3	9	73	2:26 3:50	TD
Lloyd 2-yard run	4	1	2	0:05	TD
Doty 13-yard run	4	3	32	0:53	TD
Kantuslar	04	Dlave	Vanda	TOD	Dogult
Kentucky Lloyd 2-yard run	Qtr 1	Plays 1	Yards 2	TOP 0:04	Result TD
Wells Jr. 42-yard pass from Rattler	3	6	75	2:13	TD
Jeter 32-yard field goal	3	14	70	7:01	FG
Brooks 24-yard run	4	3	72	1:24	TD
Texas A&M	Qtr	Plays	Yards	ТОР	Result
Jeter 23-yard field goal	1	4	0	0:50	FG
Beal-Smith 5-yard run	1	4	36	1:44	TD
Lloyd 18-yard run	3	6	51	2:47	TD
Lloyd 4-yard run	4	8	80	5:13	TD
Missouri	Qtr	Plays	Yards	ТОР	Result
Rattler 7-yard run	2	12	82	4:02	TD
Jeter 39-yard field goal	3	12	59	4:03	FG
Vanderbilt	Qtr	Plays	Yards	TOP	Result
Legette 29-yard pass from Rattler	1	5	70	2:15	TD
Wells Jr. 68-yard pass from Joyner Jeter 31-yard field goal	1 1	2 4	70 4	0:49 1:12	TD FG
Beal-Smith 52-yard run	2	4	80	1:49	TD
Vann 19-yard pass from Rattler	2	9	72	2:12	TD
Wells Jr. 17-yard pass from Rattler	3	12	65	5:59	TD
, ,	_				
Florida	Qtr	Plays	Yards	TOP	Result
Joyner 48-yard pass from Kroeger	2	9	75	4:32	TD

Орро	ne	nts			
Georgia State	Qtr	Plays	Yards	ТОР	Result
Lewis 17-yard pass from Grainger	2	6	75	1:52	TD
Grainger 4-yard run	3	7	32	2:31	TD
Arkansas	Qtr	Plays	Yards	TOP	Result
Sanders 1-yard run	1	13	63	5:38	TD
Sanders 11-yard run	2	12	75	4:04	TD
Dubinion 1-yard run	2	12	61	4:53	TD
Jefferson 2-yard run	4	14	59	5:17	TD
Thompson 23-yard pass from Jefferso Green 1-yard run	n 4 4	5 2	41 9	1:57 0:18	TD TD
Georgia	Qtr	Plays	Yards	ТОР	Result
Bowers 5-yard run	1	10	82	4:33	TD
Milton 1-yard run	1	5	43	2:04	TD
Bowers 6-yard pass from Bennett	2	9	67	3:27	TD
Podlesny 42-yard field goal	2	9	60	3:38	FG
Bowers 78-yard pass from Bennett	3	3	90	1:31	TD
Bennett 11-yard run	3	8	88	3:49	TD
Delp 28-yard pass from Beck	3	2	54	0:59	TD
Zirkel 21-yard field goal	4	13	88	6:37	FG
Charlotte	Qtr	Plays	Yards	ТОР	Result
Clemons 2-yard pass from Reynolds	1	13	90	7:00	TD
Tucker 14-yard pass from Reynolds	2	12	81	5:02	TD
Spencer 35-yard pass from Foster	4	4	62	1:19	TD
South Carolina State	Qtr	Plays	Yards	ТОР	Result
Nick 1-yard run	3	8	75	4:09	TD
Zimmerman 21-yard field goal	4	8	71	3:43	FG
Kentucky Dingle 16 yard pass from Sharen	Qtr 2	Plays 7	Yards 56	TOP 3:23	Result TD
Dingle 16-yard pass from Sheron McClain 10-yard pass from Sheron	4	16	75	4:13	TD
Texas A&M	Qtr	Plays	Yards	ТОР	Result
Bond 51-yard field goal	1	8	41	3:23	FG
Bond 26-yard field goal	2	6	20	1:25	FG
Wright 9-yard pass from King	2	13	94	8:04	TD
Achane 15-yard run	3	3	24	1:21	TD
Bond 28-yard field goal	4	7	83	0:51	FG
Missouri	Qtr	Plays	Yards	ТОР	Result
Cook 3-yard run	1	15	96	6:58	TD
Schrader 1-yard run	2	10	84	5:20	TD
Mevis 17-yard field goal	2	10	75	4:40	FG
Mevis 50-yard field goal	3	6	42	2:25	FG
Mevis 32-yard field goal	4	5	34	2:00	FG
Vanderbilt	Qtr	Plays	Yards	TOP	Result
Skinner Jr. 66-yard pass from Swann	1	4	75	1:53	TD
Skinner Jr. 9-yard pass from Swann	2	8	75	4:13	TD
Smith 1-yard run	3	11	81	5:51	TD
Davis 5-yard pass from Wright	4	11	87	4:18	TD
Florida	Qtr	Plays	Yards	TOP	Result
Richardson 3-yard run	1	14	75	5:43	TD
Pearsall 15-yard pass from Richardson	1	7	64	2:40	TD
Etienne 85-yard run	1	2	85	0:21	TD
Mihalik 28-yard field goal	2	11	82	6:19	FG
Odom 4-yard pass from Richardson	3	3	12	1:15	TD
Johnson Jr. 8-yard run	4	8	48	4:08	TD



Running Plays (12+ Yards)

				' -		7
	Yds	Rusher	Opponent	Qtr	Play Result	Drive Result
1.	13	Lloyd	Georgia St.	1	First Down	TD
2.	13	Bell	Georgia St.	3	First Down	TD
3.	14	McDowell	Arkansas	2	First Down	TD
4.	13	Lloyd	Georgia	1	First Down	Downs
5.	34	Lloyd	Charlotte	1	First Down	FG
6.	22	Lloyd	Charlotte	1	First Down	TD
7.	25	Lloyd	Charlotte	2	TD	TD
8.	16	Beal-Smith	Charlotte	2	First Down	TD
9.	20	Lloyd	Charlotte	3	First Down	TD
10.	14	Lloyd	Charlotte	3	TD	TD
11.	27	Beal-Smith	Charlotte	3	First Down	TD
12.	17	Doty	Charlotte	4	First Down	Fumble
13.	15	Doty	Charlotte	4	First Down	Fumble
14.	15	Lloyd	S.C. State	1	First Down	Punt
15.	31	Lloyd	S.C. State	1	First Down	TD
16.	20	Lloyd	S.C. State	3	First Down	TD
17.	12	Lloyd	S.C. State	4	First Down	Downs
18.	23	Miller	S.C. State	4	First Down	TD
19.	13	Doty	S.C. State	4	TD	TD
20.	18	Lloyd	Kentucky	3	First Down	TD
21.	45	Lloyd	Kentucky	4	First Down	TD
22.	24	Brooks	Kentucky	4	TD	TD
23.	18	Lloyd	Texas A&M	3	TD	TD
24.	24	Lloyd	Texas A&M	4	First Down	TD
25.	16	Brooks	Texas A&M	4	First Down	TD
26.	12	Lloyd	Texas A&M	4	First Down	Downs
27.	12	Lloyd	Missouri	2	Second Down	TD
29.	52	Beal-Smith	Vanderbilt	2	TD	TD
30.	27	McDowell	Vanderbilt	2	First Down	TD
31.	13	McDowell	Vanderbilt	3	First Down	TD
32.	18	Bell	Florida	1	First Down	Punt
33.	13	Joyner	Florida	3	First Down	Punt

Kick Returns (30+ yards)

No.	Yds	Returner	Opponent	Qtr	Drive Result
1.	31	Legette	Arkansas	4	INT
2.	32	Legette	Charlotte	2	TD
3	100	Legette	Texas A&M	1	TD

Punt Returns (20+ yards)

No.	Yds	Returner	Opponent	Qtr	Drive Result
1.	26	DQ Smith	Georgia State	4	TD
2.	21	Vann	Georgia	4	TD
3.	30	Vann	S.C. State	4	TD
4.	37	Vann	Florida	4	Downs

Passing Plays (18+ Yards)

No.	Yds	Connection	Opponent	Qtr	Play Result	Drive Result
1.	39	Rattler-Brooks	Georgia St.	1	First Down	TD
2.	23	Rattler-Brooks	Georgia St.	3	First Down	TD
3.	18	Rattler-Brooks	Arkansas	1	First Down	Punt
4.	43	Rattler-Lloyd	Arkansas	1	First Down	Field Goal
5.	18	Rattler-Brown	Arkansas	2	First Down	Downs
6.	62	Rattler-Wells	Arkansas	3	TD	TD
7.	30	Rattler-Wells	Arkansas	4	First Down	INT
8.	64	Rattler-Wells	Arkansas	4	First Down	TD
9.	21	Rattler-McDowel		4	First Down	TD
10.	46	Rattler-Bell	Georgia	1	First Down	INT
11.	26	Doty-Brown	Georgia	4	First Down	INT
12.	19	Doty-McDowell	Georgia	4	First Down	INT
13.	19	Doty-Brooks	Georgia	4	First Down	TD
14.	26	Rattler-A. Brown	Charlotte	2	First Down	FG
15.	40	Rattler-Brooks	Charlotte	2	First Down	FG
16.	52	Doty-Rucker	Charlotte	4	TD	TD
17.	54	Rattler-Brooks	S.C. State	2	First Down	TD
18.	23	Rattler-Wells	S.C. State	3	First Down	TD
19.	35	Rattler-Bell	S.C. State	3	First Down	TD
20.	28	Rattler-Lloyd	Kentucky	2	First Down	Punt
21.	42	Rattler-Wells	Kentucky	3	TD	TD
22.	30	Rattler-Brooks	Kentucky	3	First Down	FG
23.	22	Rattler-Wells	Kentucky	4	First Down	Punt
24.	18	Rattler-Stogner	Texas A&M	1	First Down	Punt
25.	20	Rattler-Vann	Texas A&M	2	First Down	Punt
26.	26	Rattler-Wells	Texas A&M	2	First Down	Punt
27.	20	Rattler-Lloyd	Texas A&M	3	First Down	Punt
28.	20	Rattler-Stogner	Texas A&M	3	First Down	TD
29.	21	Rattler-Vann	Texas A&M	4	First Down	TD
30.	25	Rattler-Stogner	Missouri	2	First Down	TD
31.	20	Rattler-Vann	Missouri	3	First Down	FG
32.	20	Rattler-Stogner	Missouri	4	First Down	Punt
33.	29	Rattler-Legette	Vanderbilt	1	TD	TD
34.	68	Joyner-Wells	Vanderbilt	1	TD	TD
35.	20	Rattler-Wells	Vanderbilt	2	First Down	TD
36.	19	Rattler-Vann	Vanderbilt	2	TD	TD
37.	18	Rattler-Bell	Vanderbilt	3	First Down	TD
38.	18	Rattler-Vann	Florida	1	First Down	Punt
39.	48	Kroeger-Joyner	Florida	2	TD	TD
40.	25	Rattler-Joyner	Florida	4	First Down	End of Game

Special Teams/Defensive Scores

No.	Yds	Player	Opponent	Qtr	Play
1.	26	DQ Smith	Georgia State	3	Punt Block Return
2.	10	A. Brown	Georgia State	4	Punt Block Return
3.	100	Legette	Texas A&M	1	Kick Return

INT/Fumble Returns (20+ yards)

No.	Yds	Returner	Opponent	Qtr	Play	Drive Result
1.	26	Greene	S.C. State	2	INT	INT
2.	37	Martin-Scott	S.C. State	4	INT	Downs
3.	59	Rush	Texas A&M	1	INT	FG

2022 Drive Chart Summary

South	Carolina										
Орр.	Drives	TD	FG	MissFG	Punt	Downs	Fum	INT	SAF	Half	3-Out
GSU	13	2	2	0	7	0	0	2	0	0	5
ARK	13	4	1	0	3	1	2	1	1	0	3
UGA	11	1	0	0	5	1	0	3	0	1	2
CHAR	11	7	2	0	0	0	1	1	0	0	0
SCSU	12	7	0	0	2	1	0	2	0	0	2
KENT	12	3	1	0	4	2	1	1	0	0	4
TAMU	13	3	1	0	6	1	2	0	0	0	5
MIZZ	11	1	1	0	6	0	1	1	0	1	4
VANDY	13	5	1	0	5	0	1	0	0	1	4
FLA	12	1	0	0	6	1	3	0	0	1	6
TENN											
CLEM											
TOT	121	34	9	0	44	7	11	11	1	4	35

Oppor	Opponents												
Орр.	Drives	TD	FG	MissFG	Punt	Downs	Fum	INT	SAF	Half	3-Out		
GSU	15	2	0	0	9	2	0	1	0	1	7		
ARK	12	6	0	1	3	1	0	0	0	1	1		
UGA	11	6	2	0	2	0	0	0	0	1	2		
CHAR	11	3	0	0	4	0	0	3	0	1	4		
SCSU	14	1	1	0	7	0	0	3	0	2	7		
KENT	12	2	0	1	6	0	1	1	0	1	3		
TAMU	16	2	3	0	6	1	1	1	0	2	3		
MIZZ	11	2	3	1	4	0	0	0	0	1	3		
VANDY	13	4	0	1	2	1	2	2	0	1	3		
FLA	12	5	1	1	2	1	1	0	0	1	0		
TENN													
CLEM													
TOT	127	33	10	5	45	6	5	11	0	12	33		



Carolina Team Game Highs

Rushes	42	at Kentucky (Oct 08, 2022)
Yards Rushing	295	vs Charlotte (Sep 24, 2022)
Yards Per Rush	7.4	vs Charlotte (Sep 24, 2022)
TD Rushes	6	vs Charlotte (Sep 24, 2022)
Pass attempts	39	at Arkansas (Sep 10, 2022)
Pass completions	24	at Arkansas (Sep 10, 2022)
		vs South Carolina St. (Sep 29, 2022)
Yards Passing	377	at Arkansas (Sep 10, 2022)
Yards Per Pass	10.1	at Vanderbilt (Nov 05, 2022)
TD Passes	4	at Vanderbilt (Nov 05, 2022)
Total Plays	69	vs Georgia St. (Sep 03, 2022)
Total Offense	545	vs Charlotte (Sep 24, 2022)
Yards Per Play	8.3	vs Charlotte (Sep 24, 2022)
Points	56	vs Charlotte (Sep 24, 2022)
Sacks By	6	at Kentucky (Oct 08, 2022)
First Downs	27	vs Charlotte (Sep 24, 2022)
Penalties	12	at Vanderbilt (Nov 05, 2022)
Penalty Yards	116	at Vanderbilt (Nov 05, 2022)
Turnovers	3	at Arkansas (Sep 10, 2022)
		vs Georgia (Sep 17, 2022)
		vs South Carolina St. (Sep 29, 2022)
		at Florida (Nov 12, 2022)
Interceptions By	3	vs Charlotte (Sep 24, 2022)
		vs South Carolina St. (Sep 29, 2022)
Punts	7	vs Georgia St. (Sep 03, 2022)
Punting Avg	53.6	at Vanderbilt (Nov 05, 2022)
Long Punt	79	vs Georgia St. (Sep 03, 2022)
Punts inside 20	5	vs Georgia (Sep 17, 2022)
Long Punt Return	37	at Florida (Nov 12, 2022)

Carolina Individual Game Highs

Rushes	22	Lloyd,MarShawn at Kentucky (Oct 08, 2022)
Yards Rushing	169	Lloyd,MarShawn vs Charlotte (Sep 24, 2022)
TD Rushes	3	Lloyd,MarShawn vs Charlotte (Sep 24, 2022)
Long Rush	52	Beal-Smith, Chri at Vanderbilt (Nov 05, 2022)
Pass attempts	39	Rattler, Spencer at Arkansas (Sep 10, 2022)
Pass completions	24	Rattler, Spencer at Arkansas (Sep 10, 2022)
Yards Passing	377	Rattler, Spencer at Arkansas (Sep 10, 2022)
TD Passes	3	Rattler, Spencer at Vanderbilt (Nov 05, 2022)
Long Pass	68	Joyner, Dakereon at Vanderbilt (Nov 05, 2022)
Receptions	8	Wells Jr., Antwa at Arkansas (Sep 10, 2022)
Yards Receiving	189	Wells Jr.,Antwa at Arkansas (Sep 10, 2022)
TD Receptions	2	Wells Jr., Antwa at Vanderbilt (Nov 05, 2022)
Long Reception	68	Wells Jr., Antwa at Vanderbilt (Nov 05, 2022)
Field Goals	2	Jeter, Mitch vs Georgia St. (Sep 03, 2022)
ricia dodis	_	Jeter,Mitch vs Charlotte (Sep 24, 2022)
Long Field Goal	53	Jeter,Mitch vs Georgia St. (Sep 03, 2022)
Punts	7	Kroeger,Kai vs Georgia St. (Sep 03, 2022)
Punting Avg	53.6	Kroeger,Kai at Vanderbilt (Nov 05, 2022)
Long Punt	79	Kroeger,Kai vs Georgia St. (Sep 03, 2022)
Punts inside 20	5	Kroeger,Kai vs Georgia (Sep 17, 2022)
Long Punt Return	37	Vann, Josh at Florida (Nov 12, 2022)
Long Kickoff Retur	n 100	Legette,Xavier vs Texas A&M (Oct 22, 2022)
Tackles	14	Emmanwori, Nick vs Georgia (Sep 17, 2022)
Sacks	1.5	Burch, Jordan at Kentucky (Oct 08, 2022)
		Hemingway, Tonka at Kentucky (Oct 08, 2022)
		Williams, Debo at Florida (Nov 12, 2022)
Tackles For Loss	2.5	Edmond, Gilber vs Charlotte (Sep 24, 2022)
Interceptions	1	Eleven tied with
•		

Opponent Team Game Highs

• •		<u> </u>
Rushes	65	at Arkansas (Sep 10, 2022)
Yards Rushing	374	at Florida (Nov 12, 2022)
Yards Per Rush	6.9	at Florida (Nov 12, 2022)
TD Rushes	5	at Arkansas (Sep 10, 2022)
Pass attempts	47	vs Texas A&M (Oct 22, 2022)
Pass completions	25	vs Texas A&M (Oct 22, 2022)
Yards Passing	339	vs Georgia (Sep 17, 2022)
Yards Per Pass	11.3	vs Georgia (Sep 17, 2022)
TD Passes	3	vs Georgia (Sep 17, 2022)
		vs Charlotte (Sep 24, 2022)
		at Vanderbilt (Nov 05, 2022)
Total Plays	86	at Arkansas (Sep 10, 2022)
Total Offense	547	vs Georgia (Sep 17, 2022)
Yards Per Play	8.4	vs Georgia (Sep 17, 2022)
Points	48	vs Georgia (Sep 17, 2022)
Sacks By	6	at Arkansas (Sep 10, 2022)
First Downs	30	vs Georgia (Sep 17, 2022)
Penalties	12	vs South Carolina St. (Sep 29, 2022)
Penalty Yards	121	at Arkansas (Sep 10, 2022)
Turnovers	4	at Vanderbilt (Nov 05, 2022)
Interceptions By	3	vs Georgia (Sep 17, 2022)
Punts	9	vs Georgia St. (Sep 03, 2022)
Punting Avg	58.0	at Florida (Nov 12, 2022)
Long Punt	67	at Florida (Nov 12, 2022)
Punts inside 20	2	at Arkansas (Sep 10, 2022)
		at Kentucky (Oct 08, 2022)
		vs Texas A&M (Oct 22, 2022)
		at Vanderbilt (Nov 05, 2022)
Long Punt Return	13	at Arkansas (Sep 10, 2022)

Opponent Individual Game Highs

Rushes	24	Sanders,Raheim, at Arkansas (Sep 10, 2022)
V 1 D 1	467	Johnson Jr., Mon, at Florida (Nov 12, 2022)
Yards Rushing	167	Davis,Ray, at Vanderbilt (Nov 05, 2022)
TD Rushes	2	Sanders,Raheim, at Arkansas (Sep 10, 2022)
Long Rush	85	Etienne,Trevor, at Florida (Nov 12, 2022)
Pass attempts	32	King, Haynes, vs Texas A&M (Oct 22, 2022)
Pass completions	18	Jefferson,K.J., at Arkansas (Sep 10, 2022)
Yards Passing	284	Bennett, Stetson, vs Georgia (Sep 17, 2022)
TD Passes	2	Five tied with
Long Pass	78	Bennett, Stetson, vs Georgia (Sep 17, 2022)
Receptions	10	Lovett, Dominic, vs Missouri (Oct 29, 2022)
Yards Receiving	148	Lovett, Dominic, vs Missouri (Oct 29, 2022)
TD Receptions	2	Bowers, Brock, vs Georgia (Sep 17, 2022)
		Skinner Jr., Qui, at Vanderbilt (Nov 05, 2022)
Long Reception	78	Bowers,Brock, vs Georgia (Sep 17, 2022)
Field Goals	3	Bond,Randy, vs Texas A&M (Oct 22, 2022)
		Mevis, Harrison, vs Missouri (Oct 29, 2022)
Long Field Goal	51	Bond,Randy, vs Texas A&M (Oct 22, 2022)
Punts	7	Hayes, Michael, vs Georgia St. (Sep 03, 2022)
Punting Avg	58.0	Crawshaw, Jeremy, at Florida (Nov 12, 2022)
Long Punt	67	Crawshaw, Jeremy, at Florida (Nov 12, 2022)
Punts inside 20	2	Fletcher, Max, at Arkansas (Sep 10, 2022)
		Goodfellow,Coli, at Kentucky (Oct 08, 2022)
		Constantinou, Ni, vs Texas A&M (Oct 22, 2022)
		Hayball, Matt, at Vanderbilt (Nov 05, 2022)
Long Punt Return	13	Stephens, Bryce, at Arkansas (Sep 10, 2022)
Long Kickoff Return	า 34	Pool,Bumper, at Arkansas (Sep 10, 2022)
Tackles	11	Sanders, Drew, at Arkansas (Sep 10, 2022)
Sacks	2.0	Sanders, Drew, at Arkansas (Sep 10, 2022)
		McGuire, Isaiah, vs Missouri (Oct 29, 2022)
Tackles For Loss	3.0	Sanders, Drew, at Arkansas (Sep 10, 2022)
		McKinney, Jamal, vs South Carolina St. (Sep 29, 2022)
		McGuire, Isaiah, vs Missouri (Oct 29, 2022)
Interceptions	2	White, Quavian, vs Georgia St. (Sep 03, 2022)

The Last Time South Carolina...

SHUT OUT AN OPPONENT:

46-0, vs Eastern Illinois (9/4/21)

WAS SHUT OUT:

30-0, vs. Clemson (11/27/21)

SCORED ON A SAFETY:

vs UCF (9/26/15)

ALLOWED A SAFETY:

at Arkansas (9/10/22)

FORCED 4+ TURNOVERS:

4. vs. Vanderbilt (11/5/22)

FORCED 5+ TURNOVERS:

5, vs. Michigan (1/1/18)

FORCED 6+ TURNOVERS:

6, vs. Clemson (11/30/13)

RETURNED A KICKOFF FOR A TD:

Xavier Legette, 100 yards vs. Texas A&M (10/22/22)

ALLOWED KICK RET. FOR A TD:

Trey Palmer, 93 yards vs. LSU (10/24/20)

ALLOWED 2 KICK RET. FOR TDs:

Darrius Sims at Vanderbilt, 91 and 100 yards (9/20/14)

RETURNED A PUNT FOR A TD:

Ace Sanders, 63 yards vs. Michigan (1/1/13)

ALLOWED A PUNT RET. FOR A TD:

Ainias Smith, 95 yards at Texas A&M (10/23/21)

RETURNED AN INT FOR A TD:

David Spaulding, Troy, 74 yards (10/2/21)

ALLOWED AN INT FOR A TD:

Eli Ricks, LSU, 45 yards (10/24/20)

RETURNED A FUMBLE FOR A TD:

Jabari Ellis, Florida, 18 yards (11/6/21)

ALLOWED FUMBLE RET. FOR A TD:

Trajan Jeffcoat, Missouri, 0 yards (11/13/21)

HAD A DEFENSIVE PLAYER SCORE TWO **TOUCHDOWNS IN A GAME:**

Melvin Ingram at Georgia, 68-vard fake punt & 5-yard fumble recovery (9/10/11)

SCORED THREE DEFENSIVE **TOUCHDOWNS IN A GAME:**

vs. Arkansas (10/7/17)

HAD A PLAYER RUSH, PASS AND RECEIVE A TD IN A GAME:

Pharoh Cooper, vs. Tennessee (11/1/14)

HAD A FAKE PUNT FOR A TD:

Kai Kroeger to Dakereon Joyner, 48 yards, at Florida (11/12/22)

HAD A PLAYER PASS FOR 300+ YDS:

377, Spencer Rattler at Arkansas (9/10/22)

26

HAD A PLAYER PASS FOR 350+ YDS:

377, Spencer Rattler at Arkansas (9/10/22)

HAD A PLAYER PASS FOR 400+ YDS:

510, Jake Bentley, at Clemson (11/24/18)

HAD A PLAYER PASS FOR 450+ YDS:

510, Jake Bentley, at Clemson (11/24/18)

HAD A PLAYER PASS FOR 500+ YDS:

510, Jake Bentley, at Clemson (11/24/18)

HAD A PLAYER COMP. 30+ PASSES:

32, Ryan Hilinski, vs. Appalachian State (11/9/19)

HAD A PLAYER ATT. 40+ PASSES:

57, Ryan Hilinski, vs. Appalachian State (11/9/19)

HAD A PLAYER ATT. 50+ PASSES:

57, Ryan Hilinski, vs. Appalachian State (11/9/19)

HAD A PLAYER RUSH FOR 150+ YDS:

169, MarShawn Lloyd vs. Charlotte (9/24/22)

HAD A PLAYER RUSH FOR 200+ YDS:

210, Kevin Harris vs. Kentucky (12/5/20)

HAD A PLAYER RUSH FOR 250+ YDS:

278, Brandon Bennett,

vs. East Tennessee State (10/5/91)

HAD TWO PLAYERS RUSH FOR 100+ YARDS:

Kevin Harris (128) and ZaQuandre White

(111) vs. Florida (11/26/21)

HAD A PLAYER WITH 150+ YARDS RFCEIVING:

189, Antwane Wells Jr. at Arkansas (9/10/22)

HAD A PLAYER WITH 200+ YARDS RECEIVING:

210, Deebo Samuel, at Clemson (11/24/18)

HAD TWO PLAYERS WITH 100 YARDS RECEIVING:

Deebo Samuel (210) and Shi Smith (109) at Clemson (11/24/18)

HAD TWO PLAYERS WITH 10+ RECEPTIONS:

Bruce Ellington (10) and Mike Davis (10), at Missouri (10/26/13)

HAD A PLAYER WITH 500+ YARDS TOTAL OFFENSE:

512, Steve Taneyhill vs. Mississippi State (10/14/95)

HAD A PLAYER RUSH AND PASS FOR 100 YARDS EACH:

Lorenzo Nuñez, vs. UCF, 123 rush, 184 pass (09/26/15)

HAD A PLAYER SCORE 4+ TDs:

5, Kevin Harris, at Ole Miss (11/14/20)

HAD A PLAYER PASS FOR 4 TDs: 4 7eb Noland vs F Illinois (9/4/21)

HAD A PLAYER PASS FOR 5 TDs:

5, Jake Bentley, at Clemson (11/24/18)

HAD A PLAYER RUSH FOR 3 TDs:

3, MarShawn Lloyd, vs Charlotte (9/24/22)

HAD A PLAYER CATCH 3+ TDs:

3, Deebo Samuel at Clemson (11/24/18)

HAD A PLAYER CATCH 4+ TDs:

5, Sidney Rice vs. Fla. Atlantic (9/23/06)

HAD A PLAYER CATCH 5+ TDs:

5, Sidney Rice vs. Fla. Atlantic (9/23/06)

HAD A PLAYER ACCOUNT FOR 4+ TDs:

5, 243, Kevin Harris, at Ole Miss (11/14/20)

HAD A PLAYER KICK 4 FGs:

4, Parker White vs. Florida (11/6/21)

HAD A PLAYER KICK 5+ FGs:

5, Spencer Lanning at Georgia (9/12/09)

HAD A PLAYER WITH 2 INTs:

2, Jaylan Foster at Georgia (9/18/21)

HAD A PLAYER WITH 3 INTs:

3, Israel Mukuamu at Georgia (10/12/19)

BLOCKED A FIELD GOAL ATT.:

Cam Smith at Florida (11/12/22)

RETURNED A BLOCKED FIELD GOAL ATTEMPT FOR A TD:

Captain Munnerlyn at Kentucky, 81 yards, (10/11/08)

BLOCKED A PAT:

Kingsley Enagbare vs. Chattanooga (11/17/18)

RETURNED AN EXTRA POINT FOR A DFFFNSIVE PAT-

Victor Hampton at Florida (10/20/12)

BLOCKED A PUNT:

King-Demenian Ford vs Kentucky (10/8/22)

BLOCKED TWO PUNTS IN A GAME: Debo Williams vs. E. Illinois (9/4/21)

RETURNED A BLOCKED PUNT FOR A

Ahmarean Brown vs Georgia St (9/3/22)

BLOCKED A PUNT AND FIELD GOAL IN THE SAME GAME:

at Florida (11/15/14)

HAD A PUNT BLOCKED:

at Tennessee (10/26/19)

HAD A FIELD GOAL BLOCKED:

vs. Michigan (1/1/13)

HAD A PAT BLOCKED:

vs. Texas A&M (10/22/22)

ALLOWED PAT TO BE RETURNED FOR 2 POINTS:

Denzil Ware, vs. Kentucky (9/12/15)

MISSED A PAT:

at Florida (11/12/22)

FAILED A PAT ATTEMPT:

at Arkansas (9/10/22)

MADE A 2-PT CONVERSION:

Hemingway rush, vs S.C. State (9/29/22)

MADE A PAIR OF 2-PT CONVERSIONS:

vs. Georgia State (9/3/22)

ATTEMPTED A 2-PT CONVERSION:

at Florida (11/12/22)

RECOVERED OWN ONSIDE KICK:

at Arkansas (9/10/22)

HAD LESS THAN 50 YDS RUSHING:

44, at Florida (11/12/22)

HAD 300+ YARDS RUSHING:

301, vs. North Carolina (12/30/21)

HAD 600+ TOTAL NET YARDS:

775, vs Charleston Southern (9/7/19)

HAD A 50+ YARD RUN:

52, Christian Beal-Smith vs. Vanderbilt (11/5/22)

HAD A 50+ YARD RECEPTION:

68, Dakereon Joyner to Antwane Wells, vs Vanderbilt (11/5/22)

The Last an Opponent Had...

LESS THAN 50 YARDS RUSHING:

31, vs Eastern Illinois (9/4/21) 300+ YARDS RUSHING:

374, at Florida (11/12/22)

LESS THAN 100 YARDS PASSING:

75. vs. S.C. State (9/29/22)

400+ YARDS PASSING: 513, at Ole Miss (11/14/20)

LESS THAN 200 TOTAL NET YARDS:

109, vs. Eastern Illinois (9/4/21) 500+ TOTAL NET YARDS:

515, at Florida (11/12/22)

600+ TOTAL NET YARDS:

708, at Ole Miss (11/14/20)

INDIVIDUAL... 350+ YARDS PASSING:

513, Matt Corral, Ole Miss (11/14/20)

400+ YARDS PASSING: 513, Matt Corral, Ole Miss (11/14/20)

150+ YARDS RUSHING:

161, Montrell Johnson, Florida (11/12/22)

200+ YARDS RUSHING: 209, Tyler Badie, at Missouri (11/13/21)

250+ YARDS RUSHING:

321, Darren McFadden, Ark. (11/3/07) 300+ YARDS RUSHING:

321, Darren McFadden, Ark. (11/3/07) 200+ YARDS RECEIVING:

225, Elijah Moore, Ole Miss (11/14/20) 50+ YARD RUN:

85, Trevor Etienne, Florida (11/12/22)

50+ YARD RECEPTION: 66, AJ Swann to Quincy Skinner, Vander-

bilt (11/5/22) MADE 4+ FIELD GOALS:

4, Seth Small, Texas A&M (11/16/19)

RUSHED FOR 4+ TOUCHDOWNS: 4, Chad Jasmin, Clemson (11/21/03)

PASSED FOR 4+ TOUCHDOWNS: 4. Matt Corral, Ole Miss (11/14/20)

TWO PLAYERS WITH...

100+ YARDS RUSHING: at Florida, Montrell Johnson (161) and Trevor Etienne (100), (11/12/22)

100+ YARDS RECEIVING:

Ole Miss, Elijah Moore (225) & Braylon Sanders (141), (11/14/20)





South Carolina 35 Georgia State 14





COLUMBIA, S.C. (AP) — South Carolina's special teams led the way toward a season-opening 35-14 victory over Georgia State on Saturday night.

Special teams have always been an emphasis for Gamecocks coach Shane Beamer, who watched his father, Frank, win game after game with "Beamer Ball," and its big special teams play.

The approach worked as the Gamecocks pulled away from Georgia State with 23 unanswered points in the second half.

The Gamecocks returned two blocked punts for touchdowns, new placekicker Mitch Jeter debuted by knocking two field goals of 50-plus yards and long snapper Hunter Rogers carried a fake field goal 5 yards for a first down that led to the Gamecocks' only first-half touchdown.

New quarterback Spencer Rattler took in a key two-point conversion in the third quarter to restore South Carolina's lead and it was just enough to squeak past a determined Panthers' squad that held a brief third-quarter advantage, 14-12.

The back-breaker also came in the third, when Rashad Amos blocked a Georgia State punt and DQ Smith retrieved the carom and ran it in for a touchdown.

Rattler showed off his dynamic playmaking ability. He finished 23 of 37 passing for 226 yards, a touchdown and two interceptions.

Following a scoreless first quarter, South Carolina sent out Jeter to attempt a 25-yard field goal. But special teams coordinator Pete Lembo's gang took over.

Long snapper Rogers took the snap and ran for just enough room for the first down. The Gamecocks lined up versatile tight end Jaheim Bell as a fullback at the goal line, then pitched to MarShawn Lloyd on the endaround for a touchdown.

A Rattler interception on the second play of the third quarter set up the Panthers' second score, a Grainger 4-yard rush to take a 14-12 lead. The Gamecocks immediately responded as Rattler hit Marshawn Lloyd for a 16-yard scoring pass to take the lead for good, 20-14.

Just over two minutes later, Rashad Amos blocked the punt and DQ Smith ran it back 26 yards for a 28-14 lead.

Later, Gamecocks' Traevon Kenion blocked a fourth-quarter punt and Ahmarean Brown took it 10 yards for the final score.

THE TAKEAWAY

Georgia State: The Panthers will cause a lot of trouble in the Sun Belt with their rushing attack. The Gamecocks' defense mostly held them in check, but GSU won't be playing the SEC anymore.

South Carolina: The Gamecocks' offense had some creative play-calls and greatly benefited from having a talent like Rattler behind center. He escaped trouble with his legs to keep numerous plays alive. Yet its offensive line struggled to protect Rattler and the Gamecocks' runners finished with 79 yards.

THE RETURN

Lloyd was the Gamecocks' most hyped running back recruit in a decade but tore an ACL in the first week of preseason camp two years ago and missed the season. He played in 2021 but was still very much not back to full strength.

On Saturday, he rushed for 30 yards, caught two passes for 31 yards and scored two touchdowns.

CLOWNEY COMES HOME

South Carolina held a halftime ceremony to honor former All-American and No. 1 overall NFL Draft pick Jadeveon Clowney. Clowney's jersey No. 7 was added alongside the Gamecocks' four retired numbers, although his number will continue to be worn as per a 2007 university policy.

Georgia State	0	7	7	0	14
South Carolina	0	12	16	7	35

SCORING SHMMARY

2nd 13:38	SC	Lloyd 1-yard run (rush failed) (9-69-4:27)	6-0
2nd 6:12	SC	Jeter 53-yard field goal (6-13-1:52)	9-0
2nd 4:20	GSU	Lewis 17-yard pass from Grainger (Hayes kick) (6-75-1:52)	9-7
2nd 0:00	SC	Jeter 51-yard field goal (8-42-1:48)	12-7
3rd 11:43	GSU	Grainger 4-yard run (Hayes kick) (7-32-2:31)	12-14
3rd 7:20	SC	Lloyd 16-yard pass from Rattler (Rattler rush) (9-75-4:23)	20-14
3rd 5:12	SC	D. Smith 26-yard blocked punt return (Bell rush)	28-14
4th 11:30	SC	A. Brown 10-yard blocked punt return (Jeter kick)	35-14

TEAM STAT	TEAM STATISTICS									
	GSU	SC								
First Downs	14	19								
Rushing	7	7								
<u>Passing</u>	4	10								
Penalty	3	2								
Net Yards Rushing	200	79								
Rushing Attempts	40	32								
Net Yards Passing	111	227								
CmpAttInt.	7-29-1	23-37-2								
<u>Total Offense Yards</u>	311	306								
Total Offense Plays	69	69								
Fumbles: NoLost	0-0	0-0								
Penalties: NoYards	8-75	5-70								
<u>Punts-Yards</u>	9-320	7-344								
Avg. Yards Per Punt	35.6	49.1								
Punt Returns: NoYards	0-0	3-69								
Kickoff Returns: NoYards	1-0	0-0								
Interceptions: NoYards	2-5	1-3								
Possession Time	24:44	35:16								
Third Down Conversions	5-17	3-14								
Fourth Down Conversions	1-3	2-2								
Red Zone Scores-Chances	2-4	2-2								
Sacks By: NoYards	3-18	0-0								
PAT Kicks	2-2	1-1								
Field Goals	0-0	2-2								

INDIVIDUAL STATISTICS

RUSHING: GSU: Williams 13-76; Carroll 5-57; Grainger 11-43; Gregg 11-24. **SC**: Bell 7-39; Lloyd 11-30; McDowell 7-14; Rogers 1-5; Miller 2-3; Rattler 4-(-12).

PASSING: GSU: Grainger 7-29-1-111. **SC**: Rattler 23-37-2-227.

RECEIVING: GSU: Thrash 4-70; Williams 2-24; Lewis 1-17. **SC**: Wells Jr. 7-55; Brooks 4-88; Bell 4-18; McDowell 3-18; Lloyd 2-31; Vann 1-9; Stogner 1-7; Brown 1-1.

PUNT RETURNS: GSU: None. **SC**: Vann 3-33; D. Smith 0-26; Brown 0-10.

KICKOFF RETURNS: GSU: Byrd 1-0. SC: None.

INTERCEPTION RETURNS: GSU: White 2-5. SC: Dial 1-3.



#16/17 Arkansas 44 South Carolina 30



FAYETTEVILLE, ARK. (AP) — Darren McFadden and Felix Jones make for some serious company. Rocket Sanders can now say he's there with those all-time Arkansas running backs.

The Razorbacks' sophomore running back ran for a career-high 156 yards and two touchdowns in helping the No. 16 Razorbacks beat South Carolina 44-30 on Saturday.

Sanders joined McFadden, twice a Heisman Trophy finalist, and Jones, the player with the sixth-most yards rushing in school history, as the only three Arkansas players to run for 150 yards and two scores against the Gamecocks.

Sanders ran for 578 yards and five touchdowns in his first season last year. With returning starter Dominique Johnson still sidelined recovering from a knee injury suffered in the Outback Bowl, Sanders has taken nearly all of the first-team reps. The result has been a 2-0 start for his team and him becoming the first Razorbacks player since 2019 with back-to-back 100-yard games.

Sanders scored the first two touchdowns of the game as Arkansas (2-0, 1-0 Southeastern Conference) found the end zone on each of its first three possessions against South Carolina and opened a 21-3 lead. The Gamecocks (1-1, 0-1) responded with two straight scores at the end of the first half and the beginning of the second to pull within 21-16.

Sanders wouldn't score again as KJ Jefferson was the keystone for a bulk of the Razorbacks' second-half touchdowns, but he ran for 95 of his 156 yards in the final 30 minutes.

Arkansas ran for 295 yards, and AJ Green and Rashod Dubinion also chipped in touchdowns.

"I was really proud of our offensive line. We asked them to kind of control the game and I felt like they did. I think the offensive line wore them down," Pittman said.

Jefferson led a 14-play, 59-yard drive capped with his own 2-yard rushing touchdown at the start of the fourth quarter to move Arkansas back ahead by two scores. South Carolina lost a fumble on its next possession and Jefferson added a touchdown pass to Warren Thompson in response, ultimately putting the Gamecocks too far behind to rally.

Spencer Rattler tried. The Oklahoma transfer threw for 377 yards and a touchdown on 24 of 39 passing with a touchdown for South Carolina, but was intercepted in the end zone midway through the fourth quarter by Dwight McGlothern. The Gamecocks had three turnovers.

Jefferson was 18 of 21 passing for 162 yards and a touchdown. He ran for another 67 yards and the score on 19 carries.

"I thought he played better today than he did last week. I thought he was more accurate," Pittman said. "I thought he was in total control. ... He pretty much can take over the game when he wants to."

Johnson is expected to return in Week 3 against Missouri State. He might find himself short on carries as Sanders' development has put the sophomore in high company.

"I think he's becoming an all-around back a little bit more," Pittman said. "I thought he played really, really well. Two 100-yard days back-to-back is pretty good. He's a better back than he was a year ago."

THE TAKEAWAY

South Carolina: The Gamecocks had moments, but consistency was lacking in coach Shane Beamer's second year.

Arkansas: The Razorbacks' defense held up well without two starters in the secondary, including former freshman All-American Jalen Catalon.

IT'S BEEN AWHILE

Arkansas' win over South Carolina was the Razorbacks' first since 2011. The teams had met only three times since before Saturday with the Gamecocks winning each.

South Carolina	3	6	7	14	30
Arkansas	7	14	0	23	44

		,	SCORING SUMMARY	
1st	6:42	ARK	Sanders 1-yard run (Little kick) (13-63-5:38)	0-7
1st	3:32	SC	Jeter 28-yard field goal (6-65-3:10)	3-7
2nd	14:28	ARK	Sanders 11-yard run (Little kick) (12-75-4:04)	3-14
2nd	8:13	ARK	Dubinion 1-yard run (Little kick) (12-61-4:53)	3-21
2nd	2:56	SC	Lloyd 7-yard run (Jeter kick failed) (11-70-5:12)	9-21
3rd	8:51	SC	Wells Jr. 62-yard pass from Rattler (Jeter kick) (8-88-2:55)	16-21
4th	14:55	ARK	Jefferson 2-yard run (Little kick) (14-59-5:17)	16-28
4th	12:09	ARK	Thompson 23-yard pass from Jefferson (Little kick) (5-41-1:57)) 16-35
4th	6:25	SC	McDowell 1-yard run (Brown pass from Rattler) (3-76-1:14)	24-35
4th	6:00	ARK	Green 21-yard run (Little kick) (2-9-0:18)	24-42
4th	3:21	SC	Bell 1-yard run (pass failed) (10-75-2:39)	30-42
4th	1:33	ARK	Safety (Intentional grounding in the end zone) (0:06)	30-44

TEAM STATISTICS

TEAIVI STA	TEANTSTATISTICS									
	SC	ARK								
<u>First Downs</u>	23	28								
Rushing	5	20								
Passing	13	7								
Penalty	5	1								
Net Yards Rushing	40	295								
Rushing Attempts	29	65								
Net Yards Passing	377	162								
CmpAttInt.	24-39-1	18-21-0								
Total Offense Yards	417	457								
Total Offense Plays	68	86								
Fumbles: NoLost	5-2	0-0								
Penalties: NoYards	5-41	10-121								
<u>Punts-Yards</u>	3-104	3-107								
Avg. Yards Per Punt	34.7	35.7								
Punt Returns: NoYards	0-0	2-10								
Kickoff Returns: NoYards	2-55	1-34								
Interceptions: NoYards	0-0	1-0								
<u>Possession Time</u>	25:22	34:38								
Third Down Conversions	3-10	9-16								
Fourth Down Conversions	1-2	2-3								
Red Zone Scores-Chances	4-5	5-6								
Sacks By: NoYards	2-12	6-51								
PAT Kicks	1-2	6-6								
Field Goals	1-1	0-0								

INDIVIDUAL STATISTICS

RUSHING: SC: McDowell 6-35; Lloyd 7-23; Bell 4-5; Rattler 12-(-23). **ARK**: Sanders 24-156; Jefferson 19-67; Green 9-43; Dubinion 8-15; Hornsby 1-8; Landers 1-6; Haselwood 2-5; Team 1-(-5).

PASSING: SC: Rattler 24-39-1-377. **ARK**: Jefferson 18-21-0-162.

RECEIVING: SC: Wells Jr. 8-189; Lloyd 6-72; Stogner 5-43; Brooks 2-29; McDowell 2-26; Brown 1-18. **ARK**: Haselwood 5-30; Landers 4-45; Thompson 3-36; Sanders 3-30; Hornsby 1-9; Jackson Jr. 1-7; Knox 1-5.

PUNT RETURNS: SC: None. ARK: Stephens 2-10.

KICKOFF RETURNS: SC: Legette 2-55. ARK: Pool 1-34.

INTERCEPTION RETURNS: SC: None. ARK: McGlothern 1-0.



#1/2 Georgia 48

South Carolina 7



September 17, 2022 Williams-Brice Stadium Columbia, S.C. 78,212



COLUMBIA, S.C. (AP) — Stetson Bennett went 16 for 23 for 284 yards and two touchdowns and ran for another score as No. 1 Georgia beat South Carolina 48-7 on Saturday.

The Bulldogs (3-0) nearly had a second shutout of the season in their Southeastern Conference opener, but the backups allowed a touchdown pass with 53 seconds to go.

Georgia has allowed just 10 points this season and the garbage-time score was the first offensive touchdown it gave up in its past five regular-season games.

South Carolina (1-2) started 0-2 in the SEC for the fourth straight year. The Georgia offense scored on eight of its first nine drives, gaining 551 yards and averaging nearly 10 yards a play before putting in the backups in the fourth quarter.

Tight end Brock Bowers had five catches for 121 yards and two touchdowns and also ran for a score. Georgia let 10 players carry the ball, rushing for 212 yards. Bennett didn't play the final 23 minutes of the game.

The Bulldogs' defensive line overwhelmed by South Carolina's front. A defender was in quarterback Spencer Rattler's face almost every time he dropped back more than three steps. The Oklahoma transfer got off just three deep balls, with two of them intercepted. He didn't play in the fourth quarter and was 13 of 25 for 118 yards.

The 41-point victory was Georgia's biggest against the Gamecocks in their 75 meetings. It was South Carolina's worst loss since a 56-6 defeat to Florida in 2008.

THE TAKEAWAY

Georgia: Struggles against teams like South Carolina used to define the Bulldogs. At one point when Steve Spurrier was Gamecocks coach in the early 2010s, South Carolina won four of five in the series. But after Saturday's win, Georgia has won 15 of its last 16 over SEC East teams and hasn't lost to an unranked team since the Gamecocks beat them 20-17 in double overtime in 2019.

South Carolina: Gamecocks coach Shane Beamer appears to be breathing life into a program that had lost 13 of its last 16 when he took over in 2021, but there is still a big gap to the best. In his second season, Beamer is 0-4 against Top 25 teams, losing by an average of nearly 24 points.

Georgia	14	10	21	3	48
South Carolina	0	0	0	7	7

			SCOKING SOMMAKI	
1st	8:20	UGA	Bowers 5-yard run (Podlesny kick) (10-82-4:33)	0-7
1st	4:42	UGA	Milton 1-yard run (Podlesny kick) (5-43-2:04)	0-14
2nd	11:25	UGA	Bowers 6-yard pass from Bennett (Podlesny kick) (9-67-3:27)	0-21
2nd	0:30	UGA	Podlesny 42-yard field goal (9-60-3:38)	0-24
3rd	13:21	UGA	Bowers 78-yard pass from Bennett (Podlesny kick) (3-90-1:31)	0-31
3rd	7:13	UGA	Bennett 11-yard run (Podlesny kick) (8-88-3:49)	0-38
3rd	6:00	UGA	Delp 28-yard pass from Beck (Podlesny kick) (2-54-0:59)	0-45
4th	8:57	UGA	Zirkel 21-yard field goal (13-88-6:37)	0-48
4th	0:53	SC	Kenion 13-yard pass from Doty (Jeter kick) (6-45-2:11)	7-48

TEAM STATISTICS								
	UGA	SC						
First Downs	30	17						
Rushing	15	7						
Passing	13	9						
Penalty	2	1						
Net Yards Rushing	208	92						
Rushing Attempts	35	30						
Net Yards Passing	339	214						
CmpAttInt.	21-30-0	19-34-3						
<u>Total Offense Yards</u>	547	306						
Total Offense Plays	65	64						
Fumbles: NoLost	1-0	2-0						
Penalties: NoYards	3-20	5-60						
Punts-Yards	2-99	5-222						
Avg. Yards Per Punt	49.5	44.4						
Punt Returns: NoYards	3-8	1-21						
Kickoff Returns: NoYards	1-19	1-25						
Interceptions: NoYards	3-42	0-0						
Possession Time	30:40	29:20						
Third Down Conversions	5-9	4-13						
Fourth Down Conversions	0-0	2-3						
Red Zone Scores-Chances	5-5	1-2						
Sacks By: NoYards	0-0	0-0						
PAT Kicks	6-6	1-1						
<u>Field Goals</u>	2-2	0-0						

INDIVIDUAL STATISTICS

RUSHING: UGA: Bennett 3-36; Edwards 4-33; Milton 10-32; Robinson 6-32; Beck 2-25; McIntosh 4-20; McConkey 1-13; Morrissette 1-8; Jones 1-8; Bowers 1-5; Team 2-(-4). **SC**: McDowell 8-33; Lloyd 9-22; Doty 2-18; Rattler 2-8; Beal-Smith 5-6; Miller 1-4; Joyner 1-3; Adkins 1-1; Team 1-(-3).

PASSING: UGA: Bennett 16-23-0-284; Beck 5-6-0-55; Vandagriff 0-1-0-0. **SC**: Rattler 13-25-2-118; Doty 5-8-1-76; Kroeger 1-1-0-20.

RECEIVING: UGA: Bowers 5-121; McConkey 4-52; Milton 2-40; Delp 2-32; Jones 2-11; Balylock 1-19; Washington 1-15; Rosemy-Jacksaint 1-15; McIntosh 1-14; Speer 1-12; Jackson 1-8. SC: Brooks 5-53; Kenion 2-33; McDowell 2-32; Brown 2-26; Legette 2-9; Lloyd 2-4; Bell 1-46; Stogner 1-12; Vann 1-(-1); Joyner 1-(-1).

PUNT RETURNS: UGA: McConkey 2-12; Lassiter 1-(-4). SC: Vann 1-21.

KICKOFF RETURNS: UGA: K. Jackson 1-19. SC: Legette 1-25.

INTERCEPTION RETURNS: UGA: Starks 1-42; D. Jackson 1-0; Marshall 1-0. **SC**: None.



South Carolina 56 Charlotte 20



September 24, 2022 Williams-Brice Stadium Columbia, S.C. 77,982



COLUMBIA, S.C. (AP) — Marshawn Lloyd ran for a career-high 169 yards and three touchdowns as South Carolina scored on its first eight possessions to put away Charlotte 56-20 on Saturday night.

The win ended a two-game losing streak for the Gamecocks (2-2) — and was a welcome performance for an offense stuck near the bottom of the Southeastern Conference this season.

Lloyd had scoring runs of 25, 14 and 7 yards, the first two that left fans' jaws dropped and Charlotte defenders in disbelief.

On the first, Lloyd cleanly hurdled safety Wayne Jones in the open field on the way to the end zone. On his second, Lloyd was stood up for what looked like a short gain before breaking free to put South Carolina ahead 28-14.

Lloyd had some help on the last, converting after Gamecocks linebacker Brad Johnson intercepted Charlotte's Chris Reynolds deep in 49ers territory. Lloyd calmly found the end zone a final time and finished with South Carolina's most rushing yards since Kevin Harris gained 182 against North Carolina in its 38-21 Duke's Mayo Bowl victory last New Year's Eve.

Charlotte (1-4) of Conference USA entered with the country's 30th best passing attack at 289 yards a game and the one of the worst rushing defenses (129 out of 131) in the NCAA at 243 yards allowed per game. Both were evident at South Carolina.

The Gamecocks picked up 161 yards on the ground to score on all four of their first-half possessions. But the 49ers were largely on target behind sixth-year quarterback Chris Reynolds, converting their first seven third downs and throwing for 132 yards to keep things close at the half, 20-14. South Carolina finished with a season-best 545 yards of offense.

The Gamecocks' run of points each series ended when backup quarterback Luke Doty was intercepted by Jones — yes, the one who was hurdled by Lloyd — with 8:22 left in the game.

THE TAKEAWAY

Charlotte: The 49ers lost both Power Five games they've played this season, falling at Maryland, 56-21, before the South Carolina blowout. Charlotte has a face-paced attack behind Reynolds that had the Gamecocks defense on its heels in the first half. The school does leave with \$1.4 million in guarantees for playing at Williams-Brice Stadium.

South Carolina: There are still plenty of things to fix for the Gamecocks. This is certainly a start to gaining confidence and momentum once they return to SEC play in two weeks. The offense was efficient and powerful and the defense, after a sluggish first half, got three second-half interceptions that South Carolina turned into points.

Charlotte	7	7	0	6	20
South Carolina	3	17	22	14	56

		SCORING SUMMARY	
9:54	SC	Jeter 25-yard field goal (12-72-5:01)	3-0
2:48	CHAR	Clemons 2-yard pass from Reynolds (Zita kick) (13-90-7:00)	3-7
14:52	SC	Lloyd 25-yard run (Jeter kick) (7-75-2:56)	10-7
9:43	CHAR	Tucker 14-yard pass from Reynolds (Zita kick) (12-81-5:02)	10-14
6:29	SC	Beal-Smith 1-yard run (Jeter kick) (9-60-2:58)	17-14
0:02	SC	Jeter 27-yard field goal (9-85-1:27)	20-14
10:25	SC	Lloyd 14-yard run (Kenion rush) (5-70-2:07)	28-14
8:34	SC	Lloyd 7-yard run (Jeter kick) (2-7-0:11)	35-14
6:14	SC	Beal-Smith 1-yard run (Jeter kick) (5-33-2:04)	42-14
12:20	SC	McDowell 4-yard run (Herrera kick) (8-54-4:39)	49-14
6:43	CHAR	Spencer 35-yard pass from Foster (Rush failed) (4-62-1:39)	49-20
1:55	SC	Rucker 52-yard pass from Doty (Herrera kick) (3-53-1:16)	56-20
	2:48 14:52 9:43 6:29 0:02 10:25 8:34 6:14 12:20 6:43	2:48 CHAR 14:52 SC 9:43 CHAR 6:29 SC 0:02 SC 10:25 SC 8:34 SC 6:14 SC 12:20 SC	9:54 SC Jeter 25-yard field goal (12-72-5:01) 2:48 CHAR Clemons 2-yard pass from Reynolds (Zita kick) (13-90-7:00) 14:52 SC Lloyd 25-yard run (Jeter kick) (7-75-2:56) 9:43 CHAR Tucker 14-yard pass from Reynolds (Zita kick) (12-81-5:02) 6:29 SC Beal-Smith 1-yard run (Jeter kick) (9-60-2:58) 0:02 SC Jeter 27-yard field goal (9-85-1:27) 10:25 SC Lloyd 14-yard run (Kenion rush) (5-70-2:07) 8:34 SC Lloyd 7-yard run (Jeter kick) (2-7-0:11) 6:14 SC Beal-Smith 1-yard run (Jeter kick) (5-33-2:04) 12:20 SC McDowell 4-yard run (Herrera kick) (8-54-4:39) 6:43 CHAR Spencer 35-yard pass from Foster (Rush failed) (4-62-1:39)

TEAM STATISTICS								
	CHAR	SC						
First Downs	21	28						
Rushing	4	16						
Passing	13	9						
Penalty	4	3						
Net Yards Rushing	79	295						
Rushing Attempts	29	40						
Net Yards Passing	213	250						
CmpAttInt.	20-35-3	19-26-1						
<u>Total Offense Yards</u>	292	545						
Total Offense Plays	64	66						
Fumbles: NoLost	1-0	1-1						
Penalties: NoYards	6-51	10-67						
<u>Punts-Yards</u>	4-177	0-0						
Avg. Yards Per Punt	44.2	0.0						
Punt Returns: NoYards	0-0	2-8						
Kickoff Returns: NoYards	5-77	2-52						
Interceptions: NoYards	1-(-1)	3-18						
Possession Time	33:28	26:32						
Third Down Conversions	8-14	5-8						
Fourth Down Conversions	0-0	1-1						
Red Zone Scores-Chances	2-2	7-8						
Sacks By: NoYards	1-8	1-9						
PAT Kicks	2-2	6-6						
<u>Field Goals</u>	0-0	2-2						

INDIVIDUAL STATISTICS

RUSHING: CHAR: Byrd 9-33; McEachern 5-18; Williams 5-18; Rutledge 7-16; Brown 0-2; Foster 2-1; Reynolds 1-(-9). **SC**: Lloyd 15-169; Beal-Smith 9-55; Doty 2-32; McDowell 9-23; Amos 1-9; Rattler 3-5; Miller 1-2.

PASSING: CHAR: Reynolds 16-28-2-143; Foster 3-5-0-69; Williams 1-2-1-1. **SC**: Rattler 17-23-0-187; Doty 2-3-1-63.

RECEIVING: CHAR: Spencer 5-59; DuBost 4-60; Tucker 3-19; Clemons 2-3; McEachern 1-17; Groulx 1-17; Minter 1-12; Rutledge 1-11; Brown 1-9; Thompson 1-6. **SC**: McDowell 4-13; Brooks 3-67; A. Brown 3-55; Wells Jr. 2-27; Stogner 2-17; Bell 2-9; Rucker 1-52; Beal-Smith 1-6; Legette 1-4.

PUNT RETURNS: CHAR: None. SC: Vann 2-8.

KICKOFF RETURNS: CHAR: Byrd 4-77. SC: Legette 2-52.

INTERCEPTION RETURNS: CHAR: Jones 1-(-1). **SC**: Johnson 1-15; D. Smith 1-1; C. Smith 1-0.





South Carolina 50 South Carolina State 10



September 29, 2022 Williams-Brice Stadium Columbia, S.C. 61,551

m Co

COLUMBIA, S.C. (AP) — Spencer Rattler threw two touchdown passes and ran for a score in South Carolina's 50-10 victory over South Carolina State in a game moved from Saturday to Thursday night because of Hurricane Ian.

Rattler finished with 212 yards, completing 21 of 27 passes including a 5-yard scoring strike to tailback MarShawn Lloyd and an 11-yarder to tight end Austin Stogner, his teammate at Oklahoma, to help South Carolina (3-2) rout the FCS Bulldogs (1-3).

Administrators at both schools agreed to the change because of the hurricane's approach. Ian moved through Florida into the Atlantic and was expected to re-enter land in the Palmetto State as a Category 1 storm Friday.

Many parking areas were half-filled at best and the normal, Southeastern Conference-style tailgating setups were absent for this one. South Carolina said 61,551 were at Williams-Brice Stadium, which lists a capacity of 77,559. But the upper decks were largely empty and it wasn't a stretch to think only about the announced crowd came out.

The Gamecocks overcame a sluggish start, including two interceptions off Rattler's receivers' hands, to take control in the opening half.

The Gamecocks broke through on Rattler's first-quarter TD toss to Lloyd, which was followed by a funky, "swinging gate" formation on a successful two-point conversion by defensive lineman Tonka Hemingway.

South Carolina pulled out the wishbone on its next touchdown, a 1-yard handoff to versatile tight end Jaheim Bell. Rattler ran his way to a score from 6 yards out with 37 seconds left in the half to put Gamecocks up 22-0.

South Carolina State of the Mid-Eastern Athletic Conference had more penalty yards than offensive yards, 112 to 83, in the first 30 minutes. The Bulldogs got their only touchdown on Tyrece Nick's 1-yard touchdown run right after halftime, ending a drought where they had gone three straight quarters without points.

Nick accounted for 158 of the Bulldogs' 220 yards of offense.

THE TAKEAWAY

South Carolina State: The Bulldogs had lost their earlier FBS game, 56-10 at UCF to open the season. They certainly put up a better showing in their home state — the campuses are located about 40 miles apart — and leave with \$500,000 for playing at Williams-Brice.

South Carolina: The Gamecocks got their run game going a week ago in a 56-20 win over Charlotte when they rushed for 295 yards. This time, they got Rattler and the passing game on track. Both will be needed when they return to SEC play at No. 7 Kentucky next week.

S.C. State	0	0	7	3	10
South Carolina	8	14	14	14	50

	SCORING SOMMARI						
1st	4:48	SC	Lloyd 5-yard pass from Rattler (Hemingway rush) (6-53-3:03)	8-0			
2nd	12:04	SC	Bell 1-yard run (Jeter kick) (9-95-4:42)	15-0			
2nd	0:37	SC	Rattler 6-yard run (Jeter kick) (6-63-2:25)	22-0			
3rd	10:51	SCSU	Nick 1-yard run (Zimmerman kick) (8-75-4:09)	22-7			
3rd	8:17	SC	Stogner 15-yard pass from Rattler (Jeter kick) (5-58-2:26)	29-7			
3rd	0:52	SC	Beal-Smith 1-yard run (Jeter kick) (9-73-3:50)	36-7			
4th	10:31	SC	Lloyd 2-yard run (Jeter kick) (1-2-0:05)	43-7			
4th	6:48	SCSU	Zimmerman 21-yard field goal (8-71-3:43)	43-10			
4th	1:46	SC	Doty 13-yard run (Herrera kick) (3-32-0:53)	50-10			

	SCSU	SC	
First Downs	13	21	
Rushing	7	9	
Passing	3	8	
Penalty	3	4	
Net Yards Rushing	145	185	
Rushing Attempts	40	31	
Net Yards Passing	75	219	
CmpAttInt.	7-18-3	24-30-2	
<u>Total Offense Yards</u>	220	404	
Total Offense Plays	58	61	
Fumbles: NoLost	2-0	3-1	
Penalties: NoYards	12-117	5-57	
<u>Punts-Yards</u>	7-241	2-75	
Avg. Yards Per Punt	34.4	37.5	
Punt Returns: NoYards	0-0	1-30	
Kickoff Returns: NoYards	1-7	3-56	
Interceptions: NoYards	2-0	3-63	
Possession Time	30:54	29:06	
Third Down Conversions	1-12	5-10	
Fourth Down Conversions	0-0	0-1	
Red Zone Scores-Chances	2-2	7-8	
Sacks By: NoYards	0-0	1-1	
PAT Kicks	1-1	6-6	
Field Goals	1-1	0-0	
Fumbles: NoLost Penalties: NoYards Punts-Yards Avg. Yards Per Punt Punt Returns: NoYards Kickoff Returns: NoYards Interceptions: NoYards Possession Time Third Down Conversions Fourth Down Conversions Red Zone Scores-Chances Sacks By: NoYards PAT Kicks	2-0 12-117 7-241 34.4 0-0 1-7 2-0 30:54 1-12 0-0 2-2 0-0 1-1	3-1 5-57 2-75 37.5 1-30 3-56 3-63 29:06 5-10 0-1 7-8 1-1 6-6	

INDIVIDUAL STATISTICS

RUSHING: SCSU: Nick 14-95; Flowers 14-28; Smith 1-15; Austin 1-10; Benson 3-7; Shaw 3-0; Team 1-(-2); Fields Jr. 3-(-8). **SC**: Lloyd 11-80; Raattler 5-31; Miller 2-29; Beal-Smith 6-15; McDowell 4-13; Doty 1-13; Bell 2-4.

PASSING: SCSU: Fields Jr. 4-13-2-12; Nick 3-5-1-63. **SC**: Rattler 21-27-2-212; Doty 3-3-0-7.

RECEIVING: SCSU: Davis 3-62; James 2-11; White 1-3; Massey 1-(-1). **SC**: Wells Jr. 7-38; Brooks 3-61; Lloyd 3-11; Bell 2-48; Beal-Smith 2-13; McDowell 2-8; Stogner 1-15; A. Brown 1-11; Legette 1-7; Vann 1-5; Adkins 1-2.

PUNT RETURNS: SCSU: None. SC: Vann 1-30.

KICKOFF RETURNS: SCSU: Davis 1-7. SC: McDowell 3-56.

INTERCEPTION RETURNS: SCSU: Nichols 1-0; Keith 1-0. **SC**: Martin-Scott 1-37; Greene 1-26; Dial 1-0.



South Carolina 24 #13/13 Kentucky 14



October 8, 2022 Kroger Field Lexington, Ky. 61,612



LEXINGTON, KY. (AP) — Spencer Rattler overcame two early turnovers and threw the go-ahead touchdown pass in the third quarter, Jalen Brooks ran for an insurance score midway through the fourth and South Carolina scored 17 unanswered points to beat No. 13 Kentucky 24-14 on Saturday night for its third consecutive victory.

Kentucky started freshman Kaiya Sheron at quarterback in place of injured senior Will Levis, who wore a protective on his left foot.

MarShawn Lloyd scored a 2-yard touchdown run on the Gamecocks' first snap, immediately after Kentucky's Chris Rodriguez Jr. fumbled on the opening play. That quickly seized momentum against the Wildcats (3-3, 1-2 Southeastern Conference).

South Carolina (4-2, 1-2) moved ahead early in the third quarter, when Rattler (14 of 19, 177 yards) hit Antwane Wells Jr. in the flat and the junior darted past a defender for a 42-yard touchdown and 14-7 lead.

Mitch Jeter's 32-yard field goal later in the period provided a 10-point cushion that Brooks extended to 17 points with a 24-yard TD run with 7:02 remaining.

Sheron (15 of 27, 178 yards) tossed a 10-yard TD pass JuTahn McClain with 2:49 left, his second of the game, but the Wildcats fell for the second consecutive week in league play.

Mystery preceded this defeat as Levis entered Kroger Field with a boot on his left foot and did not participate in warmups with teammates. Earlier this week, Kentucky coach Mark Stoops referred to a finger injury Levis sustained in last week's 22-19 loss to No. 9 Mississippi, but didn't mention any foot injury and remained mum on the quarterback's status on Thursday.

Disaster quickly followed with Rodriguez's fumble, a blocked punt and Matt Ruffolo's missed 45-yard field goal that bounced off the left upright. Sheron regrouped to fake a toss to Rodriguez and hit wide-open Jordan Dingle for the tying touchdown in the second quarter, but Kentucky was held to its lowest output since losing 30-13 to top-ranked Georgia 30-13 last season.

THE TAKEAWAY

South Carolina: Gifted with a turnover on the first snap, the Gamecocks converted but couldn't reach the end zone until the third quarter. Rattler fumbled on a sack and was intercepted, but found a groove with short passes that turned into big gains. The defense limited Sheron's passing options after the TD to earn a much-needed win.

Kentucky: Offensive falloff was to be expected without Levis, but the Wildcats quickly dug a hole with a first-play fumble and special teams failures. Other than Sheron, the offense stalled. More puzzling were the defensive breakdowns that allowed Rattler to pick them apart, which is not good with red-hot Mississippi State up next.

South Carolina	7	0	10	7	24
Kentucky	0	7	0	7	14

		SCORING SUMMARY	
14:47	SC	Lloyd 2-yard run (Jeter kick) (1-2-0:04)	7-0
8:30	UK	Dingle 16-yard pass from Sheron (Ruffolo kick) (7-56-3:23)	7-7
12:47	SC	Wells Jr. 42-yard pass from Rattler (Jeter kick) (6-75-2:13)	14-7
2:38	SC	Jeter 32-yard field goal (14-70-7:01)	17-7
7:02	SC	Brooks 24-yard run (Jeter kick (3-72-1:24)	24-7
2:49	UK	McClain 10-yard pass from Sheron (Ruffolo kick) (16-75-4:13)	24-14
	8:30 12:47 2:38 7:02	14:47 SC 8:30 UK 12:47 SC 2:38 SC 7:02 SC 2:49 UK	14:47 SC Lloyd 2-yard run (Jeter kick) (1-2-0:04) 8:30 UK Dingle 16-yard pass from Sheron (Ruffolo kick) (7-56-3:23) 12:47 SC Wells Jr. 42-yard pass from Rattler (Jeter kick) (6-75-2:13) 2:38 SC Jeter 32-yard field goal (14-70-7:01) 7:02 SC Brooks 24-yard run (Jeter kick (3-72-1:24)

TEAM STATISTICS							
	SC	UK					
First Downs	15	18					
Rushing	8	9					
Passing	7	8					
Penalty	0	1					
Net Yards Rushing	179	121					
Rushing Attempts	42	36					
Net Yards Passing	177	178					
CmpAttInt.	14-19-1	15-27-1					
<u>Total Offense Yards</u>	356	299					
Total Offense Plays	61	63					
Fumbles: NoLost	2-1	1-1					
Penalties: NoYards	4-26	5-25					
<u>Punts-Yards</u>	4-166	6-200					
Avg. Yards Per Punt	41.5	33.3					
Punt Returns: NoYards	2-35	1-11					
Kickoff Returns: NoYards	1-24	0-0					
Interceptions: NoYards	1-9	1-0					
Possession Time	28:55	31:05					
Third Down Conversions	6-14	3-12					
Fourth Down Conversions	0-2	2-2					
Red Zone Scores-Chances	2-3	2-2					
Sacks By: NoYards	6-54	3-13					
PAT Kicks	3-3	2-2					
Field Goals	1-1	0-1					

INDIVIDUAL STATISTICS

RUSHING: SC: Lloyd 22-110; Brooks 1-24; McDowell 5-17; Bell 4-12; A. Brown 1-9; Rattler 8-7; Team 1-0. **UK**: Rodriguez Jr. 22-126; McClain 3-19; Sheron 11-(-24).

PASSING: SC: Rattler 14-19-1-177. UK: Sheron 15-27-1-178.

RECEIVING: SC: Wells Jr. 3-66; Brooks 3-37; Lloyd 2-31; Vann 2-16; Bell 2-16; A. Brown 1-7; McDowell 1-4. **UK**: Magwood 2-37; Key 2-22; Bates 2-19; Brown 2-6; Robinson 1-27; Lewis 1-20; Dingle 1-16; McClain 2-10; Lewis 1-10; Harris 1-10; Rodriguez Jr. 1-7.

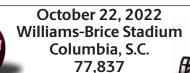
PUNT RETURNS: SC: Vann 1-18; Ford 1-17. **UK**: Brown 1-11.

KICKOFF RETURNS: SC: Legette 1-24. UK: None.

INTERCEPTION RETURNS: SC: Spaulding 1-9. UK: Wallace 1-0.



South Carolina 30 Texas A&M 24





COLUMBIA, S.C. (AP) — South Carolina opened strong with 17 points in the first six minutes — sparked when Xavier Legette took the opening kickoff 100 yards for a touchdown — then held on to beat Texas A&M 30-24 on Saturday night.

The Gamecocks (5-2, 2-2 Southeastern Conference) returned the opening kickoff for a touchdown and turned a fumble and interception deep in Aggies territory into 10 more points and a 17-0 hole for Texas A&M (3-4, 1-3) just over five minutes in.

It's the first time the Gamecocks have beaten the Aggies since the SEC made them their Western Division rival in 2014 and the first time they've won four in a row since 2013, shaking off a 48-7 loss to No. 1 Georgia in the third game of the season.

"A month ago, I was asked if this team quit. That look like this team has quit?" South Carolina coach Shane Beamer said.

MarShawn Lloyd ran 18 times for 92 yards and had both of South Carolina's touchdowns in the second half to keep Texas A&M from climbing back in it.

Spencer Rattler was 12-of-25 passing for 168 yards for South Carolina. "We never quit. We keep fighting. That's what we are about," Rattler said.

Devon Achane ran 20 times for 99 yards for the Aggies. Hayes King was 17-of-32 passing for 178 yards, with a touchdown and an interception before leaving with an injury to his throwing shoulder in the fourth quarter. Coach Jimbo Fisher said he kept Hayes out of the rest of the game as a precaution.

Freshman Conner Weigman filled in and threw for 91 yards but neither of his two final Hail Mary tries made it to the end zone after Texas A&M recovered an onside kick at midfield with nine seconds left.

The loss puts even more pressure on Texas A&M coach Jimbo Fisher, whose team started the season ranked No. 6. The Aggies seem to play just under the level of their opponents, losing by six to South Carolina, four to No. 6 Alabama and three to Appalachian State

"We have good players. We're right there, It's not like we're getting ran out of the stadium," Fisher said. "We've just got to find a way to make a play or two — all the sudden you will get over the hump. It's just the way it goes."

With a contract through 2031 paying him \$9 million a year, Fisher's job likely isn't in jeopardy. However, losing to South Carolina has been bad for several SEC coaches. Phillip Fulmer for Tennessee in 2008, Will Muschamp in 2014 and Dan Mullen in 2021 all lost their jobs shortly after losing to the Gamecocks.

THE TAKEAWAY

Texas A&M: Plenty of people expected the Aggies to challenge Alabama in the SEC West this season. Instead, it looks like a struggle to get to six wins and a bowl game. A win over UMass is probable. After that the Aggies need two wins out of four games — Ole Miss, Florida, at Auburn and at LSU.

South Carolina: Gamecocks fans chanted "Beamer Ball" during a late-game timeout in appreciation of second-year coach Shane Beamer. The Gamecocks only need to beat Missouri or Vanderbilt in the next two weeks to make a second straight bowl. And with the win, South Carolina has beaten every team in the current SEC.

Texas A&M	3	11	7	3	24
South Carolina	17	0	7	6	30

SCORING SUMMARY

1st	14:46	SC Legette 100-yard kickoff return (Jeter kick)	7-0
1st	12:22	SC Jeter 23-yard field goal (4-0-0:50)	10-0
1st	9:51	SC Beal-Smith 5-yard run (Jeter kick) (4-36-1:44)	17-0
1st	6:28	TAMU Bond 51-yard field goal (8-41-3:23)	17-3
2nd	13:30	TAMU Bond 26-yard field goal (6-20-1:25)	17-6
2nd	2:00	TAMU Wright 9-yard pass from King (Stewart pass from King) (13-94-8	3:04)17-14
3rd	3:25	SC Lloyd 18-yard run (Jeter kick) (6-51-2:47)	24-14
3rd	0:27	TAMU Achane 15-yard run (Bond kick) (3-24-1:21)	24-21
4th	3:08	SC Lloyd 4-yard run (Jeter kick blocked) (8-80-5:13)	30-21
4th	0:10	TAMU Bond 28-yard field goal (7-83-0:51)	30-24
		TEAM STATISTICS	

TEAM STATISTICS							
	TAMU	SC					
First Downs	23	13					
Rushing	8	6					
<u>Passing</u>	11	7					
Penalty	4	0					
Net Yards Rushing	129	118					
Rushing Attempts	28	35					
Net Yards Passing	269	168					
CmpAttInt.	25-47-1	12-25-0					
Total Offense Yards	398	286					
Total Offense Plays	75	60					
Fumbles: NoLost	2-1	2-2					
Penalties: NoYards	8-38	6-62					
<u>Punts-Yards</u>	6-237	6-294					
Avg. Yards Per Punt	39.5	49.0					
Punt Returns: NoYards	4-14	1-4					
Kickoff Returns: NoYards	2-25	1-100					
Interceptions: NoYards	0-0	1-59					
Possession Time	33:08	26:52					
Third Down Conversions	5-14	8-16					
Fourth Down Conversions	0-1	0-1					
Red Zone Scores-Chances	4-4	4-5					
Sacks By: NoYards	2-7	0-0					
PAT Kicks	1-1	3-4					
<u>Field Goals</u>	3-3	1-1					

INDIVIDUAL STATISTICS

RUSHING: TAMU: Achane 20-99; King 3-19; Moss 2-9; Weigman 1-2; Team 1-0; Johnson Jr. 1-0. **SC**: Lloyd 18-92; Brooks 1-16; Beal-Smith 8-12; Bell 2-4; McDowell 2-0; Rattler 4-(-6).

PASSING: TAMU: King 17-32-1-178; Weigman 8-15-0-91. **SC**: Rattler 12-25-0-168.

RECEIVING: TAMU: Achane 7-57; Stewart 6-87; Green 4-38; Lane 3-20; Muhammad III 2-31; Wright 2-21; Brown 1-15. **SC**: Stogner 3-46; Wells Jr. 3-37; Vann 2-41; Lloyd 2-24; Bell 2-20.

PUNT RETURNS: TAMU: Muhammad III 4-14. SC: Vann 1-4.

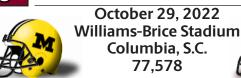
KICKOFF RETURNS: TAMU: Achane 2-25. SC: Legette 1-100.

INTERCEPTION RETURNS: TAMU: None. SC: Rush 1-59.



Missouri 23

25/25 South Carolina 10





COLUMBIA, S.C. (AP) — Brady Cook ran for a touchdown and directed three long, first-half scoring drives as Missouri built a 17-0 lead on the way to its fourth straight win over No. 25 South Carolina, 23-10, on Saturday night.

Receiver Dominic Lovett had career highs with 10 catches for 148 yards while the Tigers' defense had 11 tackles behind the line of scrimmage and held the Gamecocks (5-3, 2-3 Southeastern Conference) to 203 total yards. The Tigers (4-4, 2-3) won their second straight after starting league play 0-3.

Missouri beat a ranked opponent for the first time since its 45-41 win over No. 17 LSU on Oct. 10, 2020.

It ended the Gamecocks four-game win streak — and also ended their stay in the national rankings after getting in this past week for the first time in four years.

Cook proved a steady hand against a South Carolina defense that was active and opportunistic in beating No. 19 Kentucky on Oct. 8 and Texas A&M last week

Cook led a 15-play, 96-yard scoring drive that took up most of the first quarter and which he ended with his 3-yard burst to the end zone.

The Tigers went on another lengthy drive on their next possession, this one going 84 yards in 10 plays and finishing with Cody Schrader's 1-yard run.

Missouri looked to make it three-straight touchdown drives as it had a first-and-goal on the South Carolina 3. But the Gamecocks forced Cook into a couple of incompletes before settling for Harrison Mevis' 19-yard field goal and a 17-0 lead.

The Gamecocks could not dig themselves out of that hole and finished with its fewest points since losing to No. 1 Georgia 48-7 on Sept. 17.

Quarterback Spencer Rattler scored the team's lone touchdown on a 7-yard run right before halftime.

Rattler passed for just 146 yards with an interception and a fumble deep in Tigers' territory. Tailback MarShawn Lloyd, who ran for 451 yards and seven TDs as South Carolina won its past four, had just 30 yards on seven attempts.

Mevis added field goals of 50 and 32 yards for Missouri in the second half.

THE TAKEAWAY

Missouri: The Tigers moved the ball consistently on offense and were dominant on defense to totally take apart South Carolina. If Missouri can keep Cook protected and continue its defensive success on third downs (the Gamecocks converted just 5 of 13 chances), it will be in every game down the stretch.

South Carolina: All the good things the Gamecocks had gained on offense and defense during their four-game winning streak went up in smoke against Missouri. They'll have to get right in a hurry to reach a bowl game. After a trip to Vanderbilt, they finish with an Orange Crush of Florida, No. 3 Tennessee and No. 5 Clemson.

Missouri	7	10	3	3	23
South Carolina	0	7	3	0	10

		SCORING SUMMARY	
1st 3:50 N	MU	Cook 3-yard run (Mevis kick) (15-96-6:58)	0-7
2nd 11:29 N	MU	Schrader 1-yard run (Mevis kick) (10-84-5:20)	0-14
2nd 4:59 N	MU	Mevis 19-yard field goal (10-75-4:40)	0-17
2nd 0:47 9	SC	Rattler 7-yard run (Jeter kick) (12-82-4:02)	7-17
3rd 4:12 9	SC	Jeter 39-yard field goal (12-59-4:03)	10-17
3rd 1:47 N	MU	Mevis 50-yard field goal (6-42-2:25)	10-20
4th 12:51 /	MU	Mevis 32-yard field goal (5-34-2:00)	10-23

TEAM STATISTICS							
	MU	SC					
First Downs	20	14					
Rushing	9	5					
Passing	10	7					
Penalty	1	2					
Net Yards Rushing	143	32					
Rushing Attempts	43	23					
Net Yards Passing	224	171					
CmpAttInt.	17-26-0	20-30-1					
Total Offense Yards	367	203					
Total Offense Plays	69	53					
Fumbles: NoLost	0-0	2-1					
Penalties: NoYards	6-45	5-45					
Punts-Yards	4-156	6-261					
Avg. Yards Per Punt	39.0	43.5					
Punt Returns: NoYards	1-(-3)	0-0					
Kickoff Returns: NoYards	1-16	3-60					
Interceptions: NoYards	1-0	0-0					
Possession Time	36:35	23:25					
Third Down Conversions	8-16	5-13					
Fourth Down Conversions	0-0	0-0					
Red Zone Scores-Chances	4-5	1-1					
Sacks By: NoYards	4-28	1-2					
PAT Kicks	2-2	1-1					
Field Goals	3-4	1-1					

INDIVIDUAL STATISTICS

RUSHING: MU: Schrader 22-81; Cook 11-53; Young 3-20; Burden 2-10; Lovett 1-2; Team 4-(-23). **SC**: Lloyd 7-30; Beal-Smith 3-3; McDowell 5-1; Rattler 8-(-2).

PASSING: MU: Cook 17-26-0-224. SC: Rattler 20-30-1-171.

RECEIVING: MU: Lovett 10-148; Schrader 2-32; Banister 2-28; Burden 2-5; Young 1-11. **SC**: Wells Jr. 7-52; Stogner 4-63; A. Brown 3-3; Legette 2-23; McDowell 2-5; Vann 1-20; Brooks 1-5.

PUNT RETURNS: MU: Burden 1-(-3). SC: None.

KICKOFF RETURNS: MU: Young 1-16. SC: Legette 2-48; Joyner 1-12.

INTERCEPTION RETURNS: MU: Norwood 1-0. **SC**: None.





South Carolina 38 Vanderbilt 27



November 5, 2022 FirstBank Stadium Nashville, Tenn. 28,553



NASHVILLE, TENN. (AP) — Spencer Rattler threw three touchdown passes and South Carolina became bowl-eligible with its sixth win of the season, a 38-27 victory over Vanderbilt on Saturday night.

Rattler threw a 29-yard TD pass to Xavier Legette, a 19-yard TD to Josh Vann and a 17-yard TD to Antwane Wells.

The Gamecocks (6-3, 3-3 Southeastern Conference) won their 14th straight game over the Commodores (3-6, 0-5).

South Carolina built a commanding 31-14 halftime lead and handed Vanderbilt its fifth straight loss.

The Commodores suffered their 26th consecutive SEC defeat despite a career-high 167 rushing yards from senior running back Ray Davis, a Temple transfer.

South Carolina scored 10 points off turnovers in the first quarter.

Darius Rush intercepted an underthrown pass by AJ Swann at the Gamecocks 30-yard line, setting up the game's first touchdown.

Five plays later, Legette got behind the coverage in the middle of the end zone for a 29-yard scoring strike from Rattler to give South Carolina a 7-0 lead.

The teams traded long TD passes before Swann fumbled during a sack at the Commodores 17, setting up Mitch Jeter's 31-yard field goal which extended the Gamecocks' lead to 17-7 with 21 seconds left in the first quarter.

THE TAKEAWAY

South Carolina: The Gamecocks' offense rambled for 492 yards and never trailed. South Carolina faces a difficult finish with games against Florida, No. 2 Tennessee and No. 5 Clemson.

Vanderbilt: Defense continues to be a problem for the Commodores, who have allowed 38 or more points in four of their last five games. Three tough games remain for Vanderbilt: Kentucky, Florida and Tennessee.

TEMPERS FLARE

Gamecocks cornerback Cam Smith and Commodores wide receiver Will Sheppard were flagged with personal fouls after getting into a shoving match with 37 seconds left in the first half. Players from both teams surrounded Smith and Sheppard during the scuffle.

The teams appeared to be yelling at each other from close range as they jogged to their locker rooms for halftime, but nothing escalated beyond that.

South Carolina	17	14	7	0	38
Vanderbilt	7	7	7	6	27

SCOPING SHMMARY

			SCORING SOMMARI	
1st	11:23	SC	Legette 29-yard pass from Rattler (Jeter kick) (5-70-2:15)	7-0
1st	9:30	VU	Skinner Jr. 66-yard pass from Swann (Bulovas kick) (4-75-1:53)	7-7
1st	8:36	SC	Wells Jr. 68-yard pass from Joyner (Jeter kick) (2-70-0:49)	14-7
1st	0:21	SC	Jeter 31-yard field goal (4-4-1:12)	17-7
2nd	11:08	VU	Skinner Jr. 9-yard pass from Swann (Bulovas kick) (8-75-4:13)	17-14
2nd	9:13	SC	Beal-Smith 52-yard run (Jeter kick) (4-80-1:49)	24-14
2nd	1:22	SC	Vann 19-yard pass from Rattler (Jeter kick) (9-72-2:12)	31-14
3rd	6:50	VU	Smith 1-yard run (Bulovas kick) (11-81-5:51)	31-21
3rd	0:51	SC	Wells Jr. 17-yard pass from Rattler (Jeter kick) (12-65-5:59)	38-21
4th	6:06	VU	Davis 5-yard pass from Wright (pass failed) (11-87-4:18)	38-27

TEAM STATISTICS				
	SC	VU		
First Downs	17	24		
Rushing	7	13		
Passing	9	7		
Penalty	1	4		
Net Yards Rushing	208	226		
Rushing Attempts	35	41		
Net Yards Passing	284	228		
CmpAttInt.	20-28-0	18-33-2		
<u>Total Offense Yards</u>	492	454		
Total Offense Plays	63	74		
Fumbles: NoLost	1-1	3-2		
Penalties: NoYards	12-116	5-37		
Punts-Yards	5-268	2-103		
Avg. Yards Per Punt	53.6	51.5		
Punt Returns: NoYards	0-0	1-(-1)		
Kickoff Returns: NoYards	2-37	2-52		
Interceptions: NoYards	2-5	0-0		
Possession Time	29:13	30:47		
Third Down Conversions	4-12	3-10		
Fourth Down Conversions	1-2	1-2		
Red Zone Scores-Chances	3-3	3-3		
Sacks By: NoYards	2-13	1-2		
PAT Kicks	5-5	3-3		
Field Goals	1-1	0-1		

INDIVIDUAL STATISTICS

RUSHING: SC: Bell 16-56; Beal-Smith 3-55; McDowell 5-48; Legette 2-28; Rattler 3-13; Wells Jr. 1-9; Joyner 1-8; Brooks 1-(-4); Team 3-(-5). **VU**: Davis 20-167; Wright 6-43; Smith 13-29; Swann 2-(-13).

PASSING: SC: Rattler 18-26-0-200; Joyner 1-1-0-68; Kroeger 1-1-0-16. **VU:** Swann 10-18-1-127; Wright 8-15-1-101.

RECEIVING: SC: Wells Jr. 4-110; Brooks 4-45; Vann 3-32; Bell 3-27; Legette 2-33; Brown 1-16; Hemingway 1-16; Adkins 1-6; Stogner 1-(-1). **VU**: Sheppard 6-95; Skinner Jr. 4-79; McGowan 4-20; Bresnahan 2-20; Ball 1-9; Davis 1-5.

PUNT RETURNS: SC: None. VU: Sheppard 1-(-1).

KICKOFF RETURNS: SC: Legette 1-20; McDowell 1-17. **VU**: McGowan 1-32; Lutz 1-20.

INTERCEPTION RETURNS: SC: Fortune 1-5; Rush 1-0. VU: None.



Florida 38

South Carolina 6



November 12, 2022 Ben Hill Griffin Stadium Gainesville, Fla. 89,454



GAINESVILLE, FLA. (AP) — Montrell Johnson Jr. ran for a career-high 161 yards and a touchdown, Anthony Richardson accounted for three scores in what might have been his final home game at Florida and the Gators steamrolled South Carolina 38-6 on Saturday.

Florida (6-4, 3-4 Southeastern Conference) avenged an ugly loss to the Gamecocks last season, won consecutive league games for the first time in nearly two years and became bowl eligible in coach Billy Napier's first season.

The Gators dominated from the start, scoring on their first four drives and leading 24-0 before South Carolina (6-4, 3-4) crossed midfield. Richardson opened the drubbing with a 3-yard run and doubled the lead with a 15-yard strike to Ricky Pearsall. Freshman Trevor Etienne had the play of the game: an 85-yard TD run that made it 21-0 late in the first quarter.

South Carolina's third quarter was somehow worse than its first. Coach Shane Beamer's team fumbled three times in its first four snaps out of the locker room, gift-wrapping three short fields for Florida that resulted in a missed field goal, a touchdown and a turnover on downs.

Florida's defense played its best game of the season, with the highlight coming when 415-pound defensive tackle Desmond Watson ripped the ball out of Jaheim Bell's arms and rambled 8 yards the other way. Watson was so tired that he barely celebrated when he reached teammates eagerly awaiting his arrival on the sideline.

Nonetheless, it was just the start of an hours-long party for the Gators, who finished with 374 yards rushing.

Richardson completed 11 of 23 passes for 112 yards and two touchdowns. He also ran for 96 yards and a score. Etienne finished with 100 yards on the ground.

At one point, Florida had three guys with at least 100 yards rushing — a feat last accomplished by the Gators in 1984. But Richardson lost 6 yards on a sack in the fourth before heading to the bench.

Little went right for South Carolina, which played without running back MarShawn Lloyd (thigh bruise).

FAKE PUNT

South Carolina's Ione highlight was a fake punt late in the second quarter. Punter Kai Kroeger took the snap and connected with Dakereon Joyner for a 48-yard score. Joyner was all alone on the right side of the field and had one guy to beat, receiver Xzavier Henderson, for the touchdown.

South Carolina	0	6	0	0	6
Florida	21	3	7	7	38

S	CO	RII	٧G	SU	M	MA	ARY	

1st	9:17	UF	Richardson 3-yard run (Mihalek kick) (14-75-5:43)	0-7
1st	4:31	UF	Pearsall 15-yard pass from Richardson (Mihalek kick) (7-64-2:40)	0-14
1st	1:59	UF	Etienne 85-yard run (Mihalek kick) (2-85-0:21)	0-21
2nd	6:24	UF	Mihalek 28-yard field goal (11-82-6:19)	0-24
2nd	1:52	SC	Joyner 48-yard pass from Kroeger (Kroeger pass failed) (9-75-4:32)	6-24
3rd	9:43	UF	Odom 4-yard pass from Richardson (Mihalek kick) (3-12-1:15)	6-31
4th	6:02	UF	Johnson Jr. 8-yard run (Mihalei kick) (8-48-4:08	6-38

TEAM STA	TEAM STATISTICS				
	SC	UF			
First Downs	11	26			
Rushing	6	15			
Passing	4	10			
Penalty	1	1			
Net Yards Rushing	44	374			
Rushing Attempts	23	54			
Net Yards Passing	193	141			
CmpAttInt.	19-27-0	13-25-0			
<u>Total Offense Yards</u>	237	515			
Total Offense Plays	50	79			
Fumbles: NoLost	3-3	4-1			
Penalties: NoYards	11-82	7-50			
<u>Punts-Yards</u>	6-270	2-116			
Avg. Yards Per Punt	45.0	58.0			
Punt Returns: NoYards	1-37	3-0			
Kickoff Returns: NoYards	2-30	0-0			
Interceptions: NoYards	0-0	0-0			
Possession Time	23:40	36:20			
Third Down Conversions	3-11	9-15			
Fourth Down Conversions	1-2	1-2			
Red Zone Scores-Chances	0-1	5-8			
Sacks By: NoYards	3-15	3-24			
PAT Kicks	0-0	5-5			
Field Goals	0-0	1-2			

INDIVIDUAL STATISTICS

RUSHING: SC: Bell 12-30; Joyner 2-17; McDowell 2-11; Legette 1-(-1); Rattler 6-(-13). **UF**: Johnson Jr. 24-161; Etienne 8-100; Richardson 15-96; Wright 3-15; Lingard 1-10; Pearsall 1-7; Team 1-(-5); Crawshaw 1-(-10).

PASSING: SC: Rattler 18-26-0-145; Kroeger 1-1-0-48. **UF**: Richardson 11-23-0-112; Kitna 2-2-0-29.

RECEIVING: SC: Vann 3-40; Brooks 3-30; A. Brown 3-19; Joyner 2-73; Wells Jr. 2-16; Bell 2-6; Legette 2-6; McDowell 2-3. **UF**: Douglas 3-53; Henderson 2-15; Odom 2-6; Jackson 1-23; Pearsall 1-15; Zanders 1-11; Burke 1-6; Johnson Jr. 1-6; Pouncey 1-6.

PUNT RETURNS: SC: Vann 1-37. **UF**: Henderson 2-(-11); Pearsall 1-11.

KICKOFF RETURNS: SC: Legette 1-23; McDowell 1-7. UF: None.

INTERCEPTION RETURNS: SC: None. UF: None.



O - Jaheim Bell (TE)

6-3, 232, Jr., 2L (Lake City, Fla.)

- ◆ Led the Gamecocks in rushing for the second consecutive game in the absence of Marshawn
- Totaled 30 rushing yards and six receiving yards in Saturday's loss at Florida.
- Put together seven multi-catch performances this season.
- ◆ Has found the end zone twice this season, both on the ground.
- ◆ Has accounted for 340 all-purpose yards this season, including 18 catches for 190 yards.
- ◆ Has appeared in 28 games with nine career starts and has hauled in 49 receptions for 716 yards with five touchdowns.

RECEIVING	REC	YDS	TD	LG
GEORGIA STATE	4	18	0	13
Arkansas	0	0	0	0
GEORGIA	1	46	0	46
CHARLOTTE	2	9	0	
S.C. STATE	2	48	0	35
KENTUCKY	2	16	0	14
TEXAS A&M	2	20	0	16
Missouri	0	0	0	0
VANDERBILT	3	27	0	18
FLORIDA	2	6	0	4
2022 TOTALS	18	190	0	46
CAREER TOTALS	49	716	5	82

Rushing	Rush	YDS	TD	LG
GEORGIA STATE	7	39	0	13
Arkansas	4	5	1	6
GEORGIA	0	0	0	0
CHARLOTTE	0	0	0	0
S.C. STATE	2	4	1	3
KENTUCKY	4	12	0	6
TEXAS A&M	2	4	0	4
Missouri	0	0	0	0
VANDERBILT	16	56	0	7
FLORIDA	12	30	0	18
2022 TOTALS	47	150	2	18
CAREER TOTALS	54	190	2	20

BFI	י ו	\boldsymbol{c}	JC.
ъгι			- 61

	56, Vanderbilt, 2022
U	20, North Carolina, 2021
0	1, twice
	Arkansas & S.C. State, 2022
	6, Vanderbilt, 2021
	159, North Carolina, 2021
· .	82, Vanderbilt, 2021
	2, North Carolina, 2021
Longest Kick Reti	urn 22, Vanderbilt, 2021

1 - MarShawn Lloyd (RB)

5-9, 212, R-So., 1L (Wilmington, Del.)

- Has missed back-to-back games with a linger-
- ◆ Nominated for the Wuerffel Trophy, which honors college football's top community service
- ◆ Has nine rushing touchdowns on the season, including seven in a four-game span.
- Turned in a career performance in the win over Charlotte (Sept. 24) with 169 yards on 15 carries and three rushing touchdowns.
- ◆ Has eclipsed the century mark on the ground twice this season: Charlotte (169) and Kentucky (110).
- ◆ Is a proven threat at receiver, recording a careerhigh 72 receiving yards on a career-best six catches earlier this season against Arkansas (Sept. 10).

- ◆ Leads the team in scoring (66) with 11 total touchdowns this season (nine rushing).
- ◆ Has added to his career year with 100 carries for 556 yards and nine scores.
- ◆ Has played in 20 career games, starting each game he has appeared in this season.

Rushing	Rush	YDS	TD	LG
GEORGIA STATE	11	30	1	13
Arkansas	7	23	1	
GEORGIA	9	22	0	13
CHARLOTTE	15	169	3	34
S.C. STATE	11	80	1	31
KENTUCKY	22	110	1	45
TEXAS A&M	18	92	2	24
Missouri	7	30	0	12
2022 TOTALS	100	556	9	45
CAREER TOTALS	164	784	10	45
RECEIVING	REC	YDS	TD	LG
GEORGIA STATE	2	31	1	16
Arkansas	6	72	0	43
GEORGIA	2	4	0	3
CHARLOTTE	0	0	0	0
S.C. STATE	3	11	1	9
KENTUCKY	2	31	0	28
TEXAS A&M	2	24	0	20

20 LLOYD'S HIGHS

173

217

0

2

2

0

43

43

Missouri

2022 TOTALS

CAREER TOTALS

Couries	22 Kantusla (2022
Carries	
Yards Rushing	169, Charlotte, 2022
Longest Rush	45, Kentucky, 2022
Rushing TDs	3, Charlotte, 2022
Receptions	6, Arkansas, 2022
Receiving Yards	72, Arkansas, 2022
Long Reception	43, Arkansas, 2022
Receiving TDs	1, twice
Georgia S	State & S.C. State, 2022

3 - Antwane Wells, Jr. (WR) 6-1, 207, Jr., TR (Richmond, Va.)

- ◆ Hauled in two of his four targets for 16 yards down in The Swamp on Saturday.
- ◆ Turned in an electric performance in the win over Vanderbilt with four catches for 110 yards and two touchdowns, including a season-long 68vard touchdown reception.
- ◆ Now has 10 career 100-yard receiving games, including two in a Gamecock uniform.
- ◆ Has emerged as the go-to target for South Carolina with nine multi-catch outings, including seven in a row.
- ◆ Ranks 11th in the SEC in total receiving yards with 574.
- Had a career game against Arkansas (Sept. 10), hauling in eight catches for a career-high 189 yards - tying for the 10th-most receiving yards in a single game in program history.
- ◆ Awarded "Breakout Player of the Week" for his efforts against Arkansas.
- ◆ Leads the team in receiving with 43 receptions for 590 yards and four touchdowns.
- Has now appeared in 32 career games with 22 starts to his credit

RECEIVING	REC	YDS	TD	LG
GEORGIA STATE	7	55	0	15
Arkansas	8	189	1	64
GEORGIA	0	0	0	0
CHARLOTTE	2	27	0	16
S.C. STATE	7	38	0	23
KENTUCKY	3	66	1	42
TEXAS A&M	3	37	0	26
Missouri	7	52	0	17
VANDERBILT	4	110	2	68
FLORIDA	2	16	0	8
2022 TOTALS	43	590	4	68
SC TOTALS	43	590	4	68
JMU TOTALS	116	1853	21	73
CAREER TOTALS	159	2443	25	73
WELLS, FICHS				

WELLS' HIGHS	
Receptions,9, twice:	
Towson, 2021 & SE Louisiana, 2021 100-Yard Receiving Games10	

5 - Dakereon Joyner (WR) 6-1, 215, R-Sr., 3L (North Charleston, S.C.)

- ◆ Has appeared in all 10 games this season, and has left his mark in each of the last two games.
- ◆ Hauled in a 48-yard touchdown pass from Kai Kroeger to account for the lone Gamecock touchdown, his longest reception of his career.
- ◆ Finished the game with two catches for a career-high 73 yards.
- Also rushed for 17 yards on two carries against the Gators on Saturday.
- ◆ The previous week against Vanderbilt, he threw for a 68-yard touchdown pass to Juice Wells.
- Primarily used on special teams this season.
- ◆ Has appeared in 42 career games with 10

JOYNER'S HIGHS

6 - Josh Vann (WR)

5-11, 195, 5th, 4L (Tucker, Ga.)

- ◆ Had a team-high five targets against Florida, bringing in three receptions for 40 yards.
- ◆ Took one punt return for a career-long 37 yards in The Swamp on Saturday.
- ◆ Brought in his first receiving touchdown of the season in the bowl-clinching win over Vanderbilt.
- ◆ Corralled a 19-yard touchdown in the back corner of the endzone for the 31-14 lead at halftime, bringing in the catch over a Vanderbilt defender.
- ♦ His three receptions send him to 104 career receptions, needing two more to pass Phillip Logan for 18th all-time.



- ◆ Has appeared in all 10 games this season after coming off the bench against the Gators.
- ♦ Has accumulated 151 punt return yards in 10 returns this season.
- ◆ Became the first Gamecock since Deebo Samuel (2018) to record consecutive 100-yard receiving games, doing so in 2021.
- ◆ Has competed in 54 career games with 20 starts under his belt.

RECEIVING	REC	Yps	TD	LG
GEORGIA STATE	1	9	0	9
Arkansas	0	0	0	0
GEORGIA	1	-1	0	-1
CHARLOTTE	0	0	0	0
S.C. STATE	1	5	0	5
KENTUCKY	2	16	0	11
TEXAS A&M	2	41	0	21
Missouri	1	20	0	20
Vanderbilt	3	32	1	19
FLORIDA	3	40	0	18
2022 TOTALS	14	152	1	21
CAREER TOTALS	104	1218	8	61

PUNT RETURNS	PR	YDS	TD	LG
GEORGIA STATE	3	33	0	18
Arkansas	0	0	0	0
GEORGIA	1	21	0	21
CHARLOTTE	2	8	0	6
S.C. STATE	1	30	0	30
KENTUCKY	1	18	0	18
TEXAS A&M	1	4	0	4
Missouri	0	0	0	0
VANDERBILT	0	0	0	0
FLORIDA	1	37	0	37
2022 TOTALS	10	151	0	37
CAREER TOTALS	19	239	0	37

VANN'S HIGHS		
Receptions7, Florida, 2021 Yards Receiving128, Georgia, 2021		
Long Reception61, Georgia, 2021		
Receiving TDs		
100-Yard Receiving Games		
Yards Rushing52, Troy, 2021		
Long Rush		
Punt Return Yards37, Florida, 2022 Longest Punt Return37, Florida, 2022		
Kick Returns		
Longest Kick Return3, Eastern Illinois, 2021		

7 - Spencer Rattler (QB)

6-1, 215, R-Jr., TR (Phoenix, Ariz.)

- ◆ Back-to-back games completing 18-of-26 passes for the Gamecocks, this time throwing for 145 yards.
- ◆ Broke a string of sub-200 yard passing performances with his performance in Nashville, while also throwing for a season-high three touchdowns.
- ◆ Posted a season-best completion percentage against South Carolina State (Sept. 29), completing 77.7 percent (21-of-27) of his passes and tossing a pair of touchdowns to go along with 212 yards.
- ◆ Also scrambled for one touchdown against the Bulldogs, his first rushing touchdown in a South Carolina uniform.
- ◆ Best passing performance of the season was at Arkansas (Sept. 10), throwing for 376 yards 12thmost in a single game in program history.
- ◆ Finished 24-of-39 with one touchdown and one interception against the Razorbacks finding Antwane Wells, Jr. for a 64-yard touchdown, the

longest touchdown pass of his career.

- ♦ Is 180-of-277 (64.9%) for 1,982 yards with eight touchdowns on the season.
- ◆ Has played in 33 career games with 27 starts and is now 21-6 all-time as a starter, including 6-4 in a Gamecock uniform.

Passing	C-A-I	YDS	TD	LG
GEORGIA STATE	23-37-2	227	1	39
Arkansas	24-39-1	377	1	64
GEORGIA	13-25-2	118	0	46
CHARLOTTE	17-23-0	187	0	40
S.C. STATE	21-27-2	212	2	54
KENTUCKY	14-19-1	177	1	42
TEXAS A&M	12-25-0	168	0	26
Missouri	20-30-1	171	0	25
<u>Vanderbilt</u>	18-26-0	200	3	29
FLORIDA	18-26-0	145	0	25
2022 TOTALS	180-277-9	1982	8	64
SC TOTALS	180-277-9	1982	8	64
OU TOTALS	361-515-12	4595	40	61
CAREER TOTALS	541-792-21	6577	48	64

Rushing	Rush	YDS	TD	LG
GEORGIA STATE	4	-12	0	6
Arkansas	12	-23	0	8
GEORGIA	2	8	0	
CHARLOTTE	3	5	0	7
S.C. STATE	5	31	1	8
KENTUCKY	8	7	0	7
TEXAS A&M	4	-6	0	1
Missouri	8	-2	1	10
VANDERBILT	3	13	0	15
FLORIDA	6	-13	0	7
2022 TOTALS	55	8	2	15
SC TOTALS	6	8	2	15
OU TOTALS	127	260	9	25
CAREER TOTALS	182	268	11	25

RATTLER'S HIGHS

Pass Attempts41, Kansas State, 2020	
Pass Completions30, twice:	
Kansas State, 2020; Tulane, 2021	
Passing Yards387, Kansas State, 2020	
Passing TDs5, Western Carolina, 2021	
Long Pass64, Arkansas, 2022	
Rushing Attempts14, Texas, 2020	
Rushing Yards51, Texas, 2020	
Long Rush25, Texas, 2020	
Rushing TDs 1, 11 times	

8 - Christian Beal-Smith (RB)

5-9, 205, Gr., TR (Winston-Salem, N.C.)

- ◆ Missed Saturday's game in Gainesville with an injury.
- ◆ Tied his season high and Gamecock career-high in rushing yards when he turned in 55 yards on three carries and one touchdown in the win over Vanderbilt
- ◆ Scrambled for a 52-yard touchdown in the first half against the Commodores to push Carolina's lead to 10 midway through the second quarter.
- ◆ Made his South Carolina debut against Arkansas on Sept. 10.
- ◆ Found the end zone for the first time as a Gamecock in the 56-20 win over Charlotte, finishing the game with a season-best nine carries for 55 yards and two rushing touchdowns.
- ♦ Has 34 carries for 146 yards and five scores this
- ◆ Has appeared in 50 collegiate games with 23 starts to his credit.

Rushing	Rush	YDS	TD	LG
Arkansas	0	0	0	0
GEORGIA	5	6	0	3
Charlotte	9	55	2	27
S.C. STATE	6	15	1	10
TEXAS A&M	8	12	1	6
Missouri	3	3	0	1
VANDERBILT	3	55	1	52
2022 TOTALS	34	146	5	52
SC TOTALS	34	146	5	52
WF TOTALS	391	1871	14	58
CAREER TOTALS	425	2017	19	58
RECEIVING	Rec	YDS	TD	LG
ARKANSAS	0	0	0	0

REC	YDS	TD	LG
0	0	0	0
0	0	0	0
1	6	0	6
2	13	0	9
0	0	0	0
0	0	0	0
0	0	0	0
3	19	0	9
3	19	0	9
21	128	0	15
24	147	0	15
	0 0 1 2 0 0 0 0 3 3 21	0 0 0 0 1 6 2 13 0 0 0 0 0 0 0 0 0 3 19 3 19 21 128	0 0 0 0 0 1 6 0 0 0 0 0 0 0 0 0 0 0 0 0

BEAL-SMITH'S HIGHS

21, Wisconsin, 2020
130, Campbell, 2020
.58, Virginia Tech, 2020
3, Campbell, 2020
nesFour
3, Army, 2021
24, Army, 2021
15, Army, 2021
27, Army, 2021

9 - LUKE DOTY (QB)

6-1, 210, Jr., 2L (Myrtle Beach, S.C.)

- ◆ Third-year quarterback who returns following an injury that cut his 2021 season short.
- ♦ Has appeared in four games this season, including Thursday's win where he finished 3-for-3 in passing and rushed for a 13-yard touchdown, his first collegiate rushing touchdown.
- ♦ Is now 10-for-14 on the season for 146 yards and two touchdowns, while also rushing five times for 63 yards and one score.
- ◆ Dual-threat quarterback that has played in 17 career games with six starts.
- ◆ Has completed 60.9 percent of his passes (139-of-228) for 1,526 yards and nine TDs.

Passing	C-A-I	YDS	TD	LG
GEORGIA STATE	0-0-0	0	0	0
GEORGIA	5-8-1	76	1	26
CHARLOTTE	2-3-1	63	1	52
S.C. STATE	3-3-0	7	0	7
2022 TOTALS	10-14-2	146	2	52
CAREER TOTALS	139-228-8	1526	9	82

Rushing	Rush	YDS	TD	LG
GEORGIA STATE	0	0	0	0
GEORGIA	2	18	0	10
CHARLOTTE	2	32	0	17
S.C. STATE	1	13	1	13
2022 TOTALS	5	63	1	17
CARFER TOTALS	80	173	1	23



DOTY'S HIGHS

10 - AHMAREAN BROWN (WR) 5-9, 167, Sr., 1L (Tampa, Fla.)

- ◆ Tied a season high with three receptions in Gainesville for 19 yards has hauled in three catches on three occasions this season.
- ◆ Found the endzone in the win over Georgia State (Sept. 3), returning a blocked punt 10 yards for the scoop and score.
- ◆ Has hauled in 16 catches for 157 yards on the season.
- ◆ Has recorded 59 career receptions for 840 yards and eight touchdowns in 42 games with 19 starts

RECEIVING	REC	YDS	TD	LG
GEORGIA STATE	1	1	0	1
Arkansas	1	18	0	18
GEORGIA	2	27	0	26
CHARLOTTE	3	55	0	26
S.C. STATE	1	11	0	11
KENTUCKY	1	7	0	
TEXAS A&M	0	0	0	0
Missouri	3	3	0	4
VANDERBILT	1	16	0	16
Florida	3	19	0	8
2022 TOTALS	16	157	0	26
SC TOTALS	27	261	0	26
GT TOTALS	32	579	8	59
CAREER TOTALS	59	840	8	59

A. BROWN'S HIGHS

Receptions	
Receiving Yards75, Boston College., 2020	
Long Reception59, Virginia, 2019	
Receiving TDs2, NC State, 2019	
Carries 1, 5 times	
last, Kentucky, 2022	
Rushing Yards9, Kentucky, 2022	
Long Rush9, Kentucky, 2022	
Pass Attempts1, Louisville, 2020	
Pass Completions1, Louisville, 2020	
Passing Yards9, Louisville, 2020	
Passing Touchdowns1, Louisville, 2020	
Kick Returns2, Clemson, 2019	
Kick Return Yards33, NC State, 2019	
Long Kick Return33, NC State, 2019	
Punt Returns 5, USF, 2019	
Punt Return Yards23, USF, 2019	
Long Punt Return23, USF, 2019	

12 - Traevon Kenion (TE) 6-4, 245, R-Jr., 1L (Monroe, N.C.)

- ◆ Has appeared in all 10 games this season, primarily used on special teams.
- ◆ Accounted for the lone South Carolina score against Georgia (Sept. 17), hauling in a 13-yard touchdown pass from Luke Doty late in the fourth quarter.
- ◆ Finished the game against Georgia with two receptions for 33 yards and one score, setting a new career high in receiving yards.
- ◆ Hauled in a 20-yard reception on a pass from punter Kai Kroeger during a fourth-down trick play against the Bulldogs.
- ◆ Came up big on special teams against Georgia

State (Sept. 3), blocking one punt that led to the dagger touchdown.

◆ Has played in 29 games with one career start.

KENION'S HIGHS

Receptions2,1	twice
Texas A&M, 2021; Georgia,	2022
Yards Receiving33, Georgia,	2022
Long Reception20, Georgia,	
Receiving Touchdowns1, 1	twice
Texas A&M, 2021; Georgia,	
Punt Returns1, Georgia State,	2022
Punt Return Yards 17, Georgia State,	
Blocked Punts1, Georgia State,	2022

13 - Jalen Brooks (WR)

- **6-2, 205, 5th, 2L (Harrisburg, N.C.)** ◆ Continues to emerge as one of the top targets
- Continues to emerge as one of the top targets for Carolina, hauling in a game-high three receptions for 30 yards in The Swamp.
- ◆ Is second on the team in receptions (28) and receiving yards (415) both of which are career highs for the North Carolina native.
- ◆ Set a new Division I career high in receiving yards with 88 in the season-opening win over Georgia State (Sept. 3).
- ◆ Has appeared in 22 games for South Carolina with 20 starts.
- ◆ Recorded 53 career catches for 696 yards and one touchdown for the Garnet & Black.

RECEIVING	REC	YDS	TD	LG
GEORGIA STATE	4	88	0	39
Arkansas	2	29	0	18
GEORGIA	5	53	0	19
Charlotte	3	67	0	40
S.C. STATE	3	61	0	54
KENTUCKY	3	37	0	30
TEXAS A&M	0	0	0	0
Missouri	1	5	0	5
VANDERBILT	4	45	0	17
FLORIDA	3	30	0	17
2022 TOTALS	28	415	0	54
CAREER TOTALS	53	696	1	54

BROOKS' HIGHS

Receptions	5, Georgia, 2022
Yards Receiving88,	Georgia State, 2022
Long Reception	54, S.C. State, 2022
Receiving Touchdowns	1, Kentucky, 2021
Carries	1, twice
Kentucky	/ & Texas A&M, 2022
Rushing Yards	24, Kentucky, 2022
Long Rush	
Rushing TDs	1, Kentucky, 2022

16 - COREY RUCKER (WR)

- 6-1, 212, Jr., TR (Bentonia, Miss.)
- ◆ First-year transfer from Arkansas State with three years of eligibility remaining.
- ◆ Will miss the remainder of the season following surgery.
- ♦ Made his South Carolina debut against Charlotte and made his presence known with a 52-yard touchdown reception his first in a Gamecock uniform.

RECEIVING	REC	YDS	TD	LG
CHARLOTTE	1	52	1	52
S.C. STATE	0	0	0	0
2022 TOTALS	1	52	1	52
ARK. St. TOTALS	75	1279	14	69
CAREER TOTALS	76	1331	15	69

RUCKER'S HIGHS

Receptions9, twice:	Ī
ULM, 2020; Central Arkansas 2021	
Yards Receiving 310, ULM, 2020	
Long Reception69, ULM, 2020	
Receiving Touchdowns4, ULM, 2020	
100-Yard Receiving GamesFour	
Carries1, twice:	
Memphis, 2021; ULM, 2021	
Yards Rushing11, Memphis, 2021	
Long Rush11, Memphis, 2021	
Rushing TDs 1, ULM, 2021	

17 - XAVIER LEGETTE (WR) 6-3, 220, Sr., 3L (Mullins, S.C.)

- Corralled both of his targets on Saturday for six yards; also returned one kickoff for 23 yards.
- ♦ Had another breakout game against Vanderbilt, finishing the game with two catches for 33 yards and one touchdown, while also rushing twice for a career-high 28 yards.
- Recorded his third career receiving touchdown, all three having come against Vanderbilt.
- ◆ Kicked off the Texas A&M game with a bang after taking the opening kickoff 100 yards to the house in the win over the Aggies.
- ♦ Has appeared in all 10 games this season with six starts.
- ◆ Has accounted for 11 kick returns for 347 yards.
- ◆ Has appeared in 38 collegiate games with 19 starts to his credit.
- ◆ Hauled in 34 career receptions for 338 yards with three touchdowns, including 10 catches for 82 yards this season.

RECEIVING	REC	YDS	TD	LG
GEORGIA STATE	0	0	0	0
Arkansas	0	0	0	0
GEORGIA	2	9	0	8
CHARLOTTE	1	4	0	4
S.C. STATE	1	7	0	7
KENTUCKY	0	0	0	0
TEXAS A&M	0	0	0	0
Missouri	2	23	0	12
VANDERBILT	2	33	1	29
Florida	2	6	0	6
2022 TOTALS	10	82	1	29
CAREER TOTALS	34	338	3	42
KICK RETURNS	KR	YDS	TD	LG
CEORCIA STATE	0	0	0	0

1 = 6 :				
CAREER TOTALS	12	385	1	100
2022 TOTALS	11	347	1	100
FLORIDA	1	23	0	23
VANDERBILT	1	20	0	20
Missouri	2	48	0	27
TEXAS A&M	1	100	1	100
KENTUCKY	1	24	0	24
S.C. STATE	0	0	0	0
CHARLOTTE	2	52	0	32
GEORGIA	1	25	0	25
Arkansas	2	55	0	31
GEORGIA STATE	0	0	0	0

LEGETTE'S HIGHS

	5, Appalachian St., 2019 61, Tennessee, 2020
	42, Tennessee, 2020
Receiving TDs	1, three times:
	last; Vanderbilt, 2022
Carries	
Rushing Yards	28, Vanderbilt, 2022
	19, Vanderbilt, 2022
Kickoff Return Yards	100, Texas A&M, 2022
Long Kickoff Return	100, Texas A&M, 2022
Kickoff Return TDs	

18 - Austin Stogner (TE)

6-5, 250, Gr., TR (Plano, Texas)

- ◆ Led South Carolina in receiving yards against Missouri with 63 yards on four receptions.
- ◆ Had a strong two weeks against Texas A&M and Missouri, finishing with seven receptions for 109 vards.
- ◆ Recorded his first South Carolina touchdown against South Carolina State (Sept. 29), a 15-yard reception from fellow Oklahoma Transfer, Spencer Rattler
- ♦ Has brought in 18 receptions for 202 yards on the year, including a season-high five receptions for 43 yards against Arkansas (Sept. 10).
- ♦ His 18 receptions rank third on the team.
- ◆ Has appeared in 44 collegiate games with 19 career starts, starting nine of the 10 games this season.
- ◆ Has caught 65 career passes for 856 yards and nine touchdowns

RECEIVING	REC	YDS	TD	LG
GEORGIA STATE	1	7	0	7
Arkansas	5	43	0	38
GEORGIA	1	12	0	12
CHARLOTTE	2	17	0	10
S.C. STATE	1	15	1	15
KENTUCKY	0	0	0	0
TEXAS A&M	3	46	0	20
Missouri	4	63	0	25
VANDERBILT	1	-1	0	
Florida	0	0	0	0
2022 TOTALS	18	202	1	38
SC TOTALS	18	202	1	38
OU TOTALS	47	654	8	41
CAREER TOTALS	65	856	9	41

STOGNER'S HIGHS

Receptions	6, Texas, 2020
Yards Receiving83,	Kanas State, 2020
Long Reception41	, Texas Tech, 2020
Receiving Touchdowns	2, Baylor, 2019

21 - Juju McDowell (RB)

5-9, 180, So., 1L (Bainbridge, Ga.)

- ◆ Coming off a game where he brought in two receptions for three yards and carried the ball twice for 11 yards.
- ◆ Tallied his season-best performance in the win over Vanderbilt, rushing five times for a season-high 48 yards.
- ♦ Has carried the ball at least five times in seven of the 10 games this season.
- ◆ Second on the team in rushing yards (195) and rushing attempts (53).
- ◆ Found the endzone against Arkansas (Sept. 10) and Charlotte (Sept. 24).
- Returned three kickoffs for 56 yards in the win over South Carolina State (Sept. 29).
- ◆ Has played in 22 career games with two starts to his credit

Rushing	Rush	YDS	TD	LG
GEORGIA STATE	7	14	0	4
Arkansas	6	35	1	14
GEORGIA	8	33	0	8
CHARLOTTE	9	23	1	7
S.C. STATE	4	13	0	8
KENTUCKY	5	17	0	5
TEXAS A&M	2	0	0	4
Missouri	5	1	0	6
VANDERBILT	5	48	0	27
FLORIDA	2	11	0	11
2022 TOTALS	53	195	2	27
CAREER TOTALS	105	443	4	35

			LG
3	18	0	16
2	26	0	21
2	32	0	19
4	13	0	11
2	8	0	7
1	4	0	4
0	0	0	0
2	5	0	6
0	0	0	0
2	3	0	2
18	109	0	21
27	161	0	16
	2 2 4 2 1 0 2 0 2	2 26 2 32 4 13 2 8 1 4 0 0 2 5 0 0 2 3 18 109	2 26 0 2 32 0 4 13 0 2 8 0 1 4 0 0 0 0 2 5 0 0 0 0 2 3 0 18 109 0

MCDOWELL'S HIGHS

23 - RASHAD AMOS (RB)

6-2, 227, R-So., SQ (Fayetteville, Ga.)

- ◆ Appeared in the first seven games this season, primarily being used on special teams.
- ◆ Returned to action on Saturday in Gainesville, used on the kickoff unit.
- ◆ Carried the ball once for nine yards in the win over Charlotte (Sept. 24).
- ◆ Made his presence felt on special teams in the win over Georgia State (Sept. 3), blocking one punt that was returned for a touchdown.

AMOS' HIGHS			
Carries	12, Kentucky, 2020		
Rushing Yards	60, Kentucky, 2020		
Long Rush	34, Kentucky, 2020		
Receptions	2, Kentucky, 2020		
Receiving Yards	8, Kentucky, 2020		
Long Reception	6, Kentucky, 2020		
Blocked Punts	1, Georgia State, 2022		

25 - DANTE MILLER (RB)

5-9, 200, Gr., TR (Rockingham, N.C.)

- ◆ Graduate transfer walk-on from Columbia, earning his Ivy League degree in May.
- ◆ Nicknamed "Little Turbo" for his explosive
- ◆ Has seen playing time in six games this season, primarily used on special teams.
- ◆ Posted a season-best performance against South Carolina State (Sept. 29) with 29 yards rushing on two carries.
- ◆ Has six carries for 38 yards this campaign.
- ◆ Ranks ninth all-time at Columbia for 1,281 career rushing yards.

MILLER'S HIGHS

Carries
Receptions4, twice
Yards Receiving
Kickoff Returns

44 - NATE ADKINS (TE)

6-3, 252, GR, TR (Knoxville, Tenn.)

- ◆ First-year graduate transfer from East Tennessee State.
- ◆ Son of offensive line coach Greg Adkins.
- ♦ Hauled in one of his two targets against Vanderbilt, a season-long six-yard reception.
- ◆ Has appeared in all 10 contests with seven starts and hauled in his first reception as a Gamecock against South Carolina State (Sept. 29), a two-yard pick up.
- Served as team captain against Missouri.
- ◆ Appeared in 53 career games with 36 career starts, logging 74 receptions for 751 yards and four touchdowns.

RECEIVING	REC	YDS	TD	LG
GEORGIA STATE	0	0	0	0
Arkansas	0	0	0	0
GEORGIA	0	0	0	0
CHARLOTTE	0	0	0	0
S.C. STATE	1	2	0	2
KENTUCKY	0	0	0	0
TEXAS A&M	0	0	0	0
Missouri	0	0	0	0
Vanderbilt	1	6	0	6
2022 TOTALS	2	8	0	6
ETSU TOTALS	73	749	4	24
CAREER TOTALS	75	757	4	24

ADKINS' HIGHS

Receptions	7, Kennes	aw State, 2021
Yards Receiving	94, Kennes	aw State, 2021
Long Reception.		24, 3 times
	Last: Kennes	aw State, 2021
Receiving Touch	downs	1, 5 times
	last, Th	e Citadel, 2021
Carries	1	, Georgia, 2022
Rushing Yards	1	, Georgia, 2022

52 - JAYLEN NICHOLS (OL)

6-5, 322, Sr., 3L (Charlotte, N.C.)

- ◆ Started the first two games on the offensive line before missing time against Georgia (Sept. 17)
- ◆ Made five consecutive appearances off the bench before garnering back-to-back starts against Vanderbit and Florida.
- ◆ Versatile offensive lineman that can play either the guard or tackle position.
- ♦ Has appeared in 34 career games, including 15 starts to his name.

53 - Vershon Lee (OL)

6-4, 308, Jr., 2L (Woodbridge, Va.)

- ◆ 2021 SEC Fall Academic Honor Roll and 2020-21 SEC First-Year Academic Honor Roll
- ◆ Started the first seven games this season before appearing in the second line against Missouri and Vanderbilt.
- ◆ Did not make the trip to Gainesville due to illness.



- ◆ Third-year offensive lineman who is the returning starter at left guard.
- ◆ Has appeared in 25 career games, including 17 starts to his name.

54 - Jovaughn Gwyn (OL)

6-3, 300, R-Sr., 3L (Charlotte, N.C.)

- ◆ Was named a semifinalist for the William V. Campbell Trophy on Sept. 28.
- ◆ 2022 Preseason Fourth Team All-SEC (Athlon).
- 2021 Team Captain.
- ◆ Only Rex Enright permanent team captains returning from the 2021 campaign.
- ◆ Named SEC Offensive Lineman of the Week following South Carolina's 24-14 win over Kentucky (Oct. 8).
- ◆ Veteran offensive lineman and the incumbent at the right guard position.
- ◆ Has appeared and started in 44 consecutive games for Carolina, the most on the squad.

55 - Jakai Moore (OL)

6-6, 305, R-Jr., 2L (Nokesville, Va.)

- ◆ Appeared in all 10 games so far for the Gamecocks on the offensive line, garnering five starts on the season.
- ◆ Has appeared in 30 collegiate games, making 16 starts during his career.
- ◆ Has made 12 career starts at left tackle and four starts at right tackle.

62 - Tyshawn Wannamaker (OL) 6-3, 308, R-So., 1L (St. Matthews, S.C.)

- ♦ Named to the 2021 Coaches Freshman All-SEC Team.
- ◆ Third-year interior offensive lineman who is the returning starter at right tackle.
- ◆ Started in three consecutive games following his start against South Carolina State (Sept. 29) but has now missed five consecutive games due to an injury.
- ◆ Has appeared in 18 career games, including 10 career starts.

68 - Wyatt Campbell (OL) 6-6, 310, R-Sr., SQ (Elgin, S.C.)

- Multi-tool guy who can play both offensive line and tight end.
- ◆ Transitions to number 80 when he lines up at tight end.
- ◆ Has made 11 career appearances, including taking snaps in eight games this season.
- ◆ Did not travel to Gainesville on Saturday.
- ◆ Earned his first career start in the win over Kentucky, lining up as an additional blocker in South Carolina's first play of the game that resulted in a touchdown.

70 - HANK MANOS (OL) 6-4, 303, R-Sr., 1L (Chapin, S.C.)

- ◆ 2022 President's Outstanding Student-Athlete Award.
- ◆ Redshirt-senior who has done the bulk of his work at center
- ♦ Has seen time on the offensive line in all 10 games this year, primarily in a special teams role.
- ◆ Has played in 25 career games, making a pair of starts during his tenure.

71 - Eric Douglas (OL)

6-4, 297, 5th, 4L (Charlotte, N.C.)

- "Super Senior" who returns for his sixth season on the offensive line.
- Returning starter at the center position.
- ◆ Has started each game at center this campaign for Carolina.
- ◆ Has appeared in 54 career games for Carolina, including 34 games as a starter.
- His 54 games move him into solo fifth all-time in program history.
- ◆ Has started in 33 consecutive games.

72 - Trai Jones (OL)

6-2, 308, R-So., 1L (Abbeville, S.C.)

- ◆ Third-year offensive lineman who has also appeared as a blocker in the backfield during goal line schemes.
- ◆ Made appearances in the first five games of the season before sitting out against Kentucky.
- ◆ Returned to action in the critical win over Texas A&M.
- ◆ Started on the offensive line against Vanderbilt on Nov. 5 and Florida on Nov. 12.
- ◆ Lined up at fullback against Auburn and hauled in a three-year touchdown pass to knot the game at 14-14, earning SEC Freshman of the Week honors for that game.

79 - DYLAN WONNUM (OL)

6-5, 305, 5th, 4L (Tucker, Ga.)

- ◆ 2022 Preseason Outland Trophy Watch List.
- ◆ 2021 President's Outstanding Student-Athlete Award.
- "Super Senior" offensive lineman who returns for a fifth year after a back injury that required season-ending surgery shortened his season.
- ◆ Primarily a starter on the line throughout his career, taking the first snap in 38 of his 40 games played.
- ◆ Started on the offensive line in the first three games of the season and then missed time against Charlotte (Sept. 24) and South Carolina State (Sept. 29).
- ◆ Returned to the starting lineup against Kentucky (Oct. 8), where he has now started five consecutive games.
- ◆ Brother, D.J., plays professionally for the Minnesota Vikings.

85 - Payton Mangrum (WR)

6-0, 198, R-So., 1L (Greenville, S.C.)

- ◆ Nominated for the Burlsworth Trophy on Nov.
- ◆ Awarded the Jake Manus scholarship just prior to the start of the 2022 fall semester.
- ◆ Has made an appearance in all 10 games this season, primarily on special teams.
- ◆ Has appeared in 23 consecutive games for South Carolina.
- ◆ Caught a 44-yard touchdown pass from Kai Kroeger on a fake punt at Tennessee in 2021.

MANGRUM'S HIGHS

Receptions1, Tennessee, 2021
Yards Receiving44, Tennessee, 2021
Long Reception44, Tennessee, 2021
Receiving Touchdowns1, Tennessee, 2021

0 - Debo Williams (LB)

6-1, 237, R-So., 1L (Smyrna, Del.)

- Garnered the start at linebacker on Saturday and finished with seven tackles, including his first career sack (concluded the game with 1.5 sacks).
- ◆ Came off the bench in the win over Vanderbilt, finishing with four tackles and his first career forced fumble.
- ◆ Garnered a start in the outing against Missouri, finishing the game with a career-high nine tackles.
- ◆ Has appeared in all 10 games this season with two starts and has wrapped up 41 tackles, including 4.5 tackles for loss.
- ◆ Blocked a punt in the win over South Carolina State on Sept. 29.
- ◆ Blocked two punts in the 2021 season-opening win over Eastern Illinois.
- ◆ First SEC player to block two punts in a single game since Florida's Chris Rainey (2010) and first Gamecock to block a punt since 2014.
- ♦ Has now played in 23 career games for the Gamecocks.

DEFENSE	TKL	TFL	Sacks	PBU
GEORGIA STATE	5	1.0	0.0	0
Arkansas	4	0.0	0.0	0
GEORGIA	2	0.0	0.0	0
CHARLOTTE	6	1.0	0.0	0
S.C. STATE	1	0.0	0.0	0
KENTUCKY	0	0.0	0.0	0
TEXAS A&M	3	1.0	0.0	0
Missouri	9	0.0	0.0	0
VANDERBILT	4	0.0	0.0	0
FLORIDA	7	1.5	1.5	0
2022 TOTALS	41	4.5	1.5	0
CAREER TOTALS	47	4.5	1.5	1

D. WILLIAMS' HIGHS

Taaldaa	0. Missassii 2022
	9, Missouri, 2022
Sacks	1.5, Florida, 2022
Tackles for Loss	1.5, Florida, 2022
QB Hurries	1, Missouri, 2022
Forced Fumbles	1, Vanderbilt, 2022
Blocked Punts	2, Eastern Illinois, 2021

3 - DEVONNI REED (DB)

5-11, 200, Gr., TR (Detroit, Mich.)

- ◆ Coming off a start against Florida in which he finished with five tackles.
- ◆ Turned in a season-high seven tackles against Missouri, including 1.0 tackle for loss.
- ◆ Has appeared in nine games this season, garnering seven starts on the season.
- ◆ Started each of the first five games for Carolina before missing time against Kentucky.
- ◆ Has appeared in 52 career games with 48 starts to his credit.
- ◆ Now has recorded 326 career tackles in 52 career games.

DEFENSE	TKL	TFL	INT	PBU
GEORGIA STATE	5	0.5	0	0
Arkansas	4	0.0	0	0
GEORGIA	3	0.0	0	0
CHARLOTTE	6	0.0	0	1
S.C. STATE	4	0.0	0	0
TEXAS A&M	4	0.0	0	0
Missouri	7	1.0	0	0
VANDERBILT	1	0.0	0	0
FLORIDA	5	0.0	0	0
2022 TOTALS	39	1.5	o	1
SC TOTALS	39	1.5	o	1
CMU TOTALS	287	7.5	3	11
CAREER TOTALS	326	9.0	3	12

REED'S HIGHS

	16, Northern Illinois, 2021
Tackles for Loss	2.0, Toledo, 2020
Sacks	1.0, Ohio, 2021
Interceptions	1, Three times:
	last: Ball State, 2021

4 - TERRELL DAWKINS (EDGE) 6-4, 250, R-Jr., TR (Concord, N.C.)

- ◆ First-year transfer from N.C. State.
- ◆ Made his Gamecock debut against Georgia State (Sept. 3) and recorded his first tackle in a South Carolina uniform when he finished with two against Arkansas.
- ◆ Has missed seven consecutive games due to a lingering injury.
- ◆ Appeared in 26 games for the Wolfpack with six starts in his career and 42 total tackles.
- ◆ Credited with 36 tackles in 2020 with 9.0 tackles for loss and led all ACC freshmen in sacks with 4.5.

DEFENSE	TKL	TFL	SACKS	QBH
GEORGIA STATE	0	0.0	0.0	0
Arkansas	2	0.0	0.0	0
GEORGIA	0	0.0	0.0	0
2022 TOTALS	2	0.0	0.0	0
SC TOTALS	2	0.0	0.0	0
NCSU TOTALS	42	9.0	4.5	2
CAREER TOTALS	44	9.0	4.5	_ 2

DAWKINS' HIGHS

	9, Duke, 2020 1.0, 4 times
	last: Florida State, 2020
	2.0, twice:
North Carolina, 20	20 & Florida State, 2020

5 - JORDAN BURCH (EDGE) 6-6, 275, Jr., 2L (Columbia, S.C.)

- ◆ Has appeared in 31 games with 11 starts.
- ◆ Finished with seven tackles against Florida, tying for the second-most on the defense.
- ◆ Recorded multiple tackles in seven consecutive games.
- ♦ Has started each game this season and had a career game at Arkansas (Sept. 10) with 10 tackles, doubling his previous career high.
- ◆ Recorded six tackles and a career-high 1.5 sacks in the win over Kentucky (Oct. 8), leading the team in sacks in the win over the Wildcats.
- ♦ Has accounted for 98 career tackles with 11.5 tackles for loss and 4.5 sacks.
- ♦ His 47 tackles this season rank third on the team, while he leads the Gamecocks in sacks (3.5) and ranks second in tackles for loss (6.5).

DEFENSE	TKL	TFL	Sacks	QBH
GEORGIA STATE	5	0.5	0.0	0
Arkansas	10	2.0	1.0	0
GEORGIA	1	0.0	0.0	2
CHARLOTTE	3	1.0	0.0	3
S.C. STATE	2	0.0	0.0	0
KENTUCKY	6	1.5	1.5	0
TEXAS A&M	7	0.0	0.0	2
Missouri	2	0.0	0.0	0
VANDERBILT	4	1.0	1.0	2
FLORIDA	7	0.5	0.0	0
2022 TOTALS	47	6.5	3.5	9
CAREER TOTALS	98	11.5	4.5	10

BURCH'S HIGHS

Tackles Sacks Tackles for Loss QB Hurries	1.5, Kentucky, 2022 2.0, Arkansas, 2022
Texas A&M, Interceptions1 Fumble Recoveries	2021; Charlotte, 2022 , Eastern Illinois, 2021

6 - ZACCH PICKENS (DL)

6-4, 305, Sr., 3L (Anderson, S.C.)

- ◆ 2022 Preseason Second Team All-SEC.
- ◆ 2019 Freshman All-America Honorable Mention (PFF).
- ♦ Has appeared in 45 career games with 30 starts, including starting all 10 games this season.
- ♦ Has pulled down multiple tackles in nine consecutive games, including two tackles with 0.5 sack against Florida.
- Recovered his second career fumble in the win over the Commodores.
- Posted a team-high and new personal-best 12 tackles at Arkansas (Sept. 10).
- ◆ Has now accumulated 37 tackles on the season, only one tackles shy of his career high of 38 set in 2021.

DEFENSE	TKL	TFL	SACKS	QBH
GEORGIA STATE	0	0.0	0.0	0
Arkansas	12	0.5	0.0	0
GEORGIA	6	0.0	0.0	0
CHARLOTTE	2	0.0	0.0	0
S.C. STATE	3	0.0	0.0	0
KENTUCKY	4	1.0	1.0	0
TEXAS A&M	2	0.0	0.0	3
Missouri	3	0.0	0.0	0
VANDERBILT	3	1.0	0.0	0
FLORIDA	2	0.5	0.5	0
2022 TOTALS	37	3.0	1.5	3
CAREER TOTALS	126	10.5	6.5	7

PICKENS' HIGHS Tackles ...12. Arkansas. 2022 Sacks. 1.0. Five times:last: Kentucky, 2022 Tackles for loss . 1.0, Eight times: last: Kentucky, 2022 OB Hurries... .. 3, Texas A&M, 2022 Pass Breakups1, twicelast: Kentucky, 2022 Fumble Recoveries1. twice Troy, 2021; Vanderbilt, 2022

7 - JORDAN STRACHAN (EDGE) 6-5, 245, 5th, 1L (Kingsland, Ga.)

- ◆ Will miss the remainder of the season with a torn ACL.
- ◆ Transferred to Columbia from Georgia State.
- ◆ Finished the Arkansas game with six tackles (tying his career high), including 1.5 tackles for loss and 1.0 sack.
- ◆ Totaled 10 tackles this season, including 3.0 tackles for loss.
- ◆ Really broke out for Georgia State in 2020 when he led the nation in sacks with 10.5.
- ◆ Set a Georgia State school record in tackles for loss in 2020 with 14.0.

DEFENSE	TKL	TFL	SACKS	QBH
GEORGIA STATE	4	1.5	0.0	0
Arkansas	6	2.0	1.0	0
2022 TOTALS	10	3.5	1.0	0
SC TOTALS	32	9.5	4.0	5
GSU TOTALS	78	15.5	10.5	5
CAREER TOTALS	110	25.0	14.5	10



STRACHAN'S HIGHS

Tackles6, twice	
Appalachian State, 2020; Arkansas, 2022	
Sacks2.5, Troy, 2020	
Tackles for Loss3.0, twice:	
Troy, 2020; South Alabama, 2020	
Interceptions1, Vanderbilt, 2021	
Fumble Recoveries2, Troy, 202	

8 - GILBER EDMOND (EDGE) 6-5, 250, R-So., 1L (Fort Pierce, Fla.)

- ◆ Started at linebacker on Saturday and finished with two tackles against the Gators.
- ◆ Turned in a career-high seven tackles, while tying his career high in sacks with 1.0 in the win over Kentucky (Oct. 8).
- ◆ Has posted at least three tackles in six of the 10 games played this season, while posting multiple tackles in nine of the 10 games.
- ◆ Made his first career start against Georgia (Sept. 17) in place of the injured Mo Kaba having now started in seven consecutive games.
- Brings his season total to 33 tackles, 8.0 tackles for loss, 2.0 sacks and nine quarterback hurries.
- ◆ His 8.0 tackles for loss leads the team, while his 2.0 sacks are third on the squad.

DEFENSE	TKL	TFL	Sacks	QBH
GEORGIA STATE	4	2.0	0.0	2
Arkansas	4	0.0	0.0	0
GEORGIA	2	0.0	0.0	1
CHARLOTTE	5	2.5	1.0	2
S.C. STATE	3	1.5	0.0	0
KENTUCKY	7	1.0	1.0	1
TEXAS A&M	2	0.0	0.0	2
Missouri	3	0.0	0.0	0
VANDERBILT	1	1.0	0.0	1
Florida	2	0.0	0.0	0
2022 TOTALS	33	8.0	2.0	9
CAREER TOTALS	34	8.5	3.0	9

EDMOND'S HIGHS

Tackles	7, Kentucky, 2022
Sacks	1.0, twice
	Charlotte & Kentucky, 2022
Tackles for Loss	2.5, Charlotte, 2022
QB Hurries	2, three times
	last; vs. Texas A&M, 2022

9 - Cam Smith (DB)

6-0, 188, R-Jr., 2L (Blythewood, S.C.)

- ◆ Named to numerous preseason All-America and All-SEC teams.
- Named to the 2022 preseason Jim Thorpe Award, Bronko Nagurski Trophy and Bednarik Award watch lists.
- $\ \, \ \, \ \, \ \,$ 2021 All-SEC honoree and 2021 Honorable Mention All-American.
- ◆ Finished with two tackles and his first career blocked field goal in the loss at Florida on Saturday.
- Has appeared in 31 career games, including 17 starts and has 83 tackles, six interceptions and 18 pass breakups.
- ◆ Recorded his first interception of the season against Charlotte (Sept. 24).
- ◆ Recorded a season-high five tackles against Arkansas (Sept. 10).
- ◆ Has accounted for 19 tackles on the season, with one interception and five pass breakups.

DEFENSE	TKL	TFL	INT	PBU
GEORGIA STATE	2	0.0	0	0
Arkansas	5	0.0	0	0
Charlotte	1	0.0	1	1
S.C. STATE	2	0.0	0	0
KENTUCKY	2	0.0	0	0
TEXAS A&M	1	0.0	0	2
Missouri	3	0.0	0	1
VANDERBILT	1	0.0	0	1
FLORIDA	2	0.0	0	0
2022 TOTALS	19	0.0	1	5
CAREER TOTALS	83	2.5	6	18
C C1	ALTERIO	1116116		

C. SMITH'S HIGHS

Tackles	10, Missouri, 2021
Tackles for Loss	1.0, twice:
Eastern Illinois, 2	2021; Vanderbilt, 2021
QB Hurries	1, Missouri, 2022
Interceptions	1, six times:
	last, Charlotte, 2022
Pass Breakups3	, Eastern Illinois, 2021
Forced Fumble	1, Vanderbilt, 2021
Blocked Field Goal	1, Florida, 2022

10 - TYREEK JOHNSON (EDGE) 6-3, 265, R-Jr., 1L (Sumter, S.C.)

- ◆ Made his ninth appearance of the season following Saturday's game in Gainesville.
- ◆ Finished the game with two tackles, including tying his career high in tackles for loss (1.0), while also recording his first career fumble recovery.
- ◆ Posted a career-best three tackles against Arkansas on Sept. 10 and followed that performance with two tackles against Georgia on Sept. 17.
- ◆ Has appeared in 11 collegiate games for South Carolina, including nine this season.

DEFENSE	TKL	TFL	SACKS	QBH
GEORGIA STATE	1	0.0	0.0	0
Arkansas	3	0.0	0.0	0
GEORGIA	2	0.0	0.0	0
CHARLOTTE	0	0.0	0.0	0
S.C. STATE	1	1.0	0.0	0
TEXAS A&M	0	0.0	0.0	0
Missouri	0	0.0	0.0	0
Vanderbilt	0	0.0	0.0	0
Florida	2	1.0	0.0	0
2022 TOTALS	9	2.0	0.0	0
CAREER TOTALS	12	2.0	0.0	_ 0

T. JOHNSON'S HIGHS

Tackles	3, Arkansas, 2022
Tackles for Loss	1.0. twice
S.C	
Fumble Recovery	

19 - Brad Johnson (LB)

6-2, 238, 5th, 4L (Pendleton, S.C.)

- ◆ Came off the bench in Saturday's game in Gainesville, failing to jump into the stat sheet.
- ◆ Has appeared in 56 games, including 24 starts and owns 145 career tackles.
- ♦ His 56 career games played are tied for thirdmost in program history, sitting with Travian Rob-
- ◆ Matched his season high in tackles (6) and quarterback hurries (1) in the over Texas A&M.
- ◆ Pulled down his second career interception in the win over Charlotte (Sept. 24), setting up a South Carolina touchdown.

Defense	TKL	TFL	Sacks	QBH
GEORGIA STATE	5	0.0	0.0	1
Arkansas	6	0.0	0.0	0
GEORGIA	3	0.0	0.0	0
CHARLOTTE	2	0.0	0.0	1
S.C. STATE	3	0.0	0.0	0
KENTUCKY	5	0.0	0.0	0
TEXAS A&M	6	0.0	0.0	1
VANDERBILT	3	0.0	0.0	0
FLORIDA	0	0.0	0.0	0
2022 TOTALS	33	0.0	0.0	3
CAREER TOTALS	145	7.5	6.0	8

B. JOHNSON'S HIGHS

Tackles	
Sacks	

21 - NICK EMMANWORI (DB) 6-4, 218, Fr., HS (Irmo, S.C.)

- ◆ Named Semifinalist for the Shaun Alexander Freshman of the Year Award.
- ◆ Named to the On3 Midseason True Freshman All-American Team.
- ◆ True freshman that has appeared in all 10 games with nine consecutive starts.
- ◆ Brought his season total in tackles to 66 with six tackles in Gainesville on Saturday.
- ◆ Ranks 11th in the SEC in total tackles and leads the conference in solo tackles with 51.
- ◆ Posted a career-high 14 tackles in the loss against Georgia (Sept. 17).

DEFENSE	TKL	TFL	INT	PBU
GEORGIA STATE	3	0.0	0	1
Arkansas	11	0.0	0	0
GEORGIA	14	0.0	0	0
Charlotte	3	0.0	0	0
S.C. STATE	3	0.0	0	0
KENTUCKY	3	0.0	0	0
TEXAS A&M	6	0.0	0	0
Missouri	8	1.0	0	0
VANDERBILT	9	0.0	0	0
FLORIDA	6	0.0	0	0
2022 TOTALS	66	1.0	0	1
CAREER TOTALS	66	1.0	0	_ 1

EMMANWORI'S HIGHS

Tackles	14, Georgia, 2022
Tackels for Loss	1.0, Missouri, 2022
QB Hurries	1, twice:
	Arkansas & Florida, 2022
Pass Breakups	1, Georgia State, 2022

22 - Bam Martin-Scott (LB)

6-2, 235, R-Jr., SQ (Fort Wayne, Ind.)

- ◆ Made his 10th appearance of the season on Saturday a memorable one with a career-high four tackles and his first career forced fumble.
- ◆ Recorded his first interception in the win over South Carolina State (Sept. 29), finishing with one tackle.
- ◆ Posted his first career tackle for loss against Georgia (Sept. 17).
- ◆ Has appeared in 14 career games for the Gamecocks, including each game this season.



Defense	TKL	TFL	Sacks	QBH
GEORGIA STATE	0	0.0	0.0	0
Arkansas	1	0.0	0.0	0
GEORGIA	1	1.0	0.0	0
CHARLOTTE	3	0.0	0.0	1
S.C. STATE	1	0.0	0.0	0
KENTUCKY	3	0.0	0.0	0
TEXAS A&M	1	0.0	0.0	0
Missouri	0	0.0	0.0	0
VANDERBILT	0	0.0	0.0	0
FLORIDA	4	0.0	0.0	0
2022 TOTALS	14	1.0	0.0	1
CAREER TOTALS	14	1.0	0.0	1
AAADTIA	LCCOT	T'C LU	CLIC	

MAKTIN-3CO	כחטוח כ ו וי
Tackles	4, Florida, 2022
Tackles for Loss	1.0, Georgia, 2022
Interception	1, S.C. State, 2022
Forced Fumbles	1, Florida, 2022
CD ! !	4 (1 1 11 0000

OB Hurries. ...1, Charlotte, 2022 Pass Breakups... .. 1. twice ...Texas A&M & Vanderbilt, 2022

24 - Marcelas Dial (DB) 6-0, 192, R-Jr., 1L (Woodruff, S.C.)

- ◆ Recorded four tackles against Florida on Saturday, finishing one shy of his career high set against Georgia earlier this season.
- ◆ Has recorded three tackles in seven of the 10 games played this season.
- ◆ Hauled in his second interception of the season in the win over South Carolina State (Sept. 29).
- ◆ Was very active in the season opener against Georgia State, finishing with three tackles, a career-high three pass breakups and his first collegiate interception.
- ◆ Appeared in 23 games with 14 starts for the Gamecocks, accumulating 63 career tackles.
- ◆ Has registered 40 tackles this season with two interceptions and six pass breakups.

DEFENSE	TKL	TFL	INT	PBU
GEORGIA STATE	3	0.0	1	3
Arkansas	3	0.0	0	0
GEORGIA	5	0.0	0	1
CHARLOTTE	3	0.0	0	1
S.C. STATE	3	1.0	1	0
KENTUCKY	3	0.0	0	0
TEXAS A&M	2	0.0	0	1
Missouri	3	0.0	0	0
VANDERBILT	1	0.0	0	0
FLORIDA	4	0.0	0	0
2022 TOTALS	40	1.0	2	6
CAREER TOTALS	63	1.0	2	11

DIAL'S HIGHS
Tackles5, Georgia, 2022 Tackles for Loss1.0, S.C. State, 2022
Interceptions1, twice
Pass Breakups3, Georgia State, 2022

25 - O'Donnell Fortune (DB) 6-1, 185, R-So., 1L (Sumter, S.C.)

- ◆ Was active in the win over Vanderbilt with two tackles, his first career interception and first career forced fumble.
- ◆ His interception sealed the victory for the Gamecocks, allowing Carolina to become bowl eligible for the second consecutive season.
- ◆ Made his season debut for South Carolina at Arkansas (Sept. 10), finishing the game with three
- Set a new career high in tackles against Georgia (Sept. 17) with four.
- ◆ Appeared in 17 career games with 17 career

tackles, including 11 tackles this season.

DEFENSE	TKL	TFL	INT	PBU
Arkansas	3	0.0	0	0
GEORGIA	4	0.0	0	0
CHARLOTTE	2	0.0	0	0
S.C. STATE	0	0.0	0	0
Vanderbilt	2	0.0	1	0
FLORIDA	0	0.0	0	0
2022 TOTALS	11	0.0	1	0
CAREER TOTALS	17	0.0	1	0

FORTUNE'S HIGHS Tackles. 4, Georgia, 2022 Interceptions.... .. 1, Vanderbilt, 2022 Fumble Recoveries 1. Georgia, 2021 Forced Fumbles .. 1. Vanderbilt. 2022

27 - DQ SMITH (DB)

6-1, 212, Fr., HS (Columbia, S.C.)

- Registered four tackles and tied his career high in quarterback hurries (1) in Saturday's loss at Florida.
- ◆ A talented freshman for the Gamecocks, picking up his first collegiate sack and recorded his first career forced fumble in the win over Vanderbilt.
- ◆ Made his first collegiate start in the win over Kentucky, resulting in a career-high eight tackles.
- Has now started in five consecutive games for South Carolina.
- ◆ Corralled his first career interception in the win over Charlotte (Sept. 24).
- ◆ Accounted for one of the two special teams touchdowns against Georgia State (Sept. 3), returning a blocked punt 26 yards for the score.

DEFENSE	TKL	TFL	INT	PBU
GEORGIA STATE	2	0.0	0	0
Arkansas	2	0.0	0	0
GEORGIA	3	0.0	0	0
CHARLOTTE	3	0.0	1	1
S.C. STATE	1	0.0	0	1
KENTUCKY	8	0.0	0	0
TEXAS A&M	3	0.0	0	2
Missouri	7	0.0	0	0
VANDERBILT	5	1.0	0	1
FLORIDA	4	0.0	0	0
2022 TOTALS	38	1.0	1	5
CAREER TOTALS	38	1.0	1	5
SMITH'S HIGHS				

SMITH'S HIGHS			
Sacks Interception Pass Breakups Forced Fumbles QB Hurries	1.0, Vanderbilt, 2022		

28 - Darius Rush (DB)

6-2, 200, R-Sr., 3L (Kingstree, S.C.)

- ◆ Picked up another two tackles and tied his career high in pass breakups on Saturday when he finished with two breakups.
- ◆ Hauled in two interceptions in a span of three games for Carolina.
- ◆ Started in the first three games of the season before sitting out against Charlotte.
- ◆ Turned in a career performance against Texas A&M with eight tackles, one interception and one forced fumble - returning the interception 59 yards.
- ◆ Has appeared in 41 career games, including 19 starts to his credit.
- Has a personal-best 32 tackles on the season.

DEFENSE	TKL	TFL	INT	PBU
GEORGIA STATE	1	0.0	0	0
Arkansas	4	0.0	0	2
GEORGIA	2	0.0	0	0
KENTUCKY	4	1.0	0	1
TEXAS A&M	8	0.0	1	1
Missouri	4	0.0	0	0
Vanderbilt	7	1.0	1	0
FLORIDA	2	0.0	0	2
2022 TOTALS	32	2.0	2	6
CAREER TOTALS	68	4.0	3	14

RUSH'S HIGHS			
	8, Texas A&M, 2022 1.0, four times		
	last: Vanderbilt, 2022		
Sacks	1.0, Florida, 2021		
QB Hurries	1, Georgia State, 2022		
Interceptions	1, three times:		
	last: Vanderbilt, 2022		
	2, four times:		
	last; Florida, 2022		
Forced Fumbles	1, Texas A&M, 2022		

29 - DAVID SPAULDING (DB) 6-1, 197, R-Jr., 1L (Riceboro, Ga.)

- ◆ Fourth-year defensive back that is in his second season with South Carolina after a two-year stint at Georgia Southern.
- ◆ Made his fourth appearance of the season against Missouri but is now sidelined for the remainder of the season with an injury.
- ◆ Broke out in the win over Kentucky (Oct. 8), tying a career-high in tackles with five.
- ◆ Also forced his second career fumble and hauled in his first interception of the season in the win over the Wildcats.
- ◆ Appeared in 25 career games with seven starts, including 17 games in a Gamecock uniform.

DEFENSE	TKL	TFL	INT	PBU
GEORGIA STATE	0	0.0	0	1
Kentucky	5	1.0	1	0
TEXAS A&M	1	0.0	0	2
Missouri	1	0.0	0	0
2022 TOTALS	7	1.0	1	3
SC TOTALS	28	2.0	2	6
GS TOTALS	7	0.0	1	1
CAREER TOTALS	35	2.0	3	7
CDALL	DINC	CHICL	ıc	

SPAULDING'S HIGHS .5, twice: Tackles. .Troy, 2021; Kentucky, 2022 Interceptions..... 1,three times: .last: Kentucky, 2022 Pass Breakups... ... 2, Texas A&M, 2022 Forced Fumbles.. ...1, twice: .. Kentucky, 2021: Kentucky, 2022

32 - Mohamed Kaba (LB) 6-2. 239. Jr., 2L (Clinton, N.C.)

- ◆ Will miss the remainder of the season due to a torn ACI
- ◆ Recorded eight tackles and 0.5 tackle for loss in two games played this season.
- ◆ Appeared in 24 games with five starts in his three-year career with the Gamecocks.
- ◆ Played in all 13 games last season and was credited with a career-best 32 tackles.
- ◆ Logged a career-high seven stops against Texas M&A

DEFENSE	TKL	TFL	SACKS	QBH
GEORGIA STATE	4	0.5	0.0	0
Arkansas	4	0.0	0.0	0
2022 TOTALS	8	0.5	0.0	О
CAREER TOTALS	53	3.0	0.0	1



KABA'S HIGHS

Tackles	7, Texas A&M, 2021
Tackles for Loss	1.0, twice:
Texas A&N	1, 2021 & Auburn, 2021
Pass Breakup	1, Georgia State, 2022

33 - Kajuan Banks (DB)

5-10, 185, Fr., HS (Tallahassee, Fla.)

- ◆ True freshman defensive back who registered 69 tackles, including 9.0 tackles for loss, as a senior.
- ◆ Has appeared in nine of the team's 10 games this season.
- ◆ Tied his career high in tackles (2) down in The Swamp on Saturday.
- ◆ Tallied his first career tackle in the loss against Georgia (Sept. 17).
- ◆ Recorded one pass breakup in his first collegiate game in the win over Georgia State.

BANKS' HIGHS		
Tackles	2, twice:	
	Charlotte & Florida, 2022	
Pass Brea	kup1, Georgia State, 2022	

36 - B.J. GIBSON (DB)

6-4, 215, R-Jr., SQ (Marietta, Ga.)

- ◆ 2021-22 SEC First-Year Academic Honor Roll.
- ◆ Has appeared in five games this season for South Carolina, coming off a career-high seven tackles in Saturday's win over Vanderbilt.
- ◆ Has played in six career games for the Gamecocks after transferring from Navy.

GIBSON'S HIGHS
Tackles7, Vanderbilt, 2022

44 - SHERROD GREENE (LB)

6-1, 233, 6th, 3L (Rocky Mount, N.C.)

- 2022 Preseason Butkus Award Watch List.
- ◆ Sixth-year veteran who returns after his seasons were cut short in 2020 and 2021 due to injuries.
- ◆ Led the Gamecocks in tackles on Saturday with 10, bringing his season total to 53 which ranks second on the team.
- ◆ Tied a career-high in tackles (12) in the win over Kentucky, while also posting a career high in sacks with 1.0.
- Made his season debut against Arkansas (Sept. 10), finishing with a eight tackles.
- ◆ Has appeared in 48 career games with 36 career starts.
- ◆ Has collected 191 total tackles, including 13.0 tackles for loss.

DEFENSE	TKL	TFL	SACKS	QBH
Arkansas	8	0.0	0.0	0
GEORGIA	5	0.0	0.0	0
CHARLOTTE	4	0.5	0.0	0
S.C. STATE	3	0.5	0.5	0
KENTUCKY	12	1.0	1.0	0
TEXAS A&M	5	0.0	0.0	0
Missouri	3	0.0	0.0	0
VANDERBILT	3	0.0	0.0	0
FLORIDA	10	0.5	0.0	0
2022 TOTALS	53	2.5	1.5	0
CAREER TOTALS	191	13.0	2.0	3

GREENE'S HIGHS

Tackles	12, twice:
Texas A&M, 2	018: Kentucky, 2022
Tackles for Loss 3.0, A	Appalachian St., 2019
Sacks	1.0, Kentucky, 2022
Interceptions	1, twice
Missouri, 2	2018; S.C. State, 2022
Forced Fumbles	1, Akron, 2018
Fumbles Recovered	1, Akron, 2018

52 - STONE BLANTON (LB) 6-2, 235, Fr., HS (Jackson, Miss.)

- ◆ True freshman linebacker who has competed in nine games this season for Carolina.
- ♦ Recorded one tackle in Gainesville, including 0.5 tackle for loss.
- ♦ Has accumulated six tackles in his freshman campaign, including a career-high two tackles against Texas A&M.
- Recorded his first career tackle against Georgia on Sept. 17.
- Finished with one tackle and his first career tackle for loss and pass breakup in the win over South Carolina State.

DEFENSE	TKL	TFL	SACKS	QBH
GEORGIA STATE	0	0.0	0.0	0
Arkansas	0	0.0	0.0	0
GEORGIA	1	0.0	0.0	0
S.C. STATE	1	1.0	0.0	0
KENTUCKY	0	0.0	0.0	0
TEXAS A&M	2	0.0	0.0	0
Missouri	0	0.0	0.0	0
Vanderbilt	1	0.0	0.0	0
FLORIDA	1	0.5	0.0	0
2022 TOTALS	6	1.5	0.0	0
CAREER TOTALS	6	1.5	0.0	0

BLANTON'S HIGHS

Tackles2, Texas A&M, 2022 Tackles for Loss
Pass Breakups 1, S.C. State, 2022

90 - T.J. SANDERS (DL)

6-5, 300, R-Fr., SQ (Marion, S.C.)

- ♦ Redshirt-freshman lineman who has appeared in 11 collegiate games, including eight this season.
- ◆ Coming off a career game in which he finished with three tackles, while earning his first collegiate sack and tackle for loss.
- ◆ Recorded his first career tackle against Arkansas (Sept. 10), first pass breakup against Georgia (Sept. 17) and first quarterback hurry of the season in the win over South Carolina State (Sept. 29).
- ◆ Has now recorded at least one tackle in four consecutive games.

DEFENSE	TKL	TFL	SACKS	QBH
Arkansas	2	0.0	0.0	0
GEORGIA	0	0.0	0.0	0
S.C. STATE	1	0.0	0.0	1
KENTUCKY	0	0.0	0.0	0
TEXAS A&M	1	0.0	0.0	0
Missouri	1	0.0	0.0	0
VANDERBILT	1	0.0	0.0	1
FLORIDA	3	1.0	1.0	0
2022 TOTALS	9	1.0	1.0	2
CAREER TOTALS	9	1.0	1.0	3

SANDERS' HIGHS

Tackles	3, Florida, 2022
Tackles for Loss	1.0, Florida, 2022
Sacks	1.0, Florida, 2022
QB Hurries	1, three times
	. last: Vanderbilt, 2022
Pass Breakups	1, Georgia, 2022

91 - Tonka Hemingway (DL)

6-3, 295, Jr., 2L (Conway, S.C.)

- ◆ 2022 Harold White GPA Award.
- ◆ Finished with four tackles and one quarterback hurry in the start over Florida.
- ♦ Has proven to be a versatile player, finishing the Vanderbilt game with two tackles (1.0 TFL) and also hauled in one reception for 16 yards on a fake field goal that extended South Carolina's drive.
- ◆ Scooped up one fumble recovery in back-to-back games against Kentucky (Oct. 8) and Texas A&M (Oct. 22).
- ◆ Put together an all-around game against the Wildcats in Lexington with four tackles, 1.5 tackles for loss and 1.5 sacks, with one fumble recovery on the opening play of the game that led to a South Carolina touchdown.
- ◆ Converted on a two-point conversion following South Carolina's first touchdown against South Carolina State (Sept. 29).
- ♦ Has appeared in all 33 games over the last three seasons with nine starts.

DEFENSE	TKL	TFL	SACKS	QBH
GEORGIA STATE	1	0.0	0.0	1
Arkansas	3	0.0	0.0	0
GEORGIA	0	0.0	0.0	0
CHARLOTTE	1	0.0	0.0	0
S.C. STATE	2	0.5	0.5	0
KENTUCKY	4	1.5	1.5	0
TEXAS A&M	3	1.0	0.0	0
Missouri	5	2.0	1.0	1
Vanderbilt	2	1.0	0.0	0
Florida	4	0.0	0.0	1
2022 TOTALS	21	6.0	3.0	3
CAREER TOTALS	40	7.0	3.0	4

HEMINGWAY'S HIGHS

Tackles	5, Missouri, 2022
Tackles for Loss	2.0, Missouri, 2022
Sacks	1.5, Kentucky, 2022
QB Hurries	1, four times
	last: Florida, 2022
Pass Breakups	1, Texas A&M, 2022
Fumbles Recovered	1, twice:
Kentuck	ky & Texas A&M, 2022

93 - NICK BARRETT (DL) 6-3, 330, So., 1L (Goldsboro, N.C.)

- ◆ Sophomore defensive lineman who has appeared in 17 career games, primarily on special teams
- Matched his career high in tackles for the third time this season with two tackles against Missouri.

DEFENSE	TKL	TFL	Sacks	QBH
Arkansas	2	0.0	0.0	0
GEORGIA	1	0.0	0.0	0
CHARLOTTE	1	0.0	0.0	0
S.C. STATE	2	0.0	0.0	0
KENTUCKY	0	0.0	0.0	0
TEXAS A&M	0	0.0	0.0	0
Missouri	2	0.0	0.0	0
VANDERBILT	0	0.0	0.0	0
FLORIDA	0	0.0	0.0	0
2022 TOTALS	8	0.0	0.0	0
CAREER TOTALS	8	0.0	0.0	О



BARRETT'S HIGHS

Tackles......2, three times last: Missouri, 2022

94 - M.J. WEBB (DL)

6-3, 313, 6th, 3L (Rutledge, Ga.)

- ◆ Sixth-year "Super Senior" who returns for one final season.
- $\ensuremath{\blacklozenge}$ Has appeared in 42 career games with four starts.
- Owns 65 career tackles in his career.
- Recorded at least one tackle in each of the first five games this season before ending that streak in Lexington.

DEFENSE	TKL	TFL	SACKS	QBH
GEORGIA STATE	1	0.0	0.0	0
Arkansas	2	0.0	0.0	0
GEORGIA	2	0.0	0.0	0
CHARLOTTE	1	0.0	0.0	0
S.C. STATE	3	0.5	0.0	0
KENTUCKY	0	0.0	0.0	0
TEXAS A&M	2	0.0	0.0	0
Missouri	0	0.0	0.0	0
VANDERBILT	0	0.0	0.0	0
FLORIDA	1	0.0	0.0	0
2022 TOTALS	12	0.5	0.0	0
CAREER TOTALS	65	3.0	0.0	1

WEBB'S	HIGHS
Tackles Tackles for Loss QB Hurries Pass Breakups	. 1.0, Vanderbilt, 2020 1, Ole Miss, 2018

95 - ALEX HUNTLEY (DL)

6-4, 305, R-So., 1L (Blythewood, S.C.)

- ◆ 2021 Coaches Freshman All-SEC team.
- ◆ Tallied two tackles in Saturday's action against Florida.
- Finished the win over Vanderbilt with one tackle and his first career fumble recovery.
- ◆ Started in back-to-back games for the Gamecocks before missing time against Georgia (Sept. 17).
- ◆ Came off the bench against Charlotte and South Carolina State.
- ♦ Has been battling a lingering injury during the season, returning to action against Texas A&M where he wrapped up one tackle.
- ◆ Posted a season-high, four-tackle performance against the Razorbacks on Sept. 10.

DEFENSE	TKL	TFL	Sacks	QBH
GEORGIA STATE	2	0.0	0.0	0
Arkansas	4	0.0	0.0	0
CHARLOTTE	0	0.0	0.0	0
S.C. STATE	0	0.0	0.0	0
TEXAS A&M	1	0.0	0.0	0
Missouri	2	0.0	0.0	0
VANDERBILT	1	0.0	0.0	0
FLORIDA	2	0.0	0.0	0
2022 TOTALS	12	0.0	0.0	0
CARFER TOTALS	24	1.0	0.0	0

HUNTLEY'S HIGHS

Tackles2, 4 times	
last; Georgia State, 2022	
Tackles for Loss 1.0, North Carolina, 2021	
Pass Breakups1, Georgia State, 2022	
Fumble Recovery1. Vanderbilt. 2022	



34 - MATTHEW BAILEY (LS) 6-2, 215, R-Jr., 2L (DeLand, Fla.)

- ◆ Has appeared in 26 games at long snapper over the past four seasons for South Carolina, including taking snapping duties against Charlotte (Sept. 24) and South Carolina State (Sept. 29).
- ◆ Earned his scholarship prior to the 2021 season and handled the short snapping duties where Carolina finished 16-of-17 in FGA and 30-for-30 in PAT.

36 - Hunter Rogers (LS) 6-1, 205, R-So., 1L (Columbia, S.C.)

- ◆ Rushed one time for five yards in a designed fake in the win over Georgia State (Sept. 3), picking up the first down that enabled the Gamecocks to score their first touchdown of the season.
- ◆ Local product who has appeared in all 10 games during the 2022 campaign.
- ◆ Finished the game against Georgia (Sept. 17) with one tackle, proving his ability to get down the field.
- ◆ Took over the long snapping duties on punts midway through the 2021 season, taking over week nine against Florida.

ROGE	RS' HIGHS
Carries	1, Georgia State, 2022
Yards Rushing	5, Georgia State, 2022
Longest Rush	5, Georgia State, 2022

39 - Kai Kroeger (P)

6-4, 207, Jr., 2L (Lake Forest, III.)

- ◆ 2022 Preseason Ray Guy Award Watch List.
- ◆ 2020 SEC Coaches' All-Freshman Team.
- ◆ Punted six times for 270 yards (45.0 avg.) in the loss at Florida on Saturday.
- ◆ Recorded his best punting average of the season with five punts for 268 yards (53.6 avg.) against Vanderbilt.
- ◆ Remains a perfect 5-for-5 in the passing game in his career, including 3-for-3 this season after hitting DK Joyner for a career-long 48-yard touchdown pass in South Carolina's only score against Florida.
- ◆ Earned SEC Co-Special Teams Player of the Week following his outing at Vanderbilt.
- ◆ Is now 3-for-3 in passing this season for 84 vards.
- ◆ Punted the ball seven times against Georgia State for a career-best 344 yards, averaging 49.1 yards per punt.
- ◆ Awarded the Ray Guy Award for National Punter of the Week following the Georgia State win.
- ♦ Boomed a career-long 79-yard punt in the win and also pinned the Panthers inside their own 20 in four of the seven attempts.
- ◆ His 79-yard punt is the longest in FBS football this season.
- ◆ Has punted the ball 44 times this season for 2,004 yards, averaging 45.5 yards per punt, ranking third in the SEC.
- ◆ Third-year punter who is averaging 43.9 yards per punt, which ranks second on the school's all-time career list.

PUNTING	No.	YDS	AVG	LG
GEORGIA STATE	7	344	49.1	79
Arkansas	3	104	21.7	44
GEORGIA	5	222	44.4	54
CHARLOTTE	0	0	0	0
S.C. STATE	2	75	37.5	39
KENTUCKY	4	166	41.5	54
TEXAS A&M	6	294	49.0	55
Missouri	6	261	43.5	48
Vanderbilt	5	268	53.6	69
FLORIDA	6	270	45.0	54
2022 TOTALS	44	2004	45.5	79
CAREER TOTALS	142	6228	43.9	79
LABORCEDIC LUCLIC				

KROEGER'S HIGHS

Punts
Pass Completions1, five times:last; Florida, 2022
Pass Attempts1, five times: last; Florida, 2022
Passing TDs

40 - ALEX HERRERA (K/P) 6-0, 195, R-Jr., 1L (Columbia, S.C.)

- ◆ Fourth-year player who can place kick, punt and kickoff.
- ◆ Earned his first letter in 2021 when he appeared in four games.
- ◆ Has appeared in three games this season, including Kentucky where he was part of the special teams package but did not kick or punt.
- ◆ Made his season debut against Charlotte on Saturday, finishing the game with two made PATs and two kickoffs for 91 yards.
- ◆ Knocked in his lone PAT try against South Carolina State and also had one kickoff, an onside kick that was recovered after nine yards.
- ◆ Career-high four kickoff attempts for 250 yards against East Carolina in 2021.

Kicking	FGM	FGA	PAT	LG
CHARLOTTE	0	0	2-2	0
S.C. STATE	0	0	1-1	0
2022 TOTALS	0	0	3-3	0
CAREER TOTALS	0	0	3-3	0

Kickoffs	No.	YDS	AVG	TB
CHARLOTTE	2	91	45.5	0
S.C. STATE	1	9	9.0	0
2022 TOTALS	3	100	33.3	0
CAREER TOTALS	12	631	52.6	2

HERRERA'S HIGHS

PAT	2, Charlotte, 2022
PAT Attempts	2, Charlotte, 2022
Kickoffs	4, East Carolina, 2021
Kickoff Yards	250, East Carolina, 2021
Kickoff Average	64.0, Troy, 2021
Touchbacks	2, East Carolina, 2021

98 - MITCH JETER (PK)

5-10, 195, Jr., 2L (Salisbury, N.C.)

- ◆ 2022 co-Harold White GPA Award.
- ◆ Third-year kicker who has handled place-kicking and kickoff duties through all 10 games this season
- ◆ Knocked in a 31-yard field goal in the win over Vanderbilt to remain perfect on the season (9-for-
- ◆ Has connected on 24-of-26 extra points after finishing 5-for-5 against the Commodores, matching his career high in PATs.

- ◆ Booted a season-high eight kickoffs for 515 yards (64.4 avg.) with five touchbacks in the win over Charlotte (Sept. 24).
- ◆ Left little in doubt regarding his abilities, connecting on a pair of 50-plus yard field goals in the season-opening win over Georgia State (Sept. 3).
- ◆ Has handled 51 kickoffs for South Carolina this year, averaging 61.0 yards per kickoff with 32 touchbacks.

Kicking	FGM	FGA	PAT	LG
GEORGIA STATE	2	2	1-1	<i>5</i> 3
Arkansas	1	1	1-2	28
GEORGIA	0	0	1-1	
Charlotte	2	2	4-4	27
S.C. STATE	0	0	5-5	
KENTUCKY	1	1	3-3	32
TEXAS A&M	1	1	3-4	23
Missouri	1	1	1-1	39
VANDERBILT	1	1	5-5	31
FLORIDA	0	0	0-0	
2022 TOTALS	9	9	24-26	53
CAREER TOTALS	9	9	26-28	53

Kickoffs	No.	YDS	AVG	<u>TB</u>
GEORGIA STATE	6	300	50.0	4
Arkansas	5	264	52.8	3
GEORGIA	2	129	64.5	1
CHARLOTTE	8	515	64.4	5
S.C. STATE	7	438	62.6	4
KENTUCKY	5	325	65.0	5
TEXAS A&M	6	377	62.8	3
Missouri	3	194	64.7	2
VANDERBILT	7	443	63.3	3
FLORIDA	2	130	65.0	2
2022 TOTALS	51	3115	61.1	32
CAREER TOTALS	145	8841	61.0	83

JETER'S HIGHS

Field Goals
Kickoff Average