

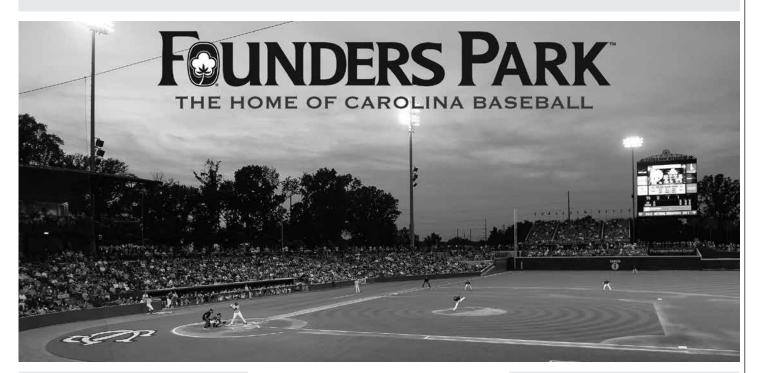
CAROLINA BASEBALL.

Table of Contents	
Founders Park	
All-Time Records vs. Opponents	
Series Results vs. 2023 Opponents	
Year-By-Year Statistics	
Year-by-Year Results	
Coaching Records	
Gamecock Record Book	
Annual Team Statistics	
SEC-Only Individual Bests	
The Last Time	
Baseball in USC Athletic Hall of Fame	
Ray Tanner Years	
Founders Park Records	
Home History	
Tribute to Sarge Frye Field	
NCAA Tournament History	
Conference Tournament History	
Gamecock All-Americans	
Awards & Honors	
Pro Signees	
2010 National Championship Team	
2011 National Championship Team	
College World Series Teams	
Year-by-Year Results	
All-Time Letterwinners	
Gamecocks in the Pros	



Founders Federal Credit Union and the University of South Carolina announced a partnership awarding naming rights of Carolina Stadium to Founders Federal Credit Union. Carolina Stadium officially became Founders Park on October 22, 2015.

Unveiled in 2009, the \$35-plus million facility has a capacity of 8,242 fans and is the crown jewel among baseball stadiums across the nations. South Carolina has ranked among the top 10 in the nation in total attendance in 11 consecutive years, including a mark of 90,018 last season.



BASEBALL AT FOUNDERS PARK

	HOME RECORD	
Year	Record	Pct
2009	26-9	.743
2009	30-6	.74.
2010	36-4	.832
2011	32-7	.900
2012	31-6	.838
2013	34-7	.829
2014	25-11	.694
2015	34-7	.829
2010	23-13	.639
2018	24-10	.706
2010	18-15	.545
2020	10-3*	.769
2021	23-10	.697
2022	21-12	.636
TOTAL	367-120	.754
	HOME ATTENDANCE	
Year	Total	Avg
2000	231,360	6,804
2009	251,500	0,00-
2010	241,582	6,710
2010 2011	241,582 297,279	6,710 7,431
2010 2011 2012	241,582 297,279 295,389	6,710 7,431 7,574
2010 2011 2012 2013	241,582 297,279 295,389 260,605	6,710 7,431 7,574 7,445
2010 2011 2012 2013 2014	241,582 297,279 295,389 260,605 305,564	6,710 7,431 7,574 7,445 7,452
2010 2011 2012 2013 2014 2015	241,582 297,279 295,389 260,605 305,564 250,057	6,710 7,431 7,574 7,445 7,452 7,354
2010 2011 2012 2013 2014 2015 2016	241,582 297,279 295,389 260,605 305,564 250,057 293,677	6,710 7,431 7,574 7,445 7,452 7,354 7,162
2010 2011 2012 2013 2014 2015 2016 2017	241,582 297,279 295,389 260,605 305,564 250,057 293,677 258,407	6,710 7,431 7,574 7,445 7,452 7,354 7,162 7,178
2010 2011 2012 2013 2014 2015 2016 2017 2018	241,582 297,279 295,389 260,605 305,564 250,057 293,677 258,407 229,434	6,710 7,431 7,574 7,445 7,452 7,354 7,162 7,178 6,748
2010 2011 2012 2013 2014 2015 2016 2017 2018 2019	241,582 297,279 295,389 260,605 305,564 250,057 293,677 258,407 229,434 197,936	6,710 7,431 7,574 7,445 7,452 7,354 7,162 7,178 6,748 6,385
2010 2011 2012 2013 2014 2015 2016 2017 2018 2019 2020	241,582 297,279 295,389 260,605 305,564 250,057 293,677 258,407 229,434 197,936 75,154*	6,710 7,431 7,574 7,445 7,452 7,354 7,162 7,178 6,748 6,748 6,385 5,781
2010 2011 2012 2013 2014 2015 2016 2017 2018 2019 2020 2021	241,582 297,279 295,389 260,605 305,564 250,057 293,677 258,407 229,434 197,936 75,154* 92,556	6,710 7,431 7,574 7,445 7,452 7,354 7,162 7,178 6,748 6,748 6,385 5,781 2,804
2010 2011 2012 2013 2014 2015 2016 2017 2018 2019 2020 2021 2022	241,582 297,279 295,389 260,605 305,564 250,057 293,677 258,407 229,434 197,936 75,154* 92,556 215,212	6,710 7,431 7,574 7,452 7,452 7,354 7,178 6,748 6,748 6,385 5,781 2,804 6,521
2010 2011 2012 2013 2014 2015 2016 2017 2018 2019 2020 2021 2022 TOTAL	241,582 297,279 295,389 260,605 305,564 250,057 293,677 258,407 229,434 197,936 75,154* 92,556	6,710 7,431 7,574 7,452 7,354 7,162 7,178 6,748 6,385 5,781 2,804 6,521 6,662

BASEBALL AT FOUNDERS PARK

SEC SCHOOLS RANKED BY WINNING PERCENTAGE AT HOME (2009 to 2022)

School	Record	Winning Pct.
LSU	409-115-1	.780
Florida	386-116	.769
Vanderbilt	369-111-1	.768
South Carolina	367-120	.754
Arkansas	361-118	.754
Texas A&M	366-128-1	.740
Ole Miss	329-121	.731
Mississippi State	e 322-137	.702
Kentucky	286-138	.675
Auburn	306-161	.655
Alabama	282-154	.647
Tennessee	285-163	.636
Georgia	264-171	.607
Missouri	214-145	.596

Since the opening of Founders Park, the Gamecocks are 367-120 for a .754 winning percentage, the fourth-best winning percentage at home among the 14 SEC schools.

South Carolina has totaled 3,244,212 in attendance since 2009 for an average of 6,662 fans.

Founders Park has hosted seven NCAA Regionals as well as four NCAA Super Regionals. South Carolina owns a 23-7 (.767) all-time record in postseason games at Founders Park. The Gamecocks are 65-15 (.813) all-time in postseason home games in Columbia, SC.



Gameeck Baseball

ALL-TIME SERIES RECORDS VS. OPPONENTS

ALL-TIME RECORD VS. OPPONENTS

		ALL	TIME REC
OPPONENT	. RECORD	FIRST MET	LAST MET
Alabama	40-30		
Albany	6-0		
Alderson Broadus	1-0		
Amherst	1-0		
Appalachian State			
Arizona	0-2		
Arizona State			
Arkansas	34-43		2021
Armstrong State			
Atlanta Baptist	2-0		
Auburn			
Augusta			
Austin Peay			
, Ball State			
Baylor			
Belmont Abbey			
Benedictine			
Bowling Green			
Brown			
Bucknell			
Buffalo			
Butler			
Cal-Riverside			
Cal-State Bakersfield			
Cal-State Fullerton			
Campbell Carson Newman			
Catholic			
Central Florida*			
Central Michigan			
Charleston Southern!			
Charlotte			
Cincinnati			
Clemson1			
Cleveland State			
Coastal Carolina			
College of Charleston			
Connecticut			
Cornell			
Davidson			
Dayton			
Delaware			
Delaware State			
Duke@			
Duquesne	22-0		
East Carolina			
East Tennessee State	8-0		
Eastern Kentucky	4-0		
Eastern Michigan			
Eckerd	0-2		
Elon			
Erskine			
Florida			

OPPONENT	RECORD	FIRST MET	LAST MET
Florida International	5-1		
Florida Southern	0-1		
Florida State	10-19		
Francis Marion			
Frostburg State	2-0		
Furman	. 118-57-2		
Gardner-Webb	4-2		
George Mason			
George Washington	8-0		
Georgetown			
Georgia	68-66		2022
Georgia Southern			
Georgia Southwester	า 2-0		
Georgia State			
Georgia Tech	34-16-1		
Guilford	6-9-1		
Harvard	1-0		
High Point	3-0		
Hobart	1-1		
Holy Cross	3-0		
Howard			
Hunter	1-0		
Illinois	3-0		
Jacksonville	9-11		
James Madison			
Kansas	1-0		
Kansas State	0-1		
Kent State	6-2		
Kentucky	59-43		2022
Lafayette	2-13		
LaSalle	2-0		
Lenoir Rhyne	3-1		
Liberty#	13-4		
Limestone	1-0		
Long Beach State	2-1		
Longwood			
Los Angeles State	1-0		
Louisiana-Lafayette	1-2		
Louisiana State			
Louisville			
Lynchburg	1-1		
Maine	6-1		
Manhattan	1-0		
Marshall			
Maryland	16-27		
Massachusetts	1-1		
Memphis	11-2		
Mercer	31-8		
Methodist			
Miami (Fla.)	9-23		
Miami (Ohio)			
Michigan	2-1		
Michigan State	7-16		2017

ALL-TIME RECORD VS. OPPONENTS

		ALL-	TIME RECO
OPPONENT	RECORD	FIRST MET	LAST MET
Minnesota	1-0		
Mississippi	39-28		
Mississippi State	40-37		2021
Missouri			
Morehead State			
Morris Harvey			
Navy			
Nebraska			
New Orleans			
Newberry			
Niagara			
North Carolina			
North Carolina Ashevil			
North Carolina A&T			
North Carolina Pembro			
North Carolina State\$.			
North Carolina Wilmin			
North Florida	-		
Northwestern			
Notre Dame			
Oglethorpe			
Ohio			
Ohio State			
Oklahoma			
Oklahoma State			
Old Dominion			
Penn State			
Pepperdine			
Pfeiffer			
Pittsburgh			
Presbyterian			
Princeton			
Radford		2002	2002
Rhode Island			
Richmond			
Rider			
Roanoke Rollins			
St. John's			
St. Leo			
Saint Louis			
St. Mary's			
Santa Clara			
Seton Hall			
Sewanee			
Shippensburg State			
South Alabama			
South Florida			
SIU-Carbondale			
SIU-Edwardsville			
Southern Mississippi			
Stanford	1-6	1972	2003

OPPONENT	RECORD	FIRST MET	LAST MET
Stetson			2014
Татра	0-0-1		
Taylor	2-0		
Temple	2-0		
Tennessee	66-43		2022
Tennessee Temple	1-0		
Texas	2-7		
Texas A&M	11-9		
Texas Tech	1-0		
The Citadel	.139-50-1		2022
Toledo	2-0		
Towson State	2-0		
Tulane	4-3		
UCLA	2-1		
UNC Greensboro	4-2		
USC Upstate	13-1	2008	2022
Utah Valley		2019	
Valparaiso	5-0		2019
Vanderbilt	61-39		2022
Virginia			
Virginia Christian	2-0		
Virginia Commonwea	alth3-0		
Virginia Military Instit	ute11-6		
Virginia Tech			
Wagner	1-0		
Wake Forest			
Washington & Lee	9-6		
West Georgia	1-0		
West Virginia	13-4		
West Virginia Wesleya	an4-0		
Western Carolina	25-6-1		
Western Kentucky	1-0		
Western Michigan	0-1		
Wheaton	1-0		
Wichita State	1-5		
William & Mary	6-1		
Wingate	6-0		
Winthrop	23-7	1980	2022
Wisconsin	1-0		
Wofford	77-25-1		
Wright State	4-1		
Xavier	1-1		
Yale	13-3		
Military Teams	19-22		
Other Non-Collegiate	64-17-1		
TOTALS2,706	-1,642-17		2022
BOLD INDICATES 20	23 OPPONE	Т	
* – Name changed fr	om Florida Te	ch 1979	
! – Name changed fro	om Baptist Co	llege 1990	
@ – Name changed f	rom Trinity Co	ollege 1926	
# – Formerly Liberty	Baptist Colleg	ge	
\$ – Formerly North (arolina A&M		

\$ – Formerly North Carolina A&M

Gameeck Baseball

	rkansas (34					burn (46-				Year		Result	Score	Site
	7-16; A: 12			6.		12; A: 22			6.	1983	4/28	W W	8-4	Charlotte Columbia
Year 1985		Result L	Score 0-1 (14)\$	Site Omaha	Year 1927	4/22	Result L	Score 2-11	Site Columbia	1984 1984	3/2 4/25	W	15-2 6-4	Charlotte
1992		L	3-8	Fayetteville	1927	4/23	W	8-4	Columbia	1985	2/24	W	16-1	Columbia
1992		L	2-7 (7)	Fayetteville	1928	5/4	L	3-6	Columbia	1985	3/8	L	8-2	Charlotte
1992 1992		W L	20-11 6-8*	Fayetteville New Orleans	1928 1992	5/14 4/4	L L	2-9 1-4	Auburn Auburn	1986 1986	3/25 3/26	W W	7-4 6-1	Charlotte Columbia
1992		W	0-8 9-5*	New Orleans	1992	4/4	Ĺ	2-3 (8)	Auburn	1987	4/5	W	15-7	Columbia
1993	4/3	W	18-11	Columbia	1992	4/5	L	0-6	Auburn	1987	4/13	W	6-5	Charlotte
1993		W	8-1 (7)	Columbia	1993 1993	4/10 4/10	W W	6-5 5-4 (7)	Columbia Columbia	1989 1990	5/14 3/21	W W	8-5 16-4	Columbia Columbia
1993 1996		W L	5-3 1-8	Columbia Favetteville	1993	4/11	w	7-1	Columbia	1990	4/5	L	7-5	Charlotte
1996		L	1-0	Fayetteville	1996	3/8		10-11 (10)	Auburn	1991	2/28	W	8-3	Columbia
1996		W	13-2	Fayetteville	1996 1996	3/9 3/10	W L	10-9 8-15	Auburn Auburn	1991 1992	3/1 3/4	L L	8-7 (10) 2-1	Charlotte Charlotte
1997 1997		L W	8-11 14-9	Columbia Columbia	1990	3/7	W	17-3	Columbia	1992	3/5	W	11-0	Columbia
1997		L	7-30	Columbia	1997	3/8	L	6-10	Columbia	1993	3/20	W	9-2	Columbia
1998	3/6	L	1-11	Fayetteville	1997 1998	3/9 3/27	L W	6-21 6-2	Columbia Auburn	1993 1994	3/21 3/11	W L	11-3 6-5 (11)	Charlotte Charlotte
1998		L	16-17 (7)	Fayetteville	1998	3/28	W	0-2 7-6	Auburn	1994	3/12	W	14-2	Columbia
1999 1999		L W	2-8 16-6	Columbia Columbia	1998	3/29	W	11-6 (10)	Auburn	1995	3/2	L	7-4	Charlotte
1999		Ľ	5-13	Columbia	1999	4/16	W	5-4	Columbia	1995	3/8	W	5-3	Columbia
2000		W	8-2	Fayetteville	1999 1999	4/17 4/18	W W	11-6 2-1	Columbia Columbia	1996 1996	2/13 5/8	W L	17-13 12-4	Columbia Kannapolis
2000		L L	10-11 3-9	Fayetteville	2000	3/10	W	12-6	Auburn	2007	6/3	W	12-8#	Columbia
2000 2001		W		Fayetteville Columbia	2000	3/11	W	10-9	Auburn	2007	6/4	W	11-6#	Columbia
2001		W	7-4	Columbia	2000 2000	3/12 5/18	W W	8-7 11-4#	Auburn Hoover	2008 2008	3/5 5/30	L W	11-2 15-8#	Columbia Raleigh
2001		W	9-3	Columbia	2001	4/27	W	10-9	Columbia	2017	2/21	W	5-4	Columbia
2002		L L	4-7 7-8 (15)	Fayetteville Fayetteville	2001	4/28	W	7-4	Columbia	2019	4/9	W	5-4	Columbia
2002		Ŵ	10-1*	Hoover	2001 2003	4/29 5/24	L L	3-5 1-5#	Columbia Hoover	2022	5/17	L	3-8	Columbia
2002		W	6-2*	Hoover	2003	5/7	L	9-12	Auburn	Vs. Cle	mson (14	i3-185-2)		
2003		W L	7-2 1-2 (7)	Columbia Columbia	2004	5/8	W	3-1	Auburn				N: 14-13-1	
2003		L	1-2 (7)	Columbia	2004 2005	5/9 4/29	W L	12-11 1-4	Auburn Columbia	Year 1899	Date 5/12	Result L	Score 8-21	Site Charleston
2004	3/26	L	3-5	Fayetteville	2005	4/30	Ŵ	3-2	Columbia	1900	5/12	L	4-5	Columbia
2004		L	4-5	Fayetteville	2005	5/1	W	8-7	Columbia	1901	5/11	L	4-12	Columbia
2004		W L	10-2 1-9	Fayetteville Columbia	2006 2006	3/17 3/18	W W	12-8 (12) 7-3	Auburn Auburn	1902 1907	4/26 3/30	L L	1-3 2-4	Columbia Clemson
2005		w	12-3	Columbia	2000	3/19	Ľ	7-1	Auburn	1907	4/29	W	6-2	Columbia
2005		L	3-5	Columbia	2007	4/13	L	1-7	Columbia	1908	4/9	W	4-2	Clemson
2007		L L	0-6* 2-3*	Hoover Hoover	2007 2007	4/14 4/15	W W	10-1 18-4	Columbia Columbia	1909 1909	5/7 5/8	W L	3-0 2-4	Columbia Columbia
2007		L	11-12	Fayetteville	2007	4/11	w	7-6	Auburn	1916	5/12	Ŵ	4-0	Anderson
2008		L	3-6	Fayetteville	2008	4/12	W	8-6	Auburn	1916	5/13	L	5-7	Anderson
2008		L	2-4	Fayetteville	2008 2009	4/13 4/17	W W	7-6 8-3	Auburn Columbia	1917 1917	4/2 4/3	W L	2-1 2-18	Columbia Columbia
2009		L W	4-6 9-1	Columbia Columbia	2009	4/17	Ľ	8-5 4-6	Columbia	1917	4/16	L	2-18	Clemson
2009		L	4-7	Columbia	2009	4/19	W	10-4	Columbia	1917	4/17	L	3-6	Clemson
2010		W	3-2	Fayetteville	2010	3/26	W	11-5	Auburn	1918	5/17	L	2-3	Columbia Charlester
2010 2010		W W	5-0 5-3	Fayetteville Fayetteville	2010 2010	3/27 3/28	W L	2-0 6-10	Auburn Auburn	1918 1919	5/18 4/25	W W	3-2 (12) 2-1	Charleston Clemson
2010		L	2-6	Columbia	2010	5/27	L	1-3 (12)#	Hoover	1919	4/26	L	2-8	Clemson
2011		W	6-5	Columbia	2011 2011	4/29 4/30	W W	2-1 10-2	Columbia Columbia	1919 1919	5/16 5/17	L L	0-4 0-1	Columbia Columbia
2011 2012		W W	7-1 8-6 (10)	Columbia Fayetteville	2011	5/1	W	7-3	Columbia	1919	4/16	L	9-14 (8)	Columbia
2012		L W	8-0 (10) 6-7	Fayetteville	2011	5/25	W	7-3#	Hoover	1920	4/17	L	5-14	Columbia
2012		W	10-7	Fayetteville	2012	4/20	W	12-5	Auburn	1920	5/11	L	3-5	Clemson
2012		L	1-2\$	Omaha	2012 2012	4/21 4/22	W W	5-3 11-7	Auburn Auburn	1920 1921	5/12 5/5	W L	8-5 0-5	Clemson Clemson
2012		W W	2-0\$ 3-2\$	Omaha Omaha	2012	5/24	W	5-3#	Hoover	1922	4/26	L	1-3	Clemson
2013		Ľ	3-15	Columbia	2014 2014	4/19 4/19	L W	2-4 3-2	Auburn Auburn	1922 1924	5/13 4/17	W L	8-4 0-6+	Charleston Clemson
2013		L	2-4	Columbia	2014 2014	4/19	W	5-2 4-3	Auburn	1924	5/10	L	7-8	Columbia
2013 2014		L W	3-5 (11) 2-1	Columbia Favetteville	2015	5/1	W	10-1	Columbia	1925	4/24	L	2-6	Clemson
2014		Ľ	1-4	Fayetteville	2015	5/2 5/3	L	2-6	Columbia	1925	5/2	W W	8-7 3-0	Columbia
2014		L	0-7	Fayetteville	2016 2017	3/31	L L	0-3 4-5	Columbia Auburn	1926 1927	4/17 4/7	w L	3-0 3-4	Columbia Clemson
2016		W W	10-6	Columbia	2017	4/1	W	7-0	Auburn	1927	4/13	W	9-8 (11)	Columbia
2016		W	6-2 8-6	Columbia Columbia	2017	4/2	L	5-6	Auburn	1928	4/13	L	0-6	Clemson
2018	4/12	W	3-2	Fayetteville	2019 2019	3/29 3/30	L W	2-4 4-0	Columbia Columbia	1928 1929	4/18 4/1	T W	3-3 (11) 2-0 (11)	Columbia Clemson
2018		L	0-2	Fayetteville	2019	3/31	L	5-7	Columbia	1929	5/9	W	8-6	Columbia
2018 2018		L L	0-3 3-9%	Fayetteville Fayetteville	2022	4/22	L	3-6	Auburn	1930	4/19	L	1-4	Clemson
2018		W	8-5%	Fayetteville	2022 2022	4/23 4/24	L L	6-8 0-2	Auburn Auburn	1930 1930	4/19 4/28	W W	9-2 18-2	Clemson Columbia
2018	6/11	L	4-14%	Fayetteville				nce Tournamen		1930	4/29	W	5-3	Columbia
2021 2021		L W	1-6 6-2	Columbia Columbia	V. C		5.0.0			1931	5/2	W	10-1	Columbia
2021		w L	6-2 1-5	Columbia		arlotte (2 -2; A: 5-6				1931 1931	5/13 5/14	L W	4-5 5-1	Clemson Clemson
* - So	outheastern	Conferen	ce Tourname		Year	Date	Result	Score	Site	1932	4/15	W	4-0	Columbia
	NCAA Supe		d		1979	4/3	W	10-4	Columbia	1932	4/16	L	4-10	Columbia
\$-C	College World	a Series			1980 1983	3/19 3/9	W W	9-0 9-2	Columbia Columbia	1932 1932	4/26 4/26	L W	9-13 5-2	Clemson Clemson
					. 1705	517	vv)-2	Columbia	. 1/32	1/20	vv)-2	Cicilison

SERIES RESULTS VS. 2023 OPPONENTS



9CUI	SERIES RESULTS VS. 2023 UPPUNENTS											MARING		
Year	Date	Result	Score	Site	Year	Date	Result	Score	Site	Year	Date	Result	Score	Site
1932	5/12	L	9-10	Clemson	1969	4/15	Т	4-4 (13)	Columbia*	1991	4/25	L	6-7	Clemson
1932	5/13	L	5-6	Clemson	1969	5/7	W	2-1(7)	Clemson	1992	3/26	W	8-6	Columbia
1933 1933	3/30 3/31	W W	5-4 6-0	Columbia Columbia	1969 1970	5/7 4/14	L W	3-7 (7) 2-1 (7)	Clemson Columbia	1992 1992	4/8 4/21	L L	3-5 9-10	Clemson Clemson
1933	4/17	w	4-3	Clemson	1970	4/14	Ľ	1-2 (7)	Columbia	1993	4/6	L	3-17	Clemson
1934	4/12	W	8-1	Clemson	1970	5/5	L	0-4	Clemson	1993	4/7	L	8-9	Columbia
1934	5/2	W	7-4	Columbia	1971	4/25	L	2-8	Clemson	1993	4/21	L	7-8 (11)	Clemson
1935 1935	4/16 5/9	L W	4-5 2-0	Clemson Columbia	1971 1972	5/4 4/4	L L	4-8 0-8	Columbia Columbia	1993 1994	5/13 3/16	W W	8-5 7-4	Columbia Clemson
1935	4/24	Ľ	2-0 1-7	Columbia	1972	4/4	W	2-1	Columbia	1994	4/6	L	2-7	Columbia
1936	5/5	W	6-5	Clemson	1972	4/21	L	2-5	Sumter	1994	4/13	Ŵ	5-4 (17)	Columbia
1937	4/27	W	4-3	Columbia	1973	4/4	L	2-4	Columbia	1994	4/20	W	4-3	Clemson
1937	5/8	W	8-5	Clemson	1973	4/10	W	3-1	Clemsone	1995	3/28	W	4-2	Columbia
1938 1938	5/3 5/10	W W	12-3 3-0	Clemson Columbia	1973 1974	4/28 3/28	L W	5-9 3-0	Spartanburg Clemson	1995 1995	4/4 4/12	L L	2-7 1-11	Clemson Clemson
1939	4/27	L	7-9	Clemson	1975	4/16	Ŵ	6-2	Columbia	1995	4/26	L	6-18	Columbia
1939	5/1	L	5-7 (10)	Columbia	1976	4/2	L	6-10	Clemson	1996	4/3	L	2-4	Columbia
1940	4/11	L	6-7	Columbia	1976	4/13	W	4-3	Clemson	1996	4/10	L	0-11	Clemson
1940 1941	4/26 4/25	L L	1-7 1-3	Clemson Clemson	1976 1977	5/22 3/28	L W	4-10# 2-1	Columbia Clemson	1996 1996	4/17 4/23	L L	0-8 5-7	Clemson Columbia
1941	5/8	W	5-3	Columbia	1977	4/12	W	7-6 (7)	Columbia	1997	4/2	W	11-3	Clemson
1942	4/24	L	5-6	Clemson	1977	4/12	W	7-2 (7)	Columbia	1997	4/9	L	1-15	Columbia
1942	5/8	L	5-9	Columbia	1978	4/1	L	2-10	Columbia	1997	4/16	L	9-12	Clemson
1945 1945	4/27 5/4	L W	4-6 11-7	Columbia Columbia	1978 1978	4/2 4/30	W L	10-6 4-11	Columbia Clemson	1997 1998	4/23 4/1	W L	38-16 4-6	Columbia Columbia
1945	5/5	W	4-0	Columbia	1978	3/24	L	1-3	Columbia	1998	4/14	L	4-0 7-8	Columbia
1946	4/2	W	2-1	Columbia	1979	3/25	Ŵ	7-6	Columbia	1999	4/21	Ĺ	4-5	Clemson
1946	5/18	L	2-12	Clemson	1979	4/14	L	0-1	Clemson	2000	4/12	W	6-3	Clemson
1947	4/11	L	1-4	Columbia	1979	4/15	L	3-6	Clemson	2000	4/19	W	9-8 (12)	Columbia
1947 1947	4/12 5/23	L L	8-17 3-17	Columbia Clemson	1980 1980	4/15 4/16	L L	3-9 3-4	Clemson Clemson	2001 2001	3/3 3/4	W L	21-8 4-7	Clemson Columbia
1947	5/24	L	8-10	Clemson	1980	5/10	Ŵ	6-1	Columbia	2001	4/18	W	9-3	Columbia
1948	4/16	W	7-4	Clemson	1980	5/11	W	4-1	Columbia	2001	4/25	W	2-1	Clemson
1948	4/17	L	2-11	Clemson	1980	5/24	L	2-6#	Clemson	2002	3/2	L	7-9	Columbia
1948 1948	5/21 5/22	L L	2-7 5-6	Columbia Columbia	1980 1981	5/25 4/3	L W	12-17# 6-2	Clemson Columbia	2002 2002	3/3 4/17	L W	10-11 (10) 8-6	Clemson Clemson
1948	5/6	L	5-6 (11)	Clemson	1981	4/3	W	12-7	Columbia	2002	4/1/	L	8-0 1-4	Columbia
1949	5/20	W	4-2	Columbia	1981	4/13	L	4-5 (11)	Clemson	2002	6/19	W	12-4\$	Omaha
1949	5/21	W	7-6	Columbia	1981	4/14	W	12-2	Clemson	2002	6/21	W	10-2\$	Omaha
1950	5/5	L W	5-14 10-2	Columbia	1982	4/11 4/12	L W	1-4	Clemson	2003	3/1	L W	0-8	Clemson
1950 1950	5/6 5/15	L	7-8 (11)	Columbia Clemson	1982 1982	5/16	W	5-4 11-5	Clemson Columbia	2003 2003	3/2 4/2	L	6-4 2-4	Columbia Columbia
1950	5/16	Ĺ	9-18	Clemson	1982	5/17	W	4-1	Columbia	2003	4/9	Ĺ	2-4	Clemson
1951	4/9	L	6-8	Clemson	1983	3/4	L	0-8	Clemson	2004	3/6	W	5-2	Columbia
1951	4/10	L	1-11	Clemson	1983	4/26	W	8-3 (10)	Clemson	2004	3/7	W	8-7 (10)	Clemson
1951 1951	5/11 5/12	L L	4-12 5-16	Orangeburg Columbia	1983 1983	4/30 5/1	L W	1-8 4-3	Columbia Columbia	2004 2004	4/7 4/14	L L	4-9 5-13	Clemson Columbia
1952	4/4	L	2-5	Orangeburg	1985	4/26	W	14-2	Columbia	2004	3/12	W	6-3	Clemson
1952	4/5	W	6-4	Columbia	1985	4/27	W	11-6	Columbia	2005	3/13	W	6-5	Columbia
1952	5/9	L	1-3	Clemson	1985	4/28	W	6-5	Columbia	2005	4/13	L	2-12	Clemson
1953	4/13 4/14	L W	4-13 9-7	Clemson	1985	5/14	W W	12-6 8-6	Clemson Clemson	2005 2006	4/20 3/4	L W	5-7	Columbia Columbia
1953 1953	5/8	L L	0-2	Clemson Columbia	1985 1985	5/15 5/16	W	8-3	Clemson	2006	3/4	L W	6-3 4-6	Clemson
1953	5/9	Ŵ	13-4	Columbia	1986	4/25	L	5-16	Clemson	2006	4/5	Ĺ	2-3	Columbia
1954	4/13	L	1-10	Columbia	1986	4/26	L	5-9	Clemson	2006	4/12	L	5-10	Clemson
1954	5/4	L	0-2	Clemson	1986	4/27	W	9-4 (12)	Clemson	2007	3/3	W	12-0	Clemson
1955 1955	4/30 5/11	W W	4-3 9-2	Columbia Columbia	1986 1986	5/3 5/4	L W	11-14 5-0	Columbia Columbia	2007 2007	3/4 4/18	W W	3-2 4-2	Columbia Columbia
1956	4/27	Ľ	1-5	Columbia	1986	5/5	Ľ	6-7	Columbia	2007	4/25	Ľ	5-14	Clemson
1956	5/11	W	12-3	Clemson	1987	4/20	L	3-5	Clemson	2008	3/1	W	10-1	Columbia
1957	4/27	W	4-3	Columbia	1987	4/21	L	3-7	Clemson	2008	3/2	W	5-1	Clemson
1957 1958	5/14 4/21	L L	6-10 3-5	Clemson Clemson	1987 1987	5/2 5/3	L L	3-5 7-8	Columbia Columbia	2008 2008	4/9 4/16	W W	7-1 6-0	Columbia Clemson
1958	5/9	L	2-9	Columbia	1988	4/22	L	6-7	Clemson	2008	2/28	w	3-1	Clemson
1959	4/3	L	0-11	Columbia	1988	4/23	W	11-7	Clemson	2009	4/7	W	7-6	Columbia
1959	5/8	L	1-10	Clemson	1988	4/24	L	5-8	Clemson	2009	4/8	L	5-7	Clemson
1960	4/23	L	10-12	Clemson	1988	4/30	L	2-5	Columbia	2009	4/22	L	2-12	Columbia
1960 1961	5/5 4/18	W L	2-1 5-21	Columbia Clemson	1988 1989	5/1 3/31	W L	7-6 1-7	Columbia Clemson	2010 2010	3/5 3/6	L W	3-4 7-5	Clemson Greenville
1961	4/25	L	1-3	Columbia	1989	4/1	Ĺ	6-12	Clemson	2010	3/7	L	6-19	Columbia
1962	4/24	L	4-5	Columbia	1989	4/2	L	6-9	Clemson	2010	6/25	W	5-1\$	Omaha
1962	5/8	L	17-21	Clemson	1989	4/20	L	3-5	Columbia	2010	6/26	W	4-3\$	Omaha
1963 1963	4/23 5/14	L L	2-9 1-5	Clemson Columbia	1989 1989	4/21 4/22	W W	8-3 7-1	Columbia Columbia	2011 2011	3/4 3/6	W L	6-3 5-10	Columbia Clemson
1963	4/28	L	2-4	Columbia	1989	3/31	Ľ	0-6	Greenville	2011	3/8	W	5-4	Greenville
1964	5/11	Ĺ	3-5	Clemson	1990	4/1	L	5-6 (11)	Clemson	2012	3/2	W	3-2 (11)	Charleston
1965	5/4	L	1-18	Clemson	1990	4/2	L	0-9	Clemson	2012	3/3	W	9-6	Columbia
1965	5/13	L	3-9 6 11	Columbia	1990	4/12	W	21-2	Columbia Columbia	2012	3/4	L	5-6 5 4 (12)#	Clemson
1966 1966	4/26 5/19	L L	6-11 2-8	Clemson Columbia	1990 1990	5/6 5/6	W W	5-4 (9) 7-3 (7)	Columbia Columbia	2012 2012	6/2 6/3	W W	5-4 (12)# 4-3#	Columbia Columbia
1967	4/11	Ŵ	4-1	Columbia	1991	3/22	w	12-4	Columbia	2012	3/1	w	4- <i>5</i> # 6-0	Clemson
1967	4/18	L	1-8	Clemson	1991	3/23	W	11-10	Columbia	2013	3/2	L	3-6	Greenville
1968	4/16	L	5-6	Clemson	1991	3/24	L	3-5	Columbia	2013	3/3	W	8-0	Columbia
1968 1968	5/7 5/7	L W	0-1 (7) 4-3 (7)	Columbia Columbia	1991 1991	3/28 4/4	L L	5-7 1-10	Clemson Clemson	2014 2014	2/28 3/1	W W	9-6 10-2	Columbia Greenville
1,00	ווכ	w		Columbia	• • • • • •	-1/-1	L	1-10	Cicilisofi	1 2014	5/1	w	10-2	GICCITVIIIC

2010, 2011 NATIONAL CHAMPIONS • 11-TIME COLLEGE WORLD SERIES PARTICIPANT

Gamzerek Baseball

	neeren													
Year		Result	Score	Site	Year	Date	Result	Score	Site	Year	Date	Result	Score	Site
2014 2015	3/2 2/27	W L	5-3 4-11	Clemson Clemson	2007 2007	5/23 5/25	W W	4-3 (12)* 5-3*	Hoover Hoover	1976 1977	4/24 5/5	W W	4-0 8-2	Columbia Athens
2015	2/28	Ŵ	4-1	Greenville	2008	5/2	L	3-9	Columbia	1985	4/10	L	0-7	Athens
2015	3/2	L	0-7	Columbia	2008	5/3	W	6-5	Columbia	1985	4/17	W	3-1	Columbia
2016	3/4	W	8-1	Columbia	2008	5/4	W	9-6	Columbia	1988	4/20	L	1-5	Athens
2016	3/5	L	0-5	Greenville	2008	5/22	W	11-3*	Hoover	1988	4/27	W	11-1	Columbia
2016	3/6	L	1-4	Clemson	2009	4/24	L	4-9	Gainesville	1989	4/12	W	6-1	Columbia
2017	3/3	W	2-0	Clemson	2009	4/25	L	3-8	Gainesville	1991	3/4	L	3-7	Athens
2017 2017	3/4 3/5	L L	7-8 3-5 (11)	Greenville Columbia	2009 2010	4/26 5/20	L L	5-9 3-2	Gainesville Columbia	1991 1992	3/26 4/11	W L	1-0 4-5	Columbia Columbia
2017	3/2	W	3-2	Columbia	2010	5/20	L	2-5	Columbia	1992	4/11	W	8-3 (7)	Columbia
2018	3/3	L	1-5	Greenville	2010	5/22	Ŵ	11-6	Columbia	1992	4/12	w	16-12	Columbia
2018	3/4	L	7-8	Clemson	2011	3/25	W	9-2	Gainesville	1993	4/17	L	2-5	Athens
2019	3/1	W	5-4	Clemson	2011	3/26	L	1-2	Gainesville	1993	4/17	W	4-1 (7)	Athens
2019	3/2	L	5-11	Greenville	2011	3/27	W	4-3	Gainesville	1993	4/18	W	8-0	Athens
2019 2020	3/3 2/28	W L	14-3 1-7	Columbia Columbia	2011 2011	6/27 6/28	W W	2-1 (11)\$ 5-2\$	Omaha Omaha	1993	5/20	L L	1-3*	Columbia
2020	2/28	W	8-5	Columbia	2011	3/22	W	9-3	Columbia	1994 1994	4/15 4/16	W	7-8 24-12	Columbia Columbia
2020	3/1	L	2-5	Clemson	2012	3/23	Ľ	2-8	Columbia	1994	4/17	L	4-8	Columbia
2021	2/27	W	3-2 (11)	Greenville	2012	3/24	L	4-5	Columbia	1995	4/14	L	0-7	Athens
2021	2/28	W	8-7	Columbia	2012	5/25	L	2-7*	Hoover	1995	4/15	W	8-2	Athens
2021	5/11	L	2-7	Clemson	2012	6/16	W	7-3\$	Omaha	1995	4/16	L	8-9	Athens
2022 2022	3/4 3/5	L L	2-3 2-10	Columbia Segra Park	2013 2013	4/11 4/12	L L	2-3 3-4	Gainesville Gainesville	1996	4/12	W L	11-1	Columbia
2022	3/6	L	2-10	Clemson	2013	4/12	L	5-14	Gainesville	1996 1996	4/13 4/14	W	2-7 15-14	Columbia Columbia
	Hospital Fi		2)	Clemson	2015	4/11	Ŵ	4-1	Columbia	1997	4/11	Ŵ	14-10	Athens
			Tournament		2014	4/12	L	3-4 (13)	Columbia	1997	4/12	L	5-17	Athens
# - NC	AA Region	al			2014	4/13	L	5-6	Columbia	1997	4/13	W	6-4	Athens
\$ - Col	lege World	Series			2014	5/22	L	2-7*	Hoover	1998	4/10	W	14-4	Columbia
Va Ela	rida (51-5	1_0)			2015 2015	4/10 4/11	L L	3-14 5-12	Gainesville Gainesville	1998 1998	4/11	L W	1-3 8-2	Columbia
	18; A: 16-2		4		2015	4/11	L	2-12	Gainesville	1998	4/12 4/9	L W	8-2 1-8	Columbia Athens
Year	Date		Score	Site	2016	4/29	L	4-5	Columbia	1999	4/10	Ľ	5-10	Athens
1919	4/12	W	5-3	Columbia	2016	4/30	W	2-1	Columbia	1999	4/11	W	9-7	Athens
1919	4/12	W	6-4	Columbia	2017	4/20	L	0-1	Gainesville	2000	4/28	W	9-5	Columbia
1992	5/2	W	4-2	Gainesville	2017	4/21	W	4-2	Gainesville	2000	4/29	W	7-5	Columbia
1992 1992	5/2 5/3	W L	4-3 (7) 7-10	Gainesville Gainesville	2017 2018	4/22 3/16	L L	5-7 3-7	Gainesville Columbia	2000 2001	4/30 4/20	W L	9-5 4-9	Columbia Athens
1992	5/16	W	11-4*	New Orleans	2018	3/17	W	15-7	Columbia	2001	4/20	L	4-9	Athens
1993	5/8	L	0-5	Columbia	2018	3/18	L	2-3	Columbia	2001	4/22	Ŵ	6-0	Athens
1993	5/8	W	11-7 (7)	Columbia	2019	4/11	L	5-9	Gainesville	2001	5/18	W	10-2*	Hoover
1993	5/9	W	7-1	Columbia	2019	4/12	W	6-3	Gainesville	2002	5/17	W	11-9	Athens
1994	5/6	L	3-5	Gainesville	2019	4/13	L	4-6	Gainesville	2002	5/18	W	12-4	Athens
1994 1994	5/7 5/8	L W	5-6 (10) 6-3 (15)	Gainesville Gainesville	2021	3/26 3/27	W W	9-8 (14)	Columbia Columbia	2002	5/19	W	4-2	Columbia
1994	5/5	w	0-5 (1)) 7-5	Columbia	2021 2021	3/28	W	4-1 8-5	Columbia Columbia	2003 2003	5/16 5/17	W W	5-2 14-2	Columbia Columbia
1995	5/6	Ŵ	7-5	Columbia	2021	5/19	L	5-14	Gainesville	2003	5/18	W	5-2	Columbia
1995	5/7	W	8-7	Columbia	2022	5/20	L	0-8	Gainesville	2004	5/21	L	1-5	Athens
1996	5/3	L	4-7	Columbia	2022	5/21	W	4-1	Gainesville	2004	5/22	L	4-6	Athens
1996	5/4	L	2-12	Columbia	2022	5/24	L	1-2 (10)		2004	5/23	W	8-2	Athens
1996	5/5	L	6-13	Columbia Coin amilla				ice Tournamer	ıt	2005	4/1	W	7-5	Columbia
1997 1997	4/25 4/26	L L	5-8 1-5	Gainesville Gainesville	\$ CO	llege Wor	la Series			2005 2005	4/2 4/3	W W	17-2 6-1	Columbia Columbia
1997	4/27	Ĺ	1-2	Gainesville	Vs. Geo	orgia (68-	66-0)			2005	5/5	L	4-8	Athens
1998	4/17	L	1-7	Columbia			·37; N: 0-	-2		2006	5/6	Ĺ	5-7	Athens
1998	4/18	W	17-2	Columbia	Year		Result	Score	Site	2006	5/7	L	4-7	Athens
1998	4/19	W	9-3	Columbia	1896	5/12	L	10-11	Columbia	2006	5/26	L	10-16*	Hoover
1999 1999	4/23 4/24	W	15-14 4-8	Gainesville Gainesville	1902 1910	4/15 4/27	W L	6-4 3-4	Columbia Columbia	2006	6/10	W	15-6@	Athens
1999	4/24 4/25	L L	4-8 4-5	Gainesville	1910	4/2/ 4/28	L	5-4 0-1	Columbia	2006 2006	6/11 6/12	L L	5-11@ 6-11@	Athens Athens
2000	3/17	w	5-2	Columbia	1928	4/23	L	0-10	Columbia	2000	5/17	Ŵ	13-3	Columbia
2000	3/18	W	7-3	Columbia	1928	4/24	L	3-5	Columbia	2007	5/18	L	4-6	Columbia
2000	3/19	L	8-17	Columbia	1929	3/29	L	6-10	Athens	2007	5/19	W	14-13	Columbia
2000	5/20	L	4-12 (8)*	Hoover	1929	3/30	L	3-8	Athens	2008	4/5	L	0-1	Athens
2001 2001	5/11 5/12	W L	6-3 7-14	Gainesville Gainesville	1932 1932	3/26 3/28	L W	1-4 7-3	Columbia Columbia	2008 2008	4/5 4/6	L L	3-5 2-4	Athens Athens
2001	5/13	W	6-4	Gainesville	1932	4/7	w	11-1	Athens	2008	5/14	W	7-2	Columbia
2002	3/22	W	2-1	Columbia	1939	4/8	L	1-10	Athens	2009	5/15	w	7-4	Columbia
2002	3/23	L	5-14	Columbia	1939	4/25	W	13-6	Columbia	2009	5/16	W	6-1	Columbia
2002	3/24	W	6-4	Columbia	1946	4/9	L	3-19	Athens	2010	4/23	W	11-4	Athens
2003	4/11	W	9-4	Gainesville	1946	5/7	L	8-12	Columbia	2010	4/25	W	5-0 (7)	Athens
2003 2003	4/12 4/13	W L	10-2 4-13	Gainesville Gainesville	1949 1950	4/6 4/5	W L	4-3 3-8	Athens Athens	2010	4/15	W L	8-7 (7) 2-4	Athens
2005	4/9	Ŵ	5-4 (10)	Columbia	1950	4/29	L	3-5 (10)	Columbia	2011 2011	3/18 3/19	W	2-4 2-1	Columbia Columbia
2004	4/10	L	8-9	Columbia	1954	4/28	Ŵ	4-3 (14)	Columbia	2011	3/20	W	8-3	Columbia
2004	4/11	W	7-6 (10)	Columbia	1954	4/29	L	1-9	Columbia	2011	5/27	L	2-4*	Hoover
2005	3/25	W	2-0	Gainesville	1955	4/4	W	5-4	Athens	2012	5/11	W	3-0	Athens
2005	3/26	L	7-3	Gainesville	1955	4/4	L	1-3 (7)	Athens	2012	5/12	L	5-6 (10)	Athens
2005 2006	3/27 3/24	L W	1-6 4-1	Gainesville Columbia	1967 1968	3/27 4/30	W W	5-0 3-2 (17)	Athens Columbia	2013 2013	5/10 5/11	W W	7-2 7-1	Columbia Columbia
2006	3/24	W	4-1 6-5	Columbia	1968	4/30	L	3-2 (17) 1-5	Athens	2013	5/11	W	/-1 8-3	Columbia
2006	3/26	w	21-4	Columbia	1970	5/12	L	2-3 (11)	Columbia	2013	5/2	L	1-3	Athens
2007	4/6	W	12-2	Gainesville	1975	3/28	W	2-1	Athens	2014	5/3	Ŵ	5-2	Athens
2007	4/7	L	8-9	Gainesville	1975	3/29	W	6-0	Athens	2014	5/4	L	3-5	Athens
2007	4/8	W	8-6 (11)	Gainesville	1976	4/23	W	7-0	Columbia	2015	3/27-28	L	5-6 (11)	Columbia

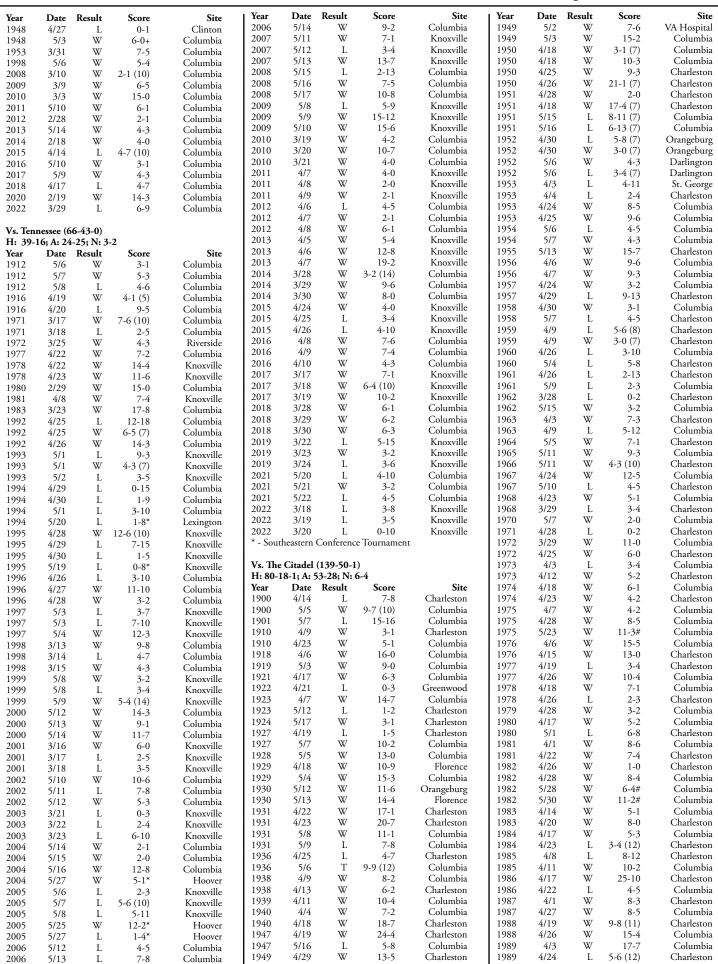


JENI	LJ NLJ	ULIJ VJ. 202	J UFFUNLNI	U							e u	line	SOUSSUUG
2015	3/28	L 3-4	Columbia	Year	Date	Result	Score	Site	Year	Date	Result	Score	Site
2015	3/29	W 8-5	Columbia	2008	3/30	W	6-2	Columbia	2005	4/9	W	5-1	Baton Rouge
2016	4/15	W 3-1	Athens	2009	3/28	W	20-19	Lexington	2005	4/10	W	7-5	Baton Rouge
2016	4/16	L 4-13	Athens	2009	3/28	L	4-5	Lexington	2006	3/31	W	12-2	Baton Rouge
2016	4/17	L 3-5	Athens	2009	3/29	W	4-2	Lexington	2006	4/1	W	18-4	Baton Rouge
2017	5/18	L 3-6	Columbia	2010	5/7	W	13-9	Lexington	2006	4/2	W	2-1	Baton Rouge
2017	5/19	L 4-5	Columbia	2010	5-8	L	1-2	Lexington	2007	3/16	W	5-0	Columbia
2017	5/20	W 10-0	Columbia	2010	5-9	L	3-9	Lexington	2007	3/17	L	5-6	Columbia
2018	3/23	L 5-7	Athens	2011	4/1	W	6-4	Columbia	2007	3/18	W	9-5	Columbia
2018	3/24	L 3-12	Athens	2011	4/2	W	4-3 (10)	Columbia	2008	4/25	L	3-11	Baton Rouge
2018	3/25	L 0-3	Athens	2010	5-9	L	3-9	Lexington	2008	4/26	L	10-11 (11)	Baton Rouge
2019	3/15	L 1-6	Columbia	2011	4/1	W	6-4	Columbia	2008	4/27	L	3-6	Baton Rouge
2019	3/16	L 7-8	Columbia	2011	4/2	W	4-3 (10)	Columbia	2008	5/21	L	4-5 (10)#	Hoover
2019	3/17	L 2-4	Columbia	2011	4/3	W	4-1	Columbia	2009	3/20	W	7-3	Columbia
2021	4/2	L 3-5	Athens	2012	3/16	L	3-4	Lexington	2009	3/21	L	3-10	Columbia
2021	4/3	W 13-7	Athens	2012	3/17	L	3-4	Lexington	2009	3/22	L	3-11	Columbia
2021	4/4	W 5-1	Athens	2012	3/18	L	3-6	Lexington	2009	5/22	L	1-4#	Hoover
2022	4/8	L 2-3	Columbia	2013	4/20	W	5-2	Columbia	2012	5/19	L	2-5	Columbia
2022	4/9	W 13-7	Columbia	2013	4/20	W	7-6 (11)	Columbia	2012	5/19	W	5-4	Columbia
2022	4/10	L 9-13	Columbia	2013	4/21	W	3-1	Columbia	2012	5/20	L	2-3 (10)	Columbia
* Sou	theastern (Conference Tournamen	t	2014	3/21	L	5-13	Lexington	2013	4/26	L	2-5	Baton Rouge
@ NC	CAA Super	Regional		2014	3/22	L	1-2	Lexington	2013	4/27	W	4-2	Baton Rouge
				2014	3/23	W	8-3	Lexington	2013	4/28	W	4-0	Baton Rouge
Vs. Ken	tucky (59-	-43-0)		2015	3/13	W	10-1	Columbia	2015	5/14	W	10-7	Columbia
H: 34-	14; A: 20-2	26; N: 5-3		2015	3/14	W	4-3	Columbia	2015	5/15	L	2-9	Columbia
Year	Date 1	Result Score	Site	2015	3/15	W	6-4 (10)	Columbia	2015	5/16	L	1-8	Columbia
1959	3/25	L 7-12	Columbia	2016	5/6	W	10-5	Lexington	2017	5/5	W	3-2	Baton Rouge
1959	3/23	W 2-1	Columbia	2016	5/7	L	0-6	Lexington	2017	5/6	L	2-5	Baton Rouge
1964	3/19	W 9-6	Ft. Stewart	2016	5/8	L	4-5 (12)	Lexington	2017	5/7	L	6-7 (10)	Baton Rouge
1967	3/15	W 4-0	Columbia	2017	4/28	L	1-19	Columbia	2017	5/27	L	0-11#	Hoover
1977	3/15	W 14-5	Tampa	2017	4/29	W	5-1	Columbia	2018	4/20	W	11-0	Columbia
1992	5/9	W 11-4	Columbia	2017	4/30	L	4-9	Columbia	2018	4/21	W	11-4	Columbia
1992	5/9	W 4-3 (7)	Columbia	2017	5/24	L	2-7*	Hoover	2018	4/22	W	8-6	Columbia
1992	5/10	W 16-5	Columbia	2017	5/26	W	3-1*	Hoover	2018	5/24	L	4-6 (12)#	Hoover
1993	5/15	W 3-1	Lexington	2018	4/6	L	1-14	Lexington	2019	5/21	L	6-8#	Hoover
1993	5/15	L 2-4 (7)	Lexington	2018	4/7	W	15-1	Lexington	2021	4/15	L	1-5	Baton Rouge
1993	5/16	W 10-8	Lexington	2018	4/8	L	5-10	Lexington	2021	4/17	W	4-2 (7)	Baton Rouge
1994	5/13	L 0-2	Columbia	2019	5/10	W	5-4	Columbia	2021	4/17	W	9-0 (7) T	Baton Rouge
1994	5/14	W 9-8	Columbia	2019	5/11	W	11-3	Columbia				nce Tourna	ment
1994	5/15	L 2-4	Columbia	2019	5/12	L	2-6	Columbia	\$-C	ollege Wo	rld Series		
1994	5/19	L 5-6*	Lexington	2021	5/14	W	12-6	Lexington	17 14			27.0)	
1995	5/12	W 4-3 (10)	Lexington	2021	5/15	W	9-0	Lexington		ssissippi S			
1995	5/13	L 10-12	Lexington	2021	5/16	W W	11-6	Lexington		11; A: 16-			Site
1995	5/14	L 11-22	Lexington	2022 2022	5/13 5/14	w	11-3 7-0	Columbia Columbia	Year 1981	6/4	Result W	Score 6-5\$	Omaha
1995 1996	5/18 5/10	L 2-6* L 3-8	Knoxville	2022	5/14	L W	7-0 1-7	Columbia	1981	5/18	w	6-3\$ 4-1*	Starkville
1996	5/11	L J-8 L 1-6	Lexington Lexington				nce Tourname		1984	5/21	Ľ	9-18*	Starkville
1996	5/12	L 1-0 L 2-4	Lexington	500	litileastern	Connerer	ice rournains		1994	4/8	Ŵ	5-0	Starkville
1997	5/9	L 5-7	Columbia	Vs LSI	J (31-40	-1)			1994	4/9	Ľ	4-6	Starkville
1997	5/10	W 12-5	Columbia			-1) -15-1; N:	4-8		1994	4/10	Ŵ	7-2	Starkville
1997	5/11	L 0-5	Columbia	Year		Result	Score	Site	1995	4/7	Ŵ	6-1	Columbia
1998	5/8	L 7-8 (11)	Lexington	1992	3/21	L	1-4	Columbia	1995	4/8	L	2-3	Columbia
1998	5/9	L 14-15 (10)	Lexington	1992	3/21	L	1-3	Columbia	1995	4/9	W	7-3	Columbia
1998	5/10	W 17-6	Lexington	1992	3/22	L	0-5	Columbia	1996	3/22	W	5-2	Columbia
1999	5/1	L 10-11 (11)	Columbia	1992	5/17	L	3-6#	New Orleans	1996	3/23	L	5-17	Columbia
1999	5/2	L 4-5 (7)	Columbia	1993	3/27	L	3-10	Baton Rouge	1996	3/24	W	6-5 (14)	Columbia
1999	5/2	L 4-7 (7)	Columbia	1993	3/27	L	1-6 (7)	Baton Rouge	1997	3/21	L	3-6	Starkville
2000	4/22	W 15-5	Lexington	1993	3/28	Т	9-9 (10)	Baton Rouge	1997	3/22	W	8-5 (10)	Starkville
2000	4/22	W 11-10 (10)	Lexington	1996	4/5	L	2-15	Columbia	1997	3/23	L	8-11	Starkville
2000	4/23	W 18-6	Lexington	1996	4/7	W	2-0 (7)	Columbia	1997	5/14	L	9-12#	Starkville
2000	5/17	L 4-6*	Hoover	1996	4/7	L	2-4 (7)	Columbia	1998	5/1	L	0-16	Columbia
2000	5/19	W 12-5*	Hoover	1997	4/4	L	8-9	Baton Rouge	1998	5/2	L	4-10	Columbia
2001	5/4	W 11-0	Columbia	1997	4/5	W	8-7	Baton Rouge	1998	5/3	W	6-2 (8)	Columbia
2001	5/5	W 10-0	Columbia	1997	4/6	L	10-11 (7)	Baton Rouge	1998	5/13	L	8-9#	Hoover
2001	5/6	W 12-3	Columbia	1998	5/14	L	0-6#	Hoover	1999	3/19	L	0-13	Starkville
2002	4/26	W 6-4 (10)	Lexington	2000	3/24	L	6-8	Baton Rouge	1999	3/20	W	4-3	Starkville
2002	4/27	W 6-4 (7)	Lexington	2000	3/25	L	6-7	Baton Rouge	1999	3/21	L	6-7	Starkville
2002	4/28	W 12-6 (7)	Lexington	2000	3/26	W	9-7	Baton Rouge	2000	4/7	W	1-0	Columbia
2003	5/2	W 5-4	Columbia	2001	4/6	L	3-5	Columbia	2000	4/8	W	4-3	Columbia
2003	5/3	W 7-2	Columbia	2001	4/7	L	12-5	Columbia	2000	4/9	W	7-6 (11)	Columbia
2003	5/4	W 5-0	Columbia	2001	4/8	W	4-2	Columbia	2001	4/13	W	6-2	Starkville
2004	4/16	L 3-6	Lexington	2002	4/19	L	8-9	Columbia	2001	4/14	L	3-4	Starkville
2004	4/17	L 6-11	Lexington	2002	4/20	W	4-2	Columbia	2001	4/15	L	7-8	Starkville
2004	4/18	W 5-3	Lexington	2002	4/21	W	4-3	Columbia	2001	5/16	L	1-2#	Hoover
2005	5/20	W 9-7	Columbia	2002	5/23	L	3-8#	Hoover	2001	5/19	W	7-6#	Hoover
2005	5/21	W 12-9	Columbia	2002	5/25 5/25	W W	10-8# 5-4#	Hoover Hoover	2001 2002	5/19 3/15	L L	0-1# 4-12	Hoover Starkville
2005 2006	5/22 4/21	W 12-1 L 9-10 (11)	Columbia Lovington	2002 2003	5/25 4/4	W L	5-4# 1-5	Hoover Baton Rouge	2002	3/15	W	4-12 5-3	Starkville
2006	4/21 4/22	L 9-10 (11) L 12-15	Lexington Lexington	2003	4/4	W	8-5	Baton Rouge	2002	3/10	W	9-6	Starkville
2006	4/22 4/23	L 12-15 L 9-12	Lexington	2003	4/5	L W	4-12	Baton Rouge	2002	4/19	W	9-0 4-3	Columbia
2006	4/23 5/24	W 4-2*	Hoover	2003	6/15	W	11-10\$	Omaha	2003	4/19	w	2-1	Columbia
2008	5/4	W 8-1	Columbia	2003	3/19	L	3-6 (11)	Columbia	2003	4/19	Ľ	1-2	Columbia
2007	5/5	L 4-8	Columbia	2004 2004	3/20	W	12-5	Columbia	2005	5/26	L	2-6#	Hoover
2007	5/6	W 13-6	Columbia	2004	3/21	L	7-12	Columbia	2005	4/28	W	11-5	Columbia
2007	3/28	L 3-15	Columbia	2004	6/21	Ŵ	15-4\$	Omaha	2006	4/29	Ľ	2-7	Columbia
2008	3/29	W 13-7	Columbia	2001	4/8	W	3-1	Baton Rouge	2006	4/30	Ŵ	9-7 (11)	Columbia
		··· ··· ·· · · · · · · · · · · · · · ·						-6-					

Gameeck Baseball

0														
Year	Date	Result	Score	Site	Year	Data	Result	Score	Site	Year	Data	Result	Score	Site
2007	3/23	W	20-3	Starkville	1917	4/21	L	6-16	Columbia	2007	6/8	L	6-9@	Chapel Hill
2007	3/24	L	5-6 (12)	Starkville	1918	4/4	W	3-1	Columbia	2007	6/10	W	8-6@	Chapel Hill
2007	3/25	W	8-3	Starkville	1918	4/25	L	2-4	Chapel Hill	2007	6/10	L	4-9@	Chapel Hill
													-	
2008	3/21	W	9-1	Columbia	1919	5/7	L	0-5	Chapel Hill	2013	6/8	L	5-6@	Chapel Hill
2008	3/22	W	4-1	Columbia	1926	4/13	L	2-3	Chapel Hill	2013	6/9	W	8-0@	Chapel Hill
2008	3/23	W	10-3	Columbia	1930	5/7	L	1-3	Chapel Hill	2013	6/10	L	4-5@	Chapel Hill
2009	3/14	L	6-13	Starkville	1942	4/13	L	1-12	Chapel Hill	2016	4/13	L	0-15	Charlotte
2009	3/15	L	3-10	Starkville	1948	4/8	L	6-15	Columbia	2017	4/11	L	5-20	Charlotte
2009	3/15	W	5-4 (7)	Starkville	1949	4/16	L	8-10	Chapel Hill	2018	4/3	L	3-11	Charlotte
2010	4/2	W	10-2	Columbia	1951	5/5	L	3-13	Columbia	2019	4/16	W	5-2	Charlotte
2010	4/3	L	7-8	Columbia	1952	5/2	L	0-10	Chapel Hill	2021	4/6	L	2-3 (10)	Charlotte
2010	4/4	W	14-2	Columbia	1953	4/10	L	1-8	Columbia	2022	4/6	W	15-2	Charlotte
2011	4/22	W	8-2	Starkville	1954	4/9	L	8-13	Chapel Hill	# - NC/	AA Regio	mal		
2011	4/23	Ľ	3-5		1954	4/10	Ĺ					r Regional		
				Starkville				3-12	Chapel Hill	@ - INC.	AA Supe	r Regional		
2011	4/24	W	13-4	Starkville	1955	4/22	L	2-13	Chapel Hill					
2012	4/13	W	7-6	Columbia	1955	5/6	L	8-12	Columbia	Vs. Nor	th Carol	ina A&T	(2-1)	
2012	4/14	W	5-3	Columbia	1956	4/20	L	6-7	Chapel Hill	H: 2-1				
											D .	D 1.	c	C1 .
2012	4/15	W	6-4	Columbia	1956	5/1	L	1-2	Columbia	Year		Result	Score	Site
2013	5/16	L	4-5	Starkville	1957	4/2	L	2-3	Chapel Hill	2018	3/7	W	12-2	Columbia
2013	5/17	W	5-3 (10)	Starkville	1957	4/20	L	1-6	Columbia	2019	3/26	L	0-2	Columbia
2013	5/18	L	2-7	Starkville	1958	4/10	L	3-5	Columbia	2022	5/4	W	9-4	Columbia
										2022	514	vv)-4	Columbia
2013	5/22	L	3-5#	Hoover	1958	4/26	L	0-2	Chapel Hill					
2014	5/21	L	0-12#	Hoover	1959	4/7	W	8-3	Columbia	Vs. Nor	th Floric	da (4-0)		
2015	4/2	L	2-13	Starkville	1959	4/25	L	1-4	Chapel Hill	H: 4-0				
2015	4/3	L	5-7	Starkville	1960	4/16	L	5-6	Chapel Hill	Year	Data	Result	Score	Site
2015	4/4	W	13-7	Starkville	1960	5/10	L	2-3	Columbia	2018	2/20	W	5-2	Columbia
2017	4/14	L	4-7	Columbia	1961	4/29	L	1-11	Chapel Hill	2020	2/25	W	6-5	Columbia
2017	4/15	L	4-5	Columbia	1961	5/11	L	7-9	Columbia	2021	5/5	W	7-6	Columbia
2017	4/16	Ŵ	6-1				Ĺ			2021	4/12	Ŵ	4-2	
				Columbia	1961	5/11		7-9	Columbia	2022	4/12	w	4-2	Columbia
2019	5/16	L	7-24	Starkville	1962	4/28	W	3-2	Chapel Hill					
2019	5/17	L	2-11	Starkville	1962	5/11	W	12-10	Columbia	Vs. Pres	bvterian	ı (48-21-0)	
2019	5/18	W	10-8	Starkville	1962	5/12	W	10-9 (10)	Columbia			3; N: 0-1	,	
													0	0
2021	5/7	L	0-9	Columbia	1963	4/19	L	3-8	Columbia	Year		Result	Score	Site
2021	5/8	L	6-9	Columbia	1963	5/10	L	1-4	Chapel Hill	1901	4/29	W	12-8	Columbia
2021	5/9	W	4-3 (11)	Columbia	1964	4/17	L	6-7	Chapel Hill	1902	5/3	W	12-5	Clinton
						5/8	Ĺ					Ŵ	9-2	
			e Tourname	ent	1964			1-2	Columbia	1903	4/3			Columbia
* - NC	AA Regio	nal			1965	4/10	W	4-3	Columbia	1907	4/20	W	9-0	Columbia
\$ - Col	llege Worl	d Series			1965	5/1	L	4-5 (11)	Chapel Hill	1908	4/25	W	3-2	Columbia
	8				1966	4/16	W	1-0	Chapel Hill	1908	4/27	W	1-0	Columbia
37 36	• (1-	1 1 2 0												
	ssouri (17				1966	4/29	L	0-1 (10)	Columbia	1908	4/30	L	0-6	Clinton
H: 10	-2; A: 5-1	0; N: 2-1			1967	4/8	W	6-5 (17)	Columbia	1921	4/4	W	5-4	Columbia
Year	Date	Result	Score	Site	1967	4/21	L	0-3	Chapel Hill	1923	4/18	W	10-1	Columbia
2013	3/15	W	4-1	Columbia, Mo.	1968	5/3	W	5-2 (11)		1923	4/24	W	3-2 (10)	Clinton
									Chapel Hill					
2013	3/16	W	2-0	Columbia, Mo.	1968	5/3	W	5-2 (7)	Chapel Hill	1924	4/1	W	6-4	Columbia
2013	3/16	L	0-4	Columbia, Mo.	1969	4/19	L	1-5	Chapel Hill	1925	4/7	W	13-3	Columbia
2014	5/9	W	8-2	Columbia, S.C.	1969	5/2	L	4-6 (8)	Columbia	1925	4/22	W	10-8	Clinton
				· · · · · ·										
2014	5/10	W	3-1	Columbia, S.C.	1969	5/2	L	0-10 (7)	Columbia	1927	4/6	L	4-8	Clinton
2014	5/11	W	2-1	Columbia, S.C.	1970	4/10	L	2-7	Columbia	1927	4/12	L	1-5	Columbia
2015	3/20	L	2-3	Columbia, Mo.	1970	5/2	W	6-5 (7)	Chapel Hill	1928	4/3	W	8-2	Columbia
2015	3/21	L	3-4 (10)	Columbia, Mo.	1970	5/2	W			1928	4/14	W	8-5	Clinton
			. ,					2-1 (7)	Chapel Hill					
2015	3/22	W	7-5	Columbia, Mo.	1971	3/26	W	6-2	Columbia	1929	4/8	W	14-3	Columbia
2015	5/19	L	1-5#	Hoover	1971	5/1	W	12-5	Chapel Hill	1930	4/4	W	9-0	Columbia
2016	4/22	W	8-5	Columbia, S.C.	1975	4/3	W	6-3	Chapel Hill	1931	4/14	W	12-1	Columbia
2016	4/23	W	5-1	Columbia, S.C.	1975	4/12	W	5-2	Columbia	1931	4/15	W	10-1	Columbia
2016	4/24	W	9-2	Columbia, S.C.	1976	3/26	L	1-5	Chapel Hill	1932	4/4	W	21-2	Clinton
2017	5/12	W	4-3	Columbia, Mo.	1976	3/27	W	8-4	Chapel Hill	1932	4/4	W	5-4	Clinton
2017	5/13	L	3-5	Columbia, Mo.	1976	4/8	w	3-0	Columbia	1932	5/3	W	22-1	Columbia
2017	5/14	L	3-5	Columbia, Mo.	1977	3/25	L	2-3	Columbia	1932	5/4	W	9-8 (14)	Columbia
2017	5/25	W	10-2#	Hoover	1977	3/26	L	6-9	Columbia	1933	4/13	W	25-5	Columbia
2018	5/11	L	3-5	Columbia, S.C.	1977	4/7	W	3-0	Chapel Hill	1933	4/14	W	14-0	Columbia
2018	5/12	Ŵ	6-3	Columbia, S.C.		3/19	L	3-4	Columbia		5/1	W		Clinton
					1978					1933			8-3	
2018	5/13	W	1-0	Columbia, S.C.	1978	4/14	W	11-3	Chapel Hill	1934	4/11	W	14-2	Clinton
2018	5/22	W	4-2#	Hoover	1978	4/15	L	0-4	Chapel Hill	1934	4/23	W	9-0	Columbia
2019	4/26	Ľ	2-5	Columbia, Mo.	1979	4/1	Ŵ	10-0	Columbia	1935	4/18	W	9-8	Columbia
				,										
2019	4/27	L	0-11	Columbia, Mo.	1979	4/27	L	0-4	Chapel Hill	1935	4/30	L	1-3	Clinton
2019	4/28	L	7-9 (7)	Columbia, Mo.	1980	3/17	W	7-2	Chapel Hill	1936	5/8	L	10-11	Clinton
2021	4/9	L	2-7	Columbia, S.C.	1980	4/7	W	8-5	Columbia	1936	5/12	W	8-7	Columbia
		Ŵ	11-1				L		Columbia		4/19			Clinton
2021	4/10			Columbia, S.C.	1981	3/7		6-8		1937		L	5-8	
2021	4/11	W	13-4	Columbia, S.C.	1981	3/8	W	11-4	Columbia	1937	5/4	L	1-11	Columbia
2022	4/1	W	4-1	Columbia, Mo.	1981	4/28	L	3-4	Chapel Hill	1938	4/4	L	4-5	Clinton
2022	4/2	L	7-8	Columbia, Mo.	1981	4/29	W	10-1	Chapel Hill	1938	4/25	L	2-3 (11)	Columbia
2022	, 4/3	L	3-10	Columbia, Mo.	1984	5/19	W	5-4#	Starkville	1939	4/29	L	7-10	Clinton
# - Sou	ıtheastern	Conference	e Tourname	ent	1986	3/10	L	7-9	Winter Park	1939	5/12	L	1-2 (11)	Columbia
					1986	3/13	W	10-5	Winter Park	1940	4/22	L	6-10	Clinton
Ve No	rth Carol	ina (38-64	4-1)		1988	3/16	Ľ	2-3	Chapel Hill	1940	5/7	Ŵ	6-0	Columbia
		6-35; N:			1988	3/17	L	5-11	Chapel Hill	1941	3/28	L	1-8	Clinton
Year	Date	Result	Score	Site	1998	5/24	L	2-4#	Coral Gables	1941	4/22	W	12-3	Columbia
1903	4/10	Т	9-9 (8)	Columbia	2002	6/1	W	9-6#	Columbia	1942	4/1	L	1-10	Clinton
1903	4/18	L	3-4	Durham	2002	6/2	L	4-8#	Columbia	1942	4/17	W	10-8	Columbia
1905	4/21	L	3-5	Chapel Hill	2002	6/2	W	3-1#	Columbia	1944	5/6	W	7-0	Columbia
1905	4/22	L	8-18	Durham	2003	6/6	W	5-4@	Columbia	1945	5/11	W	3-2	Columbia
1906	4/13	Ĺ	3-16	Chapel Hill	2003	6/7	Ŵ	14-4@	Columbia	1946	4/22	w	14-7	Columbia
1906	4/14	L	0-19	Greensboro	2004	5/11	W	9-4	Ft. Mill	1946	4/26	L	4-11	Clinton
1913	4/25	W	3-2	Chapel Hill	2004	6/5	W	5-2#	Columbia	1947	4/15	L	3-7	Clinton
1915	4/26	L	0-6	Chapel Hill	2004	6/6	W	7-6#	Columbia	1947	4/29	Ĺ	4-6	Kingstree
	-1/20	г	0-0	Shaper r III	1 200T	0/0	vv	/ "0#	Commona	· ·/··/	1141	L	0	migatice

SERIES RESULTS VS. 2023 OPPONENTS



Samaces Baseball

Charleston

1990

4/3

w

13-12

Columbia

1949

4/30

w

Gammerck Baseball

0.														
v	D.	D 1.	c	C *	1 37	D	D 1	0	61	1 37	D	D 1	0	01
Year	Date	Result	Score	Site	Year	Date		Score	Site	Year	Date	Result	Score	Site
1990	4/10	W	5-3	Charleston	2016	3/15	W	12-6	Greenville	2014	5/16	L	3-9	Nashville
1991	4/9	W	11-6	Charleston	2016	5/4	W	4-1	Columbia	2014	5/17	W	6-3	Nashville
1991	4/22	L	1-3	Columbia	2017	5/16	W	6-3	Columbia	2015	4/16	L	0-12	Columbia
	4/2	Ŵ			2019	5/14	Ŵ					Ŵ		
1992			32-5	Columbia				1-0	Columbia	2015	4/17		5-2	Columbia
1992	4/9	W	1-0	Charleston	2022	5/10	L	6-9	Columbia	2015	4/18	W	3-2	Columbia
1993	3/9	L	5-2	Columbia						2016	3/31	L	3-6	Nashville
1993	3/16	W	7-0	Charleston	Ve Ver	derbilt ((1.30.0)			2016	4/1	W	4-0	Nashville
							,							
1994	2/16	W	8-0	Charleston	H: 27-	19; A: 30-	-14; N: 4-0	6		2016	4/2	L	6-10	Nashville
1993	2/22	W	15-2	Columbia	Year	Date	Result	Score	Site	2017	4/6	L	6-7	Columbia
1994	3/23	L	2-3	Charleston	1992	4/18	W	21-1	Nashville	2017	4/7	L	3-5 (13)	Columbia
1994	3/30	W	9-8 (11)	Columbia	1992	4/18	W	7-5 (7)	Nashville	2017	4/8	W	6-1	Columbia
1995	2/12	L	5-9	Charleston	1992	4/19	W	18-7 (8)	Nashville	2017	5/23	W	7-4 (11)*	Hoover
1995	2/21	W	7-3	Columbia	1992	5/14	W	14-1*	New Orleans	2018	4/27	W	8-7	Nashville
1995	3/7	Ŵ	3-1	Charleston	1993	4/24	Ŵ	6-1	Columbia	2018	4/28	Ľ	1-8	Nashville
1995	3/22	W	10-4	Columbia	1993	4/24	W	4-0 (7)	Columbia	2018	4/29	W	10-9	Nashville
1996	3/13	W	13-5	Columbia	1993	4/25	L	7-8	Columbia	2019	5/3	L	11-22	Columbia
1996	3/20	W	4-1	Charleston	1993	5/21	L	7-11*	Columbia	2019	5/5	L	3-9 (7)	Columbia
1997	2/16	W	4-3 (11)	Charleston	1994	4/23	W	8-6	Nashville	2019	5/5	L	2-6 (7)	Columbia
1997	3/26	L	3-5	Columbia	1994	4/23	W	16-6	Nashville	2021	3/19	L	2-3	Nashville
1998	2/15	W	8-3	Charleston	1994	4/24	W	9-7	Nashville	2021	3/20	L	0-5	Nashville
1998	4/14	L	4-8	Columbia	1995	4/21	Ŵ	4-3			3/21	Ŵ	6-5	Nashville
									Columbia	2021				
1999	2/21	W	9-4	Charleston	1995	4/22	W	9-2	Columbia	2022	3/24	L	0-10	Columbia
1999	4/7	W	5-4 (10)	Columbia	1995	4/23	L	0-3	Columbia	2022	3/25	W	8-2	Columbia
2000	2/13	W	4-2	Charleston	1996	4/19	L	6-10	Nashville	2022	3/26	W	8-6	Columbia
														Columbia
2000	4/5	W	6-5	Columbia	1996	4/20	L	10-16	Nashville	* - Sou	theastern	Conference	e Tournament	
2001	4/10	W	12-7	Charleston	1996	4/21	W	8-7 (12)	Nashville					
2001	4/11	W	4-2	Columbia	1997	4/18	L	9-15	Columbia	Vs. Wi	nthrop (2	3-7-0)		
2001	5/25	W	16-0#	Columbia	1997	4/19	W	7-5	Columbia		4; A: 5-2;		C	<i>c</i> :
2002	3/27	L	1-5	Charleston	1997	4/20	W	10-9	Columbia	Year	Date	Result	Score	Site
2002	4/10	W	2-0	Columbia	1998	4/24	W	20-4	Nashville	1980	4/10	L	1-2	Columbia
2003	2/19	Ŵ	7-5	Charleston	1998	4/25	Ŵ	4-3	Nashville	1981	4/6	Ŵ	5-4	Rock Hill
2003	5/14	L	4-7	Columbia	1998	4/26	W	14-5	Nashville	1982	4/18	W	5-0	Columbia
2004	4/21	W	5-2	Columbia	1999	3/26	W	15-8	Columbia	1985	2/28	W	6-2	Columbia
2004	5/12	W	6-1 (10)	Charleston	1999	3/27	W	12-2	Columbia	1986	2/25	W	4-1	Columbia
2004	6/4	W	12-4#	Columbia	1999	3/28	W	3-2	Columbia	1987	4/16	W	18-5	Columbia
2005	3/30	W	4-2	Charleston	2000	4/14	W	14-5	Nashville	1989	2/22	W	6-2	Columbia
2005	4/6	W	9-4	Columbia	2000	4/15	W	2-1	Nashville	1989	3/15	W	17-6	Rock Hill
2006	4/19	W	11-2	Columbia	2000	4/16	W	7-3	Nashville	1990	4/24	W	7-1	Columbia
2006	5/9	W	12-3	Columbia	2001	3/23	W	4-1	Columbia	1991	2/20	W	7-0	Columbia
2007	2/18	L	6-7	Charleston	2001	3/24	W	7-1	Columbia	1992	2/19	W	12-5	Columbia
2007	5/9	W	12-3	Columbia	2001	3/25	W	13-1	Columbia	1992	4/14	L	5-6	Columbia
2008	4/1	W	7-4	Charleston	2002	4/12	W	7-5	Nashville	1992	4/23	W	10-3	Fort Mill
2008	5/13	W	10-2	Columbia	2002	4/13	W	10-1	Nashville	1993	2/28	L	5-6	Rock Hill
2009	3/31	L	5-12	Charleston	2002	4/14	W	20-13	Nashville	1993	3/24	W	14-0	Columbia
		Ĺ		Columbia					Columbia					
2009	4/15		3-5 (11)		2003	3/28	W	2-0		1994	3/22	W	3-2	Columbia
2010	3/30	W	10-1	Columbia	2003	3/29	W	11-7	Columbia	1994	4/26	L	3-5	Fort Mill
2010	4/14	W	10-4	Charleston	2003	3/30	W	8-3	Columbia	1995	5/10	L	1-13	Columbia
2010	6/5	W	9-4#	Columbia	2003	5/23	W	3-2*	Hoover	1996	2/11	L	3-4	Rock Hill
2011	3/30	W	6-4	Columbia	2004	4/2	L	2-6	Nashville	1999	3/23	W	8-5	Rock Hill
2011	4/12	L	0-2	Charleston	2004	4/3	W	6-3	Nashville	2010	5/5	W	14-6	Columbia
2012	3/27	W	7-3	Charleston	2004	4/4	W	10-4	Nashville	2015	3/17	L	5-7 (11)	Columbia
		Ŵ	8-0		2004		Ŵ				2/24	Ŵ	161	
2012	4/10			Columbia		5/30		3-2*	Hoover	2016			16-4	Columbia
2013	3/19	W	9-5	Charleston	2005	4/15	L	3-11	Columbia	2017	3/8	W	8-6	Columbia
2013	4/9	W	6-5	Columbia	2005	4/16	L	2-1	Columbia	2018	2/21	W	15-2	Columbia
2014	4/16	L	8-10	Charleston	2005	4/17	W	7-4	Columbia	2019	2/19	W	8-6	Columbia
2014	5/13	W	10-1	Columbia	2006	5/18	L	7-8	Nashville	2021	2/23	W	12-4	Columbia
2015	3/31	W	2-0	Charleston	2006	5/19	L	6-10	Nashville	2021	3/2	W	19-8	Rock Hill
2015	4/8	W	4-2	Columbia	2006	5/20	W	6-3	Nashville	2022	2/22	W	7-1	Columbia
2016	3/1	Ŵ	6-3	Charleston	2006	5/25	Ľ	1-11 (7)*	Hoover	2022	4/20	Ŵ	5-2	Rock Hill
										1 2022	1/20	vv	5-2	TOUR I IIII
2016	5/17	W	16-4	Columbia	2007	3/30	L	3-4	Columbia	1				
2017	3/7	W	12-5	Columbia	2007	3/31	L	1-12	Columbia	1				
2017	3/28	W	15-1	Charleston	2007	4/1	W	8-2	Columbia	1				
2018	3/20	L	3-4	Columbia	2008	3/14	L	3-4 (13)	Nashville	1				
										1				
2018	4/10	W	12-1	Charleston	2008	3/15	W	16-7	Nashville	1				
2019	3/5	W	9-0	Columbia	2008	3/16	L	4-10	Nashville	1				
2019	3/12	W	10-9	Charleston	2008	5/23	L	5-7*	Hoover	1				
2019		w	10-1	Columbia	2000		Ŵ		Columbia	1				
	3/10					5/1		8-5		1				
2021	3/10	W	11-7	Charleston	2009	5/2	W	14-5	Columbia	1				
2021	3/23	W	8-3	Columbia	2009	5/3	W	11-3	Columbia	1				
2021	4/27	W	9-5	Columbia	2009	5/21	Ľ	4-5*	Hoover	1				
										1				
2022	3/22	. L	3-4	Charleston	2010	4/9	W	3-2	Nashville	1				
# - NO	CAA Regio	nal			2010	4/10	L	2-8	Nashville	1				
	U				2010	4/11	W	2-0	Nashville	1				
V. TT	SC United	(12 1 M			2010	4/15		3-1	Columbia	1				
	SC Upstate						W			1				
	-1; A: 2-0;				2011	4/16	L	4-6	Columbia	1				
Year	Date	Result	Score	Site	2011	4/17	W	5-3	Columbia	1				
2008	4/15	W	14-4	Columbia	2011	5/26	L	2-7*	Hoover	1				
										1				
2009	4/21	W	14-6	Spartanburg	2012	3/30	W	8-3	Nashville	1				
2009	5/12	W	6-3 (7)	Columbia	2012	3/31	L	4-12	Nashville	1				
2009	5/12	W	9-2 (7)	Columbia	2012	4/1	W	6-4 (13)	Nashville	1				
2010	4/20	Ŵ	4-2	Columbia	2012	5/23	L	2-3*	Hoover	1				
										1				
2011	4/5	W	18-2	Columbia	2013	5/3	L	2-3	Columbia	1				
2013	3/12	W	12-3	Columbia	2013	5/4	L	2-5	Columbia	1				
2014	4/23	W	6-1	Columbia	2013	5/23	L	3-4 (10)*	Hoover	1				
				Columbia	2014	5/15	w	4-3 (10)	Nashville	1				
2015	5/10						w	7-1(1)	INASHVIIIC					
2015	5/12	W	17-0	Columbia	2014			- 2 (-*)						

2022 Statistics

Player AVG Belk, B340 Eyster, A318 Wimmer, B312 Sightler, J300 Braswell, M284 Madden, K244 Burgess, C205 (less than 100 ar	G 49 55 51 54 53 51	AB 188 198 221 170 201 201 146	R 43 37 38 35 29 33 28	H 64 69 51 57 49 30	2B 10 10 13 11 9 5 8	3B 1 0 0 2 1 0	HR 6 10 7 15 2 6 5	RBI 38 53 35 31 27 26 25	SLG .500 .520 .466 .629 .378 .368 .363	BB 25 21 15 19 27 14 23	SO 20 55 54 42 54 21 31	SB 11 13 2 3 5 0	
(less that) 100 a LeCroy, T. 253 Vasquez, J. 226 Cino, C. 217 Hornung, C.209 Mahoney, J188 Stone, E184 Valincius, V167 Lambros, E152 Hogan, M137 Messina, C133 Ector, T. 0.07 Cromer, D000 Totals 263 Opponents.263	39 25 12 41 15 46 50 39 17 18 1 5 5	95 31 23 91 16 87 6 33 51 30 15 0 1804 1856	13 6 2 11 5 16 1 3 9 2 3 0 314 321	24 7 5 19 3 16 1 5 7 4 1 0 475 489	5 0 2 0 2 0 0 1 0 0 1 0 0 76 79	0 0 0 0 0 0 0 0 0 0 0 0 5 6	0 1 2 2 0 0 0 1 0 0 0 58 72	11 5 4 11 4 4 1 5 4 1 2 0 287 302	.305 .323 .348 .297 .563 .207 .167 .255 .255 .067 .007 .407 .429	19 3 19 3 10 0 6 9 9 2 1 223 245	24 13 9 23 10 30 3 12 21 21 7 1 438 501	1 0 0 2 0 3 5 0 3 0 50 5 0	
Player ERA Austin, C. 3.17 Sanders, W.3.43 Hall, N. 4.34 Becker, M. 5.21 Gilreath, J. 5.89 Hunter, A. 7.63	5-2 7-3 3-5 2-4 0-3 5-5	APP 27 15 15 21 23 20	GS 15 12 5 1 3	CG 0 0 0 0 0 0 0	SV 2 0 4 1 0	IP 54.0 89.1 76.2 48.1 44.1 48.1	H 52 84 75 44 43 68	R 25 40 41 30 35 44	ER 19 34 37 28 29 41	BB 19 31 31 32 24 13	SO 55 91 78 68 39 39	WP 7 3 11 13 3 9	
(less than 25.0 I Vasquez, J. 4.91 Hicks, J. 5.14 Braswell, M.5.40 Jones, E. 5.68 Sweatt, W. 6.57 Thomas, B. 6.65 Coyne, P. 7.41 Tringali, C. 9.19 Esposito, M.9.72 Weins, C. 11.81	0-0 0-1 1-2 1-1 1-0 1-1 0-0 1-0	4 2 7 6 7 10 17 13 11	0 2 0 6 1 6 0 0 0	000000000000000000000000000000000000000	0 0 3 0 1 0 0 0 0 0	3.2 7.0 5.0 12.2 12.1 23.0 17.0 15.2 8.1 10.2	2 10 7 17 12 29 11 12 12 5	2 4 3 10 18 15 17 10 14	2 4 3 9 17 14 16 9 14	2 4 3 16 25 17 10 13	2 7 9 10 25 21 16 15 13	0 0 0 4 0 6 5 5 3 1	

Sammerch Ba	estall		
2021 Statistics			2020 Statistics
Player AVG G AE Eyster, A. .279 57 215 Allen, B. .276 57 225 Clarke, W. .271 55 207 Sightler, J. .268 52 190 Mendham, D.243 54 185 Burgess, C. .241 48 170 Milone, B. .216 38 116 Callil, G. .193 53 166 (less than 100 at-bats) Gino, C. .286 10 Gino, C. .286 10 7 Heinrich, J. .200 28 91 Satterfield, J213 25 47 Robinson, M154 21 26 Myers, N.<	31 60 50 62 56 54 34 56 29 51 20 46 21 41 24 25 29 32 0 2 0 2 1 4 0 0 2 0 31 467	2B 3B HR RBI SLC BB SO SB 9 1 11 42 .484 20 76 2 13 1 13 42 .516 34 50 12 9 0 23 55 .663 50 73 0 15 1 11 31 .512 13 60 5 11 0 7 31 .437 17 46 2 9 1 2 15 .28 .381 23 54 0 3 0 4 20 .329 9 27 0 9 0 2 10 .345 28 44 1 8 1 2 15 .289 20 50 6 0 0 1 .10 .319 0 17 2 3 0 9	Player AVG Allen, B. .327 Myers, N. .324 Eyster, A. .305 Clarke, W. .286 Callil, G. .271 Beaver, D. .256 Gensheell, N
Player ERA W-L APF Mahoney, J.1.62 3-0 14 Kerry, B. 2.15 5-1 17 Bosnic, J. 2.84 4-2 22 Lloyd, D. 3.07 0-1 23 Sanders, W.3.54 6-3 22 Peters, A. 3.62 4-1 19 Farr, T. 3.87 3-7 16 Jordan, B. 4.58 5-6 15 (less than 25.0 IP) Bennett, J. 0.00 0-2	$\begin{array}{cccccccccccccccccccccccccccccccccccc$	SV IP H R ER BB SO WP 0 33.1 27 7 6 8 39 2 4 54.1 48 14 13 10 84 2 4 50.2 22 19 16 25 78 5 2 41.0 29 16 14 16 42 0 1 53.1 49 23 21 11 54 5 0 32.1 25 16 13 13 45 3 0 83.2 81 40 36 38 90 8 10 0 2.0 3 0 0 3 0 3 0	Farr, T. 1.72 Shook, T. 2.08 Mlodzinski, C.2.84 Tringali, C. 3.38 Kerry, B. 3.60 Lloyd, D. 6.00 (less than 8.0 IP) Bosnic, J. 0.00 Gilreath, J. 0.00 Thomas, B. 0.00
Weins, CJ 1.50 1-1 60 Thomas, B. 3.00 0-0 4 5 6 1 6 1 6 1 6 1 7 1 6 1 7 6 1 1 5 Gilreath, J. 5.01 1-0 15 5 5 6 1 1 5 6 1 <t< td=""><td>3 0 2 0 0 0 0 0 0 0 0 0 0 0 0 0 0</td><td>$\begin{array}{cccccccccccccccccccccccccccccccccccc$</td><td>Sightler, J. 0.00 Lawson, G. 1.50 Tujetsch, T. 2.70 Coyne, P. 4.50 Peters, A. 23.14 Totals 2.81 Opponents5.93</td></t<>	3 0 2 0 0 0 0 0 0 0 0 0 0 0 0 0 0	$ \begin{array}{cccccccccccccccccccccccccccccccccccc$	Sightler, J. 0.00 Lawson, G. 1.50 Tujetsch, T. 2.70 Coyne, P. 4.50 Peters, A. 23.14 Totals 2.81 Opponents5.93
2019 Statistics			2018 Statistics
Clarke, W. 239 19 4 Holladay, J. 238 28 4 Brewer, J. 235 14 1 Jenkins, I. 188 26 6 Beamon, J. 171 24 3 Perez, Q. 169 25 5 Neville, N. 127 32 6	$ 5 29 51 \\ 4 49 61 \\ 9 38 54 \\ 35 54 \\ 32 45 \\ 1 37 38 \\ 5 26 36 \\ 2 1 1 \\ 6 3 11 \\ 2 3 10 \\ 7 0 4 \\ 4 8 12 \\ 5 7 6 \\ 9 14 8 22 \\ 3 3 10 \\ 3 3 8 \\ 3 3 10 \\ 3 3 3 \\ 3 3 8 \\ $	$\begin{array}{c ccccccccccccccccccccccccccccccccccc$	Player AVC Row, J 347 Hopkins, TJ. 345 Tolbert, IT Tolbert, IT 322 Stokes, M. 322 Bride, J. 301 Campbell, N.270 Cortes, C. Cortes, C. 265 Taylor, H. 261 Olson, J. 234 Williams, M.214 Cullen, C. Gless than 100 at- Blair, D. Blair, D. 230 Hogan, R. 216 Streater, M. 167 Jacobsen, K158 Holladay, J.
Sightler, J067 15 3 English, J000 14 Totals .236 56 182 Opponents.266 56 192	2 3 0 6 308 431	0 1 0 2 .133 5 27 0 0 0 0 0.000 4 1 0 95 14 75 284 .427 224 511 52 85 11 46 308 .394 205 488 58	Totals .275 Opponents.243 Player ERA V
Player ERA W-L AP Kerry, B. 2.62 4-1 2 Shook, T. 3.76 3-1 1 Morgan, R. 3.80 4-6 1 Sweatt, W. 4.33 2-3 2 Tringali, C. 5.00 2-4 2 Coyne, P. 5.26 2-1 1 Gilreath, J. 7.00 2-1 1 Lloyd, D. 9.51 3-4 1 Harley, D. 9.58 3-4 2	$\begin{array}{cccccccccccccccccccccccccccccccccccc$	SV IP H R ER BB SO WP 7 58.1 43 17 17 13 65 4 1 38.1 30 18 16 18 49 10 0 87.2 97 49 37 17 70 5 1 43.2 47 26 21 12 31 5 1 66.2 63 43 37 20 59 11 1 25.2 331 5 15 12 35 6 0 27.0 30 25 21 18 24 4 0 29.1 39 35 31 22 33 7 0 41.1 40 46 44 30 52 6	Bridges, S. 1.35 Shook, TJ 2.33 Morris, C. 3.46 Hill, A. 4.12 Gilreath, J. 4.28 Demurias, E.4.87 Chapman, R.4.93 Mlodzinski, C.5.52 Lawson, G. 5.60 Chapman, L5.85 (less than 25.0 IP
Lehman, H. 4.91 0-1 Miodzinski. C.5.91 0-0 Bridges, S. 6.75 2-1 1 Hinson, G. 7.62 1-1 1 Ganopulos, C.9.78 0-0 1	$\begin{array}{cccc} 6 & 0 & 0 \\ 6 & 0 & 0 \\ 1 & 0 & 0 \end{array}$	$ \begin{array}{cccccccccccccccccccccccccccccccccccc$	Stone, C. 0.00 Coyne, P. 3.18 Hinson, G. 3.18 Lomas, H. 7.58 Lee, C. 27.00 Totals 4.413 Opponents5.692

2020 Statisti	ics													
Allen, B3 Myers, N3 Eyster, A3 Clarke, W2 Callil, G2	250	G 16 16 16 16 16 14 14 14	AB 49 59 56 48 39 39 56	R 11 13 14 14 9 8 10 10	H 16 12 18 16 13 10 10 14	2B 3 1 3 0 1 3 1 2	3B 0 2 1 0 0 0 1 1	HR 3 4 8 1 0 1 1	RBI 8 6 12 22 10 4 10 14	SLG .571 .459 .593 .714 .354 .333 .410 .375	BB 11 13 7 8 4 7 7 4	SO 6 11 15 15 12 10 9 6	SB 1 7 0 0 1 0 8 3	
Burgess, C3 Amicangelo, A2 Bowen, B2 Wimmer, B2 Milone, B1 Sightler, J0	508 280 229 220 154 000 272	9 14 15 15 5 16 16	26 25 35 41 13 3 526 510	3 6 6 3 0 111 49	8 7 9 2 0 143 92	3 0 0 1 0 21 15	0 0 0 0 0 5 3	0 2 0 1 0 21 11	2 1 7 2 0 103 47	.423 .400 .400 .220 .462 .000 .451 .286	2 4 5 0 5 1 78 68	5 5 11 12 4 1 122 184	0 2 3 0 0 27 11	
Jordan, B. 1. Farr, T. 1. Shook, T. 2. Mlodzinski, C.2 Tringali, C. 3. Kerry, B. 3.	.38 .60 .00	2-0 3-0 2-1 1-0 2-0 0-2	APP 4 3 6 4 6 8	GS 4 3 0 4 0 2 0	CG 1 0 0 0 0 0 0	SV 0 2 0 0 1 1	IP 21.0 15.2 8.2 25.1 10.2 15.0 9.0	H 7 6 3 25 8 13 8	R 4 4 2 9 5 6 6	ER 4 3 2 8 4 6 6	BB 9528235	SO 32 14 16 22 13 18 13	WP 3 0 1 0 0 2	
Bosnic, J. 0. Gilreath, J. 0. Thomas, B. 0. Sightler, J. 0. Lawson, G. 1. Tujetsch, T. 2. Coyne, P. 4. Peters, A. 23.	.00 .00 .00 .50 .70 .50 .14 .81	2-0 0-0 0-0 0-0 0-1 0-0 0-0 0-0 12-4		0 0 0 0 0 2 1 16 16	0 0 0 0 0 0 0 0 0 0 1 0		6.2 5.2 4.0 2.2 6.0 3.1 8.0 2.1 144.0 135.0	0 4 0 1 2 3 9 3 92 143	0 1 0 1 1 4 6 49 111	0 0 0 1 4 6 45 89	8 0 7 3 8 5 68 78	7 9 5 5 8 5 13 4 184 122	3 0 0 0 4 1 19 13	
2018 Statisti	ics													
Row, J .3 Hopkins, TJ .3 Tolbert, LT .3 Stokes, M3	322	G 57 37 63 50 63	AB 176 119 245 183 229	R 33 31 42 32 40	H 61 41 79 59 69	2B 13 8 11 12 12	3B 0 2 4 1 1	HR 7 2 8 11 4	RBI 25 24 56 44 31	SLG .540 .496 .498 .579 .415	BB 19 19 24 29 34	SO 31 27 30 44 37	SB 0 14 9 1 1	

Player Row, J Hopkins, T.J Tolbert, LT Stokes, M. Bride, J. Campbell, N Cortes, C. Taylor, H. Olson, J. Williams, N Cullen, C. (less than	.322 .301 N.270 .265 .261 .234 A.214 .190	G 57 37 63 50 63 47 62 50 62 60 40	AB 176 119 245 183 229 163 230 165 235 140 116	R 33 31 42 32 40 34 53 23 40 21 14	 H 61 79 59 69 44 61 43 55 30 22 	2B 13 8 11 12 12 3 9 10 20 4 3	3B 0 2 4 1 3 0 0 0 0 0 0	HR 7 2 8 11 4 3 15 9 12 3 3	RBI 25 24 56 44 31 13 44 34 34 36 21 15	SLG .540 .496 .498 .579 .415 .380 .500 .485 .472 .307 .293	BB 19 24 29 34 23 43 18 14 20	SO 31 27 30 44 37 33 32 44 49 28 28	SB 0 14 9 1 7 8 1 3 0 0
Blair, D. Hogan, R. Streater, M Jacobsen, I Holladay, J Totals Opponent	.230 .216 167 <158 077 .275	41 28 9 27 7 63	61 51 6 38 13 2170 2029	13 3 9 1 390 296	14 11 6 1 597 494	2 3 0 1 111 72	0 0 1 0 12 13	2 0 0 0 79 56	7 7 0 2 357 2 75	.361 .275 .167 .211 .154 .447 .375	5 6 1 6 1 276 274	19 10 2 16 7 437 542	2 0 2 0 48 44
Player Bridges, S. Shook, TJ Morris, C. Hill, A. Gilreath, J. Demurias, Chapman, I Mlodzinski, C Lawson, G. Chapman. (less than	E.4.87 R.4.93 2.5.52 5.60 L5.85	2-1 3-0 9-3 7-5 0-1 7-1 1-4 3-6 1-1 3-3	APP 21 21 16 16 24 31 16 19 22 16	GS 0 16 16 3 1 6 7 0 14	CG 0 0 0 0 0 0 0 0 0 0 0	SV 5 0 0 1 3 0 1 3 0	IP 33.1 27.0 83.1 83.0 40.0 64.2 38.1 45.2 27.1 60.0	H 27 32 71 55 39 70 25 47 26 60	R 7 9 37 39 23 36 22 30 19 41	ER 5 7 32 38 19 35 21 28 17 39	BB 9 15 31 55 18 30 24 21 10 34	SO 25 27 87 101 44 51 36 43 26 55	WP 1 0 8 5 7 4 7 5 5

YEAR-BY-YEAR STATISTICS	Gemeend	3 Baseball
2017 Statistics	2015 Statistics	
Player AVG G AB R H 2B 3B HR RBI SLG BB SO SB Olson, J. .294 58 221 37 65 10 1 6 27 430 13 41 4 Cortes, C. .286 50 168 27 48 9 1 12 41 .565 22 27 5 Drobert, LT .284 56 204 24 58 6 1 3 32 .368 14 19 2 Bride, J. .282 60 216 33 61 12 2 5 32 .426 22 28 3 Cullen, C. .276 34 105 19 29 5 0 5 18 .467 12 27 1 Hopkins, TJ.258 52 190 37 49 11 2 .50 1 <th>$\begin{array}{cccccccccccccccccccccccccccccccccccc$</th> <th>SLG BB SO SB 635 39 27 11 482 32 42 13 500 32 18 8 322 35 32 13 298 16 25 3 395 9 41 0 319 38 49 5 296 7 13 2 250 8 22 1 246 11 29 1 500 0 0 0 338 11 25 1 232 5 8 4 256 3 24 0 167 5 8 1 154 1 8 0 111 2 0 0 0 000 0 0 0 0 377 206 456 48 </th>	$\begin{array}{cccccccccccccccccccccccccccccccccccc$	SLG BB SO SB 635 39 27 11 482 32 42 13 500 32 18 8 322 35 32 13 298 16 25 3 395 9 41 0 319 38 49 5 296 7 13 2 250 8 22 1 246 11 29 1 500 0 0 0 338 11 25 1 232 5 8 4 256 3 24 0 167 5 8 1 154 1 8 0 111 2 0 0 0 000 0 0 0 0 377 206 456 48
PrayerC.K. WLAPPC.S.C.G.S.VPNKEBBS.OWPSchmidt, C. 1.34 $4-2$ 990060.14115918705Bowers, C. 1.74 $5-1$ 2500441.11910816485Johnson, T. 2.39 $1-2$ 1901026.1209715402Reagan, J. 2.726-22700256.149211719511Hill, A3043-614140077.056292639873Crowe, W3416-515150092.189453531906Morris, C3663-210100039.13719168477Scott, R3911-22430353.047242322432Lee, C5862-11330027.225181811224Parke, J.8.5372-01320023.02617159193Haswell, T. 9.000-03002.0022642Bridges, S. 11.450-08		ER BB SO WP 18 19 35 0 38 14 86 6 14 21 32 7 16 11 18 5 25 10 34 3 17 19 44 4 31 20 55 5 28 19 59 5 21 22 27 3 0 10 10 1 0 3 1 0 3 27 7 7 4 4 7 9 1 4 7 9 1 4 18 10 1 0 3 1 10 2 7 7 4 4 7 9 1 4 1 8 0 1 16 5 3 27 206 456 53 237 206 <td< td=""></td<>
Player AVG G AB R H 2B 3B HR RBI SLG BB SO SB	2014 Statistics	274 235 374 41
Cone, G. .363 59 215 53 78 13 2 4 30 .498 45 26 7 Hopkins, TJ. 322 43 121 25 39 5 1 1 26 .605 14 37 8 Imorgon-Williams, D.321 64 240 58 77 17 3 8 15.17 38 51 18 Destino, A321 60 234 40 75 14 0 10 59 .509 19 45 2 Mooney, M314 62 204 38 64 10 0 1 29 .577 23 20 4 Stokes, M304 31 102 16 31 5 0 1 12 .382 7 29 5 Bride, J. .283 63 226 41 64 12 0 2 32 .363 23 39 8 Jones, J. .269 60 151 23 37 5	Player AVG G AB R H 2B 3B HR RBI Martin, K. .336 62 244 35 82 11 0 5 38 . Greiner, G. .311 60 212 39 66 13 0 8 50 . Bright, C. .311 44 161 25 50 11 0 0 24 . Pankake, J. .303 58 221 52 67 11 0 5 31 . Schrock, M299 35 127 26 38 5 1 5 20 . English, T. .284 62 215 30 61 9 1 1 25 . Mooney, M274 58 215 32 59 10 1 0 22 . Arendas, DC.271 55 177 32 48	SLG BB SO SB 443 22 28 2 486 29 39 0 379 9 30 4 421 30 21 4 472 11 21 4 349 18 46 21 330 28 30 2 373 26 27 1 295 12 17 4 288 26 26 4
Grosvenor, R.357 14 14 1 5 1 0 0 2 429 1 5 0 Blair, D. .250 22 28 8 7 2 0 0 4 .321 1 9 1 Williams, M240 18 25 3 6 1 0 2 .520 2 7 1 Taylor, H. .226 15 31 2 7 2 0 0 4 .290 3 8 2 Scolamiero, C.206 42 34 6 7 0 0 0 5 .206 4 9 2 McIlwain, B.100 8 10 0 1 0 0 1 .100 0 4 0 Totals .291 64 642 642 484 74 5 44 219 .328 213 619 47 Player ERA W-L APP GS CG SV IP H R ER	Pike, W. .333 14 18 1 6 0 0 0 3 . Koch, L. .286 20 28 2 8 1 0 0 1 . <td></td>	
Reagan, J.2.08 $3-2$ 290011 56.1 34 141320 50 2Johnson, T. 2.42 $3-2$ 29119 52.0 34 15 14 8 59 2Scott, R.2.56 $4-1$ 29002 45.2 41 15 13 15 31 2Webb, B. $3.0910-6$ 18 17 00 102.0 80 43 35 48 128 14 Schmidt, C. 3.40 $9-5$ 18 17 20 111.1 107 50 42 27 129 3 Hill, A. 5.57 $7-0$ 141400 66.1 49 26 26 28 72 7 Widener, T. 4.20 $4-2$ 17 900 55.2 54 30 26 16 68 1 (less than 25.0 IP) 7 200 13.1 5 3 8 15 1 Anderson, K.O.00 $0-0$ 300 27.0 6 4 3 15 15 2 Bowers, C. 2.03 $1-0$ 7 2 0 0 13.1 5 3 8 15 1 Haswell, T. 3.10 $2-0$ 11 1 0 0 7.0 6 4 3 21 11 2 Cropper, C. 5.14 $0-0$ 5 2 </td <td></td> <td>ER BB SO WP 1 4 21 0 4 17 44 1 9 12 59 4 8 15 38 0 9 8 31 0 28 10 58 3 38 29 95 2 0 3 5 1 0 2 3 0 0 10 18 2 6 11 19 2 5 4 8 1 11 11 15 19 266 242 345 42</td>		ER BB SO WP 1 4 21 0 4 17 44 1 9 12 59 4 8 15 38 0 9 8 31 0 28 10 58 3 38 29 95 2 0 3 5 1 0 2 3 0 0 10 18 2 6 11 19 2 5 4 8 1 11 11 15 19 266 242 345 42

Samwords Baseball	YEAR-BY-YEAR STATISTICS
2013 Statistics	2011 Statistics
Player AVG G AB R H 2B 3B HR RBI SLC BB SO SB Dantzler, LB.322 61 214 46 69 16 1 15 53 617 42 50 2 Pankake, J. 311 62 238 40 74 9 1 11 42 46 29 29 7 Greiner, G. 298 47 20 32 61 10 2 4 38 424 24 28 5 Bright, C. 288 52 177 27 51 11 1 4 22 429 4 32 2 English, T. .283 54 166 30 47 11 3 1 25 404 21 46 9 2 6 39 419 36 23 14 Saiko, G. 263 52	$\begin{array}{c ccccccccccccccccccccccccccccccccccc$
$ \begin{array}{cccccccccccccccccccccccccccccccccccc$	Rosenberg, D.500 2 0 1 0 0 0 1 500 0 0 0 Rosenberg, D.500 2 0 1 0 0 0 1 500 0 0 0 Brodzinski, G.333 10 12 3 4 0 0 0 2 .333 0 1 0 Neff, S. .254 23 71 11 18 7 0 5 7 .563 2 20 0 Payne, E. .250 9 8 2 2 1 0 0 .3755 0 2 0 Roth, M. .200 11 15 3 3 1 0 0 4 .267 4 5 0 Anderson, D191 21 47 10 9 4 0 0 5 .277 6 14 1 Harrington, P000 3 3 0 0 0 0 0 0 0 0 0
Player ERA W-L APP GS CG SV IP H R ER BB SO WP Webb, T. 1.47 3-3 32 0 0 17 43.0 33 9 7 14 60 2 Montgomery1.486-1 13 13 1 0 79.0 64 19 13 18 60 3 Westmoreland2.327-4 29 0 0 3 66.0 52 22 17 15 62 1 Belcher, N. 2.38 7-5 17 17 2 0 107.0 108 39 31 16 95 3 Sullivan, P. 2.84 2-0 19 0 0 1 25.1 31 11 8 11 23 1 Wynkoop, J.3.09 7-3 17 11 0 0 64.0 70 28 22 15 42 4 Beal,	$ \begin{array}{cccccccccccccccccccccccccccccccccccc$
Satterfield, A.0.000-0 1 0 0 0.2 0 0 0 1 0 Knab, J. 3.86 0-0 3 0 0 2.1 3 1 1 1 2 0 Fiori, V. 3.92 1-0 14 0 0 2.22 10 9 4 21 1 Seddon, J. 4.50 1-1 13 5 0 0 18.0 25 16 9 9 20 1 Britt, C. 5.12 2-0 11 2 0 1 19.1 24 12 11 3 10 1 Koumas, F. 8.35 0-0 1 0 18.1 21 17 17 13 16 3 Thomason81.00 0-0 1 0 0 0.1 4 3 1 0 Totals 3.0243-20 63 63 3 22 561.0 540 234 188 147 485 24 Opponents5.1920-43	Burrell, A. 0.00 0-0 2 0 0 0.1 1 0 0 0 0 Sullivan, P. 1.35 2-0 10 2 0 1 20.0 14 5 3 9 21 1 Harper, B. 5.40 1-0 22 1 0 1 18.1 17 12 11 17 18 5 Casey, W. 6.75 0-0 3 0 0 2.2 1 2 2 3 0 Munson, L. 7.71 0-0 11 0 0 7.0 12 7 6 2 5 1 Totals 2.4555514 69 69 5 8 590.1 681 419 364 288 402 46 2010 Statistics J 23 619.2 511 619 28 402 46
2012 Statistics Player AVG G AB R H 2B 3B HR RBI SLG BB SO SB Walker, C. .321 67 240 48 77 12 2 11 55 .525 51 24 3 English, T. .298 69 248 43 74 6 4 0 23 .355 14 71 12 Marzilli, E. .284 69 268 51 76 14 4 2 32 .388 30 57 13 Pankake, J. .264 66 239 42 63 15 3 2 27 .377 31 40 3 Dantzler, LB.262 69 263 37 69 15 0 10 48 433 30 37 0 Vergason, C.258 24 17 33 8 0	Player AVG G AB R H 2B 3B HR RBI SLG BB SO SB Bradley, J. .368 67 242 56 89 12 1 13 60 .587 41 37 7 Thomas, B. 31 47 139 37 46 13 1 8 30 .612 14 33 3 Walker, C. .327 61 226 35 74 12 2 9 51 .518 18 18 2 Marthews, A307 64 189 30 58 12 2 7 31 .503 25 42 7 Jones, J. .300 47 10 21 33 7 0 8 29 .582 22 14 0 Eders, K. .281 61 185 26 52 9 1 3 32
	Marzilli, E. 385 63 91 30 35 8 0 3 12 571 17 20 8 Royal, R. .333 2 3 1 1 0 0 0 1 .333 0 2 0 Beary, R. .276 44 98 18 27 3 1 1 4.357 4 21 3 Bangs, P. .267 28 60 10 16 6 0 3 18 .517 9 19 1 Roth, M. .111 9 9 2 1 0 0 1 1.444 4 3 0 Celek, B. .000 8 2 0 0 0 0 0 0.000 1 4 4 0 Ashmore, A000 5 3 0 <
Player ERA W-L APP GS CG SV IP H R ER BB SO WP Webb, T. 1.56 6-1 39 0 0 3 57.2 44 12 10 18 58 3 Belcher, N. 2.12 4-2 19 2 0 2 29.2 22 7 7 13 35 1 Roth, M. 2.43 9-1 20 20 1 0 137.0 101 41 37 41 93 5 Holmes, C. 3.05 7-2 16 16 0 0 79.2 66 30 27 17 65 3 Price, M. 3.48 5-5 28 5 0 13 77.2 55 32 30 10 57 2 Beal, E. 3.81 4 0 3 28.0 31 19 15	$ \begin{array}{cccccccccccccccccccccccccccccccccccc$
Privette, H. 1.86 1-0 15 0 0 9.2 9 2 2 2 14 1 Seddon, J. 2.76 2-0 9 3 0 1 16.1 9 5 5 6 13 2 Westmoreland2.862-1 7 4 0 0 22.0 20 7 7 4 14 1 Sullivan, P. 3.52 0-0 13 1 0 0 23.0 25 9 9 11 16 2 Munson, L. 4.50 0-0 11 0 0 8.0 8 4 4 2 8 0 Thomason, D.9.00 0-0 2 0 0 0.2 1 1 1 1 0 Fiori, V. 13.50 0-0 2 0 0 0.2 1 1 1 2 0 Totals 2.9749-20 69 69 4 10 605 351 290 280 469 50	Propst, J. 0.00 0-0 2 0 0 1.0 1 0 0 0 2 0 Sullivan, P. 1.50 0-0 7 0 0 6.0 7 4 1 4 7 2 Neff, S. 4.11 2-1 17 1 0 0 15.1 16 8 7 8 16 1 Revan, J. 4.85 1-0 9 1 0 0 13.0 8 8 7 13 20 1 Bangs, P. 5.27 1-0 14 0 0 0 13.2 7 8 8 9 21 1 Burrell, A. 13.50 0-0 2 0 0 2.2 6 4 2 1 0 Totals 3.4554-16 70 70 5 16 635.2 527 285 243 220 625 20 Opponents6.1616-54 70 70 1 9 610.1 734 499 4

YEAR-BY-YEAR STATISTICS		Gamecock Baseball
2009 Statistics	2007 Statistics	
Player AVG G AB R H 2B 3B HR RBI SLG BB SO SB Mack, D. .361 63 255 57 92 14 3 14 60 .604 38 56 7 Bradley, J. .349 63 255 69 89 11 2 11 46 .537 34 31 8 Merrifield, W.340 63 268 67 91 16 3 11 49 .545 23 36 15 Bangs, P. .328 40 119 19 39 12 0 5 36 .555 11 30 0 Dalles, J. .324 55 185 39 60 7 0 15 47 .655 15 8 35 4 Haney, B. .291 63 227 45 66 14 1	Player AVG G AB R H 2B Darnell, J. .331 64 239 61 79 7 Disher, P. .328 64 235 40 77 16 Jones, T. .318 66 261 68 83 14 Kline, T. .317 63 227 48 72 19 Smoak, J. .315 66 260 64 82 16 Lail, H. .291 50 172 46 50 9 Crisp, A. .283 64 226 44 64 3 Havens, R. .274 65 234 38 64 12 Hurst, C. .265 50 117 33 31 6 Ciless than 100 at-bats) E 3 4 0 6 25 5 Martin, D. .279 27 43 8 12 3	$\begin{array}{cccccccccccccccccccccccccccccccccccc$
Player ERA W-L APP GS CG SV IP H R ER BB SO WP Brown, J. 3.35 3-0 12 8 0 0 48.1 48 23 18 23 35 2 Roth, M. 4.22 1-1 16 2 0 32.0 31 18 15 13 28 1 Westmoreland4.244-2 13 6 0 0 46.2 40 29 22 32 46 5 Cooper, B. 4.50 9-4 17 16 3 0 86.0 100 45 43 29 65 2 Farotto, A. 496 4-2 20 0 0 72.2 25 18 18 25 37 1 Dyson, S. 5.21 9-4 16 15 2 0 102.0 92 42 29 4 3		IP H R ER BB SO WP 49.0 31 19 17 21 60 1 42.2 31 21 16 17 54 0 96.0 81 44 37 45 105 5 65.1 56 31 26 32 64 5 66.2 88 44 37 18 74 7 310 26 14 14 14 45 7 60.1 65 32 30 23 444 3 55.0 64 35 30 19 41 4 439.2 42 26 23 18 47 5 5.0 0 0 0 7 7 1 12.1 9 5 1 3 10 0 7.1 8 2 2 10 1 <
2008 Statistics	Player AVG G AB R H 2B	3B HR RBI SLG BB SO SB
Player AVC C AB R H 2B 3B HR RB SLC BB SO SB Smoak, J. 383 63 235 63 90 19 0 23 72 757 57 28 1 Havens, R. 359 63 248 76 89 13 2 18 57 645 58 44 1 Merrifield, W.326 62 236 58 77 9 1 3 26 411 24 27 11 Darnell, J. 306 63 255 52 78 13 0 19 81 580 39 46 3 Disher, P. .297 63 236 34 70 10 0 19 57 581 29 72 0 Crisp, A. .260 52 186 22 55 5 0 2 33	$\begin{array}{cccccccccccccccccccccccccccccccccccc$	$ \begin{array}{cccccccccccccccccccccccccccccccccccc$
Opponents.261 $63\ 2156$ $309\ 562$ $72\ 8\ 62\ 284\ .388\ 212\ 499\ 59$ PlayerERAW-LAPPGSCGSVIPHRERBBSOWPGodwin, N. 3.14 $7-3\ 15\ 13\ 0\ 0\ 91.2\ 73\ 36\ 32\ 23\ 84\ 4$ 0 $91.2\ 73\ 36\ 32\ 23\ 82\ 53\ 75\ 75\ 75\ 75\ 75\ 75\ 75\ 75\ 75\ 75$	(less than 25.0 IP) Taylor, D. 000 0-0 1 0 0 Gregory, J. 0.00 0-0 2 0 0 Todd, B. 4.63 0-0 10 0 0 Todd, B. 4.63 0-0 10 0 0 Valdes-Fauli4.76 1-0 12 0 3 Jeffords, J. 5.79 0-1 18 1 0 0 Luczak, D. 5.79 2-0 9 0 0 0 Brown, K. 6.00 0-1 10 0 0 0 Disher, P. 9.00 0 0 0 0 0 Totals 4.6041-25 66 66 3 11 5	1592456.488256377241360314.393241534301PHRERSOKWP 34.0 22121011475 57.2 62302532655 54.2 5731232151588.27843392376580.16638374266325.02614121624349.15831301029262.27249392455625.1351919112551.01000000.20020011.196647331.19664017.218151701090.15833433022415345374.271148741425637764

Samwerk Baseball	YEAR-BY-YEAR STATISTICS
2005 Statistics	2003 Statistics
Player AVG G AB R H 2B 3B HR RBI SLG BB SO SB Pearce, S. .358 58 229 50 82 16 0 21 63 .703 23 23 2 Campbell, M315 64 251 56 79 16 5 8 42 .514 20 34 8 Willard, J. .315 55 178 23 56 11 2 6 30 .500 16 44 0 Gregg, D. .301 62 193 38 58 9 2 1 19 .383 9 43 13 Tolleson, S. .296 64 243 53 72 14 2 6 46 .444 36 41 20 Brown, C. .274 45 18 21 35 5 1 6 24	Player AVG G AB R H 2B 3B HR RBI SLG BB SO SB Buscher, B. 393 67 270 55 106 19 2 15 66 644 24 32 5 Harris, J. 355 66 276 57 98 14 1 4 33 457 5 15 6 Powell, L. 339 67 245 46 83 23 0 10 61 555 46 48 3 Melillo, K. 317 65 227 59 72 16 0 12 43 546 41 54 6 Coutlangus, J.317 67 224 47 71 10 2 3 24 420 28 48 14 Triplett, B. 311 65 235 39 73 14 1 74 488 <t< th=""></t<>
Player ERA W-L APP GS CG SV IP H R ER BB SO WP Hempy, A. 2.63 2-1 11 6 0 0 27.1 19 9 8 22 18 2 Marsh, B. 2.87 4-3 28 0 0 111 31.1 30 16 10 10 32 1 Rawl, A. 3.20 9-6 18 18 1 0 115.1 121 53 42 23 94 6 McCamie, Z.350 9-4 18 17 1 0 122.1 13 49 5 37 108 6 Cruse, A. 3.54 1.0 1 2 0 2 63.0 63 30 29 21 49 5 Pelzer, W. 4.34 1-2 18 7 0 2 63.0 29 17 17 10 <td< th=""><th>Opponents.258 67 2228 268 575 86 7 43 240 .361 194 478 35 Player ERA W-L APP GS CG SV IP H R ER BB SO WP Marchbanks2.7315-3 21 19 3 0 135.1 148 49 41 25 97 4 Lalor, C. 2.90 5-0 12 8 0 0 40.1 40 15 13 8 31 2 Hernandez, C.332 5-5 25 5 3 2 84.0 76 35 31 27 52 0 Gampbell, M.3.48 6-4 21 13 0 2 82.0 68 38 32 47 82 10 Rawl, A. 3.84 6-3 21 3 1 6 61.0 50 28 52 32 98 8<</th></td<>	Opponents.258 67 2228 268 575 86 7 43 240 .361 194 478 35 Player ERA W-L APP GS CG SV IP H R ER BB SO WP Marchbanks2.7315-3 21 19 3 0 135.1 148 49 41 25 97 4 Lalor, C. 2.90 5-0 12 8 0 0 40.1 40 15 13 8 31 2 Hernandez, C.332 5-5 25 5 3 2 84.0 76 35 31 27 52 0 Gampbell, M.3.48 6-4 21 13 0 2 82.0 68 38 32 47 82 10 Rawl, A. 3.84 6-3 21 3 1 6 61.0 50 28 52 32 98 8<
2004 Statistics	Player AVG G AB R H 2B 3B HR RBI SLG BB SO SB Peters, Y. .377 72 281 81 106 22 0 29 95 .765 46 37 6
Player AVG G AB R H 2B 3B HR RBI SLG BB SO SB Pearce, S. .346 70 266 60 92 18 0 21 70 650 30 41 4 Powell, L. .330 70 270 66 89 17 1 19 66 611 47 42 2 Gregg, D. .325 69 228 33 74 11 10 26 .382 14 36 14 Tolleson, S. .316 52 196 40 62 14 1 4 25 .459 19 38 7 Campbell, M312 70 269 45 84 14 2 14 533 35 5 Melillo, K. .300 55 180 45 54 7 1 9 36 .500 13	Meyer, D. 357 72 2301 61 61 62 67 53 46 57 39 Meyer, D. 355 75 394 87 120 22 5 6 40 512 28 57 39 Thomas, S. 355 75 294 56 95 20 6 14 64 575 25 32 1 Gonce, G. 305 73 279 47 85 14 1 16 55 534 22 56 0 Harris, J. 292 74 302 49 89 18 2 53 5417 14 31 11 Powell, L. 292 74 274 49 80 17 0 12 53 485 25 59 2 Melilo, K. 280 58 157 36 44 12 0 3 15 414 24 20 4 Dyson, T. 268 75 284 51 76
Player ERA W-L APP GS CG SV IP H R ER BB SO WP Blackwell, C.2.57 4-3 37 0 0 20 63.0 52 20 18 14 80 4 Campbell, M.3.0510-6 22 19 3 0 124.0 99 52 42 38 145 8 McCamie, Z.3.10 7-0 21 5 0 0 58.0 48 21 20 10 49 2 Horsonie, Z.3.10 7-0 21 5 0 0 58.0 48 21 20 10 49 2	Campbell, M.2.43 4-2 21 3 0 0 37.0 26 18 10 31 44 7 Taylor, B. 2.63 6-1 37 4 1 21 85.2 78 26 25 44 79 5 Rawl, A. 3.89 7-2 28 3 1 2 71.2 84 42 31 23 69 5 Bondurant, S.4.30 7-4 21 14 2 1 96.1 96 47 46 34 62 7 Marchbanks498 9-4 19 18 0 0 99.1 109 67 55 26 71 4
Hempy, A. 3.27 3-1 25 4 1 1 52.1 38 23 19 14 49 2 Donald, C. 3.32 2-0 22 2 0 1 40.2 48 17 15 8 37 4 Buckner, B. 3.32 7-2 15 14 0 0 84.0 77 38 31 23 105 12	Spigner, C. 5.08 7-0 26 9 0 79.2 83 48 45 41 82 1 Bell, G. 5.15 10-3 21 19 1 0 110.0 117 69 63 46 91 18 (less than 25.0 IP)
Fletcher, J. 3,40 6-1 18 6 0 1 55.2 50 22 21 13 59 4 Rawl, A. 4.28 13-4 20 19 1 0 122.0 135 64 58 17 98 3 (less than 25.0 IP) Rollins, H. 0.00 0-0 5 0 0 3.2 4 0 0 1 2 1 Luczak, D. 0.00 0-0 1 0 0 1.0 0 0 1 2 1 Reeves, Z. 6.75 0-0 3 0 0 1.1 1 1 0 3 0 Gregory, J. 6.75 0-0 2 0 0 1.1 1 1 0 4 1 Cruse, A. 10.12 0-3 0 0 2.2 4 3 2 3 0 Totals 3.4053-17 70 70 5 24 627.0 571 270 237 150 660	$ \begin{array}{cccccccccccccccccccccccccccccccccccc$

2001 Statistics					1999 Statistics
Player AVG G AB Floyd, M. .350 61 200 Gonce, G. .328 61 204 Jeffcoat, B. .329 68 243 Meyer, D. .303 69 274 Whittaker, T294 68 238 Dees, B. .286 55 203 McBeth, M. 280 69 279 Kelly, T. .259 58 166 Plummer, C259 63 170 (less than 100 at-bats) Melillo, K. .333 9	R H 33 70 51 69 50 80 54 70 45 58 58 78 40 43 27 44 3 2	2B 3B HR 11 1 3 18 2 9 16 1 16 12 2 7 14 0 21 6 0 13 21 1 17 9 1 9 6 0 6 1 0 0	RBI SLG BB 28 .460 18 35 .578 24 54 .601 23 37 .438 35 74 .618 24 40 .507 21 58 .545 29 30 .488 32 31 .400 15 0 .500 2	SO SB 30 10 46 6 40 8 45 20 37 1 55 7 61 12 41 4 48 6 1 1	Player AVC G AB R Poe, A. .383 57 206 45 Roberts, B. .353 58 221 79 Dyson, T. .329 48 146 24 Janowicz, N324 55 204 61 Angolini, T. .307 57 199 26 Nelson, S. .305 54 141 25 Jaffcoat, B. .278 54 169 26 Rios, M. .276 49 156 25 Lambert, J. .267 58 161 34 (less than 100 at-bats) Smith, D. .273 21 11 2
Riddle, M. 293 24 Brown, S. .288 25 52 Adler, T. .243 13 37 Thomas, S. .217 33 23 Bono, C. .200 17 25 Dyson, T. .186 49 97 Powell, L. .169 39 77 Peters, Y. .148 21 27 Stamper, J. .000 6 4 Nix, S. .000 3 1 Totals .286 69 2352 Opponents.241 69 2252	4 7 16 15 6 9 10 5 3 5 10 18 15 13 4 4 1 0 0 0 0 0 484 673 273 555	1 0 0 4 0 1 0 0 1 1 0 1 2 0 1 4 0 3 1 0 1 4 0 3 1 0 2 0 0 0 0 0 0 0 0 0 0 0 0 0 0 0 0 0 0 0 0 0 0 0 0 0 0 0 0 0 0 0 0 0 0 0 0 0 0 0 0 0 0 0 0 0 0 0 0 0 0 0 0 0 0 0 0 0 0 0 0 <td>$\begin{array}{cccccccccccccccccccccccccccccccccccc$</td> <td>3 0 13 6 8 0 5 0 9 0 14 1 22 0 7 0 3 0 0 0 0 0 488 82 545 36</td> <td>McBeth, M. 267 52 90 19 Walker, M. 259 24 27 10 Knox, Mic 259 33 58 9 Collins, C. 215 32 65 5 Kelly, T. 178 22 45 9 Whittaker, T.150 18 60 5 Bravo, R. 000 1 1 0 Totals .300 58 1960 404 5 Opponents.268 58 2036 313 5 Player ERA W-L APP GS Bouknight, K.3.86 7-4 18 17 Pomar, J. 3.86 3-4 26 0</td>	$\begin{array}{cccccccccccccccccccccccccccccccccccc$	3 0 13 6 8 0 5 0 9 0 14 1 22 0 7 0 3 0 0 0 0 0 488 82 545 36	McBeth, M. 267 52 90 19 Walker, M. 259 24 27 10 Knox, Mic 259 33 58 9 Collins, C. 215 32 65 5 Kelly, T. 178 22 45 9 Whittaker, T.150 18 60 5 Bravo, R. 000 1 1 0 Totals .300 58 1960 404 5 Opponents.268 58 2036 313 5 Player ERA W-L APP GS Bouknight, K.3.86 7-4 18 17 Pomar, J. 3.86 3-4 26 0
Player ERA W-L APP Gronkiewicz1.31 2-1 36 Price, B. 2.95 6-1 26 Adler, T. 3.24 1-0 19 Taylor, B. 3.30 5-4 27 Bell, G. 3.46 10-5 20 Marchbanks3.63 7-1 15 Bouknight, K3.99 10-4 23 Spigner, C. 4.08 7-4 17 (less than 25.0 IP) Wesley, J. 0.00 0-0 3 MacLane, T.2.13 1-0 9 Grater, C. 2.84 0-0 7 Whetstone, S.3.38 0-0 3 3 Bondurant, S.4.76 0-0 9	GS CG 0 0 0 0 0 0 0 0 0 0 0 0 0 0 0 0 1 1 1 0 0 1 3 1 6 1 1 0 0 2 0	SV IP H 19 61.2 31 0 36.2 31 0 25.0 23 1 62.2 59 0 101.1 99 0 57.0 55 2 124.0 127 0 90.1 77 0 2.1 2 0 12.2 6 0 6.1 5 0 2.2 1 0 11.1 11	R ER BB 13 9 23 16 12 30 9 9 13 26 23 19 51 39 42 25 23 15	SO WP 77 1 44 2 30 3 56 2 74 6 104 10 70 8 4 0 9 1 6 1 4 0 8 1	Spigner, C. 4.46 3-0 13 9 Barber, S. 4.87 4-5 25 0 Hunt, J. 4.94 3-0 10 4 Bauer, P. 5.09 5-3 17 13 Hadden, R. 5.15 7-4 17 14 Gronkiewicz5.24 1-2 2 0 Vilson, M. 0.00 0-0 1 0 Proce, B. 1.50 1-1 10 0 Poston, J. 4.95 1-1 14 0 Kondro, B. 8.31 0-0 7 0 Bates, N. 16.88 0-0 4 1 Totals 4.6835-23 58 58 Opponents6.2523-35 58 58
Wilson, M. 5.30 0-0 11 Totals 3.44 49-20 69 Opponents6.4120-49 69	2 0 5 5 3 3	0 18.2 28 22 612.2 555	13 11 7 273 234 285	13 2 545 37 488 67	1998 Statistics Plaver AVG G AB R
2000 Statistics					Curry, M400 62 260 102 1 Everett, A375 62 267 71 1
Player AVG G AB Janowicz, N339 66 271 Dees, B. .328 65 268 Meyer, D. .320 65 256 Dyson, T. .314 49 156 Pack, B. .312 66 234 Kelly, T. .290 65 241 McHenny, J283 62 173 McBeth, M278 66 241 Plummer, C.265 62 219	R H 67 92 62 88 71 82 29 49 63 73 48 70 41 49 42 58	2B 3B HR 20 5 5 20 5 10 8 2 11 10 2 11 22 1 16 14 0 22 10 2 4 10 3 9 14 0 9	RBI SLG BB 45 .506 36 54 .552 25 49 .496 43 51 .615 15 74 .620 46 73 .622 32 23 .434 27 41 .456 22 31 .452 25	SO SB 38 23 46 12 46 13 31 2 63 2 67 2 52 7 50 3 36 7	Urquhart, D.356 62 250 79 Bordenick, R.342 62 219 55 Poe, A. 309 61 243 44 Angiolini, T. 269 51 156 29 Kelly, T. 261 43 115 23 Knox, M. 253 59 190 23 Stanton, E. 246 62 240 42 Lambert, J. 235 61 170 37 (less than 100 at-bats) Collins, C. 289 21 45 8 Jeffcoat, B. 200 21 15 4
(less than 100 at-bats) Rios, M. 372 32 43 Thomas, S. 286 19 7 Riddle, M. 286 7 7 Mobley, B. 258 31 7 Whittaker, T250 27 12	$\begin{array}{cccc} 10 & 16 \\ 11 & 2 \\ 4 & 2 \\ 8 & 0 \\ 4 & 3 \end{array}$	$\begin{array}{ccccc} 6 & 0 & 2 \\ 1 & 0 & 0 \\ 0 & 0 & 1 \\ 0 & 0 & 2 \\ 1 & 0 & 0 \end{array}$	15 .651 5 1 .429 2 4 .714 1 7 .452 3 3 .333 2	9 1 0 0 0 0 8 0 3 0	Whittaker, T.200 16 10 2 Danner, M000 4 2 1 Bouknight, K.000 1 0 1 0 Totals .311 62 2183 520 6 Opponents.267 62 2183 360 5
Jeffcoat, B. 243 51 74 Nelson, S. 208 26 72 Collins, C. 167 6 12 Bravo, R. .000 3 3 Totals .299 66 2320 Opponents.241 66 2233		2 1 1 2 0 2 0 0 0 0 0 140 21 105 85 7 38		11 1 20 3 2 0 2 0 484 76 530 56	Player ERA W-L APP GS Sexton, P. 2.65 3-2 29 0 Bauer, P. 2.93 7-0 14 11 Pomar, J. 3.29 4-2 28 0 Bouknight, K.4.07 11-3 21 12 12 Poston, J. 5.28 3-0 28 0 Kondro, B. 5.52 6-1 16 14
Player ERA W-L APP Bouknight, K.2.8117-1 19 Barber, S. 2.96 9-2 32 Bauer, P. 3.1113-2 19 Price, B. 3.78 3-1 17 Spigner, C. 3.91 2-0 7 Wilson, M. 4.34 1-0 12 Poston, J. 4.60 3-0 25 (less than 25.0 IP) IP 10	GS CG 19 4 8 3 18 2 6 0 5 0 3 0 0 0	SV IP H 0 144.0 121 15 106.1 99 0 124.1 120 0 33.1 27 0 25.1 23 0 29.0 28 0 31.1 39		SO WP 143 10 100 13 99 9 32 2 21 2 13 3 24 2	Kondol, B. 5.2 6-1 16 14 Jodie, B. 6.54 6-6 17 17 Collins, C. 6.75 3-2 11 6 Barber, S. 6.75 1-2 13 2 (less than 25.0 IP) Jones, M. 3.00 0-0 4 0 Knox, M. 4.50 0-0 3 0 Whison, M. 9.00 0-0 3 0 Whetstone, S.9.00 0-0 1 0 Hoff, E. 11.57 0-0 4 0
Collins, C. 4.29 3-1 11 Wesley, J. 4.43 2-1 16 Whetstone, S.5.30 0-1 8 Bascuas, E. 5.48 2-1 14 Bondurant, S.9.00 0-0 5 Plexico, J. 9.00 0-0 1 Bravo, R. 18.00 0-0 1 Totals 3.5156-10 66 Opponents7.2210-56 66	0 0 3 0 3 0 0 0 0 0 66 9 66 7			23 3 9 3 26 3 2 0 1 1 1 0 530 56 484 58	Totals 4.9944-18 62 62 Opponents7.3118-44 62 62

12

3 529.1

553.1 582

680 520 430 270 464

Gammerck Baseball

BB SO SB

58 48

509

HR

2B 3B

Gameerek Baseball	YEAR-BY-YEAR STATISTICS
1997 Statistics	1995 Statistics
$\begin{array}{c ccccccccccccccccccccccccccccccccccc$	Player AVG G AB R H 2B 3B HR RBI SLG BB SO SB Mapes, M. .343 53 204 35 70 13 1 9 49 .549 16 24 2 Stegall, R. .326 55 218 40 71 19 1 2 32 .450 32 40 5 Hucks, B. .306 48 157 29 48 15 0 3 33 .459 19 32 0 Dezenzo, M293 55 222 43 65 18 1 3 26 .423 25 36 15 Dour, C. .288 56 177 38 51 8 1 9 33 .497 34 76 8 Pacitti, G. .246 41 122 17 30 9 0 1 15
Poe, A. .298 36 94 22 28 3 1 1 15 .383 7 23 3 Baroody, M298 38 47 8 14 0 1 1 8 .404 3 9 0 Dour, C. .284 41 67 21 19 6 0 6 17 .642 12 26 2 Walters, B. .254 30 59 15 15 2 0 4 10 .492 7 17 0 Weil, S. .238 21 21 3 5 0 0 1 4 .381 5 9 0 Hoshour, C.000 1 1 0	$\begin{array}{cccccccccccccccccccccccccccccccccccc$
Jodie, B. 4.44 8-4 15 15 2 0 107.1 125 76 53 32 84 9 Poston, J. 4.78 4-3 18 6 0 1 52.2 64 35 28 19 43 5 Pomar, J. 6.18 7-4 18 10 0 0 71.1 65 59 49 47 54 13 Whitfield, J.6.44 5-4 17 12 3 0 72.2 80 53 52 43 66 10 Speer, T. 6.80 2-5 22 2 0 2 45.0 52 44 30 38 5 Kirby, B. 7.43 0-1 10 3 0 0 26.2 39 32 22 11 15 6 Moore, B. 7.62 1-1 17 3 0 0 26.0 33 24 22 28 28 6 Hoff, E. 8.12 2-0 14 5 </th <th>Player ERA W-L APP GS CG SV IP H R ER BB SO WP Ross, C. 2.34 4-3 23 0 0 5 42.1 36 19 11 6 37 2 Maynard, W.3.39 6-3 16 11 3 0 79.2 68 37 30 22 84 7 Pearsall, J.J.3.89 8-4 17 14 3 0 104.0 84 51 45 55 116 13 Haynie, J. 4.70 4-4 16 15 0 84.1 94 54 44 30 69 10 Moore, B. 5.36 4-2 14 8 0 37.42 78 57 49 34 77 8 Stoops, J. 5.79 4-6 24 8 0 38 34 20 20 18 0</th>	Player ERA W-L APP GS CG SV IP H R ER BB SO WP Ross, C. 2.34 4-3 23 0 0 5 42.1 36 19 11 6 37 2 Maynard, W.3.39 6-3 16 11 3 0 79.2 68 37 30 22 84 7 Pearsall, J.J.3.89 8-4 17 14 3 0 104.0 84 51 45 55 116 13 Haynie, J. 4.70 4-4 16 15 0 84.1 94 54 44 30 69 10 Moore, B. 5.36 4-2 14 8 0 37.42 78 57 49 34 77 8 Stoops, J. 5.79 4-6 24 8 0 38 34 20 20 18 0
$ \begin{array}{cccccccc} \text{McCance, P.0.00} & 0-0 & 1 & 0 & 0 & 0 & 1.0 & 0 & 0 & 0 & 1 & 0 & 0 \\ \text{Carlos, J.} & 0.00 & 0-0 & 1 & 0 & 0 & 0 & 1.0 & 2 & 1 & 0 & 0 & 1 & 1 \\ \text{Bray, S.} & 6.11 & 0-0 & 20 & 0 & 0 & 0 & 17.2 & 22 & 18 & 12 & 11 & 17 & 2 \\ \text{Hoshour, C.7.61} & 4-2 & 15 & 1 & 0 & 0 & 23.2 & 32 & 22 & 20 & 13 & 17 & 4 \\ \text{Baroody, M.7.71} & 0-0 & 3 & 0 & 0 & 0 & 2.1 & 4 & 2 & 2 & 0 & 2 & 0 \\ \text{Watson, R.9.60} & 0-0 & 13 & 0 & 0 & 1 & 15.0 & 23 & 17 & 16 & 11 & 9 & 2 \\ \text{Thompson, M.18.000-0} & 1 & 0 & 0 & 0 & 1.0 & 2 & 2 & 2 & 0 & 0 \\ \textbf{Totals} & 6.2033-24 & \textbf{57} & \textbf{57} & \textbf{5} & \textbf{4} & \textbf{501.0} & \textbf{610} & \textbf{425} & \textbf{345} & \textbf{255} & \textbf{406} & \textbf{67} \\ \textbf{Opponents9.3324-33} & \textbf{57} & \textbf{57} & \textbf{8} & \textbf{10} & \textbf{488.1} & \textbf{725} & \textbf{605} & \textbf{506} & \textbf{311} & \textbf{440} & \textbf{83} \\ \end{array} $	Reynolds, J.0.00 0-0 1 0 0 3.0 2 0 0 4 0 Leviton, M. 6.75 0-0 6 0 0 5.1 2 5 4 12 5 0 Turner, D. 9.82 0-1 8 0 0 11.0 12 14 12 13 12 4 Rushing, G.11.57 1-1 15 0 0 2.10 37 33 27 15 14 7 Adams, Br.18.00 0-0 1 0 0 0.10 2 2 1 0 0 Totals 4.8632-25 57 57 6 8 499.2 502 335 270 246 476 59 Opponents4.9925-32 5 57 10 7 490.2 504 338 272 235 467 60 1994 Statistics 5 5 7 10 7 490.2 504 338 272 235 467 60
1996 Statistics Player AVG G AB R H 2B 3B HR RBI SLG BB SO SB Curry, M. .346 52 191 36 66 22 1 2 29 .503 32 44 20 Urquhart, D331 47 130 28 43 6 1 5 24 .508 20 26 3 Hightower, E.321 51 224 48 72 17 1 1 36 420 18 27 34 Mapes, M. .313 46 176 31 55 8 0 9 53 .511 20 32 2 Hucks, B. .309 46 110 30 1 17 .333 26 24 9 Stanton, E. .274 51 190 33 52 14 0 8 36 .474 14 60 3 Dour, C. .243 48 144 30 31	Player AVG G AB R H 2B 3B HR RBI SLG BB SO SB White, M. .367 58 229 57 84 15 4 8 63 .572 37 31 18 Dezenzo, M333 51 180 36 60 2 0 3 27 .394 17 33 18 Gugino, M. .325 58 237 66 77 15 3 7 45 .502 42 53 30 DeBoer, R. .290 53 183 31 53 8 4 5 33 45 4 1 35 333 13 30 3 Diaz, C. .233 45 10 10 24 333 15 5 0 4 24 333 15 36 3 Basksh, R. .210 39 100
Player ERA W-L APP GS CG SV IP H R ER BB SO WP Haynie, J. 3.43 7-6 17 16 2 0 107.2 108 60 41 39 86 7 Sexton, P. 3.60 2-0 24 0 0 50.0 60 30 20 12 27 2 Hoshour, C. 4.70 3-4 21 5 0 2 61.1 71 47 32 34 49 6 Harwas, O. 5.13 6.1 20 3 0 1 54.1 71 44 31 21 24 5 Jodie, B. 6.11 1-3 10 9 1 0 45.2 59 39 31 17 37 4 Moore, B. 6.4 2-5 17 13 1 0 6.42 78 59 47 50 <	Haynie, J. 3.03 8-6 17 16 0 0 92.0 77 46 31 56 80 10 Maynard, W.3.40 4-1 20 2 0 0 53.0 38 26 20 24 50 2 Rushing, G. 3.62 2-0 11 0 0 0 27.1 27 11 11 12 15 2 Pearsall, JJ. 4.55 2-5 20 7 0 1 59.1 60 33 30 36 63 6 Pace, S. 4.82 9-4 19 18 1 0 106.1 119 67 57 50 83 10 Stoops, J. 5.65 1-5 18 14 0 0 71.2 74 53 45 41 43 12 (less than 25.0 IP) Adams, B. 0.00 0-0 2 0 0 0 2.0 2 0 0 1 0 0 Hinson, K. 0.00 0-0 1 0 0 0 1.0 0 0 1 0 0 Watson, R. 3.86 1-0 4 0 0 0 4.2 7 2 2 2 2 0 Rose, T. 5.01 2-0 10 1 0 0 23.1 31 15 13 8 15 2 Moore, B. 7.36 0-0 7 0 0 0 7.1 11 9 6 9 6 1 Johnson, R. 9.00 0-0 1 12 0 0 0 1.0 2 1 1 2 1 0 Reames, J.10.59 0-1 12 0 0 0 17.0 17 23 20 21 17 3 Totals 4.2435-23 58 58 1 10 528.2 516 302 249 275 420 50 Opponents5.1623-35 58 58 3 11 518.0 550 379 297 334 461 59

YEAR-BY-YEAR STATISTICS	Gameere's Baseball
1993 Statistics	1991 Statistics
$\begin{array}{c ccccccccccccccccccccccccccccccccccc$	Player AVG G AB R H 2B 3B HR RBI SLG BB SO SB Shepherd, J383 59 193 45 74 18 2 14 60 .715 43 43 1 Willman, D348 57 207 47 72 9 0 6 41 478 26 19 9 Parnell, J335 62 227 58 76 13 2 15 63 608 35 64 2 White, M. .332 60 238 54 79 19 3 3 36 .475 23 28 16 Cromer, B. .310 61 242 55 75 15 1 5 42 .442 27 38 18 Lawler, B. .282 44 131 17 37 5 0 4 32 .412
Szwejbka, R000 5 3 0 0 0 0 0.000 1 1 0 Hinson, K. .000 8 3 1 0 0 0 0.000 1 1 0 Easterling J000 4 3 0 0 0 0 0.000 1 1 0 Diaz, C. .000 3 3 0 0 0 0 0.000 0 2 0 Edwards, S000 5 2 1 0 0 0 0 0.000 0 2 0 Moris, B. .000 4 1 0<	Stokes, S. 148 33 81 11 12 0 0 0 2 148 8 20 1 Harrison, D094 24 32 4 3 1 0 0 2 0.094 4 9 2 Adams, C. .000 1 1 0 0 0 0 0 0 0 0 0 0 Totals .288 62 2097 432 604 107 12 57 381 .432 292 409 94 Opponents.255 62 2020 317 515 95 13 47 290 .385 260 471 77 Player ERA W-L APP GS CG SV IP H R ER BB SO WP
Opponents.239 60 1993 270 477 83 5 37 238 .342 222 500 60 Player ERA W-L APP GS CG SV IP H R ER BB SO WP Mosser, R. 2.65 2-3 29 0 0 11 34.0 31 13 10 10 32 0 Haynie, J. 2.68 8-2 18 14 0 0 77.1 52 43 23 46 86 6 Stoops, J. 2.73 3-1 4 4 1 0 29.2 11 9 7 29 6 Pace, S. 2.82 3-3 19 6 0 1 51.0 50 26 16 24 45 2 Pratt, R. 2.83 11-3 18 17 7 0 114.1 101 44 36 24	
Maynard, W.5.74 1-2 17 4 0 0 42.1 46 34 27 26 43 2 (less than 25.0 IP) Kolbert, S. 3.63 0-1 10 0 0 17.1 20 11 7 6 8 2 Rose, T. 6.52 0-0 9 0 0 9.2 15 7 7 3 9 0 Totals 3.49 39-20 60 60 9 13519.0 477 270 201 222 500 27 Opponents6.3220-39 60 60 4 7 502.1 607 433 353 335 415 65	Totals 4.3840-22 62 62 12 17 526.0 515 317 256 260 471 38 Opponents5.9822-40 62 62 13 5 511.1 604 432 340 292 409 67 1990 Statistics Player AVG G AB R H 2B 3B HR RBI SLG BB SO SB Thomas, S. .383 58 214 43 82 14 2 11 59 .621 32 32 7
1992 Statistics Player AVG G AB R H 2B 3B HR RBI SLC BB SO SB Willman, D377 54 199 46 75 19 2 5 42 568 20 23 4 Lawler, B. .360 62 239 64 86 17 1 9 54 .552 19 32 6 Shepherd, J346 51 185 51 64 11 0 17 44 .682 30 34 2 Parnell, J. .342 62 202 68 69 13 1 18 58 .683 65 63 1 Cromer, D.T. .333 50 195 42 65 13 4 7 29 .549 12 29 14 Biernat, J. .321 46 137 23 44 5 2 0 18 .387 21 31 12 Cromer, B. .	Inomas, S38 58 214 45 82 14 2 11 59 .02 32 52 7 Cromer, D325 57 228 35 74 10 1 6 39 .456 7 34 5 Cromer, B304 58 214 36 65 10 1 4 39 .416 11 23 3 Rush, C302 33 106 24 32 5 0 3 15 .434 15 28 8 Willman, D294 48 177 35 52 10 1 52 344 27 22 11 Miliams, B281 48 128 22 36 3 3 4 20 .455 6 26 11 Parnell, J. 252 41 115 17 29 10 0 2 17 .391 19 45 0 Rickett, S. 200 41 105 13 21 2 0
$\begin{array}{cccccccccccccccccccccccccccccccccccc$	Player ERA W-L APP GS CG SV IP H R ER BB SO WP Beatson, B. 2.23 1-3 26 0 0 12 44.1 34 12 11 15 34 5 Hardwick, S.2.53 3-2 11 6 1 0 46.1 30 19 13 25 34 8 Williams, B.3.03 8-4 15 15 4 0 107.0 75 40 36 55 125 15 Lewis, W. 4.48 5-4 18 8 2 0 62.1 64 39 31 23 42 6 Young, C. 4.81 7-2 16 9 1 0 82.1 93 54 44 14 67 6
Player ERA W-L APP GS CG SV IP H R ER BB SO WP Mosser, R. 1.72 0-2 28 0 0 11 36.2 31 9 7 12 32 3 Threehouse2.9611-4 17 14 3 0 100.1 91 45 33 39 102 9 Maynard, W.3.59 5-1 21 1 0 0 47.2 46 23 19 26 42 14 Baker, J. 4.06 5-6 19 18 1 0 106.1 102 61 48 64 114 5 Pratt, R. 4.73 8-2 18 16 0 85.2 107 58 452 59 6 Stoops, J. 4.95 5-2 18 18 0 0 67.1 71 45 37 32 61 8	Baker, J. 5.35 1-0 9 4 1 1 33.2 32 22 20 23 41 3 Pratt, R. 6.23 3-5 12 12 0 0 56.1 63 44 39 33 35 4 (less than 25.0 IP) Stokes, T. 3.75 2-1 5 0 0 12.0 9 5 5 5 0 Threehouse5.00 1-1 2 2 0 0 1.2 1 1 4 0 0 Stokes, T. 5.75 2-2 12 0 0 1.2 1 1 4 0 0 Stokes, T. 5.57 2-2 12 0 0 21.0 39 24 13 7 7 4 Welch, T. 5.79 0-0 4 0 0 6.1 11 11 7 4 3 0 Mosser, R. 10.29 0-1 6 1 0 7.0 12 11 8 7

German	1 (1)	
SIMIC	G IVA	SETTLE

1989 Statistics		1987 Statistics
Thomas, S373 53 204 43 76 Welch, K369 42 130 31 48	28 38 HR RBI SLG BB SO SB 16 1 9 51 .593 13 21 10 5 1 2 14 .469 15 15 6 15 2 8 44 .572 22 26 3 2 1 10 35 .571 22 24 7 6 0 1 18 .398 11 18 2 12 0 1 31 .393 27 15 15 10 2 5 23 .497 10 25 18 7 1 2 25 .404 21 18 3 7 0 5 32 .398 34 28 3 4 0 2 13 .311 12 25 10 0 0 0 1 <th>Player AVG G AB R H 2B 3B HR RBI SLG BB SO SB Aldrich, C. .390 53 213 47 83 14 2 11 65 .629 22 33 10 Smyth, D. .376 52 221 53 83 18 3 7 50 .579 19 11 18 Nelson, M. .352 40 105 18 37 8 0 2 14 .486 18 12 0 Barns, J. .333 50 183 45 61 12 2 13 40 .634 18 22 5 Underwood, B330 45 112 19 37 10 0 4 31 .527 8 10 0 Hollins, D. .302 53 188 53 54 9 0 15 <td< th=""></td<></th>	Player AVG G AB R H 2B 3B HR RBI SLG BB SO SB Aldrich, C. .390 53 213 47 83 14 2 11 65 .629 22 33 10 Smyth, D. .376 52 221 53 83 18 3 7 50 .579 19 11 18 Nelson, M. .352 40 105 18 37 8 0 2 14 .486 18 12 0 Barns, J. .333 50 183 45 61 12 2 13 40 .634 18 22 5 Underwood, B330 45 112 19 37 10 0 4 31 .527 8 10 0 Hollins, D. .302 53 188 53 54 9 0 15 <td< th=""></td<>
Witt I.	$\begin{array}{cccccccccccccccccccccccccccccccccccc$	Burgess, L. 255 38 51 15 13 1 1 1 3 .373 9 11 3 Bricker, M250 22 20 4 5 0 0 0 0.250 3 5 1 Lewis, K250 4 4 0 1 0 0 2.250 0 0 0 Starrey, C220 24 41 6 9 1 0 2 13 .390 15 8 0 Witt, T125 28 40 5 5 2 0 1 2 .250 4 7 0 Totals .317 53 1845 451 584 114 11 82 396 .524 275 263 91 Opponents.257 53 1805 294 464 71 6 59 236 .401 196 392 50
Totals .308 57 1966 413 606 Opponents.247 57 1865 296 460	0 0 0 0 0 0 0 0 0 0 0 1 2 1 3	PlayerERAW-LAPPCSCGSVIPHRERBBSOWPWhatley, L2.323-22700742.234121112261Richey, R3.4810-214143093.083493625896Lynch, D.3.693-0930032.232191313296Meade, P.4.171-11510232.133211522185Menhart, D.4.696-311111055.255382926364Hardee, J.4.944-01700131.028231713241Brainard, R. 5.075-11191149.253302827602Siopes, M.5.173-11120031.13223184323Currie, B.5.652-31090043.061372720343Ices than 25.0 IPIcesIces141-0810014.21513107181
Notifiee, 333 60 No No	$ \begin{smallmatrix} 0 & 36.2 & 100 & 05 & 53 & 53 & 53 & 53 & 63 \\ 0 & 11.1 & 10 & 6 & 3 & 6 & 9 & 2 \\ 0 & 15.2 & 12 & 7 & 7 & 19 & 7 & 2 \\ 0 & 4.1 & 2 & 3 & 2 & 6 & 3 & 3 \\ 0 & 2.0 & 1 & 1 & 1 & 1 & 1 & 1 \\ 1 & 3.0 & 1 & 4 & 2 & 3 & 2 & 2 \\ 0 & 4.1 & 6 & 3 & 3 & 3 & 2 & 1 \\ 0 & 6.1 & 7 & 7 & 7 & 7 & 0 & 0 \\ 0 & 7.0 & 6 & 9 & 8 & 6 & 4 & 0 \\ 1 & 11.2 & 14 & 20 & 17 & 14 & 8 & 2 \\ 1 & 11.2 & 11 & 11 & 11 & 11 & 11 & 11 $	Bailey, S. 6.75 0-0 9 0 0 14.2 17 11 11 6 13 2 Underwood7.98 1-1 6 3 0 0 14.2 17 11 11 6 13 2 Underwood7.98 1-1 6 3 0 0 14.2 17 15 13 10 13 4 Pyne, M. 13.50 0-0 1 0 0 0.2 4 3 1 0 1 Totals 4.5739-14 53 53 5 12 455.0 464 294 231 196 392 39 Opponents7.1814-39 53 53 2 5 437.1 584 451 349 275 263 52 1986 Statistics 33 1 35 <
Totals 4.4934-23 57 57 11 Opponents5.8923-34 57 57 13	7 487.0 460 296 243 275 412 49 7 474.0 606 413 310 225 297 67	Morris, J. .354 64 263 64 93 9 3 19 75 627 18 33 16 Smyth, D. .327 65 263 64 86 24 1 15 54 .597 25 23 2 Hollins, D. .305 65 226 59 69 10 1 19 63 .611 45 36 4
Adkins, A. 385 57 226 58 87 Thomas, S. 338 59 213 36 72 Carter, C. 335 64 254 65 85 Nelson, M. 333 54 153 38 51 Williams, B. 332 57 226 47 75 Underwod, B. 286 44 105 13 30 Cromer, T. 269 42 156 26 42 Brown, H. 265 58 204 40 54 Songini, M. 263 51 175 36 46 Taylor, M. 244 63 209 32 51 (less than 100 at-bats) Bricker M 357 23 28 4 10	2B 3B HR RBI SLG BB SO SB 10 0 12 54 .588 13 15 7 11 2 8 52 .521 27 34 7 13 2 18 60 .614 32 65 17 9 0 4 24 .471 28 19 3 19 1 8 29 .531 7 35 18 8 0 2 11 .419 5 10 0 8 2 4 .27 .423 10 30 2 6 0 3 .25 .338 33 44 22 11 1 2 .21 .371 23 28 18 8 0 2 .29 .311 34 30 6 1 0 0 3<	Aldrich, C3055820350621111656.60623473Polk, R290642385869711439.504422916Carter, G290561933456951046.54422464Barns, J264642504266202734.44424262Churchich, J235451152527501028.53924380Lambert, S23341116222740625.43118281(less than 100 at-bats)Nelson, M2631419550001.263420Jitchell, A2882731683016.4525140Jenkins, L206266361340110.3175240Lendenski, E191399411186000.167142Siau, D0003200000000000Taylor, M1672124940000<
	3 0 1 13 423 13 13 0 0 0 0 0.333 0 1 0 2 0 0 1.306 8 16 2 2 0 2 9 .400 8 7 0 1 1 0 5 .244 6 7 0 0 0 1 .000 0 1 0 12 9 66 379 .453 253 358 102 01 6 73 297 .402 235 475 42	Player ERA W-L APP GS CG SV IP H R ER BB SO WP Whatley, L 2.81 6-4 22 0 0 3 48.0 45 20 15 13 26 3 Currie, B. 3.09 7-2 11 11 2 0 70.0 61 26 24 24 60 7 Richey, R. 3.17 7-2 13 12 4 0 82.1 65 34 29 26 65 9 Reed, C. 4.00 5-14 4 0 92.1 92 59 41 36 52 4 Sawyer, C. 4.45 3-4 0 0 4 54.2 57 35 27 26 40 13 Boley, S. 4.76 5-3 14 10 2 0 56.2 67 38 30 11 37<
Beatson, B. 2.13 3-0 27 0 0 Williams, B. 2.76 3-1 8 7 2 Goddard, C.2.97 4-1 19 1 0 Cardwell, J. 3.78 10-3 17 13 2 Rountree, B.3.78 7-5 19 19 4 Lewis, W. 4.45 3-1 19 0 Menhart, D.6.38 5-4 14 10 0 Underwood, B.8.53 2-1 10 5 0	SV IP H R ER BB SO WP 12 38.0 22 10 9 14 30 0 0 42.1 39 16 13 13 56 2 2 33.1 26 14 11 20 34 4 0 88.0 76 48 37 49 64 9 0 123.2 119 61 52 32 125 4 0 32.1 42 23 16 7 12 8 0 55.0 70 57 39 23 41 4 0 31.2 40 32 30 18 36 4	Meade, P. 4.86 3-2 13 4 0 0 50.0 53 32 27 20 22 1 (less than 25.0 IP) Hall, T. 5.52 0-1 4 4 0 0 14.1 19 17 14 2 Bailey, S. 6.28 0-0 5 2 0 1 14.1 19 14 10 9 11 1 Lynch. D. 10.13 0-1 7 0 0 1 13.1 20 16 15 8 13 0 Totals 4.2143-23 66 66 13 10 567.0 557 325 265 227 388 43 Opponents6.7423-43 66 66 11 11 548.2 666 518 411 313 376 59
	$ \begin{smallmatrix} 0 & 13.0 & 11 & 3 & 3 & 8 & 11 & 3 \\ 0 & 19.2 & 14 & 9 & 5 & 7 & 14 & 0 \\ 3 & 21.0 & 16 & 12 & 9 & 10 & 12 & 1 \\ 0 & 24.2 & 21 & 19 & 11 & 23 & 25 & 1 \\ 0 & 1.0 & 2 & 1 & 1 & 2 & 1 & 0 \\ 0 & 12.2 & 16 & 16 & 13 & 7 & 6 & 0 \\ 1 & 9.0 & 13 & 10 & 10 & 0 & 7 & 0 \\ 0 & 0.2 & 3 & 3 & 2 & 1 & 0 \\ 18 & 546.0 & 530 & 334 & 262 & 235 & 475 & 40 \\ 10 & 532.2 & 678 & 439 & 350 & 253 & 358 & 59 \\ \end{smallmatrix} $	

YEAR-BY-YEAR STATISTICS		Gameerck Baseball
1985 Statistics	1983 Statistics	
Player AVG G AB R H 2B 3B HR RB SLC BB SO SB Rinehart, R. 390 66 241 72 94 21 2 14 60 .668 34 35 14 Barns, J. .351 69 285 70 100 16 2 10 43 .526 19 35 5 Datin, J. .348 69 256 76 89 19 1 23 88 .699 65 35 2 Mackie, S. .329 43 170 35 56 12 1 43 2.483 17 13 1 Aldrich, C. .325 43 100 43 52 12 2 14 47 .688 23 35 4 Morris, J. .325 43 100 50 0 10 31 .610 15	Player AVG G AB R H 2B St. Laurent, J376 47 178 49 67 13 Heise, H. .341 45 176 38 60 9 Morhardt, G317 47 183 30 58 16 Boyle, C. .307 44 153 24 47 7 Anderson, K307 48 189 37 58 9 Sullivan, J. .281 45 160 44 45 11 Hernandez, L.252 43 147 31 37 7 7 Finley, A. .252 45 139 26 35 5 (less than 100 at-bats) .252 45 139 26 35 5	$\begin{array}{c ccccccccccccccccccccccccccccccccccc$
$ \begin{array}{c ccccccccccccccccccccccccccccccccccc$	Reed, C. 1.000 20 1 13 1 0 Killian, K. .348 21 46 11 16 1 Fox, N. .338 28 80 11 27 4 Price, L. .333 11 3 2 1 0 Cook, M. .308 18 13 3 4 2 Mackie, S. .304 40 92 20 28 6 Fisher, P. .273 12 11 6 3 0 Wilson, P. .256 24 78 15 20 2 McMillan, M250 4 4 0 1 1 1 1 Thaw, J. .190 8 21 3 4 0 White, D. .000 1 0 0 0 0 Totals .305 48 1679 363 512 93	$ \begin{smallmatrix} 0 & 0 & 0.000 & 0 & 0 & 2 \\ 0 & 2 & 13 & 500 & 7 & 7 & 0 \\ 0 & 0 & 9 & 388 & 7 & 10 & 4 \\ 0 & 0 & 0 & 333 & 2 & 0 & 1 \\ 0 & 1 & 4 & 692 & 1 & 3 & 0 \\ 1 & 3 & 15 & 489 & 9 & 7 & 4 \\ 0 & 0 & 4 & 273 & 4 & 0 & 0 \\ 0 & 2 & 8 & 359 & 7 & 16 & 9 \\ 0 & 0 & 2 & 500 & 0 & 1 & 0 \\ 0 & 0 & 5 & 190 & 3 & 5 & 0 \\ 0 & 0 & 0 & 0.000 & 0 & 0 \\ 0 & 0 & 0 & 0.000 & 0 & 0 \\ 4 & 57 & 317 & 467 & 234 & 173 & 78 \\ 4 & 37 & 177 & 338 & 188 & 302 & 35 \\ \end{smallmatrix} $
Taylor, M. .000 5 2 3 0 0 0 0 0.000 0	Player ERA W-L APP GS CG SV Coker, R 2.05 0-2 20 0 0 2 Taylor, B 2.13 4-1 17 1 0 2 Werner, M. 2.22 7-0 23 1 0 5	IP H R ER BB SO WP 30.2 18 8 7 9 24 0 50.2 47 23 12 22 21 0 65.0 38 19 16 28 51 2
Player ERA W-L APP GS CG SV IP H R BB SO WP Cook, M. 1.9116-2 19 19 8 0 141.0 99 39 30 60 168 11 Taylor, B. 3.52 3-2 19 0 0 1 38.1 43 26 15 18 27 6 Jenkins, G. 3.60 8-2 22 5 2 2 90.0 92 41 36 21 69 4 Boley, S. 3.96 3-1 21 2 0 2 61.1 78 35 7 11 30 2 Sawyer, C. 4.42 7 19 25 41 4 Currie, B. 4.88 6-2 16 14 3 0 66.1 77 47 36 40 43 4	Parmenter, G.3.0910-1 14 14 4 0 Cook, M. 3.97 8-3 15 14 0 0 Calvert, M. 4.38 5-5 12 12 2 0 Price, L. 8.06 1-1 7 6 0 0 Richardson, R. 2.08 0-0 3 0 0 Reed, C. 3.11 0-0 4 0 0 1	$\begin{array}{cccccccccccccccccccccccccccccccccccc$
Reed, C. 6.68 2-5 17 8 0 1 63.1 85 67 47 42 42 3 Price, L. 7.43 3-6 14 12 1 0 49.2 66 55 41 36 27 5 (less than 25.0 IP) Morris, J. 0.00 0-0 1 0 0 1.0 0		1.0 2 4 4 3 0 0 420.2 353 205 164 188 302 20 408.2 512 363 292 234 173 43 3B HR RBI SLG BB SO SB
Totals 4.31 47-22 69 69 14 13 589.1 634 371 282 280 471 44 Opponents8.4522-47 69 69 9 4 570.2 773 629 536 375 428 99	Hernandez, L344 55 180 57 62 17 Sullivan, J341 49 173 44 59 9	2 10 52 .628 55 23 10 0 3 32 .445 26 17 5
1984 Statistics	Morhardt, G. 330 51 182 32 60 20 Boyle, C. 306 54 209 30 64 6 Wilcon P. 305 53 203 60 62 5	0 5 36 .522 8 9 3 0 12 59 .507 22 16 1 5 5 18 457 28 31 21
Player AVG G AB R H 2B 3B HR RB SLG BB SO SB St. Laurent, J359 42 156 36 56 7 0 3 29 .462 31 17 11 Anderson, K354 59 246 46 87 20 3 4 40 .508 19 27 13 Morhardt, G346 59 246 59 85 17 1 17 57 .630 24 15 7 Fisher, P. .327 42 107 24 35 7 0 3 17 .477 19 17 3 Rinehart, R318 52 201 28 64 11 4 2 33 .443 20 28 11 Heise, H. .288 43 156 30 45 4 0 7 34 .449 26 <td>Wilson, P. .305 53 203 60 62 5 Fox, N. .299 43 117 11 35 35 Swindell, J. .298 32 104 26 31 2 Volimer, R. .285 42 151 44 43 6 Heise, H. .271 41 129 22 35 4 Anderson, K255 52 153 30 39 7 Thaw, J. .234 41 145 25 34 2 (less than 100 at-bats) .204 .204 .204 .204 .204</td> <td>$\begin{array}{cccccccccccccccccccccccccccccccccccc$</td>	Wilson, P. .305 53 203 60 62 5 Fox, N. .299 43 117 11 35 35 Swindell, J. .298 32 104 26 31 2 Volimer, R. .285 42 151 44 43 6 Heise, H. .271 41 129 22 35 4 Anderson, K255 52 153 30 39 7 Thaw, J. .234 41 145 25 34 2 (less than 100 at-bats) .204 .204 .204 .204 .204	$\begin{array}{cccccccccccccccccccccccccccccccccccc$
Boyle, C. 269 53 193 28 52 11 0 5 30 .404 23 22 4 Mackie, S. .265 58 219 29 58 10 0 2 32 .338 15 26 4 Sullivan, J. .244 57 193 40 47 10 0 6 28 .389 49 27 9 Fox, N. .225 46 129 21 29 6 0 4 22 .364 20 12 1 (less than 100 at-bats) Hatcher, W667 22 6 18 4 0 0 0 0 667 0 1 2	Price, L. .353 20 17 6 6 1 Finley, A. .305 31 59 9 18 3 Korinek, K. .281 15 32 7 9 2 Killian, K. .250 20 28 7 7 0 Burke, K. .233 24 43 7 10 1 Mackie, S. .208 33 48 3 10 3	$ \begin{smallmatrix} 0 & 3 & 7 & .941 & 2 & 6 & 0 \\ 1 & 2 & 11 & .492 & 4 & 10 & 3 \\ 0 & 1 & 111 & .438 & 4 & 1 & 1 \\ 0 & 0 & 4 & .250 & 8 & 6 & 0 \\ 0 & 2 & 5 & .395 & 7 & 12 & 0 \\ 0 & 0 & 5 & .271 & 8 & 7 & 1 \\ \end{smallmatrix} $
$ \begin{array}{c ccccccccccccccccccccccccccccccccccc$	Hatcher, W167 34 12 28 2 1 White, D000 13 6 0 0 0 Gordon, D000 16 3 0 0 0 Mortorana, C.000 2 0 1 0 0 Totals .294 581994 449 586 92 Opponents.244 581975 243 482 54	0 0 0 2.50 1 2 9 0 0 0 0.000 0 1 0 0 0 0 0.000 1 0 0 0 0 0.000 1 0 11 61 382 .443 286 254 100 5 35 218 .330 174 407 51
Jenkins, G000 25 1 0 0 0 0 0 0 0 1 0 Nelson, M000 2 1 0	Babel, J. 3.08 3-0 26 0 0 3 Lubert, D. 3.26 9-4 15 15 3 0	IP H R ER BB SO WP 68.0 65 24 21 22 63 4 112.0 89 43 37 22 93 5 38.0 35 24 13 22 28 4 94.0 94 46 34 29 83 6
Player ERA W-L APP GS CG SV IP H R BB SO WP Perozo, R. 3.12 6-0 10 8 2 0 49.0 45 19 17 26 26 2 Norman, C. 3.32 2-3 9 6 1 0 40.2 35 20 15 27 22 8 Coker, R. 3.42 5-4 26 0 0 5 50.0 47 24 19 33 33 8 Reed, C. 3.60 8-3 13 12 4 0 90.0 83 47 36 28 51 7 Cook, M. 3.96 6-3 14 14 2 91.0 96 51 40 47 81 7	Gordon, D. 3.53 10-3 16 13 6 1 Price, L. 4.84 0-0 11 0 0 0 (less than 25.0 IP)	$\begin{array}{cccccccccccccccccccccccccccccccccccc$
$\begin{array}{cccccccccccccccccccccccccccccccccccc$	Leopard, E. 9.82 0-0 2 0 0 0 Totals 3.2845-13 58 58 17 7 5	0.2 4 3 2 3 3 2 3.2 5 4 7 3 0 512.2 482 244 187 174 407 37 500.2 586 449 368 286 254 44
Totals 3.9341-18 59 59 13 13 520.0 525 281 227 233 332 45 Opponents5.6018-41 59 59 8 5 501.0 607 386 312 272 259 62		

Samwords Baseball	YEAR-BY-YEAR STATISTICS
1981 Statistics	1979 Statistics
Player AVG G AB R H 2B 3B HR RBI SLG BB SO SB Lowery, R404 57 203 38 82 20 0 13 61 .695 41 7 1 Hollins, P. .400 57 220 66 88 19 4 14 65 .714 36 18 1 Carraway, R.372 60 239 62 89 19 1 8 58 .561 35 22 4 Curl, J. .347 61 248 71 86 17 0 17 75 .621 33 0 6 Thaw, J. .305 55 200 45 61 14 1 8 37 .505 29 21 10 Williams, T. .298 55 211 27 61 12 0 10 55 <t< th=""><th>Player AVG G AB R H 2B 3B HR RBI SLG BB SO SB Farquharson.331 40 172 37 57 6 1 5 22 465 8 22 36 Marquardt, J.301 40 156 33 47 10 0 10 38 558 23 23 9 Crapps, R. 273 42 132 27 36 8 0 5 24 447 32 24 10 Hollins, P. 270 44 159 30 43 11 1 2 2390 38 16 7 Curl, J. .262 47 172 31 45 9 0 4 25 .384 28 11 3 Jonson, G. .246 47 171 19 42 5 0 2 0.310 19 13<!--</th--></th></t<>	Player AVG G AB R H 2B 3B HR RBI SLG BB SO SB Farquharson.331 40 172 37 57 6 1 5 22 465 8 22 36 Marquardt, J.301 40 156 33 47 10 0 10 38 558 23 23 9 Crapps, R. 273 42 132 27 36 8 0 5 24 447 32 24 10 Hollins, P. 270 44 159 30 43 11 1 2 2390 38 16 7 Curl, J. .262 47 172 31 45 9 0 4 25 .384 28 11 3 Jonson, G. .246 47 171 19 42 5 0 2 0.310 19 13 </th
Small, M. 286 27 14 3 4 1 0 0 2 357 2 2 1 Sullivan, J. 230 32 87 15 20 3 0 1 10 .298 13 10 5 Lee, R. .227 16 22 6 5 0 0 2 7 .500 4 4 1 Heise, H. .200 21 65 13 13 1 1 14 .292 8 12 1 Kraly, S. .143 16 7 10 1 0 0 0 1.33 2 4 0 Fox, N. .133 20 15 1 2 0 0 0 1.33 2 4 0 Wilson, J. .000 3 1 0 </td <td>Ness, Ř. 2.200 6 5 1 1 0 0 0 2.000 1 1 0 Vollmer, R. 130 35 69 17 9 0 0 1 4 1.74 18 8 13 Rodgers, R. 104 37 67 12 7 2 0 1 10 1.79 10 7 5 Small, M. .100 20 10 3 1 0 0 0 .100 3 5 2 Kraly, S. .048 12 21 2 1 0 0 0 0.048 2 4 0 Totals .258 47 1575 286 407 64 5 44 242 389 248 227 116 Opponents.250 47 1614 167 403 48 4 26 153 .333 137 288</td>	Ness, Ř. 2.200 6 5 1 1 0 0 0 2.000 1 1 0 Vollmer, R. 130 35 69 17 9 0 0 1 4 1.74 18 8 13 Rodgers, R. 104 37 67 12 7 2 0 1 10 1.79 10 7 5 Small, M. .100 20 10 3 1 0 0 0 .100 3 5 2 Kraly, S. .048 12 21 2 1 0 0 0 0.048 2 4 0 Totals .258 47 1575 286 407 64 5 44 242 389 248 227 116 Opponents.250 47 1614 167 403 48 4 26 153 .333 137 288
Player ERA W-L APP GS CG SV IP H R ER BB SO WP Babel, J. 2.27 3-2 19 0 0 2 35.2 26 12 9 25 26 7 Gordon, D. 2.85 8-3 16 12 8 0 110.2 128 49 35 16 64 6 Kish, B. 3.46 2-3 23 0 0 7 52.0 44 25 20 25 43 6 Lubert, D. 3.52 12-2 16 16 10 0 117.2 123 55 46 32 90 6 Baynham, B.3.5610-1 15 15 3 0 98.2 99 54 39 37 70 5 Leopard, E. 5.13 3-1 9 0 1 26.1 38 25 15 11 20 3	Lubert, D. 2.43 $4-1$ 10 10 2 0 66.2 56 22 18 24 37 0 Small, M. 2.48 $4-0$ 9 2 0 1 32.2 36 14 9 13 25 2 Scott, A. 3.24 $6-5$ 16 15 5 0 105.0 108 44 38 26 49 5 Baynham, B.3.35 $6-1$ 13 13 2 0 86.0 76 38 32 29 61 1 Kish, M. 4.71 $3-2$ 9 3 0 0 6.1 19 19 14 18 2 (less than 25.0)Emery, K. 0.00 $0-0$ 1 0 0 1.0 2 0 0 02 0 Galema, H.3.04 $1-3$ 9 1 0 3 23.2 21 9 8 4 27 Kish, B. 3.21 $0-1$ 4 0 0 14.0 11 5 5 6 13 1 Hutchens, H.4.61 $2-0$ 3 3 0 0 13.2 18 7 7 6 6 Totals $2.9531-16$ 47 47 9 14 427.1 403 167 140 137 288 18 Opponents4.9616-31 47 47 12 2 409.2 407 286 226 248 <
Totals 3.5846-15 61 61 23 11 547.1 575 298 218 198 383 48 Opponents7.8815-46 61 61 14 1 526.1 679 532 461 369 239 49	1978 Statistics Player AVG G AB R H 2B 3B HR RBI SLG BB SO SB
1980 Statistics Player AVG G AB R H 2B 3B HR RBI SLG BB SO SB Jonson, G367 50 177 42 65 9 0 2 34 .452 28 9 26 Carraway, R.355 50 197 42 70 17 1 5 40 .528 23 24 9 Farquharson.354 46 175 39 62 13 4 6 41 .577 19 20 15 Hollins, P335 48 164 43 55 11 2 7 37 .555 41 23 5 Curl, J. .326 50 181 50 59 13 0 12 47 .557 35 23 2 1a 10 10 16 14 18 467 12 16 1 16	Marquardt, J.381 45 176 44 67 10 55 16 61 .767 29 15 5 Long, J. .308 36 130 8 40 7 0 5 31 .477 22 18 0 Jonson, G. .278 45 176 37 49 6 0 1 26 .330 22 16 7 Westbrook, W.264 38 125 32 33 4 15 4 6 35 .506 24 24 10 Rodgers, R245 44 155 25 38 5 0 1 18 .297 8 27 9 Williams, T241 41 162 38 39 7 0 0 12 .284 26 21 17 Hollins, P. .341 29 91 16 31 4 1 2 21 .473 5 10 6 Grapps, R. .264 21 53 12
Opponents.232 50 1615 170 374 55 4 23 147 .313 170 307 32 Player ERA W-L APP GS CG SV IP H R ER BB SO WP Small, M. 1.53 2-0 19 0 0 3 35.1 25 13 6 22 22 6 Kish, B. 1.77 4-2 26 0 0 8 56.0 36 22 11 21 43 6 Lubert, D. 1.89 6-2 9 3 0 62.0 45 14 13 24 55 2 Landrum, B.2.9110-2 15 15 4 0 96.0 84 39 31 30 67 11 Baynham, B.2.93 6-2 0 47.0 47 24 23 19 30 2 Kucharski, J.4.67	Landruin, B2,78 674 13 12 7 1 161.0 01 25 13 10 4 Scott, A. 2.99 74 13 12 7 11 81.0 01 25 13 10 4 Scott, A. 2.99 74 13 13 6 0 90.1 87 45 30 28 47 6 Twitty, J. 3.40 6-4 11 11 3 0 71.1 81 34 27 21 50 3 Toalson, M. 4.11 2-1 10 1 0 1 30.2 33 15 14 16 17 1 Galema, H.4.15 1-2 15 0 0 3 26.0 30 13 12 15 13 2 (less than 25.0 IP) 0 0 0 0.1 0 0 1 0 0 14 16 4 Baynham, B.3.80 2-0 5 4 1 0 23.2 26 11

		1110										
1977 Statistics												1975 Statistics
Player AVG G Wilson, M. 357 49 Van Bever, M335 56 McLean, C. 311 50 Repsher, D. 301 56 Murphy, B. .287 56 Hinkel, J. .278 55 Long, J. .270 54 Jonson, G. .238 56 King, S. .220 47 (less than 100 at-bats) .26 .27	AB 185 227 183 209 195 194 196 210 164	R 46 60 38 48 23 42 33 24 18	H 66 57 63 56 54 53 50 36	2B 10 14 7 11 6 5 6 7	3B 3 0 2 2 0 1 1 2 0	HR 8 5 11 15 9 1 5	36 19	SLG .573 .476 .454 .531 .546 .443 .300 .354	BB 21 28 21 32 24 33 14 5 12	SO 32 29 44 15 37 26 21 31	SB 33 46 11 3 8 1 3 0	Player AVG Small, H. 390 Hancock, G.351 King, S. 341 Pankovits, J.315 Cook, S. 302 Fleming, J. 293 Van Bever, M.288 Keatley, G. 276 Grantz, J. 237 (less than 100 a
Lebo, M. 1.000 3 Parrish, R267 9 Williams, T240 20 Crapps, R188 17 Small, D176 17 Kish, M171 20 Ness, R000 5	2 15 25 32 34 35 7 913	0 2 10 6 8 2 0 365 183	2 4 6 6 6 0 541 403	0 2 3 2 0 0 78 49	0 0 1 0 13 4	0 0 1 1 0 2 0 65 20	1 2 4 5 0 308	1.000 .267 .440 .438 .235 .400 .000 .439 .287	1 2 5 7 9 3 0 218 200	0 4 6 8 3 11 4 303 420	0 0 0 0 0 108 34	Chakales, J333 McLean, C. 290 Bass, E. 242 Parrish, R. 227 Repsher, D. 224 Lavigne, R. 222 Branham, D. 182 Hinkel, J. 167 Small, D. 133 Ward, G. 000
Player ERA W-L Martz, R. 1.98 14-0 Thomas, S. 2.12 4-2 Lewis, J. 2.17 11-6 Hutchens, H.2.20 7-0 Lynch, E. 2.32 6-1 (less than 25.0 IP)	APP 16 13 20 12 10	GS 16 2 17 8 10	CG 10 2 13 2 2	2	IP 131.2 46.2 149.0 57.1 62.0	H 104 34 111 52 49	R 35 14 40 24 19	ER 29 11 36 14 16	BB 36 20 44 35 19	SO 106 40 145 42 51	WP 4 0 6 8 1	LeHeup, A000 Cromer, M000 Lewis, T000 Thomas, S000 Lynch, E000 Totals .297 Opponents.188
Chakales, J. 2.08 0-0 Toalson, M. 2.33 1-0 McLean, C. 6.75 0-1 Kish, M. 11.45 1-1 Crapps, R. 13.50 0-0 Karcher, K.13.50 0-0 Wilson, M.27.00 0-1 Totals 2.61 43-12 Opponents5.3912-43		0 2 0 0 1 56 56	0 0 0 0 0 0 29 16		4.1 19.1 8.0 11.0 0.2 4.0 1.2 495.2 475.2	6 20 7 9 1 5 5 403 541	7 9 15 1 6 5 183 365	1 5 14 1 5 144 285	4 5 12 15 2 5 3 200 218	0 13 9 8 0 4 3 420 303	0 1 2 0 1 1 25 35	Player ERA Bass, E. 1.40 Lewis, T. 1.82 Ward, G. 1.88 Lavigne, R. 2.16 McLean, C. 2.94 Cromer, M. 4.00 (less than 25.0 I)
1976 Statistics												Thomas, S. 0.00 Luckstone, T.0.00 Lynch, E. 6.23
Player AVC G Keatley, G. .399 52 King, S. .331 48 Van Bever, M314 52 Cook, S. .307 52 Pankovits, J294 51 Repsher, D279 39 Grantz, J260 48 Fleming, J231 47 McLean, C. .212 46	AB 183 178 191 205 204 104 181 156 151	R 26 46 53 36 46 19 56 24 27	H 73 59 60 63 60 29 47 36 32	2B 11 14 9 7 8 5 7 3 3	3B 2 1 3 4 0 1 3 0 2	HR 12 12 3 6 12 3 7 0 7	RBI 46 53 23 41 49 19 24 16 22	SLG .678 .624 .440 .468 .510 .433 .448 .250 .397	BB 36 22 33 17 14 6 28 15 17	SO 24 25 23 18 27 14 26 26 24	SB 1 9 56 10 31 9 28 14 23	Lynch, E. 6.23 Chakales, J.27.00 Totals 2.00 Opponents5.55 1974 Statistics Player AVG Small, H. 360 Gambrell, J355 Bass, E. 291
(less than 100 at-bats Mixon, T. 444 15 Mixon, T. .444 15 Parrish, R. .417 10 Hinkel, J. .306 23 Ness, R. .273 18 Insana, J. .200 7 Crapps, R. .200 9 Small, D. .183 33 Kish, M. .167 10 Lewis, T. .000 19 Rizzutto, P. .000 34 Lewis, J. .000 16 Toalson, M.<000	9 12 72 11 5 5 82 6 6 3 1 1 1 1 2 767	3 2 15 1 1 1 2 25 0 0 396 226	4 5 22 3 1 1 5 1 0 0 0 0 5 5 11 401	0 2 0 1 0 3 0 0 0 0 0 0 0 0 5 60	0 0 0 0 0 0 0 0 0 0 0 0 0 0 0 0 0 0 0	0 7 0 0 0 0 0 0 0 0 0 0 0 0 0 0 0 0 0 0	3 1 16 0 0 0 0 0 342	.444 .583 .625 .273 .400 .200 .220 .167 .000 .000 .000 .000 .000 .000 .000 .0	0 9 2 0 2 11 0 1 0 0 0 2 13 209	0 1 11 2 2 1 10 2 5 2 1 1 0 245 389	1 0 0 0 0 5 0 0 0 28 0 0 28 0 0 218 25	Ford, E. 288 Grantz, J. 287 Pankovits, J239 Choate, D. 217 (less than 100 a Fleming, J. 317 Repsher, D. 293 Johnson, A. 286 Matusek, F. 281 LeHeup, A. 267 Johnson, M.262 Lavigne, R. 229 Small, D. 208 Rogers, R. 191 Wojcicki, L. 158 Shull, K. 143 Dericib, P. 200
Player ERA W-L Lynch, E. 2.63 9-1 McLean, C. 2.79 6-1 Lewis, J. 2.84 8-5 Lewis, T. 3.08 10-3 Hutchens, H.4.37 3-2 Thomas, S. 5.46 2-2	APP 16 11 16 16 13 12	GS 7 11 15 8 3	CG 3 6 9 2 0	SV 1 0 0 0 0	IP 68.1 58.0 95.0 108.0 59.2 29.2	H 49 43 80 86 64 36	R 25 23 39 45 37 24	ER 20 18 30 37 29 18	BB 22 29 37 49 36 16	SO 64 53 69 113 46 28	WP 2 4 3 5 2 1	Parrish, R. 105 Hinkel, J. 095 Sisk, M. 056 Lewis, T. 000 Cromer, M. 000 Luckstone, T.000 Thomas, S Boone, D
(less than 25.0 IP) Kish, M. 2.70 0-0 Kimrey, B. 3.86 0-0 Crapps, R. 6.75 0-0 Toalson, M.9.00 0-0 Chakales, J.14.63 0-0 Totals 3.5538-14 Opponents6.2714-38		0 0 0 52 52	0 0 0 23 15		6.2 7.0 4.0 8.0 448.1 432.0		5 3 7 15 226 396	2 3 4 13 177 301	6 2 3 4 5 209 213	4 3 4 389 245	1 0 2 21 39	Totals .274 Opponents.196 Player ERA Bass, E. 1.10 Lavigne, R. 1.15 Ward, G. 1.30 Johnson, A. 1.35 Luckstone, T.2.00 Lewis, T. 2.29

I	1975 Statistics											
	Player AVG Small, H. .390 Hancock, G351 King, S. Pankovits, J315 Cook, S. Cook, S. .302 Fleming, J. .293 Van Bever, M288 Keatley, G. Grantz, J. .237 (less than 100 ar .37	53 20 54 21 48 17 57 21 55 18 40 12 54 15 51 15 58 21	1 44 6 36 .3 49 9 31 23 25 53 37 52 22	H 78 74 60 67 57 36 44 42 52	2B 13 6 10 18 6 3 7 8 4	3B 1 1 5 2 1 2 2 1	HR 19 7 4 1 0 7 4	RBI 66 20 34 46 30 14 14 38 38	SLG .750 .403 .563 .545 .418 .358 .359 .493 .320	 BB 24 8 31 22 16 8 12 25 18 	SO 14 18 33 24 23 19 22 30 23	SB 7 19 8 23 10 7 20 1 21
	Chakales, J. 333 McLean, C. 290 Bass, E. 242 Parrish, R. 227 Repsher, D. 224 Lavigne, R. 222 Branham, D. 182 Hinkel, J. 167 Small, D. 133 Ward, G. 000 LeHeup, A. 000 Cromer, M. 000 Cromer, M. 000 Dewis, T. 000 Thomas, S. 000 Lynch, E. 000 Totals 297 Opponents.188	40 6 17 2 33 5 23 2 15 1 20 2 18 3 13 2 16 14 6 5 58 194		1 18 16 5 13 6 2 4 4 4 1 0 0 0 0 579 337	0 4 2 0 0 1 1 1 1 0 0 0 0 0 0 0 0 84 52	0 1 1 0 0 0 0 0 0 0 0 0 0 0 0 0 0 0 0 0	0 1 0 1 0 1 0 1 0 1 0 0 0 0 0 0 57 14	0 0 0 334	.333 .435 .303 .364 .276 .259 .208 .233 .000 .000 .000 .000 .000 .000 .000	0 10 2 7 4 6 6 9 1 0 0 0 0 0 211 176	0 15 2 16 5 1 6 6 2 0 1 1 1 2 266 465	6 16 0 2 1 0 0 1 0 0 0 0 0 0 0 0 0 0 0 0 0 0
	Player ERA Bass, E. 1.40 Lewis, T. 1.82 Ward, G. 1.88 Lavigne, R. 2.16 McLean, C. 2.94 Cromer, M. 4.00 (less than 25.01)	17-1 2 11-0 1 14-3 1 8-0 1 0-0 1 1-2 1	P GS 1 18 4 13 8 15 2 10 5 1 .6 1	CG 9 5 8 4 0 0	1	IP 148.0 94.0 119.1 66.2 33.2 27.0	H 87 64 82 41 27 20	R 28 23 31 20 14 14	ER 23 19 25 16 11 12	BB 34 37 29 23 27 18	SO 168 71 102 50 37 25	WP 0 3 5 4 1 1
	Thomas, S. 0.00 Luckstone, T.0.00 Lynch, E. 6.23 Chakales, J.27.00 Totals 2.00 Opponents5.55	0-0 0-0 0-0 0-0 51-6 5	5 0 2 0 4 0 2 0 8 58 8 58	0 0 0 26 25		7.0 2.0 4.1 1.0 503.0 477.0	4 2 8 2 337 579	3 0 3 139 389	0 3 3 112 294	4 1 3 176 211	6 1 4 1 465 266	0 0 0 14 56
	1974 Statistics	_										
	Player AVG Small, H. .360 Gambrell, J355 Bass, E. .291 Ford, E. .288 Grantz, J. .287 Pankovits, J239 Choate, D. .217	G A 56 18 56 18 53 17 52 18 56 20 56 18 56 16	33 36 75 25 34 46 99 51 34 27	H 68 65 51 53 60 44 36	2B 9 15 10 13 4 9 1	3B 0 1 0 3 2 1 0	HR 17 1 2 4 10 6 12	RBI 65 20 33 21 25 38 30	SLG .677 .464 .383 .456 .469 .397 .440	BB 31 20 12 19 18 7 11	SO 18 14 10 19 26 32 41	SB 21 33 13 22 30 10 7
	(less than 100 a Fleming, J317 Repsher, D293 Johnson, A286 Matusek, F281 LeHeup, A267 Johnson, M262 Lavigne, R229 Small, D208 Rogers, R191 Wojcicki, L158 Shull, K105 Hinkel, J095 Sisk, M056 Lewis, T000 Cromer, M000 Luckstone, T000 Thomas, S Boone, D Totals .274 Opponents.196	19 2 40 8 22 30 5 8 33 42 42 8 33 42 21 12 21 12 21 12 18 2 20 2 18 14 10 1 1 1 56 170	3 120	13 24 2 16 4 22 11 5 4 6 4 2 2 1 0 0 0 0 0 9 3 333	5 9 0 4 0 2 2 2 0 0 1 2 1 0 0 1 2 1 0 0 0 0 0 0	0 2 0 0 0 0 0 0 0 0 0 0 0 0 0 0 0 0 0 0	0 2 2 0 1 1 0 0 0 1 1 1 1 0 0 0 0 0 0 0	1 0 1 0 0 284 105	.439 .531 .286 .404 .267 .333 .417 .191 .191 .191 .191 .191 .005 .111 .000 .000 .000 .000 .000 .00	52031 8720061 320000 1583 153	7 13 5 3 7 8 5 3 3 6 5 9 5 2 1 1 0 0 6 4 73 4 73	1 0 5 1 2 0 1 3 0 2 0 1 0 0 0 0 0 0 0 0 0 0 0 0 0 0 0 0
	Player ERA Bass, E. 1.10 Lavigne, R. 1.15 Ward, G. 1.30 Johnson, A. 1.35 Luckstone, T. 2.00 Lewis, T. 2.29 Cromer, M. 3.42	12-1 1 5-0 1 10-4 1 5-0 2 2-1 1 11-2 1 2-0 1	P GS .5 15 .0 8 .5 15 .2 2 .3 0 .4 14 .2 2	CG 8 2 8 0 0 3 0	1	IP 106.0 47.0 103.2 73.1 27.0 74.2 26.1	H 78 27 64 63 20 50 21	R 21 12 26 14 6 21 15	ER 13 6 15 11 6 19 10	BB 23 29 25 12 5 36 16	SO 129 37 116 52 20 78 24	WP 0 1 0 1 2 3
		1-0 0-0 48-8 5	7 1 1 0 6 56 6 56	0 0 21 18		14.0 0.0 472.0 447.2		4 1 120 336	3 1 84 275	5 2 153 158	17 0 473 246	0 0 8 36

Gamzeeck Baschall

Gamereck Ba	skall				YEAR-BY-YEAR STATIST
1973 Statistics				1971 Statistics	
1973 Statistics Player AVG G AB Gambrell, J.326 41 141 King, S. 315 9 130 Fleming, J. 305 26 59 Pudlock, B. 298 41 131 Small, H. 282 42 163 Shull, K. 268 30 71 Worthington.225 30 89 Ford, E. 209 Ford, E. 209 38 139 Choate, D. 190 33 63 (less than 50 at-bats) LeHeup, A. 286 4 7 Hilliard, A. 273 12 22 Matusek, F. 255 20 47 Wojcicki, L. 255 247 Johnson, A. 235 16 17 Rogers, R. 231 17 26 Robinson, B. 211 13 9 Branham, D.200 12 15 Lewis, T. 190 221 10 10	$\begin{array}{cccccccccccccccccccccccccccccccccccc$	$\begin{array}{cccccccccccccccccccccccccccccccccccc$		Player AVC G AB R H Anderson, B.330 32 112 25 37 Petoskey, B.307 30 101 16 31 Gambrell, J.301 27 73 17 22 Carpenter, B.298 31 114 20 34 Fulmer, R. .255 26 55 10 14 Pudlock, B.222 32 117 14 26 Caldwell, B.207 32 116 20 24 Choate, D. 1.65 28 79 6 13 Wojcicki, L. 151 29 86 10 13 Vojcicki, L. 151 28 2 9 Moody, T. 318 11 22 4 7 Kleinknecht, B.286 20 7 1 2 8 Moody, T. 318 11 22 4 7 Kleinknecht, B.286 20 7	2B 3B HR RBI SLG BB SO 7 0 5 14 - - - 5 0 2 12 - - - 5 0 2 12 - - - 5 0 12 16 - - - 8 1 2 16 - - - 4 2 2 16 - - - 4 2 2 16 - - - 4 2 2 16 - - - 1 0 2 4 - - - - 1 0 0 7 - - - - 2 0 0 3 - - - - 2 0 0 3 - - -
King, D000 6 0 Totals .252 42 1380 Opponents.209 42 1333	0 0 197 348 139 278	0 0 0 0.000 45 6 20 151 .33 38 5 18 120 .28	0 1 0 0 7 146 276 100 5 135 328 28	Player ERA W-L APP GS CG Robinson, B.2.28 5-1 9 4 2 Hilliard, A. 2.31 2-3 9 5 2	SV IP H R ER BB SO - 43.1 36 14 11 14 30 - 46.2 37 17 12 14 49
Player ERA W-L APP Robinson, B.1.63 3-1 11 Hilliard, A. 1.99 8-1 11 Ward, G. 2.43 7-3 13 Lewis, T. 2.54 4-1 10 Johnson, A.2.72 2-4 14 (less than 25.0 IP) Bass, E. 2.07 0-0 2 Luckstone, T.3.02 2-1 9 Beam, G. 8.70 0-2 8 King, D. 9.00 0-2 6 Totals 2.6026-15 42 Opponents3.5415-26 42	GS GG 10 6 10 7 5 1 2 0 0 0 5 0 2 0 42 19 42 15	$ \begin{array}{cccccccccccccccccccccccccccccccccccc$	$ \begin{array}{cccccccccccccccccccccccccccccccccccc$	Erbaugh, L. 2.49 6-3 13 11 3 Beam, G. 3.86 2-3 9 7 1 Bolton, E. 4.19 1-2 8 5 0 (less than 25.0 IP) Houston, P. 1.25 2-1 15 0 0 Kleinknecht, B.9.00 0-0 1 0 0 Kleinknecht, B.9.00 0 0 Totals 2.8619-13 32 32 8 0 0 11 13 1970 Statistics 5 5 10 10 10 10 11 11 12 11 12 11 12 11 12 11 12 11 12 11 12 12 12 11 12 12 12 11 12 12 12 11 12 12 12 11 12 12 12 11 13 13 12 12 11 13 12 12 11 13 13 13 13 14 14 14 14 14 14 14 14 <th>- 75.2 66 32 21 32 60 - 49.0 40 24 21 37 41 - 38.2 37 23 17 21 35 - 21.2 16 5 3 6 14 - 4.0 5 3 2 2 5 - 1.0 2 1 1 0 0 - 0.0 0 1 3 0 - 280.0 239 120 89 129 234 - 274.0 256 158 111 114 206</th>	- 75.2 66 32 21 32 60 - 49.0 40 24 21 37 41 - 38.2 37 23 17 21 35 - 21.2 16 5 3 6 14 - 4.0 5 3 2 2 5 - 1.0 2 1 1 0 0 - 0.0 0 1 3 0 - 280.0 239 120 89 129 234 - 274.0 256 158 111 114 206
1972 Statistics				Player AVG G AB R H	2B 3B HR RBI SLG BB SO
Player AVG G AB Small, H. 379 39 140 Shull, K. 345 6 58 Gambrell, J.321 40 131 Ford, E. 275 41 153 Petoskey, B.270 40 115 Pudlock, B. 261 41 138 Carpenter, P.261 40 111 Choate, D. 212 37 104 Kleinknecht, B.212 30 52 Moody, T. 175 38 80 (less than 50 at-bats) Heckle, B. 600 4 5 Moody, T. 175 38 30 122 231 Johnson, M.333 12 12 12 12 Erbaugh, L. 306 17 36 36 Sisk, M. 200 6 5 38 36 Bass, E. 179 18 39 39 38 16 1111 Hill, E. 200 <t< th=""><th></th><th>2B 3B HR RBI SLC 11 1 4 21 3 0 1 7 12 0 1 7 6 2 1 17 4 1 2 10 5 0 6 27 4 1 1 0 3 1 0 0 2 10 1 1 3 8 0 0 0 2 10 3 1 0 0 2 10 1 0 0 2 10 1 0 0 2 10 0 0 1 3 1 0 0 1 3 1 0 0 1 3 0 1 0 0 0 0 0 0 0 0</th><th>$\begin{array}{cccccccccccccccccccccccccccccccccccc$</th><th>Anderson, B. 310 34 113 22 35 Caldwell, B. 287 32 101 9 29 Moody, T. 234 27 94 8 22 Petoskey, B. 231 32 91 14 21 (13-90 at-bats) Smith, J. 385 10 13 0 5 Fulmer, R. 313 22 48 1 15 Bolton, E. 313 10 16 0 5 Livornese, T. 292 24 48 8 14 Churchwell, D. 224 19 49 5 11 Hill, E. 219 9 32 0 7 Pudlock, B. 215 24 79 10 17 Lance, G. 207 24 58 11 12 Jones, T. 192 16 26 3 5 Stanley, D. 186 24 70 9 13 Hilliard, A. 179 17 28 1 5 Land, J. 177 26 79 0 14 Erbaugh, L. 176 13 17 0 3 Barfield, H. 159 18 63 3 10 Beam, G. 056 9 18 0 1 Brown, J. 045 20 22 13 1 (less than 10 at-bats) Kleinknecht, B.500 7 2 0 1 Nolfrey, G. 500 1 2 0 1 Robinson, B.375 6 8 0 3 Houston, P. 000 8 4 0 0 Totals .230 34 1087 117 250 Opponents.235 34 1080 157 254</th><th>$\begin{array}{cccccccccccccccccccccccccccccccccccc$</th></t<>		2B 3B HR RBI SLC 11 1 4 21 3 0 1 7 12 0 1 7 6 2 1 17 4 1 2 10 5 0 6 27 4 1 1 0 3 1 0 0 2 10 1 1 3 8 0 0 0 2 10 3 1 0 0 2 10 1 0 0 2 10 1 0 0 2 10 0 0 1 3 1 0 0 1 3 1 0 0 1 3 0 1 0 0 0 0 0 0 0 0	$\begin{array}{cccccccccccccccccccccccccccccccccccc$	Anderson, B. 310 34 113 22 35 Caldwell, B. 287 32 101 9 29 Moody, T. 234 27 94 8 22 Petoskey, B. 231 32 91 14 21 (13-90 at-bats) Smith, J. 385 10 13 0 5 Fulmer, R. 313 22 48 1 15 Bolton, E. 313 10 16 0 5 Livornese, T. 292 24 48 8 14 Churchwell, D. 224 19 49 5 11 Hill, E. 219 9 32 0 7 Pudlock, B. 215 24 79 10 17 Lance, G. 207 24 58 11 12 Jones, T. 192 16 26 3 5 Stanley, D. 186 24 70 9 13 Hilliard, A. 179 17 28 1 5 Land, J. 177 26 79 0 14 Erbaugh, L. 176 13 17 0 3 Barfield, H. 159 18 63 3 10 Beam, G. 056 9 18 0 1 Brown, J. 045 20 22 13 1 (less than 10 at-bats) Kleinknecht, B.500 7 2 0 1 Nolfrey, G. 500 1 2 0 1 Robinson, B.375 6 8 0 3 Houston, P. 000 8 4 0 0 Totals .230 34 1087 117 250 Opponents.235 34 1080 157 254	$\begin{array}{cccccccccccccccccccccccccccccccccccc$
Opponents.206 41 1297 Player ERA W-L APP Robinson, B.1.35 1-0 9 Erbaugh, L. 1.46 6-5 14 Bass, E. 1.50 5-1 9 Hilliard, A. 1.59 2-3 8 Beam, G. 2.14 6-2 12 Ward, G. 2.70 3-3 8 (less than 25.0 IP) Spence, D.<0.00 0-0 1 Spence, D. 0.00 0-0 1 Houston, P. 5.79 2-0 10 Lassonde, P.15.430-2 2 Barkley, R. 2.02 0-0 1 1 1 Opponents3.5116-25 0-0 1 1 0	125 267 GS CG 2 0 10 9 9 5 7 2 5 2 0 0 0 0 0 0 0 0 0 0 41 17	29 9 14 105 SV IP H R EI 1 26.2 24 8 1 0 65.2 43 21 1 2 56.1 49 24 11 0 54.2 33 18 11 1 43.1 31 16 13 0 1.0 2 0 0 2 9.1 13 7 0 0 1.1 2 3 3 3	- - 25 R BB SO WP 4 6 9 0 5 21 73 4 1 19 82 0 0 18 58 1 3 33 53 3 6 31 0 0 1 0 6 3 6 4 2 0 3 1 1 0 3 1 1 0 3 0 0 3 1 1 0 0 3 0 0 9 112 314 8	Player ERA W-L APP GS CG Beam, G. 1.53 2-4 9 8 2 Erbaugh, L. 2.16 0-1 12 1 1 Bolton, E. 2.34 6-3 10 7 4 Hilliard, A. 3.44 3.4 12 9 2 (less than 25.0 IP) Image: Comparison of the	

BB ----**SO** ---**SB** 13 3 7 16

 $\begin{array}{c} 0 \\ 1 \\ 0 \\ 2 \\ 2 \\ 0 \\ 2 \\ 5 \\ 0 \\ 3 \\ 0 \\ 1 \\ 0 \\ 0 \\ 0 \\ 4 \end{array}$

WP 0 2 1 0 **SO** 29 22 36 53 **BB** 14 22 18 21

YEAR-BY-YEAR RECORDS

Gamerick Baseball

I CAN-DI	-TEAR REGURDS					SUMILII	ZOUZEUU
Year	Coach	Record	Runs	Орр	Home	Away	Neutral
1892	None	1-0-0	14		1-0-0	0-0-0	0-0-0
1893	None	4-0-0	49	15	4-0-0	0-0-0	0-0-0
1894	No Team						
1895	None	0-1-0	4	7	0-1-0	0-0-0	0-0-0
1896	(Mgr.) E.R. Wilson	3-4-0	63	68	2-3-0	1-1-0	0-0-0
1897	(Mgr.) Lede Hagood	4-3-0 1-4-0	73 26	77 54	3-3-0 1-2-0	1-0-0 0-2-0	0-0-0 0-0-0
1898 1899	(Mgr.) W.C. Benet, Jr. (Mgr.) J.C. Hughes	1-4-0 1-8-0	26 47	54 152	1-2-0 1-5-0	0-2-0	0-0-0
1900	(Mgr.) A.H. Brooker	7-4-0	131	59	5-2-0	2-2-0	0-0-0
1900	(Mgr.) J.D. Ardrey	6-3-0	96	65	4-2-0	1-1-0	1-0-0
1902	(Mgr.) G.B. Timmerman	6-4-0	60	41	5-3-0	1-1-0	0-0-0
1903	W. Augustus Lee	8-3-1	103	63	6-0-1	2-3-0	0-0-0
1904	W. Augustus Lee	3-3-0	39	51	2-2-0	1-0-0	0-1-0
1905	L. William Earle	5-7-1	100	84	4-2-0	1-3-1	0-2-0
1906	George Needham	1-7-0	30	82	1-2-0	0-3-0	0-2-0
1907	Dicky James	11-6-0	92	59	9-1-0	2-3-0	0-2-0
1908 1909	Frank Lohr R.C. (Dick) Reid	10-3-1 11-6-0	68 77	56 39	8-0-0 8-4-0	2-3-1 2-2-0	0-0-0 1-0-0
1909	Bill Breitenstein	11-5-0	90	52	7-5-0	4-0-0	0-0-0
1910	P.L. Wright	11-6-0	93	82	8-2-0	2-3-0	1-1-0
1912	James G. Driver	11-11-0	138	101	9-3-0	2-7-0	0-1-0
1913	James G. Driver	11-8-1	119	64	9-5-0	2-3-0	0-0-1
1914	G.I. Guerrant	12-7-1	82	78	10-3-0	2-4-1	0-0-0
1915	Syd Smith	6-11-0	80	109	5-6-0	1-5-0	0-0-0
1916	Bill Clark	9-14-0	77	109	6-8-0	2-5-0	1-1-0
1917	Dixon Foster	4-7-2	65	105	2-3-1	1-3-1	1-1-0
1918 1919	Dixon Foster Dixon Foster	11-13-0 9-13-0	86 73	69 93	10-7-0 7-8-0	1-6-0 2-5-0	0-0-0 0-0-0
1919	Dixon Foster	3-18-0	93	163	0-7-0	1-9-0	2-2-0
1920	Bill Clark	3-12-1	63	105	2-6-0	0-5-1	1-1-0
1922	Bill Clark	8-7-1	95	85	5-0-0	3-6-1	1-1-0
1923	Bill Clark	8-8-0	92	93	6-4-0	1-4-0	0-0-0
1924	Bill Clark	10-8-0	74	98	5-4-0	4-4-0	1-0-0
1925	Branch Bocock	4-9-0	65	98	3-5-0	1-4-0	0-0-0
1926	Branch Bocock	6-4-0	53	34	3-1-0	3-2-0	0-1-0
1927 1928	Branch Bocock	7-8-0 7-8-1	86 83	91 80	6-2-0 5-3-1	1-6-0	0-0-0
1928	Billy Laval Billy Laval	8-4-0	100	66	5-1-0	1-4-0 2-3-0	1-1-0 1-0-0
1929	Billy Laval	14-5	135	67	10-1-0	2-4-0	2-0-0
1931	Billy Laval	15-3-0	184	59	8-1-0	7-2-0	0-0-0
1932	Billy Laval	16-7-0	184	95	9-3-0	6-4-0	1-0-0
1933	Billy Laval	17-3-0	179	83	11-1-0	6-2-0	0-0-0
1934	Billy Laval	12-3-0	129	43	6-3-0	6-0-0	0-0-0
1935	Dutch Stamman	8-10-0	77	96	5-4-0	3-6-0	0-0-0
1936	Dutch Stamman	5-9-1	70	108	2-4-1	3-5-0	0-0-0
1937 1938	Dutch Stamman Catfish Smith	5-6-0 12-7-0	71 129	78 82	2-3-0 6-4-0	3-3-0 6-3-0	0-0-0 0-0-0
1938	Catfish Smith	10-11-0	133	145	7-7-0	3-4-0	0-0-0
1940	Ted Petoskey	8-9-0	112	115	5-5-0	3-2-0	0-2-0
1941	Ted Petoskey	10-8-0	93	84	7-2-0	2-5-0	1-1-0
1942	Ted Petoskey	6-11-0	77	131	2-5-0	4-6-0	0-0-0
1943	Kay Kirven	5-6-0	53	89	3-1-0	2-5-0	0-0-0
1944	H.W. Klocker	4-4-0	53	60	2-2-0	2-2-0	0-0-0
1945	Johnnie McMillan	8-4-0	84	41	5-2-0	3-2-0	0-0-0
1946 1947	Catfish Smith Catfish Smith	10-13-0 8-17-0	131 180	161 190	7-6-0 5-9-0	3-6-0 3-7-0	0-1-0 0-1-0
1947	Ted Petoskey	6-14-0	106	130	4-6-0	2-6-0	0-2-0
1949	Ted Petoskey	15-6-0	146	107	10-1-0	5-5-0	0-0-0
1950	Ted Petoskey	16-9-1	198	135	7-4-1	9-5-0	0-0-0
1951	Ted Petoskey	6-15-0	106	169	2-9-0	4-5-0	0-1-0
1952	Ted Petoskey	9-8-0	72	70	6-2-0	1-3-0	2-3-0
1953	Ted Petoskey	8-11-0	103	131	6-4-0	2-6-0	0-1-0
1954	Ted Petoskey	10-10-0	91	106	6-5-0	4-5-0	0-0-0
1955 1056	Ted Petoskey	10-10-0	122	122	5-7-0	5-3-0	0-0-0
1956 1957	Ted Petoskey Joe Grugan	9-9-0 9-9-0	107 79	100 99	6-3-0 7-2-0	3-6-0 2-7-0	0-0-0 0-0-0
1957	Joe Grugan	9-9-0 7-14-0	80	126	5-7-0	2-7-0	0-0-0
1958	Joe Grugan	12-12-0	110	94	10-6-0	2-6-0	0-0-0
1960	Joe Grugan	4-18-0	106	161	2-7-0	1-10-0	1-1-0
1961	Joe Grugan	3-15-0	68	122	3-5-0	0-10-0	0-0-0
1962	Joe Grugan	9-11-0	105	140	7-4-0	2-7-0	0-0-0
1963	Joe Grugan	7-14-0	87	136	6-6-0	1-8-0	0-0-0
1964 1065	Bob Reising	15-12-0	126	99	7-4-0	6-8-0	2-0-0
1965 1966	Bob Reising Dick Weldon	16-12-0 15-8-0	107 124	114 79	12-7-0 11-2-0	4-5-0 4-6-0	0-0-0 0-0-0
1966 1967	Dick Weldon Jack Powers	21-8-0	124 150	79 97	16-2-0	4-6-0 5-6-0	0-0-0
1.507		2100	100		1020	500	000

Geme	och Bardvall					YEAR-BY-	YEAR RECORDS
Year	Coach	Record	Runs	Орр	Home	Away	Neutral
1968	Jack Powers	14-11-0	93	95	9-6-0	5-5-0	0-0-0
1969	Jack Powers	12-21-1	111	148	6-9-1	6-12-0	0-0-0
1970	Bobby Richardson	14-20-0	117	157	6-8-0	5-9-0	3-3-0
1971	Bobby Richardson	18-12-0	149	111	14-6-0	4-6-0	0-0-0
1972	Bobby Richardson	25-16-0	188	125	21-8-0	3-2-0	1-6-0
1973	Bobby Richardson	26-15-1	200	142	16-8-1	6-4-0	4-3-0
1974	Bobby Richardson	48-8-0	336	120	30-2-0	14-4-0	4-2-0
1975	Bobby Richardson	51-6-1	389	139	30-1-0	14-2-0	7-3-1
1976	Bobby Richardson	38-14-0	396	226	26-5-0	11-9-0	1-0-0
1977	June Raines	43-12-1	365	183	28-4-0	11-6-1	4-2-0
1978	June Raines	31-14-0	322	176	23-6-0	8-8-0	0-0-0
1979	June Raines	31-16-0	286	167	23-10-0	8-6-0	0-0-0
1980	June Raines	39-11-0	388	170	25-2-0	12-9-0	2-0-0
1981	June Raines	46-15-0	532	298	25-9-0	14-8-0	3-2-0
1982	June Raines	45-13-0	449	243	33-4-0	11-7-0	1-2-0
1983	June Raines	35-13-0	363	205	22-3-0	12-8-0	1-1-0
1984	June Raines	41-18-0	386	281	23-8-0	13-8-0	5-2-0
1985	June Raines	47-22-0	629	371	34-5-0	10-15-0	3-2-0
1986	June Raines	43-23-0	518	325	21-12-0	18-8-0	4-3-0
1987	June Raines	39-14-0	451	294	26-9-0	13-5-0	0-0-0
1988	June Raines	43-21-0	439	334	24-6-0	14-14-0	5-1-0
1989	June Raines	34-23-0	413	296	28-8-0	6-15-0	0-0-0
1990	June Raines	33-25-0	339	295	23-11-0	9-9-0	1-5-0
1991	June Raines	40-22-0	432	317	28-6-0 23-7-0	9-14-0	3-2-0 8-3-0
1992	June Raines	42-22-0 39-20-1	531 433	323 270	23-7-0 28-8-0	11-12-0 10-11-1	
1993	June Raines		455 379	302	28-8-0		1-1-0
1994 1995	June Raines June Raines	35-23-0 32-25-0	338	335	23-12-0	12-10-0 8-13-0	0-1-0 3-1-0
1995	June Raines	25-28-0	372	402	16-11-0	8-15-0	1-2-0
1990	Ray Tanner	33-24-0	605	402	24-12-0	8-13-0	1-2-0
1997	Ray Tanner	44-18-0	520	360	29-10-0	12-4-0	3-4-0
1998	Ray Tanner	35-23-0	404	313	26-9-0	7-10-0	2-4-0
2000	Ray Tanner	56-10-0	537	276	37-4-0	15-4-0	4-2-0
2000	Ray Tanner	49-20-0	484	273	31-6-0	10-11-0	8-3-0
2001	Ray Tanner	57-18-0	584	371	32-9-0	14-5-0	11-4-0
2002	Ray Tanner	45-22-0	437	268	29-7-0	9-10-0	7-5-0
2003	Ray Tanner	53-17-0	492	270	35-6-0	10-9-0	8-2-0
2005	Ray Tanner	41-23-0	404	274	26-7-0	11-13-0	4-3-0
2006	Ray Tanner	41-25-0	487	343	28-8-0	10-14-0	3-3-0
2007	Ray Tanner	46-20-0	520	304	27-6-0	13-12-0	6-2-0
2008	Ray Tanner	40-23-0	443	309	27-8-0	10-13-0	3-2-0
2009	Ray Tanner	40-23-0	479	349	26-9-0	12-12-0	2-2-0
2010	Ray Tanner	54-16-0	499	285	30-6-0	17-7-0	7-3-0
2011	Ray Tanner	55-14-0	419	212	36-4-0	12-8-0	7-2-0
2012	Ray Tanner	49-20-0	351	227	32-7-0	11-8-0	6-5-0
2013	Chad Holbrook	43-20-0	377	234	31-6-0	12-10-0	0-4-0
2014	Chad Holbrook	44-18-0	330	183	34-7-0	9-9-0	1-2-0
2015	Chad Holbrook	32-25-0	315	278	25-11-0	6-13-0	1-1-0
2016	Chad Holbrook	46-18-0	402	242	34-7-0	12-7-0	0-4-0
2017	Chad Holbrook	35-25-0	305	257	23-13-0	9-8-0	3-4-0
2018	Mark Kingston	37-26-0	390	296	24-10-0	10-12-0	3-4-0
2019	Mark Kingston	28-28-0	308	342	18-15-0	7-11-0	3-2-0
2020	Mark Kingston	12-4-0	111	49	10-3-0	1-1-0	1-0-0
2021	Mark Kingston	34-23-0	319	245	23-10-0	10-11-0	1-2-0
2022	Mark Kingston	27-28-0	314	321	21-12-0	4-14-0	2-2-0
Totals		2,706-1,642-17	28,226	20,722	1,798-687-7	725-803-8	183-152-2
			By The	Decade			

	by me becaue										
	Decade	W-L-T	Pct.	Runs	Орр.	Home	Pct.	Away	Pct.	Neutral	Pct.
	1890's	14-20-1	.446	276	371	12-14-0	.462	2-6-0	.250	0-0-0	—
	1900's	68-46-3	.594	796	599	52-18-1	.739	14-21-2	.405	2-7-0	.222
	1910's	95-95-4	.500	903	862	73-50-1	.593	19-41-2	.323	3-4-1	.438
	1920's	64-86-3	.424	804	925	40-33-1	.547	17-47-2	.262	7-6-0	.538
	1930's	114-64-1	.640	1291	856	66-31-1	.679	45-33-0	.577	3-0-0	1.000
	1940's	80-92-0	.465	1035	1117	50-39-0	.562	29-46-0	.387	1-7-0	.125
	1950's	96-107-1	.473	1068	1152	60-49-1	.550	34-53-0	.391	2-5-0	.286
	1960's	116-130-1	.472	1077	1191	79-52-1	.602	34-77-0	.306	3-1-0	.750
	1970's	325-133-3	.708	2748	1546	217-58-1	.788	84-56-1	.599	24-19-1	.557
	1980's	412-173-0	.704	4568	2817	265-62-0	.810	123-97-0	.559	24-14-0	.632
	1990's	358-230-1	.609	4353	3342	241-107-0	.693	94-109-1	.463	23-24-0	.489
	2000's	468-201-0	.700	4868	3037	298-70-0	.810	114-103-0	.525	56-28-0	.667
	2010's	423-210-0	.668	3696	2556	287-86-0	.769	105-93-0	.530	31-31-0	.500
	2020's	73-55	.570	744	615	54-25-0	.684	28-25	.528	4-4	.500
I											


2010, 2011 NATIONAL CHAMPIONS • 11-TIME COLLEGE WORLD SERIES PARTICIPANT

COACHING RECORDS


Gameereds Baseball



JUNE RAINES 763-380-2; 20 years 1977-1996



RAY TANNER 738-316-0; 16 years 1997-2012







BOBBY **TED PETOSKEY BILLY LAVAL** 113-120-1; 12 Years 89-33-1; 7 years **RICHARDSON** 1940-42; 1948-56 1928-34 220-91-2; 7 years 1970-76 No. Coach **Years Seasons** Home Neutral Overall Pct. Runs Opp. Away 1 June Raines 1977-96 20 501-148-0 217-201-2 45-31-0 763-380-2 .667 8365 5587 2 Ray Tanner 1997-2012 16 475-118-0 181-151-0 82-47-0 738-316-0 .700 7665 4659 3 .706 1020 Bobby Richardson 1970-76 7 143-38-1 57-36-0 20-17-1 220-91-2 1775 4 Chad Holbrook 2013-2017 5 147-44-0 48-47-0 5-15-0 200-106-0 .654 1729 1194 5 Mark Kingston 2018-pres. 5 96-50 32-49 10-10 138-109 .559 1442 1253 6 Ted Petoskey 1940-42 12 66-53-1 44-57-0 3-10-0 113-120-1 .485 1333 1409 1948-56 7 7 994 **Billy Laval** 54-13-1 30-19-0 5-1-0 89-33-1 .728 493 1928-34 8 Joe Grugan 7 40-37-0 10-55-0 1-1-0 51-93-0 .354 635 878 1957-63 9 Jack Powers 3 31-17-1 16-23-0 0-0-0 47-40-1 .540 354 1967-69 340 10 Catfish Smith 1938-39 4 25-26-0 15-20-0 0-2-0 40-48-0 .455 573 578 1946-47 11 Bill Clark 1916 5 24-22-0 10-24-2 4-3-0 38-49-2 .438 401 502 1921-24 12 **Bob Reising** 1964-65 2 19-11-0 10-13-0 2-0-0 31-24-0 .564 233 213 3-3-0 27-51-2 13 **Dixon Foster** 1917-20 4 19-25-1 5-23-1 .350 317 430 14 James G. Driver 1912-13 2 18-8-0 4-10-0 0-1-1 22-19-1 .536 257 165 15 Dutch Stamman 1935-37 3 9-11-1 9-14-0 0-0-0 18-25-1 .420 218 282 3 16 Branch Bocock 1925-27 12-8-0 5-12-0 0-1-0 17-21-0 .447 204 223 **Dick Weldon** 1 4-6-0 0-0-0 124 79 17 1966 11-2-0 15-8-0 .652 G.I. Guerrant 1 0-0-0 12-7-1 .625 82 78 18 1914 10-3-0 2-4-1 19 P.L. Wright 1 8-2-0 2-3-0 1-1-0 11-6-0 .647 93 82 1911 77 20 Dick Reid 8-4-0 2-2-0 1-0-0 11-6-0 .647 39 1909 1 21 1907 1 9-1-0 2-3-0 0-2-0 11-6-0 .647 92 59 **Dicky James** 7-5-0 11-5-0 90 22 **Bill Breitenstein** 1910 1 4-0-0 0-0-0 .688 52 23 W. Augustus Lee 1903-04 2 8-2-1 3-3-0 0-1-0 11-6-1 .639 142 114 24 Frank Lohr 1908 1 8-0-0 2-3-1 0-0-0 10-3-1 .750 68 56 25 Johnnie McMillan 1945 1 5-2-0 3-2-0 0-0-0 8-4-0 .667 84 41 26 Syd Smith 1915 1 5-6-0 1-5-0 0-0-0 6-11-0 .353 80 109 27 William Earle 1905 1 4-2-0 1-3-1 0-2-0 5-7-1 .423 100 84 28 Kay Kirven 1943 1 3-1-0 2-5-0 0-0-0 5-6-0 .455 53 89 53 29 H.W. Klocker 1944 1 2-2-0 2-2-0 0-0-0 4-4-0 .500 60

0-3-0

2-5-0

0-2-0

1-2-0

725-803-8 183-152-2 2,706-1642-17

1-7-0

33-31-0

.125

.516

.622

30

563

28,226 20,722

8

546

30

George Needham

No Coach

Totals

1906

1892-1902

1

10

1-2-0

30-24-0

128 1,798-687-7

Sammerk Baseball

BATTING

Team Batting Average Season: .341 in 1997 (57 games)

At Bats Game: 65 vs. Clemson 4/13/1994 Season: 2,757 in 2002 (75 games)

Opponents At Bats *Game*: 63 by North Carolina 4/8/1967 *Season*: 2,590 in 2002 (75 games)

Runs Scored

Game: 38 vs. Charleston Southern 2/14/2004(38-0);vs.Clemson4/23/1997 (38-16) Season: 629 in 1985 (69 games)

Runs Scored Both Teams Game: 54 vs. Clemson 4/23/1997 (38-16)

Hits

Inning: 11 vs. Charleston Southern 2/14/2004 (2nd Inn. 3 1B, 4 2B, 4 HR) *Game*: 35 vs. Charleston Southern 2/14/2004 (15 IB, 11 2B, 2 3B, 7 HR) *Season*: 868 in 2002 (75 games)

Singles

Game: 19 vs. The Citadel 4/17/1986; vs. Ga. Southern 2/27/1997 *Season:* 550 in 2002 (75 games)

Doubles

Game: 11 vs. Charleston Southern 2/14/2004 Season: 178 in 2002 (75 games)

Triples

Game: 5 vs. The Citadel 4/17/1986 *Season*: 23 in 1931 (16 games) *Season (Modern Era)*: 21 in 2000 (66 games)

Home Runs

Inning: 5 vs. Georgia 6/10/2006 Game: 9 vs. Cincinnati 3/21/1985 Season: 144 in 1985 (69 games)

Runs Batted In

Inning: 12 vs. Charleston Southern 2/14/2004 (2nd Inning) Game: 37 vs. Charleston Southern 2/14/2004 Season: 570 in 1985 (69 games)

Consecutive Home Runs

5 vs. Georgia 6/10/2006 (2nd inning; Neil Giesler, Justin Smoak, Phil Disher, Andrew Crisp, Robbie Grinestaff) (ties NCAA record)

Consecutive Hits

8 vs. Mississippi 5/3/2002 (3rd inning, HR, 1B, 1B, 1B, 1B, HR, 1B, HR)

Consecutive Baserunners

12 vs. Florida 5/16/1992 (2B, BB, BB, HP, BB, BB, 1B, BB, 1B, BB, 1B, BB, 1B, BB, 1B, BB)

Total Bases

Inning: 27 vs. Charleston Southern 2/14/2004 (3 1B, 4 2B, 4 HR) *Game:* 71 vs. Charleston Southern 2/14/2004 (15 1B, 11 2B, 2 3B, 4 HR) *Season:* 1,448 in 2002 (550 1B, 178 2B, 18 3B, 122 HR)

Times Struck Out

Game: 21 vs. Clemson (2/27/2021) Season: 545 in 2021 (57 games)

Bases on Balls Received, Season 375 in 1985 (69 games)

Times Hit by Pitch Game: 6 vs. Florida (3/27/2021); vs. Old Dominion (6/5/2021) Season: 89 in 2010 (70 games)

Stolen Bases Game: 9, vs. Wake Forest 4/25/70 Season: 218 in 1976 (52 games)

Stolen Base Attempts, Season 249 in 1976 (52 games)

Times Caught Stealing, Season 36 in 1974 (56 games — 174 att.)

FIELDING

Highest Fielding Percentage, Season .980 in 2012 (69 games); 4th in nation .980 in 2018 (63 games); 5th in nation

Errorless Games, Season 34 in 2012 (69 games)

Consecutive Errorless Games, Season 13 in 2006

Lowest Fielding Percentage, Season .943 in 1996 (53 games)

Putouts

Game: 51 vs. Clemson 4/13/1994; vs. Georgia 4/30/1968; vs. North Carolina 4/8/1967 *Season:* 2,028 in 2002 (75 games)

Assists

Game: 30 vs. North Carolina 4/8/1967 (17 innings) 9 *Inning Game*: 21 vs. The Citadel 4/18/1987 *Season*: 775 in 1985 (69 games)

Errors

Game: 16 vs. Newberry 4/4/1903 Game (Modern Era): 9 vs. Georgia Southern 4/6/1974 Season: 124 in 1996 (53 games); in 1981 (61 games)

Errors by Opponents

Game: 24 by Newberry 3/30/1900 Modern Era: 10 by N.C. State 5/11/1962 Season: 125 in 1981 (61 games); 1997 (57 games)

Total Chances

Game: 81 vs. North Carolina 4/8/1967 (51 PO, 30 A, O E) 9 Inning Game: 49 vs. The Citadel 4/18/1978 (27 PO, 21 A, 1 E) Season: 2,646 in 1985 (69 games) (1,768 PO, 775 A, 103 E)

Putouts by Opponents

 Game: 50 by Georgia 4/30/1968; by

 North
 Carolina
 4/8/1967; by

 Clemson
 4/13/1994

 Season: 1,953 in 2002 (75 games)

Assists by Opponents

Game: 22 by Clemson 4/27/1986 (12 innings) 9 Inning Game: 19 by Baptist 5/7/1988 South Carolina tied a NCAA Division I record for consecutive home runs when the Gamecocks hit five straight in a 15-6 victory over Georgia in the 2006 NCAA Super Regional, June 10, 2006.











The five consecutive home runs were hit in the second inning. The five Gamecocks who hit the home runs in order (from top, left to right); Neil Giesler, Justin Smoak, Phil Disher, Andrew Crisp and Robbie Grinestaff.

South Carolina tallied eight home runs on the afternoon.

Season: 780 in 2002 (75 games)

Total Chances by Opponents

Game: 73 by Clemson 4/13/1994 (50 PO, 21 A, 2 E) 9 Inning Game: 46 by Baptist 5/7/1988 (27 PO, 19 A, O E) Season: 2,846 in 2002 (75 games) (1,953 PO, 780 A, 113 E)

Double Plays Season: 81 in 2011 (69 games)

Double Plays by Opponents *Season:* 66 in 1986 (66 games)

Triple Plays vs. Texas A&M 5/6/2022 vs. Georgia 4/9/1999 vs. New Orleans 4/12/1987

vs. Wofford 4/13/1937 vs. The Citadel 4/25/1936

Triple Plays by Opponents by West Virginia 5/27/1982

Passed Balls Allowed, Season 24 in 1999 (58 games)

Passed Balls by Opponents, Season 29 in 2002 (75 games)

Opponents Caught Stealing Season 38 in 1994 (58 games — 92 att.)

Stolen Bases Allowed Season 74 in 1990 (58 games)

TEAM RECORDS

PITCHING

Lowest Earned Run Average, Season 1.60 in 1974 (472 IP; Led Nation)

Highest Earned Run Average, Season 6.20 in 1997 (501 IP)

Innings Pitched, Season 676 in 2002 (75 games)

Shutouts Pitched, Season 14 in 1974 (56 games)

Complete Games by Staff, Season 29 in 1977 (56 games)

Saves, Season 27 in 2012 (69 games)

Wild Pitches by Staff, Season 73 in 1992 (64 games)

Wild Pitches by Opponents, Season 98 in 1992 (64 games)

Balks, Season 13 in 1992 (64 games) 13 in 1991 (61 games)

Balks by Opponents, Season 14 in 2002 (75 games); 1998 (62 games)

Hits Allowed Game: 28 by Arkansas 3/30/1997 Season: 686 in 2002 (75 games)

Runs Allowed Game: 33 vs. Lafayette in 1899 (2-33) Game (Modern Era): 30 vs. Arkansas 3/30/1997 (7-30) Season: 425 in 1997 (57 games)

Singles Allowed Game: 18 by Arkansas 3/30/1997 Season: 503 in 1985 (69 games)

Doubles Allowed Game: 7 vs. Wichita State 4/16/1991; 7 vs. Mississippi 4/2/1995 Season: 119 in 1996 (53 games)

Triples Allowed Game: 2 by several opponents; most recent by LSU 5/27/2017 Season: 16 in 1976 (52 games) 16 in 1995 (57 games)

Home Runs Allowed Inning: 4 by Miami 5/23/1998 Game: 8 by Miami 5/23/1998; Clemson 5/8/1962 Season: 100 in 1998 (62 games)

Runs Batted In Allowed Game: 30 by Arkansas 3/30/1997 Season: 388 in 1997 (57 games)

Bases on Balls Allowed, Season 296 in 2002 (75 games)

Hit Batters by Staff Game: 7 vs. Wofford 3/11/2009 Season: 74 in 2010 (70 games); 74 in 2009 (63 games) Strikeouts by Pitching Staff Game: 19 vs. Florida 3/26/2021 (five pitchers) Season: 660 in 2004 (70 games)

SEASON

Games Played, Season 75 in 2002

Games Won, Season 57 in 2002 (57-10)

Games Lost, Season 28 in 1996 (25-28) 28 in 2019 (28-28) 28 in 2022 (27-28)

Games Tied, Season 2 in 1922 (8-6-2); 1917 (3-6-2)

Highest Winning Percentage, Season .888 in 1975 (51-6-1)

Lowest Winning Percentage, Season .000 in 1895 (0-1)

Lowest Winning Percentage, Season (Modern Era) .167 in 1961 (3-15)

Games Won At Home 36 in 2011 (36-4)

Games Won On Road 18 in 1986 (18-8)

SEC Wins 25 in 2000 (25-5)

SEC Losses 22 in 2019 (8-22)

SEC Series Victories 9 in 2002: 2011

Consecutive Wins 22 (2/4/00 to 3/19/00)

Consecutive Wins to Open Season 22 in 2000 (2/4 to 3/19)

Consecutive SEC Wins 17 in 2000 (3/26 to 5/5)

Consecutive SEC Series Victories 10 (last 3 series of 2009 and first 7 series of 2010)

Consecutive Postseason Wins 22 - 2010-2012 (NCAA Division I Record)

Largest Victory Margin 38 vs. Charleston Southern (38-0) 2/14/04

Largest Defeat Margin 31 vs. Lafayette 4/1/1899 (2-33) *Modern Era:* 23 vs. Arkansas 3/30/97 (7-30)

Consecutive Games Without Being Shutout 199 (5/25/1974 to 4/15/1978)



South Carolina's NCAA Record 22 Consecutive Postseason Wins

2010 NCAA College World Series (Omaha, Neb.)

June 22, 2010	Arizona State	W. 11-4
June 24, 2010	Oklahoma	W, 3-2 (12 inn.)
		W, 5-1
June 26, 2010	Clemson	

2010 CWS Championship Series (Omaha, Neb.)

June 28, 2010	UCLA	
June 29, 2010	UCLA	W, 2-1 (11 inn.)

2011 NCAA Regional (Columbia, S.C.)

June 3, 2011	Georgia Southern	W, 2-1
	•	W, 11-5
June 5-6, 2011	Stetson	

2011 NCAA Super Regional (Columbia, S.C.)

June 11, 2011	Connecticut.	W, 5-	-1
June 12, 2011	Connecticut.	W, 8-	-2

2011 NCAA College World Series (Omaha, Neb.)

June 19, 2011	.Texas A&M.	W, 5-4
June 21, 2011	.Virginia	
June 24, 2011	.Virginia	W, 3-2 (13 inn.)

2011 CWS Championship Series (Omaha, Neb.)

June 27, 2011	Florida	W, 2-1 (11 inn.)
June 28, 2011	Florida	W, 5-2

2012 NCAA Regional (Columbia, S.C.)

June 1, 2012	.Manhattan	W, 7-0
June 2, 2012	.Clemson	W, 5-4 (12 inn.)
June 3, 2012	.Clemson	W, 4-3

2012 NCAA Super Regional (Columbia, S.C.)

June 9, 2012	Oklahoma	W, 5-0
June 10-11, 2012	.Oklahoma	W, 5-1

From 2010 to 2012, South Carolina won 22 consecutive postseason games including 12 straight victories at the College World Series. Both are NCAA records. South Carolina's 30-4 (.882) record from 2010 to 2012 in the NCAA Tournament is the fifth best three-year postseason record in NCAA history.

During the streak, the Gamecocks won national championships in 2010 and 2011 and finished as national runner-up in 2012.



Games Played

Season: 75 Brian Buscher, Trey Dyson, Drew Meyer, Steve Thomas in 2002 Freshman: 69 Tanner English 2012 Career: 255 Michael Campbell 2003-06

Consecutive Games Started

Season: 75 Drew Meyer, 2002 Career: 236 Mac White, 1992-94

Batting Average

Season: Fewer Than 100 AB: .440 Bill Harley 1931 (33-75) More Than 100 AB: .419 Ryan Bordenick 1997 (96-229) Freshman: .379 Hank Small 1974 (53-140)

Career Batting Average

One Year: .385 by Adrian Adkins 1988 (87-226) Two Years: .373 by Joe Biernat 1992-93 (140-370) Three Years: .365 by Skeets Thomas 1988-90 (230-631)

Four Years: .357 by Ryan Bordenick 1995-98 (211-591) Righthanded Batter: .365 by Skeets Thomas 1988-90 Lefthanded Batter: .373 by Joe Biernat 1992-93

Switch Hitter: .333 by Justin Smoak 2006-08 (246-739)

At Bats

Game: 9 Mark Gugino vs. Clemson 4/13/1994 Season: 334, Drew Meyer, 2002 Freshman: 256, Drew Meyer, 2000 Career: 950, Michael Campbell, 2003-06 (255 games)

Hits Game: 6

Nate Janowicz vs. Kentucky

- 4/23/2000 (61B); RyanBordenickvs.Clemson4/23/97 (3 1B, 2 2B, 1 HR); Mike Curry vs. Western Carolina 3/19/97 (5 1B, 1 HR); Bill Harley vs. Erskine 4/11/31 (5 1B, 1 2B) Season: 120 Drew Meyer (75 games) Freshman: 89 Jackie Bradley, Jr. 2009 (63 games) Career: 303 Mac White 1991-94 (236 games) Righthanded Batter: 263 Whit Merrifield 2008-10 (195 games) Lefthanded Batter: 303 Mac White
- 1991-94 (236 games) Switch Hitter: 265 Landon Powell
- 2001-04 (251 games)

Consecutive Hits

9 by Tim Angiolini 1999 (4 Games); by Skeets Thomas 1989 (2 games)

Runs Scored

Game: 6 Adam Everett vs. Clemson 4/23/1997; Derick Urquhart vs. Clemson 4/23/1997; RyanBordenickvs.Clemson4/23/1997; Randy Thompson vs. The Citadel

4/22/1992; Joe McCarthy vs. Wofford 3/6/1980 Season: 102 Mike Curry 1998 (62 games)


Freshman: 71 Drew Meyer 2000 (65 games) Career: 223 Derick Urquhart 1995-98

- (217 games) Righthanded Batter: 174 Garrett Carter
- 1985-88 Lefthanded Batter: 223 Derick Urquhart 1995-98
- Switch Hitter: 188 Justin Smoak 2006-08 (194 games)

Singles

Game: 6 Nate Janowicz vs. Kentucky 4/23/2000

Season: 86 Drew Meyer 2002 (75 games) Freshman: 65 Jackie Bradley, Jr. 2009



Drew Meyer (2000-02) was inducted into the USC Athletic Hall of Fame in 2013. Meyer's 120 hits in 2002 is a single-season record. He holds additional records including 209 career singles.

(63 games)

Career: 209 Drew Meyer 2000-02 Righthanded Batter: 191 Andrew Crisp 2005-08 (238 games) Lefthanded Batter: 209 Drew Meyer 2000-02

Switch Hitter: 143 Jeff Barns 1985-87

Doubles

Inning: 2 Trey McDaniel vs. Charleston Southern 2/14/04 Game: 3

Justin Row at Vanderbilt 4/27/2018; Jonah Bride vs. Florida 3/17/2018; Dom Thompson-Williams at Furman 4/20/2016;

Alex Destino vs. College of Charleston 3/29/2016;

Evan Marzilli vs. Princeton 3/9/2012; Adrian Morales vs. Kentucky 4/2/2011; Christian Walkerat Kentucky 5/7/2010; Parker Bangs vs. Alabama 5/1/2010; Phil Disher vs. Georgia 5/19/2007: Reese Havens at Mississippi State 3/23/2007;

Harley Lail vs. Brown 3/9/2007; Justin Smoak at Furman 5/16/2006; Bryan Triplett vs. Arkansas 3/28/2004; Steve Thomas vs. Clemson 3/2/2002; Landon Powell vs. Charleston

Southern 2/9/2002; John McHenry vs. East Carolina, 2/11/2000;

Brian Roberts vs. Vanderbilt 3/26/1999; Derick Urquhart vs. Clemson 4/23/1997;

Eric Stanton vs. Richmond 2/24/1996; Mac White vs. LSU 3/28/1993; Randy Thompson vs. The Citadel 4/2/1992:

Bobby Underwood vs. Southern Miss. 3/27/1988;

Phil Lillo vs. Newberry 2/23/1987; Greg Morhardt vs. Mercer 4/3/1982; Paul Hollins vs. Virginia 3/16/1981; Jamey Thaw vs. Erskine 3/11/1981; John Gambrell vs. Clemson

4/21/1972; Charley Williams vs. Clemson 5/819/1962;

Heber(Rock)Stroudvs.MSU3/27/1940 Season:26SteveThomas2002(75games) Freshman:22MikeCurry1996(52games) Career: 67 Mac White 1991-94 (236 games)

Řighthanded Batter: 45 Christian Walker (238 games)

Lefthanded Batter: 67 Mac White 1991-94 (197 games)

Switch Hitter: 61 Landon Powell 2001-04 (251 games)

Triples

Game: 2 Brady Allen vs. Charleston Southern 4/22019;Lonnie Chisenhall vs. Western Kentucky 2/10/2007; Steven Tolleson vs. Radford 2/18/2005; Michael

Campbell vs. Florida 4/10/2004; Brian Buscher

vs. Coastal Carolina 2/24/2002;Adam Everett vs. Auburn 3/7/1997; Rob

DeBoer vs. Coastal Carolina 3/5/1991; Dave Hollins vs. Francis Marion 2/25/87; Jeff Barns vs. The Citadel 4/17/1986; Garrett Carter vs. Georgia Tech 3/2/1986;

Phillip Wilson vs. Clemson 5/8/1982; John Marquardt vs. Tennessee 4/23/1978; Jeff Grantz vs. Clemson 5/8/1976; Earl Dunham vs.Wofford 5/14/1947; Bill Harley vs. Citadel 5/9/1931

Season: 8 Elliott Caldwell, 2015 (57 games) Freshman: 5 Phillip Wilson 1982 (52 games) Career: 13 Michael Campbell (255 games) 2003-06

Righthanded Batter: 12 Bill Harley 1930-32 Lefthanded Batter: 13 Michael Campbell 2003-06

INDIVIDUAL BATTING RECORDS

Switch Hitter: 6 Jeff Barns 1985-87

Home Runs

Inning: 2 Kevin Melillo vs. Charleston Southern 2/14/2004; Mike Dezenzo

vs. Charleston Southern 2/19/1993 Game: 3 Wes Clarke vs. Winthrop

2/23/2021; Justin Smoak vs. Wofford 4/23/2008;

Justin Smoak vs. Wonord 4/25/2008, Justin Smoak vs. USC Upstate 4/15/2008; James Darnell vs. Kentucky

4/15/2008; James Darnell at College of Charleston 3/18/2008; Lander Dowelly: Coargin 5 (23/2004)

Landon Powell vs. Georgia 5/23/2004; Michael Campbell vs. Wofford 3/23/2004;

Bryon Jeffcoat vs. Clemson 3/3/2001; Mark Gugino vs. Charlotte 3/11/1994; Jeff Barns vs. Louisville 4/7/1987; CharlieAldrichvs.TheCitadel4/17/1986; Jeff Morris vs. Virginia Tech 3/5/1986; Rob Rinehart vs. Clemson 4/27/85;

Dave Hollins vs. Cincinnati 3/21/1985; Chris Boyle vs. Baptist 4/15/1983 Season: 29 Yaron Peters 2002 (72 games)

Freshman: 17 Justin Smoak 2006 (66 games)

Career: 62 Justin Smoak 2006-08 (194 games)*Righthanded Batter:* 48 Hank Small 1972-75

Lefthanded Batter: 45 Jeff Parnell 1990-93 Switch Hitter: 62 Justin Smoak 2006-08

Consecutive Games: 5 Trey Dyson 2000 (vs. Davidson, vs. Clemson, vs. Kentucky, 3)

Runs Batted In

Game: 9 Justin Smoak vs. USC Upstate 4/15/2008;

RyanBordenickvs.Clemson4/23/1997; Eric Stanton vs. West Virginia 3/2/1997; Randy Thompson vs. The Citadel 4/2/1992;

Wes Westbrook vs. Ga. Southern 4/7/1979

Season: 95 Yaron Peters 2002 (72 games) Freshman: 63 Justin Smoak 2006 (66 games)

Career: 207 Justin Smoak 2006-08 (194 games)

Righthanded Batter: 198 Chris Boyle 1981-84

LefthandedBatter: 198MacWhite 1991-94 Switch Hitter: 207 Justin Smoak 2006-08

Total Bases

Game: 14 Jeff Barns vs. Louisville 4/7/1987 (2B, 3 HR); Charlie Aldrich vs. The

Citadel 4/17/1986 (2 1B, 3 HR) Season: 215 Yaron Peters 2002

(72 games - 46 1B, 19 2B, 1 3B, 23 HR) Freshman: 143 Justin Smoak 2006

(39 1B; 18 2B; 0 3B; 17 HR) Career: 485 Justin Smoak 2006-08

(194 games — 131 1B, 53 2B, 0 3B, 62 HR)

Righthanded Batter: 433 Hank Small 1972-75

LefthandedBatter: 472 Mac White 1991-94 Switch Hitter: 485 Justin Smoak 2006-08

Slugging Percentage

Season: .767 John Marquardt 1978 (TB 135, AB 176) Freshman: .586 Justin Smoak 2006

(TB 143, AB 244)

Career Slugging Percentage

Two Years: .698 Jerry Shepherd 1991-92 (TB 264, AB 378)

Three Years: .656 Justin Smoak 2006-08 (TB 485; AB 739) Four Years: .626 Hank Small 1972-75 (TB 433; AB 692)


INDIVIDUAL BATTING RECORDS



Trey Dyson hit for the cycle on May 20, 2000 in a 9-8 win at Duke. He is one of six Gamecocks to accomplish the feat.



Brian Roberts set a singleseason record in 1999 with 67 stolen bases in 58 games.



Whit Merrifield hit safely in 26 straight games from 2009 to the 2010 season.

Sacrifice Hits

Game: 4 Tommy King vs. Arkansas 3/28/2004 (ties NCAA record) Season: 23 Whit Merrifield 2008 (63

games) Freshman: 23 Whit Merrifield 2008 (63 games)

Career: 47 Whit Merrifield 2008-10 (195 games)

Sacrifice Flies

Game: 2, many players; most recent Luke Berryhill vs. The Citadel

3/12/2019 Freshman: 2 Lonnie Chisenhall vs. Western Kentucky 2/10/2007

Season: 8 Graham Saiko 2013 (63 games); Chase Vergason 2013 (63 games)

- Evan Marzilli 2012 (69 games); Jim Curl 1981 (61 games); Jim Pankovits 1974 (56 games)
- Freshman: 8 Jim Pankovits 1974
- (56 games) Career: 17 Jim Curl 1978-81 (173 games)

Times Hit by Pitch

Game: 3 Luke Berryhill vs. Utah Valley 2/22/2019:

Scott Wingo vs. Duquesne 3/7/2008; Rob Streichervs. Mississippi 3/16/1996; Brandon Walters vs. Charlotte 2/13/1996:

Adrian Adkins vs. Ohio State 3/20/1988; Ricky Lee vs. Furman 3/5/1981 Season: 21 Brandon Walters 1996

(52 games) Freshman: 17 Scott Wingo 2008

(63 games) Career: 63 Scott Wingo 2008-2011 (254 games)

Stolen Bases

Game: 5 several players; most recent Mike Curry vs.Mississippi

4/3/1998 Season: 67 Brian Roberts 1999 (58 games, 79 attempts) Freshman: 20 Mike Curry 1996

(52 games, 25 attempts) Career: 122 Mike Curry 1996-98

(167 games, 139 attempts) Mark Van Bever 1975-77 (162 games, 142 attempts)

Times Caught Stealing

Season: 14 Drew Meyer 2002 (53 attempts) Freshman: 7 Mac White 1991 (60 games, 23 attempts) Career: 24 Drew Meyer 2000-02 (209 games, 96 attempts)

Opponents Caught Stealing

Game: 4 Dave Willman vs. Florida State 4/22/1990 Season: 23 Landon Powell 2003 Career: 55 Landon Powell 2001-04 (251 games); Dave Willman 1989-92 (182)

Bases on Balls

Game: 5 Alex Destino vs. Liberty (5/10/2017) Season: 71 Joe McCarthy 1981 (59 games) Freshman: 43 Drew Meyer 2000 (65 games) Career: 151 Justin Smoak 2006-08 (194 games)

Righthanded Batter: 123 John Sullivan 1981-82-83-84 Lefthanded Batter: 149 Jeff Parnell 1990-91-92-93

Switch Hitter: 151 Justin Smoak 2006-08

Intentional Bases on Balls

Game: 3 Jeff Parnell vs. Arkansas 4/3/1993 Season: 18 Justin Smoak 2008 (63 games) Career: 28 Justin Smoak 2006-08 (194 games)

Hit for Cycle

TJ Hopkins vs. Valparaiso 3/10/2019 Kyle Martin at Florida 4/11/2015 Brendan Winn vs. Charleston Southern 2/14/2004; Michael Floyd vs. Davidson, 3/13/2001; Trey Dyson vs. Duke 5/10/2000; Brennan Dees vs. Wofford 3/22/2000; Derek Urquhart vs. Vanderbilt 4/24/1998; Derek Urquhart vs. George Mason 3/5/1995

Game: 5 Noah Campbell vs. Liberty 2/15/2019




Gameerck Baseball

Derek Urquhart hit for the cycle in 1995 and in 1998.

Season: 85 Brendan Winn 2004 (70 games) Freshman: 71 Tanner English 2012 (69 games) Career: 252 Jeff Parnell 1990-93 (223 games) Righthanded Batter: 195 Craig Dour 1994-97 Lefthanded Batter: 252 Jeff Parnell 1990-93 Switch Hitter: 171 Landon Powell 2001-04

Consecutive Games Batting Safely 31 Gene Cone 2016 Freshman: 19 Hank Small 1972



When the calendar turned to June, Christian Walker's consistent bat was crucial to Carolina's run throughout the postseason from 2010-12.

At the College World Series, he tied Dustin Ackley of North Carolina for a College World Series record with 28 career hits.

For three straight years he earned College World Series All-Tournament Team honors.

Strikeouts



Innings Pitched

Game: 15 Billy Reitmeier vs. North Carolina 4/8/67 (No Decision) Season: 149 Jim Lewis 1977

(20 appearances)

- Freshman: 102.0 Braden Webb 2016 (18 appearances)
- Career: 482.0 Kip Bouknight
- 1998-01 (81 appearances) Righthanded: 482.0 Kip Bouknight
- 1998-01 (81 appearances) Lefthanded: 361 1/3 Jason Haynie
- 1993-96 (68 appearances)

Appearances

Season: 50 John Taylor 2011 (50 relief) Freshman: 31 Matt Price 2010 Career: 110 Tyler Webb 2010-13 (12 starts, 98 relief) Righthanded: 102 Matt Price 2009-12 (6 starts, 96 relief) Lefthanded: 110 Tyler Webb 2010-13 (12 starts, 98 relief)

Starts

Season: 20 Michael Roth 2012; Michael Roth 2011; Blake Cooper 2010 Freshman: 17 Braden Webb 2016 Career: 66 Kip Bouknight, 1998-01 Righthanded: 66 Kip Bouknight, 1998-01 Lefthanded: 61 Jason Haynie 1993-96

Relief Appearances

Season: 50 John Taylor 2011 Freshman: 31 Matt Price 2010 Career: 98 Tyler Webb 2010-13 Righthanded: 96 Matt Price 2009-12 Lefthanded: 98 Tyler Webb 2010-13

Won-Loss Percentage

Season: 1.000 Randy Martz 1977 (14-0); others with fewer wins Freshman: 1.000 Sam Dyson 2008 (8-0) others with fewer wins

Career Won-Loss Percentage

One Year: 1.000 Randy Martz 1977 (14-0) Two Years: 1.000 Ray Lavigne 1974-75 (13-0) Three Years: .795 David Marchbanks 2001-03 (31-8) Four Years: .918 Earl Bass 1972-75 (34-3)

Wins

Season: 17 Kip Bouknight 2000 (17-1);

Earl Bass 1975 (17-1)

Freshman: 11 Kip Bouknight 1998 (11-3) Career: 45 Kip Bouknight 1998-01(45-12) Righthanded: 45 Kip Bouknight 1998-01 Lefthanded: 36 Tim Lewis 1973-76

Losses

Season: 7 Thomas Farr 2021 (3-7); Brian Rountree 1989 (6-7); Bill Camp 1951 (2-7) Freshman: 6 Braden Webb 2016 (10-6); Carmen Mlodzinski 2018 (3-6) Career: 18 Jason Haynie 1993-96 (27-18) Righthanded: 15 Aaron Rawl 2002-05; Heyward Tunstill 1952-55 Lefthanded: 18 Jason Haynie 1993-96 (27-18)

Saves

Season: 21 Blake Taylor 2002 (33 appearances) Freshman: 10 Matt Price 2010 (31 appearances) Career: 43 Matt Price 2009-12 (102 appearances) Righthanded: 43 Matt Price 2009-12 (102 appeaerances) Lefthanded: 20 Tyler Webb 2010-13 (110 appearances)

Decisions

Season: 18 David Marchbanks 2003 15-3); Kip Bouknight 2000 (17-1); Mike Cook 1985 (16-2); Earl Bass 1975 (17-1) Freshman: 16 Braden Webb 2016 (10-6) Career: 57 Kip Bouknight 1998-01

- (45-12) Righthanded: Kip Bouknight 1998-01
- (45-12) Lefthanded: 42 Tim Lewis 1973-76 (36-6)

Shutouts

Season: 4 Earl Bass 1975 (18 starts); Earl Bass 1974 (15 starts); Greg Ward 1973 (10 starts); Alan Hilliard 1973 (10 starts) Freshman: 2 Earl Bass 1972 (9 starts) Career: 10 Earl Bass 1972-75 (44 starts) Righthanded: 10 Earl Bass 1972-75 Lefthanded: 5 Tim Lewis 1973-76; Bobby Bryant 1965-67; Alan Hilliard 1970-73

Strikeouts

Game: 17 Alan Hilliard vs. The Citadel 4/25/1972; George Beam vs.N.C. State 3/4/1972 Freshman (Game): 15 Brian Williams vs. Georgia Tech 5/29/1988 Season: 168 Mike Cook, 1985 (141 IP);

Earl Bass 1975 (148 IP) *Freshman:* 128 Braden Webb 2016 (102.0 IP) *Career:* 457 Kip Bouknight, 1998-01 (482 innings) *Righthander:* 457 Kip Bouknight, 1998-01 (482 innings)

Lefthander: 332 Tim Lewis 1973-76

Bases on Balls

Season: 66 Jared Baker 1991 (122 2/3 IP) Freshman: 48 Braden Webb 2016 (102.0IP) Career: 182 Kip Bouknight 1998-01 (482 innings pitched) Righthander: 182 Kip Bouknight 1998-01 (482 IP) Lefthander: 171 Jason Haynie 1993-96 (361 1/3 IP)

Strikeouts Per Nine Innings

Season: 13.90 Brett Kerry 2021 (84 SO, 54 1/3 IP) Freshman: 13.42 Matt Price 2010 (83 SO, 55 2/3 IP) Career: 11.8 Brett Kerry 2019-21 (127.2 IP)

Fewest BB Per Nine Innings

Season: 1.02 Jack Wynkoop 2014 (10 BB, 88.0 IP) Freshman: 1.17 Greg Ward 1972 (6 BB, 78 1/3 IP) Career: 1.55 Loveard McMichael 1964-66 (36 BB, 209 IP; NCAA Record)

Earned Run Average

Season (min 2 decisions): 0.36 Josh Reagan (25 1/3 IP, 1 ER, 3-0) Season (min 40 IP): 0.76 Jeff Twitty 1979 (47 2/3 IP, 3 ER, 5-2 — 2nd in NCAA) Freshman: 1.50 Earl Bass 1972

(65 2/3 IP, 11 ER, 5-1) Career: 1.34 Earl Bass 1972-75 (328 1/3 IP, 49 ER, 34-3)

Hit Batters

Game: 4 Kip Bouknight vs. Liberty 5/26/2000; George Beam vs. Western Carolina 4/10/1972 Season: 20 Sam Dyson 2010 (103.0 IP) Freshman: 14 Forrest Koumas 2011 (73.0 IP)

INDIVIDUAL PITCHING RECORDS

Career: 44 Blake Cooper 2007-10 (377.0 IP)

Wild Pitches

Season: 18 Gary Bell 2002 (110 IP) (64 2/3 IP) Freshman: 14 Braden Webb 2016 (102.0 IP) Wally Maynard 1992 (47 2/3 IP)

vvaliy ivlaynard 1992 (47 273 IP) Career: 31 Brent Moore 1994-97 (143.1 IP)

Balks

Game: 3 Tony Spires vs. Clemson 3/31/89; Larry Price vs. Georgia Tech 3/12/83 *Season:* 10 Rich Pratt 1992 (85 2/3 IP) *Freshman:* 3 Nolan Belcher 2009 (82 2/3 IP) *Career:* 16 Rich Pratt 1990-93 (345 IP)

Runners Picked Off

Season: 12 Scott Pace 1994 (106 1/3 IP) Freshman: 3 Nolan Belcher 2009 (82 2/3 IP) Rich Pratt 1990 (56 1/3 IP) Career: 23 Rich Pratt 1990-93 (345 IP)

Consecutive Strikeouts

Game: 8 Julian Bosnic vs. Dayton 2/20/2021 Freshman: 5 Matt Threehouse vs.

Western Carolina 2/26/1989 Brett Kerry vs. Valparaiso 3/10/2019 Will Sanders vs. Missouri 4/11/2021

No Hit Games

Colby Holmes, Forrest Koumas and Josh Knab vs. Albany 2/24/2013 (14-1) Ray Lavigne vs. George Mason 3/26/1975 (8-0)

Tim Lewis vs. Old Dominion 3/25/1975 (10-0)

Billy Reitmeier vs. Georgia 3/27/1967 (5-0)

Frank Sherer vs. Presbyterian 5/3/1949 (6-0)

Grayson Wolfe vs. Presbyterian 5/3/1932 (22-1)

Milton Adams vs. Guilford 4/3/1914 (1-0)

No Hit Games by Opponents

Jack Leiter, Vanderbilt 3/20/2021 (5-0) Brad Myers, Northwestern 2/24/1990 (4-0)

Herb Busch, Virginia 5/10/1957 (5-0) Billy Odell, Clemson 5/4/1954


Earl Bass and Kip Bouknight figure prominently in the record book.

Both players were All-America selections and are tied for the single-season record at South Carolina with 17 victories.

Bass recorded four complete game shutouts, both in 1974 and 1975 and holds the career record with 10 in 44 starts. His career earned run average of 1.34 is still the best in school history as he allowed just 49 earned runs in 328.1 career innings.

Bouknight was the 2000 Golden Spikes Award winner presented by USA Baseball. He holds career school records for innings pitched (482.0), starts (66), wins (45) and innings pitched (457.0).

Bass was inducted into the USC Hall of Fame in 1989. Bouknight was inducted into the USC Hall of Fame in 2007.





INDIVIDUAL FIELDING RECORDS

FIELDING PERCENTAGE

Pitcher

Season: 1.000; Kip Bouknight, 2001 (16 PO, 25 A); others with fewer chances

Career: 1.000 Loveard McMichael 1964-66 (5 PO, 78 A); others with fewer chances

Catcher

Season: 1.000 Drew Choate 1972 (275 PO, 29 A) Career: .994 Grayson Greiner 2012-14 (1168 PO, 97 A, 7 E)

First Baseman

Season: 1.000 Steve Pearce 2004 (460 PO, 22 A, 0 E, 50 games) Career: .997 Steve Pearce 2004-05 (795 PO, 61A, 3E)

Second Baseman

Season: .988 DC Arendas 2014 (67 PO, 104 A, 2 E) Career: .981 Jeff Grantz 1973-76 (178 PO, 239 A, 8E)

Third Baseman

Season: .975 Jonah Bride 2016 (33 PO, 84 A, 3 E, 64 games) Career: .963 Neil Giesler 2005-06 (70 PO, 137 A, 8 E, 100 games)

Shortstop

Season: .976 Bobby Haney 2010 (83 PO, 162 A, 6 E) Career: .969 Jeff Grantz 1973-76 (121 PO, 194 A, 10 E)

Outfielder

Season: 1.000 Marcus McBeth 2000 (148 PO, 5 A); others with fewer chances Career (Min. 100 chances): 1.000 Randy Rodgers 1978-79 (117 PO, 5A)

PUTOUTS

Pitcher

Game: 7 Kip Bouknight vs. Delaware State, 2/16/2001 Season: 16 Kip Bouknight 2001 (23 games)

Career: 30 Kip Bouknight 1998-2001 (81 games)

Catcher

Game: 20 Colin Burgess vs. Florida 3/26/2021 Season: 609 Landon Powell 2004 (70 games) Career: 1,768 Landon Powell 2001-04

(242 games)

First Baseman

Game: 19 Eric Stanton vs. Vanderbilt 4/21/1996; Ray Baksh vs. Florida 5/8/1994 Season: 629 Christian Walker 2011 (69

games) *Career:* 1,626 Justin Smoak 2006-08 (194 games)

Second Baseman

Game: 13 Wallie Jones vs. North Carolina 4/8/1967 Season: 137 Scott Wingo 2011 (69 games) Career: 425 Scott Wingo 2008-11 (254 games)

Third Baseman

Game: 4 several players; most recent Randy Stegall vs. Kentucky 5/13/1994 *Season*: 61 Brian Buscher 2003 (67 games) *Career*: 150 Jim Pankovits 1974-76 (135 games)

Shortstop

Game: 6 Drew Meyer vs. LSU 4/8/2001; Randy Thompson vs. Georgia Tech 4/23/1991 Season: 116 Drew Meyer 2002 (75 games) Career: 337 Greg Jonson 1977-80 (198 games)

Outfielder

Game: 9 Jon Coutlangus vs. Florida 3/23/2002; Gene Cone at Coastal Carolina 3/24/2015

Season: 168 Marcus McBeth 2001 (69 games)

Career: 494 Mac White 1991-94 (23 games)



Landon Powell played 251 games in a four-year career with the Gamecocks. He was a two-time All-SEC selection and earned All-America honors in 2004. Powell's 609 putouts in 2004 is a single-season record. He also holds the career record with 1,768 putouts. He was inducted into the USC Hall of Fame in 2014.

ASSISTS

Pitcher

Game: 6 Rich Pratt vs. Newberry 2/17/1991;

Randy Martz vs. Liberty Baptist 3/11/1977 Season: 35 Michael Roth 2011 (21

games) Career: 71 Greg Ward 1972-75 (54

games)

Catcher

Game: 5BrianHucksvs.Florida 5/5/1996; Hunter Taylor at East Carolina 6/2/2018 *Season:* 65 Landon Powell 2004 (70 games) *Career:* 190 Landon Powell 2001-04 (242 games)

First Baseman

Game: 7 Trey Dyson vs. Delaware State 2/16/2001 Season: 65 Joe Datin 1985 (69 games) Career: 120 Jeff Parnell 1990-93

(208 games)

Second Baseman

Game: 9 Kevin Melillo vs. LSU 4/5/2003 Season: 245 Scott Wingo 2011 (69 games) Career: 743 Scott Wingo 2008-11 (254 games)

Third Baseman

Game: 9 John Marquardt vs. Georgia Southern 4/11/1978 Season: 141 Brian Buscher 2003 (67 games) Career: 372 John Sullivan 1981-84

(183 games)

Shortstop

Game: 11 Ryan Szwejbka vs. Florida 5/18/1994

Season: 218 Adam Everett 1998 (62 games)

Career: 644 Greg Jonson 1977-80 (198 games)

Outfielder

Game: 2 many players, most recent Joisah Sightler vs. Georgia (4/8/22) *Season:* 10 Paul Hollins 1981 (57 games) *Career:* 22 Michael Campbell 2003-06 (255 games)

Grayson Greiner set a school record with a .994 fielding percentage in his three-year career. From 2012-14, Greiner had 1,168 putouts, 97 assists and just seven errors. He earned All-America honors in 2014 and was a 3rd round MLB Draft selection in 2014. Greiner is currently a member of the Arizona Diamondbacks organization.



ERRORS

Pitcher

Game: 2 many players, most recent Carmen Mlodzinskivs. Clemson, 2/28/20 Season: 6 Randy Martz 1977 (16 games); Bobby Bryant 1966 (10 games)

Career: 11 Bobby Bryant 1965-67 (46 games)

Catcher

Game: 4 Chris Boyle vs. Georgia Southwestern 3/23/1981 Season: 12 Chris Boyle 1982 (35 games) Career: 28 Chris Boyle 1981-84

First Baseman

Game: 2 several players, most recent Riley Hogan vs. Liberty 5/10/2017 *Season:* 14 Jeff Parnell 1991 (62 games) *Career:* 38 Jeff Parnell 1990-93 (208 games)

Second Baseman

Game: 3 several players, most recent Jamey Thaw vs. Ohio State 3/28/1981 Season: 28 Jamey Thaw 1981 (55 games) Career: 45 Jamey Thaw 1980-83 (135 games)

Third Baseman

Game: 4 Kenny Welch vs. Georgia Tech 3 / 2 7 / 1 9 8 9 ; John Marquardt vs. Coastal Carolina 3/2/1978 *Season:* 24Dave Hollins 1986 (65 games) *Career:* 58 Dave Hollins 1985-87 (164 games)

Shortstop

Game: 4 Brandon Walters vs. College of Charleston 2/10/1996; Craig Dour vs. Georgia 4/17/1994;

Jeff Barns vs. Newberry 2/23/1986 Season: 29 Joe Biernat 1993 (60 games) Career: 56 Drew Meyer 2000-02 (209 games)

Outfielder

Game: 3 John Gambrell vs. Georgia Southern 4/6/1974 *Season:* 9 John Gambrell 1974 (56 games) *Career:* 17 John Gambrell 1971-74

(164 games)



Gammerch Baseball

Year	Player	н	ΔR	Δνσ
2022	Brandt Belk	64		
2021	Andrew Eyster	60	215	279
2020	Brady Allen			
2019	Andrew Eyster	51		
2018	Justin Row			
		01		
2017	Jacob Olson			
2016	Gene Cone			
2015	Kyle Martin			
2014	Kyle Martin	82	244	
2013	LB Dantzler	69	214	322
2012	Christian Walker			
2011	Christian Walker	97	271	358
2010	Jackie Bradley Jr			
2009	DeAngelo Mack			
2008	Justin Smoak			
2007	James Darnell			
2006	Michael Campbell			
2005	Steve Pearce			
2004	Steve Pearce			
2003	Brian Buscher	106	270	
2002	Yaron Peters	106	281	377
2001	Michael Floyd			
2000	Nate Janowicz	92		
1999	Adam Poe	70	206	383
	Addititi de			
1998	Mike Curry			
1997	Ryan Bordenick	96	229	419
1996	Mike Curry	66	101	Z / C
	IVIIKE CUTTY	00		
1995	Mark Mapes	70	204	
1994	Mac White	84	229	367
	Joe Biernat			
1993				
1992	Dave Wilman	/5	199	
1991	Jerry Shepherd	74	193	383
1990	Skeets Thomas	02	211	zoz
1989	Skeets Thomas	76	204	
1988	Adrian Adkins	87	226	385
	Charlie Aldrich			
1987				
1986	Joe Datin	63	173	
1985	Rob Rinehart	94	2/1	390
1984	Jim St. Laurent			
1983	Jim St. Laurent	67		
1982	Larry Hernandez			
1981	Rob Lowery			
1980	Greg Jonson			
1979	Etienne Farquharson			
1978	John Marquhardt			
1977	Mookie Wilson			
1976	Greg Keatley	73	107	300
1975	Hank Small			
1974	Hank Small	68	189	360
1973	John Gambrell			
1972	Hank Small	53	140	
1971	Butch Anderson	37	112	330
1970	Butch Anderson	วว		
1969	Don Stanley	37		
1968	Billy Cash			
1967	Dan Scarpa			
1966	Mike Fair	29	94	309
1965	Dan Scarpa			
1964	Hoke Greiner			
1963	Dick Moseley			
1962	Jack McCathern			
		JZ		
Bold in	dicates SEC leader			

Justin Smoak concluded his three-year career at South Carolina as one of the greatest offensive players in school history. A two-time All-America recipient (2007-08), Smoak was a consensus selection in the nation at first base in his junior season after he hit .383 with 23 HR and 72 RBI. In his three-year career, Smoak set school records for home runs (62), runs batted in (207), bases on balls (151) and total bases (485). He is fifth on the SEC career list for home runs and is one of only seven players in SEC history to record 60 or more round trippers. He started every game at first base for three straight years with 195 consecutive starts on the corner.

Since 1962 Six Gamecocks Have Hit .400 or Better On The Season



Jack McCathern 1962 - .400



Rob Lowery 1981 - .404




Paul Hollins 1981 - .400







Ryan Bordenick 1997 - .419



Mike Curry 1998 - .400

2010, 2011 NATIONAL CHAMPIONS • 11-TIME COLLEGE WORLD SERIES PARTICIPANT

ANNUAL BATTING CHAMPIONS

SINGLE-SEASON BATTING BESTS

Games	Played		Singles	
75	Brian Buscher	2002	86	Drew Meyer
75	Trey Dyson	2002	79	, Justin Harris
75	Drew Meyer	2002	75	Neil Giesler
75	Steve Thomas	2002	72	Jeff Barns
74	Justin Harris	2002	71	Joe Biernat
74	Landon Powell	2002	70	Brian Buscher
73	Garris Gonce	2002	69	Whit Merrifield
72	Yaron Peters	2002	68	Mike Curry
70	Whit Merrifield	2010	68	Scott Wingo
70	Scott Wingo	2010	66	Kyle Martin
70	Michael Campbell	2004	66	, Garry Hancock
70	Steve Pearce	2004		
70	Landon Powell	2004	Double	s
70	Bryan Triplett	2004	26	Steve Thomas
70	Brendan Winn	2004	24	Dave Smyth
			23	Andrew Crisp
At Bats			23	Landon Powel
334	Drew Meyer	2002	23	Drew Meyer
302	Justin Harris	2002	22	Bryan Triplett
296	Whit Merrifield	2010	22	Yaron Peters
296	Steve Thomas	2002	22	Brandon Pack
294	Brian Buscher	2002	22	Mike Curry
285	Jeff Barns	1985	21	Christian Walk
284	Trey Dyson	2002	21	Marcus McBet
281	Yaron Peters	2002	21	Brian Roberts
279	Garris Gonce	2002	21	Adam Everett
279	Marcus McBeth	2001	21	Derick Urquha
			21	Rob Rinehart
Runs S				
102	Mike Curry	1998	Triples	
87	Drew Meyer	2002	8	Elliott Caldwel
82	Adam Everett	1997	6	Jake Williams
81	Yaron Peters	2002	6	Brian Buscher
81	Ryan Bordenick	1997	5	Brady Allen
81	Derick Urquhart	1997	5	Michael Camp
79	Brian Roberts	1999	5	Drew Meyer
79	Derick Urquhart	1998	5	Nate Janowicz
77	Mike Curry	1997	5	Brennan Dees
76	Reese Havens	2008	5	Mike Curry
76	Joe Datin	1985	5	Mike Curry
1124 -			5	Adam Everett
Hits	D 11		5	Garrett Carter
120	Drew Meyer	2002	5	Phillip Wilson
106	Brian Buscher	2003	5	John Marquard
106	Yaron Peters	2002	5	Jim Pankovits
105	Steve Thomas	2002	5	John Sykes
104	Mike Curry	1998	5	Bill Harley
100	Adam Everett Jeff Barns	1998		D
100 98	Jeff Barns Justin Harris	1985 2003	Home I 29	Yaron Peters
98 97	Christian Walker	2003	29 23	Wes Clarke
97 96	Ryan Bordenick	1997	23	Nick Ebert
50	Nyan Dordenick	1331	23	Justin Smoak
			25	susun smodk

hit Merrifield 2010 1998 ike Curry 2011 ott Wingo le Martin 2014 arry Hancock 1975 2002 eve Thomas ive Smyth 1986 ndrew Crisp 2009 Indon Powell 2003 2002 rew Meyer yan Triplett 2004 iron Peters 2002 2000 andon Pack ike Curry 1996 nristian Walker 2011 arcus McBeth 2001 ian Roberts 1999 dam Everett 1998 erick Urquhart 1997 b Rinehart 1985 liott Caldwell 2015 ke Williams 2011 ian Buscher 2002 ady Allen 2019 ichael Campbell 2005 rew Meyer 2002 ate Janowicz 2000 2000 ennan Dees ike Curry 1998 1997 ike Curry 1997 lam Everett rrett Carter 1986 1982 hillip Wilson hn Marquardt 1978 n Pankovits 1975 hn Sykes 1950 ll Harley 1931 าร ron Peters 2002 'es Clarke 2021 ick Ebert 2009 lustin Smoak 2008 23 Joe Datin 1985 22 2007 Justin Smoak 22 Tripp Kelly 2000 21 Steve Pearce 2005 Steve Pearce 2004 21 21 Tim Whittaker 2001 20 Derick Urquhart 1998

2002

2003

2006

1985

1993

2003

Runs Ba	atted In	
95	Yaron Peters	2002
88	Joe Datin	1985
87	Ryan Bordenick	1997
81	James Darnell	2008
77	Derick Urguhart	1998
76	Ryan Bordenick	1998
75	Jeff Morris	1986
75	Jim Curl	1981
74	Tim Whittaker	2001
74	Brandon Pack	2000
Total B	ases	
245	Yaron Peters	2002
179	Joe Datin	1985
178	Justin Smoak	2008
177	Mike Curry	1998
174	, Brian Buscher	2003
173	Steve Pearce	2004
172	Steve Thomas	2002
171	Drew Meyer	2002
168	Adam Everett	1998
168	Derick Urquhart	1998
Strikeo		
85	Brendan Winn	2004
80	Jeff Parnell	1993
78	Brendan Winn	2005
76	Andrew Eyster	2021
76	Craig Dour	1995
73	Wes Clarke	2021
73	Eric Stanton	1998
72	Phil Disher	2008
71	Tanner English	2012
70	Phil Disher	2007
Bases	on Balls	
71	Joe McCarthy	1981
65	Jeff Parnell	1992
65	Joe Datin	1985
58	Reese Havens	2008
57	Justin Smoak	2008
55	Mark Gugino	1993
55	Larry Hernandez	1982
54	Justin Smoak	2007
54	Ryan Bordenick	1998
53	Nick Ebert	2009
53	Stacy Stokes	1994




Battin	ig Average (Min. 100 AB)
.419	Ry. Bordenick 1997 (96-229)
.418	Jim Pinkerton 1949 (N/A)
.404	Rob Lowery 1981 (82-203)
.403	Joe Biernat 1993 (94-233)
.400	Mike Curry 1998 (102-260)
.400	Paul Hollins 1981 (88-220)
.400	Jack McCathern1962 (N/A)
.399	Greg Keatley 1976 (73-183)
.393	Brian Buscher 2003 (106-270)
.390	Rob Rinehart 1985 (94-241)
.390	Hank Small 1975 (78-200)
.385	Adrian Adkins 1988 (87-226)
.385	Charlie Aldrich 1987 (82-213)
Stoler	n Bases
67	Brian Roberts 1999
60	Mike Curry 1998
56	Mark Van Bever 1976
51	Joe McCarthy 1981
46	Mark Van Bever 1977
42	Mike Curry 1997
41	Mark Gugino 1993
39	Drew Meyer 2002
36	Joe McCarthy 1980
36	Étienne Farguharson 1979
	·
	ing Percentage
.767	John Marquardt1978 (135-176)
.765	Yaron Peters 2002 (215-281)
.757	Justin Smoak 2008 (178-235)
.750	Hank Small 1975 (150-200)
.715	Jerry Shepherd1991 (138-193)
.714	Paul Hollins 1981 (157-220)
.713	Nick Ebert 2009 (149-209)
.703	Steve Pearce 2005 (161-229)
.699	Joe Datin 1985 (179-256)
.695	Rob Lowery 1981 (141-203)
Yar	on Peters was 2002 SEC
	yer of the Year after hitting a
110	yer of the real after mitting a

single-season school record 29 homers with 95 runs batted in. He owned a .765 slugging percentage and 245 total bases.

ſH ANGUS INC. 40

Steve Pearce had a stellar two-year career from 2004-05 for the Gamecocks.

Pearce hit 21 homers for the 2004 Gamecocks and helped lead Carolina to the College World Series. He followed that up with 21 more homers in 2005. Pearce's .703 slugging percentage in 2005 is eighth best in school history. His career total of 42 homers is tied for seventh best in school history.



Sameerek Baseball

Game	Appearances		Undefe	eated Records (Mi
50	John Taylor	2011	14-0	Randy Martz
39	Tyler Webb	2012	11-0	Tim Lewis
37	Michael Roth	2010	8-0	Sam Dyson
37	Chad Blackwell	2004	8-0	Ray Lavigne
37	Blake Taylor	2002	7-0	Adam Hill
36	Matt Price	2011	7-0	Harris Honeycut
36	Lee Gronkiewicz	2001	7-0	Zac McCamie
36	Craig Ross	1994	7-0	Chris Spigner
33	Jose Mata	2010	7-0	Peter Bauer
32	Tyler Webb	2013	7-0	Dave Menhart
32	Scott Barber	2000	7-0	Mike Werner
			7-0	Grady Faircloth
Game	es Started			
20	Michael Roth	2012	Games	Won (Min. 10)
20	Michael Roth	2011	17	Kip Bouknight
20	Blake Cooper	2010	17	Earl Bass
19	Matt Campbell	2004	16	Mike Cook
19	Aaron Rawl	2004	15	David Marchbank
19	David Marchbanks	2003	14	Michael Roth
19	Gary Bell	2002	14	Randy Martz
19	Kip Bouknight	2000	14	Greg Ward
19	Brian Rountree	1988	13	Blake Cooper
19	Mike Cook	1985	13	Aaron Rawl
			13	Peter Bauer
Compl	ete Games		12	Dennis Lubert
13	Jim Lewis	1977	12	Earl Bass
10	Dennis Lubert	1981	11	Kip Bouknight
10	Randy Martz	1977	11	Rich Pratt
9	Tim Lewis	1976	11	Matt Threehous
9	Earl Bass	1975	11	Jared Baker
9	Larry Erbaugh	1972	11	Joe Kucharski
8	Mike Cook	1985	11	Tim Lewis
8	Earl Bass	1974	11	Tim Lewis
8	Greg Ward	1974	10	Braden Webb
			10	Gary Bell
	s Pitched		10	Kip Bouknight
149.0	Jim Lewis	1977	10	Gary Bell
148.0	Earl Bass	1975	10	Joe Cardwell
145.0	Michael Roth	2011	10	Rodney Richey
144.0	Kip Bouknight	2000	10	Gary Parmenter
141.0	Mike Cook	1985	10	Don Gordon
137.0	Michael Roth	2012	10	Bret Baynam
137.0	Blake Cooper	2010	10	Bill Landrum
135.1	David Marchbanks	2003	10	Tim Lewis



1977

2000

10

Greg Ward

131.2 Randy Martz

Peter Bauer

124.1

cords (M	in. 7 w	ins)	Gam	es	Lost			
Martz		1977	-	7	Thomas Farr		2021	3
vis		1975		7	Bill Camp		1951	2
/son		2008	(5	Brannon Jord	an	2021	5
vigne		1975	(6	Reid Morgan		2019	4
Hill		2016	(6	Carmen Mlodzi	insk	i2018	3
loneycut	t	2006	(5	Adam Hill		2017	3
Camie		2004		5	Braden Webb		2016	10
oigner		2002		5	Jack Wynkoo		2014	7
auer		1998		5	Blake Cooper	•	2008	5
lenhart		1986		5	Aaron Rawl		2005	9
/erner		1983		5	Matt Campbe		2004	10
aircloth		1950		5	Brett Jodie		1998	6
unciouri		1550		5	Jason Haynie		1996	7
1in. 10)				5	Jim Stoops		1995	4
uknight	2000	17-1		5	Jason Haynie		1994	8
0	1975	17-1		5	Jared Baker		1994	5
S	1975	16-2		5			1992	4
ook Aavala haari				5 5	Rich Pratt			4
Aarchbanl					Charlie Young		1989	
l Roth	2011	14-3		6	Larry Price		1985	3
Martz	1977	14-0	(5	Jim Lewis		1977	11
ard	1975	14-3	. .		_			
ooper	2010	13-2	Shut					
Rawl	2004	13-4		4	Earl Bass			19
auer	2000	13-2		4	Earl Bass			19
Lubert	1981	12-2		4	Allen Hilliard			19
SS	1974	12-1		4	Greg Ward			19
uknight	1998	11-3		3	Don Gordon			19
att	1993	11-3		3	Jim Lewis			19
nreehous	e1992	11-4		3	Jim Lewis			19
aker	1991	11-4		3	Bobby Bryant			19
charski	1982	11-3	1	3	Loveard McM	ich	ael	19
vis	1975	11-0		2	16 pitchers last 9	Sam	Dyson	20
vis	1974	11-2						
Webb	2016	10-6	Base	s o	n Balls			
ell	2002	10-3	66		Jared Baker			19
uknight	2001	10-4	64		Jared Baker			19
ell	2001	10-5	60		Mike Cook			19
dwell	1988	10-3	57		Chris Spigner			20
/ Richey		10-2	56		Jason Haynie			19
armenter		10-1	55		Adam Hill			20
ordon	1982	10-3	55		J.J. Pearsall			19
ynam	1981	10-1	55		Brian Williams	c		19
drum	1980	10-2	53		Kip Bouknight			20
vis	1976	10-2	50		Scott Pace	L		19
ard	1974	10-5	50		Scottrace			19
aiu	1974	10-4	Farn	ed	Run Average (Mi	n. 45 I	P)
			0.76		eff Twitty	19		. 3, 4
			1.06				, j 11 (17	
		1	1.10		arl Bass	19		3, 1
			1.10			20	,	9, 7
			1.14			19	•	9,7 (6
		Barrow Barrow	1.15		, 0			
	Sec. 1	and the second second	1.50	U	reg Ward	19	74 (15	, 10

1 19 19 19 19 19 19 19 19 19 2(19 19 19 20 19 20 19 19 20 19 P) 3, 1

1.10	Edil DdSS	19/4	(13, 100)	19
1.14	John Taylor	2011	(9, 71.1)	17
1.15	Ray Lavigne	1974	(6, 47)	15
1.30	Greg Ward	1974	(15, 103.2)	14
1.34	Clarke Schmidt	2017	(9, 60.1)	13
1.34	Michael Roth	2010	(6, 40.1)	12
1.35	Allen Johnson	1974	(11, 73.1)	12
1.35	Earl Bass	1975	(23, 148)	

Michael Roth went 14-3 in 2011 with a 1.06 ERA in 145.0 innings pitched on his way to consensus All-America accolades.

Roth's career postseason record was 8-0 with a 1.33 ERA in 95.0 innings pitched. His postseason ERA of 1.49 is the fifth lowest among all pitchers in College World Series history. He concluded his career with four CWS victories, one shy of the record five set by his teammate, Matt Price. He made eight career CWS starts; a record three starts in the Championship Finals and hurled a CWS record 60.1 innings pitched. He was a CWS All-Tournament Team recipient in 2011 and 2012.

Roth excelled in the classroom as he won the 2012 SEC H. Boyd McWhorter Male-Scholar Athlete of the Year award, the highest male student-athlete honor in the conference and received from Dr. Harris Pastides the 2012 President's Award, the most prestigious honor given to a South Carolina student-athlete. He was a first-team Academic All-America in 2011 and 2012.

SINGLE-SEASON PITCHING BESTS

Strikeouts (100 or more)

Earl Bass

Mike Cook

Jared Baker

Matt Campbell

Jim Lewis

1985

1975

1991

1977

2004

168

168

151

145

145

3-7

2-7

5-6

4-6

3-6

5-0	145			2004
3-6	143			2000
10-6	129			2016
7-6	129			1974
5-6	128			2016
9-6	126			2010
10-6	125			1990
6-6	125	Brian Rountree		1988
7-6	124	Kip Bouknight		1999
4-6	116	J.J. Pearsall		1995
8-6	116	Greg Ward		1974
5-6	114	Jared Baker		1992
4-6	113	Brett Jodie		1998
3-6	113	Tim Lewis		1976
3-6	112	Michael Roth		2011
11-6	108	Zac McCamie		2005
	106	Randy Martz		1977
	105	Harris Honeycutt		2007
1975	105	Billy Buckner		2004
1974	104			2001
1973	102	Matt Threehouse	2	1992
1973	102	Greg Ward		1975
1981	101	Adam Hill		2018
1977	101	Sam Dyson		2010
1976	101	Rich Pratt		1993
1965	100	Scott Barber		2000
1963	100	Bobby Bryant		1967
2010				
	Decis	ions		
	18	David Marchbanks 2	2003	15-3
1991	18	Kip Bouknight 2	2000	17-1
1992	18	Mike Cook 2	1985	16-2
1985	18	Earl Bass	1975	17-1
2001	17	Michael Roth 2	2011	14-3
1994	17	Aaron Rawl 2	2004	13-4
2018	17		1977	11-6
1995	17		1975	14-3
1990	16		2004	10-6
2001	16	Braden Webb 2	2016	10-6
1994				
	Saves	5		
P)	21	Blake Taylor		2002
3, 47.2)	20	, Matt Price		2011
, 145.0)	20	Chad Blackwell		2004
3, 106)	19	Lee Gronkiewicz		2001
9, 71.1)	17	Tyler Webb		2013
	15	Scott Barber		2000
(6, 47) , 103.2)	14	Joel Seddon		2014
9,60.1)	13	Matt Price		2012
6, 40.1)	12	Brian Beatson		1990
1, 73.1)	12	Brian Beatson		1988
23, 148)				
, -,				

CAREER BATTING LEADERS

Games	Played (200 or mo	re)
255	Michael Campbel	
254	Scott Wingo	2008-09-10-11
251	Landon Powell	2001-02-03-04
238	Andrew Crisp 200	
236	Mac White	1991-92-93-94
223	Jeff Parnell	1990-91-92-93
221	Trey Dyson	1999-00-01-02
217	Derick Urquhart	1995-96-97-98
209	Drew Meyer	2000-01-02
209	Garrett Carter	1985-86-87-88
208	Chris Boyle	1981-82-83-84
204		
		993-94-95-96-97
202	Dave Willman	1998-90-91-92
201	Stacy Stokes	1991-92-93-94
201	Burke Cromer	1989-90-91-92
	Adam Matthews	
200	Adam Matthews	2009-10-11-12
At Bats		
950	Michael Campbel	12003 04 05 06
903	Mac White	1991-92-93-94
866	Andrew Crisp 200	05-06-07-08-09
866	Landon Powell	2001-02-03-04
864	Drew Meyer	2000-01-02
800	Whit Merrifield	2008-09-10
799	Derick Urquhart	1995-96-97-98
766		1981-82-83-84
	Chris Boyle	
750	Jeff Parnell	1990-91-92-93
739	Justin Smoak	2006-07-08
	,	
D C	1	
Runs Sc		
223	Derick Urquhart	1995-96-97-98
215	Mike Curry	1996-97-98
212	Drew Meyer	2000-01-02
209	Mac White	1991-92-93-94
197	Whit Merrifield	2008-09-10
188	Justin Smoak	2006-07-08
	-	
182	Jeff Parnell	1990-91-92-93
181	Michael Campbel	112003-04-05-06
176	Landon Powell	2001-02-03-04
174	Garrett Carter	1985-86-87-88
Hits (2	00 or more)	
303	Mac White	1991-92-93-94
299	Michael Campbel	
285	Drew Meyer	2000-01-02
265	Landon Powell	2001-02-03-04
265	Derick Urquhart	1995-96-97-98
263	Whit Merrifield	2008-09-10
262	Andrew Crisp 200	05-06-07-08-09
250	Mike Curry	1996-97-98
248	Christian Walker	
		2010-11-12
246	Justin Smoak	2006-07-08
245	Hank Small	1972-73-74-75
231	Dave Willman	1989-90-91-92
230	Skeets Thomas	1988-89-90
227	Jeff Barns	1985-86-87
225	Jeff Parnell	1990-91-92-93
224	Chris Boyle	1981-82-83-84
	,	
218	Jackie Bradley Jr.	2009-10-11
215	Reese Havens	2006-07-08
211	Ryan Bordenick	1995-96-97-98
210	Garrett Carter	1985-86-87-88
209	Burke Cromer	1989-90-91-92
207	Jim Curl	1978-79-80-81
206	Greg Johnson	1977-78-79-80
	· · · · ·	
204	Joey Pankake	2012-13-14
203	Greg Mor hardt	1982-83-84
201	Kyle Martin	2012-13-14-15
201	Brian Buscher	2002-03
201	Brian Duscher	2002-03

1.50	Mike Curry	1996-97-98
1.45	Rod Carraway	1980-81
1.42	Brian Buscher	2002-03
1.38	Jim St. Laurent	1983-84
1.36	Steve Pearce	2004-05
1.36	Drew Meyer	2000-01-02
1.35	Whit Merrifield	2008-09-10
1.35	Skeets Thomas	1988-89-90-91
1.55	Skeets monas	1700-07-70-71
Cim al an		
Singles	D. M.	2000 01 02
209	Drew Meyer	2000-01-02
201	Michael Campbe	
198	Mac White	1991-92-93-94
194	Whit Merrifield	2008-09-10
191	Andrew Crisp 20	05-06-07-08-09
172	Greg Jonson	1977-78-79-80
176	Derick Urquhart	1995-96-97-98
168	Christian Walker	2010-11-12
165	Dave Willman	1989-90-91-92
162	Mike Curry	1996-97-98
102	Winke Gurry	1990 97 90
Double		
		1001 02 02 04
67	Mac White	1991-92-93-94 2001-02-03-04
61	Landon Powell	
54	Michael Campbel	
53	Justin Smoak	2006-07-08
53	Greg Morhardt	1982-83-84
51	Mike Curry	1996-97-98
51	Derick Urquhart	1995-96-97-98
48	Jeff Barns	1985-86-87
47	Jeff Parnell	1990-91-92-93
45	Christian Walker	2010-11-12
45	Paul Hollins	1978-79-80-81
Triples		
13	Michael Campbel	112003 04 05 06
12	Mac White	1991-92-93-94
12	Bill Harley	1930-31-32
11	Mike Curry	1996-97-98
9	Drew Meyer	2000-01-02
9	Adam Everett	1997-98
9	Chuck McLean	1975-76-77-78
8	TJ Hopkins	2016-17-18-19
8	Elliott Caldwell	2014-15
8	Tanner English	2012-13-14
8	Brian Buscher	2002-03
8	Nate Janowicz	1999-00
8	Paul Hollins	1978-79-80-81
0	ruur rionnio	1970790001
Home B	Runs (30 or more))
62	Justin Smoak	2006-07-08
48	Hank Small	
		1972-73-74-75
47	Garrett Carter	1985-86-87-88
45	Jeff Parnell	1990-91-92-93
44	Landon Powell	2001-02-03-04
43	Chris Boyle	1981-82-83-84
42	Phil Disher	2005-06-07-08
42	Steve Pearce	2004-05
41	James Darnell	2006-07-08
41	Tripp Kelly	1998-99-00-01
41	Charlie Aldrich	1985-86-87
38	Eric Stanton	1996-97-98
36	Derick Urquhart	1995-96-97-98
35	Andrew Eyster	2019-20-21-22
34	Ryan Bordenick	
		1995-96-97-98
33	Jim Curl Tran David	1978-79-80-81
33	Trey Dyson	1999-00-01-02
32	Wes Clarke	2019-20-21
32	Joe Datin	1985-86
31	Jacob Olson	2017-18-19
31	Michael Campbe	112003-04-05-06
31	Brendan Winn	2004-05
31	Yaron Peters	2001-02
31	Jerry Shepherd	1991-92
31	Dave Hollins	1985-86-87
30	Christian Walker	2010-11-12
30	Jackie Bradley Jr.	2009-10-11
30	Jeff Barns	1985-86-87
	Jen Darns	1/0/-00-0/
10 001		

Hits Per Game (minimum 2 seasons)

1997-98

1996-97-98

1.55 Adam Everett

Mike Curry

1.50

			,
Runs B	atted In		Batti
207	Justin Smoak	2006-07-08	.37
198	Mac White	1991-92-93-94	
198	Chris Boyle	1981-82-83-84	.36
193	Landon Powell	2001-02-03-04	
184	Hank Small	1972-73-74-75	.36
182	Jeff Parnell	1990-91-92-93	
180	Derick Urquhart		.36
180	Ryan Bordenick	1995-96-97-98	
175	Michael Campbe		.36
168	Christian Walker		
168	Garrett Carter	1985-86-87-88	.36
168	Charlie Aldrich	1985-86-87	100
			.35
Total B	ases		
485	Justin Smoak	2006-07-08	.35
472	Michael Campbe	ell2003-04-05-06	
472	Mac White	1991-92-93-94	.35
468	Landon Powell	2001-02-03-04	
438	Derick Urguhart		.35
433	Hank Small	1972-73-74-75	
415	Jeff Parnell	1990-91-92-93	
401	Mike Curry	1996-97-98	Slug
398	Garrett Carter	1985-86-87-88	.73
393	Christian Walker		
			.69
Strikeo	uts		
252	Jeff Parnell	1990-91-92-93	.67
202	Andrew Eyster	2019-20-21-22	
196	Eric Stanton	1996-97-98	.66
195	Craig Dour	1994-95-96-97	
185	Garrett Carter	1985-86-87-88	.66
180	Phil Disher	2005-06-07-08	
171	Landon Powell	2001-02-03-04	.65
163	Tanner English	2012-13-14	
163	Brendan Winn	2004-05	.63
161	Tripp Kelly	1998-99-00-01	
			.63
Bases of			
151	Justin Smoak	2006-07-08	.62
149	Jeff Parnell	1990-91-92-93	
137	Landon Powell	2001-02-03-04	.62
130	Scott Wingo	2008-09-10-11	
130	Stacy Stokes	1991-92-93-94	
126	Derick Urquhart		Stole
125	Mac White	1991-92-93-94	12
123	John Sullivan	1981-82-83-84	12
122	Mark Gugino	1992-93-94	8
120	Paul Hollins	1978-79-80-81	8
			8
2	100 100	A COLUMN	7



Scott Wingo played in 254 games and was a member of both the 2010 and 2011 national championship teams.

O Se	mark I	Bassball
Batting	Average (Min. 10	0 hits)
.373	Joe Biernat	1992-93
	(138-370)	
.368	Jim St. Laurent	1983-84
	(123-334)	
.366	Adam Everett	1997-98
	(184-503)	
.365	Jerry Shepherd	1991-92
	(138-378)	
.365	Skeets Thomas	1988-89-90
	(230-631)	
.365	Rod Carraway	1980-81
	(159-436)	
.357	Ryan Bordenick	1995-96-97-98
	(211-591)	
.357	Yaron Peters	2001-02
	(110-308)	
.357	Rob Rinehart	1984-85
	(158-442)	
.356	Brian Buscher	2002-2003
	(201-564)	
sluggin	g Percentage	2001.02
.734	Yaron Peters	2001-02
(00	(226-308)	1001.02
.698	Jerry Shepherd	1991-92
(75	(264-378)	2004.05
.675	Steve Pearce	2004-05
((0)	(334-495)	1070 70
.669	John Marquardt	1978-79
(()	(222-332)	1005.06
.664	Joe Datin	1985-86
.656	(285-429)	2006 07 08
.656	Justin Smoak	2006-07-08
.637	(485-739) Charlis Aldrich	1005 06 07
.05/	Charlie Aldrich	1985-86-87
	(267 576)	
625	(367-576) Was Clarks	2010 20 21
.635	Wes Clarke	2019-20-21
	Wes Clarke (269-410)	
.635 .626	Wes Clarke (269-410) Hank Small	2019-20-21 1972-73-74-75
.626	Wes Clarke (269-410) Hank Small (433-692)	1972-73-74-75
	Wes Clarke (269-410) Hank Small (433-692) Jeff Morris	
.626	Wes Clarke (269-410) Hank Small (433-692)	1972-73-74-75
.626 .622	Wes Clarke (269-410) Hank Small (433-692) Jeff Morris (240-386)	1972-73-74-75
.626	Wes Clarke (269-410) Hank Small (433-692) Jeff Morris (240-386)	1972-73-74-75

Stol

122	Mike Curry	1996-97-98
122	Mark Van Bever	1975-76-77
89	John Gambrell	1971-72-73-74
87	Joe McCarthy	1980-81
83	Jeff Grantz	1973-74-75-76
78	Mark Gugino	1992-93-94
77	Robby Vollmer	1979-80-81-82
72	Drew Meyer	2000-01-02
69	Mac White	1991-92-93-94
67	Brian Roberts	1999



Mark Van Bever stole 122 career bases and played on the 1975 and 1977 CWS teams.

ØUL	UZULIO DOL			
Appeara	ances		Wins (2	0 or 1
110	Tyler Webb	2010-11-12	45	Kip
102	Matt Price	2009-10-11-12		(45-
94	Michael Roth	2009-10-11-12	36	Tim
89	Reed Scott	2014-15-16-17		(36-
88	Rob Mosser	1990-91-92-93	35	Aaro
87	Aaron Rawl	2002-03-04-05	55	(35-
87	Jason Pomar	1996-97-98-99	34	Blak
86	Jamie Poston	1997-98-99-00	54	(34-
85	Josh Reagan	2014-15-16-17	26	· ·
81	Kip Bouknight	1998-99-00-01	34	Earl
			2/	(34-
Starts			34	Greg
66	Kip Bouknight	1998-99-00-01		(34-
62	Blake Cooper	2007-08-09-10	31	Dav
61	Jason Haynie	1993-94-95-96		(31-
58	Rich Pratt	1990-91-92-93	31	Mat
55	Matt Threehouse			(31-
50	Dennis Lubert	1979-80-81-82	31	Den
49	Tim Lewis	1973-74-75-76		(31-
47	David Marchban		30	Mik
47	Mike Cook	1983-84-85		(30-
45	Greg Ward	1972-73-74-75	27	Jasor
Comula				(27-
	ete Games	1072 72 74 75	26	Mic
25 22	Greg Ward Tim Lewis	1972-73-74-75 1973-74-75-76		(26-
22	Earl Bass	1972-73-74-75	26	Rich
19	Jim Lewis		20	(26-
19	Dennis Lubert	1976-77 1979-80-81-82	25	Pete
18	Don Gordon	1980-81-82	2)	(25-
14	Bobby Bryant	1965-66-67	24	
13	Kip Bouknight	1998-99-00-01	24	Bret (24-
13	Larry Erbaugh	1970-71-72	22	
12	Alan Hilliard	1970-71-72-73	23	Sam
	- muri - minuru	1970717279	22	(23-
Inning	s Pitched		22	Jack
482.0	Kip Bouknight	1998-99-00-01	21	(22-
377.0	Blake Cooper	2007-08-09-10	21	Coll
370.0	Aaron Rawl	2002-03-04-05		(21-
361.1	Jason Haynie	1993-94-95-96	21	Joe 1
354.1	Michael Roth	2009-10-11-12		(21-
350.2	Matt Threehouse		20	Jord
	Rich Pratt			(20-
345.0		1990-91-92-93	20	Mat
340.1	Dennis Lubert	1979-80-81-82		(20-
340.1	Greg Ward	1972-73-74-75	20	Gary
333.0	Tim Lewis	1973-74-75-76		(20-
	(222		20	Mar
	uts (300 or more)	1000.01		(20-
457	Kip Bouknight	1998-01		
392	Earl Bass	1972-75	Losses	
345	Matt Threehouse		18	Jason
332	Tim Lewis	1973-76		(27-
323	Greg Ward	1972-75	16	Rich
315	Aaron Rawl	2002-05		(26-
313	Mike Cook	1983-85	15	Jaso
312	Jason Haynie	1993-96		(17-
306	Jared Baker	1990-92		Aaro
301	Rich Pratt	1990-93		(35-
				Hey
Bases of	n Balls			(9-1
182	Kip Bouknight	1998-01	14	Jack
174	Matt Threehouse		17	(22-
171	Jason Haynie	1993-96	14	Blak
154	Tim Lewis	1973-76	14	
153	Jared Baker	1990-92	1.4	(34- Mat
142	Chris Spigner	1999-02	14	Mat
140	Mike Cook	1983-85	1 /	(31-
139	Bobby Bryant	1965-67	14	Jim
124	Rich Pratt	1990-93	10	(13-
124	Brent Moore	1994-97	13	Bret
123	Liene moore	1))1-)/		(15-

ins (2 45	20 or more) Kip Bouknight	1998-01
36	(45-12) Tim Lewis	1973-76
35	(36-6) Aaron Rawl	2002-05
34	(35-15) Blake Cooper	2007-10
34	(34-14) Earl Bass	1972-75
34	(34-3) Greg Ward	1972-75
31	(34-13) David Marchbanks	2001-03
31	(31-8) Matt Threehouse	1989-93
31	(31-14) Dennis Lubert	1979-82
30	(31-9) Mike Cook	1983-85
27	(30-8) Jason Haynie	1993-96
26	(27-18) Michael Roth	2009-12
26	(26-6) Rich Pratt (26-16)	1990-93
25	(26-16) Peter Bauer (25-5)	1998-00
24	(25-5) Bret Baynham (24-4)	1978-81
23	(24-4) Sam Dyson (23-9)	2008-10
22	Jack Wynkoop (22-14)	2013-15
21	Colby Holmes (21-7)	2010-13
21	Joe Kucharski (21-7)	1980-82
20	Jordan Montgomery (20-7)	2012-14
20	Matt Campbell (20-12)	2002-04
20	Gary Bell (20-8)	2001-02
20	Mark Calvert (20-7)	1980-83
sses	. . .	
18	Jason Haynie (27-18)	1993-96
16	Rich Pratt (26-16)	1990-93
15	Jason Pomar (17-15)	1996-99
	Aaron Rawl (35-15)	2002-05
	Heyward Tunstall (9-15)	1952-55
14	Jack Wynkoop (22-14)	2013-15
14	Blake Cooper (34-14)	2007-10
14	Matt Threehouse (31-14)	1989-93
14	Jim Stoops (13-14)	1992-95
13	Brett Jodie (15-13)	1996-98
13	Greg Ward (34-13)	1972-75
13	John Coleman (10-13)	1963-65

Saves			Decision
43	Matt Price	2009-12	47
30	Rob Mosser	1990-93	
28	Brian Beatson	1987-90	45
22	Blake Taylor	2001-02	
22	Lee Gronkiewicz	1999-01	45
20	Chad Blackwell	2004	
20	Tyler Webb	2010-13	42
19	Tyler Johnson	2015-17	
19	Jason Pomar	1996-99	42
18	Scott Barber	1998-00	
15	Joel Seddon	2012-14	40
15	Bobby Kish	1979-81	
15	Craig Ross	1993-95	39
Shutou	ts		38
10	Earl Bass	1972-75	
7	Greg Ward	1972-75	37
6	Jim Lewis	1976-77	
5	Kip Bouknight	1998-01	36
5	Don Gordon	1980-82	
5	Tim Lewis	1973-76	34
5	Alan Hilliard	1970-73	
5	Bobby Bryant	1965-67	32
4	Dennis Lubert	1979-82	
4	Ray Lavigne	1974-75	32
Decisio	ons (30 or more)		32
57	Kip Bouknight	1998-01	
	(45-12)		31
50	Aaron Rawl	2002-05	
	(35-15)		30
48	Blake Cooper	2007-10	
-	(34-14)		
1.1	8	A DOWN	1.000



Decisions continued											
47	Greg Ward	1972-75									
	(34-13)										
45	Jason Haynie	1993-96									
	(27-18)										
45	Matt Threehouse	1989-93									
	(31-14)										
42	Rich Pratt	1990-93									
	(26-16)										
42	Tim Lewis	197376									
	(36-6)										
40	Dennis Lubert	1979-82									
	(31-9)										
39	David Marchbanks	2001-03									
	(31-8)										
38	Mike Cook	1983-85									
	(30-8)										
37	Earl Bass	1972-75									
26	(34-3)	2012 15									
36	Jack Wynkoop	2013-15									
34	(22-14)	2002-04									
54	Matt Campbell (20-12)	2002-04									
32	(20-12) Michael Roth	2009-12									
52	(26-6)	2009-12									
32	Sam Dyson	2008-10									
52	(23-9)	2008-10									
32	Jason Pomar	1996-99									
52	(17-15)	1990 99									
31	Nolan Belcher	2009-13									
01	(18-13)										
30	Jim Lewis	1976-77									
	(19-11)										



Matt Price performed as well with the game on the line as anyone in Carolina history. In Omaha, he delivered.

He had a 20.1 scoreless inning streak at the College World Series and allowed just four earned runs in 26.1 career innings in Omaha.

He won five times in his career at the College World Series, that is a CWS record. He also saved four games and is the all-time leader in games finished as well as tied for the career appearance record in CWS history, going to the mound 13 times in three trips to Omaha.

In 21 career postseason appearances, he tallied a 5-1 record with 11 saves. His postseason ERA was 1.03 in 43.2 innings pitched with 58 strikeouts.

He set school and SEC records as well for career saves with 43 in his time with the Garnet & Black.

ANNUAL LEADERS

	Runs Scored		Doubles					
Year	Player	No.	Year	Player	No.			
022	Brandt Belk	43	2022	Braylen Wimmer	13			
021	Wes Clarke	56	2021	Braylen Wimmer	15			
020	Andrew Eyster/Wes Clarke	14	2020	Five with	3			
019	TJ Hopkins	49	2019	Luke Berryhill	15			
018	Carlos Cortes	53	2018	Jacob Olson	20			
)17	Jacob Olson/TJ Hopkins	37	2017	Jonah Bride	12			
016	Dom Thompson-Williams	58	2016	Dom Thompson-Williams	17			
015	Kyle Martin	50	2015	Kyle Martin	12			
014	Joey Pankake LB Dantzler	52 46	2014	Grayson Greiner	13			
2013 2012	Eb Dantzier Evan Marzilli	46 51	2013 2012	LB Dantzler LB Dantzler/Joey Pankake	16 15			
2012	Christian Walker	64	2012	Christian Walker	21			
010	Whit Merrifield	72	2011	Adrian Morales	15			
009	Jackie Bradley, Jr.	69	2010	Andrew Crisp	23			
008	Reese Havens	76	2009	Justin Smoak	19			
007	Justin Smoak	64	2000	Trent Kline	19			
006	Justin Smoak	61	2006	Justin Smoak	18			
005	Michael Campbell	56	2005	Michael Campbell/Steve Pearc				
004	Landon Powell	66	2004	Bryan Triplett	22			
003	Kevin Melillo	59	2003	Landon Powell	23			
002	Drew Meyer	87	2002	Steve Thomas	26			
001	Marcus McBeth	58	2001	Marcus McBeth	21			
000	Drew Meyer	71	2000	Brandon Pack	22			
999	Brian Roberts	79	1999	Brian Roberts	21			
998	Mike Curry	102	1998	Adam Everett	21			
997	Adam Everett	82	1997	Derick Urquhart	21			
996	Etienne Hightower	48	1996	Mike Curry	22			
995	Mike Dezenzo	43	1995	Randy Stegall	19			
994	Mark Gugino	66	1994	Mark Gugino/Mac White	15			
993	Mark Gugino	56	1993	Joe Biernat/Mac White	16			
92	Jeff Parnell	68	1992	Dave Willman	19			
91	Jeff Parnell	58	1991	Mac White	19			
90	Mike McGee	48	1990	Skeets Thomas	14			
89	Mike McGee	49	1989	Skeets Thomas	16			
88	Garrett Carter	65	1988	Brian Williams	19			
987	Dave Smyth/Garrett Carter		1987	Dave Smyth	18			
986	Jeff Morris/Dave Smyth	64 76	1986	Dave Smyth	24			
985 984	Joe Datin Greg Morhardt	76 59	1985 1984	Rob Rinehart Kent Anderson	21			
983	Jim St. Laurent	49	1983	Greg Morhardt	20 16			
982	Phillip Wilson	60	1982	Greg Morhardt	20			
981	Jim Curl	71	1981	Rob Lowery	20			
980	Jim Curl	50	1980	Rod Carraway	17			
979	Etienne Farquharson	37	1979	Paul Hollins	11			
978	John Marquardt	44	1978	Chuck McLean	15			
977	Mark Van Bever	60	1977	Mark Van Bever	14			
976	Jeff Grantz	56	1976	Steve King	14			
975	Hank Small	50	1975	Jim Pankovits	18			
974	Hank Small/Jeff Grantz	51	1974	John Gambrell	15			
973	Hank Small	34	1973	Steve King	8			
972	John Gambrell	27	1972	John Gambrell	12			
971	Butch Anderson	25	1971	Pete Carpenter	8			
970	Butch Anderson	22	1970	Buddy Caldwell	5			
969	Wallie Jones	17	1969	Buddy Caldwell	9			
	Wallie Jones	15	1968	Wallie Jones/Buddy Caldwo	ell 6			
968	Toy McCord	20	1967	Frank Partyka	10			
	Bob Mauro	16	1966	Dan Scarpa	e			
967		21	1965	Joe Tonelli	7			
967 966	Joe Tonelli	2.						
)67)66)65	Hoke Greiner	23	1964	Dan Reeves				
67 66 65 64	Hoke Greiner Jack McCathern			Dick Moseley/Jack McCathern	5 n 3 5			
1968 1967 1966 1965 1964 1963 1962	Hoke Greiner	23	1964		n			

	Triples	
Year	Player N	6
2022	Michael Braswell	
2021	Five with	
2020	Noah Myers	
2019	Brady Allen	
2018	LT Tolbert	
2017	Jonah Bride/TJ Hopkins	
2016	Dom Thompson-Williams	
2015	Elliott Caldwell	
2014	Gene Cone	
2013	Tanner English	
2012	Tanner English/Evan Marzilli	
2011	Jake Williams	
2010	Scott Wingo	
2009	Jackie Bradley, Jr./DeAngelo Mack	
2008	Reese Havens	
2007	J.Darnell/T. Jones/H. Lail	
2006	Trent Kline	
2005	Michael Campbell	
2004	Brendan Winn	
2003	Michael Campbell	
2002	Brian Buscher	
2001	Garris Gonce/Drew Meyer	
2000	Brennan Dees/Nate Janowicz	
1999	Nate Janowicz/Adam Poe	
1998	Mike Curry	
1997	Mike Curry/Adam Everett	
1996	Curry/Urquhart/Hightower/Walters	
1995	Ryan Szwejbka	
1994	Rob DeBoer/Mac White	
1993	Mac White	
1992	D.T. Cromer	
1991	Mac White	
1990	Brian Williams	
1989	Skeets Thomas/Brian Williams	
1988	G. Carter/S. Thomas/B. Williams	
1987	Dave Smyth	
1986	Garrett Carter	
1985	C. Aldrich/J. Barns/R. Rinehart	
1984	Rob Rinehart	
1983	Larry Hernandez	
1982	Phillip Wilson	
1981	Paul Hollins	
1980	Etienne Farquharson	
1979	Wes Westbrook	
1978	John Marquardt	
1977	Mookie Wilson	
1976	Steve Cook	
1975	Jim Pankovits	
1974	Eddie Ford	
1973	Frank Matusek	
1972	Eddie Ford	
1971	Bruce Pudlock	
1970	Gary Lance	
1969	Caldwell/Cash/Lance/Stanley	
1968		
1968	Wallie Jones/Toy McCord Frank Partyka	
1967	Bill LaMotte	
1966	Bill LaMotte	
1965	Jack McCathern	
1 704	*	, ,
1062		
1963 1962	Greiner/Johnson/McCathern/Traynham/William Jim Lanford/Charley William	

Gamerick Baseball



Hank Small led the Gamecocks in homers in 1973, 1974 and 1975 and RBI. The 1975 team reached the CWS.



Reese Havens hit .359 with 18 homers and 57 RBI in 2008 scored a team-high 76 runs on his way to All-America honors.



Nick Ebert hit 23 homers with 72 RBI in 2009. He had a .321 batting average and a .713 slugging percentage.

2010, 2011 NATIONAL CHAMPIONS • 11-TIME COLLEGE WORLD SERIES PARTICIPANT


Gameerek Baseball



Jackie Bradley Jr. hit .368 with 13 homers and 60 RBI in 2010 as the Gamecocks won the national championship.



Mike Curry hit .400 in 1998 and led the Gamecocks and the SEC in runs scored with 102 as well as 60 stolen bases.



Mac White is South Carolina's all-time hit leader with 303 hits in a four-year career.

	Home Runs	
Year	Player	No.
2022	Josiah Sightler	15
2021	Wes Clarke	23
2020	Wes Clarke	8
2019	Jacob Olson	13
2018	Carlos Cortes	15
2017	Carlos Cortes	12
2016	Alex Destino	10
2015	Kyle Martin	12
2014	Grayson Greiner	8
2013	LB Dantzler Christian Walker	15
2012 2011	Christian Walker	11
		10
2010 2009	Jackie Bradley Jr./Whit Merrifie Nick Ebert	
2009	Justin Smoak	23 23
2008 2007	Justin Smoak	25 22
2007	Robbie Grinestaff/Justin Smoak	
2000	Steve Pearce	21
2005	Steve Pearce	21
2004	Brian Buscher	15
2005 2002	Yaron Peters	29
2002	Tim Whittaker	21
2001	Tripp Kelly	22
1999	Brian Roberts	12
1998	Derick Urquhart	20
1997	Rob Streicher	16
1996	Brian Hucks	12
1995	Craig Dour/Mark Mapes	9
1994	Mac White	8
1993	Jeff Parnell	10
1992	Jeff Parnell	18
1991	Jeff Parnell	15
1990	Skeets Thomas	11
1989	Derrick Mack	10
1988	Garrett Carter	18
1987	Garrett Carter	15
1986	Dave Hollins/Jeff Morris	19
1985	Joe Datin	23
1984	Greg Morhardt	17
1983	Chris Boyle	16
1982	Chris Boyle	12
1981	Jim Curl	17
1980	Jim Curl	12
1979	John Marquhardt	10
1978	John Marquhardt	16
1977	Johnny Hinkel	15
1976	G. Keatley/S. King/J. Pankovits	12
1975	Hank Small	19
1974	Hank Small Hank Small	17
1973		8
1972	Bruce Pudlock	6
1971	Buddy Caldwell Buddy Caldwall	11
1970	Buddy Caldwell Butch Anderson/Buddy Caldwa	5 11 4
1969	Butch Anderson/Buddy Caldwe	
1968 1967	Buddy Caldwell/Billy Cash B.Cash/B. Mauro/T. McCo	
1966 1965	B. Mauro/F. Partyka/S. Townser Ronnie Lamb/Bill LaMotte	
1965 1964	Jack McCathern/Dick Mos	
1964 1963	D. Corley/J. Lanford/C. Williar	
1965	Grasso/Lanford/Robinson/Willi	
	dicates SEC leader	a1113 I
Doig II	Initality OLO Itauti	

	Runs Batted In			Ste
Year	Player	No.	Year	Playe
2022	Andrew Eyster	53	2022	Brayle
2021	Wes Clarke	55	2021	Brady
2020	Wes Clarke	22	2020	Noah
2019	Luke Berryhil	49	2019	TJ Ho
2018	LT Tolbert	56	2018	TJ Ho
2017	Carlos Cortes/Alex Destino	41	2017	TJ Ho
2016	Alex Destino	59	2016	Dom
2015	Kyle Martin	56	2015	Gene
2014	Grayson Greiner	50	2014	Tanne
2013	LB Dantzler	53	2013	Max S
2012	Christian Walker	55	2012	Evan I
2011	Christian Walker	62	2011	Adria
2010	Jackie Bradley Jr.	60	2010	Whit
2009	Nick Ebert	72	2009	Whit
2008	James Darnell	81	2008	Whit
2007	Justin Smoak	72	2007	Travis
2006	Justin Smoak	63	2006	Michae
2005	Steve Pearce	63	2005	Stever
2004	Steve Pearce	70	2004	Davy
2003	Brian Buscher	66	2003	Jon C
2002	Yaron Peters	95	2002	Drew
2001	Tim Whittaker	74	2001	Drew
2000	Brandon Pack	74	2000	Nate J
1999	Tim Angiolini	62	1999	Brian
1998	Derick Urquhart	77	1998	Mike
1997	Ryan Bordenick	87	1997	Mike
1996	Mark Mapes	53	1996	Etienr
1995	Mark Mapes	49	1995	Mike
1994	Mac White	63	1994	Mark
1993	Mac White	59	1993	Mark
1992	Jeff Parnell	58	1992	D.T. (
1991	Jeff Parnell	63	1991	Georg
1990	Skeets Thomas	59	1990	Mike
1989	Skeets Thomas	51	1989	Brian
1988	Garrett Carter	60	1988	Hardi
1987	Charlie Aldrich	65	1987	Dave
1986	Jeff Morris	75	1986	Jeff M
1985	Joe Datin	88	1985	Rob F
1984	Greg Morhardt	57	1984	Kent A
1983	Chris Boyle	54	1983	Kent A
1982	Chris Boyle	59	1982	Robby
1981	Jim Curl	75	1981	Joe M
1980	Jim Curl	47	1980	Joe M
1979	John Marquardt	38	1979	Etienr
1978	John Marquardt	61	1978	Tom V
1977	Don Repsher	57	1977	Mark
1976	Steve King	53	1976	Mark
1975	Hank Small	66	1975	Jim Pa
1974	Hank Small	65	1974	John (
1973	Hank Small	32	1973	Hank
1972	Bruce Pudlock	27	1972	John (
1971	Buddy Caldwell	23	1971	John (
1970	Butch Anderson	18	1970	Bill Pe
1969	Butch Anderson/Ronnie Fulmer		1969	Wallie
1968	Billy Cash	14	1968	Toy N
1967	Frank Partyka	17	1967	Wallie
1966	Dan Scarpa	13	1966	Mike
1965	Dan Scarpa	16	1965	Ronni
1964	Jack McCathern	20	1964	Jack N
1963	Dick Moseley	11	1963	Hoke
1962	Charley Williams	19	1962	Bobby
Bold in	dicates SEC leader		Bold in	ndicates

ANNUAL LEADERS

Stolen	Bases
--------	-------

	Year	Player	No.
	2022	Braylen Wimmer	13
	2021	Brady Allen	12
	2020	Noah Campbell	8
	2019	TJ Hopkins	18
	2018 2017	TJ Hopkins	14 7
	2017	TJ Hopkins Dom Thompson-Williams	18
	2010	Gene Cone/Elliot Caldwell	13
	2019	Tanner English	21
	2013	Max Schrock	14
	2012	Evan Marzilli	13
	2011	Adrian Morales/Scott Wing	
	2010	Whit Merrifield	12
	2009	Whit Merrifield	15
	2008	Whit Merrifield	11
	2007	Travis Jones	13
	2006	Michael Campbell/Cheyne Hurs	at 5
	2005	Steven Tolleson	20
	2004	Davy Gregg	14
	2003	Jon Coutlangus	14
	2002	Drew Meyer	39
	2001	Drew Meyer	20
	2000	Nate Janowicz	23
	1999	Brian Roberts	67
	1998	Mike Curry	60
	1997	Mike Curry	42
	1996	Etienne Hightower	34
	1995	Mike Dezenzo	15
	1994	Mark Gugino Mark Gugino	30 41
	1993 1992	Mark Gugino D.T. Cromer/Mac White	41 14
	1992	George Rush	14
	1991	Mike McGee/Brian William	
	1989	Brian Williams	1811
	1988	Hardin Brown	22
	1987	Dave Smyth/Mike Songini	18
	1986	Jeff Morris/Riley Polk	16
	1985	Rob Rinehart	14
	1984	Kent Anderson	13
	1983	Kent Anderson	16
	1982	Robby Vollmer	23
	1981	Joe McCarthy	51
ļ	1980	Joe McCarthy	36
	1979	Etienne Farquharson	36
	1978	Tom Williams	17
ļ	1977	Mark Van Bever	46
	1976	Mark Van Bever	56
ļ	1975	Jim Pankovits	23
	1974	John Gambrell Hards Small	33
	1973 1972	Hank Small John Gambrell	25
	1972 1971	John Gambrell John Gambrell	21 12
	1971	Bill Petoskey	12
	1970	Wallie Jones/Gary Lance	7
	1969	Toy McCord	6
	1967	Wallie Jones	8
	1966	Mike Fair	11
ļ	1965	Ronnie Lamb	4
	1964	Jack McCathern	5
	1963	Hoke Greiner	4
	1,05		
	1962	Bobby Robinson	8

ANNUAL LEADERS

	Innings Pitche		Earned Run Average				Strikeouts			
Year	Pitcher	No.	Year	Pitcher	IP	ERA	Year	Pitcher	No.	IP
2022	Will Sanders	89.1	2022	Will Sanders (7-3)	89.1	3.43	2022	Will Sanders	91	89.1
2021	Thomas Farr	83.2	2021	Thomas Farr (3-7)	83.2	3.87	2021	Brannon Jordan	98	72.2
2020	Carmen Mlodzinski	25.1	2020	Brannon Jordan (2-	0) 21.0	1.71	2020	Brannon Jordan	32	21.0
2019	Reid Morgan	87.2	2019	Brett Kerry (4-1)	58.1	2.62	2019	Reid Morgan	70	87.2
2018	Cody Morris	83.1	2018	Cody Morris (9-3)	83.1	3.46	2018	Adam Hill	101	83.0
2017	Wil Crowe	92.1	2017	Clarke Schmidt (4-2		1.34	2017	Wil Crowe	90	92.1
2016	Clarke Schmidt	111.1	2016	Josh Reagan (3-2)	56.1	2.08	2016	Clarke Schmidt	129	111.1
2015	Jack Wynkoop	104.2	2015	Reed Scott (2-3)	50.2	3.20	2015	Jack Wynkoop	86	104.2
2014	Jordan Montgomery	100.0	2014	Cody Mincey (5-0)	34.2	1.04	2014	Jordan Montgome		100.0
2013	Nolan Belcher	117.0	2013	Tyler Webb (3-3)	43.0	1.47	2013	Nolan Belcher	95	117.0
2012	Michael Roth	137.0	2012	Tyler Webb (6-1)	57.2	1.56	2012	Matt Price	94	77.2
2011 2010	Michael Roth	145.0 137.0	2011	Michael Roth (14-3 Michael Roth (2-1)		1.06 1.34	2011 2010	Michael Roth	112 126	145.0
2010	Blake Cooper Sam Dyson	102.0	2010 2009	Jay Brown (3-0)	40.1 48.1	3.35	2010	Blake Cooper Sam Dyson	94	137.0 102.0
2009	Blake Cooper	93.2	2009	Nick Godwin (7-3)	91.2	3.14	2009	Nick Godwin	82	91.2
2008	Harris Honeycutt	96.0	2003	Jeff Jeffords (6-1)	49.0	3.12	2003	Harris Honeycutt	105	96.0
2007	Mike Cisco	88.2	2007	Harris Honeycutt (7		3.33	2007	Mike Cisco	76	88.2
2000	Zac McCamie	115.2	2000	Aaron Rawl (9-6)	115.1	3.20	2000	Zac McCamie	108	115.2
2009 2004	Matt Campbell	124.0	2009	Chad Blackwell (4-3		2.57	2009	Matt Campbell	145	124.0
2003	David Marchbanks	135.1	2003	David Marchbanks (1)			2003	Steven Bondurant	98	110.2
2002	Gary Bell	110.0	2002	Matt Campbell (4-2		2.43	2002	Gary Bell	91	110.0
2001	Kip Bouknight	124.0	2001	Lee Gronkiewicz (2-	1)61.2	1.31	2001	Kip Bouknight	104	124.0
2000	Kip Bouknight	144.0	2000	Kip Bouknight (17-	1)144.0	2.81	2000	Kip Bouknight	143	144.0
1999	Kip Bouknight	119.0	1999	Kip Bouknight (7-4) 119.0	3.86	1999	Kip Bouknight	124	119.0
1998	Brett Jodie	106.0	1998	Patrick Sexton (3-2)	37.1	2.65	1998	Brett Jodie	113	106.0
1997	Brett Jodie	107.1	1997	Brett Jodie (8-4)	107.1	4.44	1997	Brett Jodie	84	107.1
1996	Jason Haynie	107.2	1996	Jason Haynie (7-6)	107.2	3.43	1996	Jason Haynie	86	107.2
1995	J.J. Pearsall	104.0	1995	Craig Ross (4-3)	42.1	2.34	1995	J.J. Pearsall	116	104.0
1994	Scott Pace	106.1	1994	Craig Ross (6-1)	62.2	1.87	1994	Scott Pace	83	106.1
1993	Rich Pratt	114.1	1993	Jason Haynie (8-2)	77.1	2.68	1993	Rich Pratt	107	114.1
1992	Jared Baker	106.1	1992	Rob Mosser (0-2)	36.2	1.72	1992	Jared Baker	114	106.1
1991	Jared Baker	122.2	1991	Jared Baker (11-4)	122.2	3.15	1991	Jared Baker	151	122.2
1990	Brian Williams	107.0	1990	Brian Beatson (1-3)	44.1	2.23	1990	Brian Williams	125	107.0
1989	Brian Rountree	88.2	1989	Matt Threehouse (6		3.13	1989	Brian Williams	96	73.2
1988	Brian Rountree	123.2	1988	Brian Beatson (3-0)		2.13	1988	Brian Rountree	125	123.2
1987	Rodney Richey	93.0	1987	Lee Whatley (3-2)	42.2	2.32	1987	Rodney Richey	89	93.0 70.2
1986 1985	Casey Reed Mike Cook	92.2 141.0	1986 1985	Lee Whatley (6-4)	48.0 141.0	2.81 1.91	1986 1985	Rodney Richey Mike Cook	65 168	70.2 141.0
1985	Mike Cook	91.0	1985	Mike Cook (16-2) Rex Perozo (6-0)	49.0	3.12	1985	Mike Cook	81	91.0
1983	Gary Parmenter	87.1	1983	Bo Taylor (4-1)	50.2	2.13	1983	Mike Cook	64	81.2
1982	Joe Kucharski	112.0	1982	Mark Calvert (8-1)	68.0	2.78	1982	Joe Kucharski	92	112.0
1981	Dennis Lubert	117.2	1981	Don Gordon (8-3)	110.2	2.85	1981	Dennis Lubert	90	117.2
1980	Bill Landrum	96.0	1980	Bobby Kish (4-2)	56.0	1.77	1980	Bill Landrum	67	96.0
1979	Aaron Scott	105.0	1979	Jeff Twitty (5-2)	47.2	0.76	1979	Bret Baynham	61	86.0
1978	Aaron Scott	90.1	1978	Bill Landrum (8-2)	81.0	2.78	1978	Bill Landrum	61	86.0
1977	Jim Lewis	149.0	1977	Randy Martz (14-0)		1.98	1977	Jim Lewis	145	149.0
1976	Tim Lewis	108.0	1976	Ed Lynch (9-1)	68.1	2.63	1976	Tim Lewis	113	108.0
1975	Earl Bass	148.0	1975	Earl Bass (17-1)	148.0	1.40	1975	Earl Bass	168	148.0
1974	Earl Bass	106.0	1974	Earl Bass (12-1)	106.0	1.10	1974	Earl Bass	129	106.0
1973	Alan Hilliard	76.2	1973	Bo Robinson (3-1)	55.2	1.63	1973	Greg Ward	74	74.0
1972	Larry Erbaugh	92.1	1972	Larry Erbaugh (6-5)	92.1	1.46	1972	Earl Bass	82	62.2
1971	Larry Erbaugh	75.2	1971	Alan Hilliard (2-3)	46.2	2.31	1971	Larry Erbaugh	60	75.2
1970	Alan Hilliard	61.0	1970	George Beam (2-4)	46.2	1.53	1970	Alan Hilliard	51	61.0
1969	Jimbo Smith	75.1	1969	Jimbo Smith (3-4)	75.1	2.16	1969	Jimbo Smith	52	75.1
1968	Jimbo Smith	51.0	1968	Jimbo Smith (6-2)	51.0	1.41	1968	Joe Land/Jimbo Sr		
1967	Bobby Bryant	87.0	1967	Bobby Bryant (6-2)	87.0	2.17	1967	Bobby Bryant	100	87.0
1966	Bobby Bryant	76.0	1966	Loveard McMichael			1966	Bobby Bryant	74	76.0
1965	Loveard McMichael	72.2	1965	Loveard McMichael			1965	Bobby Bryant	52	58.2
1964	Loveard McMichael	78.2	1964	Loveard McMichael			1964	John Coleman	41	66.2
1963	John Coleman	70.2	1963	John Jones (2-2)	46.0	1.57	1963	John Coleman	54	70.2
1962	John Coleman	66.0	1962	John Coleman (4-4)	66.0	6.66	1962	John Coleman	38	66.0



Strikeouts per 9 inn.

	Strikeouts	per	/ III	
IP	Year Pitcher	IP	so	AVG.
89.1	2022 Matthew Becker	48.1	68	12.70
72.2	2021 Brett Kerry	54.1	84	13.90
21.0	2020 Brannon Jordan	21.0	32	13.70
87.2	2019 Brett Kerry	58.1	65	10.00
83.0	2018 Adam Hill	83.0	101	10.95
92.1	2017 Cody Morris	39.1	47	10.75
11.1	2016 Braden Webb	102.0	128	11.29
04.2	2015 Taylor Widener	32.0	44	12.37
00.0	2014 Cody Mincey	34.2	44	11.42
17.0	2013 Tyler Webb	43.0	60	12.55
77.2	2012 Matt Price	77.2	94	10.89
45.0	2011 Matt Price	59.0	75	11.44
37.0	2010 Matt Price	55.2	83	13.41
02.0	2010 Water Hee 2009 Parker Bangs	33.2	39	10.42
91.2	2009 Tarker Bangs 2008 Nick Godwin	91.2	82	8.05
96.0	2007 Curtis Johnson	42.2	54	11.39
88.2	2006 Andrew Cruse	54.2	51	8.40
15.2	-	115.2	108	8.40
24.0	2004 Billy Buckner	84.0	105	11.25
10.2	2003 Matt Campbell	82.2	82	8.90
10.0	2002 Chris Spigner	79.2	91	10.29
24.0	2001 Lee Gronkiewicz		77	11.24
44.0	1 0	144.0	143	8.90
19.0	1999 Scott Barber	44.1	51	10.35
06.0	1998 Brett Jodie	106.0	113	9.59
07.1	1997 Brett Jodie	107.1	84	7.14
07.2	1996 Brett Jodie	45.2	37	7.29
04.0	1995 J.J. Pearsall	104.0	116	10.04
06.1	1994 J.J. Pearsall	59.1	63	9.56
14.1	1993 Jason Haynie	77.1	86	10.00
06.1	1992 Rich Pratt	85.2	92	9.67
22.2		122.3	151	11.08
07.0	-	107.0	125	10.51
73.2	1990 Brian Williams	73.1	96	11.78
23.2	1989 Brian Williams	42.1	90 56	
				11.91
93.0 70.2	1987 Roger Brainard	49.2	60	10.87
70.2	1986 Brian Currie	70.0	60	7.71
41.0		141.0	168	10.72
91.0	1984 Mike Cook	91.0	81	8.01
81.2	1983 Mike Cook	81.2	64	7.05
12.0	1982 Dennis Lubert	94.0	83	7.95
17.2	1981 Dennis Lubert	117.2	90	6.88
96.0	1980 Dennis Lubert	62.0	55	7.98
86.0	1979 Jeff Twitty	47.2	50	9.44
86.0	1978 Bill Landrum	81.0	76	8.44
49.0	1977 Jim Lewis	149.0	145	8.76
08.0	=	108.0	113	9.42
48.0		148.0	168	10.22
06.0		106.0	129	10.95
74.0	1973 Tim Lewis	56.1	70	11.16
62.2	1972 Earl Bass	65.2	82	11.84
75.2	1972 Lan Bass 1971 Alan Hilliard	46.2	49	9.45
61.0	1970 Alan Hilliard	40.2 54.0	53	8.83
75.1	1970 Alah Fililard 1969 Jimbo Smith	75.1	55 52	6.21
	-			
2/51.0	1968 Joe Land	49.2	47	8.52
87.0	1967 Bobby Bryant	87.0	100	10.34
76.0	1966 Bobby Bryant	76.0	74	8.76
58.2	1965 Bobby Bryant	58.2	52	7.98
66.2	1964 John Coleman	66.1	41	5.56
70.2	1963 John Coleman	70.2	54	6.88
66.0	1962 John Coleman	55.0	38	5.18

Samurch Baseball

Fewest Walks per 9 inn. **Bases on Balls** Wins W-L Year Pitcher No. IP Year Pitcher IP BB Avg. Year Pitcher 2022 Matthew Becker 32 48.1 2022 Will Sanders 89.1 31 3.10 2022 Will Sanders 7-3 2021 Brannon Jordan 48 72.2 2021 Brett Kerry 54.1 10 1.70 2021 Will Sanders 6-3 2020 Brannon Jordan 9 21.0 2020 Carmen Mlodzinski 25.1 8 2.80 2020 Thomas Farr 3-0 2019 Dylan Harley 30 41.1 2019 Reid Morgan 87.2 17 1.702019 Brett Kerry/Reid Morgan 4-1/4-6 Adam Hill 2018 55 83.0 2018 Cody Morris 83.1 31 3.34 2018 Cody Morris 9-3 Josh Reagan/Wil Crowe 6-2/6-5 Adam Hill 39 2017 Cody Morris 2017 77.0 39.1 8 1.83 2017 Braden Webb 48 102.0 2016 2016 Tyler Johnson 52.0 8 1.38 2016 Braden Webb 10-6 Cody Mincey 22 2015 Jack Wynkoop 104.2 14 Jack Wynkoop 2015 28.0 1.20 2015 8-5 2014 Jordan Montgomery 29 100.0 2014 Jack Wynkoop 88.0 10 1.02 2014 Wil Crowe/Jordan Montgomery8-3/8-6 Jordan Montgomery 18 79.0 2013 Nolan Belcher 117.0 16 1.23 2013 N. Belcher/A. Westmoreland/J. Wynkoop7-5/7-4/7-3 2013 Michael Roth 41 137.0 2012 Jordan Montgomery 74.2 10 1.21 2012 Michael Roth 2012 9-1 2011 Michael Roth 41 145.0 2011 Colby Holmes 85.1 21 2.22 2011 Michael Roth 14-3 2010 Blake Cooper 39 137.0 2010 Sam Dyson 103.0 24 2.09 2010 **Blake Cooper** 13-2 2009 Nolan Belcher 41 82.2 2009 Blake Cooper 86.0 29 3.03 2009 Blake Cooper/Sam Dyson9-4/9-4 2008 Will Atwood 34 82.1 2008 Mike Cisco 71.0 14 1.77 2008 Sam Dyson 8-0 2007 Harris Honeycutt 45 96.0 2007 Mike Cisco 86.2 18 1.87 2007 Harris Honeycutt 8-5 2006 Wynn Pelzer 42 80.1 2006 Will Atwood 49.1 10 1.82 2006 Harris Honeycutt/Mike Cisco7-0/7-5 2005 Zac McCamie 37 115.2 2005 Aaron Rawl 115.1 23 1.79 2005 Zac McCamie/Aaron Rawl9-4/9-6 2004 Matt Campbell 38 124.0 2004 Aaron Rawl 122.0 17 1.25 2004 Aaron Rawl 13-4 47 2003 Matt Campbell 82.2 2003 D. Marchbanks 135.1 25 1.67 2003 **David Marchbanks** 15-3 110.0 2002 Gary Bell 46 2002 D. Marchbanks 99.1 26 2.36 2002 Gary Bell 10-3 53 57.0 15 Kip BouknightGary Bell10-4/10-5 2001 Kip Bouknight 124.0 2001 D. Marchbanks 2.37 2001 36 20 2000 Peter Bauer 124.1 2000 Scott Barber 106.1 1.69 2000 **Kip Bouknight** 17-1 1999 Kip Bouknight 49 119.0 1999 Randy Hadden 99.2 26 2.35 1999 Kip Bouknight/Randy Hadden7-4/7-4 46 95.0 67.2 22 2.93 1998 1998 Kip Bouknight 1998 Peter Bauer Kip Bouknight 11-3 71.1 1997 Brett Jodie 1997 Jason Pomar 47 107.1 32 2.68 1997 Brett Jodie 8-4 50 64.2 50.0 1996 1996 Brent Moore 1996 Patrick Sexton 12 2.16 Jason Haynie 7-6 55 104.0 1995 1995 Craig Ross 42.1 6 1.28 1995 J.J. Pearsall J.J. Pearsall 8-4 62.2 1994 56 92.0 1994 Craig Ross 12 1.73 1994 Scott Pace 9-4 Jason Haynie 46 77.1 114.1 24 1993 1993 Jason Haynie 1993 Rich Pratt 1.88 Rich Pratt 11-3 1992 64 106.1 1992 Rich Pratt 85.2 25 1992 Jared Baker 2.63 Matt Threehouse 11-4 1991 66 122.2 81.1 34 3.91 1991 Jared Baker 1991 Sean Hardwick Iared Baker 11-4 1990 Brian Williams 55 107.0 1990 Charlie Young 14 1990 Brian Wiliams 81.1 1.53 8-4 1989 Brian Williams 46 73.1 1989 Brian Rountree 88.2 33 3.35 1989 Brian Rountree/Matt Threehouse6-7/6-0 49 1988 Joe Cardwell 88.0 1988 Brian Williams 42.1 13 2.76 1988 Joe Cardwell 10-31987 Roger Brainard 27 49.2 1987 Lee Whatley 42.2 12 2.53 1987 Rodney Richey 10-21986 Dave Menhart 37 70.2 1986 Steve Boley 11 1986 B.Currie/D. Menhart/R. Richey 7-2/7-0/7-2 56.2 1.75 1985 60 141.0 1985 Steve Boley 61.1 11 1985 Mike Cook 1.61 Mike Cook 16-2 1984 Mike Cook 47 91.0 1984 Steve Bolev 47.2 9 1.70 1984 Larry Price 9-3 1983 Gary Parmenter 36 87.1 1983 Mark Calvert 65.2 23 3.15 1983 10-1 Gary Parmenter 1982 29 94.2 1982 Don Gordon 102.0 19 1.68 1982 Dennis Lubert Joe Kucharski 11-3 1981 Bret Baynham 37 98.2 1981 Don Gordon 110.2 16 1.30 1981 Dennis Lubert 12-2 1980 Bill Landrum 30 96.0 1980 Bill Landrum 96.0 30 2.81 1980 Bill Landrum 10-21979 Bret Baynham 29 86.0 1979 Aaron Scott 105.0 26 2.22 1979 Bret Baynham/Aaron Scott6-1/6-5 1978 Aaron Scott 28 90.1 1978 Bill Landrum 81.0 15 1.67 1978 Bill Landrum 8-2 1977 Jim Lewis 44 149.0 1977 Randy Martz 131.2 36 2.46 1977 Randy Martz 14-01976 Tim Lewis 49 108.0 1976 Ed Lynch 68.2 22 2.90 1976 Tim Lewis 10^{-3} 34 1975 Tim Lewis 37 94.0 1975 Earl Bass 148.02.06 1975 Earl Bass 17-1 1974 Tim Lewis 36 74.2 1974 Allen Johnson 73.2 12 1.47 1974 Earl Bass 12-1 37 1973 Greg Ward 74.0 1973 Alan Hilliard 76.2 9 1.09 1973 Alan Hilliard 8-1 33 1972 Greg Ward 1972 George Beam 54.2 43.1 6 1.25 1972 George Beam 6-2 37 49.0 1971 Alan Hilliard 46.2 14 2.70 1971 George Beam 1971 Larry Erbaugh 6-3 26 22.1 1970 Alan Hilliard 45.0 21 3.50 1970 Jimbo Smith 1970 Eddie Bolton 6-3 1969 Jimbo Smith 24 75.1 1969 Jimbo Smith 75.1 24 2.87 1969 Eddie Bolton/Jimbo Smith3-5/3-4 1968 25 51.0 1968 Joe Land 49.2 21 3.81 Jimbo Smith 1968 Jimbo Smith 6-6 1967 Bobby Bryant 48 87.0 1967 Billy Reitmeier 76.0 29 3.43 1967 Bobby Bryant/Ronnie Evans6-2/6-0 1966 Bobby Bryant 46 76.0 1966 Lov. McMichael 58.0 13 2.02 1966 Bobby Bryant 6-2 1965 Bobby Bryant 45 58.2 1965 Lov. McMichael 72.2 14 1.73 1965 Loveard McMichael 6-2 1964 John Coleman 45 66.1 1964 Lov. McMichael 78.2 9 1.03 1964 Loveard McMichael 7-3 1963 John Coleman 34 70.2 1963 John Jones 46.0 13 2.54 1963 John Coleman 3-5 1962 John Coleman 45 66.0 1962 George Epps 42.0 19 4.0 1962 John Coleman 4-4 (Minimum - 40 IP) **Bold indicates SEC leader**

ANNUAL LEADERS

Saves

	ouves	
Year	Pitcher	No.
2022	Matthew Becker	4
2021	Brett Kerry/Julian Bosnic	4
2020	TJ Shook	2
2019	Brett Kerry	7
2018	Sawyer Bridges	5
2017	Tyler Johnson	10
2016	Josh Reagan	11
2015	Taylor Widener	9
2014	Joel Seddon	14
2013	Tyler Webb	17
2012	Matt Price	13
2011	Matt Price	20
2010	Matt Price	10
2009	Alex Farotto	7
2008	Brandon Todd	5
2007	Jeff Jeffords	6
2006	Wynn Pelzer	5
2005	Brent Marsh	11
2004	Chad Blackwell	20
2003	Aaron Rawl	6
2003	Blake Taylor	21
2002	Lee Gronkiewicz	19
2001	Scott Barber	15
1999	Jason Pomar	8
1998	Jason Pomar	9
1997	Tyler Speer	2
1996	Chad Hoshour	2
1990	Jason Pomar	2
1995	Craig Ross	5
1994	Craig Ross	9
1994	Rob Mosser	11
1995	Rob Mosser	11
	Rob Mosser	
1991		8 12
1990	Brian Beatson	
1989	Brian Beatson	4
1988	Brian Beatson	12
1987	Lee Whatley	7
1986	Clint Sawyer	4
1985	Clint Sawyer	5
1984	Glenn Jenkins	6
1983	Mike Werner	5
1982	Jeb Babel	3
1981	Bobby Kish	7
1980	Bobby Kish	8
1979	Jeff Twitty	10
1978	Mark Kish	3
1977	Jim Lewis	2
	Scott Thomas	2
1976	Ed Lynch	1
1975	Mike Cromer	3
1974	Allen Johnson	8
1973	George Beam	2
	Allen Johnson	2
1972	Alan Hilliard	2
	Phil Houston	2

Batting and Fielding By Years														
Year G	AB	R	Н	2B	3B	HR	RBI	SB	AVG	PO	Α	Ε	DP	AVG
2022 55	1804	314	475	76	5	58	287	50	.263	1437	486	52	36	.974
2021 57	1895	319	467	96	5	80	299	32	.246	1521	419	47	34	.976
2020 16	526	111	143	21	5	21	103	27	.272	432	147	18	11	.970
2019 56	1826	308	431	95	14	75	284	52	.236	1466	505	56	35	.972
2018 63	2170	390	597	111	12	79	357	48	.275	1660	591	45	55	.980
2017 60	2019	305	524	95	8	58	280	36	.260	1620	547	57	51	.974
2016 64	2195	402	638	116	8	45	370	69	.291	1722	523	50	42	.978
2015 57	1882	315	484	63	15	43	291	63	.257	1522	590	61	35	.972
2014 62	2098	330	589	90	5	31	300	47	.281	1668	621	59	47	.975
2013 63	2113	377	601	103	13	52	342	62	.284	1683	578	69	39	.970
2012 69	2286	351	605	115	19	42	320	44	.265	1881	680 747	53	51	.980
2011 69 2010 70	2320 2444	419 499	681 734	136 132	18 14	46 97	380 463	41 53	.294 .300	1859 1901	747 726	69 66	81 62	.974 .975
2010 70 2009 63	2444 2216	499	687	132	14	109	403	45	.300	1671	619	61	30	.973
2009 63	2210	443	655	103	7	109	419	33	.299	1696	671	56	50 49	.974
2008 05 2007 66	2346	520	705	126	11	113+	487	51	.301	1792	608	65	52	.974
2007 00	2332	487	711	120	15	92	456	24	.305	1771	628	54	61	.978
2000 00 2005 64	2191	404	609	125	13	73	376	58	.278	1693	575	67	53	.971
2009 01 2004 70	2426	492	723	143	10	106	454	58	.278	1881	669	71	49	.973
2003 67	2302	437	705	135	13	68	398	63	.306	1761	717	70	52	.973
2003 07 2002 75	2757	584	868	178	18	122	526	82	.315	2028	745	70	65	.975+
2002 /9	2352	484	673	131	8	110	445	82	.286	1838	693	79	41	.970
2000 66	2320	537	694	140	21	105	487	76	.299	1778	717	91	60	.965
1999 58	1960	404	588	126	10	58	360	143	.300	1546	613	77	45	.966
1998 62	2183	520	680	130	17	122	473	109	.311	1660	615	72	52	.969
1997 57	2124	605	725	125	18	94	535	103	.341	1503	636	91	56	.959
1996 53	1879	372	533	113	4	54	329	89	.284	1404	638	124	53	.943
1995 57	1930	338	504	117	7	42	297	55	.261	1499	608	98	47	.956
1994 58	2021	379	550	80	14	36	325	102	.272	1586	670	97	58	.959
1993 60	2021	433	607	107	13	51	388	141	.300	1557	601	100	42	.956
1992 64	2213	531	700	148	18	83	485	78	.316	1637	599	107	48	.954
1991 62	2097	432	604	107	12	57	381	94	.288	1578	640	98	48	.958
1990 58	1935	339	556	88	9	42	299	60	.287	1495	585	99	46	.955
1989 57	1966	413	606	98	10	51	358	88	.308	1416	542	83	41	.960
1988 64	2222	439	678	112	9	66	379	102	.305	1638	592	109	49	.953
1987 53	1845	451	584	114	11	82	396	91	.317	1365	537	103	37	.949
1986 66	2273	518	666	129	14	127+	472	51	.293	1701	700	108	65	.957
1985 69	2428	629	773	149	10	144*	570	41	.318	1768	775	103	68	.961
1984 59	2058	386	607	112	8	53	344	72	.295	1560	706	93	59	.961
1983 48	1679	363	512	93	4	57	317	78	.305	1262	536	66	38	.965
1982 58	1994	449	586	92	11	61	382	100	.294	1538	648	101	53	.955
1981 61	2150	532	679	133	8	83	470	137	.316	1642	736	124	45	.950
1980 50	1697	388	522	99	13	50	333	121	.308	1290	551	67	46	.965
1979 47	1575	286	407	64 74	5	44	242	116	.258	1282	637	63	37	.968
1978 45	1543	322	427	74	13	45	285	83	.277	1193	564	67	38	.963
1977 56 1976 52	1913	365	541	78 75	13	65	308	108	.283	1487	610 545	84	44	.961
1976 52 1975 58	1767 1949	396 389	511 579	75 84	16	69 57	342 334	218 142	.289 .297	1345	545 570	69 54	34 39	.965 .975
1973 58	1949	336	493	84 90	18 10	57 57	284	142	.297	1509 1416	579 519	69	39 36	.966
1974 90	1798	197	495 348	90 45	6	20	284 151	100	.274	1092	444	59	23	.963
1973 42 1972 41	1310	178	345	4) 56	7	20 22	142	86	.252	1052	444	78	25 25	.903
1971 32	1060	158	256	45	3	26	133	66	.205	840	375	55	27	.957
1970 34	1087	117	250	31	5	12	95	59	.230	857	333	72	26	.943
1969 34	1087	117	259	37	8	12	85	29	.238	843	337	63	23	.949
1968 25	779	93	192	35	2	5	76	33	.238	624	252	30	23	.967
1967 29	1023	150	286	43	10	9	129	27	.240	793	361	30 46	28	.962
1966 23	758	124	189	23	5	10	95	25	.249	618	280	51	20	.946
1965 28	891	107	203	38	4	5	87	26	.228	713	319	50	23	.955
1964 27	882	126	216	26	7	6	103	28	.245	685	335	61	20	.944
1963 21	713	86	169	19	6	3	68	12	.237					
1962 20	664	105	172	24	7	4	77	21	.259					
+ — Led n				–	,	-								
. 200 14														

	Pitching By Years											
Year	G	IP	Н	R	ER	SO	BB	W	L	РСТ	ERA	
2022	55	479.0	489	321	288	501	245	27	28	.491	5.41	
2021	57	507.0	422	245	214	624	217	34	23	.596	3.80	
2020	16	144.0	92	49	45	184	68	12	4	.750	2.81	
2019	56	488.2	511	342	299	488	205	28	28	.500	5.51	
2019	63	553.1	494	296	271	542	274	37	26	.587	4.41	
2010	60	540.0	470	257	223	563	219	35	25	.583	3.72	
2017	64	574.0	484	242	210	619	213	46	18	.719	3.29	
2010	57	507.1	517	278	237	456	206	32	25	.561	4.20	
2015	62	556.0	468	183	150	473	156	44	18	.710	2.43	
2014	63	561.0	540	234	190	485	147	43	20	.682	3.02	
2013	69	627.0	503	227	207	564	209	49	20	.710	2.97	
2012	69	619.2	511	212	169	536	228	55	20 14	.797	2.97	
2011	70	633.2	527	285	243	625	220	54	16	.771	3.45	
2010	63	557.0	553	289 349	314	500	268	40	23	.635	5.07	
2009	63	565.1	562	309	274	499	203	40	23	.635	4.36	
2008	66	597.1	553	309 304	2/4 261	606	250	40	20	.697	4.90 3.93	
2007	66	590.1	583	343	302	534	230	40	20 25	.621	4.60	
	64	564.1	543	343 274	302 237	491	189	41	23	.621		
2005						491 660					3.78	
2004	70 67	627.0 587.0	571	270	237		150	53	17	.757 .672	3.40	
2003			575	268	233	478	194	45	22		3.57	
2002	75	676.0	686	371	320	587 5 4 5	296	57	18	.760	4.26	
2001	69	612.2	555	273	234	545	285	49 5.6	20	.710	3.44	
2000	66	592.2	538	276	231	530	220	56	10	.848	3.51	
1999	58	515.1	545	313	268	501	213	35	23	.603	4.68	
1998	62	553.1	582	360	307	509	237	44	18	.710	4.99	
1997	57	501.0	610	425	345	406	255	33	24	.579	6.20	
1996	53	468.0	579	402	308	335	249	25	28	.472	5.92	
1995	57	499.2	502	335	270	476	246	32	25	.561	4.86	
1994	58	528.2	516	302	249	420	275	35	23	.603	4.24	
1993	60	519.0	477	270	201	500	222	39	20	.658*	3.49	
1992	64	545.2	575	323	252	549	260	42	22	.656	4.16	
1991	62	526.0	515	317	256	479	260	40	22	.645	4.38	
1990	58	498.2	481	295	239	418	227	33	25	.569	4.31	
1989	57	487.0	460	296	243	412	275	34	23	.596	4.49	
1988	64	546.0	530	334	262	475	235	43	21	.672	4.32	
1987	53	455.0	464	294	231	392	196	39	14	.736	4.57	
1986	66	567.0	557	325	265	388	227	43	23	.652	4.21	
1985	69	589.1	634	371	282	471	280	47	22	.681	4.31	
1984	59	520.0	525	281	227	332	233	41	18	.695	3.93	
1983	48	420.2	353	205	164	302	188	35	13	.729	3.51	
1982	58	512.2	482	244	187	407	187	45	13	.776	3.28	
1981	61	547.1	575	298	218	383	198	46	15	.754	3.58	
1980	50	430.0	374	170	130	307	170	39	11	.780	2.72	
1979	47	427.1	403	167	140	288	137	31	16	.660	2.95	
1978	45	397.2	377	176	144	285	150	31	14	.689	3.26	
1977	56	495.2	403	183	144	420	200	43	12	.777*	2.61	
1976	52	448.1	401	226	117	389	209	38	14	.731	3.55	
1975	58	503.0	337	139	112	465	176	51	6	.888*	2.00	
1974	56	472.0	333	120	84	473+	153	48	8	.857	1.60	
1973	42	364.0	278	139	105	327	135	26 25	15	.631*	2.60	
1972	41	353.0	267	125	79	314	112	25	16	.610	2.01	
1971	32	280.0	239	120	89 105	234	129	19	13	.597	2.86	
1970	34	285.2	254	157	105	215	139	14	20	.412	3.31	
1969	34	281.0	260	148	100	207	136	12	21	.368*	3.20	
1968	25	208.0	173	95 07	79 76	175	104	14	11	.570 724	3.42	
1967	29	265.1	197	97 70	76	244	125	21	8	.724	2.58	
1966	23	206.0	151	79	48	148	91 101	15	8	.652	2.09	
1965	28	237.1	227	114	82	153	101	16	12	.571	3.10	
1964	27	228.1	219	99 136	70 72	108	51	15	12	.556	2.76	
1963	21	180.0	192	136	73	109	76	7	14	.333	3.65	
1962	20	168.2	189	141	106	92	105	9	11	.450	5.67	
$+^{*}-0$	ne tie o	ame. + — Lea	t nation.									

* — One tie game. + — Led nation.

SEC GAMES ONLY INDIVIDUAL BESTS

At Bats			-	continued
135	Nate Janowicz	2000	2	Drew Meyer
133	Etienne Hightower	1996	2	Garris Gonce
129	Whit Merrifield	2009	2	Nate Janowicz
129	Steve Thomas	2002	2	Mac White
128	James Darnell	2008	2	D.T. Cromer
127	Brady Allen	2021		Dura
127 127	Andrew Crisp	2009	Home 14	
127	Drew Meyer Adam Everett	2002 1997	14	Travis Jones Landon Powell
126	Mike Curry	1996	14	Nick Ebert
120	Wilke Gully	1770	12	Justin Smoak
Runs Sc	rored		12	Yaron Peters
40	Derick Urquhart	1997	11	Josiah Sightler
39	Mike Curry	1998	11	Kyle Martin
38	Travis Jones	2007	11	James Darnell
38	Brian Roberts	1999	11	Brendan Winn
37	Derick Urquhart	1998	11	Rob Streicher
35	Adam Everett	1997	10	Carlos Cortes
34	Reese Havens	2008	10	James Darnell
34	Brandon Pack	2000	10	Steve Pearce
34	Ryan Bordenick	1997	10	Tim Whittaker
34	Mike Curry	1997	10	Brian Hucks
Hits				atted In
47	Michael Campbell	2006	43	Brandon Pack
47	Nate Janowicz	2000	41	Landon Powell
47	Adam Everett	1998	41	Derick Urquhart
47	Mike Curry	1996	40	James Darnell
46 46	Justin Smoak Justin Harris	2008	40 39	Travis Jones Yaron Peters
46	Brian Buscher	2003 2002	38	Nick Ebert
40	Drew Meyer	2002	38	Ryan Bordenick
45	Derick Urquhart	1997	36	James Darnell
44	James Darnell	2007	34	Kyle Martin
44	Joe Biernat	1993	34	Brendan Winn
	,			
Double	S		Total B	ases
16	Mike Curry	1996	91	Landon Powell
14	Garris Gonce	2001	90	Travis Jones
13	Steve Thomas	2002	85	Kyle Martin
13	Brian Roberts	1999	85	Yaron Peters
12	Andrew Crisp	2009	83	Brian Buscher
12	Bryan Triplett	2004	82	James Darnell
11	Drew Meyer	2002	82	Derick Urquhart Brian Roberts
11	Adam Everett	1998	81	Brian Roberts Brendan Winn
11	Etienne Hightower	1996	79 78	Nick Ebert
10 10	Jacob Olson Whit Merrifield	2018 2009	/0	INICK EDert
10	Justin Smoak	2009	Bases	on Balls
10	Trent Kline	2008	31	Reese Havens
10	Landon Powell	2007	28	Christian Walker
10	Nate Janowicz	2003	20	Gene Cone
10	Adam Poe	1999	26	Nick Ebert
10	Adam Everett	1998	25	DC Arendas
10	Adam Poe	1998	25	Justin Smoak
10	Derick Urguhart	1997	25	Brian Roberts
10	Eric Stanton	1996	24	Kyle Martin
			24	Brandon Pack
Triples			24	Stacy Stokes
. ,		2015		

				Se	march It	S VILLE	ball
Batting	g Average (Min.	100 AB)		Innings	Pitched		
.478	Garris Gonce	2001		76.0	Kip Bouknight		1999
.468	Joe Biernat	1993		74.0	Kip Bouknight		2000
.409	Michael Campb		(47-115)	71.0	J.J. Pearsall		1995
.407	Justin Smoak	2008	(46-113)	67.2	Clarke Schmidt		2016
.406	Jerry Shepherd	1992		67.0	Zac McCamie		2005
.393	Kyle Martin	2015	(42-107)	66.0	Harris Honeycutt		2007
.391	Gene Cone		43-for-110)	65.0	Aaron Rawl		2005
.388	Dave Willman	1992	· · · ·	64.0	Sam Dyson		2010
.383	Andrew Crisp	2006	(36-94)	64.0	Sam Dyson		2009
.382	Scott Wingo	2011	(42-110)	63.2	Braden Webb		2016
Stolen	C		. ,	Games			
28	Mike Curry		1998	Games 9		2000	0.0
28 24	Brian Roberts		1998	8	Kip Bouknight David Marchbanks	2000 2003	9-0 8-2
18				8 7	Braden Webb		8-2 7-3
18	Mike Curry		1997			2016	7-3 7-1
14	Drew Meyer		2001	7	Blake Cooper	2010	7-1
	Etienne Hightov	ver	1996	7	Peter Bauer	2000	7-2
11	TJ Hopkins		2019	7	Kip Bouknight	1998 2011	6-3
10	Etienne HIghtor	wer	1997	6	Michael Roth		
10	Mike Curry		1996	6	Sam Dyson	2009 2004	6-4
10	Mark Gugino		1993	6 6	Aaron Rawl		6-3 6-2
9	Brady Allen Kyle Martin		2021	6	Rich Pratt	1993	6-2
9	Steven Tolleson		2015	C. 1			
9	Steven Tolleson		2005	Strikeo			2016
c1	D			88	Braden Webb		2016
	ng Percentage	2004		76	Clarke Schmidt		2016
.827	Landon Powell	2004	(05.107)	76	Kip Bouknight		2000
.794	Kyle Martin	2015	(85-107)	74	Kip Bouknight		2000
.781	Jerry Shepherd	1992		71	J.J. Pearsall		1995
.779	Garris Gonce	2001		67	Zac McCamie		2005
.763	Josiah Sightler	2022	(00.110)	66	Harris Honeycutt		2007
.756	Travis Jones	2007	(90-119)	65	Brett Kerry		2021
.739	Yaron Peters	2002	(70.107)	65	Aaron Rawl		2005
.729	Nick Ebert	2009	(78-107)	64	Brannon Jordan		2021
.695	Derick Urquhar			64	Sam Dyson		2010
.688	Brandon Pack	2000		64	Sam Dyson		2009
Game	Appearances			Saves			
24	John Taylor		2011	12	Blake Taylor		2002
18	Blake Taylor		2002	9	Joel Seddon		2014
17	Eddy Demuria	s	2018	9	Tyler Webb		2013
17	Tyler Johnson		2016	9	Matt Price		2011
17	Tyler Webb		2012	8	Tyler Johnson		2016
17	Matt Price		2011	8	Matt Price		2012
16	Josh Reagan		2017	8	Scott Barber		2000
16	Cody Mincey		2014	7	Matt Price		2010
16	Joel Seddon		2014	6	Lee Gronkiewicz		2001
16	Tyler Webb		2013	5	Brent Marsh		2005
16	Adam Westmo	reland	2013	5	Chad Blackwell		2004
16	Matt Price		2012	5	Jason Pomar		1999
16	Matt Price		2010	5	Rob Mosser		1993
16	Patrick Sexton		1996	5	Rob Mosser		1992
16	Craig Ross		1994				
	-			Earned 1.39	Run Average (Min Michael Roth	. 30.0	IP) 2011



Elliott Caldwell Brian Buscher Brady Allen Tanner English Michael Campbell Nate Janowicz Derick Urquhart Adam Everett Dom Thompson-Williams 2016 Kyle Martin Max Schrock Grayson Greiner Chase Vergason Tanner English Adam Matthews Brady Thomas Christian Walker DeAngelo Mack Trent Kline Michael Campbell

Blake Cooper went 13-2 in the 2010 season including a 7-1 record in the SEC on the way to All-America honors.



Back to Back Home Runs

South Carolina: 5/8/2022 - Andrew Eyster and Braylen Wimmer hit consecutive home runs in the fifth inning in a 9-4 South Carolina win over Texas A&M in College Station. Opponent: 3/19/2022 - Christian Moore and Evan Russell hit consecutive home runs in the third inning in a 10-0 Tennessee win over South Carolina in Knoxville.

Three Consecutive Home Runs

South Carolina: 2/23/2021 – Braylen Wimmer, Wes Clarke and David Mendham hit consecutive home runs in a 12-4 South Carolina win over Winthrop in Columbia. Opponent: N/A

Four Consecutive Home Runs

South Carolina: 6/10/2006 – Neil Giesler, Justin Smoak, Phil Disher, Andrew Crisp and Robbie Grinestaff hit consecutive home runs in a 15-6 South Carolina win over Georgia in the NCAA Super Regional at Athens.

Opponent: Never.

Five Consecutive Home Runs

South Carolina: 6/10/2006 – Neil Giesler, Justin Smoak, Phil Disher, Andrew Crisp and Robbie Grinestaff hit consecutive home runs in a 15-6 South Carolina win over Georgia in the NCAA Super Regional at Athens. Opponent: Never.

Grand Slam Home Run

South Carolina: 5/8/2022 - Colin Burgess hit a grand slam home run in the fourth inning of a 9-4 South Carolina win over Texas A&M in College Station. Opponent: 5/17/2022 – Will Butcher hit a grand slam home run in the fifth inning of an 8-3 Charlotte win over South Carolina in Columbia.

Two Home Run Inning

South Carolina: 2/14/2004 – Kevin Melillo hit two home runs in the second inning as South Carolina defeated Charleston Southern 38-0 in Columbia. Opponent: Never.

Two Home Run Game

South Carolina: 5/21/2022 - Josiah Sightler hit two home runs for South Carolina in a 4-1 South Carolina win over Florida in Gainesville. Opponent: 5/19/2022 - Wyatt Langford hit two home runs for Florida in an 14-5 Florida win over South Carolina in Gainesville.

Three Home Run Game

South Carolina: 2/23/2021 – Wes Clarke hit three home runs in a 12-3 South Carolina win vs. Winthrop in Columbia. Opponent: 3/28/2009 - Gunner Glad hit three home runs in a 20-19 Kentucky loss to South Carolina in Lexington.

Pinch Hit Home Run

South Carolina: 5/19/2022 - Jack Mahoney hit a solo pinch hit home run in the ninth inning of a 14-5 loss to Florida in Gainesville. Opponent: 3/29/2022 - Dalton Reeves hit a pinch hit solo home run in the ninth inning of South Carolina's 9-6 loss to Presbyterian in Columbia.

Inside the Park Home Run

South Carolina: 3/17/2018 – Noah Campbell hit an inside the park home run in the first inning of a 15-7 South Carolina win over Florida in Columbia. Opponent: 4/20/2005 – Tyler Colvin hit an inside the park home run in the third inning of a 7-5 Clemson win over South Carolina in Columbia.

Triple Play

South Carolina: 5/6/2022 – South Carolina recorded a triple play in an 16-4 loss to Texas A&M in College Station (2B Braylen Wimmer to SS Michael Braswell to 1B Kevin Madden). Opponent: 5/27/1982 – West Virginia recorded a triple play in a 7-0 loss to South Carolina in the NCAA Regional Tournament in Columbia.

Nine Inning Complete Game Shutout

South Carolina: 5/15/2021 - Brett Kerry pitched a nine inning four-hit complete game shutout as South Carolina defeated Kentucky 9-0 in Lexington. Opponent: 3/20/2021 – Jack Leiter pitched a nine inning no-hit complete game shutout as Vanderbilt defeated South Carolina 5-0 in Nashville.

Extra Inning Complete Game Shutout

South Carolina – 4/25/2004 – Matt Campbell pitched a 10 inning complete game shutout, allowing three hits, as South Carolina defeated Alabama 1-0 in Columbia. Opponent -- N/A

No Hit Game

South Carolina: 2/24/2013 - Colby Holmes, Forrest Koumas and Josh Knab combined for a no-hitter as South Carolina defeated Albany 14-1 in Columbia. Opponent: -- 3/20/2021 – Jack Leiter pitched a no hit game as Vanderbilt defeated South Carolina 5-0 in Nashville.

Hit For the Cycle

South Carolina: 3/10/2019 – TJ Hopkins went 4-for-5 to hit for the cyle in South Carolina's 12-6 win over Valparaiso in Columbia. Opponent: 4/5/2003 – Aaron Hill had two singles, a double, triple and a home run as Louisiana State lost to South Carolina 8-5 in Baton Rouge.

Baseball has 30 former players, coaches and support staff in the University of South Carolina Athletics Hall of Fame.

EARL BASS (1989)

EARL BASS (1989) Baseball • 1972-75 Outstanding pitcher for the Gamecocks... compiled a won-loss record of 34-3, despite missing most of the 1973 season with an arm injury... first-team All-America selection in 1974 and 1975... had a 12-1 mark in 1974 and was 17-1 in 1975... he set a then national record by winning 23 consecutive games over two seasons, a feat that still ranks second... holds school records for shutouts (10), earned run average (1 34) and strikeouts (392) holds school records for shutouts (10), earned run average (1.34), and strikeouts (392)... runner-up in balloting for the Lefty Gomez Plate, symbolic of the top amateur baseball player in the United States, in 1975 when he pitched the Gamecocks to within one game of the NCAA championship at the College World Series in Omaha, Neb.

RYAN BORDENICK (2016) Baseball • 1995-98 Garnered first-team All-America accolades as a designated hitter/catcher in 1997 and second-team honors in 1998 ... first-team All-SEC selection ... posted a career-best .419 batting average in 1997 ... drove in 87 runs that season and scored 81, with 13 home runs ... held the highest career batting average for any four-year player in Gamecock history (.357) while totaling 211 career base hits at the time of his induction.

KIP BOUKNIGHT (2007) Baseball • 1998-01

KIP BOUKNICHT (2007) Basebal • 1998-01 Winngest pitcher in South Carolina history ... compiled a career record of 45-12 in a four-year span pitching a school record 482 innings and starting a school record 482 innings and starting a school record 66 games (457) and decisions (57) ... put together one of the greatest single-season years in college history in 2000 posting a 17-1 record to help lead the Gamecocks to a 56-10 record and a SEC Championship ... his 17 single-season wins in a season by an SEC pitcher ... won the 2000 Golden Spikes Award presented by USA Baseball as the top amateur baseball player in the USA as well as being named a consensus All-America selection by the ABCA, Baseball America and Collegiate Baseball ... helped lead South Carolina to two straight NCAA Super Regional appearances in 2000 and 2001.

CHRIS BOYLE (2013)

CHRIS BOYLE (2013) Baseball • 1981-84 Played in 208 career games in a four-year career. He tallied 224 career hits. He also recorded 198 career RBI, tied for second highest in school history as well as 43 career homers, sixth highest in school history. Catcher on two CWS squads in 1981 and 1982 as well as four NCAA regional teams.

BOBBY BRYANT (1979) Football • 1964-66 Baseball • 1965-67 Named a first-team All-America as a defensive back in 1966 by the *New York Daily News* and by the *Detroit Sports Extra...* All-Atlantic Coast Conference in 1966... won the Anthony J. McKelvin Award in 1967 as the outstanding athlete in the ACC... holds the school record for the longest punt return (98 yards vs. N.C. State, 1966)... Ettered in football in 1964-65-66, and lettered in baseball in 1965-66-67... State, 1966)... lettered in tootball in 1964-65-66, and lettered in baseball in 1965-66-67... played in the 1967 Hula Bowl... played pro football for the Minnesota Vikings of the NFL from 1968-81... was drafted by the New York Yankees and the Boston Red Sox in baseball... was the first pitcher at USC to strike out 100 batters in a season.

MIKE COOK (2011) Baseball • 1983-85

Baseball • 1983-85 Put together one of the most successful single seasons in South Carolina baseball history ... as a junior, led the 1985 squad to the College World Series, posting a 16-2 record with a 1.91 ERA with 168 strikeouts in 141.0 innings, while allowing just 99 hits ... was the 1985 NCAA Regional MVP ... tied the single-season record for strikeouts and his 16 wins is one short of the school single-season record ... was a first-team All-America selection by the coaches and Baseball America ... is one of only 10 players in school history to record 30 or more career victories with a 30-8 career mark in his 13 career strikeouts is the seventh-highest in school history ... was a first round draft pick by the California Angels as the 19th player overall in the 1985 amateur draft.

EARL DUNHAM (1997) Football • 1936-38 Basketball • 1937

Baseball • 1937-38 Letterman in three different sports at Carolina... a Phi Beta Kappa honor society member... helped lead the Gamecocks to a

combined 16-17-2 record his three football confined 10-22 recording baseball team was 17-13 in his two seasons while the Gamecock basketball squad was 13-7, 8-4 in the Southern Conference in 1937.

WELDON B. "SARGE" FRYE (2003)

WELDON B. "SARCE" FRYE (2003) Supervisor of Facilities • 1953-97 Fixture at USC for half a century... began career at Carolina in 1953 after retiring as a master sergeant in the U.S. Army... decorated and wounded veteran of the D-Day invasion at Normandy... USC's baseball stadium is named Sarge Frye Field in his honor... was named Variand returned decora of the vare in 1002 hu National groundskeeper of the year in 1993 by American Baseball Coaches Association.

BOB FULTON (1993) Voice of the Gamecocks • 1952-95 Retired in 1995 after 43 years as the radio "Voice of the Gamecocks"... his tenure with the Gamecocks was the fourth-longest among NCAA Division I broadcasters with one school at the time of his retirement... selected with time as the strets of South Caroling school at the time of his retirement... selected eight times as the state of South Carolina's "Sportscaster of the Year"... also a member of the South Carolina Athletic Hall of Fame... winner of a Special Distinction award from the state athletic hall of fame... broadcast University of Arkansas football and basketball and Georgia Tech football (1965-66)... native of Ridley Park, Pa.

JOHNNY GRAMLING (2000) Football • 1951-53 Baseball • 1952-53

Baseball • 1952-53 South Carolina's first passer to surpass 2,000 career yards... passed for 2,007 yards and 18 touchdowns, both career records at the time... career high single game was 227 yards against Wake Forest in 1953... threw four touchdown passes in first half against Furman at Greenville in 1952... played professionally with Ortawa Roughriders of Canadian Football League in 1954... professional career was cut short by military service in Korean War... lettered two seasons as a pitcher on the Gamecock baseball team. baseball team.

JEFF GRANTZ (1985) Football • 1973-75 Baseball • 1973-76

Baseball • 1973-76 Second-team All-America quarterback in 1975... one of only three Gamecocks with more than 5,000 yards of total offense in his career... ranks among the career leaders in virtually every passing category at South Carolina... Ied 1975 USC club to 7-5 record and Tangerine Bowl berth... co-captain of the 1975 squad... one of the more popular players to ever wear the Garnet and Black... outstanding shortstop and second baseman players to ever wear the Garnet and Black... outstanding shortstop and second baseman on Gamecock baseball teams... holds school fielding record for shortstops and second basemen... played on three NCAA playoff clubs, including the 1975 team that advanced to the finals of the College World Series... drafted by the NFL's Miami Dolphins.

TATUM GRESSETTE (1993) Football • 1920-21 Baseball • 1922

Baseball • 1922 Two-year letterman... his drop-kick field goal gave the Gamecocks a 3-0 win over Clemson in 1920... USC also shut out the Tigers in 1921 while he served as captain... played for Coach Sol Metzger... teams compiled a 10-5-2 mark during those years... lettered one season in baseball at first base and his brother Marion lawed caracterided played centerfield... native of St. Matthews, S.C... until his death in 1997, he was the oldest living former Gamecock football captain.

TIM LEWIS (2006) Baseball • 1973-76 USC baseball pitcher from 1973-76... remains Carolina's winningest lefthander of all-time with a 36-6 career record... led the team with 108 innings pitched and 113 strikeouts in 1976... fanned 332 batters in his career in 333 innings of work innings of work.

DAVID MARCHBANKS (2015)

Baseball 2001-03 Marchbanks went 31-8 in a three-year career including a 15-3 mark in 2003 to earn SEC Pitcher of the Year honors ... Marchbanks was a 2003 first-team All-America selection by Baseball America, Collegiate Baseball and the National Collegiate Baseball Writers Association ... Marchbanks played on two College World Series teams in 2002 and 2003.

RANDY MARTZ (2017) Baseball • 1977 Helped lead June Raines' Gamecocks to the championship game of the 1977 College World Series... posted a 14-0 record, earning first team All-America honors... awarded the Lefty Gomez Plate as

the most outstanding player in college baseball for the 1977 season... among his more impressive wins was a 2-1 victory over previously undefeated (26-0) and top-ranked Clemson at Tiger Field.

DREW MEYER (2013)

DREW MEYER (2013) Baseball • 2000-02 All-America shortstop in 2002 ... Holds school record for most hits in a season with 120 in 2002 ... Plaved on three NCAA regional teams as well as the 2002 CWS squad that finished as national runner-up ... The Gamecocks won SEC championships in both 2000 and 2002 when Meyer was on the squad ... He played in 209 career games with a school record 209 singles as well.

LANDON POWELL (2014)

LANDON POWELL (2014) Baseball & 2001-04 Earned All-America honors as a catcher in 2004, and was twice voted All-SEC... Hit 44 home runs (5th all-time), 61 doubles (2nd all-time), and drove in 193 runs (4th all-time)... Powell had 265 base hits to also rank 4th all-time, and scored 176 runs in his Gamecock career....Defensively he holds the ochool ende arma career neard for school single game, season, and career record for putouts... He also logged a record 65 assists in 2004 and collected 190 in his career.

JIM PRICE (2005) Athletic Trainer • 1959-90 Native of Jefferson, Texas... attended Lon Morris College and later the University of Texas... came to USC in 1959 as an athletic trainer... retired in 1990 after 31 years of service for the Gamecocks... served as a trainer for all sports until later in his career when he worked with the USC Olympic sports teams.

MATT PRICE (2022) Baseball • 2009-12 Price was the closer on the Gamecocks' National Championship run from 2010-2012... set the career school records for saves (43) and appearances (102), as well as the SEC career record for saves... earned Freshman All-America and second-team All-SEC honors in 2010. credited with the win over UCLA in 2010... credited with the win over UCLA that clinched the squad's first national title... earned All-America and first-team All-SEC earned All-America and first-feam All-SEC honors in 2011... named to the College World Series All-Tournament team after posting a 2-0 record with two saves in five CWS appearances, tossing nine scoreless innings... earned second-team All-SEC honors in 2012 as a team captain.

TOM PRICE (2001) SID/ Assistant Athletics Director/Historian • 1962-2008

A journalism graduate from 1951 who joined the USC athletics staff in 1962 after 11 years in wire service journalism... sports information director, 1962-1985... assistant athletics director, media relations 1985-92... historiandirector, media relations 1985-92... historian-consultant 1992-2008... inducted into College Sports Information Directors of America Hall of Fame in 1981... honorary lifetime member USC Association of Lettermen 1982... COSIDA's highest honor, Arch Ward Award,1993... service to Sports Award from South Carolina Athletic Hall of Fame 1992... former president National Collegiate Baseball Writers Association... Wilbur Snypp Award from NCBWA 1982 for promotion and service to college baseball... National Baseball Federation Media Award 1987... author of several books on Carolina football, basketball, baseball and other sports.

UNE RAINES (2000)

JUNE RAINES (2000) Head Baseball Coach • 1977-96 Won 763 games during 20-year head coaching career including 19 consecutive winning seasons... took the Gamecocks to the NCAA Championship Tournament 11 times and won four regional championships and four trips to the COllege World Series... finished second in the CWS his first season (1977)... other CWS competition in 1981-82-85... most wins of any Carolina baseball coach (763-380-2)... played 10 seasons of minor league baseball before competition in 1701-82-83... most wins of any Carolina baseball coach (763-380-2)... played 10 seasons of minor league baseball before entering Carolina as a 30-year-old freshman... earned bachelor and masters degrees while serving as assistant coach... worked as catching instructor, minor league manager four years with Phillies before returning to Carolina as head coach. head coach.

BOBBY RICHARDSON (2004)

BOBBY RICHARDSON (2004) Baseball of 1970-76 Head baseball coach at USC from 1970-76, he helped put Carolina baseball on the map... won over 70 percent of his games as a coach... led USC to runner-up finish in the 1975 College World Series... standout second baseman on several New York Yankees World Champion teams Champion teams.

BILL ROGERS (1969) Football • 1924-26 Baseball • 1925-27 Basketball • 1925-27

Basketball • 1925-27 Earned nine letters while lettering in three varsity sports at USC from 1924-27... played football under Coach Branch Bocock from 1924-26... the team compiled a 20-10 record in those three seasons and had three straight winning campaigns... in basketball, scored 345 points in 47 career games... led USC to a 33-16 combined record on the hardwood... scored a career-high 23 points in a victory at Clemson... lettered three years in baseball under Coach Bocock.

MICHAEL ROTH (2021)

MICHAEL ROTH (2021) Baseball • 2009-12 A crafty lefthanded pitcher, Roth was instrumental in leading the Gamecocks to back-to-back College World Series titles in 2010 and 2011. He posted a 26-6 record during his Carolina career and was a first-team All-American in 2012. His complete game performance in a 5-1 win over Clemson propelled the Gamecocks to its first baseball National Championship in 2010.

HANK SMALL (1991) Baseball • 1972-75 First-team All-America in 1975... second-team All-America in 1974... power hitter who is second all-time for the Gamecocks in career home runs (48)... during his four-year career, South Carolina posted a record of 155-45-2... led the team to a 51-6-1 record in 1975 and a runner-up finish to Texas in the College World Series... five-year career in the minor leagues that culminated in 1978 with 25 home runs, 101 RBI. and a .289 batting average. 101 RBI, and a .289 batting average.

JUSTIN SMOAK (2016) Baseball • 2006-08 Concluded his three-year career at South Carolina as one of the greatest offensive players in school history ... two-time All-America recipient (2007-08) and a consensus selection recipient (2007-08) and a consensus selection in the nation at first base his junior season after he hit .383 with 23 HR and 72 RBI ... set school records for home runs (62), runs batted in (207), bases on balls (151) and total bases (485) ... fifth on the SEC career list for home runs and one of only seven players in SEC history to record 60 or more round trippers at the time of his induction ... started every game at first base for three straight years with 195 consecutive starts on the corner ... No. 11 overall pick in the first round of the 2008 MLB Draft by the Texas Rangers.

DERICK URQUHART (2019) Baseball • 1995-98 Native of Florence, S.C. ... Holds the Gamecock record with 223 runs scored while owning a .332 barting average ... Ranks among the all-time career leaders in doubles (51), hits (265), RBI (180) and total bases ... One of only seven players to hit for the cycle and the only player to do it twice.

ALFRED H. VON KOLNITZ (1967) Baseball/Football • 1911-13

Baseball/Football • 1911-13 Earned four letters — two each in football (1911-12) and baseball (1912-13)... nickname was "Fritz"... played pro baseball for the Cincinnati Reds from 1914-16.

GREG WARD (2015) Baseball • 1972-75 Ward ranks third in career wins with the Garnet & Black with 34 and hurled 25 complete games, three more than any other Gamecock in a career ... He is fifth all-time in career strikeouts with 323 and once threw two complete games in a doubleheader sweep of career strikeouts with 32.5 and once the without of Georgia Tech in 1973, the second game being a shutout ...Ward played on the 1975 Gamecock baseball team that was the first to punch a ticket to Omaha and the College World Series.

MAC WHITE (2004) Baseball • 1991-94 All-America baseball player in 1994, he was a two-time All-SEC selection... holds the school record for most hits and doubles... also holds the school mark for consecutive games played (236).

THE RAY TANNER YEARS



Ray Tanner made a difference. In a 16-year career as head coach of the baseball program, South Carolina reached unprecedented heights. Tanner led South Carolina to back-to-back NCAA Division I Baseball Championships in 2010 and 2011 as well as a pair of national runner-up finishes, six College World Series appearances, three SEC championships, six SEC Eastern division titles, a SEC tournament crown. He went to 10 NCAA Super Regionals in 14 NCAA Tournament appearances as well.

Under the direction of Tanner, South Carolina's postseason success from 2010-2012 is arguably the greatest run in collegiate baseball history. In the three-year span, the Gamecocks established NCAA records with 22 consecutive postseason wins and 12 consecutive wins in the College World Series. The Gamecocks won the NCAA Division I Baseball Championship in 2010 and 2011 with a national runner-up finish in 2012. South Carolina's 30-4 (.882) record from 2010-2012 in the NCAA Tournament is the fifth best three-year postseason record in NCAA history.

"I want to thank all of my current players, my former players, my coaches and support staff that I've had in baseball for their dedication to me and this great university."



2000 National Coach of the Year 2010 National Coach of the Year 2011 National Coach of the Year

1998 SEC Coach of the Year 2000 SEC Coach of the Year 2011 SEC Coach of the Year

Two National Player of the Year Honorees 2000 (Kip Bouknight, P); 2011 (Michael Roth, P) Two SEC Boyd McWhorter Male Scholar-Athletes of the Year 2002 (Trey Dyson, DH); 2012 (Michael Roth, P) Two SEC Player of the Year Honoree 2000 (Kip Bouknight, P); 2002 (Yaron Peters, 1B) One SEC Pitcher of the Year Honoree 2003 (David Marchbanks)

Ray Tanner - July 13, 2012

South Carolina Superlatives Under Ray Tanner

Two NCAA Division I Baseball National Championships 2010, 2011

Two NCAA Division I Baseball National Runner-Ups 2002, 2012

Six NCAA College World Series Appearances 2002, 2003, 2004, 2010, 2011, 2012

10 NCAA Super Regionals 2000, 2001, 2002, 2003, 2004, 2006, 2007, 2010, 2011, 2012

14 NCAA Tournament Appearances 1998, 2000, 2001, 2002, 2003, 2004, 2005, 2006, 2007, 2008, 2009, 2010, 2011, 2012

Five 50-Win Seasons 2000, 2002, 2004, 2010, 2011

Three Southeastern Conference Championships 2000, 2002, 2011

Six SEC Eastern Division Championships 1999, 2000, 2002, 2003, 2011, 2012

One SEC Tournament Title 2004

Tanner Year-by-Year

Ray Tanner coached 16 years at South Carolina. His winning percentage for the Gamecocks was .700 - the third highest winning percentage for a coach in Southeastern Conference history.

	Overall	SEC	SEC East	National
Year	Record	record	Finish	Finish
1997	33-24	13-17	4th	NR
1998	44-18	19-10	2nd	16th
1999	35-23	15-15	1st	NR
2000	56-10	25-5	1st	4th
2001	49-20	17-13	3rd	12th
2002	57-18	21-8	1st	2nd
2003	45-22	19-11	1st	6th
2004	53-17	17-13	2nd	3rd
2005	41-23	16-14	2nd	23rd
2006	41-25	15-15	4th	12th
2007	46-20	17-13	2nd	10th
2008	40-23	15-15	5th	28th
2009	40-23	17-13	2nd	21st
2010	54-16	21-9	2nd	1st
2011	55-14	22-8	T1st	1st
2012	49-20	18-11	1st	2nd
Total	738-316	287-190		
(Pct.)	(.700)	(.602)		

FOUNDERS PARK RECORDS

INDIVIDUAL SINGLE GAME



Triples allowed:	2, Ridge Chapman vs. Charleston Southern	Feb. 25, 2018
	2, (Silvestri, Rhode Island)	June 5, 2016
	2, Nolan Belcher vs. Liberty	February 27, 2013
	2, (Tyler Topp, Long Beach State)	March 6, 2009
Homers allowed:	4, (Rendon, Winthrop)	Feb. 23, 2021
	4, (Barco, Florida)	March 28, 2021
	4, (McCready, Charleston Southern)	May 12, 2010
	4, (Ken Monteith, Winthrop)	May 5, 2010
Wild pitches:	4, Brannon Jordan vs. Mississippi State	May 7, 2021
	4, (Davis Vainer, Alabama)	March 25, 2017
	4, (Barss, Rhode Island)	June 5, 2016

INDIVIDUAL THREE-GAME SERIES

Batting	
At bats:	17 (Tyler Spoon, Arkansas) March 22-24, 2013
Runs scored:	8, (Rowdey Jordan, Mississippi State) May 7-9, 2021
	8, Joey Pankake vs. BucknellFebruary 15-16, 2014
	8, Max Schrock vs. BucknellFebruary 15-16, 2014
Hits:	10, Gene Cone vs. MissouriApril 22-24, 2016
RBIs:	10, four times, last John Jones vs. Penn StateFebruary 26-28, 2016
Doubles:	4, Gene Cone vs. MissouriApril 22-24, 2016
Triples:	2, Dom Thompson-Williams vs. Arkansas March 18-20
Home runs:	4, Nick Ebert vs. Georgia May 14-16, 2009
Total bases:	18, Wes Clarke vs. DaytonFebruary 19-21, 2021
Walks:	6, five times, last (Ty Duvall, Vanderbilt) May 3-5, 2019
Strikeouts:	11, (Jud Fabian, Florida) March 26-28, 2021
Sac hits:	2, many times
Sac flies:	2, eight times, last Brandt Belk vs. AlabamaApril 28-30, 2022
Stolen bases:	5, Noah Campbell vs. Holy CrossFeb. 14-16, 2020
Hit by pitch:	4, (Braden Kapteyn, Kentucky)April 1-3, 2011
	4, Luke Berryhill vs. Utah ValleyFeb. 22-24, 2019
	4, George Callil vs. NorthwesternFeb. 21-23, 2020
	4, Evan Stone vs. Kentucky May 13-15, 2022
Fielding	
Putouts:	46, Colin Burgess vs. Florida March 26-28, 2021

Putouts:	46, Colin Burgess vs. Florida	March 26-28, 2021
Assists:	14, LT Tolbert vs. Tennessee	March 29-31, 2018
	14, LT Tolbert vs. Mississippi State	April 14-16, 2017
	14, Max Schrock vs. Rider	March 8-10, 2013
Errors:	5, Jordan Gore vs. Kentucky	March 13-15, 2015

INDIVIDUAL SEASON

Batting	
At bats:	164, Kyle Martin
Runs scored:	45, Whit Merrifield
Hits:	57, Christian Walker
RBIs:	44, Alex Destino
Doubles:	13, Adrian Morales2011
Triples:	5, Elliott Caldwell
Home runs:	18, Wes Clarke
Total bases:	102, Wes Clarke
Walks:	31, Scott Wingo
	31, Nick Ebert
Strikeouts:	39, Evan Marzilli
Sac hits:	7, Peter Mooney
	7, Adrian Morales
	7, Scott Wingo
Sac flies:	7, Graham Saiko
Stolen bases:	15, Tanner English
Hit by pitch:	15, Jonah Bride
Fielding	
Putouts:	374, Kyle Martin
Assists:	127, Scott Wingo
Errors:	12, Max Schrock
	12, Joey Pankake2012
Pitching	
Wins:	8, Michael Roth
Losses:	4, Aidan Hunter
	4, Thomas Farr
	4, Adam Hill
	4, Wil Crowe
Appearances:	26, John Taylor
Games Started:	11, Clarke Schmidt
	11, Michael Roth2011
Complete Games:	2, Sam Dyson
Saves:	12, Matt Price
Innings Pitched:	78.0, Michael Roth
Walks:	29, Braden Webb2016

Batisgy Ar base 7. Basylen Wirmer vs. Florida. March 26. 2021 7. David Mendham vs. Florida. March 26. 2021 7. Andrew Fyrer vs. Florida. March 26. 2021 7. Gain Burgeser vs. Florida. March 26. 2021 7. Collin Burgeser vs. Florida. March 26. 2021 7. Ch. Hater, Stridal. March 27. 2011 8. String March 2011 String March 2011 8. March 2012 String March 2011 8. March 2012 String March 2011 8. String March 2011 String March 2011 9. String March 2011 String	INDIVIDUAL SI	INGLE GAME	
7. David Mendham vs. Florida. March 26, 2021 7. Andree Syster vs. Florida. March 26, 2021 7. Colin Burges vs. Florida. March 26, 2021 7. (C. Halter, Florida). March 26, 2021 7. (C. Halter, Florida). March 26, 2021 7. (D. Harr, College of Charleston). March 28, 2016 7. (D. Harr, College of Charleston). March 42, 2016 8. may times, last (Jordan, Missispip State). April 12, 2014 9. Steve Timeon. March 42, 2016 9. (Madigan vs. Northeastern). February 22, 2015 9. (Tory Kenny, Vanderbild). April 5, 2011 9. (Steve Timeon, College of Charleston March 2, 2001 9. (Steve Timeon, College of Charleston March 2, 2001 9. (Steve Timeon, College of Charleston March 2, 2001 9. (Steve Timeon, College of Charleston March 2, 2011 9. (Steve Timeon, College of Charleston March 2, 2021 9. (Steve Timeon, College of Charleston March 8, 2009 9. (Steve Timeon, College of Charleston March 8, 2001 9. (Steve Timeon, College of Charleston March 8, 2001 9. (Steve Timeon, College of Charleston March 8, 2001 9. (Steve Timeon, College ed Charleston	Batting		
7. Andrew Eyster vs. Florida. March 26, 2021 7. Jeff Heinrich vs. Florida. March 26, 2021 7. (C. Halter, Florida). March 26, 2021 7. (D. Hart, College of Charleston). March 22, 2016 8. King March 19, Statistic March 22, 2016 April 12, 2014 Hirs: 5. Gene Cone vs. Missouri. April 12, 2014 Hirs: 5. Gene Cone vs. Missouri. April 14, 2016 5. (Mailgan vs. Northeastern). Florinary 12, 2015 Si. (Tony Kenny, Vanderbil) 5. (Tony Kenny, Vanderbil) April 14, 2010 Si. (Sere Tionco, Long Beach Stat). March 4, 2016 5. (State Tionco, Long Beach Stat). April 14, 2009 Si. (Sere Tionco, Long Beach Stat). March 9, 2012 3. Jonah Bride vs. Florida. March 9, 2012 Jonah Bride vs. Florida. March 9, 2012 3. Jonah Bride vs. Florida. March 9, 2012 Jonah Bride vs. Florida. March 9, 2012 3. Ves Clarke ss. Withrop Feb. 22, 2021 Si. (Sere Tincoo, Long Beach State). March 8, 2009 Triples: 1. 40 times. (A 2 by opponents, 9 by South Carolina players) Home runs: 3. (Wes Clarke vs. Withrop. Feb. 22, 2021 5. (Colby Halter, Florida) March 46, 2021	At bats:		
7. Jeff Heinrich vs. Florida March 26, 2021 7. Colin Burges vs. Florida March 26, 2021 7. (C. Hater, Florida) March 28, 2016 7. (D. Hater, College of Charleston) March 28, 2016 7. (S. Pieter, State) March 28, 2016 8. (Mangan vs. Clermon) March 42, 2016 9. (March 24, 2015) S. (Gene Cone vs. Missouri) 9. (March 24, 2015) S. (Tony Kernp, Vanderbil) 9. (March 24, 2015) S. (Tony Kernp, Vanderbil) 9. (March 24, 2015) S. (Tony Kernp, Vanderbil) 9. (Steve Tinoco, Long Beach State) March 82, 2001 9. (March 24, 2011) S. (Kere Tinoco, Long Beach State) March 8, 2009 9. (Steve Tinoco, Long Beach State) March 9, 2012 Adrian Marchevs vs. College of Charleston March, 9, 2012 9. Jonkb Tride vs. Florida March, 12, 2011 S. (March 80, 8007) April 9, 2021 9. Jonkb Trinoco, Long Beach State) March 8, 2009 March 8, 2009 9. (Steve Tinoco, Long Beach State) March 8, 2009 Walks: 5. (Alex Destino vs. Liberty March 8, 2001 9. (Mart Carlex vs. Windropo -Feb. 22, 2021 9. (Mart Carlex vs. Windropo -Feb. 22, 2021			
7. Colin Burges vs. Florida. March 26, 2021 7. (C. Hater, Florida). March 29, 2016 7. Kyle Marrin vs. Florida. April 12, 2014 Runs scord: 4. many times, last (Jordan, Missispip) State). April 12, 2014 Hits: 5. Gene Corne vs. Missouri April 14, 2016 5. (March 2000) 5. (Alex Destino vs. Clemson) April 14, 2016 5. (Tory Kenny, Vanderbilt) April 16, 2011 5. (Alex Destino vs. USC Upstate April 14, 2019 5. (Stev Tincoc, Long Beach State) March 48, 2009 State Bradley, Ir. vs. College of Charleston March 19, 2021 3. Jonah Bride vs. Florida. March 19, 2021 3. Jonah Bride vs. Florida. March 19, 2021 3. Jonah Bride vs. Florida. March 19, 2021 3. Jonah Bride vs. Florida. March 19, 2021 3. Adran Marches vs. Kentucky April 1, 2011 3. Adran Morales vs. Kentucky April 1, 2011 3. Adran Morales vs. Kentucky April 1, 2011 3. Adran Marches vs. Sentucky April 1, 2011 3. Keve Tincoc, Long Beach State) March 8, 2009 Total bases: J. Adran Marches Vs. Kentucky Home runs: 3. Wec Clarke vs. Winthrop. Feb. 22, 2021 Strikeouts: J. (Lake Marn, Hissouri)		7, Andrew Eyster vs. Florida	March 26, 2021
7. (C. Hater, Florida) March 26, 2021 7. (D. Hater, College of Charleston) March 29, 2016 7. (B. Hatr, College of Charleston) March 29, 2016 Hits: 5. Gene Cone vs. Missouri Marth 24, 2016 5. (Kone Kenne, Stat (Jordan, Missispip State) March 4, 2016 5. (Kony Kenne, Vanderbild) March 4, 2016 5. (Tony Kenne, Vanderbild) April 16, 2011 5. (Kony Kenne, Vanderbild) March 8, 2009 7. (S. Hater, State) March 8, 2009 8. Jaka Markler vs. USC Upstate April 14, 2009 5. (Kere Tinoco, Long Beach State) March 8, 2009 7. (Jon Harry Walker vs. USC Upstate) April 9, 2021 3. Jonk Dride vs. Florida March 17, 2018 3. Jonk Dride vs. Florida March 9, 2012 3. Adaria Morales vs. Kentucky April 2, 2011 5. Fara Marzilli vs. Princeton March 8, 2009 Walke 5. (Alex ev. Windropo March 8, 2009 Walke 5. (Alex Destino vs. Liberty) March 8, 2000 Walke 5. (Alex Destino vs. Liberty) March 46, 2021 5. (Gordy Halter, Florida) March 46, 2021 5. (Gordy Halter, Florida) March 46, 2021 <td></td> <td></td> <td></td>			
7. (D. Harr, College of Charleston) March 29, 2016 9. Kyle Martin vs. Florida April 12, 2014 His: 5. Gene Cone vs. Missouri April 24, 2016 5. (Iony Kenny, Vanderbilt) April 14, 2011 S. (Asc Destino vs. Clemaon April 14, 2011 5. (Tony Kenny, Vanderbilt) April 5, 2011 S. (Asc Destino vs. College of Charleston April 14, 2001 5. (Kary Kenny, Vanderbilt) April 14, 2009 S. (Stev Tincoc, Long Beach State) March 42, 2016 7. (Do Lander, Vanderbilt) April 19, 2021 Jonah Bride vs. Florida. March 19, 2021 3. (Barce Held, Missouri) April 19, 2021 Jonah Bride vs. Florida. March 19, 2021 3. Jack Destino vs. College of Charleston March 9, 2016 Jena Marzilli vs. Florida. March 19, 2021 3. Advan Marthevs vs. Kentucky April 1, 2011 Jena Marzilli vs. Florida. March 12, 2011 3. Keve Tinoco, Long Beach State) March 12, 2011 Jena Marzilli vs. Florida. March 12, 2011 3. (Svev Tinoco, Long Beach State) March 18, 2009 March 26, 2021 Sc (Lack vs. Windhrop. Feb. 22, 2020 5. (Just Et Man, Missouri) Feb. 23, 2020 Sc (Lack Parce Tinoco, Long Beach State) March 26, 2021			
Runs scored: 4, many times, last (Jordan, Missispipi State) May 7, 2021 Hits: 5, Gene Cone vs. Missouri April 24, 2016 5, (Indy Kemp, Vanderbil) April 16, 2011 5, Christian Walker vs. USC Upstatc. April 5, 2011 5, Kole Tenders vs. Alabama April 5, 2011 5, Kole Tincoc, Long Beach State) March 4, 2009 5, Steve Tincoc, Long Beach State) March 7, 2013 3, Jonah Bride vs. Florida. March 22, 2011 3, Jonah Bride vs. Florida. March 17, 2018 3, Alex Destino vs. College of Charleston March 22, 2011 3, Jakin Destino vs. College of Charleston March 22, 2011 3, Adrian Morales vs. Kentucky April 2, 2011 3, Adrian Morales vs. Kentucky March 17, 2018 4, Kitzer Tincoo, Long Beach State) March 8, 2009 Total bases: 5, (Ger Tincoo, Long Beach State) March 8, 2009 Yatikeours: 5, (Gord Fahan, Horida) March 26, 2021 5, (Luke vs. Winthrop March 8, 2009 Yatikeours: 5, (Gord Fahan, Horida) March 26, 2021 5, (Luke vs. Winthrop March 26, 2021 5, (Luke vs. Winthrop March 26, 2021			
Hits: 5. Gene Cone vs. Missouri. April 24, 2016 5. Alex Destino vs. Clemsson. March 4, 2016 5. Clory Kemp, Vanderbili) April 16, 2011 5. Clory Kemp, Vanderbili) April 16, 2011 5. Klow Kemp, Vanderbili) April 14, 2009 5. Jacks Bradley Jr. vs. College of Charleston March 22, 2010 5. Klew Tinoco, Long Beach State) March 8, 2009 RBIs: B. Adam Matthews vs. College of Charleston March 22, 2011 Doubles: 3. Jonab Bride vs. Florida. March 17, 2018 3. Jonab Bride vs. Florida. March 9, 2022 3. Adrian Morales vs. Kentucky April 1, 2011 5. Parker Bargs vs. Alabama. May 1, 2010 3. Parker Bargs vs. Alabama. May 1, 2010 3. Gitzer Tinoco, Long Beach State) March 8, 2009 Total base: 14. (Steve Tinoco, Long Beach State) March 8, 2009 Total base: 14. (Steve Tinoco, Long Beach State) March 8, 2009 Stake Dunn, Northwestern) February 17, 2015 5. (Lack Mann, Missouri) February 17, 2015 5. (Lack Mann, Missouri) February 17, 2015 5. (Lack Cone, Georgia) March 26, 2021 5.			
s. Alex Destino vs. Clemson			
5. (Madigan vs. Northeastern) February 22, 2015 5. (Tony Kemp, Vanderbilt) April 16, 2011 5. (Tony Kemp, Vanderbilt) April 14, 2009 5. Jackie Bradley Jr. vs. College of Charleston April 14, 2009 5. Jackie Bradley Jr. vs. College of Charleston March 8, 2009 RBis: B. Adam Matthews vs. College of Charleston March 22, 2011 Doubles: 3. [Brand Belk, Missouri) April 9, 2021 3. Jonab Bride vs. Florida March 7, 2018 3. Alex Destino vs. College of Charleston March 9, 2012 3. Adrian Morales vs. Kentucky April 9, 2011 3. Parker Bangy vs. Alabama March 9, 2012 3. Adrian Morales vs. Kentucky March 9, 2012 3. Adrian Morales vs. Kentucky March 8, 2009 Walks: S. (Seve Tinoco, Long Beach State) March 8, 2009 Total base: 14, Given Tinoco, Long Beach State) March 8, 2009 Välks: S. (Colly Haler, Florida) March 26, 2021 5. (Colly Haler, Florida) March 26, 2021 S. (Colly Haler, Florida) March 26, 2021 5. (Colly Haler, Florida) March 26, 2021 S. (Marc Moralestern) February 22, 2019 Stott Wann, Northwestern)	Hits:		
5. (Tony Kemp, Vanderbil) April 16, 2011 5. (Christin Walker vs. SUS Upstate			
5. Christian Walker vs. USC Upstate. April 5. 2011 5. Kyle Enders vs. Alabama		5, (Tony Kemp, Vanderbilt)	April 16, 2011
5. Jackie Bradley Jr. vs. College of Charleston April 14, 2009 6. Sixee: Tinoco, Long Beach State). March 22, 2011 Doubles: 3. (Brandt Belk, Missouri) April 9, 2021 3. Jonah Bride vs. Florida. March 17, 2018 3. Jonah Bride vs. Florida. March 29, 2012 3. Adrian Morales vs. Kentucky. April 2, 2011 3. Parker Bangy vs. Alabama. March 9, 2012 3. Adrian Morales vs. Kentucky. April 2, 2011 3. Parker Bangy vs. Alabama. March 9, 2012 3. March 8 and 14 times. (42 by opponents, 98 by South Carolina players) Home runs: 3. (Steve Tinoco, Long Beach State) March 8, 2009 Walks: S. Alex Destino vs. Liberty. May 10, 2017 Strikeouts: 5. (Golby Halter, Florida) March 26, 2021 5. (Loub duam, Missouri) February 15, 2019 5. (Marc Genorgia) 5. (Lake Mann, Missouri) February 15, 2019 5. (Lake Mann, Missouri) February 15, 2019 5. (Lake Mann, Missouri) February 15, 2019 5. (Marc Genorgia) March 26, 2021 5. (Marc Genorgia) March 26, 2021 5. (Marc Marphell vs. Liberty February 17, 2015 <t< td=""><td></td><td>5, Christian Walker vs. USC Upstate</td><td>Āpril 5, 2011</td></t<>		5, Christian Walker vs. USC Upstate	Āpril 5, 2011
5. (Steve Tinoco, Long Beach Stare) March 8, 2009 Boubles: 3. (Brandt Belk, Missouri) April 9, 2021 3. (Jonah Bride vs. Florida. March 17, 2018 3. (Jest Destino vs. College of Charleston March 17, 2018 3. (Jest Destino vs. College of Charleston March 29, 2016 3. (Jest Destino vs. College of Charleston March 17, 2018 3. (Jest Destino vs. College of Charleston March 19, 2011 3. (Jest Destino vs. College of Charleston March 9, 2012 3. (Jest Pange Bang Svs. Alabama March 18, 2009 Home runs: 3. Wes Clarke vs. Winthrop Feb. 22, 2021 3. (Steve Tinoco, Long Beach State) March 8, 2009 Walks: 5. (Juet Jeahan, Florida) March 26, 2021 5. (Loley Halter, Florida) March 26, 2021 5. (Loley Halter, Florida) March 26, 2021 5. (Lourd Dunn, Northwestern) Feb 23, 2020 5. Noah Campbell vs. Libery February 15, 2019 5. (Mart Grion, Georgia) March 26, 2021 5. (Mart Mann, Missouri) April 9, 2021 5. (Mart Berryhill vs. Utah Valley February 17, 2015 5. (Mart Berryhill vs. Utah Valley February 22, 2019 R			
RBis: 8. Adam Matthews vs. College of Charleston March 22, 2011 Doubles: 3. (Brandt Belk, Missouri) April 9, 2021 3. Jonah Bride vs. Florida. March 17, 2018 3. Alex Destino vs. College of Charleston March 29, 2016 3. Karant Bearg, St. Alabama. March 12, 2011 3. Adrian Morales vs. Kentucky April 2, 2011 3. Ves Clarke vs. Windtrop May 1, 2010 Triples: 1, 140 times. (24 by opponents, 98 by South Carolina players) Home runs: 3. (Steve Tinoco, Long Beach State) March 8, 2009 Total bases: 14. (Steve Tinoco, Long Beach State) March 8, 2009 Total bases: 5. (Jud Fabian, Florida) March 26, 2021 5. (Clark Mann, Missouri) Feb: 23, 2020 (Carolina players) 5. (Calve Mann, Northwestern) Feb: 23, 2020 South Carolina players) 5. Alex Devin, Furmany 10, 2017 Stolen base: 4. (Overno, Furmany 10, 2017 5. Katheses: 2, six times (toy opponents, four by South Carolina players) 5. Alex Devin, Furmany 10, 2017 Stolen base: 4. (Overno, Furmany 10, 2017 5. Koth Con, Furmany 10, 2017 Stolen base: 4. (Overno, Furmany 10, 2017			
Doubles: 3, (Brandt Belk, Missouri) April 9, 2021 3, Jonah Bride vs., Forida. March 17, 2018 3, Alex Destino vs. College of Charleston March 12, 2016 3, Adran Morales vs. Kentucky April 2, 2011 3, Adran Morales vs. Kentucky April 2, 2011 3, Adrian Morales vs. Kentucky April 2, 2011 3, Wes Clarke vs. Windrop Feb. 22, 2021 3, (Steve Tincoc, Long Beach State) March 8, 2009 Walks 5, Alex Destino vs. Liberty March 8, 2009 Walks: 5, Alex Destino vs. Liberty March 17, 2015 5, (Colby Halter, Florida) March 26, 2021 5, (Colby Halter, Florida) March 26, 2021 5, (Luck Mann, Missouri) Feb. 22, 2020 5, Noah Campbell vs. Liberty February 15, 2019 Sac flits: 2, 18 times (10 by opponents, eight by South Carolina players) Sac flits: 2, 18 times (10 by opponents, four by South Carolina players) Sac flits: 2, 18 times March 26, 2011 Asists: 8, Michael Braswell vs. Vanderbilt March 26, 2011 Fielding Purouts: 20, Colin Burgesv vs. Florida March 26, 2011 Asists: 8, Michael Braswe	RBIe		
3. Jonah Bride vs. Florida. March 17, 2018 3. Alex Destino vs. College of Charleston March 29, 2016 3. Fara Marzilli vs. Princeton March 20, 2012 3. Adrian Morales vs. Kentucky April 2, 2011 3. Parker Bangs vs. Alabama. May 1, 2010 Triples: 1. 140 times. (42 by opponents, 98 by South Carolina players) Home runs: 3. We Clarke vs. Winthrop March 8, 2009 Total bases: 14. (Steve Tinoco, Long Beach State) March 8, 2009 Total bases: 5. (Juc Pestino vs. Liberty. May 10, 2017 Strikeours: 5. (Jud Pabian, Florida) March 26, 2021 5. (Colly Halter, Florida) March 26, 2021 5. (Luke Mann, Missouri) Feb-22, 2020 5. (Oad Jounn, Northwestern) Feb-12, 2019 5. (Nath Campbell vs. Libery, February 15, 2019 5. (Matt Cerione, Georgia) March 12, 2011 8. Michael Braswell vs. Vanderbilt Potours, 22, 102 8. Michael Braswell vs. Vanderbilt March 26, 2021 8. Michael Braswell vs. Vanderbilt March 26, 2011 Asists: 8. Michael Braswell vs. Vanderbilt March 26, 2011 8. Michael Braswell vs. Vanderbilt <			
3. Alex Destino vs. College of Charleston March 29, 2016 3. Evan Marzilli vs. Finecton March 2, 2011 3. Parker Bangs vs. Alabama May 1, 2010 1. 140 times (2 by opponents, 98 by South Carolina players) Home runs: 3. Wes Clarke vs. Winthrop Feb. 22, 2021 3. (Steve Tinoco, Long Beach State) March 8, 2009 Walks: 5. Alex Destino vs. Liberty March 8, 2009 Walks: 5. (Juef Jeabian, Florida) March 26, 2021 5. (Ude Mann, Missouri) April 9, 2021 5. (Colly Halter, Florida) March 26, 2021 5. (Loud Dunn, Northwestern) Feb. 23, 2020 5. Noah Campbell vs. Liberty February 15, 2019 5. (Mart Mann, Missouri) April 9, 2021 5. (Mart Gerione, Georgia) Mart 5, 2009 Sac flies: 2. ixt imes (10 by opponents, eight by South Carolina players) Saca flies: 2. ixt imes (10 by opponents, four by South Carolina players) Sact flies: 2. ixt imes (10 by opponents, four by South Carolina players) Sact flies: 2. ixt imes (10 by opponents, four by South Carolina players) Stolen bases: 4. (Overton, Furman) February 17, 2015 Hit by pich. 3. Luke Berryhill vs. Urah Valley Fe		3, Jonah Bride vs. Florida	March 17, 2018
3, Adrian Morales vs. Kenucky April 2, 2011 3, Parker Bargs vs. Alabama. May 1, 2010 Triples: 1, 140 times. (42 by opponents, 98 by South Carolina players) Home runs: 3, Wes Clarke vs. Winthrop Feb. 22, 2021 3, Uster Tinoco, Long Beach State) March 8, 2009 Walks: 5, Alex Destino vs. Liberty. March 8, 2009 Walks: 5, Alex Destino vs. Liberty. March 26, 2021 5, Udu Fabian, Florida) March 26, 2021 5, (Colly Halter, Florida) March 26, 2021 5, Udu Fabian, Florida) March 26, 2021 5, Noah Campbell vs. Liberty February 15, 2019 5, Udu Gunn, Northwestern) Feb. 23, 2020 5, Noah Campbell vs. Liberty March 26, 2021 5, Kunters. (10 by opponents, four by South Carolina players) Sac flies: 2, 18 times May 15, 2009 Sac flies: 2, ist times. (10 by opponents, four by South Carolina players) Sac flies: 2, six times May 16, 2011 Hit by pitch: 3, Luke Berryhill vs. Utah Valley February 12, 2015 Hit hy pitch: 3, Luke Berryhill vs. Utah Valley March 26, 2021 8, Krighes, Penn State) February 22, 2016 8, Winkond, Tennesee) March		3, Alex Destino vs. College of Charleston	March, 29, 2016
3, Parker Bangs vs. Alabama. May 1, 2010 Triples: 1, 140 times			
Triples: 1, 140 times			
Home runs: 3, Wes Clarke vs. Winthrop.	Triples	1 140 times (42 by opponents 98 by Section 140 times 98 by Section 140 times (42 by opponents 98 by Section 140 times 98 by Section 140 times (42 by Section 140 times 98 by Sectin 140 times 98 by Section 140 times 98 by Section 140 times 98 by S	outh Carolina players)
3, (Steve Tinoco, Long Beach State) March 8, 2009 Walks: 5, Alex Destino vs. Liberty March 26, 2021 Strikeouts: 5, (Jud Fabian, Florida) March 26, 2021 5, (Colby Halter, Florida) March 26, 2021 5, (Luke Mann, Missouri) April 9, 2021 5, (Luke Mann, Missouri) Feb. 23, 2020 5, Noah Campbell vs. Liberty February 15, 2019 5, (Matt Cerione, Georgia) May 15, 2009 5 Colb yanters 2, 18 times 7, Noah Campbell vs. Liberty February 15, 2019 5, Kutt Cerione, Georgia) May 15, 2009 Sac hits: 2, is times 2, is times (Ivo by opponents, four by South Carolina players) Sac hits: 3, Luke Berryhill vs. Utah Valley February 12, 2019 9, (Curt Casali, Vanderbilt) Rutouts: 20, Colin Burgess vs. Florida Assists: 8, Michael Braswell vs. Vanderbilt Assists: 8, (Will Maddox, Tennessec) 6, (Will Maddox, Tennessec) March 26, 2011 Assists: 8, (Greet Alonso, Florida) April 27, 2012 8, Brady Thomas vs. Arkansas May 13, 2011 Passed balls: 3, (J. M	•	3, Wes Clarke vs. Winthrop	
Total bases: 14, (Steve Tincoc, Long Beach State) March 8, 2009 Walks: 5, Alex Destino vs. Liberty. May 10, 2017 Strikeouts: 5, (Uud Fabian, Florida) March 26, 2021 5, (Colby Halter, Florida) March 26, 2021 5, (David Dunn, Northwestern) April 9, 2021 5, Noah Campbell vs. Liberty February 15, 2019 Sca flies: 2, 18 times (Io by opponents, eight by South Carolina players) Stolen base: 4, (Overton, Furman) February 17, 2015 Hit by pitch: 3, Luke Berryhill vs. Utah Valley February 22, 2019 Runners LOB: 9, (Curt Casali, Vanderbilt) March 26, 2021 8, Michael Brasvell vs. Vanderbilt. March 26, 2011 Assists: 8, Michael Brasvell vs. Vanderbilt. March 26, 2011 Assists: 8, Michael Brasvell vs. Vanderbilt. March 26, 2012 8, (Will Maddox, Tennessee) March 12, 2011 8, Gott Wing vs. CSU Bakersfield March 12, 2011 8, Sott Wing vs. CSU Bakersfield March 12, 2011 9, Dep Ankake vs. Gardner-Webb. March 26, 2022 9, Ortyler Johnson vs. UNCW June 5, 2016 9, Weter Alonso, Florida) March 12, 20		3, (Steve Tinoco, Long Beach State)	March 8, 2009
Strikeouts: 5. (Jud Fabian, Florida) March 26, 2021 5. (Colby Halter, Florida) March 26, 2021 5. (Luke Mann, Missouri) April 9, 2021 5. (David Dunn, Northwestern) Feb. 23, 2020 5. Noah Campbell vs. Liberty February 15, 2019 5. (Matt Cerione, Georgia) May 15, 2009 Sac hits: 2, 18 times (10 by opponents, four by South Carolina players) Stolen bases: 4. (Overton, Furman) February 17, 2015 Hit by pitch: 3, Luke Berryhill vs. Utah Valley February 17, 2015 Runners LOB: 9. (Curt Casali, Vanderbilt) April 16, 2011 Assists: 8, Michael Braswell vs. Vanderbilt. March 26, 2022 8, (Hughes, Penn State) March 28, 2016 8, (Will Maddox, Tennessee) March 12, 2011 Errors: 3, (Joseph Szvetirz, Winthrop) Feb. 22, 2022 3, Brady Thomas vs. Arkansas May 13, 2011 Passed balls: 3, Uiller, USC Upstate) March 2, 2016 9. (Brady Kowrner, Clemson) March 2, 2015 9.0, Jack Wynkoop vs. Vanderbilt April 17, 2015 9.0, Back Wynkoop vs. Vanderbilt April 17, 2015 9.0, (Brady Kowrner, Clem	Total bases:		
5. (Colby Halter, Florida)			
5. (Luke Mann, Missouri)	Strikeouts:		
5. (David Dunn, Northwestern) Feb. 23, 2020 5. Noah Campbell vs. Liberty February 15, 2019 5. (Matt Cerione, Georgia) May 15, 2009 Sac files: 2, 18 times (10 by opponents, eight by South Carolina players) Stolen bases: 4. (Overton, Furman) February 17, 2015 Hit by pitch: 3, Luke Berryhill vs. Utah Valley February 17, 2015 Runners LOB: 9, (Curt Casali, Vanderbilt) April 16, 2011 Fielding Putouts: 20, Colin Burgess vs. Florida March 26, 2022 8, Michael Braswell vs. Vanderbilt. March 26, 2022 8, (Will Maddox, Tennessee) March 28, 2014 8, Scott Wingo vs. CSU Bakersfield March 12, 2011 Errors: 3, (Joseph Szvetirz, Winthrop) Feb. 22, 2022 3, (Peter Alonso, Florida) April 13, 2014 3, Joey Pankake vs. Alabama April 17, 2012 3, Brady Thomas vs. Arkansas May 13, 2011 Passed balls: 3, (J. Miller, USC Upstate) March 2, 2016 9, Wit Crowe vs. Candherbilt April 17, 2015 9.0, (Ryne Stanek, Arkansas) March 2, 2016 9, Wit Crowe vs. Campbell Joue Fankake vs. 10 March 2, 2016<			
5. Noah Campbell vs. Liberty. February 15, 2019 5. (Matt Cerione, Georgia) May 15, 2009 Sac hits: 2, ist times. (10 by opponents, eight by South Carolina players) Stolen bases: 4, (Overton, Furman) February 17, 2015 Hit by pitch: 3. Luke Berryhill vs. Utah Valley February 12, 2019 Runners LOB: 9, (Curt Casali, Vanderbilt) April 16, 2011 Fielding Putouts: 20, Colin Burgess vs. Florida. March 26, 2011 Assists: 8, Michael Braswell vs. Vanderbilt. March 28, 2014 8, Scott Wingo vs. CSU Bakersfield March 28, 2014 8, Scott Wingo vs. CSU Bakersfield March 28, 2014 8, Scott Wingo vs. CSU Bakersfield March 28, 2014 3, Joey Pankake vs. Alabama April 13, 2011 Passed balls: 3, (J. Miller, USC Upstate) May 13, 2011 Passed balls: 3, U. Miller, USC Upstate) May 4, 2016 9, Wes Clarke vs. Gardner-Webb March 23, 2013 9, 0, Rady Koerner, Clemson) March 23, 2013 9.0, Bake Kooper vs. Vanderbilt April 17, 2015 9.0, Wil Crowe vs. Campbell Joure 1, 2014 9.0, Keyne Stanek, Arkansas) March 23, 2013 9.0, (Revin Gausman			
5. (Matt Cerione, Georgia) May 15, 2009 Sac hits: 2, 18 times (ivo by opponents, four by South Carolina players) Stolen bases: 4. (Overton, Furman) February 17, 2015 Hit by pitch: 3, Luke Berryhill vs. Utah Valley February 22, 2019 Runners LOB: 9. (Curt Casali, Vanderbilt) April 16, 2011 Fielding Putouts: 20, Colin Burgess vs. Florida March 26, 2021 Assists: 8, Michael Braswell vs. Vanderbilt March 26, 2022 8, (Hughes, Penn State) Assists: 8, Michael Braswell vs. Vanderbilt March 28, 2016 8, Scott Wingo vs. CSU Bakersfield March 12, 2011 Errors: 3, (Joseph Szvetitz, Winthrop) Feb. 22, 2022 3, (Peter Alonso, Florida) April 13, 2014 3, Joey Pankake vs. Alabama April 13, 2014 3, Joey Pankake vs. Gardner-Webb March 2, 2015 9, O, Tyler Johnson vs. UNCW June 5, 2016 9, O, Tyler Johnson vs. UNCW June 5, 2016 9, O, Back Wynkoop vs. Vanderbilt April 17, 2015 9, O, Wil Crowe vs. Campbell June 1, 2014 9, O, Wil Crowe vs. Campbell June 1, 2014 9, O, Wil Crowe vs. Campbell			
Sac flies: 2, six times(two by opponents, four by South Carolina players) Stolen bases: 4, (Overton, Furman)			
Stolen bases: 4, (Overton, Furman) February 17, 2015 Hit by pitch: 3, Luke Berryhill vs. Utah Valley February 22, 2019 Runners LOB: 9, (Curt Casali, Vanderbilt) April 16, 2011 Fielding Putouts: 20, Colin Burgess vs. Florida. March 26, 2021 Assists: 8, Michael Braswell vs. Vanderbilt. March 26, 2022 8, (Will Maddox, Tennessee) March 28, 2014 8, Scott Wingo vs. CSU Bakersfield March 12, 2011 Errors: 3, (Joseph Szvetitz, Winthrop) Feb. 22, 2022 3, (Peter Alonso, Florida) April 37, 2014 3, Joey Pankake vs. Alabama April 27, 2012 3, Brady Thomas vs. Arkansas May 13, 2011 Passed balls: 3, (J. Miller, USC Upstate) May 4, 2016 3, Wes Clarke vs. Gardner-Webb March 23, 2013 9, Ryne Stanek, Arkansas) March 23, 2013 9, O, Rady Koerner, Clemson) March 23, 2013 9, O, Black Cooper vs. Ole Miss March 23, 2013 9, O, Nolan Belcher vs. Clemson March 23, 2013 9, O, Rore Stanek, Arkansas) March 23, 2013 9, O, Kevin Gausman, LSU May 14, 2009 9, O, Blake Cooper vs. Vanderb			
Hit by pitch: Runners LOB:3, Luke Berryhill vs. Utah Valley.February 22, 2019Runners LOB:9, (Curt Casali, Vanderbilt).April 16, 2011Fielding Putouts:Putouts:20, Colin Burgess vs. Florida.March 26, 2021Assists:8, (Hughes, Penn State)February 28, 20168, (Hughes, Penn State)February 28, 20148, Scott Wingo vs. CSU BakersfieldMarch 12, 2011Errors:3, (Joseph Szvetitz, Winthrop)Feb. 22, 20223, (Peter Alonso, Florida)April 13, 20143, Joey Pankake vs. AlabamaApril 27, 20123, Brady Thomas vs. ArkansasMay 13, 2011Passed balls:3. (J. Miller, USC Upstate)May 4, 20163, Wes Clarke vs. Gardner-WebbMarch 6, 2019PitchingJune 1, 2014June 5, 20169.0, Black Wynkoop vs. VanderbiltApril 17, 20159.0, (Brady Koerner, Clemson)March 2, 20139.0, (Brady Koerner, Clemson)March 2, 20139.0, Nolan Belcher vs. ClemsonMarch 3, 20139.0, Sam Dyson vs. GeorgiaMay 14, 20099.0, Sam Dyson vs. AuderbiltMay 14, 20099.0, Sam Dyson vs. AuderbiltMay 3, 20099.0, Sam Dyson vs. AuderbiltMay 4, 2018Earned runs:9. (Maldonado, Southern Illinois)9. (Wall Weidig, Brown)March 13, 20109. (Usar Roleson, Ole Miss)March 13, 20109. (Usar Roleson, Ole Miss)February 25, 20119. (Waldonado, Southern Illinois)February 25, 20219. (Waldonado, Southern Illinois)Febr			
Runners LOB: 9, (Curr Casali, Vanderbilt)			
Fielding Putouts: 20, Colin Burgess vs. Florida. March 26, 2021 Assists: 8, Michael Braswell vs. Vanderbilt. March 26, 2022 8, (Hughes, Penn State) February 28, 2016 8, (Will Maddox, Tennessee) March 28, 2014 8, Scott Wingo vs. CSU Bakersfield March 12, 2011 Errors: 3, (Joseph Szveitz, Winthrop) Feb. 22, 2022 3, (Peter Alonso, Florida) April 13, 2014 3, Joey Pankake vs. Alabana April 27, 2012 3, Brady Thomas vs. Arkansas May 13, 2011 Passed balls: 3, (J. Miller, USC Upstate) May 4, 2016 3, Wes Clarke vs. Gardner-Webb March 6, 2019 Pitching June 5, 2016 Innings pitched: 9.0, Tyler Johnson vs. UNCW June 5, 2016 9.0, Wil Crowe vs. Campbell June 1, 2014 9.0, Wil Crowe vs. Campbell June 1, 2014 9.0, Nolan Belcher vs. Clemson March 23, 2013 9.0, Kevin Gausman, LSU) May 18, 2012 9.0, Blake Cooper vs. Ole Miss April 16, 2010 9.0, Sam Dyson vs. Auburn April 16, 2010 9.0, Sam Dyson vs. Auburn April 16, 2010 9.0, Sam Dysons			
Putouts: 20, Colin Burgess vs. Florida. March 26, 2011 Assists: 8, Michael Braswell vs. Vanderbilt. March 26, 2022 8, (Will Maddox, Tennessee). February 28, 2016 8, (Will Maddox, Tennessee). March 28, 2014 8, Scott Wingo vs. CSU Bakersfield. March 28, 2014 8, Scott Wingo vs. CSU Bakersfield. March 28, 2014 8, Scott Wingo vs. CSU Bakersfield. March 27, 2012 3, (Peter Alonso, Florida). April 13, 2014 3, Joey Pankake vs. Alabama April 27, 2012 3, Brady Thomas vs. Arkansas May 13, 2011 Passed balls: 3, (J. Miller, USC Upstate) May 4, 2016 3, Wes Clarke vs. Gardner-Webb. March 2, 2015 9.0, Jack Wynkoop vs. Vanderbilt April 17, 2015 9.0, Back Upnkoop vs. Vanderbilt April 17, 2015 9.0, Wil Crowe vs. Campbell June 1, 2014 9.0, Nolan Belcher vs. Clemson March 23, 2013 9.0, Kevin Gausman, LSU) May 14, 2009 9.0, Blake Cooper vs. Vanderbilt May 3, 2009 9.0, Blake Cooper vs. Vanderbilt May 4, 2016 9.0, Sam Dyson vs. Auburn April 17, 2009	Runners LOD.), (Curt Casail, Validerbiit)	
Putouts: 20, Colin Burgess vs. Florida. March 26, 2011 Assists: 8, Michael Braswell vs. Vanderbilt. March 26, 2022 8, (Will Maddox, Tennessee). February 28, 2016 8, (Will Maddox, Tennessee). March 28, 2014 8, Scott Wingo vs. CSU Bakersfield March 28, 2014 8, Scott Wingo vs. CSU Bakersfield March 28, 2014 8, Scott Wingo vs. CSU Bakersfield March 28, 2014 3, Joey Pankake vs. Alabama April 13, 2014 3, Joey Pankake vs. Alabama April 27, 2012 3, Brady Thomas vs. Arkansas May 13, 2011 Passed balls: 3, (J. Miller, USC Upstate) May 4, 2016 3, Wes Clarke vs. Gardner-Webb March 2, 2015 9.0, Jack Wynkoop vs. Vanderbilt April 17, 2015 9.0, Brady Koerner, Clemson) March 2, 2015 9.0, Wil Crowe vs. Campbell June 1, 2014 9.0, Nolan Belcher vs. Clemson March 2, 2013 9.0, Kevin Gausman, LSU) May 14, 2009 9.0, Blake Cooper vs. Vanderbilt May 3, 2009 9.0, Blake Cooper vs. Vanderbilt May 4, 2016 9.0, Sam Dyson vs. Auburn April 17, 2009	Fielding		
8, (Hughes, Penn State) February 28, 2016 8, (Will Maddox, Tennessee) March 28, 2014 8, Scott Wingo vs. CSU Bakersfield March 12, 2011 Errors: 3, (Joseph Szvetitz, Winthrop) Feb. 22, 2022 3, (Peter Alonso, Florida) April 13, 2014 3, Joey Pankake vs. Alabama April 17, 2012 3, Brady Thomas vs. Arkansas May 13, 2011 Passed balls: 3, (J. Miller, USC Upstate) May 4, 2016 3, Wes Clarke vs. Gardner-Webb March 6, 2019 Pitching June 5, 2016 9.0, Jack Wynkoop vs. Vanderbilt April 17, 2015 9.0, Wil Crowe vs. Campbell June 1, 2014 9.0, Wil Crowe vs. Campbell June 1, 2014 9.0, Nolan Belcher vs. Clemson March 2, 2013 9.0, Kevin Gausman, LSU) May 18, 2012 9.0, Blake Cooper vs. Ole Miss May 3, 2009 9.0, Sam Dyson vs. Auburn April 17, 2009 Runs allowed: 11, (Ryan Rolison, Ole Miss) May 4, 2018 Earned runs: 9, (Maldonado, Southern Illinois) February 25, 2011 9, (Drew Hayes, Vanderbilt) May 4, 2009 9, (Lawrencc Anderson			
8, (Will Maddox, Tennessee)	Assists:		
8, Scott Wingo vs. CSU BakersfieldMarch 12, 2011Errors:3, (Joseph Szvetitz, Winthrop)Feb. 22, 20223, (Peter Alonso, Florida)April 13, 20143, Joey Pankake vs. AlabamaApril 27, 20123, Brady Thomas vs. ArkansasMay 13, 2011Passed balls:3, (J. Miller, USC Upstate)May 13, 20113, Wes Clarke vs. Gardner-Webb.March 6, 2019PitchingJunings pitched:9.0, Tyler Johnson vs. UNCWJune 5, 20169.0, Jack Wynkoop vs. VanderbiltApril 17, 20159.0, Brady Koerner, Clemson)March 2, 20159.0, Wil Crowe vs. CampbellJune 1, 20149.0, Nolan Belcher vs. ClemsonMarch 3, 20139.0, Nolan Belcher vs. ClemsonMarch 3, 20139.0, Sam Dyson vs. GeorgiaMay 18, 20129.0, Blake Cooper vs. Ole MissApril 16, 20109.0, Sam Dyson vs. GeorgiaMay 14, 20099.0, Sam Dyson vs. AuburnMay 11, 72009Runs allowed:11, (Ryan Rolison, Ole Miss)March 13, 20119, (Will Weidig, Brown)March 13, 20109, (Derw Hayes, Vanderbilt)May 2, 20099, (Casey Lucchese, College of Charleston)April 14, 20099, (Lawrence Anderson, Duquesne)February 21, 20099, (Lawrence Anderson, Duque			
Errors: 3, (Joseph Szvetitz, Winthrop) Feb. 22, 2022 3, (Peter Alonso, Florida) April 13, 2014 3, Joey Pankake vs. Alabama April 27, 2012 3, Brady Thomas vs. Arkansas May 13, 2011 Passed balls: 3, (J. Miller, USC Upstate) May 4, 2016 3, Wes Clarke vs. Gardner-Webb. March 6, 2019 Pitching June 5, 2016 9.0, Tyler Johnson vs. UNCW June 5, 2016 9.0, Jack Wynkoop vs. Vanderbilt April 17, 2015 9.0, Wil Crowe vs. Campbell June 1, 2014 9.0, Ryne Stanek, Arkansas) March 2, 2013 9.0, Nolan Belcher vs. Clemson March 3, 2013 9.0, Kevin Gausman, LSU) May 18, 2012 9.0, Blake Cooper vs. Ole Miss April 16, 2010 9.0, Sam Dyson vs. Auburn May 14, 2009 9.0, Sam Dyson vs. Auburn May 117, 2009 Runs allowed: 11, (Ryan Rolison, Ole Miss) May 4, 2018 Earned runs: 9, (Maldonado, Southern Illinois) February 25, 2011 9, (Will Weidig, Brown) March 13, 2010 9, (Casey Lucchese, College of Charleston) 9, (Johnny Elms, Duquesne) February 19, 2010 9, (Lawrence Anderson, Duquesne) Fe			
3, (Peter Alonso, Florida) April 13, 2014 3, Joey Pankake vs. Alabama April 27, 2012 3, Brady Thomas vs. Arkansas May 13, 2011 3, (J. Miller, USC Upstate) May 4, 2016 3, Wes Clarke vs. Gardner-Webb. March 6, 2019 Pitching June 5, 2016 9.0, Jack Wynkoop vs. Vanderbilt April 17, 2015 9.0, (Brady Koerner, Clemson) March 2, 2015 9.0, Wil Crowe vs. Campbell June 1, 2014 9.0, Nolan Belcher vs. Clemson March 3, 2013 9.0, Kevin Gausman, LSU) May 18, 2012 9.0, Blake Cooper vs. Ole Miss April 16, 2010 9.0, Sam Dyson vs. Georgia May 14, 2009 9.0, Sam Dyson vs. Auburn April 17, 2009 Runs allowed: 11, (Ryan Rolison, Ole Miss) May 3, 2009 9.0, (Maldonado, Southern Illinois) February 25, 2011 9, (Derw Hayes, Vanderbilt) May 2, 2009 9, (Lawrence Anderson, Duquesne) February 21, 2009 9, (Lawrence Anderson, Duquesne) February 21, 2009 9, (Lawrence Anderson, Duquesne) March 13, 2010 9, (Lawrence Anderson, Duquesne) March 27, 2015 Strikeouts: 9, (Lawrence Anders	Errors:		
3, Brady Thomas vs. ArkansasMay 13, 2011Passed balls:3, (J. Miller, USC Upstate)May 4, 20163, Wes Clarke vs. Gardner-Webb.March 6, 2019PitchingInnings pitched:9.0, Tyler Johnson vs. UNCW.June 5, 20169.0, Jack Wynkoop vs. VanderbiltApril 17, 20159.0, (Brady Koerner, Clemson)March 2, 20159.0, Wil Crowe vs. CampbellJune 1, 20149.0, Nolan Belcher vs. ClemsonMarch 3, 20139.0, Kevin Gausman, LSU)May 18, 20129.0, Blake Cooper vs. Ole MissMay 14, 20099.0, Sam Dyson vs. GeorgiaMay 14, 20099.0, Sam Dyson vs. AuburnApril 16, 20109.0, Sam Dyson vs. AuburnMay 13, 20119.0, Klevin Gausman, LSU)May 3, 20099.0, Sam Dyson vs. AuburnApril 17, 20099.0, Sam Dyson vs. AuburnMay 4, 2018Earned runs:9, (Maldonado, Southern Illinois)9, (Maldonado, Southern Illinois)February 25, 20119, (Drew Hayes, Vanderbilt)May 2, 20099, (Lawrence Anderson, Duquesne)February 21, 20099, (Lawrence Anderson, Duquesne)February 21, 20099, (Lawrence Anderson, Duquesne)March 27, 2015Strikeouts:14, (Patrick Reilly, Vanderbilt)March 27, 201514, Adam Hill vs. Charleston SouthernFebruary 25, 202214, Adam Hill vs. ClemsonMarch 4, 202214, Adam Hill vs. ClemsonMarch 2, 201814, Adam Hill vs. ClemsonMarch 2, 201814, Adam Hill vs. ClemsonMarch 28, 201612, (Dominic Tac		3, (Peter Alonso, Florida)	April 13, 2014
Passed balls: 3, (J. Miller, USC Upstate) May 4, 2016 3, Wes Clarke vs. Gardner-Webb. March 6, 2019 Pitching June 5, 2016 9.0, Tyler Johnson vs. UNCW. June 5, 2016 9.0, Jack Wynkoop vs. Vanderbilt April 17, 2015 9.0, Wil Crowe vs. Campbell June 1, 2014 9.0, Nolan Belcher vs. Clemson) March 2, 2013 9.0, Nolan Belcher vs. Clemson March 3, 2013 9.0, Kevin Gausman, LSU) May 18, 2012 9.0, Blake Cooper vs. Ole Miss April 16, 2010 9.0, Sam Dyson vs. Georgia May 14, 2009 9.0, Blake Cooper vs. Vanderbilt May 3, 2009 9.0, Sam Dyson vs. Auburn April 17, 2009 9.0, Sam Dyson vs. Auburn May 14, 2012 9.0, Sam Dyson vs. Auburn May 4, 2018 Earned runs: 9, (Maldonado, Southern Illinois) May 4, 2010 9, (Will Weidig, Brown) March 13, 2010 9, (Lawrence Anderson, Duquesne) February 25, 2011 9, (Casey Lucchese, College of Charleston) April 14, 2009 9, (Lawrence Anderson, Duquesne) February 21, 2009 9, (Lawrence Anderson, Duquesne) February 21, 2009 9, (Lawrence Anderson, Duquesne) March 27, 2015		3, Joey Pankake vs. Alabama	April 27, 2012
3, Wes Clarke vs. Gardner-WebbMarch 6, 2019 Pitching Innings pitched: 9.0, Tyler Johnson vs. UNCWJune 5, 2016 9.0, Jack Wynkoop vs. Vanderbilt April 17, 2015 9.0, (Brady Koerner, Clemson) March 2, 2015 9.0, Wil Crowe vs. Campbell June 1, 2014 9.0, Ryne Stanek, Arkansas) March 23, 2013 9.0, Nolan Belcher vs. Clemson March 3, 2013 9.0, Kevin Gausman, LSU) May 18, 2012 9.0, Blake Cooper vs. Ole Miss April 16, 2010 9.0, Sam Dyson vs. Georgia May 14, 2009 9.0, Blake Cooper vs. Vanderbilt May 3, 2009 9.0, Sam Dyson vs. Auburn April 17, 2009 9.0, Sam Dyson vs. Auburn May 14, 2018 Earned runs: 9, (Małdonado, Southern Illinois) February 25, 2011 9, (Will Weidig, Brown) March 13, 2010 9, (Drew Hayes, Vanderbilt) May 2, 2009 9, (Lawrence Anderson, Duquesne) February 21, 2009 9, (Lawrence Anderson, Duquesne) March 27, 2015 Strikeouts: 14, (Patrick Reilly, Vanderbilt) March 2, 2022 14, Adam Hill vs. Charleston Southern March 2, 2022 14, Adam Hill vs. Clemson March 4, 2022 14, Adam Hill vs. Clemson <td>5 11 11</td> <td></td> <td></td>	5 11 11		
Pitching Innings pitched: 9.0, Tyler Johnson vs. UNCWJune 5, 2016 9.0, Jack Wynkoop vs. Vanderbilt April 17, 2015 9.0, (Brady Koerner, Clemson) March 2, 2015 9.0, Wil Crowe vs. Campbell June 1, 2014 9.0, (Ryne Stanek, Arkansas) March 23, 2013 9.0, Nolan Belcher vs. Clemson March 3, 2013 9.0, Kevin Gausman, LSU) May 18, 2012 9.0, Blake Cooper vs. Ole Miss April 16, 2010 9.0, Sam Dyson vs. Georgia May 14, 2009 9.0, Sam Dyson vs. Georgia May 3, 2009 9.0, Sam Dyson vs. Auburn April 17, 2009 Runs allowed: 11, (Ryan Rolison, Ole Miss) May 4, 2018 Earned runs: 9, (Maldonado, Southern Illinois) February 25, 2011 9, (Will Weidig, Brown) March 13, 2010 9, (Denw Hayes, Vanderbilt) May 2, 2009 9, (Casey Lucchese, College of Charleston) April 14, 2009 9, (Lawrence Anderson, Duquesne) February 12, 2009 9, (Lawrence Anderson, Duquesne) February 21, 2009 9, (Lawrence Anderson, Duquesne) March 27, 2015 Strikeouts: 14, (Patrick Reilly, Vanderbilt) March 27, 2015	Passed balls:		
Innings pitched: 9.0, Tyler Johnson vs. UNCWJune 5, 2016 9.0, Jack Wynkoop vs. Vanderbilt April 17, 2015 9.0, Brady Koerner, Clemson) March 2, 2015 9.0, Wil Crowe vs. Campbell June 1, 2014 9.0, Ryne Stanek, Arkansas) March 23, 2013 9.0, Nolan Belcher vs. Clemson March 3, 2013 9.0, Kevin Gausman, LSU) May 18, 2012 9.0, Blake Cooper vs. Ole Miss April 16, 2010 9.0, Sam Dyson vs. Georgia May 14, 2009 9.0, Sam Dyson vs. Georgia May 14, 2009 9.0, Sam Dyson vs. Vanderbilt May 3, 2009 9.0, Sam Dyson vs. Auburn April 17, 2009 Runs allowed: 11, (Ryan Rolison, Ole Miss) May 4, 2018 Earned runs: 9, (Maldonado, Southern Illinois) February 25, 2011 9, (Will Weidig, Brown) March 13, 2010 9, (Denmy Elms, Duquesne) 9, (Casey Lucchese, College of Charleston) April 14, 2009 9, (Lawrence Anderson, Duquesne) February 21, 2009 9, (Lawrence Anderson, Duquesne) February 21, 2009 9, (Lawrence Anderson, Duquesne) March 27, 2015 Strikeouts: 14, (Patrick Reilly, Vanderbilt) March 25, 2022		5, wes Clarke vs. Gardner-webb	Narch 6, 2019
Innings pitched: 9.0, Tyler Johnson vs. UNCWJune 5, 2016 9.0, Jack Wynkoop vs. Vanderbilt April 17, 2015 9.0, Brady Koerner, Clemson) March 2, 2015 9.0, Wil Crowe vs. Campbell June 1, 2014 9.0, Ryne Stanek, Arkansas) March 23, 2013 9.0, Nolan Belcher vs. Clemson March 3, 2013 9.0, Kevin Gausman, LSU) May 18, 2012 9.0, Blake Cooper vs. Ole Miss April 16, 2010 9.0, Sam Dyson vs. Georgia May 14, 2009 9.0, Sam Dyson vs. Georgia May 14, 2009 9.0, Sam Dyson vs. Vanderbilt May 3, 2009 9.0, Sam Dyson vs. Auburn April 17, 2009 Runs allowed: 11, (Ryan Rolison, Ole Miss) May 4, 2018 Earned runs: 9, (Maldonado, Southern Illinois) February 25, 2011 9, (Will Weidig, Brown) March 13, 2010 9, (Denmy Elms, Duquesne) 9, (Casey Lucchese, College of Charleston) April 14, 2009 9, (Lawrence Anderson, Duquesne) February 21, 2009 9, (Lawrence Anderson, Duquesne) February 21, 2009 9, (Lawrence Anderson, Duquesne) March 27, 2015 Strikeouts: 14, (Patrick Reilly, Vanderbilt) March 25, 2022	Pitching		
9.0, (Brady Koerner, Clemson) March 2, 2015 9.0, Wil Crowe vs. Campbell June 1, 2014 9.0, (Ryne Stanek, Arkansas) March 23, 2013 9.0, Nolan Belcher vs. Clemson March 3, 2013 9.0, (Kevin Gausman, LSU) May 18, 2012 9.0, Blake Cooper vs. Ole Miss April 16, 2010 9.0, Sam Dyson vs. Georgia May 14, 2009 9.0, Sam Dyson vs. Georgia May 14, 2009 9.0, Sam Dyson vs. Auburn April 17, 2009 9.0, Sam Dyson vs. Auburn April 17, 2009 9.0, Sam Dyson vs. Auburn May 4, 2018 Earned runs: 9, (Maldonado, Southern Illinois) March 13, 2010 9, (Dohnny Elms, Duquesne) February 25, 2011 9, (Will Weidig, Brown) 9, (Davernece Anderson, Duquesne) February 19, 2010 9, (Casey Lucchese, College of Charleston) April 14, 2009 9, (Lawrence Anderson, Duquesne) February 21, 2009 9, (Lawrence Anderson, Duquesne) March 27, 2015 Strikeouts: 14, (Patrick Reilly, Vanderbilt) March 27, 2015 March 4, 2022 14, Adam Hill vs. Clearleston Southern February 25, 2021 14, Will Sanders vs. Clemson March 4, 2022 14, Adam Hill vs. Clearleston Southern Feb-		9.0, Tyler Johnson vs. UNCW	June 5, 2016
9.0, Wil Crowe vs. Campbell June 1, 2014 9.0, Ryne Stanek, Arkansas) March 23, 2013 9.0, Nolan Belcher vs. Clemson March 3, 2013 9.0, Kevin Gausman, LSU) May 18, 2012 9.0, Blake Cooper vs. Ole Miss April 16, 2010 9.0, Sam Dyson vs. Georgia May 14, 2009 9.0, Sam Dyson vs. Georgia May 14, 2009 9.0, Sam Dyson vs. Auburn April 17, 2009 9.0, Sam Dyson vs. Auburn April 17, 2009 9.0, Sam Dyson vs. Auburn May 4, 2018 Earned runs: 9, (Małdonado, Southern Illinois) May 4, 2010 9, (Johnny Elms, Duquesne) February 25, 2011 9, (Drew Hayes, Vanderbilt) May 2, 2009 9, (Casey Lucchese, College of Charleston) April 14, 2009 9, (Lawrence Anderson, Duquesne) February 21, 2009 9, (Lawrence Anderson, Duquesne) March 27, 2015 Strikeouts: 14, (Patrick Reilly, Vanderbilt) March 27, 2015 Strikeouts: 9, (Jardet Walsh, Georgia) March 4, 2022 14, Adam Hill vs. Clemson March 4, 2022 14, Adam Hill vs. Clearleston Southern Feb: 23, 2018 14, Adam Hill vs. Clemson March 2, 2018 14, Adam Hill vs. Clearleston Southern March 2, 2018			
9.0, (Ryne Stanek, Arkansas)			
9.0, Nolan Belcher vs. Clemson March 3, 2013 9.0, (Kevin Gausman, LSU)			
9.0, (Kevin Gausman, LSU)May 18, 2012 9.0, Blake Cooper vs. Ole Miss April 16, 2010 9.0, Sam Dyson vs. Georgia May 14, 2009 9.0, Sam Dyson vs. Vanderbilt May 3, 2009 9.0, Sam Dyson vs. Auburn April 17, 2009 9.0, Sam Dyson vs. Auburn April 17, 2009 Runs allowed: 11, (Ryan Rolison, Ole Miss) May 4, 2018 Earned runs: 9, (Maldonado, Southern Illinois) February 25, 2011 9, (Will Weidig, Brown) March 13, 2010 9, (Johnny Elms, Duquesne) 9, (Derw Hayes, Vanderbilt) May 2, 2009 9, (Casey Lucchese, College of Charleston) 9, (Lawrence Anderson, Duquesne) February 21, 2009 9, (Lawrence Anderson, Duquesne) 9, Ulared Walsh, Georgia) March 27, 2015 Strikeouts: 14, (Patrick Reilly, Vanderbilt) 14, Will Sanders vs. Clemson March 2, 2018 14, Adam Hill vs. Charleston Southern February 21, 2009 9, (Jonning Taccolini, Arkansas) March 2, 2015 14, Adam Hill vs. Clemson March 2, 2018 14, Adam Hill vs. Clemson March 2, 2018 14, Adam Hill vs. Clemson March 2, 2018 14, Adam Hill vs. Clemson March 2, 2018 14, Adam Hill vs. Clemson March 2, 2018			
9.0, Blake Cooper vs. Ole Miss April 16, 2010 9.0, Sam Dyson vs. Georgia May 14, 2009 9.0, Blake Cooper vs. Vanderbilt May 3, 2009 9.0, Sam Dyson vs. Auburn April 17, 2009 9.0, Sam Dyson vs. Auburn April 17, 2009 9.0, Sam Dyson vs. Auburn April 17, 2009 Runs allowed: 11, (Ryan Rolison, Ole Miss) May 4, 2018 Earned runs: 9, (Maldonado, Southern Illinois) February 25, 2011 9, (Will Weidig, Brown) March 13, 2010 9, (Johnny Elms, Duquesne) 9, (Derw Hayes, Vanderbilt) May 2, 2009 9, (Casey Lucchese, College of Charleston) April 14, 2009 9, (Lawrence Anderson, Duquesne) February 21, 2009 9, (Lawrence Anderson, Duquesne) March 27, 2015 Strikeouts: 14, (Patrick Reilly, Vanderbilt) March 27, 2015 Strikeouts: 14, (Patrick Reilly, Vanderbilt) March 22, 2022 14, Adam Hill vs. Charleston Southern February 2, 2018 14, Adam Hill vs. Clemson March 28, 2016 <t< td=""><td></td><td></td><td></td></t<>			
9.0, Blake Cooper vs. Vanderbilt May 3, 2009 9.0, Sam Dyson vs. Auburn April 17, 2009 Runs allowed: 11, (Ryan Rolison, Ole Miss) May 4, 2018 Earned runs: 9, (Maldonado, Southern Illinois) February 25, 2011 9, (Will Weidig, Brown) March 13, 2010 9, (Johnny Elms, Duquesne) February 19, 2010 9, (Derw Hayes, Vanderbilt) May 2, 2009 9, (Casey Lucchese, College of Charleston) April 14, 2009 9, (Lawrence Anderson, Duquesne) February 21, 2009 9, (Lawrence Anderson, Duquesne) March 27, 2015 Strikeouts: 14, (Patrick Reilly, Vanderbilt) March 25, 2022 14, Will Sanders vs. Clemson Hits allowed: 12, (Dominic Taccolini, Arkansas) March 2, 2018 14, Adam Hill vs. Clemson Hits allowed: 12, (Borning Taccolini, Arkansas) March 28, 2016 12, (Grant Dayton, Auburn) 12, Blake Cooper vs. Vanderbilt May 2, 2009 11, 2009 12, Blake Cooper vs. Vanderbilt			
9.0, Sam Dyson vs. Auburn April 17, 2009 Runs allowed: 11, (Ryan Rolison, Ole Miss) May 4, 2018 Earned runs: 9, (Maldonado, Southern Illinois) February 25, 2011 9, (Will Weidig, Brown) March 13, 2010 9, (Will Weidig, Brown) 9, (Johnny Elms, Duquesne) February 19, 2010 9, (Drew Hayes, Vanderbilt) 9, (Lawrence Anderson, Duquesne) February 21, 2009 9, (Lawrence Anderson, Duquesne) 9, (Jared Walsh, Georgia) March 27, 2015 March 27, 2015 Strikeouts: 14, (Patrick Reilly, Vanderbilt) March 25, 2022 14, Adam Hill vs. Clemson March 2, 2018 12, (Dominic Taccolini, Arkansas) March 2, 2016 12, (Grant Dayton, Auburn) April 17, 2009 12, Blake Cooper vs. Vanderbilt May 3, 2009		9.0, Sam Dyson vs. Georgia	
Runs allowed:11, (Ryan Rolison, Ole Miss)May 4, 2018Earned runs:9, (Maldonado, Southern Illinois)February 25, 20119, (Will Weidig, Brown)March 13, 20109, (Johnny Elms, Duquesne)February 19, 20109, (Drew Hayes, Vanderbilt)March 13, 20099, (Casey Lucchese, College of Charleston)April 14, 20099, (Lawrence Anderson, Duquesne)February 21, 20099, (Jared Walsh, Georgia)March 27, 2015Strikeouts:14, (Patrick Reilly, Vanderbilt)14, Will Sanders vs. ClemsonMarch 4, 202214, Adam Hill vs. Charleston SouthernFeb. 23, 201814, Adam Hill vs. ClemsonMarch 2, 201812, (Dominic Taccolini, Arkansa)March 28, 201612, (Grant Dayton, Auburn)April 17, 200912, Blake Cooper vs. VanderbiltMay 3, 2009			
Earned runs: 9, (Maldonado, Southern Illinois)	D 11 1		
9, (Will Weidig, Brown)			
9, (Johnny Elms, Duquesne)February 19, 20109, (Drew Hayes, Vanderbilt)May 2, 20099, (Casey Lucchese, College of Charleston)April 14, 20099, (Lawrence Anderson, Duquesne)February 21, 20099, (Jared Walsh, Georgia)March 27, 2015Strikeouts:14, (Patrick Reilly, Vanderbilt)14, Will Sanders vs. ClemsonMarch 4, 202214, Adam Hill vs. Charleston SouthernFeb. 23, 201814, Adam Hill vs. ClemsonMarch 2, 201812, (Dominic Taccolini, Arkansas)March 28, 201612, (Grant Dayton, Auburn)April 17, 200912, Blake Cooper vs. VanderbiltMay 3, 2009	Earned runs:		
9, (Drew Hayes, Vanderbilt)May 2, 20099, (Casey Lucchese, College of Charleston)April 14, 20099, (Lawrence Anderson, Duquesne)February 21, 20099, (Lawrence Anderson, Duquesne)February 21, 20099, (Jared Walsh, Georgia)March 27, 2015Strikeouts:14, (Patrick Reilly, Vanderbilt)14, (Patrick Reilly, Vanderbilt)March 25, 202214, Will Sanders vs. ClemsonMarch 4, 202214, Adam Hill vs. Charleston SouthernFeb. 23, 201814, Adam Hill vs. ClemsonMarch 2, 201812, (Dominic Taccolini, Arkansas)March 28, 201612, (Grant Dayton, Auburn)April 17, 200912, Blake Cooper vs. VanderbiltMay 3, 2009			
9, (Casey Lucchese, College of Charleston)April 14, 2009 9, (Lawrence Anderson, Duquesne)February 21, 2009 Walks allowed: 9, (Jared Walsh, Georgia)March 27, 2015 Strikeouts: 14, (Patrick Reilly, Vanderbilt)March 25, 2022 14, Will Sanders vs. ClemsonMarch 4, 2022 14, Adam Hill vs. Charleston SouthernFeb. 23, 2018 14, Adam Hill vs. ClemsonMarch 2, 2018 12, (Dominic Taccolini, Arkansa)March 28, 2016 12, (Grant Dayton, Auburn)April 17, 2009 12, Blake Cooper vs. VanderbiltMay 3, 2009			
Walks allowed:9, (Jared Walsh, Georgia)March 27, 2015Strikeouts:14, (Patrick Reilly, Vanderbilt)March 25, 202214, Will Sanders vs. ClemsonMarch 4, 202214, Adam Hill vs. Charleston SouthernFeb. 23, 201814, Adam Hill vs. ClemsonMarch 2, 201812, (Dominic Taccolini, Arkansa)March 28, 201612, (Grant Dayton, Auburn)April 17, 200912, Blake Cooper vs. VanderbiltMay 3, 2009		9, (Casey Lucchese, College of Charleston)	April 14, 2009
Strikeouts: 14, (Patrick Reilly, Vanderbilt) March 25, 2022 14, Will Sanders vs. Clemson March 4, 2022 14, Adam Hill vs. Charleston Southern Feb. 23, 2018 14, Adam Hill vs. Clemson March 2, 2018 14, Adam Hill vs. Clemson March 28, 2016 12, (Dominic Taccolini, Arkansa) March 28, 2016 12, (Grant Dayton, Auburn) April 17, 2009 12, Blake Cooper vs. Vanderbilt May 3, 2009	www.11		
14, Will Sanders vs. ClemsonMarch 4, 2022 14, Adam Hill vs. Charleston SouthernFeb. 23, 2018 14, Adam Hill vs. ClemsonMarch 2, 2018 14, Adam Hill vs. ClemsonMarch 2, 2018 12, (Dominic Taccolini, Arkansas)March 28, 2016 12, (Grant Dayton, Auburn)April 17, 2009 12, Blake Cooper vs. VanderbiltMay 3, 2009			
14, Adam Hill vs. Charleston Southern	strikeouts:		
14, Adam Hill vs. Clemson March 2, 2018 Hits allowed: 12, (Dominic Taccolini, Arkansas) March 28, 2016 12, (Grant Dayton, Auburn) April 17, 2009 April 17, 2009 12, Blake Cooper vs. Vanderbilt May 3, 2009 April 17, 2009			
Hits allowed: 12, (Dominic Taccolini, Arkansas)March 28, 2016 12, (Grant Dayton, Auburn)April 17, 2009 12, Blake Cooper vs. VanderbiltMay 3, 2009		14, Adam Hill vs. Clemson	March 2, 2018
12, (Grant Dayton, Auburn)April 17, 2009 12, Blake Cooper vs. VanderbiltMay 3, 2009	Hits allowed:	12, (Dominic Taccolini, Arkansas)	March 28, 2016
		12, (Grant Dayton, Auburn)	April 17, 2009
Doubles allowed: 5, (Grant Dayton, Auburn)April 17, 2009			
	Doubles allowed:), (Grant Dayton, Auburn)	April 17, 2009

Strikeouts:

TEAM SINGLE GAME

Batting 58, vs. FloridaMarch 26, 2021 At bats Runs scored: 24, vs. College of CharlestonMarch 22, 2011 Hits: 25, vs. Alabama......May 2, 2010 24, vs. College of CharlestonMarch 22, 2011 **RBIs**: Doubles: 8, vs. PresbyterianMarch 3, 2010 2, vs. George Washington Feb. 25, 2022 Triples: 2, vs. Dayton Feb. 19, 2021 2, (Charleston Southern) February 25, 2018 2, vs. USC Upstate......March 12, 2013 2, vs. Long Beach StateMarch 6, 2009 Home runs: 7, vs. Winthrop..... Feb. 23, 2021 7, vs. Winthrop......May 5, 2010 Total bases: 44, vs. AlabamaMay 2, 2010 Walks: 15, vs. Georgia......March 27, 2015 Strikeouts: 19, (Florida)......March 26, 2021 Sac hits: 5, vs. Texas A&M......May 15, 2016 Sac flies: 4, vs. Georgia......March 29, 2015 Stolen bases: 7, (Xavier)......March 8, 2022 Hit by pitch: 7, (Wofford)......March 11, 2009 Runners LOB: 17, (Florida)......March 26, 2021 17, vs. Mississippi State......May 9, 2021 17 vs. Tennessee April 7, 2012 Hit into DP: 4, (Kentucky)......April 28, 2017 4, (Brown)March 13, 2010 4, (Auburn)......April 19, 2009 Fielding Putouts: Assists: 19, vs. Connecticut.....June 11, 2011 19, vs. Alabama......April 30, 2010 Errors: 5, (Holy Cross) Feb. 15, 2020 5, (Charleston Southern)March 11, 2016 5, (Florida).....April 13, 2014 5, (Liberty)June 1, 2013 5, (Elon) February 24, 2012 5, vs. ArkansasMay 13, 2011 5, vs. Georgia......March 18, 2011 5, (Brown)March 13, 2010 Passed Balls: 3, (USC Upstate)May 4, 2016 3, vs. Gardner-WebbMarch 6, 2019 DPs turned: 4 vs. Kentucky April 28, 2017 4, (Presbyterian)......May 14, 2013 4, (Kentucky).....April 21, 2013 4, vs. Brown......March 13, 2010 Wild pitches: 6, vs. Mississippi State......May 7, 2021 6. (Rhode Island)June 5, 2016 Miscellaneous Largest Victory: 21 runs - South Carolina 23, Rhode Island 2.....June 5, 2016 14 innings - South Carolina 3, Tennessee 2...... March 28-29/2014 Longest Game: 14 innings - South Carolina 9, Florida 8..... March 26/27, 2021

TOP-10 SEASON ATTENDANCE TOTALS

Top-10 Single Season Attendance Marks at Carolina Stadium

305,564	41 dates (avg. 7,452)
297,279	40 dates (avg. 7,431)
295,389	39 dates (avg. 7,574)
293,677	41 dates (avg. 7,162)
260,605	35 dates (avg. 7,445)
258,407	36 dates (avg. 7,177)
250,057	34 dates (avg. 7,354)
241,582	36 dates (avg. 6,710)
231,360	34 dates (avg. 6,804)
223,567	33 dates (avg. 6,774)2018

Most Runs/Inning: 10 runs, 3rd Inning vs. Valparaiso......March 9, 2010

TEAM THREE-GAME SERIES

FOUNDERS PARK RECORDS

ting			

Batting		
At bats:	126, vs. Tennessee	March 30, 2014
Runs scored:	41, vs Bucknell	February 15-16, 2014
Hits:	47, vs. Alabama	
RBIs:	35, vs. Bucknell	
	35 (Vanderbilt)	
Doubles:	12, vs. Alabama	
Triples:	3, vs. Charleston Southern	
Ĩ	3, vs. Mississippi State	
	3, vs. Long Beach State	
Home runs:	10, vs. Long Beach State	
	10, vs. Vanderbilt	
	10, vs. Utah Valley	
Total bases:	88, vs. Alabama	
Walks:	30, vs. VMI	
Strikeouts:	45, (Florida)	
Sac hits:	6, vs. Tennessee	
	6, vs. Santa Clara	
	6, vs. Brown	
Sac flies:	6, (LSU)	
Stolen bases:	11 vs. Holy Cross	
Hit by pitch:	9, vs. Kentucky	
7.1	9, vs. Florida	
	9 vs. Northwestern	
	9 (Wright State)	
Fielding		
Putouts:	96, vs. Florida	March 26-28, 2021

B		
utouts:	96, vs. Florida	March 26-28, 2021
	96, vs. Tennessee	March 28-30, 2014
Assists:	41, (Alabama)	
Errors:	9, (Brown)	March 12-14, 2010
		February 14-16, 2020
	· · · · ·	

INDIVIDUAL SEASON

А E

At bats:

Batting 1,380 215

Runs scored:	315	
Hits:	425	
RBIs:	300	
Doubles:	85	
Triples:	13	
Home runs:	69	
Total bases:	723	
Walks:	197	
Strikeouts:	293	
Sac hits:	38	
Sac flies:	26	
Stolen bases:	55	
Hit by pitch:	51	
. 1	51	

Fielding		
Putouts:	1,134	
Assists:	426	
Errors:	48	

Pitching		
Wins:	36	
Losses:	15	
Games:	41	
	41	
	.900	
Complete Games:	3	
Saves:	18	
Innings Pitched:	378.0	
Walks:	128	
Strikeouts:	401	

.2016

SOUTH CAROLINA BASEBALL - HOME HISTORY

FOUNDERS PARK FIRSTS

First Pitch - South Carolina right-hander Sam Dyson threw a strike swinging to Duquesne's Bill Torre in the inaugural opener. (2/21/09)

First Out - South Carolina right-hander Sam Dyson struck out Duquesne's Bill Torre in the top of the first inning in the inaugural opener. (2/21/09)

First Strikeout - South Carolina right-hander Sam Dyson struck out Duquesne's Bill Torre in the top of the first inning in the inaugural opener. (2/21/09)

First Walk - South Carolina center fielder Whit Merrifield walked in the bottom of the first inning against Duquesne pitcher Gary Pierpont in the inaugural opener. (2/21/09)

First Stolen Base - South Carolina center fielder Whit Merrifield stole second base in the bottom of the first inning against Duquesne in the inaugural opener. (2/21/09)

First Base Hit - South Carolina designated hitter Parker Bangs hit a two-out RBI base hit to left field to score Whit Merrifield in the bottom of the first inning against Duquesne in the inaugural opener. (2/21/09)

First RBI and Run Scored - South Carolina designated hitter Parker Bangs hit a two-out RBI base hit to left field to score Whit Merrifield in the bottom of the first inning against Duquesne in the inaugural opener. (2/21/09)

First Double - Duquesne's Mark Caroll hit a double off South Carolina's Sam Dyson in the top of the fourth inning of the inaugural opener. (2/21/09)

First Sacrifice Fly - South Carolina's Parker Bangs recorded a sacrifice fly in the bottom of the fourth inning vs. Duquesne in the inaugural opener. (2/21/09)

First Home Run - South Carolina outfielder DeAngelo Mack hit a three-run homer in the bottom of the fourth inning to center field in the 13-0 win vs. Duquesne in the inaugural opener. (2/21/09)

First Shutout - South Carolina defeated Duquesne 13-0 in the inaugural opener. (2/21/09)

First Triple - South Carolina outfielder DeAngelo Mack tripled in the bottom of the eighth inning in a 6-4 win over Charleston Southern. (3/4/09)

First Grand Slam - South Carolina shortstop Bobby Haney hit a grand slam home run in a 20-6 win over College of Charleston. (4/14/09)

LARGEST SINGLE GAME CROWDS AT FOUNDERS PARK

Single-G	ame Sellouts at Founders Park (56 all-time)	
8,242	vs. Clemson	
8,242	vs. UNC Greensboro	
8,242	vs. UNC Greensboro	February 18, 2017 (W. 5-1)
8,242	vs. Clemson	March 5 2017 (I_{-5-3} 11 inn)
8,242	vs. Alabama	Match 25, 2017 (\mathbb{W} 6-5, 10 inn.)
8,242	vs. Texas A&M	
8,242	vs. Florida	
8,242	vs. Tennessee	April 9 2016 (W, 2-1)
8,242	vs. College of Charleston	March 29, 2016 (L, $6-5$, 13 inn.)
8,242	vs. Clemson	
8,242	vs. LSU.	May 16 2015 (I 8-1)
8,242	vs. LSU	May 15, 2015 (I_{-9-2})
8,242	vs. Vanderbilt	
8,242	vs. Georgia	
8,242	vs. Clemson	
8,242	vs. Alabama	
8,242	vs. Alabama	
8,242	vs. Florida	
8,242	vs. Florida	
8,242	vs. Florida	
8,242	vs. Tennessee	
8,242	vs. Clemson	
8,242	vs. Eastern Kentucky	Eebruary 22, 2014 (W, $j=0$)
8,242	vs. Georgia	May 11 2013 (W/ 8 3)
8,242	vs. Texas A&M	
8,242	vs. Clemson	March 3 2013 ($W/ 8_0$)
8,242	vs. Liberty	
8,242	vs. Oklahoma	
8,242	vs. Oklahoma	
8,242	vs. Clemson	
8,242	vs. Clemson	Iune 2, 2012 (W, 5-4, 12 inn)
8,242	vs. LSU	May 19, 2012 (L. 3-2, 10 inn.)
8,242	vs. LSU	May 18, 2012 (W. 5-4)
8,242	vs. Alabama	April 28, 2012 (W. 9-1)
8,242	vs. Alabama	
8,242	vs. Mississippi State	
8,242	vs. Tennessee	April 6, 2012 (L, 5-4)
8.242	vs. Florida	March 24, 2012 (L, 5-4)
8,242	vs. Florida	
8,242	vs. Florida	
8,242	vs. Clemson	March 3, 2012 (W, 9-6)
8,242	vs. VMI	
8,242	vs. Connecticut (NCAA Super Regional)	June 12, 2011 (W, 8-2)
8,242	vs. Connecticut (NCAA Super Regional)	June 11, 2011 (W, 5-1)
8,242	vs. Auburn	April 30, 2011 (W, 10-2)
8,242	vs. Vanderbilt	
8.242	vs. Vanderbilt	April 16, 2011 (L. 6-4)
8,242	vs. Vanderbilt	April 15, 2011 (W, 3-1)
8,242	vs. Kentucky	April 2, 2011 (W, 4-3, 10 inn.)
8,242	vs. Clemson	March 4, 2011 (W, 6-3)
8,242	vs. Santa Clara	
8,242	vs. Santa Clara	February 18, 2011 (W, 12-5)
8,242	vs. Florida	
South C	arolina All-Time record in sellouts (38-18 (.67	9))

Gameerek Baseball

HOME	ATTEND	ANCE FIGURES	
Year Founders I	Dates Park (park form	Total herly known as Carolina Stadiu	Average
	33	215,212	6,521
2022			
2021	33	92,556	2,804
2020	13	75,154	5,781
2019	31	197,936	6,385
2018	33	229,434	6,774
2017	36	258,407	7,177
2016	41	293,677	7,162
2015	34	250,057	7,354
2014	41	305,564	7,452
2013	35	260,605	7,445
2012	39	295,389	7,574
2011	40	297,279	7,431
2010	36	241,582	6,710
2009	34	231,360	6,804
Sarge Frye	Field		
2008	35	167,393	4,782
2007	32	159,545	4,985
2006	35	133,652	3,818
	33		
2005		112,984	3,423
2004	41	159,142	3,881
2003	35	105,220	3.086
2002	41	151,521	3,695
2001	37	145,616	3,935
2000	41	134,207	3,273
1999	35	57,829	1,652
1998	38	54,416	1,424
1997	36		
		41,197	1,153
1996	26	34,657	1,333
1995	32	37,351	1,167
1994	35	55,572	1,588
1993	32	47,439	1,482
1992	25	41,251	1,650
1991	30	41,780	1,393
1990	30	44,026	1,468
1989	31	38,049	1,227
	28		
1988		48,232	1,786
1987	33	55,968	1,696
1986	29	43,375	1,496
1985	37	84,000	2,270
1984	29	38,550	1,329
1983	24	37,100	1,546
1982	35	87,350	2,496
1981	33	76,432	2,316
		ally named on May 11, 1980	2,510
			2 (02
1980	26	67,650	2,602
1979	33	71,000	2,152
1978	28	37,550	1,341
1977	30	52,400	1,747
Attendance	e figures began	to be recorded in 1977. Dates	does not always
reflect gam			•
	Field Attendan	ce Totals	
32 seasons	1,045	2,462,454	2,356
			2,590
	Park Attendanc		(77)
13 seasons	479	3244,212	6,773
Sandly 4	Conclin .	Hama Dasard of F	indone Darl-
		Home Record at For	inders Fark
2009	26-9	.743	
2010	30-6	.833	
2011	36-4	.900	
2012	32-7	.821	
2013	31-6	.838	
2015	34-7	.829	
2015	25-11	.694	
2016	34-7	.829	
2017	23-13	.639	
2018	24-9	.727	
2019	18-15	.545	
2020	10-3	.769	
2021	23-10	.697	
2022	21.12	626	


South Carolina owns a 23-7 (.767) postseason record at Founders Park. The Gamecocks are 65-15 (.813) all-time in postseason home games in Columbia, S.C.

.636

2022

21-12





Reese Havens celebrates as he circles the bases after his two-run homer in the bottom of the 9th inning to win the game vs. Tennessee.



Gamecock players and fans celebrate after Havens connects with the game-winning home run in the final game at Sarge Frye Field.

TRIBUTE TO SARGE FRYE FIELD

May 17, 2008 South Carolina 10 Tennessee 8

On an emotional final day at Sarge Frye Field and with an SEC Tournament berth on the line, South Carolina shortstop Reese Havens launched a two-run homer in the bottom of the ninth inning to lift the Gamecocks to a 10-8 win over Tennessee in the final regular season game of the season.

The see-saw affair in the rubber game of the series was full of dramatics with the Vols rallying twice from deficits to tie the Gamecocks before Havens' heroics in the bottom of the ninth inning. South Carolina led 8-5 going into the ninth inning when Tennessee mounted its comeback. Shawn Griffin led off with a single and Cody Brown walked to give the Vols a pair of runners with no outs. With one out and the count 0-1 to Jeff Lockwood, Gamecock reliever Brandon Todd threw a fastball down the outer edge of the plate that Lockwood lifted to left field and it just stayed fair for a home run to tie the game at 8-8. The magic then crept from the Tennessee dugout to the first base dugout on the Carolina side for the bottom of the ninth inning. Gamecock outfielder Harley Lail blooped a single into center field to lead off the frame followed by a sacrifice bunt from Scott Wingo. Havens then worked the count against left-handed reliever Joey Rosas to 2-2 before delivering a drive to right center for his 16th homer of the year and creating a wild frenzy inside Sarge Frye Field.

Todd, who battled and got the Gamecocks out of a jam in the seventh inning in a key situation, earned the win and is 3-1 on the year. He went 2.2 innings and struck out two to pick up the victory. Rosas suffered the loss and is 4-3 on the year. He allowed two runs on two hits in 0.2 innings pitched.

South Carolina outhit Tennessee 16-11 on the afternoon with James Darnell finishing 4-for-5 with a homer and five RBI. Havens went 2-for-4 with three runs and three RBI and Justin Smoak reached base all five times with a 3-for-3 performance with three runs scored. Harley Lail and Scott Wingo also had two hits on the afternoon. Tennessee was led by Kentrail Davis, Shawn Griffin, Jeff Lockwood and Yan Gomes who all had two hits apiece for the Vols.

Tennessee went ahead first in the game with a run in the first inning as Griffin delivered a two-out solo home run to left center off of Gamecock starter Blake Cooper. The Gamecocks came back in the bottom half with two runs though and took a 2-1 lead as Smoak and Darnell tallied consecutive RBI doubles. That lead increased to 3-1 in the third inning as Lail had a two-out RBI infield single to score Justin Smoak. Tennessee would tie the game at 3-3 in the fifth inning as Brown delivered with a two-run single scoring a run.

Both teams received solid efforts out of their starting pitchers as Cooper and Tennessee starter Ty'Relle Harris kept the offenses at bay through the first half of the game.

Carolina would get to Harris in the sixth inning with four runs to go ahead 7-3. Havens drove in a run on a long fly ball to right center that almost went out and was dropped by right fielder Josh Liles along with a three-run homer from Darnell. The Vols would creep to within two runs though in the top of the seventh inning and knocked Cooper from the game. Liles singled to score a run and Lima was hit by pitch with the bases loaded. Todd however limited the damage with a strikeout against Lockwood followed by a groundout to shortstop to keep Tennessee behind by two runs. Carolina scored a run in the eighth inning on a RBI single by Darnell.

NCAA TOURNAMENT HISTORY

	REC	COR		
(include	s Coll	ege v	Vorld Series)	
Year V	Von I	ost	Pct.	
2021	1	2	.333	
2018	4	2	.667	
2016	4	3	.571	
2014	2	2	.500	
2013	4	2	.667	
2012	9	3	.750	
2011	10	0	1.000	
2010	11	1	.917	
2009	2	2	.500	
2008	2	2	.500	
2007	4	2	.667	
2006	4	3	.571	
2005	3	2	.600	
2004	8	2	.800	
2003	6	2	.750	
2002	9	4	.692	
2001	5	3	.625	
2000	4	2	.667	
1998	2	2	.500	
1993	1	2	.333	
1992	2	2	.500	
1988	3	2	.600	
1986	1	2	.333	
1985	4	2	.667	
1984	2	2	.500	
1983	0	2	.000	
1982	4	2	.667	
1981	5	2	.714	
1980	2	2	.500	
1977	7	3	.700	
1976			.333	
1975				
1974		2	.667	
Totals	137	71	.659	
COLLE	GE W	/OR	LD SERIES	

COLLEGE WORLD SERIES RECORD

Year W	70n L	ost	Pct.
2012	4	3	.571
2011	5	0	1.000
2010	6	1	.857
2004	3	2	.600
2003	1	2	.333
2002	4	2	.667
1985	0	2	.000
1982	0	2	.000
1981	2	2	.500
1977	3	2	.600
1975	4	2	.667

2021 NCAA Regional at Columbia, S.C. Won 1, Lost 2 South Carolina def. Virginia Old Dominion def. South Carolina Virginia def. South Carolina

4-3

2-1

3-2

South Carolina def. Virginia

W, 5-2

W, 5-1

W, 8-2

	-
2018 NCAA Super Regional at Fayettevill Won 1, Lost 2	e, Ark.
Arkansas def. South Carolina	9-3
South Carolina def. Arkansas	8-5
Arkansas def. South Carolina	14-4
NCAA Regional at Greenville, N.C.	
Won 3, Lost 0 (Finished 1st) South Carolina def. Ohio State	8-3
South Carolina def. East Carolina	8-3 4-2
South Carolina def. UNCW	8-4
	01
2016 NCAA Super Regional at Columbia, Won 0, Lost 2	, S.C.
Oklahoma State def. South Carolina	5-1
Oklahoma State def. South Carolina	3-1
NCAA Regional at Columbia, S.C.	
Won 4, Lost 1 (Finished 1st)	
Rhode Island def. South Carolina	5-4
South Carolina def. Duke	4-2
South Carolina def. Rhode Island	23-2
South Carolina def. UNCW	10-1
South Carolina def. UNCW	10-5
2014	
NCAA Regional at Columbia, S.C.	
Won 2, Lost 2 (Finished 2nd)	5.0
South Carolina def. Campbell	5-2
Maryland def. South Carolina	4-3 9-0
South Carolina def. Campbell Maryland def. South Carolina	10-1
Waryland dei. South Carolina	10-1
2013 NCAA Super Regional at Chapel Hi Won 1, Lost 2	ll, N.C.
North Carolina def. South Carolina	6-5
South Carolina def. North Carolina	8-0
North Carolina def. South Carolina	5-4
NCAA Regional at Columbia, S.C.	
Won 3, Lost 0 (Finished 1st)	
South Carolina def. Saint Louis	7-3
South Carolina def. Liberty	19-3 6-4
South Carolina def. Liberty	0-4
2012 College World Series at Omaha, Neb Won 4, Lost 3 (Finished 2nd)	
South Carolina def. Florida Arkansas def. South Carolina	7-3 2-1
South Carolina def. Kent State	4-2
South Carolina def. Arkansas	2-0
South Carolina def. Arkansas	3-2
Championship Series	5 -
Arizona def. South Carolina	5-1
Arizona def. South Carolina NCAA Super Regional at Columbia,	4-1 SC
Won 2, Lost 0	3.C.
South Carolina def. Oklahoma	W, 5-0
South Carolina def. Oklahoma	W, 5-1
NCAA Regional at Columbia, S.C.	
Won 3, Lost 0 (Finished 1st) South Carolina def. Manhattan	7-0
South Carolina def. Clemson 5-4 (1	
South Carolina def. Clemson	4-3
2011 College World Series at Omaha, Net) .
Won 5, Lost 0 (Wan National Championship)	
(Won National Championship) South Carolina def. Texas A&M	5-4
South Carolina def. Virginia	5-4 7-1
	3 inn.)
Championship Series	
South Carolina def. Florida W, 2-1 (1	1 inn.)
	W 5-2

South Carolina def. Florida

South Carolina def. Connecticut


South Carolina def. Connecticut

Won 3, Lost 0 (Finished 1st)

NCAA Regional at Columbia, S.C.

Won 2, Lost 0

NCAA Super Regional at Columbia, S.C.



South Carolina def. Georgia Southern	W, 2-1	Evansville def. South Carolina	15-5
South Carolina def. Stetson W	V, 11-5	South Carolina def. Evansville	5-1
South Carolina def. Stetson W, 8-2		2005	
		NCAA Regional at Atlanta, Ga.	
2010		Won 3, Lost 2 (Finished 2nd)	
College World Series at Omaha, Neb	•	South Carolina def. Michigan	6-5
Won 6, Lost 1		Georgia Tech def. South Carolina	10-2
(Won National Championship)		South Carolina def. Michigan	4-3
Oklahoma def. South Carolina	4-3	South Carolina def. Georgia Tech	8-3
South Carolina def. Arizona State	11-4	Georgia Tech def. South Carolina	5-0
South Carolina def. Oklahoma 3-2 (1	2 inn.)	2004	
South Carolina def. Clemson	5-1	College World Series at Omaha, Neb.	
South Carolina def. Clemson	4-3	Won 3, Lost 2 (Finished T3rd)	
Championship Series		Cal State Fullerton def. South Carolina	2-0
South Carolina def. UCLA	7-1	South Carolina def. LSU	15-4
South Carolina def. UCLA 2-1 (1	1 inn.)	South Carolina def. Miami (Fla.)	15-11
NCAA Super Regional at Myrtle Bea	ch,	South Carolina def. Cal State Fullerton	5-3
S.C.		Cal State Fullerton def. South Carolina	4-0
Won 2, Lost 0		NCAA Super Regional at Columbia, S	5.C.
South Carolina def. Coastal Carolina	4-3	Won 2, Lost 0	
South Carolina def. Coastal Carolina	10-9	South Carolina def. East Carolina	4-2
NCAA Regional at Columbia, S.C.		South Carolina def. East Carolina	5-3
Won 3, Lost 0 (Finished 1st)		NCAA Regional at Columbia, S.C.	
South Carolina def. Bucknell	9-5	Won 3, Lost 0 (Finished 1st)	
South Carolina def. The Citadel	9-4	South Carolina def. The Citadel	12-4
South Carolina def. Virginia Tech	10-2	South Carolina def. North Carolina	5-2
2009		South Carolina def. North Carolina	7-6
NCAA Regional at Greenville, N.C.			
Won 2, Lost 2 (Finished 2nd)		2003	
South Carolina def. George Mason	11-3	College World Series at Omaha, Neb.	
South Carolina def. East Carolina	12-2	Won 1, Lost 2 (Finished T5th)	
East Carolina def. South Carolina	8-6	Stanford def. South Carolina	8-0
East Carolina def. South Carolina 10-9	(10 inn.)	South Carolina def. LSU	11-10
		Stanford def. South Carolina	13-6
2008		NCAA Super Regional at Columbia, S	5.C.
NCAA Regional at Raleigh, N.C.		Won 2, Lost 0	
Won 2, Lost 2 (Finished 2nd)		South Carolina def. North Carolina	5-4
South Carolina def. Charlotte	15-8	South Carolina def. North Carolina	14-4
NC State def. South Carolina	5-4	NCAA Regional at Atlanta, Ga.	
South Carolina def. James Madison	7-5	Won 3, Lost 0 (Finished 1st)	
NC State def. South Carolina	2-1	South Carolina def. East Carolina	4-0
		South Carolina def. Stetson	7-2
2007		South Carolina def. Stetson	9-3
NCAA Super Regional at Chapel Hil	I, N.C.		
Won 1, Lost 2	0 (
North Carolina def. South Carolina	9-6	College World Series at Omaha, NE	
South Carolina def. North Carolina	8-6	Won 4, Lost 2 (Finished 2nd)	11.0
North Carolina def. South Carolina	9-4	Georgia Tech def. South Carolina	11-0
NCAA Regional at Columbia, S.C.		South Carolina def. Nebraska	10-8
Won 3, Lost 0 (Finished 1st)		South Carolina def. Georgia Tech	9-5
South Carolina def. Wofford	9-1	South Carolina def. Clemson	12-4
South Carolina def. Charlotte	12-8	South Carolina def. Clemson	10-2
South Carolina def. Charlotte	11-6	Texas def. South Carolina	12-6
2006		NCAA Super Regional at Columbia, S	5. C.
2006 NCAA Super Regional at Athana Ca		Won 2, Lost 1 South Carolina def Miami (Ela.)	10-7
NCAA Super Regional at Athens, Ga	•	South Carolina def. Miami (Fla.) Miami (Fla.) def. South Carolina	10-7 5-2
Won 1, Lost 2 South Carolina def. Georgia	15-6	South Carolina def. Miami (Fla.)	5-2 6-4
Georgia def. South Carolina	13-6	NCAA Regional at Columbia, S.C.	0-4
Georgia def. South Carolina Georgia def. South Carolina	11-5	Won 3, Lost 1 (Finished 1st)	
NCAA Regional at Charlottesville, V			6-3
Won 3, Lost 1 (Finished 1st)		South Carolina def. North Carolina	9-6
South Carolina def. Evansville	4-2	North Carolina def. South Carolina	8-4
			0-4

South Carolina def. North Carolina

8-2

3-1

2010, 2011 NATIONAL CHAMPIONS • 11-TIME COLLEGE WORLD SERIES PARTICIPANT



2001

NCAA Super Regional at Palo Alto, Calif.	
Won 1, Lost 2	

Stanford def. South Carolina
South Carolina def. Stanford
Stanford def. South Carolina
NCAA Regional at Columbia, S.C.
Won 4, Lost 1 (Finished 1st)
South Carolina def. The Citadel
Central Florida def. South Carolina
South Carolina def. Princeton
South Carolina def. Central Florida
South Carolina def. Central Florida

2000

NCAA Super Regional at Columbia, S.C. Won 1, Lost 2

South Carolina def. La-Lafayette
LaLafayette def. South Carolina
LaLafayette def. South Carolina
NCAA Regional at Columbia, S.C
Won 3, Lost 0 (Finished 1st)
South Carolina def. Liberty
South Carolina def. Wake Forest
South Carolina def. Wake Forest

1998

Atlantic Region Tournament at Coral Gables, Fla. Won 2, Lost 2 (Finished 3rd)

South Carolina def. Florida International 21-9 South Carolina def. Texas Tech 9-8 Miami (Fl.) def. South Carolina 14-2 North Carolina def. South Carolina 4-2

1993

Atlantic Region Tournament at Atla	nta, Ga
Won 1, Lost 2 (Finished 4th)	
South Carolina def. East Carolina	6-5

South Carolina def. East Carolina	0-5
Wichita State def. South Carolina	3-2
Georgia Tech def. South Carolina	12-0
1992	
0	12

Atlantic Region Tournament at Coral Gables, Fla.

won 2, Lost 2 (Finished 3rd)	
South Carolina def. Notre Dame	5-1
South Carolina def. N.C. State	9-6
Miami (Fla.) def. South Carolina	17-2
Notre Dame def. South Carolina	11-2

1988

Atlantic Region Tournament at Coral Gables, Fla.		
Won 3, Lost 2 (Finished 2nd)		
South Carolina def. James Madison	3-2	
Georgia Tech def. South Carolina	7-6	
South Carolina def. Towson State	5-1	
South Carolina def. Georgia Tech	5-0	

1986

Atlantic Region Tournament at Coral Gables, Fla	a.
Won 1, Lost 2 (Finished 4th)	

Miami (Fla.) def. South Carolina

South Carolina def. Alabama	5-3
Miami (Fla.) def. South Carolina	7-5
Alabama def. South Carolina	8-7

1985

College World Series at Omaha, Neb.			
Won 0, Lost 2 (Finished 8th)			
Arkansas def. South Carolina	1-0 (14)		
Oklahoma State def. South Carolina	16-11		
East Region Tournament at Columbia, S.C.			
Won 4, Lost 0 (Finished 1st)			
South Carolina def. LaSalle	11-1		
South Carolina def. St. John's	13-6		
South Carolina def. Western Carolin	a 14-3		
South Carolina def. LaSalle	4-2		

1984

South II Region Tournament at Starkville, Miss. Won 2, Lost 2 (Finished 3rd) 4-1

South Carolina der. Mississippi State	4-1		
South Carolina def. North Carolina	5-4		
New Orleans def. South Carolina	6-5		
Mississippi State def. South Carolina	18-9		
1983			
East Region Tournament at Chapel Hill, N.C.			
Won 0, Lost 2 (Finished 5th)			
James Madison def. South Carolina	9-4		

Delaware def. South Carolina

12-11

1982	
College World Series at Omaha, Ne	ь.
Won 0, Lost 2 (Finished 7th)	
Stanford def. South Carolina	15-4
Oklahoma State def. South Carolina	10-8
East Region Tournament at Columb	ia, S.C.
Won 4, Lost 0 (Finished 1st)	
South Carolina def. West Virginia	7-0
South Carolina def. The Citadel	6-4
South Carolina def. The Citadel	11-2
South Carolina def. West Virginia	2-1

1981

11-1 4-3 3-2

16-0

8-6

11-7

9-7

5-2

6-3

7-1 3-2

6-4

6-1

8-4

College	World S	Serie	s at	Oı	naha,	Neb.
Won 2, l	Lost 2 (Finis	shed	l 41	th)	

Oklahoma State def. South Carolina	8-5
South Carolina def. Maine	12-7
South Carolina def. Mississippi State	6-5
Arizona State def. South Carolina	10-7
East Region Tournament at Columbi	ia, S.C
Won 3, Lost 0 (Finished 1st)	
South Carolina def. Temple	15-6
South Carolina def. Memphis State	8-5
South Carolina def. Memphis State	11-5
•	

1980

Atlantic Region Tournament at Clemson, S.C. Won 2, Lost 2 (Finished 2nd) South Carolina def. Georgia Southern 7-2 -2

Clemson def. South Carolina	6-2
South Carolina def. East Tennessee State	8-5
Clemson def. South Carolina 17	7-12

1977

19//	
College World Series at Omaha, N	eb.
Won 3, Lost 2 (Finished 2nd)	
South Carolina def. Baylor	3-2 (10)
South Carolina def. Los Angeles Sta	te 6-2
South Carolina def. SIU-Carbondal	e 5-4
Arizona State def. South Carolina	6-2
Arizona State def. South Carolina	2-1
Atlantic Region Tournament at Colun	ıbia, S.C.
Won 4, Lost 1 (Finished 1st)	
South Alabama def. South Carolina	7-6
South Carolina def. East Carolina	4-1
South Carolina def. South Alabama	11-2
South Carolina def. Wake Forest	5-2

South Caronna dei. South Mabania	11-2
South Carolina def. Wake Forest	5-2
South Carolina def. Wake Forest	6-1

1976

Atlantic Region Tournament at Columbia, S	
Won 1, Lost 2 (Finished 3rd)	
South Carolina def. Virginia Tech	7-6
Clemson def. South Carolina	7-4
Furman def. South Carolina	12-1

1975

10-3

College World Series at Omaha, Neb.	
Won 4, Lost 2 (Finished 2nd)	
South Carolina def. Seton Hall	3-1
South Carolina def. Eastern Michigan	5-1
South Carolina def. Arizona State	6-3
Texas def. South Carolina	17-6
South Carolina def. Arizona State	4-1
Texas def. South Carolina	5-1
Atlantic Region Tournament at Columbia	, S.C.
Won 3, Lost 0 (Finished 1st)	
South Carolina def. The Citadel	11-3
	15.0

South Carolina def. Temple	15-0
South Carolina def. N.C. State	4-3

1974

1)/1	
District III Tournament at Starkvil	le, Miss.
Won 4, Lost 2 (Finished 2nd)	
South Carolina def. N.C. State	9-0

South Carolina del. 19.0. State)-0
South Carolina def. East Carolina	5-1
Miami (Fla.) def. South Carolina	5-0
South Carolina def. Georgia Southern	1-0
South Carolina def. Miami (Fla.)	3-1
Miami (Fla.) def. South Carolina	2-1

NCAA TOURNAMENT HISTORY

COLLEGE WORLD SERIES MOST OUTSTANDING PLAYER

2011 - Scott Wingo

2010 — Jackie Bradley Jr.

COLLEGE WORLD SERIES ALL-TOURNAMENT TEAM

- 2012 Evan Marzilli, OF; Michael Roth, P; Christian Walker, 1B;
- 2011 Robert Beary, C; Peter Mooney, SS; Matt Price, P; Michael Roth, P; Brady Thomas, DH; Christian Walker, 1B; Scott Wingo, 2B
- 2010 Christian Walker, 1B; Evan Marzilli, OF; Brady Thomas, DH; Jackie Bradley Jr. OF
- 2004 Steve Pearce, 1B; Landon Powell, C; Bryan Triplett, 3B
- 2002 Justin Harris, OF; Landon Powell, C
- 1981 Rod Carraway, SS
- 1977 Mookie Wilson, OF (unanimous); Randy Martz, P; Chuck McLean, OF
- 1975 Earl Bass, P; Mark Van Bever, 2B; Steve Cook, OF

NCAA REGIONAL MVP

2018 Greenville — Danny Blair, OF 2016 Columbia — Tyler Johnson, P 2013 Columbia — Kyle Martin, 1B 2012 Columbia — Adam Matthews, OF 2011 Columbia — Robert Beary, C 2010 Columbia — Adrian Morales, 3B 2008 Raleigh — Justin Smoak, 1B 2007 Columbia — Justin Smoak, 1B 2006 Charlottesville - Phil Disher, DH 2004 Columbia — Steve Pearce, 1B 2003 Atlanta — Landon Powell, C 2002 Columbia — Yaron Peters, 1B 2001 Columbia - Kip Bouknight, P 2000 Columbia — Peter Bauer, P 1985 East — Mike Cook, P 1982 East — Greg Morhardt, lB 1981 East - Jim Curl, IB

NCAA REGIONAL ALL-TOURNAMENT TEAM

2018 Greenville — Justin Row 2B; LT Tolbert SS; Danny Blair OF; Carlos Cortes DH; Codv Morris P

2016 Columbia - DC Arendas, 3B; Gene Cone, OF; Alex Destino, DH; Tyler Johnson, P; Hunter Taylor, C

2014 Columbia — DC Arendas, 2B; Wil Crowe, P; Tanner English, OF; Kyle Martin, 1B; Max Schrock, DH/UT

2013 Columbia — Tanner English, OF; Grayson Greiner, C; Kyle Martin, 1B;

Jordan Montgomery, P; Joey Pankake, SS; Graham Saiko, OF

2012 Columbia — LB Dantzler, 3B; Colby Holmes, P; Adam Matthews, OF;

Jordan Montgomery, P; Joey Pankake, SS; Chase Vergason, 2B

2011 Columbia — Robert Beary, C; Evan Marzilli, OF; Adrian Morales, 3B; Michael Roth, P; Christian Walker, 1B; Scott Wingo, 2B

2010 Columbia — Jackie Bradley Jr., OF; Blake Cooper, P; Kyle Enders, C; Evan Marzilli, DH; Adrian Morales, OF; Brady Thomas, DH

2009 Greenville - Jackie Bradley, Jr., OF; Blake Cooper, P; Justin Dalles, C; Bobby Haney, SS

2008 Raleigh - Blake Cooper, P; Reese Havens, SS; DeAngelo Mack, OF; Whit Merrifield, OF; Justin Smoak, 1B

2007 Columbia — Andrew Crisp, OF; James Darnell, 3B; Phil Disher, C; Curtis Johnson, P; Trent Kline, C; Justin Smoak, 1B

2006 Charlottesville -- Chris Brown, 2B; Mike Cisco, P; Phil Disher, C; Neil Giesler, 3B; Wynn Pelzer, P

2005 Atlanta — Michael Campbell, OF; Neil Giesler, 3B; Steve Pearce, 1B

2004 Columbia — Matt Campbell, P; Michael Campbell, OF; Kevin Melillo, 2B; Steve Pearce, 1B; Mark Stanley, OF; Bryan Triplett, 3B

2003 Atlanta — Chris Hernandez, P; Kevin Melillo, 2B; Landon Powell, C; Steven Tolleson, OF; Bryan Triplett, 1B

2002 Columbia — Justin Harris, 2B; Drew Meyer, SS; Yaron Peters, 1B; Blake Taylor, P 2001 Columbia — Kip Bouknight, P; Lee Gronkiewicz, P; Marcus McBeth, OF; Michael Floyd, OF; Bryon Jeffcoat, 2B; Tim Whittaker, C; Garris Gonce, OF

2000 Columbia - Peter Bauer, P; Drew Meyer, SS; John McHenry, IF; Brandon Pack, C; Chris Plummer, 3B

1998 Atlantic — Ryan Bordenick, C; Derick Urquhart, OF; Jay Lambert, 2B

1992 Atlantic — Jerry Shepherd, OF

1988 Atlantic — Skeets Thomas, OF; Brian Williams, P; Adrian Adkins, DH 1986 Atlantic - Dave Hollins, 3B

1985 East — Jeff Barns, SS; Dave Hollins, 3B; Scott Mackie, OF; Rob Rinehart, OF; Charlie Aldrich, DH; Mike Cook, P

1984 South II — Kent Anderson, SS; Greg Morhardt, 1B

1982 East — Joe Kucharski, P; Chris Boyle, C; Greg Morhardt, 1B; John Sullivan, 3B; Kent Anderson, SS; Phillip Wilson, OF

1981 East- Bobby Kish, P; Rob Lowery, C; Jim Curl, 1B; Robby Vollmer, OF

1980 Atlantic — Greg Jonson, SS; Joe McCarthy, OF

CONFERENCE TOURNAMENT HISTORY



The Gamecocks celebrate winning the 2004 SEC Tournament after a 3-2 win vs. Vanderbilt.

SEC TOURNAMENT RECORD Year Won Lost Pct. .000 .000 .000 .333 .600 .000 .000 .000 .000 .333 .333 .000.333 .333 .500 .333 .333 1.000 .333 .667 .600 .500 .000 .000 .000 .000 .000 .000 .600 Totals .363 METRO TOURNAMENT RECORD Won Year Pct. Lost .600 .333 .000 .500 .333 .600 .600 .600 Totals .500

		e METRO	-
	TOURNAMENT TOTALS		
Totals	45	67	.402

2022 SEC Tournament at Hoover, Ala. Won 0, Lost 1 (Tied 9th) Florida def. South Carolina	2-1 (10 inn.)
2021 SEC Tournament at Hoover, Ala. Won 0, Lost 1 (Tied 9th) Alabama def. South Carolina	9-3
2019 SEC Tournament at Hoover, Ala. Won 0, Lost 1 (Tied 9th) LSU def. South Carolina	8-6
2018 SEC Tournament at Hoover, Ala. Won 1, Lost 2 (Tird 7th) South Carolina def. Missouri Arkansas def. South Carolina LSU def. South Carolina	4-2 13-8 6-4 (12 inn.)
2017 SEC Tournament at Hoover, Ala. Won 3, Lost 2 (Tird 3rd) South Carolina def. Vanderbilt Kentucky def. South Carolina South Carolina def. Missouri South Carolina def. Kentucky LSU def. South Carolina	7-4 7-2 10-2 3-1 11-0
2016 SEC Tournament at Hoover, Ala. Won 0, Lost 2 (Tied 7th) Ole Miss def. South Carolina Texas A&M def. South Carolina	10-4 4-1
2015 SEC Tournament at Hoover, Ala. Won 0, Lost 1 (Tied 9th) Missouri def. South Carolina	5-1
2014 SEC Tournament at Hoover, Ala. Won 0, Lost 2 (Tied 7th) Mississippi State def. South Carolina Florida def. South Carolina	12-0 (7 inn.) 7-2
2013 SEC Tournament at Hoover, Ala. Won 0, Lost 2 (Tied 7th) Mississippi State def. South Carolina Vanderbilt def. South Carolina	5-3 4-3 (10 inn.)
2012	

SEC Tournament at Hoover, Ala.

	Canadada	and and a second of the second
	Won 1, Lost 2 (Tied 5th) Vanderbilt def. South Carolina South Carolina def. Auburn Florida def. South Carolina	3-2 5-3 7-2
	2011 SEC Tournament at Hoover, Ala. Won 1, Lost 2 (Tied 5th) South Carolina def. Auburn Vanderbilt def. South Carolina Georgia def. South Carolina	7-3 7-2 4-2
	2010 SEC Tournament at Hoover, Ala. Won 0, Lost 2 (Tied 7th) Ole Miss def. South Carolina Auburn def. South Carolina	3-0 3-1 (12 inn.)
1 1 M	2009 SEC Tournament at Hoover, Ala. Won 1, Lost 2 (Tied 5th) South Carolina def. Alabama Vanderbilt def. South Carolina LSU def. South Carolina	9-5 5-4 4-1
	2008 SEC Tournament at Hoover, Ala. Won 1, Lost 2 (Tied 5th) LSU def. South Carolina South Carolina def. Florida Vanderbilt def. South Carolina	5-4 (10 inn.) 11-3 7-5
) 3	2007 SEC Tournament at Hoover, Ala. Won 2, Lost 2 (Tied 3rd) South Carolina def. Florida Arkansas def. South Carolina South Carolina def. Florida Arkansas def. South Carolina	4-3 (12 inn.) 6-0 5-3 3-2
5	2006 SEC Tournament at Hoover, Ala. Won 1, Lost 2 (Tied 5th) South Carolina def. Kentucky Vanderbilt def. South Carolina Georgia def. South Carolina	4-2 11-1 (7 inn.) 16-10
23	2005 SEC Tournament at Hoover, Ala. Won 1, Lost 2 (Tied 5th) South Carolina def. Tennessee Mississippi State def. South Carolin Tennessee def. South Carolina	a 6-2 4-1
í 2 2	2004 SEC Tournament at Hoover, Ala. Won 4, Lost 0 (1st) South Carolina def. Ole Miss South Carolina def. Tennessee South Carolina def. Arkansas South Carolina def. Vanderbilt	7-6 (10 inn.) 5-1 3-2 3-2
É	2003 SEC Tournament at Hoover, Ala. Won 1, Lost 2 (Tied 5th) Alabama def. South Carolina South Carolina def. Vanderbilt Auburn def. South Carolina	9-7 3-2 5-1
	2002	

Gameerek Baseball

2002	
SEC Tournament at Hoover, Ala.	
Won 4, Lost 2 (2nd)	
South Carolina def. Arkansas	10-1
LSU def. South Carolina	8-3
South Carolina def. Arkansas	6-2
South Carolina def. LSU	10-8
South Carolina def. LSU	5-4
Alabama def. South Carolina	6-2
2001	
SEC Tournament at Hoover, Ala.	
Won 3, Lost 2 (Tied 3rd)	
Miss. State def. South Carolina	2-1
South Carolina def. Auburn	5-4
South Carolina def. Georgia	10-2

7-6

South Carolina def. Miss. State

CO	0	as		\sim
	2000B	(72)	~ ///	[[[[]
STATA	えんしんね	anvie	SOMT	16
() link	and a		ini	2

1-0

Miss. State def. South Carolina	1-0
2000 SEC Tournament at Hoover, Ala. Won 2, Lost 2 (Tied 3rd) Kentucky def. South Carolina South Carolina def. Auburn South Carolina def. Kentucky Florida def. South Carolina	6-4 11-4 12-5 12-4
1999 SEC Tournament at Hoover, Ala. Won 0, Lost 2 (Tied 7th) Mississippi St. def. South Carolina Louisiana State def. South Carolina	7-5 2-0
1998 SEC Tournament at Hoover, Ala. Won 0, Lost 2 (Tied 7th) Mississippi St. def. South Carolina Louisiana State def. South Carolina	9-8 6-0
1997 SEC Tournament at Columbus, Ga. Won 0, Lost 1 (Tied 7th) Mississippi State def. South Carolina	12-9
1995 SEC East Tournament at Knoxville, Tenn. Won 0, Lost 2 (Finished 6th) Kentucky def. South Carolina Tennessee def. South Carolina	6-2 8-0
1994 SEC East Tournament at Lexington, Ky. Won 0, Lost 2 (Finished 5th) Kentucky def. South Carolina Tennessee def. South Carolina	6-5 8-1
1993 SEC East Tournament at Columbia, S.C. Won 0, Lost 2 (Finished 5th) Georgia def. South Carolina Vanderbilt def. South Carolina	3-1 11-7
1992 SEC Tournament at New Orleans, La. Won 3, Lost 2 (Finished 3rd) Arkansas def. South Carolina South Carolina def. Vanderbilt South Carolina def. Arkansas South Carolina def. Florida Louisiana State def. South Carolina	8-6 14-1 9-5 14-4 6-3
1991 Metro Conference Tournament at Salem, Won 3, Lost 2 (Finished 3rd) South Carolina def. Virginia Tech Florida State def. South Carolina South Carolina def. Louisville South Carolina def. Southern Mississippi Florida State def. South Carolina	Va. 17-1 17-0 7-5 10-8 10-9 (10)
1990 Metro Conference Tournament at Hattiesbu Won 1, Lost 2 (Finished 6th) Cincinnati def. South Carolina South Carolina def. Louisville Virginia Tech def. South Carolina	rg, Miss. 6-2 3-2 2-1
1989 Metro Conference Tournament at Columi Won 0, Lost 2 (Finished 6th) Memphis State def. South Carolina Virginia Tech def. South Carolina	bia, S.C. 11-10 8-4
1988 Metro Conference Tournament at Tallahassee Won 2, Lost 2 (Finished 2nd) South Carolina def. Southern Mississippi Florida State def. South Carolina South Carolina def. Southern Mississippi Florida State def. South Carolina 1987	4-2 9-3 6-2 9-1

Metro Conference Tournament at Columbia, S.C.

Won 1, Lost 2 (Finished 4th) South Carolina def. Memphis State 6-2 Florida State def. South Carolina 9-5 19-4 Cincinnati def. South Carolina 1986 Metro Conference Tournament at Tallahassee, Fla. Won 3, Lost 2 (Finished 2nd) South Carolina def. Southern Mississippi South Carolina def. Memphis State 10-1 4-3 South Carolina def. Florida State 8-5 3-0 Florida State def. South Carolina Florida State def. South Carolina 7-2 1985 Metro Conference Tournament at Tallahassee, Fla. Won 3, Lost 2 (Finished 2nd) South Carolina def. Southern Mississippi 13-1 South Carolina def. Memphis State 19-8 South Carolina def. Virginia Tech 9-6 Florida State def. South Carolina 7-5 Florida State def. South Carolina 11-5 1984 Metro Conference Tournament at Tallahassee, Fla. Won 3, Lost 2 (Finished 2nd) South Carolina def. Florida State 4-3 South Carolina def. Southern Mississippi 8-5 South Carolina def. Cincinnati 4-3 Virginia Tech def. South Carolina 6-3 Florida State def. South Carolina 11-10

SEC ALL-TOURNAMENT TEAM
2018 — LT Tolbert, SS
2017 — Carlos Cortes, OF;
Jonah Bride, 3B
2011 — Michael Roth, P
2006 — Mike Cisco, P
2005 — Neil Giesler, 3B
2004 — Brendan Winn, OF; (Kevin
Melillo/Steven Tolleson - Co-MVP's)
2002 — Gary Bell, P; Drew Meyer, SS;
Steve Thomas, OF
2001 — Michael Floyd, OF;
Bryon Jeffcoat,2B
2000 — Drew Meyer, SS
1992 — Jerry Shepherd, OF;
Burke Cromer, 3B; Dave Willman, C
METRO
ALL-TOURNAMENT TEAM
1991 — Jeff Parnell, 1B;
Burke Cromer, 3B
1990 — Burke Cromer, SS
1988 — Skeets Thomas, OF;

Brian Williams, 3B & P

Jeff Churchich, DH **1985** — Jeff Barns, SS;

1984 — Greg Morhardt, lB;

Rob Rinehart, OF;

Jim St. Laurent, OF

Brian Currie, P; Dave Hollins, 3B;

Rob Rinehart, OF; Scott Mackie, OF

CONFERENCE TOURNAMENT HISTORY



Kevin Melillo 2004 SEC Tournament Co-MVP



Steven Tolleson 2004 SEC Tournament Co-MVP

FINAL NATIONAL POLLS			
Year	Baseball America	Collegiate Baseball	D1Baseball USA Today
2021		27th	,
2018	16th	12th	14th 17th
2016	13th	12th	13th 13th
2014	25th	25th	22nd
2013	14th	13th	12th
2012	2nd	2nd	2nd
2011	1st	1 st	1 st
2010	1 st	1st	1 st
2009	25th	21st	21st
2008		28th	
2007	10th	11th	10th
2006	13th	12th	15th
2005	25th	26th	23rd
2004	3rd	3rd	3rd
2003	10th	6th	7th
2002	2nd	2nd	2nd
2001	12th	15th	13th
2000	4th	9th	8th
1998	16th	19th	18th
1993	25th	29th	25th
1992	18th	28th	
1988	20th	17th	
1985	13th	8th	
1984		21st	
1983		28th	
1982		7th	
1981		4th	
1980		9th	
1979		21st	
1977		6th	
1976		17th	
1975		4th	
1974		9th	

1986 — Jeff Morris, OF; Joe Datin, lB;

ALL-AMERICANS



Scott Barber 2000



Earl Bass 1974, 1975

Wes Clarke

2020, 2021



1998, 2000

Mike Cook

1985

Reese Havens

2008

John Marquardt

1978

Joe Biernat 1993



Chad Blackwell 2004

Mike Curry

1998



Ryan Bordenick 1997, 1998



Kip Bouknight

1998, 2000

Phil Disher

2007



Gammers Baseball

Brian Buscher 2003



Adam Everett 1998



Matt Campbell

2004

Grayson Greiner 2014



Lee Gronkiewicz 2001



David Marchbanks

2003



Blake Cooper

2010


Paul Hollins 1981

Kyle Martin

2015



Greg Jonson 1980



LB Dantzler

2013

Greg Keatley 1976



2021

Jim Pankovits

1976

Joel Seddon

2014

Joe Kucharski 1982



Steve Pearce 2005



Rob Lowery

1981

Yaron Peters 2002

Justin Smoak

2007, 2008



Landon Powell 2004

Blake Taylor

2002











Brian Roberts 1999




2011



Drew Meyer

2002

2016




2001






1977





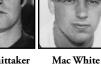
















Matt Price 2011

John Taylor

2011



Aaron Rawl









2004



Christian Walker Braden Webb 2011, 2012 2016





Randy Martz

1977

Michael Roth

Tyler Webb

2013



Clarke Schmidt









First-Team All-Americans

Year - Player, Pos. (Publication)	Statistics
2015 - Kyle Martin, 1B (Baseball America)	.350 AVG (71-for-203), 50 R, 12 2B, 2 3B, 14 HR, 56 RBI, .635 SLG, .455 OBP, 39 BB, 27 SO
2011 - Matt Price, RP (CollegeBaseballInsider.com, Perfect Game USA)	7-3, 1.83 ERA, 20 SV, 59.0 IP, 20 BB, 75 SO
2011 - Michael Roth, SP (CollegeBaseballInsider.com, Baseball America, Perfect Game USA)	14-3, 1.06 ERA, 145.0 IP, 41 BB, 112 SO
2008 - Justin Smoak, 1B (ABCA, Baseball America, Collegiate Baseball, NCBWA)	.383 AVG (90-for-235), 63 R, 19 2B, 0 3B, 23 HR, 72 RBI, .757 SLG; .505 OBP, 57 BB, 28 SO
2004 - Landon Powell, C (NCBWA, Sports Weekly)	.330 AVG (89-for-270); 66 R, 17 2B, 1 3B, 19 HR, 66 RBI, .611 GLG, .427 OBP, 47 BB, 42 SO
2003 - David Marchbanks, SP (Baseball America, Collegiate Baseball, NCBWA)	15-3, 2.73 ERA, 135.1 IP, 25 BB, 97 SO
2002 - Yaron Peters, 1B (ABCA, Baseball America, Baseball Weekly)	.377 AVG (106-for-281), 81 R, 22 2B, 0 3B, 29 HR, 95 RBI, .765 SLG, .472 OBP, 46 BB, 37 SO
2002 - Blake Taylor, RP (ABCA, Baseball Weekly, NCBWA)	6-1, 2.63 ERA, 21 SV, 85.2 IP, 44 BB, 79 SO
2001 - Lee Gronkiewicz, RP (ABCA, Collegiate Baseball, NCBWA)	2-1, 1.31 ERA, 19 SV, 61.2 IP, 23 BB, 77 SO
2000 - Kip Bouknight, SP (ABCA, Baseball America, Collegiate Baseball)	17-1, 2.81 ERA, 144.0 IP, 34 BB, 143 SO
1998 - Adam Everett, SS (Baseball America)	.375 AVG (100-for-267), 71 R, 21 2B, 4 3B, 13 HR, 63 RBI, .629 SLG, .436 OBP, 21 BB, 30 SO
1997 - Ryan Bordenick, DH (ABCA)	.419 AVG (96-for-229), 81 R, 18 2B, 2 3B, 13 HR, 87 RBI, .686 SLG, .509 OBP, 38 BB, 43 SO
1993 - Joe Biernat, SS (NCBWA)	.403 AVG (94-for-233), 46 R, 16 2B, 2 3B, 5 HR, 52 RBI, .554 SLG, .457 OBP, 23 BB, 24 SS
1985 - Mike Cook, SP (ABCA, Baseball America)	16-2, 1.91 ERA, 141.0 IP, 60 BB, 168 SO
1982 - Joe Kucharski, SP (ABCA)	11-3, 2.97 ERA, 112.0 IP, 22 BB, 93 SO
1981 - Rob Lowery, C (Baseball Bulletin)	.404 AVG (82-for-203), 38 R, 20 2B, 0 3B, 13 HR, 61 RBI, .695 SLG, .536 OBP, 41 BB, 7 SO
1980 - Greg Jonson, SS (Baseball Bulletin)	.367 AVG (65-for-177), 42 R, 9 2B, 0 3B, 2 HR, 34 RBI, .452 SLG, .507 OBP, 28 BB, 9 SO
1978 - John Marquardt, 3B (ABCA)	.381 AVG (67-for-176), 44 R, 10 2B, 5 3B, 16 HR, 61 RBI, .767 SLG, .468 OBP, 29 BB, 15 SO
1977 - Randy Martz, SP (ABCA, Sporting News)	14-0, 1.98 ERA, 131.2 IP, 36 BB, 106 SO
1976 - Jim Pankovits, 3B (Sporting News)	.294 AVG (60-for-204), 46 R, 8 2B 0 3B, 12 HR, 49 RBI .510 SLG, .339 OBP, 14 BB, 27 SO
1975 - Hank Small, 1B (<i>ABCA</i>)	.390 AVG (78-for-200), 50 R, 13 2B, 1 3B, 19 HR, 66 RBI, .750 SLG, .455 OBP, 24 BB, 14 SO
1975 - Earl Bass, SP (ABCA)	17-1, 1.40 ERA, 148.0 IP, 34 BB, 168 SO
1974 - Earl Bass, SP (ABCA)	12-1, 1.10 ERA, 106.0 IP, 23 BB, 129 SO

All-Americans

Year - Player, Pos. (Publication)

- 2021 Wes Clarke (NCBWA/2nd team, ABCA 2nd team, Perfect Game 3rd team, Baseball America 3rd team, Collegiate Baseball 3rd team)
- 2021 Brett Kerry, RP (D1Baseball.com 2nd team, NCBWA/3rd team)
- 2020 Wes Clarke, 1B (Collegiate Baseball 3rd team)
- 2016 Clarke Schmidt, SP (Collegiate Baseball/3rd team, NCBWA/3rd team)
- 2016 Braden Webb, SP (NCBWA/2nd team)
- 2015 Kyle Martin, 1B (Baseball America/1st team, Collegiate Baseball/2nd team, D1Baseball/3rd team)
- 2014 Grayson Greiner, C (Baseball America/2nd team, Perfect Game USA/2nd team)
- 2014 Joel Seddon, RP (NCBWA/2nd team)
- 2013 LB Dantzler, DH (Baseball America/3rd team)
- 2013 Tyler Webb, RP (Collegiate Baseball/3rd team, NCBWA/3rd team)
- 2012 Christian Walker, 1B (ABCA/2nd team)
- 2011 Matt Price, RP (Baseball America/2nd team, CollegeBaseballInsider.com/1st team, NCBWA/2nd team, Perfect Game USA/1st team)
- 2011 Michael Roth, SP (ABCA/2nd team, Baseball Americal1st team, CollegeBaseballInsider.com/1st team, Collegiate Baseball, NCBWA/2nd team, Perfect Game USA/1st team)
- 2011 John Taylor, RP (CollegeBaseballInsider.com/2nd team)
- 2011 Christian Walker, 1B (Baseball America/3rd team)
- 2010 Blake Cooper, SP (ABCA/2nd team, Collegiate Baseball/3rd team)
- 2008 Reese Havens, SS (Baseball America/2nd team, Collegiate Baseball/3rd team, NCBWA/2nd team)
- 2008 Justin Smoak, 1B (ABCA/1st team, Baseball America/1st team, Collegiate Baseball/1st team, NCBWA/1st team)
- 2007 Phil Disher, DH (NCBWA/3rd team)
- 2007 Justin Smoak, 1B (Baseball America/3rd team)
- 2005 Steve Pearce, 1B (Baseball America/2nd team)
- 2004 Chad Blackwell, RP (ABCA/2nd team, Baseball America/3rd team, Collegiate Baseball/3rd team, NCBWA/2nd team)
- 2004 Matt Campbell, SP (Baseball America/3rd team)
- 2004 Landon Powell, C (ABCA/2nd team, Baseball America/2nd team, Collegiate Baseball/2nd team, NCBWA/1st team, Sports Weekly/1st team)
- 2004 Aaron Rawl, SP (NCBWA/3rd team)
- 2003 Brian Buscher, 3B (Collegiate Baseball/3rd team)
- 2003 David Marchbanks, SP (ABCA/2nd team, Baseball America/1st team, Collegiate Baseball/1st team, NCBWA/1st team)
- 2002 Drew Meyer, SS (ABCA/2nd team, Baseball America/3rd team, Collegiate Baseball/2nd team)
- 2002 Yaron Peters 1B (ABCA/1st team, Baseball America/1st team, Baseball Weekly/1st team, Collegiate Baseball/2nd team, NCBWA/3rd team)
- 2002 Blake Taylor, RP (ABCA/1st team, Baseball America/2nd team, Baseball Weekly/1st team Collegiate Baseball/2nd team, NCBWA/1st team)
- 2001 Lee Gronkiewicz, RP (ABCA/1st team, Collegiate Baseball/1st team, Baseball Weekly/1st team, Baseball America/3rd team)
- 2001 Tim Whittaker, C (Baseball America/3rd team)
- 2000 Scott Barber, RP (ABCA/3rd team)
- 2000 Peter Bauer, SP (ABCA/3rd team)
- 2000 Kip Bouknight, SP (ABCA/1st team, Baseball America/1st team, Baseball Weekly, 1st team, Collegiate Baseball/1st team, NCBWA/1st team)
- 1999 Brian Roberts, SS (Baseball America/2nd team, Collegiate Baseball/3rd team)
- 1998 Adam Everett, SS (Baseball America/1st team, ABCA/2nd team, NCBWA/2nd team, Collegiate Baseball/3rd Team)
- 1998 Mike Curry, OF (Baseball America/2nd team, Collegiate Baseball/2nd team, NCBWA/3rd team)
- 1998 Ryan Bordenick, UT (NCBWA/2nd team)
- 1998 Kip Bouknight, SP (NCBWA/3rd team)
- 1997 Ryan Bordenick, DH (ABCA/1st team, NCBWA/3rd team)
- 1994 Mac White, CF (NCBWA/3rd team)
- 1993 Joe Biernat, SS (NCBWA/1st team)
- 1985 Mike Cook, P (ABCA/1st team, Baseball America/1st team)
- 1982 Joe Kucharski, P (ABCA/1st team)
- 1981 Rob Lowery, C (Baseball Bulletin/1st team)
- 1981 Paul Hollins, OF (ABCA/2nd team, Baseball Bulletin/2nd team) 1980 - Greg Jonson, SS (Baseball Bulletin/1st team)
- 1978 John Marquardt, 3B (ABCA/1st team)
- 1977 Randy Martz, P (ABCA/1st team, Sporting News/1st team) 1977 - Mookie Wilson, OF (Sporting News/2nd team)
- 1976 Greg Keatley, C (ABCA/2nd team)
- 1976 Jim Pankovits, 3B (Sporting News/1st team)
- 1975 Earl Bass, P (ABCA/1st team)
- 1975 Hank Small, 1B (ABCA/1st team)
- 1974 Earl Bass, P (ABCA/1st team)
- 1974 Hank Small, 1B (ABCA /2nd team)

AWARDS & HONORS

FRESHMAN ALL-AMERICANS

2022 - Cade Austin (*Collegiate Baseball*) 2021 - Will Sanders (*Perfect Game, Collegiate Baseball*); Jack Mahoney (*Perfect Game*)

2019 - Brett Kerry RP (*Collegiate Baseball, NCBWA, Perfect Game, D1Baseball*)

2017 - Carlos Cortes, OF (Baseball America, Perfect Game, D1Baseball, NCBWA) 2016 - Adam Hill, SP (Collegiate Baseball);

Braden Webb, SP (Baseball America, Col-

legiate Baseball, D1Baseball, NCBWA) 2014 - Wil Crowe, SP (Collegiate Baseball)

- 2013 Max Schrock, 2B (Baseball Amer-
- ica, NCBWA, Perfect Game); Jack Wynkoop, SP (Collegiate Baseball)
- 2012 Grayson Greiner, C (*Collegiate Baseball*); Jordan Montgomery, P (*Collegiate Baseball*)
- 2010 Matt Price, RP (Baseball America, Collegiate Baseball); Christian Walker, 1B, Baseball America)
- 2009 Jackie Bradley Jr., OF (Collegiate Baseball)
- 2008 Sam Dyson, SP (Collegiate Baseball)
- 2007 Blake Cooper, SP (Collegiate Baseball)
- 2006 Andrew Crisp, OF (Collegiate Baseball); Justin Smoak, 1B (Collegiate Baseball)
- 2000 Drew Meyer, SS (*TPX; Baseball America; Baseball Weekly*) 1998 - Kip Bouknight, SP (*TPX*); Peter
- Bauer, SP (*TPX*) 1996 - Mike Curry, OF (*Mizuno*)
- 1993 Jason Haynie, P (Mizuno)
- 1991 Mac White, OF (Baseball America)

ACADEMIC ALL-AMERICANS (Selected by CoSIDA)

2021 - Brett Kerry (1st team)
2014 - Grayson Greiner, C (2nd team)
2013 - LB Dantzler, 1B (1st team)
2012 - Michael Roth, P (1st team)
2011 - Michael Roth, P (1st team)
1985 - Rob Rinehart, OF (2nd team)
1981 - Jim Curl, IB; Paul Hollins, OF (2nd team)
1980 - Jim Curl, IB; Paul Hollins, OF (3rd team)
1977 - Randy Martz, P; Mark Van Bever, 2B
1974 - John Gambrell, OF

ACADEMIC ALL-AMERICAN OF THE YEAR

(Awarded to top student-athlete by CoSIDA) 2013 - LB Dantzler, 1B

NCAA ELITE AWARD

(Awarded to top GPA student-athlete at the CWS) 2012 - Erik Payne, INF 2011 - Michael Roth, P

GOLDEN SPIKES AWARD

(Awarded to the Outstanding College Player in the United States by USA Baseball) 2000 - Kip Bouknight, P

ROTARY SMITH AWARD (Awarded to the Outstanding College Player in the United States by the Rotary Club of Houston, TX) 2000 - Kip Bouknight, P

LEFTY GOMEZ PLATE (Awarded 1974-77 to the Outstanding Amateur Player in the United States) 1977 - Randy Martz, P

COLLEGEBASEBALLINSIDER.COM PLAYER OF THE YEAR

2011 - Michael Roth, P

NCBWA NATIONAL FRESHMAN PITCHER OF THE YEAR 2016 - Braden Webb, P

PRESIDENT'S AWARD

(Awarded to top male or female student-athlete at University of South Carolina) 2012 - Michael Roth

2010 - Jay Brown

USC MALE STUDENT-ATHLETE OF THE YEAR (Presented at USC Awards Day) 1998 - Ryan Bordenick

NATIONAL COACH OF THE YEAR

2011 - Ray Tanner (ABCA, Collegiate Baseball)
2010 - Ray Tanner (Baseball America, Collegiate Baseball)
2000 - Ray Tanner (Baseball America)

NATIONAL ASSISTANT COACH OF THE YEAR

2011 - Chad Holbrook (*Baseball America*/ ABCA)

2002 - Jim Toman (**Baseball America**/ ABCA)

ABCA SOUTH REGION COACH OF THE YEAR

2011 - Ray Tanner 2010 - Ray Tanner 2002 - Ray Tanner

ABCA ATLANTIC REGION COACH OF THE YEAR

1977 - June Raines 1975 - Bobby Richardson

FRED BRINKMAN INSPIRATIONAL AWARD

INSPIRATIONAL AWARD 2012 - Matt Price, P 2011 - Adrian Morales, INF 2010 - Brady Thomas, C 2009 - Jay Brown, P 2008 - Reese Havens, SS 2007 - Arik Hempy, P 2006 - Phil Disher, C/Wynn Pelzer, P 2005 - Mark Stanley, OF 2004 - Kevin Melillo, INF 2003 - Steven Bondurant, P 2002 - Trey Dyson, DH 2001 - Brennan Dees, OF 2000 - Brennan Dees, OF 1999 - Jamie Poston, P 1998 - Derick Urquhart, OF **IRBY RAINES COACHES' AWARD** (Named for the late father of Coach June Raines.) 2012 - Dante Rosenberg, C 2011 - Robert Beary, C 2010 - Whit Merrifield, OF 2009 - Whit Merrifield, OF 2008 - Whit Merrifield, OF 2007 - Phil Disher, C 2006 - Chris Brown, INF 2005 - Brendan Winn, OF 2004 - Steven Tolleson, INF 2003 - Steven Tolleson, OF/INF 2002 - Steven Bondurant, P; Kevin Melillo, INF 2001 - David Marchbanks, P 2000 - Brandon Pack, C 1999 - Scott Barber, P 1998 - Ryan Bordenick, C 1997 - Derick Urquhart, OF 1996 - Brian Hucks, C 1995 - Mark Mapes, OF 1994 - Mark Gugino, LF 1993 - Stacy Stokes, 2B 1992 - Brian Lawler, OF 1991 - Burke Cromer, 3B 1990 - Brian Beatson, P 1989 - Mike McGee, OF 1988 - Garrett Carter, OF 1987 - Dave Smyth, OF 1986 - Riley Polk, 2B 1985 - Rob Rinehart, OF 1984 - John Sullivan, 3B 1983 - Art Finley, 2B 1982 - Don Gordon, P 1981 - Tom Williams, 2B



TAYLOR MCENTIRE

MOST VALUABLE PLAYER AWARD 2012 - Christian Walker, 1B 2011 - Matt Price, P; Christian Walker, 1B 2010 - Jackie Bradley Jr., OF 2009 - DeAngelo Mack, OF 2008 - Reese Havens, SS 2007 - Travis Jones, INF 2006 - Michael Campbell, OF 2005 - Steve Pearce, 1B 2004 - Landon Powell, C 2003 - Brian Buscher, 3B 2002 - Yaron Peters, 1B 2001 - Tim Whittaker, C 2000 - Kip Bouknight, P 1999 - Brian Roberts, SS 1998 - Adam Everett, SS 1997 - Rob Streicher, C 1996 - Jason Haynie, P 1995 - Mark Mapes, OF 1994 - Mac White, CF 1993 - Joe Biernat, SS; Rich Pratt, P 1992 - Dave Willman, C 1991 - Dave Willman, C 1990 - Skeets Thomas, OF 1989 - Tripp Cromer, SS 1988 - Garrett Carter, OF; Mark Nelson, C 1987 - Dave Smyth, OF 1986 - Jeff Morris, OF 1985 - Mike Cook, P; Joe Datin, OF 1984 - Greg Morhardt, lB; Kent Anderson, SS 1983 - Mike Werner, P 1982 - Joe Kucharski, P 1981 - Paul Hollins, OF



SEC PLAYER OF THE YEAR

2002 - Yaron Peters 2000 - Kip Bouknight

SEC PITCHER OF THE YEAR

2003 - David Marchbanks

SEC MALE BOYD MCWHORTER SCHOLAR-ATHLETE OF

THE YEAR 2012 - Michael Roth 2002 - Trey Dyson

SEC COACH OF THE YEAR

2011 - Ray Tanner 2000 - Ray Tanner 1998 - Ray Tanner

ALL-SOUTHEASTERN CONFERENCE

2022 - Brandt Belk, UT (2nd)

- 2021 Wes Clarke, DH (2nd)
- 2016 Gene Cone, OF; Clarke Schmidt, SP (2nd)
- 2015 Kyle Martin, 1B; Max Schrock, 2B (2nd) 2014 - Joel Seddon, RP (2nd)
- 2013 Grayson Greiner, C (2nd); Tyler Webb, RP (2nd)
- 2012 Christian Walker, 1B; Matt Price, RP (2nd)
- 2011 Matt Price, RP; Michael Roth, P;
- Scott Wingo, 2B; Christian Walker, 1B (2nd)
- 2010 Blake Cooper, P; Jackie Bradley Jr., OF (2nd); Matt Price, RP (2nd)
- 2009 Justin Dalles, C (2nd); Nick Ebert, 1B (2nd); Bobby Haney, SS (2nd); DeAngelo Mack, OF (2nd) 2008 - Justin Smoak, 1B; James Darnell, 3B (2nd);
- Phil Disher, DH (2nd); Reese Havens, SS (2nd)
- 2007 Phil Disher, DH; Travis Jones, 2B; James Darnell, 3B (2nd); Justin Smoak, 1B (2nd)
- 2006 Michael Campbell, OF; Robbie Grinestaff, DH (2nd); Reese Havens, SS (2nd); Wynn Pelzer, RP (2nd)
- 2005 Steven Tolleson, SS; Steve Pearce 1B; (2nd)
- 2004 Chad Blackwell, RP; Landon Powell, C; Brendan Winn, OF (2nd)
- 2003 Brian Buscher, 3B; David Marchbanks, P; Landon Powell, C
- 2002 Yaron Peters, 1B; Drew Meyer, SS: Blake Taylor, RP; Trey Dyson, DH
- 2001 Garris Gonce, OF; Lee Gronkiewicz, RP; Marcus McBeth, CF (2nd)
- 2000 Kip Bouknight, P; Scott Barber, RP; Peter Bauer, P (2nd); Drew Meyer, SS (2nd); Nate Janowicz, OF (2nd).
- 1999 Tim Angiolini, DH; Brian Roberts, SS, (2nd) 1998 - Adam Everett, SS; Mike Curry, OF; Kip Bouknight, P
- 1997 Ryan Bordenick, DH; Brett Jodie, P
- 1996 Jason Haynie, P (2nd)
- 1995 Mark Mapes, OF (2nd)
- 1994 Mac White, OF; Mark Gugino, OF (2nd); Rob DeBoer, C (2nd)
- 1993 Joe Biernat, SS; Rich Pratt, P; Mac White, CF; Jason Haynie, P (2nd)
- 1992 D.T. Cromer, DH; Jerry Shepherd, OF; Dave Willman, C
- bold indicates first-team honors

ALL-FRESHMAN

- SOUTHEASTERN CONFERENCE 2022 - Michael Braswell, SS 2021 - Will Sanders SP 2019 - Brett Kerry RP 2017 - Carlos Cortes, OF 2016 - Chris Cullen, C; Adam Hill, P, LT Tolbert, 1B; Braden Webb, P 2013 - Jack Wynkoop, P 2012 - Tanner English, OF; Grayson Greiner, C;
- Joey Pankake, SS
- 2011 Forrest Koumas, P
- 2010 Evan Marzilli, OF; Matt Price, RP;

Christian Walker, 1B 2009 - Nolan Belcher, SP; Jackie Bradley, Jr., OF 2008 - Whit Merrifield, OF 2006 - Mike Cisco, SP; Andrew Crisp, OF; Justin Smoak, 1B 2004 - David Cash, SS; Arik Hempy, RP

ALL-DEFENSIVE SOUTHEASTERN CONFERENCE

2014 - Tanner English, OF; Grayson Greiner, C; Joey Pankake, 3B 2012 - Evan Marzilli, OF; Michael Roth, P 2011 - Jackie Bradley Jr., OF; Christian Walker, 1B; Scott Wingo, 2B 2010 - Jackie Bradley Jr., OF; Scott Wingo, 2B 2009 - Bobby Haney, SS; Whit Merrifield, OF 2008 - Reese Havens, SS

ALL-METRO CONFERENCE

- 1991 Jared Baker, P; Jerry Shepherd, OF 1990 - Skeets Thomas, OF; Brian Williams, UTIL; Burke Cromer, SS (2nd) 1989 - Tripp Cromer, SS; Skeets Thomas, OF (2nd);
- Mike McGee, OF (2nd)
- 1988 Mark Nelson, C; Garrett Carter, OF; Brian Williams, SS; Adrian Adkins, DH; Joe Cardwell, P; Brian Beatson, P
- 1987 Lee Whatley, P; Jeff Barns, SS; Dave Smyth, OF; Charlie Aldrich, DH
- 1986 Jeff Barns, SS; Jeff Morris, OF; Dave Menhart, P
- 1985 Jeff Barns, SS; Joe Datin, IB; Rob Rinehart, OF;

TEAM USA COLLEGIATE NATIONAL TEAM

- 2021 Will Sanders, P
- 2016 Tyler Johnson, P
- 2013 Grayson Greiner, C
- 2010 Jackie Bradley Jr., OF 2007 - Justin Smoak, 1B
- 2003 Matt Campbell, P, Ray Tanner (Head Coach)
- 2002 Landon Powell, C
- 1997 Adam Everett, SS
- 1994 Jason Haynie, P
- 1993 Jason Haynie, P
- 1991 Jared Baker, P
- 1989 Brian Williams, P-OF
- 1986 Dave Hollins, 3B
- Please note, Christian Walker was selected to 2011 team but could not participate due to injury. Grayson Greiner was selected to 2012 team but could not participate due to injury.

AWARDS & HONORS

Mike Cook, P 1984 - Greg Morhardt, IB; Kent Anderson, SS bold indicates first-team honors

ALL-ATLANTIC COAST CONFERENCE

- 1971 Buddy Caldwell, 1B (2nd); Butch Anderson, SS (2nd)
- 1970 Buddy Caldwell, 1B (2nd)
- 1969 Wallie Jones, 2B
- 1968 Toy McCord, SS; Wallie Jones, 2B; Bill Cash, 1B

1967 - Dan Scarpa, C; Mike Fair, OF; Frank Partyka, 3B:

- Bobby Bryant, P (2nd)
- 1966 Bobby Bryant, P; Dan Scarpa, C;
- Frank Partyka, 3B (2nd); Al Mirando, OF (2nd) 1965 - Dan Scarpa, C, Ronnie Lamb, 1B (2nd); Joe
- Tonelli, 2B (2nd)
- 1964 Hoke Greiner, 2B; Jack McCathern, 1B; Joe Tonelli, 3B (2nd); Dick Moseley, C (2nd)
- 1962 Jack McCathern, OF
- 1961 Charlie Williams, UT (2nd)
- 1959 Ken Rosefield, 1B
- 1958 Ken Rosefield, UT (2nd), Buddy Nidiffer, UT (2nd)
- 1957 Larry Jewell, SS (2nd)
- 1956 Larry Jewell, 3B (2nd); Frank Ellerbee, SS (2nd); Jim Jarrett, UT (2nd), John Cooley, P (2nd)
- 1955 Jim Jarrett, OF (2nd); Carl Brazell, UT (2nd):
- Heyward Tunstall, P (2nd)
- 1954 Ed Rast, OF (2nd); Heyward Tunstall, P (2nd bold indicates first-team honors

U.S. OLYMPIC TEAM

2000 - Adam Everett, SS, Ray Tanner (Auxiliary Coach) 1996 - Ray Tanner (Assistant Coach)

U.S. OLYMPIC TRIALS

2006 - Lee Gronkiewicz, P 1997 - Adam Poe, OF 1996 - Mike Curry, OF; Adam Everett, SS 1991 - Jeff Parnell, 1B 1984 - Greg Morhardt, 1B





Adam Everett and Ray Tanner were members of the 2000 U.S. Olympic Team that won a gold medal.

Gamzeeck Baschall

SEC ACADEMIC HONOR ROLL ALL-TIME MEMBERS

Name	Year
Brian Adams	
Brady Allen DC Arendas	
Austin Ashmore	
Will Atwood James Badolato	
Parker Bangs	2008-09-10
Jesse Barbaro Nolan Belcher	
Forrest Beverly	
Joe Biernat Danny Blair	
Danny Blair Chad Blackwell	
Steven Bondurant Ryan Bordenick	1996-97-98
Julian Bosnic	
Kip Bouknight Colie Bowers	
Jackie Bradley Jr Rico Bravo	
Ionah Bride	2016-17-18
Sawyer Bridges Connor Bright	
Chris Brown	
Jay Brown Billy Buckner	2007-08-09-10
Alex Burrell	2009-10-11
Elliott Caldwell George Callil	
Noah Campbell	
Will Casey Mike Cisco	
Wes Clarke	
Blake Cooper Jordan Costner	
Graham Couch	
Parker Coyne Canaan Cropper	
Wil Crowe	
Andrew Cruse Chris Cullen	
LB Dantzler	
James Darnell Brennan Dees	
Eddy Demurias	
Phil Disher Craig Dour	
Sam Dyson	
Trey Dyson Jeff Easterling	
Kyle Enders Tanner English	2007-08-09-10
Andrew Eyster	2020-21-22
Thomas Farr Vince Fiori	
Neil Giesler	
Davy Gregg John Gregory	
Grayson Greiner	
Nick Godwin Jordan Gore	
Garris Gonce	
Lee Gronkiewicz Ross Grosvenor	
Bryan Harper	
Patrick Harrington Dylan Harley	
Oliver Harwas	
Tyler Haswell Reese Havens	
Adam Hill Dillon Hodge	
Matt Hogan	
Colby Holmes Jordan Holladay	
Harris Honeycutt	
Brian Hucks Chevne Hurst	
Nate Janowicz	
Brett Jodie Preston Johnson	
Tyler Johnson	
Jeffery Jones John Jones	
Brannon Jordan	
Tripp Kelly Brett Kerry	
Brian Kirby	1998
Trent Kline Josh Knab	
Forrest Koumas	
Harley Lail Conor Lalor	2004-05-06-07
Graham Lawson Hayden Lehman	
Daniel Lloyd	

Dan Luczak
Name
DeAngelo Mack
Jack Mahoney
Brent Marsh
Kyle Martin
Jared Martin2016
Evan Marzilli 2011-12
Jose Mata
Adam Matthews
Tim McCarty
Trev McNickle
Kevin Melillo
Whit Merrifield
Carmen Mlodzinski
Jordan Montgomery 2013-14
Marcus Mooney
Brent Moore
Tyler Musselwhite
Steven Neff
Shane Nelson
Scott Pace
Hank Parks
Ian Paxton
Erik Payne 2012-13
Andrew Peters
Yaron Peters
Jeremy Plexico
Chris Plummer
Jamie Poston
Landon Powell
Colton Provey
Jonathan Ratledge
Aaron Rawl
Josh Reagan
Steven Reinhold
Matt Riddle
Casey Rihn
Dante Rosenberg
Michael Roth
Richard Royal
Graham Saiko2013
Alex Satterfield
Clarke Schmidt
Clark Scolamiero
Reed Scott
TJ Shook
Josiah Sightler
Stacy Stokes
Rob Streicher
Wesley Sweatt
Patrick Sullivan
Ryan Szjwebka
Hunter Taylor
Brady Thomas
Brady Thomas 2009-10-11 Craig Thomas 2006-07-08-09 Steve Thomas 2000-01-02
Drake Thomason
Dom Thompson-Williams
Brandon Todd 2006-08
LT Tolbert
Steven Tolleson
Bryan Triplett
Jalen Vasquez
Chase Vergason
Matthew Vogel
Tyler Webb
Mac White
Sean Wideberg
Jake Williams
Matt Williams2018
Matt Wilson
Braylen Wimmer
Jack Wynkoop
, , <u>1</u>

SEC FIRST-YEAR ACADEMIC HONOR ROLL ALL-TIME MEMBERS	
Name Year Brady Allen 2019	
Brady Allen	
Anthony Amicangelo	
V-1- A-1	

	llen
Kyle Ar	Illen 20 y Amicangelo. 20 y Amicangelo. 20 acksmore. 20 wood 200 anass. 200 wood 200 wares. 200 wood 200 wood 200 wood 200 wood 200 meter. 200 pright 200 Bridges. 200 Bridges. 200 Bridges. 200 Bridges. 200 codzinski 200 vargess 200 scy. 200 codzer. 200 conc. 200 cone. 200 <
DC Are	ndas
Will At	wood
Parker I Matthe	3angs
Nolan I	Selcher
Jaret Be Luke Be	nnett
Danny Alak Ba	Bláir
Joel Bre	wer
Saywer	Bridges
Greg Br	odzinski
Colin B	urgess
Noah C	ampbell
Will Ca	sey
Mike C	202 isço
Wes Cla	arke
Gene C	one
Seth Co Magdie	nstable
Banks C	201
Wil Cro	Cropper
Andrew	Cruse
lames I	ullen
Trey De	lk
Sam Dy	suno
Thad E	ctor
Tanner	English
Thomas	Farr
Vince F	iori
Grayson Josh Gr	1 Greiner
Evan G	oldberg
Dylan H Patrick	1ariey
Greg H	arrison
Ieff Hei	1avens
James F	Licks
Rilev H	ogan
Jordan 1	Holladay
George	Iskenderian
Tyler Ja	ckson
Tyler Jo	hnson
Eli Jone	s
Brett Ke	erry
Logan h	Koch
Conor l	alor
Hayden	Lehman
Keegan Chris L	Linza
Traviş I	uensmann
Dan Lu DeAnge	200 Zak
Zack M	adden
Jack Ma Jared M	artin
Evan M	arzilli
David N	200 Mendham
Cole M Whit M	essina
Çarmer	lerrifield
Jordan I Cody M	Vontgomery
Nick N	eville
John Pa	rke
Erik Pa	/ne
Jonatha	n Ratledge
James R	awls
Shane F	oberts
Jose Ro	driguez
Justin R	ow
Will Sa	Koyal
Joe Satt	erfield
Max Sc	201 hrock
Clark S	colamiero
Joel Sed	don201
TJ Shoo	ok
Şam Sir	Conside 200 Objects 200 driguez 200 Röth 200 ow 200 ow 200 ow 200 ow 200 odd 200 odd 200 odd 200 odd 200 constantic 200 constantic 200 colamicto 200 ott 200 colamicto 200 ott 200 stokes 200 one 200 Sureater 200 one 200
Harriso	n Smith
Madiso	n Stokes
Corey S Evan St	tone
Mason	Streater
W	Sweatt
Wesley Sam Sw	10020200 100mas
Wesley Sam Sw Craig T	
Wesley Sam Sw Craig T Drake T Steven	Lhomason
Wesley Sam Sw Craig T Drake T Steven Trey Tu	homason
Wesley Sam Sw Craig T Drake T Steven Trey Tu Jalen Va Brando	one 200 Streater 200 Sweatt 200 ygert 200 homas 200 homason 200 homason 200 jetsch

Samondy Barabal

All-Time First Round/Supplemental

MLB Draft Selections			
Year	Player	Overall	Team
2020	Carmen Mlodzinski S	up.No. 31	Pirates
2017	Clarke Schmidt	No. 16	Yankees
2011	Jackie Bradley Jr. (OF)	Sup.No. 40	Red Sox
2008	Justin Smoak (1B)	No. 11	Rangers
2008	Reese Havens (SS)	No. 22	Mets
2004	Landon Powell (C)	No. 24	Athletics
2004	Matt Campbell (LHP)	No. 29	Royals
2002	Drew Meyer (SS)	No. 10	Rangers
1999	Brian Roberts (SS) S	up.No. 50	Orioles
1998	Adam Everett (SS)	No. 12	Red Sox
1990	Brian Williams (RHP)	Sup.No. 31	Astros
1985	Mike Cook (RHP)	No. 19	Angels
1982	Joe Kucharski (RHP)	No. 24	Orioles
1977	Randy Martz (RHP)	No. 12	Cubs
1974	Eddie Ford (SS)	No. 20	Red Sox
Earl Bass, Garry Hancock and Joe McCarthy all were first			

round picks in Secondary Phase drafts.

Year	Player	Roun	
2021	Julian Bosnic (P)	14th	Pirates
	Josiah Sightler (OF)	15th	Pirates
	Colin Burgess (C)	FA	Tigers
2021	Brett Kerry (P)	5th	Angels
	Brady Allen (OF)	5th	Marlins
	Thomas Farr (P)	5th	Reds
	Brannon Jordan (P)	9th	Brewers
	Andrew Peters (P)	10th	Angels
	Wes Clarke (C)	10th	Brewers
	Daniel Lloyd (P)	14th	Orioles
2020	Carmen Mlodzinski (P)	CBA	Pirates
	Graham Lawson (P)	FA	Cubs
	Noah Campbell (IF)	FA	Brewers
	TJ Shook (P)	FA	Brewers
2019	TJ Hopkins (OF)	9th	Reds
	Luke Berryhill (C)	13th	Reds
	Reid Morgan (P)	13th	Mariners
	Jacob Olson (IF)	26th	Cubs
	Ridge Chpman (P)	34th	Angels
2018	Carlos Cortes (OF)	3rd	Mets
	Adam Hill (P)	4th	Mets
	Cody Morris (P)	7th	Indians
	Madison Stokes (IF)	10th	Phillies
	LT Tolbert (IF)	13th I	Diamondbacks
	Jonah Bride (IF)	23rd	A's
	Eddy Demurias (P)	27th	Reds
2017	Clarke Schmidt (P)	1st	Yankees
	Wil Crowe (P)	2nd	Nationals
	Tyler Johnson (P)	5th	White Sox
	Alex Destino (IF)	14th	White Sox
	Josh Reagan (P)	15th	A's
	John Parke (P)	21st	White Sox
2016	Braden Webb (P)	3rd	Brewers
	Dom Thompson-Williams (OF)	5th	Yankees
	Marcus Mooney (SS)	10th	Braves
	Gene Cone (OF)	10th	Mets
	Taylor Widener (P)	12th	Yankees
	Matt Vogel (P)	25th	Rays
2015	Kyle Martin (1B)	4th	Phillies
	Jack Wynkoop (SP)	6th	Rockies
201/	Max Schrock (2B)	13th	Nationals
2014	Grayson Greiner (C)	3rd	Tigers
	Jordan Montgomery (P)		Yankees
	Joey Pankake (3B)	7th	Tigers
	Tanner English (OF)	11th	Twins
	Joel Seddon (P)	11th	Athletics
2012	Evan Beal (P)	21st	Royals
2013	Tyler Webb (P)	10th	Yankees
	LB Dantzler (1B)	14th	Blue Jays
	Adam Westmoreland (P)	26th	Marlins
	Colby Holmes (P)	FA	Braves
2012	Dante Rosenberg (C)	FA	Cardinals
2012	Christian Walker (1B)	4th	Orioles
	Matt Price (P)	7th	Orioles
	Evan Marzilli (OF)	ðth L	liamondbacks

	Michael Roth (P)	9th Angels
2011	Adam Matthews (OF) Jackie Bradley Jr. (OF)	29th Reds 1st-sup Red Sox
2011	Scott Wingo (2B)	11th Dodgers
	Peter Mooney (SS)	21st Blue Jays
	John Taylor (P)	22nd Mariners
	Bryan Harper (P)	30th Nationals
Year	Steven Neff (P)	41st Giants
Iear	Player Adrian Morales (2B/3B)	Round Team 49th Royals
2010	Sam Dyson (P)	4th Blue Jays
	Whit Merrifield (OF)	9th Royals
	Blake Cooper (P)	12thDiamondbacks
	Bobby Haney (SS)	21st Giants
	Parker Bangs (P)	31st Royals
2000	Jordan Propst (P)	49th Royals
2009	Justin Dalles (C) DeAngelo Mack (OF)	6th Orioles 13th Yankees
	Alex Farotto (P)	34th White Sox
2008	Justin Smoak (1B)	1st Rangers
	Reese Havens (SS)	1st Mets
	James Darnell (3B)	2nd Padres
	Will Atwood (P)	12th Nationals
	Phil Disher (C) Brandon Todd (D)	15th Astros 36th Marlins
	Brandon Todd (P) Mike Cisco (P)	36th Phillies
2007	Travis Jones (2B)	7th Braves
2007	Wynn Pelzer (P)	9th Padres
	Harris Honeycutt (P)	10th Reds
	Arik Hempy (P)	17th Cubs
	Jeff Jeffords (P)	19th Reds
	Trent Kline (C)	49th Giants
2006	Andrew Cruse (P)	9th Phillies
	Michael Campbell (OF)	20th Padres
2005	lan Paxton (C) Steven Tolleson (SS)	FA Devil Rays 5th Twins
2005	Steven Pearce (1B)	8th Pirates
	Zac McCamie (P)	16th Marlins
	Aaron Rawl (P)	17th Phillies
	Davy Gregg (OF)	20th Cubs
2004	Landon Powell (C)	1st Athletics
	Matt Campbell (P)	1st Royals
	Billy Buckner (P)	2nd Royals
	Kevin Melillo (2B)	5th Athletics
	Chad Blackwell (P) Bryan Triplett (3B)	6th Royals 12th Astros
2003	Brian Buscher (3B)	3rd Giants
2005	David Marchbanks (P)	7th Marlins
	Steven Bondurant (P)	15th Athletics
	Justin Harris (SS)	16th Pirates
	Jon Coutlangus (OF)	19th Giants
	Chris Hernandez (P)	22nd Pirates
2002	Drew Meyer (SS)	1st Rangers
	Yaron Peters (1B) Gary Bell (P)	10th Braves 10th Yankees
	Garris Gonce (OF)	31st Cardinals
	Blake Taylor (P)	39th Indians
	Trey Dyson (1B)	FA Royals
	John Wesley (P)	FA Blue Jays
	Steven Whetstone (P)	FA White Sox
2001	Marcus McBeth (OF)	4th Athletics
	Kip Bouknight (P)	13th Rockies
	Bryon Jeffcoat (2B) Brett Price (P)	13th Braves 14th Athletics
	Michael Floyd (OF)	22nd Phillies
	Tim Whittaker (C)	38th Blue Jays
	Lee Gronkiewicz (P)	FA Indians
	Tripp Kelly (1B)	FA Athletics
2000	Peter Bauer (P)	2nd Blue Jays
	Scott Barber (P)	6thDiamondbacks
	Brandon Pack (C)	12th Rangers
	Nate Janowicz (OF) Clint Collins (P)	15th Indians 22nd Reds
1999	Brian Roberts (2B)	1st-sup Orioles
-///	Jason Pomar (P)	13th Athletics
	Randy Hadden (P)	14th Dodgers
	Adam Poe (OF)	42nd Rangers
1998	Adam Everett (SS)	1st Red Šox
	Mike Curry (OF)	6th Royals
	Brett Jodie (P)	6th Yankees
	Ryan Bordenick (C) Derick Urgubart (OF)	9th Brewers
	Derick Urquhart (OF) Fric Stanton (3B)	16th Nationals 43rd Pirates
1997	Eric Stanton (3B) Rob Streicher (C)	FA Expos
1996		Lapos
1//0	Jason Havnie (P)	11th Pirates
1770	Jason Haynie (P) Brian Hucks (C)	11th Pirates 31st Reds
1995	Brian Hucks (C) J.J. Pearsall (P)	31st Reds 15th Dodgers
	Brian Hucks (C) J.J. Pearsall (P) Player	31stReds15thDodgersRoundTeam
1995	Brian Hucks (C) J.J. Pearsall (P)	31st Reds 15th Dodgers

Michael Roth (P)

9th

Angels

Mark Gugino (OF) Mac White (OF) Tigers Marlins 20th Scott Pace FA 1993 Rich Pratt (P) White Sox 9th Joe Biernat (SS) 60th 1992 Jared Baker (P) 3rd D.T. Cromer (OF) 11th Athletics Burke Cromer FA Dave Willman FA Brewers Brian Lawler FA Phillies 1991 Sean Evans (P) 23rd Pirates Brian Williams (P) 1990 1st Astros Skeets Thomas (ÒF) 25th Cardinals 1989 Tripp Cromer (SS) 3rd Cardinals Brian Rountree (P) 41st Kenny Welch FA Indians Adrian Adkins FA Pirates 1988 Bobby Underwood Pirates 17th Garrett Carter (3B) FA Mike Songini FA 1987 Dave Hollins (3B) Padres 6th Jeff Barns (SS) 15th Angels Rodney Richey (P) Brian Currie (P) 28th Blue Jays 35th Dodgers Lee Whatley Riley Polk (2B) Dodgers FA 1986 28th Indians 37th Joe Datin (1B) Braves Mike Cook (P) 1985 Angels 1st Rob Rinehart FA Greg Morhardt (1B) 1984 2nd Kent Anderson (SS) 4th Angels Jim St. Laurent (OF) Phillip Wilson Gary Parmenter 18th Rangers FA 1983 6th Mark Calvert (P) 14th Blue Jays Mike Werner (P) 21st 1982 Joe Kucharski (P) 1st Orioles Dennis Lubert (P) 11th Braves Robbie Vollmer (OF) 18th Mariners Don Gordon (P) 31st Kurt Korinek FA Royals 1981 Joe McCarthy (OF) 1st Bobby Kish (P) 11th Cardinals Rob Carraway FA Indians Rob Lowery FA Phillies Paul Hollins FA Greg Jonson 1980 FA Royals Bill Landrum (P) FA 1979 Jeff Twitty (P) 25th Royals 1977 Randy Martz (P) 1st Mookie Wilson (OF) 2nd Mark Van Bever (2B) 7th Orioles Ed Lynch (P) 22nd Rangers Johnny Hinkel Mike Lebo White Sox Blue Jays FA FA Jim Lewis (P) FA Mariners 1976 Garry Hancock (OF) Indians 1st Jim Pankovits (3B) Astros 4th Greg Keatley (C) 5th Tim Lewis (P) 8th Yankees Steve Cook FA Orioles 1975 Earl Bass (P) Cardinals 1st Hank Small (OF) 4th Braves Greg Ward (P) Eddie Ford (SS) Orioles 13th 1974 Red Sox 1st John Gambrell (OF) 17th Phillies Allen Johnson (P) 25th 1972 Pete Carpenter FA Cardinals Billy Petoskey FA Phillies 1971 Buddy Caldwell Red Sox FA Butch Bolton FA Braves 1970 Gary Lance (P) FA Royals 1968 Toy McCord (SS) 9th Angels 1967 Dan Scarpa FA Larry Womack FA Yankees bold indicates played in Major League Baseball

Marlins

Cubs

Padres

Braves

Tigers

Braves

Reds

Mets

Twins

Twins

Cubs

Reds

Tigers

Tigers

Mets

Cubs

Ċubs

Mets

Cubs


Tigers

Mets

20th

Ganceck Baseball

Dreams do come true! For every Gamecock fan that believed, every Gamecock fan that cheered, the 2010 baseball season brought elation as South Carolina claimed the national championship after a 2-1 victory in 11 innings over UCLA. Whit Merrifield's one-out single to right field scored Scott Wingo with the winning run sending shockwaves from Omaha all the way back to Columbia.



South Carolina became the first team in College World Series history to win six consecutive games on the way to a national title and closed out Rosenblatt Stadium in historic fashion.

Gammerch Barbal

With the game tied at 1-1 in the bottom of the 11th inning, Scott Wingo battled to a full count vs. UCLA reliever Dan Klein before drawing a leadoff walk. After a passed ball advanced Wingo to second base, the Gamecocks would bring the winning run 90 feet closer with Evan Marzilli setting down a sacrifice bunt that moved Wingo to third with one out and setting the stage for Merrifield.

After taking two pitches for balls, Merrifield came up with the game-winner as he roped a base hit down the right field line to score Wingo and clinch the national title for the Gamecocks.



An inspiration for the Gamecock baseball team was the courageous battle of Bayler Teal. Diagnosed in 2008 with neuroblastoma, Bayler went through intensive treatment and fought cancer every single day. In March of 2010, he was invited to throw out a ceremonial first pitch at Carolina Stadium. He never gave up and fought it every step up to his death on June 20, 2010 when he passed away just as the Gamecocks took the field vs. Oklahoma at the College World Series. Though his fight ended, Bayler's spirit lives on. It lived on every step of the way as the Gamecocks earned a spot in the National Championship Series. Following Bayler's death, the Teal Family was able to make it to Omaha for the National Championship Series against UCLA. Pictured above is his mother Risha Teal, his brother, Bridges and father Rob Teal. An angel in the outfield, Bayler was with the Gamecocks every step as Carolina brought home a national championship. We Miss You Bayler!

2010 NATIONAL CHAMPIONS - RECAP

2010 RESULTS

FEBRUARY	
19	Duquesne W, 10-3
20	Duquesne W, 13-3
21	Duquesne W, 5-3
26	at East Carolina W, 6-2
27	at East Carolina L, 4-3
28	at East Carolina L, 4-2
MARCH	
3	Presbyterian W, 15-0
5	at Clemson L, 4-3
6	vs. Clemson (Fluor Field) W, 7-5
7 9	Clemson L, 19-6 Valparaiso W, 12-4
10	Valparaiso W, 12-4 Valparaiso W, 7-3
13	Brown W, 8-4
13	Brown (DH) W, 10-7
14	Brown W, 6-5 (10)
16	at Furman (Fluor Field) W, 15-0
17	Davidson W, 8-3
19	Tennessee W, 4-2
20	Tennessee W, 10-7
21	Tennessee W, 4-0
23	at Georgia Southern W, 8-5 (13)
26	at Auburn W, 11-5
27	at Auburn W, 2-0
28	at Auburn L, 10-6
30 APRIL	The Citadel W, 10-1
APRIL 2	Mississippi State W, 10-2
23	Mississippi State W, 10-2 Mississippi State L, 8-7
4	Mississippi State W, 14-2
7	College of Charleston W, 6-3
, 9	at Vanderbilt W, 3-2
10	at Vanderbilt L, 8-2
11	at Vanderbilt W, 2-0
14	at The Citadel W, 10-4
16	Ole Miss W, 5-0
17	Ole Miss W, 9-5
18	Ole Miss L, 5-4
20	USC Upstate W, 4-2
23	at Georgia W, 11-4
25	at Georgia W, 5-0 (7)
	W/ 0 7 (7)
25	at Georgia W, 8-7 (7)
25 30	at Georgia W, 8-7 (7) Alabama W, 9-7 (11)
25 30 MAY	Alabama W, 9-7 (11)
25 30	
25 30 MAY 1	Alabama W, 9-7 (11) Alabama L, 6-4 Alabama W, 20-15 Winthrop W, 14-6
25 30 MAY 1 2	Alabama W, 9-7 (11) Alabama L, 6-4 Alabama W, 20-15
25 30 MAY 1 2 5	Alabama W, 9-7 (11) Alabama L, 6-4 Alabama W, 20-15 Winthrop W, 14-6
25 30 MAY 1 2 5 7 8 9	Alabama W, 9-7 (11) Alabama L, 6-4 Alabama W, 20-15 Winthrop W, 14-6 at Kentucky W, 13-9 at Kentucky L, 2-1 at Kentucky L, 9-3
25 30 MAY 1 2 5 7 8 9 11	Alabama W, 9-7 (11) Alabama L, 6-4 Alabama W, 20-15 Winthrop W, 14-6 at Kentucky W, 13-9 at Kentucky L, 2-1 at Kentucky L, 9-3 Wofford W, 17-4
25 30 MAY 1 2 5 7 8 9 11 12	Alabama W, 9-7 (11) Alabama L, 6-4 Alabama W, 20-15 Winthrop W, 14-6 at Kentucky W, 13-9 at Kentucky L, 2-1 at Kentucky L, 9-3 Wofford W, 17-4 Charleston Southern W, 10-2
25 30 MAY 1 2 5 7 8 9 11 12 14	Alabama W, 9-7 (11) Alabama L, 6-4 Alabama W, 20-15 Winthrop W, 14-6 at Kentucky W, 13-9 at Kentucky L, 2-1 at Kentucky L, 9-3 Wofford W, 17-4 Charleston Southern W, 10-2 at Arkansas W, 3-2
25 30 MAY 1 2 5 7 8 9 11 12 14 15	Alabama W, 9-7 (11) Alabama L, 6-4 Alabama W, 20-15 Winthrop W, 14-6 at Kentucky W, 13-9 at Kentucky L, 2-1 at Kentucky L, 9-3 Wofford W, 10-2 at Arkansas W, 3-2 at Arkansas W, 5-0
25 30 MAY 1 2 5 7 8 9 11 12 14 15 16	Alabama W, 9-7 (11) Alabama L, 6-4 Alabama W, 20-15 Winthrop W, 14-6 at Kentucky W, 13-9 at Kentucky L, 2-1 at Kentucky L, 9-3 Wofford W, 17-4 Charleston Southern W, 3-2 at Arkansas W, 3-2 at Arkansas W, 5-3
25 30 MAY 1 2 5 7 8 9 11 12 14 15 16 18	Alabama W, 9-7 (11) Alabama L, 6-4 Alabama W, 20-15 Winthrop W, 14-6 at Kentucky W, 13-9 at Kentucky L, 2-1 at Kentucky L, 9-3 Wofford W, 17-4 Charleston Southern W, 3-2 at Arkansas W, 3-2 at Arkansas W, 5-3 Furman W, 11-6
25 30 MAY 1 2 5 7 8 9 11 12 14 15 16 16 18 20	Alabama W, 9-7 (11) Alabama L, 6-4 Alabama W, 20-15 Winthrop W, 14-6 at Kentucky W, 13-9 at Kentucky L, 2-1 at Kentucky L, 9-3 Wofford W, 17-4 Charleston Southern W, 3-2 at Arkansas W, 5-0 at Arkansas. W, 5-0 at Arkansas. W, 5-16 Florida L, 3-2
25 30 MAY 1 2 5 7 8 9 11 12 14 15 16 18 20 21	Alabama W, 9-7 (11) Alabama L, 6-4 Alabama W, 20-15 Winthrop W, 14-6 at Kentucky W, 13-9 at Kentucky L, 9-3 Wofford W, 17-4 Charleston Southern W, 3-2 at Arkansas W, 5-0 at Arkansas W, 5-3 Furman W, 11-6 Florida L, 3-2 Florida L, 3-2
25 30 MAY 1 2 5 7 8 9 11 12 14 15 16 18 20 21 22	Alabama W, 9-7 (11) Alabama L, 6-4 Alabama W, 20-15 Winthrop W, 14-6 at Kentucky W, 13-9 at Kentucky L, 2-1 at Kentucky L, 9-3 Wofford W, 17-4 Charleston Southern W, 3-2 at Arkansas W, 3-2 at Arkansas W, 5-3 Furman W, 11-6 Florida L, 3-2 Florida L, 5-2 Florida W, 11-6
25 30 MAY 1 2 5 7 8 9 11 12 14 15 16 18 20 21 22	Alabama W, 9-7 (11) Alabama L, 6-4 Alabama W, 20-15 Winthrop W, 14-6 at Kentucky W, 13-9 at Kentucky L, 9-3 Wofford W, 17-4 Charleston Southern W, 3-2 at Arkansas W, 5-0 at Arkansas W, 5-3 Furman W, 11-6 Florida L, 3-2 Florida L, 3-2
25 30 MAY 1 2 5 7 8 9 11 12 14 15 16 18 20 21 22 SEC Tournam	AlabamaW, 9-7 (11)AlabamaL, 6-4AlabamaW, 20-15WinthropW, 14-6at KentuckyW, 13-9at KentuckyL, 2-1at KentuckyL, 2-1at KentuckyL, 2-3WoffordW, 17-4Charleston SouthernW, 10-2at ArkansasW, 3-2at ArkansasW, 5-0at Arkansas.W, 5-3FurmanW, 11-6FloridaL, 3-2FloridaW, 11-6ent (Hoover, Ala.)
25 30 MAY 1 2 5 7 8 9 11 12 14 15 16 18 20 21 22 SEC Tournam 26	Alabama W, 9-7 (11) Alabama L, 6-4 Alabama W, 20-15 Winthrop W, 14-6 at Kentucky W, 13-9 at Kentucky L, 2-1 at Kentucky L, 9-3 Wofford W, 17-4 Charleston Southern W, 3-2 at Arkansas W, 3-2 at Arkansas W, 5-3 Furman W, 11-6 Florida L, 3-2 Florida L, 5-2 Florida W, 5-3 ent (Hoover, Ala.) W, 3-0 vs. Ole Miss L, 3-0
25 30 MAY 1 2 5 7 8 9 11 12 14 15 16 18 20 21 22 SEC Tournam 26 27 JUNE	Alabama W, 9-7 (11) Alabama L, 6-4 Alabama W, 20-15 Winthrop W, 14-6 at Kentucky W, 13-9 at Kentucky L, 2-1 at Kentucky L, 9-3 Wofford W, 17-4 Charleston Southern W, 3-2 at Arkansas W, 3-2 at Arkansas W, 5-3 Furman W, 11-6 Florida L, 3-2 Florida L, 5-2 Florida W, 5-3 ent (Hoover, Ala.) W, 3-0 vs. Ole Miss L, 3-0
25 30 MAY 1 2 5 7 8 9 11 12 14 15 16 18 20 21 22 SEC Tournam 26 27 JUNE NCAA Region 4	Alabama W, 9-7 (11) Alabama L, 6-4 Alabama W, 20-15 Winthrop W, 14-6 at Kentucky W, 13-9 at Kentucky L, 9-3 Wofford W, 17-4 Charleston Southern W, 3-2 at Arkansas W, 3-2 at Arkansas W, 5-0 at Arkansas W, 5-3 Furman W, 11-6 Florida L, 5-2 Florida L, 5-2 Florida L, 3-1 vs. Ole Miss L, 3-0 vs. Auburn L, 3-1 (12) al (Columbia, S.C.) Bucknell W, 9-5
25 30 MAY 1 2 5 7 8 9 11 12 14 15 16 18 20 21 22 SEC Tournam 26 27 JUNE NCAA Region 4 5	Alabama W, 9-7 (11) Alabama L, 6-4 Alabama W, 20-15 Winthrop W, 14-6 at Kentucky W, 13-9 at Kentucky L, 9-3 Wofford W, 17-4 Charleston Southern W, 3-2 at Arkansas W, 3-2 at Arkansas W, 5-0 at Arkansas W, 5-3 Furman W, 11-6 Florida L, 5-2 Florida L, 5-2 Florida L, 3-1 (12) vs. Ole Miss L, 3-1 (12) al (Columbia, S.C.) Bucknell W, 9-5 The Citadel W, 9-4
25 30 MAY 1 2 5 7 8 9 11 12 14 15 16 18 20 21 22 SEC Tournam 26 27 JUNE NCAA Region 4 5 6	Alabama W, 9-7 (11) Alabama L, 6-4 Alabama W, 20-15 Winthrop W, 14-6 at Kentucky W, 13-9 at Kentucky L, 2-1 at Kentucky L, 2-1 at Kentucky L, 2-1 at Kentucky L, 2-1 at Kentucky L, 9-3 Wofford W, 17-4 Charleston Southern W, 10-2 at Arkansas W, 3-2 at Arkansas W, 5-3 Furman W, 11-6 Florida L, 3-2 Florida L, 3-2 Florida L, 3-2 Florida L, 3-1 vs. Ole Miss L, 3-0 vs. Auburn L, 3-1 (12) al (Columbia, S.C.) Bucknell W, 9-5 Bucknell W, 9-5 The Citadel W, 9-4 Virginia Tech W, 10-2
25 30 MAY 1 2 5 7 8 9 11 12 14 15 16 18 20 21 22 SEC Tournam 26 27 JUNE NCAA Region 4 5 6 NCAA Super J	Alabama W, 9-7 (11) Alabama L, 6-4 Alabama W, 20-15 Winthrop W, 14-6 at Kentucky W, 13-9 at Kentucky L, 2-1 at Kentucky L, 2-1 at Kentucky L, 2-1 at Kentucky L, 2-1 at Kentucky L, 9-3 Wofford W, 17-4 Charleston Southern W, 10-2 at Arkansas W, 3-2 at Arkansas W, 5-3 Furman W, 11-6 Florida L, 3-2 Florida L, 3-2 Florida L, 3-2 Florida L, 3-2 Florida L, 3-1 vs. Ole Miss L, 3-0 vs. Auburn L, 3-1 (12) al (Columbia, S.C.) Eucknell Bucknell W, 9-5 The Citadel W, 9-5 Regional (Myrtle Beach, S.C.) Winglia Tech
25 30 MAY 1 2 5 7 8 9 11 12 14 15 16 18 20 21 22 SEC Tournam 26 27 JUNE NCAA Region 4 5 6 NCCAA Super L	Alabama W, 9-7 (11) Alabama L, 6-4 Alabama W, 20-15 Winthrop W, 14-6 at Kentucky W, 13-9 at Kentucky L, 2-1 at Kentucky L, 2-1 at Kentucky L, 9-3 Wofford W, 17-4 Charleston Southern W, 10-2 at Arkansas W, 3-2 at Arkansas W, 5-3 Furman W, 11-6 Florida L, 3-2 Florida L, 5-2 Florida L, 3-1 vs. Ole Miss L, 3-0 vs. Auburn L, 3-1 (12) al (Columbia, S.C.) Bucknell W, 9-5 The Citadel W, 9-4 Virginia Tech W, 10-2 Regional (Myrtle Beach, S.C.) at Coastal Carolina
25 30 MAY 1 2 5 7 8 9 11 12 14 15 16 18 20 21 22 SEC Tournam 26 27 JUNE NCAA Region 4 5 6 NCAA Super 12 13	Alabama W, 9-7 (11) Alabama L, 6-4 Alabama W, 20-15 Winthrop W, 14-6 at Kentucky W, 13-9 at Kentucky L, 9-3 Wofford W, 17-4 Charleston Southern W, 10-2 at Arkansas W, 3-2 at Arkansas W, 5-0 at Arkansas W, 5-0 at Arkansas W, 5-2 Florida L, 3-2 Florida L, 5-2 Florida L, 3-2 Florida L, 3-1 (12) vs. Ole Miss L, 3-1 (12) al (Columbia, S.C.) Bucknell W, 9-5 The Citadel W, 9-4 Virginia Tech W, 10-2 Regional (Myrtle Beach, S.C.) at Coastal Carolina W, 4-3 at Coastal Carolina W, 10-9
25 30 MAY 1 2 5 7 8 9 11 12 14 15 16 18 20 21 22 SEC Tournam 26 27 JUNE NCAA Region 4 5 6 NCAA Super 12 13 NCAA College	Alabama W, 9-7 (11) Alabama L, 6-4 Alabama W, 20-15 Winthrop W, 14-6 at Kentucky W, 13-9 at Kentucky L, 9-3 Wofford W, 17-4 Charleston Southern W, 10-2 at Arkansas W, 3-2 at Arkansas W, 5-0 at Arkansas W, 5-3 Furman W, 11-6 Florida L, 5-2 Florida L, 3-2 Florida L, 3-1 (12) vs. Ole Miss L, 3-1 (12) al (Columbia, S.C.) Bucknell W, 9-5 Bucknell W, 9-4 Virginia Tech W, 10-2 Regional (Myrtle Beach, S.C.) at Coastal Carolina at Coastal Carolina W, 4-3 at Coastal Carolina W, 4-3 at Coastal Carolina W, 10-9 World Seri
25 30 MAY 1 2 5 7 8 9 11 12 14 15 16 18 20 21 22 SEC Tournam 26 27 JUNE NCAA Region 4 5 6 NCAA Super 1 2 3 NCAA College 20	Alabama W, 9-7 (11) Alabama L, 6-4 Alabama W, 20-15 Winthrop W, 14-6 at Kentucky W, 13-9 at Kentucky L, 9-3 Wofford W, 17-4 Charleston Southern W, 10-2 at Kentucky L, 9-3 Wofford W, 17-4 Charleston Southern W, 10-2 at Arkansas W, 3-2 at Arkansas W, 5-0 at Arkansas W, 5-3 Furman W, 11-6 Florida L, 5-2 Florida L, 5-2 Florida L, 3-1 (12) vs. Ole Miss L, 3-1 (12) at (Columbia, S.C.) Bucknell W, 9-5 The Citadel W, 9-4 Virginia Tech W, 10-2 Regional (Myrtle Beach, S.C.) at Coastal Carolina at Coastal Carolina W, 10-3 World Series (Omaba, Neb.) vs. Oklahoma
25 30 MAY 1 2 5 7 8 9 11 12 14 15 16 18 20 21 22 SEC Tournam 26 27 JUNE NCAA Region 4 5 6 NCAA Super 12 3 NCAA College 20 22	Alabama W, 9-7 (11) Alabama L, 6-4 Alabama W, 20-15 Winthrop W, 14-6 at Kentucky W, 13-9 at Kentucky L, 2-1 at Kentucky L, 2-1 at Kentucky L, 2-1 at Kentucky L, 2-1 at Kentucky L, 9-3 Wofford W, 17-4 Charleston Southern W, 10-2 at Arkansas W, 3-2 at Arkansas W, 5-3 Furman W, 11-6 Florida L, 3-2 Florida L, 3-2 Florida L, 3-2 Florida L, 3-1 vs. Ole Miss L, 3-0 vs. Auburn L, 3-1 (12) al (Columbia, S.C.) Bucknell W, 9-5 The Citadel W, 9-4 Virginia Tech W, 10-2 Regional (Myrtle Beach, S.C.) at Coastal Carolina W, 4-3 at Coastal Carolina W, 4-3 at Coastal Carolina W, 4-3 <tr< th=""></tr<>
25 30 MAY 1 2 5 7 8 9 11 12 14 15 16 18 20 21 22 SEC Tournam 26 27 JUNE NCAA Region 4 5 6 NCAA Super 1 2 3 NCAA College 20	Alabama W, 9-7 (11) Alabama L, 6-4 Alabama W, 20-15 Winthrop W, 14-6 at Kentucky W, 13-9 at Kentucky L, 2-1 at Arkansas W, 5-0 at Arkansas W, 5-3 Florida L, 3-2 Florida L, 5-2 Florida L, 3-1 vs. Ole Miss L, 3-0 vs. Ole Miss L, 3-1 vs. Oklahoma W, 10-2 Regional (Myrtle Beac
25 30 MAY 1 2 5 7 8 9 11 12 14 15 16 18 20 21 22 SEC Tournam 26 27 JUNE NCAA Region 4 5 6 NCAA Super 12 3 NCAA College 20 22 24	Alabama W, 9-7 (11) Alabama L, 6-4 Alabama W, 20-15 Winthrop W, 14-6 at Kentucky W, 13-9 at Kentucky L, 2-1 at Kentucky L, 2-1 at Kentucky L, 2-1 at Kentucky L, 2-1 at Kentucky L, 9-3 Wofford W, 17-4 Charleston Southern W, 10-2 at Arkansas W, 3-2 at Arkansas W, 5-3 Furman W, 11-6 Florida L, 3-2 Florida L, 5-2 Florida L, 3-2 Florida L, 3-1 (12) al (Columbia, S.C.) Bucknell W, 9-5 The Citadel W, 9-5 The Citadel W, 9-5 at Coastal Carolina W, 4-3 vs. Arizona State
25 30 MAY 1 2 5 7 8 9 11 12 14 15 16 18 20 21 22 SEC Tournam 26 27 JUNE NCAA Region 4 5 6 NCAA Super 12 13 NCAA College 20 22 24 25	Alabama W, 9-7 (11) Alabama L, 6-4 Alabama W, 20-15 Winthrop W, 14-6 at Kentucky W, 13-9 at Kentucky L, 9-3 Wofford W, 17-4 Charleston Southern W, 10-2 at Arkansas W, 3-2 at Arkansas W, 3-2 at Arkansas W, 5-0 at Arkansas W, 5-0 at Arkansas W, 5-2 Florida L, 3-2 Florida L, 5-2 Florida L, 5-2 Florida L, 3-1 vs. Ole Miss L, 3-1 vs. Ole Miss L, 3-1 vs. Auburn L, 3-1 vs. Auburn L, 3-1 at Coastal Carolina W, 4-3 at Coastal Carolina W, 10-2 Regional (Myrtle Beach, S.C.) at Coastal Carolina at Coastal Carolina W, 10-9 World Series (Omaha, Neb.) vs. Oklahoma vs. Oklahoma W, 3-2 (12) vs. Clemson
25 30 MAY 1 2 5 7 8 9 11 12 14 15 16 18 20 21 22 SEC Tournam 26 27 JUNE NCAA Region 4 5 6 NCAA Super 12 13 NCAA College 20 22 24 25 26	Alabama W, 9-7 (11) Alabama L, 6-4 Alabama W, 20-15 Winthrop W, 14-6 at Kentucky W, 13-9 at Kentucky L, 2-1 at Kentucky L, 9-3 Wofford W, 17-4 Charleston Southern W, 10-2 at Arkansas W, 3-2 at Arkansas W, 3-2 at Arkansas W, 5-3 Furman W, 11-6 Florida L, 5-2 Florida L, 3-2 Florida L, 3-2 Florida L, 3-2 Florida L, 3-2 Florida L, 3-1 (12) al (Columbia, S.C.) Bucknell Suburn L, 3-1 (12) al (Columbia, S.C.) Bucknell Wy.9-5 The Citadel W, 9-4 Virginia Tech W, 10-2 Regional (Myrtle Beach, S.C.) at Coastal Carolina W, 10-9 World Series (Omaha, Neb.) vs. Oklahoma L, 4-3 vs. Oklahoma

Omaha – that one name on the minds of 300-plus Division I schools, with dreams of a national championship. The opportunity to dog pile and be the last team standing after months of competition. Each season – teams fight, claw and battle to reach the pinnacle of college baseball. In this – the last season at Rosenblatt Stadium – South Carolina stood alone. With the index finger pointing No. 1, South Carolina's dream of a national title came true.

STOTATORA A

The 2010 South Carolina Gamecocks entered the year with a veteran corps returning both in the field and on the mound. Senior right-hander Blake Cooper and junior right-hander Sam Dyson anchored a pitching staff that returned 34 wins from the previous season. Add to that senior right-hander and captain Jay Brown, along with a solid group of newcomers in junior college transfers and freshmen and the Gamecocks looked to have one of the deepest pitching staffs in all of college baseball. Carolina's lineup also had a veteran presence with junior outfielder Whit Merrifield at the top of the order along with sophomore standout Jackie Bradley Jr. Up the middle defensively, the Gamecocks featured senior catcher and captain Kyle Enders along with senior shortstop Bobby Haney and junior second baseman Scott Wingo. A pair of newcomers, Adrian Morales at third base and Christian Walker at first base also figured in the mix, and there was reason of optimism in the locker room at Carolina Stadium.

Carolina opened the season with a series sweep of Duquesne. The Gamecocks earned victories of 10-3, 13-3 and 5-3 to start the season off with a 3-0 record. South Carolina was stellar on the mound as the pitching staff finished the opening weekend with a 3.00 ERA as well as 39 strikeouts in 27 innings pitched. Opening day starter Blake Cooper earned a win after five innings allowing two runs on three hits with seven strikeouts in the 10-3 victory.

The Gamecocks would go through a bit of adversity in the next couple of weekends though as the Gamecocks had losing weekends against ECU and Clemson. Despite the setbacks, the Gamecocks entered the middle of March focused on putting the series losses in the rearview mirror and looked forward knowing that the season is a marathon and not a sprint. In the middle of a two-game series with Valparaiso, Carolina junior right fielder Whit Merrifield set a school record, hitting safely in 26 consecutive games besting the previous record of 25 set by Greg Keatley.

The SEC season began at home for Carolina with the Gamecocks hosting SEC East rival Tennessee. In a sign of things to come, the Gamecocks battled and fought their way to three straight victories to sweep the Volunteers at Carolina Stadium. Carolina had wins of 4-2, 10-7 and 4-0, with game three highlighted by the pitching of Tyler Webb as he limited the Volunteers to one hit, a bunt single in the sixth inning by P.J. Polk, and tied a season-high with 5.2 innings pitched. Webb struck out six batters and walked three as well. Matt Price closed the game out with two perfect innings and three strikeouts to earn his first career save. For Webb's efforts, the Gamecock left-hander would earn SEC Freshman of the Week honors.

Riding high on an 11-game winning streak, the Gamecocks turned their attention to the road and took the weekend series against Auburn. Carolina returned home and took two of three games against Mississippi State. A 10-2 win over the Bulldogs saw Brady Thomas shine as the Gamecock designated hitter tallied a pair of two-run homers to back Blake Cooper, who pitched a season-high 8.1 innings in the win. Carolina would take the series in a 14-2 win over the Bulldogs on Easter Sunday. All nine starters reached base with eight of nine tallying at least one hit. Adrian Morales was 2-for-4 with a homer. Kyle Enders, Bobby Haney and Scott Wingo each had two hits. It was enough support for Matt Price, who entered the game in the fourth inning and shut down MSU until the ninth inning. Price allowed just two hits and struck out six batters to improve to 3-0 on the year.

Three up and three down, the Gamecock baseball team would take its show back on the road with a weekend tilt in Music City against Vanderbilt. Friday night Blake Cooper showed why he was the ace and among the top pitchers in the country as he bested Vandy right-hander Sonny Gray in a showdown of two of the top conference arms as the Gamecocks upended the Commodores 3-2. Following an 8-2 loss in game two, the Gamecocks looked to take the rubber game of the series as Jay Brown, Michael Roth and Matt Price combined to face the minimum on Sunday afternoon and recorded a two-hit shutout as the Gamecocks defeated Vanderbilt 2-0. With the victory, head coach Ray Tanner tallied 1,000 career victories.

Having won four consecutive series - the Gamecocks returned home for another weekend set in conference play - this time against the Ole Miss Rebels. The pitching matchup between Blake Cooper and Ole Miss starting pitcher Drew Pomeranz was everything as advertised as both staff aces put up zero after zero on the scoreboard through the night on a warm evening in Columbia, S.C. Pomeranz did not allow a hit until the sixth and Cooper retired 11 in a row at one point. Pomeranz left after seven innings allowing no runs on two hits with 10 strikeouts and four walks. It would be the eighth inning against the Rebels bullpen that would be when the Gamecocks made their move. Scott Wingo opened the frame with a leadoff walk against Ole Miss reliever Trent Rothlin. With reliever Brett Huber into the game, Whit Merrifield also walked to give the Gamecocks a pair of runners. Carolina then caught a break as Jackie Bradley Jr. laid down a sacrifice bunt with an errant throw by third baseman Zach Miller going past first baseman Miles Hamblin and allowing Wingo to score from second base. With Bradley on second and Merrifield on third with one out, the Rebels intentionally walked Nick Ebert to load the bases. Still with one out, Huber got the second out of the inning with a strikeout against Adam Matthews. However, it would be Adrian Morales that would strike with the key hit in the inning as he roped a double to right center clearing the bases and putting the Gamecocks ahead by four runs. Kyle Enders kept the momentum going as he tripled to right center then scoring Morales and giving the Gamecocks a 5-0 lead. That was enough for Cooper - who hurled a four-hit complete game shutout in the 5-0 victory. Cooper struck out a career-high 10 batters in the victory, his fifth complete game of his career but his first career complete game shutout. He allowed just four hits and one walk in the victory. He would pick up SEC Pitcher of the Week honors for his performance - the second straight week a Gamecock pitcher had earned the award.

Carolina followed up Cooper's masterpiece with a win on the next day to clinch the series vs. Ole Miss. Christian Walker's grand slam highlighted a seven-run second inning and starting pitcher Sam Dyson did not allow an earned run in 6.1 innings of work as South Carolina defeated Ole Miss 9-5.

The Gamecocks found success on the road in the next weekend with a series sweep of Georgia in Athens. Cooper improved to 8-0 on the year with a victory in the 11-4 win over Georgia on Friday night. Sophomore outfielder Jackie Bradley Jr. got it rolling this weekend vs. Georgia batting .538 (7-for-13) in the series with a homer, three RBI and five runs scored vs. the Bulldogs. Bradley reached base five times with four hits including a homer and a game-winning RBI single in the top of the seventh inning as South Carolina held on for an 8-7 victory over Georgia in game two of the doubleheader. His four hits was a season-high as well. For the third straight week – a Gamecock pitcher earned conference pitcher of the week honors. In a 5-0 complete game shutout, Dyson finished with 69 strikes out of 96 pitches and allowed just one runner from Georgia to get in scoring position in the seven-inning shutout. All 21 putouts by the Gamecock came from the diamond, as Dyson struck out five batters and recorded 14 ground ball outs. The win was the first complete game shutout of Dyson's career.

Gammerck Baxball

Things would get crazy the next week as Carolina hosted Alabama at Carolina Stadium. Brady Thomas connected with a two-out, two-run homer in the bottom of the 11th inning lifting South Carolina to a 9-7 victory over Alabama on Friday night. After falling on Saturday to the Crimson Tide, the Gamecocks won the rubber game over Alabama as South Carolina pounded out a season-high 25 hits setting a Carolina Stadium record for hits in a game with Kyle Enders driving in a career-high five runs on five hits and Brady Thomas batting 3-for-3 with four RBI as well as the Gamecocks defeated Alabama 20-15. Eight Gamecock players tallied multi-hit games. Enders became the first Gamecock player for the season to tally five hits in a game, a career-high for the senior catcher. He also hit his first home run of the season. Thomas' 3-for-3 day at the plate saw him tally his sixth home run of the year and second of the series. He also scored four runs on the afternoon. Whit Merrifield finished 3-for-4 with two runs scored and a RBI. Adam Matthews was 2-for-3 with two RBI with Evan Marzilli tallying two RBI with his first career home run. Jackie Bradley Jr. was 2-for-3 with a homer, three RBI and three runs scored.

With a 16-8 record in SEC play, the Gamecocks had two conference series left and headed to Fayetteville, Ark., with a three-game series against SEC-West leading Arkansas. The series proved to be one of the top weekends for the season as the Gamecocks swept the Razorbacks on their home turf at Baum Stadium. Jackie Bradley Jr.'s one-out double in the top of the seventh inning broke a 2-2 tie and Gamecock starting pitcher Blake Cooper allowed just two runs on three hits in seven innings of work to improve to 10-0 on the year as South Carolina defeated Arkansas 3-2 in the first game. After Cooper's outing, the Gamecocks got another solid start - this from Sam Dyson, who pitched a complete game shutout with the offense backed by a two-run homer by Brady Thomas as the Gamecocks defeated Arkansas 5-0 on Saturday afternoon to clinch the weekend series vs. the Razorbacks. Dyson had a tremendous outing as he limited the Razorbacks to just six hits and walked only two on the afternoon. He struck out eight batters and went to only three three-ball counts in the game. With two victories in the book, Carolina went for the sweep. Trailing 3-2, the Gamecocks made their move in the top of the eighth inning. With reliever Jordan Pratt into the game for Arkansas, leadoff hitter Scott Wingo drew a walk on four pitches. With a full count, Whit Merrifield drove a two-run homer to left center for his second homer of the game and 12th of the season giving the Gamecocks a one-run lead. The Gamecocks added some key insurance as Adrian Morales drove a solo homer to left center, his fifth of the season to give South Carolina a 5-3 lead. That was enough for freshman Matt Price, who handcuffed the Razorbacks in 1.1 innings of relief to pick up a save, his seventh of the season and second of the series. The series sweep set the stage for a weekend series vs. Florida with the winner claiming the SEC championship.

8,188 fans came out for game one at Carolina Stadium as Florida scored three runs in the third and fourth innings and three Gator relievers combined to limit the Gamecocks to just one run in the final 5.2 innings as Florida defeated South Carolina 3-2 in the series opener.

The buzz was still going strong in Columbia for game two as the Gamecocks honored the 2010 Senior Class before the contest. In addition, the Gamecocks saw one of their own perform at the highest level – not with a baseball – but with an electric guitar – as freshman outfielder Evan Marzilli showed his musical chops with a strong ballad of the National Anthem before the game. In front of a sellout crowd of 8,242 fans, the largest in Carolina Stadium history, Carolina and Florida stood at 2-2 entering the top of the seventh. The Gators made their move in the top of the seventh as Brian Johnson led off with a single. With pinch runner Bryson Smith into the game, Florida's Daniel Pigott set a down a sacrifice bunt. On the play, South Carolina starting pitcher Sam Dyson threw to second base but Smith beat the throw to the bag giving the Gators a pair of runners. After a sacrifice bunt by Ben McMahan, Dyson battled for Carolina as he struck out Tyler Thompson to get the second out of the inning. With runners still in scoring position and two outs, Adams connected on a 1-1 pitch with a double to the gap in right center scoring both runners and giving the Gators a two-run cushion. That lead was extended to 5-2 in the ninth inning as Adams again delivered with two outs with a RBI single to right field scoring McMahan, who reached base earlier on a Gamecock error. Florida would then claim the championship for the Southeastern Conference as Kevin Chapman worked the final 1.2 innings and closed out the Gators 5-2 win.

Although Carolina did not win the SEC championship, the squad bounced back in the final regular season game of the year with an 11-6 win over Florida in the series finale. Jackie Bradley Jr. hit a grand slam home run and Adam Matthews tallied three hits and homered for the second straight day. The win showed tremendous resolve for Carolina, as the Gamecocks and Florida showed why they were the top two teams in the conference. With the SEC title in the background, Carolina set its attention toward the ultimate goal – a trip to Omaha and a chance to play for a national championship.

NCAA REGIONAL RECAP

Following a disappointing 0-2 finish at the SEC Tournament, the Gamecocks went back to work in Columbia. Going back to the basics, Carolina worked on fundamentals and reestablishing what helped bring the team one game within an SEC championship in the regular season. With a renewed set of confidence and excitement in the air, the Gamecock baseball program hosted one of the 16-team NCAA regionals that featured No. 2 seed Virginia Tech, No. 3 seed The Citadel and No. 4 seed Bucknell.

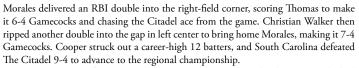
In game one, Bucknell got of to a fast start and broke out to a 5-1 lead heading into the bottom of the sixth inning. The Gamecocks would cut the Bison lead in half with a two-out rally in the sixth. A one-out double from Adrian Morales set the table, for Evan Marzilli to hit a HR over the right-field wall to bring in two runs and reduce the deficit to 5-3. The Carolina offense finally exploded in the eighth inning. Bradley put South Carolina on top for the first time all night with one swing of the bat, launching a home run just over the left-field wall to score Merrifield in the bottom of the eighth, giving the Gamecocks a 6-5 lead. Morales blasted a three-run homer to left to give the Gamecocks a 9-5 lead they would not relinquish as Michael Roth would retire the side in order in the ninth.

In the winner's bracket, it would be an All-Palmetto State affair in game two with the Gamecocks meeting The Citadel on a hot Saturday evening at Carolina Stadium. The contest featured two of the top pitchers in the country with Blake Cooper on the mound for Carolina and The Citadel going with junior right-hander Asher Wojciechowski. The Bulldogs held a 4-2 advantage but South Carolina finally got to Wojciechowski in the seventh inning. With one out, head coach Ray Tanner elected to go with left-handed pinch-hitter Evan Marzilli and the freshman came through in a big way, lacing a base hit to right field to plate Haney and Wingo, tying the game at 4-4. Then, with two outs, Thomas singled up the middle, moving Marzilli to third. Thomas would then try to force a balk by taking off early from first, but Wojciechowski never flinched as the Carolina catcher took second without a throw. Clearly rattled at that point, a subsequent Wojciechowski pitch slipped out of his hand and sailed to the backstop, allowing Marzilli to score from third to give Carolina a 5-4 lead.

2010 NATIONAL CHAMPIONS - RECAP

Overall:
Non-Conference Record:
SEC Record: (denotes conf. games only) 21-9
At Home:
On Road:17-7
Neutral:7-3
At Home (SEC):10-5
On Road (SEC):11-4
At Home (Non-Conference):20-1
On Road (Non-Conference):6-3
Neutral Site (Non-Conference):7-3
In Extra Inning Games:
Vs. Top 25 Teams:
In February:
In March:
In April:
In May:
In June:
Playing a day game:
Playing a night game:
In one-run game:
In two-run game:
In games decided by three runs or less:21-12
In five + run game:
When Scoring First:
When Opponent Scores First:
When Leading Entering the 7th Inn.:41-1
When Trailing Entering the 7th Inn.:6-12
When Tied Entering the 7th Inn.:7-3
When Scoring 10+ Runs:23-0
When Allowing 10+ Runs:1-2
When Scoring 5 runs or less:17-13
When Allowing 5 runs or less:
When out-hitting opponent:45-5
When matching opponent with hits:
When out-hit by opponent:4-8
When hitting at least one home run:40-9
vs. Starting LHP:20-7
vs. Starting RHP:34-9
On Monday:1-0
On Tuesday:9-0
On Wednesday:7-1
On Thursday:1-2
On Friday:
On Saturday:12-5
On Sunday:11-6
Wearing white uniforms/black trim:2-3
Wearing white pinstripes/garnet trim:16-0
Wearing white uniforms/garnet trim:
Wearing black jersey/white:
Wearing black jersey/grey:1-1
Wearing black jersey/grey:
Wearing black jersey/grey:1-1

2010 NATIONAL CHAMPIONS - RECAP



One win away from a trip to the NCAA super regionals, the Gamecocks had one team left to defeat – Virgina Tech, who staved off elimination against The Citadel. Virginia Tech struck first. A walk to Michael Seaborn brought up Steve Domecus, who launched his 13th home run of the season to give the Hokies an early 2-0 lead.

The Gamecocks got on the board in the fourth when Brady Thomas and Christian Walker both laced doubles, with the latter scoring the former to cut the deficit to 2-1. An inning later, the Gamecocks would add another to tie the score on Jackie Bradley Jr.'s RBI sacrifice fly.

As had been their custom during this regional, South Carolina broke it open in the late innings. For it was the sixth inning this time, after first baseman Christian Walker and Kyle Enders delivered back-to-back singles, a Bobby Haney fly ball advanced Walker to third and brought up second baseman Scott Wingo with two outs. The junior delivered his first RBI in a month as he drove a 2-2 pitch into right field, scoring Walker to give the Gamecocks a 3-2 lead. But they were not done. Marzilli ripped his third hit of the night (a career high) to score Enders, and Wingo came across after Whit Merrifield delivered an RBI single of his own to make it 5-2 and end Virginia Tech starter Matthew Price's night on the mound.

But a new pitcher for the Hokies would receive a rude welcome from Bradley as he roped the third pitch he saw over the right-field wall to blow the game wide open, scoring Marzilli and Merrifield to make it 8-2 and energize the Carolina Stadium crowd of 6,233. While Jose Mata kept Virginia Tech at bay, the Gamecocks would tack on two more runs in the seventh and eighth innings. Mata would then work a scoreless eighth, while Michael Roth shut the door with a perfect ninth to clinch the regional championship for Carolina.

Six Gamecocks were named to the All-Tournament team for the 2010 NCAA Regional - C Kyle Enders, 3B Adrian Morales, OF Jackie Bradley Jr., OF Evan Marzilli, DH Brady Thomas and P Blake Cooper.

Adrian Morales was the NCAA Regional MVP along with earning All-Tournament team honors. Morales hit a homer in all three games of the Regional and finished the weekend batting .500 (7-for-14) with five runs scored, and seven RBI as well.

NCAA SUPER REGIONAL RECAP

Down to the final 16 teams in the country, the Gamecocks headed east for a NCAA Super Regional showdown with the No. 4 national seed, Coastal Carolina. It was hot and humid as BB&T Coastal Field filled up with both Gamecock and Chanticleer fans in the statnds to see both teams battle with a trip to Omaha on the line.

Carolina sent ace Blake Cooper to the mound with Coastal going with lefthander Matt Rein. South Carolina jumped on Coastal early with three runs in the top of the first inning. Whit Merrifield reached base with one out on a throwing error by Rein. Rein then struggled with control as he walked Jackie Bradley Jr. and hit Adrian Morales to load the bases with one out. Christian Walker delivered for South Carolina as he smacked a two-run single to left field giving the Gamecocks the lead. After a walk to Adam Matthews loaded the bases a second time, Kyle Enders drove in Morales with a RBI sacrifice fly to right field to put South Carolina ahead 3-0.South Carolina extended the lead to 4-0 in the top of the second inning, with one out and the bags full, Jackie Bradley Jr. walked to score Haney.

Coastal cut that lead in half in the bottom of the second inning on a two-run homer from Daniel Bowman. The Chanticleers crept to within a run in the bottom of the fourth on the back of three consecutive hits from Tommy LaStella, Jose Iglesias and Chance Gilmore. Gilmore's RBI bloop single to left field would score La Stella.

With South Carolina leading 4-3 heading into the fifth inning, the game became an intense, emotional affair as both teams pitchers battled to keep each other's offense in check. Coastal loaded the bases with one out in the sixth inning only to see Cooper get out of the jam on a double play ball that deflected off his glove and back to second baseman Scott Wingo who tagged the base at second and threw to first just nabbing Daniel Bowman and keeping the Gamecocks ahead by a run. The next moment of truth came in the eighth inning as Coastal had loaded the bases with no outs. Enter, Gamecock closer Matt Price, who battled, as he struck out Chance Gilmore swinging, got Taylor Motter on a called third strike and ended the frame with getting Bowman to ground out back to him to keep the Chanticleers from tying up the game. Coastal looked to make a score in the ninth inning off of reliever Matt Price. With one out, Adam Rice worked Price to a full count and drew a walk to give CCU a base runner. With two outs and Rice still on first base, Rico Noel just got a handle of a Price pitch and beat out an infield single that was down the third base line to put a pair of runners on base for Coastal. Price kept battling though and preserved the Gamecock victory as Tommy La Stella flew out to center field giving the Gamecocks a 4-3 victory.

With temperatures in the 90's and the heat index in triple digits, the Gamecocks and Chanticleers faced off again in game two of the super regional. Unlike the previous game, both squads would show off the offense in a back and forth affair that kept the fans on the edge of their seats. Rico Noel gave Coastal Carolina a 1-0 lead in the top of the first inning with a solo home run off of starter Sam Dyson. South Carolina answered though in the bottom half and scored twice to take a 2-1 lead. Evan Marzilli led off with a double to left center. With Merrifield on second base, the Gamecocks scored their second run as Jackie Bradley Jr. extended his hitting streak to 16 games with a double over left fielder Chance Gilmore.

Sammers Barbal

CCU regained the lead in the top of the second inning batting around to score four runs and take a 5-2 lead. Taylor Motter tied the game as he stroked a one-out solo homer to left field, his 12th home run of the year.

South Carolina fought back and tied the game at 5-5 in the bottom of the third with three runs and took advantage of a pair of Chanticleer errors in the process. All the scoring came with two outs as Morales drew a walk and Christian Walker reached base on third baseman Scott Woodward's fielding error. Adam Matthews delivered for the Gamecocks as he roped a RBI double down the left field line that plated home Morales with Walker also scoring. Carolina then tied it on Kyle Enders' RBI single up the middle.

Coastal regained the lead in the top of the fourth with a single run. With two outs and Rich Witten on second base, the Chanticleers caught their own breaks with a hit by pitch to Rico Noel followed by consecutive walks to Tommy La Stella as well as Jose Iglesias that plated home Witten. That lead was extended in the top of the sixth to 7-5 as Adam Rice led off with a single and with two outs scored on Tommy La Stella's RBI single to right field.

South Carolina answered in the bottom half of the sixth to tie the game at 7-7. Bobby Haney drew a leadoff walk and after Scott Wingo's sacrifice bunt would score on pinch hitter Nick Ebert's RBI base hit to right center. With two outs and runners on the corners, pinch-runner Robert Beary scored as a throwing error by third baseman Scott Woodward allowed the Gamecocks to even the game.

CCU struck again in the top of the seventh inning as Bowman launched a twoout solo home run to left field that gave Coastal an 8-7 lead. They would increase the advantage to 9-7 in the top of the eighth as Scott Woodward reached base with one out, and later score on Jose Iglesias' RBI base hit to left field. With the Gamecocks trailing by a pair of runs in the eighth, South Carolina mounted a two-out rally against Coastal closer Austin Fleet with a walk to Jackie Bradley Jr. and a double by Adrian Morales. That set the stage for Christian Walker, who after taking a pair of strikes and a ball, launched his seventh home run of the season giving the Gamecocks a one-run lead. With Gamecock reliever Matt Price on the mound, Carolina closed the game, as Price retired all three batters he faced including a ground out by Rich Witten to end the game and setting off a dog pile on the mound by the Gamecock players.

COLLEGE WORLD SERIES RECAP

South Carolina headed to the College World Series for the ninth time in school history. After arriving in Omaha, the Gamecocks immediately made a special trip to Rosenblatt Stadium before heading to the team hotel, just to get a glimpse at the setting where college baseball's national championship would be crowned.

Eight teams with four on each side of the bracket would do battle with one emerging as champion. Carolina's bracket featured Big 12 contender Oklahoma, No. 1 national seed Arizona State and Palmetto State rival Clemson.

OKLAHOMA (4) SOUTH CAROLINA (3)

The Gamecocks would open up CWS play vs. the Sooners. It was a wild day at Rosenblatt Stadium as the start time was delayed four hours and 15 minutes by rain with an additional two hour and one minute delay just before the start of the bottom of the sixth inning as well. Oklahoma broke ahead 1-0 in the bottom of the first inning. Chris Ellison led off with a single and was sacrificed over to second base. With two outs and Ellison still on second, the Sooners grabbed the lead on a RBI single to right center by Tyler Ogle. Carolina struck back quickly to tie it at 1-1 in the top of the second inning as Christian Walker led off with a solo home run to left center, his eighth homer of the year. Walker crushed a 1-0 pitch from Rocha for his second consecutive home run in as many at bats. The Sooners reclaimed the lead in the bottom of the second with Caleb Bushyhead delivering a solo home run to right field, his sixth round tripper of the year as Oklahoma went back ahead 2-1 on the Gamecocks. Carolina again answered with a home run as Jackie Bradley Jr. tagged his 12th homer of the season to right field knotting the game at two apiece in the top of the fourth. Oklahoma would again reclaim the lead with a single run in the bottom of the fourth inning. Cody Reine opened the frame with a single and was sacrificed over. With two outs and Reine on second base, Bushyhead drove in his second run of the game with a RBI single down the right field line. Trailing 3-2 in the top of the eighth inning, South Carolina looked to tie the game up loading the bases with a one-out single by Whit Merrifield and a pair of two-out walks to Adrian Morales and Christian Walker. Oklahoma reliever Jeremy Erben was able to get out of the jam though as Brady Thomas lined a hard shot into right field that was corralled by Cody Reine. Oklahoma got some important insurance in the bottom of the eighth on Bucechele's solo home run to take a two-run lead. Carolina again battled in the top of the ninth as Kyle Enders singled to left field followed by a base hit to right field by pinch hitter Robert Beary. With one out, the Gamecocks then loaded the bases on a walk to Evan Marzilli. Oklahoma

reliever Ryan Duke got the second out of the inning with Whit Merrifield popping up to Buechele in follow territory right near third base. Down to its final out, Carolina's Jackie Bradley Jr. walked on four pitches scoring Enders and cutting the Sooners lead to just one run. Duke however stayed composed and was able to get Adrian Morales to fly out to center field ending the game and giving Oklahoma the victory.

SOUTH CAROLINA (11) ARIZONA STATE (4)

With their backs against the wall, the Gamecocks returned to the field in an elimination game against No. 1 national seed Arizona State. South Carolina pounded out eight runs on eight hits in the bottom of the second inning and starting pitcher Sam Dyson had a quality start with 7.1 innings of work as the Gamecocks defeated Arizona State 11-4.

The big frame for South Carolina was the second inning as the Gamecock bats struck for eight hits, the most hits in an inning for Carolina this year as South Carolina broke ahead 8-0 on Arizona State. Adrian Morales and Kyle Enders each singled to start things off for Carolina. With both runners on first and second base and one out, Scott Wingo drove a RBI double down the left field line scoring both Morales and Enders. It marked Wingo's first multi-RBI game since April 30 vs. Alabama. After an Evan Marzilli single, Whit Merrifield knocked a RBI single over the first baseman's head allowing Wingo to score and increasing Carolina's lead to 3-0. Jackie Bradley Jr. had the big hit in the inning then as he drove a three-run homer to left center for his team-leading 13th round tripper of the year and his second of the College World Series. That wouldn't be the only home run of the inning though as Morales connected with a two-run blast to left field off the foul pole giving Carolina the eight-run cushion. That home run was also Morales' second hit of the inning and his ninth home run of the year.

Carolina increased the advantage to 10-0 in the third inning. Bobby Haney led off with a double followed by a walk to Wingo and Marzilli reaching on a hit by pitch. With one out, the Gamecocks scored as Bradley also reached base on a hit by pitch that scored Wingo. That was followed up by a walk to Christian Walker scoring Marzilli.

All nine position starters reached base at least once with eight of nine tallying at least one hit.

SOUTH CAROLINA (3) OKLAHOMA (2) (12 innings)

Having survived one elimination contest, the Gamecocks earned the right to face Oklahoma for a second time in another match-up that would send the loser home with the winner surviving another day. Just like the previous game, both South Carolina and Oklahoma battled each other to the fullest with neither team being able to muster much offense.

Both Gamecock starting pitcher Blake Cooper and Oklahoma starter Zach Neal had quality starts and kept each of their respective teams in position to win the game. Cooper worked 5.2 innings allowing just one run on four hits with six strikeouts and two walks. Neal lasted seven-plus inning and yielded one run on five hits with seven strikeouts and a walk.

It was a dramatic night at Rosenblatt Stadium with both teams battling back and forth with the result in question until the final play. After Oklahoma took a 2-1 lead in the top of the 12th on a solo home run by Tyler Ogle, the Gamecocks made their move as Robert Beary singled to open the frame and give the Gamecocks the tying run on the base paths. With two outs and Beary on second base in scoring position, Jackie Bradley Jr. battled Oklahoma closer Ryan Duke to a full count before lacing a RBI single past Oklahoma's diving first baseman Cameron Seitzer to score Beary and tie the game. Jeffery Jones then walked moving Bradley into scoring position setting the stage for Brady Thomas, who roped the first pitch he saw from Duke up the middle for a RBI single to win the game and setting off a celebration among the Gamecock players on the field.

Down to the final strike and possibly the end of the season, the Gamecocks earned a 3-2 win over Oklahoma to advance to the final four teams at the 2010 College World Series. Carolina's next opponent – a team from right down the road in the state – Clemson.

SOUTH CAROLINA (5) CLEMSON (1)

South Carolina – Clemson – One of college baseball's greatest rivalries on the national stage with the winner getting a shot at a national championship. The path for Carolina was simple – win two or go home with the Tigers just needing one game to advance to play for the title.

With starting pitchers Blake Cooper and Sam Dyson both unavailable, Carolina turned to an unlikely pitcher to face Clemson. Left-handed reliever Michael Roth received the ball for the next game against the Tigers – his first start of the season.

In what could only be described as "the game of his life", Roth controlled Clemson from the get go and kept them off base for pretty much the entire contest as he hurled a three-hit complete game and was backed by an offense that included a home run by Kyle Enders and two RBI by Jackie Bradley Jr. as South Carolina defeated Clemson 5-1 to force one more game between the two schools. Roth was masterful throughout the evening as he limited the Tigers to just one double and a pair of singles. Roth, making only his third start of his career, went the distance and allowed just one

2010 NATIONAL CHAMPIONS - RECAP

run while striking out four batters and walking just one. Along with the four strikeouts, he had 16 ground ball outs and six fly outs. He is now 2-1 on the year.

The Gamecocks broke ahead 1-0 in the top of the first inning. Evan Marzilli led off with a double down the left field line and with one out scored on Jackie Bradley Jr.'s RBI groundout to the shortstop. That lead increased to 2-0 in the second inning as Brady Thomas led off with a double of his own and scored on Adrian Morales' RBI single to right field. It was pushed to 3-0 in the top of the third as Marzilli drew a walk and after stealing second base, scored on Bradley's RBI double to the gap in left center.

Clemson got on the scoreboard in the bottom of the third inning to cut Carolina's lead to 3-1 as Richie Shaffer doubled to open the frame and with one out scored on a passed ball issued by catcher Kyle Enders. South Carolina reclaimed a three-run cushion in the top of the fourth inning as Enders launched a two-out solo homer to left field, his third round tripper of the year giving Carolina a 4-1 advantage. After a scoreless fifth inning, Enders drove in his second run of the game with a two-out RBI base hit in the top of the sixth to score Thomas and extend the lead to 5-1 against the Tigers. Clemson's looked to rally in the eighth inning but could not get on the scoreboard again vs. Roth. With two runners on and one out, Roth induced a fielder's choice and then a fly out to hold the Tigers at bay.

The Gamecocks played with heavy hearts that evening as one of the team's biggest fans – seven-year old Bayler Teal – had lost his battle with cancer the night before. Many players, including Roth, sported the letters BT – in honor of Bayler – on their ball cap.

SOUTH CAROLINA (4) CLEMSON (3)

Drama – suspense – just a couple of ways to describe the College World Series for the Gamecocks. It would be more the same in the next contest, as South Carolina and Clemson fought toe to toe to earn the right to face UCLA in the CWS championship finals. South Carolina broke ahead 1-0 in the bottom of the first inning. Three consecutive singles by Evan Marzilli, Whit Merrifield and Jackie Bradley Jr. put the Gamecocks in position to score. Harman limited the damage though as he induced Christian Walker into a 4-6-3 double play that scored Marzilli.

Clemson would tie the game 1-1 in the top of the third inning. Will Lamb reached base on a hit by pitch and advanced to third on Mike Freeman's single to right center. Lamb scored on a RBI fielder's choice off the bat of Schaus. Dyson would limit the damage for Carolina as well though as he struck out John Hinson swinging with two runners on to maintain the tie. Carolina regained the lead at 2-1 in the bottom of the fourth inning on a solo home run from Walker, his ninth of the season and third of the NCAA Tournament. Walker crushed a 2-2 pitch from Harman over the wall in left center to give the Gamecocks a one-run lead. Clemson tied it at 2-2 in the seventh inning as the Tigers scored after a fielder's choice on a throwing error by second baseman Scott Wingo.

A see-saw affair saw the Gamecocks and Tigers knotted at two apiece heading into the bottom of the seventh inning. That's when Carolina made its final move as Evan Marzilli reached base with one out on a hit by pitch against Clemson starter Casey Harman. With Alex Frederick on in relief for Clemson, Whit Merrifield struck out swinging. However, on the play, Marzilli stole second base and advanced on a throwing error by Clemson catcher Spencer Kieboom. With Marzilli in scoring position, Clemson elected to intentionally walk Jackie Bradley Jr. that brought Christina Walker up to the plate. On Frederick's 3-1 pitch, Walker roped a RBI single to left center scoring Marzilli and giving the Gamecocks a one-run lead. That was followed up by a RBI base hit by Adrian Morales scoring Bradley and putting the Gamecocks ahead 4-2. With Carolina ahead by two runs, the Tigers mounted a rally as John Hinson reached base on a triple to right after both Merrifield and Wingo collided going for the ball. Hinson would then score on Brad Miller's RBI ground out to bring the Tigers back within a run. Clemson mounted one final rally in the top of the ninth as Mike Freeman reached base with two outs on a single up the middle. But Matt Price kept the game in check and was able to get Jeff Schaus to ground out on a sharp ground ball to first baseman Christian Walker preserving a victory for the Gamecocks.

Just a few months before this game – Clemson had edged out the Gamecocks 2-1 in a weekend series. With a pair of victories in Omaha, the Gamecocks came out on top in 2010 with a 3-2 edge in wins over the Tigers. Most important – the Gamecocks survived and advanced to face UCLA in the championship series.

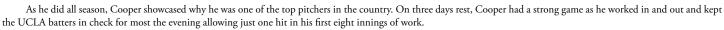
SOUTH CAROLINA (7) UCLA (1)

Heading into the championship series, South Carolina and UCLA had only one previous meeting in each school's history, when the Bruins defeated the Gamecocks on March 23, 1972, 10-4 in a tournament in Riverside, Calif.

The scenario was a little bit different now though – as a champion would be crowned – in this the final series to be played at historic Rosenblatt Stadium.

For game one, South Carolina would send senior right-hander Blake Cooper to the hill. Cooper is 12-2 on the year with a 2.86 ERA with a team-high 129.0 innings pitched. He has 116 strikeouts to just 38 walks. In the postseason, Cooper owns a 2-1 record with a 2.52 ERA in 25 innings pitched. He faces off against UCLA sophomore right-hander Gerrit Cole (11-3, 3.26 ERA).

2010 NATIONAL CHAMPIONS - RECAP



While Cooper masterfully set down the UCLA offense, the Gamecocks started strong out of the gates with the bats breaking out to a 2-0 lead in the top of the first inning. Jackie Bradley Jr. bunted for a base hit with two outs followed by a single to left center by Christian Walker. Bradley scored Carolina's first run as Brady Thomas hit a check swing base hit down the left field line. The Gamecocks were then able to take advantage of a UCLA miscue as a ground ball off the bat of Adrian Morales went through the legs of second baseman Cody Regis allowing Walker to score. Carolina increased the lead to 3-0 in the top of the second as Scott Wingo tripled down the left field line with one out and scored on Evan Marzilli's RBI base hit to right field. It would then be extended to 5-0 in the top of the third as Haney delivered with a two-out RBI single that scored both Morales and Thomas.

Carolina added single runs in the fifth and eighth innings. Haney drove in his third run with a sacrifice fly RBI to score Morales and Merrifield collected a two-out RBI single in the eighth that plated home Wingo. UCLA completed the scoring in the ninth inning with a run as they loaded the bases with no outs and scored on a double play ball off the bat of Trevor Brown.

Cooper handed the ball off to John Taylor in the ninth inning, who got the final three outs of the game to preserve the win. Final score – South Carolina 7, UCLA 1. Cooper improved to 13-2 on the year and earned his 34th career victory at South Carolina, tying him for fourth all-time in school history. Most important – he had brought his team one step closer to a national title!

SOUTH CAROLINA (2) UCLA (1) (11 INN.)

The dream began in August – fall workouts – skill work – offseason strength and conditioning - all the blood, sweat and tears – all the hard work – for this one chance – to be crowned – NATIONAL CHAMPION. With that dream so close – but yet so far – head coach Ray Tanner and the Gamecocks rolled the dice again – sending left-hander Michael Roth out to start his second game of the College World Series.

Roth and UCLA's Rob Rasmussen locked up in tight duel as neither offense could muster much against the pair of left-handers. It would be UCLA that would break a scoreless tie with a run in the fifth inning. Trevor Brown led off with an infield single, moved to second on a sacrifice bunt and scored on Niko Gallego's RBI single to left.

Still trailing by a run, the Gamecocks finally tied the score in the bottom of eighth. Pinch-hitter Brady Thomas led off the frame with a solid single to center. Pinch-runner Robert Beary went to second on a ground out and scored when Bobby Haney's grounder ended up in right field after being misplayed by UCLA first baseman Dean Espy and eluding second baseman Cody Regis.


Deadlocked at 1-1, Carolina went back to the bullpen with right-hander Matt Price. Similar to his previous outings in the postseason, Price showed why he was one of the most dominant closers in the game as he kept the Bruins in check, not allowing one runner to cross the plate for UCLA. With the bases loaded and two outs in the ninth, Price got his biggest out of the game with a strikeout against Niko Gallego that set off a thundering applause among the 24,000-plus fans in Rosenblatt Stadium.

With Price giving the Gamecocks momentum, Carolina looked to end the game in the bottom of the 11th inning. Scott Wingo battled UCLA closer Dan Klein to a full count and earned a walk. Carolina then caught a break as a passed ball allowed Wingo to reach second base and get into scoring position with no outs. He would get 90 feet closer then as Evan Marzilli layed down a perfect sacrifice bunt putting Wingo at third base and bringing the fans to their feet.

With a 2-0 count, Whit Merrifield stood in the batter's box and laced a RBI single to right field scoring Wingo and clinching the national championship.

DREAMS DO COME TRUE - NATIONAL CHAMPIONS!

	2010 Roster		17	Jose Mata	RHP	34	Jordan Propst	RHP
3	Adrian Morales	INF	18	Kyle Enders	С	36	Brady Thomas	С
4	Robert Beary	OF/C	19	Jackie Bradley Jr.	OF	37	Jay Brown	RHP
5	Whit Merrifield	OF	20	Sam Dyson	RHP	38	Tyler Webb	LHP
6	Jeffery Jones	1B	21	Greg Harrison	RHP	39	Patrick Sullivan	RHP
7	Richard Royal	С	22	Matt Price	RHP	42	Parker Bangs	RHP/UT
8	Scott Wingo	INF	23	Bobby Haney	INF	44	Colby Holmes	RHP
9	Steven Neff	LHP/OF	24	Brison Celek	C/1B	47	Nick Ebert	1B
10	Anthony Iacomini	INF	26	Adam Matthews	OF			
12	Jimmy Revan	LHP	27	Blake Cooper	RHP	Head	Coach: Ray Tanner	
13	Christian Walker	1B/3B	29	Michael Roth	1B/LHP	Associ	iate Head Coach: Ch	ad Holbrook
14	John Taylor	RHP	31	Evan Marzilli	OF	Assista	ant Coach: Mark Ca	lvi
15	Nolan Belcher	LHP	32	Ethan Carter	RHP	Assist	ant Coach: Sammy H	Esposito
16	Austin Ashmore	OF	33	Alex Burrell	LHP			-



2010, 2011 NATIONAL CHAMPIONS • 11-TIME COLLEGE WORLD SERIES PARTICIPANT

South Carolina 9, Bucknell 5 June 4, 2010

Bucknell	AB	R	Н	RBI	BB	so
Allen, ss	5	0	0	0	0	1
LaRosa, c	4	0	0	0	0	1
Yoder, 2b	3	2	1	1	1	0
Brouse, rf	3	2	2	0	0	1
Shribman, 1b	4	1	1	1	0	2
Donato, cf	4	0	1	0	0	0
Constable, lf	3	0	1	1	1	1
Lamore, dh	3	0	0	0	0	2
Clark, ph	1	0	0	0	0	1
Totals	34	5	6	3	2	12
S. Carolina	AB	R	н	RBI	BB	so
Marzilli, rf	3	1	2	2	0	1
Bangs, ph	1	0	0	0	0	1
Roth, p	1	0	0	0	0	1
Merrifield, 3b	3	1	2	1	1	0
Bradley Jr., cf	3	1	1	2	2	0
Walker, 1b	5	0	0	0	0	0
Matthews, lf	3	2	2	0	2	0
Thomas, c	3	0	0	0	0	0
Enders, c	1	0	0	0	1	0
Jones, dh	3	0	1	0	0	0
Wingo, ph/s	s 1	1	1	0	0	0
Morales, 2b	5	2	3	3	0	1
Haney, ss	3	1	1	0	0	1
Beary, ph/rf	1	0	1	1	0	0
Totals	36	9	14	9	6	5
D 1 11	000	202	000	Ę	(0
Bucknell	000	203	000	5	6	0
SC	000	102	15X	9	14	3

E - Merrifield; Thomas; Wingo. DP - BU 1. LOB -BU 5; SC 13. 2B - Shritbman; Merrifield; Morales. HR - Yoder; Marzilli; Bradley; Morales. HBP - Brouse; Marzilli; Merrifield; Wingo. SF - Beary. SB - Brouse; Matthews; Morales.

Bucknell	IP	н	R	ER	BB	К
Seeley	5.2	9	3	3	2	2
Ebner	1.0	2	1	1	2	1
Carlin	1.0	3	5	5	2	1
Hart	0.1	0	0	0	0	1
S. Carolina	IP	Н	R	ER	BB	К
Dyson	5.0	4	4	3	2	7
Mata	0.2	2	1	0	0	0
Roth	3.1	0	0	0	0	5

Win - Roth. Loss - Carlin.

WP - Dyson. HBP - by Seeley (Marzilli); by Seeley (Merrifield); by Dyson (Brouse); by Carlin (Wingo). BK - Seeley. Time: 2:58. Attendance: 6,712



S. Carolina	AB	R	н	RBI	BB	so
Merrifield, rf	5	0	1	0	0	3
Matthews, lf	2	0	0	0	1	2
Marzilli, ph	/lf 2	1	1	2	0	0
Bradley Jr., cf	5	0	1	0	0	0
Thomas, dh	5	3	2	0	0	2
Morales, 3b	4	2	3	3	0	1
Walker, 1B	5	0	2	1	0	0
Enders, c	5	1	2	2	0	3
Haney, ss	5	1	2	2	0	3
Wingo, 2b	3	1	1	0	0	2
Totals	41	9	14	8	1	14
The Citadel	AB	R	Н	RBI	BB	so
Orvin, cf	5	0	1	0	0	2
Felder, dh	4	1	0	0	0	4
Simonelli, rf	3	2	1	0	1	1
Altman, 2b	3	1	3	3	0	0
Mackert, 1b	3	0	0	0	1	2
Jordan, ss	4	0	2	1	0	1
Greene, 3b	3	0	0	0	1	1
Richards, c	4	0	0	0	0	2
Ladd, lf	4	0	0	0	0	1
Totals	33	4	7	4	3	14
SC	020	000	502	9	14	1
CIT	000	130	000	4	7	1

E - Enders; Jordan. DP - SC 2. LOB - SC 8; CIT6. 2B - Morales; Walker; Enders. HR - Morales; Enders; Altman. SB - Thomas. CS - Morales; Orvin.

S. Carolina	IP	Н	R	ER	BB	K	
Cooper	7.1	6	4	0	3	12	
Price	1.2	1	0	0	0	2	
		_			_		
The Citadel	IP	Н	R	ER	BB	К	
The Citadel Wojciechowski		н 9	R 7	ER 7	BB 1	K 11	
			R 7 0	ER 7 0	BB 1 0		

Win - Cooper. Loss - Wojciechowski. Save - Price. WP - Wojciechowski (3). HBP - by Cooper (Altman); by Wojciechowski (Wingo); by Wojciechowski (Morales). BK - Wojciechowski. PB - Enders; Richards. Time - 2:45. Attendance - 7,418.



2010 NATIONAL CHAMPIONS - POSTSEASON BOX SCORES

South Carolina 9, The Citadel 4 June 5, 2010

South Carolina 10, Virginia Tech 2 June 6, 2010

S. Carolina	AB	R	н	RBI	BB	so
Marzilli, lf	5	2	3	1	0	2
Merrifield, rf	5	2	2	1	0	0
Bradley Jr., cf	3	1	1	4	1	0
Thomas, dh	5	1	1	0	0	1
Morales, 3b	5	1	1	1	0	1
Walker, 1b	5	1	3	1	0	0
Enders, c	4	1	2	0	0	0
Haney, ss	5	0	0	0	0	2
Wingo, 2b	4	1	1	1	0	0
Totals	41	10	14	9	1	6
Virginia Tech	AB	R	Н	RBI	BB	SO
Ryan, cf	4	0	0	0	0	0
Seaborn, 2b	3	1	1	0	1	1
Domecus, dh	4	1	2	2	0	0
Wates, 1b	4	0	1	0	0	0
Shaban, 3b	4	0	0	0	0	2
Sosnoskie, B., lf	4	0	1	0	0	0
Rash, rf	4	0	0	0	0	2
Sosnoskie, A., c	3	0	1	0	0	1
Zimmerman, ss	2	0	0	0	0	1
Blow, ph	1	0	0	0	0	0
Balisteri, ss	0	0	0	0	0	0
Totals	33	2	6	2	1	7
SC	000	116	110	10	14	1
VT	200	000	000	2	6	4
V I	200	000	000	2	0	4

E - Walker; Seaborn; Shaban; Balisteri (2). DP - SC 1; VT 1. LOB - SC 8; VT 5. 2B - Marzilli; Thomas; Walker. HR - Bradley; Morales; Domecus. HBP - Enders; Wingo. SF - Bradley.

S. Carolina	IP	Н	R	ER	BB	К
Brown	3.2	4	2	2	1	1
Mata	4.1	2	0	0	0	5
Roth	1.0	0	0	0	0	1
Virginia Tech	IP	Н	R	ER	BB	K
Virginia Tech Price	IP 5.2	H 11	R 7	ER 7	BB 0	К 3
U U			R 7 2	ER 7 2		

Win - Mata. Loss - Price.

WP - Price. HBP - by Price (Wingo); by Rowen (Enders). BK - Rowen. Time - 2:41. Attendance -6,233



2010 NATIONAL CHAMPIONS - POSTSEASON BOX SCORES

South Carolina 4, Coastal Carolina 3 June 12, 2010


S. Carolina	AB	R	н	RBI	BB	so	
Marzilli, lf	4	0	1	0	1	1	
Merrifield, rf	5	1	1	0	0	0	
Bradley Jr., cf	3	1	2	1	2	0	
Morales, 3b	4	1	1	0	0	1	
Walker, 1b	5	0	2	2	0	1	
Matthews, dh	2	0	0	0	1	0	
Jones, ph/dh	2	0	0	0	0	0	
Enders, c	3	0	1	1	0	0	
Haney, ss	3	1	1	0	0	2	
Wingo, 2b	3	0	0	0	0	1	
Totals	34	4	9	4	4	6	
C. Carolina	AB	R	Н	RBI	BB	SO	
Woodward, 3b	4	0	0	0	0	2	
Noel, cf	5	0	2	0	0	2	
LaStella, 2b	4	1	1	0	1	0	
Iglesias, c	2	0	1	0	2	0	
Gilmore, lf	4	0	2	1	0	1	
Motter, ss	2	1	0	0	2	1	
Bowman, rf	4	1	1	2	0	0	
Witten, 1b	4	0	0	0	0	2	
Rice, dh	3	0	0	0	1	0	
Totals	32	3	7	3	6	8	
SC	310	000	000	4	9	0	

E - Rein. DP - SC 1. LOB - SC 11; CCU 9. 2B - Marzilli; Haney. HR - Bowman. HBP - Morales; Wingo; Woodward. SH - Haney. SF - Enders. CS - Woodward

S. Carolina	IP	н	R	ER	BB	К
Cooper	7.0	6	3	3	3	5
Roth	0.0	0	0	0	1	0
Mata	0.0	0	0	0	1	0
Price	2.0	1	0	0	1	3
C. Carolina	IP	Н	R	ER	BB	К
Rein	1.0	2	4	2	2	0
Conway	2.2	2	0	0	2	2
Connolly	1.1	0	0	0	0	1
Hessler	1.1	1	0	0	0	1
Meo	1.0	2	0	0	0	0
Laney	1.0	1	0	0	0	2
Fleet	0.2	1	0	0	0	0

Win - Cooper. Loss - Rein. Save - Price.

HPB - by Rein (Morales); by Rein (Wingo); by Cooper (Woodward). Time - 3:31. Attendance - 6,599



June 13, 2010						
C. Carolina	AB	R	н	RBI	BB	so
Woodward, 3b	3	2	1	0	0	1
Noel, cf	3	1	1	1	1	0
La Stella, 2b	2	0	2	3	3	0
Iglesias, c	4	0	1	2	1	1
Gilmore, lf	5	0	0	0	0	2
Motter, ss	5	1	1	1	0	2
Bowman, rf	5	2	2	1	0	1
Witten, 1b	5	2	2	1	0	0
Rice, dh	3	1	1	0	0	0
Totals	35	9	11	9	5	7
S. Carolina	AB	R	Н	RBI	BB	so
Marzilli, lf	2	1	1	0	1	0
Ebert, ph	1	0	1	1	0	0
Beary, pr/lf	0	1	0	0	1	0
Merrifield, rf/3	b 5	1	1	0	0	0
Bradley Jr., cf	3	1	1	1	2	0
Morales, 3b/2b	4	2	1	0	1	1
Walker, 1b	5	2	2	3	0	1
Matthews, dh/l		1	2	2	0	1
Enders, c	4	0	1	1	0	1
Haney, ss	3	1	3	0	1	0
Wingo, 2b	2	0	0	0	0	1
Jones, ph	1	0	0	0	0	1
Totals	35	10	13	8	6	6
CCU	140	101	110	9	11	5
SC	203	002	03X	10	13	0

South Carolina 10, Coastal Carolina 9

E - Woodward (2); Gilmore; Motter; Witten. DP -CCU 3; SC 1. LOB - CCU 8; SC 8. 2B - Bowman; Marzilli; Bradley; Morales; Matthews. HR - Noel; Motter; Bowman; Walker. HBP - Woodward; Noel. SH - Woodward; Rice; Wingo. SB - Woodward.

C. Carolina	IP	н	R	ER	BB	К
Wheeler	3.2	8	5	1	2	2
Connolly	1.1	1	1	1	1	1
Laney	0.2	1	1	0	1	0
Fleet	2.1	3	3	3	2	3
S. Carolina	IP	Н	R	ER	BB	К
Dyson	1.1	4	4	4	1	0
Mata	2.0	2	2	2	1	2
Neff	0.1	0	0	0	1	1
Taylor	2.0	1	1	1	1	2
Roth	1.0	2	1	1	0	0
Carter	1.1	0	0	0	0	1
Price	1.0	0	0	0	0	1

Win - Carter. Loss - Fleet. Save - Price. WP - Wheeler; Fleet. HBP - by Mata (Woodward); by Neff (Noel). Time - 3:46. Attendance: 6,599



Oklahoma 4, South Carolina 3 June 20, 2010

S. Carolina	AB	R	Н	RBI	BB	SO
Marzilli, lf	3	0	0	0	2	0
Merrifield, rf/3b	4	0	1	0	1	0
Bradley Jr., cf	4	1	2	2	1	1
Morales, 3b/2b	4	0	0	0	1	1
Walker, 1b	3	1	2	1	1	0
Thomas, dh	4	0	2	0	0	0
Enders, c	2	1	1	0	1	0
Haney, ss	3	0	0	0	0	1
Beary, ph	1	0	1	0	0	0
Wingo, 2b	2	0	0	0	0	0
Ebert, ph	1	0	0	0	0	1
Matthews, rf	1	0	0	0	0	1
Totals	32	3	9	3	7	5
Oklahoma	AB	R	н	RBI	BB	so
Ellison, cf	3	1	1	0	1	0
White, lf	3	0	0	0	0	2
Buechele, 3b	4	1	1	1	0	1
Ogle, c	4	0	1	1	0	0
Reine, rf	4	1	2	0	0	0
Herren, rf	0	0	0	0	0	0
Seitzer, 1b	2	0	0	0	0	2
Black, 2b	3	0	0	0	0	2
Bushyhead, ss	3	1	2	2	0	0
Ross, dh	2	0	0	0	0	0
Eisenberg, ph	1	0	0	0	0	0
Totals	29	4	7	4	1	7
SC	010	100	001	3	9	0
OU	110	100	01X	4	7	0

DP - OU 1. LOB - SC 10; OU 5. HR - Bradley; Walker; Buechele; Bushyhead. HBP - Seitzer. SH - Enders; White; Seitzer. SB - Ellison. CS - Thomas

S. Carolina	IP	н	R	ER	BB	К
Cooper	5.0	6	3	3	1	5
Roth	1.0	0	0	0	0	1
Taylor	0.1	0	0	0	0	0
Neff	0.1	0	0	0	0	0
Mata	0.2	1	1	1	0	0
Webb	0.2	0	0	0	0	1
Oklahoma	IP	н	R	ER	BB	К
Rocha	6.0	5	2	2	3	2
Erben	2.0	4	1	1	2	2
Duke	1.0	0	0	0	2	1

Win - Rocha. Loss - Cooper. HBP - by Roth (Seitzer). Time: 2:53. Attendance: 22,835



South Carolina 11, Arizona State 4 June 22, 2010

ASU	AB	R	н	RBI	BB	so	
Maggi, ss	5	0	1	1	0	1	
MacPhee, 2b	5	0	1	0	0	0	
Calhoun, rf	4	1	1	0	1	1	
Torrez, Ri., 1b	3	0	0	0	0	2	
Ruettiger, lf/cf	5	1	2	0	0	2	
Marrero, dh	4	1	3	1	0	0	
Aplin, cf	2	1	0	0	1	0	
Newman, ph	/lf 1	0	1	1	0	0	
Torrez, Ra., 3b	3	0	0	0	0	0	
Barnes, c	4	0	2	1	0	1	
Totals	36	4	11	4	2	7	
S. Carolina	AB	R	н	RBI	BB	so	
Marzilli, lf	4	2	2	0	0	1	
Merrifield, rf	5	2	3	2	0	0	
Bradley Jr., cf	4	1	3	4	0	0	
Walker, 1b	4	0	0	1	1	1	
Thomas, dh	3	1	1	0	0	1	
Matthews, pl	h/dh2	0	0	0	0	1	
Morales, 3b	5	2	2	2	0	1	
Enders, c	4	1	1	0	0	2	
Haney, ss	4	0	1	0	0	1	
Wingo, 2b	3	2	1	2	1	1	
Totals	38	11	14	11	2	9	
ASU	000	020	020	4	11	0	
SC	082	000	01X	11	14	0	

DP - SC 2. LOB - ASU 10; SC 7. 2B - Marrero; Haney; Wingo. HR - Merrifield; Bradley; Morales. HBP - Torrez, Ri. (2); Torrez, Ra.; ; Marzilli; Bradley. SB - Maggi; MacPhee

ASU	IP	н	R	ER	BB	К
Kelly	1.2	10	8	8	0	3
Lambson	4.1	2	2	2	2	4
Swagerty	2.0	2	1	1	0	2
S. Carolina	IP	Н	R	ER	BB	К
Dyson	7.1	8	4	4	2	3
2,00	,					

Win - Dyson. Loss - Kelly.

HPB - by Dyson (Torrez, Ri.); by Lambson (Marzilli); by Lambson (Bradley); by Dyson (Torrez, Ri.); by Price (Torrez, Ra.). Time - 3:09. Attendance: 19,936



White, If 5 0 1 0 0 2 Buechele, 3b 5 0 1 0 0 2 Ogle, c 3 2 2 1 1 0 Reine, rf 3 0 0 0 1 0 Seitzer, 1b 4 0 0 1 0 Bushyhead, ss 5 0 1 1 0) 1 2 4 0 2 0
White, lf 5 0 1 0 0 2 Buechele, 3b 5 0 1 0 0 4 Ogle, c 3 2 2 1 1 0 0 2 Reine, rf 3 0 0 0 0 2 2 Seitzer, 1b 4 0 0 0 1 0 0 Bushyhead, ss 5 0 1 1 0 0 0	2 4 0 2
Buechele, 3b 5 0 1 0 0 4 Ogle, c 3 2 2 1 1 0 0 2 Reine, rf 3 0 0 0 0 2 2 Seitzer, 1b 4 0 0 0 1 0 0 Bushyhead, ss 5 0 1 1 0 0 0	4 0 2
Ogle, c 3 2 2 1 1 0 Reine, rf 3 0 0 0 0 2 2 2 2 1 1 0 0 2 2 1 1 0 2 2 1 1 0 2 2 1 1 1 0 2 2 1 1 1 0 2 2 1 1 1 0 2 2 3 0 0 0 0 2 2 3 2 2 1 1 0 2 2 3 3 0 0 0 0 2 2 3 3 2 3	0
Reine, rf 3 0 0 0 2 Seitzer, 1b 4 0 0 1 0 Bushyhead, ss 5 0 1 1 0 0	2
Seitzer, 1b 4 0 0 0 1 0 Bushyhead, ss 5 0 1 1 0 0	_
Bushyhead, ss 5 0 1 1 0 (0
	0
	0
Black, 2b 5 0 0 0 3	3
Herren, dh 3 0 0 0 2	2
Eisenberg, ph 1 0 0 0 0 0	0
Totals 38 2 5 2 14	4
S. Carolina AB R H RBI BB SC)
Marzilli, lf 6 1 2 0 0	1
Merrifield, rf/3b 5 0 0 0 0	1
Bradley Jr., cf 6 1 1 1 0	1
Walker, 1b 5 0 3 1 0 0	0
Matthews, pr 0 0 0 0 0	0
Jones, 1b 0 0 0 0 1 0	0
Thomas, dh 6 0 1 1 0 2	2
Morales, 3b/2b 5 0 1 0 0 0	0
	1
Enders, c 2 0 0 0 2	
	1
Haney, ss 5 0 1 0 0	1 1
Haney, ss 5 0 1 0 0 1 Wingo, 2b 1 0 0 0 0	-
Haney, ss 5 0 1 0 0 1 Wingo, 2b 1 0 0 0 1	1
Haney, ss 5 0 1 0 0 Wingo, 2b 1 0 0 0 1 Beary, ph/rf 3 1 1 0 0 Totals 44 3 10 3 3 9	1 1

E - Buechele; Ogle; Walker. DP - SC 2. LOB - OU 6; SC 12. 2B - Marzilli; Haney. HR - Ogle. HBP - Ellison; Reine (2); Wingo. SH - Ogle; Merrifield; Enders. SB - Bushyhead; Marzilli; Beary. CS - Ellison.

Oklahoma	IP	Н	R	ER	BB	К
Neal	7.0	5	1	1	1	7
Erben	4.0	2	0	0	1	1
Duke	0.2	3	2	2	1	1
S. Carolina	IP	Н	R	ER	BB	К
Cooper	5.2	4	1	1	2	6
Roth	1.1	0	0	0	0	1
Taylor	1.0	0	0	0	0	1
Price	3.0	0	0	0	0	5
Carter	0.0	1	1	1	0	0
Webb	1.0	0	0	0	0	1

Win - Webb. Loss - Duke.

HBP - by Cooper (Ellison); by Neal (Wingo); by Price (Reine); by Webb (Reine). Time: 3:46. Attendance: 24,180



2010 NATIONAL CHAMPIONS - POSTSEASON BOX SCORES

South Carolina 3, Oklahoma 2 June 24, 2010

South Carolina 5, Clemson 1 June 25, 2010


S. Carolina	AB	R	н	RBI	BB	so	
Marzilli, lf	2	2	1	0	2	1	
Merrifield, rf	4	0	0	0	0	1	
Bradley Jr., cf	3	0	1	2	1	0	
Walker, 1b	4	0	1	0	0	0	
Thomas, dh	4	2	2	0	0	0	
Morales, 3b	4	0	1	1	0	0	
	4	1	2	2	0	0	
Enders, c	-	-					
Haney, ss	3	0	0	0	1	0	
Wingo, 2b	4	0	0	0	0	1	
Totals	32	5	8	5	4	3	
Clemson	AB	R	Н	RBI	BB	so	
Epps, dh	2	0	0	0	0	1	
Nester, ph/d	lh 2	0	0	0	0	0	
Freeman, 2b	4	0	0	0	0	0	
Schaus, 2b	4	0	0	0	0	0	
Parker, rf	2	0	0	0	1	1	
Miller, ss	4	0	1	0	0	1	
Hinson, 3b	4	0	0	0	0	1	
Shaffer, 1b	2	1	1	0	0	0	
Boyd, cf	3	0	0	0	0	0	
Kieboom, c	3	0	1	0	0	0	
Pohl, c	0	0	0	0	0	0	
Totals	30	1	3	0	1	4	
					_		
SC	111	101	000	5	8	1	
CU	001	000	000	1	3	0	

E - Wingo. DP - SC 1; CU 2. LOB - SC 4; CU 5. 2B - Marzilli; Bradley; Thomas; Shaffer. HR - Enders. HBP - Parker; Shaffer. SB - Marzilli.

S. Carolina Roth	IP 9.0	н 3	R 1	ER 1	BB 1	K 4
Clemson	IP	н	R	ER	BB	К
Leone	2.2	4	3	3	1	0
Haselden	3.1	4	2	2	1	0
Cruz	3.0	0	0	0	2	3

Win - Roth. Loss - Leone.

HBP - by Roth (Parker); by Roth (Shaffer). PB - Enders. Time: 2:22. Attendance: 22,334



2010, 2011 NATIONAL CHAMPIONS • 11-TIME COLLEGE WORLD SERIES PARTICIPANT

2010 NATIONAL CHAMPIONS - POSTSEASON BOX SCORES

South Carolina 4, Clemson 3 June 26, 2010

AB	R	н	RBI	BB	so
4	1	1	0	0	0
5	0	2	0	0	1
5	0	1	1	0	1
3	0	0	0	0	2
3	1	2	0	1	1
4	0	0	1	0	0
4	0	1	0	0	1
4	0	1	0	0	1
2	0	0	0	0	0
0	1	0	0	1	0
1	0	0	0	0	1
35	3	8	2	2	8
AD	п		DDI	пп	60
					so
- 3	- 2	1	0		0
-	-		-	-	
5	0	3	0	0	1
5 2	-	3 1	0 0	0 1	
5	0		-	-	1
5 2	0 1	1	0	1	1 0
5 2 4	0 1 1	1 2	0 2	1 0	1 0 0
5 2 4 4	0 1 1 0	1 2 1	0 2 1	1 0 0	1 0 0 1
5 2 4 4 3	0 1 1 0 0	1 2 1 0	0 2 1 0	1 0 0 0	1 0 0 1 1
5 2 4 4 3 0	0 1 1 0 0 0	1 2 1 0 0	0 2 1 0 0	1 0 0 0 1	1 0 0 1 1 0
5 2 4 4 3 0 4	0 1 1 0 0 0 0 0	1 2 1 0 0 0	0 2 1 0 0 0	1 0 0 0 1 0	1 0 1 1 0 2
5 2 4 4 3 0 4 3	0 1 1 0 0 0 0 0 0	1 2 1 0 0 0 0 0	0 2 1 0 0 0 0	1 0 0 1 0 1	1 0 1 1 0 2 0
	4 5 3 3 4 4 4 4 2 0 1 35 AB	4 1 5 0 5 0 3 1 4 0 4 0 4 0 4 0 2 0 0 1 1 0 35 3	4 1 1 5 0 2 5 0 1 3 0 0 3 1 2 4 0 1 4 0 1 2 0 0 0 1 0 1 0 0 35 3 8	4 1 1 0 5 0 2 0 5 0 1 1 3 0 0 0 3 1 2 0 4 0 1 0 4 0 1 0 4 0 1 0 2 0 0 0 1 0 0 0 1 0 0 0 35 3 8 2	4 1 1 0 0 5 0 2 0 0 5 0 1 1 0 3 0 0 0 0 3 1 2 0 1 4 0 1 0 0 4 0 1 0 0 4 0 1 0 0 4 0 1 0 0 4 0 1 0 0 4 0 1 0 0 2 0 0 0 1 1 0 0 0 0 3 8 2 2

E - Miller; Kieboom; Nester; Wingo. DP - CU 2. LOB - CU 9; SC 10. 2B - Merrifield. 3B - Hinson; Merrifield. HR - Walker. HBP - Lamb; Parker; Marzilli; Bradley. SB - Marzilli; Matthews.

Clemson	IP	Н	R	ER	BB	К	
Harman	6.1	7	3	3	0	5	
Frederick	0.2	2	1	1	2	1	
Weismann	0.1	0	0	0	2	0	
Brady	0.2	0	0	0	0	0	
S. Carolina	IP	Н	R	ER	BB	К	
Dyson	6.2	5	2	2	2	5	
Price	2.1	3	1	1	0	3	

Win -Price. Loss - Harman.

HBP - by Dyson (Lamb); by Dyson (Parker); by Harman (Bradley). PB - Enders. Time: 3:04. Attendance: 12,593

June 28, 2010									
S. Carolina	AB	R	н	RBI	BB	so			
Marzilli, lf	4	0	2	1	1	0			
Merrifield, rf	5	0	1	1	0	1			
Bradley Jr., cf	5	1	2	0	0	1			
Walker, 1b	5	1	2	0	0	0			
Thomas, dh	3	1	1	1	1	0			
Matthews, p	h 1	0	1	0	0	0			
Morales, 3b	5	2	1	0	0	0			
Enders, c	5	0	1	0	0	1			
Haney, ss	3	0	2	3	0	0			
Wingo, 2b	4	2	1	0	0	0			
Totals	40	7	14	6	2	3			
UCLA	AB	R	н	RBI	BB	so			
Amaral, cf	4	0	0	0	0	0			
Gallego, ss	4	0	0	0	0	3			
Regis, 2b	4	1	1	0	0	1			
Dunlap, dh	3	0	0	0	0	2			
Navarro, ph	0	0	0	0	1	0			
Gelalich, lf	3	0	1	0	0	1			
Espy, 3b	3	0	0	0	0	1			
Brown, ph	1	0	0	0	0	0			
Uribe, 1b	4	0	0	0	0	0			
Giovinazzo, rf	3	0	0	0	0	1			
Rodriguez, c	2	0	1	0	0	1			
Totals	31	1	3	0	1	10			
SC	212	010	010	7	14	2			
UCLA	000	000	001	1	3	2			

South Carolina 7, UCLA 1

E - Wingo (2); Regis; Cole. DP - SC 1. LOB - SC 9; UCLA 6. 3B - Wingo. HBP - Gelalich; Rodriguez. SF - Haney. SB - Matthews; Morales; Wingo; Gelalich.

S. Carolina	IP	Н	R	ER	BB	К	
Cooper	8.0	3	1	1	1	10	
Taylor	1.0	0	0	0	0	0	
UCLA	IP	Н	R	ER	BB	К	
Cole	7.0	11	6	4	1	2	
Grace	1.1	3	1	1	1	0	
Grace	1.1	5	1	1	1	0	

Win -Cooper. Loss - Cole.

HBP - by Cooper (Rodriguez); by Cooper (Gelalich). Time: 3:28. Attendance: 23,818

Haney, ss Wingo, 2 Totals		5 2 39	0 1 2	2 0 9	0 0 1	0 3 6	1 1 10		
UCLA SC	000 000	010 000	000 010	00 01	1 2	8 9	1 1		
Note: 1 out, 1 runner LOB when the game ended.									

E - Espy; Morales. DP - SC 1. LOB - UCLA 10; SC 14. 2B - Amaral; Krill. HBP - Dunlap; Brown. SH - Giovinazzo; Rodriguez; Marzilli; Merrifield. CS - Gallego.

UCLA	IP	Н	R	ER	BB	к
Rasmussen	6.0	6	0	0	4	5
Goeddel	1.0	2	1	0	0	1
Klein	3.1	1	1	1	2	4
S. Carolina	IP	Н	R	ER	BB	к
Roth	5.0	6	1	1	2	3
Mata	2.0	1	0	0	0	1
Webb	0.1	0	0	0	0	0
Taylor	1.0	0	0	0	0	0
Price	2.2	1	0	0	1	3

Win - Price. Loss - Klein.

Beary, pr/dh

Enders, c

WP - Klein. HBP - by Mata (Brown); by Price (Dunlap). PB - Rodriguez. Time: 4:15. Attendance: 24,390









Sameres Som

Overall Batting & Fielding

Overall Record: 54-16; Home: 30-6; Away: 17-7; Neutral: 7-3

(More than 120 pla	te appearance	es)																				
	AVG GP-S	AB	R	Н	2B	3B	HR	RBI	ТВ	SLG	BB I	HBP	so	OB%	SF	SH	SB-ATT	РО	Α	Ε	FLD	
Jackie Bradley Jr.	.368 67-61	242	56	89	12	1	13	60	142	.587	41	8	37	.473	1	1	7-10	147	5	1	.993	
Brady Thomas	.331 47-33	139	37	46	13	1	8	30	85	.612	14	2	33	.400	0	1	3-5	185	11	3	.985	
Christian Walker	.327 61-51	226	35	74	12	2	9	51	117	.518	18	4	18	.384	2	2	2-3	353	30	9	.977	
Whit Merrifield	.321 70-70	296	72	95	12	1	13	42	148	.500	30	6	36	.393	1	15	12-18	85	28	5	.958	
Adam Matthews	.307 64-56	189	30	58	12	2	7	31	95	.503	25	2	42	.392	1	5	7-9	56	0	3	.949	
Kyle Enders	.281 61-51	185	26	52	9	1	3	32	72	.389	21	7	35	.370	3	6	2-4	438	33	4	.992	
Adrian Morales	.273 68-59	245	50	67	15	0	9	56	109	.445	18	13	32	.348	6	9	5-9	52	131	12	.938	
Nick Ebert	.272 45-32	125	27	34	7	1	7	31	64	.512	26	7	30	.416	3	1	0-0	191	13	2	.990	
Bobby Haney	.263 64-61	217	30	57	8	1	3	24	76	.350	14	2	38	.309	3	3	1-1	83	162	6	.976	
Scott Wingo	.247 70-66	198	52	49	8	3	9	31	90	.455	37	18	48	.409	1	9	2-3	116	200	12	.963	
(Fewer than 120 pl	ate appearanc	ces)																				
Evan Marzilli	.385 63-19	91	30	35	8	0	3	12	52	.571	17	8	20	.513	1	2	8-8	41	0	3	.932	
Richard Royal	.333 2-0	3	1	1	0	0	0	1	1	.333	0	0	2	.333	0	0	0-0	1	0	0	1.000	
Jeffery Jones	.300 47-30	110	21	33	7	0	8	29	64	.582	22	3	14	.423	2	1	0-0	81	3	0	1.000	
Robert Beary	.276 44-22	98	18	27	3	1	1	14	35	.357	4	6	21	.339	1	3	3-4	32	1	0	1.000	
Parker Bangs	.267 28-17	60	10	16	6	0	3	18	31	.517	9	1	19	.366	1	0	1-1	0	0	0	.000	
Michael Roth	.111 9-1	9	2	1	0	0	1	1	4	.444	1	0	3	.200	0	0	0-0	9	11	0	1.000	
Brison Celek	.000 9-1	8	2	0	0	0	0	0	0	.000	1	2	4	.273	0	0	0-0	0	0	0	.000	
Austin Ashmore	.000 5-0	3	0	0	0	0	0	0	0	.000	0	0	2	.000	0	0	0-0	0	0	0	.000	
Steven Neff	.000 1-0	0	0	0	0	0	0	0	0	.000	0	0	0	.000	0	0	0-0	1	3	1	.800	
Totals	.300 70-70 .	2444	499	734	132	14	97	463	1185	.485	<i>298</i>	89	434	.392	26	58	53-75	1901	726	66	.975	
Opponents	.226 70-70 .	2329	285	527	70	6	61	258	792	.340	220	74	625	.311	15	43	43-66	1831	712	99	.963	

]	Pitchi	ng										
	ERA	W-L	APP	GS	CG	SHO/CB	sv	IP	Н	R	ER	BB	so	2B	3B	HR	BK	B/AVG.	WP	HBP
Blake Cooper (R)	2.76	13-2	20	20	1	1/0	0	137.0	111	52	42	39	126	13	0	12	0	.223	1	15
Sam Dyson (R)	4.28	6-5	18	18	3	2/1	0	103.0	98	55	49	24	101	14	2	6	1	.249	5	20
(Fewer Then 60 Inn	ings)																			
Jordan Propst (R)	0.00	0-0	2	0	0	0/1	0	1.0	1	0	0	0	2	0	0	0	0	.250	0	1
Michael Roth (L)	1.34	2-1	37	2	1	0/3	3	40.1	27	8	6	10	35	3	0	1	0	.196	0	4
Patrick Sullivan (R)	1.50	0-0	7	0	0	0/1	0	6.0	7	4	1	4	7	1	0	1	1	.292	2	0
Matt Price (R)	2.26	5-1	31	0	0	0/4	10	55.2	37	16	14	19	83	4	1	4	0	.183	0	9
Jose Mata (R)	2.40	7-1	33	0	0	0/0	0	45.0	35	15	12	10	37	5	1	2	0	.215	1	3
Nolan Belcher (L)	2.43	3-1	11	6	0	0/2	0	29.2	18	10	8	18	32	1	0	2	0	.184	5	2
John Taylor (R)	3.38	3-2	28	0	0	0/1	1	29.1	27	14	11	5	17	3	0	3	0	.243	0	3
Tyler Webb (L)	3.96	3-2	17	7	0	0/1	0	36.1	29	17	16	13	36	3	0	6	0	.218	0	4
Steven Neff (L)	4.11	2-1	17	1	0	0/0	0	15.1	16	8	7	8	16	3	0	1	2	.276	1	3
Jay Brown (R)	4.44	3-0	17	9	0	0/2	0	50.2	46	30	25	21	34	7	0	10	1	.246	1	3
Jimmy Revan (L)	4.85	1-0	9	1	0	0/0	0	13.0	8	8	7	13	20	2	0	2	0	.167	1	1
Parker Bangs (R)	5.27	1-0	14	0	0	0/0	0	13.2	7	8	8	9	21	1	1	2	0	.146	1	2
Colby Holmes (R)	5.33	2-0	11	6	0	0/1	0	27.0	29	18	16	16	27	3	0	6	2	.266	2	2
Ethan Carter (R)	5.46	3-0	24	0	0	0/1	2	28.0	25	18	17	9	30	7	1	3	0	.245	0	2
Alex Burrell (L)	13.50	0-0	2	0	0	0/0	0	2.2	6	4	4	2	1	0	0	0	0	.462	0	0
TOTALS	3.45	54-16	70	70	5	8/5	16	633.2	527	285	243	220	625	70	6	61	7	.226	20	74
Opponents	6.16	16-54	70	70	1	1/1	9	610.1	734	499	418	298	434	132	14	97	6	.300	61	89

	C	ımu	lativ	e Sco	oring	Byl	[nnii	ıgs			
	1	2	3	4	5	6	7	8	9	EX	TOTAL
South Carolina	55	70	77	56	43	52	60	60	17	9	499
Opponents	34	40	33	37	23	22	35	30	28	3	285

Gammerk Barba

In 2010, the Gamecocks closed out Rosenblatt Stadium with the school's first national championship in baseball. In 2011, South Carolina returned to Omaha and opened up T.D. Ameritrade Park with the same result, a national championship, as the Gamecocks became only the ninth repeat champion in MCWS history. While in Omaha in 2011, South Carolina defeated Texas A&M, number one seed Virginia twice, and number two seed Florida twice without a loss. South Carolina finished the year 55-14 along with a 22-8 record in the Southeastern Conference.



South Carolina would meet the Florida Gators in the CWS Championship Series. Carolina defeated Florida 2-1 in 11 innings in game one and followed that victory up with a 5-2 win in game two. Carolina poses with the National Championship trophy after the conclusion of game two.



The Gators had a strong opportunity to win the game one in the bottom of the ninth. The bases loaded with no outs and and the infield pulled in, Scott Wingo made a diving stop on Tyler Thompson's grounder and threw to the plate to nail Mike Zunino for the first out. Catcher Robert Beary had a key pick on the play on the throw home from Wingo. Daniel Pigott then bounced into a 4-2-3 inning-ending double play, sending the game into extra innings.



Freshman right-hander Forrest Koumas was effective in his first start of the College World Series as he limited the Gators to just one run in 5.2 innings of work.



In game one, the Gamecocks used a pair of throwing errors to score the winning run as South Carolina outlasted Florida 2-1 in 11 innings With one out in the 11th, Christian Walker, who was playing with a fractured hamate bone in his left wrist, singled up the middle. With Walker attempting to steal second base, catcher Mike Zunino's throw sailed into centerfield, allowing Walker to scramble to third. Centerfielder Bryson Smith's throw then bounced past the third base bag and into the stands, allowing Walker to score the go-ahead run.

Gamuch Basshall

2011 NATIONAL CHAMPIONS



South Carolina rode the stellar pitching of left-hander Michael Roth in the 5-2 win over Florida. Roth earned his 14th win of the season. As a team, South Carolina finished with a 1.31 ERA in 10 NCAA Tournament games.



Peter Mooney is greeted at home plate by Robert Beary after his solo home run in the 5-2 win over the Gators. Mooney's homer was the only home run by a Gamecock player in the entire College World Series.




2011 Captains Brady Thomas, Michael Roth, Scott Wingo





Scott Wingo was the 2011 CWS Most Outstanding Player. He had a career-high four hits including a game-winning RBI single in the bottom of the ninth inning in the 5-4 win over Texas A&M. He followed that up with defensive plays left and right in consecutive wins over Virginia. His game-tying RBI single as well as his defensive showcase stop helped the Gamecocks defeat Florida 2-1 in game one of the championship series and he rounded out the CWS with a 1-for-3 day at the plate and two RBIs in the 5-2 win over Florida.



Robert Beary and Matt Price begin the dogpile near the pitcher's mound after the final out was recorded in South Carolina's 5-2 win over Florida.



South Carolina players continue the dogpile on the mound at the 2011 College World Series.

2011 NATIONAL CHAMPIONS - RECAP

2011 RESULTS

2011 RESULTS						
FEBRUAF		W 10.5				
18 19	Santa Clara Santa Clara	W, 12-5 W, 2-1				
20	Santa Clara	W, 2-1 W, 6-0				
25	Southern Illinois	W, 10-6				
26	Southern Illinois	W, 4-0				
27	Southern Illinois	W, 9-4				
MARCH	r.	W/ 1 / 1				
1 4	Furman Clemson	W, 14-1 W, 6-3				
6	at Clemson (CSS)	L, 10-5				
8	vs. Clemson (Fluor Field)	W, 5-4				
11	Cal State Bakersfield	W, 5-1				
12	Cal State Bakersfield	W, 5-2				
13	Cal State Bakersfield	L, 8-3				
15 16	at Furman (Fluor Field) Wofford	L, 4-2 W, 8-4				
18	Georgia*	L, 4-2				
19	Georgia*	W, 2-1				
20	Georgia*	W, 8-3				
22	College of Charleston (SportSouth)	W, 24-4				
23	Rhode Island	W, 17-8				
25 26	at Florida* at Florida* (FS Florida)	W, 9-2 L, 2-1				
20	at Florida* (Sun Sports)	W, 4-3				
30	The Citadel	W, 6-4				
APRIL						
1	Kentucky* (FS South)	W, 3-1				
2		, 4-3 (10)				
3 5	Kentucky* (SportSouth) USC Upstate	W, 4-1 W, 18-2				
7	at Tennessee* (ESPNU)	W, 4-0				
8	at Tennessee*	W, 2-0				
9	at Tennessee* (SportSouth)	W, 2-1				
12	at The Citadel	L, 2-0				
15	Vanderbilt*	W, 3-1				
16	Vanderbilt* (CSS)	L, 6-4				
17 19	Vanderbilt* (ESPN2) at College of Charleston	W, 5-3 W, 8-3				
22	at Mississippi State* (ESPNU)	W, 8-3 W, 8-2				
23	at Mississippi State* (SSouth)	L, 5-3				
24	at Mississippi State*	W, 13-4				
26	Liberty	W, 9-6				
29	Auburn*(SportSouth)	W, 2-1				
30 MAY	Auburn* (SportSouth)	W, 10-2				
1	Auburn*(ESPN)	W, 7-3				
4	at Wofford	W, 9-3				
6	at Ole Miss*	W, 6-1				
7	at Ole Miss* (SportSouth)	L, 10-2				
8	at Ole Miss*	L, 7-6				
10 11	Presbyterian Charleston Southern	W, 6-1 W, 11-1				
13	Arkansas* (ESPNU)	L, 6-2				
14	Arkansas* (SportSouth)	W, 6-5				
15	Arkansas* (Cox Sports)	W, 7-1				
17	UNC Asheville (SportSouth	W, 9-5				
19	at Alabama*	L, 2-1				
20	at Alabama*	W, 6-3				
21 at SEC Ba	at Alabama* (CSS) seball Tournament (Hoover, Ala.)	W, 3-2				
25 at 010 ba	vs. Auburn (CSS)	W, 7-3				
26	vs. Vanderbilt (SportSouth)	L, 7-2				
27	vs. Georgia (CSS)	L, 4-2				
JUNE						
NCAA Re 3	gionals (Columbia, S.C.) Georgia Southern	W 2.1				
3 4	Stetson	W, 2-1 W, 11-5				
5/6	Stetson	W, 8-2				
	per Regionals (Columbia, S.C.)					
11	Connecticut (ESPN2)	W, 5-1				
12 at College	Connecticut (ESPNU) World Series (Omaha, Neb.)	W, 8-2				
at College 19	vs. Texas A&M (ESPN)	W, 5-4				
21	vs. Virginia (ESPN)	W, 7-1				
24	vs. Virginia (ESPN) W	7, 3-2 (13)				
27		7, 2-1 (11)				
28	vs. Florida (ESPN)	W, 5-2				

Dreams do come true! Sometimes they come true more than once. In 2010, the South Carolina baseball team found a way to capture a national championship for the first time in school history. In 2011, the motivation was the same – the belief was the same – the attitude was the same. Roles may have changed. There were new players – new challenges – new obstacles – but that belief and that attitude and approach always was focused and as Carolina closed out 2010 and Rosenblatt Stadium with a national championship, the team returned to Omaha and opened up T.D.Ameritrade Park in Omaha the same way it left that heartland of America the previous year – as national champion in college baseball.

OPENING DAY

The defending national champions opened the year with a three-game sweep of Santa Clara. Opening Day included many festivities with the United States Air Force conduting a flyover and the new national championship flag raised. Several former Gamecocks were also honored with 2010 All-America pitcher Blake Cooper throwing out the ceremonial first pitch along with teammates Parker Bangs, Kyle Enders, Bobby Haney, Jeffery Jones, Whit Merrifield and Jordan Propst. The 2011 squad followed that up with a dynamite offensive start as Jackie Bradley Jr. went 4-for-4 with a homer and three RBI and Christian Walker and Scott Wingo added homers as well as the Gamecocks defeated Santa Clara 12-5 in front of a capacity crowd .



Carolina rattled off two more wins vs. the Broncos to earn a weekend sweep. Sophomore left-hander Tyler Webb retired 12 consecutive batters in a 2-1 win in game two of the series with Matt Price earning his first save and the Gamecocks closed the weekend out with a 6-0 win as Christian Walker went 2-for-4 with three RBI and four Gamecock pitchers combined for a four-hit shutout.

South Carolina swept its second straight series the next weekend as the Gamecocks defeated Southern Illinois three times to improve to 6-0 on the year. A seven-run first inning that featured a three-run homer from Robert Beary helped lift Carolina to a 10-6 win in game one. Webb improved to 2-0 on the year with a career-high 7.1 innings and seven strikeouts and teamed with relievers Bryan Harper and John Taylor to hurl a five-hit shutout in a 4-0 victory in game two and a 14-hit offensive attack helped Carolina seal the series sweep on Sunday in a 9-4 victory.

COLLEGE BASEBALL'S PREMIER RIVALRY

After a midweek win over Furman improved the squad to 7-0 on the year, it was time for college baseball's premier rivalry to take center stage again in the Palmetto State. For the second straight season, South Carolina and Clemson would meet in a unique three-game series in three different settings. First, Columbia and a raucous sellout crowd of 8,242 at Carolina Stadium saw Brady Thomas, Christian Walker and Scott Wingo each tally two-run homers and on the back of junior left-hander MIchael Roth's quality start, the Gamecocks erased an early three-run deficit to defeat Clemson 6-3 to take the series opener. Clemson would tie the series up on their home turf with a 10-5 win at Doug Kingsmore Stadium.

That set up the rubber game at Fluor Field in Greenville, S.C. An emotionally charged matchup with a 50/50 crowd witnessed a competitive thrillier that saw South Carolina score five runs in their final two at-bats on the way to a 5-4 victory to clinch the series victory in front of a packed house of 7,125 fans. Tied at 1-1 in the bottom fo the seventh, junior Jake Williams made the most of a pinch-hit opportunity, blasting a three-run homer, the first of his Carolina career and the Gamecocks held on for a one-run win with Matt Price closing out the victory with a strikeout against Clemson pinch hitter Jon McGibbon.



Sancer Bassed

SEC PLAY

With the emotional series win over Clemson, the Gamecocks returned home and kept the momentum going with a series victory over Cal State Bakersfield. The Gamecocks would head into SEC play with a 12-3 overall record. The first conference weekend of the season would feature Carolina against SEC Eastern Division rival Georgia. The Bulldogs would draw first blood in the three-game series as an uncharacteristic five-error contest by the Gamecocks would allow for Georgia to capitalize on their way to a 4-2 victory at Carolina Stadium. It was a pitcher's duel in game two between Georgia's Michael Palazzone and Carolina's Steven Neff as Carolina trailed 1-0 entering the bottom of the eighth inning. With two outs, the Gamecocks made their move as Adam Matthews tripled to the gap in right-center putting a runner in scoring position. The Gamecocks then tied the game as Christian Walker roped a double down the left field line scoring Matthews and tying the game Entering the ninth inning, the Gamecocks went to closer Matt Price, who kept the Bulldogs at bay setting up the heroics in the bottom of the ninth. Adrian Morales singled to left field, his third hit of the game, to open the inning followed by a two-strike hit by Jake Williams to center field. Evan Marzilli would sacrifice both runners over. With two outs and runners still on second and third and the count full, Wingo ripped a hard shot that first baseman Jonathan Hester dove for. Hester kept the ball in front of him but Wingo hustled down the line and beat Georgia reliever Patrick Boling to the bag and Morales scored the winning run. Six different Gamecocks tallied at least one RBI in the series finale and four Carolina relievers limited Georgia to just one run on three hits in eight innings of work as Carolina sealed a series win with an 8-3 victory over the Bulldogs.



SOUTH CAROLINA-FLORIDA ROUND ONE

A road trip to Gainesville would be next on the list as South Carolina and Florida met in a Top 5 showdown that served as a sign of things to come between the two schools. Michael Roth proved why he was one of the top pitchers in collegiate baseball as he stymied the Gator hitters throughout the series opener and was backed by an offense that pounded out 13 hits as Carolina upended the Gators 9-2 to take the first game of the series. After falling 2-1 in game two, the Gamecocks would rally from three runs down and clinch the series at McKethan Stadium with a 4-3 comeback win over the top ranked Gators. With a full count and the bases loaded in the eighth inning, Adrian Morales drew a walk to bring home the winning run.

WINNING STREAK

With the series victory over the Gators under the team's belt, South Carolina returned home and swept Kentucky to climb to 7-2 in the SEC standings. Roth would outduel Kentucky starting pitcher Alex Meyer 3-1 in the opener, a Brady Thomas RBI single in the bottom of the 10th inning would lift Carolina to a 4-3 win, and freshman right-hander Forrest Koumas would pitch a career-high 6.1 scoreless innings in a 4-1 victory in the series finale. The effort by Koumas would help him earn SEC Co-Freshman of the Week honors.

South Carolina extended the conference win streak total to seven the next weekend in Knoxville as a series sweep of the Volunteers moved the Gamecocks to 10-2 in the SEC. The inaugural SEC Game of the Week on ES-PNU showcased Roth and Price combining for a seven-hit shutout backed by a 2-for-4 game from Bradley and three hits by Scott Wingo. Colby Holmes followed up Roth's start with an equally dominant performance se he struck out seven batters in seven innings and with a two-run homer by Christian Walker, the Gamecocks would defeat Tennessee 2-0. That set the stage for Forrest Koumas, who gave the Gamecocks a third consecutive quality start as Carolina nipped the Volunteers 2-1 to earn a series sweep. The Gamecock pitching staff had its best weekend of the season with just one run allowed in 27 innings pitched at Tennessee. The Volunteers has just 15 hits for three games with a .179 batting average and Carolina finished with 24 strikeouts and just six walks allowed as well. Holmes would pick up SEC Pitcher of the Week accolades also.

GAMECOCKS & COMMODORES

Carolina Stadium would be home to the top series in college baseball in the middle of April as No. 3 South Carolina and No. 1 Vanderbilt faced off in front of three consecutive capacity filled crowds in Columbia. As he had done all season, Michael Roth continued to bring his "A" game to the field in the opener as he outdueled Vanderbilt junior flame thrower Sonny Gray as the Gamecocks drew first blood, 3-1, on Friday night. Scott Wingo, Evan Marzilli and Adam Matthews all had two hits apiece and Peter Mooney belted a solo home run to pace the Carolina offense. Vanderbilt returned serve in the Saturday night contest and evened the series with a 6-4 win.

The rubber game would be on display not just for the packed house at Carolina Stadium but also for a national TV audience on ESPN2. Trailing by a pair of runs, Carolina batted around in the seventh inning and scored four times to rally for a 5-3 victory over the Commodores and to clinch the series. The Gamecocks entered the bottom of the seventh against Vanderbilt starter Taylor Hill trailing 3-1 to the Commodores. Never down and never out, the Gamecocks battled back starting off with a leadoff double by designated hitter Steven Neff, who was making his first start of his career as a position player. Vanderbilt would go to the pen for left-handed reliever Corey Williams, who walked Peter Mooney giving Carolina a pair of runners with no outs. That would send Vanderbilt to the pen again.

2011 NATIONAL CHAMPIONS - RECAP

Overall:
Non-Conference Record:
SEC Record: (denotes conference games only) 22-8
At Home:
On Road:12-8
Neutral:7-2
At Home (SEC):12-3
On Road (SEC):10-5
At Home (Non-Conference):
On Road (Non-Conference):2-3
Neutral Site (Non-Conference):
In Extra Inning Games:
Vs. Top 25 Teams:
In February:
In March:
In April:15-3
In May:11-6
In June:
Playing a day game:20-4
Playing a night game:35-10
In one-run game:13-3
In two-run game:5-6
In games decided by three runs or less:21-9
In five + run game:
When Scoring First:
When Opponent Scores First:23-12
When Leading Entering the 7th Inn.:45-0
When Trailing Entering the 7th Inn.:4-13
When Tied Entering the 7th Inn.:6-1
When Scoring 10+ Runs:10-0
When Allowing 10+ Runs:0-2
When Scoring 5 runs or less:23-13
When Allowing 5 runs or less:
When out-hitting opponent:43-3
When matching opponent with hits:6-1
When out-hit by opponent:6-10
When hitting at least one home run:
vs. Starting LHP:22-7
vs. Starting RHP:33-7
On Monday:2-0
On Tuesday:
On Wednesday:6-0
On Thursday:
On Friday:
On Saturday:11-4
On Sunday:
Wearing white uniforms/black trim:10-1
Wearing white pinstripes/garnet trim:14-3
Wearing white uniforms/garnet trim:6-0
Wearing black jersey/grey:
Wearing garnet "Carolina" jersey/white:2-0
Wearing garnet "Gamecocks" jersey/white:7-1
Wearing garnet "Carolina" jersey/grey:3-1
Wearing garnet "Gamecocks" jersey/grey:3-1
Wearing grey uniforms/black trim:5-3
Wearing grey pinstripes/garnet trim:3-3

2011 NATIONAL CHAMPIONS - RECAP

This time for right-hander Will Clinard. Robert Beary would execute a perfect bunt down the third base line that Clinard could not field and the bases were loaded with no outs after a base hit from Beary. Left-hander Kevin Ziomek would be the fourth pitcher of the inning for Vanderbilt and Carolina would counter with pinch hitter Greg Brodzinski. Zimoek would hit Brodzinski to plate home a run and cut the deficit to 3-2. With the bags still full, Jackie Bradley Jr. laced a single to center field scoring Mooney and tying the game at 3-3. The bases still loaded Scott Wingo would have a quality at-bat and knock a ground out to second base that scored Beary giving Carolina a one-run lead. An intentional walk would load the bases one more time for Carolina as Vanderbilt decided to walk Walker to face the left-handed Brady Thomas. Thomas would deliver for Carolina as he lifted a sacrifice fly to center field scoring Brodzinski and giving Carolina a two-run advantage.

It was enough for right-hander Matt Price, as the sophomore hurled three scoreless innings and struck out seven batters to pick up the win. He struck out the side in the eighth, setting down the heart of Vanderbilt's order (3-4-5 hitters Aaron Westlake, Jason Esposito, Mike Yastrzemski). In the ninth, Vanderbilt put a pair of runners on base with one out. Price settled in though and struck out Conor Harrell looking for the second out. After a wild pitch advanced runners, Price ended the game with a called third strike on Tony Kemp. The three-game series attendance was 24,726, the best three-game mark in Carolina Stadium history. Roth picked up SEC Pitcher of the Week honors as well for his Friday night win.





WIN ANYWAY

At the midpoint in the conference slate, the Gamecocks took an 11-4 conference mark to Starkville for a weekend series with the Mississippi State Bulldogs. Carolina scored in six of nine innings in the Friday night opner and Christian Walker was 4-for-5 with two runs scored as the Gamecocks set down MSU 8-2 with Roth improving to 9-1 as well. Carolina's 5-3 loss on Saturday was more painful than usual as center fielder Jackie Bradley Jr. sustained a broken left wrist diving for a ball in the outfield in the fifth inning. Heading into the rubber game, it was a "MASH" unit lined up for the Gamecocks with the entire Opening Day starting outfield not available. Along with Bradley's injury, Adam Matthews was back in Columbia after sustaining a serious hamstring injury vs. Vanderbilt and Evan Marzilli could not play on Sunday due to a medical condition.

"Win Anyway," became the motto from head coach Ray Tanner. And his players followed suit. Down 3-2 entering the top of the fourth, the Gamecocks made their move, batting around to score four runs on five hits and take a three-run lead. All four runs in the fourth would come with two outs. With runners on first and third, Christian Walker got it started as he singled up the middle to score Robert Beary tying the game at 3-3. Brady Thomas gave the Gamecocks the lead with a single to left field that was followed by RBI base hits from Jake Williams and Adrian Morales that extended Carolina's lead to three runs. That offensive output continued in the fifth as Carolina batted around for the second straight inning, this time scoring five runs to go ahead 11-3 on the Bulldogs. Wingo tallied a RBI sacrifice fly with the bases loaded. With one out and the bags still full, Thomas drove in three more runs with a triple down the right field line. Jake Williams added a RBI double as Carolina went ahead 11-3 on MSU. Christian Walker would pick up SEC Player of the Week honors after his weekend in Starkville. Walker had a phenomenal weekend at the plate batting .909 (10-for-11) along with a sacrifice fly RBI and four walks against the Bulldogs in 16 plate appearances. He had 14 total bases for the weekend and a 1.273 slugging percentage as well.

That winning would continue through the Auburn series at home as the Gamecocks swept the Tigers to improve to 17-4 in conference play. Carolina tallied wins of 2-1, 10-2 and 7-3 to remain in a three-way tie atop the Southeastern Conference with nine games remaining on the schedule. After winning one of three games at Ole Miss, the Gamecocks returned home for the final home conference series of the year vs. the upstart Arkansas Razorbacks. After falling in the series opener 6-2 to the Hogs, the Gamecocks would respond in game two as Scott Wingo capped off a thrilling game with a walk-off homer in the bottom of the ninth to lift Carolina to a 6-5 victory. Wingo roped the 0-1 offering from Arkansas righthander Ryne Stanek just out of the reach of the Razorback right fielder and into the Carolina bullpen for his fourth home run of the year, sending the announced crowd of 7,765 fans home happy. It was Wingo's third walk-off hit of the year; he had the game-winning RBI single in a 2-1 win over Auburn on April 29 and also drove in the winning run in the ninth in a 2-1 win over Georgia. Senior Day was on Sunday and It would be all South Carolina then in the rubber game as Colby Holmes came within one pitch of a complete game shutout as Carolina won the series with a 7-1 win vs. the Razorbacks. Steven Neff was the offensive star for the Gamecocks as he went 3-for-4 with a pair of home runs and three RBI. The Gamecock lefthander, who had a total of five career hits coming into the weekend, finished the series 6-for-8 with three home runs, a double and five RBI.



SEC CHAMPIONS

South Carolina had one thing in mind when the team made its drive to Tuscaloosa, Ala. for the final conference series of the season, a series victory and a conference championship. Despite a one-run loss to Alabama in the opener, Carolina knew that fate was in the team's hands. Win the final two games, South Carolina would earn a Southeastern Conference championship and the No. 1 seed at the SEC Tournament. Walker, Mooney, Wingo and Marzilli were a combined 9-for-14 in game two as Carolina held on for a 6-3 win over the Crimson Tide. That set the scene for the final day and with a championship on the line, the Gamecocks delivered as Carolina broked out of the gates with an early two-run lead off RBIs from Walker and Neff and behind solid work from Colby Holmes and three relievers the Gamecocks defeated Alabama 3-2 to claim the school's third conference championship. Matt Price came up big in the ninth inning going three up and three down to seal the championship. Price coaxed Taylor Dugas into a fly out to center field, tallied the second out on a ground ball and sealed the win with a strikeout looking against Jared Reaves.

2010, 2011 NATIONAL CHAMPIONS • 11-TIME COLLEGE WORLD SERIES PARTICIPANT



SOUTH CAROLINA (2) GEORGIA SOUTHERN (1)

A stellar pitcher's duel went South Carolina's way as the Gamecocks outlasted Georgia Southern, 2-1, at the NCAA Columbia Regional at Carolina Stadium.

Michael Roth (12-3) got the win for the Gamecocks, pitching seven-plus innings while allowing just two hits and one unearned run while striking out four. Matt Price picked up his 16th save of the season with 1.2 perfect innings, striking out three of the five hitters he faced.

Georgia Southern righthander Andy Moye (7-2) pitched his second complete game of the year but came up just short, giving up just two runs - one earned - on four hits while striking out four and walking two.

South Carolina managed four hits in the game and Georgia Southern had just two; those numbers marked a season-low total for both teams. No player for either team had more than one hit in the game.

Brady Thomas, Adrian Morales, Jake Williams and Robert Beary had the Gamecocks' four hits; Shawn Payne and Scooter Williams had the pair for the Eagles.

Georgia Southern would find its way onto the scoreboard first in the third inning. Brent Pugh reached on a fielder's choise, then moved to second on a wild pitch. A single from Scooter Williams put runners at the corners with one out. Then, an attempt to hold the runner at first was bobbled by the Carolina first baseman, allowing Pugh to score on the play and give the Eagles a 1-0 lead.

Carolina tied the game in the fourth when Scott Wingo was hit by a pitch to lead off the inning then advanced to third as an errant pickoff throw sailed into right field. A sacrifice fly to center by Thomas brought Wingo home to tie the game at 1-1.

Carolina broke ahead in the sixth. After Christian Walker drew a one-out walk, Thomas executed a hit-and-run to perfection to put runners at the corners. Morales followed with a base hit to score Walker and give the Gamecocks the lead at 2-1.

Meanwhile, Georgia Southern continued to struggle against the Gamecock pitching. In fact, no Eagle baserunner advanced past first base after the third inning. Roth retired 11 hitters in a row before he hit the first batter of the eighth inning, giving way to John Taylor. Taylor would then record a strikeout before being lifted in favor of Price, who proceeded to strike out the next two batters to end the inning.

Price then worked a 1-2-3 ninth, including a strikeout of the nation's leading home-run hitter, Victor Roache, to end the ballgame.

SOUTH CAROLINA (11) STETSON (5)

South Carolina exploded for 10 runs in the third and fourth innings and advanced to the NCAA Columbia Regional championship game with an 11-5 win over Stetson at Carolina Stadium.

Colby Holmes (7-3) got the win with 6.2 strong innings of work, giving up four runs on seven hits while walking just one and striking out three. It was the sixth time in 2011 Holmes went six innings or longer; in all six such outings, he earned a victory.

Four Gamecocks registered multi-hit outings with Robert Beary leading the way. He went 2-for-3 with a grand slam - Carolina's second of the season - to tie a career high with four RBIs. Evan Marzilli, Scott Wingo and Christian Walker all had two hits in the game - Wingo was also hit by a pitch twice to increase his school-record career total to 59 - and Jake Williams and Peter Mooney both drove in a pair of runs.

For Stetson, it was Mitchel Brennan taking top honors with a 2-for-4 day that included a three-run home run, his second of the Columbia Regional. Jeff Simpson, Robert Crews and Sean Emory all had two hits as well.

The Hatters got on the board first when, with two outs in the second, first baseman Trey Blackman hit his first home run of the season to give Stetson a 1-0 lead.

The Gamecocks then exploded in the third and fourth innings. After Marzilli led off with a double and Wingo moved him to third with a base hit, Walker was hit by a pitch to load the bases with no one out. Marzilli would score to tie the game at 1-1 when Brady Thomas hit into a double play, putting a runner at third with two outs. However, three consecutive walks to Morales, Williams and Mooney brought home Wingo to give the Gamecocks a 2-1 lead. Beary then came through with his first career grand slam to blow the game wide open, giving the Gamecocks a 6-1 lead and delighting the Carolina Stadium crowd of 7,335.

An inning later, it was more of the same as Marzilli and Wingo led off with backto-back singles, then Walker singled up the middle to bring home Marzilli and make it 7-1. After a walk to Thomas and a fielder's choice by Morales erased Wingo at home, Williams ripped a 2-RBI double to left center to bring home Walker and Thomas and increase the lead to 9-1. A sacrifice fly by Mooney one batter later brought home Morales, moving the Gamecocks into double digits at 10-1.

Steven Neff delivered his fifth home run of the season on the first pitch of the fifth inning, roping one into the right-field bullpen, to increase Carolina's lead to 11-1.

Stetson would not go quietly, however. With two outs in the seventh, Mitchel Brennan roped his second home run of the Columbia Regional to bring home three Hatter runs and cut the Carolina lead to 11-4.

The Hatters would threaten again in the eighth and come away empty, but they managed to scratch out one more run in the ninth. Blackman was hit by a pitch to lead off the inning, moved to second on a walk to Emory, and then scored as Brennan singled to cut the Stetson deficit to 11-5. However, John Taylor would force a ground-out and strike out the final two batters he faced to complete the victory.

2011 NATIONAL CHAMPIONS - RECAP

SOUTH CAROLINA (8) STETSON (2)

Almost 19 hours after it began, South Carolina clinched its second consecutive regional title on Monday afternoon, defeating Stetson 8-2 at Carolina Stadium in a game that was delayed overnight because of severe storms in Columbia.

John Taylor (5-1) picked up the win in relief for the Gamecocks as he went 1.2 innings, giving up one run on two hits while walking a pair. Matt Price earned his 17th save with 2.2 scoreless innings that included two strikeouts. Forrest Koumas got the start and went 4.0 innings, giving up just one run on three hits, but could not return after the game was halted Sunday night. Stetson starter Austin Perez (2-3) was charged with the loss; he gave up four runs on eight hits while walking three and striking out one in 4.1 innings of work.

The game, which began at 7 p.m. Sunday, did not conclude until mid-afternoon Monday after a severe thunderstorm nearly ripped the tarp off the infield and knocked power out to Carolina Stadium. Crews from South Carolina Electric & Gas also had to cut a fallen tree out of power lines behind the left-field bleachers where many gameday staffers and media were parked. Power was restored around 1 a.m., and the Carolina Stadium maintenance and facilities staff worked through the night to clean up debris and damage. As a result, the stadium looked no worse for wear when gates opened at 11:30 a.m. Monday.

Scott Wingo and Christian Walker led the Gamecock offensive effort as both went 3-for-4 and combined to score three runs on the day. Robert Beary and Steven Neff each went 2-for-5; Beary had a triple and Neff swatted a double for his 11th extrabase hit of the year.

For their efforts, Beary was named the Most Valuable Player of the Columbia Regional, and Wingo, Walker, Evan Marzilli, Adrian Morales and Michael Roth were named to the All-Tournament Team.

For Stetson, seven players had one hit apiece. Mark Jones and Mitchel Brennan accounted for two of the seven; both were also named to the All-Tournament Team.

A key to the Carolina victory was the success of their leadoff hitters. In six of the nine innings, the Gamecocks were able to get a leadoff runner on base. Five of those six time the runner scored, accounting for five of the Gamecocks' eight runs in the game.

It took Carolina all of two pitches to find its way on the scoreboard. On the second pitch of the game, Marzilli ripped the 0-1 offering into the right field bullpen for a leadoff home run to give the Gamecocks a 1-0 lead.

However, Stetson would answer in its half of the first. A leadoff single by Jeff Simpson, followed by a sacrifice bunt, another single and then a sacrifice fly from Nick Rickles scored Simpson to tie the game at 1-1. From that point on, however, Koumas allowed just one hit through the next three innings while striking out three.

Meanwhile, the Gamecocks were padding their lead. A leadoff triple from Beary in the third led to another run as he scored on a sacrifice fly from Marzilli to give the Gamecocks the lead back at 2-1. Wingo and Walker would then record back-to-back singles to give the Gamecocks runners at the corners with two out, but they were stranded there.

In the fourth, a leadoff walk to Morales led to another run as Williams sacrificed him to second and a base hit from Beary brought him around to make the score 3-1. Steven Neff would then rip his 11th extra-base hit of the season to put runners at second and third, but again they would be stranded as a groundout ended the inning.

For the fourth time in five innings, the leadoff runner reached in the fifth when Wingo singled for the second time in the game. Another single by Walker put two on with no out, and a sacrifice bunt from Brady Thomas moved them to second and third. After an intentional walk to Morales loaded the bases with one out, Williams hit a deep fly to right that brought home Wingo to put the Gamecocks ahead 4-1. Another walk to Mooney loaded the bases just before the game was halted at 8:24 p.m.

Neither team could do much after the restart until the Hatters put together several great at-bats in the seventh. Back-to-back singles from Trey Blackman and Sean Emory, followed by a sacrifice bunt from Brennan, put runners at second and third with one out. A walk to Simpson loaded the bases for the Hatters, leading to Price getting the call to grind out the final eight outs. And grind he did - after a long at-bat, Robert Crews reached on an error and all runners advanced to bring Stetson to within a pair at 4-2, moving the tying run to second. But Price was able to fight through two more tough at-bats and induce a flyout to right - whereupon Jake Williams fired a strike to home plate to force the runner to hold at third base - and a sharp groundout to Wingo to end the inning.

After coming away empty in the eighth, the Gamecocks doubled their offensive output in the ninth. Another leadoff single for Wingo, followed by a hit-and-run from Walker, put runners at the corners with no out. Following a Brady Thomas strikeout, Stetson elected to intentionally walk Morales for the second time in the game (his third walk overall). Exactly like in the fifth inning, Williams hit a deep fly ball to bring home Wingo and give the Gamecocks a 5-2 lead. But unlike the fifth, Mooney followed up with a base hit to bring home Walker from second to make the score 6-2. Then, with two runners still aboard, Beary roped a fly ball to deep center field that the Stetson outfielder could not haul in, leading to a two-base, two-run error to increase the Gamecocks' lead to 8-2.After that, it was all but academic for Price, despite giving up a pair of singles in the ninth. He got a groundout, a strikeout and a flyout to end the ballgame and send Carolina back to the Super Regional.

2011 NATIONAL CHAMPIONS - RECAP

SOUTH CAROLINA (5) CONNECTICUT (1)

Lefthander Michael Roth pitched 8.1 solid innings, and second baseman Scott Wingo drove in two runs as South Carolina defeated Connecticut 5-1 in game one of the NCAA Columbia Super Regional at Carolina Stadium.

Roth (13-3) was his usual dominant self, allowing just one run - unearned - on six hits while striking out two and walking three in 8.1 innings of work. He has now gone 30.0 consecutive innings, spanning the entirety of his last four starts, without surrendering an earned run. It was Roth's seventh time this season to pitch eight or more innings. First-round draft pick Matt Barnes (11-5) took the loss for UConn, surrendering all five runs on eight hits while walking a pair and striking out six.

Wingo had his eighth two-RBI game of the season as he went 2-for-5, driving in runs in the third and fifth inning as the Gamecocks climbed out of an early hole. Evan Marzilli was also 2-for-5 in the game with a double, and Steven Neff had his fifth multi-hit game of the year with a 2-for-4 effort that included a double. On the year, 12 of Neff's 18 hits have gone for extra bases.

The Huskies jumped out to a 1-0 lead in the first when George Springer got a two-out single to center, then advanced to second as the ball was misplayed by the Gamecock outfield. He would score one batter later when Mike Nemeth singled through the left side to put the Huskies on the board.

Early on, Barnes was able to overpower the Gamecock hitters as he struck out the side in the first and fanned four total batters in his first trip through the Carolina order. But the second run through the lineup proved to be a different story.

With two out in the third, Marzilli doubled off the wall in left to put a runner in scoring position for Wingo. The Gamecock second baseman came through with a base hit, bringing Marzilli home to tie the game at 1-1.

An inning later, the Gamecocks again rallied with two outs as Jake Williams drew a walk to start things off. After Peter Mooney singled to put runners at first and third, Barnes would uncork a wild pitch that allowed Williams to score from third and give the Gamecocks a 2-1 lead.

Carolina would add some insurance and gain some breathing room in the fifth. Neff led off with a double and moved onto third base after a misplay in left field. After Marzilli struck out, Wingo came through again with a single to center, scoring Neff to put the Gamecocks up 3-1. It would be the first of four straight Carolina hits - a wild pitch moved Wingo from first to third, after which Walker singled to bring him home, increasing the Gamecock lead to 4-1. After Walker moved to second on a passed ball, Brady Thomas singled to bring home Walker and make the score 5-1. Another hit from Morales would chase Barnes from the game; the Gamecocks would get only two hits in the final 3.2 innings against the UConn bullpen.

Meanwhile, Roth was cruising. After allowing a leadoff single to John Andreoli in the third, the lefthander did not give up another hit until the seventh inning. In fact, from the third through the sixth, no UConn baserunner advanced past first base. Roth was able to get out of a jam in the seventh as Wingo started a 4-6-3 double play to erase the first hit, and then after UConn put runners at the corners with two out, he was able to get another grounder to Wingo to end the inning. He appeared to get stronger as the game went on - he recorded back-to-back strikeouts in the eighth, his first two punchouts of the game.

After Roth left to a thunderous ovation from the sellout crowd of 8,242, John Taylor only needed six pitches to end the ballgame.

SOUTH CAROLINA (8) CONNECTICUT (2)

Christian Walker hit a go-ahead solo home run in the eighth inning, and South Carolina added five more insurance runs in the ninth as the Gamecocks advanced to the College World Series for the second straight year with an 8-2 victory over Connecticut at Carolina Stadium.

For the second straight year, Walker provided the eventual winning blast for Carolina as he roped a 1-0 offering from UConn starter Greg Nappo over the wall in left field to give the Gamecocks their first lead of the game at 3-2, sending the Carolina Stadium sellout crowd of 8,242 into a frenzy. It was in the eighth inning of the 2010 Super Regional against Coastal Carolina in Myrtle Beach that Walker hit a two-out, two-strike, three-run bomb that gave Carolina a 10-9 lead and propelled the Gamecocks to victory and kept alive the eventual national championship run.

The Gamecocks still needed an insurance run in the ninth. They batted around and got five - with just two hits.

Evan Marzilli led things off with a walk, then moved to third when Scott Wingo attempted a sacrifice bunt. He beat the throw to first for a base hit, and the UConn infield misplayed the ball, allowing Marzilli to move to third. The Huskies then intentionally walked Walker to load the bases and went to the bullpen for their closer, Kevin Vance. Brady Thomas would take Vance's first offering to deep left field, scoring Marzilli on the sacrifice fly to make it 4-2 Carolina as all three runners advanced. Another intentional walk, this one to Adrian Morales, brought Jake Williams to the plate, who entered the game 6-for-11 with the bases loaded. But the second pitch to Williams hit him in the leg, bringing home Wingo to make it 5-2.

Peter Mooney, who had hit several balls hard on the night, finally got one to fall. He ripped a double to the gap in right-center, scoring Walker and Morales to give the Gamecocks a 7-2 lead. A groundout from Robert Beary one batter later brought home Williams from third to make it 8-2 and give Carolina closer Matt Price a lot of breathing room. He needed very little, actually. A one-out single and a walk were all the Huskies managed in the ninth as Price struck out the final two batters he faced, setting off the traditional "dogpile" celebration on the Carolina Stadium pitcher's mound.

Generals Bard

John Taylor (6-1) earned the win with 1.2 innings of relief, allowing no runs on two hits while walking and striking out one apiece; he was the pitcher of record when the Gamecocks took the lead. Colby Holmes got the start and pitched quite well, save for one bad stretch in the second inning where he gave up four straight hits. He went 4.1 innings, giving up two runs on five hits while striking out two and walking none. Price earned his 17th save of the year with two scoreless innings, striking out four. UConn starter Greg Nappo (10-3) took the loss as he gave up three runs on 10 hits in 7.1 innings.

Williams, Mooney and Beary all finished with two hits and two RBIs on the night to lead the Gamecock offensive effort. Morales also had two hits and scored a pair of runs. Wingo was the fifth Gamecock to register two hits on the night as Carolina totaled 12 as a team, equaling their best output of the postseason.

For Connecticut, the 7-8-9 hitters in their lineup were a combined 6-for-11 while the rest of the Huskies were 4-for-24 on the night.

UConn looked like it would take the life out of the ballpark early as the Huskies jumped out to a 2-0 lead in the second inning. After the first two batters to the plate failed to reach base, UConn put together four straight hits. Nick Ahmed started with a single, then went to third as Elliot had a base hit of his own. Martin then singled to bring home Ahmed and give the Huskies a 1-0 lead, and then Ferriter ripped a base hit to center, scoring Elliot to make it 2-0.

From that point on, however, the Gamecocks managed to keep Connecticut off the scoreboard. Holmes retired the next seven batters he faced and only allowed one more hit before giving way to Jose Mata with one in the fifth Mata only faced two batters, but induced a double play and a groundout in his relief stint.

The double-play ball was quite nice to the Gamecocks as the fifth, sixth and seventh innings all ended on the twin killing. None was bigger than the bottom of the sixth, though. After Tyler Webb gave up a single to the one batter he faced, Taylor allowed another hit to Ryan Fuller that put runners at the corners with one out. An intentional walk to Ahmed loaded the bases. But the Gamecocks got what they were looking for - a one-hopper straight back to Taylor, who got the force out at home and then saw Beary fire to first to end the inning.

Carolina first got on the board in the fourth. Brady Thomas doubled with one out for the Gamecocks' second hit of the game, and then with two outs, Jake Williams ripped a double down the right field line to bring home Thomas and put the Gamecocks on the board at 2-1.

The Gamecocks would tie the game in the sixth as Morales singled to bring up Williams again. For his second straight at-bat, he came through with a base hit to put two on with one out. After Mooney flied out to right for the second out, Beary blooped a base hit into shallow center, allowing Morales to score and tie the game at 2-2; Williams was caught between second and third to end the inning.

After Walker's blast in the eighth, the Gamecocks continued to threaten. A double by Morales and an intentional walk to Williams put two on with one out for Mooney. He hit a frozen rope toward the gap in left center, but UConn center fielder George Springer made a diving catch for the second out, forcing the runners to return. After Beary reached on a fielder's choice and the runners advanced on an error, Steven Neff hit a deep fly to center, but again Springer made a highlight-reel, over-the-shoulder catch on the warning track to end the inning.

South Carolina finished its home season with a 36-4 record, its best at Carolina Stadium and the second-best under Tanner.

SOUTH CAROLINA (5) TEXAS A&M (4)

Scott Wingo's bases loaded RBI single off the base of the right field wall in the bottom of the ninth inning lifted South Carolina to a 5-4 victory over Texas A&M (47-21) on day two of the 2011 College World Series. The Gamecocks advanced to the winner's bracket of the CWS to face top seeded Virginia.

Wingo, who had a career-high four hits on the night and reached base all five times, knocked a 1-2 pitch from Texas A&M reliever Nick Fleece with no outs and the bases loaded to lift Carolina to the one-run victory. Wingo's walk-off hit was his fourth of the season as well, with previous walk-off hits vs. Georgia, Auburn and Arkansas. The inning began with a double by Robert Beary off the right field wall that just missed a home run and was followed up by a base hit by Jackie Bradley Jr. and a walk to Evan Marzilli to set the stage for Wingo's heroics.

"I just saw they brought an outfielder in and I was really trying to get the ball in the air," said Wingo. "When I got two strikes on me, I just tried to battle and I think he threw me an inside fastball I just got it up."

Gamecock reliever Matt Price earned the win after retiring a pair of batters in the ninth inning. He is now 6-3 for the year. Texas A&M reliever Kyle Martin suffered the loss and is 2-3 for the season. He allowed the leadoff double to Beary in the ninth, the lone batter he faced.

Both starters competed strong in the CWS opener for both squads as Gamecock junior left-hander Michael Roth and Texas A&M junior right-hander Ross Stripling

Gammerch Baseball

kept matching zeroes after zeroes after both teams took advantage of a pair of errors to score four runs apiece in the first inning. After allowing three hits in the first two innings, Roth would allow just one hit the rest of the way as he went 7.1 innings and struck out eight batters while walking five. All four runs yielded by Roth were unearned. He has a streak of 37.1 innings dating back to his May 13 start vs. Arkansas without allowing an earned run, that is five consecutive starts for Roth in that span. His season ERA is now 0.97. Stripling went eight innings for Texas A&M and allowed four runs, two earned, on seven hits with six strikeouts and a walk in a no-decision.

"It was a great college baseball game," said South Carolina head coach Ray Tanner. "Going into the first inning tonight, I have to admit that I had been paying attention to the other games and the other pitchers; it appeared that every pitcher seemed to scuffle a little bit in the first inning. Roth had to get in the battle mode and they had the four-spot and we came back and battled our way back into it with a four-spot. Roth did what he's accustomed to doing for us. He gave us a chance to win."

Texas A&M got on board first with four unearned runs in the top of the first inning. Tyler Naquin reached base to lead off the game on a fielding error by Gamecock first baseman Christian Walker. A one-out walk to Matt Juengel gave A&M a pair of runners and TAMU would score their first run on a RBI single up the middle courtesy of Jacob House. After Kevin Gonzales loaded the bases on a two-out walk, the Aggies plated home three runs on a three-run triple off the bat of Brandon Wood down the right field line.

The Gamecocks however answered and tied it up at 4-4 in the bottom half of the first. Marzilli had a leadoff walk followed by a single to Scott Wingo and a base hit by Christian Walker that loaded the bases for no outs. After Stripling balked in Marzilli for a run, Adrian Morales knocked in a run on a grounder to second baseman Andrew Collazo, who threw high to first base allowing both Wingo and Walker to score and advancing Morales to second base. With two outs and Morales on third base, Peter Mooney laced a RBI single through the right side that tied the game up.

South Carolina had 10 hits to just four for Texas A&M. Along with four from Wingo, the Gamecocks also got a 2-for-4 day from Beary. Jackie Bradley Jr. made his first start since April 23 following a wrist injury, his first start in 26 games.

SOUTH CAROLINA (7) VIRGINIA (1)

No. 4 national seed South Carolina (52-14) scored three times in the top of the first and never looked back as they handed top-ranked Virginia (55-11) a 7-1 setback in a winner's bracket game at the 2011 College World Series.

"We played probably one of our better games of the year tonight and we certainly needed it playing a team the quality of Virginia," said South Carolina head coach Ray Tanner. "We pitched extremely well. We played real tough defense, had some timely hitting. Really, probably can't play any better than that."

For the second straight game, the Gamecocks put together a productive first inning. After the first two batters were retired, Christian Walker reached on an error. Jackie Bradley Jr. followed with a run-scoring double into the right-centerfield gap for his first RBI since April 19. Adrian Morales bounced a single over the first baseman's head, scoring Bradley Jr. to make it 2-0. Morales was awarded third base on the play when Virginia errantly tossed the relay throw into the Gamecock dugout. Brady Thomas then belted a double that bounced at the foot of the centerfield wall, scoring Morales, and giving Carolina an early 3-0 lead.

Carolina extended its lead in the third. Morales, Thomas and Peter Mooney stroked consecutive two-out singles, plating a run and giving Carolina a 4-0 advantage.

The Gamecocks chased Virginia starter Will Roberts in the fourth inning when Jake Williams led off with a triple to right-center and scored on Evan Marzilli's double to left. After Wingo sacrificed Marzilli to third, Walker greeted reliever Cody Winiarski with a double down the left field line, extending the lead to 6-0. Roberts was tagged with the loss, just his second of the season in 13 decisions. Williams' triple, his sixth of the season, tied the school single-season record held by Brian Buscher.

Virginia finally got on the board in the bottom of the fourth when John Hicks hammered a 1-0 offering from Colby Holmes over the left field wall for a solo home run. Hicks's eighth of the season was the first hit allowed by Holmes on the evening.

The Cavaliers tried to mount a rally in the fifth. They loaded the bases on two hits and a walk with just one out, forcing head coach Ray Tanner to go to his bullpen. But senior reliever John Taylor worked out of the jam by inducing an inning-ending 1-2-3 double play to preserve the 6-1 advantage. Holmes left the contest after allowing just one run on four hits while matching his career high with seven strikeouts. Taylor was credited with the win after tossing a career-high 4.1 scoreless innings of one-hit relief, improving his record to 7-1 on the season.

"Colby gave us a quality start," added Tanner. "I really felt bad getting him out of there when I did, but we lost the pop-up in the sky there, and just felt like we needed to try to put a ball on the ground. It was 6-1 at that point and they were getting ready to get back in the game. Fortunately, J.T. rode a comebacker and we got out of that. As I said, that is a huge inning. We played extremely well on all fronts and won one of the biggest games of the year for us."

South Carolina added an insurance run in the eighth. Robert Beary led off with a walk, advanced on a sacrifice bunt and after a groundout scored on a two-out RBI single to right by Walker.

An announced crowd of 22,027 was on hand to see the Gamecocks pound out 13 hits on the night, including three each by Morales and Thomas. Virginia was limited to five hits and committed all three of the game's errors.

SOUTH CAROLINA (3) VIRGINIA (2)

The No. 4 national seed South Carolina Gamecocks took advantage of two throwing errors that led to the winning run and advanced to the Championship Series of the 2011 College World Series with a 3-2 13-inning walk-off win over the No. 1 national seed Virginia Cavaliers on Friday night at TD Ameritrade Park in Omaha.

"It really has been amazing," said South Carolina head coach Ray Tanner. "I just - I admire these guys and the players we've had the last couple of years. Their work ethic, their desire to play, to win - they show up and go every day and we've been very fortunate. These (players) do it between the lines. And that's just hard - it's so hard - and I coached for a long time and was unable to get to Omaha as a head coach and then we were able to be here for a few times. It's something you never take for granted. We played in the Finals last year and we get back there again. It's really hard to explain. I'm grateful. These guys deserve a tremendous amount of credit. They've been able to perform in the most difficult circumstances. We've had some outstanding players at different times step up. It's all I can say, really. I'm just ecstatic to be part of this group."

Brady Thomas led off the bottom of the 13th with a solid single to center for the Gamecocks (53-14). Cody Winiarski, the fourth Cavalier pitcher of the evening, tried to nail pinch runner Adam Matthews at second base on Peter Mooney's bunt attempt, but threw wildly and both runners were safe. Robert Beary then laid down a sacrifice bunt that Winiarski threw past the third base bag and bounced out of play, allowing Matthews to scamper home with the winning run. The win sends the defending national champion Gamecocks to the Championship round for the second straight year.

"I obviously knew we were bunting," said Matthews. "The pitcher, he made a heck of a play when I was going to second. Supposedly he swung it down there really good. He overthrew it a bit. I saw it get past him. Thought about going to third but I'm glad I didn't because the center fielder was backing up pretty good. Beary had a great bunt there then and I slid in head first to third. And the umpire motioned, signaled I was safe. I got up. I didn't know where the ball was. Coach Holbrook and everyone was telling me to go, go, so it worked out well."

Gamecock reliever Matt Price (7-3) pulled a Houdini act in escaping the top of the 13th inning, giving Carolina a chance for the win in the bottom of the frame. David Coleman opened the Virginia 13th with a leadoff walk. Colin Harrison followed with a single to short. Keith Werman bunted for a base hit to load the bases with no outs. After a strikeout, John Barr lined out to second baseman Scott Wingo, who flipped to shortstop Mooney, doubling Harrington off second. Price threw 5.2 scoreless innings of relief, allowing seven hits and five walks with five strikeouts while throwing 95 pitches. Price's 5.2 innings was a season-high and the fourth time that he has thrown at least 3.0 innings this year.

"I don't know where to begin," said Tanner. "That game had so much involved in that and I said to Michael (Roth) after the game, I said: Did you pitch tonight? It seemed like so long ago that he was in the game. But he had a great start for us and put us in a great position. We misplayed a couple of balls to give them a chance to tie it up and then it was off and running. We escaped a couple of jams. They got out of a couple. Coach O'Connor and his staff, they have tremendous players. And we knew it was going to be like this. We didn't expect to be extra innings so much, but this game certainly could have gone either way and we just kept hanging in there and were fortunate to get a couple of breaks at the end."

Trailing 1-0, the Gamecocks got on the board in the bottom of the fourth inning as they jumped on Cavalier reliever Kyle Crockett. Christian Walker belted a one-out double to the right field wall. Jackie Bradley Jr. followed with a single to short and Adrian Morales was hit by a pitch to load the bases. Brady Thomas lofted a two-run double to left, giving Carolina its first lead of the game at 2-1.

The lead held until the eighth inning when the Gamecock defense, which had been steady all season, betrayed them. Curtis Taylor reached on a throwing error by Morales to open the inning. After he moved to second on a sacrifice bunt, John Hicks grounder scooted between the legs of Mooney for an error, scoring Taylor with the game-tying run.

The Gamecocks wasted a golden opportunity in the bottom of the eighth inning. Jake Williams singled to lead off the frame and moved to second on a sacrifice bunt. Wingo was hit by a pitch and Walker walked on four pitches to load the bases. But Cavalier closer Branden Kline was able to strikeout both Bradley Jr. and Morales, ending the threat. The Gamecocks fanned a season-high 18 times on the evening.

Both starting pitchers, the staff aces, were impressive. Carolina lefthander Michael Roth worked the first seven innings, allowing four hits and one run with two walks and three strikeouts. Virginia southpaw hurler Danny Hultzen, the second player taken in the MLB draft earlier this month, was outstanding in his 3.0 innings of work before leaving the game due to illness. He fanned eight of the 10 batters he faced, while throwing 32 of 40 pitches for strikes. Cavalier hurler Branden Kline was effective in relief, hurling 5.0 scoreless frames, allowing just three hits with seven strikeouts.

Virginia's run in the top of the second inning was the first earned run allowed by Michael Roth since May 13, snapping a streak of 38.1 innings.

2011 NATIONAL CHAMPIONS - RECAP

SOUTH CAROLINA (2) FLORIDA (1)

For the second straight game, the Gamecocks used a pair of throwing errors to score the winning run in extra innings, as No. 4 national seed South Carolina outlasted the No. 2 national seed Florida Gators, 2-1 in 11 innings, in the first game of the bestof-three College World Series Championship Series in Omaha.

With one out in the 11th, Christian Walker, who was playing with a fractured hamate bone in his left wrist, singled up the middle. With Walker attempting to steal second base, catcher Mike Zunino's throw sailed into centerfield, allowing Walker to scramble to third. Centerfielder Bryson Smith's throw then bounced past the third base bag and into the stands, allowing Walker to score the go-ahead run.

"I knew it was going to take a lot of pain specifically for me not to play," said Walker. I can't say enough about (South Carolina athletic trainer) Brainard Cooper and Dr. (John) Walsh and Dr. (Chris) Mazoue (of USC Orthopedics & Sports Medicine) and (also) everybody at Methodist Hospital for doing everything they did. And you know, for the last half of yesterday, I think I didn't think I was going to be able to play. But you know, they came out and really - I mean I'm speechless about it. They did a great job. I can't thank them enough."

Florida (53-18) got on the board first in the bottom of the third inning without the benefit of a hit. Tyler Thompson led off the inning with a walk, was sacrificed to second, moved to third on a wild pitch and scored on Cody Dent's sacrifice fly.

The lead lasted until the eighth when the Gamecocks (54-14) finally got to Gator starter Hudson Randall. Peter Mooney led off with a walk, moved to second on Robert Beary's sacrifice bunt, advanced to third on Evan Marzilli's fly to center and scored on Scott Wingo's clutch two-out RBI single up the middle. Wingo's hit was his first since going 4-for-4 in the MCWS opener against Texas A&M on June 19.

"Randall had my number all night," said Wingo. "That last at-bat, I think I swung through two sliders and I just said to myself: Stay late. If I get beat inside, I get beat inside. He threw another curveball and I was able to hit it up the middle."

The Gators had a strong opportunity to win the game in the bottom of the ninth. With John Taylor on the mound for Carolina, Zunino opened the inning with a walk. After failing on two sacrifice bunt attempts, Brian Johnson laced a single to right field, advancing Zunino to third. John Adams was intentionally walked to load the bases with no one out. With the infield pulled in, Wingo made a diving stop on Tyler Thompson's grounder and threw to the plate to nail Zunino for the first out. Daniel Pigott then bounced into a 4-2-3 inning-ending double play, sending the game into extra innings.

"After we got an out and the infield was in and Pigott comes up, he's a good runner," said South Carolina head coach Ray Tanner. "We turned it the hard way. Would we have been able to turn it had (the defense) been back and you would say, well, maybe, because it seemed like a tailor-made double play. But he runs really well and you can't be close, even if you don't get a double play you get the out at the plate and you're still playing. My coaches are sitting there and we were afraid that he's such a good runner that he could stay out of a double play. That's why I kept (the infield) in."

"I'm out there to make plays," added Wingo. "John gave us two ground balls, so that was big. I just focus on the ball. Big pick by (South Carolina catcher Robert) Beary. Real big pick by Beary."

Both teams had a chance to score in the 10th. The Gamecocks had runners on first and second with one out before Nick Maronde, the fourth Gator hurler, worked out of the jam. The Gators nearly plated the winning run in the bottom of the frame when Zunino singled to left, but Jake Williams gunned down Dent, who was trying to score from second base, to end the threat.

"I had one of those weird intuitions that the ball was going to get hit to me, honestly, and I was just ready to make an accurate throw and try to get it in the air and make it have a close chance for a play," said Williams. "The ball was sure enough hit to me and I got a good throw on it."

Taylor worked two scoreless innings of relief to earn the win and improve his record to 8-1, while Maronde (0-1) was tagged with the loss. Matt Price worked around a leadoff single in the 11th for his 19th save of the season.

Forrest Koumas, the Gamecock starter, was effective in his first appearance at the CWS. He worked 5.2 innings, allowing just three hits and one run with one walk and four strikeouts. The freshman hurler, who was making his first appearance since a four-inning stint against Stetson on June 5, threw 86 pitches, 54 for strikes.

"Coach Meyers just told me to stick to what I've been doing, hitting the spots and let the defense play behind me," said Koumas.

Hudson Randall, the Gators' sophomore right-hander, allowed just three runners through the first seven frames - a first-inning double by Christian Walker, an infield error on a ball hit by Adrian Morales in the second, and a fourth-inning single by Morales. He left the contest after tossing 7.2 innings in which he surrendered just three hits and one run with one walk and six strikeouts. He threw 84 pitches, 56 for strikes.

"Incredible college baseball game," said Tanner. "I thought we were going to have trouble getting a guy on base there for a long time against Hudson Randall. He was very special. You see (Danny) Hultzen (of Virginia) a few nights ago, and you see Randall go out there tonight. Although they are different guys, they have one thing in common; they're very special on the mound. We were just able to hang in there and keep to a minimum.'

Sameers Baselal

SOUTH CAROLINA (5) FLORIDA (2)

The South Carolina Gamecocks rode the stellar pitching of Michael Roth to defeat the Florida Gators, 5-2, and sweep the best-of-three College World Series Championship Series Tuesday night at TD Ameritrade Park in Omaha in front of an announced crowd of 26,721. The win gave the Gamecocks back-to-back National Championships in Division I College Baseball. Carolina finished 10-0 in the 2011 NCAA Tournament (3-0 in Regional, 2-0 in Super Regional, 5-0 in MCWS) becoming the first team to go 10-0 in NCAA Tournament play in one season.

The Gamecocks, who entered the tournament as the number four national seed, have now established NCAA records with 16 consecutive postseason wins and 11 consecutive wins in the College World Series. While in Omaha, South Carolina defeated Texas A&M, number one seed Virginia twice, and number two seed Florida twice without a loss. Carolina becomes only the ninth repeat champion in MCWS history and first since Oregon State in 2006 and 2007.

'It's difficult to put into words what we've experienced in the last few days and having been at Rosenblatt last year and having the good fortune of closing that out and getting an opportunity to come to T.D. Ameritrade this year was very special," said South Carolina head coach Ray Tanner . "Of course you get here, you want to win a game or two and we've really played some great baseball while we were here and it's hard for me to understand it all right now. I'll have to let it sink in a little bit. I want to take a moment to recognize Coach O'Sullivan and the Florida Gators. What a great team, what a tremendous team, classy organization. They play the game the right way. You never like to lose games but you like to play people like the Gators and Coach O'Sullivan because you get after it and you play the game the right way. You can rest assured; he'll be back in Omaha time and time again. Our players, they've made it happen between the lines. They made plays. They made pitches. They got big hits. They always felt they had a chance to win. They believed. I thought they did a tremendous job of keeping baseball in perspective. We never thought that we were an awesome team; we just thought we were good enough to win at times. When the opportunity would present itself, we could try to find a way late in the game to win some games. And not often we go double-digit hits or double-digit runs but these guys believed they could win and they got in position to do that a lot.'

The Gamecocks (55-14) broke out in front in the bottom of the third inning when they sent eight men to the plate, scoring three times off Florida starter Karsten Whitson (8-1). Peter Mooney led off the frame with a double down the left field line and advanced to third on Robert Beary's sacrifice bunt. After Evan Marzilli walked, Scott Wingo lofted a sacrifice fly to right, scoring Mooney with the game's first run. After Jackie Bradley Jr. walked, Christian Walker's bouncer to short eluded Nolan Fontana and rolled into centerfield for an error, allowing Marzilli to score and sending Bradley to third. Brady Thomas chopped an infield single over the pitcher's mound, scoring Bradley Jr. and putting Carolina on top 3-0.

Florida (53-19) answered with a single run in the top of the fourth. Mike Zunino led off the inning with a home run over the left field wall. The solo blast was his teamleading 19th round tripper and just the third home run allowed by Roth all season. Zunino had three of the Gators' six hits on the night.

The Gators had chances to get closer when they put their first two batters on base in both the fifth and sixth innings, but Roth was able to work his way out both jams.

South Carolina got an insurance run in the bottom of the sixth when Mooney crushed a 3-1 offering from reliever Tommy Toledo into the Gator bullpen beyond the right field wall for his fourth home run of the season, giving the Gamecocks a 4-1 advantage. Mooney's round tripper was the only home run hit by the Gamecocks in their five-game stay in Omaha.

Florida cut the deficit to 4-2 with a run in the top of the eighth. Zunino doubled to center off Roth and scored on John Adams' two-out single off reliever John Taylor, but Matt Price caught pinch-hitter Tyler Thompson looking to end the uprising.

Carolina came right back with one of its own in the bottom of the frame. Beary singled to center, moved to second on Marzilli's sacrifice bunt, advanced to third on a wild pitch and scored on Wingo's bouncer to right over the pulled-in infield.

Roth (14-3) was lifted after 7.2 innings of work. The junior southpaw allowed just five hits and two runs with two walks and six strikeouts. He threw 127 pitches, 77 for strikes. In 38.1 innings of work over the past two years at the College World Series, Roth has posted a 1.17 ERA, second-best all-time. Price worked the final 1.1 innings for his 20th save of the season. That 20th save ties for second on South Carolina's single-season list. He is also now tied with Rob Mosser (1990-93) for the career record at Carolina with 30 saves.

For the season, Roth now ranks on South Carolina's single-season charts in ERA (2nd, 1.06), starts (T1st, 20), Innings (3rd, 145) and wins (T5th, 14). Roth's 14 wins ties for the national lead with his ERA second nationally.

As a team, South Carolina finished with a 1.31 ERA in 10 NCAA Tournament games. The Gamecocks' bullpen finished 6-0 with five saves and a 0.53 ERA in 33.2 innings of work in the NCAAs and did now allow an extra base-hit the entire CWS.

South Carolina had six players that made the 2011 NCAA Division I Baseball Men's College World Series All-Tournament Team. Catcher Robert Beary, first baseman Christian Walker, second baseman Scott Wingo, shortstop Peter Mooney, designated hitter Brady Thomas and pitchers Michael Roth and Matt Price.

2011 NATIONAL CHAMPIONS - RECAP/POSTSEASON BOX SCORES

Stetson

Wingo was named Most Outstanding Player as well. Wingo hit .333 over five games in the series with four RBI including three in the finals and also made several stellar defensive plays throughout the CWS. He has now been hit by 63 pitches in his career, extending school record. Wingo finished his career having appeared in 254 games, one shy of the school record (255 Michael Campbell (2003-06).

	2011 Roster	
3	Adrian Morales	INF
4	Robert Beary	OF/C
5	Patrick Harrington	OF/C
6	Peter Mooney	INF
8	Scott Wingo	INF
9	Steven Neff	LHP/OF
10	Drake Thomason	RHP
11	Will Casey	LHP
13	Christian Walker	1B
14	John Taylor	RHP
15	Nolan Belcher	LHP
17	Jose Mata	RHP
18	Dante Rosenberg	С
19	Jackie Bradley Jr.	OF
20	Jake Watson	INF
22	Matt Price	RHP
25	Adam Westmorelan	d LHP
26	Adam Matthews	OF
27	Forrest Koumas	RHP
28	Spencer Jordan	RHP
29	Michael Roth	LHP/1B
30	Erik Payne	INF
31	Evan Marzilli	OF
33	Alex Burrell	LHP
34	Greg Brodzinski	С
35	Logan Munson	LHP
36	Brady Thomas	С
38	Tyler Webb	LHP
39	Patrick Sullivan	RHP
40	Jake Williams	OF
42	DeSean Anderson	OF
44	Colby Holmes	RHP
45	Bryan Harper	LHP

Head Coach: Ray Tanner Associate Head Coach: Chad Holbrook Assistant Head Coach: Jerry Meyers Assistant Coach: Sammy Esposito Student Assistant Coach: Brian Buscher

South Carolina 2, Georgia Southern 1 June 3, 2011										
G.Southern	AB	R	н	RBI	BB	so				
Payne, cf	4	0	1	0	0	0				
Phillips, ss	4	0	0	0	0	1				
Roache, rf	3	0	0	0	1	1				
Cochrane, 1b	3	0	0	0	0	0				
Burruss, dh	3	0	0	0	0	1				
Richardson, c	2	0	0	0	0	1				
Morgan, 2b	2	0	0	0	1	1				
Pugh, 3b	2	1	0	0	0	1				
Brown, ph/3	3b 1	0	0	0	0	1				
Williams, lf	3	0	1	0	0	1				
Totals	27	1	2	0	2	8				
S. Carolina	AB	R	н	RBI	BB	so				
Marzilli, cf	4	0	0	0	0	1				
Wingo, 2b	3	1	0	0	0	1				
Walker, 1b	3	1	0	0	1	0				
Thomas, c	3	0	1	1	0	0				
Morales, 3b	3	0	1	1	0	0				
Williams, lf	2	0	1	0	1	0				
Mooney, ss	2	0	0	0	0	0				
Beary, rf	3	0	1	0	0	0				
Matthews, dh	3	0	0	0	0	2				
Totals	26	2	4	2	2	4				
GSU	001	000	000	1	2	1				
SC	000	101	00X	2	4	1				
E - Moye, Wa 5. HBP - T R Thomas. SB -	ichard				9B - C - Mo					
G. Southern	IP	Н	R	ER	BB	к				
Moye	8.0	4	2	1	2	4				
S. Carolina	IP	н	R	ER	BB	к				
S. Carolina Roth	7.0	п 2	к 1	ER 0	вв 2	к 4				
Taylor	0.1	0	0	0	0	4				
1 ay 101	0.1	0	0	0	0	1				

Win - Roth. Loss - Moye. Save - Price WP - Roth. HBP - by Moye (Wingo); by Roth (T. Richardson). Time: 2:16. Attendance: 8,091

0 3

1.2

South Carolina 11, Stetson 5 June 4, 2011											
	AB	R	Н	RBI	BB	so					
lf	5	0	2	1	0	1					
)	5	0	2	0	0	2					
2h	4	0	1	0	0	0					


Simpson, lf	5	0	2	1	0	1
Crews, 2b	5	0	2	0	0	2
Carhart, 3b	4	0	1	0	0	0
Lashley, 3b	1	0	0	0	0	1
Rickles, c	3	0	0	0	0	0
Carlton, c	1	0	0	0	0	1
Jones, ss	4	0	0	0	0	1
Theisen, cf	3	1	0	0	1	0
Blackman, 1b	3	2	1	1	0	1
Emory, dh	3	1	2	0	1	0
Brennan, rf	4	1	2	3	0	0
Totals	36	5	10	5	2	7
	4.0	п		DDI	nn	60
S. Carolina	AB	R	н	RBI	BB	SO
S. Carolina Marzilli, cf	АВ 5	к 2	н 2	RBI 0	0 BB	SU 0
Marzilli, cf	5	2	2	0	0	0
Marzilli, cf Wingo, 2b	5 3	2 1	2 2	0 0	0	0 1
Marzilli, cf Wingo, 2b Walker, 1b	5 3 4	2 1 1	2 2 2	0 0 1	0 0 0	0 1 1
Marzilli, cf Wingo, 2b Walker, 1b Thomas, dh	5 3 4 4	2 1 1 1	2 2 2 0	0 0 1 0	0 0 0 1	0 1 1 1
Marzilli, cf Wingo, 2b Walker, 1b Thomas, dh Morales, 3b	5 3 4 4 4	2 1 1 1 2	2 2 2 0 1	0 0 1 0 0	0 0 0 1 1	0 1 1 1 0
Marzilli, cf Wingo, 2b Walker, 1b Thomas, dh Morales, 3b Williams, rf	5 3 4 4 4 3	2 1 1 1 2 1	2 2 2 0 1	0 0 1 0 0 2	0 0 0 1 1 1	0 1 1 1 0 0
Marzilli, cf Wingo, 2b Walker, 1b Thomas, dh Morales, 3b Williams, rf Mooney, ss	5 3 4 4 4 3 2	2 1 1 2 1 2 1 1	2 2 2 0 1 1 1	0 0 1 0 0 2 2	0 0 1 1 1 1	0 1 1 1 0 0 0
Marzilli, cf Wingo, 2b Walker, 1b Thomas, dh Morales, 3b Williams, rf Mooney, ss Beary, c	5 3 4 4 3 2 3	2 1 1 1 2 1 1 1 1	2 2 2 0 1 1 1 2	0 0 1 0 0 2 2 4	0 0 1 1 1 1 0	0 1 1 1 0 0 0 0
Marzilli, cf Wingo, 2b Walker, 1b Thomas, dh Morales, 3b Williams, rf Mooney, ss Beary, c Neff, lf	5 3 4 4 4 3 2 3 4	2 1 1 2 1 1 1 1 1 1	2 2 2 0 1 1 1 2 1	0 0 1 0 2 2 4 1	0 0 1 1 1 1 0 0	0 1 1 1 0 0 0 0 0 2
Marzilli, cf Wingo, 2b Walker, 1b Thomas, dh Morales, 3b Williams, rf Mooney, ss Beary, c Neff, lf	5 3 4 4 4 3 2 3 4	2 1 1 2 1 1 1 1 1 1	2 2 2 0 1 1 1 2 1	0 0 1 0 2 2 4 1	0 0 1 1 1 1 0 0	0 1 1 1 0 0 0 0 0 2
Marzilli, cf Wingo, 2b Walker, 1b Thomas, dh Morales, 3b Williams, rf Mooney, ss Beary, c Neff, lf Totals	5 3 4 4 3 2 3 4 32	2 1 1 2 1 1 1 1 1 1 1 1	2 2 2 0 1 1 1 2 1 12	0 0 1 0 0 2 2 4 1 10	0 0 1 1 1 1 1 0 0 4	0 1 1 1 0 0 0 0 0 2 5

DP - STET 3; SC 1. LOB - STET 7; SC 6. 2B - Simpson; Marzilli; Williams; Beary. HR - Blackman; Brennan; Beary; Neff. HBP - Blackman; Wingo 2; Walker; Beary. SF - Mooney. SB - Wingo.

Stetson	IP	н	R	ER	BB	К
Dorsey	2.2	7	6	6	3	2
Griffin	0.1	3	4	4	1	1
Dye	2.0	2	1	1	0	0
O'Neill	3.0	0	0	0	0	2
	ID					
S. Carolina	IP	Н	R	ER	BB	К
5. Carolina Holmes	6.2	н 7	к 4	ЕК 4	1 1	к 3
Holmes	6.2	7	4	4	1	3
Holmes Webb	6.2 0.1	7 0	4 0	4 0	1 0	3 0

Win - Holmes. Loss - Dorsey.

HBP - by Dorsey (Walker); by Dye (Wingo); by O'Neill (Beary); by O'Neill (Wingo); by Taylor (Blackman). Time: 2:47. Attendance - 7,335.



Price



2011 NATIONAL CHAMPIONS - POSTSEASON BOX SCORES

South Carolina 8, Stetson 2 June 5/6, 2011

S. Carolina	AB	R	Н	RBI	BB	so
Marzilli, cf	4	1	1	2	0	0
Wingo, 2b	4	2	3	0	1	0
Walker, 1b	4	1	3	0	1	0
Thomas, dh	4	0	0	0	0	2
Morales, 3b	2	2	0	0	3	1
Williams, rf	2	0	0	2	0	1
Mooney, ss	3	1	1	1	2	0
Beary, c	5	1	2	1	0	0
Neff, lf	5	0	2	0	0	1
Totals	33	8	12	6	7	5
_						
Stetson	AB	R	Н	RBI	BB	SO
Simpson, lf	3	1	1	0	2	1
Crews, 2b	4	0	1	1	0	0
Carhart, 3b	5	0	1	0	0	0
Rickles, c	3	0	0	1	0	1
Jones, ss	3	0	1	0	1	1
Theisen, cf	2	0	0	0	1	0
Blackman, 1b	4	1	1	0	0	2
Emory, dh	4	0	1	0	0	1
Brennan, rf	2	0	1	0	1	1
Totals	30	2	7	2	5	7
SC STET	101 100	110 000	004 100	8 2	12 7	1 1

E - Morales; Theisen. DP - SC 2; STET 1. LOB - SC 10; STET 10. 2B - Neff. 3B - Beary. HR - Marzilli. HBP - Theisen. SH - Thomas; Williams; Crews; Brennan. SF - Marzilli; Williams 2; Rickles. CS - Jones.

S. Carolina	IP	Н	R	ER	BB	К	
Koumas	4.0	3	1	1	2	3	
Webb	0.2	0	0	0	1	2	
Taylor	1.2	2	1	1	2	0	
Price	2.2	2	0	0	0	2	
Stetson	IP	Н	R	ER	BB	К	
Perez	4.1	8	4	4	3	1	
Dye	0.1	0	0	0	1	0	
Boyd	3.1	3	2	2	2	3	
Griffin	0.1	0	1	0	1	1	
Powell	0.1	1	1	0	0	0	
Dorsey	0.1	0	0	0	0	0	

Win - Taylor. Loss - Perez. Save - Price HBP - by Price (Theisen). Time: 3:18. Attendance: 6,718



South Carolina 5, Connecticut 1 June 11, 2011									
Connecticut	AB	R	н	RBI	BB	so			
Mazzilli, 2b	4	0	1	0	0	0			
Andreoli, rf	4	0	1	0	0	0			
Springer, cf	4	1	1	0	0	1			
Nemeth, 1b	4	0	1	0	0	1			
Fuller, 3b	3	0	0	0	1	0			
Ahmed, ss	4	0	0	0	0	0			
Elliot, c	3	0	1	0	1	0			
Friel, dh	2	0	0	0	1	0			
Martin, ph	1	0	0	0	0	0			
Ferriter, lf	4	0	1	0	0	0			
Totals	33	1	6	1	3	2			
S. Carolina	AB	R	н	RBI	BB	so			
Marzilli, cf	5	1	2	0	0	2			
Wingo, 2b	5	1	2	2	0	1			
Walker, 1b	3	1	1	1	1	1			
Thomas, dh	3	0	1	1	1	0			
Morales, 3b	4	0	1	0	0	0			
Williams, rf	2	1	0	0	2	1			
Mooney, ss	3	0	1	0	1	1			
Beary, c	4	0	0	0	0	1			
Neff, lf	4	1	2	0	0	2			
Totals	33	5	10	4	5	9			
LICONINI	100	000	000			2			
UCONN SC	100 001	000 130	000 00X	1 5	6 10	2 3			

E - Springer; Ferriter; Marzilli; Morales; Mooney. DP - SC 2; LOB - UCONN 8; SC 9. 2B - Marzilli; Neff. SB - Marzilli; Morales. CS - Williams

Connecticut	IP	Н	R	ER	BB	К	
Barnes	4.1	8	5	5	2	6	
Feehan	2.2	1	0	0	3	2	
Glynn	1.0	1	0	0	0	1	
S. Carolina	IP	Н	R	ER	BB	к	
S. Carolina Roth	IP 8.1	Н 6	R 1	ER 0	BB 3	К 2	
					22		

Win - Roth. Loss - Barnes.

WP - Barnes 2. PB - Elliot. Time: 2:45. Attendance: 8,242.



South Carolina 8, Connecticut 2 June 12, 2011

S. Carolina	AB	R	н	RBI	BB	so
Marzilli, cf	4	1	0	0	1	2
Wingo, 2b	5	1	2	0	0	2
Walker, 1b	4	2	1	1	1	1
Thomas, dh	3	1	1	1	0	0
Morales, 3b	4	2	2	0	1	0
Williams, rf	3	1	2	2	1	0
Mooney, ss	4	0	2	2	1	0
Beary, c	5	0	2	2	0	0
Neff, lf	5	0	0	0	0	0
Totals	37	8	12	8	5	5
Connecticut	AB	R	Н	RBI	BB	SO
Mazzilli, 2b	5	0	0	0	0	1
Mazzilli, 2b Andreoli, rf	5 4	0 0	0 1	0 0	0 0	1 0
,		-	0	-	-	-
Andreoli, rf	4	0	1	0	0	0
Andreoli, rf Springer, cf	4 4	0 0	1 0	0 0	0 0	0 1
Andreoli, rf Springer, cf Nemeth, 1b	4 4 4	0 0 0	1 0 1	0 0 0	0 0 0	0 1 1
Andreoli, rf Springer, cf Nemeth, 1b Fuller, 3b	4 4 4 4	0 0 0 0	1 0 1 1	0 0 0 0	0 0 0 0	0 1 1 2
Andreoli, rf Springer, cf Nemeth, 1b Fuller, 3b Ahmed, ss	4 4 4 4 3	0 0 0 0 1	1 0 1 1 1	0 0 0 0 0	0 0 0 0 1	0 1 1 2 0
Andreoli, rf Springer, cf Nemeth, 1b Fuller, 3b Ahmed, ss Elliot, c	4 4 4 3 4	0 0 0 0 1 1	1 0 1 1 1 2	0 0 0 0 0 0	0 0 0 0 1 0	0 1 1 2 0 0
Andreoli, rf Springer, cf Nemeth, 1b Fuller, 3b Ahmed, ss Elliot, c Martin, dh	4 4 4 3 4 3	0 0 0 0 1 1 0	1 0 1 1 1 2 2	0 0 0 0 0 0 1	0 0 0 0 1 0 1	0 1 1 2 0 0 0 0
Andreoli, rf Springer, cf Nemeth, 1b Fuller, 3b Ahmed, ss Elliot, c Martin, dh Ferriter, lf	4 4 4 3 4 3 4	0 0 0 1 1 0 0	1 0 1 1 1 2 2 2	0 0 0 0 0 0 0 1 1	0 0 0 0 1 0 1 0	0 1 1 2 0 0 0 0 2
Andreoli, rf Springer, cf Nemeth, 1b Fuller, 3b Ahmed, ss Elliot, c Martin, dh Ferriter, lf	4 4 4 3 4 3 4	0 0 0 1 1 0 0	1 0 1 1 1 2 2 2	0 0 0 0 0 0 0 1 1	0 0 0 0 1 0 1 0	0 1 1 2 0 0 0 0 2

E - Wingo; Mazzilli; Fischer. DP - SC 3. LOB - SC 10; UCONN 8. 2B - Thomas; Morales; Williams; Mooney; Beary. HR - Walker. HBP - Thomas; Williams. SF -Thomas

S. Carolina	IP	Н	R	ER	BB	К
Holmes	4.1	5	2	2	0	2
Mata	1.0	0	0	0	0	0
Webb	0.0	1	0	0	0	0
Taylor	1.2	2	0	0	1	1
Price	2.0	2	0	0	1	4
Connecticut	IP	Н	R	ER	BB	К
Nappo	7.1	10	3	3	1	5
Fischer	0.2	1	3	3	3	0
Vance	1.0	1	2	2	1	0

Win - Taylor. Loss - Nappo. Save - Price. WP - Taylor. HBP - by Nappo (Thomas); by Vance (Williams). PB - Beary. Time: 2:46. Attendance: 8,242.



2010, 2011 NATIONAL CHAMPIONS • 11-TIME COLLEGE WORLD SERIES PARTICIPANT

South Carolina 5, Texas A&M 4 June 19, 2011


Texas A&M	AB	R	н	RBI	BB	so
	АБ 4	к 1	п 0	KDI 0	ББ 0	30
Naquin, rf Bratsen, cf	4	0	1	0	0	2
,	5 1	1	0	0	3	2
Juengel, dh	4	1	1	1	5 0	0
House, 1b	4	0	0	0	0	3
Smith, 3b	-			-		-
Curl, 2b	0 2	0	0	0	0 2	0
Gonzalez, c		-	0	0	2	-
Wood, lf	3 4	0	1	3	0	1
Jackson, ss	-	0	1	0	0	1
Collazo, 2b/3b	4	0	0	0	0	1
Totals	29	4	4	4	5	10
S. Carolina	AB	R	н	RBI	BB	so
Marzilli, rf	3	1	1	0	2	0
Wingo, 2b	4	1	4	1	0	0
Walker, 1b	4	1	1	0	0	0
Thomas, dh	4	0	0	0	0	3
Morales, 3b	4	1	0	1	0	0
Williams, lf	4	0	0	0	0	1
Mooney, ss	4	0	1	1	0	1
Beary, c	4	1	2	0	0	0
Bradley Jr., cf	4	0	1	0	0	1
Totals	35	5	10	3	2	6
TAM	400	000	000	4	4	1

E - Collazo; Walker. DP - SC 1. LOB - TAM 5; SC 9. 2B - Wingo; Beary. 3B - Wood. HBP - Wingo. SH -Bratsen; Wood. SB - Juengel; House.

Texas A&M	IP	Н	R	ER	BB	К	
Stripling	8.0	7	4	2	1	6	
Martin	0.0	1	1	1	0	0	
Fleece	0.0	2	0	0	1	0	
S. Carolina	IP	Н	R	ER	BB	К	
S. Carolina Roth	IP 7.1	н 4	R 4	ER 0	BB 5	K 8	
					BB 5 0		
Roth	7.1	4	4	0	5		

Win - Price. Loss - Martin.

WP - Stripling 2. HBP - by Stripling (Wingo). BK -Stripling. Time: 2:42. Attendance: 23,395



June 21, 2011									
S. Carolina	AB	R	Н	RBI	BB	so			
Marzilli, rf	5	1	1	1	0	1			
Wingo, 2b	3	0	0	0	0	0			
Walker, 1b	5	1	2	2	0	0			
Bradley Jr., cf	5	1	2	1	0	1			
Morales, 3b	5	2	3	1	0	1			
Thomas, dh	4	0	3	1	0	1			
Matthews, p	h 1	0	0	0	0	1			
Mooney, ss	4	0	1	1	0	1			
Beary, c	4	1	0	0	1	0			
Williams, lf	3	1	1	0	1	1			
Totals	39	7	13	7	2	7			
Virginia	AB	R	н	RBI	BB	SO			
Virginia Taylor, ss	AB 4	R 0	Н 2	RBI 0	BB 0	SO 1			
Taylor, ss	4	0	2	0	0	1			
Taylor, ss Barr, lf	4 3	0 0	2 0	0 0	0 0	1 0			
Taylor, ss Barr, lf Hicks, c	4 3 4	0 0 1	2 0 1	0 0 1	0 0 0	1 0 0			
Taylor, ss Barr, lf Hicks, c Proscia, 3b	4 3 4 4	0 0 1 0	2 0 1 0	0 0 1 0	0 0 0 0	1 0 0 2			
Taylor, ss Barr, lf Hicks, c Proscia, 3b Hultzen, dh	4 3 4 4 4	0 0 1 0 0	2 0 1 0 1	0 0 1 0 0	0 0 0 0 0	1 0 0 2 0			
Taylor, ss Barr, lf Hicks, c Proscia, 3b Hultzen, dh Swab, cf	4 3 4 4 4 3	0 0 1 0 0 0	2 0 1 0 1 0	0 0 1 0 0 0	0 0 0 0 0 1	1 0 2 0 0			
Taylor, ss Barr, lf Hicks, c Proscia, 3b Hultzen, dh Swab, cf Coleman, rf	4 3 4 4 4 3 3	0 0 1 0 0 0 0	2 0 1 0 1 0 1	0 0 1 0 0 0 0	0 0 0 0 0 0 1 0	1 0 2 0 0 1			
Taylor, ss Barr, lf Hicks, c Proscia, 3b Hultzen, dh Swab, cf Coleman, rf King, 1b	4 3 4 4 3 3 3 1	0 0 1 0 0 0 0 0 0	2 0 1 0 1 0 1 0	0 0 1 0 0 0 0 0 0	0 0 0 0 0 1 0 0	1 0 2 0 0 1 2			
Taylor, ss Barr, lf Hicks, c Proscia, 3b Hultzen, dh Swab, cf Coleman, rf King, 1b Werman, 2b	4 3 4 4 3 3 3 1	0 0 1 0 0 0 0 0 0 0	2 0 1 0 1 0 1 0 0	0 0 1 0 0 0 0 0 0 0 0	0 0 0 0 0 0 1 0 0 1	1 0 2 0 0 1 2 1			

E - Proscia; King. DP - SC 2. LOB - SC 11; VA 5. 2B - Marzilli; Walker; Bradley Jr.; Thomas; Hultzen. 3B - Williams. HR - Hicks. HBP - Wingo; Barr. SH -Wingo; Mooney; Williams. SB - Bradley Jr.

1 5 3


000 100 000

S. Carolina	IP	н	R	ER	BB	К
Holmes	4.1	4	1	1	1	7
Taylor	4.1	1	0	0	1	0
Price	0.1	0	0	0	0	0
Virginia	IP	н	R	ER	BB	к
Roberts	3.1	8	6	3	1	2
Winiarski	1.2	2	0	0	0	1
Crockett	2.0	1	0	0	0	2
Thompson	1.1	2	1	1	1	2
Silverstein	0.1	0	0	0	0	0
Mayberry	0.1	0	0	0	0	0

Win - Taylor. Loss - Roberts.

VA

HPB - by Holmes (Barr); by Thompson (Wingo). PB - Hicks. Time: 3:10. Attendance: 22,027



2011 NATIONAL CHAMPIONS - POSTSEASON BOX SCORES

South Carolina 7, Virginia 1 June 21, 2011

South Carolina 3, Virginia 2 June 24, 2011

Virginia	AB	R	н	RBI	BB	so
Taylor, ss	7	1	0	0	0	1
Barr, lf	6	0	3	0	Õ	0
Hicks, c	5	0	1	0	1	0
Proscia, 3b	4	1	0	0	1	1
King, 1b	4	0	1	0	2	2
Swab, cf	3	0	2	0	1	0
Shifflett, pi	r/cf 0	0	0	0	0	0
Gragnani, j		0	0	0	0	1
Halley, cf	` 1	0	0	0	0	0
Coleman, rf	4	0	1	0	1	2
Harrington, d	h 6	0	2	0	0	1
Werman, 2b	4	0	1	0	1	0
Totals	45	2	11	0	7	8
S. Carolina	AB	R	Н	RBI	BB	so
Marzilli, rf	5	0	1	0	0	4
			1	0	0	-1
Wingo, 2b	3	0	0	0	1	2
Wingo, 2b Walker, 1b	3 5	0 1				
Walker, 1b	5		0	0	1	2
	5	1	0 1	0 0	1 1	2 1
Walker, 1b Bradley Jr., cf Morales, 3b	5 5	1 1	0 1 1	0 0 0	1 1 1	2 1 3
Walker, 1b Bradley Jr., cf Morales, 3b	5 5 5 6	1 1 0	0 1 1 0	0 0 0 0	1 1 1 0	2 1 3 2
Walker, 1b Bradley Jr., cf Morales, 3b Thomas, dh Matthews,	5 5 5 6	1 1 0 0	0 1 1 0 2	0 0 0 0 2	1 1 1 0 0	2 1 3 2 3
Walker, 1b Bradley Jr., cf Morales, 3b Thomas, dh Matthews, Mooney, ss	5 5 5 9 pr 0	1 1 0 0 1	0 1 1 0 2 0	0 0 0 0 2 0	1 1 1 0 0 0	2 1 3 2 3 0
Walker, 1b Bradley Jr., cf Morales, 3b Thomas, dh Matthews, Mooney, ss Beary, c	5 5 6 pr 0 5	1 1 0 0 1 0	0 1 1 0 2 0 2	0 0 0 0 2 0 0	1 1 0 0 0 1	2 1 3 2 3 0 0
Walker, 1b Bradley Jr., cf Morales, 3b Thomas, dh	5 5 6 pr 0 5 5	1 1 0 0 1 0 0	0 1 1 0 2 0 2 1	0 0 0 0 2 0 0 0 0	1 1 1 0 0 0 0 1 0	2 1 3 2 3 0 0 3
Walker, 1b Bradley Jr., cf Morales, 3b Thomas, dh Matthews, Mooney, ss Beary, c Williams, lf	5 5 6 pr 0 5 5 4 43	1 1 0 0 1 0 0 0 0	0 1 1 0 2 0 2 1 1	0 0 0 2 0 0 0 0 0 0	1 1 1 0 0 0 1 0 0 4	2 1 3 2 3 0 0 3 0 0
Walker, 1b Bradley Jr., cf Morales, 3b Thomas, dh Matthews, Mooney, ss Beary, c Williams, lf Totals	5 5 6 pr 0 5 5 4 43	1 1 0 0 1 0 0 0 3	0 1 1 0 2 0 2 1 1 1 9	0 0 0 2 0 0 0 0 0 0 2 2	1 1 0 0 0 1 0 0	2 1 3 2 3 0 0 3 0 18

E - Winiarski 2; Morales; Mooney. DP - VA 1; SC 4. LOB - VA 15; SC 14. 2B - Walker; Thomas; Beary. HBP - Coleman; Wingo 2; Morales. SH - Barr; Proscia; Werman; Marzilli; Beary; Williams. SB - Barr.

Virginia	IP	н	R	ER	BB	К
Hultzen	3.0	1	0	0	0	8
Crockett	4.0	4	2	2	0	3
Kline	5.0	3	0	0	4	7
Winiarski	0.0	1	1	0	0	0
S. Carolina	IP	Н	R	ER	BB	К
Roth	7.0	4	1	1	2	3
		~		~	~	0
Taylor	0.1	0	1	0	0	0

Win - Price. Loss - Winiarski.

WP - Roth. HBP - by Roth (Coleman); by Crockett (Morales); by Kline (Wingo); by Kline (Wingo). Time: 4:25. Attendance: 25,882



2010, 2011 NATIONAL CHAMPIONS • 11-TIME COLLEGE WORLD SERIES PARTICIPANT

2011 NATIONAL CHAMPIONS - POSTSEASON BOX SCORES







S. Carolin	ia	AB	R	Н	RBI	BB	so	
Wingo, 2ł)	5	0	1	1	0	2	
Bradley Jr.	., cf	5	0	0	0	0	2	
Walker, 11)	5	1	2	0	0	1	
Thomas, c	lh	4	0	1	0	0	0	
Matthe	ws, p	r/dh0	0	0	0	1	0	
Morales, 3	b	5	0	1	0	0	0	
Williams,	lf	5	0	1	0	0	1	
Mooney, s	s	3	1	0	0	1	1	
Beary, c		3	0	1	0	0	1	
Marzilli, r	f	4	0	0	0	0	2	
Totals		39	2	7	1	2	10	
Florida		AB	R	н	RBI	BB	so	
Fontana, s		д	0	0	0	0	0	
Smith, cf	5	4	0	2	0	1	1	
Tucker, 1b		4	0	1	0	1	0	
Zunino, c	,	4	0	1	0	1	1	
Johnson, c	11	5	0	3	0	0	0	
Wilson		0	0	0	0	0	0	
Adams, 2t	· ·	2	0	0	0	1	1	
		3	1	0	0	2	1	
Thompson Discott	1, 11	5	0	0	0	0	0	
Pigott, rf		3	0	1	1	0	1	
Dent, 3b		34	1	1 8	1	6		
Totals		34	1	0	1	0	5	
SC	000	000	010	01	2	7	1	
UF	001	000	000	00	1	8	3	
E - Wingo LOB - SC Adams 2.	7; U	F 10.	2B - W	Valkei	SH -	Bear	y; Fon	
S. Carolir	ia	IP	Н	R	ER	BB	К	
Koumas		5.2	3	1	1	1	4	
Webb		2.1	1	0	0	2	0	
Taylor		2.0	3	0	0	3	0	
Price		1.0	1	0	0	0	1	
Florida		IP	н	R	ER	BB	к	
Randall		7.2	3	1	1	1	6	
Rodriguez		0.2	1	0	0	0	2	
Maddox		1.0	2	0	0	0	0	
Maronde		1.0	1	1	1	0	1	
T T		1.0	-	1	1	1	1	


South Carolina 2, Florida 1 June 27, 2011

Win - Taylor. Loss - Maronde. Save - Price WP - Koumas Time: 3:35. Attendance: 25,851

0 0 0 1 1

0.2

Larson






South Carolina 5, Florida 2 June 28, 2011

Florida	AB	R	Н	RBI	BB	so
Smith, cf	4	0	1	0	0	1
Fontana, ss	2	0	0	0	0	0
Zunino, c	3	2	3	1	1	0
Tucker, rf	4	0	0	0	0	1
Adams, 2b	4	0	1	1	0	0
Pigott, lf	3	0	0	0	0	0
Thompson, p	oh/lf1	0	0	0	0	1
Johnson, dh/p	2	0	0	0	1	1
Ramjit, 1b	3	0	1	0	0	2
Moyer, ph	1	0	0	0	0	0
Dent, 3b	3	0	0	0	0	1
McMahan	1	0	0	0	0	0
Totals	31	2	6	2	2	7
	4.D	п		DDI	ЪD	50
S. Carolina	AB	R 0	H 1	RBI 2	BB 0	so
Wingo, 2b	3 4	-	-	-	•	0
Bradley Jr., cf	4	1	0	0	1	3
Walker, 1b	-	0	2	0	1	0
Thomas, dh	4	0	2	1	0	2
Matthews, pl		0	0	0	0	0
Morales, 3b	3	0	1	0	0	0
Williams, lf	3	0	0	0	0	3
Mooney, ss	3	2	2	1	0	0
Beary, c	3	1	1	0	0	0
Marzilli, rf	2	1	1	0	1	0
Totals	30	5	10	4	3	8
UF	000	100	010	2	6	1

E - Fontana. DP - UF; SC 1. LOB - UF 7; SC 11. 2B - Zunino; Morales; Mooney; Marzilli. HR - Zunino; Mooney. HBP - Fontana; Johnson; Wingo; Morales; Williams. SH - Fontana; Mooney; Beary; Marzilli. SF - Wingo.

Florida	IP	Н	R	ER	BB	К
Whitson	4.2	4	3	1	2	4
Toledo	0.2	1	1	1	0	1
Johnson	1.0	3	0	0	0	2
DeSclafani	0.1	0	0	0	0	1
Rodriguez	1.0	2	1	1	1	0
Larson	0.1	0	0	0	0	0
S. Carolina	IP	Н	R	ER	BB	К
Roth	7.2	5	2	2	2	6
Taylor	0.0	1	0	0	0	0
Price	1.1	0	0	0	0	1

Win - Roth. Loss - Whitson. Save - Price WP - Rodriguez. HBP - by Whitson (Wingo); by Whitson (Williams); by Roth (Johnson); by Whitson (Morales) by Roth (Fontana). Time: 3:21. Attendance: 26,721



1.

Overall Batting & Fielding

Overall Record: 55-14; Home: 36-4; Away: 12-8; Neutral: 7-2

(More than 120 pla	te appearant	ces)																			
	AVG GP-S	AB	R	Н	2B	3B	HR	RBI	ТВ	SLG	BB I	HBP	SO	OB%	SF	SH	SB-ATT	РО	Α	Ε	FLD
Christian Walker	.358 69-69	271	64	97	21	1	10	62	150	.554	36	6	30	.438	4	0	4-7	629	25	9	.986
Scott Wingo	.338 69-68	240	47	81	8	1	4	31	103	.429	44	17	36	.467	3	10	7-8	137	245	11	.972
Brady Thomas	.316 63-60	231	32	73	10	3	4	43	101	.437	23	2	46	.375	5	4	1-1	320	22	5	.986
Evan Marzilli	.291 65-59	220	39	64	14	2	3	31	91	.414	25	6	63	.375	2	10	6-7	115	6	3	.976
Robert Beary	.289 65-60	211	31	61	14	1	3	35	86	.408	12	10	26	.352	3	7	4-4	266	22	2	.993
Adrian Morales	.281 68-68	249	44	70	16	0	3	40	95	.382	30	12	35	.378	5	4	7-11	38	129	11	938
Peter Mooney	.280 69-69	254	45	71	15	1	4	37	100	.394	44	5	31	.390	5	14	3-6	97	188	14	.953
Jake Williams	.268 62-58	209	29	56	10	6	2	38	84	.402	21	11	29	.361	3	7	1-4	79	1	0	1.000
Jackie Bradley Jr.	.247 42-42	162	32	40	10	1	6	27	70	.432	22	4	38	.346	3	1	2-3	86	2	2	.978
(Fewer than 120 pla	ate appearan	ces)																			
Jake Watson	.500 10-1	4	1	2	1	0	0	3	3	.750	1	0	1	.600	0	0	1-1	1	1	0	1.000
Dante Rosenberg	.500 2-1	2	0	1	0	0	0	1	1	.500	0	0	0	.500	0	0	0-0	6	1	0	1.000
Greg Brodzinski	.333 10-2	12	3	4	0	0	0	2	4	.333	0	2	1	.429	0	0	0-0	6	0	0	1.000
Adam Matthews	.264 34-29	110	26	29	4	2	2	14	43	.391	16	2	22	.367	0	7	4-6	31	1	2	.941
Steven Neff	.254 23-18	71	11	18	7	0	5	7	40	.563	2	1	20	.284	0	1	0-0	16	6	2	.917
Erik Payne	.250 9-2	8	2	2	1	0	0	0	3	.375	0	0	2	.250	0	0	0-0	0	1	0	1.000
Michael Roth	.200 11-3	15	3	3	1	0	0	4	4	.267	4	0	5	.368	0	0	0-0	8	35	2	.956
DeSean Anderson	.191 21-13	47	10	9	4	0	0	5	13	.277	6	1	14	.291	1	4	1-1	8	0	0	1.000
Patrick Harrington	.000 3-1	3	0	0	0	0	0	0	0	.000	2	0	2	.400	0	0	0-0	0	0	0	.000
Matt Price	.000 1-0	1	0	0	0	0	0	0	0	.000	0	0	1	.000	0	0	0-0	2	7	0	1.000
Totals	.294 69	2320	419	681	136	18	46	380	991	.427	288	79	402	.385	34	69	41-59	1859	747	69	.974
Opponents	.227 70	2250	212	511	70	4	28	192	673	.299	228	71	536	.316	12	53	38-54	1771	637	72	.971

]	Pitchin	ng										
	ERA	W-L	APP	GS	CG S	SHO/CB	SV	IP	н	R	ER	BB	so	2B	3B	HR	BK	B/AVG.	WP	HBP
Michael Roth (L)	1.06	14-3	21	20	1	0/1	0	145.0	108	36	17	41	112	16	2	3	0	.208	9	12
John Taylor (R)	1.14	8-1	50	0	0	0/2	0	71.1	45	12	9	28	63	7	0	0	2	.185	2	9
Matt Price (R)	1.83	7-3	36	0	0	0/2	20	59.0	44	12	12	20	75	5	1	1	0	.213	2	7
Forrest Koumas (R)	2.96	6-1	19	12	0	0/1	0	73.0	59	28	24	29	63	7	1	3	2	.230	2	14
Colby Holmes (R)	3.69	7-3	18	13	0	0/1	0	85.1	76	38	35	21	77	12	0	13	1	.232	4	6
(Fewer Then 58 Inni	ngs)																			
Alex Burrell (L)	0.00	0-0	2	0	0	0/0	0	0.1	1	0	0	0	0	1	0	0	0	.333	0	1
Patrick Sullivan (R)	1.35	2-0	10	2	0	0/0	1	20.0	14	5	3	9	21	2	0	1	0	.203	1	0
Jose Mata (R)	1.76	3-0	23	0	0	0/1	1	30.2	30	7	6	13	16	4	0	0	0	.263	0	6
Steven Neff (L)	2.45	3-1	12	7	0	0/0	0	36.2	29	11	10	10	29	3	0	0	1	.228	3	6
Tyler Webb (L)	3.00	3-1	22	5	0	0/1	0	36.0	34	19	12	17	28	8	0	1	1	.248	2	3
Bryan Harper (L)	5.40	1-0	22	1	0	0/1	1	18.1	17	12	11	17	18	1	0	0	0	.250	5	0
Adam Westmoreland	(L)5.77	/ 1-1	11	9	0	0/1	0	34.1	41	23	22	18	26	3	0	5	1	.299	2	3
Will Casey (L)	6.75	0-0	3	0	0	0/0	0	2.2	1	2	2	3	3	0	0	1	0	.111	0	0
Logan Munson (L)	7.71	0-0	11	0	0	0/1	0	7.0	12	7	6	2	5	1	0	0	0	.364	1	4
Totals	2.45	55-14	69	69	1	4/4	23	619.2	511	212	169	228	536	70	4	28	71	.227	33	71
Opponents	5.55	14-55	69	69	5	1/1	8	590.1	681	419	364	288	402	136	18	46	8	.294	46	79

	C	ımu	lativo	e Sco	oring	By I	Innir	ıgs			
	1	2	3	4	5	6	7	8	9	EX	TOTAL
South Carolina	51	55	42	46	55	58	47	44	18	3	419
Opponents	32	29	25	15	14	24	22	32	19	0	212

1975 COLLEGE WORLD SERIES - NATIONAL RUNNERS-UP

The foundation for South Carolina's first trip to the College World Series in 1975 was laid a year earlier when the Gamecocks earned their first invitation to the NCAA Tournament and narrowly missed a trip to Omaha.

It could be argued that the first bricks of that foundation were actually laid in 1970 when former New York Yankee second baseman Bobby Richardson was hired by athletics director Paul Dietzel with a mandate to put Gamecock baseball on the map.

Richardson was South Carolina's first full time baseball coach.

Previously the diamond program was headed by part timers, usually an assistant football coach or physical education professor, or -- in the tenure of Bob Reising (1964-65) -- a professor of English literature.

The Gamecocks had never played an expanded schedule, 34 games in 1969 under football assistant Jack Powers being the most. That team finished with a 12-21-1 record the year before Richardson came on board. The 21-8 mark accomplished under Powers in 1967 represented the record for wins in a season.

To say baseball was a .500 program at best was borne out by statistics.

Over 67 seasons, the Gamecocks had finished with 34 winning records against 33 losing seasons and 10 break even years.

	1975 Roster	
1	David Small	INF
3	Mark Van Bever	2B
4	Tom Luckstone	RHP
5	Robbie Parrish	С
6	Donnie Branham	С
7	Jim Pankovits	3B
8	Jeff Grantz	SS/2B
9	Garry Hancock	OF
11	Chuck McLean	OF/RHP
12	Hank Small	1B/OF
13	Earl Bass	RHP/1B
14	Steve King	OF
15	Steve Cook	OF
16	Greg Ward	RHP
17	John Hinkel	C/1B
18	Greg Keatley	С
19	Don Repsher	OF
20	Scott Thomas	LHP
22	Ed Lynch	RHP
23	Mike Cromer	LHP
24	Tim Lewis	LHP
25	Jim Fleming	INF
26	Ray Lavigne	RHP
27	Jamie Chakales	RHP
	Bill Kimrey	RHP
	Andy LeHeup	OF

Head Coach: Bobby Richardson Asst. Coach: Johnny Hunton

Richardson started slowly, having never coached or managed a team before. However his illustrious 12-year career with the Yankees, which included seven World Series appearances and a Most Valuable Player in the fall classic of 1960, had prepared him well. His first record of 14-20 would be South Carolina's last losing record over the next 30 years.

After an 18-12 finish in 1971, Richardson bumped the schedule up to 41 games in 1972 and finished 25-16. A 26-15-1 record followed in 1973 and the first NCAA bid came along in 1974 when the final record was 48-8. A 2-1 loss to Miami at Starkville, Miss. prevented a trip to Omaha.

The 1975 team featured a four-man pitching rotation of senior right-handers Earl Bass (17-1), Greg Ward (13-4), Raymond Lavigne (8-0) and junior left-hander Tim Lewis (11-0), a starting record of 49-5. The bullpen was used sparingly and contributed two wins and a loss to the final record of 51-6-1.

Bass, runner-up to Arizona State shortstop Jerry Maddox for national player of the year honors, was a first team All-America choice for the second time and senior first baseman Hank Small clubbed 19 home runs with a .390 batting average to also earn All-America honors. Lewis and Lavigne pitched back-to-back no-hit wins as South Carolina lost only four and tied one of 49 regular season games.

That earned a host site for regional play and the Gamecocks swept past The Citadel, Temple and North Carolina State and moved on to Omaha, one of eight teams competing for the national championship.

Bass with relief help from seldom used closer Mike Cromer defeated Seton Hall 3-1 in the first round and Ward downed Eastern Michigan 5-1. Bass came back to defeat Arizona State 6-3 and after three rounds South Carolina was 3-0 and the only undefeated team.

Under a rule change adopted the following year, South Carolina would have earned a bye but under the procedure in force in 1975 there was a drawing and Arizona State won the bye. South Carolina played Texas. Ward had a rare bad game and the Longhorns drubbed the Gamecocks 17-6, leaving three teams in the double elimination field with one loss apiece.

Bass and Ward had each started twice in Omaha while Lewis (11-0) and Lavigne (8-0) had not been used despite their combined record of 19-0

Lewis got his chance, on his mother's birthday, against a well rested Arizona State team and he responded with a 4-1 complete game victory when the Gamecocks rallied from a 1-0 deficit with four runs in the top of the ninth inning against previously undefeated (14-0) Sun Devil ace Greg Cochran.


A scoreless game with two outs in the bottom of the eighth inning, Bob Pate singled and Jerry Maddox

hit a bloop triple that landed a few inches fair in right field to give Arizona State a 1-0 lead.

Second baseman Mark Van Bever doubled to lead off the ninth and shortstop Jeff Grantz bunted the tying run to third. Right fielder Garry Hancock singled to drive in Van Bever. Small singled and Steve King walked to load the bases with one out. A fielder's choice RBI, two Sun Devil errors and a squeeze bunt plated three more runs and South Carolina led 4-1.

Lewis retired the side in the bottom of the ninth and South Carolina, in its first trip ever to the College World Series, met Texas for the national championship. That title eluded the Gamecocks, however, and the Longhorns prevailed 5-1. The only Gamecock run came on a home run by Hank Small.

Bass won his last six decisions in 1974 and first 17 in 1975 to establish a National record of 23 consecutive wins. He finished the season 17-1 and 34-3 for his career. The staff had an earned run average of 2.00 in 503 innings. Pitchers recorded 26 complete games and 13 shutouts.



Team Leaders

Batting Average	Hank Small (.390)
Home Runs	Hank Small (19)
Wins	Earl Bass (17)
Earned Run Average	Earl Bass (1.40)



2010, 2011 NATIONAL CHAMPIONS • 11-TIME COLLEGE WORLD SERIES PARTICIPANT


1977 COLLEGE WORLD SERIES - NATIONAL RUNNERS-UP

Two years after their first trip to the College World Series, the Gamcocks found themselves back in Omaha under a different head coach.

Bobby Richardson, who in seven seasons built the South Carolina program into a national power, resigned and June Raines was brought in to continue the sucess forged by Richardson. For Raines, it was a return to the Gamecock Roost. Following a 10-year career as a catcher in the Cleveland Indians and Washington Senators minor league systems, Raines had served as a student assistant coach under Jack Powers and Richardson while earning bachelor and masters degrees.

Raines inherited a good nucleus from Richardson whose final team, 1976, had compiled a 38-14 record. Richardson's previous two teams were 48-8 in 1974 and 51-6-1 in 1975. He added some outstanding talent in outfielder Mookie Wilson, catcher Johnny Long and right-handed pitcher Randy Martz from the Gamecock football squad to the returnees left by Richardson.

Through his first 20 games, Raines won 68 percent of the time, excellent under most criteria but somewhat



Team Leaders

Batting Average Home Runs Wins Earned Run Average Mookie Wilson (.357) Johnny Hinkel (15) Randy Martz (14) Randy Martz (1.98) short of Richardson's .828 percentage over his final three seasons. After winning 10 of his first 11 games, Raines saw his team lose five and tie one over the next nine. Arch rival Clemson, on the other hand, was unbeaten after 26 games with the best record in the nation.

South Carolina broke the Tigers' win streak with a 2-1 victory at Clemson behind Martz and the Gamecocks compiled a 30-6 record the remainder of the season for a final mark of 43-12-1. The late season surge included two more wins over Clemson for a sweep of the season series.

South Carolina was awarded its fourth consecutive regional site but quickly fell into the losers' bracket with a 7-6 loss to nationally second ranked South Alabama. Starter Randy Martz left the game with the lead but the bullpen couldn't hold it. Carolina would have to win four consecutive games over the next three days if it was to win the regional.

The uphill trek began with a 4-1 win over East Carolina behind a six-hit complete game by right-hander Jim Lewis. The task ahead required two Sunday victories to force a showdown game on Monday.


Ed Lynch, from the Gamecock basketball team, drew the first assignment and stifled South Alabama. He scattered seven hits in an 11-2 rout. Sophomore right-hander Hal Hutchens caused some anxious moments when he allowed 12 hits and walked four but was tough with runners on base. With ninth inning relief help from Lewis, Hutchens came out with a 5-2 win over Wake Forest. With two days rest, Randy Martz got the call vs. the Demon Deacons. Although he allowed 10 hits, he struck out 12. Johnny Hinkel, Mark Van Bever and Mookie Wilson homered as the Gamecocks won 6-1 to clinch a spot in Omaha.

The opening game of the 1977 College World Series was a classic. With undefeated Randy Martz pitching for South Carolina, and Panamanian right-hander Jaime Cocanower for Baylor, the score was tied 1-1 after nine innings with both starters still on the mound.

Martz retired the first two Baylor batters in the top of the 10th but three successive ground ball singles produced a run and the Bears took a 2-1 lead to the bottom of the 10th inning.

Van Bever lashed a double down the left field line and advanced to third when Wilson grounded out to deep shortstop. That brought up left fielder Chuck McLean who hit a line drive on the first pich that carried over Baylor center fielder Burl Coker's head.

Raines said later that he would have held McLean at third if he had been the third base coach. However, after nine innings, he had turned third base coaching duties over to assistant Johnny Hunton "to change over the luck" and Hunton waved McLean past third base.



He slid home safely with an inside the park home run and a 3-2 Gamecock victory.

Lewis scattered eight hits and struck out 14 defeating Cal State-Los Angeles 6-2 and Martz came back on short rest to down Southern Illinois Carbondale 5-4 earning Carolina a bye to the championship round as the only undefeated team.

A shoulder injury to power hitting first baseman Johnny Hinkel (15 home runs) left the Gamecocks a little short. Lynch pitched well in a complete game effort but lost 6-2 to Arizona State setting up another meeting with the Sun Devils. Lewis also pitched well but was on the short end of a 2-1 score and for the second time in two tries, South Carolina finished second in the College World Series.

Martz, with a 14-0 record, was named National Player of the Year, first team All-America and first round draft choice of the Chicago Cubs. He pitched four years in the major leagues. Wilson was second team All-America and played 1,403 major league games in 12 seasons with the Mets and Blue Jays. Lynch played eight years with the Mets and Cubs and became general manager of the Cubs. Lews made it to the big leagues for brief stints with the Mariners, Yankees and Twins.

	1977 Roster	
1	Tom Williams	2B
2	Tom Sotack	RHP
4	Chuck McLean	OF/RHP
5	Robbie Parrish	С
5	Richard Ness	С
7	Johnny Long	С
3	Mookie Wilson	OF/RHP
)	Kevin Karcher	RHP
10	Mark Van Bever	2B/OF
11	Eric Hiltebeitel	C/OF
12	David Small	OF
13	Steve King	1B
14	Greg Jonson	SS
15	Mark Kish	RHP/OF
17	Mike Toalson	LHP
18	Hal Hutchens	RHP
19	Don Repsher	OF
20	Scott Thomas	LHP
21	Randy Martz	RHP
22	Johnny Hinkel	1B/OF
23	Ed Lynch	RHP
24	Bart Murphy	3B
25	Ronnie Crapps	RHP/OF
26	Jim Lewis	RHP
27	Jamie Chakales	RHP
	Bill Allen	RHP
	Jim Curry	LHP
	Paul DeLaVarre	RHP/INF
	Alan Ezagui	SS
	Mike Lebo	C/1B
		2/12

Head Coach: June Raines Asst. Coach: Johnny Hunton

1981 COLLEGE WORLD SERIES

After a three-year absence, South Carolina made its third trip to the College World Series in 1981. The Gamecocks finished second in 1975 and 1977 but didn't make the NCAA field in 1978 and '79. In 1980 they were invited but didn't make it out of the regional.

A 40-13 regular season record earend a host site for the 1981 regional. A win over Temple and two over Memphis State punched Carolina's ticket to Omaha where Oklahoma State was the opening round opponent. The only South Carolina player with World Series experience was fifth year senior third baseman Tommy "Termite" Williams, who was a freshman reserve second baseman on the 1977 squad.

In two previous trips to Omaha, Carolina had won its first three games but faced a different reality in 1981, falling into the loser's bracket. Oklahoma State scored three times in the first inning and twice in the third to lead 5-0. The Gamecocks battled back to tie the score at 5-5 with three runs in the top of the ninth but a three run home run by Stan Baughn won it for the Cowboys 8-5 in the 10th inning.

An elimination game against the Black Bears of Maine was postponed 24 hours by rain, and another rain delay with Carolina trailing 5-2 in the third inning didn't do a lot for confidence as the Gamecocks committed five errors. Don Gordon was charged with seven unearned runs and trailed 7-6 when Joe Kucharski came

	1981 Roster	
1	Tom Williams	2B
2	Robby Vollmer	OF
4	Joey Wilson	1B/OF
5	Jamey Thaw	2B
6	Art Finley	SS
7	Neil Fox	С
8	Rocky Lewis	1B/OF
9	Bret Baynham	LHP
10	John Simmons	С
11	Rod Carraway	3B
12	Martin Small	LHP
13	Jim Curl	1B
14	John Sullivan	SS
15	Bobby Kish	RHP
17	Ross Bledsoe	RHP
18	Don Gordon	RHP
19	Paul Hollins	OF
20	Steve Kraly	2B
21	Ricky Lee	OF
22	Joe McCarthy	OF
23	Rob Lowery	С
24	Jeb Babel	LHP
25	Chris Boyle	С
26	Dennis Lubert	LHP
27	Harvey Heise	3B/OF
28	Joe Kucharski	RHP
29	Mark Calvert	RHP
30	Eddie Leopard	RHP

Head Coach: June Raines Asst. Coach: Johnny Hunton in for relief.

The sophomore handcuffed Maine on two singles over the final 4.1 innings. Carolina offset bad defense with a 17-hit attack that included two monstrous tworun home runs by Rob Lowery to win 12-7. At that time, Lowery was the sixth player to homer twice in a World Series game but the first in 25 years.

Jim Curl also had a two-run homer and Paul Hollins contributed three hits.

In an effort to shore up the defense before taking on Mississippi State, head coach June Raines moved Tommy Williams from third to second base where Jamey Thaw had committed two of the five errors against Maine. Williams had played second most of his career before moving to third as a senior.

South Carolina jumped out to a 6-0 lead after three innings and held on to edge Mississippi State 6-5 by surviving three serious late inning Bulldog threats. Freshman designated hitter/backup catcher Chris Boyle homered and Lowery hit his third of the series.

Mississippi State cut the lead to 6-5 with three runs in the seventh inning and had the bases loaded when Bobby Kish was summoned from the bullpen with one out and Bruce Castoria at the plate. Earlier, Castoria had tied the NCAA record with his 29th home run for Mississippi State's first two runs.

Kish struck Castoria out on three pitches and then retired Terry Loe on a pop up to Williams to escape further damage. Tony Gage led off the Mississippi State eighth with a triple but Kish retired Brad Winkler on a pop to Curl at first base. Sensing a suicide squeeze, Lowery called for a pitchout and Gage was an easy out to blunt that threat.

Raines said, "I wish I could take credit for calling a pitch out but I can't. Thank goodness my catcher is smart enough to call for a pitchout in that situation."

Mississippi State continued to threaten, putting two men on base with two outs in the ninth inning. A wild pitch advanced the tying run to third and the potential winning run to second with slugger Castoria coming up.

Raines signaled for an intentional walk but Kish demurred. He contended he could strike the Bulldog slugger out again. After a conference on the mound, the head coach prevailed and the bases were loaded. Terry Lee hit a ground ball to shortstop Rod Carraway, who flipped to second baseman Williams to force Castoria and end the game.


Left-hander Bret Baynham, South Carolina's starting pitcher, was the winner to improve his record to 10-1. Kish earned his seventh save.

Luck and pitching depth ran out and Carolina lost a slugfest, 10-7, to Arizona State, to finish fourth in the 1981 College World Series. Carolina gave up four runs in the first inning and never caught up. The Gamecocks had 11 hits, three of them by Curl, who hit his 17th home run.

For the first time, South Carolina had two .400 hitters. Lowery batted .404 and Pual Hollins an even .400. Curl hit .347 with 75 runs batted in. Left fielder Joe McCarthy hit only .266 but sole 51 bases and walked 71 times. Hollins had 14 home runs, Lowery 13 and Boyle had 10. Dennis Lubert had a 12-2 record, Don Gordon 8-3 and Kucharski 6-1 along with 10-1 by Baynham.

The final record was 46-15. The team batting average was .316 with 83 home runs. Lubert pitched 10 complete games, Gordon eight, Baynham three and Kucharski two.

Arizona State defeated Oklahoma State in the champipnship game to win its fifth College World Series championship.



Team Leaders

Rob Lowery (.404) Jim Curl (17) Dennis Lubert (12) Don Gordon (2.85)




Gammerk Bardeall

The 24 players who earned letters on the 1982 South Carolina baseball squad were a near equal split of 11 veterans from the 1981 roster that advanced to fourth place in the College World Series and 13 newcomers, nine freshmen and four junior college recruits.

The pitching rotation, however, was all veteran consisting of senior left-hander Dennis Lubert, senior Don Gordon, junior Joe Kucharski and sophomore Mark Calvert. Closer Jeb Babel, with prehaps the best pick-off move any Gamecock ever, was also back. Pitching depth was enhanced by the addition of freshman right-hander Larry Price and junior college left-hander Mike Werner.

Chris Boyle, primarily a designated hitter as a freshman, took over the catching role backed up by Neil Fox, a sophomore who also saw action at DH. Four freshmen figured prominently in the lineup, outfielders



Team Leaders

Batting Average	Larry Hernandez (.344)
Home Runs	Chris Boyle (12)
Wins	Joe Kucharski (11)
Earned Run Average	Mark Calvert (2.78)

Scott Mackie, and Phillip Wilson, shortstop Kent Anderson and first baseman Greg Morhardt. Wilson was the brother of former Gamecock star Mookie Wilson, who had a 12-year major league career.

Offensive power was down considerably from the previous year. Junior college newcomer Larry Hernandez was the batting champion with a .347 average while the 1981 Gamecocks boasted two .400 hitters in catcher Rob Lowery and outfielder Paul Hollins. Boyle led the 1982 team in home runs with 12 and runs batted in with 59. Hernandez had 10 homers, Anderson eight, Wilson five.

The year before, Jim Curl had 17 homers and 75 RBI. Three others had double digit homers, including freshman Boyle with 10.

The pitching staff earned run average of 3.28, however, was considerably better than the year before and the final won-loss record was about the same, 45-13 in 1982 compared to 46-15 in 1981.

The 1982 squad hosted a six-team regional and swept through four wins to send Carolina to Omaha for the fourth time but the first time the Gamecocks had qualified in back to back seasons. Others in the regional field included West Virginia, making its first trip to the playoffs since 1967, The Citadel, Old Dominion, North Carolina and East Carolina.


Kucharski opened the regional by shutting out West Virginia 7-0 with ninth inning help from closer Babel. Boyle and Fox each had two hits and Boyle homered. The losing Mountaineers turned a triple play.

Carolina led 6-2 over The Citadel after three and a half innings the next day when rain suspended action overnight. Gordon, who had started, returned to the mound and worked into the eighth inning before giving way to Babel. The Gamecocks held on for a 6-4 win. Morhardt had four hits and five foot six inch senior outfielder Robby Vollmer homered.

In a rematch with The Citadel, the Gamecocks won 11-2 behind Lubert. Vollmer had four hits, third baseman John Sullivan had a pair of doubles and Wilson homered.

West Virginia held Carolina to four hits the second time around but the Gamecocks prevailed 5-2 behind a brilliant mound effot by Calvert, who scattered four hits through seven innings before turning the mound over to Babel. Sullivan figured in both Gamecock runs, driving in one with a single and scoring the other on a wild pitch. Jamey Thaw had two hits to account for half the Carolina total.

The 45-11 record entering the World Series would have been even more sensational if the Gamecocks hadn't played Miami (Fla.) eight times. Carolina lost four in a row at Coral Gables and three of four in Columbia. It was small consolation that Miami would end the season as College World Series champions.



1982 COLLEGE WORLD SERIES

Pitching, which had fashioned eight shutouts during the regular season fell apart in Omaha, giving up 25 runs in two games. For the first time in four trips, Carolina left Omaha without a win.

Stanford blasted the Gamecocks 15-4 with an 11run sixth inning. Oklahoma State led 8-0 after three innings. Carolina rallied with a seven-run fifth on a grand slam by Sullivan and a two-run homer by Morhardt but the Gamecocks were eliminated from Omaha 10-8.

Kucharski pitched 112 innings with an 11-3 record and was a first team selection to the coaches All-America team. He was the first round draft selection of the Baltimore Orioles. Lubert was 8-3 as a senior and finished with a 31-9 career record. Gordon's 1982 record was 10-3. He made it to the majors, pitching in 78 games with the Toronto Blue Jays and Cleveland Indians, 1986-88.

The other member of the 1982 team to advance to the majors was shortstop Kent Anderson. A freshman in '82, he played two more years at Carolina and in 1989 and '90 saw action in 135 games with the California Angels.

Calvert's record was 8-1 and his 2.78 earned run average in 68 innings led the team. Babel had a 3-0 record and Werner was 3-2. Hernandez, Sullivan, Morhardt, Boyle and Wilson had .300 or better batting averages and Vollmer led stolen bases with 23.

1982 Roster							
1	Phillip Wilson	OF					
2	Robby Vollmer	OF					
4	Keith Killian	OF					
5	Jamey Thaw	2B					
6	Art Finley	SS					
7	Neil Fox	С					
8	Rocky Lewis	1B/OF					
9	Wade Hatcher	INF					
10	Derek White	С					
11	Larry Price	RHP/INF					
12	Larry Hernandez	OF/1B					
14	John Sullivan	3B/SS/RHP					
15	Jeff Swindell	INF					
17	Scott Mackie	OF					
18	Don Gordon	RhP					
20	Mike Werner	LHP					
21	Greg Morhardt	OF/1B					
22	Kurt Korinek	OF					
23	Kent Anderson	SS					
24	Jeb Babel	LHP					
25	Chris Boyle	С					
26	Dennis Lubert	LHP					
27	Harvey Heise	3B					
28	Joe Kucharski	RHP					
29	Mark Calvert	RHP					
30	Eddie Leopard	RHP					
	Kevin Burke	1B					
	Mark Ridgik	RHP					

Head Coach: June Raines Asst. Coach: Johnny Hunton

1985 COLLEGE WORLD SERIES



To say 1985 was a record-breaking year for South Carolina would be an understatement. The Gamecocks played more games, hit more home runs, scored more runs, turned more double plays and established many records on the way to a fifth trip to the CWS.

After a two-year absence, South Carolina was back in Omaha for the fifth time in 12 years but the stay was short. A 14-inning 1-0 loss to Arkansas and a 16-11 slugfest defeat at the hands of Oklahoma State eliminated the Gamecocks.

The season record was 47-22. The 47 wins were the third most in school history up to that point. The 1975 CWS second place team won 51 and the 1974 team won 48. A modest nine games was the longest win streak in 1985 but the team never lost more than three in a row.

Perhaps the most impressive record was 144 home runs in 69 games. That surpassed by 61 the 83 homers in 1981. The Gamecocks hit a school-record nine in a 29-3 win over Cincinnati that was called after six innings due to the lopsided score.

First baseman Joe Datin hit 23 home runs, four more than the previous individual record for a season set by Hank Small in 1975. Nineteen different players homered and seven of them hit 10 or more.

Outfielder Keith Killian, who came back from serious injuries in an automobile accident shortly after

		1985 Roster	
1		Mark Taylor	INF/RHP
2		Eddie Lendenski	1B/3B
4		Keith Killian	OF/DH
5		Mark Nelson	С
6		Clint Sawyer	LHP
7		Bobby Miller	2B
8		Wade Hatcher	OF/2B
9		Rob Rinehart	OF
10		Derek White	С
11		Larry Price	RHP/DH
12		Jeff Barns	SS
13		Garrett Carter	OF
14		Dave Hollins	3B
15		Mike Cook	RHP/1B
17		Scott Mackie	OF
18		Lewis Jenkins	SS
19		Glenn Jenkins	RHP
20		Casey Reed	RHP
21		Scott Lambert	С
22		Jeff Churchich	C/1B
23		Brian Currie	LHP
24		Rex Perozo	LHP
25		Joe Datin	1B
26		Bo Taylor	RHP
27		Steve Boley	RHp
29		Scott Bailey	LHP
31		Jeff Morris	OF
32		Charlie Aldrich	OF
	10	1 7 5 4	

Head Coach: June Raines Asst. Coach: Johnny Hunton graduating from high school, started as a senior and homered 15 times. Outfielder Rob Rinehart and designated hitter/outfielder Charlie Aldrich had 14 each, third baseman Lewis Jenkins 12, shortstop Jeff Barns and outfielder Jeff Morris 10 each.

Two players tied a record with three home runs in a game. Dave Hollins against Cincinnati and Rinehart against Clemson. Only one player, Chris Boyle, in 1983, had homered three times before. There have been a number of three-homer games since.

South Carolina players hit six grand slam home runs in 1985. Datin homered with the bases loaded twice. Aldrich, Hollins, Morris and Killian once each. Datin set a school record by driving in 88 runs. Rinehard drove in 60 and Killian 53. Three others logged 40 or more RBI.

Rinehart's 21 doubles bested the previous record by one. Rinehard would have had 22 two baggers but was called out once for not touching second base. The 149 doubles established a team record.

The defense for the most part was overshadowed by the heavy hitting offense but the Gamecocks turned a school record 68 double plays sparked by the middle infield combo of transfers, Barns at shortstop and Riley Polk at second. Barns transferred from Baptist College (now Charleston Southern University) and Polk spent two years at Clemson.

Barns became the first Gamecock to have 100 hits in a season and batted .351 in 285 at-bats.

Mike Cook was the only pitcher with double digit wins but his 16-2 record represented the second most victories in a season behind Earl Bass' 17-1 record in 1975. Cook also tied the mark with 19 starts and the strikeout record with 168 in 141 innings. Glenn Jenkins had an 8-2 record and left-hander Brian Currie was 6-2. His only loss after April was to Oklahoma State at the College World Series.

Altogether the 1985 Gamecocks established 34 team records and 19 individual marks.

Catcher Jeff Churchich experienced the thrill of playing in the College World Series in his hometown of Omaha. He shared time behind the plate with Scott Lambert, who threw out 14 base runners attempting to steal, three of them in World Series games. Both also saw time as the designated hitter. Lambert batted .292 with seven homers. Churchich hit .294 and also had seven home runs.


Eddie Lendenski, a pinch hitting specialist, had five homers and a .274 average. Lendenski's most dramatic hit was a two-out ninth inning two-run homer that defeated Virginia Tech.

While the 1985 Gamecock lost both of their World Series decisions, the 1-0 loss to Arkansas was one of the greatest games in Rosenblatt Stadium history. The Razorbacks pushed across a run with two outs in the bottom of the 14th inning to end the second longest CWS game ever.

Cook started against Arkansas and pitched seven scoreless innings. Senior right-hander Bo Taylor, the sixth Carolina pitcher, worked the 14th inning, and was charged with the loss.


To earn the bid to the NCAA Tournament, South Carolina swept a six-game series with in-state rival Clemson, beat Metro Conference rival Virginia Tech five out of seven meetings and took two of three from Big Ten member Ohio State and frequent College World Series qualifier Maine.

Cook was a first team selection on the All-America teams selected by the coaches and by Baseball America. He was the first round draft selection by the California Angels. He would appear in 41 major league games, 1986-93. Hollins, a freshman in 1985, was the other player from the '85 team to make it to the majors. In 12 years, 1990-2002, he played in 983 games and reached the MLB World Series in 1993 with the Philadelphia Phillies.



Statistical Leaders

Rob Rinehart (.390)
Joe Datin (23)
Mike Cook (16)
Mike Cook (1.91)



Gammerk Baseball


South Carolina head coach Ray Tanner vowed he would never attend the College World Series until he took a team there. He and the Gamecocks made it to Omaha in 2002 for his first trip and the sixth Carolina trip to the CWS.

It began in February with a nine-game win streak and ended in late June before 24,089 fans on college baseball's biggest stage, the national championship game in Johnny Rosenblatt Stadium.

It had been 17 years since South Carolina had made it to the CWS and success came after two disappointments. South Carolina won regionals in 2000 and 2001 but 3-2 deciding game super regional losses to La.-Lafayette and Stanford denied a trip to Omaha.

A few of the highlights of 2002 included a school record 75 games, a record 57 victories, a Southeastern Conference championship, a third consecutive regional title, a super regional championship and a battle through the loser's bracket to the national championship game.

It might be said the Gamecocks did it the hard way. They trailed defending national champion Miami



Statistical Leaders

Batting Average	Yaron Peters (.377)
Home Runs	Yaron Peters (29)
Wins	Gary Bell (10)
Earned Run Average	Matt Campbell (2.43)

in the deciding super regional game before rallying for five ninth inning runs to win 6-4.

After being shut out 11-0 by Georgia Tech in the opening game of the World Series, the Gamecocks defeated home state favorite Nebraska, Georgia Tech in a rematch and Palmetto State rival Clemson twice to advance to center stage against Texas.

Along the way the Gamecocks broke or tied more than 50 team and individual records.

The Southeastern Conference championship was the second in three years for Carolina, which won nine of 10 conference series in compiling a 21-8 SEC record. The only series loss was to Arkansas and Carolina avenged that by defeating the Razorbacks twice in the Southeastern Conference tournament.

The season produced three All-America players, the SEC Player of the Year, four all-conference selections, three SEC all-tournament choices, five members of the all-regional team and the Scholar Athlete of the Year in the Southeastern Conference.

Senior Blake Taylor, who led the nation with 21 saves, first baseman Yaron Peters, who hit 29 home runs and drove in 95, were first team All-America and short-stop Drew Meyer made second team.

Peters batted .377 and was SEC Player of the Year. Peters, Taylor, Meyer and designated hitter Trey Dyson were named to the All-SEC team. Dyson won the H. Boyd McWhorter Award as the top male student-athlete in the SEC with a 3.74 grade point average in Business Administration.

The only pitcher with double digit wins was lefthander Gary Bell (10-3). Left-hander David Marchbanks was 9-4 and three others won seven games. Five regulars batted better than .300 and the team hit 122 home runs and 178 doubles.

In the regional, Carolina defeated Virginia Commonwealth and North Carolina twice with one loss to the Tar Heels, to advance to the super regional against defending champion Miami. Carolina won the first game 10-7, led by third baseman Brian Buscher's four hits that included his 14th home run. The Gamecocks lost the second game 5-2 to set up the dramatic ninth inning rally in the showdown game.

Miami was the home team and led 4-1 after eight innings but Peters doubled and Buscher singled to open the ninth. Pinch hitter Dyson doubled to score Peters with Buscher also scoring on the play off a Miami error and beating out a throw at home plate. Pinch hitter Garris Gonce doubled to tie the score with a bunt, wild pitch and passed ball scoring the final two runs. Carolina held off a Miami threat in the bottom of the ninth for a 6-4 victory.

A media poll nominated Carolina as most likely to be the first team eliminated in Omaha and it looked that way when sophomore Kyle Bakker shut the Gamecocks



out 11-0 on six hits while Georgia Tech pounded five Gamecock pitchers for 19 hits.

Carolina had to face home state favorite Nebraska in the first elimination game. The Gamecocks trailed 4-0 after three innings but scored five runs in the fourth. The game went into the ninth inning tied 8-8. Meyer walked and Peters hit his 29th home run. Carolina prevailed 10-8 but faced a rematch with Georgia Tech. Freshman Aaron Rawl gave up 14 hits but pitched a complete game in a 9-5 win. Justin Harris and Steve Thomas homered for the Gamecocks.

Clemson won three of four regular season games with Carolina and the Tigers were 2-0 in the World Series when the Palmetto State entries squared off. Carolina ripped four Clemson pitchers for 15 hits including two home runs by Dyson and one each by Thomas and Landon Powell. Carolina won 12-4. Freshman lefthander Matt Campbell was the winner with 5.1 innings of two-hit shutout relief.

The Gamecocks faced Clemson again and Steven Bondurant pitched a complete game to eliminate the Tigers 10-2. Carolina had 13 hits, three by Kevin Melillo and Powell drove in three runs.

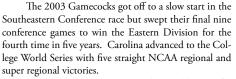
Texas advanced undefeated through three games with Carolina playing five to reach the finals. Carolina managed 10 hits but the pitching staff couldn't contain the Longhorn bats in a 12-6 loss for the title.

2002 Roster	
Matt Campbell	LHP
Jon Coutlangus	OF
Justin Harris	INF/OF
Drew Meyer	SS
Tim Seaton	RHP/OF
Landon Powell	С
Matt Riddle	OF
Cliff Donald	RHP
Steven Bondurant	LHP
Aaron Rawl	RHP
Steve Thomas	OF
Gary Bell	LHP
Trey Dyson	1B
Brian Buscher	INF
John Wesley	RHP
Garris Gonce	OF
Chris Spigner	RHP
Jared Greenwood	С
Kevin Melillo	INF
Chris Hernandez	RHP
Rico Bravo	RHP
Yaron Peters	1B
Rocky Evans	RHP
Steven Whetstone	RHP
David Marchbanks	LHP
Jason Ross	OF
Blake Taylor	RHP
Adam Tolman	3B
Demetric Smith	1B
Matt Wilson	RHP
Kyle Pope	OF
Tony Adler	RHP
	Matt Campbell Jon Coutlangus Justin Harris Drew Meyer Tim Seaton Landon Powell Matt Riddle Cliff Donald Steven Bondurant Aaron Rawl Steve Thomas Gary Bell Trey Dyson Brian Buscher John Wesley Garris Gonce Chris Spigner Jared Greenwood Kevin Melillo Chris Hernandez Rico Bravo Yaron Peters Rocky Evans Steven Whetstone David Marchbanks Jason Ross Blake Taylor Adam Tolman Demetric Smith Matt Wilson Kyle Pope

Head Coach: Ray Tanner Asst. Coach: Jim Toman Asst. Coach: Jerry Meyers Asst. Coach: Stuart Lake Student Asst. Coach: Fox Beyer

2002 COLLEGE WORLD SERIES - NATIONAL RUNNERS-UP

2003 COLLEGE WORLD SERIES



South Carolina advanced to the World Series for the second consecutive year and seventh time dating back to 1975. Prospects appeared dim after a 1-5 start in conference play but Carolina rallied to a 7-8 mark halfway through the conference season and went 12-3 the second half for a final SEC record of 19-11.

Carolina received its 19th bid to the NCAA Tournament but the Gamecocks didn't land a regional host site. Instead, the Gamecocks were shipped to Atlanta as the second seed to host Georgia Tech. Others in the four-team regional field were East Carolina and Stetson. Carolina had won eight of nine regionals played at Sarge Frye Field but in nine tries had never won a regional played away from home.

Atlanta in 2003 was destined to be a first. It began with a 4-0 shutout of East Carolina behind a five-hit complete game by right-hander Chris Hernandez. Stetson upset tournament favorite Georgia Tech.

A second consecutive complete game, this one by All-America left-hander David Marchbanks, produced a

	2003 Roster	
2	Tim Seaton	OF/RHP
3	Matt Campbell	LHP
4	Jon Coutlangus	OF
5	Justin Harris	INF
6	Stephen Broome	RHP
7	Michael Campbell	OF
8	Steven Tolleson	INF
9	Bryan Triplett	INF
10	Landon Powell	C
11	Matt Riddle	OF
12	Cliff Donald	RHP
13	Steven Bondurant	LHP
14	Aaron Rawl	RHP
15	Forrest Beverly	LHP
16	Sadry Cafe'	OF
18	Brian Buscher	INF
22	Zach Reeves	LHP
23	John Gregory	LHP
24	Trey McDaniel	1B
25	Hank Parks	1B
27	Kevin Melillo	INF
28	Chris Hernandez	RHP
29	Davy Gregg	OF
30	Rico Bravo	RHP
34	Conor Lalor	RHP
36	David Marchbanks	LHP
38	Nick Gardiner	OF
42	Wade Jordan	RHP
45	Demetric Smith	1B
48	Mark Stanley	OF
Head	Coach: Ray Tanner	

Head Coach: Ray Tanner Asst. Coach: Jim Toman Asst. Coach: Jerry Meyers Asst. Coach: Monte Lee 7-2 win over Stetson. With one win left to clinch, lefthander Steven Bondurant pitched seven strong innings and Aaron Rawl contributed two hitless innings in a 9-3 win that sent Carolina to the super regional. Since number one seed Georgia Tech was eliminated in two games, South Carolina was awarded the host site for the super regional.

The North Carolina Tar Heels were the opponent in a rematch from 2002 when South Carolina went to Omaha by winning two of three over North Carolina. This time it was a Gamecock sweep, dispatching the Tar Heels 5-4 and 14-4.

The road to Omaha was paved by a host of heroes. Catcher Landon Powell homered four times in the regional and super regional with 10 runs batted in. He had 11 hits in 20 at bats. Third baseman Brian Buscher homered twice and drove in seven runs. Shortstop Justin Harris had 11 hits. Freshman right fielder Steven Tolleson batted .400, first baseman Bryan Triplett .391, second baseman Kevin Melillo .368, freshman left fielder Michael Campbell .333 and designated hitter Nick Gardiner .308 during the surge.

The Gamecocks managed one win in Omaha. After only two hits and being shut out by Stanford 8-0, Carolina remained alive by outscoring fellow Southeastern Conference member LSU 11-10 in an elimination game. The dream of a national championship ended with a second loss to Stanford, 13-6, who advanced to the finals but lost the title to Rice.

In the win over LSU, Carolina stormed ahead 6-0 before falling behind to the Tigers in the middle innings by scoring three times in the bottom of the eighth inning to eliminate the Bayou Bengals. LSU bunched all of its runs in the second, third, fourth and fifth innings before sophomore left-hander Matt Campbell silenced the Tiger bats. He allowed two hits in 5.1 innings. It was Campbell's second College World Series win. He had defeated Clemson in Omaha as a freshman.

A single by Buscher and an error scored two runs to tie the score in the eighth inning before Powell drove in the go ahead run with a double. Harris and Melillo had solo home runs.

Stanford's 17-hit attack in the second meeting sent the Gamecocks home. Buscher, Triplett and Tolleson homered in a losing cause.

Buscher won the Southeastern Conference batting title with a .393 average and was third team All-America. Marchbanks, with a 15-3 record and a 2.73 earned run average in 135.1 innings, was Southeastern Conference Pitcher of the Year and a first team All-America.

Marchbanks became the first South Carolina pitcher in 29 years to win two games in the same day when he defeated Mississippi State with three relief innings of a rain suspended game from the previous day and then worked 7.2 innings to down the Bulldogs 2-1. Matt Campbell was named SEC Pitcher of the Week




three times and was selected to the USA Baseball National team coached by Ray Tanner.

Harris had a 17-game hitting streak. Buscher began the season with a 14-game streak and had another streak of 13 games. The team batting average was .306 and the .973 fielding average was just two percentage points below the school record of .975.


Melillo set a second base record when he had nine assists in an 8-5 win over LSU at Baton Rouge.

2003 also marked the year of the "Dirty Dozen," as first coined by local Columbia writer Ron Morris. With the season in the balance, 12 returning players from the previous season brought the entire team together for a team "bonfire". Surrounding a metal barrel at Sarge Frye Field, the Gamecocks started a fire with each player tossing a personal item of theirs, sacrificing for a showing of a team unity. The Dirty Dozen (Steven Bondurant, Rico Bravo, Brian Buscher, Jon Coutlangus, Justin Harris, Chris Hernandez, David Marchbanks, Kevin Melillo, Landon Powell, Matt Riddle, Tim Seaton and Demetric Smith.



Statistical Leaders

Batting Average	Brian Buscher (.393)
Home Runs	Brian Buscher (15)
Wins	David Marchbanks (15)
Earned Run Average	David Marchbanks (2.73)



2004 COLLEGE WORLD SERIES


Gammerch Baseball

South Carolina opened the 2004 season with an 18-game win streak, struggled in the first half of the Southeastern Conference schedule, rallied to sweep its first SEC Tournament championship, the NCAA regional and super regional and earned a third consecutive trip to the College World Series.

The Gamecocks took a 10-game win streak to Omaha but for the third year in a row had to battle after a first-game loss. After being shut out 2-0 by eventual national champion Cal State Fullerton, the Gamecocks pounded fellow SEC member LSU 15-4 and Miami (Fla.) 15-11 and defeated Cal State Fullerton 5-3, the only team to claim a win over Fullerton in the 2004 World Series.

Fullerton won the third and rubber game meeting 4-0 to end the Gamecock season with a 53-17 final record and third place in the CWS.

The 18-game streak was the second longest in school history. While Carolina had won the SEC championship in 2000 and 2002, the Gamecocks had never won the conference tournament. A 7-6 10-inning win



Statistical Leaders

Batting Average	Steve Pearce (.346)
Home Runs	Steve Pearce (21)
Wins	Aaron Rawl (13)
Earned Run Average	Chad Blackwell (2.57)

over Ole Miss, a 5-1 decision over Tennessee, a 3-2 victory vs. Arkansas and a 3-2 win over Vanderbilt resulted in a tournament sweep.

Ole Miss scored six runs in the eighth inning and Carolina trailed 6-2 when the Rebels brough ace lefthander Stephen Head in from the bullpen. During the regular season, Head pitched a six-hit complete game 6-1 win over the Gamecocks.

Kevin Melillo started the ninth with a hit but Steve Pearce struck out. Michael Campbell walked but Head then struck out Steven Reinhold. Pinch hitter Hank Parks drove in a run with a single. Then came the dramatics for Carolina as Steven Tolleson hit a three-run homer off the left field foul pole to send the game into extra innings. Carolina won it in the 10th inning when Brendan Winn and Melillo singled and Pearce drove in Winn with a double.

Singles by Melillo, Pearce, Michael Campbell and Davy Gregg erased a 2-1 Vanderbilt lead and Carolina won 3-2 behind right-hander Zac McCamie to win its first SEC tournament title.

The Gamecocks came home to host the regional with North Carolina, Coastal Carolina and The Citadel also in the field. It was North Carolina's third consecutive post-season trip to Sarge Frye Field.

Carolina used home runs by Steve Pearce, Ryan Mahoney and Mark Stanley, each of which had three RBI, to down The Citadel 12-4. Stanley was in the game because center fielder Davy Gregg had been hit in the head by a pitch and Stanley wound up on the alltournament team.

Carolina downed North Carolina 5-2 then and would face the Tar Heels again after they eliminated The Citadel. Melillo homered and Steve Pearce had three hits and two RBI as South Carolina moved on to the super regional with a 7-6 win.

Carolina advanced to the super regional for the fifth consecutive year and hosted the final stop before Omaha. East Carolina brought a gaudy 51-11 record to Columbia. Both games in the super regional ere close but South Carolina prevailed and qualified for the World Series for the third consecutive year.

Matt Campbell and Jason Fletcher shut the Pirates out unitl the eighth inningwhen Fletcher allowed two runs. USC brought Chad Blackwell in to close the game out as he earned his 18th save. Carolina won 4-2 by bunching single runs in the fourth and fifth innings and two runs in the sixth. Michael Campbell was the only Gamecock with two hits and Pearce hit a solo home run.

McCamie improved his record to 7-0 with a relief win in the second game won by the Gamecocks 5-3. Blackwell earned his 19th save and the key hit was an eighth inning double by Tolleson.

The lineup in the World Series almost looked like the Southeastern Conference tournament revisited. Four of the eight teams came from the nation's premier



college baseball conference. LSU joined Carolina in its bracket along with Miami (Fla.) and Cal State Fullerton. Georgia and Arkansas were in the other bracket with Arizona and Texas.

Carolina only managed three hits in a 2-0 shutout loss to Cal State Fullerton but came back to eliminate LSU for the second year in a row. A six-run sixth inning featured a 19-hit Gamecock attack. LSU had 16 hits. The only extra base hit among the 35 by both teams was a ninth inning double by Tolleson. Melillo and Pearce had four singles apiece.

Carolina came out swinging against Miami and led 12-0 after four innings but had to fend off a fierce Hurricane rally to win 15-11. Billy Buckner scattered seven hits over seven innings and led 15-4 to improve his record 7-2. Everyone in the Gamecock batting order had at least one hit.

In the 5-3 win over Fulleron, USC had 12 hits, three by Triplett, who homered and drove in three runs. Fletcher pitched six innings to finish his season with a 6-1 record. Blackwell pitched three perfect innings to earn his 20th save.

Fullerton shut the Gamecocks out for the second time to advance at the series. Carolina managed eight hits, three by Pearce, but couldn't get on the scoreboard.

	2004 Roster	
2	Heath Rollins	RHP
3	Matt Campbell	LHP
4	Steve Pearce	INF
5	Brendan Winn	OF
6	Mark Stanley	OF
7	Michael Campbell	OF
8	Steven Tolleson	INF
9	Bryan Triplett	INF
10	Landon Powell	С
11	Steven Reinhold	OF
12	Cliff Donald	RHP
13	John Gregory	LHP
14	Aaron Rawl	RHP
16	Tommy King	INF
18	Jason Fletcher	RHP
19	Zac McCamie	RHP
23	Billy Buckner	RHP
25	Hank Parks	1B
26	Chad Blackwell	RHP
27	Kevin Melillo	INF
28	Nick Gardiner	OF
29	Davy Gregg	OF
30	David Cash	INF
38	Arik Hempy	LHP
40	Ryan Mahoney	С
41	Harris Honeycutt	RHP
47	John Adams	OF
48	D.J. Smith	С

Head Coach: Ray Tanner Asst. Coach: Jim Toman Asst. Coach: Jerry Meyers Asst. Coach: Monte Lee

2010, 2011 NATIONAL CHAMPIONS • 11-TIME COLLEGE WORLD SERIES PARTICIPANT

2012 COLLEGE WORLD SERIES - NATIONAL RUNNERS-UP

For the third consecutive year, South Carolina played for the national title. The 2012 baseball squad won the SEC Eastern Division Championship, swept NCAA Regional and NCAA Super Regional competition to punch a ticket to Omaha and fought back through three elimination games to battle for the NCAA Division I Baseball Championship.

South Carolina began the postseason hosting a NCAA Regional at Carolina Stadium. South Carolina entered as the top seed and as the No. 8 national seed in the country. Also competing in the Columbia Regional was Clemson, Coastal Carolina and Manhattan. The Gamecocks won all three games to win the Regional.

The Gamecocks' opening game was a 7-0 victory over Manhattan. Junior right-hander Colby Holmes pitched eight scoreless innings to pick up the win. Holmes surrendered only a single in the eighth inning and fanned a career-high nine batters in eight innings of work. The Gamecocks broke a scoreless tie in the bottom of the sixth with a four-run outburst. Joey Pankake ripped a leadoff double to the gap in left-center. After Evan Marzilli singled and Christian Walker drew a walk to load the bases with no outs, Adam Matthews roped a single to left to drive in Pankake and Marzilli to give South Carolina a 2-0 advantage. Tanner English then smashed his team-high fourth triple of the season to right field to clear the bases and push the Gamecocks' lead to 4-0. South Carolina would add three more runs in the eighth inning.

A familiar foe would be in the opposing dugout for game two as the Gamecocks met up with in-state rival Clemson. A seesaw affair would see Carolina end up as the victor as LB Dantzler blasted a walk-off RBI single off the right field wall in the bottom of the 12th inning, scoring Joey Pankake for a 5-4 win over the Tigers.

Trailing 4-2, the Gamecocks pulled to within a run in the home half of the eighth. Marzilli ripped a single to right field to lead things off. Walker then doubled down the left-field line, scoring Marzilli from first to make it a 4-3 ballgame. Carolina rallied in the ninth to tie the game. Kyle Martin delivered a pinch-hit single to lead off the frame. After Chase Vergason drew a walk and Dante Rosenberg laid down a sacrifice bunt to move the runners over, Pankake lined a single to center, scoring pinch runner TJ Costen to tie the game.

Pankake again came through with a leadoff single to begin the 12th. Marzilli then moved Pankake to third with a single to left center, setting the stage for Dantzler. Dantzler smashed a 2-2 offering from Kevin Brady to right to drive in Pankake for the victory.

Statistical Leaders		
Batting Average	Christian Walker (.321)	
Home Runs	Christian Walker (11)	
Wins	Michael Roth (9)	
Earned Run Average	Tyler Webb (1.56)	

The Gamecocks jumped on Clemson early on in the championship game en route to claiming the Columbia Regional title with a 4-3 victory.


For the second consecutive season and for the sixth time in school history, South Carolina hosted a NCAA Super Regional. A 5-0 victory vs. Oklahoma in game one followed by a 5-1 victory in a two-day span helped the Gamecocks punch their ticket to Omaha and the College World Series for a third straight year and for the 11th time in school history.

In game one, senior left-hander Michael Roth worked 7.2 scoreless innings on the way to the 5-0 win over the Sooners. Roth didn't disappoint in his final start at Carolina Stadium as he allowed only six hits and had three strikeouts. The Gamecocks struck first with a three-run outburst in the bottom of the second inning. Adam Matthews drew a walk to lead off the inning, advanced to third on a single by Erik Payne and scored on a double to right center by LB Dantzler. Payne then plated on a wild pitch and Dantzler made it 3-0 by scoring on a sacrifice fly to center field from Vergason. Carolina padded its lead with a pair of runs in the seventh.

In game two, the Gamecocks combined for five runs in the seventh and eighth innings en route to the 5-1 victory. In a game that took two days to complete because of heavy rain in the area, the Gamecocks' bats came alive on Monday as they scored all five runs and tallied five of their eight hits. The Gamecocks were the first to score as they manufactured a pair of runs in the seventh. Connor Bright delivered a leadoff double to right field. Tanner English then laid down a sacrifice bunt, but the throw by Oklahoma's first baseman sailed into the stands in left field, allowing pinch runner TJ Costen to score and English to advance to second. After moving to third on a sacrifice bunt by Chase Vergason, English raced home on a wild pitch by to give Carolina a 2-0 lead. After Oklahoma trimmed the lead to one run in the bottom of the seventh, South Carolina took control of the game in the eighth with a three-run inning. After Matthews and Dantzler came through with back-to-back one-out singles, English perfectly placed a bunt single past the pitcher's mound to score Matthews. Vergason then ripped a double to the gap in left center, clearing the bases to give the Gamecocks a 5-1 advantage

A rematch of the 2011 CWS National Championship Series would be the feature game of the first two days at the College World Series. Defending national champion South Carolina against the top seed Florida Gators.

Erik Payne's three-run triple highlighted a fiverun fifth inning, as Carolina defeated Florida 7-3, in the first round of the College World Series, held at TD Ameritrade Park in Omaha, Nebraska Saturday night. The Gamecocks extended their NCAA record winning streak in the postseason to 22 straight games, including 12 in a row at the College World Series, in front of an announced attendance of 25,291.



Gamecock starter Michael Roth (8-1) worked 6.1 innings, allowing seven hits and three runs, all earned, with three walks and three strikeouts. He threw 98 pitches, 54 for strikes. Roth became the fourth pitcher to win a game in three different College World Series. Southpaw reliever Tyler Webb relieved Roth and escaped a bases loaded, one-out jam in the bottom of the seventh inning by retiring Tucker on a short fly to left then getting Johnson to line out to right. Carolina closer Matt Price worked the final two frames, retiring six of the eight batters he faced, including three by strikeout. He was helped by Marzilli's spectacular diving catch on a sinking liner by Pigott leading off the bottom of the eighth. Price logged his 42nd career save.

Trailing 2-0, Evan Marzilli led off the decisive fifth with a double to the right-centerfield gap, his second two-bagger of the game. Christian Walker followed with his second hit of the night, a single to left, putting runners at the corners. Adam Matthews walked to load the

	2012 Roster	
3	Tanner English	OF
4	Connor Bright	INF
5	Patrick Harrington	OF/C
6	Joel Seddon	RHP
8	TJ Costen	INF
9	Joey Pankake	INF
10	Drake Thomason	RHP
11	Sean Sullivan	OF
13	Christian Walker	1B
14	Evan Beal	RHP
15	Nolan Belcher	LHP
16	Chase Vergason	INF
17	Seth Constable	OF
18	Dante Rosenberg	С
19	Tanner Lovick	INF
20	LB Dantzler	INF
21	Grayson Greiner	С
22	Matt Price	RHP
23	Vince Fiori	LHP
24	Brison Celek	1B
25	Adam Westmoreland	LHP
26	Adam Matthews	OF
27	Forrest Koumas	RHP
29	Michael Roth	LHP
30	Erik Payne	INF
31	Evan Marzilli	OF
33	Kyle Martin	1B
34	Jordan Montgomery	LHP
35	Logan Munson	LHP
36	Hunter Privette	RHP
38	Tyler Webb	LHP
39	Patrick Sullivan	RHP
44	Colby Holmes	RHP

Head Coach: Ray Tanner Associate Head Coach: Chad Holbrook Assistant Head Coach: Jerry Meyers Assistant Coach: Sammy Esposito Student Assistant Coach: Drew Meyer

2012 COLLEGE WORLD SERIES - NATIONAL RUNNERS-UP

Gameeck Backell

bases with no outs, setting the stage for Payne's basesclearing triple to the right-centerfield wall. LB Dantzler followed with an RBI double to deep center, ending Gator starter Brian Johnson's night on the mound. Tanner English bunted Dantzler to third and Vergason capped the uprising with an RBI single to center. Johnson (8-5) worked four-plus innings, allowing eight hits and five runs, all earned, with three walks and five strikeouts.

With a 5-3 lead, he Gamecocks added a pair of insurance runs in the top of the ninth, aided by some wildness from the Gator pitching staff and less than stellar fielding. Walker led off with walk, moved to second on Matthews' sacrifice bunt, advanced to third on a wild pitch from Keenan Kish and scored on a wild pitch from Steven Rodriguez. Both Kish's and Rodriguez's wild pitches came with Payne at the plate. With two outs, Dantzler reached base safely when Rodriguez was unable to cleanly handle a slow roller. He moved to second on English's second single of the night and scored when Ramjit threw wildly to the pitcher covering first on Vergason's sharp grounder.

After a 2-1 loss to Arkansas snapped the Gamecocks' 22-game postseason winning streak dating back to 2010, it would be Michael Roth who would put the Gamecocks back in the win column.

Michael Roth is known for many special games in Omaha. One more time, he would deliver for the Gamecocks. After a rain delay pushed back the Gamecocks' contest with Kent State, both teams would be forced to come back the next afternoon with the winner having to play in the evening as part of a day-night tripleheader at T.D. Ameritrade Park.

In an elimination contest, South Carolina defeated Kent State 4-1 to advance on to the night's contest against the Razorbacks.

The Gamecocks rode the stellar pitching of Michael Roth. He went the distance, allowing two hits and one run with no walks and eight strikeouts while throwing 106 pitches. He retired the final 22 batters he faced in order.

Trailing 1-0 in the bottom of the 2nd inning the Gamecocks came right back with a pair of runs in the bottom of the inning. With one out, Adam Matthews and Kyle Martin stroked back-to-back singles. After Tanner English struck out, Grayson Greiner singled off the glove of Polen behind the third base bag. When the ball rolled away into foul territory, Matthews was able to beat the throw to the plate to tie the score at one. Chase Vergason followed with a single to right, plating Martin with the Gamecocks' second run.

Carolina increased its lead in the bottom of the third inning. After Christian Walker belted a two-out double into the right-centerfield alley, LB Dantzler crushed a two-run homer over the right field bullpen, his 10th round tripper of the season, giving the Gamecocks a 4-1 advantage.

The Gamecocks finished the game with seven hits and left seven runners on base. Kent State starter Tyler Skulina (11-3) was tagged with the loss after allowing four runs on six hits with four walks and nine strikeouts over 5.2 innings of work.

The Gamecocks survived their second elimination game of the day and kept their national title hopes alive with a 2-0 win over the Arkansas Razorbacks to force a third contest between the two schools.

For the second consecutive game, the Gamecocks rode the stellar pitching of a left-handed starter. In Thursday's first game. In the nightcap, it was freshman southpaw Jordan Montgomery who was just as impressive in front of an announced attendance of 23,593. Montgomery, a 6-3, 215-pounder from Sumter, S.C., surrendered just three singles and a walk while fanning six over 8.0 scoreless innings. He threw 89 pitches, 56 for strikes. Matt Price fanned two in working around a one-out walk in the ninth for the save. For the first time in four games at the College World Series, the Gamecocks scored the game's first run. Erik Payne led off the Carolina second inning with a double down the leftfield line and Tanner English followed with another two-base hit to left, putting the Gamecocks on top 1-0. English moved to third on Grayson Greiner's groundout, and then scored on Chase Vergason's RBI single to center. Vergason, who finished the regular season with just five RBI, has collected eight in the postseason.

That was all the runs Montgomery (6-1) would need. He retired 12 consecutive batters during one stretch after allowing a first inning single to Joe Serrano. The streak ended with two out in the bottom of the fifth when Montgomery hit Bo Bigham with a pitch. Derrick Bleeker followed with a single to left, but English gunned down Bigham at third for the final out of the inning. Bigham was the only Razorback to reach second base in the contest. In both the sixth and eighth innings, Arkansas got the lead off man on base, but both times Carolina came up with a double play to quickly end the uprising.

With a berth for the championship series on the line, the Gamecocks rallied from an early two-run deficit to defeat Arkansas 3-2 at the College World Series in front of an announced crowd of 22,184 at TD Ameritrade Park to advance to play Arizona in the best-of-3 championship series.

After both teams went down in order in the second, Arkansas got on the board again in the third. Jake Wise was hit by a pitch to lead off the frame and Carver doubled off the glove of Marzilli in center, ending Holmes' night. Wise scored on a Reynolds' sacrifice fly, his second RBI of the night, to make is 2-0 in favor of the Razorbacks.

South Carolina reliever Tyler Webb was outstanding in relief for the Gamecocks. He worked 4.0 scoreless frames, allowing just two hits and two walks with three strikeouts. In two games against the Razorbacks in Omaha, Webb hurled 9.1 shutout innings, allowing just four hits with three walks and seven strikeouts.

Trailing 2-0, the Gamecocks finally got on the board in the bottom of the fifth. Tanner English singled to center to lead off the inning. After a stolen base and a one-out walk to Chase Vergason, Joey Pankake delivered an RBI single to center. Marzilli walked to load the bases and Walker followed with another walk, forcing in Vergason with the tying run and ending the night for Razorback starter DJ Baxendale. Dantzler popped out in foul territory and Matthews fanned to end the Carolina uprising.

Carolina tallied the game-winning run in the seventh. With one out, Pankake and Marzilli coaxed walks. Walker popped out, but LB Dantzler kept the inning alive with a single off the pitcher's glove. Matthews, batting for the third time in the game with the bases loaded, walked on a 3-2 pitch to force in Pankake with go-ahead run. With Michael Roth pinch-hitting, Marzilli tried to score when the ball got away from the catcher, but was tagged out at the plate to keep the Razorbacks within one.

Matt Price (5-4) worked the final three frames for Carolina to earn the win. He allowed just one hit with no runs while fanning five. It was his fifth career CWS win, the most in history.

Arizona and South Carolina had never met on the baseball diamond until the 2012 National Championship Series. Arizona topped the Gamecocks, 5-1 in the first game of the series.

Arizona broke out in front with a pair of runs in the bottom of the first inning off Carolina starter Forrest Koumas. Johnny Field stroked a one-out single to left and scored on Robert Refsnyder's two-run homer into the right field bullpen, his eighth round tripper of the season. The Wildcats added to their lead in the third, scoring on an unearned run. Trent Gilbert reached on an error by Joey Pankake at short, moved to second on a single by Joey Rickard and scored on a single by Alex Mejia to make it 3-0 in favor of the Cats. Evan Beal replaced Koumas on the mound and forced Seth Mejias-Brean into an inning-ending double play with the bases loaded, preventing any further damage in the frame.

With Arizona ahead 4-0, Carolina finally got on the board in the sixth when Greiner led off with a double into the left-centerfield alley and scored on Evan Marzilli's two-out RBI single to center. The Gamecocks had an opportunity to inch a little closer in the seventh when Adam Matthews and Kyle Martin opened the frame with back-to-back singles, but Matthews was gunned down trying to advance to third on Martin's hit to right to stymie the rally.

Arizona added an insurance run in the bottom of the seventh. Refsnyder reached base safely for the fourth time in the game with a one-out single, moved to second on a ground out and scored on Bobby Brown's RBI single to right.

In game two, Arizona scored three times in the top of the ninth inning to defeat South Carolina 4-1 in game two of the best-of-3 College World Series Championship Series at TD Ameritrade Park in Omaha. The hard-fought win in front of an announced attendance of 23,872 gave Arizona a sweep of the championship series and ended South Carolina's hopes of a third-straight title.

Robert Refsnyder started the ninth inning rally for the Wildcats by chopping a leadoff single to left off Carolina reliever Matt Price. After a sacrifice bunt and an intentional walk, Brandon Dixon doubled down the left field line, putting Arizona on top 2-1. Trent Gilbert capped the uprising with a key two-out, two-run single off Tyler Webb for a 4-1 Wildcat advantage.

The Gamecocks did not go down without a fight in the ninth. Christian Walker singled and LB Dantzler walked to start the frame. After Adam Matthews struck out, Kyle Martin walked to load the bases. Tanner English lined to second for the second out and Grayson Greiner flied to right to end the contest.

For the second straight night, Arizona struck first. Joseph Maggi led off the third inning with a double past the third base bag, snapping Michael Roth's string of consecutive batters retired at 28, dating back to Thursday's win over Kent State. Maggi was sacrificed to third and scored on Gilbert's ground out, putting the Wildcats on top 1-0.

Michael Roth, making his final pitching appearance as a Gamecock, allowed just three hits and one run with one intentional walk and three strikeouts in 6.2 innings of work. He threw 85 pitches, 59 for strikes. Arizona starter James Farris matched Roth out-for-out, keeping the Gamecocks off balance and off the scoreboard for most of the night.

The Gamecocks (49-20) finally came up with the game-tying run in the bottom of the seventh. Walker led off the inning with a walk, his second of the game and record-tying eighth in this CWS. After Dantzler popped out, Matthews executed a perfect hit-and-run single to right, advancing Walker to third. Martin's groundout plated Walker to even the score at 1-1. Carolina also had a chance to tally in the bottom of the eighth. Greiner was hit by a pitch to lead off the inning but was thrown out at second on Chase Veragson's bunt attempt. Vergason swiped second and continued on to third when the throw sailed into centerfield as Evan Marzilli fanned for the second out, the final batter Farris would face. Joey Pankake was called out on strikes to end the threat. Roth ended his stellar career with three CWS records including career starts (8), career innings pitched (60.1) and career hit batsmen (7). Matt Price tied the record for career appearances in the CWS with 13. Christian Walker tied a single season CWS record with eight walks and tied career marks with 73 at-bats and 28 hits.

YEAR-BY-YEAR RESULTS

ILAN	DITLAN	nlju	LIJ	
1892 (1	-0, Runs 14, O	pp. 8)		
Manage	er: None			
Date	Opponent	Score	WLT	Site
4/8	Mechanics	14-8	W	Columbia
4/25	Cola. (SAL)	2-9	*	Columbia
4/28	Cola. (SAL)	5-31	*	Columbia
* – Exhi	bition			
1893 (4	-0, Runs 49, O	pp. 15)		
	er: None			
Date	Opponent	Score	WLT	Site
4/29	Mechanics	5-2	W	Columbia
5/18	Orangeburg	12-4	W	Columbia
5/27	Mechanics Frost Mill	10-3 22-6	W	Columbia Columbia
6/25	Frost Milli	22-0	W	Columbia
1894 N	o team			
1895 (0	-1, Runs 4, Op	p. 7)		
0	er: None			
Date	Opponent	Score	WLT	Site
5/2	Wofford	4-7	L	Spartanburg
1896 (3	-4, Runs 63, O	DD. 68)		
	er: E.R. Wilson	PP: 00)		
Date	Opponent	Score	WLT	Site
3/28	Spartanburg	6-18	L	Spartanburg
4/1	Furman	10-7	W	Greenville
4/10	Furman	9-10	L	Columbia
4/11		-13 (8)	L W	Columbia Columbia
4/23 4/29	YMCA YMCA	8-7 (8) 14-2	W	Columbia Columbia
5/2	Georgia	10-11	L	Columbia
512	Georgia	10 11	Ľ	Columbia
	-3, Runs 73, O	pp. 77)		
0	er: Lee Hagood	_		_
Date	Opponent	Score	WLT	Site
4/6	Mechanics	8-14	L	Columbia
4/9 4/20	Furman Wake Forest	4-5 2-21	L L	Columbia Columbia
4/23	Erskine	23-11	W	Columbia
4/30	Wofford	4-3	W	Columbia
5/5	Independents	16-8	W	Columbia
5/7	Wofford	16-15	W	Spartanburg
1000 (1	4 Pune 26 O	nn 54)		
	-4, Runs 26, O er: W.C. Benet,			
Date	Opponent	Score	WLT	Site
4/7	Lafayette	10-11	L	Columbia
4/8	Lafayette	5-21	L	Columbia
4/28	Wofford	1-11	L	Spartanburg
4/29	Furman	1-11	L	Spartanburg
5/6	Furman	9-0	W	Columbia
1899 (1	-8, Runs 47, O	рр. 152)		
-	er: J.C. Hughes			
Date	Opponent	Score	WLT	Site
3/30	Lafayette	14-15	L	Columbia
4/1	Lafayette Waffaad	2-33	L	Columbia Columbia
4/13 4/21	Wofford Furman	2-23 7-5	L W	Columbia Columbia
4/21	Mechanics	6-7	L W	Columbia
5/5	Wofford	4-22	L	Spartanburg
5/6	Sewanee	0-16	L	Sewanee
5/12	Clemson	8-21	L	Charleston
5/25	Charleston	4-10	L	Columbia



	S.) IN 200	A I	Bassball	
	5-7-1, Runs 100 : L. William Ear		4)		
Date	Opponent	Score	WLT	Site	
3/13	Mechanics	17-0	W	Columbia	
3/17	SC Coed In.	7-7	Т	Edgefield	
3/23	SC Coed In.	9-2	W	Columbia	
3/31	Charleston	10-1	W	Charleston	
4/1	Charleston	5-7	L	Charleston	
4/2	Cola. (SAL)	1-6	*	Columbia	
4/3	Cola. (SAL)	0-4	*	Columbia	
617		1/0	3377	C 1 1.	

Coach:	L. William Ea	rle	-,	
Date	Opponent	Score	WLT	Sit
3/13	Mechanics	17-0	W	Columbi
3/17	SC Coed In.	7-7	Т	Edgefiel
3/23	SC Coed In.	9-2	W	Columbi
3/31	Charleston	10-1	W	Charlesto
4/1	Charleston	5-7	L	Charlestor
4/2	Cola. (SAL)	1-6	*	Columbi
4/3	Cola. (SAL)	0-4	*	Columbi
4/7	Charleston	14-0	W	Columbi
4/8	Charleston	15-12	W	Columbi
4/12		8-9	Ľ	Columbi
	Bingham			
4/13	Guilford	2-5	L *	Columbi
4/14	Cola. (SAL)	6-4		Columbi
4/20	Guilford	2-11	L	Greensbor
4/21	N. Carolina	3-5	L	Chapel Hi
4/22	N. Carolina	8-18	L	Durhan
4/24	Davidson	0-7	L	Win. Salen
* – Exh	ibition			
	1-7, Runs 30, 0 George Needh			
Date Date	Opponent	Score	WLT	Sit
3/22	Cola. (SAL)	0-20	*	Columbi
3/24	Cola. (SAL)	0-6	*	Columbi
			L	Columbi
3/30	Oak Ridge	1-11		
4/7	Charleston	17-2	W	Columbi
4/10	Cola. (SAL)	2-8	*	Columbi
4/12	N.C.A.&M.	3-16	L	Raleig
4/13	N. Carolina	3-16	L	Chapel Hi
4/14	N. Carolina	0-19	L	Greensbor
4/16	Oak Ridge	0-6	L	Oak Ridg
4/17	St. Mary's	3-4	L	Charlott
4/30	Davidson	3-8	L	Columbi
* – Exh		5 5		
		_		
	11-6, Runs 92, Dicky James	Opp. 59)		
Date	Opponent	Score	WLT	Sit
3/14	Mechanics	3-1	W	Columbi
3/16	Cola. (SAL)	4-11	*	Columbi
3/19	YMCA	9-1	W	Columbi
3/20	Mechanics	6-2	W	Columbi
3/27	YMCA	4-0	W	Columbi
3/30	Clemson	2-4	L	Clemson
4/1	Newberry	1-11	L	Newberr
4/2	Furman	3-2	W	Greenvill
4/3	Wofford	4-2	W	Spartanbur
4/4	Wofford	6-9	L	Spartanbur
4/5	Davidson	2-12	L	Charlott
4/6		5-6	L	Belmon
	St. Mary's Nowborry			Columbi
4/12	Newberry	2-5	L	
4/16	Furman	5-2	W	Columbi
4/20	Presbyterian	9-0	W	Columbi
4/25	YMCA	12-0	W	Columbi
4/29	Clemson	6-2	W	Columbi
	0 1		3377	Columbi
5/1	Granby	13-0	W	Columbi
5/1 * – Exh		13-0	W	Columbi
* – Exh				Columb
* – Exh 1908 (2 Coach:	ibition 10-3-1, Runs 6 Frank Lohr	8, Opp. 5	6)	
* – Exh 1908 (2 Coach: Date	ibition 10-3-1, Runs 6 Frank Lohr Opponent	8, Opp. 5 Score	6) WLT	Sit
* – Exh 1908 (1 Coach: Date 3/18	ibition 10-3-1, Runs 6 Frank Lohr Opponent Mechanics	8, Opp. 5 Score 5-2	6) WLT W	Sit Columbi
* – Exh 1908 (2 Coach: Date	ibition 10-3-1, Runs 6 Frank Lohr Opponent	8, Opp. 5 Score	6) WLT W *	Sit Columbi
* – Exh 1908 (1 Coach: Date 3/18	ibition 10-3-1, Runs 6 Frank Lohr Opponent Mechanics	8, Opp. 5 Score 5-2	6) WLT W	Sit Columbi Columbi
* – Exh 1908 (1 Coach: Date 3/18 3/20	ibition 10-3-1, Runs 6 Frank Lohr Opponent Mechanics Cola. (SAL)	8, Opp. 5 Score 5-2 3-5	6) WLT W *	Sit Columbi Columbi Columbi
* – Exh 1908 (Coach: Date 3/18 3/20 3/30	ibition 10-3-1, Runs 6 Frank Lohr Opponent Mechanics Cola. (SAL) Buffalo (EL)	8, Opp. 5 Score 5-2 3-5 0-8	6) WLT * *	Sit Columbi Columbi Columbi Columbi
* – Exh 1908 (Coach: Date 3/18 3/20 3/30 3/31 4/1	ibition IO-3-1, Runs 6 Frank Lohr Opponent Mechanics Cola. (SAL) Buffalo (EL) Wofford Eau Claire	8, Opp. 5 Score 5-2 3-5 0-8 8-5 7-6	6) WLT * * W W	Sit Columbi Columbi Columbi Columbi Columbi
* – Exh 1908 (Coach: Date 3/18 3/20 3/30 3/31 4/1 4/3	ibition 10-3-1, Runs 6 Frank Lohr Opponent Mechanics Cola. (SAL) Buffalo (EL) Wofford Eau Claire Erskine	8, Opp. 5 Score 5-2 3-5 0-8 8-5 7-6 7-6 7-6	6) WLT W * W W W W	Sit Columbi Columbi Columbi Columbi Columbi
* – Exh 1908 (Coach: Date 3/18 3/20 3/30 3/31 4/1 4/3 4/7	ibition 10-3-1, Runs 6 Frank Lohr Opponent Mechanics Cola. (SAL) Buffalo (EL) Wofford Eau Claire Erskine Wofford	8, Opp. 5 Score 5-2 3-5 0-8 8-5 7-6 7-6 1-4	6) WLT W * W W W W L	Sit Columbi Columbi Columbi Columbi Columbi Spartanbur
* – Exh 1908 (: Coach: Date 3/18 3/20 3/30 3/31 4/1 4/3 4/7 4/8	ibition 10-3-1, Runs 6 Frank Lohr Opponent Mechanics Cola. (SAL) Buffalo (EL) Wofford Eau Claire Erskine Wofford Furman	8, Opp. 5 Score 5-2 3-5 0-8 8-5 7-6 7-6 1-4 3-3 (11)	6) WLT W * W W W W L T	Sit Columbi Columbi Columbi Columbi Columbi Columbi Spartanbur Greenvill
* - Exh 1908 (: Coach: Date 3/18 3/20 3/30 3/31 4/1 4/3 4/7 4/8 4/9	ibition 10-3-1, Runs 6 Frank Lohr Opponent Mechanics Cola. (SAL) Buffalo (EL) Wofford Eau Claire Erskine Wofford Furman Clemson	8, Opp. 5 Score 5-2 3-5 0-8 8-5 7-6 7-6 1-4 3-3 (11) 4-2	6) WLT W * W W W L T W	Sit Columbi Columbi Columbi Columbi Columbi Spartanbur Greenvill Clemson
* - Exh 1908 (Coach: Date 3/18 3/20 3/30 3/31 4/1 4/3 4/7 4/8 4/9 4/10	ibition 10-3-1, Runs 6 Frank Lohr Opponent Mechanics Cola. (SAL) Buffalo (EL) Wofford Eau Claire Erskine Wofford Furman Clemson Erskine	8, Opp. 5 Score 5-2 3-5 0-8 8-5 7-6 1-4 3-3 (11) 4-2 6-4	6) WLT * W W W W L T W W W	Sit Columbi Columbi Columbi Columbi Columbi Spartanbur Greenvill Clemson Due Wes
* - Exh 1908 (Coach: Date 3/18 3/20 3/30 3/31 4/1 4/3 4/7 4/8 4/9 4/10 4/14	ibition 10-3-1, Runs 6 Frank Lohr Opponent Mechanics Cola. (SAL) Buffalo (EL) Wofford Eau Claire Erskine Wofford Furman Clemson	8, Opp. 5 Score 5-2 3-5 0-8 8-5 7-6 7-6 7-6 1-4 3-3 (11) 4-2 6-4 5-4	6) WLT W * W W W L T T W W W W	Sit Columbi Columbi Columbi Columbi Columbi Spartanbur Greenvill Clemson Due Wes Columbi
* - Exh 1908 (Coach: Date 3/18 3/20 3/30 3/31 4/1 4/3 4/7 4/8 4/9 4/10	ibition 10-3-1, Runs 6 Frank Lohr Opponent Mechanics Cola. (SAL) Buffalo (EL) Wofford Eau Claire Erskine Wofford Furman Clemson Erskine	8, Opp. 5 Score 5-2 3-5 0-8 8-5 7-6 1-4 3-3 (11) 4-2 6-4	6) WLT * W W W W L T W W W	Sit Columbi Columbi Columbi Columbi Columbi Spartanbur Greenvill Clemsoi Due Wes Columbi Columbi
* - Exh 1908 (Coach: Date 3/18 3/20 3/30 3/31 4/1 4/3 4/7 4/8 4/9 4/10 4/14	ibition Ito-3-1, Runs 6 Frank Lohr Opponent Mechanics Cola. (SAL) Buffalo (EL) Wofford Eau Claire Erskine Wofford Furman Clemson Erskine Newberry	8, Opp. 5 Score 5-2 3-5 0-8 8-5 7-6 7-6 7-6 1-4 3-3 (11) 4-2 6-4 5-4	6) WLT W * W W W L T T W W W W	Sit Columbi Columbi Columbi Columbi Columbi Spartanbur Greenvill Clemson Due Wes Columbi
* - Exh 1908 (: Coach: Date 3/18 3/20 3/30 3/30 3/31 4/1 4/3 4/7 4/8 4/9 4/10 4/14 4/25	ibition IO-3-1, Runs 6 Frank Lohr Opponent Mechanics Cola. (SAL) Buffalo (EL) Wofford Eau Claire Erskine Wofford Furman Clemson Erskine Newberry Presbyterian Presbyterian	8, Opp. 5 Score 5-2 3-5 0-8 8-5 7-6 7-6 1-4 3-3 (11) 4-2 6-4 5-4 3-2	6) WLT W * * W W W L T W W W W W W	Sit Columbi Columbi Columbi Columbi Columbi Spartanbur Greenvill Clemson Due Wes Columbi Columbi
* - Exh 1908 (: Coach: Date 3/18 3/20 3/30 3/31 4/1 4/3 4/7 4/8 4/9 4/10 4/14 4/25 4/27 4/29	ibition IO-3-1, Runs 6 Frank Lohr Opponent Mechanics Cola. (SAL) Buffalo (EL) Wofford Eau Claire Erskine Wofford Furman Clemson Erskine Newberry Presbyterian Newberry	8, Opp. 5 Score 5-2 3-5 0-8 8-5 7-6 7-6 1-4 3-3 (11) 4-2 6-4 3-2 1-0 6-12	6) WLT W * W W W U L T W W W W W W W W L	Sit Columbi Columbi Columbi Columbi Columbi Spartanbur Greenvill Clemsoi Due Wes Columbi Columbi Columbi
* - Exh 1908 (2 Coach: Date 3/18 3/20 3/30 3/31 4/1 4/3 4/7 4/8 4/9 4/10 4/14 4/25 4/27	ibition IO-3-1, Runs 6 Frank Lohr Opponent Mechanics Cola. (SAL) Buffalo (EL) Wofford Eau Claire Erskine Wofford Furman Clemson Erskine Newberry Presbyterian Presbyterian	8, Opp. 5 Score 5-2 3-5 0-8 8-5 7-6 7-6 1-4 3-3 (11) 4-2 6-4 5-4 3-2 1-0	6) WLT W * W W W L T W W W W W W W W	Sit Columbi Columbi Columbi Columbi Columbi Spartanbur Greenvill Clemsoi Due Wes Columbi Columbi Columbi

* - Exhibition

Gammerk Baseball

	11-6, Runs 77, (: R.C. (Dick) Re			
Date	Opponent	Score	WLT	Site
3/6	Mechanics	13-1	W	Columbia
3/13	Mechanics	3-0	W	Columbia
3/17	Mechanics	12-1	W	Columbia
3/20	Cola. (SAL)	1-3	*	Columbia
3/24	Alumni	2-3	L	Columbia
3/27	Cola. (SAL)	2-8	*	Columbia
4/5	Davidson	2-3	L	Columbia
4/6	Davidson	1-2	L	Columbia
4/13	Davidson	2-1	W	Chester
4/14	Bingham	0-1	L	Salisbury
4/15	Virginia	1-6	L	Charlottesville
4/16	Virginia	6-5	W	Charlottesville
4/17	Wood. Forest	6-3	W	Orange, Va.
4/21	Charleston	7-6	W	Columbia
4/23	Wofford	6-0	W	Columbia
4/28	Bingham	7-1	W	Columbia
4/28	Bingham	4-2	W	Columbia
5/7	Clemson	3-0	W	Columbia
5/8	Clemson	2-4	L	Columbia
* – Exh	nibition			
1910	(11-5, Runs 90,	Opp. 52)	
	Bill Breitenstei		,	
Date	Opponent	Score	WLT	Site
3/12	Mechanics	7-0	W	Columbia
3/15	Mechanics	6-7	L	Columbia
3/19	Mechanics	7-3	W	Columbia
3/22	Cola. (SAL)	0-13	*	Columbia
3/26	Cola. (SAL)	2-3	*	Columbia
3/28	Alumni	10-2	W	Columbia
4/1	N.C. A&M	4-8	L	Columbia
4/4	Davidson	2-6	L	Columbia
4/5	Davidson	10-5	W	Columbia
4/7	Charleston	8-4	W	Columbia
4/9	The Citadel	3-1	W	Charleston
1141	0 110 1	1.4	****	a 1

	The Citadei	J-1	vv	Columbia
4/27	Georgia	3-4	L	Columbia
4/28	Georgia	0-1	L	Columbia
* – Exh	ibition			
1911 (11-6, Runs 93, (Opp. 82)		
Coach:	P.L. Wright			
Date	Opponent	Score	WLT	Site
3/8	Cola. (SAL)	2-14	*	Columbia
3/11	Cola. (SAL)	1-2	*	Columbia
3/14	Mechanics	7-1	W	Columbia
3/15	Alumni	9-5	W	Columbia
3/17	Cola. (SAL)	6-7	*	Columbia
3/18	Mechanics	3-2	W	Columbia
3/21	Cola. (SAL)	0-8	*	Columbia
3/22	Mechanics	5-2	W	Columbia
3/31	Charleston	12-0	W	Columbia
4/7	N.C.A.&M.	3-4	L	Columbia
4/10	Davidson	3-4	L	Columbia
4/13	Davidson	7-4	W	Columbia
4/18	Guilford	3-13	L	Guilford
4/20	N.C.A.&M.	6-5	W	Raleigh
4/21	Va. Christian	4-3	W	Lynchburg
4/22	Wash. & Lee	6-15	L	Lexington
4/24	Va. Mil. Inst.	0-4	L	Lexington
4/28	Davidson	6-4	W	Greenwood
4/28	Davidson	2-7	L	Greenwood
5/3	Wash. & Lee	5-4	W	Columbia
5/4	Wash. & Lee	12-5	W	Columbia
* – Exh	ibition			

4-1

4-1

3-2

14-6

5-1

W

W

W

W

W

Greensboro

Blacksburg

Lexington

Columbia

Columbia

4/14

4/15

4/16

4/22

4/23

Guilford

Va. Tech

Wash. & Lee

Wake Forest

The Citadel

	1-11, Runs 138		101)	
-	James G. Driver			
Date	Opponent	Score	WLT	Site
3/20	Col. Amateurs	13-1	W	Columbia
3/21	Alumni	25-3	W	Columbia
3/25	Lafayette	11-6	W	Columbia
3/26	Lafayette	3-5	L	Columbia
3/28	Boston (NL)	2-13	*	Columbia
3/30	Cola. (SAL)	3-10	*	Columbia
4/1	Cola. (SAL)	5-10	*	Columbia
4/3	Penn State	11-7	W	Columbia
4/4	Penn State	7-8	L	Columbia
4/10	Wake Forest	1-3	L	Wake Forest
4/11	N.C. A&M 2-	10 (6)	L	Raleigh
4/12	Wash. & Lee	2-4	L	Lexington
4/13	Va. Mil. Inst.	1-5	L	Lexington
4/15	Va. Tech	3-4	L	Blacksburg
4/16	Va. Tech	1-11	L	Blacksburg
4/17	Wm. & Mary	5-1	W	Williamsburg
4/19	Wood. Forest	21-1	W	Orange, Va.
4/20	Virginia	2-10	L	Charlottesville
4/22	Davidson	2-1	W	Columbia
4/23	Davidson	7-2	W	Columbia
4/29	Wake Forest	5-3	W	Columbia
5/3	Wake Forest	4-6	L	Rock Hill
5/6	Tennessee	3-1	W	Columbia
5/7	Tennessee	5-3	W	Columbia
5/8	Tennessee	4-6	L	Columbia
* – Exhi				
1913 (1	1-8-1, Runs 119), Орр.	64)	
	James G. Driver			
Date	Opponent	Score	WLT	Site
3/8	Col. Amateurs	13-8	W	Columbia
3/17	Col. Amateurs	12-5	W	Columbia
3/20	Lafayette	2-4	L	Columbia
3/21	Lafayette	4-5	L	Columbia
3/22	Lafayette	0-1	L	Columbia
3/25	Davidson	10-3	W	Columbia
3/26	Davidson	3-5	L	Columbia
3/31	Oak Ridge	7-0	W	Columbia
4/1	Oak Ridge	9-3	W	Columbia
4/3	Cobb's Stars	3-0	W	Columbia
4/9	Alumni	3-2	W	Columbia
4/10	Chas. (SAL) 4-		*	Columbia
4/12	Chas. (SAL)	0-1	*	Columbia
4/21	Wash. & Lee	4-5	L	Lexington
4/22	Catholic	0-3	L	Washington
4/23	Virginia	1-3	L	Charlottesville
4/24	Va. Christian	18-0	W	Lynchburg
4/24	N. Carolina	3-2	w	Chapel Hill
4/25)-0 (7)	Ť	Rock Hill
4/20	Wake Forest	9-3	W	Columbia
4/29 5/7	Wash. & Lee	9-5 9-1	w	Columbia
5/8	Wash. & Lee 9-		L	Columbia
5/8 * – Exhi		11 (0)	L	Columbia
– Exhi	bition			

Date	Opponent	Score	WLT	Site
3/18	Cola. (SAL)	7-7	*	Columbia
3/19	Cola. (SAL)	1-9	*	Columbia
3/23	Lafayette	9-7	W	Columbia
3/24	Lafayette	5-9	L	Columbia
3/25	Lafayette	3-4	L	Columbia
3/26	Brooklyn (FL)	1-14	*	Columbia
3/27	Cola. (SAL)	1-5	*	Columbia
3/28	W. Va. Wes.	3-0	W	Columbia
3/30	W. Va. Wes.	3-2	W	Columbia
4/2	Guilford	4-6	L	Columbia
4/3	Guilford	1-0+	W	Columbia
4/4	Cola. (SAL)	1-5	*	Columbia
4/15	Davidson	1-0	W	Columbia
4/16	Davidson	4-0	W	Columbia
4/17	Oak Ridge	5-0	W	Columbia
4/18	Oak Ridge	4-1	W	Columbia
4/20	Wake Forest	6-2	W	Columbia
4/21	Wake Forest	7-6	W	Columbia
4/29	Wake Forest	5-0	W	Wake Forest
4/30	Roanoke 7	-4 (10)	W	Salem, Va.
5/1	Va. Tech	6-9	L	Blacksburg
5/2	Va. Mil. Inst.	6-12	L	Lexington
5/4	N.C. A&M	0-3	L	Raleigh
5/6	Guilford 4	-4 (12)	Т	Guilford
5/7	Davidson	4-9	L	Davidson
* – Exh		4-9	L	Davids

YEAR-BY-YEAR RESULTS

t e ia		6-11, Runs 80, Syd Smith	opp. 10,	,	
ia	Date	Opponent	Score	WLT	Site
ia	3/9	Columbia SP	4-6	L	Columbia
ia	3/12	Columbia SP	6-5	W	Columbia
ia	3/22	Lafayette	0-1	L	Columbia
ia	3/23	Lafayette	4-5	L	Columbia
ia	3/24	Lafayette	1-8	L	Columbia
ia	3/25	Cola. (SAL)	2-13	*	Columbia
ia	3/26	Cola. (SAL)	2-3	*	Columbia
ia	3/27	W. Va. Wes.	6-4	W	Columbia
ia	3/28	W. Va. Wes.	6-5 (5)	W	Columbia
ia	4/15	Davidson	12-4	W	Columbia
ia	4/16	Davidson	4-10	L	Columbia
n	4/19	Wake Forest	14-2	W	Columbia
n	4/20	Wake Forest	8-13	L	Columbia
le	4/22	Wake Forest	0-12	L	Wake Forest
g	4/23	N.C. A&M	1-2	L	Raleigh
11	4/24	Trinity	5-18	L	Durham
11	4/26	N. Carolina	0-6	L	Chapel Hill
ia	4/27	Guilford	0-2	L	Guilford
ia	4/28	St. Mary's	9-6	W	Belmont
ia	* – Exh	ibition			

YEAR-BY-YEAR RESULTS

Site

Site

Site

W

Columbia

3-2 (12)



)-13, Runs 73, (Opp. 93)		
	Dixon Foster			
Date	Opponent	Score	WLT	Site
3/28	48th Infantry	9-15	L L	Columbia
3/30 4/1	Base Hospital Wofford	4-15 4-6	L	Columbia Columbia
4/1	Wofford	4-0	W	Columbia
4/2 4/5		4-5 0-1	L V	Columbia
4/3	Oglethorpe 48th Infantry	5-4	W	Columbia
4/12	Florida	5-3	w	Columbia
4/12	Florida	6-4	W	Columbia
4/12	Trinity	0-4	Ľ	Columbia
4/17	Trinity	0-9	L	Columbia
4/23	Wofford	0-1	L	Spartanburg
4/24	Furman	1-3	L	Greenville
4/25	Clemson	2-1	W	Clemson
4/26	Clemson	2-8	Ľ	Clemson
4/29	Guilford	5-2	w	Columbia
4/30	Guilford	7-0	w	Columbia
5/3	The Citadel	9-0	W	Columbia
5/5	Trinity	1-4	L	Durham
5/7	N. Carolina	0-5	L	Chapel Hill
5/8	Guilford	9-0	W	Greensboro
5/16	Clemson	0-4	L	Columbia
5/17	Clemson	0-1	L	Columbia
5/1/	Ciemson	0 1	Ľ	Columbia
	8-18, Runs 93, C	Эрр. 163	5)	
	Dixon Foster	0		
Date	Opponent	Score	WLT	Site
3/20	Camp Jackson	2-7	L	Columbia+
3/24	Camp Jackson		L	Columbia+
3/27	Camp Jackson	5-2	W	Columbia+
4/2	Camp Jackson		W *	Columbia+
4/6	Cola. (SAL)	6-7	L	Columbia
4/7	Maryland	5-14	L L	Columbia
4/10	Mercer	0-9	L L	Columbia
4/15	Wofford	11-12	L	Columbia
4/16		-14 (8)	L	Columbia
4/17 4/21	Clemson	5-14 4-12	L	Columbia
4/21	Oglethorpe		L	Columbia Columbia
4/22	Oglethorpe 7- Lynchburg 3	-4 (15)	L	
4/28	Va. Mil. Inst.	-4 (1)) 3-4	L	Lynchburg
4/28	Wash. & Lee	2-3	L	Lexington Lexington
4/30	Virginia	2-5 3-8	L	Charlottesville
5/3	Navy	3-8 1-6	L	Annapolis
5/5	N.C. State	3-9	L	Raleigh
5/11	Clemson	3-5	L	Clemson
5/12	Clemson	8-5	W	Clemson
5/12	Furman	4-10	Ľ	Greenville
5/14	Wofford	0-1	L	Greenwood
* – Exh		0-1	L	Greenwood
	Hospital Field			
	r toopraar r tera			
1921 (3	8-12-1, Runs 72	, Opp. 1	27)	
	Bill Clark			
Date	Opponent	Score	WLT	Site
3/19	6th Infantry	4-3	W	Columbia
3/29	Cmp. Benning		L	Columbus (Ga.)
3/30	Yale	10-15	L	Macon (Ga.)
4/4	Presbyterian	5-4	W	Columbia
4/7	Erskine	11-13	L	Columbia
4/9	Newberry	2-19	L *	Columbia
4/12	Cola. (SAL)	5-24	*	Columbia
4/13	Cola. (SAL)	2-3		Columbia
4/15		-5 (11)	L	Columbia
4/17	The Citadel	6-3	W	Columbia
4/23	Cola. (SAL)	0-13	* T	Columbia
4/28	Davidson	5-7	L	Columbia
4/29	Furman	4-10	L	Columbia
5/2	Newberry	1-3	L	Newberry
5/3	Wofford	6-6	Т	Spartanburg
5/4	Furman	7-11	L	Greenville
5/5	Clemson	0-5	L	Clemson
5/6 5/7	Mercer	2-14	L L	Macon
5/7 * – Exh	Mercer	2-3	L	Macon
– cxn				



Gameerek Baseball

5/18

Clemson

D	es Ba	n m
STOTATO	はょくううだ	200116

Ser	with a	Bard	kallb	
1925 (4	-9, Runs 65,	Opp. 98)		
	Branch Boco			
Date	Opponent	Score	WLT	Site
3/25	Cola. (SAL)	4-15	*	Columbia
3/27	Cola. (SAL)	5-10	*	Columbia
4/1	Cola. (SAL)	5-17	*	Columbia
4/7	Presbyterian	13-3	W	Columbia
4/8	Furman	2-16	L	Columbia
4/14	Erskine	10-0	W	Columbia
4/16	Maryland	6-11	L	Columbia
4/17	Cola. (SAL)	2-4	*	Columbia
4/21	Newberry	3-4 (10)	L	Newberry
4/22	Presbyterian	10-8	W	Clinton
4/23	Wofford	4-9	L	Spartanburg
4/24	Clemson	2-6	L	Clemson
4/25	Furman	0-9	L	Greenville
4/28	Wofford	5-9	L	Columbia
4/30	Newberry	0-12	L	Columbia
5/2	Clemson	8-7	W	Columbia
5/6	Va. Tech	2-4 (7)	L	Columbia
* – Exhi				
1926 (6	-4, Runs 53,	Opp. 34)		
	Branch Boco			
Date	Opponent	Score	WLT	Site
4/3	Parris Island	3-0	W	Parris Island
4/5	Parris Island	6-5	W	Parris Island
4/10	N.C. State	12-1	W	Raleigh
4/13	N. Carolina	2-3	L	Chapel Hill
4/14	Duke	3-5	L	Durham
4/17	Clemson	3-0	W	Columbia
4/19	Furman	1-4	L	Columbia
4/20	Cola. (SAL)	3-16	*	Columbia
4/21	Erskine	13-5	W	Columbia
4/28	Furman	5-8	L	Chester
5/1	Wofford	5-3	W	Columbia
* – Exhi	bition			
1927 (7	-8, Runs 86,	Opp. 91)		
Coach:	Branch Boco	ck		
Date	Opponent	Score	WLT	Site
4/2	Cola. (SAL)	6-7	*	Columbia
4/4	Cola. (SAL)	1-8	*	Columbia
4/6	Presbyterian	4-8	L	Clinton
4/7	Clemson	3-4	L	Clemson
4/8	Wofford	7-3	W	Spartanburg
4/9	Furman 9	9-10 (10)	L	Greenville
4/12	Presbyterian	1-5	L	Columbia
4/13	Clemson	9-8 (11)	W	Columbia
4/16	Parris Island	1-6	L	Parris Island
4/18	Parris Island	2-9	L	Parris Island
4/19	The Citadel	1-5	L	Charleston
4/22	Auburn	2-11	L	Columbia
4/23	Auburn	8-4	W	Columbia
1100	F		3377	

W

W

W

W

Columbia

Columbia

Columbia

Columbia

7-6

9-1

13-9

10-2

4/26

4/27

5/4

5/7

* - Exhibition

Furman

Erskine

Wofford

The Citadel

	7-8-1, Runs 83 Billy Laval	, Opp. 80))	
Date	Opponent	Score	WLT	Site
3/31	Cola. (SAL)	0-12	*	Columbia
4/3	Presbyterian	8-2	W	Columbia
4/6	Aug. (SAL)	0-7	*	Columbia
4/9	Maryland	8-0	W	Columbia
4/12	Furman	4-18	L	Rock Hill
4/13	Clemson	0-6	L	Clemson
4/14 4/18	Presbyterian Clemson	8-5 3-3(11)	W T	Clinton Columbia
4/18	Erskine	5-3(11) 5-4(10)	W	Columbia
4/23	Georgia	0-10	L	Columbia
4/24	Georgia	3-5	L	Columbia
4/27	Furman	11-5	W	Florence
5/2	Wofford	13-0	W	Columbia
5/4	Auburn	3-6	L	Columbia
5/5	The Citadel	13-0	W	Columbia
5/11	Georgia Tech	0-4	L	Atlanta
5/12 5/14	Georgia Tech Auburn	2-3 2-9	L L	Atlanta Auburn
* – Exh		2-9	L	Auburn
- LXI	libition			
	8-4, Runs 100,	Opp. 66))	
	Billy Laval			
Date	Opponent	Score	WLT	Site
3/28	Baltimore (IL		* T	Augusta
3/29 3/30	Georgia	6-10 3-8	L L	Athens Athens
4/1	Georgia Clemson	2-0 (11)	W	Clemson
4/6	Cola. (SAL)	3-14	*	Columbia
4/8	Presbyterian	14-3	W	Columbia
4/9	Cola. (SAL)	0-5	*	Columbia
4/13	Erskine	3-6	L	Columbia
4/18	The Citadel	10-9	W	Florence
4/22	Furman	7-3	W	Columbia
4/27	Wofford	11-10	W	Columbia
4/30 5/2		4-5 (10) 17-3	L W	Greenville Atlanta
5/4	Georgia Tech The Citadel	17-3	w	Columbia
5/9	Clemson	8-6	w	Columbia
* – Exh				
			_`	
	14-5, Runs 135 Billy Laval	, Opp. 6)	7)	
Date	Opponent	Score	WLT	Site
3/28	Erskine	5-3	W	Columbia
3/29	Erskine	14-1	W	Columbia
4/4	Presbyterian	9-0	W	Columbia
4/5	Cola. (SAL)	1-4	*	Columbia
4/11	Georgia Tech	1-2	L	Columbia
4/12	Georgia Tech	5-4	W	Columbia
4/14 4/15	Wofford Cola. (SAL)	11-3	W *	Columbia Columbia
4/15	Furman	0-11	L	Greenville
4/19	Clemson	1-4	L	Clemson
4/19	Clemson	9-2	Ŵ	Clemson
4/21	Wofford	6-2	W	Spartanburg
4/24	West Virginia	7-2	W	Columbia
4/25	West Virginia		W	Columbia
4/28	Clemson	18-2	W	Columbia
4/29	Clemson	5-3	W	Columbia
5/7	N. Carolina	1-3	L	Chapel Hill
5/8	Davidson	4-5	L	Davidson
5/10 5/12	Furman Citadel	7-4 11-6	W W	Columbia
5/12	Citadel	11-6	W	Orangeburg Florence
* Ext				. iorentee

YEAR-BY-YEAR RESULTS

		15-3, Runs 184 Billy Laval	, Opp. 59))	
C ***		Billy Laval	6	WLT	6.
Site	Date	Opponent	Score		Site
Columbia	4/2	Georgia Tech	11-1	W	Atlanta
Columbia	4/3	Georgia Tech	4-3	W	Atlanta
Columbia	4/10	Erskine	13-1	W	Columbia
Columbia	4/11	Erskine	18-6	W	Columbia
lock Hill	4/14	Presbyterian	12-1	W	Columbia
Clemson	4/15	Presbyterian	10-1	W	Columbia
Clinton	4/20	Newberry	6-3	W	Columbia
Columbia	4/22	Citadel	17-1	w	Charleston
Columbia	4/23	Citadel	20-7	W	Charleston
olumbia	4/24	Florence PDS		L	Florence
Columbia	4/25	Florence PDS		W	Florence
Florence	4/28	Davidson	13-3	W	Columbia
Columbia	5/2	Clemson	10-1	W	Columbia
Columbia	5/4	Newberry	9-2	W	Newberry
Columbia	5/8	Citadel	11-1	W	Columbia
Atlanta	5/9	Citadel	7-8	L	Columbia
	5/13		4-5	L	Clemson
Atlanta		Clemson			
Auburn	5/14	Clemson	5-1	W	Clemson
	1932 (1	16-7, Runs 184	, Opp. 95	5)	
	Coach:	Billy Laval			
	Date	Opponent	Score	WLT	Site
Site	3/19	State Hospita	1 4-0	W	Columbia
Augusta	3/26	Georgia	1-4	L	Columbia
-				W	
Athens	3/28	Georgia	7-3		Columbia
Athens	3/30	Erskine	8-2	W	Columbia
Clemson	4/1	Erskine	5-4	W	Columbia
Columbia	4/4	Presbyterian	21-2	W	Clinton
Columbia	4/4	Presbyterian	5-4	W	Clinton
Columbia	4/7	H. of David	6-18	*	Columbia
Columbia	4/12	State Hospita		W	Columbia
Florence	4/15	Clemson	4-0	W	Columbia
Columbia	4/16	Clemson	4-10	L	Columbia
Columbia	4/18	Newberry	1-4	L	Columbia
areenville	4/19	Newberry	10-2	W	Columbia
Atlanta	4/23	Pacific Mills	14-4	W	Columbia
Columbia	4/26	Clemson	9-13	L	Clemson
Columbia	4/26	Clemson	5-2	W	Clemson
orumola	4/28	Erskine	3-4	L	Due West
				W	Due West
	4/29	Erskine	12-1		
	5/3	Presbyterian	22-1+	W	Columbia
	5/4	Presbyterian		W	Columbia
Site	5/9	Newberry	13-5	W	Newberry
Columbia	5/10	Newberry	9-5	W	Newberry
Columbia	5/12	Clemson	9-10	L	Clemson
Columbia	5/13	Clemson	5-6	L	Clemson
Columbia	* – Exh				
Columbia		Hit Game			
	+ - 100	I III Gallie			
Columbia					
olumbia		17-3, Runs 179	, Opp. 83)	
Columbia		Billy Laval			
reenville	Date	Opponent	Score	WLT	Site
Clemson	3/27	Graniteville	4-1	W	Columbia
Clemson	3/30	Clemson	5-4	W	Columbia
rtanburg	3/31	Clemson	6-0	W	Columbia
Columbia	4/3	Furman	13-3	W	Greenville
Columbia	4/4		5-6 (11)	L	Greenville
Columbia	4/6	Newberry	4-3	W	Columbia
Columbia	4/7	Newberry	13-3	W	Columbia
apel Hill	4/10	Erskine	9-8	W	Due West
Davidson	4/11	Erskine	11-4	W	Due West
Columbia	4/13	Presbyterian	25-5	W	Columbia
ingeburg	4/14	Presbyterian	14-0	W	Columbia
Florence	4/17	Clemson	4-3	W	Clemson
riorence					
	4/20	Furman	6-3	W	Columbia
	4/21	Furman	16-3	W	Columbia
	4/24	Newberry	5-6	L	Newberry
	4/25	Newberry	6-3	W	Newberry
	4/26	Barnwell	4-19	L	Barnwell
	4/27	Erskine	14-5	W	Columbia
	4/28	Erskine	7-1	W	Columbia
	4/28 5/1				Clinton
I	11	Presbyterian	8-3	W	Clinton

DV VEAD DECIII TO A D

YEAR-BY-YEAR RESULTS				
	2-3, Runs 12 Billy Laval	9, Opp. 43	3)	
Date	Opponent	Score	WLT	Site
3/27	Albany (IL)	2-3	*	Barnwell
3/30	U. Cl. Trente		W	Columbia
4/2	Duke	2-3 (10)	L	Columbia
4/2	Duke	4-14	L	Columbia
4/4	Erskine	2-3	L	Columbia
4/6	N.C. State	10-4	W	Columbia
4/11	Presbyterian	14-2	W	Clinton
4/12	Clemson	8-1	W	Clemson
4/13	Cola. (PL)	5-6	*	Columbia
4/16	Newberry	8-6	W	Columbia
4/18	Wofford	15-1	W	Columbia
4/19	Erskine	5-0	W	Due West
4/20	Newberry	11-3	W	Newberry
4/23	Presbyterian	9-0	W	Columbia
4/27	Wofford	6-0	W	Spartanburg
4/28	Furman	6-1 (10)	W	Greenville
5/2	Clemson	7-4	W	Columbia
* – Exh	ibition			
	8-10, Runs 77			
	Dutch Stamn			
Date	Opponent	Score	WLT	Site
3/23	Allen Mill.	4-8	L	Columbia
3/26	Allen Mill.	4-11	L	Columbia
3/28	Michigan St.		L	Columbia
4/1	Erskine	9-2	W	Columbia
4/8	Wofford	4-0	W	Spartanburg
4/15	Furman	11-8	W	Greenville
4/16	Clemson	4-5	L	Clemson
4/18	Presbyterian	9-8	W	Columbia
4/20 4/22	N.C. State Duke	6-7 1-13	L L	Raleigh Durham
4/22	Duke	2-7	L	Durham
4/22 4/25	Erskine		W	
4/29	Wofford	3-2 (10) 5-2	W	Due West Columbia
4/29	Presbyterian	1-3	L	Clinton
5/1	Furman	9-8	W	Columbia
5/6	Newberry	0-3	Ľ	Newberry
5/9	Clemson	2-0	W	Columbia
5/11	Newberry	2-4	L	Columbia
	5-9-1, Runs 70		8)	
	Dutch Stamn			~
Date	Opponent	Score	WLT	Site
4/3	Erskine	3-1	W	Due West
4/8	Rollins	2-6	L	Columbia Winter Dark
4/9 4/11	Rollins	7-5	W	Winter Park
4/11 4/12	Rollins	1-12 7-10	L L	Winter Park
4/12	Rollins Newberry	/-10 4-3 (10)	L W	Winter Park Columbia
4/25	Newberry Clemson	4-5 (10) 1-7	w L	Columbia
4/24	The Citadel	4-7	L	Charleston
4/29	Embine	1 /	I	Calumbia

Coach: Dutch Stamman					
Date	Opponent	Score	WLT	Site	
4/3	Erskine	3-1	W	Due West	
4/8	Rollins	2-6	L	Columbia	
4/9	Rollins	7-5	W	Winter Park	
4/11	Rollins	1-12	L	Winter Park	
4/12	Rollins	7-10	L	Winter Park	
4/23	Newberry	4-3 (10)	W	Columbia	
4/24	Clemson	1-7	L	Columbia	
4/25	The Citadel	4-7	L	Charleston	
4/28	Erskine	1-4	L	Columbia	
4/30	Newberry	6-12	L	Newberry	
5/2	N.C. State	1-9	L	Columbia	
5/5	Clemson	6-5	W	Clemson	
5/6	The Citadel	9-9 (12)	Т	Columbia	
5/8	Presbyterian	10-11	L	Clinton	
5/12	Presbyterian	8-7	W	Columbia	
1937 (5	-6, Runs 71,	Opp. 78)			
Coach:	Dutch Stamn	nan			
Date	Opponent	Score	WLT	Site	
4/7	Cola. (SAL)	2-8	*	Columbia	
4/10	Furman	8-2	W	Greenville	
4/13	Wofford	10-3	W	Spartanburg	
4/15	Erskine	2-6	L	Due West	
4/17	Wofford	14-5	W	Columbia	
4/19	Presbyterian	5-8	L	Clinton	
4/27	Clemson	4-3	W	Columbia	
5/1	Erskine	8-9	L	Columbia	
5/4	Presbyterian	1-11	L	Columbia	
5/6	Newberry	5-10	L	Columbia	
5/8	Clemson	8-5	W	Clemson	

5/14 * – Exhibition

Coach	: Vernon "Catfisl			
Date	Opponent	Score	WLT	Site
3/28	Ohio U.	6-10	L	Columbia
3/29	Ohio U.	6-14	L	Columbia
3/30	Michigan St.	4-10	L	Columbia
4/4	Presbyterian	4-5	L	Clinton
4/5	Erskine	10-5	W	Due West
4/7	Wofford	4-0	W	Spartanburg
4/9	The Citadel	8-2	W	Columbia
4/11	Newberry	7-3	W	Newberry
4/13	The Citadel	6-2	W	Charleston
4/14	Albany (EL)	2-16	*	Barnwell
4/22	Georgia Tech	2-7	L	Atlanta
4/23	Georgia Tech	3-2	W	Atlanta
4/25	Presbyterian 2	-3 (11)	L	Columbia
4/26	Wofford	11-1	W	Columbia
4/27	Erskine	18-5	W	Columbia
4/29	Newberry	10-3	W	Columbia
5/3	Clemson	12-3	W	Clemson
5/4	Furman	1-6	L	Greenville
5/10	Clemson	3-0	W	Columbia
5/14	Furman	12-1	W	Columbia
* - Exh	nibition			
1939 (10-11, Runs 133	6, Opp. 1	45)	
	Vernon "Catfisl		.,	
Date	Opponent	Score	WLT	Site
3/26	Syracuse (IL)	9-2	*	Camden
3/27	Wofford	2-5	L	Columbia
3/28	Michigan St.	5-10	L *	Columbia
3/29	Syracuse (IL)	0-9		Camden
4/3	Ohio U.	6-7	L	Columbia
4/4	Ohio U.	11-10	W	Columbia
4/7	Georgia	11-1	W	Athens
4/8	Georgia	1-10	L	Athens
4/11	The Citadel	10-4	W	Columbia
4/13	Erskine	2-1	W	Due West
4/15	Pittsburgh	10-7	W	Columbia
4/18	Newberry	5-0	W	Columbia
4/19		5-19	L	Greenville
	Furman			
4/21	Georgia Tech	9-7	W	Columbia
4/22	Georgia Tech	4-12	L	Columbia
4/25	Georgia	13-6	W	Columbia
4/27	Clemson	7-9	L	Clemson
4/29	Presbyterian	7-10	L	Clinton
5/1	Clemson 5	-7 (10)	L	Columbia
5/3	Erskine 8	-7 (10)	W	Columbia
5/4	Newberry	8-6	W	Newberry
5/8	Furman	3-5	L	Columbia
5/12	Presbyterian 1		Ĺ	Columbia
	nibition	-2 (11)	L	Columbia
- LXI	libition			
10/0/	0 0 D 112 (、 、	
	8-9, Runs 112, (Jpp. 115)	
	: Ted Petoskey			
Date	Opponent	Score	WLT	Site
		1 0	*	Aiken
3/22	Baltimore (IL)	1-2		
3/27	Baltimore (IL) Michigan St.12		L	Columbia
				Columbia Columbia
3/27	Michigan St.12	2-14 (12)	L	
3/27 4/1	Michigan St.12 Ohio U.	2-14 (12) 5-2	L W	Columbia
3/27 4/1 4/2	Michigan St.12 Ohio U. Ohio U.	2-14 (12) 5-2 6-1	L W W	Columbia Columbia
3/27 4/1 4/2 4/4 4/5	Michigan St.12 Ohio U. Ohio U. The Citadel	2-14 (12) 5-2 6-1 7-2 3-10	L W W W	Columbia Columbia Columbia Columbia
3/27 4/1 4/2 4/4 4/5 4/11	Michigan St. 12 Ohio U. Ohio U. The Citadel Newberry Clemson	2-14 (12) 5-2 6-1 7-2 3-10 6-7	L W W L L	Columbia Columbia Columbia Columbia Columbia
3/27 4/1 4/2 4/4 4/5 4/11 4/13	Michigan St. 12 Ohio U. Ohio U. The Citadel Newberry Clemson Erskine	2-14 (12) 5-2 6-1 7-2 3-10 6-7 8-4	L W W L L W	Columbia Columbia Columbia Columbia Columbia Columbia
3/27 4/1 4/2 4/4 4/5 4/11 4/13 4/15	Michigan St. 12 Ohio U. Ohio U. The Citadel Newberry Clemson Erskine Wake Forest	2-14 (12) 5-2 6-1 7-2 3-10 6-7 8-4 3-9	L W W L L W L	Columbia Columbia Columbia Columbia Columbia Bennettsville
3/27 4/1 4/2 4/4 4/5 4/11 4/13 4/15 4/18	Michigan St. 12 Ohio U. Ohio U. The Citadel Newberry Clemson Erskine Wake Forest The Citadel	2-14 (12) 5-2 6-1 7-2 3-10 6-7 8-4 3-9 18-7	L W W L L W L W	Columbia Columbia Columbia Columbia Columbia Bennettsville Charleston
3/27 4/1 4/2 4/4 4/5 4/11 4/13 4/15 4/18 4/22	Michigan St. 12 Ohio U. Ohio U. The Citadel Newberry Clemson Erskine Wake Forest The Citadel Presbyterian	2-14 (12) 5-2 6-1 7-2 3-10 6-7 8-4 3-9 18-7 6-10	L W W L L W L W L	Columbia Columbia Columbia Columbia Columbia Bennettsville Charleston Clinton
3/27 4/1 4/2 4/4 4/5 4/11 4/13 4/15 4/18 4/22 4/23	Michigan St. 12 Ohio U. Ohio U. The Citadel Newberry Clemson Erskine Wake Forest The Citadel Presbyterian Furman	2-14 (12) 5-2 6-1 7-2 3-10 6-7 8-4 3-9 18-7 6-10 6-4	L W W L L W L W L W	Columbia Columbia Columbia Columbia Columbia Bennettsville Charleston Clinton Greenville
3/27 4/1 4/2 4/4 4/5 4/11 4/13 4/15 4/18 4/22 4/23 4/26	Michigan St. 12 Ohio U. Ohio U. The Citadel Newberry Clemson Erskine Wake Forest The Citadel Presbyterian Furman Clemson	2-14 (12) 5-2 6-1 7-2 3-10 6-7 8-4 3-9 18-7 6-10 6-4 1-7	L W W L L W L W L W L	Columbia Columbia Columbia Columbia Columbia Bennettsville Charleston Clinton Greenville Clemson
3/27 4/1 4/2 4/4 4/5 4/11 4/13 4/15 4/18 4/22 4/23 4/26 4/27	Michigan St. 12 Ohio U. Ohio U. The Citadel Newberry Clemson Erskine Wake Forest The Citadel Presbyterian Furman	2-14 (12) 5-2 6-1 7-2 3-10 6-7 8-4 3-9 18-7 6-10 6-4	L W W L L W L W L W	Columbia Columbia Columbia Columbia Columbia Bennettsville Charleston Clinton Greenville
3/27 4/1 4/2 4/4 4/5 4/11 4/13 4/15 4/18 4/22 4/23 4/26	Michigan St. 12 Ohio U. Ohio U. The Citadel Newberry Clemson Erskine Wake Forest The Citadel Presbyterian Furman Clemson	2-14 (12) 5-2 6-1 7-2 3-10 6-7 8-4 3-9 18-7 6-10 6-4 1-7	L W W L L W L W L W L	Columbia Columbia Columbia Columbia Columbia Bennettsville Charleston Clinton Greenville Clemson
3/27 4/1 4/2 4/4 4/5 4/11 4/13 4/15 4/18 4/22 4/23 4/26 4/27	Michigan St. 12 Ohio U. Ohio U. The Citadel Newberry Clemson Erskine Wake Forest The Citadel Presbyterian Furman Clemson Erskine	2-14 (12) 5-2 6-1 7-2 3-10 6-7 8-4 3-9 18-7 6-10 6-4 1-7 11-5	L W W L L W L W L W W	Columbia Columbia Columbia Columbia Columbia Bennettsville Charleston Clinton Greenville Clemson Due West
3/27 4/1 4/2 4/4 4/5 4/11 4/13 4/15 4/18 4/22 4/23 4/26 4/27 4/29	Michigan St. 12 Ohio U. Ohio U. The Citadel Newberry Clemson Erskine Wake Forest The Citadel Presbyterian Furman Clemson Erskine Davidson Furman	2-14 (12) 5-2 6-1 7-2 3-10 6-7 8-4 3-9 18-7 6-10 6-4 1-7 11-5 5-7	L W W L L W L W L W L	Columbia Columbia Columbia Columbia Columbia Bennettsville Charleston Clinton Greenville Clemson Due West Columbia
3/27 4/1 4/2 4/4 4/5 4/11 4/13 4/15 4/18 4/22 4/23 4/26 4/27 4/29 5/6	Michigan St. 12 Ohio U. Ohio U. The Citadel Newberry Clemson Erskine Wake Forest The Citadel Presbyterian Furman Clemson Erskine Davidson Furman Presbyterian	$\begin{array}{c} 2-14\ (12)\\ 5-2\\ 6-1\\ 7-2\\ 3-10\\ 6-7\\ 8-4\\ 3-9\\ 18-7\\ 6-10\\ 6-4\\ 1-7\\ 11-5\\ 5-7\\ 4-15 \end{array}$	L W W L L W L W L W L L L	Columbia Columbia Columbia Columbia Columbia Bennettsville Charleston Clinton Greenville Clemson Due West Columbia Florence
3/27 4/1 4/2 4/4 4/5 4/11 4/13 4/15 4/18 4/22 4/23 4/26 4/27 4/29 5/6 5/7 5/11	Michigan St. 12 Ohio U. Ohio U. The Citadel Newberry Clemson Erskine Wake Forest The Citadel Presbyterian Furman Clemson Erskine Davidson Furman	$\begin{array}{c} 2-14\ (12)\\ 5-2\\ 6-1\\ 7-2\\ 3-10\\ 6-7\\ 8-4\\ 3-9\\ 18-7\\ 6-10\\ 6-4\\ 1-7\\ 11-5\\ 5-7\\ 4-15\\ 6-0\\ \end{array}$	L W W L L W L W L W L W L W	Columbia Columbia Columbia Columbia Columbia Bennettsville Charleston Clinton Greenville Clemson Due West Columbia Florence Columbia
3/27 4/1 4/2 4/4 4/5 4/11 4/13 4/15 4/18 4/22 4/23 4/26 4/27 4/29 5/6 5/7 5/11	Michigan St. 12 Ohio U. Ohio U. The Citadel Newberry Clemson Erskine Wake Forest The Citadel Presbyterian Furman Clemson Erskine Davidson Furman Presbyterian Newberry	$\begin{array}{c} 2-14\ (12)\\ 5-2\\ 6-1\\ 7-2\\ 3-10\\ 6-7\\ 8-4\\ 3-9\\ 18-7\\ 6-10\\ 6-4\\ 1-7\\ 11-5\\ 5-7\\ 4-15\\ 6-0\\ \end{array}$	L W W L L W L W L W L W L W	Columbia Columbia Columbia Columbia Columbia Bennettsville Charleston Clinton Greenville Clemson Due West Columbia Florence Columbia

1938 (12-7, Runs 129, Opp. 82)

Coach: Vernon "Catfish" Smith

		P TTT 201	CB S	Baseball	
1941 (1	0-8, Runs 93	Opp. 84)			
	Ted Petoskey				
Date	Opponent	Score	WLT	Site	
3/24	Michigan St.		L	Columbia	
3/25	Duke	5-9	L	Columbia	
3/28	Presbyterian	1-8	L	Clinton	
4/1	Erskine	10-2	Ŵ	Columbia	
4/5	Newberry	6-2	W	Newberry	
4/8	Furman	0-5	L	Greenville	
4/19	Pittsburgh	12-3	W	Columbia	
4/11	Harrisburg (1		*	Camden	
4/15	Davidson	7-6	W	Columbia	
4/19	117th Infan.	4-0	w	Columbia	
4/22	Presbyterian	12-3	w	Columbia	
4/25	Clemson	12-5	Ľ	Clemson	
4/26	Erskine	7-2	W	Due West	
4/20	Furman	6-4	w	Columbia	
4/29 5/1		2-10	L K	Newberry	
	Newberry Wake Forest	2-10 8-1	W	,	
5/2 5/3	Wake Forest Wake Forest		w L	Bennettsville	
		2-7		Bennettsville	
5/6	Davidson	1-2	L	Davidson	
5/8	Clemson	5-3	W	Columbia	
•• — Ex	hibition				
1942 (6	5-11, Runs 77	, Opp. 131	l)		
	Ted Petoskey				
Date	Opponent	Score	WLT	Site	
3/23	Duke	0-10	L	Columbia	
3/24	Duke	4-9	L	Columbia	
3/26	Toronto (IL)	3-13	*	Camden	
3/30	Erskine	3-7 (11)	L	Columbia	
4/1	Presbyterian	1-10	L	Clinton	
4/6	Wofford	2-1	W	Spartanburg	
4/7	Furman	10-5	W	Greenville	
4/11	N.C. State	4-20	L	Raleigh	
4/13	N. Carolina	1-12	L	Chapel Hill	
4/14	Duke	0-13	L	Durham	
4/17	Presbyterian	10-8	W	Columbia	
4/21	Newberry	3-5	L	Columbia	
4/24	Clemson	5-6	L	Clemson	
4/25	Erskine	5-1	W	Due West	
4/29	Furman	20-4	W	Greenville	
5/2	Newberry	2-11	L	Newberry	
5/5	Wofford	3-0	Ŵ	Columbia	
5/8	Clemson	5-9	L	Columbia	
* – Exhi		,,,	-	Columbia	
LAID					
1943 (5	5-6, Runs 53, 0	Opp. 89)			
	+Kay Kirven	11 ->>)			
Date	Opponent	Score	WLT	Site	
4/2	6th Cavalry	8-6	W	Columbia	

Date	Opponent	Score	WLT	Site
4/2	6th Cavalry	8-6	W	Columbia
4/3	Parris Island	2-18	L	Columbia
4/7	106th Division	3-5	L	Ft. Jackson
4/10	Shaw Field	2-7	L	Sumter
4/16	Newberry	4-20	L	Newberry
4/17	106th Division	10-11	L	Ft. Jackson
4/20	Cola. Mills	7-4	W	Cayce
4/27	Cola. Mills	1-6	L	Cayce
5/4	Cola. Police	4-2	W	Columbia
5/7	Cola. Mills	2-0	W	Columbia
5/10	Ft. Jack. Eng.	10-1	W	Ft.Jackson
+ – Stud	lent Player Coacl	h		

	4-4, Runs 53, Oj Ens. H.W. Kloc			
Date	Opponent	Score	WLT	Site
5/6	Presbyterian	7-0	W	Columbia
5/8	87th Infantry	9-15	L	Columbia
5/14	Cola. Air Base	8-5	W	CAAB
5/20	87th Infantry1	0-17 (10)	L	Columbia
5/21	Cola. Air Base	6-5	W	CAAB
5/27	Newberry	2-4	L	Newberry
5/28	35th Infantry	5-9	L	Ft. Jackson
6/3	Newberry	6-5	W	Columbia

D	A TA	
Semec	to IDOF	2000116

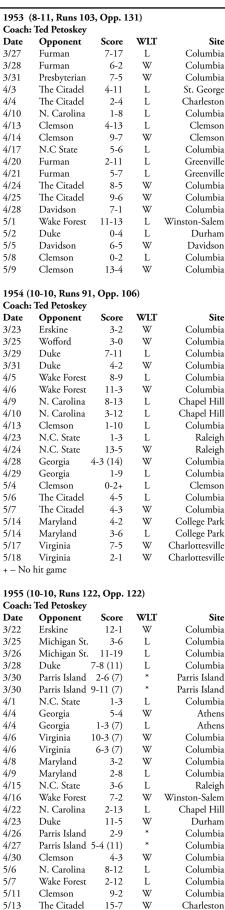
SU	NUCLI I	XIXI	alb	
1945 (8	8-4, Runs 84, Oj	pp. 41)		
Coach:	Johnnie McMil			
Date	Opponent	Score	WLT	Site
4/20	Cola. Air Base	2-6	L	Columbia
4/27	Clemson	4-6	L	Clemson
5/4 5/5	Clemson Clemson	11-7 4-0	W W	Columbia Columbia
5/8	Cola. Air Base	4-0 2-3	L W	CAAB
5/11	Presbyterian	3-2	W	Columbia
5/18	Flor. Air Base9		L	Columbia
5/19		9-0 (7)	W	Spartanburg
5/25	Newberry	7-1	W	Newberry
5/26	Newberry	6-1	W	Newberry
5/30	Newberry	7-3	W	Columbia
6/1	Newberry	10-1	W	Columbia
	10-13, Runs 131			
	Vernon "Catfish			
Date	Opponent	Score	WLT	Site
3/22	Michigan St.	4-9	L	Columbia
3/23	Michigan St.	6-9	L	Columbia
3/29	Ft. Jackson	7-3	W	Ft. Jackson
4/2 4/5	Clemson	2-1	W W	Columbia
4/5	Furman Furman	8-3 10-6	W	Columbia Columbia
4/8	Erskine	12-5	W	Columbia
4/8	Georgia	3-19	L W	Athens
4/12	Duke	3-5	L	Columbia
4/13	Duke	2-16	L	Columbia
4/15	Ft. Jackson	5-2	Ŵ	Columbia
4/22	Presbyterian	14-7	w	Columbia
4/24	Wake Forest	3-7		mberton (N.C.)
4/26	Presbyterian	4-11	L	Clinton
4/30	G'boro Ordn.	4-0	W	Columbia
5/7	Georgia	8-12	L	Columbia
5/9	Duke	3-5	L	Durham
5/10	Duke	10-6	W	Durham
5/13	Newberry	3-7	L	Columbia
5/15	Newberry	2-6	L	Newberry
5/17	Erskine	10-1	W	Due West
5/18	Clemson	2-12	L	Clemson
5/19	Furman	6-9	L	Greenville
	8-17, Runs 180,			
	Vernon "Catfish			
Date 3/27	Opponent	Score 9-4	WLT W	Site Columbia
3/28	Duke Michigan St.	2-12	L W	Columbia
3/29	Michigan St.	7-13	L	Columbia
4/1	Wash. Mil. D.	9-10	Ĺ	Columbia
4/4	Erskine	3-4	Ĺ	Columbia
4/5	Virginia	6-14	L	Columbia
4/11	Clemson	1-4	L	Columbia
4/12	Clemson	8-17	L	Columbia
4/15	Presbyterian	3-7	L	Clinton
4/16	Newberry	2-7	L	Newberry
4/19	The Citadel	24-4	W	Charleston
4/25	Furman	10-7	W	Greenville
4/26	Furman	5-6	L	Greenville
4/29	Presbyterian	4-6	L	Kingstree
5/1	Duke	5-11	L	Durham
5/2	Duke	4-6	L	Durham
5/5	Newberry	12-0	W	Columbia
5/7	Wofford	11-4	W	Spartanburg
5/9	Furman	15-2	W	Columbia
5/10 5/12	Furman Erskine	13-10 8-1	W W	Columbia Columbia
5/12	Wofford	8-1 3-6	L W	Columbia
5/16	The Citadel	5-8	L	Columbia
5/23	Clemson	3-17	Ĺ	Clemson
5/24	Clemson	8-10	L	Clemson
1				

Coach: Date	Ted Petoskey Opponent	Score	WLT	Site
3/22	Michigan St.	4-3	W	Columbia
3/26	Duke	6-9	L	Columbia
3/27	Duke	10-6	W	Columbia
4/3	Newberry	9-4	W	Columbia
4/8	N. Carolina	6-15	L	Columbia
4/9	Wake Forest	1-7	Ĺ	Bennettsville
4/10	Wake Forest	6-10	Ĺ	Bennettsville
4/16	Clemson	7-4	Ŵ	Clemson
4/17	Clemson	2-11	L	Clemson
4/23	Furman	11-7	W	Greenville
4/24	Furman	3-4	L	Greenville
4/27	Presbyterian	0-1	L	Clinton
4/30	Duke	3-6	L	Durham
5/1	Duke	7-8	L	Durham
5/3	Presbyterian	6-0+	W	Columbia
5/8	Newberry	7-14	L	Newberry
5/14	Furman	8-9	L	Columbia
5/15	Furman	3-8	L	Columbia
5/21	Clemson	2-7	L	Coumbia
5/22	Clemson	5-6	L	Columbia
+ – No	hit game			
	15-6, Runs 146	, Opp. 1(07)	
Coach: Date	Ted Petoskey	Score	WLT	Site
Date 3/15	Opponent Newberry	Score 9-18	wLi *	Newberry
3/29	Michigan St.	7-3	W	Columbia
3/29	Michigan St.	3-5 (7)	L	Columbia
4/1	Duke	5-5 (7) 7-6	W	Columbia
4/2	Duke	4-3	W	VA Hospital
4/6	Georgia	4-3	W	Athens
4/8	Davidson	10-8	W	Columbia
4/14	Duke	2-6	L	Durham
4/15	Duke	5-9	Ĺ	Durham
4/16	N. Carolina	8-10	L	Chapel Hill
4/23	Furman	12-11	W	Columbia
4/23		11-1 (7)	W	Columbia
4/25	Davidson	5-4	W	Davidson
4/29	The Citadel	13-5	W	Charleston
4/30	The Citadel	7-4	W	Charleston
5/2	The Citadel	7-6	W	VA Hospital
5/3	The Citadel	15-2	W	Columbia
5/6	Clemson	5-6 (11)	L	Clemson
5/13	Furman	1-4	L	Greenville
5/14	Furman	9-3	W	Greenville
5/20	Clemson	4-2	W	Columbia
5/21	Clemson	7-6	W	Columbia
* – Exh				

YEAR-BY-YEAR RESULTS

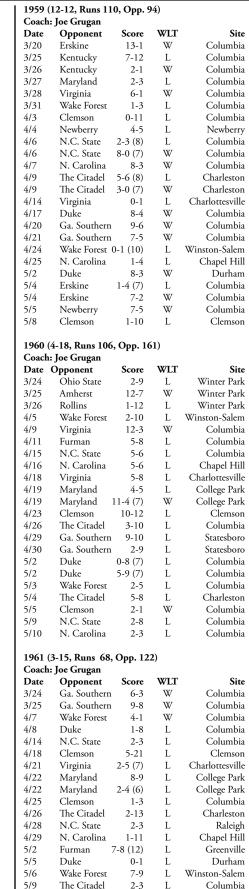
I	1950 (1	16-9-1, Runs 1	198, Opp. 1	135)	
		Ted Petoskey	11	,	
	Date	Opponent	Score	WLT	Site
	3/27	Michigan St.	. 3-6	L	Columbia
	3/28	Michigan St.	6-5	W	Columbia
	3/31	Duke	4-7	L	Columbia
	4/1	Duke	5-5 (10)	Т	Columbia
	4/5	Georgia	3-8	L	Athens
	4/6	Mercer	12-6	W	Macon
	4/8	J'ville NAS	5-4	W	Jacksonville
	4/10	J'ville NAS	7-1	W	Jacksonville
	4/11	J'ville NAS	8-2 (10)	W	Jacksonville
	4/14	Duke	8-6	W	Durham
	4/15	Duke	4-5 (12)	L	Durham
	4/18	The Citadel	3-1 (7)	W	Columbia
	4/18	The Citadel	10-3	w	Columbia
	4/21	Furman	11-12	L	Greenville
	4/22	Furman	15-0	W	Greenville
	4/25	The Citadel	9-3	W	Charleston
	4/26	The Citadel	21-1 (7)	W	Charleston
	4/20		3-5 (10)	L	Columbia
		Georgia		W	
	5/2	Davidson	8-5		Davidson
	5/5	Clemson	5-14	L	Columbia
	5/6	Clemson	10-2	W	Columbia
	5/9	Davidson	8-1	W	Columbia
	5/12	Furman	3-2	W	Columbia
	5/13	Furman	11-5	W	Columbia
	5/15	Clemson	7-8 (11)	L	Clemson
	5/16	Clemson	9-18	L	Clemson
		5-15, Runs 10	6, Opp. 16	9)	
		Ted Petoskey			
	Date	Opponent	Score	WLT	Site
	3/22	Furman	2-0	W	Greenville
	3/23	Furman	4-10	L	Greenville
	3/28	Michigan St.		L	Columbia
	3/30	Duke	7-12	L	Columbia
	3/31	Duke	0-6	L	Columbia
	4/9	Clemson	6-8	L	Clemson
	4/10	Clemson	1-11	L	Clemson
	4/13	Wake Forest	5-12	L	Winston-Salem
	4/14	Duke	6-7 (14)	L	Durham
	4/21	Furman	2-6	L	Columbia
	4/21	Furman	8-10 (7)	L	Columbia
	4/24	Davidson	6-5	W	Columbia
	4/28	The Citadel	2-0	W	Charleston
	4/28	The Citadel	17-4 (7)	W	Charleston
	5/1	Davidson	5-4	W	Davidson
	5/4	N.C. State	6-5	W	Columbia
	5/5	N. Carolina	3-13	L	Columbia
	5/11	Clemson	4-12	L	Orangeburg
	5/12	Clemson	5-16	L	Columbia
				L	
	5/15	The Citadel			Columbia
	5/15	The Citadel	6-13 (7)	L	Columbia
	1952 (9	9-8, Runs 72,	Opp 70)		
		Ted Petoskey			
	Date	Opponent	Score	WLT	Site
	3/25	Duke	1-3	L	Columbia
	3/27	Michigan St.	1-4	L	Columbia
	3/28	Michigan St.		W	Columbia
	4/4	Clemson	2-5	L	Orangeburg
	4/5	Clemson	6-4	W	Columbia
	4/11	Wake Forest	7-4	w	Columbia
	4/16	Furman	7-4	W	Columbia
	4/16	Furman	9-6 (7)	W	Columbia
				W	
	4/22	Davidson	7-4		Davidson
	4/29	Davidson	6-2	W	Columbia
	4/30	The Citadel	5-8 (7)	L	Orangeburg
	4/30	The Citadel	3-0 (7)	W	Orangeburg
	5/2	N. Carolina	0-10	L	Chapel Hill
	5/3	N.C. State	6-7	L	Raleigh
	5/6	The Citadel	4-3	W	Darlington
	5/6	The Citadel	3-4 (7)	L	Darlington
	5/9	Clemson	1-3	L	Clemson

YEAR-BY-YEAR RESULTS



* - Exhibition

1956 (9-9, Runs 107,	Opp. 100))	
	Ted Petoskey			
Date	Opponent	Score	WLT	Site
3/20	Erskine	11-3	W	Columbia
3/24 3/27	Michigan St. Duke	7-5 7-4	W W	Columbia Columbia
3/31	Maryland	6-1 (7)	W	College Park
3/31	Maryland	1-6 (7)	L	College Park
4/2	Virginia	11-7	W	Charlottesville
4/3	Virginia	3-8	L	Charlottesville
4/6	The Citadel	9-6	W	Columbia
4/7	The Citadel	9-3	W	Columbia
4/13	Wake Forest	8-12	L	Columbia
4/14 4/20	N.C. State N. Carolina	3-2 6-7	W L	Columbia Chapel Hill
4/20	Duke	6-9	L	Durham
4/27	Clemson	1-5	Ĺ	Columbia
5/1	N. Carolina	1-2	L	Columbia
5/7	N.C. State	3-6	L	Raleigh
5/8	Wake Forest	3-11	L	Winston-Salem
5/11	Clemson	12-3	W	Clemson
	9-9, Runs 79, (Opp. 99)		
	Joe Grugan	6		
Date	Opponent Parris Island	Score	WLT *	Site Parris Island
3/20 3/22	Parris Island Parris Island	0-10 3-14	*	Parris Island Parris Island
3/22	Maryland	5-14 12-7	W	Columbia
3/30	Virginia	7-6	W	Columbia
4/2	N. Carolina	2-3	L	Chapel Hill
4/3	Duke	4-9	L	Durham
4/4	Erskine	3-2	W	Columbia
4/8	Duke	6-3	W	Columbia
4/10	Erskine	7-5	W	Due West
4/12	Wake Forest N.C. State	3-4	L W	Columbia
4/13 4/20	N.C. State N. Carolina	5-0 1-6	L V	Columbia Columbia
4/22	Wake Forest	0-8	L	Winston-Salem
4/23	N.C. State	5-4	w	Raleigh
4/24	The Citadel	3-2	W	Columbia
4/27	Clemson	4-3	W	Columbia
4/29	The Citadel	9-13	L	Charleston
5/10	Virginia	0-5+	L	Charlottesville
5/11 5/14	Maryland Clemson	2-9 6-10	L L	College Park Clemson
	hit game	6-10	L	Clemson
* – Exh				
1059 (7 14 Dune 90	One 12	ລ	
	7-14, Runs 80, Joe Grugan	Jpp. 120	•)	
Date	Opponent	Score	WLT	Site
3/29	Duke	2-3	L	Columbia
3/31	Michigan St.	0-12	L	Columbia
4/7	E. Carolina	4-5	L	Columbia
4/8 4/9	Wake Forest N.C. State	2-16 3-4	L L	Columbia Columbia
4/9	N.C. State N. Carolina	3-4 3-5	L	Columbia
4/12	Newberry	12-9	W	Columbia
4/14	Maryland	9-8	W	College Park
4/14	Maryland	4-5 (5)	L	College Park
4/15	Virginia	0-3 (7)	L	Charlottesville
4/15	Virginia	3-7 (7)	L	Charlottesville
4/19	Wake Forest	5-4	W	Columbia
4/21	Clemson Wake Forest	3-5	L L	Clemson Winston-Salem
4/25 4/26	Wake Forest N. Carolina	2-20 0-2	L L	Chapel Hill
4/28	Erskine	5-1 (7)	W	Columbia
4/28	Erskine	9-1 (6)	W	Columbia
4/30	The Citadel	3-1	W	Columbia
5/3	Duke	7-4	W	Durham
5/7	The Citadel	4-5	L	Charleston
5/9	Clemson	2-9	L	Columbia



Generals Baseball

5/11

N. Carolina

7-9

L

Columbia

Gammark Bankall

TA	WILL'S IVER	<u>All</u>	
	(9-11, Runs 105, Opp. 1	40)	
Coach: Date	: Joe Grugan Opponent Score	WLT	Site
3/22	Ga. Southern 0-1 (7)	L	Statesboro
3/22	Ga. Southern 2-5 (7)	L	Statesboro
3/28	The Citadel 0-2	L	Charleston
4/2 4/4	Wash. & Lee 3-1 Wash. & Lee 10-6	W W	Columbia Columbia
4/6	Maryland 5-4	W	Columbia
4/8	Duke 9-6	W	Columbia
4/21	Wake Forest 4-8	L	Columbia
4/24 4/25	Clemson 4-5 Furman 2-5	L L	Columbia Columbia
4/27	N.C. State 4-5	L	Raleigh
4/28	N. Carolina 3-2	W	Chapel Hill
5/4	Duke 5-12	L	Durham
5/5 5/8	Wake Forest 4-13 Clemson 17-27	L L	Winston-Salem Clemson
5/11	N.C. State 12-10	W	Columbia
5/12	N. Carolina 10-9 (10)	W	Columbia
5/15	The Citadel 3-2	W	Columbia
5/19	Virginia 0-13 (7)	L	Chapel Hill
5/19	Virginia 8-4	W	Chapel Hill
1963 (7-14, Runs 87, Opp. 13	6)	
	: Joe Grugan	,	
Date	Opponent Score	WLT	Site
3/23 3/27	Pfeiffer 3-9 Yale 9-8	L W	Columbia Columbia
3/29	Ga. Southern 12-3	W	Columbia
3/30	Ga. Southern 7-4	W	Columbia
4/3	The Citadel 7-3	W	Charleston
4/9	The Citadel 5-12	L	Columbia
4/10 4/12	Furman 3-6 Maryland 7-6	L W	Greenville College Park
4/12	Maryland 1-8	L	College Park
4/15	Virginia 6-9	L	Charlottesville
4/16	Virginia 1-11	L	Charlottesville
4/19	N. Carolina 3-8	L W	Columbia
4/20 4/23	N.C. State 3-2 Clemson 2-9	w L	Columbia Clemson
4/26	Duke 3-0	W	Durham
4/27	Wake Forest 5-8	L	Winston-Salem
5/3	Wake Forest 0-9	L	Columbia
5/4 5/10	Duke 1-4 N. Carolina 1-4	L L	Columbia Chapel Hill
5/11	N.C. State 7-8	L	Raleigh
5/14	Clemson 1-5	L	Columbia
		\	
	15-12, Runs 126, Opp. 9	99)	
Date	Bob Reising Opponent Score	WLT	Site
3/16	Erskine 2-3	L	Columbia
3/18	Ga. Southern 4-1	W*	Ft. Stewart
3/19	Kentucky 9-6	W*	Ft. Stewart
3/20 3/21	Ga. Southern 0-3 Cars. Newman 4-3	L* W*	Ft. Stewart Ft. Stewart
3/24	Furman 2-4	L	Columbia
3/27	Maryland 2-1	W	Columbia
3/28	Maryland 8-2	W	Columbia
3/30	Virginia 7-10	L L	Columbia
3/31 4/2	Virginia 2-4 Cornell 4-2 (7)	W	Columbia Columbia
4/2	Cornell 16-0 (7)	W	Columbia
4/3	Cornell 3-2 (7)	W	Columbia
4/9	Furman 4-3	W	Greenville
4/10 4/11	Ga. Southern 6-0 Ga. Southern 2-11	W L	Statesboro Statesboro
4/11	N. Carolina 6-7	L	Chapel Hill
4/18	N.C. State 1-4	L	Raleigh
4/21	Erskine 2-3 (10)	L	Due West
4/23	Wake Forest 11-7	W	Winston-Salem
4/24 4/28	Duke 7-2 Clemson 2-4	W L	Durham Columbia
5/1	Duke 3-2	W	Columbia
5/5	The Citadel 7-1	W	Charleston
5/8	N. Carolina 1-2	L	Columbia
5/9	N.C. State 8-7	W	Columbia
5/11 * – Tor	Clemson 3-5 irnament	L	Clemson
_ 100	mannent		

	16-12, Runs 107, Opp. 1	14)	
	Bob Reising	14)	
Date	Opponent Score	WLT	Site
3/15	Newberry 6-5	W	Columbia
3/19	Ga. Southern 3-6	L	Columbia
3/22	Newberry 8-4 (13)	W	Newberry
3/27	Kent State 2-1 (7)	W	Columbia
3/27	Kent State 4-0 (7)	W	Columbia
3/30	Yale 6-2 (7)	W	Columbia
3/30	Yale 5-0 (7)	W	Columbia
4/1	Wm. & Mary 3-2 (7)	W*	Columbia
4/2	Ohio U. 3-4	L*	Columbia
4/2	Wm. & Mary 3-1 (7)	W*	Columbia
4/3	Ohio U. 4-5	L*	Columbia
4/6	Erskine 7-10	L	Due West
4/9	N.C. State 4-3	W	Columbia
4/10	N. Carolina 4-3	W	Columbia
4/13	Erskine 2-8	L	Columbia
4/16	Virginia 3-0	W	Charlottesville
4/17	Virginia 3-4	L	Charlottesville
4/20	Maryland 1-0 (13)	W	College Park
4/20	Maryland 0-4 (7)	L	College Park
4/23	Wake Forest 8-4	W	Columbia
4/24	Duke 3-2	W	Columbia
4/30	N.C. State 2-3	L	Raleigh
5/1	N. Carolina 4-5 (11)	L	Chapel Hill
5/4	Clemson 1-18	L	Clemson
5/7	Wake Forest 4-7	L	Winston-Salem
5/8	Duke 2-1	W	Durham
5/11	The Citadel 9-3	W	Columbia
5/13	Clemson 3-9	L	Columbia
* – Tou	rnament, VA Hospital Fie	eld	
1966 (1	15-8, Runs 124, Opp. 79))	
	Dick Weldon	,	
Date	Opponent Score	WLT	Site
3/23	Va. Tech 4-1	W	Columbia
3/25	Virginia 11-2	W	Columbia
3/26	Virginia 6-5	W	Columbia
3/28	Yale 13-7		
3/30		W	Columbia
	Furman 8-1	W	Greenville
4/1	Furman 8-1 Duke 8-1	W W	Greenville Columbia
4/1 4/4	Furman8-1Duke8-1Wake Forest12-5	W W W	Greenville Columbia Columbia
4/1 4/4 4/8	Furman8-1Duke8-1Wake Forest12-5Cars. Newman1-0	W W W	Greenville Columbia Columbia Columbia
4/1 4/4 4/8 4/9	Furman8-1Duke8-1Wake Forest12-5Cars. Newman1-0Cars. Newman6-4	W W W W	Greenville Columbia Columbia Columbia Columbia
4/1 4/4 4/8 4/9 4/11	Furman 8-1 Duke 8-1 Wake Forest 12-5 Cars. Newman 1-0 Cars. Newman 6-4 Maryland 3-4	W W W W L	Greenville Columbia Columbia Columbia Columbia Columbia
4/1 4/4 4/8 4/9 4/11 4/12	Furman 8-1 Duke 8-1 Wake Forest 12-5 Cars. Newman 1-0 Cars. Newman 6-4 Maryland 3-4 Maryland 0-4	W W W W L L	Greenville Columbia Columbia Columbia Columbia Columbia Columbia
4/1 4/4 4/8 4/9 4/11 4/12 4/15	Furman 8-1 Duke 8-1 Wake Forest 12-5 Cars. Newman 1-0 Cars. Newman 6-4 Maryland 3-4 Maryland 0-4 N.C. State 5-6	W W W L L L L	Greenville Columbia Columbia Columbia Columbia Columbia Raleigh
4/1 4/4 4/8 4/9 4/11 4/12 4/15 4/16	Furman 8-1 Duke 8-1 Wake Forest 12-5 Cars. Newman 1-0 Cars. Newman 6-4 Maryland 3-4 Maryland 0-4 N.C. State 5-6 N. Carolina 1-0	W W W L L L W	Greenville Columbia Columbia Columbia Columbia Columbia Raleigh Chapel Hill
4/1 4/4 4/8 4/9 4/11 4/12 4/15 4/16 4/18	Furman 8-1 Duke 8-1 Wake Forest 12-5 Cars. Newman 1-0 Cars. Newman 6-4 Maryland 3-4 Maryland 0-4 N.C. State 5-6 N. Carolina 1-0 Erskine 2-1 (10)	W W W L L L W W	Greenville Columbia Columbia Columbia Columbia Columbia Raleigh Chapel Hill Columbia
4/1 4/4 4/8 4/9 4/11 4/12 4/15 4/16 4/18 4/22	Furman 8-1 Duke 8-1 Wake Forest 12-5 Cars. Newman 1-0 Cars. Newman 6-4 Maryland 3-4 Maryland 0-4 N.C. State 5-6 N. Carolina 1-0 Erskine 2-1 (10) Wake Forest 4-0	W W W L L L W W W	Greenville Columbia Columbia Columbia Columbia Columbia Raleigh Chapel Hill Columbia Winston-Salem
4/1 4/4 4/8 4/9 4/11 4/12 4/15 4/16 4/18 4/22 4/23	Furman 8-1 Duke 8-1 Wake Forest 12-5 Cars. Newman 1-0 Cars. Newman 6-4 Maryland 3-4 Maryland 0-4 N.C. State 5-6 N. Carolina 1-0 Erskine 2-1 (10) Wake Forest 4-0 Duke 2-7	W W W L L L W W W L	Greenville Columbia Columbia Columbia Columbia Columbia Raleigh Chapel Hill Columbia Winston-Salem Durham
4/1 4/4 4/8 4/9 4/11 4/12 4/15 4/16 4/18 4/22 4/23 4/26	Furman 8-1 Duke 8-1 Wake Forest 12-5 Cars. Newman 1-0 Cars. Newman 6-4 Maryland 3-4 Maryland 0-4 N.C. State 5-6 N. Carolina 1-0 Erskine 2-1 (10) Wake Forest 4-0 Duke 2-7 Clemson 6-11	W W W L L L W W U L L	Greenville Columbia Columbia Columbia Columbia Raleigh Chapel Hill Columbia Winston-Salem Durham Clemson
4/1 4/4 4/8 4/9 4/11 4/12 4/15 4/16 4/18 4/22 4/23 4/26 4/29	Furman 8-1 Duke 8-1 Wake Forest 12-5 Cars. Newman 1-0 Cars. Newman 6-4 Maryland 3-4 Maryland 0-4 N.C. State 5-6 N. Carolina 1-0 Erskine 2-1 (10) Wake Forest 4-0 Duke 2-7 Clemson 6-11 N. Carolina 0-1 (10)	W W W L L L W W W L L L	Greenville Columbia Columbia Columbia Columbia Raleigh Chapel Hill Columbia Winston-Salem Durham Clemson Columbia
4/1 4/4 4/8 4/9 4/11 4/12 4/15 4/16 4/18 4/22 4/23 4/26 4/29 5/6	Furman 8-1 Duke 8-1 Wake Forest 12-5 Cars. Newman 1-0 Cars. Newman 6-4 Maryland 3-4 Maryland 0-4 N.C. State 5-6 N. Carolina 1-0 Erskine 2-1 (10) Wake Forest 4-0 Duke 2-7 Clemson 6-11 N. Carolina 0-1 (10) Ga. Southern 5-7	W W W U L L W W U L L L L L	Greenville Columbia Columbia Columbia Columbia Columbia Raleigh Chapel Hill Columbia Winston-Salem Durham Clemson Columbia Statesboro
4/1 4/4 4/8 4/9 4/11 4/12 4/15 4/16 4/18 4/22 4/23 4/23 4/26 4/29 5/6 5/7	Furman 8-1 Duke 8-1 Wake Forest 12-5 Cars. Newman 1-0 Cars. Newman 6-4 Maryland 0-4 N.C. State 5-6 N. Carolina 1-0 Erskine 2-1 (10) Wake Forest 4-0 Duke 2-7 Clemson 6-11 N. Carolina 0-10 Ga. Southern 5-7 Ga. Southern 11-1	W W W U L L W W U L L L L W	Greenville Columbia Columbia Columbia Columbia Columbia Raleigh Chapel Hill Columbia Winston-Salem Durham Clemson Columbia Statesboro Statesboro
4/1 4/4 4/8 4/9 4/11 4/12 4/15 4/16 4/18 4/22 4/23 4/26 4/29 5/6 5/7 5/11	Furman 8-1 Duke 8-1 Wake Forest 12-5 Cars. Newman 1-0 Cars. Newman 6-4 Maryland 3-4 Maryland 0-4 N.C. State 5-6 N. Carolina 1-0 Erskine 2-1 (10) Wake Forest 4-0 Duke 2-7 Clemson 6-11 N. Carolina 0-1 (10) Ga. Southern 5-7 Ga. Southern 11-1 The Citadel 4-3 (10)	W W W U L L W W W L L L W W	Greenville Columbia Columbia Columbia Columbia Columbia Raleigh Chapel Hill Columbia Winston-Salem Durham Clemson Columbia Statesboro Statesboro Charleston
4/1 4/4 4/8 4/9 4/11 4/12 4/15 4/16 4/18 4/22 4/23 4/26 4/29 5/6 5/7 5/11 5/17	Furman 8-1 Duke 8-1 Wake Forest 12-5 Cars. Newman 1-0 Cars. Newman 6-4 Maryland 3-4 Maryland 0-4 Maryland 0-4 Maryland 0-4 N.C. State 5-6 N. Carolina 1-0 Erskine 2-1 (10) Wake Forest 4-0 Duke 2-7 Clemson 6-11 N. Carolina 0-1 (10) Ga. Southern 5-7 Ga. Southern 5-7 Ga. Southern 11-1 The Citadel 4-3 (10) N.C. State 10-0	W W W U L L L L L W W W W	Greenville Columbia Columbia Columbia Columbia Columbia Raleigh Chapel Hill Columbia Winston-Salem Durham Clemson Columbia Statesboro Statesboro Charleston Columbia
4/1 4/4 4/8 4/9 4/11 4/12 4/15 4/16 4/18 4/22 4/23 4/26 4/29 5/6 5/7 5/11	Furman 8-1 Duke 8-1 Wake Forest 12-5 Cars. Newman 1-0 Cars. Newman 6-4 Maryland 3-4 Maryland 0-4 Maryland 0-4 N.C. State 5-6 N. Carolina 1-0 Erskine 2-1 (10) Wake Forest 4-0 Duke 2-7 Clemson 6-11 N. Carolina 0-1 (10) Ga. Southern 5-7 Ga. Southern 1-1 The Citadel 4-3 (10)	W W W U L L W W W L L L W W	Greenville Columbia Columbia Columbia Columbia Columbia Raleigh Chapel Hill Columbia Winston-Salem Durham Clemson Columbia Statesboro Statesboro Charleston
4/1 4/4 4/8 4/9 4/11 4/12 4/15 4/16 4/18 4/22 4/23 4/26 4/29 5/6 5/7 5/11 5/17	Furman 8-1 Duke 8-1 Wake Forest 12-5 Cars. Newman 1-0 Cars. Newman 6-4 Maryland 3-4 Maryland 0-4 Maryland 0-4 Maryland 0-4 N.C. State 5-6 N. Carolina 1-0 Erskine 2-1 (10) Wake Forest 4-0 Duke 2-7 Clemson 6-11 N. Carolina 0-1 (10) Ga. Southern 5-7 Ga. Southern 5-7 Ga. Southern 11-1 The Citadel 4-3 (10) N.C. State 10-0	W W W U L L L L L W W W W	Greenville Columbia Columbia Columbia Columbia Columbia Raleigh Chapel Hill Columbia Winston-Salem Durham Clemson Columbia Statesboro Statesboro Charleston Columbia

YEAR-BY-YEAR RESULTS

Date	Opponent	Score	WLT	Sit
3/15	Kentucky	4-0	W	Columbi
3/18	Furman	9-3	W	Columbi
3/22	Bowl. Green	3-0	W	Columbi
3/23	Bowl. Green	5-6	L	Columbi
3/24	Shipp. State	1-2 (7)	L	Columbi
3/24	Shipp. State	1-5 (7)	W	Columbi
3/25	Shipp. State	9-4 (7)	W	Columbi
3/25	Erskine	7-1	W	Columbi
3/27	Georgia	5-0+	W	Athen
3/28	Erskine	7-3	W	Due Wes
4/3	Brown	7-3	W	Columbi
4/4	Belmont Abb.	3-0	W	Columbi
4/7	N.C. State	3-2	W	Columbi
4/8	N. Carolina (5-5 (17)	W	Columbi
4/11	Clemson	4-1	W	Columbi
4/14	Duke	6-2	W	Durhar
4/15	Wake Forest	7-4	W	Columbi
4/18	Clemson	1-8	L	Clemso
4/21	N. Carolina	0-3	L	Chapel Hi
4/24	The Citadel	12-5	W	Columbi
4/28	Maryland	2-5	L	College Par
4/29	Maryland	4-5	L	College Par
5/1	Virginia	1-8	L	Charlottesvill
5/2	Virginia	3-0	W	Charlottesvill
5/5	Wake Forest	9-6	W	Columbi
5/6	Duke	5-3	W	Columbi
5/10	The Citadel	4-5	L	Charlesto
5/12	Ga. Southern	5-4 (15)	W	Columbi
5/13	Ga. Southern	7-4	W	Columbi
+ – No	hit game			

Coach: Jack Powers				
Date	Opponent	Score	WLT	Site
3/16	Ga. Southern	n 3-7	L	Statesboro
3/21	Ohio U.	2-13	L	Columbia
3/23	Erskine	3-2	W	Due West
3/25	Yale	11-2	W	Columbia
3/26	Yale	4-3 (10)	W	Columbia
3/30	Virginia	2-3 (7)	L	Columbia
3/30	Virginia	1-2 (7)	L	Columbia
4/5	Wake Forest	0-3	L	Columbia
4/6	Duke	7-6 (7)	W	Columbia
4/6	Duke	6-0 (7)	W	Columbia
4/9	Furman	7-5	W	Greenville
4/16	Clemson	5-6	L	Clemson
4/18	Davidson	5-2	W	Columbia
4/19	Maryland	1-3	L	Columbia
4/23	The Citadel	5-1	W	Columbia
4/26	Virginia	5-1	W	Charlottesville
4/30	Georgia	3-2 (17)	W	Columbia
5/3	N. Carolina	5-2 (11)	W	Chapel Hill
5/3	N. Carolina	5-2 (7)	W	Chapel Hill
5/4	N.C. State	2-18	L	Raleigh
5/7	Clemson	0-1 (7)	L	Columbia
5/7	Clemson	4-3 (7)	W	Columbia
5/10	Duke	4-5	L	Durham
5/11	Wake Forest	2-0 (7)	W	Winston-Salem
5/11	Wake Forest	1-2 (7)	L	Winston-Salem
	Date 3/16 3/21 3/23 3/26 3/30 4/5 4/6 4/6 4/9 4/16 4/18 4/19 4/16 4/18 4/19 4/23 4/26 4/30 5/3 5/4 5/7 5/7 5/7 5/10 5/11	DateOpponent3/16Ga. Southern3/21Ohio U.3/23Erskine3/26Yale3/30Virginia3/30Virginia4/3Wake Forest4/6Duke4/6Duke4/16Clemson4/18Davidson4/19Maryland4/23The Citadel4/26Virginia5/3N. Carolina5/4N.C. State5/7Clemson5/10Duke5/11Wake Forest	Date Opponent Score 3/16 Ga. Southern 3-7 3/21 Ohio U. 2-13 3/23 Erskine 3-2 3/25 Yale 11-2 3/26 Yale 4-3 (10) 3/30 Virginia 2-3 (7) 3/30 Virginia 2-3 (7) 3/30 Virginia 1-2 (7) 4/5 Wake Forest 0-3 4/6 Duke 7-6 (7) 4/6 Duke 6-0 (7) 4/6 Duke 6-0 (7) 4/16 Clemson 5-6 4/18 Davidson 5-2 4/19 Maryland 1-3 4/23 The Citadel 5-1 4/30 Georgia 3-2 (17) 5/3 N. Carolina 5-2 (11) 5/3 N. Carolina 5-2 (7) 5/4 N.C. State 2-18 5/7 Clemson 0-1 (7) />5/7 Clemson 0-1 (7)	Date Opponent Score WLT 3/16 Ga. Southern 3-7 L 3/21 Ohio U. 2-13 L 3/23 Erskine 3-2 W 3/25 Yale 11-2 W 3/26 Yale 11-2 W 3/26 Yale 4-3 (10) W 3/26 Yale 4-3 (7) L 3/30 Virginia 1-2 (7) L 4/5 Wake Forest 0-3 L 4/6 Duke 6-0 (7) W 4/6 Duke 6-0 (7) W 4/18 Davidson 5-2 W 4/18 Davidson 5-2 W 4/18 Davidson 5-1 W

YEAR-BY-YEAR RESULTS

1969 (12-21-1, Runs 111, Opp. 148) Coach: Jack Powers					
Coach: J Date	Opponent	Score	WIT	Site	
3/17	Va. Tech	1-6	L	Columbia	
3/22	Ohio U.	9-8	W	Columbia	
3/24	Massachusett		W	Columbia	
3/24	Furman	5-3	W	Columbia	
3/29	The Citadel	3-4	L	Charleston	
4/1	Buffalo	5-0	W	Columbia	
4/4	Wake Forest	9-8	W	Tallahassee	
4/4	Fla. State	3-4	L	Tallahassee	
4/5	Wake Forest	6-11	L	Tallahassee	
4/7	Cars. Newma		W	Statesboro	
4/7	Ga. Southerr		W	Statesboro	
4/8	Cars. Newma	an 6-1	W	Statesboro	
4/8	Ga. Southerr	n 0-5	L	Statesboro	
4/11	Maryland	1-5 (7)	L	Columbia	
4/11	Maryland	1-5 (7)	L	Columbia	
4/12	Virginia	3-4 (10)	L	Columbia	
4/15	Clemson	4-4 (13)	Т	Columbia*	
4/19	N. Carolina	1-5	L	Chapel Hill	
4/25	Duke	0-1 (13)	L	Durham	
4/25	Duke	0-2 (7)	L	Durham	
4/26	Wake Forest	7-8 (11)	L	Winston-Salem	
4/28	Ga. Southerr	n 4-3	W	Columbia	
4/29	Georgia	1-5	L	Athens	
5/2	N. Carolina	4-6 (8)	L	Columbia	
5/2	N. Carolina	0-10 (7)	L	Columbia	
5/3	N.C. State	1-4	L	Columbia	
5/7	Clemson	2-1 (7)	W	Clemson	
5/7	Clemson	3-7 (7)	L	Clemson	
5/9	Duke	4-1	W	Columbia	
5/10	Wake Forest	2-3 (7)	L	Columbia	
5/10	Wake Forest	1-5 (7)	L	Columbia	
5/12	Maryland	1-3	L	College Park	
5/13	Virginia	8-2 (7)	W	Charlottesville	
5/13	Virginia	0-9	L	Charlottesville	
* – VA Hospital Field					

	18-12, Runs 149, Opp. 1 Bobby Richardson	111)	
Date	Opponent Score	WLT	Si
3/10	East Tenn. St. 13-2	W	Columb
3/16	Cincinnati 7-6	W	Columb
3/17	Tennessee 7-6 (10)	W	Columb
3/18	Tennessee 2-5	L	Columb
3/20	W. Carolina 4-2	W	Columb
3/22	W. Carolina 6-3	W	Columb
3/23	Erskine 3-6	L	Due We
3/26	N. Carolina 6-2	W	Columb
3/27	N.C. State 3-4 (14)	L	Columb
4/2	Ga. Southern 2-3	L	Statesboi
4/3	Ga. Southern 4-0	W	Statesbor
4/6	Taylor 4-2 (7)	W	Columb
4/6	Taylor 9-0 (7)	W	Columb
4/9	Miami Dade 5-3	*	Mian
4/10	Miami Dade 4-6	*	Mian
4/16	Duke 2-3 (7)	L	Durha
4/16	Duke 3-4 (7)	L	Durha
4/17	Wake Forest 5-3 (10)	W	Winston-Saler
4/19	Ga. Southern 8-5	W	Columb
4/20	Ga. Southern 1-3	L	Columb
4/24	Wake Forest 4-3	W	Columb
4/25	Clemson 2-8	L	Clemso
4/28	The Citadel 0-2	L	Charlesto
4/30	N.C. State 8-2	W	Raleig
5/1	N. Carolina 12-5	W	Chapel Hi
5/4	Clemson 4-8	L	Columb
5/6	Maryland 3-5	L	Columb
5/7	Maryland 9-10	L	Columb
5/8	Virginia 3-2	W	Columb
5/9	Virginia 8-7	W	Columb
5/11	Atlanta Bapt. 4-0 (7)	W	Columb
5/11	Atlanta Bapt. 3-0 (7)	W	Columb
* – Exh			

	1972 (25-16, Runs 188, Opp. 125) Coach: Bobby Richardson				
Site	Date	Opponent	Score	WLT	Site
Columbia	3/3	N.C. State	4-5	L	Columbia
Columbia	3/4	N.C. State	3-0	W	Columbia
Columbia	3/6	Louisville	3-2	W	Columbia
Columbia	3/7	Louisville	13-2	W	Columbia
Columbia	3/8	Louisville	13-2	W	Columbia
Columbia	3/9	West Virgini	a 0-5	L	Columbia
Due West	3/10	West Virgini	a 7-13	L	Columbia
Columbia	3/11	W. Carolina	1-0	W	Columbia
Columbia	3/14	Baptist	6-2	W	Columbia
Statesboro	3/17	Cent. Mich.	3-1 (7)	W	Columbia
Statesboro	3/17	Cent. Mich.	0-3 (7)	L	Columbia
Columbia	3/18	Duke	3-2 (7)	W	Columbia
Columbia	3/18	Duke	0-1 (7)	L	Columbia
Miami	3/20	Cal-Riverside	e 5-1	W*	Riverside
Miami	3/21	Ariz. State	1-5	L*	Riverside
Durham	3/21	Stanford	2-8	L*	Riverside
Durham	3/23	Cornell	1-3 (10)	L*	Riverside
nston-Salem	3/23	UCLA	4-10	L*	Riverside
Columbia	3/24	Santa Clara	4-5 (11)	L*	Riverside
Columbia	3/25	Tennessee	4-3	W*	Riverside
Columbia	3/29	The Citadel	11-0	W	Columbia
Clemson	4/4	Clemson	0-8	L	Columbia
Charleston	4/5	Clemson	2-1	W	Columbia
Raleigh	4/6	Stetson	8-6	W	Columbia
Chapel Hill	4/7	Stetson	4-3 (10)	W	Columbia
Columbia	4/10	W. Carolina	5-1	W	Columbia
Columbia	4/14	Ga. Southeri		W	Statesboro
Columbia	4/15	Ga. Souther		L	Statesboro
Columbia	4/17	App. State	10-0	W	Columbia
Columbia	4/18	App. State	12-0	W	Columbia
Columbia	4/19	Georgia Stat		W	Columbia
Columbia	4/20	Georgia Stat		W	Columbia
	4/21	Clemson	2-5	L	Sumter
	4/25	The Citadel	6-0	W	Charleston
	4/26	Furman	6-3	W	Columbia
	4/28	Ga. Souther	. ,	L	Columbia
	4/28	Ga. Souther		W	Columbia
	4/29	Ga. Souther	-	W	Columbia
	5/10	Furman	3-1 (7)	W	Columbia
	5/10	Furman	1-2 (7)	L	Columbia
	5/12 * Tau	Georgia Tech	n 4-5	L	Atlanta

Gammerch Baseball

* – Tournament

1970 (14-20, Runs 117, Opp. 157)

Coach: Bobby Richardson					
Date	Opponent	Score	WLT	Site	
3/17	Furman	1-8	L	Greenville	
3/23	Massachusett	ts 2-4	L*	Ft. Jackson	
3/24	Yale	6-1	W*	Ft. Jackson	
3/25	Princeton	3-14	L*	Ft. Jackson	
3/26	Duke	3-2	W*	Ft. Jackson	
3/26	Toledo	14-13	W*	Ft. Jackson	
3/27	Duke	2-3 (15)	L*	Ft. Jackson	
4/3	Wake Forest	7-6 (10)	W	Columbia	
4/4	Duke	4-5 (7)	L	Columbia	
4/4	Duke	0-5 (7)	L	Columbia	
4/7	Davidson	1-4	L	Davidson	
4/10	N. Carolina	2-7	L	Columbia	
4/11	N.C. State	3-1 (7)	W	Columbia	
4/11	N.C. State	0-8	L	Columbia	
4/14	Clemson	2-1 (7)	W	Columbia	
4/14	Clemson	1-2 (7)	L	Columbia	
4/17	Virginia	1-2	L	Charlottesville	
4/18	Maryland	0-5 (7)	L	College Park	
4/18	Maryland	1-0 (7)	W	College Park	
4/24	Duke	3-13	L	Durham	
4/25	Wake Forest	13-7	W	Winston-Salem	
4/25	Wake Forest	12-3	W	Winston-Salem	
4/28	Erskine	6-2	W	Columbia	
4/29	Ga. Southerr	n 2-5	L	Statesboro	
4/30	Ga. Southerr	14-5 (13)	L	Statesboro	
5/1	N.C. State	6-7 (12)	L	Raleigh	
5/2	N. Carolina	6-5 (7)	W	Chapel Hill	
5/2	N. Carolina	2-1 (7)	W	Chapel Hill	
5/5	Clemson	0-4	L	Clemson	
5/7	The Citadel	2-0	W	Columbia	
5/9	Virginia	1-3 (7)	L	Columbia	
5/9	Virginia	4-0 (7)	W	Columbia	
5/10	Maryland	1-8	L	Columbia	
5/12	Georgia	2-3 (11)	L	Columbia	
* – Tour	nament				

Genreck Bardal

YEAR-BY-YEAR RESULTS

1975 (51-6-1, Runs 389, Opp. 139) Coach: Bobby Richardson

	1973 (26-15-1, Runs 200, Opp. 142)								
	Bobby Richardson	WAT	C1 .						
Date	Opponent Score	WLT W	Site						
3/1	Baptist 6-0	W	Charleston						
3/6	West Virginia 4-3		Columbia						
3/7	West Virginia 0-13	L	Columbia						
3/12	Cent. Mich. 10-5	W	Columbia						
3/13	Cent. Mich. 4-5 (10)	L	Columbia						
3/16	Alabama 0-1 (7)	L	Tuscaloosa						
3/17	S. Alabama 4-5 (7)	L	Tuscaloosa						
3/17	Alabama 6-0 (8)	W	Tuscaloosa						
3/19	Miami Ohio 1-4	L*	Winter Park						
3/19	Stetson 6-4	W	Deland						
3/20	Rollins 1-4	L*	Winter Park						
3/21	Princeton 5-0	W*	Winter Park						
3/22	Miami Ohio 5-0	W*	Winter Park						
3/23	Rollins 0-2	L*	Winter Park						
3/24	Princeton 10-3	W*	Winter Park						
3/27	Gardner-Webb 6-3	W	Columbia						
3/28	E. Michigan 1-0 (7)	W	Columbia						
3/28	E. Michigan 2-4 (7)	L	Columbia						
4/2	W. Carolina 10-2	W	Columbia						
4/3	The Citadel 3-4	L	Columbia						
4/4	Clemson 2-4	L	Columbia						
4/5	Baptist 7-2	W	Columbia						
4/6	Stetson 1-4	L	Columbia						
4/10	Clemson 3-1	W	Clemson						
4/12	The Citadel 5-2	W	Charleston						
4/13	Ga. Southern 4-2	W	Columbia						
4/14	Ga. Southern 2-3	L	Columbia						
4/17	Old Dominion 9-0	W	Columbia						
4/17	Old Dominion 5-4	W	Columbia						
4/18	Furman 7-0	W	Columbia						
4/19	High Point 5-4 (16)	W	Columbia						
4/20	High Point 9-8 (10)	W	Columbia						
4/21	Elon 6-0	W	Columbia						
4/25	App. State 9-2	W	Columbia						
4/27	Ga. Southern 4-12	L	Statesboro						
4/27	Ga. Southern 9-5	W	Statesboro						
4/28	Clemson 5-9	Ľ	Spartanburg						
5/9	W. Carolina 0-3	L	Columbia						
5/10	Furman 6-3 (10)	W	Greenville						
5/10	Georgia Tech 5-5 (5)	т Т	Columbia						
5/12	Georgia Tech 11-7 (7)	W	Columbia						
5/12	Georgia Tech 2-0 (7)	w	Columbia						
	rnament	w	Columbia						
- 10u	mament								

	8-8, Runs 336 Bobby Richard		20)	
Date	Opponent	Score	WLT	Site
2/28	Baptist	9-3	W	Charleston
3/1	Lynch. Bapt.	14-3	W	Columbia
3/2	Lynch. Bapt.	17-1	W	Columbia
3/4	West Virginia	5-0	W	Columbia
3/5	Francis Mario		W	Florence
3/7	Virginia	2-0	W	Columbia
3/8	Virginia	6-3	W	Columbia
3/9	Richmond	2-0	W	Columbia
3/11	Duke	8-4 (7)	W	Durham
3/11	Duke	9-1 (6)	W	Durham
3/13	James Madiso	n8-0 (7)	W	Columbia
3/13	Cent. Mich.	6-5 (10)	W	Columbia
3/14	Cent. Mich.	6-7	L	Columbia
3/15	Frostburg St.	7-0 (7)	W	Columbia
3/15	Frostburg St.	1-0 (7)	W	Columbia
3/16	George Maso	n 10-3	W	Columbia
3/19	Yale	15-1	W	Columbia
3/21	S. Alabama	7-11	L	Mobile
3/22	S. Alabama	9-2	W	Mobile
3/23	S. Alabama	2-9	L	Mobile
3/26	Fla. State	4-1 (7)	W	Tallahassee
3/26	Fla. State	1-0 (7)	W	Tallahassee
3/28	Clemson	3-0	W	Clemson
3/29	Wake Forest	5-1	W	Columbia
3/30	Francis Mario		W	Columbia
4/1	Newberry	7-0	W	Newberry
4/5	Ga. Southern	0-2	L	Statesboro
4/6	Ga. Southern	4-6	L	Statesboro
4/8	Old Dominio		W	Columbia
4/8	Old Dominio		W	Columbia
4/9	Hunter	5-1	W	Columbia
4/10	Furman	7-1	W	Greenville
4/11 4/13	W. Carolina	8-1	W	Columbia
	Georgia Tech		W W	Columbia
4/13 4/15	Georgia Tech Stetson	4-1 (/) 7-4	W	Columbia Columbia
4/15		2-1 (10)	w	Columbia
4/18	The Citadel	6-1	W	Columbia
4/19	Mercer	7-2	W	Columbia
4/20	Erskine	6-0	W	Columbia
4/22	Baptist	7-1	W	Columbia
4/23	The Citadel	4-2	W	Charleston
4/25	W. Carolina	7-6	W	Cullowhee
4/26	Ga. Southern		W	Columbia
4/27	Ga. Southern		Ľ	Columbia
4/27	Ga. Southern		W	Columbia
4/29	Newberry	8-7	W	Columbia
5/8	Furman	4-0	W	Columbia
5/11	Georgia Tech		W	Atlanta
5/11	Georgia Tech		W	Atlanta
5/23	N.C. State	9-0	W*	Starkville
5/24	E. Carolina	5-1	W*	Starkville
5/25	Miami (Fla.)	0-5	L*	Starkville
5/25	Ga. Southern	1-0	W*	Starkville
5/27	Miami (Fla.)	3-1	W*	Starkville
5/27	Miami (Fla.)	1-2	L*	Starkville
* – NCA	AA District III	Tourname	ent	

	Coach:	Bobby Richard	son		
Site	Date	Opponent	Score	WLT	Site
Charleston	2/28	Baptist	7-6	W	Charleston
Columbia	3/4	Wofford	16-1	W	Spartanburg
Columbia	3/5	West Virginia	19-2	W	Columbia
Columbia	3/6	West Virginia	13-1	W	Columbia
Florence	3/7	Richmond	10-1	W	Columbia
Columbia	3/8	Richmond	6-3	W	Columbia
Columbia	3/11	Francis Mario	n1-0 (6)	W	Florence
Columbia	3/14	Virginia	6-0 (7)	W	Columbia
Durham	3/14	Virginia	5-4 (9)	W	Columbia
Durham	3/17	Miami Ohio	9-2	W*	Deland
Columbia	3/18	Stetson	4-2	W*	Deland
Columbia	3/19	Seton Hall	6-5	W*	Deland
Columbia	3/20	Miami Ohio	3-1	W*	Deland
Columbia	3/22	Stetson	6-7	L*	Deland
Columbia	3/22	Seton Hall	3-4	L*	Deland
Columbia	3/25	Old Dominio	n19-2 (7)	W	Columbia
Columbia	3/25	Old Dominio	n10-0 (7)	W	Columbia
Mobile	3/26	George Mason	8-0	W	Columbia
Mobile	3/27	Marshall	9-1	W	Columbia
Mobile	3/28	Georgia	2-1	W	Athens
Fallahassee	3/29	Georgia	6-0	W	Athens
Fallahassee	3/31	Howard	2-1	W	Columbia
Clemson	4/1	Howard	10-0	W	Columbia
Columbia	4/3	N. Carolina	6-3	W	Chapel Hill
Columbia	4/4	NC Wilmingt	on 3-2	W	Columbia
Newberry	4/5	NC Wilmingt		W	Columbia
Statesboro	4/7	The Citadel	4-2	W	Columbia
Statesboro	4/8	Erskine	3-0	W	Due West
Columbia	4/9	St. Leo 2	-1 (11)	W	Columbia
Columbia	4/10	St. Leo	6-3	W	Columbia
Columbia	4/12	N. Carolina	5-2	W	Columbia
Greenville	4/16	Clemson	6-2	W	Columbia
Columbia	4/18	Ga. Southern	2-6	L	Statesboro
Columbia	4/19	Ga. Southern	8-2	W	Statesboro
Columbia	4/19	Ga. Southern	7-4	W	Statesboro
Columbia	4/21	Wofford	5-0	W	Columbia
Columbia	4/21	Newberry	2-0	W	Columbia
Columbia	4/22	Davidson	3-4	L	Columbia
Columbia	4/23	Baptist	6-2	W	Columbia
Columbia	4/24	Furman	6-4	W	Columbia
Columbia	4/25	Ga. Southern	9-0	W	Columbia
Charleston	4/26	Ga. Southern	2-1	W	Columbia
Cullowhee	4/28	The Citadel	8-5	W	Columbia
Columbia	5/8	Furman	4-3	W	Greenville
Columbia	5/9	Jacksonville	4-0	W	Columbia
Columbia	5/10	Jacksonville	8-1	W	Columbia
Columbia	5/12	W. Carolina	8-8 (6)	Т	Asheville
Columbia	5/20	Georgia Tech	6-0 (7)	W	Atlanta
Atlanta	5/20	Georgia Tech 2	0-1 (7)	W	Atlanta
Atlanta	5/23	The Citadel	11-3	W+	Columbia
Starkville	5/24	Temple	15-0	W+	Columbia
Starkville	5/25	N.C. State	4-3	W+	Columbia
Starkville	6/7	Seton Hall	3-1	W#	Omaha
Starkville	6/8	E. Michigan	5-1 (6)	W#	Omaha
Starkville	6/11	Ariz. State	6-3	W#	Omaha
Starkville	6/12	Texas	6-17	L#	Omaha
	6/13	Ariz. State	4-1	W#	Omaha
	6/14	Texas	1-5	L#	Omaha
		rnament			m
		hit game			
		AA Atlantic Reg	ion Tourn	ament	

- NCAA Atlantic Region Tournament

- College World Series



1976 (38-14, Runs 396, Opp. 226)								
	Bobby Richardson							
Date	Opponent Score	WLT	Site					
2/28	Baptist 13-9	W	Charleston					
3/1	Tenn. Temple 10-2	W	Columbia					
3/4	Duke 7-3 (7)	W	Durham					
3/4	Duke 16-1 (7)	w	Durham					
3/5	Coastal Carolina 5-0	W	Columbia					
3/6	Ga. Southern 2-9	L	Statesboro					
3/8		W	Columbia					
	Old Dominion7-1 (7)							
3/8	Old Dominion13-1 (7)	W	Columbia					
3/10	James Madison 11-6	W	Columbia					
3/10	Wm. & Mary 11-13	L	Columbia					
3/11	Wm. & Mary 3-2	W	Columbia					
3/13	Virginia 9-6	W	Columbia					
3/13	Virginia 13-1 (7)	W	Columbia					
3/15	Jacksonville 3-11	L	Jacksonville					
3/17	Rollins 2-4	L	Winter Park					
3/18	Florida Tech 8-0	W	Orlando					
3/19	Rollins 2-4	L	Winter Park					
3/20	Wisconsin 13-9	W	Winter Park					
3/20	Florida Tech 7-0	W	Orlando					
3/22	Va. Tech 4-3	W	Columbia					
3/23	Va. Tech 5-7	L	Columbia					
3/25	Francis Marion 17-1	W	Columbia					
3/26	N. Carolina 1-5	L	Chapel Hill					
3/27	N. Carolina 8-4	W	Chapel Hill					
3/29	Toledo 2-0	W	Columbia					
3/31	Mercer 7-6	W	Columbia					
4/1	Ga. Southern 3-1	W	Columbia					
4/2	Clemson 6-10	L	Clemson					
4/3	Mercer 6-5	W	Macon					
4/5	Newberry 2-3	L	Newberry					
4/6	The Citadel 15-5	Ŵ	Columbia					
4/8	N. Carolina 3-0	W	Columbia					
4/9	Erskine 12-4	W	Columbia					
4/10	App. State 12-1	W	Columbia					
4/12	Furman 2-1	W	Columbia					
4/13	Clemson 4-3	W	Clemson					
4/15	The Citadel 13-0	w	Charleston					
4/17	Davidson 22-7	w	Columbia					
4/19	Furman 7-5 (12)	W	Greenville					
4/20	Baptist 16-5	W	Columbia					
4/20	1	W						
4/22	UNC Wilmington9-8 Georgia 7-0	W	Wilmington					
4/25	0	W	Columbia Columbia					
4/26	Wofford 14-5	W	Columbia					
4/27	Georgia Tech 6-3 (7)	W	Columbia					
4/27	Georgia Tech 8-0 (7)	W	Columbia					
5/6	Va. Tech 5-6	L	Blacksburg					
5/7	Va. Tech 1-2	L	Blacksburg					
5/8	Liberty Bapt. 6-13	L	Lynchburg					
5/21	Va. Tech 7-6	W*	Columbia					
5/22	Clemson 4-10	L*	Columbia					
5/22	Furman 1-12	L*	Columbia					
* – NCA	A Atlantic Region Tourn	ament						

1977 (43	3-12-1, Runs 365, Opp.	183)	
	une Raines		
Date	Opponent Score	WLT	Site
3/1	Coastal Caro. 11-0	W	Columbia
3/2	Baptist 1-2 (11)	L	Charleston
3/6	James Madison2-1 (12)	W W	Columbia
3/7 3/8	Old Dominion 8-3 Va. Tech 10-0	W	Columbia Columbia
3/9	Va. Tech 1-0	W	Columbia
3/10	Augusta 6-1	W	Columbia
3/11	Liberty Baptist 14-0	W	Columbia
3/12	Virginia 8-2	W	Columbia
3/14	South Florida 10-4	W	Tampa
3/15	Kentucky 14-5	W	Tampa
3/16	Tampa 8-8 (11)	Т	Tampa
3/17	Eckerd 5-9	L	St.Petersburg
3/18	Eckerd 1-11	L	St.Petersburg
3/19	Fla. Southern 3-8	L	Lakeland
3/22	Cincinnati 9-4	W	Columbia
3/23	SIU-Edwardsville 5-2	W	Columbia
3/24 3/25	Francis Marion 12-10 N. Carolina 2-3	W L	Florence Columbia
3/25	N. Carolina 2-3 N. Carolina 6-9	L	Columbia
3/28	Clemson 2-1	W	Clemson
3/31	Furman 13-6	W	Columbia
4/1	Mercer 2-0	W	Macon
4/2	Mercer 4-3 (10)	W	Macon
4/5	Mercer 17-2	W	Columbia
4/6	Mercer 6-2	W	Columbia
4/7	N. Carolina 3-0	W	Chapel Hill
4/9	Jacksonville 1-3 (7)	L	Columbia
4/9	Jacksonville 4-2 (7)	W	Columbia
4/12	Clemson 7-6 (7)	W	Columbia
4/12	Clemson 7-2 (7)	W	Columbia
4/14	Newberry 16-10	W	Columbia
4/15	Ga. Southern 5-2	W	Columbia
4/16	Ga. Southern 7-3	W	Columbia
4/18	Pfeiffer 5-4	W	Columbia
4/19	The Citadel 3-4	L	Charleston
4/21 4/22	Wofford 5-0 Tennessee 7-2	W W	Columbia Columbia
4/22	Tennessee 7-2 Ga. Southern 3-4 (7)	L	Statesboro
4/25	Ga. Southern 9-1 (7)	W	Statesboro
4/26	The Citadel 10-4	W	Columbia
4/28	Furman 5-0	W	Greenville
4/30	Baptist 14-0	W	Columbia
5/5	Georgia 8-2	W	Athens
5/6	Georgia Tech 8-2	W	Atlanta
5/7	Georgia Tech 9-8 (12)	W	Atlanta
5/15	DeKalb S. CC3-2 (7)	*	Columbia
5/15	DeKalb S. CC2-1 (7)	*	Columbia
5/20	S. Alabama 6-7	L+	Columbia
5/21	E. Carolina 4-1	W+	Columbia
5/22	S. Alabama 11-2	W+	Columbia
5/22	Wake Forest 5-2	W+	Columbia
5/23	Wake Forest 6-1	W+	Columbia
6/7	Chapin Sandl. 7-3	*	Orangeburg
6/11	Baylor 3-2 (10)	W#	Omaha
6/13	Los Ang. St. 6-2	W#	Omaha
6/15	SIU-C 5-4	W#	Omaha Orraha
6/16 6/18	Ariz. State2-6Ariz. State1-2	L# L#	Omaha Omaha
* – Exhil		ь#	Omana
	Atlantic Region		
# - CWS	U		

	1978 (31-14, Runs 322	2, Opp. 1	176)						
		June Raines	, 11							
Site	Date	Opponent	Score	WLT	Site					
nbia	2/27	Baptist	6-8	L	Charleston					
ston	3/1	Elon	24-2	W	Columbia					
nbia	3/2	Coastal Caro.	4-3	W	Columbia					
nbia	3/4	Campbell	6-1 (7)	W	Columbia					
nbia	3/4	Campbell	4-5 (8)	L	Columbia					
nbia	3/6	James Madisor	. ,	W	Columbia					
nbia	3/7	E. Carolina	4-3	W	Columbia					
nbia	3/11	Virginia	1-4	L	Columbia					
nbia	3/12	Virginia	13-3	W	Columbia					
npa	3/13	George Mason	5-0	W	Columbia					
npa	3/14	Jacksonville	3-6	L	Jacksonville					
npa	3/15	Jacksonville	3-1	W	Jacksonville					
ourg	3/18	Mercer	5-3	W	Macon					
ourg	3/19	N. Carolina	3-4	L	Columbia					
and	3/20	SIU-E	8-0	W	Columbia					
nbia	3/21	SIU-E	3-2	W	Columbia					
nbia	3/24	Lenoir Rhyne	13-1	W	Columbia					
ence	3/25	Lenoir Rhyne	13-2	W	Columbia					
nbia	3/27	Stetson	3-2	W	Columbia					
nbia	3/28	W. Carolina	12-9	W	Columbia					
son	3/30	Baptist	14-2	W	Columbia					
ıbia	4/1	Clemson	2-10	L	Columbia					
con	4/2	Clemson	10-6	W	Columbia					
con	4/4	Newberry	7-3	W	Newberry					
nbia	4/6	Furman	12-2	W	Greenville					
nbia	4/7	Pfeiffer	7-6	W	Columbia					
Hill	4/8	Mercer	8-9	L	Columbia					
nbia	4/10	Ga. Southern	1-2	L	Columbia					
ıbia	4/11	Ga. Southern	7-3	W	Columbia					
nbia	4/14	N. Carolina	11-3	W	Chapel Hill					
nbia	4/15	N. Carolina	0-4	L	Chapel Hill					
nbia	4/16	E. Carolina	7-9	L	Greenville					
nbia	4/18	The Citadel	7-1	W	Columbia					
nbia	4/19	W. Carolina	6-13	L	Asheville					
nbia	4/20	Furman	7-0	W	Columbia					
ton	4/21	Wofford	15-4	W	Columbia					
nbia	4/22	Tennessee	14-4	W	Knoxville					
nbia	4/23	Tennessee	11-6	W	Knoxville					
oro	4/26	The Citadel	2-3	L	Charleston					
oro	4/28	Georgia Tech	6-3	W	Columbia					
nbia	4/29	Georgia Tech	9-3	W	Columbia					
ville	4/30	Clemson	4-11	L	Clemson					
nbia	5/2	Erskine	6-0	W	Columbia					
nens	5/14	Va. Tech	5-4 (7)	W	Blacksburg					
anta	5/14	Va. Tech	0-3 (7)	L	Blacksburg					
into			- (.)		-8					

#-CWS

Gameerek Baseball

YEAR-BY-YEAR RESULTS

		rice										
	1-16, Runs 286, Opp. June Raines	167)			39-11, Runs 38 : June Raines	8, Opp. 1	.70)			46-15, Runs 532, June Raines	Opp. 2	298)
Date	Opponent Score	WLT	Site	Date	Opponent	Score	WLT	Site	Date		Score	WL
2/27	Baptist 9-1	W	Charleston	2/27	Baptist	14-2	W	Charleston	2/27	Baptist	12-1	W
2/2/	Lenoir Rhyne 5-2	W	Columbia	2/27	Tennessee	14-2	W	Columbia	2/2/ 2/28	Pembroke St.	2-0	W
3/1	UNC Wilmington20-8		Columbia	3/6	Wofford	30-0	W	Columbia	3/1	Georgia State	3-11	L
3/2	Erskine 7-2	W	Due West	3/10	Furman	7-2	W	Greenville	3/2		10-11	L
3/3	E. Carolina 3-4 (10)	L	Columbia	3/11	Furman	12-3	W	Greenville	3/5	Furman	19-6	W
3/4	E. Carolina 5-4 (10) E. Carolina 5-0	W	Columbia	3/14	E. Carolina	7-2	W	Columbia	3/6	Ald. Broadus	13-0	W
3/5	Campbell 1-2	Ľ	Columbia	3/14	W. Carolina	12-2	W	Columbia	3/7	N. Carolina	6-8	L
3/10	Old Dominion 6-4	W	Columbia	3/15	Maryland	3-1	W	Columbia	3/8	N. Carolina	11-4	W
3/10	App. State 7-3	W	Columbia	3/17	N. Carolina	7-2	W	Chapel Hill	3/11	Erskine	24-2	W
3/12	W. Carolina 6-2	W	Columbia	3/18	Baptist	11-4	W	Columbia	3/12	Howard	13-8	W
3/12	Wofford 3-1	W	Columbia	3/19	NC Charlotte		w	Columbia	3/13	Howard	12-0	W
3/13	Furman 10-5	W	Greenville	3/21	Ohio U.	7-5	W	Columbia	3/13	Old Dominion		W
3/15	George Mason7-8 (11)	L	Columbia	3/22	Ohio U.	4-3	W	Columbia	3/15	Austin Peay	4-0	W
3/16	Morris Harvey 7-5	W	Columbia	3/25	Ga. Southern		Ľ	Statesboro	3/16	Virginia	19-7	W
3/17	Ohio U. 14-1	W	Columbia	3/25	Ga. Southern		L	Statesboro	3/17	Virginia	3-2	W
3/18	Ohio U. 10-6	W	Columbia	3/26	Francis Mario		W	Florence	3/20	U	9 (10)	L
3/19	Va. Tech 12-3	W	Columbia	3/29	Ohio State	1-0	W	Columbia	3/20	Fla. State	8-5	W
3/20	Va. Tech 11-8	W	Columbia	3/29	Ohio State	9-3 (7)	W	Columbia	3/22	Fla. State	6-12	L
3/20	Va. Tech 6-7	L	Columbia	3/31	Baptist	10-0	W	Charleston	3/23		19-13	W
3/24	Clemson 1-3	L	Columbia	4/2	Miami (Fla.)	0-9	Ľ	Coral Gables	3/24	Ga. S'western	15-9	W
3/25	Clemson 7-6	W	Columbia	4/3	Miami (Fla.)	0-5	L	Coral Gables	3/25	Mercer	9-6	w
3/27	Mercer 3-1 (13)	w	Macon	4/4	Miami (Fla.)	15-5	W	Coral Gables	3/26	Mercer	13-2	W
3/28	Georgia Tech 21-4	w	Atlanta	4/5	Miami (Fla.)	8-1	W	Coral Gables	3/27	Ohio State	9-1	W
3/29	Georgia State 1-2	L	Atlanta	4/7	N. Carolina	8-5	W	Columbia	3/28	Ohio State	6-12	L
3/30	West Georgia 7-2	w	Carrolton	4/10	Winthrop	1-2	L	Columbia	3/29	Ohio U.	4-2	Ŵ
4/1	N. Carolina 10-0	w	Columbia	4/10	Furman	8-0	Ŵ	Columbia	3/30	Ohio U.	5-0	w
4/3	NC Charlotte 10-4	W	Columbia	4/11	Mercer	4-1	W	Columbia	3/31	Stetson	9-2	W
4/7	Ga. Southern 21-5	W	Columbia	4/12	Mercer	3-5	L	Columbia	4/1	The Citadel	8-6	W
4/8	Ga. Southern 6-5	W	Columbia	4/15	Clemson	3-9	L	Clemson	4/3	Clemson	6-2	W
4/10	Baptist 4-1	W	Columbia	4/16	Clemson	3-4	L	Clemson	4/4	Clemson	12-7	W
4/12	Furman 4-2	W	Columbia	4/17	The Citadel	5-2	W	Columbia	4/6	Winthrop	5-4	W
4/14	Clemson 0-1	L	Clemson	4/18	Furman	6-3	W	Columbia	4/7	Francis Marion	6-10	L
4/15	Clemson 3-6	L	Clemson	4/19	Wofford	14-0 (5)	W	Spartanburg	4/8	Tennessee	7-4	W
4/16	Howard 4-3	W	Columbia	4/20	W. Carolina	13-10	W	Cullowhee	4/10	Newberry	8-0	W
4/18	Pfeiffer 2-1	W	Columbia	4/21	Pfeiffer	8-4	W	Columbia	4/13	Clemson 4-	5 (11)	L
4/19	Ga. Southern 4-1	W	Statesboro	4/23	UNC Wilmin	gton22-2	W	Wilmington	4/14	Clemson	12-2	W
4/20	Ga. Southern 4-5	L	Statesboro	4/24	Baptist	8-2	W	Columbia	4/17	Fla. State	5-7	L
4/21	E. Tenn. St. 3-2	W	Columbia	4/25	Ga. Southern	7-4	W	Columbia	4/19	Fla. State	9-3	W
4/23	Francis Marion 3-4	L	Columbia	4/26	Ga. Southern	8-1	W	Columbia	4/21	Mercer	5-0	W
4/27	N. Carolina 0-4	L	Chapel Hill	4/28	Mercer	6-3	W	Macon	4/22	The Citadel	7-4	W
4/28	The Citadel 3-2	W	Columbia	4/29	Wingate	6-3	W	Columbia	4/23	Baptist	10-3	W
5/5	E. Carolina 3-2	W	Greenville	4/30	Erskine	6-5	W	Columbia	4/24	Ga. Southern	13-5	W
5/6	E. Carolina 4-5 (10)	L	Greenville	5/1	The Citadel	6-8	L	Charleston	4/25	Ga. Southern7-0	6 (10)	W
5/10	Miami (Fla.) 0-9	L	Columbia	5/3	UNC Wilmin	0	W	Columbia	4/26		1 (10)	W
5/11	Miami (Fla.) 0-9	L*	Columbia	5/10	Clemson	6-1	W	Columbia	4/27	UNC Wilmingt		L
5/12	Miami (Fla.) 1-3	L	Columbia	5/11	Clemson	4-1	W	Columbia	4/28	N. Carolina	3-4	L
5/13	Miami (Fla.) 1-6	L	Columbia	5/22	Ga. Southern	7-2	W*	Clemson	4/29	N. Carolina	10-1	W
* – Forf	eit (SC won game on fiel	d 7-6)		5/24	Clemson	2-6	L*	Clemson	5/2	Furman	10-6	W
				5/25	E. Tenn. St.	8-5	W*	Clemson	5/4	Wingate	8-2	W
				5/25	Clemson	12-17	L*	Clemson	5/6	Ga. Southern	7-3	W
1				* – NC	AA Atlantic Rec	rion Tourr	nament		5/16	Georgia State 5	-2(7)	W

* – NCAA Atlantic Region Tournament

	Coach:	June Raines		
te	Date	Opponent Score	WLT	Site
on	2/27	Baptist 12-1	W	Charleston
ia	2/28	Pembroke St. 2-0	W	Columbia
ia	3/1	Georgia State 3-11	L	Atlanta
le	3/2	Georgia State 10-11	L	Atlanta
le	3/5	Furman 19-6	W	Greenville
ia	3/6	Ald. Broadus 13-0	W	Columbia
ia	3/7	N. Carolina 6-8	L	Columbia
ia	3/8	N. Carolina 11-4	W	Columbia
ill	3/11	Erskine 24-2	W	Due West
ia	3/12	Howard 13-8	W	Columbia
ia	3/13	Howard 12-0	W	Columbia
ia	3/14	Old Dominion 18-7	W	Columbia
ia	3/15	Austin Peay 4-0	W W	Columbia
ro	3/16 3/17	Virginia 19-7 Virginia 3-2	W	Columbia Columbia
ro ce	3/20	Virginia 3-2 Fla. State 8-9 (10)	u L	Tallahassee
ia	3/20	Fla. State 8-9 (10) Fla. State 8-5	W	Tallahassee
ia	3/22	Fla. State 6-12	Ľ	Tallahassee
n	3/23	Ga. S'western 19-13	W	Americus
es	3/24	Ga. S'western 15-9	w	Americus
es	3/25	Mercer 9-6	w	Macon
es	3/26	Mercer 13-2	W	Macon
es	3/27	Ohio State 9-1	W	Columbia
ia	3/28	Ohio State 6-12	L	Columbia
ia	3/29	Ohio U. 4-2	W	Columbia
ia	3/30	Ohio U. 5-0	W	Columbia
ia	3/31	Stetson 9-2	W	Columbia
ia	4/1	The Citadel 8-6	W	Columbia
on	4/3	Clemson 6-2	W	Columbia
on	4/4	Clemson 12-7	W	Columbia
ia	4/6	Winthrop 5-4	W	Rock Hill
ia	4/7	Francis Marion 6-10	L	Columbia
rg	4/8	Tennessee 7-4	W	Knoxville
ee	4/10	Newberry 8-0	W	Columbia
ia	4/13	Clemson 4-5 (11)	L	Clemson
on	4/14	Clemson 12-2	W	Clemson
ia	4/17	Fla. State 5-7	L	Columbia
ia	4/19	Fla. State 9-3	W	Columbia
ia	4/21	Mercer 5-0	W	Columbia
on	4/22	The Citadel 7-4	W	Charleston
ia	4/23	Baptist 10-3	W	Columbia
ia	4/24	Ga. Southern 13-5	W	Columbia
on	4/25	Ga. Southern7-6 (10)	W	Columbia
ia ·	4/26	Pfeiffer 12-11 (10)	W	Columbia
ia :-	4/27 4/28	UNC Wilmington1-5 N. Carolina 3-4	L L	Wilmington
ia	4/28	N. Carolina 5-4 N. Carolina 10-1	W	Chapel Hill Chapel Hill
on	4/29 5/2		W	Chapel Hill Columbia
on on	5/4	Furman 10-6 Wingate 8-2	W	Columbia Columbia
on n	5/6	Ga. Southern 7-3	W	Allendale
,11	5/16	Georgia State 5-2 (7)	W	Columbia
	5/16	Georgia State 2-3 (7)	L	Columbia
	5/17	Ga. Southern 0-6	L	Statesboro
	5/18	Ga. Southern 6-1	Ŵ	Statesboro
	5/22	Temple 15-6	W+	Columbia
	5/23	Memphis St. 8-6	W+	Columbia
	5/24	Memphis St. 11-5	W+	Columbia
	5/31	Oklahoma St. 5-8	L#	Omaha
	6/2	Maine 12-7	W#	Omaha
	6/4	Mississippi St. 6-5	W#	Omaha
	6/6	Arizona State 7-10	L#	Omaha
	+ - NC	AA East Region Tournam	ient	
		lege World Series		



1984 (41-18, Runs 386, Opp. 281)

Coach: June Raines

1982 (4	1982 (45-13, Runs 449, Opp. 243)								
	une Raines	- /							
Date	Opponent Score	WLT	Site						
3/1	Georgia Tech 9-8 (11)	W	Atlanta						
3/2	Davidson 23-0	W	Columbia						
3/3	Newberry 7-2	W	Newberry						
3/4	Erskine 17-0	W	Columbia						
3/5	E. Tenn. St. 14-4	W	Columbia						
3/6	Old Dominion 7-6	W	Columbia						
3/8	Francis Marion 10-4	W	Florence						
3/9	Wheaton 12-0	W	Columbia						
3/10	Armstrong St. 10-1	W	Columbia						
3/12	Miami (Fla.) 1-2	L	Coral Gables						
3/13	Miami (Fla.) 3-4 (12)	Ĺ	Coral Gables						
3/14	Miami (Fla.) 5-1 (12) Miami (Fla.) 6-8	Ĺ	Coral Gables						
3/15	Miami (Fla.) 1-4	Ĺ	Coral Gables						
3/17	Virginia 16-0	Ŵ	Columbia						
3/18	Virginia 5-3	W	Columbia						
3/19	Virginia 5-3	W	Columbia						
3/20	Howard 11-1 (7)	W	Columbia						
3/20	Howard $3-2(7)$	W	Columbia						
3/21	E. Kentucky 11-3	W	Columbia						
3/22	Pembroke St. 11-5	W	Columbia						
3/23	Augusta 2-8	L	Columbia						
3/25	Newberry 12-2	W	Columbia						
3/26	Ohio State 19-1	W	Columbia						
3/27	Ohio State 19-1 Ohio State 8-6	W	Columbia						
3/28	Pfeiffer 1-0	W	Columbia						
4/1	Furman 8-5	W	Greenville						
4/2	Mercer 6-2	W	Macon						
4/2	Mercer 16-9	W	Macon						
4/7	UNC Wilmington0-14	L	Wilmington						
4/9	Ga. Southern 8-4	W	Allendale						
4/11	Clemson 1-4	L	Clemson						
4/12	Clemson 5-4	W	Clemson						
4/14	Miami (Fla.) 3-11	L	Columbia						
4/15	Miami (Fla.) 8-12	L	Columbia						
4/16	Miami (Fla.) 6-2	W	Columbia						
4/17	Miami (Fla.) 3-19 (8)	L	Columbia						
4/18	Winthrop 5-0	W	Columbia						
4/19	Pembroke St. 13-4	W	Pembroke						
4/21	Mercer 4-3 (7)	W	Columbia						
4/21	Mercer 9-5 (7)	W	Columbia						
4/22	Ga. Southern 4-0	W	Columbia						
4/23	Ga. Southern 16-3	W	Columbia						
4/24	Baptist 7-5 (11)	W	Charleston						
4/26	The Citadel 1-0	W	Charleston						
4/28	The Citadel 8-4	W	Columbia						
4/30	Baptist 8-2	W	Columbia						
5/1	Furman 10-4	W	Columbia						
5/2	Ga. Southern 2-8	L	Statesboro						
5/3	Ga. Southern 10-4	W	Statesboro						
5/15	Georgia State 11-1	W	Columbia						
5/16	Clemson 11-5	W	Columbia						
5/17	Clemson 4-1	W	Columbia						
5/27		W+	Columbia						
5/28	West Virginia 7-0 The Citadel 6-4	W+ W+							
5/30	The Citadel 11-2	W+ W+	Columbia Columbia						
5/30		W+ W+							
5/50 6/5	West Virginia 2-1 Stanford 4-15	w+ L#	Columbia Omaha						
6/6	Oklahoma St. 8-10	L# L#	Omaha						
	A East Region Tournam		Unialia						

1983 (35-13, Runs 363, Opp. 205)									
Coach:	Coach: June Raines								
Date	Opponent	Score	WLT	Site					
2/23	Armstrong St.	7-0	W	Columbia					
2/25	Methodist	7-3	W	Columbia					
2/26	Baptist	7-2	W	Charleston					
3/3	Erskine	20-1	W	Columbia					
3/4	Clemson	0-8	L	Clemson					
3/5	W. Carolina	4-2	W	Cullowhee					
3/6	W. Carolina	5-6	L	Cullowhee					
3/9	NC Charlotte	9-2	W	Columbia					
3/10	UNC Wilmin	gton7-3	W	Columbia					
3/11	UNC Wilmin	gton4-1	W	Columbia					
3/12	Georgia Tech	3-11	L	Atlanta					
3/14	Stetson	8-2	W	Deland					
3/16	Jacksonville	0-4	L	Jacksonville					
3/19	Mercer	5-4 (7)	W	Columbia					
3/19	Mercer	3-2 (7)	W	Columbia					
3/22	Newberry	15-5	W	Columbia					
3/23	Tennessee	17-8	W	Columbia					
3/24	Ohio State	7-6	W	Columbia					
3/25	Ohio State	7-6	W	Columbia					
3/26	Ohio State	2-3	L	Columbia					
3/28	Francis Mario	-	Ŵ	Columbia					
3/29	Furman	9-5	W	Greenville					
3/31	Wingate	8-3	W	Columbia					
4/1	W. Carolina	11-2	W	Columbia					
4/4	Ga. Southern	8-0	W	Allendale					
4/5	UNC Wilmin		W	Wilmington					
4/6	Davidson	9-6	W	Columbia					
4/13	Newberry	4-6	L	Newberry					
4/14	The Citadel	5-1	W	Columbia					
4/15	Baptist	19-7	w	Columbia					
4/16	Ga. Southern	5-7	L	Statesboro					
4/17	Ga. Southern	15-8	W	Statesboro					
4/19	Pfeiffer	11-6	w	Columbia					
4/20	The Citadel	8-0	W	Charleston					
4/21	Augusta	10-1	W	Columbia					
4/23	Ga. Southern	1-3	L	Columbia					
4/26		3-3 (10)	W	Clemson					
4/28	NC Charlotte	8-4	w	Charlotte					
4/28	Clemson	8-4 1-8	L.	Columbia					
4/30 5/1		1-8 4-3	W						
	Clemson			Columbia					
5/12	Furman	9-4	W	Columbia					
5/13	Miami (Fla.)	4-3	W	Coral Gables					
5/14	Miami (Fla.) 5		L	Coral Gables					
5/15	Miami (Fla.)	7-9	L	Coral Gables					
5/18	Mercer	10-3	W	Macon					
5/19	Mercer	8-1	W	Macon					
5/26	James Madison		L+	Chapel Hill					
5/27		12 (11)	L+	Chapel Hill					
+ – NC	AA East Region	Iournam	nent						

	Coach:	June Raines			
Site	Date	Opponent	Score	WLT	Site
Columbia	2/25	Baptist	8-1	W	Charleston
Columbia	2/26	Methodist	9-2	W	Columbia
harleston	2/28	Armstrong St.	7-2	W	Columbia
Columbia	3/1	Wingate	7-2	W	Columbia
Clemson	3/2	NC Charlotte	15-2	W	Columbia
ullowhee	3/3	Old Dominio	n 16-4	W	Columbia
ullowhee	3/4	Francis Mario	n 11-2	W	Florence
Columbia	3/5	Newberry	8-2	W	Newberry
Columbia	3/9	Miami (Fla.)	14-9	W	Coral Gables
Columbia	3/10	Miami (Fla.)	3-6	L	Coral Gables
Atlanta	3/11	Miami (Fla.)	11-13	L	Coral Gables
Deland	3/12	SIU-C	12-6	W	Coral Gables
ksonville	3/14	Tulane	4-12	L	New Orleans
Columbia	3/15	Tulane	7-11	L	New Orleans
Columbia	3/16	New Orleans	6-5	W	New Orleans
Columbia	3/17	New Orleans	10-1	W	New Orleans
Columbia	3/18	Cincinnati	12-8	W	Columbia
Columbia	3/19	Cincinnati	3-2 (7)	W	Columbia
Columbia	3/19	Cincinnati	7-6 (7)	W	Columbia
Columbia	3/20	Va. Tech	4-1	W	Columbia
Columbia	3/21	Va. Tech	5-4	W	Columbia
Greenville	3/22	Ohio State	4-8	L	Columbia
Columbia	3/23	Ohio State	8-1	Ŵ	Columbia
Columbia	3/24		í-3 (10)	W	Columbia
Allendale	3/26	Georgia Tech	3-10	L	Columbia
mington	3/30	Jacksonville	9-10	Ĺ	Columbia
Columbia	3/31	Baptist	5-2	Ŵ	Columbia
Newberry	4/1	Ga. Southern	7-4	W	Statesboro
Columbia	4/2	Ga. Southern	11-9	W	Statesboro
Columbia	4/3	Newberry	8-4	W	Columbia
tatesboro	4/5	Erskine	1-3	L	Columbia
tatesboro	4/7	Va. Tech	5-8	Ĺ	Blacksburg
Columbia	4/8	Va. Tech	3-1	Ŵ	Blacksburg
harleston	4/9	Augusta	11-3	W	Columbia
Columbia	4/11	Furman	5-0	W	Greenville
Columbia	4/12	Pfeiffer	11-1	W	Columbia
Clemson	4/13	Louisville	2-7	L	Columbia
Charlotte	4/15	Louisville	5-2	W	Columbia
Columbia	4/16	Mercer	3-2 (7)	W	Columbia
Columbia	4/16	Mercer	3-2 (7)	W	Columbia
Columbia	4/16	Mercer	7-3 (7)	W	Columbia
al Gables	4/17	The Citadel	5-3	W	Columbia
al Gables	4/18	W. Carolina	6-8	L	Columbia
al Gables	4/21	Ga. Southern	3-8	L	Columbia
Macon	4/23	The Citadel 3		L	Charleston
Macon	4/24	Furman	7-8	L	Columbia
apel Hill	4/25	NC Charlotte	6-4	W	Charlotte
apel Hill	4/26	Ga. Southern	4-3	W	Allendale
	4/28	Florida Int.	2-1	W	Columbia
	4/29	Florida Int.	4-2	W	Columbia
	4/30	Florida Int.	3-1	W	Columbia
	5/10	Fla. State	4-3	W*	Tallahassee
	5/11	S. Mississippi	8-5	W*	Tallahassee
	5/12	Cincinnati	4-3	W*	Tallahassee
	5/13	Va. Tech	3-6	 L*	Tallahassee
	5/14	Fla. State	10-11	L*	Tallahassee
	5/18	Mississippi St.		W+	Starkville
	5/19	N. Carolina	5-4	W+	Starkville
	5/20	New Orleans	5-6	L+	Starkville
	5/21	Mississippi St.		L+ L+	Starkville
	* 1/	Canform 7		1T	Starkynic

* – Metro Conference Tournament

+ – NCAA South II Region Tournament

– College World Series

Gamach Bashall

YEAR-BY-YEAR RESULTS

1985 ((47-22, Runs 629, Opp. 3	371)		1986 (43-23, Runs 518, Opp. 325)			1987 (39-14, Runs 451, Opp. 294)				
	: June Raines			Coach	: June Raines			Coach	: June Raines		
Date	Opponent Score	WLT	Site	Date	Opponent Score	WLT	Site	Date	Opponent Score	WLT	Site
2/23	Baptist 12-0	W	Charleston	2/22	Baptist 5-6	L	Charleston	2/23	Newberry 18-0	W	Newberry
2/24	NC Charlotte 16-1	W	Columbia	2/23	Newberry 12-3	W	Columbia	2/24	Erskine 15-0	W	Newberry
2/26	Armstrong St. 2-8	L	Columbia	2/24	Erskine 10-8	W	Columbia	2/25	Francis Marion 10-2	W	Florence
2/27	Newberry 10-6	W W	Columbia	2/25	Winthrop 4-1	W W	Columbia	3/1	Ga. Southern 18-13	W	Statesboro
2/28 3/1	Winthrop 6-2 Wingate 16-2	W	Columbia Columbia	3/1 3/2	Georgia Tech 14-4 Georgia Tech 15-14	w	Columbia Atlanta	3/2 3/3	Ga. Southern 11-5	W W	Statesboro Columbia
3/1	Wingate 16-2 Georgia Tech 2-5	L	Atlanta	3/4	Va. Tech 6-5 (10)	w	Blacksburg	3/4	Armstrong St.4-3 (11) Augusta 13-4	W	Columbia
3/4	Erskine 15-4	W	Columbia	3/5	Va. Tech 8-6 (7)	w	Blacksburg	3/5	Old Dominion 6-2	w	Columbia
3/5	W. Carolina 5-7	L	Cullowhee	3/5	Va. Tech 11-2 (7)	W	Blacksburg	3/6	Pfeiffer 11-0	W	Columbia
3/6	Pfeiffer 17-7	w	Columbia	3/7	Pfeiffer 19-8 (7)	W	Columbia	3/7	Old Dominion 5-13	L	Columbia
3/8	NC Charlotte 2-8	L	Charlotte	3/8	Old Dominion 3-4	L	Columbia	3/11	Stetson 4-3	W	Deland
3/9	Old Dominion 16-9	W	Columbia	3/10	N. Carolina 7-9	L#	Winter Park	3/13	South Florida 1-11	L	Tampa
3/10	Connecticut 10-4	W	Columbia	3/11	Rollins 7-5	W#	Winter Park	3/14	South Florida 5-7	L	Tampa
3/12	New Orleans 3-4	L	New Orleans	3/12	Michigan 4-6	L#	Winter Park	3/15	Virginia 7-3	W	Columbia
3/15	New Orleans 3-1	W	New Orleans	3/13	N. Carolina 10-5	W#	Winter Park	3/17	Furman 5-3	W	Greenville
3/17	Louisville 10-1	W	Columbia	3/13	Rollins 13-7	W#	Winter Park	3/18	Louisville 6-4	W	Columbia
3/18	Louisville 8-6	W	Columbia	3/18	Louisville 2-3 (7)	L	Columbia	3/19	Louisville 5-7	L	Columbia
3/19	Louisville 4-0	W	Columbia	3/18	Louisville 4-0 (7)	W	Columbia	3/20	Louisville 8-4	W	Columbia
3/20	Cincinnati 11-2 (7)	W	Columbia	3/21	Northwestern 10-2	W	Columbia	3/21	Baptist 4-1 (7)	W	Charleston
3/20	Cincinnati 11-10 (7)	W	Columbia	3/22	Northwestern 6-5 (7)	W	Columbia	3/21	Baptist 4-6 (7)	L	Charleston
3/21	Cincinnati 29-3 (6)	W	Columbia	3/22	Northwestern 4-5 (9)	L	Columbia	3/22	Ga. Southern 6-2	W	Columbia
3/22	W. Carolina 14-7	W	Columbia	3/23	Northwestern 4-7	L	Columbia	3/23	Ga. Southern 13-6	W	Columbia
3/23	Ga. Southern 7-5	W	Columbia	3/25	NC Charlotte 7-4 NC Charlotte 6-1	W	Charlotte	3/25	Northwestern 4-2	W	Columbia
3/24 3/27	Ga. Southern 5-14 Furman 21-0	L W	Columbia Greenville	3/26 3/27	Cincinnati 7-3 (7)	W W	Columbia	3/28 3/29	Cincinnati 11-7 (7) Cincinnati 8-2 (7)	W W	Cincinnati
3/28	Furman 21-0 Ohio State 17-4	W	Columbia	3/27	Cincinnati 7-5 (7) Cincinnati 8-1 (7)	w	Columbia Columbia	4/1	Cincinnati 8-2 (7) The Citadel 8-3	W	Cincinnati Charleston
3/28	Ohio State 7-14	L	Columbia	3/28	Cincinnati 6-10	L	Columbia	4/4	Va. Tech 11-4	w	Columbia
3/30	Ohio State 6-3	Ŵ	Columbia	3/29	Maine 14-6	W	Columbia	4/4	Va. Tech 14-9	w	Columbia
3/31	Va. Tech 7-3 (7)	w	Blacksburg	3/30	Maine 7-5	W	Columbia	4/5	Va. Tech 9-8	W	Columbia
4/1	Va. Tech 13-3 (7)	W	Blacksburg	3/31	Maine 7-6	W	Columbia	4/7	Louisville 4-1 (7)	W	Louisville
4/1	Va. Tech 4-8 (8)	L	Blacksburg	3/31	W. Carolina 16-5	W	Columbia	4/7	Louisville 15-2 (7)	W	Louisville
4/2	Furman 18-8	W	Columbia	4/1	Ga. Southern 14-3	W	Statesboro	4/8	Louisville 12-10	W	Louisville
4/3	Ga. Southern 8-14	L	Statesboro	4/2	Ga. Southern 3-5	L	Statesboro	4/10	New Orleans 7-8	L	Columbia
4/4	Ga. Southern 4-9	L	Statesboro	4/4	Baptist 16-3	W	Columbia	4/11	New Orleans 7-11	L	Columbia
4/5	Maine 4-0	W	Columbia	4/5	Va. Tech 1-5 (7)	L	Columbia	4/12	New Orleans 6-11	L	Columbia
4/6	Maine 8-4	W	Columbia	4/5	Va. Tech 1-6 (7)	L	Columbia	4/14	Cincinnati 6-1 (7)	W	Columbia
4/7	Maine 12-13	L	Columbia	4/6	Va. Tech 5-6	L	Columbia	4/14	Cincinnati 5-4 (7)	W	Columbia
4/8	The Citadel 8-12	L	Charleston	4/8	Ga. Southern 6-9	L	Columbia	4/15	Cincinnati 15-11	W	Columbia
4/9	Francis Marion 6-3	W	Columbia	4/10	Cincinnati 4-2 (7)	W	Cincinnati	4/16	Winthrop 18-5	W	Columbia
4/10	Georgia 0-7	L	Athens	4/10	Cincinnati 1-2 (7)	L	Cincinnati	4/17	Newberry 14-6	W	Columbia
4/11	The Citadel 10-2 Cincinnati 6-7 (9)	W	Columbia	4/11	Cincinnati 9-4	W	Cincinnati Louisville	4/18	Francis Marion 9-3	W	Columbia
4/13 4/13	Cincinnati 6-7 (9) Cincinnati 5-7 (7)	L L	Cincinnati Cincinnati	4/12 4/12	Louisville 7-0 (7) Louisville 7-2 (7)	W W	Louisville	4/20 4/21	Clemson 3-5 Clemson 3-7	L L	Clemson Clemson
4/13	Cincinnati J-7 (7) Cincinnati 4-6	L	Cincinnati	4/12	Louisville 18-4	w	Louisville	4/21	Methodist 10-7	W	Columbia
4/16	Baptist 5-3	Ŵ	Columbia	4/16	Wofford 11-4	W	Columbia	4/27	The Citadel 8-5	W	Columbia
4/17	Georgia 3-1	W	Columbia	4/17	The Citadel 25-10	W	Charleston	4/29	Furman 10-3	W	Columbia
4/20	Louisville 12-5 (7)	W	Louisville	4/18	Wingate 5-0	W	Columbia	4/30	Baptist 13-9 (7)	W	Columbia
4/20	Louisville 4-5	L	Louisville	4/20	Ga. Southern 5-3	W	Columbia	4/30	Baptist 17-9 (7)	W	Columbia
4/21	Louisville 17-0	W	Louisville	4/22	The Citadel 4-5	L	Columbia	5/2	Clemson 3-5	L	Columbia
4/23	Va. Tech 9-8	W	Columbia	4/25	Clemson 5-16	L	Clemson	5/3	Clemson 7-8	L	Columbia
4/24	Va. Tech 7-6 (7)	W	Columbia	4/26	Clemson 5-9	L	Clemson	5/14	Memphis State 6-2	W*	Columbia
4/24	Va. Tech 4-10	L	Columbia	4/27	Clemson 9-4 (12)	W	Clemson	5/15	Fla. State 5-9	L*	Columbia
4/26	Clemson 14-2	W	Columbia	4/29	Baptist 23-4	W	Columbia	5/16	Cincinnati 4-19	L*	Columbia
4/27	Clemson 11-6	W	Columbia	4/30	Furman 6-0	W	Greenville	* – Me	tro Conference Tourname	nt	
4/28	Clemson 6-5	W	Columbia	5/1	Furman 9-5	W	Columbia				
5/9	S. Mississippi 13-1	W*	Tallahassee	5/3	Clemson 11-14	L	Columbia				
5/10	Memphis St. 19-8 Va. Tech 9-6	W*	Tallahassee	5/4	Clemson 5-0	W	Columbia				
5/11 5/11	Va. Tech 9-6 Fla. State 5-7	W* L*	Tallahassee Tallahassee	5/5 5/8	Clemson 6-7 S. Mississippi 10-1	L W*	Columbia Tallahassee				
5/12	Fla. State 5-11	L*	Tallahassee	5/9	Memphis St. 4-3	W*	Tallahassee				
5/14	Clemson 12-6	W	Clemson	5/10	Fla. State 8-5	W*	Tallahassee				
5/15	Clemson 8-6	W	Clemson	5/11	Fla. State 0-3	L*	Tallahassee				
5/16	Clemson 8-3	w	Clemson	5/11	Fla. State 2-7	L*	Tallahassee				
5/23	LaSalle 11-1	W+	Columbia	5/23	Alabama 5-3	W+	Coral Gables				
5/24	St. John's 13-6	W+	Columbia	5/24	Miami (Fla.) 5-7	L+	Coral Gables				
5/25	W. Carolina 14-3	W+	Columbia	5/25	Alabama 7-8	L+	Coral Gables				
5/26	LaSalle 7-2	W+	Columbia		urnament						
5/31	Arkansas 0-1 (14)	L#	Omaha	* – Me	tro Conference Tourname	ent					
6/2	Oklahoma St. 11-16	L#	Omaha	+ - NC	CAA Atlantic Region Tour	rnament					
	etro Conference Tourname							•			
+ - NC	CAA East Region Tournan	nent		1							

+ - NCAA East Region Tournament

– College World Series

2010, 2011 NATIONAL CHAMPIONS • 11-TIME COLLEGE WORLD SERIES PARTICIPANT



	(43-21, Runs 439, Op	op. 334)		1989 (34-23, Runs 413, Opp. 296)						
Coach	: June Raines			Coach	: June Raines					
Date	Opponent Sco	re WLT	Site	Date	Opponent	Score	WLT	Si		
2/26	Northwestern 2	-4 L	Columbia	2/19	Jacksonville	5-8	L	Jacksonvi		
2/27	Northwestern 15	-6 W	Columbia	2/22	Winthrop	6-2	W	Columb		
2/28	Northwestern 7	-5 W	Columbia	2/26	W. Carolina	13-1	W	Columb		
2/29	Campbell 10	-0 W	Columbia	2/26	W. Carolina	17-0	W	Columb		
3/1	Campbell 2	-1 W	Columbia	3/1	Furman	14-1	W	Greenvi		
3/5	New Orleans 5	-8 L	New Orleans	3/3	S. Mississippi	6-16	L	Hattiesbu		
3/6	New Orleans 9	-4 W	New Orleans	3/7	S. Alabama	4-9	L	Mob		
3/7	S. Alabama 2-	10 L	Mobile	3/8	S. Alabama	5-7 (12)	L	Mob		
3/8	S. Alabama 6	-4 W	Mobile	3/9	Alabama	5-12	L	Tuscaloc		
3/12	South Florida 5	-3 W	Columbia	3/10	E. Carolina	7-4	W	Columb		
3/13		-3 W	Columbia	3/11	App. State	8-15	L	Columb		
3/14	Louisville 9	-8 W	Columbia	3/14	Baptist	6-3	W	Charlest		
3/15		-5 W	Columbia	3/15	Winthrop	17-6	W	Rock H		
3/15	Louisville 16		Columbia	3/17	Fla. State	5-6	L	Columb		
3/16		-3 L	Chapel Hill	3/18	Fla. State	4-3	Ŵ	Columb		
3/17	N. Carolina 5-		Chapel Hill	3/19		5-4 (10)	W	Columb		
3/19	Ohio State 8-		Columbia	3/20	Ga. Southern	13-5	W	Columb		
3/20	Ohio State 9-3 (Columbia	3/21	Ga. Southern	14-5	W	Columb		
3/20			Columbia	3/24	Xavier		W	Columb		
			Columbia			7-2		Columb		
3/21		-7 W		3/25	Louisville	8-1 (7)	W			
3/22		-6 L	Columbia	3/25		11-7 (7)	W	Columb		
3/24		-6 W	Cullowhee	3/26	Louisville	7-6	W	Columb		
3/26	11	-4 W	Columbia	3/27	Georgia Tech	5-3	W	Columb		
3/27	11	-8 L	Columbia	3/28	Coastal Caro.	2-5	L	Conw		
3/29	Ga. Southern 17		Statesboro	3/29	Baptist	2-1	W	Columb		
3/30		-6 W	Columbia	3/31	Clemson	1-7	L	Clemso		
4/2	Va. Tech 2-13 (Blacksburg	4/1	Clemson	6-12	L	Clemso		
4/2	Va. Tech 6-4 (Blacksburg	4/2	Clemson	6-9	L	Clemso		
4/3		-9 L	Blacksburg	4/3	The Citadel	17-7	W	Columb		
4/4	Baptist 5	-6 L	Columbia	4/4	Cola. Mets	8-5	*	Columb		
4/5	NC Charlotte 15		Columbia	4/5	Furman	8-0	W	Columb		
4/8	Cincinnati 6-1 (7) W	Cincinnati	4/9	Cincinnati	5-6 (7)	L	Cincinn		
4/8	Cincinnati 1-3 (7) L	Cincinnati	4/9	Cincinnati	12-5 (7)	W	Cincinn		
4/9	Louisville 4-3 ((7) W	Louisville	4/11	Mercer	3-1 (7)	W	Columb		
4/9	Louisville 8-3 (7) W	Louisville	4/11	Mercer	1-0 (7)	W	Columb		
4/10	Louisville 15	-3 W	Louisville	4/12	Georgia	6-1	W	Columb		
4/13	NC Charlotte 6	-5 W	Charlotte	4/14	Va. Tech	5-10	L	Blacksbu		
4/16	Va. Tech 10-6 (7) W	Columbia	4/16	Va. Tech	3-6 (7)	L	Blacksbu		
4/16	Va. Tech 7-0 (Columbia	4/16	Va. Tech	0-4 (7)	L	Blacksbu		
4/17	Va. Tech 10		Columbia	4/17	Campbell	12-9	W	Columb		
4/19	The Citadel 9-8 (1		Charleston	4/18	Coastal Caro.	10-3	W	Columb		
4/20		-5 L	Athens	4/20	Clemson	3-5	L	Columb		
4/21	U	-4 W	Columbia	4/21	Clemson	8-3	W	Columb		
4/22		-7 L	Clemson	4/22	Clemson	7-1	W	Columb		
4/22	Clemson 11		Clemson	4/23	Limestone	19-10	W	Columb		
· · - ·	-	· .	~	11-1				~		
4/24		-8 L -4 W	Clemson	4/24	The Citadel 5 Jacksonville 2		L	Charleste Columb		
4/25			Greenville	5/4	· · · ·		L			
4/26	The Citadel 15		Columbia	5/6	Memphis St.		L	Columb		
4/27	Georgia 11		Columbia	5/6	Memphis St.		W	Columb		
4/30		-5 L	Columbia	5/7	Memphis St.	16-10	W	Columb		
5/1		-6 W	Columbia	5/8	Georgia Tech	7-8	L	Atlan		
5/7	1	-5 L	Charleston	5/10	Cent. Florida		L	Columb		
5/13		-5 W	Columbia	5/10	Cent. Florida		W	Columb		
5/14	Cincinnati 10		Columbia	5/12	Ga. Southern	7-3	W	Statesbo		
5/15		-1 W	Columbia	5/13	Ga. Southern	3-1	W	Statesbo		
5/19	S. Mississippi 4	-2 W*	Tallahassee	5/14	NC Charlotte	8-5	W	Columb		
5/20	Fla. State 3	-9 L*	Tallahassee	5/17	Memphis St.	10-11	L+	Columb		
5/21	11	-2 W*	Tallahassee	5/19	Va. Tech	4-8	L+	Columb		
5/21	Fla. State 1	-9 L*	Tallahassee	* – Exh	nibition					
5/26	James Madison 3	-2 W+	Coral Gables	+ – Me	etro Conference	Tourname	ent			
5/27	Georgia Tech 6	-7 L+	Coral Gables							
5/28	e	-1 W+	Coral Gables							
5/29		-0 W+	Coral Gables							
5/29	0	10 L+	Coral Gables							
	etro Conference Tourn									
	A A Atlantic Pagion 7			I						

I

		33-25, Runs 339	9, Opp. 2	295)	
		June Raines			
Site	Date	Opponent	Score	WLT	Site
cksonville	2/15	Jacksonville	3-5	L	Jacksonville
Columbia	2/17	Campbell	13-5	W	Columbia
Columbia	2/20	Baptist	1-0	W	Columbia
Columbia	2/23	Northwestern	0-4	L#	Columbia
Greenville	2/24	Northwestern	8-5	W	Columbia
attiesburg	2/25	Northwestern	9-2	W	Columbia
Mobile	2/28	Erskine	9-4	W	Columbia
Mobile	3/2	Alabama	4-6	L	Tampa
uscaloosa	3/3	South Florida	4-5	L	Tampa
Columbia	3/4	W. Michigan	4-9	L W	Tampa
Columbia harleston	3/7 3/9	Baptist Sou. Miss.	9-8 (8) 3-4	L L	Charleston Columbia
Rock Hill	3/10	Sou. Miss.	5-4 5-1	W	Columbia
Columbia	3/10	Sou. Miss.	5-4	W	Columbia
		Wichita State	5-4 5-3	W	Columbia
Columbia Columbia	3/13 3/14	Wichita State		L L	Columbia
		Wichita State	4-6	L	Columbia
Columbia Columbia	3/15 3/18	Tulane		W	New Orleans
	3/18		5-3 (7)	W	New Orleans
Columbia		Ga. Southern	4-2 (7)	W	
Columbia	3/19 3/20	Ga. Southern Ga. Southern	10-4 10-14	w L	Columbia Columbia
Columbia Columbia	3/20	NC Charlotte	10-14 16-4	W	Columbia
	3/21	Jacksonville	7-12	L L	Columbia
Columbia	3/30	Kent State	1-2 (7)	L	Columbia
Conway Columbia	3/30	Kent State	5-3 (7)	W	Columbia
Clemson	3/30	Clemson	0-6	L L	Greenville
Clemson	4/1		-6 (11)	L	Clemson
Clemson	4/1	Clemson	0-9	L	Clemson
Columbia	4/3	The Citadel	13-12	W	Columbia
Columbia	4/4	Cola. Mets	13-12	*	Columbia
Columbia	4/5	NC Charlotte	5-7	L	Charlotte
lincinnati	4/7	Cincinnati	5-4	W	Columbia
lincinnati	4/7	Cincinnati	8-5	W	Columbia
Columbia	4/8	Cincinnati	4-6	L	Columbia
Columbia	4/10	The Citadel	5-3	Ŵ	Charleston
Columbia	4/11	Baptist	8-0	W	Columbia
lacksburg	4/12	Clemson	21-2	W	Columbia
lacksburg	4/13	Va. Tech	5-8	L	Columbia
lacksburg	4/14	Va. Tech	6-0	Ŵ	Columbia
Columbia	4/15	Va. Tech	3-8	L	Columbia
Columbia	4/16	Campbell	16-10	Ŵ	Columbia
Columbia	4/17	Georgia Tech	1-0	W	Columbia
Columbia	4/18	Georgia Tech	10-5	W	Columbia
Columbia	4/20	Fla. State	6-9	L	Tallahassee
Columbia	4/21	Fla. State	6-5	W	Tallahassee
harleston	4/22	Fla. State	3-6	L	Tallahassee
Columbia	4/24	Winthrop	7-1	W	Columbia
Columbia	4/25	Coastal Caro.	1-12	L	Columbia
Columbia	4/28	Memphis St.	7-1 (7)	W	Memphis
Columbia	4/28	Memphis St. 1		W	Memphis
Atlanta	5/6	Clemson	5-4 (9)	W	Columbia
Columbia	5/6	Clemson	7-3 (7)	W	Columbia
Columbia	5/10	Georgia Tech		W	Atlanta
tatesboro	5/10	Georgia Tech 1		L	Atlanta
tatesboro	5/12	Ga. Southern	9-5	W	Statesboro
Columbia	5/13	Ga. Southern	5-12	L	Statesboro
Columbia	5/16	Cincinnati	2-6	L+	Hattiesburg
Columbia	5/17	Louisville	3-2	W+	Hattiesburg
	5/18	Va. Tech	1-2	L+	Hattiesburg
	* – Exh	ibition			U
			-		

+ – Metro Conference Tournament

+ – NCAA Atlantic Region Tournament

Gammerk Basekall

YEAR-BY-YEAR RESULTS

1991 (40-22, Runs 432, Op	5. 317)		1992 (42-22, 13-11 SEC; Runs 531, Opp. 323)					1993 (39-20-1, 15-10-1 SEC ; Runs 433, Opp. 270)			
	June Raines				: June Raines			-	Coach	: June Raines		
Date	Opponent Scor			Date	Opponent	Score	WLT	Site	Date	Opponent Score	WLT	Site
2/9	Jacksonville 7-		Jacksonville	2/13	W. Carolina	3-2	W W	Columbia	2/13	Chas. So. 5-2	W	Charleston
2/15 2/16	Charleston 13- Chas. So. 10-		Columbia Charleston	2/15 2/16	Chas. So. Charleston	15-7 24-3	W	Charleston Columbia	2/17 2/18	Coastal Caro.6-7 (12) Ga. Southern 9-1	L W	Conway Columbia
2/10	Newberry 4-		Columbia	2/10	Winthrop	12-5	W	Columbia	2/18	Chas. So. 14-1	W	Columbia
2/20	Winthrop 7-		Columbia	2/22	Chas. So.	13-2	W	Columbia	2/20	Campbell 14-6	W	Columbia
2/23	Chas. So. 13-		Columbia	2/26	Ga. Southern	3-2	W	Columbia	2/22	Ga. Southern 15-2	W	Statesboro
2/24	Wofford 7-		Columbia	2/26	Ga. Southern	2-5	L	Columbia	2/24	Jacksonville 2-1	W	Columbia
2/26	Ga. Southern 13-		Columbia	2/27	Ga. Southern	6-2	W	Statesboro	2/27	Coastal Caro. 7-2	W	Columbia
2/27	Ga. Southern 2-		Columbia	2/29	Coastal Caro.	5-3	W	Conway	2/28	Winthrop 5-6	L	Rock Hill
2/28	NC Charlotte 8-		Columbia	3/1	Ga. Southern	7-13	L	Statesboro	3/5	Charleston 5-10	L	Columbia
3/1 3/2	NC Charlotte 7-8 (1 Charleston 10-	,	Charlotte Columbia	3/2 3/4	Campbell NC Charlotte	14-3 2 1-2	W L	Columbia Charlotte	3/6 3/7	James Madison 11-2 James Madison 10-1	W W	Columbia Columbia
3/4	Georgia 3-		Athens	3/5	NC Charlotte		W	Columbia	3/9	The Citadel 5-12	Ľ	Columbia
3/5	Coastal Caro. 15-		Columbia	3/7	Richmond	11-7	W	Columbia	3/10	App. State 13-1	Ŵ	Columbia
3/6	Augusta 5-		Columbia	3/8	Richmond	8-4	W	Columbia	3/11	Va. Tech 5-6	L	Columbia
3/9	New Orleans 5-0 (7	') W	Columbia	3/9	Kansas	10-8	W	Jacksonville	3/12	Va. Tech 13-2 (8)	W	Columbia
3/9	New Orleans 11-3 (7		Columbia	3/11	Jacksonville	8-5 (7)	W	Jacksonville	3/15	Yale 10-3	W	Columbia
3/10	New Orleans 9-		Columbia	3/11	Jacksonville	3-8	L	Jacksonville	3/16	The Citadel 7-0	W	Charleston
3/11	Ga. Southern 8-		Statesboro	3/12	U	14-2 (8)	W	Jacksonville	3/17	Geo. Wash. 12-1	W	Columbia
3/12	Ga. Southern 9-		Statesboro	3/15	Charleston	19-2	W	Columbia	3/18	Geo. Wash. 5-4 (10)	W	Columbia
3/15	S. Mississippi 7-		Hattiesburg	3/17	West Virginia		W W	Columbia Columbia	3/20	NC Charlotte 9-2	W W	Columbia
3/16 3/17	S. Mississippi 3- S. Mississippi 17-		Hattiesburg Hattiesburg	3/18 3/19	West Virginia West Virginia		W	Columbia Columbia	3/21 3/22	NC Charlotte 11-3 Towson State 22-5	W	Charlotte Columbia
3/19	Louisville 21-		Columbia	3/21	LSU	1-4@	L#	Columbia	3/24	Winthrop 14-0	W	Columbia
3/19	Louisville 2-1 (7		Columbia	3/21	LSU	1-3 (9)	L#	Columbia	3/27	LSU 3-10	L#	Baton Rouge
3/20	Louisville 4-	·	Columbia	3/22	LSU	0-5	L#	Columbia	3/27	LSU 1-6 (7)	L#	Baton Rouge
3/21	Ohio U. 10-	8 W	Columbia	3/26	Clemson	8-6	W	Columbia	3/28	LSU 9-9 (10)	T#	Baton Rouge
3/22	Clemson 12-		Columbia	3/28	Arkansas	3-8	L#	Fayetteville	3/30	Ga. Southern 16-7	W	Columbia
3/23	Clemson 11-1		Columbia	3/28	Arkansas	2-7 (7)	L#	Fayetteville	4/3	Arkansas 18-11	W#	Columbia
3/24	Clemson 3-		Columbia	3/29	Arkansas	20-11	W#	Fayetteville	4/3	Arkansas 8-1 (7)	W#	Columbia
3/26	Georgia 1-		Columbia	4/1	Coastal Caro.	4-1	W	Columbia	4/4	Arkansas 5-3	W#	Columbia
3/28 3/30	Clemson 5- Cincinnati 8-1		Clemson Cincinnati	4/2 4/4	The Citadel Auburn	32-5 1-4	W L#	Columbia Auburn	4/6 4/7	Clemson 3-17 Clemson 8-9	L L	Clemson Columbia
3/31	Cincinnati 1-2 (7		Cincinnati	4/4	Auburn	2-3 (8)	L# L#	Auburn	4/10	Auburn 6-5	W#	Columbia
3/31	Cincinnati 9-	·	Cincinnati	4/5	Auburn	0-6	L#	Auburn	4/10	Auburn 5-4 (7)	W#	Columbia
4/2	Georgia Tech 4-		Columbia	4/8	Clemson	3-5	L	Clemson	4/11	Auburn 7-1	W#	Columbia
4/4	Clemson 1-1		Clemson	4/9	The Citadel	1-0	W	Charleston	4/14	Ga. Southern 1-0	W	Statesboro
4/5	Fla. State 2-		Columbia	4/11	Georgia	4-5	L#	Columbia	4/17	Georgia 2-5	L#	Athens
4/6	Fla. State 3-		Columbia	4/11	Georgia	8-3 (7)	W#	Columbia	4/17	Georgia 4-1 (7)	W#	Athens
4/7	Fla. State 9-		Columbia	4/12	Georgia	16-12	W#	Columbia	4/18	Georgia 8-0	W#	Athens
4/9	The Citadel 11-		Charleston	4/14	Winthrop	5-6	L W/#	Columbia	4/21	Clemson 7-8 (11)	L W#	Clemson
4/10 4/12	Campbell 8- Va. Tech 3-		Columbia Blacksburg	4/18 4/18	Vanderbilt Vanderbilt	21-1 7-5 (7)	W# W#	Nashville Nashville	4/24 4/24	Vanderbilt 6-1 Vanderbilt 4-0 (7)	W# W#	Columbia Columbia
4/14	Va. Tech 13-4 (7		Blacksburg	4/19		18-7 (8)	W#	Nashville	4/25	Vanderbilt 7-8	L#	Columbia
4/14	Va. Tech 5-6 (7	,	Blacksburg	4/21	Clemson	9-10	L	Clemson	4/27	Furman 9-2	W	Columbia
4/16	Wichita State 6-1	,	Wichita	4/23	Winthrop	10-3	W	Fort Mill	5/1	Tennessee 3-9	L#	Knoxville
4/18	Wichita State 2-1	6 L	Wichita	4/25	Tennessee	12-18	L#	Columbia	5/1	Tennessee 4-3 (7)	W#	Knoxville
4/22	The Citadel 1-		Columbia	4/25	Tennessee	6-5 (7)	W#	Columbia	5/2	Tennessee 3-5	L#	Knoxville
4/23	Georgia Tech 7-		Atlanta	4/26	Tennessee	14-3	W#	Columbia	5/8	Florida 0-5	L#	Columbia
4/25	Clemson 6-		Clemson	5/2	Florida	4-2	W#	Gainesville	5/8	Florida 11-7 (7)	W#	Columbia
4/28	Memphis St. 3-1 (8		Columbia	5/2	Florida	4-3 (7)	W#	Gainesville	5/9	Florida 7-1	W#	Columbia Columbia
4/28 5/8	Memphis St. 4-0 (7 Jacksonville 6-		Columbia Columbia	5/3 5/9	Florida Kentucky	7-10 11-4	L# W#	Gainesville Columbia	5/13 5/15	Clemson 8-5 Kentucky 3-1	W W#	Lexington
5/9	Coastal Caro. 4-		Conway	5/9	Kentucky	4-3 (7)	W#	Columbia	5/15	Kentucky 2-4 (7)	L#	Lexington
5/11	Tulane 4-		Columbia	5/10	Kentucky	16-5	W#	Columbia	5/16	Kentucky 10-8	W#	Lexington
5/11	Tulane 6-4 (7		Columbia	5/13	Arkansas	6-8	L*	New Orleans	5/20	Georgia 1-3	L*	Columbia
5/12	Tulane 1-	3 L	Columbia	5/14	Vanderbilt	14-1	W*	New Orleans	5/21	Vanderbilt 7-11	L*	Columbia
5/15	Va. Tech 17-		Salem	5/15	Arkansas	9-5	W*	New Orleans	5/27	E. Carolina 6-5	W+	Atlanta
5/16	Fla. State 0-1		Salem	5/16	Florida	11-4	W*	New Orleans	5/28	Wichita State 2-3	L+	Atlanta
5/17	Louisville 7-		Salem	5/17	LSU	3-6	L*	New Orleans	5/29	Georgia Tech 0-12	L+	Atlanta
5/18	S. Mississippi 10-		Salem	5/22	Notre Dame	5-1	W+	Coral Gables		utheastern Conference Ga		
5/18 * Me	Fla. State 9-10 (10		Salem	5/23	N.C. State Miami (Ela.)	9-6 2.17	W+	Coral Gables		C Eastern Division Tourn		
- ivie	tro Conference Tourna	ment		5/24 5/25	Miami (Fla.) Notre Dame	2-17 2-11	L+ L+	Coral Gables Coral Gables	+ - 190	CAA Atlantic Region Tour	nament	
					rst Southeastern				1			
				-	1theastern Confe				1			

– Southeastern Conference Game

* – SEC Tournament

+ – NCAA Atlantic Region Tournament



ILAI								SUMILIE SOUSIUM				
1994 (3	35-23, 11-15 SEC; Runs	379, O	pp. 302)	1995 (32-25, 12-14 SEC; Runs 338, Opp. 335)				1996 (25-28, 13-17 SEC; Runs 402, Opp. 372)				
	June Raines				: June Raines		•		une Raines			
Date	Opponent Score	WLT	Site	Date	Opponent Score	WLT	Site	Date	Opponent S	core	WLT	Site
2/12	Chas. So. 11-5	W	Columbia	2/10	Va. Military 6-2	W	Charleston	2/10	Charleston	13-4	W	Columbia
2/13	NC Wilmington 3-0	W	Columbia	2/12	The Citadel 5-9	L	Charleston		Winthrop	3-4	L	Rock Hill
2/15	Ga. Southern 13-5	W	Columbia	2/19	Charleston 3-1	W	Columbia		NC Charlotte 1		W	Columbia
2/16	The Citadel 8-0	W	Charleston	2/20	Chas. So. 2-4	L	Columbia		Florida Int.	8-3	W	Jacksonville
2/19	Chas. So. 10-6	W	Charleston	2/21	The Citadel 7-3	W	Columbia		·	1-10	L	Jacksonville
2/20	Charleston 5-1	W	Columbia	2/24	Northwestern 5-13	L	Columbia	1	Florida Int. 6-2		L	Jacksonville
2/22	The Citadel 15-2	W	Columbia	2/25	Richmond 2-4 (10)	L	Columbia		Jacksonville	8-4	W	Jacksonville
2/25	Illinois 10-3	W	Columbia	2/26	Coastal Caro. 5-8	L	Columbia		Ga. Southern	6-7	L	Statesboro
2/26	Illinois 16-7	W	Columbia	3/2	UNC Charlotte 4-7	L	Charlotte		Richmond	8-2	W	Columbia
2/27	Illinois 6-0	W	Columbia	3/4	East Carolina 8-4	W	Wilmington		Richmond	5-4	W	Columbia
2/28	Chas. So. 3-2	W	Columbia	3/5	Geo. Mason 13-7	W	Wilmington			12-7	W	Columbia
3/3	Ga. Southern10-7 (7)	W	Statesboro	3/6	NC Wilmington 6-0	W	Wilmington		Ga. Southern	5-9	L	Columbia
3/3	Ga. Southern7-11 (7)	L W	Statesboro	3/7	The Citadel 3-1	W W	Charleston			7-11	W	Columbia
3/5 3/6	Wright State 10-4 Wright State 8-6	W	Columbia Columbia	3/8	NC Charlotte 5-3 Duquesne 16-10	w	Columbia Columbia	1	Chas. So. Auburn 10-11	1-2	L L#	Charleston
3/6	Wright State 8-6 Radford 10-1	W	Columbia Columbia	3/10 3/11	Duquesne 16-10 Duquesne 8-0 (7)	W	Columbia Columbia			(10) 10-9	L# W#	Auburn Auburn
3/8	Radford 1-4	w L	Columbia	3/11	Duquesne $8-0(7)$ Duquesne $9-1(7)$	w	Columbia			8-15	w# L#	Auburn
3/10	Ga. Southern 5-10	L	Columbia	3/13	Liberty 10-11	L	Columbia			13-5	WL#	Columbia
3/10	NC Charlotte5-6 (11)	L	Charlotte	3/13	Chas. So. 2-0	W	Charleston			17-1	W#	Oxford
3/12	NC Charlotte 14-2	W	Columbia	3/15	Furman 6-5	W	Columbia	1		7-11	W#	Oxford
3/13	Charleston 6-3	w	Columbia	3/17	Butler 9-1	W	Columbia	1		2-12	W#	Oxford
3/15	W. Carolina 2-9	L	Columbia	3/18	Butler 21-5	w	Columbia		The Citadel	4-1	W	Charleston
3/16	Clemson 7-4	W	Clemson	3/20	Ohio 6-1	W	Columbia		Mississippi St.	5-2	W#	Columbia
3/19	Morehead State 13-4	W	Columbia	3/22	The Citadel 10-4	W	Columbia	1	* *	5-17	L#	Columbia
3/20	Morehead State7-6 (10)		Columbia	3/24	Alabama 2-9	L#	Tuscaloosa		Mississippi St.6-5		W#	Columbia
3/22	Winthrop 3-2	W	Columbia	3/25	Alabama 12-5	W#	Tuscaloosa		Arkansas	1-8	L#	Fayetteville
3/23	The Citadel 2-3	L	Charleston	3/26	Alabama 4-5	L#	Tuscaloosa	1	Arkansas	1-2	L#	Fayetteville
3/25	Alabama 4-8	L#	Columbia	3/28	Clemson 4-2	W	Columbia			13-2	W#	Fayetteville
3/26	Alabama 10-0	W#	Columbia	3/31	Ole Miss 1-5	L#	Columbia		Clemson	2-4	L	Ćolumbia
3/27	Alabama 3-2	W#	Columbia	4/1	Ole Miss 6-5	W#	Columbia		LSU	2-15	L#	Columbia
3/30	The Citadel 9-8 (11)	W	Columbia	4/2	Ole Miss 3-20	L#	Columbia	4/7	LSU 2-(0 (7)	W#	Columbia
4/1	Mississippi 4-7	L#	Oxford	4/4	at Clemson 2-7	L	Clemson	4/7	LSU 2-4	4 (7)	L#	Columbia
4/2	Mississippi 1-12	L#	Oxford	4/7	Mississippi St. 6-1	W#	Columbia	4/9	Charleston	17-2	W	Columbia
4/3	Mississippi 5-2	W#	Oxford	4/8	Mississippi St. 2-3	L#	Columbia	4/10	Clemson	0-11	L	Clemson
4/6	Clemson 2-7	L	Columbia	4/9	Mississippi St. 7-3	W#	Columbia	4/12	Georgia	11-1	W#	Columbia
4/8	Mississippi St. 5-0	W#	Starkville	4/12	Clemson 1-11	L	Clemson	4/13	Georgia	2-7	L#	Columbia
4/9	Mississippi St. 4-6	L#	Starkville	4/14	Georgia 0-7	L#	Athens		Georgia 1	5-14	W#	Columbia
4/10	Mississippi St. 7-2	W#	Starkville	4/15	Georgia 8-2	W#	Athens		Clemson	0-8	L	Clemson
4/13	Clemson 5-4 (17)	W	Columbia	4/16	Georgia 8-9	L#	Athens			6-10	L#	Nashville
4/15	Georgia 7-8	L#	Columbia	4/18	Ga. Southern 9-4	W	Statesboro			0-16	L#	Nashville
4/16	Georgia 24-12	W#	Columbia	4/19	Ga. Southern 3-0	W	Columbia			(12)	W#	Nashville
4/17	Georgia 4-8	L#	Columbia	4/21	Vanderbilt 4-3	W#	Columbia		Clemson	5-7	L	Columbia
4/20	Clemson 4-3	W	Clemson	4/22	Vanderbilt 9-2	W#	Columbia			3-10	L#	Columbia
4/23	Vanderbilt 8-6	W#	Nashville	4/23	Vanderbilt 0-3	L#	Columbia			1-10	W#	Columbia
4/23	Vanderbilt 16-6	W#	Nashville	4/26	Clemson 6-18	L	Columbia		Tennessee	3-2	W#	Columbia
4/24	Vanderbilt 9-7	W#	Nashville	4/28	Tennessee 12-6 (10)	W#	Knoxville			(12)	W	Columbia
4/26	Winthrop 3-5	L T#	Fort Mill	4/29	Tennessee 7-15	L#	Knoxville		Florida	4-7	L#	Columbia
4/29	Tennessee 0-15	L#	Columbia	4/30	Tennessee 1-5	L#	Knoxville			2-12	L#	Columbia Columbia
4/30 5/1	Tennessee 1-9	L# L#	Columbia Columbia	5/5	Florida 7-5 Florida 7-5	W# W#	Columbia	1		6-13 4-12	L# L	Kannapolis
	Tennessee 3-10			5/6			Columbia					•
5/6 5/7	Florida 3-5 Florida 5-6 (10)	L# L#	Gainesville Gainesville	5/7 5/10	Florida 8-7 Winthrop 1-13	W# L	Columbia Columbia	1	Kentucky Kentucky	3-8 1-6	L# L#	Lexington Lexington
5/8	Florida 5-6 (10) Florida 6-3 (15)	L# W#	Gainesville	5/10	Kentucky 4-3 (10)	L W#	Lexington		Kentucky Kentucky	1-6 2-4	L# L#	Lexington
5/8 5/13	Kentucky 0-2	W# L#	Columbia	5/12	Kentucky 4-5 (10) Kentucky 10-12	W# L#	Lexington		Kentucky leastern Conferen			Lexington
5/15	Kentucky 0-2 Kentucky 9-8	W#	Columbia	5/15	Kentucky 10-12 Kentucky 11-22	L# L#	Lexington	π = 30uth	Concretion Conterent	ice Gall	iii.	
5/14	Kentucky 2-4	L#	Columbia	5/14	Kentucky 2-6	L# L*	Knoxville					
5/19	Kentucky 2-4 Kentucky 5-6	L# L*	Lexington	5/19	Tennessee 0-8	L*	Knoxville					
5/20	Tennessee 1-8	L*	Lexington		utheastern Conference Ga							
	itheastern Conference Gai		B.o		C Eastern Division Tourn							
	C Eastern Division Tourna							•				

– Southeastern Conference Game
 * – SEC Eastern Division Tournament

Gammerk Basekall

YEAR-BY-YEAR RESULTS

	analiter or	enan	nine -							1999 (35-23, 15-15 SEC; Runs 404, Opp. 313)				
	(33-24, 13-17 SI h: Ray Tanner	EC; Run	s 605, O	pp. 425)	1998 (44-18, 19-10 SEC; Runs 520, Opp. 360) Coach: Ray Tanner					35-23, 15-15 S Ray Tanner	EC; Runs	404, O _f	op. 313)	
Date	Opponent	Score	WLT	Site	Date	Opponent	Score	WLT	Site	Date	Opponent	Score	WLT	Site
2/7	Charleston	9-8	W	Columbia	2/7	Charleston	6-7	L	Columbia	2/6	Charleston	5-4	W	Columbia
2/8	Charleston	12-0	W	Columbia	2/8	Charleston	10-5	W	Columbia	2/7	Charleston	5-4	W	Columbia
2/9	Charleston	25-8	W	Columbia	2/11	Davidson	13-4	W	Columbia	2/13	Davidson	14-0	W	Columbia
2/12	Davidson	22-1	W	Columbia	2/11	W. Carolina	11-5	w	Charleston	2/15	Davidson	15-1	W	Columbia
			W											
2/15	East Tenn. St.			Charleston	2/14	Old Domini		L	Charleston	2/19	Old Dominic		L	Charleston
2/16	The Citadel 4		W	Charleston	2/15	The Citadel	8-3	W	Charleston	2/20	Richmond	4-5	L	Charleston
2/19	Chas. So.	1-2	L	Columbia	2/18	W. Carolina	3-0	W	Columbia	2/21	The Citadel	9-4	W	Charleston
2/21	Kent	6-8	L	Columbia	2/20	Cleveland St		W	Columbia	2/25	Ch. Southern		L	Columbia
2/22	Kent	15-8	W	Columbia	2/21	Cleveland St	. 15-2	W	Columbia	2/26	Geo. Washing	gton 6-0	W	Columbia
2/23	Kent	21-4	W	Columbia	2/22	Cleveland St	. 10-1(7)	W	Columbia	2/27	Geo. Washing	gton 9-2	W	Columbia
2/27	Ga. Southern	16-6	W	Stateboro	2/25	Chas. So.	5-2	W	Columbia	2/28	Geo. Washing	gton15-10	W	Columbia
2/28	West Virginia	8-11(8)	L	Columbia	2/27	Marshall	4-3	W	Columbia	3/3	Wofford	13-3	W	Columbia
3/1	West Virginia	8-3	W	Columbia	2/28	Marshall	8-7	W	Columbia	3/5	Duquesne	7-4	W	Columbia
3/2	West Virginia		W	Columbia	3/1	Marshall	8-5	W	Columbia	3/6	Duquesne	7-4	W	Columbia
3/4	Va. Military	16-6	W	Columbia	3/3	Va. Military	14-11	W	Columbia	3/7	Duquesne	14-6	W	Columbia
3/5	Va. Military	18-4	w	Columbia	3/4	Va. Military	8-5	w	Columbia	3/9	Radford	3-2	w	Columbia
3/7	Auburn	17-3	W#	Columbia	3/6	Arkansas	1-11	L#	Fayetteville	3/10	Radford	2-3	Ľ	Columbia
3/8	Auburn	6-10	L#	Columbia	3/8	Arkansas	16-17	L#	Fayetteville	3/12	Ole Miss	5-3	W#	Columbia
3/9	Auburn	6-21	L#	Columbia	3/11	Geo. Mason	6-3	W	Columbia	3/13	Ole Miss	8-2	W#	Columbia
3/12	Ga. Southern	10-9	W	Columbia	3/13	Tennessee	9-8	W#	Columbia	3/14	Ole Miss	7-9	W#	Columbia
3/14	Mississippi	10-2	W#	Columbia	3/14	Tennessee	4-7	L#	Columbia	3/17	Elon	7-5	W	Columbia
3/15	Mississippi	13-6	W#	Columbia	3/15	Tennessee	4-3	W#	Columbia	3/19	Mississippi St	ate 0-13	L#	Starkville
3/16	Mississippi	16-4	W#	Columbia	3/17	Charleston	22-8	W	Columbia	3/20	Mississippi St	ate 4-3	W#	Starkville
3/19	W. Carolina	30-12	W	Columbia	3/18	Wofford	13-5	W	Columbia	3/21	Mississippi St	ate 6-7	L#	Starkville
3/21	Mississippi St.	. 3-6	L#	Starkville	3/20	Alabama	3-1	W#	Columbia	3/23	Winthrop	8-5	W	Rock Hill
3/22	Mississippi St.		W#	Starkville	3/21	Alabama	0-11	L#	Columbia	3/26	Vanderbilt	15-8	W#	Columbia
3/23	Mississippi St.		L#	Starkville	3/22	Alabama 11		W#	Columbia	3/27	Vanderbilt	12-2	W#	Columbia
3/26	The Citadel	3-5	L	Columbia	3/24	Georgia State		W	Columbia	3/28	Vanderbilt	3-2	W#	Columbia
3/28	Arkansas	8-11	L#	Columbia	3/25	Georgia State		W	Columbia	4/2	Alabama	8-13	L#	Tuscaloosa
3/29	Arkansas	14-9	W#	Columbia	3/27	Auburn	6-2	W#	Auburn	4/3	Alabama	5-14	L#	Tuscaloosa
3/30			L#		3/28	Auburn	0-2 7-6	W#	Auburn	4/3		12-4	W#	Tuscaloosa
	Arkansas	7-30		Columbia							Alabama			
4/2	Clemson	11-3	W	Clemson	3/29		11-6 (10)	W#	Auburn	4/7	The Citadel		W	Columbia
4/4	LSU	8-9	L#	Baton Rouge	4/1	Clemson	4-6	L	Columbia	4/9	Georgia	1-8	L#	Athens
4/5	LSU	8-7	W#	Baton Rouge	4/3	Ole Miss	10-8	W#	Oxford	4/10	Georgia	5-10	L#	Athens
4/6	LSU 1	0-11(7)	L#	Baton Rouge	4/4	Ole Miss	4-2	W#	Oxford	4/11	Georgia	9-7	W#	Athens
4/9	Clemson	1-15	L	Columbia	4/5	Ole Miss	9-7	W#	Oxford	4/14	Clemson	7-8	L	Columbia
4/11	Georgia	14-10	W#	Athens	4/8	Furman	8-2	W	Columbia	4/16	Auburn	5-4	W#	Columbia
4/12	Georgia	5-17	L#	Athens	4/10	Georgia	14-4	W#	Columbia	4/17	Auburn	11-6	W#	Columbia
4/13	Georgia	6-4	W#	Athens	4/11	Georgia	1-3	L#	Columbia	4/18	Auburn	2-1	W#	Columbia
4/15	Wofford	16-4	W	Columbia	4/12	Georgia	8-2	W#	Columbia	4/20	Furman	4-2	W	Columbia
4/16	Clemson	9-12	L	Clemson	4/14	The Citadel	4-8	L	Columbia	4/21	Clemson	4-5	L	Clemson
4/18	Vanderbilt	9-15	L#	Columbia	4/15	Wofford	15-1	Ŵ	Spartanburg	4/23	Florida	15-14	W#	Gainesville
4/19	Vanderbilt	7-5	W#	Columbia	4/17	Florida	1.7	L#	Columbia	4/24	Florida	4-8	L#	Gainesville
4/20		10-9	W#		4/18	Florida	17-2	W#	Columbia	4/25		4-8 4-5	L# L#	Gainesville
	Vanderbilt			Columbia							Florida			
4/21	Wofford	12-1	W	Columbia	4/19	Florida	9-3	W#	Columbia	4/27	Charleston	12-7	W	Columbia
4/23	Clemson	38-16	W	Columbia	4/24	Vanderbilt	20-4	W#	Nashville	4/28	App. State	12-3	W	Hickory
4/25	Florida	5-8	L#	Gainesville	4/25	Vandrbilt	4-3	W#	Nashville	5/1	Kentucky 10		L#	Columbia
4/26	Florida	1-5	L#	Gainesville	4/26	Vanderbilt	14-5	W#	Nashville	5/2	Kentucky	4-5 (7)	L#	Columbia
4/27	Florida	1-2	L#	Gainesville	5/1	Mississippi S	t. 0-16	L#	Columbia	5/2	Kentucky	4-7 (7)	L#	Columbia
5/3	Tennessee	3-7	L#	Knoxville	5/2	Mississippi S	t 4-10	L#	Columbia	5/8	Tennessee	3-2	W#	Knoxville
5/3	Tennessee	7-10	L#	Knoxville	5/3	Mississippi S	t 6-2 (8)	W#	Columbia	5/8	Tennessee	3-4	L#	Knoxville
5/4	Tennessee	12-3	W#	Knoxville	5/6	Presbyterian	5-4	W	Columbia	5/9	Tennessee	5-4 (14)	W#	Knoxville
5/6	Furman	10-5	W	Columbia	5/6	Chas. So.	4-0	W	Columbia	5/11	Duke	11-6	W	Columbia
5/9	Kentucky	5-7	L#	Columbia	5/8		7-8 (11)	L#	Lexington	5/14	Arkansas	2-8	L#	Columbia
5/10	Kentucky	12-5	W#	Columbia	5/9	Kentucky 14		L#	Lexington	5/15	Arkansas	16-6	W#	Columbia
5/11	Kentucky	0-5	L#	Columbia	5/10	Kentucky	17-6	W#	Lexington	5/16	Arkansas	5-13	L#	Columbia
5/14			L# L*						ç					
	Mississippi St.			Columbus	5/13	Mississippi S		L* 1 *	Hoover	5/19	Mississippi St			Hoover
	outheastern Confer			C	5/14	Louisiana St.		L*	Hoover	5/20	Ole Miss	0-2	L*	Hoover
^ – Se	outheastern Confe	erence Tou	irnamen	t Game	5/21	Florida Int.	21-9	W+	Coral Gables		outheastern Con			<i></i>
					5/22	Texas Tech	9-8	W+	Coral Gables	*-So	utheastern Con	terence To	urnamen	t Game
					5/23	Miami (Fla.)		L+	Coral Gables	1				
					5/24	North Caroli		L+	Coral Gables	1				
					# -Sou	theastern Conf	erence Gar	ne		1				

-Southeastern Conference Game
 * - Southeastern Conference Tournament Game
 +--NCCA Atlantic I Region Tournament



										Carliele		
2000 (5	6-10, 25-5 SEC; Runs	537, Op	p. 276)	2001 (49-20, 17-13 SEC; Runs 484, Opp. 273)					2002 (57-18, 21-8 SEC; Runs	584, Op	p. 371)
	Ray Tanner	-	-		Ray Tanner		-	-		: Ray Tanner	-	-
Date	Opponent Score	WLT	Site	Date	Opponent	Score	WLT	Site	Date	Opponent Score	WLT	Site
2/4	Charleston So. 13-5	W	Columbia	2/3	Wofford	9-0	W	Columbia	2/8	Charleston So. 11-3	W	Columbia
2/5 2/11	Charleston So. 10-2 Old Dominion 3-1	W W	Columbia Charleston	2/4 2/6	Wofford C. Carolina	8-0 8-5	W W	Columbia Columbia	2/9 2/10	Charleston So. 19-1 Charleston So. 3-2	W W	Columbia Columbia
2/11 2/12	East Carolina 12-1	W	Charleston	2/0	Va. Comm.	8-3 7-2	w	Charleston	2/10	East Tenn. St. 14-2	W	Columbia
2/12	The Citadel 4-2	W	Charleston	2/10	Richmond	4-2	W	Charleston	2/15	East Tenn. St. 7-4	w	Columbia
2/13	Delaware State 19-0	w	Columbia	2/10	Old Dominion		W	Charleston	2/10	East Tenn. St. 14-5	w	Columbia
2/19	Delaware State 16-1	W	Columbia	2/16	Delaware St.	10-0	W	Columbia	2/22	Va. Comm. 5-3	W	Myrtle Beach
2/20	Delaware State 9-1	W	Columbia	2/17	Delaware St.	7-2	W	Columbia	2/23	Georgia Tech 8-3	W	Myrtle Beach
2/22	Campbell 10-2	W	Columbia	2/18	Delaware St.	12-2	W	Columbia	2/24	C. Carolina 11-2	W	Myrtle Beach
2/25	Charleston 4-0	W	Columbia	2/23	George Mason		W	Columbia	3/2	Clemson 7-9	L	Columbia
2/26	Charleston 5-2	W	Columbia	2/24	George Mason		W	Columbia	3/3	Clemson 10-11 (1		Clemson
2/27	Charleston 10-3	W	Columbia	2/25	George Mason		W	Columbia	3/5	UNC Asheville 10-4	W	Columbia
3/3	Radford 8-4	W	Columbia	3/3	Clemson	21-8	W	Clemson	3/6	William & Mary 6-5	W	Columbia
3/4	Radford 7-4	W	Columbia	3/4	Clemson	4-7	L	Columbia	3/8	Seton Hall 5-1	W	Columbia
3/5 3/8	Radford 13-1 Furman 13-2	W W	Columbia Columbia	3/7 3/9	Furman	4-5 16-5	L W#	Columbia Columbia	3/9 3/10	Seton Hall 6-2	W W	Columbia Columbia
3/8	Furman 13-2 Auburn 12-6	W#	Columbia Auburn	3/10	Arkansas Arkansas	7-4	W# W#	Columbia Columbia	3/10	Seton Hall 10-5 Purdue 15-2	W	Columbia
3/10	Auburn 12-0 Auburn 10-9	W# W#	Auburn	3/10	Arkansas	9-3	W# W#	Columbia	3/12	Davidson 15-0	W	Columbia
3/12	Auburn 8-7	W#	Auburn	3/13	Davidson	19-1	W W	Columbia	3/15	Mississippi St. 4-12	L#	Starkville
3/14	UNC-Asheville 3-1	W	Columbia	3/14	Butler	1-0	W	Columbia	3/16	Mississippi St. 5-3	W#	Starkville
3/17	Florida 5-2	W#	Columbia	3/16	Tennessee	6-0	W#	Knoxville	3/17	Mississippi St. 9-6	W#	Starkville
3/18	Florida 7-3	W#	Columbia	3/17	Tennessee	5-2	L#	Knoxville	3/20	Wofford 15-6	W	Columbia
3/19	Florida 8-17	L #	Columbia	3/18	Tennessee	5-3	L#	Knoxville	3/22	Florida 2-1	W#	Columbia
3/22	Wofford 17-2	W	Columbia	3/23	Vanderbilt	4-1	W#	Columbia	3/23	Florida 5-14	L#	Columbia
3/24	LSU 6-8	L#	Baton Rouge	3/24	Vanderbilt	7-1	W#	Columbia	3/24	Florida 6-4	W#	Columbia
3/25	LSU 6-7	L#	Baton Rouge	3/25	Vanderbilt	13-1	W#	Columbia	3/27	The Citadel 1-5	L	Charleston
3/26	LSU 9-7	W#	Baton Rouge	3/27	Coll. of Charles		W	Charleston	3/29	Alabama 6-10 (13		Columbia
3/28	Charleston 4-1	W	Columbia	3/28	Elon	13-2	W	Columbia	3/30	Alabama 9-6	W#	Columbia
3/29	Elon 5-7	L	Columbia	3/30	Alabama	1-12	L#	Tuscaloosa	3/31	Alabama 4-3	W#	Columbia
3/31	Alabama 4-1	W#	Columbia	3/31	Alabama	2-13	L#	Tuscaloosa	4/3	Wofford 11-0	W	Columbia
4/1	Alabama 2-0	W# W#	Columbia	4/1 4/4	Alabama	5-7 8-2	L#	Tuscaloosa	4/5	Arkansas 4-7	L# L#	Fayetteville
4/2 4/5	Alabama 3-1 The Citadel 6-5	W#	Columbia Columbia	4/4	Furman LSU	8-2 3-5	W L#	Greenville Columbia	4/6 4/10	Arkansas 7-8 (15) The Citadel 2-0	L# W	Fayetteville Columbia
4/7	Mississippi St. 1-0	W#	Columbia	4/0	LSU	5-12	L# L#	Columbia	4/10	Vanderbilt 7-5	W#	Nashville
4/8	Mississippi St. 4-3	W#	Columbia	4/8	LSU	4-2	W#	Columbia	4/12	Vanderbilt 10-1	W#	Nashville
4/9	Mississippi St.7-6 (11)	W#	Columbia	4/10	The Citadel	12-7	W	Charleston	4/14	Vanderbilt 20-13	W#	Nashville
4/12	Clemson 6-3	W	Clemson	4/11	The Citadel	4-2	W	Columbia	4/17	Clemson 8-6	W	Clemson
4/14	Vanderbilt 14-5	W#	Nashville	4/13	Mississippi St.	6-2	W#	Starkville	4/19	LSU 8-9	L#	Columbia
4/15	Vanderbilt 2-1	W#	Nashville	4/14	Mississippi St.	3-4	L#	Starkville	4/20	LSU 4-2	W#	Columbia
4/16	Vanderbilt 7-3	W#	Nashville	4/15	Mississippi St.	7-8	L#	Starkville	4/21	LSU 4-3	W#	Columbia
4/18	Davidson 15-0	W	Columbia	4/18	Clemson	9-3	W	Columbia	4/24	Clemson 1-4	L#	Columbia
4/19	Clemson 9-8 (12)	W	Columbia	4/20	Georgia	4-9	L#	Athens	4/26	Kentucky 6-4 (10)	W#	Lexington
4/22	Kentucky 15-5	W #	Lexington	4/21	Georgia	4-5	L#	Athens	4/28	Kentucky 6-4 (7)	W#	Lexington
4/22	Kentucky 11-10 (10)	W#	Lexington	4/22	Georgia	6-0	W#	Athens	4/28	Kentucky 12-6 (7)	W#	Lexington
4/23	Kentucky 18-6	W#	Lexington	4/25	Clemson	2-1	W	Clemson	5/1	Wofford 5-4	W	Spartanburg
4/26	UNC-Asheville 7-3	W W#	Asheville	4/27 4/28	Auburn	10-9	W# W#	Columbia	5/3 5/4	Ole Miss 17-12 Ole Miss 6-4	W# W#	Columbia
4/28 4/29	Georgia 9-5 Georgia 7-5	W# W#	Columbia Columbia	4/28	Auburn Auburn	7-4 3-5	w# L#	Columbia Columbia	5/4 5/5	Ole Miss 6-4 Ole Miss 2-4	W# L#	Columbia Columbia
4/29	Georgia 9-5	W#	Columbia	5/1	Wofford	12-3	W	Spartanburg	5/10	Tennessee 10-6	W#	Columbia
5/5	Arkansas 8-2	W#	Fayetteville	5/2	Charleston So.		W	Columbia	5/11	Tennessee 7-8	L#	Columbia
5/6	Arkansas 10-11	L#	Fayetteville	5/4	Kentucky	11-0	W#	Columbia	5/12	Tennessee 5-3	W#	Columbia
5/7	Arkansas 3-9	L#	Fayetteville	5/5	Kentucky	10-0	W#	Columbia	5/14	Charleston So. 16-4	W	Charleston
5/9	Duke 10-9	W	Durham	5/6	Kentucky	12-3	W#	Columbia	5/15	Furman 14-0	W	Charleston
5/12	Tennessee 14-3	W#	Columbia	5/11	Florida	6-3	W#	Gainesville	5/17	Georgia 11-9	W#	Athens
5/13	Tennessee 9-1	W#	Columbia	5/12	Florida	7-14	L#	Gainesville	5/18	Georgia 12-4	W#	Athens
5/14	Tennessee 11-7	W#	Columbia	5/13	Florida	6-4	W#	Gainesville	5/19	Georgia 4-2	W#	Athens
5/17	Kentucky 4-6	L *	Hoover	5/16	Mississippi St.	1-2	L*	Hoover	5/22	Arkansas 10-1	W*	Hoover
5/18	Auburn 11-4	W*	Hoover	5/17	Auburn	5-4	W*	Hoover	5/23	LSU 3-8	L*	Hoover
5/19	Kentucky 12-5	W*	Hoover	5/18	Georgia	10-2	W*	Hoover	5/24	Arkansas 6-2	W*	Hoover
5/20	Florida 4-12 (8)	L*	Hoover	5/19	Mississippi St.	7-6	W*	Hoover	5/25	LSU 10-8	W*	Hoover
5/26	Liberty 6-4	W\$	Columbia Columbia	5/19	Mississippi St.	0-1	L*	Hoover	5/25	LSU 5-4	W*	Hoover
5/27 5/28	Wake Forest 6-1 Wake Forest 8-4	W\$ W\$	Columbia	5/25 5/26	The Citadel Central Florid	16-0 a 6-8	W\$ L\$	Columbia Columbia	5/26 5/31	Alabama 2-6 Va. Comm. 6-3	L* W\$	Hoover Columbia
6/2	LaLafayette 6-3	wş W@	Columbia	5/26	Princeton	11-7	L\$ W\$	Columbia	6/1	North Carolina 9-6	W\$ W\$	Columbia
6/3	LaLafayette 1-7	L@	Columbia	5/20	Central Florid		W\$	Columbia	6/2	North Carolina 4-8	L\$	Columbia
6/4	LaLafayette 2-3	L@	Columbia	5/27	Central Florid		W\$	Columbia	6/2	North Carolina 3-1	W\$	Columbia
	utheastern Conference G			6/1	Stanford	1-11	L@	Palo Alto	6/7	Miami (Fla.) 10-7	W@	Columbia
	1theastern Conference To		nt Game	5/2	Stanford	4-3	W@	Palo Alto	6/8	Miami (Fla.) 2-5	L@	Columbia
	CAA Regional			5/3	Stanford	2-3	L@	Palo Alto	6/9	Miami (Fla.) 6-4	W@	Columbia
	CAA Super Regional				utheastern Conf		ame		6/14	Georgia Tech 0-11	L%	Omaha
	-			utheastern Conf	erence To	ournamen	it Game	6/16	Nebraska 10-8	W%	Omaha	
				CAA Regional				6/18	Georgia Tech 9-5	W%	Omaha	
			@ — N	ICAA Super Reg	ional			6/19	Clemson 12-4	W%	Omaha	
				I					6/21	Clemson 10-2	W%	Omaha
									6/22 # Sc	Texas 6-12 outheastern Conference G	L%	Omaha
										outheastern Conference G		at Came
										CAA Designal	Jurname	it Gallic

* — Southeastern Conference
 \$ — NCAA Regional
 @ — NCAA Super Regional
 % — College World Series

Gammerk Basekall

YEAR-BY-YEAR RESULTS

	Mainer Source											
	45-22, 19-11 SEC; Runs : Ray Tanner	s 437, C	Opp. 268)	2004 (53-17, 17-13 SEC; Runs 492, Opp. 270) Coach: Ray Tanner					41-23, 16-14 SE : Ray Tanner	C; Runs	s 404, Oj	op. 274)
Date	Opponent Score	WLT	Site	Date	Opponent Score	WLT	Site	Date	Opponent	Score	WLT	Site
2/7	Charleston So. 9-7	W	Columbia	2/13	Charleston So. 3-2	W	Columbia	2/11	Longwood	5-1	W	Columbia
2/8	Charleston So. 5-8	L	Columbia	2/14	Charleston So. 38-0	W	Columbia	2/12	Longwood	4-1	W	Columbia
2/9	Charleston So. 11-2	W	Columbia	2/15	Charleston So. 3-0	W	Columbia	2/13	Longwood	13-3	W	Columbia
2/14	James Madison7-6 (10)		Charleston	2/20	UNC Wilmington7-4	W	Columbia	2/18	Radford	20-0	W	Columbia
2/15	Old Dominion 10-3	W	Charleston	2/21	UNC Wilmington20-3		Columbia	2/19	Radford	16-4	W	Columbia
2/19	The Citadel 7-5	W	Charleston	2/22	UNC Wilmington 12-0		Columbia	2/20	Radford	7-4	W	Columbia
2/21	Duquesne 12-2	W	Columbia	2/28	Duquesne 20-2	W	Columbia	2/25	Niagara	8-3	W	Columbia
2/21	Duquesne 7-5	W	Columbia	2/28	Radford 11-0 (7)	w	Columbia	2/26	Niagara	19-1	W	Columbia
2/22	Duquesne 9-0	W	Columbia	2/29	George Mason 5-0	w	Columbia	2/27	Niagara	13-1	W	Columbia
3/1	Clemson 0-8	L	Clemson	3/3	Furman 7-4	W	Columbia	3/2	Wofford	13-1	W	Columbia
3/2	Clemson 6-4	W	Columbia	3/6	Clemson 5-2	w	Columbia	3/4	Pepperdine	5-7	Ľ	Minneapolis
3/4	Gardner Webb 11-1	W	Columbia	3/7	Clemson 8-7 (10)	W	Clemson	3/5	Minnesota	13-6	Ŵ	Minneapolis
3/5	Furman 9-2	W	Columbia	3/9	Yale 6-1	w	Columbia	3/6	New Orleans	9-3	W	Minneapolis
3/7	Radford 4-5	L	Columbia	3/10	Yale 9-2	w	Columbia	3/9	Charleston So.	1-0	W	Columbia
3/8	Radford 7-1	W	Columbia	3/12	Delaware State 4-2	W	Columbia	3/12	Clemson	6-3	W	Clemson
3/9	Radford 5-1	W	Columbia	3/12	Delaware State 7-0	w	Columbia	3/13	Clemson	6-5	W	Columbia
3/12	W. Carolina 5-2	W	Columbia	3/14	Delaware State 16-3	w	Columbia	3/15	Wofford	6-2	W	Spartanburg
3/12	Arkansas 7-2	W#	Columbia	3/16	Davidson 10-1	w	Columbia	3/18	Arkansas	1-9	L#	Columbia
3/14	Arkansas 7-2 Arkansas 1-2 (7)	w# L#	Columbia	3/19	LSU 3-6 (11)	L#	Columbia	3/19	Arkansas	12-3	W#	Columbia
3/16	Arkansas 1-2 (7) Arkansas 1-4 (7)	L# L#	Columbia	3/20	LSU 12-5	W#	Columbia	3/20	Arkansas	3-5	L#	Columbia
3/10	Wofford 29-4 (7)	W	Columbia	3/21	LSU 7-12	L#	Columbia	3/23	Davidson	10-1	W	Columbia
				3/23	Wofford 12-1	W L#	Spartanburg	3/25	Florida	2-0	W#	Gainesville
3/21	Tennessee 0-3	L# L#	Knoxville	3/25	Arkansas 3-5	L#	Fayetteville	3/26	Florida	2-0 3-7	L#	Gainesville
3/22	Tennessee 2-4 Tennessee 6-10	L# L#	Knoxville	3/27	Arkansas 5-5 Arkansas 4-5	L# L#	Fayetteville	3/27	Florida	1-6	L# L#	Gainesville
3/23			Knoxville	3/28	Arkansas 10-2	W#	Fayetteville	3/29	Brown	7-2	W	Columbia
3/26	Furman 5-7 Vanderbilt 2-0	L W#	Greenville	4/2	Vanderbilt 2-6	L#	Nashville	3/30	The Citadel	4-2	w	Charleston
3/28			Columbia	4/2	Vanderbilt 2-0 Vanderbilt 6-3	W#	Nashville	4/1	Georgia	7-5	W#	Columbia
3/29	Vanderbilt 11-7	W#	Columbia	4/3	Vanderbilt 10-4	W#	Nashville	4/1	Georgia	17-2	W#	Columbia
3/30	Vanderbilt 8-3	W#	Columbia	4/4	Clemson 4-9	L w	Clemson	4/2	Georgia	6-1	W#	Columbia
4/2	Clemson 2-4	L	Columbia	4/9	Florida 5-4 (10)	W#		4/6	The Citadel	9-4	W#	Columbia
4/4 4/5	LSU 1-5	L# W#	Baton Rouge	4/9	Florida 3-4 (10) Florida 8-9	W# L#	Columbia Columbia	4/8	LSU	9-4 3-1	W#	Baton Rouge
	LSU 8-5		Baton Rouge	4/10	Florida 7-6 (10)	W#	Columbia	4/9	LSU	5-1	W#	Baton Rouge
4/6	LSU 4-12	L#	Baton Rouge	4/11	Clemson 5-13	L w	Columbia	4/10	LSU	7-5	W#	Baton Rouge
4/9	Clemson 2-4	L W#	Clemson	4/14	Kentucky 3-6	L#	Lexington	4/10	Clemson	2-12	L W#	Clemson
4/11 4/12	Florida 9-4 Florida 10-2	W# W#	Gainesville	4/17	Kentucky 5-0 Kentucky 6-11	L# L#	Lexington	4/15	Vanderbilt	3-11	L#	Columbia
4/12		w# L#	Gainesville Gainesville	4/18	Kentucky 5-3	W#	Lexington	4/16	Vanderbilt	1-2	L# L#	Columbia
		L# W		4/21	The Citadel 5-2	W #	Columbia	4/17	Vanderbilt	7-4	W#	Columbia
4/16 4/19		W#	Columbia	4/23	Alabama 6-3	W#	Columbia	4/20	Clemson	5-7	L L	Columbia
4/19	11	W#	Columbia	4/24	Alabama 4-7	L#	Columbia	4/22	Alabama	4-6	L#	Tuscaloosa
		w# L#	Columbia	4/25	Alabama 1-0 (10)	W#	Columbia	4/23	Alabama	4-10	L# L#	Tuscaloosa
4/20 4/22	Mississippi St. 1-2 UNC Asheville 5-1	L# W	Columbia	4/23	Wofford 3-0	W#	Columbia	4/23	Alabama	5-2	W#	Tuscaloosa
		W	Columbia	4/30	Ole Miss 7-3	W#	Columbia	4/29	Auburn	1-4	L#	Columbia
4/23 4/25		W L#	Columbia Oxford	5/1	Ole Miss 1-6	L#	Columbia	4/30	Auburn	3-2	W#	Columbia
4/25	Ole Miss 5-6 Ole Miss 13-2	W#	Oxford	5/2	Ole Miss 3-0	W#	Columbia	5/1	Auburn	8-7	W#	Columbia
4/20	Ole Miss 0-2	w# L#	Oxford	5/7	Auburn 9-12	L#	Auburn	5/4	Furman	2-6	L	Greenville
4/2/	Wofford 23-2	W	Spartanburg	5/8	Auburn 3-1	W#	Auburn	5/6	Tennessee	2-3	L#	Knoxville
5/2	Kentucky 5-4	W#	Columbia	5/9	Auburn 12-11	W#	Auburn	5/7		-6 (10)	L#	Knoxville
5/3	Kentucky 7-2	W#	Columbia	5/11	North Carolina 9-4	W	Ft. Mill	5/8	Tennessee	5-11	L#	Knoxville
5/4	Kentucky 7-2 Kentucky 5-0	W#	Columbia	5/12	The Citadel 6-1 (10)	w	Charleston	5/10		2-0 (7)	W	Columbia
5/9	Alabama 2-1	W#	Tuscaloosa	5/14	Tennessee 2-1	W#	Columbia	5/11	Furman	5-11	L	Columbia
5/10	Alabama 9-6	W#	Tuscaloosa	5/15	Tennessee 2-0	W#	Columbia	5/13	Ole Miss	2-0	W#	Oxford
5/11	Alabama 5-1	W#	Tuscaloosa	5/16	Tennessee 12-8	W#	Columbia	5/14	Ole Miss	2-7	L#	Oxford
5/14	The Citadel 4-7	L W	Columbia	5/19	Wofford 5-3	W	Columbia	5/15	Ole Miss	4-8	L#	Oxford
5/16	Georgia 5-2	W#	Columbia	5/21	Georgia 1-5	L#	Athens	5/20	Kentucky	9-7	W#	Columbia
5/17	Georgia 14-2	W#	Columbia	5/22	Georgia 4-6	L#	Athens	5/21	Kentucky	12-9	W#	Columbia
5/18	Georgia 5-2	W#	Columbia	5/23	Georgia 8-2	W#	Athens	5/22	Kentucky	12-1	W#	Columbia
5/22	Alabama 7-9	L*	Hoover	5/26	Ole Miss 7-6 (10)	W*	Birmingham	5/25	Tennessee	12-2	W*	Hoover
5/23	Vanderbilt 3-2	W*	Hoover	5/27	Tennessee 5-1	W*	Birmingham	5/26	Mississippi St.	2-6	L*	Hoover
5/24	Auburn 1-5	Ľ*	Hoover	5/29	Arkansas 3-2	W*	Birmingham	5/27	Tennessee	1-4	L*	Hoover
5/30	East Carolina 4-0	W\$	Atlanta	5/30	Vanderbilt 3-2	W*	Birmingham	6/3	Michigan	6-5	W\$	Atlanta
5/31	Stetson 7-2	W\$	Atlanta	6/4	The Citadel 12-4	W\$	Columbia	6/4	Georgia Tech	2-10	L\$	Atlanta
6/1	Stetson 9-3	W\$	Atlanta	6/5	North Carolina 5-2	W\$	Columbia	6/5	Michigan	4-3	W\$	Atlanta
6/6	North Carolina 5-4	W@	Columbia	6/6	North Carolina 7-6	W\$	Columbia	6/5	Georgia Tech	8-3	W\$	Atlanta
6/7	North Carolina 14-4	W@	Columbia	6/12	East Carolina 4-2	W@	Columbia	6/6	Georgia Tech	0-5	L\$	Atlanta
6/13	Stanford 0-8	L%	Omaha	6/13	East Carolina 5-3	W@	Columbia	# S	outheastern Confe	erence G	ame	
6/15	LSU 11-10	W%	Omaha	6/19	Cal St.Fullerton 0-3	L%	Omaha	* — Se	outheastern Confe	erence To	ournamen	t Game
6/17	Stanford 6-13	L%	Omaha	6/21	LSU 15-4	W%	Omaha		ICAA Regional			
	outheastern Conference G			6/22	Miami (Fla.) 15-11	W%	Omaha	1	c			
	outheastern Conference To		ent Game	6/23	Cal St.Fullerton 5-3	W%	Omaha	1				
	ICAA Regional			6/24	Cal St.Fullerton 0-4	L%	Omaha					
	NCAA Super Regional				outheastern Conference G							
	College World Series				outheastern Conference To	ourname	nt Game					
					ICAA Regional							
					NCAA Super Regional			1				
				I % — 0	College World Series			I				



YEAF	I-BY-YEAR RESU	LIS						SAMULLI IDALIA
2006 (4	41-25, 15-15 SEC; Runs	s 487, C	Opp. 343)	2007 (4	46-20, 17-13 SEC; Ru	ns 520, O	pp. 304)	2008 (40-23, 15-15 SEC; Runs 443, Opp. 309)
Coach:	Ray Tanner			Coach:	Ray Tanner			Coach: Ray Tanner
Date	Opponent Score	WLT W	Site	Date	Opponent Score		Site	Date Opponent Score WLT Site
2/10 2/11	Elon 5-4 (11) Elon 1-2	w L	Columbia Columbia	2/9 2/10	Oklahoma 13-2 Western Kentucky 12-0	w	Wilmington Wilmington	2/23East Carolina22-5WColumbia2/23East Carolina4-13LColumbia
2/11	Elon 8-3	W	Columbia	2/10	UNC Wilmington 9-8 (11)	W	Wilmington	2/29 East Carolina ⁷⁻⁶ (11) W Columbia
2/17	Radford 7-0	W	Columbia	2/16	Liberty 10-2	W	Charleston	2/27 UNC Asheville 12-0 W Columbia
2/18	Radford 5-2	W	Columbia	2/17	Richmond 9-2		Charleston	3/1 Clemson 10-1 W Columbia
2/19	Radford 2-0	W	Columbia	2/18	The Citadel 6-7		Charleston	3/2 Clemson 5-1 W Clemson
2/24 2/26	Duquesne 15-0 Duquesne 6-3	W W	Columbia Columbia	2/23 2/24	Eastern Michigan 6-0 Eastern Michigan 8-5	W W	Columbia Columbia	3/5 Charlotte 2-11 L Columbia 3/7 Duquesne 15-4 W Columbia
2/26	Duquesne 12-4	W	Columbia	2/24	Eastern Michigan 5-1	W	Columbia	3/8 Duquesne 10-2 W Columbia
3/4	Clemson 6-3	W	Columbia	3/3	Clemson 12-0		Clemson	3/9 Duquesne 10-2 W Columbia
3/5	Clemson 4-6	L	Clemson	3/4	Clemson 3-2		Columbia	3/10 Presbyterian 2-1 (10) W Columbia
3/7	William & Mary 8-1	W	Columbia	3/6	Coll. of Charleston 4-5 (10)	L	Charleston	3/11 Yale 3-5 L Columbia
3/10 3/11	Quinnipiac 10-4 Quinnipiac 12-0	W W	Columbia Columbia	3/9 3/10	Brown 13-1 Brown 11-2	W W	Columbia Columbia	3/12 Yale 11-5 W Columbia 3/14 Vanderbilt 3-4 (13) L# Nashville
3/12	Quinnipiac 12-0 Quinnipiac 9-2	W	Columbia	3/11	Brown 9-4		Columbia	3/15 Vanderbilt 16-7 W# Nashville
3/14	Davidson 9-2	W	Columbia	3/13	App. State 13-5		Columbia	3/16 Vanderbilt 4-10 L# Nashville
3/15	Yale 8-2	W	Columbia	3/14	App. State 4-1	W	Columbia	3/18 Coll. of Charleston13-1 W Charleston
3/17	Auburn 12-8 (12)	W#	Auburn	3/16	LSU 5-0	W#	Columbia	3/21 Mississippi State 9-1 W# Columbia
3/18 3/19	Auburn 7-3 Auburn 1-7	W# L#	Auburn Auburn	3/17 3/18	LSU 5-6 LSU 9-5		Columbia Columbia	3/22Mississippi State4-1W#Columbia3/23Mississippi State10-3W#Columbia
3/21	Charleston So. 6-3	W	Columbia	3/20	UNC Asheville 9-2		Columbia	3/25 Furman 2-4 L Columbia
3/22	Furman 11-3	W	Columbia	3/21	Wofford 13-1	W	Spartanburg	3/26 Coll. of Charleston 5-3 W Columbia
3/24	Florida 4-1	W#	Columbia	3/23	Mississippi State 20-3		Starkville	3/28 Kentucky 3-15 L# Columbia
3/25	Florida 6-5	W#	Columbia	3/24	Mississippi State 5-6 (12)	L#	Starkville	3/29 Kentucky 13-7 W# Columbia
3/26	Florida 21-4	W# W	Columbia	3/25 3/27	Mississippi State 8-3 Elon 10-6		Starkville	3/30Kentucky6-2W#Columbia4/1The Citadel7-4WCharleston
3/28 3/31	Wofford 13-1 LSU 12-2	W#	Columbia Baton Rouge	3/30	Elon 10-6 Vanderbilt 3-4 (12)	W L#	Elon Columbia	4/1The Citadel7-4WCharleston4/2Davidson9-2WColumbia
4/1	LSU 18-4	W#	Baton Rouge	3/31	Vanderbilt 1-12		Columbia	4/5 Georgia 0-1 L# Athens
4/2	LSU 2-1	W#	Baton Rouge	4/1	Vanderbilt 8-2		Columbia	4/5 Georgia 3-5 L# Athens
4/5	Clemson 2-3	L	Columbia	4/4	Furman 10-0		Columbia	4/6 Georgia 2-4 L# Athens
4/7	Alabama 7-6 (11)	W#	Columbia	4/6	Florida 12-2		Gainesville	4/8 Western Carolina 9-6 W Columbia
4/9 4/9	Alabama 6-8 (7) Alabama 1-6 (7)	L# L#	Columbia Columbia	4/7 4/8	Florida 8-9 Florida 8-6		Gainesville Gainesville	4/9Clemson7-1WColumbia4/11Auburn7-6W#Auburn
4/12	Clemson 5-10	L# L	Clemson	4/13	Auburn 1-16		Columbia	4/12 Auburn $4/12$ Auburn
4/14	Ole Miss 1-0	W#	Columbia	4/14	Auburn 10-1	W#	Columbia	4/13 Auburn 7-6 W# Auburn
4/15	Ole Miss 6-3	W#	Columbia	4/15	Auburn 18-4		Columbia	4/15 USC Upstate 14-4 W Columbia
4/16	Ole Miss 6-11	L#	Columbia	4/17	Wofford 8-0		Columbia	4/16 Clemson 6-0 W Clemson
4/19 4/21	The Citadel 11-2 Kentucky 9-10 (11)	W L#	Columbia Lexington	4/18 4/20	Clemson 4-2 Ole Miss 5-8		Columbia Oxford	4/18Ole Miss6-2W#Columbia4/19Ole Miss2-5L#Columbia
4/22	Kentucky 12-15	L#	Lexington	4/20	Ole Miss 0-6		Oxford	$4/20$ Ole Miss 2^{-5} 1^{-4} Columbia $4/20$ Ole Miss 4^{-1} W# Columbia
4/23	Kentucky 9-12	L#	Lexington	4/22	Ole Miss 11-9		Oxford	4/22 Furman 5-3 W Greenville
4/28	Mississippi State 11-5	W#	Columbia	4/24	Davidson 6-2		Columbia	4/23 Wofford 10-1 W Columbia
4/29	Mississippi State 2-7	L#	Columbia	4/25	Clemson 5-14		Clemson	4/25 LSU 3-11 L# Baton Rouge
4/30 5/3	Mississippi State 9-7 (11) Wofford 8-9 (13)	W# L	Columbia Spartanburg	4/27 4/28	Alabama 5-10 Alabama 4-1	L# W#	Tuscaloosa Tuscaloosa	4/26 LSU 10-11 (11) L# Baton Rouge 4/27 LSU 3-6 L# Baton Rouge
5/5	Georgia 4-8	L#	Athens	4/29	Alabama 10-11	v# L#	Tuscaloosa	5/2 Florida 3-9 L# Columbia
5/6	Georgia 5-7	L#	Athens	5/4	Kentucky 8-1	W#	Columbia	5/3 Florida 6-5 W# Columbia
5/7	Georgia 4-7	L#	Athens	5/5	Kentucky 4-8		Columbia	5/4 Florida 9-6 W# Columbia
5/9	The Citadel 12-3	W	Charleston	5/6	Kentucky 13-6		Columbia	5/7 Wofford 10-5 W Spartanburg
5/12 5/13	Tennessee 4-5 Tennessee 7-8	L# L#	Columbia Columbia	5/9 5/11	The Citadel 12-3 Tennessee 7-1	W W#	Columbia Knoxville	5/9Arkansas11-12L#Fayetteville5/10Arkansas3-6L#Fayetteville
5/14	Tennessee 9-2	W#	Columbia	5/12	Tennessee 3-4		Knoxville	5/10 Arkansas 5-0 L# Payetteville
5/16	Furman 15-12	W	Greenville	5/13	Tennessee 13-7	W#	Knoxville	5/13 The Citadel 10-2 W Columbia
5/18	Vanderbilt 7-8	L#	Nashville	5/17	Georgia 13-3	W#	Columbia	5/15 Tennessee 2-13 L# Columbia
5/19	Vanderbilt 6-10	L#	Nashville	5/18	Georgia 4-6		Columbia	5/16 Tennessee 7-5 W# Columbia
5/20 5/24	Vanderbilt 6-3	W#	Nashville	5/19	Georgia 14-13		Columbia	5/17 Tennessee 10-8 W# Columbia
5/24 5/25	Kentucky 4-2 Vanderbilt 1-11 (7)	W* L*	Hoover Hoover	5/23 5/24	Florida 4-3 (12) Arkansas 0-6	W* L*	Hoover Hoover	5/21 LSU 4-5 (10) L* Hoover 5/22 Florida 11-3 W* Hoover
5/26	Georgia 10-16	L*	Hoover	5/25	Florida 5-3		Hoover	5/22 Fiolida 11-5 w Floorer 5/23 Vanderbilt 5-7 L* Hoover
6/3	Evansville 4-2	W\$	Charlottesville	5/26	Arkansas 2-3		Hoover	5/30 Charlotte 15-8 W\$ Raleigh
6/3	Virginia 8-2	W\$	Charlottesville	6/1	Wofford 9-1	W\$	Columbia	5/31 NC State 4-5 L\$ Raleigh
6/4	Evansville 5-15	L\$	Charlottesville	6/3	Charlotte 12-8		Columbia	6/1 James Madison 7-5 W\$ Raleigh
6/5 6/10	Evansville 5-1 Georgia 15-6	W\$ W@	Charlottesville Athens	6/4 6/8	Charlotte 11-6 North Carolina 6-9		Columbia Chapel Hill	6/1 NC State 1-2 L\$ Raleigh # — Southeastern Conference Game
6/11	Georgia 5-11	w@ L@	Athens	6/10	North Carolina 8-6	-	Chapel Hill	* — Southeastern Conference Game * — Southeastern Conference Tournament Game
6/12	Georgia 6-11	L@	Athens	6/10	North Carolina 4-9	-	Chapel Hill	\$ — NCAA Regional
	utheastern Conference G				utheastern Conference		-	
	utheastern Conference To	ourname	ent Game		utheastern Conference	Fourname	nt Game	
	CAA Regional ICAA Super Regional				CAA Regional ICAA Super Regional			
<u>س</u> – ۱۰	C. 21 Super Regional			۳ <u>۳</u> –۱				I

Gameerek Baseball

YEAR-BY-YEAR RESULTS

	40-23, 17-13 SEC; Runs	s 479, O _f	op. 349)				2011 (55-14, 22-8 SEC; Runs 419, Opp. 212) Coach: Ray Tanner						
Date	Ray Tanner Opponent Score	WLT	Site	Date		Score	WLT	Site	Date		Score	WLT	Site
2/21	••	W	Columbia	2/19	Opponent	10-3	W	Columbia	2/18	Opponent Santa Clara	12-5	W	Columbia
2/21	Duquesne 13-0 Duquesne 8-4	w	Columbia	2/19	Duquesne	13-3	w	Columbia	2/18	Santa Clara Santa Clara	2-1	w	Columbia
2/22	Duquesne 6-0	w	Columbia	2/20	Duquesne Duquesne	5-3	w	Columbia	2/19	Santa Clara Santa Clara	2-1 6-0	w	Columbia
2/23	Clemson 3-1	W	Clemson	2/21	East Carolina	6-2		reenville (N.C.)	2/20	Southern Illin		w	Columbia
3/3	Georgia State 2-0	W	Columbia	2/20	East Carolina	3-4		reenville (N.C.)	2/25	Southern Illin		W	Columbia
3/4	Charleston So. 6-4	W	Columbia	2/28	East Carolina	2-4		reenville (N.C.)	2/20	Southern Illin		W	Columbia
3/6	Long Beach State15-8	W	Columbia	3/3	Presbyterian	15-0	w	Columbia	3/1	Furman	14-1	W	Columbia
3/7	Long Beach State 7-5	W	Columbia	3/5	Clemson	3-4	L	Clemson	3/4	Clemson	6-3	W	Columbia
3/8	Long Beach State7-10	Ľ	Columbia	3/6	Clemson	7-5	Ŵ	Greenville	3/6	Clemson	5-10	Ľ	Clemson
3/9	Presbyterian 6-5	Ŵ	Columbia	3/7	Clemson	6-19	L	Columbia	3/8	Clemson	5-4	Ŵ	Greenville
3/10	Old Dominion 13-3	W	Columbia	3/9	Valparaiso	12-4	Ŵ	Columbia	3/11	CSU Bakersfi		W	Columbia
3/11	Wofford 8-16	Ľ	Columbia	3/10	Valparaiso	7-3	W	Columbia	3/12	CSU Bakersfi		W	Columbia
3/14	Mississippi State 6-13	L#	Starkville	3/13	Brown	8-4	W	Columbia	3/13	CSU Bakersfi		Ľ	Columbia
3/15	Mississippi State 3-10	L#	Starkville	3/13	Brown	10-7	W	Columbia	3/15	Furman	2-4	L	Greenville
3/15	Mississippi State5-4 (7)	W#	Starkville	3/14		5 (10)	W	Columbia	3/16	Wofford	8-4	W	Columbia
3/17	Davidson 6-0	W	Columbia	3/16	Furman	15-0	W	Greenville	3/18	Georgia	2-4	L#	Columbia
3/18	Furman 15-0	W	Greenville	3/17	Davidson	8-3	W	Columbia	3/19	Georgia	2-1	W#	Columbia
3/20	LSU 7-3	W#	Columbia	3/19	Tennessee	4-2	W#	Columbia	3/20	Georgia	8-3	W#	Columbia
3/21	LSU 3-10	L#	Columbia	3/20	Tennessee	10-7	W#	Columbia	3/22	Coll. of Charles		W	Columbia
3/22	LSU 3-11	L#	Columbia	3/21	Tennessee	4-0	W#	Columbia	3/23	Rhode Island	17-8	W	Columbia
3/24	Coll. of Charleston 14-2	W	Charleston	3/23	Georgia Southern 8-	-5 (13)	W	Statesboro	3/25	Florida	9-2	W#	Gainesville
3/25	Georgia Southern 2-1 (7)	W	Columbia	3/26	Auburn	11-5	W#	Auburn	3/26	Florida	2-1	L#	Gainesville
3/28	Kentucky 20-19	W#	Lexington	3/27	Auburn	2-0	W#	Auburn	3/27	Florida	4-3	W#	Gainesville
3/28	Kentucky 4-5	L#	Lexington	3/28	Auburn	6-10	L#	Auburn	3/30	The Citadel	6-4	W	Columbia
3/29	Kentucky 4-2	W#	Lexington	3/30	The Citadel	10-1	W	Columbia	4/1	Kentucky	3-1	W#	Columbia
3/31	The Citadel 5-12	L	Charleston	4/2	Mississippi Stat	e 10-2	W#	Columbia	4/2	Kentucky 4	4-3 (10)	W#	Columbia
4/1	Furman 10-0	W	Columbia	4/3	Mississippi Stat	e 7-8	L#	Columbia	4/3	Kentucky	4-1	W#	Columbia
4/3	Arkansas 4-6	L#	Columbia	4/4	Mississippi Stat	e 14-2	W#	Columbia	4/5	USC Upstate	18-2	W	Columbia
4/4	Arkansas 9-1	W#	Columbia	4/7	Coll. of Charlest	on 6-3	W	Columbia	4/7	Tennessee	4-0	W#	Knoxville
4/5	Arkansas 4-7	L#	Columbia	4/9	Vanderbilt	3-2	W#	Nashville	4/8	Tennessee	2-0	W#	Knoxville
4/7	Clemson 7-6	W	Columbia	4/10	Vanderbilt	2-8	L#	Nashville	4/9	Tennessee	2-1	W#	Knoxville
4/8	Clemson 5-7	L	Clemson	4/11	Vanderbilt	2-0	W#	Nashville	4/12	The Citadel	0-2	L	Charleston
4/10	Ole Miss 12-10	W#	Oxford	4/14	The Citadel	10-4	W	Charleston	4/15	Vanderbilt	3-1	W#	Columbia
4/11	Ole Miss 8-1	W#	Oxford	4/16	Ole Miss	5-0	W#	Columbia	4/16	Vanderbilt	4-6	L#	Columbia
4/12	Ole Miss 1-6	L#	Oxford	4/17	Ole Miss	9-5	W#	Columbia	4/17	Vanderbilt	5-3	W#	Columbia
4/14	Coll. of Charleston 20-6	W	Columbia	4/18	Ole Miss	4-5	L#	Columbia	4/19	Coll. of Charles	ston 8-3	W	Charleston
4/15	The Citadel 3-5 (11)	L	Columbia	4/20	USC Upstate	4-2	W	Columbia	4/22	Mississippi St		W#	Starkville
4/17	Auburn 8-3	W#	Columbia	4/23	Georgia	11-4	W#	Athens	4/23	Mississippi St		L#	Starkville
4/18	Auburn 4-6	L#	Columbia	4/25		5-0 (7)	W#	Athens	4/24	Mississippi St		W#	Starkville
4/19	Auburn 10-4	W#	Columbia	4/25		8-7 (7)	W#	Athens	4/26	Liberty	9-6	W	Columbia
4/21	USC Upstate 14-6	W	Spartanburg	4/30		-7 (11)	W#	Columbia	4/29	Auburn	2-1	W#	Columbia
4/22	Clemson 2-12	L	Columbia	5/1	Alabama	4-6	L#	Columbia	4/30	Auburn	10-2	W#	Columbia
4/24	Florida 4-9	L#	Gainesville	5/2	Alabama	20-15	W#	Columbia	5/1	Auburn	7-3	W#	Columbia
4/25	Florida 3-8	L#	Gainesville	5/5	Winthrop	14-6	W	Columbia	5/4	Wofford	9-3	W	Spartanburg
4/26	Florida 5-9	L#	Gainesville	5/7	Kentucky	13-9	W#	Lexington	5/6	Ole Miss	6-1	W#	Oxford
5/1	Vanderbilt 8-5	W#	Columbia	5/8	Kentucky	1-2	L#	Lexington	5/7	Ole Miss	2-10	L#	Oxford
5/2	Vanderbilt 14-5	W#	Columbia	5/9	Kentucky	3-9	L#	Lexington	5/8	Ole Miss	6-7	L#	Oxford
5/3	Vanderbilt 11-3	W#	Columbia	5/11	Wofford	17-4	W	Columbia	5/10	Presbyterian	6-1	W	Columbia
5/8	Tennessee 5-9	L#	Knoxville	5/12	Charleston So.		W	Columbia	5/11	Charleston So		W	Columbia
5/9	Tennessee 15-12	W#	Knoxville	5/14	Arkansas	3-2	W#	Fayetteville	5/13	Arkansas	2-6	L#	Columbia
5/10	Tennessee 15-6	W#	Knoxville	5/15	Arkansas	5-0	W#	Fayetteville	5/14	Arkansas	6-5	W#	Columbia
5/12	USC Upstate 6-3 (7)	W	Columbia	5/16	Arkansas	5-3	W#	Fayetteville	5/15	Arkansas	7-1	W#	Columbia
5/12	USC Upstate 9-2 (7)	W	Columbia	5/18	Furman	11-6	W	Columbia	5/17	UNC Ashevil		W	Columbia
5/14	Georgia 7-2	W	Columbia	5/20	Florida	2-3	L#	Columbia	5/19	Alabama	1-2	L#	Tuscaloosa
5/15	Georgia 7-4	W	Columbia	5/21	Florida	2-5	L#	Columbia	5/20	Alabama	6-3	W#	Tuscaloosa
5/16	Georgia 6-1	W	Columbia	5/22	Florida	11-6	W#	Columbia	5/21	Alabama	3-2	W#	Tuscaloosa
5/20	Alabama 9-5 (11)	W*	Hoover	5/26	Ole Miss	0-3	L*	Hoover	5/25	Auburn	7-3	W*	Hoover
5/21	Vanderbilt 4-5	L*	Hoover	5/27		-3 (12)	L*	Hoover	5/26	Vanderbilt	2-7	L*	Hoover
5/22	LSU 1-4	L*	Hoover	6/4	Bucknell	9-5	W\$	Columbia	5/27	Georgia	2-4	L*	Hoover
5/29	George Mason 11-3		reenville (N.C.)	6/5	The Citadel	9-4	W\$	Columbia	6/3	Georgia South		W\$	Columbia
5/30	East Carolina 12-2		reenville (N.C.)	6/6	Virginia Tech	10-2	W\$	Columbia	6/4	Stetson	11-5	W\$	Columbia
5/31	East Carolina 6-8 East Carolina 9-10		reenville (N.C.)	6/12	Coastal Carolin		W@	Myrtle Beach	6/5-6	Stetson	8-2	W\$	Columbia Columbia
6/1			reenville (N.C.)	6/13	Coastal Carolin		W@	Myrtle Beach	6/11	Connecticut	5-1	W@ W@	Columbia
	outheastern Conference G outheastern Conference To		t Came	6/20 6/22	Oklahoma Arizona State	3-4 11-4	L% W%	Omaha Omaha	6/12 6/19	Connecticut	8-2 5-4	W@ W%	Columbia Omaha
	CAA Regional	Jamamen	it Game	6/22	Oklahoma 3-		W%	Omaha	6/19	Texas A&M Virginia	5-4 7-1	W% W%	Omaha
φ — N	C. I. I ICGIOIIAI			6/24	Clemson	-2 (12) 5-1	W%	Omaha	6/21	0		W% W%	Omaha
				6/25	Clemson	5-1 4-3	W% W%	Omaha Omaha	6/24 6/27		3-2 (13)	W% W%	Omaha Omaha
				6/26	UCLA	4-3 7-1	W% W%	Omaha Omaha	6/2/ 6/28	Florida . Florida	2-1 (11) 5-2	W% W%	Omaha Omaha
				6/28		-1 (11)	W%	Omaha		outheastern Con			Omana
					outheastern Confe			Omana		outheastern Con			it Game
					utheastern Confe			ut Game		CAA Regional	cicicu It	, ai namen	a Game
					CAA Regional	icince I(, ar namer	Game		CAA Regional ICAA Super Reg	vional		
					ICAA Super Regi	onal				College World Se			
					College World Seri					servede world be			

YFAR-RY-YFAR RESIII TS



WLT

W

W

W

W

W

W

W

W

W

W

W

W

W

W

W

W/

L#

W#

W#

L#

L#

W#

W/

W

W#

W#

W#

W

W#

L#

L#

W

W#

L#

L#

L

L

L#

W#

W/#

W

W

W#

I#

W#

L#

W#

L#

W

W#

W#

W#

W

W#

L#

W#

L*

L*

W\$

L\$

W\$

L\$

Site Columbia

Columbia

Columbia

Columbia

Columbia

Columbia

Columbia

Columbia

Greenville

Clemson

Columbia

Columbia

Columbia

Columbia

Columbia

Columbia

Columbia

Columbia

Columbia

Lexington

Lexington

Lexington

Columbia

Columbia

Columbia

Columbia

Columbia

Columbia

Favetteville

Fayetteville

Fayetteville

Greenville

Columbia

Columbia

Columbia

Columbia

Charleston

Auburn

Auburn

Auburn

Columbia

Columbia

Columbia

Columbia

Columbia

Athens

Athens

Athens

Columbia

Columbia

Nashville

Nashville

Nashville

Hoover

Hoover

Columbia

Columbia

Columbia

Columbia

Columbia, S.C.

Columbia, S.C.

Columbia, S.C.

2014 (44-18, 18-12 SEC; Runs 330, Opp. 183)

Score

17-4

12-2

12-0

4-0

9-6

10-2

5-3

7-1

4-2

8-0

1-0

5-0

4-6

3-1

5-13

1-2

8-3

9-6

8-0

2 - 1

1-4

0-7

9-2

4-1

5-6

1-4

8-10

2-4

3-2

4-3

8-0

6-1

9-3

1-2

9-3

1-3

5-2

3-5

15-1

8-2

3-1

2-1

10 - 1

3-9

6-3

2-7

5-2

3-4

9-0

1-10

4-3 (10)

3-4 (13)

3-2 (14)

5-4 (10)

13-0

Coach: Chad Holbrook

Opponent

Bucknell

Bucknell

Bucknell

Clemson

Clemson

Clemson

Stetson

Stetson

Brown

Brown

Brown

Furman

Ole Miss

Ole Miss

Ole Miss

Kentucky

Kentucky

Kentuckv

Tennessee

Tennessee

Tennessee

Arkansas

Arkansas

Arkansas

Furman

Florida

Florida

Florida

Auburn

Auburn

Auburn

Davidson

Alabama

Alabama

Alabama

Georgia

Georgia

Georgia

Wofford

Missouri

Missouri

Missouri

The Citadel

Vanderbilt

Vanderbilt

Vanderbilt

Florida

Campbell

Maryland

Campbell

Maryland

Mississippi State 0-12

— Southeastern Conference Game

USC Upstate

Charleston So.

The Citadel

Coll. of Charleston 4-2

Coastal Carolina 4-0

Appalachian State 2-1

Presbyterian

Eastern Kentucky 4-0

Eastern Kentucky 2-0

Eastern Kentucky 6-0

Date

2/15

2/15

2/16

2/18

2/21

2/22

2/23

2/28

3/1

3/2

3/4

3/5

3/8

3/8

3/9

3/11

3/14

3/15

3/15

3/21

3/22

3/23

3/25

3/26

3/29

3/30

4/1

4/4

4/4

4/5

4/8

4/11

4/12

4/13

4/15

4/16

4/19

4/19

4/20

4/22

4/23

4/25

4/26

4/27

5/2

5/3

5/4

5/7

5/9

5/10

5/11

5/13

5/15

5/16

5/17

5/21

5/22

5/30

5/31

6/1

6/1

3/28/29

YEAR	-BY-YEAR	RESU	LTS		
Coach:	9-20, 18-11 SI Ray Tanner		-	-	
Date	Opponent	Score	WLT	Site	
2/17 2/18	VMI VMI	2-1 3-2	W W	Columbia Columbia	
2/18	VMI		w	Columbia	
2/24	Elon	8-1	W	Columbia	
2/25	Elon	3-2	W	Columbia	
2/26	Elon	6-0	W	Columbia	
2/28	Presbyterian	2-1	W	Columbia	
3/2		3-2 (11)	W	Charleston	
3/3	Clemson	9-6	W	Columbia	
3/4 3/7	Clemson UNC Ashevill	5-6 e 8-1	L W	Clemson Columbia	
3/9	Princeton	2-1	w	Columbia	
3/10	Princeton	6-1	W	Columbia	
3/11	Princeton	3-1	W	Columbia	
3/13	Charleston So	. 5-2	W	Columbia	
3/14	Appalachian S		W	Columbia	
3/16	Kentucky	3-4	L#	Lexington	
3/17	Kentucky	3-4	L#	Lexington	
3/18 3/20	Kentucky Furman	3-6	L# W	Lexington Greenville	
3/20	Wofford	8-5 4-5	w L	Columbia	
3/22	Florida	9-3	W#	Columbia	
3/23	Florida	2-8	L#	Columbia	
3/24	Florida	4-5	L#	Columbia	
3/27	The Citadel	7-3	W	Charleston	
3/30	Vanderbilt	8-3	W#	Nashville	
3/31	Vanderbilt	4-12	L#	Nashville	
4/1		5-4 (13)	W#	Nashville	
4/4 4/6	Coll. of Charles Tennessee	ton /-0 4-5	W L#	Charleston Columbia	
4/7	Tennessee	2-1	W#	Columbia	
4/8	Tennessee	6-1	W#	Columbia	
4/10	The Citadel	8-0	W	Columbia	
4/11	Francis Mario	n 4-5	L	Florence	
4/13	Mississippi Sta		W#	Columbia	
4/14	Mississippi Sta		W#	Columbia	
4/15	Mississippi Sta		W#	Columbia	
4/17 4/20	Coll. of Charles	ton 3-4 12-5	L W#	Columbia	
4/20	Auburn Auburn	5-3	W# W#	Auburn Auburn	
4/22	Auburn	11-7	W#	Auburn	
4/27	Alabama	1-0	W#	Columbia	
4/27	Alabama	12-11	W#	Columbia	
4/28	Alabama	9-1	W#	Columbia	
5/2	Davidson	2-1	W	Columbia	
5/4		3-6 (10)	W#	Fayetteville	
5/5 5/6	Arkansas	6-7 10-7	L# W/#	Fayetteville	
5/9	Arkansas Furman	7-0	W# W	Fayetteville Columbia	
5/11	Georgia	3-0	W#	Athens	
5/12	0	5-6 (10)	L#	Athens	
5/18	LSU	2-5	L#	Columbia	
5/18	LSU	5-4	W#	Columbia	
5/19		2-3 (10)	L#	Columbia	
5/23	Vanderbilt	2-3	L*	Hoover	
5/24	Auburn	5-3	W*	Hoover	
5/25 6/1	Florida Manhattan	2-7	L* W\$	Hoover Columbia	
6/2		7-0 5-4 (12)	W\$ W\$	Columbia	
6/3	Clemson	4-3	W\$	Columbia	
6/9	Oklahoma	5-0	W@	Columbia	
6/11	Oklahoma	5-1	W@	Columbia	
6/16	Florida	7-3	W%	Omaha	
6/18	Arkansas	1-2	L%	Omaha	
6/21	Kent State	4-1	W%	Omaha	
6/21	Arkansas	2-0	W%	Omaha	
6/22 6/24	Arkansas Arizona	3-2 1-5	W% L%	Omaha Omaha	
6/24	Arizona Arizona	1-5	L% L%	Omaha	
	utheastern Con			Cinana	
	itheastern Conf			t Game	

2013 (4)	3-20, 17-12 SE	C. Rune	377 0	nn 23/1)
	Chad Holbroo		J//, U	·pp. 234)
Date	Opponent	Score	WLT	Site
2/15	Liberty	4-3	W	Columbia
2/17 2/17	Liberty Liberty	8-7 2-3 (7)	W L	Columbia Columbia
2/23	Albany	2-3 (7) 8-3	W	Columbia
2/24	Albany	14-1	W	Columbia
2/24	Albany	6-4	W	Columbia
2/26	Furman	5-2	W	Columbia
3/1 3/2	Clemson	6-0	W	Clemson Greenville
3/2 3/3	Clemson Clemson	3-6 8-0	L W	Columbia
3/5	Ball State	10-0	W	Columbia
3/6	Ball State	14-4	W	Columbia
3/8	Rider	2-0	W	Columbia
3/9	Rider	9-5	W	Columbia
3/10	Rider	1-0	W	Columbia
3/12	USC Upstate	12-3	W	Columbia
3/13 3/15	Davidson Missouri	12-4 4-1	W W#	Columbia Columbia, Mo.
3/16	Missouri	2-0	W#	Columbia, Mo.
3/16	Missouri	0-4	L#	Columbia, Mo.
3/19	The Citadel	9-5	W	Charleston
3/22	Arkansas	3-15	L#	Columbia
3/23	Arkansas	2-4	L#	Columbia
3/24		-5 (11)	L#	Columbia
3/26	Coll. of Charlest		W	Charleston
3/28 3/29	Texas A&M Texas A&M	3-2 6-4	W# W#	Columbia Columbia
3/30	Texas A&M	6-4 6-3	W# W#	Columbia
4/2	Charleston So.	9-5	W	Columbia
4/3	Furman	5-6	L	Greenville
4/5	Tennessee	5-4	W#	Knoxville
4/6	Tennessee	12-8	W#	Knoxville
4/7	Tennessee	19-2	W#	Knoxville
4/9 4/11	The Citadel Florida	6-5 2-3	W L#	Columbia Gainesville
4/11	Florida	2-5 3-4	L# L#	Gainesville
4/13	Florida	5-14	L#	Gainesville
4/16	Coll. of Charlesto		W	Columbia
4/20	Kentucky	5-2	W#	Columbia
4/20	Kentucky 7	-6 (11)	W#	Columbia
4/21	Kentucky	3-1	W#	Columbia
4/23 4/26	Gardner-Webb		L L#	Shelby
4/26	LSU LSU	2-5 4-2	L# W#	Baton Rouge Baton Rouge
4/28	LSU	4-0	W#	Baton Rouge
5/3	Vanderbilt	2-3	L	Columbia
5/4	Vanderbilt	2-5	L	Columbia
5/8	Wofford	9-3	W	Columbia
5/10	Georgia	7-2	W#	Columbia
5/11	Georgia	7-1	W#	Columbia
5/12	Georgia	8-3 4-3	W# W	Columbia Columbia
5/14 5/16	Presbyterian Mississippi Sta		L#	Starkville
5/17	Mississippi State 5		W#	Starkville
5/18	Mississippi Sta		L#	Starkville
5/22	Mississippi Sta		L*	Hoover
5/23	Vanderbilt 3	-4 (10)	L*	Hoover
5/31	Saint Louis	7-3	W\$	Columbia
6/1	Liberty	19-3	W\$	Columbia
6/2-3	Liberty North Carolin	6-4	W\$	Columbia Chanal Hill
6/8 6/9	North Carolina North Carolina		L@ W@	Chapel Hill Chapel Hill
6/10	North Carolina		w@ L@	Chapel Hill
# — Sou	theastern Conf	erence G	ame	-
	theastern Confe			nt Game
\$—NC	AA Regional			
$\emptyset - N$	CAA Super Regi	onal		

@ — NCAA Super Regional

- Southeastern Conference Tournament Game \$ --- NCAA Regional

- Southeastern Conference Tournament Game

\$- NCAA Regional

@ --- NCAA Super Regional

% - College World Series

Gameerek Baseball

YEAR-BY YEAR RESULTS

2017 (35-25, 13-17 SEC; Runs 305, Opp. 257)

		litte									
	2-25, 13-17 SEC Chad Holbrook		315, C	0pp. 278)	2016 (46-18, 20-9 SEC; Runs 402, Opp. 242) Coach: Chad Holbrook						
Date			WLT	Site	Date	Opponent	Score	WLT			
2/13	Coll. of Charleston		L	Columbia	2/19	Albany	10-1	W	Co		
2/13	Coll. of Charleston		W	Columbia	2/20	Albany	6-2	w	Co		
2/14	Coll. of Charleston		w	Columbia	2/20	Albany	8-1	W	Co		
2/14	Furman	5-2	W	Columbia	2/23	Appalachian St		W	Co		
2/1/	Northeastern	10-1	W	Columbia	2/23	Winthrop	16-4	W	Co		
2/21	Northeastern	6-0	W	Columbia	2/24	Penn State	7-1	w			
2/21		6-0 6-4	W		2/26				Co		
2/22	Northeastern			Columbia Clemson		Penn State	16-5	W	Co		
	Clemson	4-11	L W		2/28	Penn State	4-2	W	Co		
2/28	Clemson	4-1		Greenville	3/1	The Citadel Clemson	6-3	W W	Cha		
3/2	Clemson	0-7	L	Columbia	3/4		8-1		Co		
3/3	Charleston So.	10-4	W	Columbia	3/5	Clemson	0-5	L	Gre		
3/4	High Point	11-3	W	Columbia	3/6	Clemson	1-4	L	C		
3/6	Miami (Ohio)	2-0	W	Columbia	3/8	Wofford	7-1	W	Co		
3/7	Miami (Ohio)	7-0	W	Columbia	3/9	Furman	5-4	W	Co		
3/8	Miami (Ohio)	5-3	W	Columbia	3/11	Charleston So.	9-0	W	Co		
3/10	Penn State	3-0	W	Columbia	3/12	Charleston So.	5-4	W	Co		
3/11	Penn State	13-3	W	Columbia	3/13	Charleston So.	2-0	W	Co		
3/13	Kentucky	10-1	W#	Columbia	3/15	USC Upstate	12-6	W	Gre		
3/14	Kentucky	4-3	W#	Columbia	3/16	Davidson	15-2	W	Co		
3/15	,	£ (10)	W#	Columbia	3/18	Arkansas	10-6	W#	Co		
3/17	1	7 (11)	L	Columbia	3/19	Arkansas	6-2	W#	Co		
3/20	Missouri	2-3	L#	Columbia, Mo.	3/20	Arkansas	8-6	W#	Co		
3/21		í (10)	L#	Columbia, Mo.	3/24	Ole Miss	5-1	W#			
3/22	Missouri	7-5	W#	Columbia, Mo.	3/25	Ole Miss	9-5	W#			
3/24	Coastal Carolina 8-9		L	Conway	3/26	Ole Miss	4-0	W#			
	0	5 (11)	L#	Columbia	3/29	Coll of Charleston 5		L	Co		
3/28	Georgia	3-4	L#	Columbia	3/31	Vanderbilt	3-6	L#	N		
3/29	Georgia	8-5	W#	Columbia	4/1	Vanderbilt	4-0	W#	N		
3/31	The Citadel	2-0	W	Charleston	4/2	Vanderbilt	6-10	L#	N		
4/2	Mississippi State		L#	Starkville	4/5	Coastal Carolin		W	Co		
4/3	Mississippi State		L#	Starkville	4/8	Tennessee	7-6	W#	Co		
4/4	Mississippi State		W#	Starkville	4/9	Tennessee	7-4	W#	Co		
4/7	Appalachian State		W	Columbia	4/10	Tennessee	4-3	W#	Co		
4/8	The Citadel	4-2	W	Columbia	4/13	North Carolina		L	Cł		
4/10	Florida	3-14	L#	Gainesville	4/15	Georgia	3-1	W#			
4/11	Florida	5-12	L#	Gainesville	4/16	Georgia	4-13	L#			
4/12	Florida	2-12	L#	Gainesville	4/17	Georgia	3-5	L#	~		
4/14	Presbyterian 4-7		L	Columbia	4/20	Furman	14-4	W	Gre		
4/16	Vanderbilt	0-12	L#	Columbia	4/22	Missouri	8-5	W#	Co		
4/17	Vanderbilt	5-2	W#	Columbia	4/23	Missouri	5-1	W#	Co		
4/18	Vanderbilt	3-2	W#	Columbia	4/24	Missouri	9-2	W#	Co		
4/21	Furman	1-2	L	Greenville	4/29	Florida	4-5	L#	Co		
4/24	Tennessee	4-0	W#	Knoxville	4/30	Florida	2-1	W#	Co		
4/25	Tennessee	3-4	L#	Knoxville	5/4	USC Upstate	4-1	W	Co		
4/26	Tennessee	4-10	L#	Knoxville	5/6	Kentucky	10-5	W#	Lex		
5/1	Auburn	10-1	W#	Columbia	5/7	Kentucky	0-6	L#	Lex		
5/2	Auburn	2-6	L#	Columbia	5/8		-5 (12)	L#	Lex		
5/3	Auburn	0-3	L#	Columbia	5/10	Presbyterian	3-1	W	Co		
5/6	Wofford	5-3	W	Columbia	5/13	Texas A&M	0-3	L#	Co		
5/8	Texas A&M	9-7	W#	College Station	5/14	Texas A&M	2-5	L#	Co		
5/9		14-15	L#	College Station	5/15	Texas A&M	10-7	W#	Co		
5/10	Texas A&M	8-7	W#	College Station	5/17	The Citadel	16-4	W	Co		
5/12	USC Upstate	17-0	W	Columbia	5/19	Alabama	6-4	W#	Tus		
5/14	LSU	10-7	W#	Columbia	5/20	Alabama	4-2	W#	Tus		
5/15	LSU	2-9	L#	Columbia	5/21	Alabama	9-7	W#	Tus		
5/16	LSU	1-8	L#	Columbia	5/25	Ole Miss	4-10	L*	1		
5/19	Missouri	1-5	L*	Hoover	5/26	Texas A&M	1-4	L*	1		
	theastern Confer				6/3	Rhode Island	4-5	L	Co		
* 500	theastern Confor	onco Tou	rn a ma	nt Cama	614	Dulta	4.2	W/¢	Ca		

* — Southeastern Conference Tournament Game

	6-18, 20-9 SEC;		402, Opp	. 242)
Date	Chad Holbrook Opponent	Score	WLT	Site
2/19	Albany	10-1	W	Columbia
2/20	Albany	6-2	W	Columbia
2/21	Albany	8-1	W	Columbia
2/23	Appalachian Sta	te 5-0	W	Columbia
2/24	Winthrop	16-4	W	Columbia
2/26	Penn State	7-1	W	Columbia
2/27	Penn State	16-5	W	Columbia
2/28	Penn State	4-2	W	Columbia
3/1 3/4	The Citadel Clemson	6-3 8-1	W W	Charleston Columbia
3/5	Clemson	0-5	L	Greenville
3/6	Clemson	1-4	L	Clemson
3/8	Wofford	7-1	Ŵ	Columbia
3/9	Furman	5-4	W	Columbia
3/11	Charleston So.	9-0	W	Columbia
3/12	Charleston So.	5-4	W	Columbia
3/13	Charleston So.	2-0	W	Columbia
3/15	USC Upstate	12-6	W	Greenville
3/16	Davidson	15-2	W	Columbia
3/18 3/19	Arkansas	10-6 6-2	W# W#	Columbia
3/19	Arkansas Arkansas	6-2 8-6	W# W#	Columbia Columbia
3/24	Ole Miss	5-1	W#	Oxford
3/25	Ole Miss	9-5	W#	Oxford
3/26	Ole Miss	4-0	W#	Oxford
3/29	Coll of Charleston 5-		L	Columbia
3/31	Vanderbilt	3-6	L#	Nashville
4/1	Vanderbilt	4-0	W#	Nashville
4/2	Vanderbilt	6-10	L#	Nashville
4/5	Coastal Carolin		W	Columbia
4/8	Tennessee	7-6	W#	Columbia
4/9 4/10	Tennessee	7-4 4-3	W# W#	Columbia Columbia
4/10	Tennessee North Carolina		W# L	Charlotte
4/15	Georgia	3-1	W#	Athens
4/16	Georgia	4-13	L#	Athens
4/17	Georgia	3-5	L#	Athens
4/20	Furman	14-4	W	Greenville
4/22	Missouri	8-5	W#	Columbia
4/23	Missouri	5-1	W#	Columbia
4/24	Missouri	9-2	W#	Columbia
4/29	Florida	4-5	L#	Columbia
4/30	Florida	2-1	W#	Columbia
5/4 5/6	USC Upstate Kentucky	4-1 10-5	W W#	Columbia Lexington
5/7	Kentucky	0-6	v# L#	Lexington
5/8		5 (12)	L#	Lexington
5/10	Presbyterian	3-1	W	Columbia
5/13	Texas A&M	0-3	L#	Columbia
5/14	Texas A&M	2-5	L#	Columbia
5/15	Texas A&M	10-7	W#	Columbia
5/17	The Citadel	16-4	W	Columbia
5/19	Alabama	6-4	W#	Tuscaloosa
5/20	Alabama	4-2	W#	Tuscaloosa
5/21	Alabama	9-7	W#	Tuscaloosa
5/25	Ole Miss	4-10 1-4	L* 1 *	Hoover
5/26 6/3	Texas A&M Rhode Island	1-4 4-5	L* L	Hoover Columbia
6/4	Duke	4-2	W\$	Columbia
6/5	Rhode Island	23-2	W\$	Columbia
6/5	UNCW	10-1	W\$	Columbia
6/7	UNCW	10-5	W\$	Columbia
6/11	Oklahoma State		L@	Columbia
6/12	Oklahoma State		L@	Columbia
	utheastern Confe			
* — So	utheastern Confei	rence To	ournament	Game

Coach:	Chad Holbrook	:		rr ·- <i>si</i>)
Date		Score	WLT	Site
2/17	UNC Greensbo	ro7-1	W	Columbia
2/18	UNC Greensbo		W	Columbia
2/19	UNC Greensbo		L	Columbia
2/21	Charlotte	5-4	W	Columbia
2/23	Kansas State	5-6	L	Columbia
2/24	Wright State	4-3	W	Columbia
2/25	Wright State	10-5	W	Columbia
2/26	Wright State	1-5	Ľ	Columbia
2/28	Appalachian Sta		Ŵ	Columbia
3/3	Clemson	2-0	W	Clemson
3/4	Clemson	7-8	L	Greenville
3/5		5 (11)	L	Columbia
3/7	The Citadel		W	Columbia
		12-5	w	
3/8	Winthrop	8-6		Columbia
3/10	Michigan State	3-2	W	Columbia
3/11	Michigan State	5-2	W	Columbia
3/17	Tennessee	7-1	W#	Knoxville
3/18		4 (10)	W#	Knoxville
3/19	Tennessee	10-2	W#	Knoxville
3/22	Charleston So.	3-0	W	Columbia
3/24	Alabama	2-4	L#	Columbia
3/25	Alabama 6-	5 (10)	W#	Columbia
3/26	Alabama	4-2	W#	Columbia
3/28	The Citadel	15-1	W	Charleston
3/31	Auburn	4-5	L#	Auburn
4/1	Auburn	7-0	W#	Auburn
4/2	Auburn	5-6	L#	Auburn
4/4	Furman	6-1	W	Columbia
4/6	Vanderbilt	6-7	L#	Columbia
4/7		5 (13)	L#	Columbia
4/8	Vanderbilt	6-1	W#	Columbia
4/11	North Carolina		L	Charlotte
4/14	Mississippi State		L#	Columbia
4/15	Mississippi State		L#	Columbia
4/16	Mississippi State		W#	Columbia
4/18	Davidson	3-2	W W	Columbia
4/20	Florida	0-1	L#	Gainesville
4/20	Florida	0-1 4-2	W#	Gainesville
4/22	Florida	5-7	L#	Gainesville
4/28	Kentucky	1-19	L#	Columbia
4/29	Kentucky	5-1	W#	Columbia
4/30	Kentucky	4-9	L#	Columbia
5/3	Wofford	9-5	W	Columbia
5/5	LSU	3-2	W#	Baton Rouge
5/6	LSU	2-5	L#	Baton Rouge
5/7	LSU 6-7	7 (10)	L#	Baton Rouge
5/9	Presbyterian	4-3	W	Columbia
5/10	Liberty	10-7	W	Columbia
5/12	Missouri	4-3	W#	Columbia, Mo.
5/13	Missouri	3-5	L#	Columbia, Mo.
5/14	Missouri	3-5	L#	Columbia, Mo.
5/16	USC Upstate	6-3	W	Columbia
5/18	Georgia	3-6	L#	Columbia
5/19	Georgia	4-5	L#	Columbia
5/20	Georgia	10-0	W#	Columbia
	U	4 (11)	W*	Hoover
	Vanderbilt /-4			
5/23				Hoover
5/23 5/23	Kentucky	2-7	L*	Hoover Hoover
5/23 5/23 5/25	Kentucky Missouri	2-7 10-2	L* W*	Hoover
5/23 5/23	Kentucky	2-7	L*	

\$ — NCAA Regional

@ — NCAA Super Regional



ILAN	DI-ICAN NEGU	LIJ		
	37-26, 17-13 SEC; Rur	ıs 390, (Орр. 296)	20
	Mark Kingston	W/I T	6.	
Date 2/16	Opponent Score VMI 6-7	WLT L	Site Columbia	D 2/
2/17	VMI 7-2	W	Columbia	2/
2/18	VMI 9-0	W	Columbia	2/
2/20	North Fla. 5-2	W	Columbia	2/
2/21	Winthrop 15-2	W	Columbia	2/
2/23	Charleston So. 7-0	W	Columbia	2/
2/24	Charleston So. 14-2	W	Columbia	2/
2/25	Charleston So. 2-4	L	Columbia	2/
2/27	Furman 4-6 Clemson 3-2	L W	Columbia Columbia	3/
3/2 3/3	Clemson 3-2 Clemson 1-5	w L	Greenville	3/
3/4	Clemson 7-8	L	Clemson	3/
3/7	N.C. A&T 12-2	Ŵ	Columbia	3/
3/9	Princeton 9-2	W	Columbia	3/
3/10	Princeton 7-3	W	Columbia	3/
3/10	Princeton 6-4	W	Columbia	3/
3/14	Harvard 12-3	W	Columbia	3/
3/16	Florida 3-7	L#	Columbia	3/
3/17	Florida 15-7	W#	Columbia	3/
3/18	Florida 2-3	L#	Columbia	3/
3/20 3/23	The Citadel 3-4 Georgia 5-7	L L#	Columbia Athens	3/
3/23 3/24	Georgia 5-7 Georgia 3-12	L# L#	Athens	3/
3/25	Georgia 0-3	L#	Athens	3/
3/27	Davidson 5-4	W	Columbia	3/
3/29	Tennessee 6-1	W#	Columbia	3/
3/30	Tennessee 6-2	W#	Columbia	3/
3/31	Tennessee 6-3	W#	Columbia	3/
4/3	North Carolina 3-11	L	Charlotte	4/
4/6	Kentucky 1-14	L#	Lexington	4/
4/7	Kentucky 15-1	W#	Lexington	4/
4/8	Kentucky 5-10	L#	Lexington	4/
4/10	The Citadel 12-1	W	Charleston	4/
4/12 4/14	Arkansas 3-2 Arkansas 0-2 (7)	W# L#	Fayetteville	4/
4/14	Arkansas 0-2 (7) Arkansas 0-3 (7)	L# L#	Fayetteville Fayetteville	4/
4/17	Presbyterian 4-7	L	Columbia	4
4/20	LSU 11-0	W#	Columbia	4/
4/21	LSU 11-4	W#	Columbia	4/
4/22	LSU 8-6	W#	Columbia	4/
4/24	Furman 10-2	W	Greenville	4/
4/27	Vanderbilt 8-7	W#	Nashville	4/
4/28	Vanderbilt 1-8	L#	Nashville	4/
4/29	Vanderbilt 10-9	W#	Nashville	4/
5/4	Ole Miss 13-5	W#	Columbia	51
5/5 5/6	Ole Miss 11-6 Ole Miss 5-6 (10)	W# L#	Columbia Columbia	51 51
5/9	Ole Miss 5-6 (10) Coll. of Char. 0-9	L# L	Columbia	5
5/11	Missouri 3-5	L#	Columbia, S.C.	5/
5/12	Missouri 6-3	W#	Columbia, S.C.	5/
5/13	Missouri 1-0	W#	Columbia, S.C.	5/
5/17	Texas A&M 3-6	L#	College Station	5/
5/18	Texas A&M 5-3	W#	College Station	5/
5/19	Texas A&M 10-1	W#	College Station	5/
5/22	Missouri 4-2	W*	Hoover	5/
5/23	Arkansas 8-13	L*	Hoover	5/
5/24	LSU 4-6 (12)	L*	Hoover	#
6/1	Ohio State 8-3	W\$	Greenville, N.C.	*
6/2 6/4	East Carolina 4-2	W\$	Greenville, N.C.	
6/4 6/9	UNCW 8-4 Arkansas 3-9	W\$ L@	Greenville, N.C. Fayetteville	
6/10	Arkansas 3-9 Arkansas 8-5	L@ W@	Fayetteville	
6/11	Arkansas 4-14	L@	Fayetteville	
	utheastern Conference (- aj ettevnite	
	utheastern Conference T		ent Game	
	CAA Regional			

\$ _	Ν	10	Ĵ	łA	Re	gional	

@—NCAA Super Regional

	8-28, 8-22 Sl Mark Kingst		308, Op	op. 342)
Date	Opponent	Score	WLT	Site
2/15	Liberty	5-6 (11)	L	Columbia
2/16	Liberty	13-7	Ŵ	Columbia
2/17	Liberty	3-2	W	Columbia
2/19	Winthrop	8-6	W	Columbia
2/22	Utah Valley	15-3	W	Columbia
2/23	Utah Valley	6-5	W	Columbia
2/24	Utah Valley	10-3	W	Columbia
2/26	Appalachian		W	Columbia
3/1	Clemson	5-4	W	Clemson
3/2	Clemson	5-11	L	Greenville
3/3	Clemson	14-3	W	Columbia
3/5	The Citadel	9-0	W	Columbia
3/6	Gardner-We		L	Columbia
3/8	Valparaiso	9-2	W	Columbia
3/9	Valparaiso	3-2	W	Columbia
3/10	Valparaiso	12-6	W	Columbia
3/12	The Citadel	10-9	W	Charleston
3/15	Georgia	1-6	L#	Columbia
3/16	Georgia	7-8	L#	Columbia
3/17	Georgia	2-4	L#	Columbia
3/19	Furman	12-7	W	Greenville
3/22	Tennessee	5-15	L#	Knoxville
3/23	Tennessee	3-2	W#	Knoxville
3/24	Tennessee	3-6	L#	Knoxville
3/26	N.C. A&T	0-2	L	Columbia
3/29	Auburn	2-4	L#	Columbia
3/30	Auburn	4-0	W#	Columbia
3/31	Auburn	5-7	L#	Columbia
4/2	N.C. State	10-8	W	Charlotte
4/5	Alabama	0-9	L#	Tuscaloosa
4/5	Alabama	1-4	L#	Tuscaloosa
4/6	Alabama	5-4 (12)	W#	Tuscaloosa
4/9	Charlotte	5-4	W	Columbia
4/11	Florida	5-9	L#	Gainesville
4/12	Florida	6-3	W#	Gainesville
4/13	Florida	4-6	L#	Gainesville
4/16	North Carol		W	Charlotte
4/18	Texas A&M	2-8	L#	Columbia
4/20	Texas A&M	3-2 (7)	W#	Columbia
4/20	Texas A&M	3-6 (7)	L#	Columbia
4/23	Charleston S		W	N. Augusta
4/26	Missouri	2-5	L#	Columbia, Mo.
4/27	Missouri	0-11	L#	Columbia, Mo.
4/28	Missouri	7-9 (7)	L#	Columbia, Mo.
5/3	Vanderbilt	11-22	L#	Columbia
5/5	Vanderbilt	3-9 (7)	L#	Columbia
5/5	Vanderbilt	2-6 (7)	L#	Columbia
5/8	Furman	4-7	L	Columbia
5/10	Kentucky	5-4	W#	Columbia
5/11	Kentucky	11-3	W#	Columbia
5/12	Kentucky	2-6	L#	Columbia
5/14	USC Upstat		W	Columbia
5/16	Mississippi S		L#	Starkville
5/17	Mississippi S		L#	Starkville
5/18	Mississippi S		W#	Starkville
5/21 # Sei	LSU utbaaatarn Ca	6-8	L*	Hoover
# — 301 * c.	itheastern Co	nforor T	ranne	nt Came
— 30U	itheastern Co	merence I	ourname	in Game

	2020 (1	2-4; Runs 111, Opp. 49)	
		Mark Kingston	,	
	Date	Opponent Score	WLT	Site
	2/14	Holy Cross 10-0	W	Columbia
l	2/15	Holy Cross 9-4	w	Columbia
l	2/16	Holy Cross 5-0 (5)	w	Columbia
ι	2/19	Presbyterian 14-3	w	Columbia
ι	2/21	Northwestern2-5 (10)	Ľ	Columbia
ι	2/22	Northwestern 12-3	Ŵ	Columbia
ι	2/22	Northwestern3-4 (10)	Ľ	Columbia
	2/25	North Florida 6-5	W	Columbia
ι	2/28	Clemson 1-7	L	Columbia
l	2/29	Clemson 8-5	W	Segra Park
2	3/1	Clemson 2-5	L	Clemson
ι	3/3	Furman 3-1 (12)	W	Greenville
ι	3/6	Cornell 10-2	W	Columbia
ι	3/7	Cornell 10-3	W	Columbia
ι	3/8	Cornell 6-1	W	Columbia
	3/10	The Citadel 10-1	W	Columbia
		mecocks played 16 games	due to	the coronavirus
L	panden	nic		
l				
ι	2021 (3	34-23; 16-14 SEC Runs 3	319, O	рр. 245)
ι	Coach:	Mark Kingston		
ι	Date	Opponent Score	WLT	Site
2	2/19	Dayton 12-1	W	Columbia
2	2/20	Dayton 12-5	W	Columbia
2	2/21	Dayton 5-1	W	Columbia
	2/23	Winthrop 12-4	w	Columbia
2	2/23	Clemson $3-2(11)$	W	Greenville
ι				
ι	2/28	Clemson 8-7	W	Columbia
ι	3/2	Winthrop 19-8	W	Rock Hill
ι	3/5	Mercer 5-1	W	Columbia
	3/6	Mercer 4-0	W	Columbia
	3/7	Mercer 1-0	W	Columbia
l	3/10	The Citadel 11-7	W	Charleston
l	-	Texas 1-4	Ľ	
ι	3/12			Austin
ι	3/13	Texas 0-3	L	Austin
2	3/14	Texas 5-8	L	Austin
	3/17	Davidson 4-9	L	Columbia
	3/19	Vanderbilt 2-3#	L	Nashville
	3/20	Vanderbilt 0-5#	L	Nashville
5	3/21	Vanderbilt 6-5#	W	Nashville
l	3/23	The Citadel 8-3	W	Columbia
ι				
ι	3/26	Florida 9-8 (14)#	W	Columbia
ι	3/27	Florida 4-1#	W	Columbia
	3/28	Florida 8-5#	W	Columbia
	3/30	Gardner-Webb 9-4	W	Columbia
•	4/2	Georgia 3-5#	L	Athens
	4/3	Georgia 13-7#	W	Athens
l	4/4	Georgia 5-1#	w	Athens
l		0		Charlotte
ι	4/6	North Carolina2-3 (10)	L	
ι	4/9	Missouri 2-7#	L	Columbia, S.C.
ι	4/10	Missouri 11-1#	W	Columbia, S.C.
ι	4/11	Missouri 13-4#	W	Columbia, S.C.
	4/13	Charleston So. 9-0	W	Columbia
	4/15	LSU 1-5#	L	Baton Rouge
L	4/17	LSU 4-2 (7)#	Ŵ	Baton Rouge
2	4/17	LSU 9-0 (7)#	W	Baton Rouge
2	4/22		Ľ	
2				Columbia
ŗ	4/23	Arkansas 6-2#	W	Columbia
	4/23	Arkansas 1-5#	L	Columbia
	4/27	The Citadel 9-5	W	Columbia
	4/30	Ole Miss 1-5#	L	Oxford
	5/1	Ole Miss 3-7#	L	Oxford
	5/1	Ole Miss 4-6#	L	Oxford
	5/5	North Florida 7-6	W	Columbia
	5/7	Mississippi St. 0-9#	L	Columbia
	5/8	Mississippi St. 6-9#	L	Columbia
	5/9	Mississippi St.4-3 (11)#	W	Columbia
	5/11	Clemson 2-7	L	Clemson
	5/14	Kentucky 12-6#	W	Lexington
	5/15	Kentucky 9-0#	W	Lexington
	5/16	Kentucky 11-6#	W	Lexington
		,		
	5/18	App State 2-0	W	Columbia
	5/20	Tennessee 4-10#	L	Columbia
	5/21	Tennessee 3-2#	W	Columbia
	5/22	Tennessee 4-5#	L	Columbia
	5/25	Alabama 3-9*	L	Hoover
	6/4	Virginia 4-3\$	W	Columbia
	6/5	Old Dominion 1-2\$	L	Columbia
	015		L	Columbia
	616	Virginia 2.20		
	6/6 # S-	Virginia 2-3\$ utheastern Conference Ga		Columbia

— Southeastern Conference Game * — Southeastern Conference Tournament Game

\$ — NCAA Regional

2022 (27-28, 13-17 SEC; Runs 314, Opp. 321) Coach: Mark Kingston Date Opponent Score WLT Site

2/18	UNC Greensboro 9-7	W	Columbia
2/19	UNC Greensboro 4-5	L	Columbia
2/20	UNC Greensboro8-7 (10		Columbia
2/22	Winthrop 7-1	W	Columbia
2/25	G. Washington 13-4	W	Columbia
2/26	G. Washington 10-6	W	Columbia
2/26	G. Washington 5-0	W	Columbia
3/1	App State 9-6	W	Charlotte
3/4	Clemson 2-3	L	Columbia
3/5	Clemson 2-10	Ĺ	Segra Park
3/6	Clemson 2-5	Ĺ	Clemson
3/8	Xavier 7-15	Ĺ	Columbia
3/12	Texas 5-9	Ĺ	Columbia
3/13	Texas 4-2 (7)	W	Columbia
3/13	Texas 9-4	W	Columbia
3/15	Gardner-Webb12-0 (7)	W	Columbia
3/13	Tennessee 3-8#	Ľ	Knoxville
3/18	Tennessee 2-5#	L	Knoxville
		L	Knoxville
3/20			
3/22	The Citadel 3-4	L L	Charleston
3/24	Vanderbilt 0-10#		Columbia
3/25	Vanderbilt 8-2#	W	Columbia
3/26	Vanderbilt 8-6#	W	Columbia
3/29	Presbyterian 6-9	L	Columbia
4/1	Missouri 4-1#	W	Columbia, Mo.
4/2	Missouri 7-8#	L	Columbia, Mo.
4/3	Missouri 3-10#	L	Columbia, Mo.
4/6	North Carolina 15-2	W	Charlotte
4/8	Georgia 2-3#	L	Columbia
4/9	Georgia 13-7#	W	Columbia
4/10	Georgia 9-13#	L	Columbia
4/12	North Florida 4-2	W	Columbia
4/14	Ole Miss 1-9#	L	Columbia
4/15	Ole Miss 4-2#	W	Columbia
4/16	Ole Miss 9-8#	W	Columbia
4/20	Winthrop 5-2	W	Rock Hill
4/22	Auburn 3-6#	L	Auburn
4/23	Auburn 6-8#	L	Auburn
4/24	Auburn 0-2#	L	Auburn
4/28	Alabama 6-5#	W	Columbia
4/29	Alabama 2-1#	W	Columbia
4/30	Alabama 11-5#	W	Columbia
5/4	N.C. A&T 9-4	W	Columbia
5/6	Texas A&M 4-16#	L	College Station
5/7	Texas A&M 12-13#	L	College Station
5/8	Texas A&M 9-4#	W	College Station
5/10	USC Upstate 6-9	L	Columbia
5/13	Kentucky 11-3#	W	Columbia
5/14	Kentucky 7-0#	W	Columbia
5/15	Kentucky 1-7#	L	Columbia
5/17	Charlotte 3-8	Ĺ	Columbia
5/19	Florida 5-14#	Ĺ	Gainesville
5/20	Florida 0-8#	Ĺ	Gainesville
5/21	Florida 4-1#	W	Gainesville
5/24	Florida $1-2 (10)^*$	L	Hoover
141		г	1100/01

— Southeastern Conference Game * — Southeastern Conference Tournament Game

LETTERWINNERS

$\mathbf{A} \bullet \mathbf{A} \bullet \mathbf{A}$

Abbott, Lawrence 1935 Adams, Brian 1994-1995 Adams, Chris 1991-92 Adams, Eddie 1978 Adams, John 2004 Adams, Mike 1990-91 Adams, Milton 1913-14-15-16 Adams, Pat 1921-24-25 Adams, Red 1925-26-28 Adams, Tiger 1944-45 Adkins, Adrian 1988 Adler, Tony 2001-02 Aiken, J. H. 1902-03-04 Aleffer, Al 1944 Aldrich, Charlie 1985-86-87 Allen, Brady 2019-21 Allen, Gus 1919 Allen, Gus 1949-50-51 Allen, Neil 1943 Alexander, Clay 1934-35-36 Alexander, Wilson 1947 Alvarez 1915-16 Anderson, Billy (Butch) 1968-69-70-71 Anderson, DeSean 2011 Anderson, Kent 1982-83-84 Anderson, Kyle 2016 Anderson, Walker 1949-50 Andrews, Red 1946-47 Angiolini, Tim 1998-99 Arbinger, Jason 1996 Arendas, DC 2013-14-15-16 Ashmore, Austin 2010 Ashton 1906 Askins, Hal 1935 Atwood, Will 2006-07-08 Austin, Cade 2022 Aycock, Calhoun 1941

B • B • B

Babel, Jeb 1981-82 Badolato, Jim 1993-94 Bailey, Scott 1986-87-88 Baker 1923 Baker, Jared 1990-91-92 Baksh, Ray 1993-94-95 Bangs, Parker 2008-09-10 Barbaro, Jesse 2009 Barber, Scott 1998-99-2000 Barfield, Howard 1970-71 Bargiacchi, Fred 1948 Barkley, Rick 1972-73 Barksdale, Bruce 1914-15-16 Barksdale, Carl 1911 Barnett, Al 1964-65 Barns, Jeff 1985-86-87 Baroody, Mac 1997 Barron, C. H. 1899 Barron, Red 1925 Bascuas, Ernie 2000 Bass, Earl 1972-74-75 Bates, Jeff 1917 Bates, Nick 1999 Bauer, Peter 1998-99-2000 Baxter, Dick 1938-39-40 Baynham, Brett 1978-79-80-81 Beal, Evan 2012-13-14 Beall, Julian 1930 Beall, Ted 1918 Beam, George 1970-71-72-73 Beamon, Nick 1987 Beamon, Jonah 2019 Beary, Robert 2010-11 Beatson, Brian 1987-88-89-90 Beaumont, Chuck 1995 Becker, Matthew 2022 Belcher, Nolan 2009-10-12-13 Belk, Brandt 2022 Belk, Jukey 1922-23 Bell, Gary 2001-02 Belser, Irvine 1909-10 Belser, J.E. 1901-02-03-04 Belser, Richie Hugh 1905-06-07-08 Bennett, Jaret 2021 Bennett, T.J. 1900 Berlin, Henry 1947-49 Bernstein, Russ 1944 Berry, A.L. 1897-99 Berryhill, Luke 2019 Beverly, Forrest 2003-05-06-07 Biernat, Joe 1992-93 Blackmon, Bill 1944

Blackwell, Chad 2004 Blair, Horace 1933-34-35 Blair, Danny 2016-17-18 Blair, Roy 1931-32-33 Bledsoe, Ross 1980 Blewett 1903-05 Blount, Alston 1920 Blume, Bill 1944-45 Boatwright, W.H. 1924 Boatwright, Mark 1979-80 Boineau, Ed (Bru) 1930-31 Boley, Steve 1984-85-86 Bolton, Eddie 1969-70 Bondurant, Steven 2000-01-02-03 Bono, Chris 2001 Boozer 1912-13 Bordenick, Ryan 1995-96-97-98 Bosnic, Julian 2021 Bouknight, Kip 1998-99-2000-01 Boulware, Herbert 1906 Bowen 1918 Bowers, Colie 2016-17 Boyd, Bill 1926-27 Boyle, Chris 1981-82-83-84 Boylston, Donnie 1925 Brabham, P.E. 1925 Bradley Jr., Jackie 2009-10-11 Brainard, Roger 1987-88 Branham, Donnie 1971-72-73-75 Bravo, Rico 1999-2000-02-03 Bravo, Rico 1999-2000-0 Bray, Steven 1997 Brazell, Carl 1953-54-55 Braswell, Michael 2022 Brembs, Dutch 1945 Brewer, Joel 2019 Brice, J. 1897 Brice, Tom 1923 Bricker, Mike 1987-88-89-90 Bride, Jonah 2016-17-18 Bridges, Bobby 1959 Bridges, Sawyer 2017-18-19 Brigham, Bill 1930-31 Bright, Onnor 2012-13-14-15 Britt, Curt 2013-14 Brockington, Paul 1938-39-40 Brodzinski, Greg 2011 Brogdon, Clint 1934-35-36 Brooker, A.H. 1897-98-99-1900 Brooker, I. C. 1903-04-05 Brooker, N.W. 1897 Brooker, R.F. 1899 Brooks, David 1996 Broome, Stephen 2003 Brotherton, Howard 1965 Brown, Ansel (Jackie) 1970 Brown, Bill 1936 Brown, Charles 1907 Brown, Chris 2005-06 Brown, Chuck 1935 Brown, George 1917 Brown, Hardin 1987-88-89 Brown, Jay 2007-09-10 Brown, John Willis 1934-35-36 Brown, Kyle 2006 Brown, Roger 1959-60-61 Brown, Sheldon 2001 Brown, Shedon 2001 Browning, Buck 1916-17 Bryant, Bobby 1965-66-67 Buckner, Billy 2004 Bullock, Red 1921 Burgess, Colin 2021-22 Burgess, Lee 1987 Burke, Kevin 1982 Burke, Sam 1926-27 Burke, Sam 1920-27 Burkhalter, L.L. 1897 Burney, Will 1907 Burns, John 1937-38-39 Burns, L. 1906 Burrell, Alex 2008-10-11 Buscher, Brian 2002-03 Byrd, Francis 1919 Byrd, Sam 1947 с•с•с Cafe', Sadry 2003

Cafe', Sadry 2003 Calcutt 1922 Caldwell, Buddy 1968-69-70-71 Caldwell, Elliott 2014-15 Callil, George 2019-21 Calvert, Mark 1980-81-82-83 Camp, Bill 1948-49-50-51 Campbell, Matt 2002-03-04

Campbell, Michael 2003-04-05-06 Campbell, Noah 2018-19 Cardwell, Joe 1988-89 Cargill, Doug 1966 Carlos, Jay 1997 Carpenter, Pete 1971-72 Carraway, Rod 1980-81 Carroll 1909 Carson, Shon 2013 Carter, Chris 2001 Carter, Ethan 2010 Carter, Garrett 1985-86-87-88 Cartwright, George 1908 Carwile, R.E. 1899-1900-01 Cash, Bill 1967-68-69 Cash, David 2004 Cash, David 2004 Caskey, Mike 1954 Casey, Will 2008-09-11 Causey, Toots 1924-25 Celek, Brison 2010-12-13-14 Chakales, Jamie 1975-76-77-78 Chambliss, John Paul 1975-76-77 Chambliss, John Paul 1965 Chandler, C. 1917 Chandler, Dick 1916-17 Chandler, S.R. 1920 Chandler, S.R. 1920 Chandler, Walter 1927-28-29 Chapman, Logan 2018 Chapman, Ridge 2018 Chastain, Billy 1989 Chester, Eddie 1965-66-67 Childs, L.D. 1901-02 Chinnes, Lloyd 1948-49-50 Choate, Drew 1971-72-73-74 Christian, Ahmad 2013 Christopher, Reggie 1963-64 Churchich, Jeff 1985-86 Churchwell, Donnie 1969-70-71 Cino, Connor 2021-22 Cisco, Mike 2006-07-08 Claffey, Joe 1945 Clark, G.T. 1946 Clark, L.N. (Monk) 1927-28 Clark, Tom 1950 Clarke, Sumpter 1915-16-17-18 Clarke, Wes 2019-21 Clary, Ed 1937-38-39 Clary, Wilburn 1935-36-37 Clay, Wilburn 1935-36-37 Clay 1903-05 Cogburn, W.C. (Red) 1901-02-04 Coker, Donald 1955 Coker, Robby 1983-84 Coleman, John 1962-63-64 Collins, Clint 1998-99-2000 Commander 1908 Cone, Gene 2014-15-16 Conrad 1918 Clemmons 1920 Cloyd 1920 Cook, Mike 1983-84-85 Cook, Steve 1975-76 Cooley, John 1954-55-56 Cooper, Bill 1927-28-29 Cooper, Blake 2007-08-09-10 Cooper, W.A. 1900 Cooper, Alfred (Whitey) 1938 Corigliano, Pete 1968-69 Corley, Dave 1963-64-65 Correll, Ernie 1931-32-33 Cortes, Carlos 2017-18 Costen, TJ 2012-13 Costner, Jordan 2007-08-09 Couch, Jack 1946-47-48-49 Coutlangus, Jon 2002-03 Covington 1911 Cox, Jimmy 1952-53-54 Cox, Tommy 1945-46 Coyne, Parker 2018-19-21-22 Craig, Jim 1957-58-59 Crapps, Ronnie 1976-77-78-79 Crawford, George 1940-41 Crawford, Quincy 1947 Cribb, Keith 1947-48-49 Crisp, Adam 2007-08 Crisp, Andrew 2006-07-08-09 Cromer, Burke 1989-90-91-92 Cromer, D.T. 1990-91-92 Cromer, David 2022 Cromer, Mike 1974-75 Cromer, Tripp 1987-88-89 Cropper, Canaan 2015-16 Cross, Bob 1955-56 Crowe, Wil 2014-15-17 Cruse, Andrew 2005-06

Curl, Jim 1978-79-80-81 Currie, Brian 1985-86-87 Curry, Mike 1996-97-98

D • D • D

Dalles, Justin 2009 Danner, Matt 1997-98 Dantzler, LB 2012-13 Darnell, James 2006-07-08 Datin, Joe 1985-86 Davis, 1918 Davis, Bundy 1908 Davis, C.F. 1900-01-02-03 Davis, John 1906-07-08 DeBoer, Rob 1991-92-93-94 Dees, Brennan 2000 Demario, Angelo 1941 Demurias, Eddy 2018 Desportes, U.G. 1908 Destino, Alex 2015-16-17 Destino, Frank 1958 Dezenzo, Mike 1992-93-94-95 Diaz, Chris 1993-94-95 Dick, Anthony 1923 Dickert, L.C. 1925 Dickson, 1903-04-05 Dietz, Emmett 1952 Disher, Phil 2005-06-07-08 Donald, Cliff 2002-03-04-05 Donald, Jerry 1957-58 Donelan, Bill 1930 Dour, Craig 1994-95-96-97 Dour, Craig 1994-93-96-9 Driver, Everett 1945-46 DuBose, Pierce 1912 DuBose, Theodore 1906 Duckett, Fred 1951-52-53 Duckworth 1917 Dunham, Earl 1941-42-43 Dunlap, Dunnie 1964-65 Durham, Earl (Big) 1937-38 Durham, Lit 1937 Dusenbury, Barney 1948-49 Duval 1903-04 Dyson, Sam 2008-09-10 Dyson, Trey 1999-2000-01-02

$E \bullet E \bullet E$

Eaddy, 1925 Earduy, 1923 Eargle, Guy (Bugsy) 1968 Earhart, Griff 1959-60-61 Easterling, Jeff 1992-93 Ebert, Nick 2009-10 Ector, Thad 2022 Edens, H.H. (Hap) 1929-30-31 Edens, Welser 1913-14 Edmunds, Harry 1895-96-97 Edwards, Brian 1961 Edwards, Ray 1929 Edwards, Sean 1993-94 Edwards, Van 1937 Edwins 1921 Ellenburg, Bob 1959-60 Ellerbe, Frank 1953-54-55-56 Elzey 1916 Elliott, Roger 1964 Ellis, Fred 1936 Enders, Kyle 2007-08-09-10 English, Jacob 2019 English, Jacob 2019 English, Tanner 2012-13-14 Epps, George 1960-61-62 Esposito, Michael 2022 Erbaugh, Larry 1969-70-71-72 Erwin 1923 Evans, J.G. 1899 Evans, Ray 1917-18-19-20 Evans, Les 1964-65-66 Evans, Rocky 2002 Evans, Ronnie 1967-68 Evans, Sean 1991 Evans, Steve 1921 Evatt, Red 1940 Everett, Adam 1997-98 Eyster, Andrew 2019-21-22

F • F • F

Fair 1908 Fair, Mike 1966-67-68 Faircloth, Grady 1950-51 Fant, John 1903-04-05 Farnsworth, John 1961-62-63 Farotto, Alex 2006-07-08-09 Farr, Jim 1926-27-28

Farr, Thomas 2021 Farquharson, Etienne 1979-80 Fears 1944 Felder, William 1900-01-02 Fetner, Red 1944-45 Fetner, Ted 1962-63 Fields, Brandon 2021 Fillingim, Van Earl 1941-42 Fiori, Vince 2013-14-15-16 Finley, Art 1981-82-83 Fisher, Jim 1949-50 Fisher, Pete 1983-84 Fisher, Ward 1956-57 Fleming, Jim 1930-37 Fletcher, Jason 2004-05 Flint, Christian 2017 Flowers 1915-16 Floyd, Haynie 1951-52 Floyd, Michael 2001 Floyd, Terry 1968-69 Ford, Eddie 1972-73-74 Fort 1914 Foster 1930 Fountain, Dick 1945-46 Fox, Neil 1981-82-83-84 Foxworth, W.H. 1910 Fraser, Jimmy 1951-52 Frick, Buddy 1955 Friddle, Joey 2005 Frierson, Bill 1956 Frye, Jerry: 1959 Fulmer, Ronnie 1969-70-71 Funderburke, Marion 1958

Gameerels Baseball

G•G•G

Gaalema, Hal 1978-79 Gage, T.M. 1912 Gage, 1.M. 1912 Galloway, Bennett 1993-94 Gambrell, John 1971-72-73-74 Ganopulos, Cole 2019 Gant 1903-05 Gardiner, Nick 2003-04 Garland, H.C. 1907 Garener, Mcl 1962 George, Mel 1942 Gibbes, James 1906-07-08 Gibson, Claude 1908-09-10 Gibson, J. Heyward 1903-05 Gibson, Thomas 1909-10 Giesler, Neil 2005-06 Gilland, Dan 1904-05 Gilland, Luke 1900-01-02-03 Gilray, Chris 1908 Gilray, Chris 1988 Gilreath, John 2018-19-21-22 Gleason, H.H. (Whitey) 1944 Gmitter, Joe 1989-90 Goddard, Craig 1988-89 Godshall, Lefty 1926-27-28 Godwin, Nick 2007-08 Gonce, Garris 2001-02 Good, Jim 1935-36-37 Goodlake, E.E. 1945 Gordon, Don 1980-81-82 Gore, Jordan 2014-15 Graham, Albert 1924 Gramling, Johnny 1952 Grant 1914 Grantz, Jeff 1973-74-75-76 Grasso, Eddie 1961-62 Grasso, Eddle 1961-62 Graydon, Clint 1910 Graydon, William 1914 Green, Charles 1913-14 Greenfield, Bob 1939-40 Greenwood, Jared 2002-03 Gregg, Davy 2003-04-05 Gregory, John 2003-04-05-06 Greiner, Grayson 2012-13-14 Greiner, Grayson 2012-13-14 Greiner, Hoke 1962-63-64 Gresham, 1909 Gressette, Marion 1921-22-23 Gressette, Tatum 1922 Grich, Rich 1963-64-65 Griner, Joe 1945 Grinestaff, Robbie 2006-7 Gronkiewicz, Lee 1999-2000-01 Gross, J. 1927 Grosvenor, Ross 2016-17 Groves, Roger 1959-60 Grugan, Joe 1939-40-41 Gugino, Mark 1992-93-94 Gunter, Guy 1901-02-03-04

H • **H** • **H**

Hadden, Randy 1999 Hagan, Harold (Bo) 1947-49-50

Cullen, Chris 2016-17-18-19

Gameerek, Baseball,

Hagood 1918 Hall, Noah 2022 Halsall, Walter (Mouse) 1943 Hambright, Fred 1932-33-34 Hamilton, Harry 1933-34 Hamlin 1906 Hancock, Garry 1975 Haney, Bobby 2009-10 Hardee, Joey 1987 Hardwick, Sean 1990-91-92 Harley, Bill 1930-31-32 Harley, Dylan 2019 Harper, Bryan 2011 Harper, Charles 1909-10 Harrington, Patrick 2012-13-14-15 Harris, J.B. 1899 Harris, Justin 2002-03 Harrison, Dean 1991 Harrison, Skimp 1942-43 Harvey, Brantley 1920-21 Harvin, Will (Red) 1947 Harwas, Oliver 1996 Haswell, Tyler 2015-16-17 Hatcher, Wade 1982-84 Havens, Reese 2006-07-08 Havird, Oliver 1909-10 Haynie, Jason 1993-94-95-96 Heckle, Billy 1971-72 Heinrich, Jeff 2021 Heise, Harvey 1981-82-83-84 Hembree, Heath 2008 Hempy, Arik 2004-05-07 Henderson, Dana 1933-34-35 Henderson, E.H. 1907 Hendon 1944 Henson, J.B.(Pinhead) 1937-39-40 Henson, Lucian 1937-38-39 Herbert 1909 Hernandez, Chris 2002-03 Hernandez, Larry 1982-83 Heyward, Barnwell 1905-06-07 Heyward, Daniel 1914 Hicks, James 2022 Hicks, N.B. (Swetto) 1930-31-32 Hightower, Etienne 1996-97 Hill, Adam 2016-17-18 Hill, Eddie 1970-71-72-73 Hilliard, Alan 1970-71-72-73 Hinkel, John 1974-75-76-77 Hinson, Gage 2019 Hinson, Kevin 1993-94 Hoff, Eddie 1997-98 Hofferth, Tom 1952-53-54 Hogan, Matt 2022 Hogan, Riley 2017-18 Holladay, Jordan 2019 Holland, Bill 1922-23-24 Holler, Ed (Punky) 1961-62 Holliday, Carlyle 1941-42 Hollins, Dave 1985-86-87 Hollins, Paul 1978-79-80-81 Holmes, Colby 2010-11-12-13 Honeycutt, Harris 2004-06-07 Hopkins, TJ 2016-17-18-19 Hopper, Justin 2008-09 Hornung, Carson 2022 Horton, Ernest 1915-16-17 Horton, Tack 1921 Hoshour, Chad 1996-97 Houston, Phil 1969-70-71-72 Howell, Pepper 1946 Hoxit, Truman 1940-41-42 Hucks, Brian 1994-95-96 Hughes, Tex 1945 Hunt, Jarred 1999 Hunter, Aidan 2022 Hurst, Cheyne 2006-07 Hutchens, Hal 1976-77-78-79 Hyman, Waldo 1941-42 Hymson, June 1939-40-41

I • I • I

Iller, Wes 1995 Ingram, Bill 1949 Insana, Jim 1976 Irby, Pierce 1905-06-07 Iskenderian, George 2013

1.1.1

Jackson, A.P. 1925-27 Jacobsen, Kyle 2018

James, Charles (Foots) 1945 James, William 1908 Janowicz, Nate 1999-2000 Jarrett, Jim 1953-54-55-56 Jasciewicz, Alex 1924 Jeffcoat, Bryon 1998-99-2000-01 Jeffords, Bill 1923-24-25-26 Jeffords, Jeff 2005-06-07 Ienkins, Bill 1931-32-33 Jenkins, Glenn 1984-85 Jenkins, Ian 2019 Jenkins, Lewis 1985-86 Jewell, Larry 1955-56-57 Jodie, Brett 1996-97-98 Johnson, Allen 1973-74 Johnson, Curtis 2007-08-09 Johnson, Dietrich 1994 Johnson, Jerry 1963-64 Johnson, Joe 1943 Johnson, Mike 1971-72-73-74 Johnson, Preston 2015 Johnson, Randy 1994 Johnson, Roy 1936 Johnson, Tyler 2015-16-17 Johnston, Joe 1948-49 Jones, Curtis 1957-58-59 Jones, Demos 1951 Jones, Dempsey 1906-07-08 Jones, Dempsey 1950 Jones, Eli 2022 Jones, George 1958 Jones, Jeffery 2009-10 Jones, John 1962-63 Jones, John 2016-17 Jones, Marty 1998 Jones, R. 1909 Jones, T. 1910-11 Jones, Tommy 1969-70 Jones, Travis 2007 Jones, Wallie 1967-68-69 Jonson, Greg 1977-78-79-80 Jordan, Brannon 2021 Jordan, Wade 2003 Joye, Steve 1966 Joyner 1929

James, Bernard 1935-36-37

К•К•К

Kalmbach, Lynn 1936-37 Kanian, Leonard 1940-41 Keatley, Greg 1975-76 Kearse, Faber 1923 Keels, Bo 1929-30-31 Kelly, Bill 1963 Kelly, Tripp 1998-99-2000-01 Kennedy, Dean 1990-91 Kern, Bob 1920-21-22-23 Kerr, Robert 1915 Kerry, Brett 2019-21 Ketchum, Dave 1956-57-58 Killian, Keith 1982-83-84-85 Kimrey, Bill 1975 Kincaid, James (Blackie) 1950-54 King, Adron 1949 King, Benton 1951 King, David 1973 King, Steve 1973-75-76-77 King, Tommy 2004-05 Kirby, Bryan 1997 Kirkman 1926 Kirven, Kay 1942-43 Kish, Bobby 1979-80-81 Kish, Mark 1976-77-78-79 Kite, Red 1945 Kleinknecht, Bob 1970-71-72-73 Kline, Trent 2006-07 Klugh, W.B. 1910 Knab, Josh 2013 Kneece, J.J. (Country) 1934-35-36 Knox, Frankie 1962-63 Knox, Mic 1998-99 Koch, Logan 2014-15 Kohn, August 1918-19 Kolbert, Steve 1992-93 Kondro, Brett 1998-99 Korinek, Kurt 1982 Koumas, Forrest 2011-12-13 Kraly, Steve 1979 Kucharski, Joe 1980-81-82 Kuldell, Curley 1944

L•L•L

Lail, Harley 2007-08

Langston, John 1919-20-21-22 Langston, L.A. 1914-15 Lassonde, Pat 1971-72 Lattimore, Bill 1950 Laval, Buddy 1930-31 Lavigne, Ray 1974-75 Lawhorne, Érnie 1943 Lawler, Brian 1989-90-91-92 Lawson, Graham 2017-18 Lawton 1917 Lawrimore, J.B. 1957-58 LeCroy, Talmadge 2022 Lee, Buddy 1954-55 Lee, Colby 2017 Lee, Ricky 1980 Leech, Jose, ph 1915 LeHeup, Andy 1973-74-75 Leitner, John 1941-42 Lemmon, Murphy 1956-57-58 Lendenski, Eddie 1985-86 Leopard, Eddie 1981 Leviton, Matt 1995 Lewis, Jim 1976-77 Lewis, Keith 1987 Lewis, Rocky 1981-82-83-84 Lewis, Tim 1973-74-75-76 Lewis, Will 1988-89-90-91 Lillard, Joe 1924-25 Lillo, Phil 1987-88 Link, Wally 1944 Linza, Keegan 2008 Little, D. 1899 Littlejohn, J.N. 1900 Livornese, Tony 1969-70 Lloyd, Daniel 2019-21 Lomas, Hunter 2018 Long, Charlie 1947 Long, J.C. 1924-25 Long, Johnny 1977-78 Lowery, Rob 1980-81 Lowry, Billy 1938-39-40 Lubert, Dennis 1979-80-81-82 Luckstone, Tom 1972-73-74-75 Luczak, Dan 2006 Lyles, Jimmy 1944-45 Lynch, Doug 1986-87 Lynch, Ed 1974-75-76-77 Lyon, Jack 1938 M • M • M Mack, DeAngelo 2007-08-09 Mack, Derrick 1989 Mack, James 1911 Mackie, Scott 1982-83-84-85 MacLane, Tommy 2001 Madden, Kevin 2022 Madden, Zack 2014 Magan, Bill 1961 Magin, Ray 1944-45 Mahoney, Jack 2021-22 Mahoney, Ryan 2004-05 Mahoney, Sam 2008 Major 1919 Makar, Craig 1990 Malone, A.W. 1900 Malloy, T.W. 1903-04 Mapes, Mark 1995-96

Laing, Pat 1969

Lalor, Conor 2003-05-06

Lamar, Billy 1926-27-28

Lamb, Ronnie 1964-65 Lambert, Andy 2005-06 Lambert, Jay 1998-99

Lambert, Scott 1985-86

LaMotte, Bill 1964-65-66 Latorre, John (Lip) 1951 Lance, Gary 1969-70

Lambros, Elijah 2022

Land, Joe 1968-69-70

Laney 1895 Landrum, Bill 1978-80

Landry, Joe 1978-79 Laneham, Pat 1945

Lambright 1920

Lane, Pete 1947

Martz, Randy 1977 Marzilli, Evan 2010-11-12 Mason 1895 Mason 1905 Marzullo, Arnie 1969 Mata, Jose 2010-11 Matthews, Adam 2009-10-11-12 Matusek, Frank 1973-74 Maxwell, Brock 2014 Mauro, Bob 1966-67-68 Mayes 1905 Maynard, Wally 1992-93-94-95 McAndrew, Jovi 1989-90 McBeth, Marcus 1999-2000-01 McCamie, Zac 2004-05 McCarthy, Joe 1980-81 McCarty, Tim 2005 McCathern, Jack 1962-63-64 Lansford, Jimmy 1961-62-63 McCord, Toy 1967-68 McCrady, Shack 1932 McCravy, Capers 1937-38 McCutchen, Thomas 1895 Langston, Dan 1912-13-14-15 McCutchen, Will 1899 McDaniel, Trey 2003 McDonald, Josh 2005 McDougall, Allie 1932-33 McGee, Mike 1989-90 McGhee, John 1899 McGowan, M. 1912 McGowan, Bill 1912-13 McGuire, Mike 1992-93 McHenry, John 2000 McIlwain, Brandon 2016 McKay, Douglas 1903-05 McLaurin, C.H. 1897 McLean, Chuck 1974-75-76-7 McMichael, Loveard 1964-65-66 McMillan, Mark 1983 McMillan, Tom 1909-10-11-12-13 McNickle, Trey 2014 McSween 1911-12 McTeer 1914 Meade, Pete 1986-87 Medlin, Grimes 2009 Medlin, Wallie 1967-68 Melillo, Kevin 2002-03-04 Mendham, David 2021 Menhart, Dave 1986-87-88 Merrifield, Whit 2008-09-10 Messemer, Ray 1978 Messina, Cole 2022 Metts, Arthur (Reddy) 1910-11-12-13 Metzger, John 1989-90 Meyer, Drew 2000-01-02 Meyer, Frankie 1924 Mikell, P.V. 1897 Mills, John 1911-12-13-14 Mills, Muddy 1940 Miller 1921 Miller, Billy 1925-26-27 Miller, Billy 1942-43 Miller, Bobby 1984-85 Miller, Brandon 2009 Milone, Brennan 2021 Mincey, Cody 2014-15 Mirando, Al 1960 Mirmow, Eddie 1919 Mitchell, Allen 1985-86 Mitchell, Clay 2008 Mitchell, Jack 1950-51 Mixon, Tom 1976-78 Mlodzinski, Carmen 2018-19 Mobley, Bo 2000 Moise 1901 Molnar, Gene 1953-54 Montgomery, C 1895 Montgomery, Jordan 2012-13-14 Moody, Tommy 1970-71-72 Mooney, Marcus 2014-15-16 Mooney, Peter 2011 Moore, Bobby 1964 Moore, Brent 1994-95-96-97 Moore, J. Ott 1910-11-12 Moore, Paul 1903-05 Moorman 1895 Morales, Adrian 2010-11 Morgan, Dan 1959 Morgan, Reid 2019 Marchbanks, David 2001-02-03 Morhardt, Greg 1982-83-84 Morris, Cody 2017-18 Morris, Bill 1993-94 Morris, Jeff 1985-86 Moseley 1924 Moseley, Dick 1963-64-65 Martin, Kyle 2012-13-14-15

LETTERWINNERS

Mosser, Rob 1990-91-92-93 Munn, John 1933-34-35 Munny, John 1933-34-35 Munson, Logan 2011-12 Murphy, Bart 1977-78 Murray, Brandon 2015-16-17 Murrell, Dave 1965 Musselwhite, Tyler 2008 Myers, Donnie 1965 Myers, Noah 2021

$N \bullet N \bullet N$

Neff, Steven 2009-10-11 Nelson, Mark 1985-86-87-88 Nelson, Shane 1999-2000 Ness, Richard 1976-77-78-79 Neville, Nick 2019 Newhouse, Casey 1995 Newman, Everett 1959-60-61 Newman, T.H. 1946 Newton, F.C. 1916 Nichols, Lee 1989 Nicholson, Don 1944 Nidiffer, Buddy 1956-57-58 Noble, Bob 1944-45 Nolan, Hubert 1927-28-29 Norman, Chris 1984 Norrell, Carroll 1957-58-59 Northcutt, Bobby 1964-65 Norton, Leon 1956-57-58

0.0.0

O'Bryan 1901 Oglesby, R.C. 1912 Oliver, Gene 1903-04-05 Olson, Jacob 2017-18-19 Ouzts, Bill 1931-32-33 Ouzts, Kenneth 1934 Owens, Sam 1910-11-12-13

P • P • P

Pace, Scott 1992-93-94 Pacitti, Gregg 1995 Pack, Brandon 2000 Padgett, Dean 1947 Pankake, Joey 2012-13-14 Pankovits, Jim 1974-75-76 Paris, Steve 1970 Parke, John 2014-15-17 Parker 1895 Parker 1918 Parker, Bruce 1984 Parks, Hank 2003-04 Parler, J.D. 1923-24 Parmenter, Gary 1983 Parnell, Jeff 1990-91-92-93 Parone, Harry 1946-47-48-49 Parrish, R.L. 1899 Parrish, Robbie 1974-75-76-77 Partyka, Frank 1966-67-68 Patrone, Joe 1939-40-41 Paxton, Ian 2005-06 Payne, Erik 2011-12-13 Pearce, Steve 2004-05 Pearsall, J.J. 1993-94-95 Pelham, C.P. 1899-1900 Pelzer, Wynn 2005-06-07 Perez, Qunntin 2019 Perozo, Rex 1984-85 Perrin, Lewis 1906-07-08 Perrin, W.B. 1908-09 Perritt, Olin 1913 Perry, Mac 1965 Peters, Andrew 2021 Peters, Pete 1922-23 Peters, Yaron 2001-02 Petoskey, Billy 1970-71-72 Petty, Archie 1939 Phillips, Ashley 1939 Phillips, Keith 1944-45 Phipps, Jackson 2021 Pickett, Bayard 1943 Pike, Weber 2014-15 Pinkerton, Jim 1946-47-48-49 Pittman, Jack 1965 Plaxico, Arthur 1914-15 Plamman, George 1944 Player, Roy 1941-42 Plexico, Jeremy 2000 Plummer, Chris 2000-01 Poe, Adam 1997-98-99 Poliakoff, Matthew 1932 Polk, Riley 1985-86 Pomar, Jason 1996-97-98-99

Marquhardt, John 1978-79

Martin, Charlie 1915-16 Martin, Drew 2006-07

Marsh, Brent 2005

Martin, Jared 2015

Martin, W.C. 1903-05

LETTERWINNERS

Pope, Kyle 2002 Porter, Jimmie 1919-20-21-22-23 Porter, Jimmie 1929-30-31 Posey, Sammy (Rube) 1905 Poston 1925 Poston, Jamie 1997-98-99-2000 Powell, Landon 2001-02-03-04 Pratt, Rich 1990-91-92-93 Price, Brett 1999-2000-01 Price, Larry 1982-83-84-85 Price, Matt 2010-11-12 Pridgen, Bill 1952 Privette, Hunter 2012-14 Proctor, Louis 1947 Propst, Jordan 2009-10 Provey, Colton 2016 Pudlock, Bruce 1970-71-72-73 Purdy, Leonard 1923 Pvne, Mark 1987

Q•Q•Q

Quick, Melvin 1959-60

$R \bullet R \bullet R$

Radar, Kirby 1949-50 Ramsey, Bob 1957-58 Rast, Ed 1954 Ratledge, Jonathan 2006 Ravan, Steve 1965-66 Rawl, Aaron 2002-03-04-05 Rawl, Otis 1951-52-53 Rawls, James 2009 Ready, Roger 1949 Reagan, Josh 2014-15-16-17 Reames, Jay 1994 Reaves, H.A. 1925-26-27 Reece, Cleon 1957-58-59 Reed, Casey 1983-84-85-86 Reed, Richard 1904-05 Reeves, Dan 1964 Reeves, Zach 2003-04 Reid, Buzzy 1966 Reinhold, Steven 2004-05-06-07 Reitmeier, Billy 1967-68-69 Rembert, Henry 1906-07-08-09 Repsher, Don 1974-75-76-7 Revan, Jimmy 2010 Reynolds, Jason 1995 Reynolds, Tommy 1932-33 Reynolds, Tommy 1959 Rhame, Bebe 1949-50 Rhame, Lee 1923-24 Rhea, Ken 1962-63 Rhino, Tim 1982 Rhoden, Graham 1939-40-41 Richards, James P. 1920-21-22 Richards, "Liberty Hill" 1914-15 Richards, Porter 1931-32 Richardson, Roger 1983 Richbourg, J.A. 1897 Richey, Rodney 1986-87 Riddle, Matt 2000-01-02-03 Rickett, Sandy 1989-90 Ridgik, Mark 1982 Riggins, Lefty 1926-28-29 Rinehart, Rob 1984-85 Rios, Marcos 1999-2000 Ripley, Rip 1946 Ritch, Paul 1927-28 Rivers, Dean 1948-49 Rizzuto, Phil 1976 Robbins, Bob 1933-34 Roberts, Brian 1999 Roberts, Johnny 1945 Robinson, Bobby 1960-61-62 Robinson, Gene 1938-39-40 Robinson, Melvin(Bo)1970-71-72-73 Robinson, Michael 2021 Rodgers, Randy 1978-79 Rodriguez, Jose 2008 Rogers, Bill 1925-26-27 Rogers, Bobby 1949-50-51 Rogers, Chandler 1927-28 Rogers, John (Jeep) 1942 Rogers, Robby 1972-73-74 Rollings, Bob 1967 Rollins, Allen 1931 Rollins, Heath 2004 Roof, Jimmy 1957-58-59 Rose, Ted 1993-94 Rosefield, Ken 1957-58-59 Rosenberg, Dante 2012-13 Roskie, Ken 1941-42

Ross, Craig, 1993-94 Ross, Jason 2002 Roth, Michael 2009-10-11-12 Rountree, Brian 1988-89 Row, Justin 2017-18 Royal, Richard 2008-10 Rudisill, Bill 1913-14 Rudisill, Fred 1914 Rudolph, Chuck 1944-45-46 Ruehr, Fred 1902 Ruff, Laney 1906-162-63 Rush, George 1990-91 Rushing, Greg 1994-95

s • s • s

Saccone, Michael 1996 Sadler 1911 Saiko, Graham 2013 Salley, Kenneth 1926-27-28 Sanders, Country 1921-22-23 Sanders, Will 2021-22 Satterfield, Alex 2013 Satterfield, Joe 2021 Sawyer, Clint 1985-86 Scarpa, Dan 1965-66-67 Schacte 1916 Schmidt, Clarke 2015-16-17 Schrock, Max 2013-14-15 Scolamiero, Clark 2015-16 Scott 1927 Scott, Aaron 1978-79 Scott, Mitchell 1947-48-50 Scott, Reed 2014-15-16-17 Scott, Scotty 1926-27-28 Seaborn, Cole 1916-17-18-20 Seaton, Tim 2002-03 Seddon, Joel, 2012-13-14 Seoane, Charlie 1988 Seiderman, S.C. (Si) 1926 Sexton, Patrick 1996-98 Shand, Monroe 1900 Shaw 1943 Shaw, H.B. 1910 Shea, Jimmy 1954 Shea, Walt 1948-49-50-51 Sheltich 1925 Shepherd, Jerry 1991-92 Sherer, Frank 1947-48-49-50 Shook, TJ 2018-19 Shore, Bunky 1956-58-60 Shuler, John 1913-14 Shull, Ken 1972-73-74 Siau, Dan 1986 Sightler, Josiah 2019-21-22 Sikes, Eddie 1930-31 Simmons, John 1981 Simpson, Charles 1906-07-08-09 Simpson, F.W. 1910 Simrill, Frank 1916-17 Sims, Chad 1989 Sims, Cy 1915-16-17 Sims, Lana 1916-17-18 Siopes, Mike 1987-88 Sisk, Mike 1972-74 Sizemore, W.C. 1920 Skalangya, Johnny 1944-45-46 Skinner, Rube 1919 Small, David 1974-75-76-77 Small, Hank 1972-73-74-75 Small, Martin 1979-80-81 Smith, 1915 Smith, 1915 Smith, Bobby 1924-25-26 Smith, Bobby 1961-62 Smith, Claude 1911-12 Smith, D.J. 2004 Smith Demetric 1999-2002-03 Smith, Hyde 1919 Smith, Jimbo 1968-69-70 Smith, Larry 1951 Smith, Lewis 1907-08-09 Smith, Sydney 1902-03 Smith, Thomas 1928-29-30 Smoak, Justin 2006-07-08 Smyth, Dave 1986-87 Snipes 1916 Snipes, Rock 1922-23-24 Snoddy, Fred 1943-47 Songini, Mike 1987-88 Spahr 1896 Spahr, H.L 1900-01-02 Speer, Tyler 1997 Spigner, Chris 1999-2000-01-02 Spires, Tony 1988-89 Spotts, Al 1952-53-54 St. Laurent, Jim 1983-84

Stamper, John 2001 Stanley, Don 1968-69-70 Stanley, Mark 2003-04-05 Stanton, Eric 1996-97-98 Stark, Marcus 1941-42 Steagall, Collin 2015 Stegall, Randy 1994-95 Stein, Andy 1990-91 Stephens, Billy 1951-52 Stephens, Charles (Rusty) 1949 Stephenson, Charlie 1948-49-50-51 Stoddard, Bob 1927-28-29 Stoddard, Hugh 1929-30 Stokes, Ernie 1935 Stokes, Johnny 1950-51-52 Stokes, Madison 2015-16-17-18 Stokes, Pete 1956-57-58 Stokes, Stacy 1991-92-93-94 Stokes, Tom 1990-91 Stone, Evan 2022 Stone, Jerry 1960 Stoney, A. Burnet 1914-15 Stoops, Jim 1992-93-94-95 Streater, Mason 2018 Streicher, Rob 1996-97 Strickland, Mickey 1960 Strong, Scotty 1995 Stroud, Heber (Rock) 1938-39-40 Sullivan, John 1981-82-83-84 Sullivan, Patrick 2010-11-12-13 Sullivan, Sean 2012-13 Suttle, A.B. 1944 Sweatt, Wesley 2019-21-22 Swindell, Jeff 1982 Swink, Marion 1924-25-26 Swink, William 1925-26-27-28 Swygert, Bud 1959-60-61 Swygert, John 1906 Sykes, John 1947-48-49-50 Szakacsi, John (Cy) 1948-49-50 Szwejbka, Ryan 1994-95-96-97 **T • T • T** Tabor, Lewis 1936-37-38 Tarrer, Bill 1955 Tarrer, E.T. 1899 Tarter, Mike 1991-92-93-94 Tate, Bruce 1941-45-46 Taylor, Blake 2001-02 Tavlor, Bo 1983-85 Taylor, George 1895-96-97 Taylor, Hunter 2015-16-17-18 Taylor, John 2010-11 Taylor, Keith 1979-80 Taylor, Mark 1986-87-88 Taylor, Walter 1906 Teal, Isom 1922 Tedards, J. 1906 Thaw, Jamey 1980-81-82 Theusen, Dick 1955-56-58 Thomas, Brady 2009-10-11 Thomas, Brett 2021-22 Thomas, Craig 2005-07-08 Thomas, Scott 1974-75-76-77 Thomas, Skeets 1988-89-90 Thomas, Steve 2000-01-02 Thomason, Drake 2012-13 Thompson 1924 Thompson 1944 Thompson, Matt 1996-97 Thompson, Randy 1991-92 Thompson-Williams, Dom 2016 Thrasher, Bill 1944-45 Threehouse, Matt 1989-91-92-93 Timmons, Herbert 1920 Tindall, Bob 1945 Toalson, Mike 1976-77-78 Todd, Brandon 2006-08 Tolbert, LT 2016-17-18 Tolleson, Steven 2003-04-05 Tolman, Adam 2002 Tomlin, Don 1935-36-37 Tompkins, Bennie 1933 Tompkins, Freddie 1933 Tonelli, Joe 1964-65-66 Toney, C.L. 1917 Townsend 1911 Townsend, Scott 1963 Traynham, Tom 1963

Stamey, Craig 1987-88

Tringali, Cam 2019-21-22 Triplett, Bryan 2003-04 Trippett, Bogan 1908-09-10 Trusheim, D.C. 1944 Tucker, Chase 2006 Tufenkjian, Otto 1964-65 Tunstall, Heyward 1952-53-54-55 Tunstall, Howard 1952-53-54-55 Turnball, W.C.R. 1899 Turner, Damarious 1995 Twitty, Jeff 1978-79 Tyler, Guy 1925

U • U • U Underwood, Bobby 1987-88 Urbanciz, Don 1968-69 Urquhart, Derick 1995-96-97-98 Usher, Jimmy 1958

v•v•v

Valdes-Fauli, Shawn 2006 Valincius, Vytas 2022 Van Bever, Mark 1975-76-77 Vanderhook Cory 2005 Vasquez, Jalen 2021-22 Vaughan, Archie 1930-31-32 Vaughn, James(Dinky) 1936 Vergason, Chase 2012-13 Verner, Jim 1897-98-99 Vogel, Matt 2014-15-16 Vollmer, Robby 1979-80-81 Von Kolnitz, Alfred (Fritz) 1912-13 **W • W • W**

Waddill, Cornelius 1900-01-02 Walker 1905 Walker 1915 Walker, Christian 2010-11-12 Walker, Matt 1999 Wallace, Chisholm 1921-22-23 Walling, Dave 1940 Walters, Brandon 1996-97 Ward, Greg 1972-73-74-75 Ward, Herb 1967 ward, Herb 1967 Waring, Bob 1916-17-18 Waring, Clark 1916-17-19 Waring, George 1915 Waring, Wingate 1909-10-11 Waters 1916-17 Watkins, Brad 1996 Watkins, William 1906 Watson 1905 Watson, Jake 2011 Watson, Herbert 1932-34 Watson, Rob 1994-95-96-97 Watson, Roy 1934-35-36 Watts, John 1910-11-12-13 Way, Granville 1945-46-47 Webb, Braden 2016 Webb, Tyler 2010-11-12-13 Webster 1922-24-26 Webster, Allie 1895-96-97 Weil, Scott 1996-97 Weins, CJ 2021-22 Welch, Kenny 1988-89 Welch, Ty 1989-90 Wells 1915 Wells, Rube 1951 Werner, Mike 1982-83 Wesley, John 2000-02 Wessinger 1918 West, Steve 1988 Westbrook, Price (Wes) 1978-79 Westmoreland, Adam 2009-11-12-13 Whetstone, Steven 1999-2000-01-02 Whaley 1915 Whatley, Lee 1986-87 Wheeler, Joe 1921-22-23-24 White, Brandon 2005 White, Derek 1982-83-84-85 White, Guy 1944-45 White, Lou 1929 White, Mack 1991-92-93-94 Whitener, W.C. (Chip) 1911 Whitfield, Jake 1997 Whittaker, Tim 1998-1999-2000-01

Wideberg, Sean 2007-08 Wideman, James 1910-11 Widener, Taylor 2014-15-16 Wilds, Samuel 1903-05-06 Willard, Jon 2005-06 Willcox, White 1903-04-05 Williams, Ben Joe 1937-38-39 Williams, Brian 1988-89-90 Williams, Charley 1961-62-63 Williams, Jake 2011 Williams, Jared 2016 Williams, Joe 1937 Williams, Matt 2015-16-17-18 Williams, Tom 1977-78-79-80 Williamson, Hook 1934-35-36 Willard, Jon 2005-06-07 Willis, Runt 1946-47 Willman, Dave 1989-90-91-92 Wilson 1903 Wilson, A. 1920 Wilson, Matt 1998-2000-01-02 Wilson, Phillip 1982-83 Wilson, Raymond 1920 Wilson, Roger (Red) 1947-49 Wilson, William (Mookie) 1977 Wimberly, Bob 1926-27-28 Winner, Braylen 2021-22 Windus, Mike 1927-28-29 Wingo, Scott 2008-09-10-11 Winn, Brendan 2004-05 Withers, H.H. 1900 Witt, Tray 1987-88-89 Wohrman Bill 1953-54-55 Wojcicki, Larry 1971-72-73-74 Wolf 1912 Wolf, Grayson 1932-33-34 Wolfe, Bill 1917-18 Wolfe, Oliver 1937-38-39 Womack, Larry 1966-67-68 Worthington, Al 1973 Wyche, Cyril 1908-10 Wyche, Grant 1911 Wynkoop, Jack 2013-14-15

Gammers Bareball

$\mathbf{Y} \bullet \mathbf{Y} \bullet \mathbf{Y}$

Yancey, Hogan 1900-01 Yonce, Walker 1933-34 Young, Charlie 1988-89-90-91 Young, Duckett 1928 Youngblood, E.W. 1925

$Z \bullet Z \bullet Z$

Zimmerman, Dan 1899-1900 Zuckerman, George 1938

TO	march	Jo	Ì Chù	ball	1									
	McKay Anders right. Lettered					at Tir	nmons	ville, S	6.C., 6	5-1, 18	0. Batt	ed right,	David Fla., 6	
Year	Club		Pos.	G	AB	R	н	2B	3B	HR	RBI	AVG	Year	Clu
1989	California	Α	SS	86	223	27	51	6	1	0	17	.229	1939	Phil
1990	California	Α	SS	49	143	16	44	6	1	1	5	.308		
Major	League Totals			135	366	43	95	12	2	1	22	.260	Horac	e Mich
Major	League Stolen	Bases:	1989	(1).									threw	right. l
	0												Year	Club
Jackie	Bradley Jr. —	Born	April 1	9, 1990) at Ricł	ımon	d, Va.,	5-10,	190. I	Bats le	ft, thro	ws right.	1986	Calif
Letter	ed at Carolina	2009	-11.										1987	Calif
Year	Club	Lea.	Pos.	G	AB	R	н	2B	3B	HR	RBI	AVG	1988	Calif
2013	Boston	А	OF	37	95	18	18	5	0	3	10	.189	1989	Mint
2014	Boston	А	OF	127	384	45	76	19	2	1	30	.198	1993	Balti
2015	Boston	А	OF	74	221	43	55	17	4	10	43	.249	Major	Leagu
2016	Boston	А	OF	156	558	94	149	30	7	26	87	.267	Jonath	an Th
2017	Boston	А	OF	133	482	58	118	19	3	17	63	.245	Bats le	ft, thr
2018	Boston	Α	OF	144	474	76	111	33	4	13	59	.234	Year	Club
2019	Boston	Α	OF	147	494	69	111	28	3	21	62	.225	2007	Cinc
2020	Boston	Α	OF	55	191	32	54	11	0	7	22	.283		
2021	Milwaukee	Ν	OF	134	387	39	63	14	3	6	29	.163	David	Thom
2022	Boston	Α	OF	92	271	21	57	19	1	3	29	.210	left, th	rew le
2022	Toronto	Α	OF	40	73	9	13	4	0	1	9	.178	Year	Clu
Major	League Totals			1139	3630	504	825	199	27	108	443	.227	2000	Cir
Major	League Stolen	Bases:	2013	(2); 201	4 (8); 20)15 (3); 2016	(9), 20	017 (8), 2018	(17), 2	019 (8),	2001	Cir
2020 (5), 2021 (7), 20)22 (2)). Tota	l 69.									Major	Leagu
	ar Game Recor	d											-	-
Year	Club		Pos.	G	AB	R	н	2B	3B	HR	RBI	AVG	Roy B	unyan
2016	American I	eague	OF	1	2	0	2	0	0	0	0	1.000	right, 1	threw
	Card Record												Year	Clu
Year	Club		Pos.	G	AB	R	н	2B	3B	HR	RBI	AVG	1993	St.
2022	Toronto	А	OF	1	1	0	0	0	0	0	0	.000	1994	St.
Divisi	on Series Reco	rd											1995	St.
Year	Club	Lea.	Pos.	G	AB	R	н	2B	3B	HR	RBI	AVG	1997	Los
2016	Boston	А	OF	3	10	0	1	0	0	0	0	.100	1998	Los
2017	Boston	А	OF	4	15	1	3	0	0	1	5	.200	1999	Los
2018	Boston	А	OF	4	12	2	2	1	0	0	0	.167	2000	Ho
2021	Milwaukee	Ν	OF	1	0	0	0	0	0	0	0	.000	2003	Ho
	e Championsh												Major	Leagu
2018	Boston	А	OF	5	15	3	3	1	0	2	9	.200		
Word	Series Record												Willia	m Cha
2018	Boston	А	OF	5	13	1	3	0	0	1	1	.231	right. 1	
						~							Year	Club
-	Michael Bride				995 at (Owas	so, Ok	la., 5-	10, 20)8. Ba	ts right	, throws	2020	Wash
	Lettered at Ca					-							2021	Pittsl
Year	Club		Pos.	G	AB	R	Н	2B	3B	HR	RBI	AVG	2022	Pittsl
2022	Oakland	A	IF	58	162	17	33	4	0	1	6	.204	Major	Leagu
Major	League Stolen	Bases:	2022	(1)										-
XV7-11-	т · (р	-11 \ D		п		27.10	NO2 . I	. .	C	()	17 D		James	
	m Jennings (B					2/, 19	983 at I	Jecatu	r, Ga.	, 6-2, 2	215. Ba	ats right,	throws	U
	s right. Lettere	-	-				D		n	F D	60 DI		Year	Clu
Year	Club	Lea				L	Pct.	H	R		SO BI		2011	San
		A	. 7			2	.333		20	20		6 4.70	2012	San
2007	Kansas City							37	-		11 4	4 3.21		
2008	Arizona	Ν					1.000	16	5	5		0 (/0		Leagu
2008 2009	Arizona Arizona	N N	16	77.	1 4	6	.400	16 94	57	55	64 2	9 6.40	Major Major	Leagu
2008 2009 2010	Arizona Arizona Arizona	N N N	16 13	77. 13.	$ \begin{array}{ccc} 1 & 4 \\ 0 & 0 \end{array} $	6 3	.400 .000	16 94 26	57 17	55 16	64 2 11	511.08	Major	Leagu League
2008 2009 2010 2013	Arizona Arizona Arizona Los Angeles	N N A	16 13	77. 13. 17.	$ \begin{array}{ccc} 1 & 4 \\ 0 & 0 \\ 1 & 1 \end{array} $	6 3 0	.400 .000 1.000	16 94 26 17	57 17 9	55 16 9	64 2 11 7	511.08 7 4.67	Major Elzie (Leagu League Clise D
2008 2009 2010 2013 2014	Arizona Arizona Arizona Los Angeles San Diego	N N A N	16 3 7 1	77. 13. 17. 5.	$ \begin{array}{cccccccccccccccccccccccccccccccccccc$	6 3 0 1	.400 .000 1.000 .000	16 94 26 17 6	57 17 9 3	55 16 9 3	64 2 11 7 4	511.08 7 4.67 4 4.76	Major Elzie (Attend	Leagu Leagu Clise D led Ca
2008 2009 2010 2013 2014 Nation	Arizona Arizona Arizona Los Angeles San Diego nal League Tota	N N A N Is	1 16 3 7 1 1 30	77. 13. 17. 5. 110.	$ \begin{array}{cccccccccccccccccccccccccccccccccccc$	6 3 0 1 10	.400 .000 1.000 .000 .333	16 94 26 17 6 142	57 17 9 3 82	55 16 9 3 79	64 29 11 7 4 90 42	511.08 7 4.67 4 4.76 2 6.46	Major Elzie C Attend Year	Leagu Leagu Clise D led Ca Club
2008 2009 2010 2013 2014 Nation Americ	Arizona Arizona Arizona Los Angeles San Diego nal League Tota can League Tota	N N A N Is als	1 16 3 7 1 1 30 14	77. 13. 17. 5. 110. 51.	$ \begin{array}{cccccccccccccccccccccccccccccccccccc$	6 3 0 1 10 2	.400 .000 1.000 .000 .333 .500	16 94 26 17 6 142 54	57 17 9 3 82 29	55 16 9 3 79 29	64 29 11 7 4 4 24 2	511.08 7 4.67 4 4.76 2 6.46 3 5.08	Major Elzie C Attend Year 1929	Leagu Leagu Clise D led Ca Club Broo
2008 2009 2010 2013 2014 Nation Americ	Arizona Arizona Arizona Los Angeles San Diego nal League Tota	N N A N Is als	1 16 3 7 1 1 30	77. 13. 17. 5. 110. 51.	$ \begin{array}{cccccccccccccccccccccccccccccccccccc$	6 3 0 1 10	.400 .000 1.000 .000 .333 .500	16 94 26 17 6 142 54	57 17 9 3 82 29	55 16 9 3 79	64 29 11 7 4 4 24 2	511.08 7 4.67 4 4.76 2 6.46	Major Elzie C Attend Year 1929 1930	Leagu Leagu Clise D led Ca Club Broo Broo
2008 2009 2010 2013 2014 Nation Americ Major	Arizona Arizona Los Angeles San Diego nal League Tota can League Totals	N N A N Is als	1 16 1 3 1 1 1 1 30 14 44	77. 13. 17. 5. 110. 51. 161.	1 4 0 0 1 1 2 0 0 5 1 2 1 7	6 3 0 1 10 2 12	.400 .000 1.000 .333 .500 .368	16 94 26 17 6 142 54 196	57 17 9 3 82 29 111	55 16 9 3 79 29 108 1	64 29 11 7 4 90 4 24 2 1 14 6	511.08 7 4.67 4 4.76 2 6.46 3 5.08 5 6.02	Major Elzie C Attend Year 1929 1930 1931	Leagu Leagu Clise D led Ca Club Broo Broo Phila
2008 2009 2010 2013 2014 Nation Americ Major Brian	Arizona Arizona Los Angeles San Diego nal League Tota can League Totals Phillip Buscho	N N A N Is als	I 16 I 3 I 1 I 1 30 14 44 Born A	77. 13. 17. 5. 110. 51. 161. pril 18,	1 4 0 0 1 1 2 0 0 5 1 2 1 7	6 3 0 1 10 2 12	.400 .000 1.000 .333 .500 .368	16 94 26 17 6 142 54 196	57 17 9 3 82 29 111	55 16 9 3 79 29 108 1	64 29 11 7 4 90 4 24 2 1 14 6	511.08 7 4.67 4 4.76 2 6.46 3 5.08 5 6.02	Major Elzie C Attend Year 1929 1930 1931 1932	Leagu Leagu Clise D led Ca Club Broo Broo Phila Phila
2008 2009 2010 2013 2014 Nation Americ Major Brian right.	Arizona Arizona Arizona Los Angeles San Diego nal League Tota can League Totals Phillip Busche Lettered at Ca	N N A Is als er — I rolina	I 16 I 3 I 1 I 1 30 I 1 A 44 Born A 2002	77. 13. 17. 5. 110. 51. 161. pril 18, -03.	1 4 0 0 1 1 2 0 0 5 1 2 1 7 1981 a	6 3 1 10 2 12 tt Jack	.400 .000 1.000 .333 .500 .368 xsonvill	16 94 26 17 6 142 54 196 le, Fla.	57 17 9 3 82 29 111 , 6-0,	55 16 9 3 79 29 108 1 200. F	64 29 11 7 4 4 90 42 24 22 114 69 Bats left	511.08 7 4.67 4 4.76 2 6.46 3 5.08 5 6.02	Major Elzie C Attend Year 1929 1930 1931 1932 1933	Leagu Leagu Clise D led Ca Broo Broo Phila Phila Pittsl
2008 2009 2010 2013 2014 Natior Americ Major Brian right. Year	Arizona Arizona Arizona Los Angeles San Diego nal League Tota can League Totals Phillip Buschd Lettered at Ca Club	N N A N Is als er — I rolina Lea.	1 16 3 37 1 1 30 14 44 Born A 2002 Pos.	77. 13. 17. 5. 110. 51. 161. pril 18, -03. G	1 4 0 0 1 1 2 0 0 5 1 2 1 7 1981 a AB	6 3 0 1 10 2 12 tt Jack	.400 .000 1.000 .333 .500 .368 xsonvill H	16 94 26 17 6 142 54 196 le, Fla. 2B	57 17 9 3 82 29 111 , 6-0, 3B	55 16 9 3 79 29 108 1 200. H HR	64 29 11 7 4 9 90 4 24 2 114 6 Bats left RBI	511.08 7 4.67 4 4.76 2 6.46 3 5.08 5 6.02 c, throws AVG	Major Elzie C Attend Year 1929 1930 1931 1932 1933 Major	Leagu Leagu Clise D led Ca Broo Broo Phila Phila Pittsl Leagu
2008 2009 2010 2013 2014 Natior Americ Major Brian right. Year 2007	Arizona Arizona Arizona Los Angeles San Diego nal League Tota can League Totals Phillip Busche Lettered at Ca Club Minnesota	N N A N Is als er — I rolina Lea. A	I 16 I 3 I 1 30 I 1 30 I 4 44 Born A 2002 Pos. 3B	77. 13. 17. 5. 110. 51. 161. pril 18, -03. G 33	1 4 0 0 1 1 2 0 0 5 1 2 1 7 1981 a AB 82	6 3 0 1 10 2 12 tt Jack R 8	.400 .000 1.000 .333 .500 .368 sonvill H 20	16 94 26 17 6 142 54 196 le, Fla. 2B 1	57 17 9 3 82 29 111 , 6-0, 3B 0	55 16 9 3 79 29 108 1 200. H HR 2	64 29 11 7 4 9 90 4 24 2 114 6 Bats left RBI 10	511.08 7 4.67 4 4.76 2 6.46 3 5.08 5 6.02 c, throws AVG .244	Major Elzie C Attend Year 1929 1930 1931 1932 1933	Leagu Leagu Clise D led Ca Broo Broo Phila Phila Pittsl Leagu
2008 2009 2010 2013 2014 Natior Americ Major Brian right. Year 2007 2008	Arizona Arizona Arizona Los Angeles San Diego nal League Tota League Totals Phillip Busche Lettered at Ca Club Minnesota Minnesota	N N A N Is als er — 1 rolina Lea. A A	1 16 3 7 1 1 30 14 44 Born A 2002 Pos. 3B 3B	77. 13. 17. 5. 110. 51. 161. 161. 03. G 33 70	1 4 0 0 1 1 2 0 0 5 1 2 1 7 1981 a AB 82 218	6 3 0 1 10 2 12 t Jack R 8 29	.400 .000 1.000 .333 .500 .368 xsonvill H 20 64	16 94 26 17 6 142 54 196 le, Fla. 2B 1 9	57 17 9 3 82 29 111 , 6-0, 3B 0 0	55 16 9 3 79 29 108 1 200. H HR 2 4	64 29 11 7 4 90 42 24 22 114 69 Bats left RBI 10 47	511.08 7 4.67 4 4.76 2 6.46 3 5.08 5 6.02 c, throws AVG .244 .294	Major Elzie C Attend Year 1929 1930 1931 1932 1933 Major	League League Clise D led Ca Broo Broo Phila Phila Pittsl League
2008 2009 2010 2013 2014 Natior Ameri- Major Brian right. Year 2007 2008 2009	Arizona Arizona Arizona Los Angeles San Diego nal League Tota can League Totals Phillip Busche Lettered at Ca Club Minnesota Minnesota	N N A N Is als er — I rolina Lea. A A A	I 16 I 3 I 1 30 I 1 30 I 4 44 Born A 2002 Pos. 3B	77. 13. 17. 5. 110. 51. 161. pril 18, -03. G 33 70 61	1 4 0 0 1 1 2 0 0 5 1 2 1 7 1981 a AB 82 218 136	6 3 0 1 10 2 12 12 xt Jack R 8 29 14	.400 .000 1.000 .333 .500 .368 xsonvill H 20 64 32	16 94 26 17 6 142 54 196 le, Fla. 2 B 1 9 3	57 17 9 3 82 29 111 , 6-0, 3B 0 0 1	55 16 9 3 79 29 108 1 200. F HR 2 4 2	64 29 11 7 4 90 42 24 22 114 69 Bats left RBI 10 47 12	511.08 7 4.67 4 4.76 2 6.46 3 5.08 5 6.02 c, throws AVG .244 .294 .235	Major Elzie C Attend Year 1929 1930 1931 1932 1933 Major Major Samue	League League Clise D led Ca Club Broo Broo Phila Phila Pittsl League League
2008 2009 2010 2013 2014 Natior Ameri- Major Brian right. Year 2007 2008 2009 Major	Arizona Arizona Arizona Los Angeles San Diego nal League Tota can League Totals Phillip Buschd Lettered at Ca Club Minnesota Minnesota Minnesota	N N A N Is als rolina Lea. A A A	I 16 I 3 I 1 30 I 4 Born A 2002 Pos. 3B 3B 3B	77. 13. 17. 5. 110. 51. 161. pril 18, -03. G 33 70 61 164	1 4 0 0 1 1 2 0 0 5 1 2 1 7 1981 a AB 82 218	6 3 0 1 10 2 12 t Jack R 8 29	.400 .000 1.000 .333 .500 .368 xsonvill H 20 64	16 94 26 17 6 142 54 196 le, Fla. 2B 1 9	57 17 9 3 82 29 111 , 6-0, 3B 0 0	55 16 9 3 79 29 108 1 200. H HR 2 4	64 29 11 7 4 90 42 24 22 114 69 Bats left RBI 10 47	511.08 7 4.67 4 4.76 2 6.46 3 5.08 5 6.02 c, throws AVG .244 .294	Major Elzie C Attend Year 1929 1930 1931 1932 1933 Major Major Samue Letterd	Leagu Leagu Clise D led Ca Club Broo Phila Phila Phila Pittsl Leagu Leagu Leagu cl Isaac ed at C
2008 2009 2010 2013 2014 Natior Ameri- Major Brian right. Year 2007 2008 2009 Major	Arizona Arizona Arizona Los Angeles San Diego nal League Tota can League Totals Phillip Busche Lettered at Ca Club Minnesota Minnesota	N N A N Is als rolina Lea. A A A	I 16 I 3 I 1 30 I 4 Born A 2002 Pos. 3B 3B 3B	77. 13. 17. 5. 110. 51. 161. pril 18, -03. G 33 70 61 164	1 4 0 0 1 1 2 0 0 5 1 2 1 7 1981 a AB 82 218 136	6 3 0 1 10 2 12 12 xt Jack R 8 29 14	.400 .000 1.000 .333 .500 .368 xsonvill H 20 64 32	16 94 26 17 6 142 54 196 le, Fla. 2 B 1 9 3	57 17 9 3 82 29 111 , 6-0, 3B 0 0 1	55 16 9 3 79 29 108 1 200. F HR 2 4 2	64 29 11 7 4 90 42 24 22 114 69 Bats left RBI 10 47 12	511.08 7 4.67 4 4.76 2 6.46 3 5.08 5 6.02 c, throws AVG .244 .294 .235	Major Elzie C Attend 1929 1930 1931 1932 1933 Major Major Samue Letter Year	League League Clise D led Ca Broo Broo Phila Phila Pittsl League League el Isaac ed at C Club
2008 2009 2010 2013 2014 Maior Brian right. Year 2007 2008 2009 Major Major	Arizona Arizona Arizona Los Angeles San Diego nal League Tota League Totals Phillip Buscha Lettered at Ca Club Minnesota Minnesota League Totals League Totals League Stolen	N N N A N S als er — I rolina Lea. A A A Bases:	I 16 I 3 7 I 1 300 14 44 Born A 2002 Pos. 3B 3B 3B 3B 2007	77. 13. 17. 5. 110. 51. 161. pril 18, -03. G 33 70 61 164 (1).	1 4 0 0 1 1 2 0 0 5 1 2 1 7 1981 a AB 82 218 136 436	6 3 0 1 10 2 12 tt Jack R 8 29 14 51	.400 .000 1.000 .333 .500 .368 xsonvill H 20 64 32 116	16 94 26 17 6 142 54 196 186 , Fla. 2B 1 9 3 13	57 17 9 3 82 29 111 , 6-0, 3B 0 0 1 1	55 16 9 3 79 29 108 1 200. H HR 2 4 2 8	64 29 11 7 4 90 4 24 22 114 6 Bats left RBI 10 47 12 69	511.08 7 4.67 4 4.76 2 6.46 3 5.08 5 6.02 3 5.08 5 6.02 5	Major Elzie C Attend Year 1929 1930 1931 1932 1933 Major Major Samue Lettera Year 2012	League League Clise D led Ca Broo Broo Phila Phila Pittsl League League ed at C Club Toro:
2008 2009 2010 2013 2014 Natior Americ Major Brian right. Year 2007 2008 2009 Major Major Bert E	Arizona Arizona Arizona Los Angeles San Diego nal League Tota can League Totals Phillip Busche Lettered at Ca Club Minnesota Minnesota League Totals League Totals League Stolen	N N N A N Is als er — I rolina Lea. A A A Bases:	 1 16 3 7 1 1 30 14 44 44 Born A 2002 Pos. 3B 3B 3B 3B 2007 Chapli 	77. 13. 17. 5. 110. 51. 161. pril 18, -03. G 33 70 61 164 (1). n — Bo	1 4 0 0 1 1 2 0 0 5 1 2 1 7 1981 a AB 82 218 136 436 rn Sept.	6 3 0 1 10 2 12 t Jack R 8 29 14 51	.400 .000 1.000 .333 .500 .368 csonvill H 20 64 32 116	16 94 26 17 6 142 54 196 1e, Fla. 2B 1 9 3 13 t Pelzer	57 17 9 3 82 29 111 , 6-0, 3B 0 0 1 1 1	55 16 9 3 79 29 108 1 200. F HR 2 4 2 8 died A	64 29 11 7 7 4 90 4 24 22 114 6 3ats left RBI 10 47 12 69 47	511.08 7 4.67 4 4.76 2 6.46 3 5.08 5 6.02 3 5.08 5 6.02 5	Major Elzie C Attend Year 1929 1930 1931 1932 1933 Major Samue Letter Year 2012 2013	Leagu Leagu Clise D led Ca Broo Broo Phila Phila Pittsl Leagu Leagu Leagu Leagu Club Toro Mian
2008 2009 2010 2013 2014 Natior Ameri- Major Brian right. Year 2007 2008 2009 Major Major Bert E Sanfor	Arizona Arizona Arizona Los Angeles San Diego nal League Tota can League Totals Phillip Busche Lettered at Ca Club Minnesota Minnesota League Totals League Totals League Stolen	N N N A N Is als er — I rolina Lea. A A A Bases: Bases:	 I 16 I 30 I 1 300 14 44 44 Born A 2002 Pos. 3B 3B 3B 2007 Chapli tted let 	77. 13. 17. 5. 110. 51. 161. pril 18, -03. G 33 70 61 164 (1). n — Bo ft, three	1 4 0 0 1 1 2 0 0 5 1 2 1 7 1981 a AB 82 218 136 436 rn Sept v right.	6 3 0 1 10 2 12 12 12 12 12 12 13 14 51 . 25 , 1 Atten	.400 .000 1.000 .333 .500 .368 sonvill H 20 64 32 116 1893 at nded C	16 94 26 17 6 142 54 196 186 1 9 3 13 13 Control Control	57 17 9 3 82 29 111 , 6-0, 0 1 1 1 , SC, a 191	55 16 9 3 79 29 108 1 200. F HR 2 4 2 8 died A 2-13-1	64 29 11 7 7 90 41 24 22 114 69 3ats left RBI 10 47 12 69 	511.08 7 4.67 4 4.76 3 5.08 5 6.02 c, throws AVG .244 .294 .235 .266 1978 at	Major Elzie C Attend Year 1929 1930 1931 1932 1933 Major Najor Samue Lettero Year 2012 2013 2014	Leagu Clise D led Ca Broo Broo Phila Pittsl Leagu Leagu Club Toro Mian Mian
2008 2009 2010 2013 2014 Natior Ameria Major Brian right. Year 2007 2008 2009 Major Major Bert E Sanfoo Year	Arizona Arizona Arizona Los Angeles San Diego nal League Tota can League Totals Phillip Busche Lettered at Ca Club Minnesota Minnesota Minnesota League Totals League Stolen dgar (Chappy, cl, FL, 5-7, 15 Club	N N N A N Is als er — 1 rolina. A A A A A A A A A A A A A A A A A A A	 1 166 3 3 7 7 1 1 300 14 44 44	77. 13. 17. 5. 110. 51. 161. 9. 9. 9. 9. 9. 9. 9. 9. 9. 9	1 4 0 0 1 1 2 0 0 5 1 2 1 7 1981 a AB 82 218 136 436 rn Sept. v right. AB	6 3 0 1 10 2 12 12 12 12 12 12 13 14 51 . 25 , 1 Atten R	.400 .000 1.000 .333 .500 .368 csonvill H 20 64 32 116 [893 at nded C H	16 94 26 17 6 142 54 196 1 1 1 1 9 3 13 13 CPEIZE Carolin 2B	57 17 9 3 82 29 111 , 6-0, 0 1 1 1 , SC, 3B 0 0 1 1 1 3B	55 16 9 3 79 29 108 1 200. F HR 2 4 2 8 died A 2-13-1 HR	64 29 11 7 7 90 42 24 22 114 69 3ats left RBI 10 47 12 69 ug. 15, 4. RBI	511.08 7 4.67 4 4.76 3 5.08 5 6.02 c, throws AVG .244 .294 .235 .266 1978 at AVG	Major Elzie C Attend Year 1929 1930 1931 1932 1933 Major Major Samue Letter Year 2012 2013 2014 2015	Leagu Leagu Clise D led Ca Broo Broo Phila Phila Phila Pittsl Leagu Leagu Leagu Club Toro Mian Mian
2008 2009 2010 2013 2014 Natior Ameri- Major Brian right. Year 2007 2008 2009 Major Major Bert E Sanfor Year 1920	Arizona Arizona Arizona Los Angeles San Diego nal League Tota can League Tot League Totals Phillip Busche Lettered at Ca Minnesota Minnesota League Totals League Stolen Edgar (Chapyzy, rd, FL, 5-7, 15 Club Boston	N N N A N Is als colina Lea. A Bases: Bases: Bases: A A A A A A A A A A A A A A A A A A A	 1 16 3 7 1 1 30 14 44 444 <li< td=""><td>77. 13. 17. 5. 110. 51. 161. pril 18, -03. G 33 70 61 164 (1). n — Boo ft, threw G 4</td><td>1 4 0 0 1 1 2 0 0 5 1 2 1 7 1981 a AB 82 218 136 436 rn Sept. v right. AB 5</td><td>6 3 0 1 10 2 12 12 12 12 12 12 12 12 12 12 12 12 12 12</td><td>.400 .000 1.000 .333 .500 .368 convill H 20 64 32 116 1893 at nded C H 1</td><td>16 94 26 17 6 54 196 142 54 196 196 3 13 13 13</td><td>57 17 9 3 82 29 111 , 6-0, 3B 0 1 1 1 5, SC, 3B 0 0 1 1 3B 0</td><td>55 16 9 3 79 29 200. F HR 2 200. F HR 2 4 2 8 died A 2-13-1 HR 0</td><td>64 29 11 7 7 90 42 90 42 24 22 114 69 8ats left RBI 10 47 12 69 49 47 12 69 49 47 12 69 49 12 12 12 12 12 12 12 12 12 12</td><td>511.08 7 4.67 4 4.76 3 5.08 5 6.02 a, throws AVG .244 .294 .235 .266 1978 at AVG .200</td><td>Major Elzie C Attend Year 1929 1930 1931 1932 1933 Major Major Samue Letter Year 2012 2013 2014 2015 2015</td><td>Leagu Clise D led Ca Club Broo Phila Phila Phila Leagu Leagu Club Toroo Miara Miara Miara</td></li<>	77. 13. 17. 5. 110. 51. 161. pril 18, -03. G 33 70 61 164 (1). n — Boo ft, threw G 4	1 4 0 0 1 1 2 0 0 5 1 2 1 7 1981 a AB 82 218 136 436 rn Sept. v right. AB 5	6 3 0 1 10 2 12 12 12 12 12 12 12 12 12 12 12 12 12 12	.400 .000 1.000 .333 .500 .368 convill H 20 64 32 116 1893 at nded C H 1	16 94 26 17 6 54 196 142 54 196 196 3 13 13 13	57 17 9 3 82 29 111 , 6-0, 3B 0 1 1 1 5, SC, 3B 0 0 1 1 3B 0	55 16 9 3 79 29 200. F HR 2 200. F HR 2 4 2 8 died A 2-13-1 HR 0	64 29 11 7 7 90 42 90 42 24 22 114 69 8ats left RBI 10 47 12 69 49 47 12 69 49 47 12 69 49 12 12 12 12 12 12 12 12 12 12	511.08 7 4.67 4 4.76 3 5.08 5 6.02 a, throws AVG .244 .294 .235 .266 1978 at AVG .200	Major Elzie C Attend Year 1929 1930 1931 1932 1933 Major Major Samue Letter Year 2012 2013 2014 2015 2015	Leagu Clise D led Ca Club Broo Phila Phila Phila Leagu Leagu Club Toroo Miara Miara Miara
2008 2009 2010 2013 2014 Natior Ameri Major Brian right. Year 2007 2008 2009 Major Major Bert E Sanfor Year 1920	Arizona Arizona Arizona Los Angeles San Diego nal League Tota can League Totals Phillip Busche Lettered at Ca Club Minnesota Minnesota League Totals League Stolen Edgar (Chappy, cl, EL, 5-7, 15 Club Boston Boston	N N N A N Is als cr — I rolina Lea. A A Bases: Bases: A A A A A A A A A A A A A A A A A A A	1 16 3 30 1 1 3 00 14 44 8000 A 44 8000 A 44 8000 A 44 8000 A 905. 3B 3B 3B 2007 Chapli ttted le 905. C C C	77. 13. 17. 5. 110. 51. 161. pril 18, -03. G 33 70 61 164 (1). n — Bo ft, threv G 4 3	1 4 0 0 1 1 2 0 0 5 1 2 1 7 1981 a 82 218 136 436 436 rn Sept. v right. AB 5 2	6 3 0 1 10 2 12 tt Jack 8 29 14 51 . 25, 1 Attem R 2 0	.400 .000 1.000 .333 .500 .368 convili H 20 64 32 116 8893 at nded C H 1 0	16 94 26 17 6 142 54 196 le, Fla. 2B 1 9 3 13 13 2 Pelzee: 2arolin 2B 1 0	57 17 9 3 82 29 111 , 6-0, 0 1 1 3B 0 0 1 1 1 3B 0 0 0 0 1 1 3B 0 0 0 0	55 16 9 3 79 29 108 1 200. F HR 2 4 4 2 8 died A 2 2-13-1 HR 0 0	64 29 11 7 7 4 4 22 24 22 14 69 Bats left RBI 10 47 12 69 .ug. 15, 4. RBI 10 47 12 69	511.08 7 4.67 4 4.76 2 6.46 3 5.08 5 6.02 3 5.08 5 6.02 3 5.08 5 6.02 3 5.08 5 6.02 2 44 2.294 2.294 2.235 2.266 1978 at AVG 2.200 0.000	Major Elzie C Attend Year 1929 1930 1931 1932 1933 Major Najor Samue Letter Year 2012 2013 2014 2015 2016	Leagu Clise D led Ca Club Broo Phila Phila Phila Phila Phila Phila Phila Phila Club Club Toro Mian Mian Mian Texa: Texa:
2008 2009 2010 2013 2014 Natior Ameri- Major Brian right. Year 2007 2008 2009 Major Major Bert F Sanfor Year 1920 1921 1922	Arizona Arizona Arizona Los Angeles San Diego nal League Tota can League Totals Phillip Busche Lettered at Ca Club Minnesota Minnesota League Totals League Totals League Stolen Edgar (Chappy, rd, FL, 5-7, 15 Club Boston Boston Boston	N N N A N Is als er — J rolina Lea. A A A Bases: Bases: A A A A A A A	 1 16 3 7 1 1 30 14 44 444 <li< td=""><td>77. 13. 17. 5. 110. 51. 161. pril 18, -03. G 33 70 61 164 (1). n — Bo ft, threw G 4 3 28</td><td>1 4 0 0 1 1 2 0 0 5 1 2 1 7 1981 a 82 218 136 436 rn Sept. v right. AB 5 2 69</td><td>6 3 0 1 10 2 12 tt Jack 8 8 29 14 51 . 25, 1 Attem R 2 0 8</td><td>.400 .000 .000 .333 .500 .368 H 20 64 32 116 H893 at nded C H 1 0 13</td><td>16 94 26 17 6 142 54 196 18 196 18 28 13 13 13 13 13 13 13 13</td><td>57 17 9 3 82 29 111 , 6-0, 0 1 1 3B 0 0 1 1 3B 0 0 1 1 3B 0 0 1</td><td>55 16 9 3 79 29 108 1 200. F HR 2 4 4 2 2 8 8 died A 2 2-13-1 HR 0 0 0</td><td>64 2: 11 7 7 4 4 22 22 22 114 62 Bass left RBI 10 47 12 69 ug. 15, 4. RBI 10 69 0 69 0 69 0 12 12 12 12 12 12 12 12 12 12</td><td>511.08 7 4.67 4 4.76 3 5.08 5 6.02 c, throws AVG .244 .294 .235 .266 1978 at AVG .200 .000 .188</td><td>Major Elzie C Attend Year 1929 1930 1931 1932 1933 Major Najor Samue Lettere Year 2013 2014 2015 2015 2016 2017</td><td>Leagu Leagu Clise D leed Ca Club Broo Broo Phila Phila Phila Phila Phila Phila Leagu Leagu Leagu Club Toro Mian Mian Miar Miar Texas Texas</td></li<>	77. 13. 17. 5. 110. 51. 161. pril 18, -03. G 33 70 61 164 (1). n — Bo ft, threw G 4 3 28	1 4 0 0 1 1 2 0 0 5 1 2 1 7 1981 a 82 218 136 436 rn Sept. v right. AB 5 2 69	6 3 0 1 10 2 12 tt Jack 8 8 29 14 51 . 25, 1 Attem R 2 0 8	.400 .000 .000 .333 .500 .368 H 20 64 32 116 H893 at nded C H 1 0 13	16 94 26 17 6 142 54 196 18 196 18 28 13 13 13 13 13 13 13 13	57 17 9 3 82 29 111 , 6-0, 0 1 1 3B 0 0 1 1 3B 0 0 1 1 3B 0 0 1	55 16 9 3 79 29 108 1 200. F HR 2 4 4 2 2 8 8 died A 2 2-13-1 HR 0 0 0	64 2: 11 7 7 4 4 22 22 22 114 62 Bass left RBI 10 47 12 69 ug. 15, 4. RBI 10 69 0 69 0 69 0 12 12 12 12 12 12 12 12 12 12	511.08 7 4.67 4 4.76 3 5.08 5 6.02 c, throws AVG .244 .294 .235 .266 1978 at AVG .200 .000 .188	Major Elzie C Attend Year 1929 1930 1931 1932 1933 Major Najor Samue Lettere Year 2013 2014 2015 2015 2016 2017	Leagu Leagu Clise D leed Ca Club Broo Broo Phila Phila Phila Phila Phila Phila Leagu Leagu Leagu Club Toro Mian Mian Miar Miar Texas Texas
2008 2009 2010 2013 2014 Natior Ameri- Major Brian right. Year 2007 2008 2009 Major Major Bert F Sanfor Year 1920 1921 1922	Arizona Arizona Arizona Los Angeles San Diego nal League Tota can League Totals Phillip Busche Lettered at Ca Club Minnesota Minnesota League Totals League Stolen Edgar (Chappy, cl, EL, 5-7, 15 Club Boston Boston	N N N A N Is als er — J rolina Lea. A A A Bases: Bases: A A A A A A A	1 16 3 30 1 1 3 00 14 44 8000 A 44 8000 A 44 8000 A 44 8000 A 905. 3B 3B 3B 2007 Chapli ttted le 905. C C C	77. 13. 17. 5. 110. 51. 161. pril 18, -03. G 33 70 61 164 (1). n — Bo ft, threv G 4 3	1 4 0 0 1 1 2 0 0 5 1 2 1 7 1981 a 82 218 136 436 436 rn Sept. v right. AB 5 2	6 3 0 1 10 2 12 tt Jack 8 29 14 51 . 25, 1 Attem R 2 0	.400 .000 1.000 .333 .500 .368 convili H 20 64 32 116 8893 at nded C H 1 0	16 94 26 17 6 142 54 196 le, Fla. 2B 1 9 3 13 13 2 Pelzee: 2arolin 2B 1 0	57 17 9 3 82 29 111 , 6-0, 0 1 1 3B 0 0 1 1 1 3B 0 0 0 0 1 1 3B 0 0 0 0	55 16 9 3 79 29 108 1 200. F HR 2 4 4 2 8 died A 2 2-13-1 HR 0 0	64 29 11 7 7 4 4 22 24 22 14 69 Bats left RBI 10 47 12 69 .ug. 15, 4. RBI 10 47 12 69	511.08 7 4.67 4 4.76 2 6.46 3 5.08 5 6.02 3 5.08 5 6.02 3 5.08 5 6.02 3 5.08 5 6.02 2 44 2.294 2.294 2.235 2.266 1978 at AVG 2.200 0.000	Major Elzie C Attend Year 1929 1930 1931 1932 1933 Major Major Samue Lettero Year 2012 2013 2014 2015 2016 2015 2016 2017	Leagu Leagu Clise D Broo Broo Phila Phila Phila Phila Phila Phila Leagu Leagu Leagu Club Toro Mian Mian Mian Texas Texas San I
2008 2009 2010 2013 2014 Natior Americ Major Brian right. Year 2007 2008 2009 Major Major Bert E Sanfor Year 1920 1921 1922 Major	Arizona Arizona Arizona Los Angeles San Diego nal League Tota can League Tota League Totals Phillip Busche Lettered at Ca Minnesota Minnesota Minnesota League Totals League Totals League Colapy red, FL, 5-7, 15 Club Boston Boston Boston League Totals	N N N N Is als ter — 1 rolina Lea. A A A Bases: Ed) (8. Ba Lea. A A A A A A A	[16 [3 7 7 1 1 300 14 44 44 80 rn A 4 2002 Pos. 3B 3B 3B 3B 2007 Chapli ttted le Pos. C C C C	77. 13. 17. 5. 110. 51. 161. pril 18, 03. G 33 70 61 164 (1). n — Bo 61 164 (1). n — Bo 62 33 28 35	1 4 0 0 1 1 1 2 1 7 1981 a AB 82 218 136 436 rm Septi v right. AB 5 2 69 76	6 3 0 1 10 2 12 12 12 12 12 12 12 12 14 51 . 25, 1 Atten R 29 14 51 . 25, 1 Atten 10 10 10 10 10 10 10 10 10 10	.400 .000 .333 .500 .368 sonvili H 20 64 432 116 8893 att 116 8893 att 116 H 1 0 13 14	16 94 26 17 6 142 54 196 le, Fla. 2B 1 9 3 3 13 13 2 2 8 10 0 1 2 0 1 2	57 17 9 3 29 111 , 6-0, 3B 0 0 1 1 3B 0 0 0 1 1 3B 0 0 0 1 1 1 3B	55 16 9 3 79 29 108 1 200. F HR 2 2 4 4 2 2 3 8 died A 2-13-1 HR 0 0 0 0	64 2: 11 7 7 90 4 24 2; 114 6 8 ats left RBI 10 47 7 2 69 8 ats left RBI 10 47 7 22 69 8 ats left 7 7 7 8 ats left 7 7 8 ats left 7 8 ats left 8 ats left	511.08 7 4.67 4 4.76 3 5.08 5 6.02 a, throws AVG .244 .235 .266 1978 at AVG .200 .000 .188 .188	Major Elzie C Attend Year 1929 1930 1931 1932 1933 Major Major Samue Letter Year 2012 2013 2014 2015 2015 2015 2016 2017 2017 2018	Leagu Leagu Clise D led Ca Broo Phila Phil
2008 2009 2010 2013 2014 Natior Ameri- Major Brian right. Year 2007 2008 2009 Major Major Bert E Sanfor Year 1922 Major Sump	Arizona Arizona Arizona Arizona Los Angeles San Diego nal League Tota can League Totals Phillip Busche Lettered at Ca Club Minnesota Minnesota League Totals League Stolen Club Boston Boston Boston Boston League Totals	N N N N S S S S S S S S S S S S S S S S	[16 [33 77 [1 30 14 44 860m A 3002 Pos. 38 38 38 38 38 2007 Chapli Ctuelle Pos. C C C C C	77. 13. 17. 5. 110. 51. 161. pril 18, -03. G 33 70 61 164. (1). n — Bo ft, threv G 4 3 28 35 	1 4 0 0 1 1 1 2 2 0 0 5 1 2 2 1 7 1981 a 82 218 136 436 436 rn Septr v right. AB 5 2 69 76 97 at Sa'	6 3 0 1 10 2 12 12 12 12 14 51 Atter R 2 0 8 10 2 2 9 14 51 Atter 8 10 10 2 12 14 51 10 10 10 10 10 10 10 10 10 1	.400 .000 .333 .500 .368 scsonvill H H 20 64 32 116 893 at nded C H 1 0 13 14	16 94 26 17 6 142 54 196 18 , Fla. 28 1 9 3 13 13 13 14 2 26 1 19 6 1 17 17 17 17 17 17 17	57 17 9 3 22 29 111 3B 0 0 1 1 3B 0 0 1 1 3B 0 0 1 1 1 4arch	55 16 9 3 79 29 108 1 200. F HR 2 2 4 4 2 8 8 died A 2-13-1 HR 0 0 0 0 16, 19	64 22 7 3 90 4 24 2 24 2 24 2 24 2 24 2 24 2 2 3 3 4 69 8 8 8 8 8 10 47 12 69 9 9 4 4 8 8 10 47 12 69 9 9 4 4 7 12 69 9 9 69 8 10 10 10 10 10 10 10 10 10 10 10 10 10	511.08 7 4.67 4 4.76 3 5.08 5 6.02 a, throws AVG .244 .235 .266 1978 at AVG .200 .000 .188 .188	Major Elzie C Attend Year 1929 1930 1931 1932 1933 Major Samue Letter Year 2012 2013 2014 2015 2016 2017 2018 2018 2019	Leagu Leagu Lise D led Ca Club Broo Broo Phila Phila Phila Phila Phila Phila Phila Phila Phila Phila Phila Club Toro Mian Mian Mian Mian Mian San I San I San I
2008 2009 2010 2013 2014 Natior Ameri Major Brian right. Year 2007 2008 2009 Major Major Bert F Sanfor Year 1920 1921 1922 Major Sump TN, 5	Arizona Arizona Arizona Los Angeles San Diego nal League Tota Can League Totals Phillip Busche Lettered at Ca Club Minnesota Minnesota League Totals League Stolen Edgar (Chappy, rd, FL, 5-7, 15 Club Boston Boston Boston League Totals ter Ellis Clarke -11, 170. Batt	N N N A N Is als cr — 1 rolina Lea. A A A Bases: Bases: A A A A A A A A A A A A A A A A A A A	[16 [3] 7 [1] 1 30 14 44 80orn A 44 80orn A 44 80orn A 3B 3B 3B 2007 Chapli 1ttted le Pos. 3B 2007 Chapli ttted le C C C	77. 13. 17. 5. 110. 51. 161. pril 18, -03. G 33 70 61 164 (1). n — Bo ft, threw G 4 3 28 35 	1 4 0 0 1 1 1 2 2 0 0 5 1 2 2 1 7 1981 a 82 218 136 436 wright. AB 5 2 69 76 97 at Sat	6 3 0 1 10 2 12 12 12 12 12 12 14 51 51 8 29 14 51 8 20 14 51 8 20 14 51 8 10 2 2 9 14 51 8 8 10 10 10 10 10 10 10 10 10 10	.400 .000 .333 .500 .368 asonvill H 20 64 32 116 8893 at nded C H 1 0 13 14	16 94 26 17 6 142 54 196 18 196 18 28 13 13 13 13 13 14 26 19 3 3 13 13 14 26 17 17 17 17 17 17 17 17	57 17 9 3 22 29 111 3B 0 0 1 1 3B 0 0 1 1 3B 0 0 1 1 1 3B 0 0 1 1 1 3B 0 0 1 1 1 3B 3B 0 0 1 1 1 3B 3 3 3 3 3 3 3 3 3 3 3 3 3 3 3	55 16 9 3 79 29 108 1 200. F HR 2 4 2 8 died A 2-13-1 HR 0 0 0 0 1 6, 19 5-17-1;	64 2: 7 : 7 : 90 4: 24 2: 24 2: 114 6: 8 RBI 10 47 12 69 	511.08 7 4.67 4 4.76 5 5.08 5 6.02 c, throws AVG .244 .235 .266 1978 at AVG .200 .000 .188 .184 noxville,	Major Elzie C Attend Year 1929 1930 1931 1932 1933 Major Najor Samue Letter Year 2013 2014 2015 2016 2017 2016 2017 2017 2018 2019	Leagu Leagu Lise D led Ca Club Broo Phila
2008 2009 2010 2013 2014 Natior Ameri- Major Brian right. Year 2007 2008 2009 Major Major Bert E Sanfor Year 1920 1921 1922 Major Sump TN, 5 Year	Arizona Arizona Arizona Arizona Los Angeles San Diego nal League Tota can League Totals Phillip Busche Lettered at Ca Club Minnesota Minnesota League Totals League Totals League Stolen Edgar (Chappy, rd, FL, 5-7, 15 Club Boston Boston Boston League Totals ter Ellis Clarke -11, 170. Batt Club	N N N N A N S als Folina Lea. A A A Bases: Bases: Bases: A A A A A A A A A A A A A A A A A A A	[16 [33 7 7] 1 30 14 44 44 44 44 8000 A 44 44 44 8000 A 44 9002 Pos. 3B 3B 3B 3B 3B 2007 Chapli ttted le Pos. C C C C C C	77. 13. 17. 5. 110. 51. 161. pril 18, -03. G 33 70 61 164 (1). n — Bo ft, threw G 4 3 28 35 18, 18, 18 ew righ G	1 4 0 0 1 1 1 2 1 2 1 7 1981 a 82 218 136 436 436 436 97 at Saa t. Lette AB	6 3 0 1 10 2 12 12 12 14 51 .25, 1 Atter R 2 0 8 10 vanna ered a R	.400 .000 .333 .500 .368 ecsonvill H 200 64 32 116 H 8893 at nded C H 1 0 13 14 t, Carol H	16 94 26 17 6 142 54 196 le, Fla. 2B 3 13 13 2 8 Carolin 2B 0 1 2 2 died M tina 19 2B	57 17 9 38 29 111 , 6-0, 0 1 1 3B 0 0 1 1 3B 0 0 1 1 1 4arch 1/15-1(3B	55 16 9 3 79 29 108 1 200. F HR 2 2 4 2 2 0. F HR 0 0 0 0 0 16, 19 5-17-11 HR	64 2: 7 3 90 4: 24 2: 24 2: 114 6: 83ats left 10 4 7 12 69 10 12 69 12 69 12 69 10 67 12 69 10 67 12 69 10 10 69 10 10 10 10 10 10 10 10 10 10	511.08 7 4.67 4 4.76 3 5.08 5 6.02 c, throws AVG .244 .294 .235 .266 1978 at AVG .000 .188 .184 moxville, AVG	Major Elzie C Attend Year 1929 1930 1931 1932 1933 Major Najor Samue Letter Year 2012 2013 2014 2015 2016 2017 2017 2017 2017 2018 2019 Nation	Leagu Leagu Lise D led Ca Club Broo Phila
2008 2009 2010 2013 2014 Natior Ameri- Major Brian right. Year 2007 2008 2009 Major Major Bert E Sanfor Year 1920 1921 1922 Major Sump TN, 5 Year 1920	Arizona Arizona Arizona Los Angeles San Diego nal League Tota can League Tota League Totals Phillip Busche Lettered at Ca Minnesota Minnesota Minnesota League Totals League Stolen Edgar (Chappy; rd, FL, 5-7, 15 Club Boston Boston Boston League Totals ter Ellis Clarke e-11, 170. Batt Club Chicago	N N N N N S Is als colina Lea. A A A Bases: Bases: Bases: A A A A A A A A A A A A A A A A A A A	[16 [3 3 7 1 1 1 30 14 44 8 6 6 7 8 8 8 8 3 8 3 8 3 8 3 8 3 8 3 8 3 8 2007 Chapli 1 1 1 3 8 3 8 3 8 2007 Chapli 1 1 9 6 7 7 7 1 1 1 3 0 1 4 4 4 7 7 7 7 1 1 1 3 0 1 4 4 4 7 7 7 7 1 1 1 3 0 7 7 7 7 1 1 1 3 0 7 2 7 7 8 3 8 3 8 3 8 3 8 3 8 3 8 3 8 3 8 3	77. 13. 17. 5. 110. 51. 161. pril 18, -03. G 33 70 61 164 (1). n — Bo ft, threv G 4 328 35 18, 18 G 1 	1 4 0 0 1 1 1 2 1 2 1 7 1981 a AB 82 218 136 436 436 436 97 at Saa 69 76 97 at Saa 3	6 3 0 1 10 2 12 12 14 51 Attented R 29 14 51 Attented R 20 14 51 Attented R 20 14 51 Attented R 8 9 14 51 Attented 8 9 14 51 Attented 8 9 14 51 Attented 8 9 14 51 Attented 8 9 14 51 Attented 8 9 14 51 Attented 8 9 14 51 Attented 8 9 14 51 Attented 8 8 9 14 51 Attented 8 9 14 51 Attented 8 9 14 51 Attented 8 9 14 51 3 10 10 10 10 10 10 10 10 10 10	.400 .000 .333 .500 .368 ssonvill H 20 64 32 116 8893 atd nded C H 1 0 0 13 14 14 k, GA, t Carolo H 1	16 94 26 17 6 142 54 196 le, Fla. 2B 1 9 9 3 3 13 13 2 Carolin 2B 1 0 1 2 2 died M lina 19 2B 0	57 17 9 32 29 111 , 6-0, 0 1 1 3B 0 0 1 1 3B 0 0 1 1 1 4arch 0 15-1(3B 0 0	55 16 9 3 79 29 108 1 200. F HR 2 4 2 2 8 died A 2-13-1 HR 0 0 0 0 16, 19 5-17-1; HR 0 0 0 0 0 0 0 0 0 0 0 0 0	64 2: 11 : 7 : 90 4: 24 2: 114 6: 8 : 8 : 8 : 8 : 8 : 8 : 8 : 10 10 47 12 69 10 47 12 69 10 4. 8 : 8 : 8 : 8 : 8 : 8 : 10 10 10 10 10 10 10 10 10 10	511.08 7 4.67 4 4.76 3 5.08 5 6.02 c, throws AVG .244 .235 .266 1978 at AVG .200 .000 .188 .184 noxville, AVG .333	Major Elzie C Attend Year 1929 1930 1931 1932 1933 Major Najor Samue Letter Year 2013 2014 2015 2016 2017 2016 2017 2017 2018 2019	Leagu Leagu Lise D led Ca Club Broo Phila
2008 2009 2010 2013 2014 Natior Ameri- Major Brian right. Year 2007 2008 2009 Major Major Bert E Sanfor Year 1920 1921 1922 Major Sump TN, 5 Year 1920	Arizona Arizona Arizona Arizona Los Angeles San Diego nal League Tota can League Totals Phillip Busche Lettered at Ca Club Minnesota Minnesota League Totals League Totals League Stolen Edgar (Chappy, rd, FL, 5-7, 15 Club Boston Boston Boston League Totals ter Ellis Clarke -11, 170. Batt Club	N N N N N N N N N N N N N N N N N N N	[16 [3] 7 [1 30 14 44 860m A 3002 Pos. 38 38 38 38 2007 Chaplii Pos. C C C C C C C C C C C C C C C C C C C	77. 13. 17. 5. 110. 51. 161. pril 18, 03. G 33 70 61 164 (1). n — Boo 61 164 (1). n — Boo 61 164 (1). n 4 3 28 35 .18,18! cw righ G 1 1 1 1 1 1 1 1 1 1 1 1 1	1 4 0 0 1 1 2 0 0 5 1 2 1 7 1981 a AB 82 218 136 436 rm Septi vright. AB 5 2 69 76 97 at Sart. Lette AB 3 3	6 3 0 1 10 2 12 12 12 14 51 51 . 25, 11 Attes R 2 0 8 10 . 25, 12 . 25, 12	.400 .000 .333 .500 .368 sonvill H 20 64 4 22 116 8893 at 14 8893 at 14 0 13 14 h, GA, t Carol H 1 0	16 94 26 17 6 142 54 196 le, Fla. 2B 1 9 3 13 13 2 8 10 1 2 2 died M lina 19 2B 0 0 0	57 17 9 3 82 29 111 , 6-0, 0 0 1 1 1 5 8 0 0 0 1 1 1 1 1 1 1 1 1 1 1 1 1 1 1 1	55 16 9 3 79 29 108 1 200. F HR 2 4 2 8 died A 2-13-1 HR 0 0 0 0 16, 19 5-17-1: HR 0 0 0 0	64 2: 7 3 90 4: 24 2: 24 2: 114 6: 83ats left 10 4 7 12 69 10 12 69 12 69 12 69 10 67 12 69 10 67 12 69 10 10 69 10 10 10 10 10 10 10 10 10 10	511.08 7 4.67 4 4.76 3 5.08 5 6.02 c, throws AVG .244 .294 .235 .266 1978 at AVG .200 .000 .188 .184 moxville, 333 .000	Major Elzie C Attend Year 1929 1930 1931 1932 1933 Major Najor Samue Letter Year 2012 2013 2014 2015 2016 2017 2017 2017 2017 2018 2019 Nation	Leagu Leagu Clise D led Ca Broo Phila Pital Pital Pital Pital Leagu Leagu Club Toroo Mian Mian Mian Mian Texas San H San I San I San I San Leagu
2008 2009 2010 2013 2014 Natior Ameri- Major Brian right. Year 2007 2008 2009 Major Major Bert E Sanfor Year 1920 1921 1922 Major Sump TN, 5 Year 1920	Arizona Arizona Arizona Los Angeles San Diego nal League Tota can League Tota League Totals Phillip Busche Lettered at Ca Minnesota Minnesota Minnesota League Totals League Stolen Edgar (Chappy; rd, FL, 5-7, 15 Club Boston Boston Boston League Totals ter Ellis Clarke e-11, 170. Batt Club Chicago	N N N N N S Is als colina Lea. A A A Bases: Bases: Bases: A A A A A A A A A A A A A A A A A A A	[16 [3 3 7 1 1 1 30 14 44 8 8 8 8 8 8 3 8 3 8 3 8 3 8 3 8 3 8	77. 13. 17. 5. 110. 51. 161. pril 18, -03. G 33 70 61 164 (1). n — Bo ft, threv G 4 328 35 18, 18 G 1 	1 4 0 0 1 1 1 2 1 2 1 7 1981 a AB 82 218 136 436 436 436 97 at Saa 69 76 97 at Saa 3	6 3 0 1 10 2 12 12 14 51 Attented R 29 14 51 Attented R 20 14 51 Attented R 20 14 51 Attented R 8 9 14 51 Attented 8 9 14 51 Attented 8 9 14 51 Attented 8 9 14 51 Attented 8 9 14 51 Attented 8 9 14 51 Attented 8 9 14 51 Attented 8 9 14 51 Attented 8 8 9 14 51 Attented 8 9 14 51 Attented 8 9 14 51 Attented 8 9 14 51 3 10 10 10 10 10 10 10 10 10 10	.400 .000 .333 .500 .368 ssonvill H 20 64 32 116 8893 atd nded C H 1 0 0 13 14 14 k, GA, t Carolo H 1	16 94 26 17 6 142 54 196 le, Fla. 2B 1 9 9 3 3 13 13 2 Carolin 2B 1 0 1 2 2 died M lina 19 2B 0	57 17 9 32 29 111 , 6-0, 0 1 1 3B 0 0 1 1 3B 0 0 1 1 1 4arch 0 15-1(3B 0 0	55 16 9 3 79 29 108 1 200. F HR 2 4 2 2 8 died A 2-13-1 HR 0 0 0 0 16, 19 5-17-1; HR 0 0 0 0 0 0 0 0 0 0 0 0 0	64 2: 11 : 7 : 90 4: 24 2: 114 6: 8 : 8 : 8 : 8 : 8 : 8 : 8 : 10 10 47 12 69 10 47 12 69 10 4. 8 : 8 : 8 : 8 : 8 : 8 : 10 10 10 10 10 10 10 10 10 10	511.08 7 4.67 4 4.76 3 5.08 5 6.02 c, throws AVG .244 .235 .266 1978 at AVG .200 .000 .188 .184 noxville, AVG .333	Major Elzie C Attend Year 1929 1930 1931 1932 1933 Major Major Samue Lettero Year 2013 2014 2015 2016 2017 2017 2017 2017 2017 2017 2019 2019 2019 2019 2019	Leagu Leagu Lise D Ided Ca Club Broo Broo Phila
2008 2009 2010 2013 2014 Natior Ameri- Major Brian right. Year 2007 2008 2009 Major Major Bert E Sanfor Year 1920 1921 1922 Major Sump TN, 5 Year 1923 1924	Arizona Arizona Arizona Arizona Los Angeles San Diego nal League Tota can League Totals Phillip Busche Letague Totals Phillip Busche Letague Totals Minnesota Minnesota League Totals League Stolen Edgar (Chappy, rd, FL, 5-7, 15 Club Boston Boston Boston Boston Cleague Totals ter Ellis Clarke -11, 170. Batt Club Chicago Cleveland	N N N N N N N N N N N N N N N N N N N	[16 [3] 7 [1 30 14 44 860m A 3002 Pos. 38 38 38 38 2007 Chaplii Pos. C C C C C C C C C C C C C C C C C C C	77. 13. 17. 5. 110. 51. 161. pril 18, 03. G 33 70 61 164 (1). n — Boo 61 164 (1). n — Boo 61 164 (1). n 4 3 28 35 .18,18! cw righ G 1 1 1 1 1 1 1 1 1 1 1 1 1	1 4 0 0 1 1 2 0 0 5 1 2 1 7 1981 a AB 82 218 136 436 rm Septi vright. AB 5 2 69 76 97 at Sart. Lette AB 3 3	6 3 0 1 10 2 12 12 12 14 51 51 . 25, 11 Attes R 2 0 8 10 . 25, 12 . 25, 12	.400 .000 .333 .500 .368 sonvill H 20 64 4 22 116 8893 at 14 8893 at 14 0 13 14 h, GA, t Carol H 1 0	16 94 26 17 6 142 54 196 le, Fla. 2B 1 9 3 13 13 2 8 10 1 2 2 died M lina 19 2B 0 0 0	57 17 9 3 82 29 111 , 6-0, 0 0 1 1 1 5 8 0 0 0 1 1 1 1 1 1 1 1 1 1 1 1 1 1 1 1	55 16 9 3 79 29 108 1 200. F HR 2 4 2 8 died A 2-13-1 HR 0 0 0 0 16, 19 5-17-1: HR 0 0 0 0	64 2: 11	511.08 7 4.67 4 4.76 3 5.08 5 6.02 c, throws AVG .244 .294 .235 .266 1978 at AVG .200 .000 .188 .184 moxville, 333 .000	Major Elzie C Attend Year 1929 1930 1931 1932 1933 Major Major Samue Letter Year 2013 2014 2015 2015 2015 2015 2016 2017 2017 2018 2019 2019 Nation Americ Major	Leagu Leagu Lise D led Ca Club Broo Broo Broo Phila Ph
2008 2009 2010 2013 2014 Natior Ameri- Major Brian right. Year 2009 Major Major Bert F Sanfor Year 1920 1921 1922 Major Sump TN, 5 Year 1920 1923 1924 Natior	Arizona Arizona Arizona Arizona Los Angeles San Diego nal League Tota Cague Totals Phillip Busche Lettered at Ca Club Minnesota Minnesota League Totals League Stolen Club Boston Boston Boston Boston League Totals ter Ellis Clarke -11, 170. Batt Club Chicago Cleveland Cleveland	N N N N N N N N N N N N N N N N N N N	[16 [3] 7 1 30 14 44 Born A 2002 Pos. 3B 3B 3B 2007 Chapli ttted le Pos. C C C C C C C orn Oci (ht, thn Pos. 3B OF OF	77. 13. 17. 5. 110. 51. 161. pril 18, -03. G 33 70 61 164 (1). n — Bo ft, threw G 4 3 28 35 	1 4 0 0 1 1 1 2 2 0 0 5 1 2 2 1 7 1981 a AB 82 218 136 436 436 rn Sept v right. AB 5 2 69 76 97 at Sa' 1. Letto AB 3 3 104	6 3 0 1 10 2 12 nt Jack R 8 29 14 51 Attes R 2 0 8 10 vanna ered a R 0 17	.400 .000 .333 .500 .368 asonvill H 20 64 32 116 893 at nded C H 1 0 13 14 b, GA, t Carol H 1 0 24	16 94 26 17 6 142 54 196 1 1 2 2 B 1 9 3 13 13 13 15 16 17 196 1 196 1 196 1 196 1 196 1 196 1 196 1 196 1 196 1 196 1 196 1 196 1 196 1 196 1 196 1 196 1 196 1 196 1 196 1 196 1 196 1 196 1 196 1 196 1 196 1 196 1 196 1 196 1 196 1 196 1 196 1 196 1 196 1 197 116 117 117 117 117 117 117 117 117 117 117 117 117 117 117 117 117 117 117 117 117 117 117 117 117 117 117 117 117 117 117 117 117 117 117 117 117 117 117 117 117 117 117 117 117 117 117 117 117 117 117 117 117 117 117 117 117 117 117 117 117 117 117 117 117 117 117 117 117 117 117 117 117 117 117 117 117 117 117 117 117 117 117 117 117 117 117 117 117 117 117 117 117 117 117 117 117 117 117 117 117 117 117 117 117 117 117 117 117 117 117 117 117 117 117 117 117 117 117 117 117 117 117 117 117 117 117 117 117 117 117 117 117 117 117 117 117 117 117 117 117 117 117 117 117 117 117 117 117 117 117 117 117 117 117 117 117 117 117 117 117 117 117 117 117 117 117 117 117 117 117 117 117 117 117 117 117 117 117 117 117 117 117 117 117 117 117 117 117 117 117 117 117 117 117 117 117 117 117 117 117 117 117 117 117 117 117 117 117117 117 117 117117 117 117117 117117 117117 117117 117117 117117 117117 117117 117117117 117117 117117 117117 117117 117117 117117 117117 117117 117117	57 17 9 3 82 29 111 , 6-0, 0 1 1 3B 0 0 1 1 3B 0 0 1 1 1 1 1 1 1 1 1 1 1 1 1 1 1 1 1	55 16 9 3 79 29 108 1 200. F HR 2 4 2 8 died A 2-13-1 HR 0 0 0 0 1 6, 19 5-17-1: HR 0 0 0 0 0 0 0 0 0 0 0 0 0	64 22 7 3 90 4 24 2 24 2 24 2 24 2 24 2 24 2 24 2 24 2 24 2 24 2 25 4 8 RBI 10 47 12 69 44 47 12 69 47 12 69 48 10 47 12 69 48 10 47 12 69 10 47 12 69 10 47 12 69 10 47 12 69 10 10 10 10 10 10 10 10 10 10	511.08 7 4.67 4 4.76 3 5.08 5 6.02 c, throws AVG .244 .294 .235 .266 1978 at AVG .200 .000 .188 .184 moxville, 333 .000	Major Elzie C Attend Year 1929 1930 1931 1932 1933 Major Najor Samue Letter Year 2012 2013 2014 2015 2016 2017 2017 2017 2018 2019 2019 Nation Americ Major	Leagu Leagu Lise D led Ca Club Broo Broo Broo Phila Ph
2008 2009 2010 2013 2014 Natior Ameri Major Brian right. Year 2007 2008 2009 Major Major Bert E Sanfor Year 1920 1921 1922 Major Sump TN, 5 Year 1920 1923 1924 Natior	Arizona Arizona Arizona Arizona Los Angeles San Diego nal League Tota Can League Totals Phillip Busche Lettered at Ca Club Minnesota Minnesota Minnesota League Totals League Stolen Edgar (Chappy, rd, FL, 5-7, 15 Club Boston Boston League Totals ter Ellis Clarkee -11, 170. Batt Club Chicago Cleveland nal League Tota	N N N N N A N S Bases: Bases: Bases: Bases: Bases: C C C Bases: C C Bases: C C C C C C C C C C C C C C C C C C C	[16 [3] 7 1] 1 30 14 44 44 44 44 44 44 44 44 44 44 44 44	77. 13. 17. 5. 110. 51. 161. pril 18, -03. G 33 70 61 164 (1). n — Bo ft, threw G 4 3 28 35 18, 18; rew righ G 1 45 3 28 35 18, 18; 10. 10. 10. 10. 10. 10. 10. 10.	1 4 0 0 1 1 1 2 1 2 1 7 1981 a 82 218 136 436 436 436 97 at Sat t. Lettt AB 3 3 104 0	6 3 0 1 10 2 12 nt Jack R 8 29 14 51 Attes R 2 0 8 10 vanna ered a R 0 0 17 17 10 12 12 12 12 12 14 14 14 14 14 14 14 14 14 14	.400 .000 .303 .500 .338 .500 .368 scsonvill H 20 .64 .32 116 .893 at nded C H 1 1 0 .33 .500 .44 .22 .116 .13 .14 .14 .14 .14 .14 .14 .14 .14 .14 .14	16 94 26 17 6 142 54 196 187 196 19 3 13 13 13 13 13 13 13	57 17 9 3 82 29 111 , 6-0, 3 B 0 1 1 1 s B 0 0 1 1 1 1 1 1 1 1 1 1 1 1 1 1 1 1 1	55 16 9 3 79 29 108 1 200. F HR 2 4 2 8 died A 2-13-1 HR 0 0 0 0 1 6,19 5-17-1: HR 0 0 0 0 0 0 0 0 0 0 0 0 0	64 2: 7 3 90 4: 24 2: 11 4 90 4: 24 2: 11 6: 8 3ats left RBI 10 67 7 12 69 10 7 12 69 10 7 12 69 10 7 12 69 10 10 10 7 12 69 10 10 10 10 10 10 10 10 10 10	511.08 7 4.67 4 4.76 3 5.08 5 6.02 c, throws AVG .244 .294 .235 .266 1978 at AVG .200 .000 .188 .184 moxville, 333 .000	Major Elzie C Attend Year 1929 1930 1931 1932 1933 Major Najor Samue Lettere Year 2013 2014 2015 2015 2016 2017 2017 2017 2017 2018 2019 Nation Americ Major Divisio	Leagu Leagu Lise D led Ca Club Broo Phila

GAMECOCKS IN THE PROS

<th< th=""><th></th><th></th><th></th><th>U</th><th>AINLUU</th><th>org in</th><th></th></th<>				U	AINLUU	org in	
Year Club Lea Poil A Poil Poi	David Lamar Co	ble — Bor	n Dec. 24, 1	912 at Mon	roe, NC, die	d Oct. 15,	1971 at Orlando,
1930PhiladelpiaNC1525271000000ClassesJoranJ	Fla., 6-1, 183. Ba	atted right,	threw right.	Attended C	arolina 1933	-34.	
Horace Nichael (Nick) Co.c. Born Anguet 14, 1953 at Charleston, SC, 6-3, 200. Batted left, threw right. Lettered at Carolina 1983 +485. Year Club Lea G IP Pt. Pt. Pt. R ER SO BB ERA 1986 California A 1 31 3 32 1 1.27 1 1.5 50 1987 California A 1 3.1 2 1.21 1.2 1.7 1.5 50 1989 Minnore A 2 3.0 0 0.00 1 0 0 3 2 0.00 1989 Minnore A 2 3.0 0 0 0.00 1 0 0 3 2 0.00 1993 Baldithore A 2 3.0 0							
ether ether i construction	1959 Timaucij		C 1)	2) 2	/ 1	Ū	0 0 .200
Year Club Lea. G IP W I Pc. H R R SO BB EAA 1986 California A 16 34.1 1 2 300 0 2 2 2 1 1 2 2 1 1 2 2 2 1 1 2 2 2 1 1 1 0					3 at Charles	ton, SC, 6-3	3, 200. Batted left,
1986 California A 5 9.0 0 2 0.00 13 12 12 12 12 12 12 15 50 1989 Minora A 15 2.1.1 0 1 0.00 2 12 12 15 55 1989 Minore A 2 2.0 1 1.00 2 12 12 15 75 55 Jonathan Thomas (Jon) Courdangus — Encron Cx - 21, 1980 at FL -1880 at Carcolina 1000-1000 18 7 4.6 7 4.5 55 Jonathan Thomas (Jon) Courdangus — Encron Cx - 21, 1980 at FL -1880 at Carcolina 1000-1000 18 7 4.6 4 55 Jonathan 1000 10 10 0.5 8 FA 7 16 3 0 5 12.2 28 8 340 2001 Cancinati 1B 55 47 7 16 3 0 5 1.8 34 40 2 8 340 2 2.8 340 34 34 34 34 16 10 <td< td=""><td>0</td><td></td><td></td><td></td><td>Det H</td><td>D FD</td><td>SO BR FRA</td></td<>	0				Det H	D FD	SO BR FRA
1988 California A 1 2 233 34 21 27 18 55 1988 California A 15 21.1 0 1 000 22 12 15 17 506 1993 Balimer A 15 21.1 0 0 000 10 0 3 2.00 Mainer A 2 30 0 000 10 10 0 3 2.00 Mainer A 2 30 0 000 10 0 5 5.55 555 555 555 555 556 566 48 R							
1939 Minesora A 15 21.1 0 1 0 0 20 1 1 0 1 0				1 1 2			
1930 Balimore A 2 3.0 0 0.000 1 0 0 3 2.000 Major Legue Totals TI 1 1 1 1 1 1 4 7 4 7 4.7							
Major League Totalu							
Jointan Thomas (DoutLargue – Born Oct. 21, 1980 at Ft. Laudetals, Fla., 6-2, 215. Base left, threw left. Lettered at Carolina 2000 V Le Ref. N B R ER N B R ER N B R R N B R R N B R							-
Base left, throws left. Lettered at Carolina 2003-04. Vian Club Lea. G IP Viant IP R R R SO BB EAX 2007 Cincinnati N 64 41.0 V 2 .66 38 2 20 58 27 4.39 David Thomas (D.T.) Corone T—Born March 19.197-18 Lack City. Sc. 6-3.170. Batter City. Sc. 6-3.170. Ba							
2007CincinantiN644.042.66738222038274.39Derivationer de la colspan=10Verte de la colspan=10Verte de la colspan=10Colspan=10					,		, , , ,
Part Club Lattered at Carolina 1990-91-92. Year Club Lattered at Carolina 1990-91-92. Year Club Lattered at Carolina 1990-91-92. Comer III — Bors Let 44 10 S							
Image: Sector of the sector	2007 Cincinna	ati N	64 41.	0 4 2	.667 38	22 20	38 27 4.39
Image: Sector of the sector	David Thomas (D.T.) Crom	er — Born M	Aarch 19, 19)71 at Lake (City, SC, 6	-2, 190. Batted
2000 Cincinati N B 50 57 7 16 4 0 2 8 340 Major League Totals B5 104 14 32 7 0 7 20 308 Regular contains 197 Sc. Louis N Sc. 1 1 2 0							,
2001 Cancinnati N B 50 57 7 16 3 0 5 12 281 Majer League Totals B 104 14 32 7 0 7 20 308 Roy Buryan (Tipp) Comer III – Dern Ivez VI. 1997 Use Circle VI. Sc. 6-3, 170. Butter VI. Sc. 70. Sc.	_						
Major Lergue Totals85104143270720.808Rereating the traver of the traver of tra							
Roy Bunyan (Tripp) Comer III — Born Nov 21, 1967 at Lake City, SC, 6-3, 170. Batted right, threw right. Lettered at Carolina 1987-88-89. Year Club Lea. Pos. G AB R H 2B 3B HR RBI AVG 1993 St. Louis N <ss< td=""> 10 11 167 1994 St. Louis N St. 2 0 1 0 1 1 167 125 200 Houston N IF 3 52 5 10 0 0 0 1.25 200 Houston N 16 16.2 4 10 1 11 15 5.4 18 20.1 10 10 20 20 <td< td=""><td></td><td></td><td></td><td></td><td></td><td></td><td></td></td<></ss<>							
right, brew right. Lettered at Carolina 1987-88-89. Vear Club Lea. Pos. G AB R H 2B 3B HR RU AVG 1993 St. Louis N SS 10 23 1 2 0 1 1 167 1998 Los Angeles N IF 3 52 5 10 0 0 0 1 15 15 2000 Houston N IF 3 52 54 118 22 1 12 48 .250 Waim Chandler Crowe Borne Borne IP V L Pet. H R R R 81 .84 .83 .83 .83 .222 11 11 18 .81 </td <td>Major League It</td> <td>(la15</td> <td>0)</td> <td>104 14</td> <td>52 /</td> <td>Ū</td> <td>/ 20 .500</td>	Major League It	(la15	0)	104 14	52 /	Ū	/ 20 .500
Ver Club Lea. Pos. G AB R H 2B 3B HR RBI AVG 1993 St. Louis N SS 10 23 1 2 0 1 1 16 0 1 1 1 16 1 1 0 1 1 1 1 16 1 10 0 1 </td <td></td> <td></td> <td></td> <td></td> <td></td> <td>e City, SC,</td> <td>6-3, 170. Batted</td>						e City, SC,	6-3, 170. Batted
1993 St. Louis N SS 10 23 1 2 0 1 1 167 1999 Los Angeles N IF 3 52 5 10 0 0 0 1 12 48 1250 2000 Houston N IF 3 4 0 1 0 1 0 1 250 Major League Totals 1995 54 54 118 8 122 1 12 48 252 1 11 8 11.88 2021 Pritsburgh N 60 76.0 6 10 37 68 40						20 77	
1994 St. Louis N SS 10 1 1							
1995 St. Louis N SS 105 345 36 78 19 0 5 18 .226 1997 Los Angeles N IF 28 66 1 1 0 0 1 .167 1998 Los Angeles N IF 33 52 5 10 0 0 0 1.250 2000 Houston N IF 3 4 0 1 0 1 0.0 1.250 Major League Totals 106 524 54 118 22 1 12 48 .225 William Chandler Crowe Born Sept. 9, 1994 at Kingston N 3 8.1 0 2 1.0 1.8 811.88 2021 Pittsburgh N 60 76.0 6 10 .333 126 17 117 17 13 8 4.38 Major League Totals 89 201.0 10 20 .33 208 128 19 187 7.68 34 4.38							
1998 Los Angeles N 2B 6 6 1 1 0 0 1 1 1.67 1999 Los Angeles N IF 3 52 5 10 0 0 0 1.12 8 .192 2000 Houston N IF 3 4 0 1 0 1 0 1 .250 Major League Totals 196 524 54 118 22 1 0 0 1 .250 William Chandler Crowe Born Sept. 9, 1994 at Kingston Ten, 6-2, 228. Bats right, throws right. Lettered at Carolina 2014 - 15-7. Yet H R R SO B RA 2010 Wakington N 26 116.2 4 8 .333 126 75 71 111 57 548 2020 Wakington N 60 76.0 6 10 .333 208 128 119 187 15 54 10 2 0 1 7 53 34 10		is N		345 36	78 19	0	5 18 .226
1999 Los Angeles N IF 33 52 5 10 0 0 2 8 .125 2003 Houston N IF 3 4 0 1 0 1 0 1 .25 Major League Totals 196 524 54 118 22 1 12 48 .225 William Chandler Crowe Born Sept. 9, 1994 Kingston Tenn., 6-2, 228. Bats right, throws right. Lettered at Carolina 2014-15-17. Vear Club La. G IP W L Pct. H R ER SO BB ERA 2020 Washington N 3 8.1 0 2 .000 1.4 13 11 8 811.88 2022 Pittsburgh N 26 116.2 4 8 .333 126 75 71 111 5 5.48 38 2022 Pittsburgh N 26 116.2 4 8 .333 126 75 71 11 4 1 0 1 <td< td=""><td></td><td>0</td><td></td><td></td><td></td><td></td><td></td></td<>		0					
2000 Houston N IF 9 8 2 1 0 0 0 0 1.1 2.50 Major League Totals 196 524 54 118 22 1 12 48 .225 William Chandler Crowe—Born Sept. 9. 1994 at Kingston Ton., 6-2, 228. Bats right, throws right. Lettered at Carolina 2014-15-17. Fer. H R FR SO BB ERA 2020 Washington N 3 1 0 2 0.01 11 13 11 8 811.88 2021 Vishington N 3 110 10 20 0.01 110 375 68 30 37 68 38 4.38 2021 Pittsburgh N 26 76.0 6 10 .375 68 10 37 5.8 38 4.43 0 1 1 2.35 48 20 117 16.4 3 0 2 8 .226 Major League Totals 89 2010 1 1 2.35 Major League Totals <td< td=""><td></td><td></td><td></td><td></td><td></td><td></td><td></td></td<>							
2003 Houston N IF 3 4 0 1 0 1 0 1 0 1 1 0 1 1 0 1 1 0 1 1 0 1 1 0 1 1 0 1 <th< td=""><td></td><td>0</td><td></td><td></td><td></td><td></td><td></td></th<>		0					
Major League Totals 196 524 54 118 22 1 12 48 .225 Williarred tarolina 2014-15-17. Year Club Lea G IP V I Pct. H R E.R SO B ERA 2020 Washington N 3 8.1 0 2 .000 14 13 11 8 811.88 2021 Washington N 26 116.2 4 8 .333 126 75 71 111 57.548 2022 Pitrsburgh N 26 116.2 4 8 .333 126 75 71 11 5.754 .48 .48 .433 Major 10 10 .25 .22 .10 2 0 1 1 .235 Major League Totals .25 .22 .1 4 1 0 1 1 .235 Major League Totals .22 .4 .331 .03 -47 18 .27 .35							
right. Lettered at Carolina 2014-15-17.YearClubLea.GIPWLPct.HRERSOBB ERA.2020WashingtonN38.102.0001413118811882021PitrsburghN26116.248.3331267571111575.482022PitrsburghN6076.0610.37568403768384.382021PitrsburghN6076.0610.37568403768384.38Major LeagueTotalsBorn January 19, 1987at France, Calif., 6-2, 195.Bats right.KTO772222012San DiegoN3B/OF 18452102011.2222012San DiegoN3B/OF 717141011.235Major League Totals25523143028KEA20210112358BEA1930BrooklynN35156.2614.3002029933645.6998EA2012SanoklynN2166.224.3313-4718276.3531930BrooklynN3117.0 <td< td=""><td></td><td></td><td>196</td><td>524 54</td><td>118 22</td><td>2 1 1</td><td></td></td<>			196	524 54	118 22	2 1 1	
right. Lettered at Carolina 2014-15-17.YearClubLea.GIPWLPct.HRERSOBB ERA.2020WashingtonN38.102.0001413118811882021PitrsburghN26116.248.3331267571111575.482022PitrsburghN6076.0610.37568403768384.382021PitrsburghN6076.0610.37568403768384.38Major LeagueTotalsBorn January 19, 1987at France, Calif., 6-2, 195.Bats right.KTO772222012San DiegoN3B/OF 18452102011.2222012San DiegoN3B/OF 717141011.235Major League Totals25523143028KEA20210112358BEA1930BrooklynN35156.2614.3002029933645.6998EA2012SanoklynN2166.224.3313-4718276.3531930BrooklynN3117.0 <td< td=""><td></td><td>6</td><td>D</td><td>100/ 17</td><td>T</td><td>(2 220</td><td>D 1 1</td></td<>		6	D	100/ 17	T	(2 220	D 1 1
Year Club Lea. G IP W L Pct. H R ER SO BB ERA 2020 Washington N 3 8.1 0 2 .000 14 13 11 8 811.88 2021 Pittsburgh N 26 76.7 68 40 37 68 38 4.38 Major League Totals 89 201.0 10 20 .333 208 128 119 187 103 5.33 James Thomas Darnell — Born January 19, 1987 at Fresno, Calif., 6-2, 195. Bats right. AVG Q011 San Diego N 3B/OF 18 45 2 10 2 0 1 7 .222 Q112 San Diego N 3B/OF 7 17 1 4 1 0 1 1 .235 Major League Totals 20 So BB ERA 190 4 .36 .202 9 33 .64 .69 1929 Brooklyn N 3				, 1994 at Kii	igston lenn.	, 6-2, 228.	Bats right, throws
2021 Pittsburgh N 26 116.2 4 8 .333 126 75 71 111 57 5.48 2022 Pittsburgh N 60 76.0 6 10 .375 68 40 37 68 38 4.38 Major League Totals 89 201.0 10 20 .333 208 128 119 187 103 5.33 James Thomas Darnell —Born January 19, 1987 at Fresno, Calif., 6-2, 195. Batts right, three right, ArG 2011 San Diego N 3B/OF18 45 2 10 2 0 1 7 .222 2012 San Diego N 3B/OF18 45 2 10 2 0 1 1 .225 Major League Totals 25 52 3 14 3 0 2 8 .226 Major League Totals 23-24 .333 103 - 47 18 27 6.35 1929 Brooklyn N 35 156.2 6 14 <td></td> <td>_</td> <td></td> <td>PWL</td> <td>Pct. H</td> <td>R ER</td> <td>SO BB ERA</td>		_		PWL	Pct. H	R ER	SO BB ERA
2022 Pittsburgh N 60 76.0 6 10 .375 68 40 37 68 38 4.38 Major League Totals 89 201.0 10 20 .333 208 128 119 187 103 5.33 James Thomas Darnell — Born January 19, 1987 at Fresno, Calif., 6-2, 195. Bats right. Lettered at Carolina 2006-07-08 Vertered at Carolina 2006-07-08 Vertered at Carolina 1960 N 3B/OF 18 45 2 10 2 0 1 7 .222 2012 San Diego N 3B/OF 7 17 1 4 1 0 1 7 .222 2012 San Diego N 3B/OF 7 17 1 4 1 0 1 7 .222 2012 San Diego N 3B/OF 18 45 2 10 2 0 1 7 .222 Major League Stolen Bases: 2011 (1). Etzie Club Lea. G IP W L Pct. H R ER SO BB ERA </td <td>2020 Washing</td> <td>ton N</td> <td></td> <td></td> <td>.000 14</td> <td></td> <td></td>	2020 Washing	ton N			.000 14		
Major League Totals 89 201.0 10 20 .333 208 128 119 187 103 5.33 James Thomas Darnell — Born January 19, 1987 at Fresno, Calif., 6-2, 195. Bats right. Event of the calina 2006-07-08 Bats right. AVG Year Club Lea. Pos. G AB R H 218 3B HR RBI AVG 2011 San Diego N 3B/OF 18 45 2 10 2 0 1 1 .235 Major League Totals 25 52 3 14 3 0 2 8 .226 Major League Stolen Bases: 2011 (1). Etrec Club Lea. G IP W L Pct. H R ER SO BB ERA 1929 Brooklyn N 35 156.2 6 14 .300 202 — 99 33 64 5.6 1929 Brooklyn N 21 66.2 2 4 .364 206 - 7.0<	0						
James Thomas Darnell — Born January 19, 1987 at Fresno, Calif., 6-2, 195. Bats right, throws right. Lettered at Carolina 2006-07-08 Year Club Lea. Pos. G AB R H 2B 3B HR RBI AVG 2011 San Diego N 3B/OF 18 45 2 100 2 0 1 7 2222 2012 San Diego N 3B/OF 7 17 1 4 1 0 1 1 .235 Major League Totals 25 52 3 14 3 0 2 8 .226 Major League Stolen Bases: 2011 (1). Elzic Clise Dudley — Born Aug. 8, 1903 at Graham, NC, 6-1, 195. Batted left, threw right. Attended Carolina 1923-24. Year Club Lea. G IP W L Pct. H R ER SO BB ERA 1929 Brooklyn N 35 156.2 6 14 .300 202 — 99 33 64 5.69 1930 Brooklyn N 21 66.2 2 4 .333 103 — 47 18 27 6.35 1931 Philadelphia N 30 179.0 8 14 .364 206 — 70 50 56 3.52 1932 Philadelphia N 13 17.2 1 1 .500 23 — 14 5 8 7.13 1933 Philadelphia N 13 17.2 1 1 .500 23 — 14 5 8 7.13 1933 Philadelphia N 13 17.2 1 1 .500 24 — 235 106 156 5.03 Major League Totals 100 420.1 17 33 .340 540 — 235 106 156 5.03 Major League Saves: 1930 (1); 1933 (1). Total (2) Samuel Isaac Dyson - Born May 7, 1988 at Tampa, Fla., 6-2, 205. Bats right, throws right. Lettered at Carolina 2008-09-10 Year Club Lea. G IP W L Pct. H R ER SO BB ERA 2012 Toronto A 2 0.2 0 0 0.000 4 3 3 1 240.50 2013 Miami N 5 11.0 0 2 .000 16 12 11 5 5 9.00 2014 Miami N 31 42.0 3 1.750 41 14 10 3 3 15 2.14 2015 Miami N 5 11.0 0 2 .000 16 12 11 5 5 9.00 2014 Miami N 31 42.0 3 1.750 41 121 18 441 17 3.68 2015 Texas A 31 31.1 2 1 .667 24 5 4 30 4 3.21 2016 Texas A 7.3 70.1 3 2 .600 63 19 19 55 23 2.43 2017 Texas A 31 31.1 2 1 .667 24 5 4 30 4 3.21 2016 Texas A 7.3 70.1 3 2 .600 63 19 19 55 23 2.43 2017 Texas A 31 31.1 2 1 .667 24 5 4 30 4 3.21 2016 Texas A 7.3 70.1 3 2 .600 16 2 19 17 55 23 2.43 2017 Texas A 31 31.1 2 1 .667 24 5 4 30 4 3.21 2016 Texas A 7.3 70.1 3 2 .600 63 19 19 55 5 23 2.43 2017 San Francisco N 38 38.0 3 4 .429 36 18 17 27 18 4.03 2018 San Francisco N 74 70.1 4 3 .571 56 23 21 56 20 2.69 2019 San Francisco N 74 70.1 4 3 .571 56 23 21 56 20 2.69 2019 San Francisco N 74 70.1 4 3 .571 56 23 21 56 20 2.69 2019 Sa							
throws right. Lettered at Carolina 2006-07-08 Year Club Lea. Pos. G AB R H 2B 3B HR RBI AVG 2011 San Diego N 3B/OF 7 17 1 4 1 0 1 7 .222 2012 San Diego N 3B/OF 7 17 1 4 1 0 1 1 .235 Major League Totals 25 52 3 14 3 0 2 8 .226 Major League Stolen Bases: 2011 (1). . <t< td=""><td>Major League IC</td><td>11415</td><td>09 201.</td><td>0 10 20</td><td>.555 200</td><td>120 119</td><td>10/ 105 5.55</td></t<>	Major League IC	11415	09 201.	0 10 20	.555 200	120 119	10/ 105 5.55
Year Club Lea. Pos. G AB R H 2B 3B HR RBI AVG 2011 San Diego N 3B/OF 18 45 2 10 2 0 1 7 .222 2012 San Diego N 3B/OF 7 17 1 4 1 0 1 1 .235 Major League Totals 25 52 3 14 3 0 2 8 .226 Major League Stolen Bases: 2011 (1). . <td< td=""><td></td><td></td><td></td><td></td><td>Fresno, Cali</td><td>f., 6-2, 195</td><td>5. Bats right,</td></td<>					Fresno, Cali	f., 6-2, 195	5. Bats right,
2011 San Diego N 3B/OF 18 45 2 10 2 0 1 7 .222 2012 San Diego N 3B/OF 7 17 1 4 1 0 1 1 .235 Major League Totals 25 52 3 14 3 0 2 8 .226 Major League Stolen Bases: 2011 (1). Elzie Clise Dudley — Born Aug. 8, 1903 at Graham, NC, 6-1, 195. Batted left, threw right. Katended Carolina 1923-24. Year Club Lea. G IP W L Pct. H R ER SO BB ERA 1920 Brooklyn N 35 156.2 6 14 .300 202 — 99 33 64 5.69 1930 Briooklyn N 21 66.2 2 4 .333 103 — 47 18 27 6.35 1931 Philadelphia N 1 0.1 0 0.00 6 — 23 106 156 5.03							
2012 San Diego N 3B/OF 7 17 1 4 1 0 1 1 .235 Major League Totals 25 52 3 14 3 0 2 8 .226 Major League Stolen Bases: 2011 (1). <							
Major League Totals 25 52 3 14 3 0 2 8 .226 Major League Stolen Bases: 2011 (1). .		0					
Else Dudley — Born Aug. 8, 1903 at Graham, NC, 6-1, 195. Batted left, threw right. Attended Carolina 1923-24. Year Club Lea. G IP W L Pet. H R ER SO BB ERA 1929 Brooklyn N 35 156.2 6 14 .300 202 — 99 33 64 5.69 1930 Brooklyn N 21 66.2 2 4 .333 103 — 47 18 27 6.35 1931 Philadelphia N 30 179.0 8 14 .364 206 — 70 50 56 3.52 1933 Philadelphia N 10 10 0.00 6 — 5 0 1135.00 Major League Totals 100 420.1 17 33 340 540 — 235 106 156 5.03 Major League Totals 100 420.1 17 33 340 540 — 235 106 156 5.03		0					
Attended Carolina 1923-24.YearClubLea.GIPWLPct.HRERSOBBERA1920BrooklynN35156.2614.300202—9933645.691930BrooklynN2166.224.333103—4718276.351931PhiladelphiaN30179.0814.364206—7050563.521932PhiladelphiaN10.1000006—501135.00Major League Totals100420.11733.340540—2351061565.03Major League Saves:1930 (1):1933 (1).Total (2)VearClubLea.GIPWLPct.HRERSOBBERA2012TorontoA20.200.0004331240.502013MiamiN511.002.000161211559.002014MiamiN3142.033.50041111033152.142015TorontoA20.200.000161211152.9002013MiamiN<	Major League Sto	len Bases: 2	2011 (1).				
Attended Carolina 1923-24.YearClubLea.GIPWLPct.HRERSOBBERA1920BrooklynN35156.2614.300202—9933645.691930BrooklynN2166.224.333103—4718276.351931PhiladelphiaN30179.0814.364206—7050563.521932PhiladelphiaN10.1000006—501135.00Major League Totals100420.11733.340540—2351061565.03Major League Saves:1930 (1):1933 (1).Total (2)VearClubLea.GIPWLPct.HRERSOBBERA2012TorontoA20.200.0004331240.502013MiamiN511.002.000161211559.002014MiamiN3142.033.50041111033152.142015TorontoA20.200.000161211152.9002013MiamiN<	Flyie Clice Deal	ev Rom	Aug 8 100	3 at Graham	NC 61 1	95 Batta	l left threw right
Year Club Lea. G IP W L Pct. H R ER SO BB ERA 1929 Brooklyn N 35 156.2 6 14 .300 202 99 33 64 5.69 1930 Brooklyn N 21 66.2 2 4 .333 103 47 18 27 6.35 1931 Philadelphia N 13 17.2 1 1 .500 23 14 5 8 7.13 1933 Pittsburgh N 1 0.1 0 0 .000 6 5 0 1 135.00 Major League Totals 100 420.1 17 33 .340 540 235 106 156 5.03 Major League Saves: 1930 (1); 1933 (1). Total (2) Value Pct. H R ER SO BB ERA 2012 Toronto A 2 0.2 0 0.000 16 <td></td> <td></td> <td>0</td> <td>9 at Granaff</td> <td>, 110, 0-1, 1</td> <td>JJ. Datte</td> <td>i ieit, uirew right.</td>			0	9 at Granaff	, 110, 0-1, 1	JJ. Datte	i ieit, uirew right.
1930 Brooklyn N 21 66.2 2 4 .333 103 — 47 18 27 6.35 1931 Philadelphia N 30 179.0 8 14 .364 206 — 70 50 56 3.52 1932 Philadelphia N 13 17.2 1 1 .500 23 — 14 5 8 7.13 1933 Pitsburgh N 1 0.1 0 0.00 6 — 5 0 1135.00 Major League Totals 100 420.1 17 33 .340 540 — 235 106 156 5.03 Major League Saves: 1930 (1); 1933 (1). Total (2) Samuel Isaac Dyson - Born May 7, 1988 at Tampa, Fla., 6-2, 205. Bats right, throws right. Lettered at Carolina 2008-09-10 Year Club Lea. G IP W L Pct. H R ER SO BB ERA 2012 Toronto A 2 0.2 0 0.000 16 12 11				PWL	Pct. H		SO BB ERA
1931 Philadelphia N 30 179.0 8 14 .364 206 — 70 50 56 3.52 1932 Philadelphia N 13 17.2 1 1 .500 23 — 14 5 8 7.13 1933 Pittsburgh N 1 0.1 0 0 0.00 6 — 5 0 1 135.00 Major League Totals 100 420.1 17 33 .340 540 — 235 106 156 5.03 Major League Saves: 1930 (1); 1933 (1). Total (2) Samuel Isaac Dyson - Born May 7, 1988 at Tampa, Fla., 6-2, 205. Bats right, throws right. Lettered Lettered Club Lea. G IP W L Pct. H R ER SO BB ERA 2012 Toronto A 2 0.2 0 0 .000 16 12 11 5 5.00 2013 Miami N 31 42.0 3 3 .500 41 10 <t< td=""><td></td><td></td><td></td><td></td><td></td><td></td><td></td></t<>							
1932 Philadelphia N 13 17.2 1 1 .500 23 — 14 5 8 7.13 1933 Pittsburgh N 1 0.1 0 0.000 6 — 5 0 1 135.00 Major League Totals 100 420.1 17 33 .340 540 — 235 106 156 5.03 Major League Saves: 1930 (1); 1933 (1). Total (2) Samuel Isaac Dyson - Born May 7, 1988 at Tampa, Fla., 6-2, 205. Bats right, throws right. Lettered at Carolina 2008-09-10 Year Club Lea. G IP W L Pct. H R ER SO BB ERA 2012 Toronto A 2 0.2 0 0.000 16 12 11 5 5 9.00 2013 Miami N 31 42.0 3 1 .750 41 14 10 33 15 2.14 2015 Miami N 44 44.0 3 3 .500 41 14							
1933 Pittsburgh N 1 0.1 0 0.00 6 — 5 0 1135.00 Major League Totals 100 420.1 17 33 .340 540 — 235 106 156 5.03 Major League Saves: 1930 (1); 1933 (1). Total (2) Samuel Isaac Dyson - Born May 7, 1988 at Tampa, Fla., 6-2, 205. Bats right, throws right. Vear Club Lea. G IP W L Pet. H R ER SO BB ERA 2012 Toronto A 2 0.2 0 0.000 4 3 3 1 240.50 2013 Miami N 5 11.0 0 2 000 16 12 11 5 5 9.00 2014 Miami N 31 42.0 3 1 .750 41 14 10 33 15 2.14 2015 Texas A 31 31.1 2 1 .667 24 5 4 30 4.321	· · · · · ·						
Major League Totals 100 420.1 17 33 .340 540 — 235 106 156 5.03 Major League Saves: 1930 (1); 1933 (1). Total (2) Samuel Isaac Dyson - Born May 7, 1988 at Tampa, Fla., 6-2, 205. Bats right. throws right. Lettered at Carolina 2008-09-10 Van L Pct. H R ER SO BB ERA 2012 Toronto A 2 0.2 0 0 000 4 3 3 1 240.50 2013 Miami N 5 11.0 0 2 000 16 12 11 5 5.00 2014 Miami N 31 42.0 3 1 750 41 14 10 33 15 2.14 2015 Miami N 44 44.0 3 3 .500 41 21 18 41 17 3.68 2015 Texas A 31 31.1 2 1 .667 24 5 4 30 4							
Samuel Isac Dyson - Born May 7, 1988 at Tampa, Fla., 6-2, 205. Bats right, throws right. Lettered at Carolina 2008-09-10 Year Club Lea. G IP W L Pct. H R ER SO BB ERA 2012 Toronto A 2 0.2 0 0.000 4 3 3 1 240.50 2013 Miami N 5 11.0 0 2 .000 16 12 11 5 5 9.00 2014 Miami N 31 42.0 3 3 .500 41 14 10 33 15 2.14 2015 Miami N 44 40.0 3 3 .500 41 14 10 33 15 2.14 2015 Miami N 44 40.0 3 .500 41 21 18 41 17 3.68 2016 Texas A 73 70.1 3 2 .600 63 19 19 <td< td=""><td></td><td></td><td></td><td></td><td></td><td></td><td></td></td<>							
Lettered at Carolina 2008-09-10 Year Club Lea. G IP W L Pct. H R ER SO BB ERA 2012 Toronto A 2 0.2 0 0.000 4 3 3 1 240.50 2013 Miami N 5 11.0 0 2 0.000 16 12 11 5 5 9.00 2014 Miami N 31 42.0 3 1 .750 41 14 10 33 15 2.14 2015 Miami N 44 44.0 3 3 .500 41 21 18 41 17 3.68 2015 Texas A 31 31.1 2 1 .667 24 5 4 30 4 .211 .80 .321 .23 .243 .211 .210.80 .2017 Texas	Major League Sav	ves: 1930 (1)); 1933 (1). Т	otal (2)			
Lettered at Carolina 2008-09-10 Year Club Lea. G IP W L Pct. H R ER SO BB ERA 2012 Toronto A 2 0.2 0 0.000 4 3 3 1 240.50 2013 Miami N 5 11.0 0 2 0.000 16 12 11 5 5 9.00 2014 Miami N 31 42.0 3 1 .750 41 14 10 33 15 2.14 2015 Miami N 44 44.0 3 3 .500 41 21 18 41 17 3.68 2015 Texas A 31 31.1 2 1 .667 24 5 4 30 4 .211 .80 .321 .23 .243 .211 .210.80 .2017 Texas	Samuel Jease Du	son - Born	May 7, 1999	at Tampa	Fla., 6-2 204	5. Bate rial	nt. throws right
Year Club Lea. G IP W L Pct. H R ER SO BB ERA 2012 Toronto A 2 0.2 0 0 0.00 4 3 3 1 240.50 2013 Miami N 5 11.0 0 2 .000 16 12 10 5 9.00 2014 Miami N 31 42.0 3 1 .750 41 14 10 33 15 2.14 2015 Miami N 44 44.0 3 3 .500 41 21 18 41 17 3.68 2015 Texas A 73 70.1 3 2 .600 63 19 19 55 23 2.43 2017 San Francisco N 74 70.1 4 3 .571 56 23 2.1 2.60				at rampa, I	, 0-2, 20		, unows right.
2013 Miami N 5 11.0 0 2 .000 16 12 11 5 5 9.00 2014 Miami N 31 42.0 3 1 .750 41 14 10 33 15 2.14 2015 Miami N 44 44.0 3 3 .500 41 14 10 33 15 2.14 2015 Texas A 31 31.1 2 1 .667 24 5 4 30 4 3.21 2016 Texas A 73 70.1 3 2 .600 63 19 19 55 23 2.43 2017 Texas A 17 16.2 1 6 .143 31 23 20 7 12 10.80 2017 San Francisco N 74 70.1 4 3 .571 56 23 21 56 20 2.69 2018 San Francisco N	Year Club	Lea.	G I				
2014 Miami N 31 42.0 3 1 .750 41 14 10 33 15 2.14 2015 Miami N 44 44.0 3 3 .500 41 21 18 41 17 3.68 2015 Texas A 31 31.1 2 1 .667 24 5 4 30 4 3.21 2016 Texas A 73 70.1 3 2 .600 63 19 19 55 23 2.43 2017 Texas A 17 16.2 1 6 .143 31 17 27 18 4.03 2017 San Francisco N 38 38.0 3 4 .429 36 18 17 27 18 4.03 2018 San Francisco N 74 70.1 4 3 .571 56 23 21 56 20 2.69 2019 San Francisco N 4							
2015 Miami N 44 44.0 3 3 .500 41 21 18 41 17 3.68 2015 Texas A 31 31.1 2 1 .667 24 5 4 30 4 3.21 2016 Texas A 73 70.1 3 2 .600 63 19 55 23 2.43 2017 Texas A 73 70.1 6 .143 31 23 20 7 121.080 2017 Texas A 17 16.2 1 6 .143 31 23 20 7 121.080 2017 San Francisco N 74 70.1 4 3 .571 56 23 21 56 20 2.69 2019 San Francisco N 74 70.1 4 3 .571 56 23 21 56 20 2.69 2019 San Francisco N 74 70.1 4							
2015 Texas A 31 31.1 2 1 .667 24 5 4 30 4 3.21 2016 Texas A 73 70.1 3 2 .600 63 19 19 55 23 2.43 2017 Texas A 17 16.2 1 6 .143 31 23 20 7 12 10.80 2017 San Francisco N 38 38.0 3 4 .429 36 18 17 27 18 4.03 2018 San Francisco N 74 70.1 4 3 .571 56 23 21 56 20 2.69 2019 San Francisco N 49 51.0 4 1 .800 39 17 14 47 7 2.47 2019 Minnesota A 12 11.1 1 0 1.000 14 9 8 6 7.15 Natioral League Totals 135 1							
2016 Texas A 73 70.1 3 2 .600 63 19 19 55 23 2.43 2017 Texas A 17 16.2 1 6 .143 31 23 20 7 12 10.80 2017 San Francisco N 38 38.0 3 4 .429 36 18 17 27 18 4.03 2018 San Francisco N 74 70.1 4 3 .571 56 23 2.1 56 20 2.69 2019 San Francisco N 74 70.1 4 3 .571 56 23 2.1 56 20 2.69 2019 San Francisco N 49 51.0 4 1 .800 39 17 14 47 7 2.47 2019 Minesota A 12 11.1 1 0 1.000 14 9 9 8 6 7.15 National League Totals							
2017 San Francisco N 38 38.0 3 4 .429 36 18 17 27 18 4.03 2018 San Francisco N 74 70.1 4 3 .571 56 23 21 56 20 2.69 2019 San Francisco N 49 51.0 4 1 .800 39 17 14 47 7 2.47 2019 San Francisco N 49 51.0 4 1 .800 39 17 14 47 7 2.47 2019 Minnesota A 12 11.1 1 0 1.000 14 9 9 8 6 7.15 National League Totals 135 130.1 7 9 .438 136 59 55 101 47 3.80 Major League Totals 376 386.2 24 23 .511 365 164 146 310 129 3.40 Major League Saves: 2015 (2): 2			73 70.	1 3 2			
2018 San Francisco N 74 70.1 4 3 .571 56 23 21 56 20 2.69 2019 San Francisco N 49 51.0 4 1 .800 39 17 14 47 7 2.47 2019 Minnesota A 12 11.1 1 0 1.000 14 9 9 8 6 7.15 National League Totals 241 256.1 17 14 .548 229 105 91 209 82 3.20 American League Totals 135 130.1 7 9 .438 136 59 55 101 47 3.80 Major League Totals 376 386.2 24 23 .511 365 164 146 310 129 3.40 Major League Saves: 2015 (2): 2016 (38), 2017 (14), 2018 (3), 2019 (2): 3.40 Distoires Record Year Club Lea. G IP W Pct. <td></td> <td></td> <td></td> <td></td> <td></td> <td></td> <td></td>							
2019 San Francisco N 49 51.0 4 1 .800 39 17 14 47 7 2.47 2019 Minnesota A 12 11.1 1 0 1.000 14 9 9 8 6 7.15 National League Totals 241 256.1 17 14 .548 229 105 91 209 82 3.20 American League Totals 135 130.1 7 9 .438 136 59 55 101 47 3.80 Major League Totals 376 386.2 24 23 .511 365 164 146 310 129 3.40 Major League Saves: 2015 (2); 2016 (38), 2017 (14), 2018 (3), 2019 (2). Division Series S							
2019 Minnesota A 12 11.1 1 0 1.000 14 9 9 8 6 7.15 National League Totals 241 256.1 17 14 .548 229 105 91 209 82 3.20 American League Totals 135 130.1 7 9 .438 136 59 55 101 47 3.80 Major League Totals 376 386.2 24 23 .511 365 164 146 310 129 3.40 Major League Saves: 2015 (2); 2016 (38), 2017 (14), 2018 (3), 2019 (2). Division Series Record Vert Pct. H R ER SO BB ERA 2015 Texas A 4 3.2 0 0 .000 6 1 1 2 1 2.45							
National League Totals 241 256.1 17 14 .548 229 105 91 209 82 3.20 American League Totals 135 130.1 7 9 .438 136 59 55 101 47 3.80 Major League Totals 376 386.2 24 23 .511 365 164 146 310 129 3.40 Major League Saves: 2015 (2); 2016 (38), 2017 (14), 2018 (3), 2019 (2). 3.40 Division Series Record Lea. G IP W L Pct. H R ER SO BB ERA 2015 Texas A 4 3.2 0 0 .000 6 1 1 2 1 2.45							
Major League Totals 376 386.2 24 23 .511 365 164 146 310 129 3.40 Major League Saves: 2015 (2); 2016 (38), 2017 (14), 2018 (3), 2019 (2). Division Series Record July 2018 (3), 2019 (2). July 2018 (3), 2019 (2). Division Series Record July 2018 (3), 2019 (2).	National League	Totals	241 256.	1 17 14	.548 229	105 91	209 82 3.20
Major League Saves: 2015 (2); 2016 (38), 2017 (14), 2018 (3), 2019 (2). Division Series Record Year Club Lea. G IP W L Pct. H R ER SO BB ERA 2015 Texas A 4 3.2 0 0 .000 6 1 1 2 1 2.45		-					
Division Series Record Year Club Lea. G IP W L Pct. H R ER SO BB ERA 2015 Texas A 4 3.2 0 0 .000 6 1 1 2 1 2.45							510 129 3.40
Year Club Lea. G IP W L Pct. H R ER SO BB ERA 2015 Texas A 4 3.2 0 0 .000 6 1 1 2 1 2.45			2), 2010 (30	,, 2017 (14),	2010 (3), 20	, i) (<i>2</i>].	
		Lea.					
2016 Iexas A I I.U U U .000 U U U 1 0 0.00							
	2010 lexas	А	ı l.	0 0 0	.000 0	0 (1 0 0.00

GAMECOCKS IN THE PROS

Year	Adam (Adam											throws	
	Lettered at C											AVC	National
	Club	Lea. N		G 9		R	H	2B	3B	HR	RBI	AVG	American
2001	Houston Houston	N	SS SS	40	3 88	1 11	0 17	0 3	0 0	0 0		.000 .193	Major L
2002	Houston	N	SS	128	387	51	99	18	3	8	51	.256	Gregory
2005	Houston	N	SS	104	384	66	105	15	2	8	31	.273	threw rig
2005	Houston	N	SS	152	549	58	136	27	2	11	54	.248	Year
2006	Houston	Ν	SS	150	514	52	123	28	6	6	59	.239	1981
2007	Houston	Ν	SS	66	220	18	51	11	1	2	15	.232	
2008	Minnesota	Α	SS	48	127	19	27	6	1	2	20	.213	Gary De
2009	Detroit	Α	SS	118	345	43	82	21	0	3	44	.238	Lettered
2010	Detroit	Α	SS	31	81	6	15	5	0	0	4	.185	Year (
2011	Cleveland	Α	SS	34	60	9	13	1	0	0	1	.217	1977 l
Nation	al League Tota	ıls		649	2145	257	531	102	14	35	214	.248	
Americ	an League Tot	als		231	613	77	137	33	1	5	69	.223	Thomas
	League Totals				2758	334	668	135	15	40	283	.242	right, th
	League Stolen						3); 2004	(13);	2005	(21); 2	.006 (9)	; 2007	Year (
	08 (0); 2009 (10 (2);	2011 (1). Tota	l 67.							1986 (
	on Series Reco		n	C	4.D	п		20	20	IID	DDI	AVC	1987 (
Year	Club	Lea.		G 2	AB	R	H	2B	3B	HR	RBI	AVG	1988 (
2004	Houston	N	SS		0	0	0	0	0	0	0	-	1989 I
2005	Houston	N	SS	4	14	1	3	0	0	0	1	.214	1990 I
	pionship Serie Club			C	AD	R	н	2B	2D	IID	RBI	AVG	1991 I
Year 2004	Houston	Lea. N	Pos. SS	G 3	AB 1	к 0	п 0	2 B 0	3B 0	HR 0	КЫ 0	.000	1992 1 1993 (
2004	Houston	N	SS	6	23	2	7	1	1	0	2	.304	
	Series Record		55	0	29	2	/	1	1	U	2	.504	Major Le Major Le
Year	Club	Lea.	Pos.	G	AB	R	н	2B	3B	HR	RBI	AVG	Champie
2005	Houston	N	SS	4	15	2	1	0	0	0	0	.067	Year (
		.,	50	•	• •	2		0	0	0	0		1990 I
Donalo	d Thomas (D	on) G	ordon -	— Bor	n Oct.	10, 19	959 at I	New Ye	ork. I	N.Y., 6	1, 175	Batted	1991 I
	hrew right. L												Totals
Year	Club	Le		I			Pct.	н	R		SO BB	ERA	
1986	Toronto	A		21.			.000	28	20	17		7.06	James M
1987	Cleveland	А	26	50.	2 0	3	.000	57	36	23	23 15	4.09	right. Le
1988	Cleveland	А	. 38	59.	1 3	4	.429	65	33	29	20 19	4.40	Year (
Major	League Totals	6	78	131.	2 3	8	.273	150	89	69	56 42	4.72	1979 S
Major 1	League Saves:	1986	(1); 198	37 (1); 1	988 (1). Tota	l (3).						1982 N
													1983 l
	on James Grei					992 at	Colun	1bia, S	6.C., 6	5-6, 23	9. Batte	d right,	1985 5
	right. Lettered												Major L
Year	Club		Pos.	G	AB	R	Н	2B	3B	HR	RBI	AVG	
2018	Detroit	A	С	30	96	9	21	6	0	0	12	.219	Edward
2019	Detroit	A	C C	58	208 51	18	42 6	5 2	1 0	5 3	19	.202	threw rig
2020	Detroit	A	c	18		8					8	.118	Year (
2021 2022	Detroit Arizona	A N	c	31 2	72 6	7 0	17 1	4 0	0 0	1 0	7 0	.236 .167	1980 l
	League Totals		C	137	433	42	87	17	1	9	46	.107 .201	1981 I 1982 I
Wiajoi	League Iotais	,		15/	455	-12	0/	1/	1		10	.201	1983 I
Lee Ma	atthew Gronk	iewicz	. — Bor	n Aug.	21, 197	78 at L	os Ang	eles. C	alif	5-10.2	200. Ba	ts right.	1984 N
	right. Lettere						8	, .	,	,,-			1985 N
Year	Club	Le	-	I		L	Pct.	Н	R	ER :	SO BB	ERA	1986 I
2007	Toronto	A	1	4.	0 0	0	.000	2	1	1	2 2	2.25	1987 (
													N7 · T
													Major Lo
Ronald	l Garry (Garr				n Jan.	23, 19	54 at 1	Tampa	, FL,	6-0, 1	95. Bat	ted left,	Major Le Major Le
Ronald threw 1	right. Lettered	d at C	arolina	1975.	-			•					Major Le
Ronald threw i Year	right. Lettered Club	l at Ca Lea.	arolina Pos.	1975. G	AB	R	н	2B	3B	HR	RBI	AVG	Major Le Randy C
Ronald threw 1 Year 1978	right. Lettered Club Boston	i at Ca Lea. A	arolina Pos. OF-D	1975. G H 38	AB 80	R 10	H 18	2B 3	3B 0	HR 0	RBI 4	AVG .225	Major Le Randy C Lettered
Ronald hrew i Year 1978 1980	right. Lettered Club Boston Boston	i at Ca Lea. A A	arolina Pos. OF-D OF-D	1975. G H 38 H 46	AB 80 115	R 10 9	H 18 33	2B 3 6	3B 0 0	HR 0 4	RBI 4 19	AVG .225 .287	Major Le Randy C Lettered Year
Ronald threw 1 Year 1978 1980 1981	right. Lettered Club Boston Boston Boston	d at Ca Lea. A A A	arolina Pos. OF-D OF-D OF-D	1975. G H 38 H 46 H 26	AB 80 115 45	R 10 9 4	H 18 33 7	2B 3 6 3	3B 0 0 0	HR 0 4 0	RBI 4 19 3	AVG .225 .287 .156	Major Le Randy C Lettered Year 1980
Ronald threw 1 Year 1978 1980 1981 1982	right. Lettered Club Boston Boston Boston Boston	d at Ca Lea. A A A A A	arolina Pos. OF-D OF-D OF-D OF-D	1975. G H 38 H 46 H 26 H 11	AB 80 115 45 14	R 10 9 4 3	H 18 33 7 0	2B 3 6 3 0	3B 0 0 0 0	HR 0 4 0 0	RBI 4 19 3 0	AVG .225 .287 .156 .000	Major Le Randy C Lettered Year 1980 1981
Ronald threw 1 Year 1978 1980 1981 1982 1983	right. Lettered Club Boston Boston Boston Boston Oakland	d at Ca Lea. A A A A A A	arolina Pos. OF-D OF-D OF-D OF-D OF-D	1975. G H 38 H 46 H 26 H 11 H 100	AB 80 115 45 14 256	R 10 9 4 3 29	H 18 33 7 0 70	2B 3 6 3 0 7	3B 0 0 0 0 3	HR 0 4 0 0 8	RBI 4 19 3 0 30	AVG .225 .287 .156 .000 .273	Major Lettered Randy C Lettered Year 1980 (1981 (1982 (
Ronald threw 1 Year 1978 1980 1981 1982 1983 1984	right. Lettered Club Boston Boston Boston Oakland Oakland	i at Ca Lea. A A A A A A A	arolina Pos. OF-D OF-D OF-D OF-D	1975. G H 38 H 46 H 26 H 11 H 100 H 51	AB 80 115 45 14 256 60	R 10 9 4 3 29 2	H 18 33 7 0 70 13	2B 3 6 3 0 7 2	3B 0 0 0 0 3 0	HR 0 4 0 0 8 0	RBI 4 19 3 0 30 8	AVG .225 .287 .156 .000 .273 .217	Major Le Randy C Lettered Year (1980 (1981 (1982 (1983 (
Ronald threw r Year 1978 1980 1981 1982 1983 1984 Major	right. Lettered Club Boston Boston Boston Oakland Oakland League Totals	i at C Lea. A A A A A A A A	arolina Pos. OF-D OF-D OF-D OF-D OF-D OF-PI	1975. G H 38 H 46 H 26 H 11 H 100 H 51 272	AB 80 115 45 14 256 60 570	R 10 9 4 3 29 2 57	H 18 33 7 0 70 13 141	2B 3 6 3 0 7 2 21	3B 0 0 0 0 3 0 3 0 3	HR 0 4 0 0 8 0 12	RBI 4 19 3 0 30 8 64	AVG .225 .287 .156 .000 .273	Major Le Randy C Lettered 1980 (1981 (1982 (1983 (American
Ronald threw r Year 1978 1980 1981 1982 1983 1984 Major	right. Lettered Club Boston Boston Boston Oakland Oakland	i at C Lea. A A A A A A A A	arolina Pos. OF-D OF-D OF-D OF-D OF-D OF-PI	1975. G H 38 H 46 H 26 H 11 H 100 H 51 272	AB 80 115 45 14 256 60 570	R 10 9 4 3 29 2 57	H 18 33 7 0 70 13 141	2B 3 6 3 0 7 2 21	3B 0 0 0 0 3 0 3 0 3	HR 0 4 0 0 8 0 12	RBI 4 19 3 0 30 8 64	AVG .225 .287 .156 .000 .273 .217	Major Le Randy C Lettered 1980 (1981 (1983 (1983 (1983 (American National
Ronalc threw r Year 1978 1980 1981 1982 1983 1984 Major (Hanco	right. Lettered Club Boston Boston Boston Oakland Oakland Oakland League Totals ck pitched 1.1	d at Ca Lea. A A A A A A a inning	arolina Pos. OF-D OF-D OF-D OF-D OF-D OF-Pl oF-Pl	1975. G H 38 H 46 H 26 H 11 H 100 H 51 272 84, allor	AB 80 115 45 14 256 60 570 <i>sying O</i>	R 10 9 4 3 29 2 57 <i>H</i> , <i>O</i>	H 18 33 7 0 70 13 141 <i>R</i> , <i>O SC</i>	2B 3 6 3 0 7 2 21 <i>D</i> , <i>O B</i>	3B 0 0 0 3 0 3 <i>B</i> , <i>ER</i>	HR 0 4 0 8 0 12 A 0.00	RBI 4 19 3 0 30 8 64	AVG .225 .287 .156 .000 .273 .217 .247	Major Le Randy C Lettered 1980 (1981 (1983 (1983 (American National Major L
Ronald threw r Year 1978 1980 1981 1982 1983 1984 Major (Hanco Michae	right. Lettered Club Boston Boston Boston Oakland Oakland Oakland League Totals ck pitched 1.1	d at Ca Lea. A A A A A A a inning	arolina Pos. OF-D OF-D OF-D OF-D OF-D OF-Pl of 198 s in 198	1975. G H 38 H 46 H 26 H 11 H 100 H 51 272 84, allow	AB 80 115 45 14 256 60 570 wing O May 25	R 10 9 4 3 29 2 57 <i>H</i> , O	H 18 33 7 0 70 13 141 <i>R</i> , <i>O SC</i>	2B 3 6 3 0 7 2 21 <i>D</i> , <i>O B</i>	3B 0 0 0 3 0 3 <i>B</i> , <i>ER</i>	HR 0 4 0 8 0 12 A 0.00	RBI 4 19 3 0 30 8 64	AVG .225 .287 .156 .000 .273 .217 .247	Major Le Randy C Lettered 1980 (1981 (1983 (1983 (American National Major L
Ronald threw r Year 1978 1980 1981 1983 1984 Major (Hanco Michae right, t	right. Lettered Club Boston Boston Boston Oakland Oakland League Totals ck pitched 1.1 el David (Dav threw right. L	d at Ca Lea. A A A A A A inning re) Ho ettere	arolina Pos. OF-D OF-D OF-D OF-D OF-P oF-P oF-P as in 198 stims — d at Ca	1975. G H 38 H 46 H 26 H 11 H 100 H 51 272 84, allor Born M rolina	AB 80 115 45 14 256 60 570 570 wing O May 25 [985-8	R 10 9 4 3 29 2 57 <i>H</i> , O 4 57 <i>H</i> , O 4 57 <i>H</i> , O	H 18 33 7 0 70 13 141 <i>R</i> , <i>O SC</i> at Buff	2B 3 6 3 0 7 2 21 0, O B Falo, N	3B 0 0 0 3 0 3 <i>B</i> , <i>ER</i>	HR 0 4 0 8 0 12 A 0.00, 1, 190.	RBI 4 19 3 0 30 8 64 Batted	AVG .225 .287 .156 .000 .273 .217 .247 left and	Major Le Randy C Lettered 1980 (1981 (1983 (1983 (American National Major L Major Le
Ronald threw r Year 1978 1980 1981 1982 1983 1984 Major (Hanco Michae right, t Year	right. Lettered Club Boston Boston Boston Oakland Oakland League Totals ck pitched 1.1 el David (Dav hrew right. L Club	d at Ca Lea. A A A A A A a inning re) Ho ettere Lea.	arolina Pos. OF-D OF-D OF-D OF-D OF-P oF-P gs in 198 Illins — d at Ca Pos.	1975. G H 38 H 46 H 26 H 11 H 100 H 51 272 84, allor Born M rolina 1 G	AB 80 115 45 14 256 60 570 570 wing O May 25 1985-8 AB	R 10 9 4 3 29 2 57 <i>H</i> , O 2 57 <i>H</i> , O 2 <i>H</i> ,	H 18 33 7 0 70 13 141 R, O SC at Buff H	2B 3 6 3 0 7 2 21 0, O Bi Falo, N 2B	3B 0 0 3 0 3 <i>B</i> , <i>ER</i> . (Y, 6-1 3B	HR 0 4 0 8 0 12 A 0.00, 1, 190. HR	RBI 4 19 3 0 30 8 64 Batted RBI	AVG .225 .287 .156 .000 .273 .217 .247 left and AVG	Major Le Randy C Lettered Year (1980 (1981 (1983 (American National Major Le Major Le
Ronald threw r Year 1978 1980 1981 1982 1983 1984 Major (Hanco Michae right, t Year 1990	right. Lettered Club Boston Boston Boston Oakland Oakland Oakland League Totals ck pitched 1.1 el David (Dav threw right. L Club Philadelphi	d at Ca Lea. A A A A A A A a inning re) Ho ettere Lea. ia N	arolina Pos. OF-D OF-D OF-D OF-D OF-D OF-P OF-P of oF-P OF-P OF-P OF-P d at Ca B S B	1975. G H 38 H 46 H 26 H 11 H 100 H 51 272 84, allor Born M rolina 1 G 72	AB 80 115 45 14 256 60 570 570 wing O May 25 1985-8 AB 114	R 10 9 4 3 29 2 57 <i>H</i> , O , 1966 6-87. R 14	H 18 33 7 0 70 13 141 R, O SC at Buff H 21	2B 3 6 3 0 7 2 21 0, O B Falo, N 2B 0	3B 0 0 0 3 <i>B</i> , <i>ER</i> Y , 6-1 3B 0	HR 0 4 0 8 0 12 A 0.00 1, 190. HR 5	RBI 4 19 3 0 30 8 64 Batted RBI 15	AVG .225 .287 .156 .000 .273 .217 .247 left and AVG .184	Major Le Randy C Lettered Year (1980 (1981 (1982 (1983 (American National Major Le Major Le Marcus L throws r
Ronald threw 1 Year 1978 1980 1981 1982 1983 1984 Major (Hanco Michae right, t Year 1990 1991	right. Lettered Club Boston Boston Boston Oakland Oakland Caague Totals ck pitched 1.1 el David (Dav chrew right. L Club Philadelphi Philadelphi	d at Ca Lea. A A A A A A A A Ca inning re) Ho ettere Lea. ia N	arolina Pos. OF-D OF-D OF-D OF-D OF-D OF-P OF-P of <i>a i n 192</i> <i>s in 192</i> <i>s in 192</i> <i>s in 192</i> <i>s in 193</i> <i>s 193</i> <i>s 193</i> <i>s 193</i> <i>s 193</i> <i>s 193</i> <i>s 193</i> <i>s 193</i> <i>s 193 <i>s 193</i> <i>s 193</i> <i>s 193 <i>s 193</i> <i>s 193 <i>s 193 <i>s 193</i> <i>s 193 <i>s 113</i> <i>s 113</i> <i>s 113</i> <i>s 113 <i>s 113 <i>s 113</i> <i>s</i></i></i></i></i></i></i></i>	1975. G H 38 H 46 H 26 H 11 H 100 H 51 272 84, allow Born M rolina 1 G 72 56	AB 80 115 45 14 256 60 570 570 wing O Way 25 1985-8 AB 114 151	R 10 9 4 3 29 2 57 <i>H</i> , O , 1966 6-87. R 14 18	H 18 33 7 0 70 13 141 R, O SC at Buff H 21 45	2B 3 6 3 0 7 2 21 0, O B Falo, N 2B 0 10	3B 0 0 3 0 3 <i>B</i> , <i>ER</i> . (Y, 6-1 3B	HR 0 4 0 8 0 12 4 0.00, 1, 190. HR 5 6	RBI 4 19 3 0 30 8 64 Batted RBI 15 21	AVG .225 .287 .156 .000 .273 .217 .247 left and AVG .184 .298	Major Le Randy C Lettered 1980 (1981 (1982 (1983 (Americar National Major Le Major Le Marcus L throws r Year (
Ronalc threw 1 1978 1980 1981 1982 1983 1984 Major (Hanco Michae right, t Year 1990 1991 1992	right. Lettered Club Boston Boston Boston Oakland Oakland Oakland Clague Totals <i>ck pitched 1.1</i> el David (Dav threw right. L Club Philadelphi Philadelphi Philadelphi	d at Ca Lea. A A A A A A A A A Ca inning ettere Lea. ia N ia N	arolina Pos. OF-D OF-D OF-D OF-D OF-D OF-Pl gs in 198 d at Ca B 3B 3B	1975. G H 38 H 46 H 26 H 11 H 100 H 51 272 84, allon Born M rolina 1 G 72 56 156	AB 80 115 45 14 256 60 570 wing O wing O May 25 1985-8 AB 114 151 586	R 10 9 4 3 29 2 57 <i>H</i> , <i>O</i> 57 <i>H</i> , <i>O</i> 6-87. R 14 18 104	H 18 33 7 0 70 13 141 R, O SC at Buff H 21 45 158	2B 3 6 3 0 7 2 21 0, O B Falo, N 2B 0 10 28	3B 0 0 0 3 <i>B</i> , <i>ER</i> IY , 6-1 3B 0 2	HR 0 4 0 8 0 12 A 0.00, 1, 190. HR 5 6 27	RBI 4 19 3 0 30 8 64 64 Batted RBI 15 21 93	AVG .225 .287 .156 .000 .273 .217 .247 left and AVG .184 .298 .270	Major Le Randy C Lettered 1980 (1981 (1982 (1983 (American National Major Le Major Le Marcus L throws r Year (
Ronald threw 1 Year 1978 1980 1981 1983 1984 Major (Hanco Michae right, t Year 1990 1991 1992 1993	right. Lettered Club Boston Boston Boston Oakland Oakland Oakland League Totals ck pitched 1.1 el David (Dav threw right. L Club Philadelphi Philadelphi Philadelphi Philadelphi	d at Ca Lea. A A A A A A a inning ettere Lea. ia N ia N ia N	arolina Pos. OF-D OF-D OF-D OF-D OF-D OF-Pl oF-Pl oF-Pl oF-Pl oF-Pl oF-D OF-Pl oF-D oF-Pl oF-D oF-D oF-D oF-D oF-D oF-D oF-D oF-D	1975. G H 38 H 46 H 26 H 11 H 100 H 51 272 84, allor Born M rolina 1 G 72 56 156 143	AB 80 115 45 14 256 60 570 wing O May 25 1985-8 AB 114 151 586 543	R 10 9 4 3 29 2 57 <i>H</i> , <i>O</i> 57 <i>H</i> , <i>O</i> 6-87. R 14 18 104 104	H 18 33 7 0 70 13 141 <i>R</i> , <i>O</i> SC at Buff H 21 45 158 148	2B 3 6 3 0 7 2 21 0, O B Falo, N 2B 0 10	3B 0 0 0 3 <i>B</i> , <i>ER</i> . IY , 6-1 3B 0 2 4	HR 0 4 0 8 0 12 4 0.00, 1, 190. HR 5 6	RBI 4 19 3 0 30 8 64 Batted RBI 15 21 93 93	AVG .225 .287 .156 .000 .273 .217 .247 left and AVG .184 .298 .270 .273	Major Le Randy C Lettered 1980 (1981 (1982 (1983 (American National Major Le Major Le Marcus throws r Year (2007 (
Ronald threw 1 Year 1978 1980 1981 1983 1984 Major (Hanco Wichaa right, 1 Year 1990 1991 1992 1993 1994	right. Lettered Club Boston Boston Boston Oakland Oakland Cague Totals ck pitched 1.1 el David (Dav herwer right. L Club Philadelphi Philadelphi Philadelphi Philadelphi Philadelphi Philadelphi	i at Ca Lea. A A A A A A A A A A C C C C C C C C C	arolina Pos. OF-D OF-D OF-D OF-D OF-PI OF-PI ar in 198 d at Ca Pos. 3B 3B 3B 3B 3B	1975. G H 38 H 46 H 26 H 11 H 100 H 51 272 84, allon Born M rolina 1 G 72 56 156	AB 80 115 45 14 256 60 570 wing O wing O May 25 1985-8 AB 114 151 586	R 10 9 4 3 29 2 57 <i>H</i> , <i>O</i> 57 <i>H</i> , <i>O</i> 6-87. R 14 18 104	H 18 33 7 0 70 13 141 R, O SC at Buff H 21 45 158	2B 3 6 3 0 7 2 21 0, O B falo, N 2B 0 10 28 30	3B 0 0 0 0 0 3 0 3 8 <i>B</i> , <i>ER</i> Y , 6 -1 3B 0 2 4 4 4	HR 0 4 0 8 0 12 A 0.00, 1, 190. HR 5 6 27 18 4	RBI 4 19 3 0 0 30 8 64 Batted RBI 15 21 93 93 26	AVG .225 .287 .156 .000 .273 .217 .247 left and AVG .184 .298 .270 .273 .222	Major Le Randy C Lettered Year (1980 (1981 (1982 (1983 (American National Major Le Major Le Marcus L throws r Year (2007 (James M
Ronald threw 1 Year 1978 1980 1981 1983 1984 Major (Hanco Wichaa right, 1 Year 1990 1991 1992 1993 1994	right. Lettered Club Boston Boston Boston Oakland Oakland Oakland League Totals ck pitched 1.1 el David (Dav threw right. L Club Philadelphi Philadelphi Philadelphi Philadelphi	i at Ca Lea. A A A A A A A A A A C C C C C C C C C	arolina Pos. OF-D OF-D OF-D OF-D OF-D OF-Pl oF-Pl oF-Pl oF-Pl oF-Pl oF-D OF-Pl oF-D oF-Pl oF-D oF-D oF-D oF-D oF-D oF-D oF-D oF-D	1975. G H 38 H 46 H 26 H 11 H 100 H 51 272 84, allor Born M rolina 1 G 72 56 156 143 44	AB 80 115 45 256 60 570 wing O wing O May 25 1985-8 AB 114 151 586 543 162	R 10 9 4 3 29 2 57 <i>H</i> , O 4 57 6-87. R 14 18 104 104 28	H 18 33 7 0 70 13 141 <i>R</i> , <i>O SC</i> at Buff H 21 45 158 148 36	2B 3 6 3 0 7 2 21 0, O B Falo, N 2B 0 10 28 30 7	3B 0 0 0 3 0 3 8, <i>ER</i> 3B 0 2 4 4 1	HR 0 4 0 8 0 12 <i>A 0.00,</i> 1, 190. HR 5 6 27 18	RBI 4 19 3 0 30 8 64 Batted RBI 15 21 93 93	AVG .225 .287 .156 .000 .273 .217 .247 left and AVG .184 .298 .270 .273	Major Le Randy C Lettered 1980 (1981 (1982 (1983 (Americar National Major Le Major Le Major Le Marcus L throws r Year (2007 (James M limasbus
Ronald threw 1 Year 1978 1978 1980 1981 1982 1983 1984 Major (Hanco (Hanco Vichat Year 1990 1991 1992 1993 1994 1995	right. Lettered Club Boston Boston Boston Oakland Oakland Oakland League Totals ck pitched 1.1 el David (Dav threw right. L Club Philadelphi Philadelphi Philadelphi Philadelphi Philadelphi Philadelphi Philadelphi	i at Ca Lea. A A A A A A A A A A A A A A A A A A A	arolina Pos. OF-D OF-D OF-D OF-D OF-D OF-D OF-Pl gs in 198 d at Ca Pos. 3B 3B 3B 3B 3B 3B 3B	1975. G H 38 H 46 H 26 H 11 H 100 H 51 272 84, allor Born M rolina 1 G 72 56 156 143 44 65	AB 80 115 45 14 256 60 570 wing O May 25 1985-8 AB 114 151 586 543 162 205	R 10 9 4 3 29 2 57 <i>H</i> , <i>O</i> , 19666 6-87. R 14 18 104 104 28 46	H 18 33 7 0 70 13 141 R, O SC at Buff H 21 45 158 148 36 47	2B 3 6 3 0 7 2 21 <i>D</i> , <i>O B</i> 21 21 31 0 0 10 28 30 7 12	3B 0 0 0 3 0 3 8, <i>ER</i> 3B 0 2 4 4 1 2	HR 0 4 0 8 0 12 4 0.00, 1, 190. HR 5 6 27 18 4 7	RBI 4 19 3 0 30 8 64 Batted RBI 15 21 93 93 93 26 25	AVG .225 .287 .156 .000 .273 .217 .247 left and AVG .184 .298 .270 .273 .222 .229	Major Le Randy C Lettered Year (1980 (1981 (1983 (1983 (Americar National Major Le Major Le Major Le Marcus J throws r Year (2007 (James M limasbui first foot
Ronald threw 1 Year 1978 1978 1980 1981 1982 1983 1984 Major (Hanco (Hanco Vichat Year 1990 1991 1992 1993 1994 1995	right. Lettered Club Boston Boston Boston Oakland Oakland League Totals ck pitched 1.1 el David (Dav threw right. L Club Philadelphi Philadelphi Philadelphi Philadelphi Philadelphi Philadelphi Boston	i at C. Lea. A A A A A A A A A C inning (e) Hoo extere tea. N ia N A A A A A A A A A A A A A A A A A A A	arolina Pos. OF-D OF-D OF-D OF-D OF-D OF-Pl oF-Pl oF-Pl oF-Pl sin 198 d at Ca Pos. 3B 3B 3B 3B 3B 3B 3B 3B 3B	1975. G H 38 H 46 H 26 H 11 H 100 H 51 272 84, allor Born M rolina 1 G 72 56 156 143 44 65 5	AB 80 115 45 14 256 60 570 570 wing O May 25 1985-8 AB 114 151 586 543 162 205 13	R 10 9 4 3 29 2 57 <i>H</i> , <i>O</i> , 1966 6-87. R 14 18 104 128 46 2	H 18 33 7 0 70 13 141 <i>R</i> , <i>O</i> SC at Buff H 21 45 158 148 148 36 47 2	2B 3 6 3 0 7 2 21 21 0 0 28 30 7 12 0	3B 0 0 0 3 3 <i>B</i> , <i>ER</i> 3B 0 2 4 4 1 2 0	HR 0 4 0 8 0 12 4 0.00 1, 190. HR 5 6 27 18 4 7 0	RBI 4 19 3 0 30 8 64 Batted RBI 15 21 93 26 25 1	AVG .225 .287 .156 .000 .273 .217 .247 left and AVG .184 .298 .270 .273 .222 .229 .154	Major Le Randy C Lettered Year (1980 (1981 (1982 (1983 (Americar National Major Le Major Le Major Le Marcus J throws r Year (James M limasbut first foot Year (
Ronald threw 1 1978 1978 1980 1981 1983 1984 Major (<i>Hanco</i> Michau right , t Year 1990 1991 1992 1993 1994 1995	right. Lettered Club Boston Boston Boston Oakland Oakland Oakland League Totals ck pitched 1.1 el David (Dav threw right. L Club Philadelphi Philadelphi Philadelphi Philadelphi Philadelphi Philadelphi Boston Minnesota	i at C. Lea. A A A A A A A A A C inning (e) Ho cettere Lea. C A C C Ho cettere Lea. A A A A A A A A A A A A A A A A A A A	arolina Pos. OF-D OF-D OF-D OF-D OF-D OF-P OF-P OF-P OF-P OF-P S <i>in 190</i> d at Ca Pos. 3B 3B 3B 3B 3B 3B 3B 3B 3B	1975. G H 38 H 466 H 11 H 100 H 51 272 <i>84, allot</i> Born N rolina 1 G 72 56 156 143 44 65 5 122	AB 80 115 45 256 60 570 570 570 570 570 570 570 570 570 570 570 570 570 570 570 570 570 570 570 570 570 570 570 570 570 570 570 570 570 570 570 570 570 570 570 570 570 570 570 570 570 570 570 570 570 570 570 570 570 570 570 570 570 570 570 570 570 570 570 570 570 570 570 570 570 570 570 570 570 570 570 570 570 570 570 570 570 570 570 570 570 570 570 570 570 570 570 570 570 570 570 570 570 570 570 570 570 570 570 570 570 570 570 570 570 570 570 570 570 570 570 570 570 570 570 570 570 570 570 570 570 570 570 570 570 570 570 570 570 570 570 570 570 570 570 570 570 570 570 570 570 570 570 570 570 570 570 570 570 570 570 570 570 570 570 570 570 570 570 570 570 570 570 570 570 570 570570 570 570 570 570 570 570 570 570 570 570 570 570 570 570 570 570 570 570 570 570 570 570 570 570 570 570 570 570 570 570 570 570 570 570 570 570 570 570 570 570 570 570 570 570 570 570 570 570 570 570 570 570 570 570 570 570 570 570 570 570 570 570 570 570 570 570 570 570 570 570 570 570 570 570 570 570 570 570 570 570 570 570 570 570 570 570 570 570 570 570 570 570 570 570 570 570 570 570 570 570 570 570 570 570 570 570 570 570 570 570 570 570 570 570 570 570 570 570 570 570 570 570570 570 570 570 570570 570 570 570570 570 570570 570 570570 570 570570 570 570570 570 570 570570 570 570570 570 570 570570 570 570570 570570570570570570570570	R 10 9 4 3 29 2 57 <i>H</i> , <i>O</i> , 1966 6-87. R 14 18 104 28 46 2 71	H 18 33 7 0 70 13 141 R, O SC at Buff H 21 45 158 148 366 47 2 102	2B 3 6 3 0 7 2 21 21 0, OB 5 6 10 0 28 30 7 12 0 26	3B 0 0 0 3 3 <i>B</i> , <i>ER</i> 3B 0 2 2 4 4 1 2 0 0	HR 0 4 0 0 8 0 12 12 12 12 12 12 12 12 12 12	RBI 4 19 3 0 30 8 64 Batted RBI 15 21 93 93 26 6 25 1 53	AVG .225 .287 .156 .000 .273 .217 .247 left and AVG .184 .298 .270 .273 .222 .229 .154 .242	Major Le Randy C Lettered Year (1980 (1981 (1983 (American National Major Le Major Le Major Le Marcus J throws r Year (2007 (James M limasbut first fout Year (1895)
Ronald threw 1 1978 1978 1980 1981 1983 1984 Major (Hanco Wichau Year 1990 1991 1992 1993 1994 1995 1996	right. Lettered Club Boston Boston Boston Oakland Oakland Oakland League Totals ck pitched 1.1 el David (Dav herew right. L Club Philadelphi Philadelphi Philadelphi Philadelphi Boston Minnesota Seattle	i at C. Lea. A A A A A A A A A C inning (e) Ho cettere Lea. N ia N a N a N A A A A A A A A A A A A A A A A A A A	arolina Pos. OF-D OF-D OF-D OF-D OF-PI OF-PI Mins — d at Ca 3B 3B 3B 3B 3B 3B 3B 3B 3B 3B 3B 3B 3B	1975. G H 388 H 46 H 146 H 11 H 100 H 51 272 88, allor H 72 56 156 143 44 65 5 122 27	AB 80 115 45 14 256 60 570 570 570 May 25 9985-8 AB 114 151 586 543 162 205 13 422 94	R 10 9 2 57 <i>F</i> <i>F</i> <i>F</i> <i>R</i> 104 104 28 46 2 71 17	H 18 33 7 0 70 13 141 R, OSC at Buff H 21 45 158 148 36 47 2 102 33	2B 3 6 3 0 7 2 21 21 0 7 2 6 30 7 12 0 28 30 7 12 0 26 3	3B 0 0 0 3 0 3 0 3 8, ER 1Y, 6 -1 3B 0 2 4 4 1 2 0 0 0 0 0 0 3 0 3 0 3 0 3 0 3 0 3 0 3 0 3 0 3 0 3 0 3 0 3 0 3 0 3 0 3 0 3 0 3 0 3 0 3 0 3 5 (F , F , F , C 1 1 1 1 1 1 1 1	HR 0 4 0 0 8 0 12 12 4 4 0.00 0 12 HR 5 6 6 27 18 4 4 7 0 13 3	RBI 4 19 3 0 30 8 64 64 64 7 8 8 8 8 8 64 7 8 8 8 8 64 1 1 1 1 1 1 1 1 1 1	AVG .225 .287 .156 .000 .273 .217 .247 left and AVG .273 .222 .229 .154 .242 .351	Major Le Randy C Lettered Year (1980 (1981 (1982 (1982 (1982 (Americar National Major Le Major Le Major Le Marcus A throws r Year (2007 (James M limasbur first foot Year (885 (1896 (
Ronald threw 1 Year 1978 1978 1978 1978 1983 1984 Major <i>Hanco</i> Michae tight, t Year 1990 1990 1990 1990 1995 1996	right. Lettered Club Boston Boston Boston Oakland Oakland League Totals ck pitched 1.1 el David (Dav hriev right. L Club Philadelphi Philadelphi Philadelphi Philadelphi Philadelphi Philadelphi Philadelphi Boston Minnesota Seattle Anaheim	d at C. Lea. A A A A A A A A A A A A A A N a N a N a	arolina Pos. OF-D OF-D OF-D OF-P OF-P OF-P OF-P OF-P OF-P B 3 B 3B 3B 3B 3B 3B 3B 3B 3B 3B 3B 3B 3B 3B	1975. G H 38 H 46 H 26 H 11 H 100 H 51 272 56 156 156 156 143 44 65 5 122 27 149	AB 80 115 45 14 256 60 570 570 570 570 570 985-8 AB 114 151 586 543 162 205 13 422 94 572	R 10 9 4 3 29 2 57 <i>H</i> , <i>O</i> , , 1966 6-87. R 14 18 104 104 28 46 2 71 17 101	H 18 33 7 0 70 13 141 21 45 158 148 148 36 47 2 102 33 165	2B 3 6 3 0 7 2 21 21 0, O Bi falo, N 2B 0 10 28 30 7 12 0 2 0 2 0 2 2 1 2 1 0 2 2 1 0 0 0 0 0 0 0 0 0 0 0 0 0	3B 0 0 0 3 0 3 0 3 3 8 5 7 7 7 7 7 7 7 7	HR 0 4 0 0 8 0 12 12 12 12 12 12 12 12 12 12	RBI 4 19 3 0 30 8 64 Batted RBI 15 21 93 26 25 1 33 26 25 1 33 26 25 85	AVG .225 .287 .156 .000 .273 .217 .247 left and AVG .184 .298 .270 .273 .222 .229 .154 .242 .351 .288	Major Le Randy C Lettered Year (1980 (1981 (1983 (1983 (Americar National Major Le Major Le Major Le Marcus J throws r Year (2007 (James M limasbui first foot Year (1895 (1895 (
Ronald threw 1 Year 1978 1980 1981 1982 1983 1984 Major <i>(Hanco)</i> Michae 1990 1991 1992 1993 1994 1995 1996	right. Lettered Club Boston Boston Boston Oakland Oakland League Totals <i>ck pitched 1.1</i> el David (Dav threw right. L Club Philadelphi Philadelphi Philadelphi Philadelphi Philadelphi Boston Minnesota Seattle Anaheim	d at C. Lea. A A A A A A A A A A A C e inning e) Ho cettere Lea. A A A A A A A A A A A A A A A A A A A	arolina Pos. OF-D OF-D OF-D OF-D OF-PI <i>g in</i> 19 <i>i</i> Pos. <i>g in</i> 20 <i>i</i> Pos. <i>g in</i>	1975. G H 388 H 460 H 260 H 111 H 100 H 511 272 56 156 143 44 65 5 122 27 143 44 65 5 122 27 149 101	AB 80 115 45 14 256 60 570 570 570 40y 255 1985-8 AB 114 151 586 543 162 205 13 422 94 572 363	R 10 9 4 3 29 2 57 H, O , 1966 6-87. R 14 18 104 104 28 46 2 71 17 101 60	H 18 33 7 0 70 13 141 21 45 158 148 45 158 148 46 47 2 102 33 165 88	2B 3 6 3 0 7 2 21 21 21 21 21 21 21 21 21	3B 0 0 0 3 3 8 8 7 7 7 6 -1 -1 -1 -1 -1 -2 -2 -4 -4 -1 -2 -4 -4 -1 -2 -2 -4 -2 -2 -2 -2 -2 -2 -2 -2 -2 -2	HR 0 4 0 0 8 8 0 12 14 0.000 12 14 190. HR 5 6 6 277 18 4 7 0 13 3 16 11 16 11 16 16 16 17 18 18 18 18 18 18 18 18 18 18	RBI 4 19 3 0 30 8 64 Batted RBI 15 21 93 93 93 26 25 1 53 25 1 53 25 5 39	AVG .225 .287 .156 .000 .273 .217 .247 left and AVG .184 .298 .270 .273 .222 .229 .154 .242 .288 .242	Major Le Randy C Lettered Year (1980 (1981 (1983 (Americar National Major Le Major Le Major Le Marcus J throws r Year (2007 (James M limasbun first foot Year (1895) 1896)
Ronald threw ti Year 1978 1980 1981 1982 1983 1984 Major <i>Hanco</i> Michaa tight, ti Year 1990 1991 1992 1993 1994 1995 1996	right. Lettered Club Boston Boston Boston Oakland Oakland League Totals ck pitched 1.1 el David (Dav threw right. L Club Philadelphi Philadelphi Philadelphi Philadelphi Philadelphi Boston Minnesota Seattle Anaheim Toronto	d at C. Lea. A A A A A A A A A A C C Ho cetterea. ia N A a N A A A A A A A A A A A A A A A A A A A	arolina Pos. OF-D OF-D OF-D OF-D OF-PI d at Ca Pos. 3B 3B 3B 3B 3B 3B 3B 3B 3B 3B 3B 3B 3B	1975. G H 38 H 46 H 26 H 11 272 84, allot Born N C 72 56 156 143 44 65 5 122 27 149 101 27 27	AB 80 115 45 14 256 60 570 570 570 570 570 570 570 570 586 543 162 205 13 422 94 572 363 99	R 10 9 4 3 29 57 77 H, OJ 66-87. R 14 18 104 104 28 46 2 71 17 101 60 12	H 18 33 7 0 70 13 141 H 21 45 158 148 366 47 2 102 33 165 888 22	2B 3 6 3 0 7 2 21 21 21 0 20 B 0 10 28 30 7 12 0 26 3 29 16 5	3B 0 0 0 3 3 0 3 3 3 3 3 3 3 3	HR 0 4 0 0 8 0 0 8 0 0 12 14 0.00 1, 190. HR 5 6 27 18 4 7 0 13 3 16 16 11 2	RBI 4 19 3 0 8 64 Batted Batted RBI 15 5 21 93 93 26 25 1 53 25 85 85 39 6	AVG .225 .287 .156 .000 .273 .217 .247 left and AVG .184 .298 .270 .273 .229 .154 .242 .351 .288 .242 .222	Major Le Randy C Lettered Year (1980 (1981 (1982 (1982 (1982 (1982 (1982 (1982 (1983 (Americar National Major Le Major Le Major Le Major Le Major Le Major Le Marcus J throws r Year (2007 (1895) 1896 (1897)
Ronald threw i 1978 1978 1978 1980 1981 1982 1983 1984 Major <i>(Hanco</i> Michau right, t Year 1990 1991 1992 1993 1994 1995 1994 1995 1996 1997 1998	right. Lettered Club Boston Boston Boston Oakland Oakland Oakland League Totals ck pitched 1.1 el David (Dav chrew right. L Club Philadelphi Philadelphi Philadelphi Philadelphi Boston Minnesota Seattle Anaheim Anaheim Toronto Cleveland	d at C. Lea. A A A A A A A A A A C C Ho cetterea. ia N A a N A A A A A A A A A A A A A A A A A A A	arolina Pos. OF-D OF-D OF-D OF-P OF-PI d at Ca Pos. 3B 3B 3B 3B 3B 3B 3B 3B 3B 3B 3B 3B 3B	1975. G H 38 H 46 H 46 H 46 H 46 110 Born N Born N G 72 56 156 156 156 156 156 152 272 27 156 152 272 27 156 152 156 156 152 156 152 156 156 152 156 152 152 156 152 152 152 152 152 152 152 152 152 152 152 152 152 152 152 152 152 152 152 152 152 152 152 152 152 152 152 152 152 152 152 152 152 152 152 152 152 152 152 152 152 152 152 152 152 152 152 152 152 152 152 152 152 152 152 152 152 152 152 152 152 152 152 152 152 152 152 152 152 152 152 152 152 152 152 152 152 152 152 152 152 152 152 152 152 152 152 152 152 152 152 152 152 152 152 152 152 152 152 152 152 152 152 152 152 152 152 152 152 152 152 152 152 152 152 152 152 152 152 152 152 152 152 152 152 152 152 152 152 152 152 152 152 152 152 152 155 152 152 155 155 155 155 155 155 155 155 155 155 155 155 156 157 156 157 157 156 157 157 157 157 157 157 157 157 157 157 157 157 157 157 157 157 157 157 157 157 157 157 157 157 157 157 157 157 157 157 157 157 157 157 157 157 157 157 157 157 157 157 157 157 157 157 157 157 157 157 157 157 157 157 157 157 157 157 157 157 157 157 157 157 157 157 157 157 157 157 157 157 157 157 157 157 157 157 157 157 157 157 157 157 157 157 157 157 157 157 157 157 157 17	AB 80 115 45 14 256 60 570 570 570 570 570 570 570 570 570 57	R 10 9 4 3 29 2 57 7 7 7 7 7 10 6 6-87. R 14 18 104 104 28 6 2 71 17 101 60 0 12 0	H 18 33 7 0 70 13 141 45 158 148 366 47 2 102 33 165 88 822 1	2B 3 6 3 0 7 2 2 1 2 0 2 1 2 0 2 1 0 2 1 0 2 1 2 0 2 1 2 2 1 2 2 1 2 2 1 2 2 1 2 2 1 2 2 1 2 2 1 2 2 1 2 2 2 1 2 2 2 1 2 2 2 2 2 2 2 2 2 2 2 2 2	3B 0 0 0 0 3 8 <i>B</i> , <i>ER</i> 3B 0 2 4 4 1 2 0 0 0 2 3 0 0 0 0 0 3 0 0 3 0 0 3 0 0 0 0 0 0 0 0 0 0 0 0 0	HR 0 4 0 0 8 0 12 14 0.000 12 14 0.000 12 13 13 16 11 2 0 0	RBI 4 19 3 0 8 64 Batted RBI 15 21 15 3 93 26 25 5 39 3 25 85 39 9 6 0	AVG .225 .287 .156 .000 .273 .217 .247 left and AVG .184 .270 .273 .222 .229 .154 .242 .242 .242 .242 .242 .222 .200	Major Le Randy C Lettered Year (1980 (1981 (1982 (American National Major Le Major Le Major Le Marcus A throws ri Year (2007 (James M limasbur first foot Year (21895 N 1895 N 1896 N 1897 H
Ronald threw in Year 1978 1980 1981 1982 1983 1984 Major (Hanco Wichas Year 1990 1991 1992 1993 1994 1995 1996 1997 1998 1999 2001 2002 Nation	right. Lettered Club Boston Boston Boston Oakland Oakland Oakland League Totals ck pitched 1.1 el David (Dav herw right. L Club Philadelphi Philadelphi Philadelphi Philadelphi Philadelphi Philadelphi Boston Minnesota Seattle Anaheim Anaheim Anaheim Philadelphi	d at C. Lea. A A A A A A A A A A C C Ho cetterea. ia N A a N A A A A A A A A A A A A A A A A A A A	arolina Pos. OF-D OF-D OF-D OF-P OF-PI d at Ca Pos. 3B 3B 3B 3B 3B 3B 3B 3B 3B 3B 3B 3B 3B	1975. G H 38 H 46 H 46 H 26 H 11 H 100 H 51 272 <i>284, allot</i> Born N G 72 56 156 156 156 153 44 45 5 5 122 27 149 101 27 2 2 14	AB 80 115 45 14 256 60 570 570 570 42 205 13 162 205 13 162 205 13 422 94 572 363 99 5 17	R 10 9 4 3 29 2 57 H, O. , 1966 6-87. R 14 104 28 46 2 71 17 101 60 12 0 1 15 263	H 18 33 7 0 70 13 141 45 158 36 47 2 148 36 47 2 102 33 165 88 22 1 2 1 2	2B 3 6 3 0 7 2 21 21 0 7 22 10 28 0 10 28 0 10 28 30 7 12 0 29 16 5 0 0 0 0 0 0 0 0 0 0 0 0 0	3B 0 0 0 3 3 <i>B</i> , <i>ER</i> 3B 0 2 4 4 1 2 0 0 0 2 3 0 0 0 2 4 4 1 2 0 0 0 0 0 0 0 0 0 0 0 0 0	HR 0 4 0 0 8 0 12 12 14 0.00 12 14 0.00 12 14 0.00 12 14 0.00 12 13 14 0.00 12 14 0.00 12 14 0.00 12 14 0.00 12 14 0.00 12 14 0.00 12 14 0.00 12 14 0.00 12 14 0.00 12 14 0.00 12 14 0.00 12 14 0.00 12 14 0.00 12 14 0.00 12 14 0.00 14 0.00 14 15 16 16 16 16 16 16 16 16 16 16	RBI 4 19 3 0 30 8 64 Batted Batted RBI 15 21 93 93 26 25 1 3 93 26 25 1 3 326 25 5 39 9 3 26 6 0 0 0 0 0 0 0 0 0 0 0 0 0 0 0 0 0	AVG .225 .287 .156 .000 .273 .217 .247 left and AVG .184 .298 .270 .273 .222 .229 .154 .242 .351 .288 .242 .253 .242 .254 .242 .254 .242 .254 .242 .254 .255 .255 .255 .257 .242 .258 .242 .220 .220 .251 .242 .242 .228 .242 .220 .220 .241 .242 .228 .242 .220 .220 .221 .222 .220 .241 .242 .222 .220 .241 .242 .220 .221 .222 .220 .221 .222 .220 .221 .222 .220 .221 .222 .222 .220 .221 .222 .220 .221 .222 .220 .351 .222 .200 .118	Major Le Randy C Lettered Year (1980 (1981 (1982 (Americar National Major Le Major Le Marcus A throws ri Year (2007 (James M limasbur first foot Year (895 N 1896 N 1897 N 1898 H 1899 H 1901 H Major Le
Ronald threw 1 Year 1978 1978 1980 1981 1982 1983 1984 Major (Hanco Wichar tight, t Year 1990 1991 1992 1993 1994 1995 1995 1995 1995 1997 1998 1999 2001 2002 Nation Americ	right. Lettered Club Boston Boston Boston Oakland Oakland Oakland League Totals ck pitched 1.1 el David (Dav threw right. L Club Philadelphi Philadelphi Philadelphi Philadelphi Philadelphi Philadelphi Boston Minnesota Seattle Anaheim Anaheim Toronto Cleveland Philadelphi	d at C. Lea. A A A A A A A A A A A A A A A A A A A	arolina Pos. OF-D OF-D OF-D OF-P OF-PI d at Ca Pos. 3B 3B 3B 3B 3B 3B 3B 3B 3B 3B 3B 3B 3B	1975. G H 38 H 46 H 26 H 11 H 100 H 51 272 84, allor Rom A G 72 56 156 156 156 143 44 65 5 122 27 143 149 101 27 2 14 550 433	AB 80 115 45 14 256 60 570 570 570 570 0 570 0 570 0 570 0 570 0 570 0 570 0 570 0 570 0 570 0 570 0 570 0 570 0 570 57	R 10 9 4 3 29 57 77 77 77 70 66-87. R 14 18 104 28 46 2 71 101 60 12 0 1 315	H 18 33 7 0 70 0 13 141 21 45 158 148 148 36 47 2 102 33 165 88 22 1 2 457	2B 3 6 3 0 7 21 21 21 0 0 28 30 0 10 28 30 0 7 12 0 26 3 29 16 5 0 0 87 29 16 5 0 0 87 20 28 30 20 20 20 20 20 20 20 20 20 2	3B 0 0 0 3 3 <i>B</i> , <i>ER</i> 3B 0 2 4 4 1 2 0 0 0 2 3 0 0 2 4 4 1 2 0 0 0 1 3 <i>B</i> , <i>ER</i> 3 <i>B</i> , <i>ER</i> 3 <i>B</i> <i>C</i> <i>C</i> <i>C</i> <i>C</i> <i>C</i> <i>C</i> <i>C</i> <i>C</i>	HR 0 4 0 0 8 8 0 12 14 0.000 12 14 0.000 12 13 14 1900 12 13 14 1900 12 14 1900 12 13 14 1900 12 14 10 10 12 14 10 10 10 12 14 10 10 10 12 14 10 10 10 12 14 10 10 10 10 10 10 10 10 10 10	RBI 4 19 3 0 30 8 64 Batted RBI 15 21 93 93 26 25 1 1 53 26 25 1 39 9 6 0 0 0 273	AVG .225 .287 .156 .000 .273 .217 .247 left and AVG .184 .298 .270 .273 .222 .229 .154 .242 .351 .288 .242 .288 .242 .288 .242 .288 .242 .200 .118 .257	Major Le Randy C Lettered Year (1980 (1981 (1982 (1982 (Americar National Major L Major L Major L Major L Marcus A throws r Year (2007 (James M limasbur first foot Year (1895) 1896 (1897) 1898 1 1899 1 1901 1 Major L
Ronald threw 1 Year 1978 1978 1980 1981 1983 1984 Major (<i>Hanco</i> Michaa right, 1 Year 1990 1991 1992 1993 1994 1995 1996 1997 1998 1999 2001 2002 Nation Americe Major	right. Lettered Club Boston Boston Boston Oakland Oakland Oakland Clague Totals <i>ck pitched 1.1</i> el David (Dav herw right. L Club Philadelphi Philadelphi Philadelphi Philadelphi Philadelphi Philadelphi Boston Minnesota Seattle Anaheim Anaheim Toronto Cleveland Philadelphi al League League Totals r Game Recor	d at C. Lea. A A A A A A A A A A A A A A A A A A A	arolina Pos. OF-D OF-D OF-D OF-PI g in 19; g in 10; g in	1975. G H 38 H 46 H 26 H 11 H 100 H 51 272 <i>84, allot</i> Born N C 7 72 56 156 156 156 156 153 44 65 5 122 27 149 101 27 2 14 550 983	AB 80 115 45 14 256 60 570 570 40 205 70 40 205 33 162 205 13 162 205 13 162 205 13 99 95 517 17778 1568 53346	R 10 9 4 3 29 57 7 7 7 7 7 7 7 	H 18 33 7 0 70 13 141 45 158 148 36 47 20 23 165 88 22 457 413 870	2B 3 6 3 7 2 21 7 21 21 7 2 6 3 0 0 2 8 30 7 2 2 1 6 30 7 12 0 2 1 2 2 2 2 2 1 2 2 2 2 2 2 2 2 2 2 2 2 2	3B 0 0 0 3 3 0 3 3 0 3 5 3B <i>ER</i> 4 4 1 2 2 0 0 2 2 4 4 1 2 0 0 0 2 3 3 0 0 2 5 1 8 <i>F</i> <i>E</i> 7 6 9 7 9 7 9 7 9 7 9 7 9 9 7 9 9 9 9 9 9	HR 0 4 0 0 8 0 12 12 14 0.000 12 14 0.000 12 13 14 15 6 6 27 18 18 4 4 7 0 13 3 16 11 2 0 0 0 0 12 14 0.00 0 12 14 0.000 12 14 0.000 12 15 16 16 16 16 16 16 16 16 16 16	RBI 4 19 3 0 300 8 64 Batted Batted 15 21 93 26 255 13 26 255 39 6 0 0 255 39 6 0 0 0 273 209 482	AVG .225 .287 .156 .000 .273 .217 .247 left and AVG .184 .298 .270 .273 .222 .229 .154 .242 .351 .288 .242 .242 .351 .248 .242 .222 .229 .154 .242 .222 .220 .118 .242 .257 .263 .263 .260	Major Le Randy C Lettered Year (1980 (1981 (1982 (Americar National Major Le Major Le Marcus A throws ri Year (2007 (James M limasbur first foot Year (895 N 1896 N 1897 N 1898 H 1899 H 1901 H Major Le
Ronald threw r 1978 1978 1980 1981 1982 1983 1984 Major (Hanco Michaa right, t 1990 1991 1992 1993 1994 1995 1996 1997 1998 1999 2001 2002 Nation Mameric Major	right. Lettered Club Boston Boston Boston Oakland Oakland Oakland League Totals <i>ck pitched 1.1</i> el David (Dav chrew right. L Club Philadelphi Philadelphi Philadelphi Philadelphi Boston Minnesota Seattle Anaheim Toronto Cleveland Philadelphi al League League Totals	i at C. Lea. A A A A A A A A A A A A A A A A A A A	arolina Pos. OF-D OF-D OF-D OF-P OF-PI d at Ca Pos. 3B 3B 3B 3B 3B 3B 3B 3B 3B 3B 3B 3B 3B	1975. G H 38 H 46 H 26 H 11 H 100 H 51 272 84, allor Rom A G 72 56 156 156 156 143 44 65 5 122 27 143 149 101 27 2 14 550 433	AB 80 115 45 14 256 60 570 570 570 40y 255 1985-8 AB 114 151 586 543 162 205 13 422 94 572 363 99 5 17 1778	R 10 9 4 3 29 2 57 H, O. , 1966 6-87. R 14 104 28 46 2 71 17 101 60 12 0 1 15 263	H 18 33 7 0 70 13 141 2 141 45 158 148 6 45 158 148 36 47 2 102 33 36 165 88 22 1 1 2 47 47 47 47 47 47 47 47 47 47	2B 3 6 3 0 7 21 21 21 0 7 21 0 0 0 28 30 0 7 12 0 26 3 29 16 5 0 0 87 79 27 12 0 28 30 0 7 2 12 10 28 30 0 7 2 10 28 30 0 7 28 10 28 10 29 10 20 10 20 10 20 10 20 10 20 10 20 10 20 10 20 10 20 20 20 20 20 20 20 20 20 2	3B 0 0 0 0 3 8 8 7 3B 8 7 3B 0 2 4 4 4 1 2 0 0 0 2 3 0 0 0 2 4 4 4 1 2 0 0 0 0 0 0 0 0 0 0 0 0 0	HR 0 4 0 0 8 8 0 12 14 0.000 13 3 16 11 2 0 0 67 45	RBI 4 19 3 0 30 8 64 Batted RBI 15 21 93 93 26 25 1 53 325 85 399 6 0 0 273 209 482 RBI	AVG .225 .287 .156 .000 .273 .217 .247 left and AVG .184 .298 .270 .273 .222 .229 .154 .242 .229 .154 .242 .222 .229 .154 .242 .222 .229 .154 .242 .222 .229 .154 .242 .225 .247 .222 .225 .226 .225 .226 .225 .226 .225 .226 .225 .226 .225 .226 .225 .226 .225 .226 .225 .226 .225 .226 .225 .226 .225 .226 .225 .226	Major Le Randy C Lettered Year C 1980 (1981 (1982 (1982 (1983 (Americar National Major Le Major Le Marcus A throws ri Year C 2007 (James M limasbur first foot Year C 1895 N 1896 N 1897 N

						(D SUI	REE	203	J	To Dok		Ð
Americ	San Diego al League Totals an League Total League Totals		7 7 1 8	23.1 23.1 2.0 25.1	0 0 0 0	1 1 1 2	.000 .000 .000 .000	19 19 7 26	12 12 6 18	12 12 6 18	13 13 0 13	12 11	4.63 4.63 27.0 6.39
Gregor	ry Steven (Greg)	Keatle	y—I	Born Sep	ot. 12,	1953	at Prin	cetor	ı, WV,	6-2,2	200. H	Battee	l right,
threw	right. Lettered a	at USC	1975	5-76.									-
Year 1981	Club Lo Kans. City		Pos.	G A C	AB 2	R O	Н 0	2B 0	3B 0	Н 0	RI	0	AVG .000
Cary I	Dean Lance — B	lorn D	ec 74	1013 -	t Cree	nvill	• SC 6	.3 10	95 Ba	tted r	iaht	th rev	right
	ed at Carolina 1			, 191 J a	i Gice	nvm	c, 5C, U	-5,15	/). Da	licu I	igiit,	unev	ingin.
Year 1977	Club Kansas City	Lea. A	G 1	IP 2.0	W 0	L 0	Pct.	Н 2	R 1	ER 1	SO 0	BB 2	ERA 4.50
Thoma	ıs William (Bill) Land	rum	— Born	Aug.	17,	1957 at	t Colı	ımbia	, SC,	6-2,	185.	Batted
right, 1 Year	threw right. Let Club	tered a Lea.	t Car G	olina 19 IP	78-80 W	(Inj L	ured in Pct.	1979 H). R	ER	so	BB	FRA
1986	Cincinnati	N	10	13.1	w 0	0	<i>г</i> а.	23	11	10	14		6.75
1987	Cincinnati	Ν	44	65.0	3	2	.600	68	35	34	42		4.71
1988	Chicago	Ν	7	12.1	1	0	1.000	19	8	8	6	3	5.84
1989	Pittsburgh	N	56	81.0	2	3	.400	60	18	15	51		1.67
1990 1991	Pittsburgh Distal	N	54	71.2	7 4	3 4	.700	69 70	22	17 27	39 45		2.13
1991	Pittsburgh Montreal	N N	61 18	76.1 20.0	4	4	.500 .500	76 27	32 16	16	43		3.18 7.20
1993	Cincinnati	N	18	21.2	0	2	.000	18	9	9	14		3.74
	League Totals		268	361.1	18	15	.545		151	136		124	
Major	League Saves: 19	_											
	pionship Series	_		ID	W 7	т	D .		п	ED	60	BB	ED A
Year 1990	Club Pittsburgh	Lea. N	G 2	1P 2	W 0	L 0	Pct.	H 0	R 0	ER 0	1		EKA 0.00
1991	Pittsburgh	N	1	1	Ő	Ő	_	2	1	1	2		9.00
Totals	0		3	3	0	0	_	2	1	1	3		3.00
			n	0.1	2 105	-		FI (1	• 1 .	л
	Martin (Jim) L Lettered at Caro				2, 195	5 at .	Miami,	, FL, (o-3, 19	95. Ba	itted	right	, threw
Year	Club	Lea.	G	́. IP	w	L	Pct.	н	R	ER	so	BB	ERA
1979	Seattle	А	2	20.0	0	_	_	10	7	4	0		8.00
1982	New York	А	1	0.2	0	0	_	3	7	4	0	35	54.00
1983	Minnesota	A	6	18.0	0	0		24	13	13	8		6.50
1985 Maina	Seattle	А	2	4.2	0	1	.000	8	4	4	1		7.71
Major	League Totals		11	25.1	0	1	.000	45	31	25	9	12	8.89
Edwar	d Francis (Ed)	Lynch	— Во	orn Feb.	25, 1	956 :	at Broo	oklyn,	NY, (6-5, 2	10. B	attec	l right,
	right. Lettered a	at Caro	lina 1										
Year	Club	Lea.	Ģ	IP	W	L	Pct.	H	R	ER			ERA
1980 1981	New York New York	N N	5 17	19.0 80.0	1 4	1 5	.500 .444	24 79	12 32	11 26	9 27		5.21 2.93
1982	New York	N	43	139.1	4	8	.333	145	57	55	51		3.55
1983	New York	N	30	174.2	10	10	.500	208	94	83	44		4.28
1984	New York	Ν	40	124.0	9	8	.529	169	77	62	62		4.50
1985	New York	Ν	31	191.0	10	8	.556		76	73	65		3.44
1986	NY (l)-Chi. (2		24	101.1	7	5	.583		48	42	58		3.73
1987	Chicago	Ν	58	110.1	2	9 = 4	.182	130	74	66	80		5.38
	League Totals League Saves: 19		248 • 1984	939.2 4 (2): 19	47 87 (4)	54 Tot:		1050	470	410	390	229	4.00
	8		, - , - ,	- (_), ->	-, (-,		. (0).						
	Carl Martz -		1ay 28	8, 1956	at Har	risbu	ırg, PA,	6-4,	210. H	Batted	left,	threv	v right.
	ed at Carolina 1	_	C	ID	11/	Ŧ	п.		п	ED	60	nn	ED A
Year 1980	Club Chicago	Lea. N	G 6	IP 30.0	W 1	L 2	Pct. .333	H 28	R 14	ER 7	5		ERA 2.10
1981	Chicago	N	33	108.0	5	7	.417	103	49	44	32		2.67
1982	Chicago	N	28	147.2	11	10	.524	157	80	69	40		4.21
1983	Chicago	А	1	5.0	0	0	_	4	2	2	1	4	3.60
	an League Total		5.0	0	0		4	2	2	1		3.60	
	al League Totals		67 68	285.2	17 17	19	.472 .472	288	143	120	77		3.78
	League Totals League Saves: 19	981 (6)		290.2 2 (1). To		19	.4/2	292	145	122	/0	100	3.78
,	8			().	(,)								
	s Andre McBet					at S	partan	burg,	S.C.,	6-2	195.	Bats	i right,
throws Year	right. Lettered Club			2000-0 IP	1. W	L	D-4		R	ED	60	рр	EDA
2007	Cincinnati	Lea. N	G 23	19.7	w 3	2	Pct. .600	H 22	13	ER 13	17		ERA 5.95
,			-0	-, .,	^v	_			-0	-0	-,	,	
	McCutchen (D												
	urg, SC, died Se		1901	at Cha	rlestor	ı, SC.	Threw	v righ	t (Play	ed gu	ard o	n Ca	rolina's
first fo Year	otball team in 1 Club	1892). Lea.	G	IP	w	L	Pct.	н	R	ER	so	RR	ERA
1895	Washington	N	2	17.0	w 1	1	.500	17		3			1.59
1896	Washington	N	37	280.1	12	20	.375	310	_	133			4.27
1897	Washington	Ν	44	323.2	15	23	.395	361	_	130	156	137	3.61
1898	Baltimore	N	45	374.0	27	15	.643	327	—	98			2.36
1899	Brooklyn Brooklyn	N	37	275.1	19	15	.559		_	107			3.50
1901 Maior	Brooklyn League Totals	Ν	13 178	91.0 1361.1	5 79	6 80	.455 . 497			48 519	42 593		4.75 3.43
	League Saves: 18	897 (1)							_		,,,,,,,,,,,,,,,,,,,,,,,,,,,,,,,,,,,,,,,		5.15
	0	. /			. /								

	hunn											
right. I	Michael Mel Lettered at C	arolina	2002-0	3-04.								
Year 2007	Club Oakland	Lea. A	Pos. 2B	G 1	AB 0	R O	Н 0	2B 0	<u>эв</u> 0	HR 0	RBI 0	AVG .000
	5.111				~ (
	y David Me right. Letter					, 1989	9 at Flo	orence	, s.c.	. 6-0,	195. Bat	ts right,
Year	Club	Lea.	Pos.	2008- G	AB	R	н	2B	3B	HR	RBI	AVG
2016	Kansas Ci		IF-OF		311	44	88	22	3	2	29	.283
2017	Kansas Ci		IF-OF		587	80	169	32	6	19	78	.288
2018	Kansas Ci		IF-OF		632	88	192	43	3	12	60	.304
2019	Kansas Ci		IF-OF		681	105	206	41	10	16	74	.302
2020	Kansas Ci	·	IF-OF		248	38	70	12	0	9	30	.282
2021	Kansas Ci		IF-OF		664	97	184	42	3	10	74	.277
2022	Kansas Ci		IF-OF		383	51	92	23	1	6	42	.240
2022	Toronto	A	IF-OF		121	19	34	5	0	5	16	.281
Totals			9	07 3	627	522	1035	220	26	79	403	.285
Major l	League Stoler	Bases:	2016 (8	3), 201	7 (34),	2018	(45) 20)19 (20	0), 20	20 (12	2), 2021	(40),
2022 (1	16). Total 17	5.										
All-Sta	r Game Reco	ord										
Year	Club		Pos.	G	AB	R	Н	2B	3B	HR	RBI	AVG
2019	American	League	2B	1	2	0	0	0	0	0	0	.000
2021	American			1	2	0	0	0	0	0	0	.000
		-										
Wild C	Card Record											
Year	Club	Lea.	Pos.	G	AB	R	Н	2B	3B	HR	RBI	AVG
2022	Toronto	Α	IF-OF	2	5	0	1	0	0	0	0	.200
	Edward Mey				1981 at	Char	leston,	S.C. 5	5-10,	200. 1	Bats left,	throws
0	Lettered at C											
Year	Club	Lea.	Pos.	G	AB	R	Н	2B		HR	RBI	AVG
2006	Texas	Α	INF	5	14	1	3	0	0	0	0	.214
	DI 1 -			P	P				0.0	<u> </u>		
	Blackmon M					27, 19	92 at S	oumter	r, SC,	6-5, 2	225. Bat	ted left,
	left. Lettered					Ŧ	D.		р	EP	60 PP	ED 4
Year	Club Norw Vaula	Lea		155		L	Pct.	H	R 72	ER	SO BB	
2017	New York	A	29	155.		7	.563	140	72			3.88
2018	New York	Α	6	27.			1.000	25	11	11		3.62
2019	New York	Α	2	4.		0	.000	7	3	3		6.75
2020	New York	Α	10	44.	0 2	3	.400	48	27	25	47 9	5.11
2021	New York	Α	30	157.	1 6	7	.462	150	73	67	162 51	3.83
2022	New York	Α	21	114.	2 3	3	.500	103	48	47	97 23	3.69
2022	St. Louis	Ν	11	63.	2 6	3	.667	56	24	22	61 13	3.11
Totals			109	566.	1 28	23	.549	529	258	242	539 159	
Wild C	Card Record											
Year	Club	Lea		I		L	Pct.	Н	R	ER		ERA
2022	St. Louis	Ν	1									0.00
			1	2.	2 0	0	.000	2	0	0	3 3	0.00
	on Series Rec	ord										
Year	on Series Rec Club	ord Lea	. G	I	P W	L	Pct.	н	R	ER	SO BB	ERA
Year	on Series Rec	ord			P W						SO BB	
Year 2020	on Series Rec Club New York	ord Lea A	. G 1	II 4.	P W 0 0	L 0	Pct. .000	Н 3	R 1	ER 1	SO BB 4 3	ERA 2.25
Year 2020 Cody N	on Series Rec Club New York McKinley Mo	ord Lea A orris —	. G 1 Born N	II 4.	P W 0 0	L 0	Pct. .000	Н 3	R 1	ER 1	SO BB 4 3	ERA 2.25
Year 2020 Cody N left. Le	on Series Rec Club New York McKinley Mo ettered at Car	ord Lea A orris — rolina 20	. G 1 Born N 017-18	II 4. ov. 4,	P W 0 0 1996 at	L 0 Colu	Pct. .000 mbia, 1	H 3 Md., 6	R 1 -5, 22	ER 1 2. Bat	SO BB 4 3 tted righ	ERA 2.25 t, threw
Year 2020 Cody N left. Le Year	on Series Rec Club New York McKinley Mo ettered at Can Club	ord Lea A orris — rolina 20 Lea	. G 1 Born N 017-18 . G	II 4. ov. 4 , II	P W 0 0 1996 at P W	L 0 Colu L	Pct. .000 mbia, l Pct.	H 3 Md., 6 H	R 1 -5, 22 R	ER 1 22. Bat ER	SO BB 4 3 tted righ SO BB	ERA 2.25 t, threw ERA
Year 2020 Cody N left. Le Year 2022	on Series Rec Club New York McKinley Mo ettered at Can Club Cleveland	ord Lea A orris — rolina 20 Lea A	. G 1 Born N 017-18	II 4. ov. 4,	P W 0 0 1996 at P W	L 0 Colu	Pct. .000 mbia, 1	H 3 Md., 6	R 1 -5, 22	ER 1 2. Bat	SO BB 4 3 tted righ SO BB	ERA 2.25 t, threw
Year 2020 Cody M left. Le Year 2022 Divisio	on Series Rec Club New York McKinley Mo ettered at Car Club Cleveland on Series Rec	ord Lea A orris — rolina 20 Lea A ord	. G 1 Born N 017-18 . G 7	II 4. ov. 4, 1 II 23.	P W 0 0 1996 at P W 2 1	L 0 Colu L 2	Pct. .000 mbia, 1 Pct. .333	H 3 Md., 6 H 21	R 1 - 5, 22 R 8	ER 1 22. Bat ER 6	SO BB 4 3 tted righ SO BB 23 12	ERA 2.25 t, threw ERA 2.28
Year 2020 Cody M left. Le Year 2022 Divisio Year	n Series Rec Club New York McKinley Mo ettered at Cau Club Cleveland on Series Rec Club	ord Lea A orris — rolina 20 Lea A ord Lea	• G 1 Born N 017-18 • G 7 • G	II 4. ov. 4, 1 11 23.	P W 0 0 1996 at P W 2 1 P W	L 0 Colu L 2 L	Pct. .000 mbia, I Pct. .333 Pct.	H 3 Md., 6 H 21 H	R 1 -5, 22 R 8 R	ER 1 22. Bat ER 6 ER	SO BB 4 3 tted righ SO BB 23 12 SO BB	ERA 2.25 t, threw ERA 2.28 ERA
Year 2020 Cody N left. Le Year 2022 Divisio Year	on Series Rec Club New York McKinley Mo ettered at Car Club Cleveland on Series Rec	ord Lea A orris — rolina 20 Lea A ord	. G 1 Born N 017-18 . G 7	II 4. ov. 4, 1 II 23.	P W 0 0 1996 at P W 2 1 P W	L 0 Colu L 2	Pct. .000 mbia, 1 Pct. .333	H 3 Md., 6 H 21	R 1 - 5, 22 R 8	ER 1 22. Bat ER 6	SO BB 4 3 tted righ SO BB 23 12 SO BB	ERA 2.25 t, threw ERA 2.28
Year 2020 Cody M left. Le Year 2022 Divisio Year 2022	on Series Rec Club New York McKinley Mc Club Cleveland Cleveland Cleveland Cleveland	ord Lea A orris — rolina 20 Lea A ord Lea A	. G 1 Born N 017-18 . G 7 . G 1	II 4. ov. 4, 1 23. II 2.	P W 0 0 1996 at P W 2 1 P W 0 0	L 0 Colu 2 L 0	Pct. .000 mbia, 1 Pct. .333 Pct. .000	H 3 Md., 6 H 21 H 0	R 1 -5, 22 R 8 R 0	ER 1 22. Bat ER 6 ER 0	SO BB 4 3 tted righ SO BB 23 12 SO BB 3 0	 ERA 2.25 t, threw ERA 2.28 ERA 0.00
Year 2020 Cody M left. Le Year 2022 Divisio Year 2022 James	on Series Rec Club New York McKinley Mc ttered at Can Club Cleveland Series Rec Club Cleveland Franklin (Jin	ord Lea A orris — Lea A ord Lea A n) Panl	. G 1 Born N 017-18 . G 7 . G 1 xovits -	II 4. ov. 4, 1 23. II 2. - Bor	P W 0 0 1996 at P W 2 1 P W 0 0 n Aug.	L 0 Colu 2 L 0 6, 19	Pct. .000 mbia, 1 Pct. .333 Pct. .000	H 3 Md., 6 H 21 H 0	R 1 -5, 22 R 8 R 0	ER 1 22. Bat ER 6 ER 0	SO BB 4 3 tted righ SO BB 23 12 SO BB 3 0	 ERA 2.25 t, threw ERA 2.28 ERA 0.00
Year 2020 Cody M left. Le Year 2022 Divisio Year 2022 James I right, t	on Series Rec Club New York McKinley Mo ettered at Can Club Cleveland on Series Rec Club Cleveland Franklin (Jii threw right. 1	ord Lea A orris — colina 20 Lea A ord Lea A n) Panl Lettered	. G 1 Born N 017-18 . G 7 . G 1 xovits – at Card	II 4. ov. 4, 1 23. II 2. - Borrolina 1	P W 0 0 1996 at P W 2 1 P W 0 0 n Aug. 1974-75	L 0 Colu 2 L 0 6, 19 5-76.	Pct. .000 mbia, 1 Pct. .333 Pct. .000 55 at F	H 3 Md., 6 H 21 H 0 Sichmo	R 1 -5, 22 R 8 R 0 ond, V	ER 1 22. Ban ER 6 ER 0 Va., 5-	SO BB 4 3 tted righ SO BB 23 12 SO BB 3 0 :10, 197 .	 ERA 2.25 t, threw ERA 2.28 ERA 0.00 Batted
Year 2020 Cody M left. Le Year 2022 Divisio Year 2022 James I right, t Year	on Series Rec Club New York McKinley Mo Ettered at Car Club Cleveland On Series Rec Club Cleveland Franklin (Jin threw right. 1 Club	ord Lea A orris — colina 20 Lea A ord Lea A n) Panl Lettered Lea.	 G Born N 017-18 G 7 G 1 covits - at Care Pos. 	11 4. fov. 4, f 11 23. 11 2. - Borr olina 1 G	P W 0 0 1996 at P W 2 1 P W 0 0 n Aug. 1974-75 AB	L 0 Colu 2 L 0 6, 19 5-76. R	Pct. .000 mbia, 1 Pct. .333 Pct. .000 55 at F H	H 3 Md., 6 H 21 H 0 Sichmo 2B	R 1 -5, 22 R 8 R 0 ond, V 3B	ER 1 22. Ban 6 ER 0 Va., 5- HR	SO BB 4 3 tted righ SO BB 23 12 SO BB 3 0 t10, 197. RBI	 ERA 2.25 t, threw ERA 2.28 ERA 0.00 Batted AVG
Year 2020 Cody M left. Le Year 2022 Divisio Year 2022 James I right, t Year 1984	on Series Rec Club New York McKinley Mo ettered at Can Club Cleveland Cleveland Cleveland Franklin (Jin threw right. 1 Club Houston	ord Lea A orris — olina 20 Lea A ord Lea A n) Panl Lettered Lea. N	 G 1 Born N 017-18 G 7 G 1 at Care Pos. 2B-SS 	II 4. 10 23. 11 2. 11 2. 1 0 1 0 1 0 1 1 0 53	P W 0 0 1996 at P W 2 1 P W 0 0 n Aug. 1974-75 AB 81	L 0 Colu 2 L 0 6, 19 5-76. R 6	Pct. .000 mbia, 1 Pct. .333 Pct. .000 55 at F H 23	H 3 Md., 6 H 21 H 0 Sichmo 2B 7	R 1 -5, 22 R 8 R 0 ond, V 3B 0	ER 1 22. Bat ER 6 ER 0 Va., 5- HR 1	SO BB 4 3 tted righ SO BB 23 12 SO BB 3 0 10, 197. RBI 14	ERA 2.25 t, threw ERA 2.28 ERA 0.00 Batted AVG .284
Year 2020 Cody M left. Le Year 2022 Divisio Year 2022 James I right, t Year 1984 1985	on Series Rec Club New York McKinley Mc Club Cleveland Cleveland Cleveland Cleveland Franklin (Jii threw right. J Club Houston Houston	ord Lea A orris — olina 20 Lea A ord Lea A n) Panl Lettered Lea. N	 G 1 Born N 017-18 G 7 G 1 covits – 1 at Carc Pos. 2B-SS IF-OF 	II 4. (ov. 4, 1 23. II 2. - Born olina I G 53 75	P W 0 0 1996 at P W 2 1 P W 0 0 n Aug. 1974-75 AB 81 172	L 0 Colu L 2 L 0 6, 19 5-76. R 6 24	Pct. .000 mbia, 1 Pct. .333 Pct. .000 55 at F H 23 42	H 3 Md., 6 H 21 H 0 Sichmo 2B 7 3	R 1 -5, 222 R 8 R 0 0 0 0 0	ER 1 22. Ban ER 6 ER 0 Va., 5- HR 1 4	SO BB 4 3 tted righ SO BB 23 12 SO BB 3 0 10, 197. RBI 14 14	 ERA 2.25 t, threw ERA 2.28 ERA 0.00 Batted AVG .284 .244
Year 2020 Cody M left. Le Year 2022 Divisio Year 2022 James 1 right, t Year 1984 1985 1986	on Series Rec Club New York McKinley Mo Ettered at Can Club Cleveland on Series Rec Club Cleveland Franklin (Jii threw right. J Club Houston Houston Houston	ord Lea A orris — colina 20 Lea A ord Lea A n) Panh Lettered Lea. N N N	 G 1 Born N 017-18 G 7 G 1 at Care Pos. 2B-SS IF-OF IF-OF IF-OF 	II 4. 50v. 4, 1 23. 11 2. - Born olina 1 G 53 75 70	P W 0 0 1996 at P W 2 1 P W 0 0 n Aug. 1974-75 AB 81 172 113	L 0 Colu L 2 L 0 6, 19 5-76. R 6 24 12	Pct. .000 mbia, 1 Pct. .333 Pct. .000 55 at F H 23 42 32	H 3 Md., 6 H 21 H 0 Stichmo 2B 7 3 6	R 1 -5, 22 R 8 R 0 0 ond , V 3B 0 0 1	ER 1 22. Ban 6 ER 0 Va., 5- HR 1 4 1	SO BB 4 3 tted righ SO BB 23 12 SO BB 3 0 10, 197. RBI 14 14 7	 ERA 2.25 t, threw ERA 2.28 ERA 0.00 Batted AVG .284 .244 .283
Year 2020 Cody M left. Le Year 2022 Divisio Year 2022 James I right, t Year 1984 1985 1986 1987	on Series Rec Club New York McKinley Mo Ettered at Can Club Cleveland On Series Rec Club Cleveland Franklin (Jii threw right. 1 Club Houston Houston Houston Houston	ord Lea A orris — colina 20 Lea A ord Lea A n) Panl Lettered Lea. N N N N	. G 1 Born N 017-18 . G 1 . G 1 at Care Pos. 2B-SS IF-OF IF-OF IF-OF 2B-OF	II 4. 60v. 4, 1 23. 11 2. - Borrolina 1 G 53 75 70 50	P W 0 0 1996 at P W 2 1 P W 0 0 n Aug. 1974-75 AB 81 172 113 61	L 0 Colu L 2 L 0 6, 19 6, 19 6, 19 6 24 12 7	Pct. .000 mbia, 1 Pct. .333 Pct. .000 55 at F H 23 42 32 14	H 3 Md., 6 H 21 H 0 Stichmo 2B 7 3 6 2	R 1 -5, 22 R 8 R 0 ond, V 3B 0 0 0 1 0	ER 1 22. Bar ER 6 ER 0 Va., 5- HR 1 4 1 1	SO BB 4 3 tted righ SO BB 23 12 SO BB 3 0 10, 197. RBI 14 14 14 7 8	ERA 2.25 t, threw ERA 2.28 ERA 0.00 Batted AVG .284 .244 .283 .230
Year 2020 Cody M left. Le Year 2022 Divisio Year 2022 James I 7 ight, t Year 1984 1985 1986 1987 1988	on Series Rec Club New York McKinley Mo Ettered at Car Club Cleveland On Series Rec Club Cleveland Franklin (Jin threw right. I Club Houston Houston Houston Houston Houston	ord Lea A rolina 20 Lea A ord Lea A n) Pank Lettered Lea. N N N N N	. G 1 Born N 017-18 . G 1 . G 1 at Care Pos. 2B-SS IF-OF 2B-OF 2B-OF 2B-OF	11 4. 600, 4, 5 11 2. 11 2. 11 2. 11 2. 1 9 53 75 70 550 568	P W 0 0 1996 at P W 2 1 P W 0 0 n Aug. 1974-75 AB 81 172 113 61 140	L 0 Colu 2 L 0 6, 19 5-76. R 6 24 12 7 13	Pct. .000 mbia, I Pct. .333 Pct. .000 55 at F H 23 42 32 14 31	H 3 Md., 6 H 21 H 0 Stichmo 2 B 7 3 6 2 7	R 1 -5, 222 R 8 R 0 ond, V 3 B 0 0 1 0 1	ER 1 22. Bau ER 6 ER 0 Va., 5- HR 1 4 1 2	SO BB 4 3 tted righ SO BB 23 12 SO BB 3 0 10, 197. RBI 14 14 14 7 8 8 12	 ERA 2.25 t, threw ERA 2.28 ERA 0.00 Batted AVG .284 .244 .283
Year 2020 Cody M left. Le Year 2022 Division Year 2022 James I right, t Year 1984 1985 1986 1987 1988 1990	n Series Rec Club New York McKinley Mo ettered at Can Club Cleveland Cleveland Cleveland Franklin (Jin threw right. 1 Club Houston Houston Houston Houston Boston	ord Lea A orris — colina 20 Lea A n) Panld Lettered Lea. N N N N N A	. G 1 Born N 017-18 . G 7 . G 1 at Carr Pos. 2B-SS IF-OF 2B-SF IF-OF 2B-OF 2B-OF 2B-OF 2B	11 4. 500, 4, 1 11 23. 11 2, 1 11 2, 1 1 2, 1 2,	P W 0 0 1996 at P W 2 1 P W 0 0 n Aug. 1974-75 AB 81 172 113 61 140 0	L 0 Colu L 2 L 0 6, 19 7 6, 19 7 6, 24 12 7 13 0	Pct. .000 mbia, 1 Pct. .333 Pct. .000 55 at F H 23 42 32 32 14 31 0	H 3 Md., 6 H 21 H 0 Stichmo 2B 7 3 6 2 2 7 0	R 1 -5, 222 R 8 R 0 ond, V 3 B 0 0 1 0 1 0	ER 1 22. Bau ER 6 ER 0 Va., 5- HR 1 4 1 1 2 0	SO BB 4 3 tted righ SO BB 23 12 SO BB 3 0 10, 197. RBI 14 14 14 7 8 8 20 0	ERA 2.25 t, threw ERA 2.28 ERA 0.00 Batted AVG .284 .244 .283 .230 .221
Year 2020 Cody M left. Le Year 2022 Divisio Year 2022 James right, t Year 1984 1985 1986 1987 1988 1980 Nation	n Series Rec Club New York McKinley Mc Ettered at Car Club Cleveland Cleveland Cleveland Cleveland Franklin (Jii threw right. 1 Club Houston Houston Houston Houston Houston al League Tot	ord Lea A orris — colina 20 Lea A ord Lea A n) Panl Lettered Lea. N N N N N N N N N A als	. G 1 Born N 017-18 . G 7 . G 1 at Carr Pos. 2B-SS IF-OF 2B-SF IF-OF 2B-OF 2B-OF 2B-OF 2B	11 4. 4. 50 50 4. 50 50 50 50 50 50 50 50 50 50 50 50 50	P W 0 0 1996 at P W 2 1 P W 0 0 n Aug. 1974-75 AB 81 172 113 61 170 140 0 567	L 0 Colu L 2 L 0 6, 19 7 6, 19 6 24 12 7 13 0 62	Pct000 mbia, 1 Pct333 Pct000 55 at F H 23 42 32 14 31 0 142	H 3 Md., 6 H 21 H 0 Stichmo 2B 7 3 6 2 7 0 25	R 1 -5, 22 R 8 R 0 0 0 0 0 1 0 1 0 2	ER 1 22. Bat ER 6 ER 0 Va., 5- HR 1 4 1 1 2 0 9	SO BB 4 3 ttted righ SO BB 23 12 SO BB 3 0 t10, 197. RBI 14 14 14 7 8 12 0 55	ERA 2.25 t, threw ERA 2.28 ERA 0.00 Batted AVG .284 .244 .283 .230
Year 2020 Cody M left. Le Year 2022 Divisic Year 2022 James 1 right, t Year 1984 1985 1986 1987 1988 1990 Nation. Americ	n Series Rec Club New York McKinley Mo Ettered at Can Club Cleveland Cleveland Cleveland Franklin (Jii threw right. J Club Houston Houston Houston Houston Houston al League Tot an League Tot	ord Lea A orris — colina 20 Lea A ord Lea A n) Panl Lettered Lea. N N N N N N A als tals	. G 1 Born N 017-18 . G 7 . G 1 vovits – r Pos. 2B-SS IF-OF IF-OF 2B-OF 2B-OF 2B-OF	II 4. 500, 4, 5 11 2. 11 2. 10 12 12 12 12 12 12 12 12 12 12 12 12 12	P W 0 0 0 11996 at P W 2 1 P W 0 0 0 P W 0 0 0 n Aug. 172 113 61 140 0 567 0	L 0 Colu L 2 L 0 6, 19 5-76. R 6 24 12 7 13 0 62 0	Pct. .000 mbia, 1 Pct. .333 Pct. .000 55 at F H 23 42 32 32 32 14 131 0 142 0	H 3 Md., 6 H 21 H 0 Stichmo 28 7 3 6 2 7 0 25 0	R 1 -5, 22 R 8 R 0 0 0 0 0 1 0 1 0 1 0 2 0	ER 1 22. Bau ER 6 ER 0 Va., 5- HR 1 4 1 1 2 0 0 9 0	SO BB 4 3 treed righ SO BB 23 12 SO BB 3 0 10, 197. RBI 14 14 14 7 8 12 0 5 5 0	 ERA 2.25 t, threw ERA 2.28 ERA 0.00 Batted AVG .283 .230 .221 .250
Year 2020 Cody M Ieft, Le Year 2022 Divisio Year 2022 James 1985 1986 1987 1985 1986 1987 1988 Nation Nation Major	n Series Rec Club New York McKinley Mo Ettered at Car Club Cleveland On Series Rec Club Cleveland Franklin (Jin threw right. I Club Houston Houston Houston Houston Houston Boston al League Tot League Tota	ord Lea A orris — colina 20 Lea A ord Lea A N N N N N N A als s	. G 1 Born N 017-18 . G 7 . G 1 . G 1 . G 2B-SS IF-OF 2B-OF	11 4. 500, 4, 11 23. 11 2, 1 12 2, 11 2, 1 2, 11 2, 11 2, 11 2, 11 2, 11 2, 11 2, 11 2, 11 2, 11 2, 11 2, 11 11 2, 1 2, 1 1 2, 1 1 2, 1 2, 2, 1 2, 1 2, 1 2, 1 2, 1 2, 1 2, 1 2, 1 2, 1 2, 1 2, 1 2, 1 2, 1 2 2, 1 2, 1 2, 1 2, 1 2, 1 2, 1 2, 1 2, 1 2, 1 2, 1 2, 1 2, 1 2 1 1 1 1	P W 0 0 1996 at P W 2 1 P W 0 0 n Aug. 1974-75 AB 81 172 113 61 170 140 0 567	L 0 Colu L 2 L 0 6, 19 7 6, 19 6 24 12 7 13 0 62	Pct000 mbia, 1 Pct333 Pct000 55 at F H 23 42 32 14 31 0 142	H 3 Md., 6 H 21 H 0 Stichmo 2B 7 3 6 2 7 0 25	R 1 -5, 22 R 8 R 0 0 0 0 0 1 0 1 0 2	ER 1 22. Bat ER 6 ER 0 Va., 5- HR 1 4 1 1 2 0 9	SO BB 4 3 treed righ SO BB 23 12 SO BB 3 0 10, 197. RBI 14 14 14 7 8 12 0 5 5 0	ERA 2.25 t, threw ERA 2.28 ERA 0.00 Batted AVG .284 .244 .283 .230 .221
Year 2020 Cody M left. Le Year 2022 James 1 Year 1984 1985 1986 1987 1988 1990 Nation. Americ Major Cham	n Series Rec Club New York McKinley Mo ettered at Car Club Cleveland Cleveland Cleveland Franklin (Jii threw right. I Club Houston Houston Houston Houston Houston al League Tota pionship Seri	ord Lea A orris — colina 20 Lea A an) Pank Lettered Lea. N N N N N N A als s es Reco	. G 1 Born N 017-18 . G 7 . G 1 . G 1 . G 2B-0F 2B-0F 2B-0F 2B-0F 2B-0F 2B-0F 2B-0F 2B-0F 2B-0F	II 4. 500 4, 5 11 2. 11 2. 11 2. 11 2. 11 2. 11 2. 11 2. 11 2. 11 2. 11 2. 11 2. 12 3. 11 2. 12 3. 12 1 12 1	 P W 0 0 1996 at P W 2 1 P W 0 0 0 n Aug. 1974-75 AB 81 172 113 61 140 0 567 	L 0 Colu L 2 L 0 6, 19 7 5-76. R 6 24 12 7 13 0 62 0 62 0 62	Pct. .000 mbia, l .333 Pct. .000 55 at F H 23 22 22 14 31 0 142 0 142	H 3 Md., 6 H 21 H 0 Sichmo 2B 7 3 6 2 7 0 25 0 0 25	R 1 -5, 222 R 8 R 0 0 0 1 0 1 0 0 1 0 0 2 0 2	ER 1 22. Bau ER 6 Va., 5- HR 1 1 2 0 9 9 0 9	SO BB 4 3 stted righ SO BB 3 0 10, 197 . RBI 14 14 14 7 8 12 0 55 0 55	ERA 2.25 t, threw ERA 2.28 ERA 0.00 Batted AVG .284 .244 .243 .230 .221 .250 .250
Year 2020 Cody M left, Le Year 2022 Divisio 2022 James 2 2022 James 2 1984 1985 1986 1987 1988 1987 Nation Americ Chamf Year	n Series Rec Club New York McKinley Mo ettered at Car Club Cleveland Cleveland Cleveland Franklin (Jii threw right. J Club Houston Houston Houston Houston Boston al League Tot an League Tot League Total League Total Dionship Seri Club	ord Lea A orris — oolina 20 Lea A an) Pank Lettered Lea. N N N N N N N N N N A als s ees Recoo Lea.	G G 1 Born N 017-18 G 7 . G 1 at Carro Pos. 2B-OF 2B-O	11 4. 500, 4, 11 2. 2. 11 2. 10 53 75 75 75 75 75 75 75 75 75 75 75 75 75	P W 0 0 0 1996 at P W 2 1 P W 0 0 0 n Aug. 974-75 AB 81 172 113 61 140 0 567 0 567 AB	L 0 Colu L 2 L 0 6, 199 5-76. R 6 24 12 7 13 0 22 0 62 8 R	Pct. .000 mbia, l .333 Pct. .000 55 at F H 23 42 32 14 31 0 142 0 142 0 142 H	H 3 Md., 6 H 21 H 0 8 ichmo 2B 7 3 6 2 7 0 25 0 25 2B	R 1 -5, 22 R 8 R 0 0 0 0 1 0 1 0 1 0 2 0 2 3 B	ER 1 22. Bau ER 6 ER 0 Va., 5- HR 1 1 2 0 9 9 0 9 9 9 HR	SO BB 4 3 tted righ SO BB 23 12 SO BB 3 0 10, 197. RBI 14 14 14 7 8 8 12 0 55 0 55 8 BI	ERA 2.25 t, threw ERA 2.28 ERA 0.00 Batted AVG .284 .244 .244 .244 .230 .221 250 .250 AVG
Year 2020 Cody M left, Le Year 2022 Divisio 2022 James 2 2022 James 2 1984 1985 1986 1987 1988 1980 Nation Americ Chamf Year	n Series Rec Club New York McKinley Mo ettered at Car Club Cleveland Cleveland Cleveland Franklin (Jii threw right. I Club Houston Houston Houston Houston Houston al League Tota pionship Seri	ord Lea A orris — colina 20 Lea A an) Pank Lettered Lea. N N N N N N A als s es Reco	. G 1 Born N 017-18 . G 7 . G 1 . G 1 . G 2B-0F 2B-0F 2B-0F 2B-0F 2B-0F 2B-0F 2B-0F 2B-0F 2B-0F	II 4. 500 4, 5 11 2. 11 2. 11 2. 11 2. 11 2. 11 2. 11 2. 11 2. 11 2. 11 2. 11 2. 12 3. 11 2. 12 3. 12 1 12 1	 P W 0 0 1996 at P W 2 1 P W 0 0 0 n Aug. 1974-75 AB 81 172 113 61 140 0 567 	L 0 Colu L 2 L 0 6, 19 7 5-76. R 6 24 12 7 13 0 62 0 62 0 62	Pct. .000 mbia, l .333 Pct. .000 55 at F H 23 22 22 14 31 0 142 0 142	H 3 Md., 6 H 21 H 0 Sichmo 2B 7 3 6 2 7 0 25 0 0 25	R 1 -5, 222 R 8 R 0 0 0 1 0 1 0 0 1 0 0 2 0 2	ER 1 22. Bau ER 6 Va., 5- HR 1 1 2 0 9 9 0 9	SO BB 4 3 tted righ SO BB 23 12 SO BB 3 0 10, 197. RBI 14 14 14 7 8 8 12 0 55 0 55 8 BI	ERA 2.25 t, threw ERA 2.28 ERA 0.00 Batted AVG .284 .244 .243 .230 .221 .250 .250
Year 2020 Cody M left, Le Year 2022 James 2 Year 1986 1986 1986 1987 1988 1990 Nation Nation Champ Year 1986	n Series Rec Club New York McKinley Mo Ettered at Can Club Cleveland Cleveland Cleveland Franklin (Jin threw right.) Club Houston Houston Houston Houston Houston al League Total pionship Seri Club Houston	ord Lea A orris — colina 20 Lea A ord Lea A N N N N N N N N N A als tals s es Reco Lea. N	. G 1 Born N 017-18 . G 7 . G 1 2B-SS 1F-OF 2B-O	11 4. 500, 4, 11 2.3. 11 2. 12 12 12 12 12 12 12 12 12 12 12 12 12	P W 0 0 0 1996 at P W 2 1 P W 0 0 n Aug. 72 113 61 140 0 567 0 567 AB 2	L 0 Colu 2 L 0 6, 19 5-76. R 6 24 12 7 7 13 0 62 0 62 R 0 0 82 0 82 0 82 0 82 82 0 82 82 82 93 82 93 82 93 82 93 82 93 93 93 93 94 94 94 94 94 94 94 94 94 94 94 94 94	Pct. .000 mbia, l Pct. .333 Pct. .000 55 at F H 23 22 23 42 22 32 32 14 31 0 142 0 142 H 0	H 3 Md., 6 H 21 H 0 Clichmo 2B 7 3 6 6 2 7 0 0 25 0 25 0 25 0 25 0 28 0	R 1 -5, 22 R 8 R 0 0 0 0 1 0 0 1 0 2 0 2 3 B 0 0 2 3 B 0	ER 1 22. Bart ER 0 Va., 5- HR 1 1 2 0 9 0 9 HR 0 9 HR	SO BB 4 3 tted righ 23 12 SO BB 3 0 10, 197 . RBI 14 14 14 7 8 12 0 5 5 0 55 RBI 0	ERA 2.25 t, threw ERA 2.28 ERA 0.00 Batted AVG .284 .283 .230 .221 .250 .250 AVG .000
Year 2020 Cody M left. Le Year 2022 James 1 Year 1984 1985 1986 1987 Nation. Nation. Major Champ Year 1986 Major Steven	n Series Rec Club New York McKinley Mo Ettered at Car Club Cleveland On Series Rec Club Cleveland Franklin (Jin threw right. I Club Houston Houston Houston Houston Houston al League Tota pionship Seri Club Houston Wayne Pear	ord Lea A orris — colina 20 Lea A ord Lea A n) Panle ettered Lea. N N N A als tals s es Reco Lea. N	. G 1 Born N 017-18 . G 7 . G 1 . G 1 . G 2B-05 2B-05 2B-07 2B-07 2B-07 2B-07 2B-07 PH PH orn Apr	II 4. 4. 11 23. 11 2. 12 23. 11 2. 12 23. 11 2. 12 253 250 250 250 250 250 250 250 250 250 250	P W 0 0 0 1996 at P W 2 1 P W 0 0 n Aug. 72 113 61 140 0 567 0 567 AB 2	L 0 Colu 2 L 0 6, 19 5-76. R 6 24 12 7 7 13 0 62 0 62 R 0 0 82 0 82 0 82 0 82 82 0 82 82 82 93 82 93 82 93 82 93 82 93 93 93 93 94 94 94 94 94 94 94 94 94 94 94 94 94	Pct. .000 mbia, l Pct. .333 Pct. .000 55 at F H 23 22 23 42 22 32 32 14 31 0 142 0 142 H 0	H 3 Md., 6 H 21 H 0 Clichmo 2B 7 3 6 6 2 7 0 0 25 0 25 0 25 0 25 0 28 0	R 1 -5, 22 R 8 R 0 0 0 0 1 0 0 1 0 2 0 2 3 B 0 0 2 3 B 0	ER 1 22. Bart ER 0 Va., 5- HR 1 1 2 0 9 0 9 HR 0 9 HR	SO BB 4 3 tted righ 23 12 SO BB 3 0 10, 197 . RBI 14 14 14 7 8 12 0 5 5 0 55 RBI 0	ERA 2.25 t, threw ERA 2.28 ERA 0.00 Batted AVG .284 .283 .230 .221 .250 .250 AVG .000
Year 2020 Cody M left, Le Year 2022 2022 2022 2022 2022 2022 2022 20	on Series Rec Club New York McKinley Mo ettered at Car Club Cleveland Cleveland Cleveland Franklin (Jin Club Houston Houston Houston Houston an League Tota pionship Seri Club Houston Wayne Pearet	ord Lea A orris — colina 20 Lea A ord Lea A n) Pank cettered Lea. N N N N N A als s es Reco Lea. N N Cea. Base Contal Con	. G 1 Born N 017-18 . G 7 . G 1 . G 1 . G 2B-0F 2D-0F 2B-0F 2D-0F	II 4. 4. 11 23. 11 2. 12 3. 10 53 75 70 550 668 2 316 2 316 2 318 6 2 318 6 2 318 6 2 318 6 2 318 5, 318 5, 318 5, 318 318 318 32 318 32 318 32 318 32 318 32 318 32 318 32 32 32 32 32 32 32 32 32 32 32 32 32	P W 0 0 0 11996 at P W 2 1 P W 0 0 0 n Aug. 54 81 172 113 61 140 0 567 AB 2 1983 a	L 0 Colu L 2 L 0 6, 199 Colu Colu Colu Colu Colu Colu Colu Colu	Pct. .000 mbia, l .333 Pct. .000 55 at F H 23 42 32 24 31 0 142 0 142 0 142 H 0 0 2142 H 0 0	H 3 Md., 6 H 21 H 0 Stichmo 2B 7 3 6 2 7 0 25 0 25 2B 0 Fla. 5-	R 1 -5, 22 R 8 R 0 ond, V 3B 0 0 0 1 0 1 0 2 0 2 3B 0 11, 2	ER 1 22. Ban ER 0 Va., 5- HR 1 4 1 2 0 9 9 HR 0 00. Ba	SO BB 4 3 SO BB 23 12 SO BB 3 0 10, 197 . RBI 14 14 14 14 7 8 12 0 55 0 55 RBI 0 sts right ,	ERA 2.25 t, threw ERA 2.28 ERA 0.00 Batted AVG .284 .244 .283 .230 .221 .250 .250 AVG .000 throws
Year 2020 Cody M Ieft, Le Year 2022 James t 2022 James 2022 James 2022 James 1984 1985 1986 1987 Nation Nation Americ Chamf Year 1986 Steven right, I Year	n Series Rec Club New York McKinley Mo Ettered at Can Club Cleveland Discrete Rec Club Cleveland Franklin (Jii threw right. I Club Houston Houston Houston Houston Houston al League Total pionship Seri Club Houston Wayne Pear Lettered at C Club	ord Lea A orris — colina 20 Lea A ord Lea A n) Panle cettered Lea. N N N N N N N N N N N N N N N N N N N	. G 1 Born N 017-18 . G 7 . G 1 at Carr Pos. 2B-OF 2D-OF 2B-OF 2B-OF 2D-OF 2B-	11 4. 4. 11 23. 11 2. 12 12 12 12 12 12 12 12 12 12 12 12 12	P W 0 0 0 1996 at P W 2 1 P W 0 0 0 n Aug. 1974-75 AB 81 172 113 61 140 0 567 0 567 AB 2 1983 a AB	L 0 Colu 2 L 0 6, 199 5-76. R 6 24 12 7 7 6. 24 13 0 62 0 62 R 0 62 R 0 8 Colu R	Pct. .000 mbia, l Pct. .333 Pct. .000 55 at F H 23 2 2 2 14 31 0 142 0 142 0 142 0 142 H 0	H 3 Md., 6 H 21 H 0 Clichmo 2B 7 3 6 2 2 7 0 25 0 25 0 25 2B 0 Fla. 5- 2B	R 1 -5, 222 R 8 R 0 0 0 0 1 0 2 0 2 3B 0 11, 2 3B	ER 1 22. Bau ER 6 ER 0 Va., 5- HR 1 1 1 2 0 0 9 0 9 HR 0 000. Ba HR	SO BB 4 3 ttted righ 23 12 SO BB 3 0 10, 197. RBI 14 14 14 7 8 12 0 55 0 55 RBI 0 tts right, RBI	ERA 2.25 t, threw ERA 2.28 ERA 0.00 Batted AVG .284 .244 .244 .283 .230 .2250 .250 AVG .000 throws AVG
Year 2020 Cody M left, Le Year 2022 James 2 Year 2022 James 2 Year 1986 1986 1987 1986 1987 1986 Mation Attion Mation Champ Year 1986 Steven right, I Year 2007	n Series Rec Club New York McKinley Mo Ettered at Can Club Cleveland Cleveland Cleveland Franklin (Jii threw right. I Club Houston Houston Houston Houston al League Total pionship Seri Club Houston Wayne Pear Club Houston	ord Lea A orris — colina 2 Lea A ord Lea A N N N N N N N N N N N A als tals s es Reco Lea. N N Ce — Bo arolina Lea N N N N N N N N N N N N N N N N N N N	. G 1 Born N 017-18 . G 7 . G 1 at Carr Pos. 2B-SS 1F-OF 2B-	11 4. 4. 11 23. 11 2. 12 12 12 12 12 12 12 12 12 12 12 12 12	 P W 0 0 1996 at P W 2 1 P W 0 0 n Aug. 1974.75 AB 81 172 113 61 140 0 567 AB 2 1983 a AB 68 	L 0 Colu L 2 L 0 6, 19, 5-76. R 6 24 12 7 13 0 62 4 12 7 13 0 62 8 0 62 4 12 7 13 0 62 8 12 7 13 0 62 8 12 12 12 12 12 12 12 12 12 12 12 12 12	Pct. .000 mbia, l Pct. .333 Pct. .000 55 at F H 23 22 14 32 32 14 31 0 142 142 142 142 142 142 142 142 142 142	H 3 Md., 6 H 21 H 0 tichmo 28 7 3 6 2 2 7 0 25 0 25 28 0 25 28 0 5	R 1 -5, 22 R 8 0 0 0 0 0 1 0 1 0 1 0 2 0 2 3 B 0 0 1 1 0 2 3 B 0 0 1 1 0 2 3 B 0 1 0 1 0 1 0 1 0 1 0 1 0 1 0 1 0 1 0	ER 1 22. Bau ER 6 ER 0 Va., 5- HR 1 1 1 2 0 9 9 0 9 HR 0 0 00. Ba HR 0	SO BB 4 3 tted righ 23 12 SO BB 3 0 10, 197. RBI 14 14 14 7 8 12 0 5 5 0 55 RBI 0 ats right, RBI 6	ERA 2.25 t, threw ERA 2.28 ERA 0.00 Batted .284 .244 .283 .230 .221 .250 .250 AVG .000 throws AVG .294
Year 2020 Cody M left, Le Year 2022 James 1 Vear 1984 1985 1986 1987 1988 1980 Nation: Americ Major Champ Year 1986 Steven right, I Year 2085 Steven Year 2085 Champ Year 2085 Nation:	n Series Rec Club New York McKinley Mo Ettered at Car Club Cleveland On Series Rec Club Cleveland Franklin (Jin threw right. 1 Club Houston Houston Houston Houston al League Total pionship Seri Club Houston Wayne Pear Lettered at C Club Pittsburgh Pittsburgh	ord Lea A orris — colina 20 Lea A ord Lea A N N N N A als tals s es Reco Lea. N S ce — Ba arolina Lea N N N N N N N N N N N N N N N N N N N	. G 1 Born N 017-18 . G 7 . G 1 2B-07 2B-0	11 4. 4. 11 23. 11 2. 12 2. 11 2. 11 2. 11 2. 2. 2. 2. 2. 2. 2. 2. 2. 2. 2. 2. 2.	 P W 0 0 1996 at P W 2 1 P W 2 0 0 0 n Aug. 1072 AB 81 172 113 61 140 567 AB 2 1983 a AB 68 109 	L 0 Colu L 2 L 0 6, 19. 7 76. R 6 24 12 7 13 0 6 20 62 R 0 62 R 0 13 62 R 13 6	Pct. .000 mbia, l Pct. .333 Pct. .000 55 at F H 23 22 32 32 32 32 14 31 0 142 H 0 142 H 0 27	H 3 Md., 6 H 21 H 0 Stichmo 25 0 25 28 0 25 28 0 5 7	R 1 -5, 22 R 8 R 0 0 0 1 0 1 0 2 0 2 3B 0 1 1, 2 3B 1 0	ER 1 22. Bar ER 6 ER 0 Va., 5- HR 1 1 2 0 9 0 9 0 9 HR 0 0 9 HR 0 4 HR 0 9 0 0 9 0 0 9 0 0 0 9 0 0 9 0 0 9 0 0 0 9 0 0 0 9 0 0 0 0 0 0 0 0 0 0 0 0 0	SO BB 4 3 tted righ SO BB 23 12 SO BB 3 0 10, 197. RBI 14 14 14 14 7 8 12 0 55 0 55 RBI 0 tts right, RBI 6 15	ERA 2.25 t, threw ERA 2.28 ERA 0.00 Batted AVG .284 .244 .283 .230 .221 .250 AVG .000 throws AVG .294 .248
Year 2020 Cody M left, Le Year 2022 James 1 Vear 1984 1985 1986 1987 1988 1980 Nation: Americ Major Champ Year 1986 Steven right, I Year 2085 Steven Year 2085 Champ Year 2085 Nation:	n Series Rec Club New York McKinley Mo Ettered at Can Club Cleveland Cleveland Cleveland Franklin (Jii threw right. I Club Houston Houston Houston Houston al League Total pionship Seri Club Houston Wayne Pear Club Houston	ord Lea A orris — colina 20 Lea A ord Lea A N N N N A als tals s es Reco Lea. N S ce — Ba arolina Lea N N N N N N N N N N N N N N N N N N N	. G 1 Born N 017-18 . G 7 . G 1 at Carr Pos. 2B-SS 1F-OF 2B-	11 4. 4. 11 23. 11 2. 12 12 12 12 11 2 11 2 11	 P W 0 0 1996 at P W 2 1 P W 0 0 n Aug. 1974.75 AB 81 172 113 61 140 0 567 AB 2 1983 a AB 68 	L 0 Colu L 2 L 0 6, 199 5-76. R 6 24 12 7 7 13 0 62 24 27 13 0 62 24 27 13 0 62 24 27 13 0 62 2 7 13 0 6 24 2 12 2 7 6 19 9 5 19 9 19 9 19 9 19 9 19 9 19 9 19 9 19 9 19 9 19 9 19 9 19 9 19 9 19 9 19 9 19 9 19 9 19 9 19 9 19	Pct. .000 mbia, l Pct. .333 Pct. .000 55 at F H 23 22 14 32 32 14 31 0 142 142 142 142 142 142 142 142 142 142	H 3 Md., 6 H 21 H 0 tichmo 28 7 3 6 2 2 7 0 25 0 25 28 0 25 28 0 5	R 1 -5, 22 R 8 0 0 0 0 0 1 0 1 0 1 0 2 0 2 3 B 0 0 1 1 0 2 3 B 0 0 1 1 0 2 3 B 0 1 0 1 0 1 0 1 0 1 0 1 0 1 0 1 0 1 0	ER 1 22. Bau ER 6 ER 0 Va., 5- HR 1 1 1 2 0 9 9 0 9 HR 0 0 00. Ba HR 0	SO BB 4 3 tted righ 23 12 SO BB 3 0 10, 197. RBI 14 14 14 7 8 12 0 5 5 0 55 RBI 0 ats right, RBI 6	ERA 2.25 t, threw ERA 2.28 ERA 0.00 Batted .284 .244 .283 .230 .221 .250 .250 AVG .000 throws AVG .294
Year 2020 Cody M left, Le Year 2022 James I 2022 James I 2024 James I 2027 James James Jame	n Series Rec Club New York McKinley Mo Ettered at Can Club Cleveland on Series Rec Club Cleveland Franklin (Jii threw right. I Club Houston Houston Houston Houston Houston al League Total pionship Seri Club Houston Wayne Pear Lettered at C Club Pittsburgh Pittsburgh Pittsburgh	ord Lea A orris — colina 20 Lea A ord Lea A n) Panl Lettered Lea. N N N N A als ses Recco Lea. N N Ce — Bo arolina Lea N N N N N N N N N N N N N N N N N N N	. G 1 Born N 017-18 . G 7 . G 1 2B-07 2B-0	II 4. 4. 10 23. 11 23. 11 23. 11 23. 11 23. 11 23. 11 23. 11 253 75 11 253 251 251 251 251 251 251 251 251 251 253 255 253 255 253 255 253 255 253 255 255	 P W 0 0 1996 at P W 2 1 P W 2 0 0 0 n Aug. 1072 AB 81 172 113 61 140 567 AB 2 1983 a AB 68 109 	L 0 Colu L 2 L 0 6, 19. 7 76. R 6 24 12 7 13 0 6 20 62 R 0 62 R 0 13 62 R 13 6	Pct. .000 mbia, l Pct. .333 Pct. .000 55 at F H 23 22 32 32 32 32 14 31 0 142 H 0 142 H 0 27	H 3 Md., 6 H 21 H 0 Stichmo 28 7 0 25 0 25 0 25 0 25 0 25 0 25 0 25 0	R 1 -5, 22 R 8 R 0 0 0 1 0 1 0 2 0 2 3B 0 1 1, 2 3B 1 0	ER 1 22. Bar ER 6 ER 0 Va., 5- HR 1 1 2 0 9 0 9 0 9 HR 0 0 9 HR 0 4 HR 0 9 0 0 9 0 0 9 0 0 0 9 0 0 9 0 0 9 0 0 0 9 0 0 0 9 0 0 0 0 0 0 0 0 0 0 0 0 0	SO BB 4 3 tted righ SO BB 23 12 SO BB 3 0 10, 197. RBI 14 14 14 14 7 8 12 0 55 0 55 RBI 0 tts right, RBI 6 15	ERA 2.25 t, threw ERA 2.28 ERA 0.00 Batted AVG .284 .244 .283 .230 .221 .250 AVG .000 throws AVG .294 .248
Year 2020 Cody M left, Le Year 2022 2022 2022 2022 2022 2022 2022 20	n Series Rec Club New York McKinley Mo Ettered at Car Club Cleveland On Series Rec Club Cleveland Franklin (Jin threw right. I Club Houston Houston Houston Houston Houston al League Tot League Total pionship Seri Club Houston Wayne Peare Lettered at C Club Pittsburgh Pittsburgh	ord Lea A orris — colina 20 Lea A ord Lea A n) Panl Lettered Lea. N N N N A als ses Recco Lea. N N Ce — Bo arolina Lea N N N N N N N N N N N N N N N N N N N	. G 1 Born N 017-18 . G 7 . G 1 . G 1 . G 2B-0F 2B-0F 2B-0F 2B-0F 2B-0F 2B-0F 2B-0F 2B-0F 2B-0F 2B-0F 2B-0F 2B-0F 0F 0F	II 4. 4. 111 23. 112 2. 112 2. 112 123. 112 123. 112 123. 112 123. 112 123. 112 123. 112 124. 124. 124. 125. 111 2. 125. 125. 126. 127.	P W 0 0 0 11996 at P W 2 1 P W 0 0 0 n Aug. 974-75 AB 81 172 113 61 140 0 567 AB 2 1983 a 8 8 8 109 165	L 0 Colu L 2 L 0 6, 199 5-76. R 6 24 12 7 7 13 0 62 24 27 13 0 62 24 27 13 0 62 24 27 13 0 62 2 7 13 0 6 24 2 12 2 7 6 19 9 5 19 9 19 9 19 9 19 9 19 9 19 9 19 9 19 9 19 9 19 9 19 9 19 9 19 9 19 9 19 9 19 9 19 9 19 9 19 9 19	Pct. .000 mbia, l Pct. .333 Pct. .000 55 at F H 23 22 32 32 32 14 31 0 142 0 142 H 0 20 27 34	H 3 Md., 6 H 21 H 0 Stichmo 28 7 0 25 0 25 28 0 5 5 0 8 5 7 13	R 1 -5, 22 R 8 R 0 0 0 1 0 0 1 0 2 0 0 1 0 2 3 B 0 1 1, 2 2 3 B 1 0 1	ER 1 22. Bar ER 6 ER 0 Va., 5- HR 1 4 1 1 2 0 9 9 0 9 9 0 9 9 0 9 9 0 9 9 0 9 9 0 9 9 0 9 9 0 9 9 0 9 9 0 9 9 0 9 9 0 9 9 0 9 9 0 9 9 9 0 9	SO BB 4 3 tted righ SO BB 23 12 SO BB 3 0 10, 197. RBI 14 14 14 14 14 7 8 12 0 55 8 8 8 12 0 55 8 8 8 12 0 55 8 8 8 12 0 55 8 8 12 12 12 12 12 12 12 12 12 12 12 12 12	ERA 2.25 t, threw ERA 2.28 ERA 0.00 Batted AVG .284 .244 .230 .221 .250 .250 AVG .000 throws AVG .294 .248 .206
Year 2020 Cody M left. Le Year 2022 James 1 Year 1984 1985 1986 1987 1988 1980 Nation. Americ Major Chamg Year 1986 Steven	n Series Rec Club New York McKinley Mo Ettered at Can Club Cleveland on Series Rec Club Cleveland Franklin (Jii threw right. I Club Houston Houston Houston Houston Houston al League Total pionship Seri Club Houston Wayne Pear Lettered at C Club Pittsburgh Pittsburgh Pittsburgh	ord Lea A orris — colina 20 Lea A ord Lea A n) Panl Lettered Lea. N N N N A als ses Recco Lea. N N Ce — Bo arolina Lea N N N N N N N N N N N N N N N N N N N	. G 1 Born N 017-18 . G 7 . G 1 at Carr Pos. 2B-OF 2B-OF 2B-OF 2B-OF 2B-OF 2B-OF 2B-OF 2B-OF 2B-OF 2B-OF 2B-OF 2B-OF 2B-OF 2B-OF 2B-OF 2D-OF 0F 1B/OF	II 4. 4. 11 23. 12 23. 11 2. 12 23. 11 2. 12 25 25 25 25 11 25 25 25 11 25 25 25 25 11 25 25 25 25 25 25 25 25 25 25	P W 0 0 0 1996 at P W 2 1 P W 2 1 P W 0 0 0 n Aug. 1974-75 AB 81 172 113 61 140 0 567 0 567 AB 2 1983 at AB 68 8109 165 29	L 0 Colu L 2 L 0 6, 19 5-76. R 6 24 12 7 13 0 62 0 62 R 0 62 R 0 13 6 19 4	Pct. .000 mbia, l Pct. .333 Pct. .000 55 at F H 23 2 2 2 14 31 0 142 0 142 0 142 0 142 8	H 3 Md., 6 H 21 H 0 Stichmo 28 7 0 25 0 25 0 25 0 25 0 25 0 25 0 25 0	R 1 -5, 22 R 8 R 0 0 0 0 1 0 1 0 2 0 2 0 2 3 B 0 1 1, 2 3 B 1 0 1 1	ER 1 22. Bau ER 6 ER 0 Va., 5- HR 1 1 1 2 0 9 0 9 HR 0 0 00. Ba HR 0 4 4 0	SO BB 4 3 tted righ SO BB 23 12 SO BB 3 0 10, 197. RBI 14 14 14 7 8 12 0 55 0 55 RBI 0 tts right, RBI 6 15 16 5	ERA 2.25 t, threw ERA 2.28 ERA 0.00 Batted AVG .284 .244 .244 .244 .243 .230 .250 .250 AVG .000 throws AVG .294 .248 .206
Year 2020 Cody M left, Le Year 2022 James 1 Year 2022 James 1 Year 1986 1987 1988 1980 Nation: Americ Major 7 Chamf Year 1986 Steven 1 Year 2007 2008 2007 2008 2007 2010 2011 2012	n Series Rec Club New York McKinley Mo Ettered at Can Club Cleveland Cleveland Cleveland Franklin (Jii threw right. I Club Houston Houston Houston Houston Houston al League Total pionship Seri Club Houston Wayne Pear Club Houston Wayne Pear Club Pittsburgh Pittsburgh Pittsburgh Pittsburgh Pittsburgh Pittsburgh Pittsburgh Pittsburgh	ord Lea A orris — colina 20 Lea A ord Lea A n) Panl Lettered Lea. N N N N N A als tals s es Reco Lea. N N N N N N N N N N N N N N N N N N N	. G 1 Born N 017-18 . G 7 . G 1 torvits – at Carr Pos. 2B-SF 2B-OF	11 4. 4. 11 23. 11 2. 12 2. 11 2. 12 2. 11 2. 12 2. 11 2. 2. 11 2. 2. 2. 2. 2. 2. 2. 2. 2. 2. 2. 2. 2.	 P W 0 0 1996 at P W 2 1 P W 2 0 0 0 n Aug. 1974-7: AB 81 172 113 61 140 567 AB 2 1983 a AB 68 109 165 29 94 71 	L 0 Colu L 2 L 0 6, 19 -76. R 6 24 12 7 13 0 62 0 62 R 0 62 R 0 13 62 13 6 19 4 8 8	Pct. .000 mbia, l Pct. .333 Pct. .000 55 at F H 23 42 23 42 23 42 23 42 14 31 0 142 0 142 0 142 0 142 0 142 0 142 0 142 8 19	H 3 Md., 6 H 21 H 0 Stichmo 2B 7 3 6 2 2 7 0 25 0 25 2B 0 7 5 7 13 5 7 13 2 2	R 1 -5, 22 R 8 R 0 0 0 0 0 1 0 1 0 2 0 2 3 B 0 1 1, 2 0 2 3 B 0 1 1, 2 0 2 0 2 1 1, 2 0 2 0 0 0 1 0 0 0 0 0 0 0 0 0 0 0 0 0	ER 1 22. Bau ER 6 ER 0 Va., 5- HR 1 1 1 2 0 0 9 HR 0 0 00. Ba HR 0 4 4 0 1	SO BB 4 3 stred righ 23 12 SO BB 3 0 10, 197 . RBI 14 14 14 7 8 12 0 5 5 0 55 RBI 0 55 RBI 0 55 RBI 0 55 RBI 0 55 RBI 0 55 RBI 0 55 RBI 12 0 55 1 12 12 12 12 12 12 12 12 12 12 12 12 12	ERA 2.25 t, threw ERA 2.28 ERA 0.00 Batted AVG .284 .244 .283 .230 .221 .250 AVG .000 throws AVG .294 .248 .206 .294 .248 .206 .202 .254
Year 2020 Cody M left, Le Year 2022 James 1 Year 1984 1985 1986 1987 1988 1990 Nation. Americe Major Champ Year 1986 Steven right, I Year 2007 2008 2009 2011 2012	n Series Rec Club New York McKinley Mo Ettered at Car Club Cleveland On Series Rec Club Cleveland Franklin (Jin threw right. I Club Houston Houston Houston Houston Houston al League Total pionship Seri Club Houston Wayne Pear Lettered at C Club Pittsburgh Pittsburgh Pittsburgh Pittsburgh Pittsburgh Pittsburgh Pittsburgh Pittsburgh Pittsburgh Pittsburgh Pittsburgh Pittsburgh Pittsburgh	ord Lea A orris — colina 20 Lea A ord Lea A n) Panl- cettered Lea. N N N A als s es Reco Lea. N N S ce — Bo arolina Lea N N N N N N N N N N A A A A	. G 1 Born N 017-18 . G 7 . G 1 2B-07 2B-0	II 4. 4. 500. 4, II 2. 2. 11 2. 2. 11 2. 2. 11 2. 2. 11 2. 2. 2. 2. 3. 2. 2. 3. 3. 2. 3. 3. 2. 3. 3. 5. 5. 6. 2. 3. 3. 5. 5. 5. 5. 5. 5. 5. 5. 5. 5. 5. 5. 5.	P W 0 0 0 1996 at P W 2 1 P W 2 10 0 0 n Aug. 974-75 AB 81 172 113 61 140 0 567 AB 2 1983 a AB 68 109 165 29 94 71 63	L 0 Colu L 2 L 0 6, 19: -76. R 6 24 12 7 13 0 62 24 12 7 13 0 62 8 0 62 8 0 62 8 12 7 13 0 62 8 19: -76. R 0 62 8 19: -76. R 0 62 8 19: -76. R 0 62 8 19: -76. R 0 62 8 19: -76. R 0 62 8 19: -76. R 0 62 8 19: -76. R 0 62 8 19: -76. R 0 62 8 19: -76. R 0 62 8 19: -76. R 0 62 8 19: -76. R 0 62 8 19: -76. R 0 62 8 19: -76. R 0 62 8 19: -76. R 0 62 8 19: -76. R 0 -77. R 0 -76. R 0 -76. R 0 -77. R 0 -76. R 0 -77. R -77. -77. R 0 -77. R -77 R -77. R -7 R -7	Pct. .000 mbia, l Pct. .333 Pct. .000 55 at F H 23 22 25 214 31 0 142 0 142 H 0 27 34 8 9 18 16	H 3 Md., 6 H 21 H 0 Stichmo 25 0 25 0 25 0 25 0 25 0 25 0 25 0 25	R 1 -5, 22 R 8 R 0 0 0 1 0 1 0 2 0 2 3B 0 1 1, 2 3B 1 0 1 1 1 0 0 1	ER 1 22. Bar ER 6 ER 0 Va., 5- HR 1 4 1 2 0 9 0 9 0 9 HR 0 9 HR 0 9 HR 0 9 1 1 1 1 1 2 0 9 1 1 1 1 1 1 1 1 1 1 1 1 1	SO BB 4 3 tted righ SO BB 23 12 SO BB 3 0 10, 197. RBI 14 14 14 14 17 8 12 0 55 0 55 RBI 0 tts right, RBI 6 15 16 5 10 14 8	ERA 2.25 t, threw ERA 2.28 ERA 0.00 Batted AVG .284 .244 .283 .230 .221 .250 AVG .000 throws AVG .294 .248 .206 .274 .254
Year 2020 Cody M left, Le Year 2022 James I 2022 James I 2023 James I 2027 James I 2020 James I 2020 James I 2020 James I 2020 James James Jame	n Series Rec Club New York McKinley Mo cttered at Can Club Cleveland n Series Rec Club Cleveland Franklin (Jii threw right. I Club Houston Houston Houston Houston al League Tota joinship Seri Club Houston Wayne Pear Club Houston Wayne Pear Club Pittsburgh Pittsburgh Pittsburgh Pittsburgh Pittsburgh Pittsburgh Pittsburgh Pittsburgh Pittsburgh Pittsburgh Pittsburgh Pittsburgh Pittsburgh Pittsburgh Pittsburgh Pittsburgh Pittsburgh Pittsburgh	ord Lea A orris — colina 20 Lea A ord Lea A n) Panl Lettered Lea. N N N N N A als s es Recoo Lea. N N Ce — Bo arolina Lea A N N N N N N N N N N N N N N N N N N	. G 1 Born N 017-18 . G 7 . G 1 at Carr Pos. 2B-SS IF-OF IF-OF 2B-OF 2B-OF 2B-OF 2B-OF 2B-OF 2B-OF 2B-OF 2B-OF 1B/OF 1B/OF 1B/OF 1B/OF 1B/OF 1B/OF	II 4. 4. 11 23. 11 2. 12 12 12 12 12 11 2. 12 12 12 12 12 12 12 12 12 12	P W 0 0 0 1996 at P W 2 1 P W 2 1974-75 AB 81 172 113 61 140 0 567 0 567 AB 2 1983 at AB 68 109 165 29 94 71 163 25	L 0 Colu L 2 L 0 6, 19 5-76. R 6 24 12 7 13 0 62 0 62 R 0 62 R 0 62 R 13 6 19 4 8 8 2 6	Pct. .000 mbia, l Pct. .333 Pct. .000 55 at F H 23 2 2 14 31 0 142 142 0 142 142 142 142 142 142 142 142 142 142	H 3 Md., 6 H 21 H 0 Stichmo 28 7 0 25 0 25 0 25 0 25 0 25 0 25 0 25 0	R 1 -5, 22 R 8 R 0 0 0 1 0 1 0 2 0 2 3 B 0 1 1, 2 3 B 1 0 0 1 1, 2 0 2 0 2 0 2 3 B 0 1 1, 0 0 1 0 0 1 0 0 1 0 0 1 0 0 1 0 0 0 0 1 0	ER 1 22. Bau ER 6 ER 0 Va., 5- HR 1 4 1 1 2 0 9 0 9 HR 0 0 00. Ba HR 0 4 4 0 1 3 0 1	SO BB 4 3 tted righ SO BB 23 12 SO BB 3 0 10, 197. RBI 14 14 14 7 8 12 0 55 0 55 RBI 0 tts right, RBI 6 16 5 10 14 8 4	ERA 2.25 t, threw ERA 2.28 ERA 0.00 Batted AVG .284 .244 .244 .244 .243 .230 .250 .250 AVG .000 throws AVG .250 AVG .294 .248 .206 .276 .202 .254 .160
Year 2020 Cody M left, Le Year 2022 James 1 2022 James 2 2022 James 2 2022 James 2 2022 James 2 2022 James 2 2022 James 2 2023 James 2 2024 James 2 2025 James 2 2026 James 2 2027 James 2 2027 2007 2009 2011 2012 2012 2012 2012 2012 2012	n Series Rec Club New York McKinley Mo Ettered at Can Club Cleveland On Series Rec Club Cleveland Franklin (Jii threw right. I Club Houston Houston Houston Houston Houston Houston al League Total bionship Seri Club Houston Wayne Pearr Club Houston Wayne Pearr Club Pittsburgh	ord Lea A orris — colina 20 Lea A ord Lea A als tals s es Reco Lea. N N N A als tals s es Reco Lea. N N N N N N N N N N N N N N N N N A	. G 1 Born N 017-18 . G 7 . G 1 at Carr Pos. 2B-OF 2B-OF 2B-OF 2B-OF 2B-OF 2B-OF 2B-OF 2B-OF 2B-OF 2B-OF 2B-OF 2B-OF 2B-OF 2B-OF 2B-OF 2B-OF 2B-OF 1B/OF 1B/OF 1B/OF 1B/OF 0F 0F 0F 0F 0F 0F 0F 0F 0F 0F 0F 0F 0F	II 4. 4. 11 23. 12 23. 11 2. 12 23. 11 2. 12 23. 11 2. 12 2. 13 2. 14 2. 15 0 2. 15 0 2. 15 16 2. 17 17 1. 1. 1. 1. 1. 1. 1. 1. 1. 1.	P W 0 0 0 1996 at P W 2 1 P W 2 2 1 P W 0 0 0 n Aug. 1974-75 AB 81 172 113 61 140 0 567 0 567 AB 2 1983 a AB 68 109 165 29 94 71 63 25 119	L 0 Colu L 2 L 0 6, 19 5-76. R 6 24 12 7 13 62 62 0 62 R 0 62 R 0 62 R 0 62 8 8 8 2 4 13 69 4 8 8 2 6 19 9 4 8 8 2 10 10 10 10 10 10 10 10 10 10 10 10 10	Pct. .000 mbia, l Pct. .333 Pct. .000 55 at F H 23 22 14 31 0 142 0 142 0 142 0 142 0 142 0 142 0 142 0 142 0 142 1 8 19 18 16 19 18	H 3 Md., 6 H 21 H 0 Stichmo 2B 7 3 6 2 2 7 0 25 0 25 0 25 28 0 0 25 25 28 0 5 7 7 13 3 2 2 4 4 4 0 7	R 1 -5, 22 R 8 R 0 0 0 0 1 0 1 0 2 0 2 3B 0 11, 2 3B 1 0 1 1 0 0 1 1 0 0 2 0 2 0 2 0 0 0 0 0	ER 1 22. Bau ER 6 ER 0 Va., 5- HR 1 1 1 2 0 9 0 9 HR 0 0 000. Ba HR 0 4 4 0 1 3 0 1 4	SO BB 4 3 tted righ SO BB 23 12 SO BB 3 0 10, 197. RBI 14 14 7 8 12 0 55 0 55 RBI 0 tts right, RBI 6 15 16 5 10 14 8 4 13	ERA 2.25 t, threw ERA 2.28 ERA 0.00 Batted AVG .284 .244 .244 .243 .230 .221 .250 AVG .000 throws AVG .294 .248 .200 throws AVG .294 .248 .200 throws AVG .294 .248 .200 throws AVG .294 .254 .254 .254 .254 .254 .254 .254 .25
Year 2020 Cody M left. Le Year 2022 James : Year 2022 James : Year 1986 1986 1987 1988 1990 Nation Nation Major Chamf Year 1986 Steven right. I Year 2007 2008 2007 2008 2007 2010 2011 2012 2012 2012 2012 2012	n Series Rec Club New York McKinley Mo Ettered at Can Club Cleveland On Series Rec Club Cleveland Franklin (Jii threw right. I Club Houston Houston Houston Houston Houston al League Tot an League To	ord Lea A orris — colina 2 Lea A ord Lea A N N N N N N N A als tals s es Reco Lea. N N N N N N N N N N N N N N N N N N N	. G 1 Born N 017-18 . G 7 . G 1 tat Carr Pos. 2B-SS 2B-SF 2B-OF 2B-OF 2B-OF 2B-OF 2B-OF 2B-OF 2B-OF 2B-OF 2B-OF 7 d Pos. PH Srn Apr 200400 F 0F 1B/OF 1B/OF 1B/OF 1B/OF 1B/OF 1B/OF 1B/OF 1B/OF	II 4. 4. 11 2. - Bor 5. 6 5. 6 6 2 5. 6 6 2 5. 6 6 7. 7. 7. 7. 7. 7. 7. 7. 7. 7.	 P W 0 0 1996 at P W 2 1 P W 2 1 P W 0 0 n Aug. 1974.72 AB 81 172 113 61 140 0 567 AB 2 163 25 19 338 	L 0 Colu L 2 L 0 6, 19, 5-76. R 6 24 12 7 13 0 62 4 12 7 13 0 62 8 0 62 8 13 6 13 6 19 4 8 8 2 6 11 8 9 4 8 8 2 6 19 9 4 8 19 9 19 19 19 19 19 19 19 19 19 19 19 1	Pct. .000 mbia, l Pct. .333 Pct. .000 55 at F H 23 22 14 32 32 14 31 0 142 0 142 0 142 0 142 0 142 0 142 14 31 0 0 142 14 31 0 0 142 14 31 16 16 16 16 16 16 16 16 16 16 16 16 16	H 3 Md., 6 H 21 H 0 Stichmo 2B 7 3 6 2 2 7 0 5 0 25 2 B 0 5 7 13 2 2 5 7 13 2 2 2 4 4 4 0 7 25	R 1 -5, 22 R 8 0 0 0 0 1 0 1 0 2 0 2 3B 0 1 1 0 2 3B 0 1 1 0 0 2 3B 0 0 1 1 0 0 2 0 0 0 0 0 0 0 0 0 0 0 0 0	ER 1 22. Bart ER 6 ER 0 Va., 5- HR 1 1 1 2 0 0 9 0 0 HR 0 4 4 0 1 3 0 1 4 21	SO BB 4 3 tted righ SO BB 23 12 SO BB 3 0 10, 197. RBI 14 14 7 8 12 0 55 RBI 0 55 RBI 0 ts right, RBI 6 15 16 5 10 14 8 4 3 49	ERA 2.25 t, threw ERA 2.28 ERA 0.00 Batted .283 .230 .221 .250 .250 AVG .000 throws AVG .294 .244 .283 .230 .221 .250 AVG .000 throws AVG .294 .248 .206 .294 .248 .206 .202 .254 .254 .254 .201 .293
Year 2020 Cody A left. Le Year 2022 James 1: Year 2022 James 2: Year 1986 1987 1986 1987 1986 1987 1986 Nation. Americ Major Chamg Year 2007 2008 Steven right. I Year 2007 2009 2010 2011 2012 2012 2012	n Series Rec Club New York McKinley Mo Ettered at Can Club Cleveland On Series Rec Club Cleveland Franklin (Jii threw right. I Club Houston Houston Houston Houston Houston Houston al League Total bionship Seri Club Houston Wayne Pearr Club Houston Wayne Pearr Club Pittsburgh	ord Lea A orris — folina 20 Lea A ord Lea A N N N N N A als tals s es Reco Lea. N N N N N N N N N N N N N N N N N N N	. G 1 Born N 017-18 . G 7 . G 1 at Carr Pos. 2B-OF 2B-OF 2B-OF 2B-OF 2B-OF 2B-OF 2B-OF 2B-OF 2B-OF 2B-OF 2B-OF 2B-OF 2B-OF 2B-OF 2B-OF 2B-OF 2B-OF 1B/OF 1B/OF 1B/OF 1B/OF 0F-OF 1B/OF 0F-OF 1B/OF 0F-OF 1B/OF 0F-OF 1B/OF 0F-OF 1B/OF 0F-OF 1B/OF 0F-OF 1B/OF 0F-OF 1B/OF 0F-OF 1B/OF 0F-OF 1B/OF 0F-OF 1B/OF 0F-OF 1B/OF 0F-OF 1B/OF 0F-OF 0F-OF 1B/OF 0F-OF 0F-OF 1B/OF 0F-	II 4. 4. 11 2. 11 2. 11 2. 11 2. 11 2. 11 2. 11 2. 11 2. 11 2. 11 2. 11 2. 11 2. 11 2. 11 2. 12 12 13 14 2. 15 15 16 2 16 16 2 16 16 2 16 16 2 16 16 16 16 16 16 16 16 16 16	P W 0 0 0 1996 at P W 2 1 P W 2 2 1 P W 0 0 0 n Aug. 1974-75 AB 81 172 113 61 140 0 567 0 567 AB 2 1983 a AB 68 109 165 29 94 71 63 25 119	L 0 Colu L 2 L 0 6, 19 5-76. R 6 24 12 7 13 62 62 0 62 R 0 62 R 0 62 R 0 62 8 8 8 2 4 13 69 4 8 8 2 6 19 9 4 8 8 2 10 10 10 10 10 10 10 10 10 10 10 10 10	Pct. .000 mbia, l Pct. .333 Pct. .000 55 at F H 23 22 14 31 0 142 0 142 0 142 0 142 0 142 0 142 0 142 0 142 0 142 1 8 19 18 16 19 18	H 3 Md., 6 H 21 H 0 Stichmo 2B 7 3 6 2 2 7 0 25 0 25 0 25 28 0 0 25 25 28 0 5 7 7 13 3 2 2 4 4 4 0 7	R 1 -5, 22 R 8 R 0 0 0 0 1 0 1 0 2 0 2 3B 0 11, 2 3B 1 0 1 1 0 0 1 1 0 0 2 0 2 0 2 0 0 0 0 0	ER 1 22. Bau ER 6 ER 0 Va., 5- HR 1 1 1 2 0 9 0 9 HR 0 0 000. Ba HR 0 4 4 0 1 3 0 1 4	SO BB 4 3 tted righ SO BB 23 12 SO BB 3 0 10, 197. RBI 14 14 7 8 12 0 55 0 55 RBI 0 tts right, RBI 6 15 16 5 10 14 8 4 13	ERA 2.25 t, threw ERA 2.28 ERA 0.00 Batted AVG .284 .244 .244 .243 .230 .221 .250 AVG .000 throws AVG .294 .248 .200 throws AVG .294 .248 .200 throws AVG .294 .248 .200 throws AVG .294 .254 .254 .254 .254 .254 .254 .254 .25

 \mathcal{O}

A TS

nm

GAMECOCKS IN THE PROS

World S 2018	eries Record Boston	A	1B	5	12	5	4	1	0	3	8	.333
	Reed Powel						leigh, N	I.C., 6	-3, 26	0. Bat	s right a	nd left,
Year		Lea.	Pos.	a 2001 G	AB	R	н	2B	3B	HR	RBI	AVG
2009	Oakland	A	C-1B		140	19	32	7	0	7	30	.229
2010	Oakland	A	Č	41	112	13	24	4	Õ	2	11	.214
2011	Oakland	А	С	36	111	10	19	3	0	1	4	.171
Major L	eague Totals			123	363	42	75	14	0	10	45	.207
Major L	eague Stolen	Bases:	2010	(1). to	otal 1.							
_		_	_			_		_				
	lichael Robe											
	ight. Lettere Club		_	1999 G	(Also pl AB	ayed a R	at North H	_	lina-C 3B			97-98). AVG
Year 2001	Baltimore	Lea. A	Pos. SS-2E		273	42	69	2B 12	3	HR 2	RBI 17	.253
2001	Baltimore	A	SS-2E		128	42	29	6	0	1	17	.235
2002	Baltimore	A	2B	112	460	65	124	22	4	5	41	.270
2005	Baltimore	A	2B	159	641	107	175	50	2	4	53	.273
2005	Baltimore	A	2B	143	561	92	176	45	7	18	73	.314
2006	Baltimore	A	2B	138	563	85	161	34	3	10	55	.286
2007	Baltimore	А	2B	156	621	103	180	42	5	12	57	.290
2008	Baltimore	А	2B	155	611	107	181	51	8	9	57	.290
2009	Baltimore	А	2B	159	632	110	179	56	1	16	79	.283
2010	Baltimore	А	2B	59	230	28	64	14	0	4	15	.278
2011	Baltimore	А	2B	39	163	18	36	7	1	3	19	.221
2012	Baltimore	Α	2B	17	66	2	12	0	0	0	5	.182
2013	Baltimore	А	2B	77	265	33	66	12	1	8	39	.249
2014	New York	Α	2B	91	317	40	75	16	4	5	21	.237
Major L	eague Totals		1	418	5531	850	1527	367	39	97	542	.276
Major L	eague Stolen	Bases:	2001	(12) 20	002 (9);	2003	(23); 20	004 (29	9); 20	05 (27); 2006 (36);
2007 (50	0); 2008 (40)	; 2009	(30); 2	2010 (12); 201	1 (6);	2012 (1	1); 201	3 (3);	2014	(7). Tota	1 285.
All-Star	Game Recor	:d										
Year	Club		Pos.	G	AB	R	н	2B	3B	HR	RBI	AVG
2005	American I	eague	2B	1	2	1	1	1	0	0	0	.500
2007	American I	eague	2B	1	2	1	0	0	0	0	0	.000
All-Star	Game Totals	6		2	4	2	1	1	0	0	0	.250
						~						
	Thomas Ro				, 1990 a	t Gre	er, S.C.	, 6-1,	210.	Bats I	eft, thro	ws left.
	l at Carolina											
	Club	Lea			IP W	L	Pct.	H	R		SO BB	
	Los Angeles	A	15		0.0 1	1	.500	24	16	16		7.20
	Los Angeles	A	7	12		0	1.000	16	12	12		8.76
	Texas	Α	1		0.2 0	0	.000	10	6	6		14.73
Major L	eague Totals		23	36	.0 2	1	.667	50	34	34	29 16	8.50
	D. Schmidt -			20, 19	96 at Ac	worth	1, Ga. 6	5-1, 20	0. Ba	ts rigł	nt, throw	's right.
	l at Carolina	-					D		n	ED	60 BB	ED 4
		Lea			IP W	L	Pct.	H	R			ERA
	New York	A	3		6.1 0	1	.000	7	5	5		7.11
	New York	A	2		6.1 0	0	.000	11	8	4		5.68
	New York	Α	29	57		5 6	.500	46	23	20		3.12
	eague Totals 1 Series Reco		34	70	.1 5	0	.455	64	36	29	69 33	3.71
	Club	Lea	. G		IP W	L	Pct.	н	R	ER	SO BB	FDA
	New York	A	. G 1		.1 0	1	.000	3	1	1		6.75
	1 Series Reco		1	1	.1 0	1	.000	5	1	1	1 0	0.75
	Club	Lea	. G		IP W	L	Pct.	н	R	ER	SO BB	FRA
	New York	A	. 0		.0 0	1	.000	2	2	2		18.00
2022	rien form						.000	~	-	-	0 2	10.00
Max Wi	lliam Schroc	k — B	orn O	ctober	12, 199	4 at T	acoma.	Wash.	, 5-9.	185.1	Bats left.	throws
	tered at Caro				,		,		,,		,	
Year	Club	Lea.	Pos.	G	AB	R	н	2B	3B	HR	RBI	AVG
2020	St. Louis	Ν	IF	11	17	1	3	0	0	1	1	.176
2021	Cincinnati	Ν	IF	53	125	19	36	7	2	3	14	.288
2022	Cincinnati	Ν	IF	13	26	1	4	0	0	0	1	.154
Major L	eague Totals			77	168	21	43	7	2	4	16	.256
	U											
George Henry (Hank) Small — Born July 31, 1953 at Atlanta, GA, 6-3, 205. Batted right,												
threw ri	ght. Lettered	l at US	C 197	2-73-2	74-75.							
Year	Club	Lea.	Pos.	G	AB	R	н	2B	3B	Н	RBI	AVG
1978	Atlanta	Ν	1B	1	4	0	0	0	0	0	0	.000
Sydney	E. Smith —	Born A	ug. 31	1, 188	3 at Smi	thvill	e, SC, c	lied Ju	ıne 5,	1961	at Orang	geburg,
SC, 5-10	0, 190. Batt	ed righ	t, thre	w rigł	nt. Lette	red a	t Caroli	ina 190	02-03	. Hea	d Coach	1915.
Year	Club	Lea.	Pos.	G	AB	R	Н	2B	3B	HR	RBI	AVG
1908	Philadelphi	a (46)										
	St. Louis (2	7) A	C-1B	73	204	14	40	12	4	1	15	.196
1910	Cleveland	А	С	9	27	1	9	1	0	0	2	.333
1911	Cleveland	А	C-3B	58	154	8	46	8	1	0	21	.299
1914	Pittsburgh	Ν	С	5	11	1	3	0	0	0	1	.273
1915	Pittsburgh	N	PH	1	1	0	0	0	0	0	0	.000
	n League Tot			140	385	23	95	21	5	1	39	.247
	League Tota			6	12	1	3	0	0	0	1	.250
Major L	eague Totals			146	397	24	98	21	5	1	40	.247
_		_	_						-			

Justin Kyle Smoak — Born December 5, 1986 at Goose Creek, S.C., 6-4, 220. Bats left and

R

29

H 2B 3B HR

0 8

49 10

right, throws left. Lettered at Carolina 2008-09-10

А 1B

Lea. Pos. G AB

70 235

2010, 2011 NATIONAL CHAMPIONS • 11-TIME COLLEGE WORLD SERIES PARTICIPANT

Club

Texas

Year

2010

RBI AVG

.209

34

GAMECOCKS IN THE PROS

	Seattle	А	1B	30	113	11	27	4	0	5	14	.239
2011	Seattle	A	1B	123	427	38	100	24	0	15	55	.234
2012	Seattle	A	1B	132	483	49	105	14	0	19	51	.217
2012	Seattle	A	1B	131	454	53	108	19	0	20	50	.238
2014	Seattle	A	1B	80	248	28	50	13	0	7	30	.202
2015	Toronto	A	1B	132	296	44	67	16	1	18	59	.226
2016	Toronto	A	1B	126	299	33	65	10	0	14	34	.217
2017	Toronto	А	1B	158	560	85	151	29	1	38	90	.270
2018	Toronto	А	1B	147	505	67	122	34	0	25	77	.242
2019	Toronto	А	1B	121	414	54	86	16	0	22	61	.208
2020	Milwauke		1B	33	113	14	21	7	Õ	5	15	.186
2020	San Fran.	N	1B	3	6	0	0	0	0	ó	0	.000
Maior	r League Total			286		505	951	196	2	196	570	.229
,	0								2	190	3/0	.229
	League Stoler		2010	(1); 20	12(1); 2	2016 (1). Iot	tal 3.				
Divisi	ion Series Rec	ord										
Year	Club	Lea.	Pos.	G	AB	R	н	2B	3B	HR	RBI	AVG
2015	Toronto	А	1B	5	6	0	0	0	0	0	0	.000
2016	Toronto	А	1B	1	0	0	0	0	0	0	0	.000
Cham	pionship Seri	ies Reco	ord									
Year	Club	Lea.	_	G	AB	R	н	2B	3B	HR	RBI	AVG
			1B									
2015	Toronto	A		3	2	0	0	0	0	0		.000
2016	Toronto	Α	1B	1	1	0	0	0	0	0	0	.000
All-St	ar Game Reco	ord										
2017	Toronto	А	1B	1	1	0	1	0	0	0	0	1.000
Wvatt	t Eure (Roxy)	Snipes	— Bo	rn Oc	t. 28, 18	896 at	t Mario	on, SC	. died	l Mav	1, 1941	at Fav-
Wyatt Eure (Roxy) Snipes — Born Oct. 28, 1896 at Marion, SC, died May 1, 1941 at Fay- etteville, NC, 6-0, 185. Batted left, threw right. Attended USC 1921-24. Received Bachelor												
	ws degree 192				v							
Year	Club	Lea.		G	AB	R	Н	2B	3B	HR		AVG
1923	Chicago	Α	PH	1	1	0	0	0	0	0	0	.000
James	Wellington (Jim) St	oops —	– Born	June 3	0, 197	72 at Ec	dison,I	NJ, 6-	3, 179). Batte	d right,
	right. Lettere											-
Year	Club	Lea	1. G]	P W	L	Pct.	Н	R	ER	SO BI	B ERA
1998	Colorado	Ν	3	4	.0 1	0	1.000	5	1	1	0 3	3 2.25
Stever	1 Wayne Tolle	son —	Born N	oveml	per 1. 19	83 at	Sparte	nhuro	S.C	5-11	185. B	ats right
	's right. Letter					al	-Pur td			, , 11,		
						п		20	20	TID	DDI	AVC
Year	Club	Lea.	Pos.	G	AB	R	н	2B		HR	RBI	AVG
2010	Oakland	А	IN/O	F25	49	5	14	3	0	1	4	.286
2012	Baltimore	Α	IN/O	F29	71	4	13	3	0	2	6	.183
2012	Toronto	A	IN/O		170	21	43	7	2	3	16	.253
2014	Toronto	A			41	9	11	5	1	0		.268
			IN/O								3	
	r League Total			182	331	39	81	18	3	6	29	.245
Major	· League Stoler	1 Bases:	2012	(1); 20	14 (3); 2	2015 (Tot	tal 6.				
Major League Stolen Bases: 2012 (1); 2014 (3); 2015 (2). Total 6.												
Jeffrey Dean (Jeff) Twitty — Born Nov. 10, 1957 at Lancaster, SC, 6-2, 185. Batted left,												
Jeffrey	y Dean (Jeff)	Twitty -	— Bori	n Nov.	10, 195				6-2,	185. I	Batted le	eft,
	y Dean (Jeff) left. Lettered								6-2,	185. I	Batted le	eft,
threw	left. Lettered	at Care	olina 1	978-79	Э.	67 at I	ancast	er, SC,				
threw Year	left. Lettered Club	at Caro Lea	olina 19 1. G	978-79]). IP W	7 at I L	ancast Pct.	er, SC, H	R	ER	SO BI	B ERA
threw	left. Lettered	at Caro Lea	olina 19 1. G	978-79). IP W	67 at I	ancast	er, SC,			SO BI	
threw Year 1980	left. Lettered Club Kansas City	at Caro Lea y A	olina 1 a. G 13	978-79 1 22). IP W .0 2	57 at I L 1	Ancast Pct. .667	er, SC, H 33	R 17	ER 15	SO BI	B ERA 7 6.14
threw Year 1980 Alfred	left. Lettered Club Kansas City I Holmes (Fri	at Caro Lea y A tz) Von	olina 19 a. G 13 Kolnit	978-79 1 22 tz — B	9. IP W .0 2 Sorn Ma	57 at I L 1 y 20,	ancast Pct. .667 1893 a	er, SC, H 33 t Char	R 17	ER 15 n, SC,	SO BI 9 7 died M	B ERA 7 6.14 arch 18,
threw Year 1980 Alfred 1948	left. Lettered Club Kansas City I Holmes (Frin at Mt. Pleasar	at Caro Lea y A tz) Von nt, SC, <u>f</u>	olina 19 a. G 13 Kolnit 5-11, 1	978-79 1 22 tz — B 70. Ba). IP W .0 2 Sorn Ma atted rig	7 at I L 1 y 20, ht, th	Pct. .667 1893 a rew rig	er, SC, H 33 t Char ht. Le	R 17 lesto ttereo	ER 15 n, SC, l at Ca	SO BI 9 7 died M trolina 1	B ERA 7 6.14 arch 18, 912-13.
threw Year 1980 Alfred	left. Lettered Club Kansas City I Holmes (Fri	at Caro Lea y A tz) Von nt, SC, <u>f</u>	olina 19 a. G 13 Kolnit	978-79 1 22 tz — B	9. IP W .0 2 Sorn Ma	57 at I L 1 y 20,	ancast Pct. .667 1893 a	er, SC, H 33 t Char	R 17	ER 15 n, SC,	SO BI 9 7 died M trolina 1	B ERA 7 6.14 arch 18,
threw Year 1980 Alfred 1948	left. Lettered Club Kansas City I Holmes (Frin at Mt. Pleasar	at Caro Lea y A tz) Von 1t, SC, <u>f</u> Lea.	olina 19 a. G 13 Kolnit 5-11, 1	978-79 22 tz — B 70. Ba G). IP W .0 2 Sorn Ma atted rig	7 at I L 1 y 20, ht, th	Pct. .667 1893 a rew rig	er, SC, H 33 t Char ht. Le	R 17 lesto ttereo	ER 15 n, SC, l at Ca	SO BI 9 died M urolina 1 RBI	B ERA 7 6.14 arch 18, 912-13.
threw Year 1980 Alfred 1948 Year 1914	left. Lettered Club Kansas City I Holmes (Fri at Mt. Pleasar Club	at Caro Lea y A tz) Von nt, SC, <u>f</u> Lea. i N	blina 19 a. G 13 Kolnit 5-11, 1 Pos. 3B-O	978-79 22 z — B 70. Ba G F41). (P W .0 2 Gorn Ma atted rig AB 104	57 at I L 1 y 20, ht, th R 8	ancast Pct. .667 1893 a rew rig H 23	er, SC, H 33 t Char ht. Le 2B 2	R 17 lesto ttereo 3B	ER 15 n, SC, l at Ca HR 0	SO BI 9 7 died M trolina 1 RBI 6	B ERA 7 6.14 arch 18, 912-13. AVG .221
threw Year 1980 Alfred 1948 Year 1914 1915	left. Lettered Club Kansas City I Holmes (Fri at Mt. Pleasar Club Cincinnat Cincinnat	at Caro Lea y A tz) Von nt, SC, <u>f</u> Lea. i N i N	k. G 13 Kolnit 5-11, 1 Pos. 3B-O IF-Ol	978-79 1 22 tz — B 70. Ba G F 41 F 50	 P. W .0 2 Sorn Ma atted rig AB 104 78 	57 at I L 1 y 20, ht, th R 8 6	ancast Pct. .667 1893 a rew rig H 23 15	er, SC, H 33 t Char ht. Le 2B 2 4	R 17 elestor ttereo 3B 0 1	ER 15 n, SC, l at Ca HR 0 0	SO BI 9 died M urolina 1 RBI 6 6	B ERA 7 6.14 arch 18, 912-13. AVG .221 .192
threw Year 1980 Alfred 1948 : Year 1914 1915 1916	left. Lettered Club Kansas City I Holmes (Fri at Mt. Pleasar Club Cincinnat Cincinnat Chicago	at Caro Lea y A tz) Von nt, SC, 5 Lea. i N i N A	blina 19 a. G 13 Kolnit 5-11, 1 Pos. 3B-O	978-79 1 22 zz — B 70. Ba G F 41 F 50 24	 P. IP W .0 2 Sorn Ma atted rigg AB 104 78 44 	57 at I L 1 y 20, ht, th R 8 6 1	Pct. .667 1893 a rew rig H 23 15 10	er, SC, H 33 t Char ht. Le 2B 2 4 3	R 17 Hesto 3B 0 1 0	ER 15 n, SC, 1 at Ca HR 0 0 0	SO BI 9 died M urolina 1 RBI 6 6 7	B ERA 7 6.14 arch 18, 912-13. AVG .221 .192 .227
threw Year 1980 Alfred 1948 Year 1914 1915 1916 Ameri	left. Lettered Club Kansas City I Holmes (Frii at Mt. Pleasar Club Cincinnat Cincinnat Chicago can League To	at Care Lea y A tz) Von nt, SC, 4 Lea. i N i N A otals	k. G 13 Kolnit 5-11, 1 Pos. 3B-O IF-Ol	978-79 1 22 zz — B 70. Ba G 0F41 F 50 24 24	 D. D. D. D. C. C	57 at I L 1 y 20, ht, th R 8 6 1 1	Pct. .667 1893 a rew rig H 23 15 10 10	er, SC, H 33 t Char ht. Le 2B 2 4 3 3	R 17 elestor 3B 0 1 0 0	ER 15 n, SC, 1 at Ca HR 0 0 0 0	SO BI 9 died M rrolina 1 RBI 6 6 7 7	B ERA 7 6.14 arch 18, 912-13. AVG .221 .192 .227 .227
threw Year 1980 Alfred 1948 Year 1914 1915 1916 Ameri Nation	left. Lettered Club Kansas City Holmes (Fri at Mt. Pleasar Club Cincinnat Chicago Cincinnat Chicago Cincague Tot	at Care Lea y A tz) Von nt, SC, 4 Lea. i N i N A otals cals	k. G 13 Kolnit 5-11, 1 Pos. 3B-O IF-Ol	978-79 1 22 z — B 70. Ba G F 41 F 50 24 24 91	 D. D. D. D. D. W. O Z Sorn Ma atted right responses AB 104 78 44 44 182 	57 at I 1 y 20, ht, th R 8 6 1 1 14	Pct. .667 1893 a rew rig H 23 15 10 10 38	er, SC, H 33 t Char ht. Le 2B 2 4 3 3 6	R 17 elestor 3B 0 1 0 0 1	ER 15 n, SC, 1 at Ca HR 0 0 0 0 0	SO BI 9 died M rrolina 1 RBI 6 6 7 7 12	3 ERA 7 6.14 arch 18, 912-13. AVG .221 .192 .227 .227 .209
threw Year 1980 Alfred 1948 Year 1914 1915 1916 Ameri Nation	left. Lettered Club Kansas City I Holmes (Frii at Mt. Pleasar Club Cincinnat Cincinnat Chicago can League To	at Care Lea y A tz) Von nt, SC, 4 Lea. i N i N A otals cals	k. G 13 Kolnit 5-11, 1 Pos. 3B-O IF-Ol	978-79 1 22 zz — B 70. Ba G 0F41 F 50 24 24	 D. D. D. D. C. C	57 at I L 1 y 20, ht, th R 8 6 1 1	Pct. .667 1893 a rew rig H 23 15 10 10	er, SC, H 33 t Char ht. Le 2B 2 4 3 3	R 17 elestor 3B 0 1 0 0	ER 15 n, SC, 1 at Ca HR 0 0 0 0	SO BI 9 died M rrolina 1 RBI 6 6 7 7 12	B ERA 7 6.14 arch 18, 912-13. AVG .221 .192 .227 .227
threw Year 1980 Alfred 1948 Year 1914 1915 1916 Ameri Nation Major	left. Lettered Club Kansas City I Holmes (Fri at Mt. Pleasar Club Cincinnat Cincinnat Chicago and League Tot t League Total	at Care Lea y A tz) Von nt, SC, 2 Lea. i N i N A otals cals ls	blina 19 a. G 13 Kolnit 5-11, 1 Pos. 3B-O IF-Ol 3B	978-79 1 22 zz — B 70. Ba G 0F41 F 50 24 24 91 115	 D. D. D. D. D. W. O. C. <	57 at I 1 y 20, ht, th R 8 6 1 14 15	Pct. .667 1893 a rew rig H 23 15 10 10 38 48	er, SC, H 33 t Char ht. Le 28 2 4 3 6 9	R 17 elesto 3B 0 1 0 0 1 1	ER 15 n, SC, 1 at Ca HR 0 0 0 0 0 0 0 0 0	SO BI 9 died M rrolina 1 RBI 6 6 7 7 12 19	3 ERA 7 6.14 arch 18, 912-13. AVG .221 .192 .227 .227 .209 .212
threw Year 1980 Alfred 1948 Year 1914 1915 1916 Ameri Nation Major Christ	left. Lettered Club Kansas City I Holmes (Fri at Mt. Pleasar Club Cincinnat Chicago (can League Tot nal League Total tian Dickson	at Care Lea y A tz) Von nt, SC, 4 Lea. i N i N A otals cals ts Walker	Kolnit Kolnit 5-11, 1 Pos. 3B-O IF-O1 3B	978-79 1 22 z B 70. Ba G F 41 F 50 24 24 91 115 rn Ma	 D. D. D. D. D. W. O. Corn Ma atted rig AB 104 78 44 44 182 226 arch 28, 	57 at I L J y 20, ,ht, th R 8 6 1 1 14 15 1991	Pct. .667 1893 a rew rig H 23 15 10 10 38 48	er, SC, H 33 t Char ht. Le 28 2 4 3 6 9	R 17 elesto 3B 0 1 0 0 1 1	ER 15 n, SC, 1 at Ca HR 0 0 0 0 0 0 0 0 0	SO BI 9 died M rrolina 1 RBI 6 6 7 7 12 19	3 ERA 7 6.14 arch 18, 912-13. AVG .221 .192 .227 .227 .209 .212
threw Year 1980 Alfred 1948 Year 1914 1915 1916 Ameri Nation Major Christ throw	left. Lettered Club Kansas City I Holmes (Fri at Mt. Pleasar Club Cincinnat Cincinnat Chicago ican League Tot al League Total tian Dickson 's right. Letter	at Caro Lea y A tz) Von nt, SC, 4 Lea. i N i N A otals cals ts Walker red at C	Kolnit Kolnit 5-11, 1 Pos. 3B-O IF-O 3B	978-79 1 22 22 70. Ba 6 970. Ba 6 9741 5 50 24 24 91 115 115 rn Ma a 2010	 D. <	7 at I L 1 y 20, ht, th R 8 6 1 1 14 15 1991	Pct. .667 1893 a rew rig H 23 15 10 10 38 48 at Nor	er, SC, H 33 t Char ht. Le 2 4 3 6 9 ristow	R 17 tlesto ttered 3B 0 1 0 0 1 1 1 n, Pa	ER 15 n, SC, i at Ca HR 0 0 0 0 0 0 0 0	SO BI 9 2 died M volina 1 RBI 6 6 7 7 12 19 220. Ba	3 ERA 7 6.14 arch 18, 9 12-13. AVG .221 .192 .227 .209 .212 tts right,
threw Year 1980 Alfred 1948 Year 1914 1915 1916 Ameri Nation Major Christ throw Year	left. Lettered Club Kansas City I Holmes (Fri at Mt. Pleasar Club Cincinnat Chicago Can League Total tan Dickson 's right. Letter Club	at Caro Lea y A tz) Von nt, SC, 4 Lea. i N i N A otals als ts Walker red at C Lea.	Kolnit Kolnit 5-11, 1 Pos. 3B-O IF-Ol 3B 6 - Bo Carolina Pos.	978-79 1 22 22 70. Ba 6 70. Ba 6 70. Ba 6 70. Ba 70. Ba 9 70. Ba 9 70. Ba 9 70. Ba 70.	 D. D	7 at I L 1 y 20, ht, th R 8 6 1 1 14 15 1991 R	ancast Pct. .667 1893 a rew rig H 23 15 10 10 38 48 at Nor H	er, SC, H 33 t Char ht. Le 2 4 3 6 9 ristown 2B	R 17 (lesto) tterec 3B 0 1 0 0 1 1 1 n, Pa. 3B	ER 15 n, SC, i at Ca HR 0 0 0 0 0 0 0 0 0 0 0 0 0 0 0 0 0 0	SO BI 9 2 died M rrolina 1 6 6 7 7 12 19 220. Ba RBI	3 ERA 7 6.14 arch 18, 9 12-13. AVG .221 .192 .227 .209 .212 uts right, AVG
threw Year 1980 Alfred 1948 Year 1914 1915 1916 Ameri Nation Major Christ throw	left. Lettered Club Kansas City I Holmes (Fri at Mt. Pleasar Club Cincinnat Cincinnat Chicago ican League Tot al League Total tian Dickson 's right. Letter	at Caro Lea y A tz) Von nt, SC, 4 Lea. i N i N A otals als ts Walker red at C Lea.	Kolnit Kolnit 5-11, 1 Pos. 3B-O IF-O 3B	978-79 1 22 22 70. Ba 6 970. Ba 6 9741 5 50 24 24 91 115 115 rn Ma a 2010	 D. <	7 at I L 1 y 20, ht, th R 8 6 1 1 14 15 1991	Pct. .667 1893 a rew rig H 23 15 10 10 38 48 at Nor	er, SC, H 33 t Char ht. Le 2 4 3 6 9 ristow	R 17 tlesto ttered 3B 0 1 0 0 1 1 1 n, Pa	ER 15 n, SC, i at Ca HR 0 0 0 0 0 0 0 0	SO BI 9 2 died M volina 1 RBI 6 6 7 7 12 19 220. Ba	3 ERA 7 6.14 arch 18, 9 12-13. AVG .221 .192 .227 .209 .212 tts right,
threw Year 1980 Alfred 1948 Year 1914 1915 1916 Ameri Nation Major Christ throw Year	left. Lettered Club Kansas City I Holmes (Fri at Mt. Pleasar Club Cincinnat Chicago Can League Total tan Dickson 's right. Letter Club	at Caro Lea y A tz) Von nt, SC, 2 Lea. i N i N A otals tals ts Walker red at C Lea. A	Kolnit Kolnit 5-11, 1 Pos. 3B-O IF-Ol 3B 6 - Bo Carolina Pos.	978-79 1 22 22 70. Ba 6 70. Ba 6 70. Ba 6 70. Ba 70. Ba 9 70. Ba 9 70. Ba 9 70. Ba 70.	 D. D	7 at I L 1 y 20, ht, th R 8 6 1 1 14 15 1991 R	ancast Pct. .667 1893 a rew rig H 23 15 10 10 38 48 at Nor H	er, SC, H 33 t Char ht. Le 2 4 3 6 9 ristown 2B	R 17 (lesto) tterec 3B 0 1 0 0 1 1 1 n, Pa. 3B	ER 15 n, SC, i at Ca HR 0 0 0 0 0 0 0 0 0 0 0 0 0 0 0 0 0 0	SO BI 9 2 died M rrolina 1 6 6 7 7 12 19 220. Ba RBI	3 ERA 7 6.14 arch 18, 9 12-13. AVG .221 .192 .227 .209 .212 uts right, AVG
threw Year 1980 Alfred 1948 Year 1914 1915 1916 Ameri Nation Major Chriss throw Year 2014 2015	left. Lettered Club Kansas City I Holmes (Fri at Mt. Pleasar Club Cincinnat Cincinnat Chicago (can League Total tian Dickson s right. Letter Club Baltimore Baltimore	at Caro Lea y A tz) Von nt, SC, 4 Lea. i N i N A otals als s Walker red at C Lea. A A	blina 1 a. G 13 Kolnit 5-11, 1 Pos. 3B-O IF-Ol 3B Carolina Pos. 1B 1B	978-79 1 22 z — B 70. Ba G F 41 F 50 24 91 115 rn Ma a 2010 G 6 7	 D. D	7 at I L 1 y 20, ht, th R 8 6 1 1 14 15 1991 R 1 0	ancast Pct. .667 1893 a rew rig 15 10 38 48 at Nor H 3 1	er, SC, H 33 t Char ht. Le 2 4 3 6 9 ristown 2B 1 0	R 17 desto 3B 0 1 0 0 1 1 1 n, Pa. 3B 0 0	ER 15 n, SC, 1 at Ca HR 0 0 0 0 0 0 0 0 0 0 0 0 0 0 0 0 0 0	SO BI 9 7 died M urolina 1 6 6 7 7 12 19 220. Ba RBI 1 0	B ERA 7 6.14 arch 18, 912-13. AVG .221 .192 .227 .209 .212 ats right, AVG .167 .111
threw Year 1980 Alfred 1948 : Year 1914 1915 1916 Ameri Nation Major Christ throw Year 2014 2015 2017	left. Lettered Club Kansas City I Holmes (Fri at Mt. Pleasar Club Cincinnat Cincinnat Chicago (can League Total tian Dickson 's right. Letter Club Baltimore Baltimore Arizona	at Caro Lea y A tz) Von nt, SC, 5 Lea. i N i N A otals als ts Walker red at C Lea. A A N	blina 1 a. G 13 Kolnit 5-11, 1 Pos. 3B-O IF-Ol 3B 5 6 6 6 6 6 6 7 8 8 8 8 9 9 9 9 9 9 9 9	978-79 1 22 zz — B 70. Ba G F 41 F 50 24 24 91 115 rn Maa a 2010 G 6 7 11	 D. <	7 at I L 1 y 20, ht, th R 8 6 1 1 14 15 1991 R 1 0 2	Ancast Pct. .667 1893 a rew rig H 23 15 10 10 38 48 at Nor H 3 1 3	er, SC, H 33 t Char ht. Le 2B 2 4 3 6 9 y ristown 2B 1 0 1	R 17 Hesto tterec 3B 0 1 0 0 1 1 1 n, Pa. 3B 0 0 0	ER 15 n, SC, 1 at Ca HR 0 0 0 0 0 0 0 0 0 0 0 0 0 0 0 0 0 0	SO BI 9 7 died M urolina 1 6 6 7 7 12 19 220. Ba RBI 1 0 2	3 ERA 7 6.14 arch 18, 912-13. AVG .221 .192 .227 .209 .212 .212 .213 .213 .214 .214 .250
threw Year 1980 Alfred 1948 Year 1914 1915 1916 Ameri Nation Major Christ throw Year 2014 2015 2017 2018	left. Lettered Club Kansas City Holmes (Fri at Mt. Pleasar Club Cincinnat Cincinnat Chicago ican League Total tan Dickson rs right. Letter Club Baltimore Baltimore Arizona Arizona	at Caro Lea y A tz) Von nt, SC, 5 Lea. i N i N A otals als b Walker red at C Lea. A A N N	Kolnit Kolnit 5-11, 1 Pos. 3B-O IF-Ol 3B C — Bo Carolina Pos. 1B 1B 1B 1B	978-79 22 22 70. Ba G G FF41 F50 24 24 91 115 rn Ma a 2010 G G 6 7 11 37	 D. D. D. D. D. D. D. D. Control Mathematical ring AB 104 78 44 44 182 226 rch 28, -11-12. AB 18 9 12 49 	7 at I L 1 y 20, ht, th R 8 6 1 1 14 15 1991 R 1 0 2 6	ancast Pct667 1893 a rew rig 15 10 10 38 48 48 at Nor H 3 1 3 8	er, SC, H 33 t Char ht. Le 2B 2 4 3 6 9 vristown 2B 1 0 1 2	R 17 Iesto 3B 0 1 0 0 1 1 1 n, Pa. 3B 0 0 0 0 0 0	ER 15 n, SC, i at Ca HR 0 0 0 0 0 0 0 0 0 0 0 0 0 0 0 0 0 0	SO BI 9 2 died M rrolina 1 RBI 6 6 7 7 12 19 220. Ba RBI 1 0 2 6	B ERA 7 6.14 arch 18, 912-13. AVG .221 .192 .227 .227 .209 .212 ats right, AVG .163
threw Year 1980 Alfred 1948 Year 1914 1915 1916 Ameri Nation Major Christ throw Year 2014 2015 2017 2018 2019	left. Lettered Club Kansas City I Holmes (Fri at Mt. Pleasar Club Cincinnat Chicago acan League Total tian Dickson ts right. Letter Club Baltimore Baltimore Arizona Arizona	at Care Lee y A tz) Von nt, SC, 5 Lea. i N A tals tals ts Walker red at C Lea. A A N N N	blina 1: . G 13 Kolnită 5-11, 1: Pos. 3B-O IF-OI 3B ·Bo carolina Pos. 1B 1B 1B 1B 1B	978-79 1 22 12 22 22 24 24 91 115 rn Ma a 2010 G 6 7 11 37 152	 D. <	7 at I L 1 y 20, ht, th R 8 6 1 1 14 15 1991 R 1 0 2 6 86	ancast Pct667 1893 a rew rig m H 23 15 10 10 38 48 at Nor H 3 1 3 8 8 137	er, SC, H 33 t Char ht. Le 28 4 3 3 6 9 y ristown 2B 1 0 1 2 26	R 17 (lesto) tteree 3B 0 1 0 0 1 1 n , Pa 3B 0 0 0 0 1	ER 15 n, SC, i at Ca HR 0 0 0 0 0 0 0 0 0 0 0 0 0 0 0 0 0 0	SO BI 9 7 died M urolina 1 6 6 7 7 12 19 220. Ba RBI 1 0 2 6 73	3 ERA 7 6.14 arch 18, 912-13. AVG .221 .192 .227 .207 .212 .212 .312 .315 .316 .167 .111 .250
threw Year 1980 Alfred 1948 Year 1915 1916 Ameri Nation Major Christ throw Year 2014 2015 2017 2018 2019 2020	left. Lettered Club Kansas City I Holmes (Fri at Mt. Pleasar Club Cincinnat Chicago and League Tot t League Total tian Dickson s right. Letter Baltimore Arizona Arizona Arizona Arizona	at Care Lee y A tz) Von nt, SC, 5 Lea. i N A stals sals b Walker Lea. A A N N N N	blina 1: a. G 13 Kolniti 5-11, 1 Pos. 3B-O IF-OI 3B C B C B C B C B B B B B B B B	978-79 1 22 12 12 12 12 12 12 12 12	 D. D. D. D. D. D. Corn Ma atted rig AB 104 78 44 44 182 226 rch 28, -11-12. AB 18 9 12 49 529 218 	7 at I L 1 y 20, ,ht, th R 8 6 1 1 14 15 1991 R 1 0 2 6 86 35	ancast Pct. .667 1893 a rew rig H 23 15 10 10 10 38 48 at Nor H 3 1 3 8 8 137 59	er, SC, H 33 t Char ht. Le 2B 1 0 1 2 2 6 18	R 17 (lesto) ttterec 3B 0 1 1 0 0 1 1 1 3 B 0 0 0 0 1 1	ER 15 n, SC, 1 at Ca HR 0 0 0 0 0 0 0 0 0 0 0 0 0 0 0 0 0 0	SO BI 9 2 died M urolina 1 RBI 6 6 7 7 12 19 220. Ba RBI 1 0 2 6 6 73 34	3 ERA 7 6.14 arch 18, 912-13. AVG .221 .227 .209 .212 tts right, AVG .167 .111 .250 .163 .259 .259
threw Year 1980 Alfred 1948 Year 1914 1915 1916 Ameri Nation Major Christ throw Year 2014 2015 2017 2018 2019 2020 2021	left. Lettered Club Kansas City I Holmes (Fri at Mt. Pleasar Club Cincinnat Chicago acan League Total tian Dickson ts right. Letter Club Baltimore Baltimore Arizona Arizona	at Care Lee y A tz) Von nt, SC, 5 Lea. i N A tals tals s Walker reed at C Lea. A N N N N	blina 1: . G . I3 Kolniti 5-11, 1 Pos. 3B-00 IF-01 3B Carolina Pos. 1B 1B 1B 1B 1B 1B 1B 1B 1B	978-79 1 22 1 22 1 22 1 22 1 22 1 22 1 22 1 22 1 22 1 22 1 22 1 22 1 22 1 22 1 22 1 22 24 24 24 91 115 15 15 15 15 15 15 15 15	 D. <	7 at I L 1 y 20, ht, th R 8 6 1 1 14 15 1991 R 1 0 2 6 86	ancast Pct. .667 1893 a a rew rigg H 23 15 10 0 38 48 at Nor H 3 1 3 8 137 59 98	er, SC, H 33 t Char ht. Le 2 4 3 3 6 9 ristown 2 B 1 0 1 2 2 6 18 23	R 17 desto: tterec 3B 0 0 0 1 1 1 B 0 0 0 0 1 1 1 1	ER 15 n, SC, i at Ca HR 0 0 0 0 0 0 0 0 0 0 0 0 0 0 0 0 0 0	SO BI 9 2 died M rolina 1 RBI 6 6 7 7 12 19 220. Ba RBI 1 0 2 6 6 7 7 34 46	3 ERA 7 6.14 arch 18, 912-13. AVG .221 .227 .209 .212 ats right, AVG .167 .111 .250 .163 .259 .224
threw Year 1980 Alfred 1948 Year 1915 1916 Ameri Nation Major Christ throw Year 2014 2015 2017 2018 2019 2020	left. Lettered Club Kansas City I Holmes (Fri at Mt. Pleasar Club Cincinnat Chicago and League Tot t League Total tian Dickson s right. Letter Baltimore Arizona Arizona Arizona Arizona	at Care Lee y A tz) Von nt, SC, 5 Lea. i N A stals sals b Walker Lea. A A N N N N	blina 1: a. G 13 Kolniti 5-11, 1 Pos. 3B-O IF-OI 3B C B C B C B C B B B B B B B B	978-79 1 22 12 12 12 12 12 12 12 12	 D. D. D. D. D. D. Corn Ma atted rig AB 104 78 44 44 182 226 rch 28, -11-12. AB 18 9 12 49 529 218 	7 at I L 1 y 20, ,ht, th R 8 6 1 1 14 15 1991 R 1 0 2 6 86 35	ancast Pct. .667 1893 a rew rig H 23 15 10 10 10 38 48 at Nor H 3 1 3 8 8 137 59	er, SC, H 33 t Char ht. Le 2B 1 0 1 2 2 6 18	R 17 (lesto) ttterec 3B 0 1 1 0 0 1 1 1 3 B 0 0 0 0 1 1	ER 15 n, SC, 1 at Ca HR 0 0 0 0 0 0 0 0 0 0 0 0 0 0 0 0 0 0	SO BI 9 2 died M urolina 1 RBI 6 6 7 7 12 19 220. Ba RBI 1 0 2 6 6 73 34	3 ERA 7 6.14 arch 18, 912-13. AVG .221 .227 .209 .212 tts right, AVG .167 .111 .250 .163 .259 .259
threw Year 1980 Alfred 1948 Year 1914 1915 1916 Ameri Nation Major Christ throw Year 2014 2015 2017 2018 2019 2020	Ieft. Lettered Club Kansas City Holmes (Fri at Mt. Pleasar Club Cincinnat Chicago (can League Total tian Dickson 's right. Letter Club Baltimore Baltimore Arizona Arizona Arizona Arizona Arizona	at Care Lee y A tz) Von nt, SC, 5 Lea. i N A tals ls Walker red at C Lea. A N N N N N N	blina 1: . G 13 Kolniti 5-11, 1 Pos. 3B-00 IF-01 3B C—Bo carolina Pos. 1B 1B 1B 1B 1B 1B 1B 1B 1B 1B	978-79 1 22 1 22 1 22 1 24 1 1 5 1 1 24 91 1 1 5 1 1 5 1 1 5 7 1 1 5 1 5 7 1 1 5 5 7 1 1 5 5 5 7 1 1 5 5 5 7 1 1 5 1 5 5 7 1 1 5 1 5 5 5 7 1 1 5 1 5 5 7 1 1 5 1 5 5 7 1 1 5 1 5 7 1 1 5 1 5 7 5 7 1 1 5 1 5 7 5 7 1 1 5 1 5 7 5 7 1 1 5 1 5 7 1 1 5 1 5 7 1 1 5 1 5 7 1 1 5 1 5 7 1 1 5 1 5 7 1 1 5 1 1 5 1 5 1 1 5 1 5 1 5 1 5 1 5 1 5 1 5 1 5 1 5 1 5 1 5 1 5 1 5 1 5 1 5 1 1 5 1 5 1 1 1 5 1 5 1 1 5 1 5 1 1 1 1 1 5 1 5 1 5 1 5 1 5 1 5 1 5 1 1 1 1 5 1 1 1 1 1 1 1 1 1 1 1 1 1	 D. <	7 at I L 1 y 20, ht, th R 8 6 1 1 14 15 1991 R 1 0 2 6 6 86 35 55	ancast Pct. .667 1893 a a rew rigg H 23 15 10 0 38 48 at Nor H 3 1 3 8 137 59 98	er, SC, H 33 t Char ht. Le 2 4 3 3 6 9 ristown 2 B 1 0 1 2 2 6 18 23	R 17 desto: tterec 3B 0 0 0 1 1 1 B 0 0 0 0 1 1 1 1	ER 15 n, SC, 1 at Ca 0 0 0 0 0 0 0 0 0 0 0 0 0 0 0 0 0 0 0	SO BI 9 2 died M rolina 1 RBI 6 6 7 7 12 19 220. Ba RBI 1 0 2 6 6 7 7 34 46	3 ERA 7 6.14 arch 18, 912-13. AVG .221 .227 .209 .212 ats right, AVG .167 .111 .250 .163 .259 .224
threw Year 1980 Alfred 1948 : Year 1914 1915 1916 Ameri Nation Major Christ throw Year 2014 2015 2017 2018 2019 2020 2021 2022 Major	Ieff. Lettered Club Kansas City Holmes (Fri at Mt. Pleasar Club Cincinnat Chicago ican League Total tian Dickson 's right. Letter Club Baltimore Baltimore Baltimore Arizona Arizona Arizona Arizona Arizona Arizona Arizona	at Care Lee y A tz) Von tt, SC, 5 Lea. i N A tals ls Walker red at C Ra N N N N N N N N N N N N N	blina 1: . G 13 Kolniti 5-11, 1 Pos. 3B-00 IF-01 3B C—Bo carolina Pos. 1B 1B 1B 1B 1B 1B 1B 1B 1B 1B	978-79 1 22 1 22 1 22 1 24 1 1 5 1 1 24 91 1 1 5 1 1 5 1 1 5 7 1 1 5 1 5 7 1 1 5 5 7 1 1 5 5 5 7 1 1 5 5 5 7 1 1 5 1 5 5 7 1 1 5 1 5 5 5 7 1 1 5 1 5 5 7 1 1 5 1 5 5 7 1 1 5 1 5 7 1 1 5 1 5 7 5 7 1 1 5 1 5 7 5 7 1 1 5 1 5 7 5 7 1 1 5 1 5 7 1 1 5 1 5 7 1 1 5 1 5 7 1 1 5 1 5 7 1 1 5 1 5 7 1 1 5 1 1 5 1 5 1 1 5 1 5 1 5 1 5 1 5 1 5 1 5 1 5 1 5 1 5 1 5 1 5 1 5 1 5 1 5 1 1 5 1 5 1 1 1 5 1 5 1 1 5 1 5 1 1 1 1 1 5 1 5 1 5 1 5 1 5 1 5 1 5 1 1 1 1 5 1 1 1 1 1 1 1 1 1 1 1 1 1	 D. <	7 at I L 1 y 20, ht, th R 8 6 1 1 1 4 15 1991 R 1 0 2 6 6 86 35 55 84	ancast Pct. .667 1893 a a rew rigg H 23 15 10 10 38 48 at Nor H 3 1 3 8 137 59 98 141	er, SC, H 33 t Char bt. Le 2 4 3 3 6 9 ristown 2B 1 0 1 2 26 18 23 25	R 17 desto: tterec 3B 0 0 1 1 1 1 3 3 B 0 0 0 0 0 1 1 1 1 2	ER 15 n, SC, i at Ca HR 0 0 0 0 0 0 0 0 0 0 0 0 0 0 0 0 0 0	SO BI 9 died M rrolina 1 RBI 6 6 7 7 12 19 220. Ba RBI 1 0 2 6 73 34 46 94	B ERA 7 6.14 arch 18, 912-13. AVG .221 .192 .227 .209 .212 ats right, AVG .167 .111 .250 .163 .259 .259 .244 .242
threw Year 1980 Alfred 1948 : Year 1914 1915 1916 Ameri Nation Major Christ throw Year 2014 2015 2017 2018 2019 2020 2021 2022 Major	Ieft. Lettered Club Kansas City I Holmes (Fri at Mt. Pleasar Club Cincinnat Chicago an League Total tian Dickson rs right. Letter Baltimore Baltimore Baltimore Arizona Arizona Arizona Arizona Arizona Arizona	at Care Lee y A tz) Von tt, SC, 5 Lea. i N A tals ls Walker red at C Ra N N N N N N N N N N N N N	blina 1: . G 13 Kolniti 5-11, 1 Pos. 3B-00 IF-01 3B C—Bo carolina Pos. 1B 1B 1B 1B 1B 1B 1B 1B 1B 1B	978-79 1 22 1 22 1 22 1 24 1 1 5 1 1 24 91 1 1 5 1 1 5 1 1 5 7 1 1 5 1 5 7 1 1 5 5 7 1 1 5 5 5 7 1 1 5 5 5 7 1 1 5 1 5 5 7 1 1 5 1 5 5 5 7 1 1 5 1 5 5 7 1 1 5 1 5 5 7 1 1 5 1 5 7 1 1 5 1 5 7 5 7 1 1 5 1 5 7 5 7 1 1 5 1 5 7 5 7 1 1 5 1 5 7 1 1 5 1 5 7 1 1 5 1 5 7 1 1 5 1 5 7 1 1 5 1 5 7 1 1 5 1 1 5 1 5 1 1 5 1 5 1 5 1 5 1 5 1 5 1 5 1 5 1 5 1 5 1 5 1 5 1 5 1 5 1 5 1 1 5 1 5 1 1 1 5 1 5 1 1 5 1 5 1 1 1 1 1 5 1 5 1 5 1 5 1 5 1 5 1 5 1 1 1 1 5 1 1 1 1 1 1 1 1 1 1 1 1 1	 D. <	7 at I L 1 y 20, ht, th R 8 6 1 1 1 4 15 1991 R 1 0 2 6 6 86 35 55 84	ancast Pct. .667 1893 a a rew rigg H 23 15 10 10 38 48 at Nor H 3 1 3 8 137 59 98 141	er, SC, H 33 t Char bt. Le 2 4 3 3 6 9 ristown 2B 1 0 1 2 26 18 23 25	R 17 desto: tterec 3B 0 0 1 1 1 1 3 3 B 0 0 0 0 0 1 1 1 1 2	ER 15 n, SC, i at Ca HR 0 0 0 0 0 0 0 0 0 0 0 0 0 0 0 0 0 0	SO BI 9 died M rrolina 1 RBI 6 6 7 7 12 19 220. Ba RBI 1 0 2 6 73 34 46 94	B ERA 7 6.14 arch 18, 912-13. AVG .221 .192 .227 .209 .212 ats right, AVG .167 .111 .250 .163 .259 .259 .244 .242
threw Year 1980 Alfred 1948 : Year 1915 1916 Ameri Nation Major Christ throw Year 2014 2015 2017 2018 2019 2020 2021 2022 Major Divisi	Ieft. Lettered Club Kansas City I Holmes (Fri at Mt. Pleasar Club Cincinnat Cincinnat Cincinnat Chicago Cian League Total tian Dickson s right. Letter Baltimore Arizona Arizona Arizona Arizona Arizona Arizona Arizona	at Care Lee y A tz) Von nt, SC, 9 Lea. i N i N A otals s Walker red at C Lea. A A N N N N N N N N N N N N N N N N N	blina 1: G 13 Kolnitt 5-11, 1 Pos. 3B-O 3B-O 3B-O 3B-O 3B-O 3B-O 1B-O 3B 1B-O 1B 1B 1B 1B 1B 1B 1B	978-79 1 22 z — E 70. Ba G F 510 24 24 91 115 rn Ma a 2010 G 6 7 11 37 152 57 115 160 545	 D. D. D. D. D. D. D. Corn Ma atted rig AB 104 78 44 44 182 226 rch 28, -11-12. AB 18 9 12 29 218 401 583 1819 	7 at I L 1 y 20, ht, th R 8 6 1 1 14 15 1991 R 1 0 2 6 86 35 55 84 269	ancast Pct .667 1893 a rew rig H 23 15 10 10 38 48 at Nor H 3 1 3 8 137 59 98 141 450	er, SC, H 33 t Char ht. Le 2 4 3 3 6 9 ristown 2B 1 0 1 2 26 18 23 25 96	R 17 destoo ttereed 3 B 0 1 1 1 B 0 0 0 0 0 1 1 1 1 2 5	ER 15 n, SC, i at Ca HR 0 0 0 0 0 0 0 0 0 0 0 0 0 0 0 0 0 0	SO BI 9 7 died M urolina 1 6 6 7 7 12 19 220. Ba RBI 1 0 2 6 7 3 4 4 6 7 3 4 4 6 9 4 256	3 ERA 7 6.14 arch 18, 912-13. AVG .221 .227 .209 .212 ats right, AVG .167 .111 .250 .163 .259 .259 .244 .242 .247
threw Year 1980 Alfred 1948 Year 1914 1915 1916 Ameri Nation Major Christ throw Year 2014 2015 2017 2018 2019 2020 2021 2022 Major Divisi 2017	Ieft. Lettered Club Kansas City Holmes (Fri at Mt. Pleasar Club Cincinnat Chicago Can League Total League Total tian Dickson 's right. Letter Club Baltimore Baltimore Baltimore Arizona Arizona Arizona Arizona Arizona Chicague Total Club	at Care Lee y A tz) Von nt, SC, 5 Lea. i N A tals ls Walker red at C Lea. A N N N N N N N S ords N	blina 1: . G 13 Kolniti 5-11, 1: Pos. 3B-00 IF-01 3B 0 arolina Pos. 3B 1B 1B 1B 1B 1B 1B 1B 1B 1B 1B 1B 1B 1B 1B 1B 1B 1B 1B 1B 1B 1B 1B 1B 1B 1B 1B 1B 1B 1B 1B 1B 1B 1B 1B 1B 1B 1B 1B 1B 1B 1B 1B 1B 1B 1B 1B 1B 1B 1B 1B 1B 1B 1B 1B 1B 1B 1B 1B 1B 1B 1B 1B 1B 1B 1B 1B 1B 1B 1B 1B 1B 1B 1B 1B 1B 1B 1B 1B 1B 1B 1B 1B 1B 1B 1B 1B 1B 1B 1B 1B 1B 1B 1B 1B 1B 1B 1B 1B 1B 1B 1B 1B 1B 1B 1B 1B 1B 1B 1B 1B 1B 1B 1B 1B 1B 1B 1B 1B 1B 1B 1B 1B 1B 1B 1B 1B 1B 1B 1B 1B 1B 1B 1B 1B 1B 1B 1B 1B 1B 1B 1B 1B 1B 1B 1B 1B 1B 1B 1B 1B 1B 1B 1B 1B 1B 1B 1B 1B 1B 1B 1B 1B 1B 1B 1B 1B 1B 1B 1B 1B 1B 1B 1B 1B 1B 1B 1B 1B 1B 1B 1B 1B 1B 1B 1B 1B 1B 1B 1B 1B 1B 1B 1B 1B 1B 1B 1B 1B 1B 1B 1B 1B 1B 1B 1B 1B 1B 1B 1B 1B 1B 1B 1B 1B 1B 1B 1B 1B 1B 1B 1B 1B 1B 1B 1B 1B 1B 1B 1B 1B 1B 1B 1B 1B 1B 1B 1B 1B 1B 1B 1B 1B 1B 1B 1B 1B 1B 1B 1B 1B 1B 1B 1B 1B 1B 1B 1B 1B 1B 1B 1B 1B 1B 1B 1B 1B 1B 1B 1B 1B 1B 1B 1B 1B 1B 1B 1B 1B 1B 1B 1B 1B 1B 1B 1B 1B 1B 1B 1B 1B 1B 1B 1B 1B 1B 1B 1B 1B 1B 1B 1B 1B 1B 1B 1B 1B 1B 1B 1B 1B 1B 1B 1B 1B 1B 1B 1B 1B 1B 1B 1B 1B 1B 1	978-79 1 22 12 22 12 12 12 12 12 12	 D. (P) W. (D) 2 (D) 3 (D) 4 <li< td=""><td>7 at I L 1 y 20, ht, th R 8 6 1 1 4 15 1991 R 1 0 2 6 86 355 55 84 269 0</td><td>ancast Pct. .667 1893 a a rew rigg H 23 15 10 10 38 48 at Nor H 3 1 3 8 137 59 98 141 450 1</td><td>er, SC, H 33 t Char bt. Le 2 4 3 6 9 ristown 2B 1 0 1 2 26 18 23 25 96 0</td><td>R 17 desto tterect 3B 0 1 0 0 1 1 3B 0 0 0 0 0 1 1 3B 0 0 1 1 3B 0 1 1 1 3 3 6 1 1 1 1 1 1 1 1</td><td>ER 15 n, SC, i at Ca HR 0 0 0 0 0 0 0 0 0 0 0 0 0 0 0 0 0 0</td><td>SO BI 9 3 died M rolina 1 RBI 6 6 7 7 12 19 220. Ba 8 RBI 1 0 2 6 6 7 3 4 4 6 9 4 256 0</td><td>3 ERA 7 6.14 arch 18, 912-13. AVG .221 .227 .209 .212 ats right, 107 .111 .250 .163 .259 .244 .242 .247 1.000</td></li<>	7 at I L 1 y 20, ht, th R 8 6 1 1 4 15 1991 R 1 0 2 6 86 355 55 84 269 0	ancast Pct. .667 1893 a a rew rigg H 23 15 10 10 38 48 at Nor H 3 1 3 8 137 59 98 141 450 1	er, SC, H 33 t Char bt. Le 2 4 3 6 9 ristown 2B 1 0 1 2 26 18 23 25 96 0	R 17 desto tterect 3B 0 1 0 0 1 1 3B 0 0 0 0 0 1 1 3B 0 0 1 1 3B 0 1 1 1 3 3 6 1 1 1 1 1 1 1 1	ER 15 n, SC, i at Ca HR 0 0 0 0 0 0 0 0 0 0 0 0 0 0 0 0 0 0	SO BI 9 3 died M rolina 1 RBI 6 6 7 7 12 19 220. Ba 8 RBI 1 0 2 6 6 7 3 4 4 6 9 4 256 0	3 ERA 7 6.14 arch 18, 912-13. AVG .221 .227 .209 .212 ats right, 107 .111 .250 .163 .259 .244 .242 .247 1.000
threw Year 1980 Alfred 1948 : Year 1914 1915 1916 Ameri Nation Major Christ throw Year 2014 2015 2017 2020 2021 2022 Major Divisi 2017 Jon T	Ieft. Lettered Club Kansas City I Holmes (Fri at Mt. Pleasar Club Cincinnat Chicago ican League Total tian Dickson re League Total tian Dickson rs right. Letter Baltimore Baltimore Baltimore Baltimore Arizona Arizo	at Care Lee y A tz) Von tt, SC, 2 Lea. i N A A tals Is Walker red at C Ra N N N N N N N N N N N N N	blina 1: G 13 Kolniti 5-11, 1 Pos. 3B-O 3B 1F-Ol 3B 1B 1B 1B 1B 1B 1B 1B 1B 1B 1	978-79 1 222 tz — B G F 510 24 24 24 911 115 Trn Maa a 2010 G 6 7 111 377 152 577 115 160 545 2 1990	 D. (P) W. (D) 2 (D) 3 (D) 4 <li< td=""><td>7 at I L 1 y 20, ht, th R 8 6 1 1 4 15 1991 R 1 0 2 6 86 355 55 84 269 0</td><td>ancast Pct. .667 1893 a a rew rigg H 23 15 10 10 38 48 at Nor H 3 1 3 8 137 59 98 141 450 1</td><td>er, SC, H 33 t Char bt. Le 2 4 3 6 9 ristown 2B 1 0 1 2 26 18 23 25 96 0</td><td>R 17 desto tterect 3B 0 1 0 0 1 1 3B 0 0 0 0 0 1 1 3B 0 0 1 1 3B 0 1 1 1 3 3 6 1 1 1 1 1 1 1 1</td><td>ER 15 n, SC, i at Ca HR 0 0 0 0 0 0 0 0 0 0 0 0 0 0 0 0 0 0</td><td>SO BI 9 3 died M rolina 1 RBI 6 6 7 7 12 19 220. Ba 8 RBI 1 0 2 6 6 7 3 4 4 6 9 4 256 0</td><td>3 ERA 7 6.14 arch 18, 912-13. AVG .221 .227 .209 .212 ats right, 107 .111 .250 .163 .259 .244 .242 .247 1.000</td></li<>	7 at I L 1 y 20, ht, th R 8 6 1 1 4 15 1991 R 1 0 2 6 86 355 55 84 269 0	ancast Pct. .667 1893 a a rew rigg H 23 15 10 10 38 48 at Nor H 3 1 3 8 137 59 98 141 450 1	er, SC, H 33 t Char bt. Le 2 4 3 6 9 ristown 2B 1 0 1 2 26 18 23 25 96 0	R 17 desto tterect 3B 0 1 0 0 1 1 3B 0 0 0 0 0 1 1 3B 0 0 1 1 3B 0 1 1 1 3 3 6 1 1 1 1 1 1 1 1	ER 15 n, SC, i at Ca HR 0 0 0 0 0 0 0 0 0 0 0 0 0 0 0 0 0 0	SO BI 9 3 died M rolina 1 RBI 6 6 7 7 12 19 220. Ba 8 RBI 1 0 2 6 6 7 3 4 4 6 9 4 256 0	3 ERA 7 6.14 arch 18, 912-13. AVG .221 .227 .209 .212 ats right, 107 .111 .250 .163 .259 .244 .242 .247 1.000
threw Year 1980 Alfred 1948 : Year 1914 1915 1916 Ameri Najor Major Christ throw Year 2014 2015 2017 2018 2019 2020 2021 2022 2021 2022 2021 2022 2017 2017	left. Lettered Club Kansas City I Holmes (Fri at Mt. Pleasar Club Cincinnat Cincinnat Chicago ican League Tota tan League Tota tian Dickson rs right. Letter Baltimore Arizona	at Care Lee y A tz) Von tt, SC, 4 Lea. i N i N tals walker red at C Lea. A N N N N N N N N N N S ords N Born J a 2010-	blina 1: G 13 Kolnitt 5-11, 1: Pos. 3B-O 3B-	978-79 1 222 tz — B G F 50 24 24 91 115 F 50 24 24 91 115 G G 6 7 115 57 115 160 545 2 19900 -13.	D. W IP W IP W .0 2 Gorn Ma atted rig AB 104 104 78 44 44 182 226 rch 28, -11-12. AB 18 9 12 49 529 218 401 583 1819 1 at Nasse	7 at I L 1 y 20, ht, th R 6 1 1 14 15 1991 R 1 0 2 6 86 35 55 84 269 0 awdox	ancast Pct667 1893 a a rew rigg H 23 15 10 10 38 48 at Nor H 3 8 137 59 98 137 59 98 141 450 1 450	er, SC, H 33 t Char ht. Le 2 4 3 6 9 ristown 2B 1 0 1 2 26 18 23 25 96 0 6-5, 23	R 17 desto 3B 0 1 0 0 0 1 1 1 3B 0 0 0 0 1 1 1 2 5 0 30. Ba	ER 15 n, SC, 1 at Ca HR 0 0 0 0 0 0 0 0 0 0 0 0 0	SO BI 9 7 died M urolina 1 6 6 7 12 19 220. Ba 7 220. Ba 8 RBI 1 0 2 6 7 3 4 4 6 7 3 4 4 6 9 4 256 0 0 cight, th	3 ERA 7 6.14 arch 18, 912-13. AVG .221 .227 .209 .212 ats right, AVG .167 .111 .259 .259 .259 .244 .242 .247 1.000 rew left.
threw Year 1980 Alfred 1948 Year 1915 1916 Ameri Nation Major Christ throw Year 2014 2015 2017 2018 2020 2021 2022 Major Divisi 2017 Jon Ty Letter Year	Ieft. Lettered Club Kansas City I Holmes (Fri at Mt. Pleasar Club Cincinnat Cincinnat Chicago (can League Total tian Dickson s right. Letter Baltimore Baltimore Baltimore Arizona Arizona Arizona Arizona Arizona Arizona Viziona S right. Catter Club	at Care Lee y A tz) Von tt, SC, ⁴ i N A atals sals Walker Rea. A N N N N N N N N N N N N N	blina 1: G 13 Kolnitt 5-11, 1 Pos. B B B B B B B B B B B B B	978-79 1 22 tz — B G F41 F50 24 24 91 115 rn Ma a 2010 G 6 7 11 152 57 115 160 545 2 19900 -13.	 D. D. D. D. D. D. Corn Ma atted rig AB 104 78 44 44 42 226 rch 28, -11-12. AB 18 9 12 49 529 218 401 583 1819 1 at Nassa D. D.	7 at I L 1 y 20, ht, th R 8 6 1 1 14 15 1991 R 1 0 2 6 86 355 55 84 269 0 awdo: L	ancast Pct	er, SC, H 33 t Char ht. Le 2 4 3 6 9 ristown 2B 1 0 1 2 26 18 23 25 96 0 6-5, 23 H	R 17 desto 3B 0 1 0 0 1 1 1 1 3B 0 0 0 0 1 1 1 2 5 0 30. B 3 R	ER 15 n, SC, 1 at Ca HR 0 0 0 0 0 0 0 0 0 0 0 0 0	SO BI 9 200 Ba 10 200 Ba 220. Ba RBI 1 0 2 20. Ba RBI 1 0 2 2 6 6 73 34 46 94 256 0 0 cight, th	3 ERA 7 6.14 arch 18, 912-13. AVG .221 .227 .227 .209 .212 tts right, AVG .167 .111 .250 .163 .259 .259 .259 .244 .242 .247 1.000 rew left. 3 ERA
threw Year 1980 Alfred 1948 Year 1915 1916 Ameri Nation Majon Christ throw Year 2017 2018 2017 2022 Major Divisis 2017 Jon Ty Letter Year 2017	left. Lettered Club Kansas City I Holmes (Fri at Mt. Pleasar Club Cincinnat Cincinnat Chicago can League Total tian Dickson 's right. Letter Club Baltimore Baltimore Baltimore Arizona	at Care Lee y A tz) Von nt, SC, 5 Lea. i N A tals ls Walker reed at C Lea. A N N N N N N N N N N N N N N N S Born J0 Lea A A D10- Lea A A D10- Lea A A N N N N N N N N N N N N N N N N N	blina 1: . G 13 Kolniti 5-11, 1 Pos. 3B-O IF-Ol 3B 	978-79 1 22 1z — B G F 41 F 50 24 24 91 115 rn Maa 20 24 24 91 115 rn Maa 20 24 24 91 115 rn Maa 20 24 24 91 115 25 26 27 27 24 24 24 24 91 115 26 27 27 27 28 29 29 29 29 20 24 24 24 24 24 24 24 24 25 27 115 26 27 27 27 27 27 28 29 29 29 29 29 20 29 20 24 24 24 24 25 27 115 27 115 27 115 27 115 27 115 27 115 27 115 27 115 27 115 27 115 27 115 27 115 27 115 27 115 152 27 115 152 27 115 152 27 115 152 20 157 155 160 545 115 152 157 152 157 155 2 157 157 157 157 157 2 157 157 157 157 2 157 157 157 157 157 2 157 157 157 157 2 157 157 157 157 2 157 157 157 157 157 157 157 157	 D. <	7 at I L 1 y 20, ht, th R 8 6 1 1 1 4 15 1991 R 1 0 2 6 86 85 55 84 269 0 awdo: L 0	ancast Pct. .667 1893 a a rew rigg H 23 15 10 10 38 48 at Nor H 3 1 3 8 137 59 98 141 450 1 450 1 450 1 450 8 141 450 98 141 450 10 38 48 48 48 48 48 48 48 48 48 4	er, SC, H 33 t Char bt. Le 2 4 3 6 9 vristown 2B 1 0 1 2 26 18 23 25 96 0 6-5, 23 H 3	R 17 desto tterec 3B 0 1 1 0 0 0 1 1 1 2 5 0 0 30. B: 3	ER 15 n, SC, 1 at Ca HR 0 0 0 0 0 0 0 0 0 0 0 0 0	SO BI 9 died M rolina 1 RB1 6 6 7 7 12 19 220. Ba RB1 1 0 2 2 6 6 7 3 4 4 6 9 4 2 5 6 0 0 tight, th SO BI 4	3 ERA 7 6.14 arch 18, 912-13. AVG .221 .227 .209 .212 ats right, AVG .167 .111 .250 .163 .259 .244 .242 .247 1.000 rew left. 3 ERA 5 4.50
threw Year 1980 Alfred 1948 Year 1915 1916 Ameri Nation Major Christ throw Year 2014 2015 2017 2018 2020 2021 2022 Major Divisi 2017 Jon Ty Letter Year	Ieft. Lettered Club Kansas City I Holmes (Fri at Mt. Pleasar Club Cincinnat Cincinnat Chicago (can League Total tian Dickson s right. Letter Baltimore Baltimore Baltimore Arizona Arizona Arizona Arizona Arizona Arizona Viziona S right. Catter Club	at Care Lee y A tz) Von nt, SC, 5 Lea. i N A tals ls Walker red at C Lea. A N N N N N N N N N S ords N Born J a 20100 Lea A N N N N N N N N N N N N N N N N N N	blina 1: . G 13 Kolniti 5-11, 1 Pos. 3B-00 IF-OI 3B 0 CBo carolina Pos. 1B 1B 1B 1B 1B 1B 1B 1B 1B 1B	978-79 1 22 12 22 22 22 22 22 22 24 91 115 24 24 91 115 7 115 160 545 2 1990 -13. 16 2 2 1990 -13. 16 2 2 17 17 18 18 18 18 18 18 18 18 18 18	 D. (P W) .0 2 Gorn Ma atted rig AB 104 78 44 44 182 226 rch 28, -11-12. AB 18 9 12 49 529 218 401 583 1819 1 at Nasse (P W) 0 0 0 	7 at I L 1 y 20, ht, th R 8 6 1 1 4 15 1991 R 1 0 2 6 86 35 55 84 269 0 awdo: L 0 0 0 0 0 0 0 0 0 0 0 0 0	ancast Pct667 1893 a a rew rigg H 23 15 10 0 38 48 at Nor: H 3 1 3 8 137 59 98 141 450 1 x, Va., 6 Pct000 .000	er, SC, H 33 t Char bt. Le 2 4 3 6 9 ristown 2B 1 0 1 2 26 18 23 25 96 0 6-5, 23 H 3 6	R 17 desto ttereco 3B 0 1 1 0 0 0 1 1 1 2 5 0 0 0 0 1 1 1 2 5 0 80. B : 8 2	ER 15 n, SC, 1 at Ca HR 0 0 0 0 0 0 0 0 0 0 0 0 0	SO BI 9 died M rolina 1 RBI 6 6 7 7 12 19 220. Ba RBI 1 0 2 6 7 33 34 46 94 256 0 cight, th SO BI 4 3	3 ERA 7 6.14 arch 18, 912-13. AVG .221 .192 .227 .209 .212 ats right, AVG .107 .111 .250 .163 .259 .244 .242 .247 1.000 rew left. 3 ERA 5 4.50 1 9.00
threw Year 1980 Alfred 1948 Year 1915 1916 Ameri Nation Majon Christ throw Year 2017 2018 2017 2022 Major Divisis 2017 Jon Ty Letter Year 2017	left. Lettered Club Kansas City I Holmes (Fri at Mt. Pleasar Club Cincinnat Cincinnat Chicago can League Total tian Dickson 's right. Letter Club Baltimore Baltimore Baltimore Arizona	at Care Lee y A tz) Von nt, SC, 5 Lea. i N A tals ls Walker reed at C Lea. A N N N N N N N N N N N N N N N S Born J0 Lea A A D10- Lea A A D10- Lea A A N N N N N N N N N N N N N N N N N	blina 1: G 13 Kolniti 5-11, 1 Pos. 3B-00 IF-01 IB-01 1B 1B 1B 1B 1B 1B 1B 1B 1B 1	978-79 1 22 12 22 22 22 22 22 22 24 91 115 24 24 91 115 7 115 160 545 2 1990 -13. 16 2 2 1990 -13. 16 2 2 17 17 18 18 18 18 18 18 18 18 18 18	 D. <	7 at I L 1 y 20, ht, th R 8 6 1 1 1 4 15 1991 R 1 0 2 6 86 85 55 84 269 0 awdo: L 0	ancast Pct. .667 1893 a a rew rigg H 23 15 10 10 38 48 at Nor H 3 1 3 8 137 59 98 141 450 1 450 1 450 1 450 8 141 450 98 141 450 10 38 48 48 48 48 48 48 48 48 48 4	er, SC, H 33 t Char bt. Le 2 4 3 6 9 vristown 2B 1 0 1 2 26 18 23 25 96 0 6-5, 23 H 3	R 17 desto tterec 3B 0 1 1 0 0 0 1 1 1 2 5 0 0 30. B: 3	ER 15 n, SC, 1 at Ca HR 0 0 0 0 0 0 0 0 0 0 0 0 0	SO BI 9 died M rolina 1 RBI 6 6 7 7 12 19 220. Ba RBI 1 0 2 6 7 33 34 46 94 256 0 cight, th SO BI 4 3	3 ERA 7 6.14 arch 18, 912-13. AVG .221 .227 .209 .212 ats right, AVG .167 .111 .250 .163 .259 .244 .242 .247 1.000 rew left. 3 ERA 5 4.50
threw Year 1980 Alfred 1948 Year 1914 1915 1916 Ameri Nation Major Christ throw Year 2014 2015 2017 2018 2019 2020 2021 2022 Major Divisi 2017 Jon Ty Letter Year 2017 2017	left. Lettered Club Kansas City I Holmes (Fri at Mt. Pleasar Club Cincinnat Cincinnat Cincinnat Cincinnat Cincinnat Cincinnat Cincinnat Club Baltimore Arizona	at Care Lee y A tz) Von nt, SC, 5 Lea. i N A tals ls Walker red at C Lea. A N N N N N N N N N S ords N Born J a 20100 Lea A N N N N N N N N N N N N N N N N N N	blina 1: G 13 Kolnitt 5-11, 1: Pos. 3B-O 3B-	978-79 1 22 12 22 22 22 22 22 22 24 91 115 24 24 91 115 7 115 160 545 2 1990 -13. 16 2 2 1990 -13. 16 2 2 17 17 18 18 18 18 18 18 18 18 18 18	D. (P) W (O) 2 Sorn Ma atted rig AB 104 78 44 44 182 226 rch 28, -11-12. AB 18 9 12 49 529 218 401 583 1819 1 att Nasse (P) W (O) 0 (O)	7 at I L 1 y 20, ht, th R 8 6 1 1 4 15 1991 R 1 0 2 6 86 35 55 84 269 0 awdo: L 0 0 0 0 0 0 0 0 0 0 0 0 0	ancast Pct667 1893 a a rew rigg H 23 15 10 0 38 48 at Nor: H 3 1 3 8 137 59 98 141 450 1 x, Va., 6 Pct000 .000	er, SC, H 33 t Char bt. Le 2 4 3 6 9 ristown 2B 1 0 1 2 26 18 23 25 96 0 6-5, 23 H 3 6	R 17 desto ttereco 3B 0 1 1 0 0 0 1 1 1 2 5 0 0 0 0 1 1 1 2 5 0 80. B : 8 2	ER 15 n, SC, 1 at Ca HR 0 0 0 0 0 0 0 0 0 0 0 0 0	SO BI 9 7 died M urolina 1 6 6 6 7 7 12 19 220. Ba RBI 1 0 2 6 73 34 46 94 256 0 ight, th 50 BI 4 3 4	3 ERA 7 6.14 arch 18, 912-13. AVG .221 .227 .209 .212 .212 .218 .216 .211 .217 .209 .212 .217 .209 .212 .217 .209 .212 .217 .209 .212 .217 .209 .212 .217 .209 .212 .217 .209 .212 .217 .209 .212 .217 .209 .212 .217 .209 .212 .217 .209 .212 .217 .209 .212 .217 .209 .212 .217 .209 .212 .217 .209 .212 .217 .209 .212 .217 .209 .212 .217 .209 .212 .217 .209 .212 .217 .209 .212 .217 .209 .212 .217 .209 .212 .217 .209 .212 .217 .209 .212 .217 .209 .212 .217 .209 .217 .209 .217 .209 .217 .209 .259 .244 .247 .1000 rew left. .3 ERA 5 4.500 .3 00 .3 12.60
threw Year 1980 Alfred 1948 Year 1915 1916 Ameri Nation Major Christ throw Year 2014 2015 2017 2018 2020 2021 2022 Major Divisi 2017 Jon Ty Letter Year 2017 2018	Ieft. Lettered Club Kansas City I Holmes (Frii at Mt. Pleasar Club Cincinnat Cincinnat Chicago Cian League Total tan Dickson 's right. Letter Baltimore Arizona Ari	at Care Lee y A tz) Von nt, SC, 9 i N i N A tals cals ls Walkeer red at C Lea. A A N N N N N N N N N N N S Orods N Born J Lea A A N N N N N N N N N N N N N N N N N	blina 1: . G 13 Kolniti 5-11, 1 Pos. 3B-O	978-79 1 222 tz — B G F 510 24 24 91 115 115 G G 6 7 111 57 115 160 545 2 1990 13. 15 15 15 15 15 16 16 17 18 18 18 18 18 18 18 19 19 10 10 10 10 10 10 10 10 10 10	D. (P) W (O) 2 Sorn Ma atted rig AB 104 78 44 44 182 226 rch 28, -11-12. AB 18 9 12 49 529 218 401 583 1819 1 at Nasse (P) W 0 0 0 0 0 0 0 0 0 0 1 0 0 0 0 0	7 at I L 1 y 20, ht, th R 8 6 1 1 1 4 15 1991 R 1 0 2 6 86 35 55 84 269 0 awdo: L 0 0 1 0 0 0 0 0 0 0 0 0 0 0 0 0	ancast Pct667 1893 a rew rig H 23 15 10 10 38 48 at Nor H 3 13 13 8 137 59 98 141 450 1 x, Va., 6 Pct000 .000 .000	er, SC, H 33 t Char ht. Le 2 4 3 6 9 ristown 2B 1 0 1 2 26 18 23 25 96 0 6-5, 23 6 6 6 16	R 17 desto tteree 3B 0 1 1 0 0 1 1 1 1 2 5 0 0 0 0 1 1 1 2 5 0 8 30. B : 8 2 7 8	ER 15 n, SC, 1 at Ca HR 0 0 0 0 0 0 0 0 0 0 0 0 0	SO BI 9 died M Irolina 1 6 6 7 7 12 19 220. Ba RBI 1 0 2 6 73 34 46 94 256 0 cight, th SO BI 4 3 3 11	3 ERA 7 6.14 arch 18, 912-13. AVG .221 .227 .227 .209 .212 tts right , AVG .167 .111 .250 .167 .111 .250 .259 .259 .244 .242 .247 1.000 rew left. 3 ERA 5 4.50 1 9.00 6 1.76
threw Year 1980 Alfred 1948 : Year 1915 1916 Ameri Nation Major Christ throw Year 2014 2015 2017 2018 2019 2020 2021 2022 Major Divisi 2017 Jon Ty Letter 2017 2018 2017 2018 2017 2017 2018 2017 2018	Ieft. Lettered Club Kansas City I Holmes (Fri at Mt. Pleasar Club Cincinnat Cincinnat Chicago (can League Total tian Dickson s right. Letter Club Baltimore Baltimore Baltimore Arizona Arizona Arizona Arizona Arizona Arizona Arizona Arizona Arizona Vier Webb — ed at Carolin Club New York Milwaukee San Diego St. Louis St. Louis	at Care Lee y A tz) Von nt, SC, ⁴ Lea. i N A tals sals sals b Walker Care A N N N N N N N N N N N N N N N N N S S Orods N N N N N N N N N N N N N N N N N N N	blina 1: G 13 Kolniti 5-11, 1: Pos. 3B-O 3B 1B	978-79 1 222 1z — B G F 41 F 50 24 24 24 91 115 rn Maa 201 201 24 24 91 115 rn Maa 201 24 24 91 115 10 G 6 7 115 152 257 152 164 152 157 165 26 27 115 165 27 115 165 27 175 165 165 175 175 175 175 175 175 175 17	D. (P W .0 2 Sorn Ma atted rig AB 104 78 44 44 182 226 rch 28, -11-12. AB 12 49 12 49 12 49 12 529 218 401 583 1819 1 att Nasse (P W .0 0 .0 0 0 .0 0 0 0 .0 0 0 0 0	7 at I L 1 y 20, ht, th R 8 6 1 1 1 4 15 1991 R 1 0 2 6 86 35 55 84 269 0 awdo: L 0 0 1 0 1	ancast Pct. .667 1893 a a rew rig H 23 15 10 10 38 48 48 at Nor H 3 137 59 98 141 450 1 x, Va., (.000 .000 .000 .000 .000 .000	er, SC, H 33 t Char bt. Le 28 2 4 3 3 6 9 vristown 2B 1 0 1 2 26 18 23 25 96 0 1 2 5 96 0 6 -5, 23 6 16 33	R 17 desto 3B 0 1 0 0 1 1 0 0 0 1 1 1 2 5 0 0 30. Ba 8 2 2 7 8 23	ER 15 n, SC, 1 at Ca HR 0 0 0 0 0 0 0 0 0 0 0 0 0	SO BI 9 3 died M urolina 1 RBI 6 6 7 7 12 19 220. Ba RBI 1 0 2 2 6 6 73 34 46 94 256 0 cight, th SO BI 4 3 4 4 5 0 11 0 2 5 6 7 3 4 4 6 9 4 2 5 6 7 7 12 19 2 20. Ba 2 2 0 8 8 1 1 9 2 2 5 6 7 12 19 2 2 0 8 8 1 1 19 2 2 0 8 1 19 2 2 0 8 10 19 2 19 2 2 0 8 10 10 10 10 10 10 10 10 10 10 10 10 10	3 ERA 7 6.14 arch 18, 912-13. AVG .221 .227 .209 .212 tts right, AVG .167 .111 .250 .163 .259 .244 .242 .247 1.000 rew left. 3 ERA 5 4.50 1 9.00 312.60 6 1.76 3 3.76
threw Year 1980 Alfred 1948 Year 1914 1915 1916 Ameri Nation Majon Christ throw Year 2017 2018 2017 2020 2021 2022 Major Divisi 2017 Jon Ty Letter Year 2017 2017 2017 2017 2017 2017 2017 2017	Ieft. Lettered Club Kansas City I Holmes (Fri at Mt. Pleasar Club Cincinnat Cincinnat Chicago can League Total tian Dickson 's right. Letter Club Baltimore Baltimore Baltimore Arizona Arizona Arizona Arizona Arizona Arizona Arizona Arizona Arizona Arizona Arizona Meres Reco Arizona St. Louis St. Louis St. Louis	at Care Lee y A tz) Von nt, SC, 5 Lea. i N A tals ls Walker cred at C Lea. A N N N N N N N N N N N S Born J a 20100 Lea A N N N N N N N N N N N N N N N N N N	blina 1: G 13 Kolniti 5-11, 1 Pos. 3B-O IF-Ol 3B 0 Carolina Pos. 1B 1B 1B 1B 1B 1B 1B 1B 1B 1B	978-79 1 22 1 22 1 22 1 22 1 22 1 22 1 22 2 4 24 91 115 115 115 160 545 2 19900 13. 16 2 5 5 5 5 5 2 1 1 5 5 2 1 1 5 5 2 4 1 5 5 2 4 2 1 5 7 1 1 5 2 5 7 1 1 5 1 5 2 5 7 1 1 5 1 5 2 2 1 1 5 1 5 2 1 1 5 1 5 2 1 1 5 5 5 7 1 1 5 2 2 1 1 5 5 5 7 1 1 5 5 5 7 1 1 5 2 5 5 7 1 1 5 5 5 7 1 1 5 5 5 5 2 1 1 5 5 5 2 1 5 5 5 5 5 2 1 5 5 5 5 5 5 5 5 5 5 5 5 5	D. (P W. .0 2 Sorn Ma atted rig AB 104 78 44 44 182 226 rch 28, -11-12. AB 18 9 12 49 529 218 401 583 1819 1 at Nasse (P W. .0 0 .0 0 0 .0 0 0 .0 0 0 0 0 0 0 0 0 0 0 0 0	7 at I L 1 y 20, ht, th R 8 6 1 1 4 15 1991 R 1 0 2 6 86 355 84 269 0 awdo: L 0 0 1 0 1 1 1 1 1 1 1 1 1 1 1 1 1	ancast Pct667 1893 a a rew rigg H 23 15 10 10 38 48 at Nor: H 3 13 8 137 59 98 141 450 1 x, Va., 6 Pct000 .000 .000 .000 .000 .000 .000	er, SC, H 33 t Char ht. Le 2 4 3 6 9 ristown 2B 1 0 1 2 26 18 23 25 96 0 6-5, 23 6 6 6 6 13 3 6 6 17	R 17 desto tterec 3B 0 1 1 0 0 0 1 1 1 2 5 0 0 0 0 1 1 1 2 5 0 80. B: R 3 2 7 8 8 23 5 5	ER 15 n, SC, 1 at Ca HR 0 0 0 0 0 0 0 0 0 0 0 0 0	SO BI 9 200 Ba RBI 6 6 7 7 12 19 220. Ba RBI 1 0 2 2 6 6 73 34 46 94 256 0 cight, th SO BI 4 3 11 0 48 23 19	3 ERA 7 6.14 arch 18, 912-13. AVG .221 .227 .209 .212 ats right, AVG .167 .111 .250 .163 .259 .244 .242 .247 1.000 rew left. 3 ERA 5 4.50 1 9.00 312.60 6 1.76 3 3.76 7 2.08
threw Year 1980 Alfred 1948 : Year 1914 1915 1916 Amerin Nation Major Christ throw Year 2014 2015 2017 2018 2020 2021 2020 2021 Jon Ty Letter Year 2017 2018 2017 2018	left. Lettered Club Kansas City I Holmes (Fri at Mt. Pleasar Club Cincinnat Cincinnat Chicago Can League Total tian Dickson is right. Letter Club Baltimore Arizona Ar	at Care Lee y A tz) Von nt, SC, ⁴ Lea. i N A tals sals sals b Walker Care A N N N N N N N N N N N N N N N N N S S Orods N N N N N N N N N N N N N N N N N N N	blina 1: G 13 Kolnitt 5-11, 1: Pos. 3B-O 3B-	978-79 1 222 tz — B; 70. B; G F 510 24 24 911 115 Trn Maa 2010 G 6 7 11 37 152 57 115 20 160 545 2 1990 0 13. 15 55 54 15 15 15 15 15 15 16 16 17 16 17 16 17 16 17 16 17 16 17 17 16 17 17 16 17 17 16 17 17 17 16 17 17 17 17 17 17 17 17 17 17	D. IP W IP W .0 2 Gorn Ma Mathematical rig AB 104 104 78 44 44 182 226 rch 28, -11-12. AB 18 9 12 49 529 218 401 583 1819 1 at Nasse IP W 0 0 0 .0 0 0 .0 0 0 .0 0 0 .1 0	7 at I L 1 y 20, ht, th R 8 6 1 1 4 15 1991 R 1 0 2 6 86 35 55 5 84 269 0 awdo: L 0 0 1 0 1 0 1 0 1 1 0 2 6 8 4 2 6 9 1 1 1 1 1 1 1 1 1 1 1 1 1	ancast Pct. .667 1893 a a rew rigg H 23 15 10 0 38 48 at Nor H 3 8 137 59 9 8 137 59 9 8 141 450 1 x, Va., (Pct. .000 .000 .000 .000 .000	er, SC, H 33 t Char ht. Le 2 4 3 6 9 ristown 2B 1 0 1 2 26 18 23 25 96 0 6-5, 23 0 6-5, 23 17 22	R 17 12 17 12 10 0 1 1 0 0 0 1 1 1 2 5 0 30. Bi R 32 7 8 23 5 26	ER 15 n, SC, 1 at Ca HR 0 0 0 0 0 0 0 0 0 0 0 0 0	SO BI 9 200 Ba 10 200 Ba 11 0 12 10 200 Ba 11 0 12 10 200 Ba 12 10 10 10 10 10 10 10 10 10 10 10 10 10	3 ERA 7 6.14 arch 18, 912-13. AVG .221 .192 .227 .209 .212 ats right , AVG .167 .111 .250 .259 .244 .242 .259 .247 1.000 rew left . 3 ERA 5 4.50 1 9.00 312.60 6 1.76 3 3.76 2 2.08 913.22
threw Year 1980 Alfred 1948 Year 1914 1915 1916 Ameri Nation Major Christ throw Year 2014 2015 2017 2018 2020 2021 2020 2021 2022 Major Divisi 2017 Jon Ty Letter Year 2017 2017 2017 2017 2017 2017 2017 2017	left. Lettered Club Kansas City I Holmes (Fri at Mt. Pleasar Club Cincinnat Chicago Cian League Total tian Dickson 's right. Letter Baltimore Arizona	at Carea Lee y A tz) Von tt, SC, 9 Lea. i N i N a tals s Walker red at C Lea. A A N N N N N N N N S ords N N N N N N N N N N N N N N N N N N N	blina 1: G 13 Kolniti 5-11, 1 Pos. 3B-O IF-Ol 3B 0 Carolina Pos. 1B 1B 1B 1B 1B 1B 1B 1B 1B 1B	978-79 1 22 1 22 1 22 1 22 1 22 1 22 1 22 2 4 24 91 115 115 115 160 545 2 19900 13. 16 2 5 5 5 5 5 2 1 1 5 5 2 1 1 5 5 2 4 1 5 5 2 4 2 1 5 7 1 1 5 2 5 7 1 1 5 1 5 2 5 7 1 1 5 1 5 2 2 1 1 5 1 5 2 1 1 5 1 5 2 1 1 5 5 5 7 1 1 5 2 2 1 1 5 5 5 7 1 1 5 5 5 7 1 1 5 2 5 5 7 1 1 5 5 5 7 1 1 5 5 5 5 2 1 1 5 5 5 2 1 5 5 5 5 5 2 1 5 5 5 5 5 5 5 5 5 5 5 5 5	D. IP W IP W .0 2 Gorn Ma Mathematical rig AB 104 104 78 44 44 182 226 rch 28, -11-12. AB 18 9 12 49 529 218 401 583 1819 1 at Nasse IP W 0 0 0 .0 0 0 .0 0 0 .0 0 0 .1 0	7 at I L 1 y 20, ht, th R 8 6 1 1 4 15 1991 R 1 0 2 6 86 355 84 269 0 awdo: L 0 0 1 0 1 1 1 1 1 1 1 1 1 1 1 1 1	ancast Pct667 1893 a a rew rigg H 23 15 10 10 38 48 at Nor: H 3 13 8 137 59 98 141 450 1 x, Va., 6 Pct000 .000 .000 .000 .000 .000 .000	er, SC, H 33 t Char ht. Le 2 4 3 6 9 ristown 2B 1 0 1 2 26 18 23 25 96 0 6-5, 23 0 6-5, 23 17 22	R 17 desto tterec 3B 0 1 1 0 0 0 1 1 1 2 5 0 0 0 0 1 1 1 2 5 0 80. B: R 3 2 7 8 8 23 5 5	ER 15 n, SC, 1 at Ca HR 0 0 0 0 0 0 0 0 0 0 0 0 0	SO BI 9 200 Ba 10 200 Ba 11 0 12 10 200 Ba 11 0 12 10 200 Ba 12 10 10 10 10 10 10 10 10 10 10 10 10 10	3 ERA 7 6.14 arch 18, 912-13. AVG .221 .227 .209 .212 ats right, AVG .167 .111 .250 .163 .259 .244 .242 .247 1.000 rew left. 3 ERA 5 4.50 1 9.00 312.60 6 1.76 3 3.76 7 2.08
threw Year 1980 Alfred 1948 Year 1914 1915 1916 Ameri Nation Major Christ throw Year 2014 2015 2017 2018 2020 2021 2020 2021 2022 Major Divisi 2017 Jon Ty Letter Year 2017 2017 2017 2017 2017 2017 2017 2017	left. Lettered Club Kansas City I Holmes (Fri at Mt. Pleasar Club Cincinnat Cincinnat Chicago Can League Total tian Dickson is right. Letter Club Baltimore Arizona Ar	at Carea Lee y A tz) Von tt, SC, 9 Lea. i N i N a tals s Walker red at C Lea. A A N N N N N N N N S ords N N N N N N N N N N N N N N N N N N N	blina 1: G 13 Kolnitt 5-11, 1: Pos. 3B-O 3B-	978-79 1 222 tz — B; 70. B; G F 510 24 24 911 115 Trn Maa 2010 G 6 7 11 37 152 57 115 20 160 545 2 1990 0 13. 15 55 54 15 15 15 15 15 15 16 16 17 16 17 16 17 16 17 16 17 16 17 17 16 17 17 16 17 17 16 17 17 17 16 17 17 17 17 17 17 17 17 17 17	D. IP W IP W .0 2 Gorn Ma Mathematical rig AB 104 104 78 44 44 182 226 rch 28, -11-12. AB 18 9 12 49 529 218 401 583 1819 1 at Nasse IP W 0 0 0 .0 0 0 .0 0 0 .0 0 0 .1 0	7 at I L 1 y 20, ht, th R 8 6 1 1 4 15 1991 R 1 0 2 6 86 35 55 5 84 269 0 awdo: L 0 0 1 0 1 0 1 0 1 1 0 2 6 8 4 2 6 9 1 1 1 1 1 1 1 1 1 1 1 1 1	ancast Pct. .667 1893 a a rew rigg H 23 15 10 0 38 48 at Nor H 3 8 137 59 9 8 137 59 9 8 141 450 1 x, Va., (Pct. .000 .000 .000 .000 .000	er, SC, H 33 t Char ht. Le 2 4 3 6 9 ristown 2B 1 0 1 2 26 18 23 25 96 0 6-5, 23 0 6-5, 23 17 22	R 17 12 17 12 10 0 1 1 0 0 0 1 1 1 2 5 0 30. Bi R 32 7 8 23 5 26	ER 15 n, SC, 1 at Ca HR 0 0 0 0 0 0 0 0 0 0 0 0 0	SO BI 9 200 Ba 10 200 Ba 11 0 12 10 200 Ba 11 0 12 10 200 Ba 12 10 10 10 10 10 10 10 10 10 10 10 10 10	3 ERA 7 6.14 arch 18, 912-13. AVG .221 .192 .227 .209 .212 ats right , AVG .167 .111 .250 .259 .244 .242 .259 .247 1.000 rew left . 3 ERA 5 4.50 1 9.00 312.60 6 1.76 3 3.76 2 2.08 913.22
threw Year 1980 Alfred 1948 Year 1914 1915 1916 Ameri Nation Major Christ throw Year 2014 2015 2017 2018 2020 2021 2020 2021 2022 Major Divisi 2017 Jon Ty Letter Year 2017 2017 2017 2017 2017 2017 2017 2017	left. Lettered Club Kansas City I Holmes (Fri at Mt. Pleasar Club Cincinnat Chicago Cian League Total tian Dickson 's right. Letter Baltimore Arizona	at Carea Lee y A tz) Von tt, SC, 9 Lea. i N i N a tals s Walker red at C Lea. A A N N N N N N N N S ords N N N N N N N N N N N N N N N N N N N	blina 1: G 13 Kolniti 5-11, 1 Pos. 3B-O 3B 	978-79 1 222 tz — B G F 41 F 50 24 24 24 91 115 rn Maa 201 6 7 115 57 115 160 545 2 19900 -13. 16 6 121 16 16 16 16 16 17 16 17 17 18 18 18 19 19 10 10 10 10 10 10 10 10 10 10	D. IP W IP W .0 2 Gorn Ma Mathematical rig AB 104 104 78 44 44 182 226 rch 28, -11-12. AB 18 9 12 49 529 218 401 583 1819 1 at Nasse IP W 0 0 0 .0 0 0 .0 0 0 .0 0 0 .1 0	7 at I L 1 y 20, ht, th R 8 6 1 1 4 15 1991 R 1 0 2 6 86 35 55 5 84 269 0 awdo: L 0 0 1 0 1 0 1 0 1 1 0 2 6 8 4 2 6 9 1 1 1 1 1 1 1 1 1 1 1 1 1	ancast Pct. .667 1893 a a rew rigg H 23 15 10 0 38 48 at Nor H 3 8 137 59 9 8 137 59 9 8 141 450 1 x, Va., (Pct. .000 .000 .000 .000 .000	er, SC, H 33 t Char ht. Le 2 4 3 6 9 ristown 2B 1 0 1 2 26 18 23 25 96 0 6-5, 23 0 6-5, 23 17 22	R 17 12 17 12 10 0 1 1 0 0 0 1 1 1 2 5 0 30. Bi R 32 7 8 23 5 26	ER 15 n, SC, 1 at Ca HR 0 0 0 0 0 0 0 0 0 0 0 0 0	SO BI 9 200 Ba 10 200 Ba 11 0 220. Ba RBI 1 0 2 2 6 6 73 34 46 94 256 0 50 BH 4 3 11 0 48 2 11 0 48 2 11 1 48 2 11 0 48 2 11 1 4 5 11 1 5 11 1 11 1	3 ERA 7 6.14 arch 18, 912-13. AVG .221 .227 .209 .212 ths right, AVG .167 .111 .250 .163 .259 .244 .242 .247 1.000 rew left. 3 ERA 5 4.50 1 9.00 312.60 6 1.76 3 3.76 7 2.08 913.22 3 4.97
threw Year 1980 Alfred 1948 Year 1915 1916 Ameri Nation Majon Christ throw Year 2017 2018 2020 2021 2022 Major Divisis 2017 Jon Ty Letter Year 2017 2018 2017 2017 2017 2017 2017 2017 2017 2017	Ieft. Lettered Club Kansas City I Holmes (Fri at Mt. Pleasar Club Cincinnat Cincinnat Chicago (can League Total tian Dickson 's right. Letter Club Baltimore Baltimore Baltimore Arizona Arizona Arizona Arizona Arizona Arizona Arizona Arizona (Club Newe York Milwaukee San Diego St. Louis St. Louis St. Louis St. Louis St. Louis St. Louis St. Louis St. Louis	at Care Lee y A tz) Von nt, SC, ⁴ Lea. i N A tals ls Walker red at C Lea. A N N N N N N N N N N N N N N N N N N	blina 1: G 13 Kolniti 5-11, 1: Pos. 3B-OO 3B 0: IF-OI 3B 1B 1B 1B 1B 1B 1B 1B 1B 1B 1	978-79 1 222 iz — B G F 41 F 50 24 24 91 115 rn Maa 201 24 24 91 115 rn Maa 201 24 24 91 115 2 152 57 115 160 545 2 19900 545 115 152 57 115 166 57 115 152 57 115 166 57 115 152 57 115 152 152 152 152 152 152 155 152 155 152 155 152 155 155	D. (P W. .0 2 Sorn Ma atted rig AB 104 78 44 44 182 226 rch 28, -11-12. AB 18 9 12 49 529 218 401 583 1819 1 at Nass: (P W. .0 0 .0 0 .0 0 .0 0 .0 0 .1 0 .1 3 (P W.	7 at I L 1 y 20, , ht, th R 8 6 1 1 14 15 1991 R 1 0 2 6 8 6 3 5 5 8 4 2 6 9 0 a wdo. , 1 1 1 1 1 2 6 8 4 2 6 9 1 1 1 1 2 6 8 4 2 6 9 1 1 1 1 1 2 6 8 4 2 6 9 1 1 1 1 1 2 6 8 4 2 6 9 1 1 1 1 1 1 1 1 1 1 1 1 1	ancast Pct667 1893 a a rew rigg H 23 15 10 10 38 48 at Nor H 3 13 7 59 98 141 450 1 x, Va., 6 Pct .000	er, SC, H 33 t Char ht. Le 28 2 4 3 3 6 9 9 ristown 2B 1 0 1 2 2 6 18 23 25 96 0 1 2 2 5 96 0 0 6-5, 23 10 1 2 2 10 3 1 2 2 10 11 2 2 10 11 2 10 11 2 10 11 10 11 10 10 11 10 10 11 10 10 10	R 17 desto tteree 3B 0 1 0 0 1 1 1 0 0 0 0 0 0 0 0 0 1 1 1 2 5 0 8 30. B 3 2 2 6 7 4	ER 15 n, SC, 1 at Ca HR 0 0 0 0 0 0 0 0 0 0 0 0 0	SO BI 9 200 Ba 10 200 Ba RBI 10 200 Ba RBI 10 200 Ba RBI 10 200 Ba 73 34 46 94 256 0 134 46 94 256 0 14 19 14 19 14 19 14 19 104 63 SO BI	 3 ERA 7 6.14 arch 18, 912-13. AVG .227 .227 .209 .212 ats right, AVG .107 .111 .250 .163 .259 .244 .242 .247 1.000 rew left. 3 ERA 5 4.50 1 9.00 312.60 6 1.76 3.76 7 2.08 313.22 3 4.97 3 ERA
threw Year 1980 Alfred 1948 : Year 1915 1916 Ameri Nation Major Christ throw Year 2014 2015 2017 2018 2020 2021 2022 Major Divisi 2017 Jon Ty Letter Year 2017 2018 2017 2018 2017 2017 2018 2017 2018 2017 2018 2017 2017 2018 2017 2018 2017 2018 2017 2017 2018 2017 2017 2017 2018 2017 2017 2017 2017 2018 2017 2017 2017 2017 2017 2017 2017 2017	Ieft. Lettrered Club Kansas City I Holmes (Fri at Mt. Pleasar Club Cincinnat Cincinnat Chicago ccan League Tot al League Tot al League Total tian Dickson 's right. Letter Baltimore Baltimore Baltimore Arizona St. Louis St. Louis St. Louis St. Louis St. Louis St. Louis	at Care Lee y A tz) Von nt, SC, ⁴ i N i N i N sals sals b Walker Lea. A A N N N N N N N N N S ords N N N N N N N N N N N N N N N N N N N	blina 1: G 13 Kolniti 5-11, 1: Pos. 3B-OO 3B 0: IF-OI 3B 1B 1B 1B 1B 1B 1B 1B 1B 1B 1	978-79 1 222 iz — B G F 41 F 50 24 24 91 115 rn Maa 201 24 24 91 115 rn Maa 201 24 24 91 115 2 152 57 115 160 545 2 19900 545 115 152 57 115 166 57 115 152 57 115 166 57 115 152 57 115 152 152 152 152 152 152 155 152 155 152 155 152 155 155	D. (P) W (O) 2 Sorn Ma atted rig AB 104 78 44 44 182 226 rch 28, -11-12. AB 18 9 12 49 529 218 401 583 1819 1 at Nass: (P) W 0 0 0 0.0 0 0.0 0 0.0 0 0.0 0 0.0 0 0.1 0 1 3	7 at I L 1 y 20, , ht, th R 8 6 1 1 4 15 1991 R 1 1 9 1 9 1 9 1 9 1 9 1 0 2 6 8 6 3 5 5 8 4 2 6 9 0 0 0 0 0 0 0 0 0 0 0 0 0	ancast Pct. .667 1893 a a rew rigg H 23 15 10 0 38 48 at Nor H 3 1 37 59 98 141 450 1 x, Va., (.000	er, SC, H 33 t Char ht. Le 28 2 4 3 6 9 ristown 2B 1 0 1 2 26 18 23 25 96 0 1 2 25 96 0 0 1 2 26 18 23 25 96 0 0 1 2 25 96 0 0 1 2 2 10 1 2 2 5 96 0 1 2 2 5 96 0 1 2 2 5 96 0 1 2 1 2 1 2 1 2 1 1 0 0 1 2 2 1 2 1 1 0 0 1 2 2 1 1 0 0 1 2 2 1 1 0 0 1 2 2 1 1 0 0 1 2 2 1 1 0 0 1 1 2 2 1 1 0 0 1 1 2 2 1 1 0 1 1 2 1 2	R 17 desto ttered 3B 0 1 1 0 0 0 1 1 1 2 5 0 0 0 0 1 1 1 2 5 0 80. Ba 8 23 5 26 74 R	ER 15 n, SC, I at Ca HR 0 0 0 0 0 0 0 0 0 0 0 0 0	SO BI 9 200 Ba 10 200 Ba RBI 10 200 Ba RBI 10 200 Ba RBI 10 200 Ba 73 34 46 94 256 0 134 46 94 256 0 14 19 14 19 14 19 14 19 104 63 SO BI	3 ERA 7 6.14 arch 18, 912-13. AVG .221 .227 .209 .212 ths right, AVG .167 .111 .250 .163 .259 .244 .242 .247 1.000 rew left. 3 ERA 5 4.50 1 9.00 312.60 6 1.76 3 3.76 7 2.08 913.22 3 4.97

						(G S U	VII.	23	Ŕ	of Vor		elle
Cham	pionship Serie	e Reco	rd										
Year	Club	Lea	-	I	P W	L	Pct.	н	R	ER	so	BB	ERA
2019	St. Louis	N	2	1.			.000	2	1	1	1		6.75
Wild O	Card Series Re	cord											
Year	Club	Lea			P W		Pct.	н	R	ER	so	BB	ERA
2020	St. Louis	Ν	1	0.	2 0	0 (.000	1	1	1	0	0	13.50
Taylor Browning Widener — Born October 24, 1994 at Aiken, S.C., 6-0, 230. Batted rig									d right				
	right. Lettered				4, 195	4 at Ai	Ken, c	э.с., t	5-0, 2	э 0. Б	alle	u rigiit,	
Year	Club	Lea	-		P W	' L	Pct.	н	R	ER	so	BB	ERA
2020	Arizona	Ν	12	20.	0 0) 1	.000	14	10	10	22	12	4.50
2021	Arizona	Ν	23	70.	1 2	2 1	.667	65	38	34	73	37	4.35
2022	Arizona	Ν	14	17.			.000	22	8	7	14		3.63
Major	League Totals		49	107.	2 2	2 3	.400	101	56	51	109	54	4.26
Brian	Oneal Willian	ns — I	Born F	eb. 15.	1969	at Lan	caster.	SC. 6	-2. 20	0. Ba	tted 1	iohi	. threw
	Lettered at Ca				1,0,		euster,	00,0	_, _0	01 24		-9	.,
Year	Club	Lea	-		P W	L	Pct.	Н	R	ER	so	BB	ERA
1991	Houston	Ν	2	12.			.000	11	5	5	4		3.75
1992	Houston	N	16	96.			.538	92	44	42	42		3.92
1993	Houston	N	42	82.			.500	76	48	44	56		4.83
1994	Houston San Diago	N	20	78.			.545	112	64 54	50 48	49 75		5.74
1995 1996	San Diego Detroit	N A	44 40	72. 121.			.231	79 145	54 107	48 91	75 72		6.00 6.77
1996	Baltimore	A	40	24.			.291	20	107	8	14		3.00
1999	Houston	N	50	67.			.667	69	35	33	53		4.41
2000	Chicago	N	22	24.			.500	28	27	26	14		9.62
2000	Cleveland	A	7	18.			_	23	- 9	8	6		4.00
	1al League		196	432.	1 23		.451	467	277	248	293	233	5.16
Amerio	can League		60	163.	.0 3	3 10	.231	188	124	107	92	111	5.91
Major	League Totals		256	595.	1 26	5 38	.406	655	401	355	385	344	5.37
W/illia	m Harmood (Mooki	a) W/:1		Born I	tab 0	1056	+ Bam	hara	SC 5	10	170	Battad
	m Haywood () Ind left, threw							t Dam	berg,	30,)	-10,	1/0.	Datteu
Year	Club	Lea.	Pos.	G	AB	R	· H	2B	3B	HR	t R	BI	AVG
1980	New York	Ν	OF	27	105	16	26	5	3	C)	4	.248
1981	New York	Ν	OF	92	328	49	89	8	8	3	3	14	.271
1982	New York	Ν	OF	159	639	90	179	25	9	5		55	.279
1983	New York	N	OF	152	638	91	176	25	6	7		51	.276
1984	New York	N	OF	154	587	88	162	28	10	10		54	.276
1985 1986	New York New York	N N	OF OF	93 123	337 381	56 61	93 110	16 17	8 5	6		26 45	.276
1980	New York	N	OF	123	385	58	115	19	7	9		4) 34	.289 .299
1988	New York	N	OF	1124	378	61	112	17	5	8		41	.296
1989	New York	N	OF	80	249	22	51	10	1	3		18	.205
	Toronto	Α	OF	54	238	32	71	9	1	2	2	17	.298
1990	Toronto	Α	OF	147	588	81	156	36	4	3	3	51	.265
1991	Toronto	Α	OF	86	241	26	58	12	4	2		28	.241
	ial League Tota			1116	4027	592	1113	170	62	60		42	.276
	can League Tot			287	1067	139	285	57	9	7		96	.267
,	League Totals			1 403 7)+ 1981	5094	731	1398 58)+199	227 33 (54)	71 198	67 4 (46		38 5 (24	.274
	League Stolen 1 987 (21); 1988) (24	1); 1980
	pionship Serie				, 101),				,. 100		•		
Year	Club	Lea.	Pos.	G	AB	R	Н	2B	3B	HR	R	BI	AVG
1986	New York	Ν	OF	6	26	2	3	0	0	C		1	.115
1988	New York	Ν	OF	4	13	2	2	0	0	C		1	.154
1989	Toronto	A	OF	5	19	2	5	0	0	C		2	.263
1991 Tetels	Toronto	А	DH-		8	1	2	0	0	0		0	.250
Totals	hampionship Se	wiec mar	and for	18 most a	66 t hats a	7 11110 (7	12	0 15 19	0 85 (16	0 (in)	,	4	.182
	Series Record		ora j01	most di	ouis ga	ıme (/,	,, Ott. 1), 190	10) נו	,).			
Year	Club	Lea.	Pos.	G	AB	R	н	2B	3B	HR	R	BI	AVG
1986	New York	N	OF	7	26	3	7	1	0	C		0	.269