<< 2022-23 GAMECOCK BASKETBALL >>

2022-23 **SCHEDULE**

OVERALL: 6-6 | **SEC**: 0-0

HOME: 5-0 | **AWAY**: 1-2 | **NEUTRAL**: 0-4 | **NET**: 273

NOVEMBER

2	-/-	Mars Hill (exhibition)	W, 80-41
7	-/-	SC State	W, 80-77
11	-/-	Clemson	W, 60-58
17	-/-	vs. Colorado State ^	L, 53-80
18	-/-	vs. Davidson ^	L, 60-69
20	-/-	vs. Furman ^	L, 60-79
25	-/-	USC Upstate	W, 68-53
30	-/-	at George Washington	L, 55-79

DECEMBER

3	-/-	at Georgetown	W, 74-71 (OT)
11	-/-	Presbyterian	W, 68-57
14	-/-	at UAB	L, 70-84
17	-/-	vs. East Carolina %	L, 56-64
22	-/-	Western Kentucky	W, 65-58
30	-/-	Eastern Michigan	7 p.m. • SECN+

JANUARY

3	-/-	at Vanderbilt*	7 p.m. • SECN
7	-/-	Tennessee*	3:30 p.m. • SECN
10	-/-	at Kentucky	7 p.m. • ESPN/ESPN2
14	-/-	Texas A&M*	6 p.m. • SECN
17	-/-	Ole Miss*	6:30 p.m. • SECN
21	-/-	Auburn*	3:30 p.m. • SECN
25	-/-	at Florida*	7 p.m. • ESPN2/U
28	-/-	at Georgia*	6 p.m. • SECN
31	-/-	vs. Mississippi State*	6:30 p.m. • SECN

FEBRUARY

4	-/-	vs. Arkansas*	3:30 p.m. • SECN
7	-/-	at Missouri*	9 p.m. • SECN
11	-/-	at Ole Miss*	1 p.m. • SECN
14	-/-	Vanderbilt*	6:30 p.m. • SECN
18	-/-	at LSU*	1 p.m. • SECN
22	-/-	Alabama*	9 p.m. • ESPN/2/U
25	-/-	at Tennessee*	6 p.m. • SECN
28	-/-	at Mississippi State*	9 p.m. • SECN

MARCH

1-3

I I I AIX	C11		
4	-/-	Georgia*	1 p.m. • SECN
8-12	-/-	vs. SEC Tournament &	TBA
16-17	-/-	NCAA Tournament First Roun	id = TBA
18-19	-/-	NCAA Tournament Second Ro	ound = TBA
23-24	-/-	Sweet 16 #	TBA
25-26	-/-	Elite 8 #	TBA
APRI	IL		

Final Four /

All home games in **bold** | All times listed Eastern | **SECN**+ - SEC Network + | **SECN** - SEC Network | **CBSSN** - CBS Sports Network | * indicates SEC contest | ^ - Charleston Classic (Charleston, S.C.) | % - Greenville Winter Inv. (Greenville, S.C.) | & - SEC Tournament (Nashville, Tenn.) | = - NCAA Tournament First and Second Rounds (various sites) | # - NCAA Regionals (various sites) | / - Final Four (Houston, Texas) | ** rankings listed are at time of game

GAMECOCK. BASKETBALL

ASSOCIATE DIRECTOR

COMMUNICATIONS & PUBLIC RELATIONS:

 $\verb|MICHAEL DeBATES|| MDEBATES@MAILBOX.SC.EDU||$

CELL: 712-348-5863 // **TWITTER**: @MDEBATES

CAROLINA MEN'S BASKETBALL ON SOCIAL MEDIA:

#GAMECOCKS // #FOREVERTOTHEE

TWITTER AND INSTAGRAM: @GAMECOCKMBB

FACEBOOK: /GAMECOCKMBB

ON THE WEB: GAMECOCKSONLINE.COM



6-6, 0-0 SEC SOUTH CAROLINA

HEAD COACH: Lamont Paris (Wooster, '96;

Indiana State, '00)

AT CAROLINA: 6-6 (1st season)

CAREER: 93-78 (6th season)

VS. EMU: 0-0

TOP SCORER: Jackson II (16.6 ppg) **TOP REBOUNDER:** Jackson II (7.4 rpg) **TOP ASSIST MAKER:** Johnson (3.8 apg) **TOP SHOT BLOCKER:** Gray, Jackson II (1.1 bpg) **TOP STEALS LEADER:** Three tied (0.8 spg)

COMMUNICATIONS/PR: Michael DeBates **TWITTER UPDATES:** @GamecockMBB

vs.



3-9, 0-0 MAC EASTERN MICHIGAN **HEAD COACH:** Stan Heath (EMU, '88; Wayne State '93)

AT EMU: 13-30 (2nd season) **CAREER:** 222-237 (15th season)

VS. CAROLINA: 3-5
TOP SCORER: McKnight (15.4 ppg)

TOP REBOUNDER: Hamilton, Sharp (6.7 rpg) **TOP ASSIST MAKER:** McKnight (5.0 apg)

TOP SHOT BLOCKER: Sharp (4.6 bpg)
TOP STEALS LEADER: McKnight (1.9 spg)
COMMUNICATIONS/PR: Alex Ryan

TWITTER UPDATES: @EMU_MBB

TIPOFF NOTABLES

- > *A New Chapter* of Gamecock Men's Basketball is underway with first-year head coach Lamont Paris this season.
- > Paris, who has been a part of nine NCAA Division I Tournaments and 17 twenty-win seasons as a college head and assistant coach, was named the University of South Carolina's 33rd head coach by Director of Athletics Ray Tanner on Thursday, March 24, 2022.
- > This new-look Gamecock squad features eight new players (four transfers and four freshman) headlined by standout freshman forward Gregory "GG" Jackson II, the highest rated recruit in program history (recruit rankings started in early 2000s). He joined former Carolina standout PJ Dozier (2015-17) as the only five-star signees in program history.

GAME 13

VENUE: Colonial Life Arena (18,000) **BROADCAST:** SEC Network+ (on-site) **PLAY-BY-PLAY:** Dave Weinstein

ANALYST: John Williams

RADIO: Gamecock Radio Network IN COLUMBIA: 107.5 The Game PLAY-BY-PLAY: Derek Scott ANALYST: Casey Manning

SIRIUSXM: 382 | SXM APP: 972

WATCH: ESPN.com/watch

LIVE STATS: GamecocksOnline.com

SERIES: first all-time meeting **IN COLUMBIA:** first all-time meeting **SERIES TREND:** first all-time meeting

LAST MEETING: first all-time meeting

NUMBERS OF NOTE

- .691 New head coach Lamont Paris spent the past five seasons as head coach at Chattanooga. He led the team to a 65-29 record the last three seasons and a berth in the 2022 NCAA Tournament after winning the SoCon Tournament Championship.
- 12 Paris was an assistant for 17 seasons prior to becoming a head coach in 2017-18. He was a part of 12 NCAA Tournament appearances (Division I and II) as an assistant, including a pair of Final Fours at Wisconsin in 2014 and 2015.
- 17 In 22 seasons as a head or assistant coach in college, Paris has been a part of 17 teams that have won 20-or-more games in a season.
- 8 Carolina's roster features eight new players, including four transfers: Benjamin Bosmans-Verdonk (Illinois), Hayden Brown (The Citadel), Ebrima Dibba (Coastal Carolina) and Meechie Johnson (Ohio State).

COMING UP NEXT

> The Gamecocks hit the road for the start of conference play on Tuesday night at Vanderbilt (6-6). Tipoff is set for 7 p.m. (ET) on SEC Network. Roy Phillpott (pxp) and Mark Wise (analyst) will be on the call for the SEC opener.

PROBABLE GAMECOCK STARTERS (BASED ON PREVIOUS GAME)

#	Name	Ht.	Wt.	Cl.	Hometown	PPG	RPG	Misc.
5	Meechie Johnson	6-2	180	So.	Cleveland, Ohio	11.1	4.1	Career-high 25 points vs. WKU (Dec. 22) ; made 6 3s in game
2	Chico Carter Jr.	6-3	192	Sr.	Columbia, S.C.	11.0	1.8	26-of-52 from 3 (50.0 %); hit game-winner vs. Clemson
10	Hayden Brown	6-5	234	Gr.	Greer, S.C.	11.8	5.4	Part of 1,400 point-700 rebound club at The Citadel
23	Gregory "GG" Jackson I	I 6-9	215	Fr.	Columbia, S.C.	16.6*	7.4*	Second leading freshmen scorer in the country
31 * in	Benjamin Bosmans-Verdor dicates team leader	ık 6-9	250	RJr.	Lommel, Belgium	4.1	4.6	Graduated in 3 years from Illinois ; currently in law school

2022-23 SOUTH CAROLINA BASKETBALL BROADCAST SPOT CHART

Ebrima Dibba Ee-BRIME-uh DEEB-ah CAROLINA MIN **PTS REB** AST FG% 3FG% FT%

Career Highs: 19 points, 10 rebounds, 12 assists, 6 steals

Jacobi Wright

• Suffered season-ending Achilles injury in summer workouts; had successful surgey and will miss the entire 2022-23 season

• Played in 90 career games at Coastal Carolina (2018-22)

Averaged 8.2 points, 5.2 assists and 4.8 rebounds per game over his four seasons as a Chant

• Standout student and was named to President's List (4.0 GPA) while at Coastal in 2021

• Started vs. Upstate (Nov. 25) and had 10 points, matching career high for minutes played (38) Came off the bench vs. Clemson (Nov. 11) and had 10 points, knocking down pair of 3s

Started in the opener vs. SC State (Nov. 8) and scored a career-high 14 points, going 4-for-7

from the floor and 3-for-5 behind the arc; also had five rebounds and four assists

• Appeared in 31 games making nine starts in first season on campus in 2021-22

• Logged four games in SEC play with four assists in 2021-22; team was 4-0 in those games

T MILL, **REB AST** FG% <u>3FG%</u> FT% 22-23 28.7 6.4 2.3 2.1 39.0 27.6 69.2 19.3 4.3 1.8 1.9 34.7 26.4 Career Highs: 14 points*, 6 rebounds, 6 assists, 2 steals

Chico Carter Jr. SR. - G - 6-3 FG% 3FG% FT% **AST** 22-23 16.4 19.2 11.0 1.8 43.6 1.3 47.1 43.8 80.3 Career 8.3 1.6 Career Highs: 27 points, 5 rebounds, 9 assists, 3 steals

• Was 1-point shy of tying career-high with 26 points vs. Davidson (Nov. 18); was 6-of-8 from 3 (both career highs) and went 9-for-14 from the field in the game
• Had game-high 16 points in 60-58 win vs. Clemson (Nov. 11); was 4-of-6 from 3 and hit game-winner with 0.9 seconds left from just outside the paint

Saw action in 24 games in 2021-22, made lone start vs. Army (Dec. 22) and had 20 points Averaged 4.2 ppg in limited minutes; shot 37.9 percent from distance in 21-22

Tre-Vaughn Minott MY-not PTS **REB BLK** FG% 3FG% FT%

7.6 2.0 1.9 0.4 67.6 Career 20.0 Career Highs: 8 points, 6 rebounds, 3 blocks, 2 steals

• Played in 14 games in 2021-22 with a pair of starts, averaging 2.0 points and 1.9 rebounds per game • Shot 81.3 percent from the floor (13-of-16) last season

Made six appearances in SEC play scoring four points at Miss. State (Feb. 1, 2022) and four points vs. No. 22/20 Tennessee (Feb. 5, 2022)
Had a career-high eight points in blowout win vs. Army (Dec. 22, 2021); Had six rebounds (tied

career high) and three blocks (career high) at Clemson (Dec. 18, 2021)

Meechie Johnson STATI FG% 11.1 22-23 31.0 4.1 3.8 349 347 50.0 4.7 1.7 1.4 33.2 34.5 16.4 55.6 Career Career Highs: 25 points, 8 assists, 7 rebounds, 4 steals

• Had career day with 17 points, 8 assists and 7 rebounds (all career highs) in OT win at Georgetown (Dec. 3) Missed team's games vs. Davidson (Nov. 18) & Upstate (Nov. 25) with right ankle injury sustained in season opener
 Played in 43 games in two seasons at Ohio State (2020-22) making five starts

• Shot 34.4 percent (33-of-96) from 3-point range while in a Buckeye uniform

Moving back to point guard for the Gamecocks, his more natural position from the two-guard spot
 Has deep range from behind the arc

• In 111 career games at The Citadel (2017-2022), averaged 12.6 points, 6.7 rebounds and 1.7 assists

Hayden Brown // THE CITADEL **PTS REB** AST FG% 3FG% FT% 22-23 Career 247 126 66 16 493 28.5 674 Career Highs: 37 points, 21 rebounds, 7 assists, 4 steals, 3 blocks

while shooting 50.1 percent (516-of-1030) from the floor

• Scored 1,402 career points for The Citadel over five seasons, which is the seventh-most in program history
• Became the second player in The Citadel's program history to score 1,400 points and collect 700 rebounds
• Two-time First Team All-Southern Conference selection (2021, 2022)
• Nearly agreemed a double double design to 2021 22

• Nearly averaged a double-double during the 2021-22 season, averaging 18.8 points and 9.5 rebounds

Zachary Davis // DENMARK-OLAR REB **AST** FG% 3FG% FT% 11.8 1.5 2.0 0.4 30.4

• Made first career start vs. Upstate (Nov. 25); had seven points and four rebounds in 25 minutes Three-star prospect, rated fourth-best player in the state via 247Sports and On3 • As a senior, led Denmark-Olar to an 18-7 record after averaging 24.2 points, 9.3 rebounds, 8.2 assists,

3.1 steals and 2.6 blocks per game; dad, Hercules, was high school coach

Named 2022 1A Boys South Carolina Basketball Coaches Association Player of the Year

• Two-time all-state selection and three-time all-region pick

Ja'Von Benson JUH-Von 22-23 4.6 1.5 1.5 3.1 0.0 16.7 0.0 25.0 18.2 34.3 82 2.6 30.0 Career 0.5 Career Highs: 8 points, 8 rebounds, 2 blocks, 1 steal

• Played in six games, averaging 3.3 points and 4.2 rebounds per contest in 2021-22 • Had six points and five rebounds in season-high 17 minutes at Clemson (Dec. 18, 2021) • Scored career-high eight points vs. Allen (Dec. 14, 2021); went 3-for-6 from the floor

• Pulled down a career-high eight rebounds in season-opening win vs. USC Upstate (Nov. 9, 2021)

Gregory "GG" Jackson II

Season Highs: 5 points, 8 rebounds, 3 assists, 1 block

Season Highs: 7 points, 4 rebounds, 1 assist, 1 steal

FR. - F - 6-9 - 215 - COLUMBIA, S.C. // RIDGE VIEW PTS REB FG% 3FG% AST

• Led Ridge View to back-to-back state titles his junior and senior year of high school

Has scored in double-figures in each of his first 12 games as Gamecock; team's leading scorer/rebounder
Pulled down career-high 16 rebounds vs. WKU (Dec. 22); most rebounds in game since Chris Silva (17 - 3/5/19 at A&M)
Matched career high with 22 points (all in second half) in comeback road win at Georgetown (Dec. 3)
Had career-high 22 points vs. Upstate (Nov. 25); was an efficient 8-of-14 from the field and 3-of-6 from 3
Scored 18 points and pulled down 10 rebounds for double-double in his collegiate debut against SC State (Nov. 8); had 12 points & eight rebounds vs. Clemson (Nov. 11); named SEC Freshman of the Week
Highest ranked incoming freshman in program history and joined former standour PJ Dozier as the only five-star signees
Was named MVP of the 2022 National Basketball Players Association (NBPA) Top 100 Camp in early July

• Had career-high eight rebounds (three offensive) in just 12 minutes of action vs. WKU (Dec. 22)

Daniel Hankins-Sanford // JULIUS L. CHAMBERS FR. - F - 6-8 - 233 - CHARLOTTE, N.C. REB FG% 3FG% FT% BLK 8.8 2.0 3.6 0.1 21.7 0.0

Season Highs: 22 points, 16 rebounds, 3 steals, 3 blocks, 2 assists

• Three-star prospect, rated in the top-200 nationally and fifth in the state of the North Carolina via 247Sports • Played varsity all four years at Julius L. Chambers High School (2018-22)

• As a senior, led the Cougars to a 22-7 overall record after averaging 16.5 points, 7.9 rebounds, 1.9 steals and 1.8 assists per game

As a junior, averaged 21.4 points, 9.9 rebounds, 2.4 assists and 2.0 blocks per game

31

Benjamin Bosmans-Verdonk BOSE-mans-ver-DONK RJR. - F - 6-9 - 250 - LOMMEL, BELGIUM // ILLINOIS BLK FG% 3FG% FT% 22-23 4.6 0.2 43.9 0.0 1.9 2.2 Career 9.0 0.1 44.0 0.0 45.9 Career Highs: 8 points, 10 rebounds, 6 assists, 2 steals, 2 blocks

• Matched career-high with eight points vs. Upstate (Nov. 25); added seven rebounds, eight assists, pair of steals and a block; team was +22 in his 30 minutes on the floor
• Graduated in three years from Illinois and is currently enrolled in South Carolina School of Law
• Saw limited action in 41 games with two starts in three seasons at Illinois (2019-22)
• Played in a career-high 24 games for the Illini in 2021-22, averaging 1.6 points and 2.1 rebounds in 7.8 minutes

per contest • Shot 47.2 percent (17-for-36) from the floor in redshirt sophomore season at Illinois • Was on pair of NCAA Tournament teams (2021, 2022) Big Ten Champion squads (2021, 2022)

JOSH GRAY JR. - F - 7-0 - 255 - BROOKLYN, N.Y. // LSU

MIN REB **BLK** PTS FG% 3FG% FT% 2.6 9.8 2.4 3.1 0.7 52.9 0.0 39.3 Career Highs: 9 points, 11 rebounds, 3 blocks, 2 steals, 2 assists

• Had game-high 10 rebounds in just 19 minutes vs. Clemson (Nov. 11); second career double-figure rebounding game; also tied career-high with three blocks; did it three times during the 2021-22 season • Saw action in 25 games (three starts) during first season in Garnet and Black in 2021-22

 Averaged 2.9 points and 3.5 rebounds per game in 21-22; was 30-for-58 from the field (51.7 percent) Pulled down a career-high 11 rebounds at Arkansas (Jan. 18, 2022); also had eight points and was 4-of-6 from the field

• Had a career-high nine points in 80-67 win vs. Georgetown (Dec. 5, 2021)

Has played in a career high six games so far this season for the Gamecocks

• Played 16 minutes off the bench in 74-71 overtime road win at Georgetown (Dec. 3) • Had four points and a pair of rebounds vs. USC Upstate (Nov. 25) in 28 minutes of action, his most in three seasons at South Carolina

• Played one season at Missouri State (2019-20) and saw action in 27 games, making five starts



FORD COOPER JR. N.C. // MISSOURI STATE MIN **REB BLK** FG% 3FG% FT% 22-23 8.6 8.0 0.9 0.0 16.7 11.1 100 Career 10.8 1.6 0.9 0.0 27.9 Career Highs: 7 points, 7 rebounds, 5 assists, 3 steals, 1 block

ELI SPARKMAN - projected starters shaded in gray FR. - G - 6-0 - 153 CLEVELAND, TENN. - projected starters based on Joined team as previous game walkon prior to

- * career high reached this season

academic year

STAT COMPARISON NCAA CAROLINA Rank Record 6-6 3-9 203/324 Conference Record Current Streak Scoring Avg. 64.1 74.9 325/136 Opponent Scoring Avg. 69.5 81.3 204/346 310/322 Scoring Margin -5.4 -6.4 40.0 337/175 Field Goal % 44.7 Opponent Field Goal % 46.4 49.9 316/348 3-Point Field Goal % 32.6 35.8 242/96 Opponent 3-Point Field Goal % 34.8 34.7 261/260 3-Point Field Goals Made PG 7.8 6.8 164/255 3-Point Field Goal Attempts PG 18.8 115/293 Free Throw % 60.3 75.9 347/32 Opponent Free Throw % 64.8 68.0 Rebounding Avg. 36.3 31.5 160/333 Opponent Rebounding Avg. 33.3 35.7 Rebounding Margin +2.9 -4.2 145/322 Turnovers Avg. 13.0 11.6 176/55 Opponent Turnover Avg. 11.0 13.1 322/211 11.4 10.3 Assists Avg. 311/339 Blocks Avg. 3.2 2.0 185/318 6.9 345/171 Steals Avg. 4.3

NCAA stats games through Sunday, Dec. 28

INTERVIEW POLICIES

All interview requests must be made in advance to Associate Director Michael DeBates in the South Carolina Athletics Communications and Public Relations Office.

Post-Game Interview Policy: After each home game, the South Carolina student-athletes will address the media first, then head coach Lamont Paris. Visiting team press conferences may be conducted via Zoom. Each team will provide a link to its own press conference. There may be exceptions in which the visiting head coach will come to the media room for an in-person press conference. (Depending on deadline, this may be altered on a game-by-game basis).

Road Interview Policy: Interviews with coach Paris and Gamecock student-athletes while on the road will be scheduled according to the home/event post-game media procedure (non-conference play).

All interviews are to be coordinated through the Communications and Public Relations Office. This allows the staff to arrange the interview when it best suits the student-athlete's and the reporter's schedules. Please contact the Communications and Public Relations Office in advance to make your interview requests. Media are not permitted to contact student-athletes on their own at any time.

All interviews will take place at the designated media interview site for that day as listed in the weekly availability schedule.

Dormitory, apartment and cell phone numbers for student-athletes will not be provided to the media. Should you need to conduct a telephone interview with a student-athlete, a call will be placed to you from the student-athlete at a mutually agreeable time.

SOUTH CAROLINA MEDIA RELATIONS

Michael DeBates, primary contact Associate Director

cell: 712-348-5863

e-mail: mdebates@mailbox.sc.edu Twitter: @mdebates

SOUTH CAROLINA MEN'S BASKETBALL ONLINE

Website: www.GamecocksOnline.com/sports/mens-basketball Facebook: www.Facebook.com/GamecockMBB Twitter: @GamecockMBB

Instagram: @GamecockMBB

NOTABLE NUMBERS

3.8

> Meechie Johnson's 3.8 assists per game are currently 7th in the SEC. The last Gamecock to average 4.0 assists per game or more was Devan Downey (averaged 4.5 assists per game during the 2008-09 season). 4

> Head coach Lamont Paris has been a part of nine NCAA Tournament teams as an assistant coach or head coach at the NCAA Divison I level. He was on the Wisconsin staff that made back-to-back Final Four appearances in 2014 and 2015. *14.9%*

> South Carolina returns just 14.9 percent of its scoring from the 2021-22 season (327 of 2,200 total points).

> The Gamecocks bring back just 18.4 percent of the team's minutes from the 2021-22 season (1,447 of 6,225 total minutes played).

18.4%

A SOUTH CAROLINA WIN WOULD ...

- Be Carolina's and head coach Lamont Paris' first ever win over EMU
- Improve the Gamecocks to 6-0 at home this season

MEECHIE ON THE NICE LIST

> Meechie Johnson scored a career-high 25 points, going 6-of-11 from downtown, in a 65-58 victory over Western Kentucky (Dec. 22) right before Christmas. He had 15 points in the first half after going 5-of-8 from behind the arc. GG Jackson pulled down a career-high 16 rebounds (most by a Gamecock since Chris Silva had 17 at A&M on 3/5/19) and added 12 points for his second double-double of the season. The Gamecocks pulled down a season-high 51 rebounds and also limited the Hilltoppers to just 36.4 percent shooting and 20 made field goals, both season lows for opponents. WKU came into the game fourth in the nation in 3-point shooting at 42.1 percent. The Gamecocks limited the Hilltoppers to just 13.6 percent (3-of-22) from distance.

GRINDIN' IT OUT

> After trailing by three, 44-41, with just over 12 minutes to go, South Carolina took control thanks to a 14-0 run over a 6-minute stretch to defeat Presbyterian, 68-57, on Sunday, Dec. 11. The Gamecocks moved to 4-0 at home with the win. Freshman GG Jackson led the way again with 18 points on 6-of-12 shooting. Junior Meechie Johnson added 16 points while graduate transfer Hayden Brown had 14 points. The Gamecocks are 2-0 when the trio scores in double figures. Junior big Josh Gray added valuable minutes off the bench with a team-high seven rebounds in 21 minutes of action.

ROAD DAWGS

> Carolina bounced back from a tough road loss to start its two-game D.C. road swing with a 74-71 overtime victory at Georgetown (Dec. 3). Meechie Johnson made the go-ahead, 3-point basket with 25 seconds to

go. He had a career day with 17 points, eight assists and seven rebounds - all career highs. GG Jackson scored a team-high 22 points (9-for-19 FGs), all coming in the second half after going 0-for-5 the first 20 minutes. The Gamecocks trailed by 11 at the half. In the second half and overtime, South Carolina combined to shoot 20-of-37 (54.1 percent) from the field. The Gamecocks were 15-for-21 (71.4 percent) on 2-point shots in the second half and overtime combined.It was the team's first true road win and first win away from Colonial Life Arena this season.

HOME SWEET HOME

> The Gamecocks snapped a three-game skid with a big comeback victory at home, 68-53, over USC Upstate on Black Friday (Nov. 25). Trailing by three at halftime, Carolina dominated the final 20 minutes, outscoring the Spartans 40-22 in the second half. The Gamecocks shot 58.1 percent (18-for-31) in half two. Freshman sensation Gregory "GG" Jackson II scored a career-high 22 points with an efficient 8-for-14 shooting day, including 3-of-6 shooting from behind the arc. Carolina was shorthanded, missing two starters in Chico Carter Jr. and Meechie Johnson. Sophomore Jacobi Wright and freshman Zachary Davis started in their place. Wright had 10 points and Davis had seven points and four rebounds. Davis and Jackson in the starting five marked the first time since Nov. 30, 2018 two freshmen cracked the starting lineup (Keyshawn Bryant and AJ Lawson) for Carolina.

TOUGH TRIP TO THE LOWCOUNTRY

> South Carolina was handed three tough losses to a trio of good teams in the Charleston Classic vs. Colorado State (Nov. 17), Davidson (Nov. 18) and Furman (Nov.

CAROLINA BENCH PRODUCTION **SC HIGH** SC-OPP DIFF. BENCH SCORER **GAME** SC State -27 Hankins-Sanford, 5 Wright, 10 Clemson 18-17 Wright, 8 -12 4-15 -9 Gray, Hankins-Sanford, 2 12-31 Wright, 7 6-18 Cooper Jr., 4 -12 +11 Johnson, 6 8-6 +2 Wright, 6

vs. Colorado State 15-27 vs. Davidson vs. Furman USC Upstate at George Washington 20-9 at Georgetown Presbyterian 10-21 -11 Wright, 6 at UAB Wright, 6 6-11 vs. East Carolina -4 Gray, Wright, 2 4-8 Wright, 3 Western Kentucky 5-8 -3 Eastern Michigan

at Vanderbilt Tennessee

at Kentucky Texas A&M

Ole Miss Auburn at Florida

at Georiga Miss. State Arkansas

at Missouri at Ole Miss Vanderbilt at LSU

Alabama at Tennessee at Miss. State Georgia

CAROLINA SPECIALTY STATS

(PP) points in paint; (OT) points off turnovers; (2nd) second chance points; (FB) fast break points

(South Carolina-Opponent)

GAME	PP	OT	2ND	FB
SC State	34-22	16-15	24-6	17-18
Clemson	20-30	16-25	8-6	4-12
vs. Colorado State	14-54	11-19	11-5	0-7
vs. Davidson	30-28	14-14	10-8	11-2
vs. Furman	32-24	4-23	10-10	3-18
USC Upstate	40-36	13-4	10-12	5-2
at George Washington	22-34	10-11	6-23	11-16
at Georgetown	34-36	4-23	21-11	4-10
Presbyterian	36-36	14-10	12-3	8-4
at UAB	26-40	19-14	12-19	10-6
vs. East Carolina	26-22	6-16	16-4	0-10
Western Kentucky	20-26	7-10	11-7	7-11
Eastern Michigan				
at Vanderbilt				
Tennessee				
at Kentucky				
Texas A&M				
Ole Miss				
Auburn				
at Florida				
at Georiga				
Miss. State				
Arkansas				
at Missouri				
at Ole Miss				
Vanderbilt				
at LSU				
Alabama				
at Tennessee				
at Miss. State				
Georgia				
SC Total	334	141	162	87
SC Average	27.8	11.8	13.5	7.3
Opp Total	348	184	114	116
Opp Average	29.0	15.3	9.5	9.7



SOUTHEASTERN **CONFERENCE STANDINGS**

As of Thursday, Dec. 29, 2022

THE STATE OF THE S	C C	0 11
<u>Team</u>	Conference	Overall
Alabama	1-0	10-2
Auburn	1-0	11-2
LSU	1-0	12-1
Missouri	1-0	12-1
Tennessee	1-0	11-2
Georgia	0-0	10-3
South Carolina	0-0	6-6
Texas A&M	0-0	7-5
Vanderbilt	0-0	6-6
Arkansas	0-1	11-2
Florida	0-1	7-6
Kentucky	0-1	8-4
Ole Miss	0-1	8-5
Mississippi State	0-1	11-2

SCORES AND SCHEDULE IN THE SEC

Wednesday, December 28

at Georgia 78, Rider 72

*#7 Tennessee 63, at Ole Miss 59

*at #20 Auburn 61, Florida 58

*at Missouri 89, #19 Kentucky 75

*at LSU 60, #9 Arkansas 57

*#8 Alabama 78, at #21 Mississippi State 67

Friday, December 30

Prairie View A&M at Texas A&M SECN+ 7:00 pm Southeastern La. at Vanderbilt SECN+ 7:00 pm Eastern Mich. at South Carolina SECN+ 7:00 pm

Saturday, December 31

Louisville at #19 Kentucky CBS 12:00 pm

Tuesday, January 3

*South Carolina at Vanderbilt SECN 7:00 pm

*Mississippi State at Tennessee ESPN2 7:00 pm

*LSU at Kentucky ESPN 8:00 pm

*Ole Miss at Alabama SECN 9:00 pm

Wednesday, January 4

*Auburn at Georgia SECN 6:30 pm

*Texas A&M at Florida ESPN2/U 7:00 pm

*Missouri at Arkansas SECN 8:30 pm

ASSOCIATED PRESS TOP 25

Week 8 (Dec. 26, 2022)

RK	TEA	M	REC	PTS	TREND
1	P	Purdue (40)	12-0	1478	-
2		UConn (20)	13-0	1459	-
3	Ч	Houston	12-1	1351	-
4	\$	Kansas	11-1	1299	-
5	A	Arizona	12-1	1274	-
6	\forall	Texas	10-1	1144	1
7	T	Tennessee	10-2	1068	1
8	\mathcal{A}	Alabama	10-2	1067	↑1
9	-	Arkansas	11-1	1017	1
10	(3)	Gonzaga	10-3	940	1
11	Ucla	UCLA	11-2	906	^2
12		Baylor	9-2	888	-
13	Y	Virginia	8-2	861	√ 7
14	U	Miami	12-1	658	↑ 8
15	ÇII	Wisconsin	9-2	570	1 2
16	Ψ	Indiana	10-3	513	1 2
17	I	Duke	10-3	500	√ 3
18	TCU	TCU	10-1	480	12
19	W	Kentucky	8-3	439	~
20	A	Auburn	10-2	237	13
21	2000	Mississippi State	11-1	215	√ 6
22	X	Xavier	10-3	147	14
	•	New Mexico	12-0	147	1 4
24	¥	West Virginia	10-2	126	1 2
25	425	North Carolina	9-4	112	1

Others receiving votes: Charleston 102, Maryland 87, Memphis 74, Illinois 65, Ohio State 59, Virginia Tech 57, Missouri 57, San Diego State 39, Iowa State 19, Marquette 12, Texas Tech 10, Michigan State 7, Providence 6, Kansas State 5, USC 4, San Francisco 1

Dropped from rankings: Illinois 16, Virginia Tech 21, Marquette 24,

COACHES POLL TOP 25

Week 8 (Dec. 26, 2022)

RK	TEA	М	REC	PTS	TREND
1	P	Purdue (25)	12-0	790	-
2		UConn (7)	13-0	772	12
3	H	Houston	12-1	718	
4	\$	Kansas	11-1	695	33
5	A.	Arizona	12-1	673	120
6	\checkmark	Texas	10-1	605	↑ 1
7	-	Arkansas	11-1	541	↑ 1
8	Ucla	UCLA	11-2	540	1
9	A	Alabama	10-2	532	1
10	T	Tennessee	10-2	523	↑ 1
11	(3)	Gonzaga	10-3	493	1
12	Y	Virginia	8-2	483	√ 6
13	哥	Baylor	9-2	477	Ξ
14	I	Duke	10-3	312	12
15	417	Wisconsin	9-2	292	13
16	U	Miami	12-1	290	^6
17	W	Kentucky	8-3	280	↓ 1
18	Ψ	Indiana	10-3	213	13
19	TCU	TCU	10-1	202	-
20		Mississippi State	11-1	169	↓ 5
21	M	Maryland	9-3	96	1 2
22	I	Illinois	8-4	90	√ 6
23	A	Auburn	10-2	88	1
24	¥	West Virginia	10-2	87	1 2
25	X	Xavier	10-3	79	↑ 1

Others receiving votes: Ohio State 70, North Carolina 56, Virginia Tech 50, Memphis 27, New Mexico 26, Missouri 19, Iowa State 17, Kansas State 18, San Diego State 13, Charleston 12, Arizona State 9, Providence 7, USC 7, Marquette 6, Saint Mary's 5, Florida Atlantic 5, Texas Tech 4, Rutgers 4, Michigan State 4, Iowa 2, Utah State 2

Dropped from rankings: Virginia Tech 20, Marquette 25

SERIES BREAKDOWN

> First ever meeting all-time between the two programs.

SOUTH CAROLINA ALL-TIME RECORD VS. EMU H: O-O ; A: O-O ; N: O-O

0 all-time meetings...

TRACKING GG

> Highly touted freshman Gregory "GG" Jackson II is currently one of two freshmen in the country averaging at least 16.0 points and 7.0 rebounds per game. Alabama's Brandon Miller (19.2 points, 8.8 rebounds) is the only other player on the list. Jackon's 16.6 points per game average is second nationally amongst freshmen behind only Miller. Jackson has had four 20-point games this seaosn while Miller has had five.

NATIONAL FRESHMEN SCORING LEADERS

1. Brandon Miller (Alabama) - 19.2 ppg
2. Gregory "GG" Jackson II (South Carolina) - 16.6 ppg
3. Nate Calmese (Lamar) - 16.0
4. Jackson Paveletzke (Wofford) - 15.8
75. Jett Howard (Michigan) - 15.6 ppg
75. Judah Mintz (Syracuse) - 15.6 ppg
7. Gradey Dick (Kansas) - 15.4 ppg
78. Taylor Hendricks (UCF) - 15.3 ppg
78. Brice Sensabaugh (Ohio State) - 15.3 ppg
710. Keyonte George (Baylor) - 15.1 ppg
710. Asher Woods (VMI) - 15.1 ppg

Through games played Dec. 28*



NOTABLE NUMBERS

16.6

Five-star freshman Gregory "GG" Jackson II is averaging 16.6 points per game, the second most by any freshman in the country. He's led the team in scoring six times and has four 20-point games.

17

During his 22 seasons as a head or assistant coach, Paris has been a part of 17 teams that have won 20-or-more games in a season (7x Wisconsin, 5x Akron, 2x Chattanooga, 2x IUP, 1x Wooster).

7

Paris was a part of the Wisconsin coaching staff that made seven straight appearances in the NCAA Tournament. Included in that stretch was a National Championship Game appearance (2015), Final Four (2014) and four Sweet 16s (2011-12, 2016-17).

20). Turnovers and poor shooting plagued the Gamecocks at TD Arena. Freshman GG Jackson continued his strong start, averaging 17.0 points and 7.3 rebounds while shooting 46.7 percent (21-for-45). Chico Carter Jr. had a pair of strong performances with 26 points vs. Davidson and 17 points vs. Furman. He was 10-for-16 from behind the arc in the tournament (62.5 percent).

EXTRA! EXTRA! READ ALL ABOUT HIM -JACKSON II EARNS SEC FRESHMAN OF THE WEEK

> Forward Gregory "GG" Jackson II was named SEC Freshman of the Week on Monday, Nov. 14, after leading the Gamecocks to a pair of wins the first week of the season. He averaged 15.0 points and 9.0 rebounds.

CASH MONEY CARTER CLOSES OUT TI-GERS IN RIVALRY MATCHUP AT CLA

> Chico Carter Jr. went the length of the floor and made a contested jumper with 0.9 seconds left to lead South Carolina to victory over instate rival Clemson, 60-58. The Columbia, S.C., native scored a game-high 16 points and went 4-of-6 from deep. Gregory "GG" Jackson II had 12 points and eight rebounds. Jacobi Wright added 10 points off the bench and Josh Gray contributed with a game-high 10 rebounds and three blocks. It marked the team's first win at home vs. the Tigers since a 68-45 victory on Dec. 19, 2014. New head coach Lamont Paris became the first Gamecock coach since Dave Odom (won 81-59 on 12/8/01 at Clemson) to defeat Clemson in his first season.

NEWCOMERS SHINE NIGHT ONE

> The team opened the season with an 80-77 victory over SC State on Tuesday night led by the oldest player on the team, graduate transfer Hayden Brown, and the youngest player on the team, freshman Gregory "GG" Jackson II; Brown had 21 to lead all scorers and Jackson had 18 points and a game-high 10 rebounds for his first career double-double; sophomore Jacobi Wright had a career-high 14 points after going 3-for-5 behind the arc in the first victory of the Lamont Paris era.

PARIS WELCOMES TWO PALMETTO PRODUCTS ON SIGNING DAY

> Arden Conyers and Collin Murray-Boyles,

both Palmetto State products, each signed National Letters of Intent to continue their athletic careers as Gamecocks in the fall of 2023 on Nov. 9 as a part of the early signing period. They're the first high school signees in Garnet & Black under Paris' watch at Carolina. Conyers, a 6-6, 180-pound guard from Blythewood, S.C., is the third ranked player in the state per 247Sports and No. 4 by On3.com. He ranks just outside the top-200 nationally. An all-region pick last season at Westwood High School, he averaged 18.5 points, 5.8 rebounds and 1.5 assists per game for the Redhawks. He will hit the 1,000-career point mark in his senior season. He was recently named one of five to the South Carolina Basketball Coaches Association (SCBA) Elite Boys Preseason Team. Murray-Boyles, a 6-7, 200-pound forward from Columbia, S.C. is the third-ranked player in the state and No. 117 in his class via On3.com. He is set to finish his high school career this winter at Wasatch Academy in Mount Pleasant, Utah after prepping at AC Flora the past three seasons. He helped lead the Falcons to a 24-7 record as a junior and appearance in the state title game. Murray-Boyles averaged 18.3 points, 11.4 rebounds, 5.3 blocks and 2.5 assists per game last season at Flora. His older brother played collegiately at UNC Pembroke.

ORDER ON THE COURT

> The Honorable L. Casey Manning enters his 30th season as an analyst for men's basketball games on the Gamecock Radio Network. He joined the broadcast team for the 1993-94 season and worked alongside legendary South Carolina play-by-play man Bob Fulton. Manning has worked alongside current play-by-play man Derek Scott since 2016-17. The Gamecocks advanced to the school's first ever Final Four their first year working together. Manning, a Dillon, S.C. native, played for the Gamecocks from 1970-73 and made history as the first African-American scholarship player in program history. He graduated from the South Carolina School of Law in 1977 and has served as Circuit Court Judge for the Fifth Judicial Court since 1994. Manning will retire on Dec. 31 this year. > He joins Dave Kellum (33rd season as Ole Miss pxp) as the only members of the 30-year club on radio broadcast in the SEC.

WATCH LIST SZN

> GG Jackson was one of 20 players in the country to be named to the Karl Malone Power Forward of the Year Award Watch List on Oct. 27, 2022. He joined former Gamecock Chris Silva (2015-19) as the only Carolina players on the watch list in the nine-year history of the award.

BY THE NUMBERS

- **51** The Gamecocks had a season-high 51 rebounds vs. WKU (Dec. 22). It's the second time the team has had 50-plus rebounds this season.
- 16 GG Jackson pulled down a career-high 16 rebounds in a win over WKU (Dec. 22). It was the most rebounds in a game by a Gamecock since Chris Silva had 17 boards on March 5, 2019 in a victory at Texas A&M. Jackson added 12 points in the game for his team leading second double-double.
- **3-0** South Carolina is 3-0 this season in games with 10 or fewer turnovers.
- **20 -** Gregory "GG" Jackson II has four 20-point performances on his resume so far this season. He's scored in double-figures in all 11 games this season and has led the team in scoring six times.
- **3.8** Meechie Johnson is currently averaging 3.8 assists per game (7th in the SEC). The last Gamecock to average 4.0 or more assists per game was Devan Downey (4.5) during the 2008-09 season.
- **50** South Carolina had 50 rebounds vs. Clemson (Nov. 11), the first 50+ rebound game for the Gamecocks vs. a Power Five opponent since pulling down 52 vs. Alabama (Feb. 7, 2017), a game that went four overtime periods.
- **6 &** 7 Gregory "GG" Jackson II, a Columbia native, steps on campus ranked No. 6 in the final 247Sports and No. 7 in the final On3 player rankings for the 2022 class after reclassifying from 2023 over the summer.
- **18 & 10** Jackson got his career going in emphatic fashion with 18 points and 10 rebounds in his debut as a Gamecock, an 80-77 win over SC State (Nov. 8) in the opener at CLA.
- **1,402** Graduate transfer Hayden Brown scored 1,402 career points for The Citadel over five seasons, which is the seventh-most in program history.
- **2** Brown is one of two players in The Citadel's history to score 1,400 points and collect 700 rebounds in his career. A 6-5, 234-pound forward, he averaged 18.8 points and 9.5 rebounds per game in 2021-22.
- .691 New head coach Lamont Paris spent the past five seasons as head coach at Chattanooga. He led the team to a 65-29 record the last three seasons and a berth in the 2022 NCAA Tournament after winning the SoCon Tournament Championship.
- 12 Paris was an assistant for 17 seasons prior to becoming a head coach in 2017-18. He was

- a part of 12 NCAA Tournament appearances as an assistant (NCAA Division I and II), including a pair of Final Fours at Wisconsin in 2014 and 2015.
- 17 In 22 seasons as a head or assistant coach in college, Paris has been a part of 17 teams that have won 20-or-more games in a season.
- **8** Carolina's roster features eight new players, including four transfers: Benjamin Bosmans-Verdonk (Illinois), Hayden Brown (The Citadel), Ebrima Dibba (Coastal Carolina) and Meechie Johnson (Ohio State).

KEY STAT

South Carolina had a season-low six turnovers in the team's win over Presbyterian on Dec. 11. The Gamecocks are 3-0 in games with 10 or fewer turnovers this season.

ROSTER BREAKDOWN

Returning Letterwinners (6)

Ja'Von Benson

Chico Carter Jr.

Ford Cooper Jr.

Josh Gray

Tre-Vaughn Minott

Jacobi Wright

Guards (7)

Chico Carter Jr.

Ford Cooper Jr.

Zachary Davis

Ebrima Dibba

Meechie Johnson

Eli Sparkman

Jacobi Wright

Forwards (7)

Ja'Von Benson

Benjamin Bosmans-Verdonk

Hayden Brown

Josh Gray

Daniel Hankins-Sanford

Gregory "GG" Jackson

Tre-Vaughn Minott

By Height

Eli Sparkman (6-0)

Chico Carter Jr. (6-2)

Meechie Johnson (6-2)

Jacobi Wright (6-2)

Ford Cooper Jr. (6-3)

Ebrima Dibba (6-5)

Hayden Brown (6-5)

Ja'Von Benson (6-7)

Zachary Davis (6-7)

Daniel Hankins-Sanford (6-7)

Tre-Vaughn Minott (6-8)

Benjamin Bosmans-Verdonk (6-9)

Gregory "GG" Jackson (6-9)

Josh Gray (7-0)

2022-23 SOUTH CAROLINA MEN'S BASKETBALL ROSTER

Alphabetical Roster

No.	Name	Pos.	Ht.	Wt.	Cl.	Exp.	Hometown // Last School
21	Ja'Von Benson	F	6-7	253	JR	2L	Columbia, S.C. // Ridge View
31	Benjamin Bosmans-Verdonl	κF	6-9	250	RJR	3L	Lommel, Belgium // Illinois
10	Hayden Brown	F	6-5	234	GR	4L	Greer, S.C. // The Citadel
2	Chico Carter Jr.	G	6-2	192	SR	3L	Columbia, S.C. // Murray State
44	Ford Cooper Jr.	G	6-3	193	SR	1L	Charlotte, N.C. // Missouri State
12	Zachary Davis	G	6-8	192	FR	HS	Denmark, S.C. // Denmark-Olar
0	Ebrima Dibba	G	6-5	214	RSR	4L	Bredäng, Sweden // Coastal Carolina
33	Josh Gray	F	7-0	255	JR	2L	Brooklyn, N.Y. // LSU
30	Daniel-Hankins Sanford	F	6-7	233	FR	HS	Charlotte, N.C. // Julius L. Chambers (Charlotte, N.C.)
23	Gregory "GG" Jackson II	F	6-9	215	FR	HS	Columbia, S.C. // Ridge View
5	Meechie Johnson	G	6-2	180	SO	2L	Cleveland, Ohio // Ohio State
4	Tre-Vaughn Minott	F	6-8	258	JR	2L	Montreal, Quebec // NBA Academy Latin America (Mexico City)
14	Eli Sparkman	G	6-0	153	FR	HS	Cleveland, Tenn. // Baylor School (Chattanooga, Tenn.)
1	Jacobi Wright	G	6-2	188	SO	1L	Fort Mill, S.C. // Legacy Early Colleg

Numerical Roster

Numerical Roster							
No.	Name	Pos.	Ht.	Wt.	Cl.	Exp.	Hometown // Last School
0	Ebrima Dibba	G	6-5	214	RSR	4L	Bredäng, Sweden // Coastal Carolina
1	Jacobi Wright	G	6-2	188	SO	1L	Fort Mill, S.C. // Legacy Early College
2	Chico Carter Jr.	G	6-2	192	SR	3L	Columbia, S.C. // Murray State
4	Tre-Vaughn Minott	F	6-8	258	JR	2L	Montreal, Quebec // NBA Academy Latin America (Mexico City)
5	Meechie Johnson	G	6-2	180	SO	2L	Cleveland, Ohio // Ohio State
10	Hayden Brown	F	6-5	234	GR	4L	Greer, S.C. // The Citadel
12	Zachary Davis	G	6-8	192	FR	HS	Denmark, S.C. // Denmark-Olar
14	Eli Sparkman	G	6-0	153	FR	HS	Cleveland, Tenn. // Baylor School (Chattanooga, Tenn.)
21	Ja'Von Benson	F	6-7	253	JR	2L	Columbia, S.C. // Ridge View
23	Gregory "GG" Jackson II	F	6-9	215	FR	HS	Columbia, S.C. // Ridge View
30	Daniel-Hankins Sanford	F	6-7	233	FR	HS	Charlotte, N.C. // Julius L. Chambers (Charlotte, N.C.)
31	Benjamin Bosmans-Verdonk	κF	6-9	250	RJR	3L	Lommel, Belgium // Illinois
33	Josh Gray	F	7-0	255	JR	2L	Brooklyn, N.Y. // LSU
44	Ford Cooper Jr.	G	6-3	193	SR	1L	Charlotte, N.C. // Missouri State

Head Coach: Lamont Paris (Wooster, '96; Indiana State '00)

Assistant Coach: Tim Buckley (Bemidji State, '88)

Assistant Coach: Tanner Bronson (Wisconsin, '08)

Assistant Coach: Eddie Shannon (Florida, '99)

Strength & Conditioning Coach: Scott Greenawalt (Muskingum College, '98)

Director of Basketball Operations: Colby Arendale (Chattanooga, '18)

Director of Player Development: David McKinley (Ohio, '13)

Director of Video Services: Roman DiPasquale (Wisconsin, '11)

Athletic Trainer: Mark Rodger (Buffalo, '01)

Special Assistant to the Head Coach: Carey Rich (South Carolina, '95)

Associate Director of Athletics Communications and Public Relations: Michael DeBates (Iowa State, '14)

TOP RETURNING ...

Scorer	Carter Jr., 4.2 ppg
Rebounder	Benson, 4.2 rpg
Assist Maker	Wright, 1.8 apg
FG Shooter *	Carter Jr., 40.7%
3-Point FG Shooter \$	Carter Jr, 37.9%
FT Shooter \$	Carter Jr., 82.6%
Shot Blocker	Gray, 0.7 bpg
Steal Maker	Wright, 0.5 spg

^{*} at least 75 attempts \$ at least 20 attempts

PRONUNCIATION GUIDE

- JUH-Von Benson
- Ee-BRIME-uh DEEB-ah
- Tre-Vaughn MY-not
- Benjamin BOSE-mans-ver-DONK



HEAD COACH LAMONT PARIS

HEAD COACH | SIXTH SEASON OVERALL | 93-78 (.544) | FIRST SEASON AT SOUTH CAROLINA | 6-6 (.500)

THE PARIS FILE

COACHING

Experience 26th year

College Head Coach Experience

6th season

Hire Date At Carolina
Thursday, March 24, 2022

PERSONAL

<u>Hometown</u>

Findlay, Ohio

<u>Alma Mater</u>

Wooster, 1996 (Bachelors - Economics) Indiana State, 2000 (Masters - Rec. & Sport Mgmt.)

COACHING RESUME

College Assistant Coach Wooster, 1997-98

DePauw, 1998-99

IUP, 2000-04

Akron, 2004-10

Wisconsin, 2010-17

College Head Coach

Chattanooga, 2017-22

South Carolina, 2022-present

Lamont Paris, who has been a part of nine NCAA Division I Tournaments and 17 twenty-win seasons as a college head and assistant coach, was named the University of South Carolina's 33rd head coach by Director of Athletics Ray Tanner on Thursday, March 24, 2022.

Paris, 47, is the first African-American head coach in the history of the Gamecock men's basketball program.

Paris comes to Carolina after five seasons as the head coach at University of Tennessee at Chattanooga, coaching the Mocs to an 87-72 overall record (.547), including a 65-29 mark the last three seasons.

This past season, he led the Mocs to their first Southern Conference title and NCAA berth since 2016. Chattanooga finished the season with a 27-8 mark. He was one of 20 finalists for the Hugh Durham Award, given by CollegeInsider.com to the top Division I mid-major coach in college basketball. The Mocs' NCAA NET ranking improved in each of his seasons at Chattanooga, finishing with a 63 ranking this season.

In his 17 seasons as a collegiate assistant coach prior to becomming head coach at Chattanooga, teams associated with Paris were 497-217 (.696) with five conference titles and 12 NCAA Tournament appearances (Division I and II), reaching two Final Fours.

Paris spent seven seasons as an assistant at Wisconsin from 2010-17 working for Bo Ryan and Greg Gard. The Badgers went to the NCAA Tournament every year with four Sweet 16 appearances and back-to-back trips to the Final Four in 2014 and 2015. Wisconsin played for the National Championship in 2015 after going 36-4 and winning both the Big Ten regular season and tournament titles. The Badgers took down No. 1 overall seed Kentucky in the National Semifinal, ending the Wildcats' previously undefeated season.

Prior to joining the Wisconsin staff, he was an assistant coach at Akron for five seasons (2005-10) under head coach Keith Drambrot (coached LeBron James at St. Vincent-St. Mary High School for two seasons).

Paris was on the Zips staff in 2005-06 season when the squad achieved its first 20-win season since 1974-75, going 23-10. Akron won 20-or-more games in each of Paris' years on the staff. The Zips were 2009 Mid-American Conference Champions and earned NIT bids in 2006 and 2008 and went to the CBI in 2010.



PARIS' CAR	EER RECOR	D, YEAR-BY-YEAR		
SEASON	RECORD	CONFERENCE (FINISH)	POSTSEASON	
2017-18 (CHATT)	10-23	3-15 (10th)	-	
2018-19 (CHATT)	12-20	7-11 (5th)	-	
2019-20 (CHATT)	20-13	10-8 (T-5th)	-	
2020-21 (CHATT)	18-7	9-7 (4th)	-	
2021-22 (CHATT)	27-8	14-4 (1st)	0-1; NCAA First Round	
2022-23 (SC)	4-4	-	-	
Totals	93-78 (.544)	43-45 (.489)	0-1 (.000) • 1 NCAA	

GAMECOCK SUPERLATIVES UNDER PARIS

Most Field Goals Made

T1. 28, at Georgetown, Dec. 3, 2022 T1. 28, vs. USC Upstate, Nov. 25, 2022 3. 27, vs. Presbyterian, Dec. 11, 2022 T4. 26, at UAB, Dec. 14, 2022 T4. 26, vs. SC State, Nov. 8, 2022

Most Field Goals Attempted

1. 65, at George Washington, Nov. 30, 2022 T2. 64, vs. WKU, Dec. 22, 2022 T2. 64, vs. Clemson, Nov. 11, 2022 4. 62, at Georgetown, Dec. 3, 2022 T5. 61, at UAB, Dec. 14, 2022 T5. 61, vs. Colorado State, Nov. 17, 2022

Highest Field Goal Percent

1. 49.1 percent (27-55), vs. Presbyterian, Dec. 11, 2022 2. 47.5 percent (28-59), vs. USC Upstate, Nov. 25, 2022 3. 45.2 percent (28-62), at Georgetown, Dec. 3, 2022 4. 44.9 percent (22-49), vs. Furman, Nov. 20, 2022 5. 44.1 percent (26-59), vs. SC State, Nov. 8, 2022

Lowest Field Goal Percent

1. 31.1 perecent (19-61), vs. Colorado State, Nov. 17, 2022 2. 32.3 percent (21-65), at George Washington, Nov. 30, 2022 T3. 34.4 percent (22-64), vs. WKU, Dec. 22, 2022 T3. 34.4 percent (22-64) vs. Clemson, Nov. 11, 2022 5. 38.2 percent (21-55) vs. East Carolina, Dec. 17, 2022

Most 3-Point Field Goals Made

T1. 10, at UAB, Dec. 14, 2022 T1. 10, at Georgetown, Dec. 3, 2022 T1. 10, vs. Clemson, Nov. 11, 2022 4. 9, vs. WKU, Dec. 22, 2022 T5. 8, vs. Presbyterian, Dec. 11, 2022 T5. 8, at George Washington, Nov. 30, 2022 T5. 8, vs. Colorado State, Nov. 17, 2022

Most 3-Point Field Goals Attempted

1. 31, at Georgetown, Dec. 3, 2022 2. 28, vs. WKU, Dec. 22, 2022 T3. 26, vs. Colorado State, Nov. 17, 2022 T3. 26, vs. Clemson, Nov. 11, 2022 T5. 25, at UAB, Dec. 14, 2022 T5. 25, at George Washington, Nov. 30, 2022

Highest 3-Point Field Goal Percentage (min. 10 attempts)

1. 40.0 (10-25), at UAB, Dec. 14, 2022 2. 38.5 (10-26), vs. Clemson, Nov. 11, 2022 3. 36.4 (8-22), vs. Presbyterian, Dec. 11, 2022 4. 35.0 percent (7-20), vs. SC State, Nov. 8, 2022 5. 33.3 percent (6-18), vs. Davidson, Nov. 18, 2022

Most Free Throws Made

1. 21, vs. SC State, Nov. 8, 2022 2. 12, vs. WKU, Dec. 22, 2022 3. 10, vs. Davidson, Nov. 18, 2022 4. 9, vs. Furman, Nov. 20, 2022 T5. 8, vs. ECU, Dec. 17, 2022 T5. 8, at UAB, Dec. 14, 2022 T5. 8, at Georgetown, Dec. 3, 2022 T5. 8, vs. USC Upstate, Nov. 25, 2022

Most Free Throws Attempted

1. 30, vs. SC State, Nov. 8, 2022 2. 25, vs. WKU, Dec. 22, 2022 3. 16, vs. Furman, Nov. 20, 2022 4. 15, vs. Davidson, Nov. 18, 2022 T5. 13, vs. ECU, Dec. 17, 2022 T5. 13, at UAB, Dec. 14, 2022 T5. 13, at Georgetown, Dec. 3, 2022 T5. 13, vs. Clemson, Nov. 11, 2022

Highest Free Throw Percentage (min. 10 attempts) 1. 72.7 percent (8-11), vs. USC Upstate, Nov. 25, 2022 2. 66.7 percent (10-15), vs. Davidson, Nov. 18, 2022 3. 65.6 percent (21-32), vs. SC State, Nov. 8, 2022 T4. 61.5 percent (8-13), vs. ECU, Dec. 17, 2022 T4. 61.5 percent (8-13), at UAB, Dec. 14, 2022 T4. 61.5 percent (8-13), at Georgetown, Dec. 3, 2022

Most Offensive Rebounds

1. 19, vs. Clemson, Nov. 11, 2022 2. 17, vs. WKU, Dec. 22, 2022 T3. 15, vs. ECU, Dec. 17, 2022 T3. 15, at Georgetown, Dec. 3, 2022 T3. 15, at George Washington, Nov. 30, 2022

Most Defensive Rebounds

1. 34, vs. WKU, Dec. 22, 2022 2. 31, vs. Clemson, Nov. 11, 2022 3. 26, vs. SC State, Nov. 8, 2022 4. 25, vs. Colorado State, Nov. 17, 2022 T5. 24, at Georgetown, Dec. 3, 2022 T5. 24, vs. Davidson, Nov. 18, 2022

Most Total Rebounds

1. 51, vs. WKU, Dec. 22, 2022 2. 50, vs. Clemson, Nov. 11, 2022 3. 40, vs. SC State, Nov. 8, 2022 4. 39, at Georgetown, Dec. 3, 2022 5. 36, vs. Davidson, Nov. 18, 2022

Most Personal Fouls

1. 22, vs. WKU, Dec. 22, 2022 T2. 19, at Georgetown, Dec. 3, 2022 T2. 19, vs. Colorado State, Nov. 17, 2022 4. 18, vs. Davidson, Nov. 18, 2022 T5. 17, at UAB, Dec. 14, 2022 T5. 17, vs. SC State, Nov. 8, 2022

1. 80, vs. SC State, Nov. 8, 2022 2. 74, at Georgetown, Dec. 3, 2022 3. 70, at UAB, Dec. 14, 2022 4. 68, vs. USC Upstate, Nov. 25, 2022 5. 65, vs. WKU, Dec. 22, 2022

Fewest Points

1. 53, vs. Colorado State, Nov. 17, 2022 2. 55, at George Washington, Nov. 30, 2022 3. 56, vs. ECU, Dec. 17, 2022 T4. 60, vs. Clemson, Nov. 11, 2022 T4. 60, vs. Furman, Nov. 20, 2022 T4. 60, vs. Davidson, Nov. 18, 2022

Most Assists

1. 18, at Georgetown, Dec. 3, 2022 2. 15, at UAB, Dec. 14, 2022 T3. 13, at George Washington, Nov. 30, 2022 T3. 13, vs. Clemson, Nov. 11, 2022 T3. 13, vs. Furman, Nov. 20, 2022

Fewest Turnovers

1. 6, vs. Presbyterian, Dec. 11, 2022 2. 8, vs. USC Upstate, Nov. 25, 2022 3. 10, vs. WKU, Dec. 22, 2022 T4. 11, at George Washington, Nov. 30, 2022 T4. 11, vs. SC State, Nov. 8, 2022

Most Turnovers

1. 19, vs. Clemson, Nov. 11, 2022 2. 17, vs. Furman, Nov. 20, 2022 T3. 16, at Georgetown, Dec. 3, 2022 T3. 16, vs. Davidson, Nov. 18, 2022 T3. 16, vs. Colorado State, Nov. 17, 2022

Most Blocks

1. 7, vs. Davidson, Nov. 18, 2022 2. 5, vs. SC State, Nov. 8, 2022 T3. 4, at UAB, Dec. 14, 2022 T3. 4, at George Washington, Nov. 30, 2022 T3. 4, vs. USC Upstate, Nov. 25, 2022 T3. 4, vs. Clemson, Nov. 11, 2022

1. 9, vs. ECU, Dec. 17, 2022 2. 8, vs. Davidson, Nov. 18, 2022 3. 6, vs. Clemson, Nov. 11, 2022 T4. 5, at George Washington, Nov. 30, 2022 T4. 5, vs. USC Upstate, Nov. 25, 2022 T4. 5, vs. Presbyterian, Dec. 11, 2022

Most Points By Opponent

1. 85, Colorado State, Nov. 17, 2022 2. 84, UAB, Dec. 14, 2022 73. 79, George Washington, Nov. 30, 202273. 79, Furman, Nov. 20, 202277, SC State, Nov. 8, 2022

Fewest Points By Opponent 1. 53, USC Upstate, Nov. 25, 2022 2. 57, Presbyterian, Dec. 11, 2022 3. 58, WKU, Dec. 22, 2022 4. 60, Clemson, Nov. 11, 2022 5. 64, ECU, Dec. 17, 2022

Most Field Goals Made By Opponent 1. 35, Colorado State, Nov. 17, 2022 T2. 30, UAB, Dec. 14, 2022 T2. 30, George Washington, Nov. 30, 2022 T2. 30, Furman, Nov. 20, 2022 T5. 28, at Georgetown, Dec. 3, 2022 T5. 28, SC State, Nov. 8, 2022

Fewest Field Goals Made By Opponent

1. 20, WKU, Dec. 22, 2022 2. 22, ECU, Dec. 17, 2022 3. 23, Clemson, Nov. 11, 2022 T4. 24, Presbyterian, Dec. 11, 2022 T4. 24, USC Upstate, Nov. 25, 2022

Highest Opponent Field Goal Percent

1. 58.3 (35-60), Colorado State, Nov. 17, 2022 2. 52.2 (24-46), Presbyterian, Dec. 11, 2022 T3. 50.8 (30-59), George Washington, Nov. 30, 2022 T3. 50.8 (30-59), Furman, Nov. 20, 2022 5. 50.0 (22-41), ECU, Dec. 17, 2022

Lowest Opponent Field Goal Percent

1. 36.4 percent (20-55), WKU, Dec. 22, 2022 2. 37.3 percent (23-61), Clemson, Nov. 11, 2022 3. 43.1 percent (28-65), at Georgetown, Dec. 3, 2022 4. 43.8 percent (28-64), SC State, Nov. 8, 2022 T5. 44.8 percent (30-67), UAB, Dec. 14, 2022 T5. 44.8 percent (26-58), Davidson, Nov. 18, 2022

Most Rebounds By Opponent

1. 41, UAB, Dec. 14, 2022 T1. 40, George Washington, Nov. 30, 2022 T1. 40, Colorado State, Nov. 17, 2022 3. 36, at Georgetown, Dec. 3, 2022 4. 34, Furman, Nov. 20, 2022 5. 33, SC State, Nov. 8, 2022

Fewest Rebounds By Opponent

1. 25, Presbyterian, Dec. 11, 2022 T2. 28, ECU, Dec. 17, 2022 T2. 28, USC Upstate, Nov. 25, 2022 4. 31, WKU, Dec. 22, 2022 T5. 32, Clemson, Nov. 11, 2022 T5. 32, Davidson, Nov. 18, 2022

Most Turnovers By Opponent T1. 13, USC Upstate, Nov. 25, 2022

T1. 13, Davidson, Nov. 18, 2022 T1. 13, Clemson, Nov. 11, 2022 T4. 12, UAB, Dec. 14, 2022 T4. 12, George Washington, Nov. 30, 2022 T4. 12, Furman, Nov. 20, 2022

GAMECOCK BASKETBALL ASSISTANT COACHES & SUPPORT STAFF



> Tanner Bronson, Assistant Coach (Wisconsin, '08)

- Served in same capacity at Chattanooga the past five seasons (2017-22) under Paris
- Was assistant at St. Louis (2012-16) prior to joining the Mocs; team won 103 games in his five seasons there and made three NCAA appearances, winning a game each time
- Went from manager, to walk-on to scholarship player at Wisconsin under Bo Ryan ; was on four NCAA teams (Elite Eight in 05' and Sweet Sixteen in 08')



> Tim Buckley, Assistant Coach (Bemidji State, '88)

- Most recently was at UNLV (2019-22); was a scout for two seasons with the Minnesota Timberwolves (2017-19)
- Was on staff for the entire Tom Crean tenure at Indiana where he was a part of two Big Ten titles (2013, 2016), four NCAA Appearances, including three trips to the Sweet Sixteen; the Hooisers went 138-69 (.667) the last six seasons he was there
- Has had two stints as a head coach at Ball State (2000-06) and Rockford (1989-93)



> Eddie Shannon, Assistant Coach (Florida, '99)

- Served in same capacity at Chattanooga the past three seasons (2019-22) under Paris; also was assistant at Canisius (2017-19)
- Played professionally overseas for 10 seasons with stops in Italy, France, Russia, Sweden, Croatia, Latvia, Greece, Australia, and Cyprus
- Four-year starter at Florida (1995-99), helping usher in the Billy Donovan era in Gainesville; scored 1,168 career points and left as the career leader in steals (204); only player in school history with 200+ steals and he was also second in assists (493)



> Colby Arendale, Director of Operations (Chattanooga, '18)

- Served in the same capacity at Chattanooga under Paris for the past three seasons (2019-22)
- Was a student manager in 2017-18 and then a graduate manager for the Mocs from 2018-19
- Recently completed his MBA



> David McKinley, Director of Player Development (Ohio, '13)

- Was on Paris' staff at Chattanooga for five seasons (2017-22) in variety of roles
 Served as an assistant coach for the Mocs the last three seasons (2019-22)
- Played collegiately at Ohio University where he was a four-year letterwinner from 2010-13; team captain his last two years and member of Bobcat team that won school record 29 games and advanced to the Sweet Sixteen



> Carey Rich, Special Assistant to the Head Coach (South Carolina, '95)

- First official hire of the Paris era at South Carolina
- Served the past seven years as rec superintendent with the City of Columbia's Parks and Recreation Department;
- Played one season at Western Carolina before returning home to finish his career with the Gamecocks (1993-95); scored 784 career points in Garnet & Black and dished out 340 assists in 79 games; his 4.30 assists per game average is sixth all-time at Carolina



> Roman DiPasquale, Director of Video Services (Wisconsin, '11)

- Was on the Chattanooga staff the last five seasons (2017-22) in a variety of roles
- Worked as the video coordinator at Stanford (2014-16)
- Also has stints in the NBA with Portland (2013-14) and Philadelphia (2011-12); was a student manager at Wiscon-



> Scott Greenawalt, Strength & Conditioning Coach (Muskingum College, '98)

- Enters his 11th season with men's basketball program in 2022-23; worked with men's and women's basketball at Kansas State from 2006-12 before coming to South Carolina with head coach Frank Martin
- Was a part of the staff for the best season in school history which culminated with a trip to the 2017 Final Four



Rodger Athletic Trainer



Jack Samonsky Graduate Assistant



Michael DeBates Associate Director Communications & Public Relations



Joe O'Clair Assistant AD Marketing & Fan Experience



Danie Carter Creative Media Producer



Leevy Johnson Life Coach/ Director of Team Development



Jeremy **Ford** Sports Dietician



COLONIAL LIFE ARENA (CELEBRATING 20 YEARS THIS SEASON)

HOME OF GAMECOCK BASKETBALL [COLONIAL LIFE ARENA RECORD: 228-106 (.683)]

FUN FACTS ABOUT COLONIAL LIFE ARENA

- > 16,880 cubic yards of earth moved, which is enough to fill 222 swimming pools
- > 3,848 tons of steel, which would weigh equal to 96,200 quarters, which would equal \$24,050
- > 125 miles of cable, which would stretch between Columbia and Folly Beach
- > **1,872** tons of cooling, which would cool an average of 12 grocery stores
- > 205,384 bricks and 60,137 concrete blocks, which would stretch the entire length of Lake Murray (41 miles)
- > **8,750** gallons of paint, which would paint approximately 115 average Columbia 2-story houses
- > 4,781 square yards of carpet, which would carpet approximately the field at Williams-Brice Stadium
- > **443** people working on building the arena at a given time, which would staff 44 fast food restaurants
- > 1,158,000 man-hours to complete Colonial Life Arena, which would equal two working hours from each person living in the Columbia Metro area



CHRIS SILVA THROWS IN A SILVA SLAM FOR TWO OF HIS 27 POINTS THAT LED THE GAMECOCKS TO VICTORY VS. NO. 18 KENTUCKY, 76-68, ON JAN. 16, 2018. CAROLINA TRAILED BY AS MANY AS 14 POINTS IN THE SECOND HALF.

KEY ARENA DATES/ MEMORABLE MOMENTS

- > April 2001 Construction begins
- > **Nov. 24, 2002 -** Carolina defeates ETSU, 71-66, in its first contest in the building
- > Jan. 8, 2003 The Gamecocks post a 55-49 win in the first SEC contest at the building over Ole Miss.
- > March 15, 2006 Carolina defeats Western Kentucky, 74-55, in the first round of the Postseason NIT. The Gamecocks would go on to win their second straight NIT Championship later that month.
- > **Jan. 21, 2009** Zam Fredrick scores on a last second lay-in to propel the Gamecocks past Florida, 70-69, at the buzzer. Carolina would go on to capture the 2009 SEC Eastern Division Co-Championship.
- > **Jan. 26, 2010** Led by heralded senior Devan Downey, Carolina posted its first win over a No. 1 ranked opponent (AP poll) in school history when it defeated top-ranked Kentucky, 68-62.
- > **Feb. 7, 2017** The Gamecocks would battle Alabama into a four-overtime contest, with the Crimson Tide eventually closing the 90-86 win. Senior guard Sindarius Thornwell scored 44 points and pulled down 21 rebounds in the game. Carolina would go on to its first Final Four in program history later that season.
- > **Nov. 15, 2019** Carolina captures its 200th victory at Colonial Life Arena with a 90-63 win over Cleveland State.





DEVAN DOWNEY VS. KENTUCKY, JAN. 26, 2010 - HE SCORED 30 POINTS AS CAROLINA BEAT THE TOP-RANKED WILDCATS, 68-62.



SINDARIUS THORNWELL HIGH FIVES FANS AFTER SOUTH CAROLINA'S 61-46 WIN VS. NO. 25/24 MICHIGAN ON NOV. 23, 2016.

2022-23 GAMECOCK SUPERLATIVES

At home On the road	5-0 1-2
At neutral sites	0-4
In overtime	0-0
vs. Top 25 team vs. Top 10 team	0-0
vs. Top 3 team	0-0
Leading at half	4-1
Trailing at half Tied at half	2-5 0-0
Shooting 50% or better	0-0
Shooting between 39-49.9%	4-3
Shooting less than 39% Opp. shooting 50% or better	2-3 1-4
Opp. shooting between 39-49.9%	3-2
Opp. shooting less than 39%	2-0
Shooting better than opp. Shooting worse then/equal to opp.	3-0 3-6
Starters out-score opp. starter	6-1
Opp. starters score/equal more	0-5
Bench out-scores opp. bench Opp. bench scores/equals more	2-1 4-5
Having more FTs than opp.	4-3
Having equal/less FTs than opp.	2-4
Have more TOs than opp.	4-5 2-1
Having equal/less TOs than opp. Having more rebounds than opp.	5-2
Having equal/less rebounds than opp.	1-4
Making 6 or more 3FGs	5-6
Having 15 or more assists Score more points in paint than opp.	1-1 2-2
Scoring equal/less points in paint than opp.	4-4
Scoring more points off TOs than opp.	3-1
Scoring equal/less points off TOs than opp. Scoring more 2nd-chance points than opp.	3-5 4-3
Scoring equal/less 2nd-chance points than opp.	2-3
Scoring more fast break points than opp.	2-2
Scoring equal/less fast break points than opp. Wearing White uniforms	4-4 5-3
Wearing Garnet uniforms	1-1
Wearing Black uniforms	0-2
Wearing Throwback White uniforms Wearing Throwback Garnet uniforms	1-2 0-0
Playing on live TV/live broadcast	6-6
Playing in November	3-4
Playing in December Playing in January	3-2 0-0
Playing in February	0-0
Playing in March	0-0
Playing a day-game Playing a night-game	2-2 4-4
Playing on Sunday	1-0
Playing on a Monday	0-0
Playing on a Tuesday	1-0
Playing on a Wednesday Playing on a Thursday	0-2 1-1
Playing on a Friday	2-1
Playing on a Saturday	1-1
Playing on a Sunday Scoring margin is 5 points or less	0-1 3-0
Margin is between 6-10	1-2
Margin is between 11-20	2-2
Margin is more than 20 Scoring 59 points or less	0-2
Scoring 60-69 points	4-2
Scoring 70-79 points	1-0
Scoring 80-89 points	1-0
Scoring 90-99 points Scoring 100+ points	0-0
MISCELLANEOUS	
Current streak	W1
Home court streak	W5
Away streak Neutral court streak	L1 L4

Scoring Leaders	'22-23	Career
Chico Carter Gregory "GG" Jackson II	3 6	15 6
Hayden Brown	2	2*
Meechie Johnson	1	1*
Rebounding Leaders Gregory "GG" Jackson II	'22-23	Career 7
Josh Gray	4	7*
Hayden Brown Benjamin Bosmans-Verdonk	2 1	2* 1*
Ja'Von Benson	•	1
Assists Leaders	'22-23	Career
Jacobi Wright Meechie Johnson	4 6	12 6*
Chico Carter	3	5*
Benjamin Bosmans-Verdonk Ja'Von Benson	2	2* 1
	200.00	Commen
Blocks Leaders Josh Gray	'22-23 7	Career 11*
Gregory "GG" Jackson II Tre-Vaughn Minott	5	5 4
Hayden Brown	2	2*
Benjamin Bosmans-Verdonk Ja'Von Benson	1	1* 1
Jacobi Wright		1
Steals Leaders	'22-23	Career
Chico Carter Gregory "GG" Jackson II	3 6	8* 6
Hayden Brown	5	5*
Meechie Johnson Zachary Davis	4 3	4* 3
Josh Gray		2*
Benjamin Bosmans-Verdonk Jacobi Wright	2 1	2* 2
Ford Cooper Jr.	1	1 1
Tre-Vaughn Minott Ja'Von Benson		1
D 11 F: 6 :		
Double-Figure Scoring	'22-23	Career
Double-Figure Scoring Hayden Brown	*22-23 8 5	73
Hayden Brown Chico Carter		
Hayden Brown Chico Carter Gregory "GG" Jackson II Meechie Johnson	8 5 12 5	73 33 12 7
Hayden Brown Chico Carter Gregory "GG" Jackson II Meechie Johnson Jacobi Wright	8 5 12 5 3	73 33 12 7 5
Hayden Brown Chico Carter Gregory "GG" Jackson II Meechie Johnson Jacobi Wright	8 5 12 5	73 33 12 7
Hayden Brown Chico Carter Gregory "GG" Jackson II Meechie Johnson Jacobi Wright 20+ points Hayden Brown Chico Carter	8 5 12 5 3 '22-23	73 33 12 7 5 Career 24 9
Hayden Brown Chico Carter Gregory "GG" Jackson II Meechie Johnson Jacobi Wright 20+ points Hayden Brown	8 5 12 5 3 '22-23	73 33 12 7 5 Career
Hayden Brown Chico Carter Gregory "GG" Jackson II Meechie Johnson Jacobi Wright 20+ points Hayden Brown Chico Carter Gregory "GG" Jackson II Meechie Johnson	8 5 12 5 3 '22-23	73 33 12 7 5 Career 24 9 4
Hayden Brown Chico Carter Gregory "GG" Jackson II Meechie Johnson Jacobi Wright 20+ points Hayden Brown Chico Carter Gregory "GG" Jackson II	8 5 12 5 3 '22-23	73 33 12 7 5 Career 24 9 4
Hayden Brown Chico Carter Gregory "GG" Jackson II Meechie Johnson Jacobi Wright 20+ points Hayden Brown Chico Carter Gregory "GG" Jackson II Meechie Johnson 30+ points	8 5 12 5 3 '22-23	73 33 12 7 5 Career 24 9 4 1 Career
Hayden Brown Chico Carter Gregory "GG" Jackson II Meechie Johnson Jacobi Wright 20+ points Hayden Brown Chico Carter Gregory "GG" Jackson II Meechie Johnson 30+ points Hayden Brown Double-Figure Rebounding Hayden Brown	8 5 12 5 3 '22-23 1 1 4 1 '22-23	73 33 12 7 5 Career 24 9 4 1 Career 4 Career 29
Hayden Brown Chico Carter Gregory "GG" Jackson II Meechie Johnson Jacobi Wright 20+ points Hayden Brown Chico Carter Gregory "GG" Jackson II Meechie Johnson 30+ points Hayden Brown Double-Figure Rebounding	8 5 12 5 3 '22-23 1 1 4 1	73 33 12 7 5 Career 24 9 4 1 Career 4 Career
Hayden Brown Chico Carter Gregory "GG" Jackson II Meechie Johnson Jacobi Wright 20+ points Hayden Brown Chico Carter Gregory "GG" Jackson II Meechie Johnson 30+ points Hayden Brown Double-Figure Rebounding Hayden Brown Gregory "GG" Jackson II Josh Gray	8 5 12 5 3 '22-23 1 4 1 '22-23	73 33 12 7 5 Career 24 9 4 1 Career 4 Career 29 2 2
Hayden Brown Chico Carter Gregory "GG" Jackson II Meechie Johnson Jacobi Wright 20+ points Hayden Brown Chico Carter Gregory "GG" Jackson II Meechie Johnson 30+ points Hayden Brown Double-Figure Rebounding Hayden Brown Gregory "GG" Jackson II Josh Gray 5+ assists Hayden Brown	8 5 12 5 3 '22-23 1 4 1 22-23	73 33 12 7 5 Career 24 9 4 1 Career 4 Career 29 2 2 Career 8
Hayden Brown Chico Carter Gregory "GG" Jackson II Meechie Johnson Jacobi Wright 20+ points Hayden Brown Chico Carter Gregory "GG" Jackson II Meechie Johnson 30+ points Hayden Brown Double-Figure Rebounding Hayden Brown Gregory "GG" Jackson II Josh Gray	8 5 12 5 3 '22-23 1 4 1 '22-23	73 33 12 7 5 Career 24 9 4 1 Career 4 Career 29 2 2 Career
Hayden Brown Chico Carter Gregory "GG" Jackson II Meechie Johnson Jacobi Wright 20+ points Hayden Brown Chico Carter Gregory "GG" Jackson II Meechie Johnson 30+ points Hayden Brown Double-Figure Rebounding Hayden Brown Gregory "GG" Jackson II Josh Gray 5+ assists Hayden Brown Chico Carter Jr.	8 5 12 5 3 '22-23 1 4 1 '22-23 '22-23	73 33 12 7 5 Career 24 9 4 1 Career 4 Career 29 2 2 Career
Hayden Brown Chico Carter Gregory "GG" Jackson II Meechie Johnson Jacobi Wright 20+ points Hayden Brown Chico Carter Gregory "GG" Jackson II Meechie Johnson 30+ points Hayden Brown Double-Figure Rebounding Hayden Brown Gregory "GG" Jackson II Josh Gray 5+ assists Hayden Brown Chico Carter Jr. Meechie Johnson Jacobi Wright 3+ steals	8 5 12 5 3 '22-23 1 4 1 '22-23 '22-23	73 33 12 7 5 Career 24 9 4 1 Career 4 Career 29 2 2 Career 8 4 3 1 Career
Hayden Brown Chico Carter Gregory "GG" Jackson II Meechie Johnson Jacobi Wright 20+ points Hayden Brown Chico Carter Gregory "GG" Jackson II Meechie Johnson 30+ points Hayden Brown Double-Figure Rebounding Hayden Brown Gregory "GG" Jackson II Josh Gray 5+ assists Hayden Brown Chico Carter Ir. Meechie Johnson Jacobi Wright	8 5 12 5 3 '22-23 1 4 1 1 '22-23 2 1 '22-23	73 33 12 7 5 Career 24 9 4 1 Career 4 Career 29 2 2 2 Career 8 4 3 1
Hayden Brown Chico Carter Gregory "GG" Jackson II Meechie Johnson Jacobi Wright 20+ points Hayden Brown Chico Carter Gregory "GG" Jackson II Meechie Johnson 30+ points Hayden Brown Double-Figure Rebounding Hayden Brown Gregory "GG" Jackson II Josh Gray 5+ assists Hayden Brown Chico Carter Jr. Meechie Johnson Jacobi Wright 3+ steals Hayden Brown Chico Carer Meechie Johnson	8 5 12 5 3 '22-23 1 4 1 '22-23 '22-23 3 '22-23	73 33 12 7 5 Career 24 9 4 1 Career 4 Career 29 2 2 Career 8 4 3 1 Career
Hayden Brown Chico Carter Gregory "GG" Jackson II Meechie Johnson Jacobi Wright 20+ points Hayden Brown Chico Carter Gregory "GG" Jackson II Meechie Johnson 30+ points Hayden Brown Double-Figure Rebounding Hayden Brown Gregory "GG" Jackson II Josh Gray 5+ assists Hayden Brown Chico Carter Jr. Meechie Johnson Jacobi Wright 3+ steals Hayden Brown Chico Carer Meechie Johnson Gregory "GG" Jackson II	8 5 12 5 3 '22-23 1 4 1 '22-23 '22-23 3 '22-23	73 33 12 7 5 Career 24 9 4 1 Career 4 Career 29 2 2 Career 8 4 3 1 Career
Hayden Brown Chico Carter Gregory "GG" Jackson II Meechie Johnson Jacobi Wright 20+ points Hayden Brown Chico Carter Gregory "GG" Jackson II Meechie Johnson 30+ points Hayden Brown Double-Figure Rebounding Hayden Brown Gregory "GG" Jackson II Josh Gray 5+ assists Hayden Brown Chico Carter Jr. Meechie Johnson Jacobi Wright 3+ steals Hayden Brown Chico Carer Meechie Johnson Gregory "GG" Jackson II	8 5 12 5 3 '22-23 1 4 1 '22-23 '22-23 3 '22-23	73 33 12 7 5 Career 24 9 4 1 Career 29 2 2 Career 8 4 3 1 Career 9 4 2 1 Career
Hayden Brown Chico Carter Gregory "GG" Jackson II Meechie Johnson Jacobi Wright 20+ points Hayden Brown Chico Carter Gregory "GG" Jackson II Meechie Johnson 30+ points Hayden Brown Double-Figure Rebounding Hayden Brown Gregory "GG" Jackson II Josh Gray 5+ assists Hayden Brown Chico Carter Jr. Meechie Johnson Jacobi Wright 3+ steals Hayden Brown Chico Carer Meechie Johnson Gregory "GG" Jackson II 2+ blocks Josh Gray Hayden Brown	8 5 12 5 3 '22-23 1 4 1 '22-23 2 1 '22-23 3 '22-23 1 1 '22-23	73 33 12 7 5 Career 24 9 4 1 Career 4 Career 8 4 3 1 Career 9 4 2 1 Career 9 4 5 6 5
Hayden Brown Chico Carter Gregory "GG" Jackson II Meechie Johnson Jacobi Wright 20+ points Hayden Brown Chico Carter Gregory "GG" Jackson II Meechie Johnson 30+ points Hayden Brown Double-Figure Rebounding Hayden Brown Gregory "GG" Jackson II Josh Gray 5+ assists Hayden Brown Chico Carter Jr. Meechie Johnson Jacobi Wright 3+ steals Hayden Brown Chico Carer Meechie Johnson Gregory "GG" Jackson II 2+ blocks Josh Gray Hayden Brown Gregory "GG" Jackson II	8 5 12 5 3 '22-23 1 4 1 '22-23 2 1 '22-23 3 '22-23	73 33 12 7 5 Career 24 9 4 1 Career 4 Career 8 4 3 1 Career 9 4 2 1 Career 9 4 2 1 Career
Hayden Brown Chico Carter Gregory "GG" Jackson II Meechie Johnson Jacobi Wright 20+ points Hayden Brown Chico Carter Gregory "GG" Jackson II Meechie Johnson 30+ points Hayden Brown Double-Figure Rebounding Hayden Brown Gregory "GG" Jackson II Josh Gray 5+ assists Hayden Brown Chico Carter Jr. Meechie Johnson Jacobi Wright 3+ steals Hayden Brown Chico Carer Meechie Johnson Gregory "GG" Jackson II 2+ blocks Josh Gray Hayden Brown	8 5 12 5 3 '22-23 1 4 1 '22-23 2 1 '22-23 3 '22-23 1 1 '22-23	73 33 12 7 5 Career 24 9 4 1 Career 29 2 2 Career 8 4 3 1 Career 9 4 2 1 Career 6 5 5
Hayden Brown Chico Carter Gregory "GG" Jackson II Meechie Johnson Jacobi Wright 20+ points Hayden Brown Chico Carter Gregory "GG" Jackson II Meechie Johnson 30+ points Hayden Brown Double-Figure Rebounding Hayden Brown Gregory "GG" Jackson II Josh Gray 5+ assists Hayden Brown Chico Carter Jr. Meechie Johnson Jacobi Wright 3+ steals Hayden Brown Chico Carer Meechie Johnson Gregory "GG" Jackson II 2+ blocks Josh Gray Hayden Brown Gregory "GG" Jackson II 2+ blocks Josh Gray Hayden Brown Gregory "GG" Jackson II Tre-Vaughn Minott Ja'Von Benson Double-Doubles	8 5 12 5 3 '22-23 1 4 1 '22-23 2 1 '22-23 3 '22-23 1 1 '22-23	73 33 12 7 5 Career 24 9 4 1 Career 4 Career 9 2 2 1 Career 9 4 2 1 Career 9 4 5 1 Career
Hayden Brown Chico Carter Gregory "GG" Jackson II Meechie Johnson Jacobi Wright 20+ points Hayden Brown Chico Carter Gregory "GG" Jackson II Meechie Johnson 30+ points Hayden Brown Double-Figure Rebounding Hayden Brown Gregory "GG" Jackson II Josh Gray 5+ assists Hayden Brown Chico Carter Jr. Meechie Johnson Jacobi Wright 3+ steals Hayden Brown Chico Carer Meechie Johnson Gregory "GG" Jackson II 2+ blocks Josh Gray Hayden Brown Gregory "GG" Jackson II 7- Vaughn Minott Ja'Von Benson	8 5 12 5 3 '22-23 1 4 1 '22-23 2 1 '22-23 3 '22-23 1 1 '22-23	73 33 12 7 5 Career 24 9 4 1 Career 4 Career 8 4 3 1 Career 9 4 2 1 Career 9 4 2 1 Career

3.54 11	
Miscellane	
	lftime Lead
SC	9 - vs. Clemson, Nov. 11, 2022
Opp	21 - Colorado State, Nov. 17, 2022
Smallest H	alftime Lead
SC	2 - vs. WKU, Dec. 22, 2022
	3 - USC Upstate, Nov. 25, 2022
Fewest Poin	nts In First Half
SC	18 - vs. ECU, Dec. 17, 2022
Орр	25 - Davidson, Nov. 18, 2022
Most Point	ts In First Half
SC	37 - vs. Presbyterian, Dec. 11, 2022
Орр	42 - UAB, Dec. 14, 2022
Fewest Poin	nts In Second Half
SC	25 - vs. Clemson, Nov. 11, 2022
Орр	22 - USC Upstate, Nov. 25, 2022
Most Point	ts In Second Half
SC	44 - vs. SC State, Nov. 8, 2022
Орр	45 - Colorado State, Nov. 17, 2022
Most Point	ts in Overtime
SC	9 - at Georgetown, Dec. 3, 2022
Орр	6 - Georgetown, Dec. 3, 2022
Largest Ma	argin of Victory
SC	15 - vs. USC Upstate, Nov. 25, 2022
Орр	32 - Colorado State, Nov. 17, 2022
Smallest M	largin of Victory
SC	2 - vs. Clemson, Nov. 11, 2022
Opp	9 - Davidson, Nov. 18, 2022

Dunks	'22-23	Career
Tre-Vaughn Minott		11
Gregory "GG" Jackson II	7	7
Josh Gray	3	7*
Hayden Brown	6	6*
JaVon Benson		2
Zachary Davis	1	1
Benjamin-Bosmans Verdonk	1	1*

tied for team lead also included * indicates at Carolina

					202	22 - 23	GAMI	E-BY-	GAME								
	Date	Result	FG-A	Pct	3FG-A	Pct	FT-A	Pct	O-D-Total	PF	Pts	A	то	Blk	Stl	Min	Hali
C State			28-64	.438	11-26	.423	10-16	.625	10-23-33	24	77	17	10	6	5	200	33
outh Carolina	Nov. 8, 2022	W, 80-77	26-59	.441	7-20	.350	21-32	.656	14-26-40	17	80	12	11	5	3	200	36
Clemson			23-61	.377	7-18	.389	5-9	.556	9-23-32	17	58	13	13	4	9	200	26
	Nov. 11, 2022	W, 60-58	22-64	.344	10-26	.385	6-13	.462	19-31-50	15	60	12	19	4	6	200	35
Colorado State 🛭			35-60	.583	6-20	.300	9-15	.600	5-35-40	16	85	18	8	2	7	200	40
	Nov. 17, 2022	L, 53-85	19-61	.311	8-26	.308	7-9	.778	9-25-34	19	53	11	16	2	3	200	19
Davidson &			26-58	.448	9-25	.360	8-9	.889	8-24-32	14	69	17	13	1	7	200	25
	Nov. 18, 2022	L, 60-69	22-56	.393	6-18	.333	10-15	.667	12-24-36	18	60	7	16	7	8	200	29
Furman &			30-59	.508	12-27	.444	7-9	.778	10-24-34	15	79	22	12	3	9	200	38
	Nov. 20, 2022	L, 60-79	22-49	.449	7-22	.318	9-16	.563	5-19-24	10	60	13	17	3	3	200	31
USC Upstate			24-52	.462	2-12	.167	3-9	.333	10-18-28	13	53	8	13	2	3	200	31
	Nov. 25, 2022	W, 68-53	28-59	.475	4-18	.222	8-11	.727	13-21-34	15	68	10	8	4	5	200	28
George Washingt			30-59	.508	12-27	.444	7-10	.700	11-29-40	11	79	21	12	3	6	200	40
South Carolina	Nov. 30, 2022	L, 55-79	21-65	.323	8-25	.320	5-9	.556	15-20-35	11	55	13	11	4	5	200	20
Georgetown			28-65	.431	3-18	.167	12-19	.632	15-21-36	14	71	10	9	2	13	205	37
	Dec. 3, 2022 V	W, 74-71 (OT)	28-62	.452	10-31	.323	8-13	.615	15-24-39	19	74	18	16	0	3	205	26
Presbyterian			24-46	.522	5-13	.385	4-7	.571	5-20-25	13	57	11	11	2	3	200	33
	Dec. 11, 2022	W, 68-57	27-55	.491	8-22	.364	6-10	.600	9-16-25	9	68	10	6	2	5	200	37
UAB			30-67	.448	8-20	.400	16-17	.941	17-24-41	13	84	16	12	4	6	200	42
	Dec. 14, 2022	L, 70-84	26-61	.426	10-25	.400	8-13	.615	12-20-32	17	70	15	14	4	4	200	28
East Carolina ^			22-44	.500	9-22	.409	11-20	.550	5-23-28	16	64	14	11	1	9	200	37
South Carolina	Dec. 17, 2022	L, 56-64	21-55	.382	6-24	.250	8-13	.615	15-20-35	15	56	6	12	1	5	200	18
Western Kentuck	cy		20-55	.364	3-22	.136	15-25	.600	5-26-31	18	58	4	8	6	5	200	32
South Carolina	Dec. 22, 2022	W, 65-58	22-64	.344	9-28	.321	12-25	.480	17-34-51	22	65	10	10	2	2	200	34



2022-23 SOUTH CAROLINA BASKETBALL

OVERALL: 6-6 // SEC: 0-0 // HOME: 5-0 // AWAY: 1-2 // NEUTRAL: 0-4

DATE	OPP.	W/L	SCORE	RECORD (SEC)	POINTS	REBOUNDS	ASSISTS	BLOCKS	STEALS	ATTENDANCE
11/8/22	SC State	W	80-77	1-0	H. Brown (21)	GG Jackson II (10)	J. Wright (4)	J. Gray (2)	Three tied (1)	12,012
11/11/22	2 Clemson	\mathbf{w}	60-58	2-0	C. Carter Jr. (16)	J. Gray (10)	Carter Jr. (3)	J. Gray (3) C. Ca	arter Jr. // GG Jackson	II (2) 13,380
11/17/22	&Colorado State	L	53-85	2-1	GG Jackson II (20)	GG Jackson II (7)	M. Johnson (4)	H. Brown // J. Gray (2)	M. Johnson (2)	5,017
11/18/22	&Davidson	L	60-69	2-2	C. Carter Jr. (26)	GG Jackson II (9)	Three tied (2)	H. Brown (3)	GG Jackson II (3)	3,459
11/20/22	&Furman	L	60-79	2-3	GG Jackson II (19)	GG Jackson II (6)	M. Johnson (5)	Three tied (1)	Three tied (1)	1,621
11/25/22	2 USC Upstate	W	68-53	3-3	GG Jackson II (22)	H. Brown (9)	Bosmans-Verdonk (4	GG Jackson II (2)Bos	smans-Verdonk // Brov	vn (2) 9,347
11/30/22	at George Washingto	n L	55-79	3-4	C. Carter Jr. (13)GG	Jackson II // Bosmans-Verdo	onk (6)J. Wright (4)	GG Jackson II (3)	Five tied (1)	2,216
12/3/22	nt Georgetown	W	74-71 (OT) 4-4	GG Jackson II (22)H.	. Brown // GG Jackson II	(8) M. Johnson (8)	-	Three tied (1)	5,391
12/11/22	vs. Presbyterian	W	68-57	5-4	GG Jackson II (18)	J. Gray (7)	M. Johnson (4) J.	Gray // Bosmans-Verdonk (1) Carter Jr. (2)	9,276
12/14/22	at UAB	L	70-84	5-5	GG Jackson II (20)	J. Gray (7)	M. Johnson (7)	J. Gray // GG Jackson II (2)	M. Johnson (3)	5,126
12/17/22	^ECU	L	56-64	5-6	H. Brown (15)	J. Gray (7)	M. Johnson (3)	J. Gray (1)	GG Jackson II (2)	4,117
12/22/22	vs. Western Kentuc	ky W	65-58	6-6	M. Johnson (25)	GG Jackson II (16)J	Wright // C. Carter	(3) GG Jackson II (2) 1	H. Brown // Z. Davis (1	9,163

 $[\]textit{\&-Charleston Classic (Charleston, S.C.)} \mid \texttt{``-Greenville Winter Inv. (Greenville, S.C.)} \mid \texttt{``-indicates SEC conteset'} \mid \textit{home games in } \textbf{bold}$



80



GAME 1

Columbia, S.C. Colonial Life Arena Nov. 8, 2022 Brown, Jackson II Power Gamecocks to First Win of Paris Era

COLUMBIA, S.C. (AP) — Hayden Brown scored 21 points, freshman Gregory Jackson II had 18 points and 10 rebounds in his debut and South Carolina beat South Carolina State 80-77 on Tuesday night for the first victory for coach Lamont Paris.

S.C. State's Davion Everett tipped in a miss with 4.5 seconds left to pull within 79-77, and the Bulldogs fouled Jacobi Wright, who made 1 of 2 free throws. South Carolina elected to foul Rakeim Gary in the backcourt and it paid off as he missed the first free throw and the second was waived off after a lane violation.

Wright added 14 points and Meechie Johnson, a transfer from Ohio State, scored nine points for South Carolina. Jackson, who was rated the country's sixth-best college prospect by ESPN.com, was 7 of 15 from the field.

Lesown Hallums led South Carolina State with 20 points. Rahsaan Edwards added 13 points, Gary had 12 and Everett scored 11.

Paris, who spent the past five seasons coaching Chattanooga, leads a relatively new roster as eight players, including all five starters, departed.

South Carolina faces state rival Clemson on Nov. 11, then plays in the Charleston Classic, an in-state, eightteam tournament that also features ACC Tournament champion Virginia Tech and Penn State of the Big Ten.







GAME 2

Columbia, S.C.
Colonial Life Arena
Nov. 11, 2022
Carter Jr.'s Late Bucket Lifts South
Carolina over Clemson

COLUMBIA, S.C. (**AP**) — Chico Carter Jr. had 16 points, including a turn-around basket with 0.9 seconds left to lift South Carolina to a 60-58 win over rival Clemson on Friday night.

The Tigers (1-1) were down nine points at the half and trailed 58-51 with less than three minutes to play. But they tied the game on Brevin Galloway's two foul shots with 7.8 to play. That's when Carter dribbled the ball down the left side into a defender, then turned to loft a soft shot that sent the crowd into hysterics.

Clemson didn't get off a final shot in time.

Carter, among the few holdovers from last year's team for new coach Lamont Paris, had four of the Gamecocks (2-0) 10 3-pointers. Carter's last one followed a three from Hayden Brown to put South Carolina ahead 55-49 with 5:04 remaining.

The Tigers fell to the Gamecocks for the first time in three meetings — and on Paris' 48th birthday.

Paris became South Carolina's first first-year head coach to win the rivalry game since Dave Odom did it in 2001.

Freshman Gregory "GG" Jackson II had 12 points and eight rebounds while Josh Gray led the team with 10 rebounds and three of its four blocks.

Clemson, picked 11th in the Atlantic Coast Conference this season, was down 35-26 at the half and trailed throughout the second half. The Tigers got within two points twice, the last at 58-56 on PJ Hall's basket with 1:19 to play.





25

Charleston S

Charleston, S.C.
TD Arena
Nov. 17, 2022
Rams shot nearly 60 percent against
the Gamecocks at TD Arena

CHARLESTON, S.C. (AP) — James Moors scored a career-high 24 points and grabbed nine rebounds, and Colorado State beat South Carolina 85-53 on Thursday in the Charleston Classic.

Colorado State (4-0) scored 54 points in the paint — one more than South Carolina's point total. The Gamecocks turned it over 16 times and made 19 field goals.

Colorado State made nine straight shots in the first half and led 40-19 at halftime as South Carolina went the final five minutes, 20 seconds without scoring. The Gamecocks had seven field goals and 10 turnovers in the half.

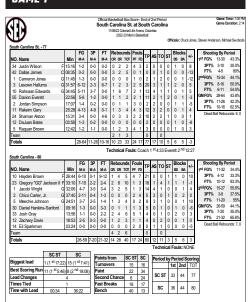
Meechie Johnson made South Carolina's fourth 3-pointer in the opening four minutes of the second half to cap a 9-0 run to get within 48-34. But the Rams stayed hot, making 11 of their first 18 field goals to build a 66-38 lead.

John Tonje added 14 points and Isaiah Rivera and Chico Carter Jr. each scored 12 for Colorado State. The Rams led by as many as 34 points.

G.G. Jackson II, a highly regarded freshman forward from Columbia, had 20 points and seven rebounds for South Carolina (2-1). He was the only player for the Gamecocks in double figures.

GAME 1

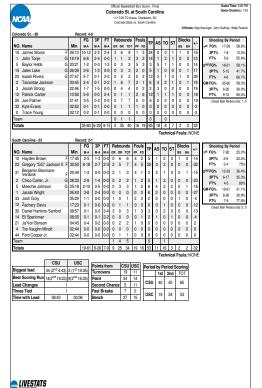
GAMECOCK





<u> </u>								skeb n at						_							Time: 7:00 P Ouration: 20
111								in at Ionial Li													dance: 13,38
117							202	2-23 N	len's	Bask	lede										
		_												Off	icials	Terry	Ogles	by, Viz	dimir Vo	yard-Tada	il, Jerry Heate
lemson - 58		ME	cord: 1	-1 3P	FT	D.	bou	nda.	For	da	_		_		Blo	alia			Chaoth	na By P	orlad
NO. Name		Min	M-A	M-A	M-A		DOUI			FD.	TP	AS	TΟ	ST	RS	BA	+/-		FG%	10-28	35.7%
5 Hunter Tyson	F		4-11	2-5	0-1	0	4	4	4	3	10	2	3	1	0	1	10		3PT%	4-9	44.4%
10 Ben Middlebro			1-3	0-0	0-1	1	1	2	0	1	2	0	0	2	1	1	-9		FT%	2-3	66.7%
Chase Hunter			5-12	0-0	3-4	1	4	5	1	5	13	5	1	1	0	1	4	2nc	FG%	13-33	39.4%
11 Brevin Gallow			4-9	3-6	2-2	1	2	3	4		13	2	2	2	1	0	6	П	3PT%	3-9	33.3%
12 Alex Hemenw			1-2	1-1	0-0	0	3	3	2	2	3	2	2	0	1	0	6		FT%	3-6	50%
22 RJ Godfrev	., .	08:24	0-2	0-1	0-0	0	1	1	1	0	0	0	0	0	0	0	-7	GM	FG%	23-61	37.7%
24 P.I Hall		22-12	7-12	1-4	0-0	1	4	5	3	2	15	0	2	1	1	0	8		3PT%	7-18	38.9%
2 Dillon Hunter		07:26	0-1	0-0	0-0	0	0	0	1	0	0	1	0	0	0	0	-11	ш	FT%	5-9	55.6%
Josh Readle		14:29	0-4	0-0	0-0	1	1	2	0	1	0	0	1	2	0	0	-5		Dead E	lall Rebo	unds: 2, 2
4 Ian Schieffelin		11:31	0-4	0-0	0-0	1	1	2	0	0	0	1	1	0	0	1	-9				
21 Chauncey Wi	agins	02:37	1-1	0-0	0-0	0	0	0	1	0	2	0	1	0	0	0	-3				
eam	00	1				3	2	5	÷	-	0	•	0	_	÷	_					
otals			23-61	7-18	5-9	9	23	32	17	15	58	13	13	9	4	4	-2				
- Culio			2001	, 10	00	Ü	20	OL.		10	ω,		chn								
outh Carolina - 60		D.	cond: 2										-Calli	iicai	· ou	10. IV	OIVE				
odui Carollia - oo		I No	FG.	3P	FI	I R	oho	unds	F	ouls					Ric	ocks			Shooti	ng By P	eriod
IO. Name																					
		Min	M-A	M-A	M-I	١a	R DB	TOT			TP	AS	TO	ST			+/-	1st	FG%	12-32	37.5%
	n F	Min 27:22	M-A 3-12	M-A	M-J			TOT	PF	FD					BS	BA	+/-	1 st	FG% 3PT%	12-32 6-14	37.5% 42.9%
10 Hayden Brow		27:22	3-12	2-6	1-2	2 3	3	6	РF 4	3 3	9	1	3	1	BS 0	BA 1	5	1 st			
10 Hayden Brown 23 Gregory "GG"	Jackson II F	27:22 33:55	3-12 4-13	2-6 1-3	1-2 3-4	3	3	8	4 1	3 4	9	1	3	1 2	0 0	1 1	-1		3PT%	6-14	42.9%
10 Hayden Brown 23 Gregory "GG" 31 Benjamin Bos Verdonk	Jackson II F mans-	27:22 33:55 15:28	3-12 4-13 1-1	2-6 1-3 0-0	1-2 3-4 0-0	3 1 3	3 5	6 8 4	4 1 4	3 4 1	9 12 2	1 0 2	3 1 7	1 2 0	0 0 0	1 1 0	-1 -5		3PT% FT% FG% 3PT%	6-14 5-11 10-32 4-12	42.9% 45.5% 31.3% 33.3%
10 Hayden Brown 23 Gregory "GG" 31 Benjamin Bos Verdonk 2 Chico Carter,	Jackson II F mans- Jr. G	27:22 33:55 15:28 30:57	3-12 4-13 1-1 6-9	2-6 1-3 0-0 4-6	1-2 3-4 0-0	2 3 3 3 1 1 1 1 1 1 1 1 1 1 1 1 1 1 1 1	3 5 3	6 8 4	4 1 4 0	3 4 1	9 12 2 16	1 0 2	3 1 7 3	1 2 0 2	0 0 0 0	1 1 0	-1 -5 2	200	3PT% FT% FG% 3PT% FT%	6-14 5-11 10-32 4-12 1-2	42.9% 45.5% 31.3% 33.3% 50%
10 Hayden Brown 23 Gregory "GG" 31 Benjamin Bos Verdonk 2 Chico Carter, 5 Meechie John	Jackson II F mans- F Jr. G son G	27:22 33:55 15:28 30:57 31:15	3-12 4-13 1-1 6-9 1-8	2-6 1-3 0-0 4-6 1-6	1-2 3-4 0-0 0-1	2 3 4 3 0 1 0 0 1 1	3 5 3 1 3 1 4	6 8 4 1 5	4 1 4 0 3	3 4 1 1 3	9 12 2 16 3	1 0 2 3 2	3 1 7 3 4	1 2 0 2	0 0 0 0	1 1 0 1 0	-1 -5 2	200	3PT% FT% FG% 3PT% FT%	6-14 5-11 10-32 4-12 1-2 22-64	42.9% 45.5% 31.3% 33.3% 50% 34.4%
10 Hayden Brow 23 Gregory "GG" 31 Benjamin Bos Verdonk 2 Chico Carter, 5 Meechie John 1 Jacobi Wright	Jackson II F mans- F Jr. G son G	27:22 33:55 15:28 30:57 31:15 22:32	3-12 4-13 1-1 6-9 1-8 4-8	2-6 1-3 0-0 4-6 1-6 2-2	1-2 3-4 0-0 0-1 0-1	2 3 3 3 0 1 0 0 1 1	3 3 5 3 3 1 3 1 4 1 3 1 3	6 8 4 1 5 4	4 1 4 0 3	3 4 1 1 3 0	9 12 2 16 3	1 0 2 3 2 2	3 1 7 3 4 1	1 2 0 2 0	0 0 0 0 1	1 1 0 1 0	-1 -5 2 0 8	200	3PT% FG% 3PT% FT% FG% 3PT%	6-14 5-11 10-32 4-12 1-2 22-64 10-26	42.9% 45.5% 31.3% 33.3% 50% 34.4% 38.5%
10 Hayden Brow 23 Gregory "GG" 31 Benjamin Bos Verdonk 2 Chico Carter, 5 Meechie John 1 Jacobi Wright 12 Zachary Davis	Jackson II F mans- F Jr. G son G	27:22 33:55 15:28 30:57 31:15 22:32 12:28	3-12 4-13 1-1 6-9 1-8 4-8 0-2	2-6 1-3 0-0 4-6 1-6 2-2 0-2	1-2 3-4 0-0 0-1 0-0 0-1	2 3 3 3 0 1 0 0 1 1 1 1	3 3 5 3 3 1 3 1 4 1 3 1 2	6 8 4 1 5 4 3	96 4 1 4 0 3 1 0	3 4 1 1 3 0	9 12 2 16 3 10 0	1 0 2 3 2 2	3 1 7 3 4 1 0	1 2 0 2 0 1	0 0 0 0 1 0	1 1 0 1 0 0 0 0 0	-1 -5 2 0 8 -3	200	3PT% FG% 3PT% FT% FG% 3PT% FF%	6-14 5-11 10-32 4-12 1-2 22-64 10-26 6-13	42.9% 45.5% 31.3% 33.3% 50% 34.4% 38.5% 46.2%
10 Hayden Brow 23 Gregory "GG" 31 Benjamin Bos Verdonk 2 Chico Carter, 5 Meechie John 1 Jacobi Wright 12 Zachary Davis 33 Josh Gray	Jackson II F mans- F Jr. G son G	27:22 33:55 15:28 30:57 31:15 22:32 12:28 19:03	3-12 4-13 1-1 6-9 1-8 4-8 0-2 2-6	2-6 1-3 0-0 4-6 1-6 2-2 0-2	1-2 3-4 0-0 0-1 0-0 0-1 2-5	2 3 3 3 0 1 0 0 1 1 1 1 5 5	3 3 5 3 3 1 3 1 4 1 3 1 2 5 5	6 8 4 1 5 4 3	9F 4 1 4 0 3 1 0 1	3 4 1 1 3 0 1 4	9 12 2 16 3 10 0 6	1 0 2 3 2 2 1 1	3 1 7 3 4 1 0	1 2 0 2 0 1	0 0 0 1 0 0 3	1 1 0 1 0 0 0	-1 -5 2 0 8 -3 7	200	3PT% FG% 3PT% FT% FG% 3PT% FF%	6-14 5-11 10-32 4-12 1-2 22-64 10-26 6-13	42.9% 45.5% 31.3% 33.3% 50% 34.4% 38.5%
10 Hayden Brow 23 Gregory "GG" 31 Benjamin Bos Verdonk 2 Chico Carler, 5 Meechie John 1 Jacobi Wright 12 Zachary Davis 33 Josh Gray 30 Daniel Hankin	Jackson II F mans- F Jr. G son G	27:22 33:55 15:28 30:57 31:15 22:32 12:28	3-12 4-13 1-1 6-9 1-8 4-8 0-2	2-6 1-3 0-0 4-6 1-6 2-2 0-2	1-2 3-4 0-0 0-1 0-0 0-1	2 3 3 3 1 3 1 3 1 3 1 3 1 3 1 3 1 3 1 3 1	3 3 5 3 1 3 1 4 1 3 1 2 5 5 4	6 8 4 1 5 4 3 10 5	96 4 1 4 0 3 1 0	3 4 1 1 3 0	9 12 2 16 3 10 0 6 2	1 0 2 3 2 2	3 1 7 3 4 1 0 0	1 2 0 2 0 1	0 0 0 0 1 0	1 1 0 1 0 0 0 0 0	-1 -5 2 0 8 -3	200	3PT% FG% 3PT% FT% FG% 3PT% FF%	6-14 5-11 10-32 4-12 1-2 22-64 10-26 6-13	42.9% 45.5% 31.3% 33.3% 50% 34.4% 38.5% 46.2%
10 Hayden Brow 23 Gregory "GG" 31 Benjamin Bos Verdonk 2 Chico Carter, 5 Meechie John 1 Jacobi Wright 12 Zachary Davis 33 Josh Gray 30 Daniel Hankin Feem	Jackson II F mans- F Jr. G son G	27:22 33:55 15:28 30:57 31:15 22:32 12:28 19:03	3-12 4-13 1-1 6-9 1-8 4-8 0-2 2-6 1-5	2-6 1-3 0-0 4-6 1-6 2-2 0-2 0-0 0-1	1-2 3-4 0-0 0-1 0-0 0-1 2-5 0-0	2 3 3 3 3 3 3 3 3 3 3 3	3 3 5 3 1 4 1 3 1 2 5 5 1 4 1 3 1	6 8 4 1 5 4 3 10 5	PF 4 1 4 0 3 1 1 0 1 1 1	3 4 1 1 3 0 1 4 0	9 12 2 16 3 10 0 6 2	1 0 2 3 2 2 1 1	3 1 7 3 4 1 0 0 0	1 2 0 2 0 1 0 0	0 0 0 1 0 0 3 0	BA 1 1 0 0 0 0 0 1 1	-1 -5 2 0 8 -3 7 -3	200	3PT% FG% 3PT% FT% FG% 3PT% FF%	6-14 5-11 10-32 4-12 1-2 22-64 10-26 6-13	42.9% 45.5% 31.3% 33.3% 50% 34.4% 38.5% 46.2%
10 Hayden Brow 23 Gregory "GG" 31 Benjamin Bos Verdonk 2 Chico Carter, 5 Meechie John 1 Jacobi Wright 12 Zachary Davis 33 Josh Gray 30 Daniel Hankin	Jackson II F mans- F Jr. G son G	27:22 33:55 15:28 30:57 31:15 22:32 12:28 19:03	3-12 4-13 1-1 6-9 1-8 4-8 0-2 2-6	2-6 1-3 0-0 4-6 1-6 2-2 0-2	1-2 3-4 0-0 0-1 0-0 0-1 2-5 0-0	2 3 3 3 3 3 3 3 3 3 3 3	3 3 5 3 1 3 1 4 1 3 1 2 5 5 4	6 8 4 1 5 4 3 10 5	PF 4 1 4 0 3 1 1 0 1 1 1	3 4 1 1 3 0 1 4	9 12 2 16 3 10 0 6 2	1 0 2 3 2 2 1 1 0	3 1 7 3 4 1 0 0 0 0	1 2 0 2 0 0 1 0 0	0 0 0 0 1 0 0 3 0	BA 1 1 0 0 0 0 0 1 1 4	-1 -5 2 0 8 -3 7 -3	200	3PT% FG% 3PT% FT% FG% 3PT% FF%	6-14 5-11 10-32 4-12 1-2 22-64 10-26 6-13	42.9% 45.5% 31.3% 33.3% 50% 34.4% 38.5% 46.2%
10 Hayden Brow 23 Gregory "GG" 31 Benjamin Bos Verdonk 2 Chico Carter, 5 Meechie John 1 Jacobi Wright 12 Zachary Davis 33 Josh Gray 30 Daniel Hankin Feem	Jackson II F mans- F Jr. G son G	27:22 33:55 15:28 30:57 31:15 22:32 12:28 19:03	3-12 4-13 1-1 6-9 1-8 4-8 0-2 2-6 1-5	2-6 1-3 0-0 4-6 1-6 2-2 0-2 0-0 0-1	1-2 3-4 0-0 0-1 0-0 0-1 2-5 0-0	2 3 3 3 3 3 3 3 3 3 3 3	3 3 5 3 1 4 1 3 1 2 5 5 1 4 1 3 1	6 8 4 1 5 4 3 10 5	PF 4 1 4 0 3 1 1 0 1 1 1	3 4 1 1 3 0 1 4 0	9 12 2 16 3 10 0 6 2	1 0 2 3 2 2 1 1 0	3 1 7 3 4 1 0 0 0	1 2 0 2 0 0 1 0 0	0 0 0 0 1 0 0 3 0	BA 1 1 0 0 0 0 0 1 1 4	-1 -5 2 0 8 -3 7 -3	200	3PT% FG% 3PT% FT% FG% 3PT% FF%	6-14 5-11 10-32 4-12 1-2 22-64 10-26 6-13	42.9% 45.5% 31.3% 33.3% 50% 34.4% 38.5% 46.2%
10 Hayden Brow 23 Gregory "GG" 31 Benjamin Bos Verdonk 2 Chico Carter, 5 Meechie John 1 Jacobi Wright 12 Zachary Davis 33 Josh Gray 30 Daniel Hankin Feem	Jackson II F mans- F Jr. G son G	27:22 33:55 15:28 30:57 31:15 22:32 12:28 19:03	3-12 4-13 1-1 6-9 1-8 4-8 0-2 2-6 1-5	2-6 1-3 0-0 4-6 1-6 2-2 0-2 0-0 0-1	1-2-3-4 0-0 0-1 0-1 0-1 2-5 0-0	2 3 3 3 1 3 1 1 1 1 1 1 1 1 1 1 1 1 1 1 1	3 3 5 5 1 3 1 4 1 4 1 3 1 2 1 2 1 4 3 1 1 4 3 1 1 9 31	6 8 4 1 5 4 3 10 5 4 5	98 4 1 4 0 3 1 0 1 1 1	3 4 1 1 3 0 1 4 0	9 12 2 16 3 10 0 6 2 0	1 0 2 3 2 2 1 1 0	3 1 7 3 4 1 0 0 0	1 2 0 2 0 1 1 0 0 6 ical	0 0 0 1 0 0 3 0	BA 1 1 0 1 0 0 0 0 1 1 4 4 Is: N	-1 -5 2 0 8 -3 7 -3	2 ^{nc} GM	3PT% FG% 3PT% FT% FG% 3PT% FF%	6-14 5-11 10-32 4-12 1-2 22-64 10-26 6-13	42.9% 45.5% 31.3% 33.3% 50% 34.4% 38.5% 46.2%
10 Hayden Brow 23 Gregory "GG" 31 Benjamin Bos Verdonk 2 Chico Carter, 5 Meschie John 1 Jacobi Wright 12 Zachary Davis 33 Josh Gray 30 Daniel Hankin Feam	Jackson II F mans- F Jr. G son G s s-Sanford	27:22 33:55 15:28 30:57 31:15 22:32 12:28 19:03 07:00	3-12 4-13 1-1 6-9 1-8 4-8 0-2 2-6 1-5	2-6 1-3 0-0 4-6 1-6 2-2 0-2 0-0 0-1	1-2 3-4 0-0 0-1 0-0 0-1 2-5 0-0	2 3 3 3 1 3 1 1 1 1 1 1 1 1 1 1 1 1 1 1 1	3 3 5 5 1 3 1 4 1 4 1 3 1 2 1 2 1 4 3 1 1 4 3 1 1 9 31	6 8 4 1 5 4 3 10 5	4 0 3 1 0 1 1 1 1 1 5 EM	3 4 1 1 3 0 1 4 0	9 12 2 16 3 10 0 6 2 0	1 0 2 3 2 2 1 1 0	3 1 7 3 4 1 0 0 0 0	1 2 0 2 0 0 1 0 0 6 ical	0 0 0 1 0 0 3 0	BA 1 1 0 0 0 0 0 1 1 4 Is: N	-1 -5 2 0 8 -3 7 -3	2 ^{nc} GM	3PT% FG% 3PT% FT% FG% 3PT% FF%	6-14 5-11 10-32 4-12 1-2 22-64 10-26 6-13	42.9% 45.5% 31.3% 33.3% 50% 34.4% 38.5% 46.2%
10 Hayden Brow 23 Gregory "GG" 31 Benjamin Bos Verdonk 2 Chico Carter 5 Meechie John 1 Jacobi Wright 12 Zachary Davis 33 Josh Gray 30 Daniel Hankin Totals	Jackson II F mans- F Jr. G sson G s- s-Sanford CLEM 6 (1 st 14:18	27:22 33:55 15:28 30:57 31:15 22:32 12:28 19:03 07:00	3-12 4-13 1-1 6-9 1-8 4-8 0-2 2-6 1-5 22-64	2-6 1-3 0-0 4-6 1-6 2-2 0-2 0-0 0-1	1-2 3-4 0-0 0-1 0-1 0-1 2-5 0-0	2 3 3 3 1 3 1 1 1 1 1 1 1 1 1 1 1 1 1 1 1	3 3 5 5 1 3 1 4 1 4 1 3 1 2 1 2 1 4 3 1 1 4 3 1 1 9 31	6 8 4 1 5 4 3 10 5 4 10 5 0	4 0 3 1 0 1 1 1 1 5 EM	3 4 1 1 3 0 1 4 0 5 17	9 12 2 16 3 10 0 6 2 0	1 0 2 3 2 2 1 1 0 Te	3 1 7 3 4 1 0 0 0 0 19	1 2 0 2 0 0 1 0 0 0 6 ical	0 0 0 1 0 0 3 0 Four erioc	BA 1 1 0 0 0 0 0 1 1 Scored I	-1 -5 2 0 8 -3 7 -3	2 ^{nc} GM	3PT% FG% 3PT% FT% FG% 3PT% FF%	6-14 5-11 10-32 4-12 1-2 22-64 10-26 6-13	42.9% 45.5% 31.3% 33.3% 50% 34.4% 38.5% 46.2%
10 Hayden Brow 23 Gregory "GG" 31 Benjamin Bos Verdonk le 2 Chico Carter 5 Meechie John 1 Jacobi Wright 12 Zachary Davis 33 Josh Gray 30 Daniel Hankin Feam Totals Biggest lead Best Scoring Rur	Jackson II F mans- F Jr. G sson G s s-Sanford CLEM 6 (1 st 14:18 7 (2 nd 0:07	27:22 33:55 15:28 30:57 31:15 22:32 12:28 19:03 07:00 S	3-12 4-13 1-1 6-9 1-8 4-8 0-2 2-6 1-5 22-64	2-6 1-3 0-0 4-6 1-6 2-2 0-2 0-0 0-1 10-26	1-2 3-4 0-0 0-1 0-1 0-1 2-5 0-0	2 3 4 3 0 1 1 1 1 1 1 1 3 3 3 19	3 3 5 5 1 3 1 4 1 3 1 3 1 3 1 4 4 1 4 1 4 1 4 1	6 8 4 1 5 4 3 10 5 4 1 50 CLE	4 0 3 1 0 1 1 1 1 5 EM	3 4 1 1 3 0 1 4 0 5 17	9 12 2 16 3 10 0 6 2 0	1 0 2 3 2 2 1 1 0 Te	3 1 7 3 4 1 0 0 0	1 2 0 2 0 0 1 0 0 6 ical	0 0 0 1 0 0 3 0	BA 1 1 0 0 0 0 0 1 1 Scored I	-1 -5 2 0 8 -3 7 -3	2 ^{nc} GM	3PT% FG% 3PT% FT% FG% 3PT% FF%	6-14 5-11 10-32 4-12 1-2 22-64 10-26 6-13	42.9% 45.5% 31.3% 33.3% 50% 34.4% 38.5% 46.2%
10 Hayden Brow 23 Gregory '16G' 31 Verdonk 25 Chico Carter, 5 Meechie John 1 Jacobi Wright 1 Zacobi Wright 27 Zachary Davis 33 Josh Gray 30 Daniel Hankin Feath Totals Biggest lead Best Scoring Rur Lead Changes	Jackson II F mans- Jr. G son G s- s-Sanford CLEM 6 (1 st 14:18 7 (2 nd 0:07	27:22 33:55 15:28 30:57 31:15 22:32 12:28 19:03 07:00	3-12 4-13 1-1 6-9 1-8 4-8 0-2 2-6 1-5 22-64	2-6 1-3 0-0 4-6 1-6 2-2 0-2 0-0 0-1 10-26 Poir Tur Pair Sec	1-2 3-4 0-0 0-1 0-0 0-1 2-8 0-0 1 1-1 1-1 1-1 1-1 1-1 1-1 1-1 1-1 1	2 3 4 3 0 1 1 1 1 1 1 1 1 1 1 3 3 3 19	3 3 5 5 1 3 1 1 4 1 3 1 2 2 5 5 5 5 1 4 1 9 31	6 8 4 1 5 4 3 100 5 4 50 CLE	PF 4 1 4 0 3 3 1 0 1 1 1 1 5 5 1 5 1 5 1 5 1 5 1 5 1 5	3 4 1 1 3 0 1 4 0 5 17 5 5 6 20	9 12 2 16 3 10 0 6 2 0	1 0 2 3 2 2 1 1 1 0 Te	3 1 7 3 4 1 0 0 0 0 19 echn	1 2 0 2 0 0 1 0 0 0 6 ical by Pe 26	0 0 0 1 0 0 3 0 0 Four serior	BA 1 1 0 0 0 0 0 1 1 Scc add 1 2 2	-1 -5 2 0 8 -3 7 -3 2 ONE	2 ^{nc} GM	3PT% FG% 3PT% FT% FG% 3PT% FF%	6-14 5-11 10-32 4-12 1-2 22-64 10-26 6-13	42.9% 45.5% 31.3% 33.3% 50% 34.4% 38.5% 46.2%
10 Hayden Brow 23 Gregory "GG" 31 Benjamin Bos Verdonk 2 Chico Carter, 5 Meechie John 1 Jacobi Wright 12 Zachary Davis 33 Josh Gray	Jackson II F mans- Jr. G son G s-Sanford CLEM 6 (1 st 14:18 7 (2 nd 0:07	27:22 33:55 15:28 30:57 31:15 22:32 12:28 19:03 07:00 8) 9 (1 street) 9 (1 street) 1 street)	3-12 4-13 1-1 6-9 1-8 4-8 0-2 2-6 1-5 22-64 (-0:01) 3:59)	2-6 1-3 0-0 4-6 1-6 2-2 0-2 0-0 0-1 10-26 Poir Tur Pair Sec	1-2 3-4 0-0 0-1 0-0 0-1 2-5 0-0 0-1 2-5 0-0 0-1 1-1 1-1 1-1 1-1 1-1 1-1 1-1 1-1	2 3 4 3 0 1 1 1 1 1 1 1 1 1 1 3 3 3 19	3 3 5 5 1 3 1 1 4 1 3 1 2 2 5 5 5 5 1 4 1 9 31	6 8 4 1 5 4 3 10 5 4 4 1 50 CLE 25 30 6	PF 4 1 4 0 3 3 1 0 1 1 1 1 5 5 0 0 0 0 0 0 0 0 0 0 0 0	3 4 1 1 3 0 1 4 0 SC 16 20 8	9 12 2 16 3 10 0 6 2 0	1 0 2 3 2 2 1 1 0 Te	3 1 7 3 4 1 0 0 0 0 19 echn	1 2 0 2 0 0 1 0 0 0 6 ical	0 0 0 1 0 0 3 0 0 Four serior	BA 1 1 0 0 0 0 0 1 1 Scc add 1 2 2	-1 -5 2 0 8 -3 7 -3	2 ^{nc} GM	3PT% FG% 3PT% FT% FG% 3PT% FF%	6-14 5-11 10-32 4-12 1-2 22-64 10-26 6-13	42.9% 45.5% 31.3% 33.3% 50% 34.4% 38.5% 46.2%

GAME 3



GAMECOCK







GAME 4 Charleston, S.C.

TD Arena Nov. 18, 2022 Wildcats outscored Gamecocks 44-31 in final 20 minutes of the game

CHARLESTON, S.C. (AP) — Foster Loyer scored 18 points and Sam Mennenga scored 15 and Davidson used a 10-2 run in the second half to beat South Carolina 69-60 on Friday night.

The Gamecocks led 29-25 halftime, but after the break Connor Kochera made a layup and followed with a 3-pointer to give Davidson (4-1) a 42-38 lead and the Wildcats stayed ahead the rest of the game.

Kochera scored 12 points on 4-for-8 shooting.

Davidson sank mid-range baskets and 3s against the Gamecocks' zone defense and continued their strong shooting when South Carolina (2-2) went to man-to-man. The Wildcats moved the ball effectively distributing 17 assists on 26-made baskets.

The Wildcats held off South Carolina's Chico Carter Jr. who missed tying his career high with 26 points on 9-for-14 shooting including 6 of 8 from 3-point range.

Gregory "GG" Jackson II scored 12 points and Hayden Brown 10 for South Carolina.







GAME 5

Charleston, S.C. TD Arena Nov. 20, 2022

Rams shot nearly 60 percent against the Gamecocks at TD Arena

CHARLESTON, S.C. (AP) – Garrett Hien came off the bench and scored 13 of his career-high 20 points in the second half and Furman pulled away from South Carolina in the seventh-place game of the Charleston

Hien made 8-of-12 shots, including 3-of-4 3-pointers and had five rebounds and three assists.

Both teams entered the Charleston Classic with 2-0 records. The Gamecocks lost to Colorado State 85-53 and Davidson 69-60. The Paladins fell to Penn State 73-68 and Old Dominion 82-77.

Jalen Slawson had 14 points, seven rebounds, five assists and two blocks for the Paladins. Tyrese Hughey added 12 points and Mike Bothwell had 11 points, five rebounds, eight assists and two steals.

GG Jackson II scored 19 points and grabbed six rebounds for the Gamecocks and Chico Carter Jr., added 17 points.

Hughey hit a 3-pointer with 12 1/2 minutes to play to put Furman ahead 56-45 and the Paladins were up by double figures the rest of the way.

Marcus Foster scored all eight of his points and three players had seven as the Paladins took a 38-31 halftime lead. Carter and Jackson both had 12 points for the Gamecocks on 5-of-7 shooting but their teammates were a combined 2 of 11.

Furman took the lead when Foster's 3-pointer started a 15-0 run for a 30-18 lead. Six different players scored in that five-minute stretch that saw South Carolina miss three shots of commit three turnovers.

South Carolina shot 42% in the second half while Furman shot 58%, going 7-of-13 from 3-point range. The Paladins finished at 51%, including 12-of-27 behind





GAME 6

Columbia, S.C. Colonial Life Arena Nov. 25, 2022 Jackson scores career-high 22 points and

was an efficient 8-of-14 from the floor

COLUMBIA, S.C. (AP) - Freshman Gregory "GG" Jackson II scored 22 points, Hayden Brown added 15 points, and South Carolina snapped a three-game losing streak with a 68-53 victory over USC Upstate on Friday.

Jackson, averaging 16.5 ppg coming in, bettered his previous high of 20 set in a 32-point loss to Colorado State last week.

Jacobi Wright scored 10 points for South Carolina (3-3) and Brown had a team-high nine rebounds.

There were 11 lead changes in the first half and Upstate led 31-28 at the break. The Gamecocks took the lead for good with a 10-2 run to open the second half. The Spartans were unable to string together consecutive baskets at any point in the second half while the Gamecocks gradually increased their lead. The largest margin was 17 points with about 1 1/2 minutes to go.

Ahmir Langlais had 14 points and seven rebounds off the bench for the Spartans (2-4) and Jordan Gainey added 13 points.

South Carolina committed only eight turnovers.

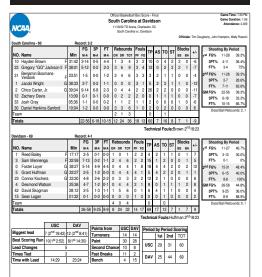
South Carolina was coming off consecutive losses to Colorado State, Davidson and Furman at the Charleston Classic.

South Carolina will play out of state for the first time this season when the Gamecocks travel to Washington, D.C., to play George Washington on Wednesday.

Official Reckethall Roy Sover - Final

GAME 4

<u>a Livestats</u>



GAME 5

									Box So										Game Tin Game Du	ration: 13
5478.8									e. Charl											
VC 44									louth Ca											
															Officia	is: An	inio Pe	tty, Brook	s Wells, Jo	ohn Hampt
urman - 79		Res	FG	2 3P	FT	Re	boun	de	Fouls	_	_			Blo	rke		_	Shooti	ng By Pi	ariod
NO. Name		Min	M-A	M-A	м. а		DR 1		PF FE	TP	AS	то	ST	BS	BA	+/-	, st	FG%	15-33	45.5%
4 Ben VanderW	al F	07:21	0-2	0-1	2-2	1	0	1	0 1	2	1	0	1	0	1	-5	ľ	3PT%	5-14	35.7%
15 Tyrese Hughe		18:24	5-8	2-4	0-0	1	1	2	3 0	12	0	0	1	0	0	8	ı	FT%	3-4	75%
20 Jalen Slawson		32:50	6-11	1-4	1-2	2	5	7	3 3	14	5	4	1	2	0	18	200	FG%	15-26	57.7%
1 JP Peques	G	28:56	3-7	1-3	2-2	0	5	5	2 2	9	1	1	1	1	0	9	ľ	3PT%	7-13	53.8%
3 Mike Bothwell	G	35:50	4-10	2-5	1-1	2	3	5	1 2	11	8	3	2	0	0	11		FT%	4-5	80%
5 Marcus Foste	ſ	28:51	3-6	2-4	0-0	0	3	3	1 0	8	0	0	1	0	1	23	GM	FG%	30-59	50.8%
13 Garrett Hien		26:07	8-12	3-4	1-2	3	2	5	3 1	20	3	4	1	0	1	13	-	3PT%	12-27	44.4%
11 Carter Whitt		09:44	0-2	0-1	0-0	0	1	1	0 0	0	2	0	0	0	0	9	ı	FT%	7-9	77.8%
22 Joe Anderson		11:57	1-1	1-1	0-0	0	1	1	2 0	3	2	0	1	0	0	9	_	Dead	Rall Rebi	unds: 2.
Team					-	1	3	4		0	П	0	_							
Totals			30-59	12-27	7-9	10	24	34	15 9	79	22	12	9	3	3	19				
									Te	chni	cal F	nuls	Slav	vsor	2nd	3:29				
outh Carolina - 60		Res	oord: 2-	3											-					
			FG	3P	FT	De	houn													eriod
							DOUL	as	Fouls	TO		то.	CT	Blo	cks		Г	Shooti	ng By Pi	
		Min	M-A	M-A	M-A		DR 1	тот	PF FD	TP	AS	то	ST		CKS BA	+/-	1 st	FG%	12-25	48.0%
NO. Name 10 Hayden Brown	n F	Min 34:04					DR 1			TP	AS 1	4	ST 1			+/- -17	1 st	FG% 3PT%	12-25 5-13	38.5%
10 Hayden Brown 23 Grenory "GG"	Jackson II F		M-A	M-A	M-A	OR	DR 1	тот	PF FD				•	BS	BA O		1 st	FG%	12-25	38.5%
10 Hayden Brown 23 Gregory "GG" as Benjamin Boss	Jackson II F	34:04 34:36	M-A 2-5 8-15	M-A 1-4 2-5	M-A 0-2 1-2	OR 1	DR 1	от 5 6	9F FD 3 3 0 2	5	1	4	1	BS 1 1	BA O	-17 -13	Ĺ	FG% 3PT%	12-25 5-13	38.5% 40%
10 Hayden Brown 23 Gregory "GG" 31 Benjamin Bosi Verdonk	Jackson II F mans-	34:04 34:36 19:24	M-A 2-5 8-15 0-0	M-A 1-4 2-5 0-0	0-2 1-2 4-5	OR 1 1 2	DR 1	5 6 4	PF FD 3 3 0 2 0 3	5 19 4	1 1 1	4 5 1	1 1 0	1 1 0	0 0 0	-17 -13 -8	Ĺ	FG% 3PT% FT%	12-25 5-13 2-5 10-24 2-9	38.5% 40% 41.7% 22.2%
10 Hayden Brown 23 Gregory "GG" 31 Benjamin Bosi Verdonk 2 Chico Carter,	Jackson II F mans- F Jr. G	34:04 34:36 19:24 32:28	M-A 2-5 8-15 0-0 7-11	M-A 1-4 2-5 0-0 3-4	0-2 1-2 4-5 0-0	0R 1 1 2	DR 1	5 6 4	9F FD 3 3 0 2 0 3 1 1	5 19 4	1 1 1 2	4 5 1 2	1 1 0 0	1 1 0 0	BA 0 0 0 0 2	-17 -13 -8 -9	Ĺ	FG% 3PT% FT% FG%	12-25 5-13 2-5 10-24	38.5% 40% 41.7% 22.2%
10 Hayden Brown 23 Gregory "GG" 31 Benjamin Bosi Verdonk 2 Chico Carter, 5 Meechie John	Jackson II F mans- F Jr. G	34:04 34:36 19:24 32:28 25:36	M-A 2-5 8-15 0-0 7-11 1-7	M-A 1-4 2-5 0-0 3-4 1-6	0-2 1-2 4-5 0-0 0-0	OR 1 1 2 0 0	DR 1	5 6 4 2	PF FD 3 3 0 2 0 3 1 1 2 1	5 19 4 17 3	1 1 1 2 5	4 5 1 2 2	1 1 0 0 0 0	1 1 0 0	BA 0 0 0 0 2 0	-17 -13 -8 -9 -20	2***	FG% 3PT% FT% FG% 3PT% FT%	12-25 5-13 2-5 10-24 2-9 7-11 22-49	38.5% 40% 41.7% 22.2%
10 Hayden Brown 23 Gregory "GG" 31 Benjamin Bosi Verdonk 2 Chico Carter, 5 Meechie John 1 Jacobi Wright	Jackson II F mans- F Jr. G son G	34:04 34:36 19:24 32:28 25:36 24:44	M-A 2-5 8-15 0-0 7-11 1-7 2-4	MA 1-4 2-5 0-0 3-4 1-6 0-1	M-A 0-2 1-2 4-5 0-0 0-0 3-4	OR 1 1 2 0 0 0	DR 1 4 5 2 2 1 2	5 6 4 2 1	PF FD 3 3 0 2 0 3 1 1 2 1 2 2	5 19 4 17 3 7	1 1 1 2 5	4 5 1 2 2	1 1 0 0 0	1 1 0 0 0	BA 0 0 0 0 2 0 0 0 0	-17 -13 -8 -9 -20 -12	2***	FG% 3PT% FT% 9FG% 3PT% FG% 3PT%	12-25 5-13 2-5 10-24 2-9 7-11 22-49 7-22	38.5% 40% 41.7% 22.2% 63.6% 44.9% 31.8%
10 Hayden Brown 23 Gregory "GG" 31 Benjamin Bosi Verdonk 2 Chico Carter, 5 Meechie John 1 Jacobi Wright 30 Daniel Hankin	Jackson II F mans- F Jr. G son G	34:04 34:36 19:24 32:28 25:36 24:44 14:20	8-15 8-15 0-0 7-11 1-7 2-4 1-5	1-4 2-5 0-0 3-4 1-6 0-1 0-2	M-A 0-2 1-2 4-5 0-0 0-0 3-4 0-1	0R 1 1 2 0 0 1	DR 1 4 5 2 2 1 2 1	5 6 4 2 1 2	PF FD 3 3 0 2 0 3 1 1 2 1 2 2 0 1	5 19 4 17 3 7 2	1 1 1 2 5 0 3	4 5 1 2 2 1	1 1 0 0 0 0	1 1 0 0 0 0	BA 0 0 0 0 2 0 0 0 0 0	-17 -13 -8 -9 -20 -12 -9	2***	FG% 3PT% FT% FG% 3PT% FT%	12-25 5-13 2-5 10-24 2-9 7-11 22-49	38.5% 40% 41.7% 22.2% 63.6% 44.9%
10 Hayden Browi 23 Gregory "GG" 31 Benjamin Bosi Verdork 2 Chico Carter, 5 Meechie John 1 Jacobi Wright 30 Daniel Hankin 33 Josh Gray	Jackson II F mans- F Jr. G son G s-Sanford	34:04 34:36 19:24 32:28 25:36 24:44 14:20 09:11	8-15 0-0 7-11 1-7 2-4 1-5 1-1	8-A 1-4 2-5 0-0 3-4 1-6 0-1 0-2 0-0	M-A 0-2 1-2 4-5 0-0 0-0 3-4 0-1 1-2	OR 1 1 2 0 0 0 1 0	0R 1 4 5 2 2 1 2 1	5 6 4 2 1 2 2	PF FD 3 3 3 0 2 0 3 1 1 2 1 2 2 0 1 1 1	5 19 4 17 3 7 2 3	1 1 1 2 5 0 3	4 5 1 2 2 1 0 2	1 1 0 0 0 0 0 0 0 0	1 1 0 0 0 0 1	BA 0 0 0 0 2 0 0 0 0 0 0	-17 -13 -8 -9 -20 -12 -9	2***	FG% 3PT% FG% 3PT% FT% FG% 3PT% FG% 3PT% FT%	12-25 5-13 2-5 10-24 2-9 7-11 22-49 7-22 9-16	38.5% 40% 41.7% 22.2% 63.6% 44.9% 31.8% 56.3%
10 Hayden Browi 23 Gregory "GG" 31 Benjamin Bosi Verdonk 2 Chico Carter, 5 Meechie John 1 Jacobi Wright 30 Daniel Hankin 33 Josh Gray 12 Zachary Davis	Jackson II F mans- F Jr. G son G s-Sanford	34:04 34:36 19:24 32:28 25:36 24:44 14:20 09:11 04:13	8-15 0-0 7-11 1-7 2-4 1-5 1-1 0-1	MA 1-4 2-5 0-0 3-4 1-6 0-1 0-2 0-0 0-0	M-A 0-2 1-2 4-5 0-0 0-0 3-4 0-1 1-2 0-0	OR 1 1 2 0 0 0 1 0 0 0	DR 1 5 2 2 1 2 1 1 1 1	5 6 4 2 1 2 2 1	PF FD 3 3 3 0 2 0 3 1 1 2 1 2 2 0 1 1 1 1 1 1 1 1 1 1 1 1 1	5 19 4 17 3 7 2 3 0	1 1 1 2 5 0 3 0	4 5 1 2 2 1 0 2	1 1 0 0 0 0 0 0	8S 1 1 0 0 0 0 0 1 0 0 0 1	BA 0 0 0 0 0 0 0 0 1	-17 -13 -8 -9 -20 -12 -9 -9	2***	FG% 3PT% FG% 3PT% FT% FG% 3PT% FG% 3PT% FT%	12-25 5-13 2-5 10-24 2-9 7-11 22-49 7-22 9-16	38.5% 40% 41.7% 22.2% 63.6% 44.9% 31.8% 56.3%
10 Hayden Brown 23 Gregory "GG" 31 Benjamin Bosi Verdorek 2 Chico Carter, 5 Meechie John 1 Jacobi Wright 30 Daniel Hankin 31 Josh Gray 12 Zachary Davis 44 Ford Cooper J	Jackson II F mans- F Jr. G son G s-Sanford	34:04 34:36 19:24 32:28 25:36 24:44 14:20 09:11	8-15 0-0 7-11 1-7 2-4 1-5 1-1	MA 1-4 2-5 0-0 3-4 1-6 0-1 0-2 0-0 0-0	M-A 0-2 1-2 4-5 0-0 0-0 3-4 0-1 1-2	OR 1 1 2 0 0 0 1 0 0 0 0	DR 1 4 5 2 2 1 2 1 1 1 1 0	5 6 4 2 1 2 2 1 1 1 0 0	PF FD 3 3 3 0 2 0 3 1 1 2 1 2 2 0 1 1 1	5 19 4 17 3 7 2 3 0	1 1 1 2 5 0 3	4 5 1 2 2 1 0 2 0	1 1 0 0 0 0 0 0 0 0	1 1 0 0 0 0 1	BA 0 0 0 0 2 0 0 0 0 0 0	-17 -13 -8 -9 -20 -12 -9	2***	FG% 3PT% FG% 3PT% FT% FG% 3PT% FG% 3PT% FT%	12-25 5-13 2-5 10-24 2-9 7-11 22-49 7-22 9-16	38.5% 40% 41.7% 22.2% 63.6% 44.9% 31.8% 56.3%
10 Hayden Browi 23 Gregory 'GG'' 31 Benjamin Bosi Verdork 2 Chico Carter, 5 Meechie John 1 Jacobi Wright 30 Daniel Harkin 31 Josh Gray 12 Zachary Davis 44 Ford Cooper J	Jackson II F mans- F Jr. G son G s-Sanford	34:04 34:36 19:24 32:28 25:36 24:44 14:20 09:11 04:13	M-A 2-5 8-15 0-0 7-11 1-7 2-4 1-5 1-1 0-0	M-A 1-4 2-5 0-0 3-4 1-6 0-1 0-2 0-0 0-0 0-0	0-2 1-2 4-5 0-0 0-0 3-4 0-1 1-2 0-0 0-0	OR 1 1 2 0 0 0 1 0 0 0 0	DR 1 5 2 2 1 1 1 1 0 0 0	5 6 4 2 1 1 2 2 1 1 1 0 0 0	PF FD 3 3 3 0 2 0 3 1 1 2 1 2 2 0 1 1 1 1 0 0 0	5 19 4 17 3 7 2 3 0 0	1 1 1 2 5 0 3 0 0	4 5 1 2 2 1 0 2 0	1 1 0 0 0 0 0 0 1 0	8S 1 1 0 0 0 0 0 1 0 0 0 0	BA 0 0 0 0 0 0 0 0 0 1 0 0	-17 -13 -8 -9 -20 -12 -9 -9 1	2***	FG% 3PT% FG% 3PT% FT% FG% 3PT% FG% 3PT% FT%	12-25 5-13 2-5 10-24 2-9 7-11 22-49 7-22 9-16	38.5% 40% 41.7% 22.2% 63.6% 44.9% 31.8% 56.3%
23 Gregory "GG" 31 Benjamin Bosi Verdorik 2 Chico Carter, 5 Meechie John 1 Jacobi Wright 30 Daniel Hankin 33 Josh Gray 12 Zachary Davis	Jackson II F mans- F Jr. G son G s-Sanford	34:04 34:36 19:24 32:28 25:36 24:44 14:20 09:11 04:13	M-A 2-5 8-15 0-0 7-11 1-7 2-4 1-5 1-1 0-0	MA 1-4 2-5 0-0 3-4 1-6 0-1 0-2 0-0 0-0	0-2 1-2 4-5 0-0 0-0 3-4 0-1 1-2 0-0 0-0	OR 1 1 2 0 0 0 1 0 0 0 0	DR 1 5 2 2 1 1 1 1 0 0 0	5 6 4 2 1 1 2 2 1 1 1 0 0 0	PF FD 3 3 3 0 2 0 3 1 1 2 1 2 2 0 1 1 1 1 1 1 1 1 1 1 1 1 1	5 19 4 17 3 7 2 3 0 0 0	1 1 1 2 5 0 3 0 0 0	4 5 1 2 2 1 0 2 0 0 0	1 1 0 0 0 0 0 0	8S 1 1 0 0 0 0 0 1 0 0 0 3	BA 0 0 0 0 2 0 0 0 0 1 0 0 3	-17 -13 -8 -9 -20 -12 -9 -9 1	2***	FG% 3PT% FG% 3PT% FT% FG% 3PT% FG% 3PT% FT%	12-25 5-13 2-5 10-24 2-9 7-11 22-49 7-22 9-16	38.5% 40% 41.7% 22.2% 63.6% 44.9% 31.8%
10 Hayden Browi 23 Gregory 'GG'' 31 Benjamin Bosi Verdork 2 Chico Carter, 5 Meechie John 1 Jacobi Wright 30 Daniel Harkin 31 Josh Gray 12 Zachary Davis 44 Ford Cooper J	Jackson II F mans- F Jr. G son G s-Sanford s Ir.	34:04 34:36 19:24 32:28 25:36 24:44 14:20 09:11 04:13 01:24	M-A 2-5 8-15 0-0 7-11 1-7 2-4 1-5 1-1 0-1 0-0	M-A 1-4 2-5 0-0 3-4 1-6 0-1 0-2 0-0 0-0 0-0	0-2 1-2 4-5 0-0 0-0 3-4 0-1 1-2 0-0 0-0	OR 1 1 2 0 0 0 1 0 0 0 0	DR 1 5 2 2 1 1 1 1 0 0 0	5 6 4 2 1 1 2 2 1 1 1 0 0 0	PF FD 3 3 3 0 2 0 3 1 1 2 1 2 2 0 1 1 1 1 0 0 0	5 19 4 17 3 7 2 3 0 0 0	1 1 1 2 5 0 3 0 0 0	4 5 1 2 2 1 0 2 0 0 0	1 1 0 0 0 0 0 0	8S 1 1 0 0 0 0 0 1 0 0 0 3	BA 0 0 0 0 0 0 0 0 0 1 0 0	-17 -13 -8 -9 -20 -12 -9 -9 1	2***	FG% 3PT% FG% 3PT% FT% FG% 3PT% FG% 3PT% FT%	12-25 5-13 2-5 10-24 2-9 7-11 22-49 7-22 9-16	38.5% 40% 41.7% 22.2% 63.6% 44.9% 31.8% 56.3%
10 Hayden Browi 23 Gregory 100 at 11 at 12	Jackson II F mans- F Jir. G son G s-Sanford s Ir.	34:04 34:36 19:24 32:28 25:36 24:44 14:20 09:11 04:13 01:24	M-A 2-5 8-15 0-0 7-11 1-7 2-4 1-5 1-1 0-1 0-0	M-A 1-4 2-5 0-0 3-4 1-6 0-1 0-2 0-0 0-0 0-0	0-2 1-2 4-5 0-0 0-0 3-4 0-1 1-2 0-0 0-0 9-16	OR 1 1 2 0 0 0 1 0 0 5	DR 1 5 2 2 1 1 1 1 0 0 0	5 6 4 2 1 2 2 1 1 0 0 0 24	PF FD 3 3 3 0 2 0 3 1 1 1 2 1 2 2 2 0 1 1 1 1 0 0 0 0 0	5 19 4 17 3 7 2 3 0 0 0 0 60	1 1 1 2 5 0 3 0 0 0	4 5 1 2 2 1 0 2 0 0 0	1 1 0 0 0 0 0 0 1 0	8S 1 1 0 0 0 0 0 0 1 0 0 0	BA 0 0 0 0 2 0 0 0 0 1 0 0 3 2 nd 1	-17 -13 -8 -9 -20 -12 -9 -9 1	2***	FG% 3PT% FG% 3PT% FT% FG% 3PT% FG% 3PT% FT%	12-25 5-13 2-5 10-24 2-9 7-11 22-49 7-22 9-16	38.5% 40% 41.7% 22.2% 63.6% 44.9% 31.8% 56.3%
10 Hayden Browi 23 Gregory 100 at 11 at 12	Jackson II F mans- F Jir. G son G s-Sanford s Ir.	34:04 34:36 19:24 32:28 25:36 24:44 14:20 09:11 04:13 01:24	M-A 2-5 8-15 0-0 7-11 1-7 2-4 1-5 1-1 0-1 0-0	M-A 1-4 2-5 0-0 3-4 1-6 0-1 0-2 0-0 0-0 0-0 7-22	0-2 1-2 4-5 0-0 0-0 3-4 0-1 1-2 0-0 0-0 9-16	OR 1 1 2 0 0 0 1 0 0 5	DR 1 4 5 2 2 1 1 1 0 0 19	5 6 4 2 1 2 2 1 1 0 0 0 24	PF F0 3 3 3 0 2 0 3 1 1 2 1 2 2 2 2 0 1 1 1 1 0 0 0	5 19 4 17 3 7 2 3 0 0 0	1 1 1 2 5 0 3 0 0 0	4 5 1 2 2 1 0 2 0 0 0 17	1 1 0 0 0 0 0 0 0 1 0 0 3 uls:	8S 1 1 0 0 0 0 0 0 1 0 0 0 3 3 3 3 3 3 3 3	BA 0 0 0 0 0 0 0 1 0 0 3 2 2 nd 1	-17 -13 -8 -9 -20 -12 -9 -9 1	2***	FG% 3PT% FG% 3PT% FT% FG% 3PT% FG% 3PT% FT%	12-25 5-13 2-5 10-24 2-9 7-11 22-49 7-22 9-16	38.5% 40% 41.7% 22.2% 63.6% 44.9% 31.8% 56.3%
10 Hayden Browi 23 Gregory 'Gregory' Go 31 Benjamin Go 31 Benjamin Go 2 Chico Carter, 5 Meechie John 1 Jacobi Wright 30 Daniel Hankin 33 Josh Gray 12 Zachary Davis 44 Ford Cooper J Team	Jackson II F mans- F Jir. G son G s-Sanford s Ir.	34:04 34:36 19:24 32:28 25:36 24:44 14:20 09:11 04:13 01:24	M-A 2-5 8-15 0-0 7-11 1-7 2-4 1-5 1-1 0-1 0-0 22-49	M-A 1-4 2-5 0-0 3-4 1-6 0-1 0-2 0-0 0-0 0-0 7-22	0-2 1-2 4-5 0-0 0-0 3-4 0-1 1-2 0-0 0-0 9-16	OR 1 1 2 0 0 0 1 0 0 5	DR 1 4 5 2 1 1 1 0 0 19	5 6 4 2 1 2 2 1 1 0 0 0 0 224	PF F0 3 3 3 3 0 2 0 3 1 1 1 1 2 1 2 2 2 0 0 1 1 1 1 0 0 0 0 0	5 19 4 17 3 7 2 3 0 0 0 60 Tec	1 1 1 2 5 0 3 0 0 0 0 13 hnica	4 5 1 2 2 1 0 0 0 0 0 17	1 1 0 0 0 0 0 0 0 1 0 0 0 0 0 0 0 0 0 0	88 1 1 0 0 0 0 0 0 1 0 0 0 3 Gray	BA 0 0 0 0 0 0 0 1 0 0 3 2 2 nd 1	-17 -13 -8 -9 -20 -12 -9 -9 1	2***	FG% 3PT% FG% 3PT% FT% FG% 3PT% FG% 3PT% FT%	12-25 5-13 2-5 10-24 2-9 7-11 22-49 7-22 9-16	38.5% 40% 41.7% 22.2% 63.6% 44.9% 31.8% 56.3%
10 Hayden Brown 23 Gregory (3G*) 31 Benjamin Bosi Verdorik 2 Chico Carter, 5 Meechie John 1 Jacobi Wight 30 Daniel Hard 33 Josh Gray 12 Zachary Davis 44 Ford Cooper J Feam Totals Biggest lead Best Scoring Run	Jackson II F mans- F Jr. G sson G s-Sanford s-Sanford 21 (2 nd 0.31)	34:04 34:36 19:24 32:28 25:36 24:44 14:20 09:11 04:13 01:24 USC 7 (1st 15	M-A 2-5 8-15 0-0 7-11 1-7 2-4 1-5 1-1 0-0 22-49	MA 1-4 2-5 0-0 3-4 1-6 0-1 0-2 0-0 0-0 0-0 7-22	0-2 1-2 4-5 0-0 0-0 3-4 0-1 1-2 0-0 0-0 9-16	OR 1 1 2 0 0 0 1 0 0 5	DR 1 4 5 2 1 2 1 1 0 0 19 FUR	5 6 4 2 1 2 2 1 1 0 0 0 0 24	PF F0 3 3 3 3 0 2 2 0 3 1 1 1 2 1 2 2 2 0 1 1 1 1 0 0 0 0 0 0 0	5 19 4 17 3 7 2 3 0 0 0 0 60	1 1 1 2 5 0 3 0 0 0	4 5 1 2 2 1 0 0 0 0 0 17	1 1 0 0 0 0 0 0 0 1 0 0 0 0 0 0 0 0 0 0	8S 1 1 0 0 0 0 0 0 1 0 0 0 3 3 3 3 3 3 3 3	BA 0 0 0 0 0 0 0 1 0 0 3 2 2 nd 1	-17 -13 -8 -9 -20 -12 -9 -9 1	2***	FG% 3PT% FG% 3PT% FT% FG% 3PT% FG% 3PT% FT%	12-25 5-13 2-5 10-24 2-9 7-11 22-49 7-22 9-16	38.5% 40% 41.7% 22.2% 63.6% 44.9% 31.8% 56.3%
10 Hayden Brown 23 Gregory 1GG* 23 Benjamin Bos Werdonk 2 Chico Garter, 5 Meechie John 1 Jacobi Whight 3 Daniel Hankin 33 Josh Gray 12 Zachary Davis 44 Ford Cooper J Feam Totals Biggest lead	Jackson II F Fur Fur	34:04 34:36 19:24 32:28 25:36 24:44 14:20 09:11 04:13 01:24 USC 7 (1st 15	M-A 2-5 8-15 0-0 7-11 1-7 2-4 1-5 1-1 0-1 0-0 22-49	MA 1-4 2-5 0-0 3-4 1-6 0-1 0-2 0-0 0-0 7-22 Points Turnov Paint	0-2 1-2 4-5 0-0 0-0 3-4 0-1 1-2 0-0 0-0 9-16 from	0R 1 1 2 0 0 0 1 0 0 0 0 5	DR 1 4 5 2 2 1 2 1 1 1 0 0 19 FUR 23 32	5 6 4 2 1 1 2 2 1 1 1 0 0 0 2 2 4 2 4 2 4	PF F0 3 3 3 3 0 2 2 0 3 3 1 1 1 2 2 1 2 2 2 0 0 1 1 1 0 0 0 0 0 0	5 19 4 17 3 7 2 3 0 0 0 60 Tec	1 1 1 2 5 0 3 0 0 0 0 13 hnica	4 5 1 2 2 1 0 0 0 0 0 17	1 1 0 0 0 0 0 0 0 1 0 0 0 0 0 0 0 0 0 0	88 1 1 0 0 0 0 0 0 1 0 0 0 3 Gray	BA 0 0 0 0 0 0 0 1 0 0 3 2 2 nd 1	-17 -13 -8 -9 -20 -12 -9 -9 1	2***	FG% 3PT% FG% 3PT% FT% FG% 3PT% FG% 3PT%	12-25 5-13 2-5 10-24 2-9 7-11 22-49 7-22 9-16	38.5% 40% 41.7% 22.2% 63.6% 44.9% 31.8% 56.3%

GAME 6

T	IJ.					-				al Life			aro									
١	17						11/2		2-23 I				LITTER	1								
ISC	Upstate - 53		p.	ecord: 2	L.A												Offic	ials: 1	ony Greene	, WB	Howard	Rober
	opauli - oo			FG	3P	FT	Re	bour	nds	For	ıls					Blo	ocks		Sho	otir	g By P	erioc
NO.	. Name		Min	M-A	M-A	M-A	OR	DR	тот	PF	FD	TP	AS	то	ST	BS	BA	+/-	1 st FG	%	13-25	52
0	Khydarius Sm	ith F	15:30	2-3	0-0	0-0	1	1	2	0	2	4	0	1	0	2	1	-10	3P1	1%	2-6	33
1	Nick Alves	G	28:42	3-7	1-3	0-1	0	2	2	3	1	7	0	2	0	0	1	-11	FT5		3-9	33
11	Jordan Gainey	r G	24:08	6-12	1-2	0-0	0	0	0	3	0	13	1	2	1	0	0	-13	2 nd FG		11-27	40
12	Trae Broadna	K G	32:07	3-10	0-3	1-4	4	5	9	2	3	7	3	6	0	0	0	-19	3P1		0-6	0
14	Floyd Rideau	Jr. G	36:34	2-7	0-2	0-0	2	1	3	1	2	4	3	1	2	0	2	-11	FT5		0-0	
2	Justin Bailey		25:00	1-3	0-1	2-3	0	1	1	1	1	4	0	0	0	0	0	-8	GMFG		24-52	46
5	Jordyn Surratt		07:33	0-0	0-0	0-0	1	0	1	2	2	0	0	1	0	0	0	2	3P1		2-12	16
35	Ahmir Langlais	5	24:30	7-9	0-0	0-1	2	5	7	1	4	14	0	0	0	0	0	-5	FT5		3-9 all Rehr	33
22	Thomas Sheid	da	05:56	0-1	0-1	0-0	0	1	1	0	0	0	1	0	0	0	0	0	Des	id B	all Rebo	unas
Tear	m			•			0	2	2			0		0								
Tota	als			24-52	2-12	3-9	10	18	28	13	15	53	8	13	3	2	4	-15				
													T	echn	ical	E4.	A					
																FUL	JIS: N	ONE				
South	th Carolina - 68		R	cord: 3			_			_		_	_		icai			ONE				
				FG	3P	FT		bou			uls	ТР	AS	то		В	ocks	ene +/-			ıg By P	
NO.	. Name		Min	FG M-A	3P M-A	M-A	OR	DR	TOT	PF	FD			то	ST	BI	ocks BA	+/-	1 st FG	%	10-28	35
NO .	. Name Hayden Brown		Min 30:20	FG M-A 6-9	3P M-A 0-1	M-A 3-3	OR 3	DR 6	TOT 9	PF 5	FD 2	15	2	1	ST 2	BI BS	ocks BA	+/-	1 st FG 3P1	% 1%	10-28 2-10	35 20
NO .	Name Hayden Brown Gregory "GG"	Jackson II F	Min 30:20	FG M-A	3P M-A	M-A	OR	DR	TOT	PF	FD		2		ST	BI	ocks BA	+/-	1 st FG 3P1 FT5	% 1% %	10-28 2-10 6-7	35 20 85
NO .	Hayden Brown Gregory "GG". Beniamin Bos	Jackson II F	Min 30:20	FG M-A 6-9	3P M-A 0-1	M-A 3-3	OR 3	DR 6	TOT 9	PF 5	FD 2	15	2	1	ST 2	BI BS	ocks BA	+/-	1 st FG' 3P1 FT' 2 nd FG'	% 1% %	10-28 2-10 6-7 18-31	35 20 85 58
NO. 10 23 31	Hayden Brown Gregory "GG" Benjamin Bos Verdonk	Jackson II F mans- F	Min 30:20 33:04 29:52	FG M-A 6-9 8-14 4-7	3P M-A 0-1 3-6 0-0	M-A 3-3 3-4 0-0	0R 3 1	6 5 4	9 6 7	5 2 2	2 3 2	15 22 8	1 4	1 3 2	ST 2 0 2	BI BS 0 2	ocks BA 0 0	+/- 12 18 22	1 st FG' 3P1 FT' 2 nd FG' 3P1	% 196 16 196 196	10-28 2-10 6-7 18-31 2-8	35 20 85 58 25
NO. 10 23 31	Hayden Brown Gregory "GG" Benjamin Bos Verdonk Jacobi Wright	Jackson II F mans- F G	Min 30:20 33:04 29:52 37:47	FG M-A 6-9 8-14 4-7 5-12	3P M-A 0-1 3-6 0-0 0-3	M-A 3-3 3-4 0-0 0-1	3 1 3 0	DR 6 5 4 2	9 6 7 2	5 2 2	2 3 2 2	15 22 8 10	2 1 4 2	1 3 2 0	ST 2 0 2	BI BS 0 2 1 0	0 0 1 1	+/- 12 18 22 17	1st FG' 3P1 FT' 2nd FG' 3P1 FT'	% 1% % % %	10-28 2-10 6-7 18-31 2-8 2-4	35 20 85 58 25
NO. 10 23 31 1	Hayden Brown Gregory "GG" Benjamin Bos Verdonk Jacobi Wright Zachary Davis	Jackson II F mans- F G	Min 30:20 33:04 29:52 37:47 24:32	FG M-A 6-9 8-14 4-7 5-12 3-8	3P M-A 0-1 3-6 0-0 0-3 1-5	M-A 3-3 3-4 0-0 0-1 0-0	0R 3 1 3 0 2	DR 6 5 4 2 2	9 6 7 2 4	5 2 2 2	2 3 2 2	15 22 8 10 7	2 1 4 2	1 3 2 0 0	2 0 2 1	BI BS 0 2 1 0 0	0 0 1 1 0	+/- 12 18 22 17 7	1st FG' 3P1 FT' 2nd FG' 3P1 FT' GM FG'	56 156 56 156 56	10-28 2-10 6-7 18-31 2-8 2-4 28-59	35 20 85 58 25 25
NO. 10 23 31 1 12 33	Hayden Brown Gregory "GG" Benjamin Bos Verdonk Jacobi Wright Zachary Davis Josh Gray	Jackson II F mans- F G G	Min 30:20 33:04 29:52 37:47 24:32 08:36	FG M-A 6-9 8-14 4-7 5-12 3-8 1-2	3P M-A 0-1 3-6 0-0 0-3 1-5 0-0	M-A 3-3 3-4 0-0 0-1 0-0 0-1	OR 3 1 3 0 2	6 5 4 2 2	9 6 7 2 4 2	5 2 2 2 1	2 3 2 2 1	15 22 8 10 7 2	2 1 4 2 1 0	1 3 2 0 0	ST 2 0 2 1 0 0	BI BS 0 2 1 0 0 1	0 0 1 1 0 0	+/- 12 18 22 17 7 -6	1st FG' 3P1 FT' 2nd FG' 3P1 FT'	96 196 16 196 196 196 196	10-28 2-10 6-7 18-31 2-8 2-4	35 20 85 58 25 25 47 22
NO. 10 23 31 1 12 33 44	Hayden Brown Gregory "GG" Benjamin Bos Verdonk Jacobi Wright Zachary Davis Josh Gray Ford Cooper J	Jackson II F mans- F G G	Min 30:20 33:04 29:52 37:47 24:32 08:36 28:20	FG M-A 6-9 8-14 4-7 5-12 3-8 1-2 1-5	3P M-A 0-1 3-6 0-0 0-3 1-5 0-0 0-3	M-A 3-3 3-4 0-0 0-1 0-0 0-1 2-2	0R 3 1 3 0 2 1	DR 6 5 4 2 2 1 1	9 6 7 2 4 2	5 2 2 2 1 1	2 3 2 2 1 1	15 22 8 10 7 2 4	2 1 4 2 1 0	1 3 2 0 0 0	2 0 2 1 0 0	BI BS 0 2 1 0 0 1 0	0 0 0 1 1 0 0 0 0	+/- 12 18 22 17 7 -6 4	1st FG' 3P1 FT's 2nd FG' 3P1 FT's GM FG' 3P1 FT's	% 17% 16 16 17% 16 17% 16	10-28 2-10 6-7 18-31 2-8 2-4 28-59 4-18	35 20 85 58 25 25 47 22 72
NO. 10 23 31 1 12 33 44 30	Hayden Brown Gregory "GG" Benjamin Bos Verdonk Jacobi Wright Zachary Davis Josh Gray Ford Cooper J Daniel Hankins	Jackson II F mans- F G G Ir. s-Sanford	Min 30:20 33:04 29:52 37:47 24:32 08:36 28:20 05:00	FG M-A 6-9 8-14 4-7 5-12 3-8 1-2 1-5 0-2	3P M-A 0-1 3-6 0-0 0-3 1-5 0-0 0-3 0-0	M-A 3-3 3-4 0-0 0-1 0-0 0-1 2-2 0-0	0R 3 1 3 0 2 1 1 1 2	DR 6 5 4 2 2 1 1 0	9 6 7 2 4 2 2 2	5 2 2 1 1 1 0	2 3 2 2 1 1 1	15 22 8 10 7 2 4 0	2 1 4 2 1 0 0	1 3 2 0 0 0 0	ST 2 0 2 1 0 0 0 0 0	BI BS 0 2 1 0 0 1 0 0 0	0 0 1 1 0 0 0 0 0	+/- 12 18 22 17 7 -6 4 0	1st FG' 3P1 FT's 2nd FG' 3P1 FT's GM FG' 3P1 FT's	% 17% 16 16 17% 16 17% 16	10-28 2-10 6-7 18-31 2-8 2-4 28-59 4-18 8-11	35 20 85 58 25 5 47 22 72
NO. 10 23 31 1 12 33 44 30 4	Hayden Brown Gregory "GG" Benjamin Bos Verdork Jacobi Wright Zachary Davis Josh Gray Ford Cooper J Daniel Hankins Tre-Vaughn M	Jackson II F mans- F G G Ir. s-Sanford	Min 30:20 33:04 29:52 37:47 24:32 08:36 28:20 05:00 00:41	FG M-A 6-9 8-14 4-7 5-12 3-8 1-2 1-5 0-2 0-0	3P M-A 0-1 3-6 0-0 0-3 1-5 0-0 0-3 0-0 0-0	M-A 3-3 3-4 0-0 0-1 0-0 0-1 2-2 0-0 0-0	0R 3 1 3 0 2 1 1 1 2 0	DR 6 5 4 2 2 1 1 0 0 0	9 6 7 2 4 2 2 2 0	5 2 2 2 1 1 1 0	2 3 2 1 1 1 0	15 22 8 10 7 2 4 0 0	2 1 4 2 1 0 0 0	1 3 2 0 0 0 0 1	ST 2 0 2 1 0 0 0 0 0 0	BI BS 0 2 1 0 0 1 0 0 0	0 0 1 1 0 0 0 0 0 0 0 0 0 0 0 0 0 0 0 0	+/- 12 18 22 17 7 -6 4 0 -1	1st FG' 3P1 FT's 2nd FG' 3P1 FT's GM FG' 3P1 FT's	% 17% 16 16 17% 16 17% 16	10-28 2-10 6-7 18-31 2-8 2-4 28-59 4-18 8-11	35 20 85 58 25 25 47 22 72
NO. 10 23 31 1 12 33 44 30 4 14	Hayden Brown Gregory "GG" Benjamin Bos Verdorik Jacobi Wright Zachary Davis Josh Gray Ford Cooper J Daniel Hankins Tre-Vaughn M Eli Sparkman	Jackson II F mans- F G G Ir. s-Sanford	Min 30:20 33:04 29:52 37:47 24:32 08:36 28:20 05:00	FG M-A 6-9 8-14 4-7 5-12 3-8 1-2 1-5 0-2	3P M-A 0-1 3-6 0-0 0-3 1-5 0-0 0-3 0-0	M-A 3-3 3-4 0-0 0-1 0-0 0-1 2-2 0-0	0R 3 1 3 0 2 1 1 1 2	DR 6 5 4 2 2 1 1 0	9 6 7 2 4 2 2 2	5 2 2 1 1 1 0	2 3 2 2 1 1 1	15 22 8 10 7 2 4 0	2 1 4 2 1 0 0	1 3 2 0 0 0 0	ST 2 0 2 1 0 0 0 0 0	BI BS 0 2 1 0 0 1 0 0 0	0 0 1 1 0 0 0 0 0	+/- 12 18 22 17 7 -6 4 0	1st FG' 3P1 FT's 2nd FG' 3P1 FT's GM FG' 3P1 FT's	% 17% 16 16 17% 16 17% 16	10-28 2-10 6-7 18-31 2-8 2-4 28-59 4-18 8-11	35 20 85 58 25 5 47 22 72
NO. 10 23 31 1 12 33 44 30 4	Hayden Brown Gregory "GG" Benjamin Bos Verdork Jacobi Wright Jacobi Wright Josh Gray Ford Cooper J Daniel Hankins Tre-Vaughn M Eli Sparkman	Jackson II F mans- F G G Ir. s-Sanford	Min 30:20 33:04 29:52 37:47 24:32 08:36 28:20 05:00 00:41	FG M-A 6-9 8-14 4-7 5-12 3-8 1-2 1-5 0-2 0-0	3P M-A 0-1 3-6 0-0 0-3 1-5 0-0 0-3 0-0 0-0	M-A 3-3 3-4 0-0 0-1 0-0 0-1 2-2 0-0 0-0 0-0	0R 3 1 3 0 2 1 1 1 2 0 0	0R 6 5 4 2 2 1 1 0 0 0	9 6 7 2 4 2 2 2 0 0	2 2 2 1 1 1 0 1	2 3 2 1 1 1 0	15 22 8 10 7 2 4 0 0 0	2 1 4 2 1 0 0 0 0	1 3 2 0 0 0 1 0 0	ST 2 0 2 1 0 0 0 0 0 0	BI BS 0 2 1 0 0 1 0 0 0	0 0 1 1 0 0 0 0 0 0 0 0 0 0 0 0 0 0 0 0	+/- 12 18 22 17 7 -6 4 0 -1	1st FG' 3P1 FT's 2nd FG' 3P1 FT's GM FG' 3P1 FT's	% 17% 16 16 17% 16 17% 16	10-28 2-10 6-7 18-31 2-8 2-4 28-59 4-18 8-11	35 20 85 58 25 5 47 22 72
NO. 10 23 31 1 12 33 44 30 4 14 Tear	Hayden Brown Gregory "GG" Benjamin Bos Verdork Jacobi Wright Jacobi Wright Josh Gray Ford Cooper J Daniel Hankins Tre-Vaughn M Eli Sparkman	Jackson II F mans- F G G Ir. s-Sanford	Min 30:20 33:04 29:52 37:47 24:32 08:36 28:20 05:00 00:41	FG M-A 6-9 8-14 4-7 5-12 3-8 1-2 1-5 0-2 0-0	3P M-A 0-1 3-6 0-0 0-3 1-5 0-0 0-3 0-0 0-0	M-A 3-3 3-4 0-0 0-1 0-0 0-1 2-2 0-0 0-0 0-0	0R 3 1 3 0 2 1 1 1 2 0 0	0R 6 5 4 2 2 1 1 0 0 0	9 6 7 2 4 2 2 2 0 0	2 2 2 1 1 1 0 1 0	2 3 2 1 1 1 0 0	15 22 8 10 7 2 4 0 0 0	2 1 4 2 1 0 0 0 0	1 3 2 0 0 0 0 1 0 0	ST 2 0 2 1 0 0 0 0 0 0 0 5	Bis 0 2 1 0 0 0 0 0 0 0	0 BA 0 0 1 1 0 0 0 0 0 0 0 0	+/- 12 18 22 17 7 -6 4 0 -1 2	1st FG' 3P1 FT's 2nd FG' 3P1 FT's GM FG' 3P1 FT's	% 17% 16 16 17% 16 17% 16	10-28 2-10 6-7 18-31 2-8 2-4 28-59 4-18 8-11	35 20 85 58 25 25 47 22 72
NO. 10 23 31 1 12 33 44 30 4 14 Tear	Hayden Brown Gregory "GG" Benjamin Bos Verdork Jacobi Wright Jacobi Wright Josh Gray Ford Cooper J Daniel Hankins Tre-Vaughn M Eli Sparkman	Jackson II F mans- F G G Ir. s-Sanford	Min 30:20 33:04 29:52 37:47 24:32 08:36 28:20 05:00 00:41 01:48	FG M-A 6-9 8-14 4-7 5-12 3-8 1-2 1-5 0-2 0-0	3P M-A 0-1 3-6 0-0 0-3 1-5 0-0 0-3 0-0 0-0	M-A 3-3 3-4 0-0 0-1 0-0 0-1 2-2 0-0 0-0 0-0 0-0	0R 3 1 3 0 2 1 1 1 2 0 0 0	DR 6 5 4 2 2 1 1 0 0 0 0 21	9 6 7 2 4 2 2 2 0 0	PF 5 2 2 2 1 1 1 0 1 0 1 5 1 5	2 3 2 2 1 1 1 0 0	15 22 8 10 7 2 4 0 0 0 0 68	2 1 4 2 1 0 0 0 0 0	1 3 2 0 0 0 0 1 0 0 1 8 echn	ST 2 0 2 1 0 0 0 0 0 0 5 ical	Bi BS 0 2 1 0 0 0 0 0 0 Follows	0 0 0 0 0 0 0 0 0 0 0 0 0 0 0 0 0 0 0	+/- 12 18 22 17 7 -6 4 0 -1 2	1st FG' 3P1 FT' 2nd FG' 3P1 FT' 3P1 FT' 3P1 FT' Dec	% 17% 16 16 17% 16 17% 16	10-28 2-10 6-7 18-31 2-8 2-4 28-59 4-18 8-11	35 20 85 58 25 5 47 22 72
NO. 10 23 31 1 12 33 44 30 4 14 Tear	Name Hayden Brown Gregory 'GG' Benjamin Bos Verdonk Jacobi Wright Zachary Davis Josh Gray Ford Cooper J Daniel Hankins Tre-Vaughn M Eli Sperkman m	Jackson II F mans- F G G I Ir. s-Sanford inott	Min 30:20 33:04 29:52 37:47 24:32 08:36 28:20 05:00 00:41 01:48	FG MA 6-9 8-14 4-7 5-12 3-8 1-2 1-5 0-2 0-0 0-0 28-59	3P M-A 0-1 3-6 0-0 0-3 1-5 0-0 0-3 0-0 0-0 0-0 0-0	M-A 3-3 3-4 0-0 0-1 0-0 0-1 2-2 0-0 0-0 0-0 0-0	0R 3 1 3 0 2 1 1 2 0 0 0 0	0R 6 5 4 2 2 1 1 0 0 0 0 21	9 6 7 2 4 2 2 2 0 0	2 2 2 1 1 1 0 1 0	2 3 2 2 1 1 1 0 0	15 22 8 10 7 2 4 0 0 0 0 68	2 1 4 2 1 0 0 0 0 0	1 3 2 0 0 0 0 1 0 0 1 8 echn	ST 2 0 2 1 0 0 0 0 0 0 5 ical	Bil	0 0 0 1 1 0 0 0 0 0 0 0 0 0 0 0 0 0 0 0	+/- 12 18 22 17 7 -6 4 0 -1 2 15 ONE	1st FG' 3P1 FT' 2nd FG' 3P1 FT' 3P1 FT' Dec	% 17% 16 16 17% 16 17% 16	10-28 2-10 6-7 18-31 2-8 2-4 28-59 4-18 8-11	35 20 85 58 25 25 47 22 72
NO. 10 23 31 1 12 33 44 30 4 14 Tear	. Name Hayden Brown Gregory "GG" Benjamin Bos Verdork Jacobi Wright Zachary Davis Josh Gray Ford Cooper J Daniel Harkins Tire-Vaughn M Eli Sperkman m als	Jackson II F mans- F G G ir. s-Sanford inott UPS 5 (2 nd 19:4)	Min 30:20 33:04 29:52 37:47 24:32 08:36 28:20 05:00 00:41 01:48	FG M-A 6-9 8-14 4-7 5-12 3-8 1-2 1-5 0-2 0-0 0-0 USC 2 nd 1:2 nd 1:2	3P M-A 0-1 3-6 0-0 0-3 1-5 0-0 0-3 0-0 0-0 0-0 0-0 0-0	M-A 3-3 3-4 0-0 0-1 0-0 0-1 2-2 0-0 0-0 0-0 0-0	0R 3 1 3 0 2 1 1 2 0 0 0 13	0R 6 5 4 2 2 1 1 0 0 0 0 21	9 6 7 2 4 2 2 2 0 0	9F 5 2 2 2 2 1 1 1 1 0 1 0	2 3 2 2 1 1 1 0 0	15 22 8 10 7 2 4 0 0 0 0 68	2 1 4 2 1 0 0 0 0 0 0	1 3 2 0 0 0 0 1 0 0 1 8 echn	ST 2 0 2 1 0 0 0 0 0 0 5 ical	Bil	0 0 0 0 0 0 0 0 0 0 0 0 0 0 0 0 0 0 0	+/- 12 18 22 17 7 -6 4 0 -1 2	1st FG' 3P1 FT' 2nd FG' 3P1 FT' 3P1 FT' Dec	% 17% 16 16 17% 16 17% 16	10-28 2-10 6-7 18-31 2-8 2-4 28-59 4-18 8-11	35 20 85 58 25 25 47 22 72
NO. 10 23 31 1 12 33 44 30 4 14 Tear Tota	. Name Hayden Brown Gregory "GG" Benjamin Bos Verdork Jacobi Wright Zachary Davis Josh Gray Ford Cooper J Daniel Harkins Tire-Vaughn M Eli Sperkman m als	Jackson II F mans- F G G ir. s-Sanford inott UPS 5 (2 nd 19:4)	Min 30:20 33:04 29:52 37:47 24:32 08:36 28:20 05:00 00:41 01:48	FG M-A 6-9 8-14 4-7 5-12 3-8 1-2 1-5 0-2 0-0 0-0 USC 2 nd 1:2 nd 1:2	3P M-A 0-1 3-6 0-0 0-3 1-5 0-0 0-3 0-0 0-0 0-0 0-0 0-0	M-A 3-3 3-4 0-0 0-1 0-1 2-2 0-0 0-0 0-0 0-0 Turn	0R 3 1 3 0 2 1 1 1 2 0 0 0 1 3 1 1 2 0 0 0 0 0 0 0 0 0 0 0 0 0 0 0 0 0	0R 6 5 4 2 2 1 1 0 0 0 0 21 om	9 6 7 2 4 2 2 2 0 0 0 34	2 2 2 1 1 1 0 1 0	2 3 2 2 1 1 1 0 0	15 22 8 10 7 2 4 0 0 0 0 68	2 1 4 2 1 0 0 0 0 0 0	1 3 2 0 0 0 0 1 0 0 0 1 8 echn	ST 2 0 2 1 0 0 0 0 0 0 5 ical	Bil BS 0 2 1 0 0 0 0 0 0 0 Per st	0 0 0 1 1 0 0 0 0 0 0 0 0 0 0 0 0 0 0 0	+/- 12 18 22 17 7 -6 4 0 -1 2 15 ONE	1st FG' 3P1 FT' 2nd FG' 3P1 FT' GMFG' 3P1 FT' Dec	% 17% 16 16 17% 16 17% 16	10-28 2-10 6-7 18-31 2-8 2-4 28-59 4-18 8-11	35 20 85 58 25 25 47 22 72
NO. 10 23 31 1 12 33 44 30 4 14 Tear Tota	. Name Hayden Brown Gregory "GG" Benjamin Bos Verdonk Jacobi Wright Jacobi Wright Jacobi Wright Danie Hankin Tre-Vaughn M Eli Sparkman als gest lead	Jackson II F mans- F G G ir. s-Sanford inott UPS 5 (2 nd 19:4)	Min 30:20 33:04 29:52 37:47 24:32 08:36 28:20 05:00 00:41 01:48	FG M-A 6-9 8-14 4-7 5-12 3-8 1-2 1-5 0-2 0-0 0-0 USC 2 nd 1:2 nd 1:2	3P M-A 0-1 3-6 0-0 0-3 1-5 0-0 0-3 0-0 0-0 0-0 0-0 0-0	M-A 3-3 3-4 0-0 0-1 0-0 0-1 2-2 0-0 0-0 0-0 0-0 0-0 0-0 0-0 0-1	0R 3 1 3 0 2 1 1 2 0 0 0 1 3 1 1 2 0 1 1 1 1 1 1 1 1 1 1 1 1 1 1 1 1	0R 6 5 4 2 2 1 1 0 0 0 0 21 0 m rs	9 6 7 2 4 2 2 2 0 0 0 34	5 2 2 2 1 1 1 0 1 0 1 15 UP:	2 3 2 2 1 1 1 0 0	15 22 8 10 7 2 4 0 0 0 0 68	2 1 4 2 1 0 0 0 0 0 0	1 3 2 0 0 0 0 1 0 0 1 8 echn	ST 2 0 2 1 0 0 0 0 0 0 1 1 by 1 1 1 1 1 1 1 1 1 1 1 1 1 1 1 1	Bi BS 0 2 1 0 0 1 0 0 0 0 Per st 1 1	0 cks 6 BA 0 0 1 1 0 0 0 0 0 0 0 2 2 ulls: N	+/- 12 18 22 17 7 -6 4 0 -1 2 15 ONE	1st FG' 3P1 FT' 2nd FG' 3P1 FT' GM FG' 3P1 FT' Des	% 17% 16 16 17% 16 17% 16	10-28 2-10 6-7 18-31 2-8 2-4 28-59 4-18 8-11	35 20 85 58 25 5 47 22 72

GAMECOCK



55



GAME 7

Washington, D.C. Charles E. Smith Center Nov. 30, 2022 ecocks shot just 32.3 percent co

Gamecocks shot just 32.3 percent compared to 50.8 percent for the Colonials

WASHINGTON (AP) — James Bishop IV scored 15 of his 24 points in the first half when George Washington took a 20-point lead and didn't look back, beating South Carolina 79-55 on Wednesday night.

Bishop was 8-of-19 shooting, made 5 of 8 3-point attempts, and had eight assists for the Colonials (5-2), who shot 51%. Brendan Adams added four more 3-pointers and finished with 18 points while Ricky Lindo Jr. had 15.

Chico Carter Jr., who missed the Gamecocks' previous game, scored 13 points with three 3-pointers. Freshman Gregory "GG" Jackson II, who came in averaging over 17 points per game, finished with 11 on 4-of-17 shooting and had just two points in the first half when South Carolina (3-4) fell behind 40-20. The Gamecocks shot just 32%.

George Washington never trailed in the game and led by as many 35 in the second half.

The Colonials took their first win over a Power 5 team since beating Florida in the 2016 NIT quarterfinals.







GAME 8

Washington, D.C. Capital One Arena Dec. 3, 2022

Gamecocks trailed by 11 at halftime and shot over 70 percent from 2-point range the final 25 minutes

WASHINGTON (AP) — Meechie Johnson hit a long 3-pointer with 25.9 seconds to go and Georgetown missed two 3s in the closing seconds and South Carolina rallied to defeat the Hoyas 74-71 in overtime on Saturday.

After Jay Heath made two free throws for Georgetown to tie the game at 71 with 52.7 seconds left, South Carolina put up a 3 from the left corner but Benjamin Bosmans-Verdonk snagged the rebound and found Johnson on the right wing.

South Carolina (4-4) rallied from an 11-point second-half deficit behind Gregory "GG" Jackson II, who scored all 22 of his points after halftime. Johnson had 17 points, eight assists and seven rebounds. Hayden Brown added 16 points and matched Jackson's eight rebounds.

Heath had 23 points to lead the Hoyas (4-5), who have been outscored by 67 points in the second half of their five losses. Primo Spears added 18 points and Brandon Murray 13.

It was a wild finish at regulation. After South Carolina missed the front end of a one-and-one with 24 seconds left, Spears had a mean cross-over outside the left elbow that led to a pull-up jumper at the foul line to give Georgetown a 65-64 lead at 5.6 seconds

South Carolina threw the ball away on a long pass. However, after lengthy review, it was determined that Heath pulled Brown's jersey, keeping him from reaching the throw. A flagrant-two foul call led to free throws for Brown at 3.8 seconds and he made 1 of 2 to tie it.

On the ensuing possession, Jackson missed a 10-foot turn-around jumper as time expired.

South Carolina shot 32% and had 10 turnovers to trail 37-26 at the half. Jackson came to life with two quick buckets and at one point scored 11-straight before Johnson hit a 3-pointer to make it a one-point game with 5:25 to play.

After a Georgetown turnover, Jackson fed Brown for a layup to put the Gamecocks up 62-61, their first lead since 10-7. Another turnover led to a Jacobi Wright basket for a 64-61 lead. But Murray scored with 1:02 to play and the then Spears gave the Hovas the lead.

Georgetown is home against Siena on Wednesday, South Carolina has a week off before hosting Presbyterian on Dec. 11.





GAME 9

Columbia, S.C. Colonial Life Arena Dec. 11, 2022

Trio of Jackson (18), Johnson (16) and Brown (14) combine for 48 of the team's 68 points

COLUMBIA, S.C. (AP) — Freshman Gregory "GG" Jackson II scored 18 points, Meechie Johnson added 16 and South Carolina used a 14-0 run midway through the second half to pull away for a 68-57 win over Presbyterian on Sunday night.

Jackson has scored in double figures in each game as a member of the Gamecocks and went into the game leading the team in scoring (17.0 per game) and rebounding (7.5).

Jackson threw down a dunk with about 12 minutes remaining to spark the big run — including seven points by Hayden Brown — over the next 6 minutes that gave South Carolina a 55-44 lead. Marquis Barnett hit a 3-pointer that trimmed Presbyterian's deficit to 63-55 with 2:41 left, but the Blue Hose got no closer.

Brown, a graduate transfer who scored 1,402 career points for The Citadel over five seasons, finished with 14 points — 11 in the second half — for South Carolina (5-4).

Winston Hill made 8 of 10 from the field and led Presbyterian (2-9) with 18 points and five assists. Terrell Ard Jr. added 13 points on 6-of-13 shooting.

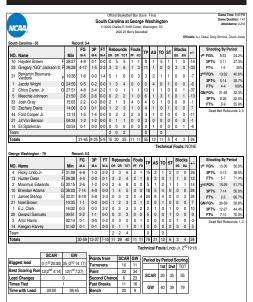
South Carolina committed a season-low six turnovers.

Benjamin Bosmans-Verdonk made back-to-back baskets before he blocked a shot by Ard that led to a fast-break dunk by Jackson to give South Carolina a 6-0 lead less than 90 seconds into the game.

Jackson and Johnson scored five points apiece — and each hit a 3-pointer — in a 10-3 spurt that made it 16-5 with 14 minutes left in the first half. Jackson made another 3 to give the Gamecocks a 13-point lead with 5 minutes before halftime but Presbyterian scored 11 straight points before a Jackson layup made it 37-33 at the break.

Owen McCormack hit a 3 and Trevon Reddish-Rhone followed with four consecutive points to open the second half — while South Carolina missed its first six shots — to give the Blue Hose their first lead of the game at 40-37 with 17 minutes to play.

GAME 7



GAME 8

<u>a Livestats</u>

						C	fficia	l Bask	efball	Вак	Score	2 - FI	nal	-	_	_					ne: 12:00 PM
						Sou	ıth	Caro	lina	at C	Geor	raei	towr	1							aration: 2:21 dance: 5:391
M	244							2 Capit												Attend	sance: 5,391
4								2022-2	3 Mer	's Ba	ketta	a.									
			_													Off	ficials:	Mike I	Roberts, John G	iaffney, Lar	mar Simpson
Sout	h Carolina - 74		He	cord: 4						_						-					
	Name		Min	FG M-A	3P M-A	FT M-A		bour		Fou		TP	AS	то	ST	Blo	cks RA	+/-		ng By Po	
			Min 36:23	6-10	3-5	1-2	2	6	8	5						0			1 st FG%	8-25	32.0%
10	Hayden Brow								-			16	1	1	0		1	18	3PT%	5-15 5-6	83.3%
	Gregory "GG"			9-19	2-5	2-3	3	5	8	2	3	22	2	3	1	0	0	4			00.0.0
31	Benjamin Bos Verdonk	mans-	19:20	2-4	0-0	0-1	5	1	6	4	1	4	2	2	0	0	0	-4	2 nd FG% 3PT%	16-31 4-13	51.6%
2	Chico Carter,	Jr.	32:36	3-10	1-8	0-0	1	2	3	1	2	7	3	3	0	0	0	0	FT%	3-7	42.9%
5	Meechie John	ison i	40:36	5-13	4-10	3-5	2	5	7	1		17	8	3	1	0	1	7	OTFG%	46	66.7%
33	Josh Gray		06:14	1-1	0-0	0-0	1	0	1	1		2	1	1	0	0	0	-8	3PT%	1.3	33.3%
1	Jacobi Wright		31:25	2-3	0-1	2-2	0	3	3	4	1	6	1	1	0	0	0	1	FT%	0-0	0%
12	Zachary Davi	S	03:45	0-1	0-1	0-0	0	0	0	0	0	0	0	0	0	0	0	-6	GM FG%	28-62	45.2%
44	Ford Cooper	lr.	16:05	0-1	0-1	0-0	0	1	1	1	0	0	0	0	1	0	0	3	3PT%	10-31	32.3%
Tear	n						1	1	2			0		2					FT%	8-13	61.5%
Tota	ıls			28-62	10-31	8-13	15	24	39	19	14	74	18	16	3	0	2	3	Dead	Rall Rebo	nunds: 3.1
													Te	chn	ical	Foul	ls::N	ONE			
Geor	getown - 71		Re	cord: 4	-5																
				FG	3P	FT	Re	bour	ıds	Fou	ıls .	TP	AS	то	~=	Blo	icks		Shooti	ng By Pe	eriod
NO	Name		Min	M-A		M-A									SI	RS.		+/-			45.2%
	. Name		MID	M-A	M-A	M-A	OR	DR '	TOT	PF	FD					83	BA		1st FG%	14-31	45.2%
11	Akok Akok		Min 40:40	3-5	M-A 0-1	0-1	OR 3	DR 1	7	PF 2	PD 2	6	2	3	2	1	DA 0	-9	1 ³⁴ FG% 3PT%	14-31	12.5%
11							•				2	6	2	3	2	1		-9 3			
11	Akok Akok)	F 40:40	3-5	0-1	0-1	3	4	7	2	2		0		2	1 0 1	0	3	3PT%	1-8	12.5%
11 34	Akok Akok Qudus Wahab	ay i	40:40 24:37	3-5 2-6	0-1 0-0	0-1 1-3	3	4	7	2	2 3 6	5	0	1	2	1	0	3	3PT% FT%	1-8 8-12	12.5% 66.7%
11 34 0	Akok Akok Qudus Wahat Brandon Murr	ay .	40:40 24:37 41:48	3-5 2-6 5-14	0-1 0-0 0-5	0-1 1-3 3-5	3 1	4 6 0	7 9 1	2 2 1	2 3 6 2 3	5 13 18 23	0 5 3 0	1	2	1 0 1 0 0	0 0 0 0 0	3 .7 .3 .3	3PT% FT% 2 nd FG%	1-8 8-12 12-26	12.5% 66.7% 46.2%
11 34 0 1 5	Akok Akok Qudus Wahat Brandon Murr Primo Spears Jay Heath Bryson Mozoi	ay i	F 40:40 24:37 3 41:48 41:07 3 42:30 08:27	3-5 2-6 5-14 8-18 7-14 0-1	0-1 0-0 0-5 0-2 3-9 0-1	0-1 1-3 3-5 2-2 6-6 0-0	3 1 2 0	4 6 0 2	7 9 1 4 6	2 1 3 4 0	2 3 6 2 3	5 13 18 23 0	0 5 3 0 0	1 3 0 1 0	2 3	1 0 1 0 0 0	0 0 0 0 0 0	3 7 3 3 6	3PT% FT% 2 nd FG% 3PT%	1-8 8-12 12-26 2-7	12.5% 66.7% 46.2% 28.6%
11 34 0 1 5 15	Akok Akok Qudus Wahat Brandon Murr Primo Spears Jay Heath Bryson Mozo Bradley Ezew	ay ne	40:40 24:37 3 41:48 3 41:07 3 42:30 08:27 09:55	3-5 2-6 5-14 8-18 7-14 0-1 3-5	0-1 0-0 0-5 0-2 3-9 0-1 0-0	0-1 1-3 3-5 2-2 6-6 0-0 0-2	3 1 2 0 0 2	4 6 0 2 6 1	7 9 1 4 6 1 3	2 1 3 4 0 0	2 3 6 2 3 1	5 13 18 23 0 6	0 5 3 0 0 0	1 3 0 1 0 0	2 3 1 0 1	1 0 1 0 0 0 0	0 0 0 0 0 0 0	3 7 3 3 6 3	3PT% FT% 2 nd FG% 3PT% FT%	1-8 8-12 12-26 2-7 2-4	12.5% 66.7% 46.2% 28.6% 50% 25.0% 0.0%
11 34 0 1 5 15	Akok Akok Qudus Wahab Brandon Murr Primo Spears Jay Heath Bryson Mozoi Bradley Ezew Wayne Bristol	ne iro I, Jr.	40:40 24:37 3 41:48 3 41:07 3 42:30 08:27 09:55 15:30	3-5 2-6 5-14 8-18 7-14 0-1 3-5 0-2	0-1 0-0 0-5 0-2 3-9 0-1 0-0	0-1 1-3 3-5 2-2 6-6 0-0 0-2 0-0	3 1 2 0 0 2 3	4 6 0 2 6 1 1	7 9 1 4 6 1 3 4	2 1 3 4 0 2	2 3 6 2 3 1 1	5 13 18 23 0 6	0 5 3 0 0 0 0	1 3 0 1 0 0 0	2 3 1 0 1 1	1 0 1 0 0 0 0 0 0	0 0 0 0 0 0 0	3 7 3 3 6	3PT% FT% 2 nd FG% 3PT% FT% :OT FG%	1-8 8-12 12-26 2-7 2-4 2-8	12.5% 66.7% 46.2% 28.6% 50% 25.0%
11 34 0 1 5 15	Akok Akok Qudus Wahat Brandon Murr Primo Spears Jay Heath Bryson Mozo Bradley Ezew	ne iro I, Jr.	40:40 24:37 3 41:48 3 41:07 3 42:30 08:27 09:55	3-5 2-6 5-14 8-18 7-14 0-1 3-5	0-1 0-0 0-5 0-2 3-9 0-1 0-0	0-1 1-3 3-5 2-2 6-6 0-0 0-2	3 1 2 0 0 2	4 6 0 2 6 1	7 9 1 4 6 1 3	2 1 3 4 0 0	2 3 6 2 3 1 1	5 13 18 23 0 6 0	0 5 3 0 0 0	1 3 0 1 0 0	2 3 1 0 1	1 0 1 0 0 0 0	0 0 0 0 0 0 0	3 7 3 3 6 3	3PT% FT% 2nd FG% 3PT% FT% :OT FG% 3PT% FT% GM FG%	1-8 8-12 12-26 2-7 2-4 2-8 0-3 2-3 28-65	12.5% 66.7% 46.2% 28.6% 50% 25.0% 0.0% 66.7% 43.1%
11 34 0 1 5 15 22 31	Akok Akok Qudus Wahab Brandon Murr Primo Spears Jay Heath Bryson Mozor Bradley Ezew Wayne Bristol Denver Anglin	ne iro I, Jr.	40:40 24:37 3 41:48 3 41:07 3 42:30 08:27 09:55 15:30	3-5 2-6 5-14 8-18 7-14 0-1 3-5 0-2 0-0	0-1 0-0 0-5 0-2 3-9 0-1 0-0 0-0	0-1 1-3 3-5 2-2 6-6 0-0 0-2 0-0 0-0	3 3 1 2 0 0 2 3 0	4 6 0 2 6 1 1 1 0	7 9 1 4 6 1 3 4 0	2 2 1 3 4 0 0 2 0	2 3 6 2 3 1 1 0	5 13 18 23 0 6	0 5 3 0 0 0 0	1 3 0 1 0 0 0	2 3 1 0 1 1	1 0 1 0 0 0 0 0 0	0 0 0 0 0 0 0	3 7 3 3 6 3 2	3PT% FT% 2 nd FG% 3PT% FT% :OT FG% 3PT% FT% GM FG% 3PT%	1-8 8-12 12-26 2-7 2-4 2-8 0-3 2-3 28-65 3-18	12.5% 66.7% 46.2% 28.6% 50% 25.0% 0.0% 66.7% 43.1% 16.7%
11 34 0 1 5 15 22 31 4	Akok Akok Qudus Wahal Brandon Murr Primo Spears Jay Heath Bryson Mozor Bradley Ezew Wayne Bristol Denver Anglin	ne iro I, Jr.	40:40 24:37 3 41:48 3 41:07 3 42:30 08:27 09:55 15:30	3-5 2-6 5-14 8-18 7-14 0-1 3-5 0-2	0-1 0-0 0-5 0-2 3-9 0-1 0-0 0-0	0-1 1-3 3-5 2-2 6-6 0-0 0-2 0-0	3 1 2 0 2 3 0	4 6 0 2 6 1 1 1 0	7 9 1 4 6 1 3 4 0	2 2 1 3 4 0 0 2 0	2 3 6 2 3 1 1 0	5 13 18 23 0 6 0	0 5 3 0 0 0 0	1 3 0 1 0 0 0	2 3 1 0 1 1	1 0 1 0 0 0 0 0 0	0 0 0 0 0 0 0	3 7 3 3 6 3 2	3PT% FT% 2 nd FG% 3PT% FT% :OT FG% 3PT% FT% GM FG% 3PT% FT%	1-8 8-12 12-26 2-7 2-4 2-8 0-3 2-3 28-65 3-18 12-19	12.5% 66.7% 46.2% 28.6% 50% 25.0% 0.0% 66.7% 43.1% 16.7% 63.2%
11 34 0 1 5 15 22 31 4	Akok Akok Qudus Wahal Brandon Murr Primo Spears Jay Heath Bryson Mozor Bradley Ezew Wayne Bristol Denver Anglin	ne iro I, Jr.	40:40 24:37 3 41:48 3 41:07 3 42:30 08:27 09:55 15:30	3-5 2-6 5-14 8-18 7-14 0-1 3-5 0-2 0-0	0-1 0-0 0-5 0-2 3-9 0-1 0-0 0-0	0-1 1-3 3-5 2-2 6-6 0-0 0-2 0-0 0-0	3 3 1 2 0 0 2 3 0	4 6 0 2 6 1 1 1 0	7 9 1 4 6 1 3 4 0	2 2 1 3 4 0 0 2 0	2 3 6 2 3 1 1 0	5 13 18 23 0 6 0 0	0 5 3 0 0 0 0	1 3 0 1 0 0 0 0	2 3 3 1 0 1 1 0	1 0 1 0 0 0 0 0 0 0 0	0 0 0 0 0 0 0	3 7 3 3 6 3 2 1	3PT% FT% 2 nd FG% 3PT% FT% :OT FG% 3PT% FT% GM FG% 3PT% FT%	1-8 8-12 12-26 2-7 2-4 2-8 0-3 2-3 28-65 3-18 12-19	12.5% 66.7% 46.2% 28.6% 50% 25.0% 0.0% 66.7% 43.1% 16.7%
11 34 0 1 5 15 22 31 4	Akok Akok Qudus Wahal Brandon Murr Primo Spears Jay Heath Bryson Mozor Bradley Ezew Wayne Bristol Denver Anglin	ne iro I, Jr.	40:40 24:37 3 41:48 3 41:07 3 42:30 08:27 09:55 15:30	3-5 2-6 5-14 8-18 7-14 0-1 3-5 0-2 0-0	0-1 0-0 0-5 0-2 3-9 0-1 0-0 0-0 0-0	0-1 1-3 3-5 2-2 6-6 0-0 0-2 0-0 0-0	3 3 1 2 0 0 2 3 0	4 6 0 2 6 1 1 1 0 0	7 9 1 4 6 1 3 4 0 1	2 2 1 3 4 0 0 2 0	2 3 6 2 3 1 1 1 0	5 13 18 23 0 6 0 0 71	0 5 3 0 0 0 0 0	1 3 0 1 0 0 0 0 1	2 3 3 1 0 1 1 0	1 0 1 0 0 0 0 0 0 0 0 Foul	0 0 0 0 0 0 0 0	3 7 3 3 6 3 2 1	3PT% FT% 2 nd FG% 3PT% FT% :OT FG% 3PT% FT% GM FG% 3PT% FT%	1-8 8-12 12-26 2-7 2-4 2-8 0-3 2-3 28-65 3-18 12-19	12.5% 66.7% 46.2% 28.6% 50% 25.0% 0.0% 66.7% 43.1% 16.7% 63.2%
11 34 0 1 5 15 22 31 4 Tear	Akok Akok Qudus Wahal Brandon Murr Primo Spears Jay Heath Bryson Mozor Bradley Ezew Wayne Bristol Denver Anglin	ne iro , Jr.	F 40:40 2 24:37 3 41:48 3 41:07 3 42:30 08:27 09:55 15:30 00:26	3-5 2-6 5-14 8-18 7-14 0-1 3-5 0-2 0-0	0-1 0-0 0-5 0-2 3-9 0-1 0-0 0-0	0-1 1-3 3-5 2-2 6-6 0-0 0-2 0-0 0-0 12-19	3 3 1 2 0 0 2 3 0	4 6 0 2 6 1 1 1 0	7 9 1 4 6 1 3 4 0 1	2 2 1 3 4 0 0 2 0	2 3 6 2 3 1 1 1 0	5 13 18 23 0 6 0 0 71	0 5 3 0 0 0 0 0	1 3 0 1 0 0 0 0 1 9 echn	2 3 3 1 0 1 1 0 13 ical	1 0 1 0 0 0 0 0 0 0 0 0 Foul	0 0 0 0 0 0 0 0 0	3 7 3 3 6 3 2 1	3PT% FT% 2 nd FG% 3PT% FT% :OT FG% 3PT% FT% GM FG% 3PT% FT%	1-8 8-12 12-26 2-7 2-4 2-8 0-3 2-3 28-65 3-18 12-19	12.5% 66.7% 46.2% 28.6% 50% 25.0% 0.0% 66.7% 43.1% 16.7% 63.2%
111 344 0 0 1 5 155 222 31 4 Team	Akok Akok Qudus Wahab Brandon Murr Primo Spears Jay Heath Bryson Mozor Bradley Ezew Wayne Bristol Denver Anglin m	ne iro I, Jr.	F 40:40 2 24:37 3 41:48 3 41:07 6 42:30 08:27 09:55 15:30 00:26	3-5 2-6 5-14 8-18 7-14 0-1 3-5 0-2 0-0 28-65	0-1 0-0 0-5 0-2 3-9 0-1 0-0 0-0 0-0 3-18	0-1 1-3 3-5 2-2 6-6 0-0 0-2 0-0 0-0 12-19	3 3 1 2 0 0 2 3 0	4 6 0 2 6 1 1 1 0 0 2 1	7 9 1 4 6 1 3 4 0 1	2 2 1 3 4 0 0 2 0	2 3 6 2 3 1 1 1 0	5 13 18 23 0 6 0 0 71	0 5 3 0 0 0 0 0 0 Te	1 3 0 1 0 0 0 0 1 9 echn	2 3 3 1 0 1 1 0 13 ical	1 0 1 0 0 0 0 0 0 0 0 0 TO	0 0 0 0 0 0 0 0 0 0	3 7 3 3 6 3 2 1	3PT% FT% 2 nd FG% 3PT% FT% :OT FG% 3PT% FT% GM FG% 3PT% FT%	1-8 8-12 12-26 2-7 2-4 2-8 0-3 2-3 28-65 3-18 12-19	12.5% 66.7% 46.2% 28.6% 50% 25.0% 0.0% 66.7% 43.1% 16.7% 63.2%
111 344 0 1 1 5 15 222 31 4 Teal Total	Akok Akok Qudus Wahab Brandon Murr Primo Spears Jay Heath Bryson Mozor Bradley Ezew Wayne Bristol Denver Anglin m	usc 3 (1st 15:24) 6(2 rd 18:08)	F 40:40 2 24:37 6 41:48 6 41:07 6 42:30 08:27 09:55 15:30 00:26	3-5 2-6 5-14 8-18 7-14 0-1 3-5 0-2 0-0 28-65	0-1 0-0 0-5 0-2 3-9 0-1 0-0 0-0 0-0 Turnor	0-1 1-3 3-5 2-2 6-6 0-0 0-2 0-0 12-19 from	3 3 1 2 0 0 2 3 0 1 1 15	4 6 0 2 6 1 1 1 0 0 2 1 4	7 9 1 4 6 1 3 4 0 1 36	2 2 1 3 4 0 0 2 0	2 3 6 2 3 1 1 1 0	5 13 18 23 0 6 0 0 71	0 5 3 0 0 0 0 0 0 Te	1 3 0 1 0 0 0 0 1 9 echn	2 3 3 1 0 1 1 0 13 ical	1 0 1 0 0 0 0 0 0 0 0 Foul	0 0 0 0 0 0 0 0 0 0	3 7 3 3 6 3 2 1	3PT% FT% 2 nd FG% 3PT% FT% :OT FG% 3PT% FT% GM FG% 3PT% FT%	1-8 8-12 12-26 2-7 2-4 2-8 0-3 2-3 28-65 3-18 12-19	12.5% 66.7% 46.2% 28.6% 50% 25.0% 0.0% 66.7% 43.1% 16.7% 63.2%
111 344 0 1 1 5 15 222 31 4 Teat Total	Akok Akok Qudus Wahak Brandon Murr Primo Spears Jay Heath Bryson Mozo Bradley Ezew Wayne Bristol Denver Anglir m als gest lead s Scoring Run	usc 3 (1 st 15:24)	F 40:40 C 24:37 G 41:48 G 41:07 G 42:30 08:27 09:55 15:30 00:26	3-5 2-6 5-14 8-18 7-14 0-1 3-5 0-2 0-0 28-65	0-1 0-0 0-5 0-2 3-9 0-1 0-0 0-0 0-0 Turnor Paint	0-1 1-3 3-5 2-2 6-6 0-0 0-2 0-0 12-19 from vers	3 3 1 2 0 0 2 3 0 1 1 15	4 6 0 2 6 1 1 1 0 0 21	7 9 1 4 6 1 3 4 0 1 36	2 2 1 3 4 0 0 2 0	2 3 6 2 3 1 1 1 0 Peri	5 13 18 23 0 6 0 0 71	0 5 3 0 0 0 0 0 Te	1 3 0 1 0 0 0 0 1 9 echni	2 3 3 1 0 1 1 0 13 ical 9	1 0 1 0 0 0 0 0 0 0 0 0 0 0 0 0 0 0 0 0	0 0 0 0 0 0 0 0 0 0	3 7 3 3 6 3 2 1	3PT% FT% 2 nd FG% 3PT% FT% :OT FG% 3PT% FT% GM FG% 3PT% FT%	1-8 8-12 12-26 2-7 2-4 2-8 0-3 2-3 28-65 3-18 12-19	12.5% 66.7% 46.2% 28.6% 50% 25.0% 0.0% 66.7% 43.1% 16.7% 63.2%
111 344 0 1 1 5 15 22 31 4 Teat Total Bigg	Akok Akok Qudus Wahak Brandon Murr Primo Spears Jay Heath Bryson Mozo Bradley Ezew Wayne Bristol Denver Anglir n gest lead Scoring Run I Changes	usc 3 (1 st 15:24)	F 40:40 24:37 6 41:48 6 41:07 6 42:30 08:27 09:55 15:30 00:26	3-5 2-6 5-14 8-18 7-14 0-1 3-5 0-2 0-0 [28-65	0-1 0-0 0-5 0-2 3-9 0-1 0-0 0-0 0-0 3-18 Points Turnor Paint Secon	0-1 1-3 3-5 2-2 6-6 0-0 0-2 0-0 12-19 from vers	3 3 1 2 0 0 2 3 0 1 1 15	4 6 0 2 6 1 1 1 0 0 21 USC 4 34 21	7 9 1 4 6 1 3 4 0 1 36 SE 23 36	2 2 1 3 4 0 0 2 0	2 3 6 2 3 1 1 1 0	5 13 18 23 0 6 0 0 71	0 5 3 0 0 0 0 0 Te	1 3 0 1 0 0 0 0 1 9 echn	2 3 3 1 0 1 1 0 13 ical	1 0 1 0 0 0 0 0 0 0 0 0 TO	0 0 0 0 0 0 0 0 0 0	3 7 3 3 6 3 2 1	3PT% FT% 2 nd FG% 3PT% FT% :OT FG% 3PT% FT% GM FG% 3PT% FT%	1-8 8-12 12-26 2-7 2-4 2-8 0-3 2-3 28-65 3-18 12-19	12.5% 66.7% 46.2% 28.6% 50% 25.0% 0.0% 66.7% 43.1% 16.7% 63.2%
111 344 0 1 1 5 15 22 31 4 Teat Total Bigg	Akok Akok Qudus Wahak Brandon Murr Primo Spears Jay Heath Bryson Mozo Bradley Exe Wayne Bristol Denver Anglin als gest lead at Scoring Run d Changes es Tied	usc 3 (1st 15:24) 6(2nd 18:08)	GE6 11 (1st 1 11 (1st 1 5 7	3-5 2-6 5-14 8-18 7-14 0-1 3-5 0-2 0-0 [28-65	0-1 0-0 0-5 0-2 3-9 0-1 0-0 0-0 0-0 3-18 Points Turnor Paint Secon Fast B	0-1 1-3 3-5 2-2 6-6 0-0 0-2 0-0 12-19 from vers	3 3 1 2 0 0 2 3 0 1 1 15	4 6 0 2 6 1 1 1 0 0 21	7 9 1 4 6 1 3 4 0 1 36 GE 23 36 11 10	2 2 1 3 4 0 0 2 0	2 3 6 2 3 1 1 1 0 Peri	5 13 18 23 0 6 0 0 71	0 5 3 0 0 0 0 0 Te	1 3 0 1 0 0 0 0 1 9 echni	2 3 3 1 0 1 1 0 13 ical 9	1 0 1 0 0 0 0 0 0 0 0 0 0 0 0 0 0 0 0 0	0 0 0 0 0 0 0 0 0 0	3 7 3 3 6 3 2 1	3PT% FT% 2 nd FG% 3PT% FT% :OT FG% 3PT% FT% GM FG% 3PT% FT%	1-8 8-12 12-26 2-7 2-4 2-8 0-3 2-3 28-65 3-18 12-19	12.5% 66.7% 46.2% 28.6% 50% 25.0% 0.0% 66.7% 43.1% 16.7% 63.2%
111 344 0 1 1 5 15 22 31 4 Teat Total Bigg	Akok Akok Qudus Wahak Brandon Murr Primo Spears Jay Heath Bryson Mozo Bradley Exe Wayne Bristol Denver Anglin als gest lead at Scoring Run d Changes es Tied	usc 3 (1st 15:24) 6(2nd 18:08)	GE6 11 (1st 1 11 (1st 1 5 7	3-5 2-6 5-14 8-18 7-14 0-1 3-5 0-2 0-0 [28-65	0-1 0-0 0-5 0-2 3-9 0-1 0-0 0-0 0-0 3-18 Points Turnor Paint Secon Fast B	0-1 1-3 3-5 2-2 6-6 0-0 0-2 0-0 12-19 from vers	3 3 1 2 0 0 2 3 0 1 1 15	4 6 0 2 6 1 1 1 0 0 21	7 9 1 4 6 1 3 4 0 1 36 GE 23 36 11 10	2 2 1 3 4 0 0 2 0	2 3 6 2 3 1 1 1 0 Peri	5 13 18 23 0 6 0 0 71	0 5 3 0 0 0 0 0 Te	1 3 0 1 0 0 0 0 1 9 echni	2 3 3 1 0 1 1 0 13 ical 9	1 0 1 0 0 0 0 0 0 0 0 0 0 0 0 0 0 0 0 0	0 0 0 0 0 0 0 0 0 0	3 7 3 3 6 3 2 1	3PT% FT% 2 nd FG% 3PT% FT% :OT FG% 3PT% FT% GM FG% 3PT% FT%	1-8 8-12 12-26 2-7 2-4 2-8 0-3 2-3 28-65 3-18 12-19	12.5% 66.7% 46.2% 28.6% 50% 25.0% 0.0% 66.7% 43.1% 16.7% 63.2%

GAME 9

						esb	yteri	an a	at S	outi	h C	arol	ina							Game I Game E Atten	
Presbyterian - 57			ecord: 2				202			,,,,,,	JAMES .				0	fficial	s: Jaso	n Baker, F	an Gr	cover, M	Ichael V
rresbytenan - 5/		PG	FG.	3P	FT	Rol	bour	rle	Fou	le					Blo	rke		Shr	odir	na By P	eriod
NO. Name		Min	M-A	M-A			DR 1		PF		TΡ	AS	TO	ST	BS	BA	+/-	1st FG		14-27	51.9
13 Terrell Ard.	Jr. F	31:25	6-13	1-2	0-0	2	4	6	1	0	13	0	3	1	0	1	-12		T%	3-7	42.9
15 Owen McC	ormack F	12:33	1-1	1-1	0-0	0	0	0	3	0	3	0	0	1	0	0	-11	FT		2-4	5
0 Crosby Jan	nes G	34:32	3-9	1-4	1-2	0	1	1	1	1	8	1	1	1	0	1	-17	2 nd FG		10-19	52
1 Marquis Ba	rnett G	32:18	2-7	1-4	0-0	0	6	6	3	1	5	0	1	0	1	0	5		T%	2-6	33.
23 Trevon Rei	ddish-Rhone G	38:57	2-4	0-0	3-5	1	3	4	3	4	7	3	3	0	0	0	-9	FT		2-3	66.
4 Winston H	4	27:02	8-10	0-1	0-0	1	3	4	0	3	16	5	2	0	0	0	2	GMFG		24-46	52
3 Kobe Stew	art	23:13	2-2	1-1	0-0	0	2	2	2	0	5	2	1	0	1	0	-13	3P FT	T%	5-13 4-7	38.
Team						1	1	2		T	0		0						,,,	4-/ all Rehn	57.
Totals			24-46	5-13	4-7	5	20	25	13	9 !	57	11	11	3	2	2	-11	De	3d B	all Rebo	unds:
										_	_	Te	chn	ical	Fou	ls: N	ONE				
South Carolina -	68	Re	ecord: 5	4																	
			FG	3P	FT	Re	bou	nds	Fo	uls	_				Blo	cks		Shr	ootin	ng By P	eriod
NO. Name		Min	M-A	M-A	M-A	-			PF	-	TP	AS	TO	ST	RS	PΔ	+/-	1st FG	4/	15-27	55.
						uk	DR	TOT													
10 Hayden Bri	wn F	35:18	6-11	2-4	0-0	0	3	3	1	4	14	3	1	0	0	0	13	3P	T%	5-10	50.
10 Hayden Bri	own F IG" Jackson II F	35:18	6-11						1		14 18	3	1	0	-		13	3P FT	T% %	5-10 2-6	50. 33.
10 Hayden Bri	G" Jackson II F	35:18	6-11	2-4	0-0	0	3	3	1	4					0	0		3P FT 2 nd FG	T% %	5-10	50. 33.
10 Hayden Bri 23 Gregory "G Beniamin E	G" Jackson II F Bosmans- F	35:18	6-11 6-12	2-4 2-6	0-0 4-6	0 1 2	3	3 5	1	4	18	0	0	0	0	0	-3	3P FT 2 nd FG	T% % 7% T%	5-10 2-6 12-28	50. 33. 42. 25.
10 Hayden Bro 23 Gregory "G 31 Benjamin E Verdonk	G" Jackson II F Bosmans- er, Jr. G	35:18 33:55 08:52	6-11 6-12 2-4 2-4	2-4 2-6 0-0	0-0 4-6 0-0	0 1 2	3 4 0	3 5 2	1 0 3	4 1	18 4	0	0	0	0 0	0	-3 -6	3P FT 2 nd FG 3P	T% % 1% T% %	5-10 2-6 12-28 3-12	50. 33. 42. 25. 10
10 Hayden Bri 23 Gregory "G 31 Benjamin E Verdonk 2 Chico Cart	G" Jackson II F Bosmans- er, Jr. G	35:18 33:55 08:52 36:28	6-11 6-12 2-4 2-4	2-4 2-6 0-0 2-4	0-0 4-6 0-0 0-0	0 1 2 2	3 4 0	3 5 2 4	1 0 3	4 4 1	18 4 6	0 0	0 3	1 2	0 0 1 0	0 0 0 1	3 6 9	3P FT 2 nd FG 3P FT GM FG 3P	T% % 1% T% % 1%	5-10 2-6 12-28 3-12 4-4 27-55 8-22	50. 33. 42. 25. 10 49. 36.
10 Hayden Bri 23 Gregory G 31 Benjamin E Verdonk 2 Chico Cart 5 Meechie Jo	G" Jackson II F Bosmans- er, Jr. G shnson G	35:18 33:55 08:52 36:28 37:56	6-11 6-12 2-4 2-4 7-17	2-4 2-6 0-0 2-4 2-8	0-0 4-6 0-0 0-0 0-1	0 1 2 2	3 4 0 2 2	3 5 2 4 3	1 0 3 1 0	4 1 1	18 4 6 16	0 0 0 4	0 3 1 1	0 1 2 1	0 0 1 0 0	0 0 0 1 1	-3 -6 9	3P FT 2 nd FG 3P FT GM FG 3P FT	T% % 7% T% % T% 7%	5-10 2-6 12-28 3-12 4-4 27-55 8-22 6-10	50. 33. 42. 25. 10 49. 36. 60.
10 Hayden Bri 23 Gregory "G 31 Benjamin E Verdonk 2 Chico Cart 5 Meechie Jo 33 Josh Gray	G" Jackson II F Bosmans- F er, Jr. G shnson G	35:18 33:55 08:52 36:28 37:56 20:56	6-11 6-12 2-4 2-4 7-17 1-2	2-4 2-6 0-0 2-4 2-8 0-0	0-0 4-6 0-0 0-0 0-1 2-2	0 1 2 2 1 3	3 4 0 2 2 4	3 5 2 4 3 7	1 0 3 1 0 3	4 1 1 1 1	18 4 6 16 4	0 0 4 0	0 3 1 1 0	0 1 2 1 1	0 0 1 0 0	0 0 1 1 0	-3 -6 9 11	3P FT 2 nd FG 3P FT GM FG 3P FT	T% % 7% T% % T% 7%	5-10 2-6 12-28 3-12 4-4 27-55 8-22	50. 33. 42. 25. 10 49. 36. 60.
10 Hayden Bri 23 Gregory "G 31 Benjamin E Verdonk 2 Chico Cart 5 Meechie Jo 33 Josh Gray 1 Jacobi Wri 44 Ford Coop	G" Jackson II F Bosmans- F er, Jr. G shnson G	35:18 33:55 08:52 36:28 37:56 20:56 23:56	6-11 6-12 2-4 2-4 7-17 1-2 3-5	2-4 2-6 0-0 2-4 2-8 0-0 0-0	0-0 4-6 0-0 0-0 0-1 2-2 0-1	0 1 2 2 1 3	3 4 0 2 2 4 0	3 5 2 4 3 7	1 0 3 1 0 3 0	4 1 1 1 1 1	18 4 6 16 4 6	0 0 4 0 3	0 3 1 1 0 0	0 1 2 1 1 0	0 0 1 0 0 1	0 0 0 1 1 0 0	-3 -6 9 11 16	3P FT 2 nd FG 3P FT GM FG 3P FT	T% % 7% T% % T% 7%	5-10 2-6 12-28 3-12 4-4 27-55 8-22 6-10	50. 33. 42. 25. 10 49. 36. 60.
10 Hayden Bri 23 Gregory "G 31 Benjamin E Verdonk 2 Chico Cart 5 Meechie Jo 33 Josh Gray 1 Jacobi Wri 44 Ford Coop	G" Jackson II F Bosmans- F er, Jr. G shnson G	35:18 33:55 08:52 36:28 37:56 20:56 23:56	6-11 6-12 2-4 2-4 7-17 1-2 3-5	2-4 2-6 0-0 2-4 2-8 0-0 0-0	0-0 4-6 0-0 0-0 0-1 2-2 0-1 0-0	0 1 2 2 1 3 0 0	3 4 0 2 2 4 0	3 5 2 4 3 7 0	1 0 3 1 0 3 0	4 4 1 1 1 1 1 0	18 4 6 16 4 6 0	0 0 4 0 3	0 3 1 1 0 0	0 1 2 1 1 0	0 0 1 0 0 1	0 0 0 1 1 0 0	-3 -6 9 11 16	3P FT 2 nd FG 3P FT GM FG 3P FT	T% % 7% T% % T% 7%	5-10 2-6 12-28 3-12 4-4 27-55 8-22 6-10	50.0 33.1 42.5 100 49.1 36.4 60.0
10 Hayden Bri 23 Gregory "G 31 Benjamin E Verdonk 2 Chico Cart 5 Meechie Jo 33 Josh Gray 1 Jacobi Wri 44 Ford Coop	G" Jackson II F Bosmans- F er, Jr. G shnson G	35:18 33:55 08:52 36:28 37:56 20:56 23:56	6-11 6-12 2-4 2-4 7-17 1-2 3-5 0-0	2-4 2-6 0-0 2-4 2-8 0-0 0-0	0-0 4-6 0-0 0-0 0-1 2-2 0-1 0-0	0 1 2 2 1 3 0 0	3 4 0 2 2 4 0 0	3 5 2 4 3 7 0 0	1 0 3 1 0 3 0 1	4 4 1 1 1 1 1 0	18 4 6 16 4 6 0	0 0 4 0 3 0	0 3 1 1 0 0 0	0 1 2 1 1 0 0	0 0 1 0 0 1 0 0	0 0 0 1 1 0 0	-3 -6 9 11 16 15 0	3P FT 2 nd FG 3P FT GM FG 3P FT	T% % 7% T% % T% 7%	5-10 2-6 12-28 3-12 4-4 27-55 8-22 6-10	50.0 33.1 42.5 100 49.1 36.4 60.0
10 Hayden Bri 23 Gregory "G 31 Benjamin E Verdonk 2 Chico Cart 5 Meechie Jo 33 Josh Gray 1 Jacobi Wri 44 Ford Coop	G" Jackson II F Bosmans- F er, Jr. G shnson G	35:18 33:55 08:52 36:28 37:56 20:56 23:56 02:39	6-11 6-12 2-4 2-4 7-17 1-2 3-5 0-0	2-4 2-6 0-0 2-4 2-8 0-0 0-0 0-0 8-22	0-0 4-6 0-0 0-1 2-2 0-1 0-0	0 1 2 2 1 3 0 0 0	3 4 0 2 2 4 0 0 1	3 5 2 4 3 7 0 0 1 25	1 0 3 1 0 3 0 1	4 4 1 1 1 1 1 0	18 4 6 16 4 6 0 0 68	0 0 4 0 3 0	0 3 1 1 0 0 0 0	0 1 2 1 1 0 0	0 0 1 0 0 1 0 0	0 0 0 1 1 0 0 0	-3 -6 9 11 16 15 0	3P FT 2nd FG 3P FT GM FG 3P FT	T% % 7% T% % T% 7%	5-10 2-6 12-28 3-12 4-4 27-55 8-22 6-10	50.0 33.1 42.5 100 49.1 36.4 60.0
10 Hayden Bri 23 Gregory "G 31 Benjamin E Verdonk 2 Chico Cart 5 Meechie Jo 33 Josh Gray 1 Jacobi Wri 44 Ford Coop Team	G" Jackson II F Bosmans- Fer, Jr. G shhnson G ght er Jr.	35:18 33:55 08:52 36:28 37:56 20:56 23:56 02:39	6-11 6-12 2-4 2-4 7-17 1-2 3-5 0-0 27-55	2-4 2-6 0-0 2-4 2-8 0-0 0-0 0-0 8-22	0-0 4-6 0-0 0-1 2-2 0-1 0-0	0 1 2 2 1 3 0 0 0	3 4 0 2 2 4 0 0 1 16	3 5 2 4 3 7 0 0 1 25	1 0 3 1 0 3 0 1	4 4 1 1 1 1 1 0	18 4 6 16 4 6 0 0 68	0 0 4 0 3 0	0 3 1 1 0 0 0 0	0 1 2 1 1 0 0	0 0 1 0 0 1 0 0	0 0 0 1 1 0 0 0	-3 -6 9 11 16 15 0	3P FT 2nd FG 3P FT GM FG 3P FT	T% % 7% T% % T% 7%	5-10 2-6 12-28 3-12 4-4 27-55 8-22 6-10	50. 33. 42. 25. 10 49. 36. 60.
10 Hayden Bri 23 Gregory "G 31 Benjamin E Verdonk 2 Chico Cart 5 Meechie Jo 33 Josh Gray 1 Jacobi Wri 14 Ford Coop Team Totals	G' Jackson II F Rosmans- er, Jr. G shnson G ght er Jr. PRE 3 (2 nd 17:10	35:18 33:55 08:52 36:28 37:56 20:56 23:56 02:39	6-11 6-12 2-4 2-4 7-17 1-2 3-5 0-0 27-55 USC	2-4 2-6 0-0 2-4 2-8 0-0 0-0 0-0	0-0 4-6 0-0 0-1 2-2 0-1 0-0 6-10	0 1 2 2 1 3 0 0 0	3 4 0 2 2 4 0 0 1 16	3 5 2 4 3 7 0 0 1 25	1 0 3 1 0 3 0 1	4 4 1 1 1 1 1 0 US	18 4 6 16 4 6 0 0 68	0 0 4 0 3 0	0 3 1 1 0 0 0 0	0 1 2 1 1 0 0	0 0 1 0 0 1 0 0	0 0 0 1 1 0 0 0	-3 -6 9 11 16 15 0	3P FT 2 nd FG 3P FT GM FG 3P FT De	T% % 7% T% % T% 7%	5-10 2-6 12-28 3-12 4-4 27-55 8-22 6-10	50.0 33.1 42.5 100 49.1 36.4 60.0
10 Hayden Bri 23 Gregory G 31 Benjamin E Verdonk 2 Chico Cart 5 Meechie Jc 33 Josh Gray 1 Jacobi Wri 44 Ford Coop Team Totals Biggest lead Best Scoring R	G' Jackson II F Rosmans- er, Jr. G shnson G ght er Jr. PRE 3 (2 nd 17:10	35:18 33:55 08:52 36:28 37:56 20:56 23:56 02:39	6-11 6-12 2-4 2-4 7-17 1-2 3-5 0-0 27-55 USC	2-4 2-6 0-0 2-4 2-8 0-0 0-0 0-0 8-22	0-0 4-6 0-0 0-1 2-2 0-1 0-0 6-10	0 1 2 2 1 3 0 0 0 9	3 4 0 2 2 4 0 0 1 16	3 5 2 4 3 7 0 0 1 25	1 0 3 1 0 3 0 1 1 9	4 4 1 1 1 1 1 0 13	18 4 6 16 4 6 0 0 68	0 0 4 0 3 0 10 Te	0 3 1 1 0 0 0 6 echn	0 1 2 1 1 0 0 5 ical	0 0 1 0 0 1 0 0 1 0 0	0 0 0 1 1 0 0 0	-3 -6 9 11 16 15 0	3P FT 2 nd FG 3P FT GM FG 3P FT De	T% % 7% T% % T% 7%	5-10 2-6 12-28 3-12 4-4 27-55 8-22 6-10	50.0 33.1 42.5 100 49.1 36.4 60.0
10 Hayden Bn 23 Gregory 'G 31 Benjamin E Verdonk 2 Chico Cart 5 Mecchie Jc 33 Josh Gray 1 Jacobi Wri 44 Ford Coop Team Totals Biggest lead Best Scoring R Lead Changes	G' Jackson II F Rosmans- er, Jr. G shnson G ght er Jr. PRE 3 (2 nd 17:10	35:18 33:55 08:52 36:28 37:56 20:56 23:56 02:39 0) 15 (1	6-11 6-12 2-4 2-4 7-17 1-2 3-5 0-0 27-55 USC	2-4 2-6 0-0 2-4 2-8 0-0 0-0 0-0 0-0 8-22	0-0 4-6 0-0 0-1 2-2 0-1 0-0 6-10 Points Furno	0 1 2 2 1 3 0 0 0 9	3 4 0 2 2 4 0 0 1 16	3 5 2 4 3 7 0 0 1 25	1 0 3 1 0 3 0 1 1 9	4 4 1 1 1 1 1 0 13 13	18 4 6 16 4 6 0 0 68	0 0 4 0 3 0 10 Te	0 3 1 1 0 0 0 0	0 1 2 1 1 0 0	0 0 1 0 0 1 0 0	0 0 0 1 1 0 0 0	-3 -6 9 11 16 15 0	3P FT 2nd FG 3P FT GM FG 3P FT De	T% % 7% T% % T% 7%	5-10 2-6 12-28 3-12 4-4 27-55 8-22 6-10	50.0 33.1 42.5 100 49.1 36.4 60.0
10 Hayden Bri 23 Gregory G 31 Benjamin E Verdonk 2 Chico Cart 5 Meechie Jo 33 Josh Gray 1 Jacobi Wri	G" Jackson II F oosmans- F er, Jr. G ohnson G ght er Jr. PRE 3 (2 nd 17:1) I (1 st 0.46	35:18 33:55 08:52 36:28 37:56 20:56 20:56 02:39 00) 15 (1 4 0	6-11 6-12 2-4 2-4 7-17 1-2 3-5 0-0 27-55 USC	2-4 2-6 0-0 2-4 2-8 0-0 0-0 0-0 0-0 8-22	0-0 4-6 0-0 0-1 2-2 0-1 0-0 6-10	0 1 2 2 1 3 0 0 0 9	3 4 0 2 2 4 0 0 1 16	3 5 2 4 3 7 0 0 1 25	1 0 3 1 0 3 0 1 1 9	4 4 1 1 1 1 1 0 13	18 4 6 16 4 6 0 0 68	0 0 4 0 3 0 10 Te	0 3 1 1 0 0 0 6 echn	0 1 2 1 1 0 0 5 ical	0 0 1 0 0 1 0 0 1 0 0	0 0 0 1 1 0 0 0 2	-3 -6 9 11 16 15 0	3P FT 2nd FG 3P FT GM FG 3P FT De	T% % 7% T% % T% 7%	5-10 2-6 12-28 3-12 4-4 27-55 8-22 6-10	50.0 33.1 42.5 100 49.1 36.4 60.0

GAMECOCK.





GAME 10

Birmingham, Ala. Bartow Arena Dec. 14, 2022

Gregory "GG" Jackson II led South Carolina with 20 points, 15 coming in the second half

BIRMINGHAM, Ala. - UAB's sixth ranked scoring offense (87.9 ppg) held suit as the Blazers (8-2) defeated South Carolina (5-5), 84-70, Wednesday night at Bartow Arena.

The Blazers led 24-20 at the 8:21 mark in the opening half and closed the half on an 18-8 run to take a 14-point lead at the break, 42-28. The Gamecocks would pull within 11 early in the half but could not get over the hump and get it to single digits.

UAB out-rebounded Carolina 22-11 in the second half and held a 19-12 advantage in second chance points and 40-26 edge in points in the paint for the game.

The Gamecocks shot it well in the second half at 51.6 percent (16-for-31), but couldn't get the stops the team needed on the defensive end of the floor.

Carolina's game in Birmingham tonight was the team's first since Feb. 8, 1986.







GAME 11

Greenville, S.C. Bon Secours Wellness Arena Dec. 17, 2022

Hayden Brown led South Carolina with 15 points in tough shooting day for the team

GREENVILLE, S.C. - South Carolina (5-6) fell 64-56 to East Carolina (8-4) on Saturday in the inaugural Greenville Winter Invitational. The Pirates started the game on a 12-0 run and led by 19 at the half.

The Gamecocks battled back in the second half however, going on a 15-2 run to pull within seven, 44-37, at the 11:07 mark. Carolina would cut it to seven again, 53-46, with 4:01 to go but could not get the deficit trimmed beyond that as ECU had a quick 5-0 spurt thanks to RJ Felton that pushed its lead to 12 with 1:50 on the clock.

Carolina shot 48.3 percent (14-for-29) in the second half but was plagued by a poor shooting performance in half one (26.9 percent, 7-for-26). The Gamecocks were just 6-for-24 (25.0 percent) from behind the arc.

Graduate transfer Hayden Brown (15), sophomore Meechie Johnson (13) and freshman Gregory "GG" Jackson II (13) scored in double figures for the Gamecocks. The rest of the team scored just four points and went 6-for-19 (31.6 percent) from the field.

Felton scored a game-high 21 points on 8-of-13 shooting. Javon Small was the only other player in double figures for the Pirates with 12 points.





GAME 12

Columbia, S.C. Colonial Life Arena Dec. 22, 2022

Sophomore guard had 15 points in the first half, going 6-of-11 from downtown

COLUMBIA, S.C. (AP) — Meechie Johnson hit six 3-pointers and finished with 25 points - both career bests - and freshman Gregory Jackson II added 12 points and a season-high 16 rebounds to help South Carolina beat Western Kentucky 65-58 Thursday night.

Hayden Brown scored 11 points but shot just 3 of 11 from the field and 0 for 6 from 3-point range for South Carolina (6-6). The Gamecocks shot 34% (22 of 64) from the field and made just 12 of 25 (48%) from the free-throw line but hit nine 3-pointers and outrebounded Western Kentucky 51-31.

Emmanuel Akot hit a 3-pointer that capped an 9-0 run and gave Western Kentucky a 49-44 lead midway through the second half but the Hilltoppers went without a made field goal for the next 7-plus minutes. Jacobi Wright answered with a 3 and Johnson hit another in a 15-2 spurt that culminated when Johnson converted a traditional three-point play that gave South Carolina a 10-point lead with 2:15 remaining.

Dayvion McKnight scored 28 points with eight rebounds and three steals for Western Kentucky (8-3). The 6-foot-1 junior was 10-of-16 shooting — 0 for 5 from 3-point range — and is averaging 28.3 points on 61.8% shooting over the last three games.

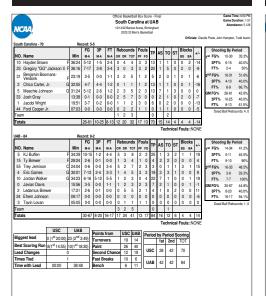
The Hilltoppers shot 36% (20 of 55), made just 3 of 22 (14%) behind the arc and hit 15 of 25 from the foul line.

Jamarion Sharp scored six points before Luke Frampton hit a 3-pointer to cap Western Kentucky's 11-2 opening run as the Gamecocks made just one of their first 10 field-goal attempts. Johnson hit two 3-pointers and Chico Carter Jr. added another 3 as South Carolina responded with a 12-2 spurt to take a 14-13 lead with 12 minutes left in the first half.

The Hilltoppers, who had their five-game win streak snapped with a 93-84 loss at Louisville on Dec. 14, have lost back-toback games for the first time this season

GAME 10

<u>a Livestats</u>



GAME 11

			_				Eas	st Ca	arol	sketsa ina a	t Sc	outh	Ca	rolin									me: 2:00 PM tration: 1:55
NC	44						12/17/22			urs Wel					, S.C.								
4	•							202	2 Gn	eenvee	wree	er inw	szon	20			om	rials	Jorom	v Mnsi	or Jama	Barker D	avis Maxwell
Fast C	arolina - 64			Re	cord: 8-	4																	
					FG	3P	FT	Re	ebo	unds	Fo	uls	ΤP	AS	то	ST	Blo	icks			Shoot	ing By P	eriod
NO.	Name			Min	M-A	M-A	M-A	OR	DA	TOT	PF	FD	IP	AS	10	51	BS	ВА	+/-	1 st	FG%	14-26	53.8%
2	Ezra Ausar		F	22:20	3-3	0-0	2-6	1	3	4	3	3	8	0	1	4	1	0	11		3PT%	7-13	53.8%
23	Brandon John			38:17	2-6	2-6	0-1	1	4	5	3	2	6	1	2	0	0	0	10	Ш	FT%	2-4	50%
	RJ Felton		G	32:38	8-13	3-6	2-2	0	1	- 1	2	1	21	3	1	3	0	0	7	2 nd	FG%	8-18	44.4%
	Benjamin Bay				2-5	1-4	4-5	0	0	0	0	2	9	0	0	2	0	0	7		3PT%	2-9	22.2%
	Javon Small		G	36:51	5-11	2-5	0-0	0	4	4	4	1	12	6	4	0	0	0	7		FT%	9-16	56.3%
	Jaden Walker			31:46	2-6	1-1	1-2	2		7	2	2	6	3	0	0	0	1	4	GM	FG%	22-44	50.0%
	Ludgy Debaut			08:35	0-0	0-0	1-2	0	3	3	2	3	1	1	3	0	0	0	2			9-22	40.9%
	Valentino Pine			07:23	0-0	0-0	1-2	0	0	0	0	1	1	0	0	0	0	0	-8	_	FT%	11-20	55.0%
	Kalib LaCount			04:07	0-0	0-0	0-0	0	0	0	0	0	0	0	0	0	0	0	0		Dead	Ball Rebo	ounds: 6, 0
Team					_	_		1	3	4	_		0	_	0		_		_				
Total	S				22-44	9-22	11-20	5	23	28	16		64	14	11	9	1	1	8				
												Te	chni	ical I	ouls	:Joh	nso	n 1 st 1	10:39				
South	Carolina - 56			Re	cord: 5-	6																	
					FG	3P	FT				Fou		TP	AS	то		Blo					ing By P	eriod
	Name			Min	M-A	M-A	M-A			TOT	PF			-		•	BS	BA	Ψ)*	1 st	FG%	7-26	26.9%
	Hayden Brown		т	38:52	6-11	0-3	3-3	2	3	c,		4	15	0	3	0	0	0	άo		3PT%		15.4%
	Gregory "GG"		F	31:42	5-14	2-6	1-3	1	4	5	4	5	13	0	2	2	0	0	-4	Ш	FT%	2-3	66.7%
31	Benjamin Bos Verdonk	mans-	_	15:53	2-3	0-0	2-3	2	1	3	1	2	6	0	1	1	0	0	-5	2 nd	FG%		48.3%
	Chico Carter,		G	21:51	2-7	1-4	0-1	0	1	1	2	2	5	1	1	1	0	1	-14		3PT%		36.4%
	Meechie John			36:18	4-11	3-9	2-2	0	5	5	2	1	13	3	2	0	0	0	-7		FT%	6-10	60%
	Jacobi Wright	SUII	ď	30:23	1-5	0-2	0-0	1	0	1	1	1	2	2	1	1	0	0	2	GM		21-55	38.2%
	Josh Grav			17:21	1-3	0-0	0-1	4	3	7	3	1	2	0	1	0	1	0	2	Ш	3PT%		25.0%
	Zachary Davis			02:47	0-0	0-0	0-0	0	1	1		0	0	0	1	0	0	0	-1	ш	FT%	8-13	61.5%
	Daniel Hankin			03:44	0-1	0-0	0-0	1	1	2		0	0	0	0	0	0	0	0		Dead	Ball Rebo	ounds: 1, 0
	Ford Cooper J			01:09	0-0	0-0	0-0	0	0	0	0	0	0	0	0	0	0	0	-5				
Team	1							4	1	5			0		0								
Total	s				21-55	6-24	8-13	15	20	35	15	16	56	6	12	5	1	1	-8				
						_								T	echn	ical	Foul	s::N	ONE				
	1	FCU	_	SI	^																		
	est lead		_	_	-	Poin	ts fro	n	E	CU	SC	P	'erio	d by	Peri	iod S	cor	ing					
		21 (2 nd 17:					overs			16	6	J٢		1:	st 2	2nd	TC	T					
	Scoring Run	12(1 st 14:5		8(2 nd 1	15:00)	Pain					26	J٢	FCU	1 3	2	27	6						
	Changes		0				nd Ch				16	Ш	EUU	' 3	4	21		٠					
	s Tied		0	!			Break	S		10	0	16	sc	1		38	58						
Time	with Lead	38:38		00:	00	Beno	:h			8	4	JL	30	١,	٥	30	5	,					
⊕ L	IVESTATS	;																					

GAME 12

WC	7 B B					We	ste	m K	ketba y. at iai Life	So	uth	Car	olin								Game Ti Game Du Attend	ration
	ALI.					2	122-2	3 Sou	h Car	eina I	Men's	Bask	etball				Minin	las Dor		ams, James E	anoden D	
Weste	em Ky 58		Re	cord: 8-															-	una, umma t	areasing, o	oug o
ш	Name		Min	FG	3P M-A	FT		bou DR			uls FD	TP	AS	то	ST	Blo	cks BA	+/-	Ш	Shooti	ing By Pi 11-26	eriod
	Jairus Hamilti	20	F 25:14	2-6	0-2	0-2	UH	A.	4	5	2	4	1	1	0	U	1 1	-1	H	1 ³¹ PG%	2-10	20
	Jamarion Sha		28:21	3-4	0-0	4-9	2	3	5	3	9	10	0	1	0	3	0	-4	Ш	FT%	8-14	57
	Emmanuel Ak			2-11	1-5	0-0	2	1	3	2	1	5	1	1	0	1	1	-10	Ш	2 nd FG%	9-29	31
14	Luke Frampto	n (30:18	1-5	1-2	0-0	0	4	4	2	2	3	0	0	0	1	0	-2	П	3PT%	1-12	8
20	Dayvion McK	night (35:03	10-16	0-5	8-10	1	7	8	3	6	28	1	3	3	0	0	-5	Ш	FT%	7-11	63
4	Khristian Land	ier	18:40	1-8	1-6	0-0	0	2	2	1	0	3	0	0	1	0	0	-7	Ш	GM FG%	20-55	36
24	Tyrone Marsh	all	07:26	0-0	0-0	0-0	0	2	2	0	0	0	0	0	1	1	0	-1	Ш	3PT%	3-22	13
2	Jordan Rawls		09:55	1-3	0-0	3-4	0	1	1	0	2	5	1	2	0	0	0	-5	Ш	FT%	15-25	60
	Dontaie Allen		07:59	0-2	0-2	0-0	0	0	0	1	0	0	0	0	0	0	0	-1	ı.	Dead	Ball Rebo	und
1	Fallou Diagne		02:10	0-0	0-0	0-0	0	0	0	1	0	0	0	0	0	0	0	1	ı			
Tean	n						0	2	2			0		0					1			
Total	ıls			20-55	3-22	15-25	5	26	31	18	22	58	4	8	5	6	2	-7	1			
				•		•							Te	echr	ical	Fou	ls::N	ONE				
South	Carolina - 65		Re	cord: 6-	6																	
				FG	3P	FT		ebou			uls	TP	AS	то	ST		icks	+/-	Ш		ing By Pr	
	Name	_	Min F 33:08	M-A 3-14	M-A 0-6	M-A 5-9	OR 4	DR 1		A.	FD 7		1			BS n	BA		H	1 st FG%	12-36	33
	Hayden Brow Gregory "GG"			4-14		3-5		14	5	2		11	1	3	1	2	3	11	Ш	3PT% FT%	7-20 3-5	35
					1-3		-		16		3	-		-	-	-	-	4	Ш	and FG%	10-28	35
31	Benjamin Bos Verdonk	mans-	12:13	2-3	0-0	0-0	4	1	5	4	0	4	0	1	0	0	1	0	Н	2 nd FG% 3PT%	2-8	
2	Chico Carter.	Jr. (3 25:14	3-5	1-2	1-2	0	1	1	4	1	8	3	0	0	0	0	6	Ш		2-8 9-20	25
5	Meechie John	ison (35:01	8-16	6-11	3-5	1	5	6	4	4	25	1	0	0	0	0	8	Ш	FT% GM FG%	9-20	34
1	Jacobi Wright		31:38	1-6	1-5	0-0	0	5	5	0	0	3	3	1	0	0	0	9	Ш	GM FG%	9-28	34
33	Josh Gray		06:22	0-0	0-0	0-0	1	1	2	1	0	0	1	0	0	0	0	4	Ш	5P1%	12-25	48
30	Daniel Hankin	is-Sanford	12:27	1-4	0-0	0-4	3	5	8	1	3	2	0	1	0	0	0	-10	ŀ		Rall Rebr	
44	Ford Cooper	Jr.	04:58	0-1	0-1	0-0	0	0	0	1	0	0	0	0	0	0	0	3	L	Dead	Dall NEU	iuiu:
	Zachary Davi	S	06:46	0-1	0-0	0-0	1	1	2	1	0	0	0	1	1	0	0	0	1			
Tean							1	0	1			0		1					1			
Tota	ils			22-64	9-28	12-25	17	34	51	22	18	65	10	10	2	2	6	7	1			
													Te	echr	ical	Fou	ls::N	ONE	Ξ			
		WKU	USC)	Dointe	s from		wĸ	ulu	20						_	_					
			10 (2 nd :		Turno		_	10		7	PE	riod	by F		nd S	TO						
Bigg	jest lead	9 (1st 16:26)	10 (2"								\perp		18	1 2	na	10	4					
					Paint																	
Best	Scoring Run	9(2 nd 9:43)	10(2 nd 7	7:00)	Paint Secor	nd Cha	nce	26		1	W	ΚU	32	2 2	6	58						
Best Lead		9(2 nd 9:43)		7:00)	Secor	nd Cha	nce		1		F	KU	32	+	16	58 65	4					

THE LAST TIME IN SOUTH CAROLINA BASKETBALL...

AN INDIVIDUAL ...

Scored 20 or more points:	South Carolina: Meechie Johnson (25), vs. Western Kentucky (Dec. 22, 2022), in Columbia, S.C.
	Opponent: Dayvion McKnight (28), Western Kentucky (Dec. 22, 2022), in Columbia, S.C.
Scored 30 or more points:	South Carolina: Jermaine Couisnard (33) vs. LSU (Feb. 19, 2022) in Columbia, S.C.
Scored 35 or more points:	Opponent: Devontae Shuler (31), vs. Ole Miss (Feb. 13, 2021), in Columbia, S.C. South Carolina: Sindarius Thornwell (44) vs. Alabama (Feb. 7, 2017) in Columbia, S.C.
Scored 33 of more points:	Opponent: Anthony Edwards (36), Georgia (Feb. 26, 2020) in Columbia, S.C.
Scored 40 or more points:	South Carolina: Sindarius Thornwell (44), vs. Alabama (Feb. 7, 2017) in Columbia, S.C.
	Opponent: Austin Carr (43), Notre Dame (Dec. 30, 1969) in New Orleans, La.
Collected 20 or more rebounds:	South Carolina: Sindarius Thornwell (21), vs. Alabama (Feb. 7, 2017) in Columbia, S.C.
	Opponent: Ekpe Udoh (20), Baylor, (Jan. 2, 2010) in Columbia, S.C.
Collected 15 or more rebounds:	outh Carolina: Gregory "GG" Jackson II (16), vs. Western Kentucky (Dec. 22, 2022), in Columbia, S.C.
	Opponent: Henry Coleman III (15), Texas A&M (Jan. 29, 2022) in College Station, Texas
Made 12 or more field goals:	South Carolina: Jermaine Couisnard (12) vs. LSU (Feb. 19, 2022) in Columbia, S.C.
	Opponent: Breein Tyree (12), Ole Miss (Feb. 5, 2020) in Oxford, Miss.
Made 10 or more field goals:	South Carolina: Jermaine Couisnard (12), vs. LSU (Feb. 19, 2022) in Columbia, S.C.
	Opponent: Dayvion McKnight (10), Western Kentucky (Dec. 22, 2022), in Columbia, S.C.
Attempted 20 or more field goals:	South Carolina: AJ Lawson (20), at Tennessee (Feb. 17, 2021), in Knoxville, Tenn.
	Opponent: Iverson Molinar (20), Mississippi State (March 10, 2022) in Tampa, Fla.
Attempted 25 or more field goals:	South Carolina: Sindarius Thornwell (25), vs. Alabama (Feb. 7, 2017) in Columbia, S.C.
	Opponent: Kemmy Burgess (26), Alaska-Anchorage (Nov. 24, 2005) in Anchorage, Alaska
Dished 10 or more assists:	South Carolina: Jermaine Couisnard (10), vs. Miss. State (March 3, 2020) in Columbia, S.C.
0	Opponent: Kennedy Chandler (10), No. 22/20 Tennessee (Feb. 5, 2022) in Columbia, S.C.
Swiped 5 or more steals:	South Carolina: Erik Stevenson (6), vs. Princeton (Nov. 12, 2021) in Asheville, N.C.
N 1 15	Opponent: J.D. Notae (5), Arkansas (March 2, 2021) in Columbia, S.C.
Blocked 5 or more shots:	South Carolina: Maik Kotsar (6), vs. North Greenville (Dec. 31, 2018) in Columbia, S.C.
W-1-5	Opponent: Colin Castleton (8), Florida (Jan. 15, 2022) in Columbia, S.C.
Made 5 or more 3-point field goals:	South Carolina: Meechie Johnson (6), vs. Western Kentucky (Dec. 22, 2022), in Columbia, S.C.
Attamental 9 on many 2 maint fall analy.	Opponent: Jordan Walker (5), UAB (Dec. 14, 2022), in Birmingham, Ala.
Attempted 8 or more 3-point field goals:	South Carolina: Meechie Johnson (11), vs. Western Kentucky (Dec. 22, 2022), in Columbia, S.C. Opponent: Jordan Walker (12), UAB (Dec. 14, 2022), in Birmingham, Ala.
Made 10 or more free throws:	South Carolina: AJ Lawson (12), vs. Cleveland State (Nov. 15, 2019) in Columbia, S.C.
water to of more free throws.	Opponent: Iverson Molinar (10), Mississippi State (Feb. 1, 2022) in Starkville, Miss.
Attempted 15 or more free throws:	South Carolina: Chris Silva (16), vs. Georgia (March 9, 2019) in Columbia, S.C.
Titlempted 19 of more free unlows.	Opponent: Essam Mostafa (16), Coastal Carolina (Dec. 1, 2021) in Conway, S.C.
Played all 40 minutes of regulation:	South Carolina: AJ Lawson, at LSU (Jan. 16, 2021) in Baton Rouge, La.
3	Opponent: Dwight Murray, Jr., Rider (Nov. 28, 2021) in Columbia, S.C.
A player hit a last-second shot (within 3 seconds) to win a game:	
	Opponent: JJ Frazier (Free Throws), Georgia (March 11, 2016) in Nashville, Tenn.
A player had a double-double: South Carolina: Gr	egory "GG" Jackson II (12 points, 16 rebounds), vs. Western Kentucky (Dec. 22, 2022), in Columbia, S.C.
• •	Opponent: Tolu Smith (20 points, 12 rebounds), Mississippi State (March 10, 2022) in Tampa, Fla.
Two or more players had a double-double: South Carolina: Maik Kotsar (19 points, 10 rebounds) & Keyshawn Bryant (16 points, 10 rebounds), vs. Georgia (Feb. 26, 2020) in Columbia, S.C.
Opponent: Nicolas Claxton (13 points	, 10 rebounds) & Derek Ogbeide (11 points, 10 rebounds), Georgia (March 9, 2019) in Columbia, S.C
	olina: Sam Muldrow (16 points, 14 rebounds, 10 blocks) vs. Vanderbilt (Jan. 8, 2011) in Columbia, S.C.
Opponent: Dan	iel Hackett (Southern California - 22 points, 10 rebounds, 10 assists) (Nov. 17, 2007) in Columbia, S.C.
*** Only second triple-double in South Carolin	na history (Chuck Eidson (25 points, 10 rebounds, 10 assists) vs. SC State (Nov. 29, 2002) in Columbia, S.C
Scored 30 or more points in back-to-back games:	South Carolina: Devan Downey, 30 vs. Kentucky (Jan. 26, 2010) in Columbia, S.C.
	33 vs. Georgia (Jan. 30, 2010) in Columbia, S.C.
Scored 25 or more points in back-to-back games:	South Carolina: AJ Lawson, 25 vs. Florida A&M (Jan. 2, 2021)
	30 vs. Texas A&M (Jan. 6, 2021)

A TEAM ...

Scored 100 or more points:	South Carolina: 105 vs. Army (Dec. 22, 2021) in Columbia, S.C.
	Opponent: 101, Arkansas (March 2, 2021) in Columbia, S.C.
Scored 50 points or less:	South Carolina: 46, at Tennessee (Jan. 11, 2022) in Knoxville, Tenn.
	Opponent: 32, Wyoming (Nov. 10, 2019) in Columbia, S.C.
Scored 50 points in a half:	South Carolina: 61 (1st half), vs. Army (Dec. 22, 2021) in Columbia, S.C.
	Opponent: 56 (2nd half), Kentucky (March 6, 2021) in Lexington, Ky.
Failed to score 25 points in a half:	South Carolina: 18 (1st half), vs. East Carolina (Dec. 17, 2022), in Greenville, S.C.
	Opponent: 24 (2nd half), Presbyterian (Dec. 11, 2022), in Columbia, S.C.

Collected 50 or more rebounds:	South Carolina: 51, vs. Western Kentucky (Dec. 22, 2022), in Columbia, S.C.
Shot 60% or better from the field:	Opponent: 51, Clemson (Dec. 18, 2021) in Clemson, S.C. South Carolina: 60.0% (39-65), vs. High Point (March 15, 2016) in Columbia, S.C.
	Opponent: 69.6% (32-46) Missouri (Feb. 28, 2013) in Columbia, S.C.
Shot 50% or better from the field:	South Carolina: 51.0% (26-51), vs. LSU (Feb. 19, 2022) in Columbia, S.C. Opponent: 50.0% (22-44), East Carolina (Dec. 17, 2022), in Greenville, S.C.
Shot less than 30% from the field:	South Carolina: 28.3% (17-60), vs. Mississippi State (March 10, 2022) in Tampa, Fla.
Shot 50% or better from 3-point range (at least 10 attempts):	Opponent: 27.3% (15-55), Texas A&M (Feb. 8, 2020) in Columbia, S.C. South Carolina: 53.3% (8-15), vs. Army (Dec. 22, 2021) in Columbia, S.C.
	Opponent: 51.9% (14-27), No. 22/20 Tennessee, (Feb. 5, 2022), in Columbia, S.C.
Shot 20% or less from 3-point range (at least 10 attempts):	South Carolina: 17.6% (3-17), at Vanderbilt (Jan. 8, 2022) in Nashville, Tenn. Opponent: 13.6% (3-22), Western Kentucky (Dec. 22, 2022), in Columbia, S.C.
Dished 20 or more assists:	South Carolina: 21, at Georgia (Feb. 14, 2022) in Athens, Ga.
Made 35 or more shots:	Opponent: 21, George Washington (Nov. 30, 2022), in Washington, D.C. South Carolina: 45, vs. Allen (Dec. 14, 2021) in Columbia, S.C.
	Opponent: 35, Colorado State (Nov. 17, 2022) in Charleston, S.C.
Attempted 80 or more shots:	South Carolina: 82, vs. No. 5/4 Kentucky, (Feb. 8, 2022) in Columbia, S.C. Opponent: 83, LSU (Feb. 10, 1996) in Columbia, S.C.
Attempted 70 or more shots:	South Carolina: 75, vs. Florida (Jan. 15, 2022) in Columbia, S.C.
W 1 10 2 1 1	Opponent: 72, Army (Dec. 22, 2021) in Columbia, S.C.
Made 10 or more 3-pointers:	South Carolina: 10, at UAB (Dec. 14, 2022), in Birmingham, Ala. Opponent: 12, George Washington (Nov. 30, 2022), in Washington, D.C
Did not make a 3-pointer:	South Carolina: vs. USC Upstate (Nov. 6, 2018) in Columbia
Attempted 30 or more 3-pointers:	Opponent: Mississippi State (Feb. 23, 2022) in Columbia, S.C. South Carolina: 31, at Georgetown (Dec. 3, 2022), in Washington, D.C.
·	Opponent: 35, Wofford (Nov. 23, 2021) in Columbia, S.C.
Attempted 25 or more 3-pointers:	South Carolina: 28, vs. Western Kentucky (Dec. 22, 2022), in Columbia, S.C. Opponent: 27, George Washington (Nov. 30, 2022), in Washington, D.C.
Made 30 or more free throws:	South Carolina: 35, vs. Alabama (Feb. 7, 2017) in Columbia, S.C.
1/0	Opponent: 34, Ole Miss (Feb. 13, 2021) in Columbia, S.C.
Attempted 40 or more free throws:	South Carolina: 50, vs. Alabama (Feb. 7, 2017) in Columbia, S.C. Opponent: 44, Ole Miss (Feb. 13, 2021) in Columbia, S.C.
Swiped 15 or more steals:	South Carolina: 15, at Georgia (Feb. 27, 2021) in Athens, Ga.
Blocked 12 or more shots:	Opponent: 17, Western Kentucky (Nov. 14, 2021) in Asheville, N.C. South Carolina: 12, vs. Coastal Carolina (Nov. 30, 2018) in Coulmbia, S.C.
Diotect 12 of mote shots.	Opponent: 12, Florida (Feb. 3, 2021) in Gainesvlle, Fla.
Blocked 8 or more shots:	South Carolina: 8, vs. Army (Dec. 22, 2021) in Columbia, S.C. Opponent: 11, Florida (Jan. 15, 2022) in Columbia, S.C.
Won by 30 or more points:	South Carolina: 30, vs. Army (Dec. 22, 2021) in Columbia, S.C.
W. 1 20	Opponent: 32, Colorado State (Nov. 17, 2022) in Charleston, S.C.
Won by 20 or more points:	South Carolina: 30, vs. Army (Dec. 22, 2021) in Columbia, S.C. Opponent: 24, George Washington (Nov. 30, 2022), in Washington, D.C.
Played a single overtime game:	Win: 74-71, at Georgetown (Dec. 3, 2022), in Washington, D.C.
Played a double overtime game:	Loss: 72-68 at Mississippi State (Feb. 24, 2018) in Starkville, Miss. Win: 87-85 vs. WKU (Nov. 27, 2010) in Bowling Green, Ky.
	Loss: 98-88 vs. Louisville (Feb. 20, 1988) in Columbia, S.C.
South Carolina played a No. 1 Team in the country:	Win: 68-62 vs. No. 1/1 Kentucky (Jan. 26, 2010) in Columbia, S.C. Loss: 85-73 loss to No. 1/1 Tennessee (Feb. 13, 2019) in Knoxville, Tenn.
South Carolina played a top-5 opponent:	Win: 68-62 vs. No. 1/1 Kentucky, (Jan. 26, 2010) in Columbia, S.C.
South Carolina planed a top 10 apparent	Loss: 86-76 loss to No. 5/4 Kentucky, (Feb. 8, 2022) in Columbia, S.C.
South Carolina played a top-10 opponent:	Win: 81-78 win vs. No. 10/12 Kentucky (Jan. 15, 2020) in Columbia, S.C. Loss: 81-66 loss vs. No. 9/9 Auburn (Jan. 4, 2022) in Columbia, S.C.
South Carolina played a top-25 opponent:	Win: 77-62 win at No. 22/23 Florida (Feb. 3, 2021) in Gainesvlle, Fla.
South Carolina defeated a ranked opponent:	Loss: 81-57 loss vs. No. 22/20 Tennessee (Feb. 5, 2022) in Columbia, S.C Home: 81-78 win vs. No. 10/12 Kentucky (Jan. 15, 2020) in Columbia, S.C.
••	Away: 77-62 win at Florida (Feb. 3, 2021) in Gainesvlle, Fla.
	Neutral: 77-70 vs. No. 20/17 Florida (March 26, 2017) in New York City SEC Home: 81-78 win vs. No. 10/12 Kentucky (Jan. 15, 2020) in Columbia, S.C.
	SEC Away: 77-72 win at No. 20/22 Florida (Jan. 24, 2018) in Gainesville, Fla.
South Carolina defeated a tow 10	Non-conference away: 70-59 win at No. 9/7 Virginia (Dec. 22, 2019) in Charlottesville, Va.
South Carolina defeated a top-10 opponent:	Home: 81-78 win vs. No. 10/12 Kentucky (Jan. 15, 2020) in Columbia, S.C. Away: 70-59 win at No. 9/7 Virginia (Dec. 22, 2019) in Charlottesville, Va.
	Neutral: 88-81 win vs. No. 7/7 Duke (March 19, 2017) in Greenville, S.C.
A South Carolina win opened the season:	Home: 80-77 win vs. SC State (Nov. 8, 2022), in Columbia, S.C. Away: 73-52 win at Wofford (Nov. 10, 2017) in Spartanburg, S.C.
	Neutral: 74-61 win vs. Chaminade (Nov. 19, 2001) in Maui, Hawaii (Maui Invite)
South Carolina opened SEC play:	Home: 81-66 loss vs. Auburn (Jan. 4, 2022) in Columbia, S.C.
	Away: 85-80 loss at LSU (Jan. 16, 2021) in Baton Rouge, La.

21 JA'VON BENSON JUH-Von

Jr. • Forward • 6-7 • 253 • Columbia, S.C. // Ridge View

CAREER HIGHS		
Single Game Highs		
Statistic	Value	
Points	8	vs Allen 12/14/21
Rebounds	8	vs USC Upstate 11/09/21
Assists	2	vs Florida A&M 01/02/21
Steals	1	at Clemson 12/18/21, vs Tennessee 02/05/22
Blocks	2	vs Army West Point 12/22/21
FG Made	3	vs Allen 12/14/21, at Clemson 12/18/21
FG Attempts	6	vs Allen 12/14/21, at Clemson 12/18/21
3FG Made	1	vs Florida A&M 01/02/21, at George Washington 11/30/22
3FG Attempts	2	4 times
FT Made	2	vs Allen 12/14/21
FT Attempts	4	vs Florida A&M 01/02/21, vs Allen 12/14/21

	100.00	_
	'22-23	Caree
Double-figure scoring	-	-
Double-figure rebounding	-	-
Double-double	-	-
2+ blocks	-	1
Team high scoring	-	-
Team high rebounding	-	1
Team high blocks	-	1
Team high assists	-	1
Team high steals	-	1



INSTAGRAM: jbreeezzy
TWITTER: @jbrezzzzy

includes led, or shared team high

2022-23 GAME-BY-GAME

		Tota	al	3-Point	Free th															
Opponent	Date	GS	MIN	FG-FGA	PCT	3FG-3FGA	PCT	FT-FTA	PCT	OFF	DEF	тот	AVG	PF	Α	то	BLK	STL	PTS	AVG
vs Colorado St.	11/17/2022		04:43	0-4	.000	0-2	.000	0-0	.000	0	2	2	2.0	1	0	0	0	0	0	0.0
at George Washington	11/30/2022		04:34	1-2	.500	1-2	.500	0-0	.000	0	1	1	1.5	0	0	0	0	0	3	1.5
Totals		0	09:17	1-6	.167	1-4	.250	0-0	.000	0	3	3	1.5	1	0	0	0	0	3	1.5

Player Averages

. ,											
Games Played	Minutes/ game	Points/ game	FG Pct	3FG Pct	FT Pct	Rebounds/ game	Assists/ game	Turnovers/ game	Assist/Turnover ratio	Steals/ game	Blocks/ game
2	4.6	1.5	16.7	25.0	0.0	1.5	0.0	0.0	0.0	0.0	0.0

PLAYER BIO

2022-23

• Saw first action of the season vs. Colorado State (Nov. 17)

2021-2

- Played in six games, averaging 3.3 points and 4.2 rebounds per contest
- Had six points and five rebounds in season-high 17 minutes at Clemson (Dec. 18)
- Scored career-high eight points vs. Allen (Dec. 14); went 3-for-6 from the floor
- \bullet Pulled down a career-high eight rebounds in season-opening win vs. USC Upstate (Nov. 9)

CAREER HIGHLIGHTS

- > Saw action in three games during rookie season (2020-21)
- > Helped high school team post back-to-back state championships during junior and senior seasons
- > Averaged 17.5 points and 11.2 rebounds per game as a senior en route to Class 4A Player of the Year honors

PERSONAL

- > Son of James Benson and Rennè Outen-Pinckney
- > Has four brothers, Kwali, Michael, Miles and Mali, and a sister, La'La
- > Credits Lebron James as his inspiration in his basketball career
- > His advice to young people is to "be yourself and be you!"
- > After basketball, would like to be a coach
- > Began playing basketball at the age of five
- > Chose South Carolina because "they believed in my academic and athletic abilities"
- > Major is undecided

					ioals	3-Point		F-Thr	Rebounds									Scoring		
SEASON	TEAM	GP-GS	MIN/AVG	FG-FGA	FG%	3FG-3FGA	3FG%	FT-FTA	FT%	OFF	DEF	TOT	AVG	PF-FO	Α	то	BLK	STL	PTS	AVG
2020-21	USC	3-0	23/7.7	2-7	.286	1-3	.333	1-4	.250	3	3	6	2.0	1-0	2	0	1	0	6	2.0
2021-22	USC	6-0	57/9.6	9-22	.409	0-4	.000	2-6	.333	7	18	25	4.2	10-0	2	8	5	2	20	3.3
2022-23	USC	2-0	9/4.6	1-6	.167	1-4	.250	0-0	.000	0	3	3	1.5	1-0	0	0	0	0	3	1.5
TOTA	AL.	11-0	90/8.2	12-35	.343	2-11	.182	3-10	.300	10	24	34	3.1	12-0	4	8	6	2	29	2.6

BENJAMIN BOSMANS-VERDONK BOSE-mans-ver-DONK

RJr. • Forward • 6-9 • 250 • Lommel, Belgium // Illinois // KA Pegasus

CAREER HIG	HS	
Single Game Hig	hs	
Statistic	Value	
Points	8	vs Arkansas St. 11/12/21, vs Michigan St. 01/25/22, vs USC Upstate 11/25/22
Rebounds	10	vs Jackson St. 11/09/21, vs Arkansas St. 11/12/21
Assists	6	vs UTRGV 11/26/21
Steals	2	vs Hampton 11/23/19, vs Purdue 01/17/22, vs USC Upstate 11/25/22
Blocks	2	vs The Citadel 11/20/19
FG Made	4	vs Michigan St. 01/25/22, vs USC Upstate 11/25/22
FG Attempts	7	vs Michigan St. 01/25/22, vs USC Upstate 11/25/22
3FG Attempts	1	vs Nicholls 11/05/19, vs The Citadel 11/20/19
FT Made	4	vs Furman 11/20/22
FT Attempts	5	vs Furman 11/20/22

SUPERLATIVES		
	'22-23	Career
Double-figure scoring	-	-
Double-figure rebounding	-	2
Double-double	-	-
5+ assists	-	1
2+ blocks	-	1
Team high scoring	-	-
Team high rebounding	1	1*
Team high blocks	1	1*
Team high assists	1	1*



includes led, or shared team high *at Carolina only

2022-23 GAME-BY-GAME

		_						_		_				_						
				Tot	al	3-Pointe	ers	Free ti	irows	1	Rebo	unds	5							
Opponent	Date	GS	MIN	FG-FGA	PCT	3FG-3FGA	PCT	FT-FTA	PCT	OFF	DEF	тот	AVG	PF	Α	то	BLK	STL	PTS	AVG
Clemson	11/11/2022	*	15:28	1-1	1.000	0-0	.000	0-0	.000	1	3	4	4.0	4	2	7	0	0	2	2.0
vs Colorado St.	11/17/2022	*	20:49	1-3	.333	0-0	.000	0-0	.000	2	1	3	3.5	4	2	1	0	0	2	2.0
vs Davidson	11/18/2022	*	23:51	1-5	.200	0-0	.000	1-2	.500	2	4	6	4.3	3	2	1	0	1	3	2.3
vs Furman	11/20/2022	*	19:24	0-0	.000	0-0	.000	4-5	.800	2	2	4	4.3	0	1	1	0	0	4	2.8
USC Upstate	11/25/2022	*	29:52	4-7	.571	0-0	.000	0-0	.000	3	4	7	4.8	2	4	2	1	2	8	3.8
at George Washington	11/30/2022	*	19:38	1-6	.167	0-0	.000	1-4	.250	5	1	6	5.0	0	2	1	0	1	3	3.7
at Georgetown	12/03/2022	*	19:20	2-4	.500	0-0	.000	0-1	.000	5	1	6	5.1	4	2	2	0	0	4	3.7
Presbyterian	12/11/2022	*	08:52	2-4	.500	0-0	.000	0-0	.000	2	0	2	4.8	3	0	3	1	1	4	3.8
at UAB	12/14/2022	*	23:19	2-5	.400	0-0	.000	1-1	1.000	3	2	5	4.8	1	2	0	0	1	5	3.9
vs East Carolina	12/17/2022	*	15:53	2-3	.667	0-0	.000	2-3	.667	2	1	3	4.6	1	0	1	0	1	6	4.1
Western Ky.	12/22/2022	*	12:13	2-3	.667	0-0	.000	0-0	.000	4	1	5	4.6	4	0	1	0	0	4	4.1
Totals		11	208:40	18-41	.439	0-0	.000	9-16	.563	31	20	51	4.6	26	17	20	2	7	45	4.1

	riayei <i>F</i>	iverages										
	Games Played	Minutes/ game	Points/ game	FG Pct	3FG Pct	FT Pct	Rebounds/ game	Assists/ game	Turnovers/ game	Assist/Turnover ratio	Steals/ game	Blocks/ game
- 1	riayea	gaine	game				gaine	game	gaine	Tatio	game	gaine
- [11	10.0	4.1	42 Q	0.0	56.3	16	1.5	1 0	0.0	0.6	0.2

PLAYER BIO

2022-23

- Had four points, six rebounds and two assists in just 19 minutes of action in a comeback, road win at Georgetown (Dec. 3)
- Matched career high with eight points, adding seven rebounds and a team-high four assists in victory over USC Upstate (Nov. 25); also had pair of steals and a block; led the team with a +/- of 22 in his 30 minutes on the floor
- Pulled down season-high six rebounds vs. Davidson (Nov. 18)
- Made Gamecock debut in 60-58 win vs. Clemson (Nov. 11)

PRE-SOUTH CAROLINA

- Saw limited action in 41 games with two starts in three seasons at Illinois (2019-22)
- Played in a career-high 24 games for the Illini in 2021-22, averaging 1.6 points and 2.1 rebounds in 7.8 minutes per contest
- Shot 47.2 percent (17-for-36) from the floor in redshirt sophomore season at Illinois
- Was on pair of NCAA Tournament teams (2021, 2022) and a member of the 2021 Big Ten Tournament Champions and 2022 Big Ten Regular Season Co-Champions
- Scored career high eight points twice: vs. Arkansas State (11/12/21) and vs. Michigan State (1/25/22)
- Pulled down career-high 10 rebounds in back-to-back games to open the 2021-22 season vs. Jackson State (11/9/21) and Arkansas State (11/12/21)
- Dished out a career-high six assists vs. Texas-Rio Grande Valley (11/26/21)

PERSONAL

- Son of Rony Verdonk and Luana Bosmans
- Has a younger brother, Mauro
- Played handball, soccer and swam competitively growing up
- · List playing the piano as one of his hobbies Graduated from Illinois in three years with a degree in psychology
- · Currently enrolled in the University of South Carolina School of Law

				Field G	ioals	3-Poir	nt	F-Thr	ows		Rebo	ounds	;						Sco	ring
SEASON	TEAM	GP-GS	MIN/AVG	FG-FGA	FG%	3FG-3FGA	3FG%	FT-FTA	FT%	OFF	DEF	TOT	AVG	PF-FO	Α	то	BLK	STL	PTS	AVG
2019-20	Illini	9-0	57/6.3	4-11	.364	0-2	.000	3-4	.750	6	4	10	1.1	6-0	6	5	2	3	11	1.2
2020-21	Illini	8-0	18/2.2	1-3	.333	0-0	.000	0-0	.000	1	2	3	0.4	0-0	0	1	0	0	2	0.3
2021-22	Illini	24-2	186/7.8	17-36	.472	0-0	.000	5-17	.294	25	26	51	2.1	33-0	15	5	0	7	39	1.6
2022-23	USC	11-11	209/19.0	18-41	.439	0-0	.000	9-16	.563	31	20	51	4.6	26-0	17	20	2	7	45	4.1
TOTAL FO	R USC	11-11	209/19.0	18-41	.439	0-0	.000	9-16	.563	31	20	51	4.6	26-0	17	20	2	7	45	4.1
TOTA	\L	52-13	470/9.0	40-91	.440	0-2	.000	17-37	.459	63	52	115	2.2	65-0	38	31	4	17	97	1.9

10 HAYDEN BROWN

Gr. • Forward • 6-5 • 234 • Greer, S.C. // The Citadel // Byrnes HS (Duncan, S.C.)

CAREER HIGHS

Single Game Highs

Siligle daille Highs		
Statistic	Value	
Points	37	vs Chattanooga 01/09/21
Rebounds	21	vs Columbia Int'l 12/07/20
Assists	7	vs Columbia Int'l 12/07/20
Steals	4	4 times
Blocks	3	vs Davidson 11/18/22
FG Made	13	vs Columbia Int'l 12/07/20, vs Samford 02/05/22
FG Attempts	26	vs South Carolina St. 12/20/21
3FG Made	7	vs Chattanooga 01/09/21
3FG Attempts	10	vs Chattanooga 01/09/21
FT Made	11	at Longwood 12/19/20, vs Mercer 01/17/22
FT Attempts	14	vs Mercer 01/17/22

SUPERLATIVES		
	'22-23	Career
Double-figure scoring	8	73
Double-figure rebounding	-	29
Double-double	-	28
2+ blocks	1	5
Team high scoring	2	2*
Team high rebounding	2	2
Team high blocks	1	1
Team high steals	5	5*

includes led, or shared team high *at Carolina only



INSTAGRAM: haybrochill **TWITTER:** @haybrochill

2022-23 GAME-BY-GAME

				Tota	al	3-Point	ers	Free t	hrows		Rebo	unds	5							
Opponent	Date	GS	MIN	FG-FGA	PCT	3FG-3FGA	PCT	FT-FTA	PCT	OFF	DEF	тот	AVG	PF	Α	то	BLK	STL	PTS	AVG
South Carolina St.	11/08/2022	*	26:44	6-10	.600	0-1	.000	9-12	.750	1	4	5	5.0	4	0	0	1	1	21	21.0
Clemson	11/11/2022	*	27:22	3-12	.250	2-6	.333	1-2	.500	3	3	6	5.5	4	1	3	0	1	9	15.0
vs Colorado St.	11/17/2022	*	17:45	2-5	.400	1-3	.333	0-0	.000	0	6	6	5.7	4	1	2	1	0	5	11.7
vs Davidson	11/18/2022	*	31:42	3-14	.214	0-5	.000	4-4	1.000	1	3	4	5.3	3	0	4	3	2	10	11.3
vs Furman	11/20/2022	*	34:04	2-5	.400	1-4	.250	0-2	.000	1	4	5	5.2	3	1	4	1	1	5	10.0
USC Upstate	11/25/2022	*	30:20	6-9	.667	0-1	.000	3-3	1.000	3	6	9	5.8	5	2	1	0	2	15	10.8
at George Washington	11/30/2022	*	28:27	4-8	.500	0-1	.000	0-0	.000	0	5	5	5.7	1	1	5	1	1	8	10.4
at Georgetown	12/03/2022	*	36:23	6-10	.600	3-5	.600	1-2	.500	2	6	8	6.0	5	1	1	0	0	16	11.1
Presbyterian	12/11/2022	*	35:18	6-11	.545	2-4	.500	0-0	.000	0	3	3	5.7	1	3	1	0	0	14	11.4
at UAB	12/14/2022	*	36:24	5-12	.417	1-5	.200	2-4	.500	0	4	4	5.5	3	1	1	0	0	13	11.6
vs East Carolina	12/17/2022	*	38:52	6-11	.545	0-3	.000	3-3	1.000	2	3	5	5.5	2	0	3	0	0	15	11.9
Western Ky.	12/22/2022	*	33:08	3-14	.214	0-6	.000	5-9	.556	4	1	5	5.4	4	1	3	0	1	11	11.8
Totals		12	376:29	52-121	.430	10-44	.227	28-41	.683	17	48	65	5.4	39	12	28	7	9	142	11.8

Player Averages

Games Played	Minutes/ game	Points/ game	FG Pct	3FG Pct	FT Pct	Rebounds/ game	Assists/ game	Turnovers/ game	Assist/Turnover ratio	Steals/ game	Blocks/ game
12	31.4	11.8	43.0	22.7	68.3	5.4	1.0	2.3	0.4	0.8	0.6

PLAYER BIO

2022-23

- Had season-high 16 points and pulled down eight rebounds in comeback road win at Georgetown (Dec. 3)
- Scored 15 points and led team with nine rebounds in victory vs. USC Upstate (Nov. 25)
- Had 10 points, four rebounds and a career-high three blocks vs. Davidson (Nov. 18)
- \bullet Shined in Gamecock debut with game-high 21 points in an 80-77 win over SC State (Nov. 8)

PRE-SOUTH CAROLINA

- In 111 career games at The Citadel (2017-2022), averaged 12.6 points, 6.7 rebounds and 1.7 assists while shooting 50.1 percent (516-of-1030) from the floor
- Scored 1,402 career points for The Citadel over five seasons, which is the seventh-most in program history
- \bullet Became the second player in The Citadel's program history to score 1,400 points and collect 700 rebounds

Two-time First Team All-Southern Conference selection (2021, 2022)

- Nearly averaged a double-double during the 2021-22 season, averaging 18.8 points and 9.5 rebounds per game
- Averaged a double-double in 2020-21 with 18.8 points and 10.5 rebounds per game
- Scored 20 or more points in 24 career games, including 30 points or more on four different occasions
- Notched 28 career double-doubles for The Citadel, which is a program record
- Grabbed 10 or more rebounds 29 times over the course of five
- Scored 20 points or more and grabbed 10 or more rebounds 13 times at The Citadel
- A standout off the court in the classroom, Brown made the Dean's List five times at The Citadel and was a three-time SoCon Honor Roll selection

PERSONAI

- Son of Jeff and Jackie
- Has a brother, Janson, who played lacrosse at Lincoln Memorial University
- \bullet Earned a degree in business administration from The Citadel

				Field Go	als	3-Poi	nt	F-Thro	ws		Rebo	unds							Sco	ring
SEASON	TEAM	GP-GS	MIN/AVG	FG-FGA	FG%	3FG-3FGA	3FG%	FT-FTA	FT%	OFF	DEF	TOT	AVG	PF-FO	Α	то	BLK	STL	PTS	AVG
2017-18	Cit	29-9	390/13.4	56-130	.431	12-43	.279	26-37	.703	22	57	79	2.7	55-3	26	31	6	23	150	5.2
2018-19	Cit	22-13	437/19.9	63-128	.492	15-52	.288	17-22	.773	46	65	111	5.0	68-4	19	28	8	23	158	7.2
2019-20	Cit	6-5	112/18.7	31-57	.544	8-19	.421	10-14	.714	4	16	20	3.3	13-0	7	16	2	8	80	13.3
2020-21	Cit	24-24	755/31.5	159-313	.508	26-91	.286	107-152	.704	55	197	252	10.5	67-3	67	60	9	27	451	18.8
2021-22	Cit	30-30	964/32.1	207-402	.515	33-116	.284	116-185	.627	67	219	286	9.5	74-3	68	68	5	33	563	18.8
2022-23	USC	12-12	376/31.4	52-121	.430	10-44	.227	28-41	.683	17	48	65	5.4	39-2	12	28	7	9	142	11.8
TOTAL FO	OR USC	12-12	376/31.4	52-121	.430	10-44	.227	28-41	.683	17	48	65	5.4	39-2	12	28	7	9	142	11.8
TOT	AL	123-93	3035/24.7	568-1151	.493	104-365	.285	304-451	.674	211	602	813	6.6	316-15	199	231	37	123	1544	12.6

2 CHICO CARTER JR.

Sr. • Guard • 6-3 • 192 • Columbia, S.C. // Murray State // Cardinal Newman School (Columbia, S.C.)

CAREER HIGH	S	
Single Game Highs	;	
Statistic	Value	
Points	27	at Tennessee Tech 02/27/21
Rebounds	5	vs Brescia 11/16/19, at Tennessee Tech 02/27/21, vs Greenville 11/29/20
Assists	9	vs Brescia 11/16/19
Steals	3	4 times
Blocks	1	8 times
FG Made	9	4 times
FG Attempts	18	at Tennessee Tech 02/27/21
3FG Made	6	vs Davidson 11/18/22
3FG Attempts	8	at Georgetown 12/03/22, vs Davidson 11/18/22
FT Made	9	at Clemson 12/18/21
FT Attempts	10	at Clemson 12/18/21

	'22-23	Career
Double-figure scoring	5	33
Double-figure rebounding	-	-
Double-double	-	-
3+ assists	4	23
2+ steals	2	20
Team high scoring	3	15
Team high rebounding	-	-
Team high assists	1	1
Team high steals	5	5*



includes led,	or shared	team high
* indicates a	t South C	arolina

2022-23 GAME-BY-GAME

				Tota	al	3-Point	ers	Free th	nrows		Rebo	und	5							
Opponent	Date	GS	MIN	FG-FGA	PCT	3FG-3FGA	PCT	FT-FTA	PCT	OFF	DEF	тот	AVG	PF	Α	то	BLK	STL	PTS	AVG
South Carolina St.	11/08/2022	*	37:40	2-11	.182	0-4	.000	1-3	.333	0	0	0	0.0	2	3	0	0	1	5	5.0
Clemson	11/11/2022	*	30:57	6-9	.667	4-6	.667	0-0	.000	0	1	1	0.5	0	3	3	0	2	16	10.5
vs Colorado St.	11/17/2022	*	28:33	2-9	.222	1-4	.250	0-0	.000	0	2	2	1.0	1	1	3	0	0	5	8.7
vs Davidson	11/18/2022	*	39:04	9-14	.643	6-8	.750	2-3	.667	0	4	4	1.8	2	2	2	0	0	26	13.0
vs Furman	11/20/2022	*	32:28	7-11	.636	3-4	.750	0-0	.000	0	2	2	1.8	1	2	2	0	0	17	13.8
at George Washington	11/30/2022	*	27:51	4-8	.500	3-4	.750	2-2	1.000	1	0	1	1.7	1	1	1	0	0	13	13.7
at Georgetown	12/03/2022	*	32:36	3-10	.300	1-8	.125	0-0	.000	1	2	3	1.9	1	3	3	0	0	7	12.7
Presbyterian	12/11/2022	*	36:28	2-4	.500	2-4	.500	0-0	.000	2	2	4	2.1	1	0	1	0	2	6	11.9
at UAB	12/14/2022	*	32:05	4-7	.571	4-4	1.000	1-2	.500	0	1	1	2.0	1	1	1	0	0	13	12.0
vs East Carolina	12/17/2022	*	21:51	2-7	.286	1-4	.250	0-1	.000	0	1	1	1.9	2	1	1	0	1	5	11.3
Western Ky.	12/22/2022	*	25:14	3-5	.600	1-2	.500	1-2	.500	0	1	1	1.8	4	3	0	0	0	8	11.0
Totals		11	344:47	44-95	.463	26-52	.500	7-13	.538	4	16	20	1.8	16	20	17	0	6	121	11.0

Player Averages

,											
Games Played	Minutes/ game	Points/ game	FG Pct	3FG Pct	FT Pct	Rebounds/ game	Assists/ game	Turnovers/ game	Assist/Turnover ratio	Steals/ game	Blocks/ game
11	31.3	11.0	46.3	50.0	53.8	1.8	1.8	1.5	1.2	0.5	0.0

PLAYER BIO

2022-23

- Missed Upstate game (Nov. 25) with ankle injury
- Went 7-of-11 and 3-for-4 from distance, scoring 17 points vs. Furman (Nov. 20) in the team's final game of the Charleston Classic
- Had season-high 26 points vs. Davidson (Nov. 18), with six makes on eight attempts from behind the arc (both career highs)
- \bullet Hit game-winning bucket with 0.9 seconds left to knockoff in-state rival Clemson (Nov. 11), 60-58 ; had game-high 16 points and was 4-of-6 from 3

2021-2

- Saw action in 24 games, making his lone start in a 105-75 rout of Army (Dec. 22); was 7-of-13 from the field and had 20 points
- Averaged 4.2 points per game in limited minutes
- Scored season-high 21 points at Clemson (Dec. 18); went 9-of-10 at the free throw line (both career highs) in the game
- Had one double figure outing in SEC play, scoring 12 points vs. Florida (Jan. 15) on 5-of-9 shooting

PRE-SOUTH CAROLINA

- Earned two letters at Murray State, averaging 9.7 points, 1.6 rebounds and 2.1 assists in 21.3 minutes per game (48 games played)
- As a sophomore for the Racers, started the final nine games of the season, averaging 16.9 points during the stretch, hitting 51.8 percent (57-110) of his attempts from the field
- As a freshman, saw action in 22 games, averaging 6.3 points per game with 51 assists on the year
- Played high school basketball at Cardinal Newman School where he left the school's all-time leading scorer (1,868 points)
- Averaged 24.5 points, 5.6 rebounds and 4.0 assists per game as a senior when he helped Cardinal Newman to the state title

PERSONAL

- Son of Chico Sr. and Kitty Carter
- Has a sister, Cierra
- Both parents played basketball at Morris College, and his sister played basketball at Furman University
- Cierra had a standout career on the court for Furman (2015-18), earning several postseason accolades
- After basketball, he would like to coach, or own his own business
- Chose South Carolina because "I'm from Columbia, so when I got the opportunity to come back I couldn't pass it up. Coach Martin and I had a relationship coming out of high school, so that played a part in my coming to South Carolina as well."
- A sociology major

				Field G	oals	3-Poi	nt	F-Thro	ows		Rebo	unds							Sco	ring
SEASON	TEAM	GP-GS	MIN/AVG	FG-FGA	FG%	3FG-3FGA	3FG%	FT-FTA	FT%	OFF	DEF	TOT	AVG	PF-FO	Α	то	BLK	STL	PTS	AVG
2019-20	MUR	22-2	396/18.0	48-108	.444	13-34	.382	29-33	.879	3	31	34	1.5	39-0	51	34	3	13	138	6.3
2020-21	MUR	26-9	626/24.1	122-240	.508	46-104	.442	39-48	.813	3	41	44	1.7	36-0	50	52	3	29	329	12.7
2021-22	USC	24-1	228/9.5	35-86	.407	11-29	.379	19-23	.826	1	12	13	0.5	13-0	14	19	2	10	100	4.2
2022-23	USC	11-11	345/31.3	44-95	.463	26-52	.500	7-13	.538	4	16	20	1.8	16-0	20	17	0	6	121	11.0
TOTAL FO	R USC	35-12	572/16.4	79-181	.436	37-81	.457	26-36	.722	5	28	33	0.9	29-0	34	36	2	16	221	6.3
TOTA	AL .	83-23	1595/19.2	249-529	.471	96-219	.438	94-117	.803	11	100	111	1.3	104-0	135	122	8	58	688	8.3

44 FORD COOPER JR.

Sr. • Guard • 6-3 • 193 • Charlotte, N.C. // Missouri State // United Faith Christian Academy (Charlotte, N.C.)

CAREER HIGH	S	
Single Game Highs		
Statistic	Value	
Points	7	at Evansville 01/18/20
Rebounds	7	vs Valparaiso 01/23/20
Assists	5	at Drake 01/26/20
Steals	3	vs Bradley 01/15/20
Blocks	1	vs Murray St. 12/03/19
FG Made	2	vs Bradley 01/15/20, vs Saint Joseph's 11/22/19
FG Attempts	5	5 times
3FG Made	2	vs Bradley 01/15/20, vs Saint Joseph's 11/22/19
3FG Attempts	4	at UNI 01/29/20, vs Bradley 01/15/20, at George Washington 11/30/22
FT Made	5	at Evansville 01/18/20
FT Attempts	5	at Evansville 01/18/20

	'22-23	Career
Double-figure scoring	-	-
Double-figure rebounding	-	-
Double-double	-	-
2+ assists	1	11
Team high scoring*	-	-
Team high rebounding*	-	-
Team high assists*	-	-
Team high steals*	1	1

includes led, or shared team high * at South Carolina



INSTAGRAM: fordcooper1_
TWITTER: -

2022-23 GAME-BY-GAME

				Tota	al	3-Point	ers	Free t	hrows	1	Rebo	unds	;							
Opponent	Date	GS	MIN	FG-FGA	PCT	3FG-3FGA	PCT	FT-FTA	PCT	OFF	DEF	тот	AVG	PF	Α	то	BLK	STL	PTS	AVG
vs Colorado St.	11/17/2022		02:44	0-0	.000	0-0	.000	0-0	.000	0	1	1	1.0	0	0	0	0	0	0	0.0
vs Furman	11/20/2022		01:24	0-0	.000	0-0	.000	0-0	.000	0	0	0	0.5	0	0	0	0	0	0	0.0
USC Upstate	11/25/2022		28:20	1-5	.200	0-3	.000	2-2	1.000	1	1	2	1.0	1	0	0	0	0	4	1.3
at George Washington	11/30/2022		13:14	1-5	.200	1-4	.250	0-0	.000	0	2	2	1.3	2	1	0	0	0	3	1.8
at Georgetown	12/03/2022		16:04	0-1	.000	0-1	.000	0-0	.000	0	1	1	1.2	1	0	0	0	1	0	1.4
Presbyterian	12/11/2022		02:39	0-0	.000	0-0	.000	0-0	.000	0	0	0	1.0	1	0	0	0	0	0	1.2
at UAB	12/14/2022		07:03	0-0	.000	0-0	.000	0-0	.000	0	2	2	1.1	1	1	1	0	0	0	1.0
vs East Carolina	12/17/2022		01:09	0-0	.000	0-0	.000	0-0	.000	0	0	0	1.0	0	0	0	0	0	0	0.9
Western Ky.	12/22/2022		04:58	0-1	.000	0-1	.000	0-0	.000	0	0	0	0.9	1	0	0	0	0	0	0.8
Totals		0	77:35	2-12	.167	1-9	.111	2-2	1.000	1	7	8	0.9	7	2	1	0	1	7	0.8

Player Averages

. ,											
Games Played	Minutes/ game	Points/ game	FG Pct	3FG Pct	FT Pct	Rebounds/ game	Assists/ game	Turnovers/ game	Assist/Turnover ratio	Steals/ game	Blocks/ game
9	8.6	0.8	16.7	11.1	100.0	0.9	0.2	0.1	2.0	0.1	0.0

PLAYER BIO

2022-23

- Had first career steal as a Gamecock at Georgetown (Dec. 3)
- Played career-high 28 minutes in a Gamecock uniform in comeback victory over USC Upstate (Nov. 25); had four points and pair of rebounds
- Made his first two appearnces of the season at the Charleston Classic vs. Colorado State (Nov. 18) and Furman (Nov. 20)
- Has not played yet this season

2021-22

• Made season debut in blowout win vs. Allen (Dec. 14); scored first career points as a Gamecock knocking down a corner three; also had two assists in seven minutes of action

2020-2

• Saw first action career action in Garnet & Black vs. Texas A&M (Jan. 6)

PRE-SOUTH CAROLINA

- $\bullet\,$ Spent freshman season at Missouri State where he played in 27 games with five starts
- His 2.9 assist-to-turnover ratio in MVC games ranked third in the league (20 assists, 7 turnovers) in 2019-20

PERSONAL

- Son of Ruby and Ford Cooper Sr.
- Has two sisters, Riley and Elle
- His advice to young people is "never stop imagining"
- Credits Mexico as his favorite vacation destination, and his favorite dessert is cake
- An African American Studies major

				Field (Goals	3-Poi	nt	F-Th	rows		Rebo	unds	5						Sco	ring
SEASON	TEAM	GP-GS	MIN/AVG	FG-FGA	FG%	3FG-3FGA	3FG%	FT-FTA	FT%	OFF	DEF	тот	AVG	PF-FO	Α	то	BLK	STL	PTS	AVG
2019-20	MOST	27-5	323/12.0	14-48	.292	13-35	.371	9-11	.818	2	24	26	1.0	38-1	31	21	1	14	50	1.9
2020-21	USC	1-0	2/1.6	0-0	.000	0-0	.000	0-0	.000	0	0	0	0.0	0-0	0	0	0	0	0	0.0
2021-22	USC	1-0	7/7.4	1-1	1.000	1-1	1.000	0-0	.000	0	0	0	0.0	0-0	2	1	0	0	3	3.0
2022-23	USC	9-0	78/8.6	2-12	.167	1-9	.111	2-2	1.000	1	7	8	0.9	7-0	2	1	0	1	7	0.8
TOTAL FO	OR USC	11-0	87/7.9	3-13	.231	2-10	.200	2-2	1.000	1	7	8	0.7	7-0	4	2	0	1	10	0.9
TOT	AL	38-5	410/10.8	17-61	.279	15-45	.333	11-13	.846	3	31	34	0.9	45-1	35	23	1	15	60	1.6

12 ZACHARY DAVIS

Fr. • 6-8 • 192 • Orangeburg, S.C. // Denmark-Olar (Denmark, S.C.)

CAREER HIGHS

Single Game Highs

Jungie Game ingus		
Statistic	Value	
Points	7	vs USC Upstate 11/25/22
Rebounds	4	vs USC Upstate 11/25/22
Assists	1	4 times
Steals	1	5 times
FG Made	3	vs USC Upstate 11/25/22
FG Attempts	8	vs USC Upstate 11/25/22
3FG Made	1	vs USC Upstate 11/25/22
3FG Attempts	5	vs USC Upstate 11/25/22
FT Attempts	1	vs Clemson 11/11/22

SUPERLATIVES

Double-figure scoring Double-figure rebounding Double-double 3+ assists 2+ steals Team high scoring Team high assists Team high steals 3

includes led, or shared team high



INSTAGRAM: therealzloo **TWITTER:** @ ZachDavis12

2022-23 GAME-BY-GAME

				Tota	al	3-Pointe	ers	Free th	rows		Rebo	unds	5							
Opponent	Date	GS	MIN	FG-FGA	PCT	3FG-3FGA	PCT	FT-FTA	PCT	OFF	DEF	тот	AVG	PF	Α	то	BLK	STL	PTS	AVG
South Carolina St.	11/08/2022		18:53	2-5	.400	0-3	.000	0-0	.000	1	2	3	3.0	1	0	2	0	0	4	4.0
Clemson	11/11/2022		12:28	0-2	.000	0-2	.000	0-1	.000	1	2	3	3.0	0	1	0	0	1	0	2.0
vs Colorado St.	11/17/2022		17:23	0-1	.000	0-0	.000	0-0	.000	0	1	1	2.3	0	0	1	0	0	0	1.3
vs Davidson	11/18/2022		13:09	0-1	.000	0-1	.000	0-0	.000	0	2	2	2.3	2	1	1	0	1	0	1.0
vs Furman	11/20/2022		04:13	0-1	.000	0-0	.000	0-0	.000	0	1	1	2.0	1	0	0	0	1	0	0.8
USC Upstate	11/25/2022	*	24:32	3-8	.375	1-5	.200	0-0	.000	2	2	4	2.3	1	1	0	0	0	7	1.8
at George Washington	11/30/2022		14:06	2-3	.667	0-1	.000	0-0	.000	1	2	3	2.4	1	1	0	0	1	4	2.1
at Georgetown	12/03/2022		03:45	0-1	.000	0-1	.000	0-0	.000	0	0	0	2.1	0	0	0	0	0	0	1.9
vs East Carolina	12/17/2022		02:47	0-0	.000	0-0	.000	0-0	.000	0	1	1	2.0	0	0	1	0	0	0	1.7
Western Ky.	12/22/2022		06:46	0-1	.000	0-0	.000	0-0	.000	1	1	2	2.0	1	0	1	0	1	0	1.5
Totals		1	118:02	7-23	.304	1-13	.077	0-1	.000	6	14	20	2.0	7	4	6	0	5	15	1.5

Player Averages

i luyel A	iverages										
Games Played	Minutes/ game	Points/ game	FG Pct	3FG Pct	FT Pct	Rebounds/ game	Assists/ game	Turnovers/ game	Assist/Turnover ratio	Steals/ game	Blocks/ game
10	11.8	1.5	30.4	7.7	0.0	2.0	0.4	0.6	0.7	0.5	0.0

PLAYER BIO

2022-23

- \bullet Logged first career start vs. USC Upstate (Nov. 25) ; had seven points and four rebounds
- ${}^{\bullet}$ Made Gamecock debut in 80-77 win vs. SC State (Nov. 8) ; had four points and three rebounds in 19 minutes of action

PRE-SOUTH CAROLINA

- Three-star prospect, rated fourth-best player in the state via 247Sports and On3
- As a senior, led Denmark-Olar to an 18-7 record after averaging 24.2 points, 9.3 rebounds, 8.2 assists, 3.1 steals and 2.6 blocks per game
- Named 2022 1A Boys South Carolina Basketball Coaches Association Player of the Year
- Two-time all-state selection and three-time all-region pick
- Averaged 16.9 points per game as a junior and 16.6 points per game as a sophomore for the Vikings

Personal

- Son of Hercules and Karla Davis has an older sister, Danielle
- Dad was his high school coach at Denmark-Olar
- Earned a spot on the A-B honor roll every year of high school
- Born on July 28
- Mass communication major

				Field G	ioals	3-Poi	nt	F-Thr	ows		Rebo	unds						Scoi	ring
SEASON	TEAM	GP-GS	MIN/AVG	FG-FGA	FG%	3FG-3FGA	3FG%	FT-FTA	FT%	OFF	DEF	TOT A	VG	PF-FO A	١T	O BLI	(STL	PTS	AVG
2022-23	USC	10-1	118/11.8	7-23	.304	1-13	.077	0-1	.000	6	14	20 2	2.0	7-0 4	ļ	6 () 5	15	1.5
TOTA	AL	10-1	118/11.8	7-23	.304	1-13	.077	0-1	.000	6	14	20 2	2.0	7-0 4	ļ	6 (5	15	1.5

33 JOSH GRAY

Jr. • Forward • 7-0 • 255 • Brooklyn, N.Y. // LSU // Putnam Science Academy (Putnam, Conn.)

CAREER HIGHS	5	
Single Game Highs		
Statistic	Value	
Points	9	vs Georgetown 12/05/21
Rebounds	11	at Arkansas 01/18/22
Assists	2	vs USC Upstate 11/09/21, vs Wofford 11/23/21, at UAB 12/14/22
Steals	2	at Coastal Carolina 12/01/21, at Auburn 03/05/22
Blocks	3	4 times
FG Made	4	vs USC Upstate 11/09/21, at Arkansas 01/18/22
FG Attempts	7	vs USC Upstate 11/09/21, vs Army West Point 12/22/21
3FG Attempts	1	vs Western Ky. 11/14/21
FT Made	3	vs Georgetown 12/05/21
FT Attempts	6	vs Georgetown 12/05/21, vs Vanderbilt 01/26/22

SUPERLATIVES		
	'22-23	Career
Double-figure scoring	-	_
Double-figure rebounding	1	2
Double-double	-	-
2+ blocks	3	6
Team high scoring	-	-
Team high rebounding	4	7*
Team high blocks	5	9*

includes led, or shared team high * at South Carolina



INSTAGRAM: joshgrayofficial **TWITTER:** @NWNBJosh

2022-23 GAME-BY-GAME

				Tot	al	3-Point	ers	Free ti	ree throws Rebounds											
Opponent	Date	GS	MIN	FG-FGA	PCT	3FG-3FGA	PCT	FT-FTA	PCT	OFF	DEF	тот	AVG	PF	Α	то	BLK	STL	PTS	AVG
South Carolina St.	11/08/2022		13:56	1-1	1.000	0-0	.000	2-2	1.000	2	4	6	6.0	5	0	1	2	0	4	4.0
Clemson	11/11/2022		19:03	2-6	.333	0-0	.000	2-5	.400	5	5	10	8.0	1	1	0	3	0	6	5.0
vs Colorado St.	11/17/2022		05:29	1-1	1.000	0-0	.000	0-0	.000	1	0	1	5.7	3	0	0	1	0	2	4.0
vs Davidson	11/18/2022		05:36	1-1	1.000	0-0	.000	0-2	.000	1	1	2	4.8	1	0	0	1	0	2	3.5
vs Furman	11/20/2022		09:11	1-1	1.000	0-0	.000	1-2	.500	0	1	1	4.0	1	0	2	1	0	3	3.4
USC Upstate	11/25/2022		08:36	1-2	.500	0-0	.000	0-1	.000	1	1	2	3.7	1	0	0	1	0	2	3.2
at George Washington	11/30/2022		15:03	2-2	1.000	0-0	.000	0-0	.000	2	1	3	3.6	4	0	1	0	0	4	3.3
at Georgetown	12/03/2022		06:14	1-1	1.000	0-0	.000	0-0	.000	1	0	1	3.3	1	1	1	0	0	2	3.1
Presbyterian	12/11/2022		20:56	1-2	.500	0-0	.000	2-2	1.000	3	4	7	3.7	3	0	0	1	1	4	3.2
at UAB	12/14/2022		13:38	0-1	.000	0-0	.000	0-0	.000	2	5	7	4.0	3	2	1	2	0	0	2.9
vs East Carolina	12/17/2022		17:21	1-3	.333	0-0	.000	0-1	.000	4	3	7	4.3	3	0	1	1	0	2	2.8
Western Ky.	12/22/2022		06:22	0-0	.000	0-0	.000	0-0	.000	1	1	2	4.1	1	1	0	0	0	0	2.6
Totals		0	141:25	12-21	.571	0-0	.000	7-15	.467	23	26	49	4.1	27	5	7	13	1	31	2.6

Player Averages

,											
Games Played	Minutes/ game	Points/ game	FG Pct	3FG Pct	FT Pct	Rebounds/ game	Assists/ game	Turnovers/ game	Assist/Turnover ratio	Steals/ game	Blocks/ game
12	11.8	2.6	57 1	0.0	46.7	4.1	0.4	0.6	0.7	0.1	1.1

PLAYER BIO

2022-23

 Gave the team big minutes off the bench in 60-58 rivalry game win vs. Clemson (Nov. 11); had six points, 10 rebounds (second career double figure rebounding performance) and matched his career high with three blocks

2021-22

- Saw action in 25 games during first season in Garnet and Black;
 started the first three games then came off the bench the remainder of the season, averaging 11.3 minutes per contest
- Averaged 2.9 points and 3.5 rebounds per game ; was 30-for-58 from the field (51.7 percent)
- Had a career-high three blocks on three separate occasions: vs. Rider (Nov. 28), vs. Vanderbilt (Jan. 26) and at No. 5/5 Auburn (March 5)
- \bullet Pulled down a career-high 11 rebounds at Arkansas (Jan. 18) ; also had eight points and was 4-of-6 from the field
- Had a career-high nine points in 80-67 win vs. Georgetown (Dec. 5)

PRE-SOUTH CAROLINA

- \bullet Played freshman season at LSU where he averaged 0.8 points and 1.2 rebounds in 10 games
- Prior to college career, spent a season at Putnam Science Academy (Connecticut) helping his team capture the co-National Prep Championship and a 36-4 overall record
- At Putnam, averaged 9.8 points, 8.9 rebounds and 2.1 blocks per game
- Also participated in track and soccer in high school

PERSONAL

- Son of Mr. and Mrs. Gray
- Is the youngest of three siblings
- Lists Giannis Antetokounmpo as his favorite professional basketball player
- His favorite dessert is cheesecake, and his favorite vacation spot is France
- A mass communications major

				Field G	ioals	3-Poi	nt	F-Thr	ows	Rebounds					Scoring					
SEASON	TEAM	GP-GS	MIN/AVG	FG-FGA	FG%	3FG-3FGA	3FG%	FT-FTA	FT%	OFF	DEF	тот	AVG	PF-FO	Α	то	BLK	STL	PTS	AVG
2020-21	LSU	10-0	33/3.3	3-6	.500	0-0	.000	2-7	.286	5	7	12	1.2	7-0	0	2	1	0	8	0.8
2021-22	USC	25-3	284/11.3	30-58	.517	0-1	.000	13-34	.382	36	51	87	3.5	37-0	9	12	17	11	73	2.9
2022-23	USC	12-0	141/11.8	12-21	.571	0-0	.000	7-15	.467	23	26	49	4.1	27-1	5	7	13	1	31	2.6
TOTAL FO	R USC	37-3	425/11.5	42-79	.532	0-1	.000	20-49	.408	59	77	136	3.7	64-1	14	19	30	12	104	2.8
TOTA	AL	47-3	458/9.8	45-85	.529	0-1	.000	22-56	.393	64	84	148	3.1	71-1	14	21	31	12	112	2.4

30 DANIEL HANKINS-SANFORD

Fr. • Forward • 6-8 • 233 • Charlotte, N.C. // Julius L. Chambers (Charlotte, N.C.)

CAREER HIGHS

Single Game Highs		
Statistic	Value	
Points	5	vs South Carolina St. 11/08/22
Rebounds	8	vs Western Ky. 12/22/22
Assists	3	vs Furman 11/20/22
Blocks	1	vs South Carolina St. 11/08/22
FG Made	1	5 times
FG Attempts	5	vs Clemson 11/11/22, vs Furman 11/20/22
3FG Attempts	2	vs Furman 11/20/22
FT Made	3	vs South Carolina St. 11/08/22, vs Colorado St. 11/17/22
FT Attempts	4	vs Colorado St. 11/17/22, vs Western Ky. 12/22/22

SUPERLATIVES

	'22-23
Double-figure scoring	-
Double-figure rebounding	-
Double-double	-
2+ blocks	-
2+ steals	-
Team high scoring	-
Team high rebounding	-
Team high blocks	-
Team high steals	-

includes led, or shared team high

INSTAGRAM: danwitthestackzz **TWITTER:** @danielsanford30

2022-23 GAME-BY-GAME

			Tota	al	3-Pointers		Free throws													
Opponent	Date	GS	MIN	FG-FGA	PCT	3FG-3FGA	PCT	FT-FTA	PCT	OFF	DEF	тот	AVG	PF	Α	то	BLK	STL	PTS	AVG
South Carolina St.	11/08/2022		09:15	1-3	.333	0-0	.000	3-3	1.000	0	1	1	1.0	1	0	1	1	0	5	5.0
Clemson	11/11/2022		07:00	1-5	.200	0-1	.000	0-0	.000	1	4	5	3.0	1	0	0	0	0	2	3.5
vs Colorado St.	11/17/2022		08:57	0-1	.000	0-0	.000	3-4	.750	3	0	3	3.0	1	0	2	0	0	3	3.3
vs Davidson	11/18/2022		10:04	1-2	.500	0-0	.000	0-0	.000	3	3	6	3.8	1	0	2	0	0	2	3.0
vs Furman	11/20/2022		14:20	1-5	.200	0-2	.000	0-1	.000	1	1	2	3.4	0	3	0	0	0	2	2.8
USC Upstate	11/25/2022		05:00	0-2	.000	0-0	.000	0-0	.000	2	0	2	3.2	0	0	1	0	0	0	2.3
vs East Carolina	12/17/2022		03:44	0-1	.000	0-0	.000	0-0	.000	1	1	2	3.0	0	0	0	0	0	0	2.0
Western Ky.	12/22/2022		12:27	1-4	.250	0-0	.000	0-4	.000	3	5	8	3.6	1	0	1	0	0	2	2.0
Totals		0	70:48	5-23	.217	0-3	.000	6-12	.500	14	15	29	3.6	5	3	7	1	0	16	2.0

Player Averages

,											
Games Played	Minutes/ game	Points/ game	FG Pct	3FG Pct	FT Pct	Rebounds/ game	Assists/ game	Turnovers/ game	Assist/Turnover ratio	Steals/ game	Blocks/ game
8	8.8	2.0	21.7	0.0	50.0	3.6	0.4	0.9	0.4	0.0	0.1

PLAYER BIO

2022-23

- Grabbed a career-high eight rebounds in 65-58 win over WKU (Dec. 22) in just 12 minutes of action
- Did not travel due to illness and missed both of team's games on D.C. roadtrip: at George Washington (Nov. 30) and at Georgetown (Dec. 3)
- Had season-high six rebounds in just 10 minutes of action vs. Davidson (Nov. 18)
- Pulled down five rebounds in just 7 minutes of game time in a 60-58 win vs. in-state rival Clemson (Nov. 11)
- Made Gamecock debut in 80-77 win vs. SC State (Nov. 8); had five points, a rebound and a block in 9 minutes of action

PRE-SOUTH CAROLINA

- Three-star prospect, rated in the top-200 nationally and fifth in the state of the North Carolina via 247Sports
- \bullet Played varsity all four years at Julius L. Chambers High School (2018-22)
- As a senior, led the Cougars to a 22-7 overall record after averaging 16.5 points, 7.9 rebounds, 1.9 steals and 1.8 assists per game
- As a junior, averaged 21.4 points, 9.9 rebounds, 2.4 assists and 2.0 blocks per game

Personal

• Sport and entertainment management major

				Field G	ioals	3-Point F-Throws Re				Rebounds					Scoring					
SEASON	TEAM	GP-GS	MIN/AVG	FG-FGA	FG%	3FG-3FGA	3FG%	FT-FTA	FT%	OFF	DEF	TOT A	٩VG	PF-FO	Α	то	BLK	STL	PTS	AVG
2022-23	USC	8-0	71/8.8	5-23	.217	0-3	.000	6-12	.500	14	15	29	3.6	5-0	3	7	1	0	16	2.0
TOTA	AL	8-0	71/8.8	5-23	.217	0-3	.000	6-12	.500	14	15	29	3.6	5-0	3	7	1	0	16	2.0

GREGORY "GG" JACKSON II 23

Jr. • Forward • 6-9 • 215 • Columbia, S.C. // Ridge View (Columbia, S.C.)

CAREER HIGHS

Single Game Highs		
Statistic	Value	
Points	22	vs USC Upstate 11/25/22, at Georgetown 12/03/22
Rebounds	16	vs Western Ky. 12/22/22
Assists	2	at Georgetown 12/03/22
Steals	3	vs Davidson 11/18/22
Blocks	3	at George Washington 11/30/22
FG Made	9	at Georgetown 12/03/22
FG Attempts	19	at Georgetown 12/03/22
3FG Made	3	vs USC Upstate 11/25/22, at UAB 12/14/22
3FG Attempts	8	at UAB 12/14/22
FT Made	4	vs Presbyterian 12/11/22
FT Attempts	6	vs Presbyterian 12/11/22

SUPERLATIVES

	'22-23
Double-figure scoring	12
Double-figure rebounding	2
Double-double	2
2+ blocks	5
2+ steals	3
Team high scoring	7
Team high rebounding	7
Team high blocks	4
Team high steals	6

includes led, or shared team high

SFD 13

INSTAGRAM: gregupnxt TWITTER: @_ggjackson

2022-23 GAME-BY-GAME

				Tota	ıl	3-Pointers		Free th	rows		Rebo	und	s							
Opponent	Date	GS	MIN	FG-FGA	PCT	3FG-3FGA	PCT	FT-FTA	PCT	OFF	DEF	тот	AVG	PF	Α	то	BLK	STL	PTS	AVG
South Carolina St.	11/08/2022	*	33:10	7-15	.467	2-2	1.000	2-4	.500	2	8	10	10.0	1	1	4	1	1	18	18.0
Clemson	11/11/2022	*	33:55	4-13	.308	1-3	.333	3-4	.750	3	5	8	9.0	1	0	1	0	2	12	15.0
vs Colorado St.	11/17/2022	*	30:50	8-18	.444	2-7	.286	2-3	.667	2	5	7	8.3	4	0	3	0	0	20	16.7
vs Davidson	11/18/2022	*	38:01	5-12	.417	0-2	.000	2-3	.667	3	6	9	8.5	3	0	2	2	3	12	15.5
vs Furman	11/20/2022	*	34:36	8-15	.533	2-5	.400	1-2	.500	1	5	6	8.0	0	1	5	1	1	19	16.2
USC Upstate	11/25/2022	*	33:04	8-14	.571	3-6	.500	3-4	.750	1	5	6	7.7	2	1	3	2	0	22	17.2
at George Washington	11/30/2022	*	26:28	4-17	.235	1-5	.200	2-3	.667	3	3	6	7.4	1	1	0	3	0	11	16.3
at Georgetown	12/03/2022	*	38:36	9-19	.474	2-5	.400	2-3	.667	3	5	8	7.5	2	2	3	0	1	22	17.0
Presbyterian	12/11/2022	*	33:55	6-12	.500	2-6	.333	4-6	.667	1	4	5	7.2	0	0	0	0	0	18	17.1
at UAB	12/14/2022	*	36:16	7-17	.412	3-8	.375	3-4	.750	3	0	3	6.8	3	1	5	2	0	20	17.4
vs East Carolina	12/17/2022	*	31:42	5-14	.357	2-6	.333	1-3	.333	1	4	5	6.6	4	0	2	0	2	13	17.0
Western Ky.	12/22/2022	*	32:13	4-14	.286	1-3	.333	3-5	.600	2	14	16	7.4	2	1	2	2	0	12	16.6
Totals		12	402:46	75-180	.417	21-58	.362	28-44	.636	25	64	89	7.4	23	8	30	13	10	199	16.6

- 3	riayei <i>F</i>	verages										
	Games Played	Minutes/ game	Points/ game	FG Pct	3FG Pct	FT Pct	Rebounds/ game	Assists/ game	Turnovers/ game	Assist/Turnover ratio	Steals/ game	Blocks/ game
ſ	12	33.6	16.6	41.7	36.2	63.6	7.4	0.7	2.5	0.3	0.8	1.1

PLAYER BIO

2022-23

- Matched career high with 22 points (all in the second half) in a comeback road win at Georgetown (Dec. 3); went 9-fo-19 from the floor (both career highs) and led team with eight rebounds
- Had career-high 22 points in win over USC Upstate (Nov. 25); went 8-of-14 and 3-of-6 from 3 in the game
- Has scored in double figures in every game as a Gamecock
- Went 8-for-15 (53.3 percent) and scored 19 points vs. Furman (Nov. 20) in the team's final game of Charleston Classic
- Recorded 12 points, nine rebounds, three steals and a pair of blocks vs. Davidson (Nov. 18)
- Had first career 20 point game vs. Colorado State (Nov. 17)
 Named SEC Freshman of the Week (Nov. 14)
- Had 12 points, eight rebounds and a pair of steals in a 60-58 win vs. in-state rival Clemson (Nov. 11); had 10 points in the first half and helped Gamecocks jump out to 9-point lead at halftime
- Had 18 points and 10 rebounds in Gamecock debut, a 80-77 victory vs. SC State (Nov. 8)

PRE-SOUTH CAROLINA

- The consensus top player in the 2023 class, reclassified in late July to become a part of the 2022 class
- A five-star prospect, ranked No. 6 in the final 247Sports and No. 7 in the final On3 player rankings for the 2022 class
- Highest ranked incoming freshman in program history and joined former standout PJ Dozier as the only five-star signees all-time for the Gamecocks (recruit rankings started in early 2000s)
- Played in the Nike Elite Youth Basketball League for Team CP3; in 20 games, averaged 12.8 points, 10.6 rebounds (led the league) and 1.9 blocks per game while shooting 49.5 percent from the field and 35.1 percent from behind the arc

 • Was named MVP of the 2022 National Basketball Players Asso-
- ciation (NBPA) Top 100 Camp in early July; over 300 alums have gone on to successful careers in the NBA since 1994

 Part of Team USA squad that brought home the Gold Medal at
- the 2022 FIBA U18 Americas Championship in Tijuana, Mexico Helped lead Ridge View to back-to-back state titles in 2021 and 2022
- As a junior, averaged 22.1 points, 10.9 rebounds and 2.3 blocks per game in helping lead the Blazers to the 2022 South Carolina Class 5A State Championship
- 2021-22 South Carolina Boys Basketball Gatorade Player of the Year; 2022 5A Boys South Carolina Basketball Coaches Association Player of the Year

Personal

- Son of Gregory Jackson and LaKeysha Alston
- Has an older sister, Nyla, who is also a student at the University of South Carolina
- Born on Dec. 17, 2004
- Sport and entertainment management major

				Field G	ioals	3-Poi	nt	F-Thr	ows		Rebo	unds	;					Sco	ring
SEASON	TEAM	GP-GS	MIN/AVG	FG-FGA	FG%	3FG-3FGA	3FG%	FT-FTA	FT%	OFF	DEF	тот	AVG	PF-FO	ΑΊ	O BL	K STL	PTS	AVG
2022-23	USC	12-12	403/33.6	75-180	.417	21-58	.362	28-44	.636	25	64	89	7.4	23-0	8 3	30 1	3 10	199	16.6
TOT	AL	12-12	403/33.6	75-180	.417	21-58	.362	28-44	.636	25	64	89	7.4	23-0	8 3	30 1	3 10	199	16.6

5

MEECHIE JOHNSON

So. • Guard • 6-2 • 180 • Cleveland, Ohio // Ohio State // Garfield Heights (Cleveland, Ohio)

CAREER HIGHS

Statistic	Value	
Points	25	vs Western Ky. 12/22/22
Rebounds	7	at Georgetown 12/03/22
Assists	8	at Georgetown 12/03/22
Steals	4	vs Bowling Green 11/15/21
Blocks	1	5 times
FG Made	8	vs Western Ky. 12/22/22
FG Attempts	17	vs Presbyterian 12/11/22
3FG Made	6	vs Western Ky. 12/22/22
3FG Attempts	11	vs Western Ky. 12/22/22
FT Made	4	vs Akron 11/09/21
FT Attempts	5	at Georgetown 12/03/22, vs Western Ky. 12/22/22

	'22-23	Career
Double-figure scoring	5	7
Double-figure rebounding	-	-
Double-double	-	-
3+ assists	7	7
2+ steals	2	3
Team high scoring-	1	1
Team high assists	6	6*
Team high steals	4	4*

includes led, or shared team high * at South Carolina



INSTAGRAM: meechie.1 **TWITTER:** @MeechieJohnson0

2022-23 GAME-BY-GAME

				Tota	al	3-Point	ters Free throws			1	Rebo	unds	5							
Opponent	Date	GS	MIN	FG-FGA	PCT	3FG-3FGA	PCT	FT-FTA	PCT	OFF	DEF	тот	AVG	PF	Α	то	BLK	STL	PTS	AVG
South Carolina St.	11/08/2022	*	24:51	3-7	.429	2-5	.400	1-4	.250	1	3	4	4.0	0	3	1	0	0	9	9.0
Clemson	11/11/2022	*	31:15	1-8	.125	1-6	.167	0-1	.000	1	4	5	4.5	3	2	4	1	0	3	6.0
vs Colorado St.	11/17/2022	*	25:18	2-10	.200	2-5	.400	0-0	.000	0	3	3	4.0	1	4	3	0	2	6	6.0
vs Furman	11/20/2022	*	25:36	1-7	.143	1-6	.167	0-0	.000	0	1	1	3.3	2	5	2	0	0	3	5.3
at George Washington	11/30/2022		21:50	2-8	.250	2-6	.333	0-0	.000	0	2	2	3.0	1	1	3	0	1	6	5.4
at Georgetown	12/03/2022	*	40:36	5-13	.385	4-10	.400	3-5	.600	2	5	7	3.7	1	8	3	0	1	17	7.3
Presbyterian	12/11/2022	*	37:56	7-17	.412	2-8	.250	0-1	.000	1	2	3	3.6	0	4	1	0	1	16	8.6
at UAB	12/14/2022	*	31:24	5-12	.417	2-6	.333	1-2	.500	2	3	5	3.8	2	7	1	0	3	13	9.1
vs East Carolina	12/17/2022	*	36:18	4-11	.364	3-9	.333	2-2	1.000	0	5	5	3.9	2	3	2	0	0	13	9.6
Western Ky.	12/22/2022	*	35:01	8-16	.500	6-11	.545	3-5	.600	1	5	6	4.1	4	1	0	0	0	25	11.1
Totals		9	310:06	38-109	.349	25-72	.347	10-20	.500	8	33	41	4.1	16	38	20	1	8	111	11.1

Player Averages

Games Played	Minutes/ game	Points/ game	FG Pct	3FG Pct	FT Pct	Rebounds/ game	Assists/ game	Turnovers/ game	Assist/Turnover ratio	Steals/ game	Blocks/ game
10	31.0	11.1	34.9	34.7	50.0	4.1	3.8	2.0	1.9	0.8	0.1

PLAYER BIO

2022-23

- Played best game in college with career highs in points (17), assists (8) and rebounds (7) in a comeback road win at Georgetown (Dec. 3); went 4-of-10 from 3 and played 41 minutes of OT contest
- Missed Davidson (Nov. 18) and Upstate games (Nov. 25) with ankle injury
- Dished out career-high five assists vs. Furman (Nov. 20)
- Matched career high with five rebounds in 60-58 win vs. Clemson (Nov. 11)
- Made Gamecock debut vs. SC State (Nov. 8) and had nine points, four rebounds and three assists in a 80-77 win over the Bulldogs

PRE-SOUTH CAROLINA

- Played in 43 games in two seasons at Ohio State (2020-22) making five starts; saw action off the bench in both of the team's NCAA Tournament games in 2022
- Finished high school early and joined the Buckeyes for the start of Big Ten play in January of 2020
- Scored 10 or more points twice in a OSU uniform
- Scored a career-high 14 points against Xavier on Nov. 18, 2021
- Also scored in double figures on Nov. 15, 2021, against Bowling Green when he put up 13 points
- Shot 34.4 percent (33-of-96) from 3-point range as a Buckeye
- Collected five or more rebounds twice and swiped multiple steals in five games, including a career-high four steals against Bowling Green (11/15/21)
- Averaged 23 points per game as a sophomore at Garfield Heights before suffering a knee injury; did not compete as a junior while recovering from the injury
- Elected to forgo his senior season of high school to enroll early at Ohio State
- \bullet As a freshman in just his second high school game, scored 50 points vs. Benedictine

PERSONAL

- Son of Meechie Johnson Sr. and Mannuella Cooper
- Full name is Demterius Johnson but goes by Meechie
- Enjoys spending time with family and attending church

				Field G	ioals	3-Point		F-Thr	ows	ı	Rebo	unds	5						Sco	ring
SEASON	TEAM	GP-GS	MIN/AVG	FG-FGA	FG%	3FG-3FGA	3FG%	FT-FTA	FT%	OFF	DEF	тот	AVG	PF-FO	Α	то	BLK	STL	PTS	AVG
2020-21	OSU	17-0	100/5.9	7-18	.389	6-12	.500	1-6	.167	1	6	7	0.4	6-0	3	5	1	3	21	1.2
2021-22	OSU	26-5	461/17.7	37-120	.308	27-84	.321	14-19	.737	8	32	40	1.5	40-0	31	35	3	17	115	4.4
2022-23	USC	10-9	310/31.0	38-109	.349	25-72	.347	10-20	.500	8	33	41	4.1	16-0	38	20	1	8	111	11.1
TOTAL FO	R USC	10-9	310/31.0	38-109	.349	25-72	.347	10-20	.500	8	33	41	4.1	16-0	38	20	1	8	111	11.1
TOTA	AL.	53-14	871/16.4	82-247	.332	58-168	.345	25-45	.556	17	71	88	1.7	62-0	72	60	5	28	247	4.7

TRE-VAUGHN MINOTT MY-not

Jr. • Forward • 6-9 • 258 • Montreal, Quebec, Canada // NBA Academy Latin America

CAREER HIGHS		
Single Game Highs		
Statistic	Value	
Points	8	vs Army West Point 12/22/21
Rebounds	6	vs Arkansas 03/02/21, at Clemson 12/18/21
Assists	1	at Mississippi St. 02/01/22, vs Tennessee 02/05/22
Steals	2	at Mississippi St. 02/01/22
Blocks	3	at Clemson 12/18/21
FG Made	4	vs Army West Point 12/22/21
FG Attempts	4	4 times
FT Made	2	vs Allen 12/14/21
FT Attempts	2	4 times

SUPERLATIVES		
	'22-23	Career
Double-figure scoring	-	-
Double-figure rebounding	-	-
Double-double	-	-
2+ blocks	-	1
Team high scoring	-	-
Team high rebounding	-	-
Team high blocks	-	2

includes led, or shared team high



INSTAGRAM: 4_realtv TWITTER: @4_realtv

2022-23 GAME-BY-GAME

				Tota	al	3-Pointers		Free th	rows	- 1	Rebo	und	5							
Opponent	Date	GS	MIN	FG-FGA	PCT	3FG-3FGA	PCT	FT-FTA	PCT	OFF	DEF	TOT	AVG	PF	Α	то	BLK	STL	PTS	AVG
vs Colorado St.	11/17/2022		02:44	0-0	.000	0-0	.000	0-0	.000	0	0	0	0.0	0	0	0	0	0	0	0.0
USC Upstate	11/25/2022		00:41	0-0	.000	0-0	.000	0-0	.000	0	0	0	0.0	1	0	0	0	0	0	0.0
Totals		0	03:25	0-0	.000	0-0	.000	0-0	.000	0	0	0	0.0	1	0	0	0	0	0	0.0

Player	Avera	ges

i luyel r	werages										
Games Played	Minutes/ game	Points/ game	FG Pct			Rebounds/ game	Assists/ game	Turnovers/ game	Assist/Turnover ratio	Steals/ game	Blocks/ game
2	1.7	0.0	0.0	0.0	0.0	0.0	0.0	0.0	0.0	0.0	0.0

PLAYER BIO

2022-23

• Made first appearance of the season vs. Colorado State (Nov. 17)

- Played in 14 games with a pair of starts, averaging 2.0 points and 1.9 rebounds per game
- Shot 81.3 percent from the floor (13-of-16)
- Made six appearances in SEC play scoring four points at Miss. State (Feb. 1) and four points vs. No. 22/20 Tennessee (Feb. 5)
- Had a career-high eight points in blowout win vs. Army (Dec.
- Had six rebounds (tied career high) and three blocks (career high) at Clemson (Dec. 18)

PERSONAL

- Son of Michelle Minott
- Has one sister, Ann-Marie Wright
 His advice to young people is: "Keep working. Your time will come and neveral feel discouraged. Someone is out there watching you and they'll find you in time, just keep working and keep a positive spirit."
- Can play seven instruments: piano, drums, bass guitar, acoustic guitar, trumpet, tenor saxophone and the flute
- Wears jersey number four because it is the number of his birth month of April
- His favorite professional basketball player is LeBron James
- Began playing basketball at age seven
- Chose South Carolina because "I felt it was the perfect fit for the way I play."
- A sport and entertainment management major

				Field G	ioals	3-Poir	nt	F-Thr	ows	I	Rebo	unds	5						Sco	ring
SEASON	TEAM	GP-GS	MIN/AVG	FG-FGA	FG%	3FG-3FGA	3FG%	FT-FTA	FT%	OFF	DEF	тот	AVG	PF-FO	Α	то	BLK	STL	PTS	AVG
2020-21	USC	8-3	73/9.1	10-18	.556	0-0	.000	0-2	.000	8	11	19	2.4	9-0	0	3	4	0	20	2.5
2021-22	USC	14-2	106/7.5	13-16	.813	0-0	.000	2-8	.250	10	17	27	1.9	21-0	2	9	6	4	28	2.0
2022-23	USC	2-0	3/1.7	0-0	.000	0-0	.000	0-0	.000	0	0	0	0.0	1-0	0	0	0	0	0	0.0
TOTA	AL	24-5	182/7.6	23-34	.676	0-0	.000	2-10	.200	18	28	46	1.9	31-0	2	12	10	4	48	2.0

14 ELI SPARKMAN

Fr. • Guard • 6-0 • 153 • Cleveland, Tenn. // Baylor School (Chattanooga, Tenn.)

CAREER HIGHS

Single Game I	lighs	
Statistic	Value	
Points	2	vs Colorado St. 11/17/22
Assists	1	vs South Carolina St. 11/08/22, vs Colorado St. 11/17/22, at George Washington 11/30/22
Steals	1	vs Colorado St. 11/17/22
FG Attempts	1	vs Colorado St. 11/17/22, at George Washington 11/30/22
3FG Attempts	1	vs Colorado St. 11/17/22
FT Made	2	vs Colorado St. 11/17/22
FT Attempts	2	vs Colorado St. 11/17/22

SUPERLATIVES

	'22-23
Double-figure scoring	-
Double-figure rebounding	-
Double-double	-
3+ assists	-
2+ steals	-
Team high scoring	-
Team high assists	-
Team high stelas	-

includes led, or shared team high

SED.

INSTAGRAM: elisparkmann **TWITTER:** @SparkmanEli

2022-23 GAME-BY-GAME

				Tota	al	3-Pointe	ers	Free tl	hrows	- 1	Rebo	und	s							
Opponent	Date	GS	MIN	FG-FGA	PCT	3FG-3FGA	PCT	FT-FTA	PCT	OFF	DEF	тот	AVG	PF	Α	то	BLK	STL	PTS	AVG
South Carolina St.	11/08/2022		03:24	0-0	.000	0-0	.000	0-0	.000	0	0	0	0.0	2	1	1	0	0	0	0.0
vs Colorado St.	11/17/2022		08:05	0-1	.000	0-1	.000	2-2	1.000	0	0	0	0.0	0	1	0	0	1	2	1.0
USC Upstate	11/25/2022		01:48	0-0	.000	0-0	.000	0-0	.000	0	0	0	0.0	0	0	0	0	0	0	0.7
at George Washington	11/30/2022		03:54	0-1	.000	0-0	.000	0-0	.000	0	0	0	0.0	0	1	0	0	0	0	0.5
Totals		0	17:11	0-2	.000	0-1	.000	2-2	1.000	0	0	0	0.0	2	3	1	0	1	2	0.5

Player Averages

,											
Games Played	Minutes/ game	Points/ game	FG Pct	3FG Pct	FT Pct	Rebounds/ game	Assists/ game	Turnovers/ game	Assist/Turnover ratio	Steals/ game	Blocks/ game
4	4.3	0.5	0.0	0.0	100.0	0.0	0.8	0.3	3.0	0.3	0.0

PLAYER BIO

2022-23

- \bullet Made Gamecock debut in 80-77 win vs. SC State (Nov. 8) ; had his first career assist in 3 minutes of action
- Joined the Gamecocks as a walk-on prior to the start of the academic year

PRE-SOUTH CAROLINA

- •Was a three-year starter for the Baylor School
- Member of the D2-AA East All-Region Team
- Led the Red Raiders to a state semifinal appearance and a pair of quarterfinal appearances
- Member of the National Honor Society

Personal

- Son of Jon and Libby Sparkman
- Has an older brother, Ben, who was his high school teammate at the Baylor School
- Born on Jan. 23, 2004
- International business major

				Field G	ioals	3-Poir	nt	F-Th	rows	l	Rebo	unds	5						Scori	ng
SEASON	TEAM	GP-GS	MIN/AVG	FG-FGA	FG%	3FG-3FGA	3FG%	FT-FTA	FT%	OFF	DEF	тот	AVG	PF-FO	A	то	BLK	STL	PTS A	VG
2022-23	USC	4-0	17/4.3	0-2	.000	0-1	.000	2-2	1.000	0	0	0	0.0	2-0	3	1	0	1	2 ().5
TOT	4L	4-0	17/4.3	0-2	.000	0-1	.000	2-2	1.000	0	0	0	0.0	2-0	3	1	0	1	2 0).5

JACOBI WRIGHT

So. • Guard • 6-2 • 188 • Fort Mill, S.C. // Legacy Early College (Greenville, S.C.)

CAREER HIGHS

Single Game H	ighs	
Statistic	Value	
Points	14	vs South Carolina St. 11/08/22
Rebounds	6	vs Georgetown 12/05/21
Assists	6	vs Georgetown 12/05/21
Steals	2	vs Army West Point 12/22/21, at Vanderbilt 01/08/22, at Ole Miss 02/15/22
Blocks	1	vs Florida 01/15/22, vs Davidson 11/18/22
FG Made	5	vs USC Upstate 11/25/22
FG Attempts	12	vs USC Upstate 11/25/22
3FG Made	3	at Coastal Carolina 12/01/21, vs South Carolina St. 11/08/22
3FG Attempts	5	at Coastal Carolina 12/01/21, vs South Carolina St. 11/08/22, vs Western Ky. 12/22/22
FT Made	4	vs Georgia 01/22/22, vs Tennessee 02/05/22
FT Attempts	5	vs Georgetown 12/05/21

SUPERLATIVES		
	'22-23	Career
Double-figure scoring	3	5
Double-figure rebounding	-	-
Double-double	-	-
3+ assists	4	14
2+ steals	-	3
Team high scoring	-	_
Team high rebounding	-	_
Team high assists	3	11

includes led, or shared team high



INSTAGRAM: _jacobi TWITTER: @JacobiWright

2020-21 GAME-BY-GAME

				Tota	al	3-Point	ers	Free th	hrows	1	Rebo	unds	6							
Opponent	Date	GS	MIN	FG-FGA	PCT	3FG-3FGA	PCT	FT-FTA	PCT	OFF	DEF	тот	AVG	PF	Α	то	BLK	STL	PTS	AVG
South Carolina St.	11/08/2022	*	32:06	4-7	.571	3-5	.600	3-4	.750	3	2	5	5.0	1	4	1	0	0	14	14.0
Clemson	11/11/2022		22:32	4-8	.500	2-2	1.000	0-0	.000	1	3	4	4.5	1	2	1	0	0	10	12.0
vs Colorado St.	11/17/2022		26:40	3-8	.375	2-4	.500	0-0	.000	0	0	0	3.0	0	2	0	0	0	8	10.7
vs Davidson	11/18/2022	*	38:33	2-7	.286	0-2	.000	1-1	1.000	0	0	0	2.3	3	2	3	1	1	5	9.3
vs Furman	11/20/2022		24:44	2-4	.500	0-1	.000	3-4	.750	0	2	2	2.2	2	0	1	0	0	7	8.8
USC Upstate	11/25/2022	*	37:47	5-12	.417	0-3	.000	0-1	.000	0	2	2	2.2	2	2	0	0	1	10	9.0
at George Washington	11/30/2022	*	24:55	0-5	.000	0-2	.000	0-0	.000	1	3	4	2.4	0	4	0	0	1	0	7.7
at Georgetown	12/03/2022		31:25	2-3	.667	0-1	.000	2-2	1.000	0	3	3	2.5	4	1	1	0	0	6	7.5
Presbyterian	12/11/2022		23:56	3-5	.600	0-0	.000	0-1	.000	0	0	0	2.2	0	3	0	0	0	6	7.3
at UAB	12/14/2022		19:51	3-7	.429	0-2	.000	0-0	.000	1	1	2	2.2	3	0	2	0	0	6	7.2
vs East Carolina	12/17/2022		30:23	1-5	.200	0-2	.000	0-0	.000	1	0	1	2.1	1	2	1	0	1	2	6.7
Western Ky.	12/22/2022		31:38	1-6	.167	1-5	.200	0-0	.000	0	5	5	2.3	0	3	1	0	0	3	6.4
Totals		4	344:30	30-77	.390	8-29	.276	9-13	.692	7	21	28	2.3	17	25	11	1	4	77	6.4

Player Averages

	Games Played	Minutes/ game	Points/ game	FG Pct	3FG Pct	FT Pct	Rebounds/ game	Assists/ game	Turnovers/ game	Assist/Turnover ratio	Steals/ game	Blocks/ game
ſ	12	28.7	6.4	39.0	27.6	69.2	2.3	2.1	n q	2.3	0.3	0.1

PLAYER BIO

2022-23

- Started and scored 10 points in 38 minutes in victory over USC Upstate (Nov .25)
- Played career high 39 minutes vs. Davidson (Nov. 18)
- Had 10 points and four rebounds off the bench in a 60-58 rivalry game win vs. Clemson (Nov. 11)
- Tallied career-high 14 points in a 80-77 win vs. SC State (Nov. 8); led the team with four assists and also had five rebounds

- Appeared in 31 games making nine starts in first season on campus
- Averaged 3.4 points, 1.8 assists and 1.6 rebounds per game Scored season-high 11 points at Coastal Carolina (Dec. 1) and vs.
- Had eight points, six rebounds and six assists (both season highs) in a 80-67 win vs. Georgetown (Dec. 5)
- Logged four games in SEC play with four assists ; team was 4-0 in those games
- Named to the SEC Community Service Team

PRE-SOUTH CAROLINA

- > A four star prospect according to ESPN.com and the No. 4 prospect in the state
- > Spent junior and senior seasons at Legacy Early College High School
- > Averaged 16.4 points, 3.6 rebounds, 3.7 assists and 1.2 steals per game as a senior; team captain as a senior
- > As a junior, averaged 17.4 points, 3.7 rebounds, 5.3 assists and 1.7 steals per game
- > Spent sophomore season at Fort Mill High School, averaging 25.3 points per game

Personal

- > Son of Chris and Mikisha Wright
- > Has a sister, Kiana
- > His advice to young people is "believe in yourself, or nobody else will, everyone's journey is different."
- > Chose South Carolina because "it feels like home, the family environment. I felt like I fit the system, and I felt like the coaching staff and style fit me. I wanted to play at the highest level in the SEC."
- > Began playing basketball at the age of five
- > Lists Devin Booker as his favorite professional basketball player
- > A sport and entertainment management major

				Field G	ioals	3-Poir	nt	F-Thr	ows	I	Rebo	unds	5						Sco	ring
SEASON	I TEAM	GP-GS	MIN/AVG	FG-FGA	FG%	3FG-3FGA	3FG%	FT-FTA	FT%	OFF	DEF	тот	AVG	PF-FO	Α	то	BLK	STL	PTS	AVG
2021-22	USC	30-9	465/15.5	36-113	.319	11-43	.256	20-28	.714	7	40	47	1.6	36-0	55	38	1	15	103	3.4
2022-23	USC	12-4	345/28.7	30-77	.390	8-29	.276	9-13	.692	7	21	28	2.3	17-0	25	11	1	4	77	6.4
тот	AL	42-13	809/19.3	66-190	.347	19-72	.264	29-41	.707	14	61	75	1.8	53-0	80	49	2	19	180	4.3



2022-23 South Carolina Men's Basketball Combined Team Statistics All games

Page 1/1 as of Dec 23, 2022

Game Records

Record	Overall	Home	Away	Neutral
ALL GAMES	6-6	5-0	1-2	0-4
CONFERENCE	0-0	0-0	0-0	0-0
NON-CONFERENCE	6-6	5-0	1-2	0-4

Score by Periods

ļ	Team	1st	2nd	ОТ	тот
	South Carolina	341	419	9	769
ı	Opponents	414	414	6	834

Team Box Score

Na	Diavar				Tota	ıl	3-Poi	nt	F-Thr	ow		Rebo	unds	,								
NO.	Player	GP-GS	MIN	AVG	FG-FGA	FG%	3FG-3FGA	3FG%	FT-FTA	FT%	OFF	DEF	TOT	AVG	PF	DQ	Α	то	BLK	STL	PTS	AVG
23	JACKSON II, Gregory "GG"	12-12	402:46	33.6	75-180	.417	21-58	.362	28-44	.636	25	64	89	7.4	23	0	8	30	13	10	199	16.6
10	BROWN, Hayden	12-12	376:29	31.4	52-121	.430	10-44	.227	28-41	.683	17	48	65	5.4	39	2	12	28	7	9	142	11.8
5	JOHNSON, Meechie	10-9	310:06	31.0	38-109	.349	25-72	.347	10-20	.500	8	33	41	4.1	16	0	38	20	1	8	111	11.1
2	CARTER, JR., Chico	11-11	344:47	31.3	44-95	.463	26-52	.500	7-13	.538	4	16	20	1.8	16	0	20	17	0	6	121	11.0
1	WRIGHT, Jacobi	12-4	344:30	28.7	30-77	.390	8-29	.276	9-13	.692	7	21	28	2.3	17	0	25	11	1	4	77	6.4
31	BOSMANS-VERDONK, Benjamin	11-11	208:40	19.0	18-41	.439	0-0	.000	9-16	.563	31	20	51	4.6	26	0	17	20	2	7	45	4.1
33	GRAY, Josh	12-0	141:25	11.8	12-21	.571	0-0	.000	7-15	.467	23	26	49	4.1	27	1	5	7	13	1	31	2.6
30	HANKINS-SANFORD, Daniel	8-0	70:48	8.8	5-23	.217	0-3	.000	6-12	.500	14	15	29	3.6	5	0	3	7	1	0	16	2.0
12	DAVIS, Zachary	10-1	118:02	11.8	7-23	.304	1-13	.077	0-1	.000	6	14	20	2.0	7	0	4	6	0	5	15	1.5
21	BENSON, Ja'Von	2-0	09:17	4.6	1-6	.167	1-4	.250	0-0	.000	0	3	3	1.5	1	0	0	0	0	0	3	1.5
44	COOPER JR., Ford	9-0	77:35	8.6	2-12	.167	1-9	.111	2-2	1.000	1	7	8	0.9	7	0	2	1	0	1	7	0.8
14	SPARKMAN, Eli	4-0	17:11	4.3	0-2	.000	0-1	.000	2-2	1.000	0	0	0	0.0	2	0	3	1	0	1	2	0.5
4	MINOTT, Tre-Vaughn	2-0	03:25	1.7	0-0	.000	0-0	.000	0-0	.000	0	0	0	0.0	1	0	0	0	0	0	0	0.0
Tea	ım										19	13	32					8				
Tot	tal	12	2425		284-710	.400	93-285	.326	108-179	.603	155	280	435	36.3	187	3	137	156	38	52	769	64.1
Op	ponents	12	2425		320-690	.464	87-250	.348	107-165	.648	110	290	400	33.3	184	2	171	132	36	82	834	69.5

Team Statistics

	USC	OPF
Scoring	769	834
Points per game	64.1	69.5
Scoring margin	-5.4	-
Field goals-att	284-710	320-690
Field goal pct	.400	.464
3 point fg-att	93-285	87-250
3-point FG pct	.326	.348
3-pt FG made per game	7.8	7.3
Free throws-att	108-179	107-165
Free throw pct	.603	.648
F-Throws made per game	9.0	8.9
Rebounds	435	400
Rebounds per game	36.3	33.3
Rebounding margin	+2.9	-
Assists	137	171
Assists per game	11.4	14.3
Turnovers	156	132
Turnovers per game	13.0	11.0
Turnover margin	-2.0	-
Assist/turnover ratio	0.9	1.3
Steals	52	82
Steals per game	4.3	6.8
Blocks	38	36
Blocks per game	3.2	3.0
Winning streak	1	-
Home win streak	5	-
Attendance	53178	12733
Home games-Avg/Game	5-10636	3-4244
Neutral site-Avg/Game	-	4-3554

Team Results

Date	Opponent		Score	Att.
11/08/2022	South Carolina St.	W	80-77	12012
11/11/2022	Clemson	W	60-58	13380
11/17/2022	vs Colorado St.	L	53-85	5017
11/18/2022	vs Davidson	L	60-69	3459
11/20/2022	vs Furman	L	60-79	1621
11/25/2022	USC Upstate	W	68-53	9347
11/30/2022	at George Washington	L	55-79	2216
12/03/2022	at Georgetown	Wot	74-71	5391
12/11/2022	Presbyterian	W	68-57	9276
12/14/2022	at UAB	L	70-84	5126
12/17/2022	vs East Carolina	L	56-64	4117
12/22/2022	Western Ky.	W	65-58	9163





2022-23 South Carolina Men's Basketball Category Leaders All games

Page 1/3 as of Dec 23, 2022

P			

##	Player	G	Pts	Pts/G
23	Jackson II, Gregory "GG"	12	199	16.6
10	Brown, Hayden	12	142	11.8
2	Carter, Jr., Chico	11	121	11.0
5	Johnson, Meechie	10	111	11.1
1	Wright, Jacobi	12	77	6.4
31	Bosmans-Verdonk, Benjamin	11	45	4.1
33	Gray, Josh	12	31	2.6
30	Hankins-Sanford, Daniel	8	16	2.0
12	Davis, Zachary	10	15	1.5
44	Cooper Jr., Ford	9	7	0.8
21	Benson, Ja'Von	2	3	1.5
14	Sparkman, Eli	4	2	0.5

Field Goal Percentage

	a ooai i ci cciitage			
##	Player	FG	Att	Pct
33	Gray, Josh	12	21	.571
2	Carter, Jr., Chico	44	95	.463
31	Bosmans-Verdonk, Benjamin	18	41	.439
10	Brown, Hayden	52	121	.430
23	Jackson II, Gregory "GG"	75	180	.417
1	Wright, Jacobi	30	77	.390
5	Johnson, Meechie	38	109	.349
12	Davis, Zachary	7	23	.304
30	Hankins-Sanford, Daniel	5	23	.217
21	Benson, Ja'Von	1	6	.167
44	Cooper Jr., Ford	2	12	.167

3-Point FG Percentage

##	Player	3FG	Att	Pct
2	Carter, Jr., Chico	26	52	.500
23	Jackson II, Gregory "GG"	21	58	.362
5	Johnson, Meechie	25	72	.347
1	Wright, Jacobi	8	29	.276
21	Benson, Ja'Von	1	4	.250
10	Brown, Hayden	10	44	.227
44	Cooper Jr., Ford	1	9	.111
12	Davis, Zachary	1	13	.077

Scoring Average

##	Player	G	Pts	Pts/G
23	Jackson II, Gregory "GG"	12	199	16.6
10	Brown, Hayden	12	142	11.8
5	Johnson, Meechie	10	111	11.1
2	Carter, Jr., Chico	11	121	11.0
1	Wright, Jacobi	12	77	6.4
31	Bosmans-Verdonk, Benjamin	11	45	4.1
33	Gray, Josh	12	31	2.6
30	Hankins-Sanford, Daniel	8	16	2.0
12	Davis, Zachary	10	15	1.5
21	Benson, Ja'Von	2	3	1.5
44	Cooper Jr., Ford	9	7	0.8
14	Sparkman, Eli	4	2	0.5

Field Goal Attempts

##	Player	G	Att	Att/G
23	Jackson II, Gregory "GG"	12	180	15.0
10	Brown, Hayden	12	121	10.1
5	Johnson, Meechie	10	109	10.9
2	Carter, Jr., Chico	11	95	8.6
1	Wright, Jacobi	12	77	6.4

Field Goals Made

##	Player	G	Made	Made/G
23	Jackson II, Gregory "GG"	12	75	6.3
10	Brown, Hayden	12	52	4.3
2	Carter, Jr., Chico	11	44	4.0
5	Johnson, Meechie	10	38	3.8
1	Wright, Jacobi	12	30	2.5

3-Point FG Attempts

##	Player	G	Att	Att/G
5	Johnson, Meechie	10	72	7.2
23	Jackson II, Gregory "GG"	12	58	4.8
2	Carter, Jr., Chico	11	52	4.7
10	Brown, Hayden	12	44	3.7
1	Wright, Jacobi	12	29	2.4

3-Point FG Made

##	Player	G	Made	Made/G
2	Carter, Jr., Chico	11	26	2.4
5	Johnson, Meechie	10	25	2.5
23	Jackson II, Gregory "GG"	12	21	1.8
10	Brown, Hayden	12	10	0.8
1	Wright, Jacobi	12	8	0.7





2022-23 South Carolina Men's Basketball Category Leaders All games

Page 2/3 as of Dec 23, 2022

Free Throw Percentage

##	Player	Made	Att	Pct
44	Cooper Jr., Ford	2	2	1.000
14	Sparkman, Eli	2	2	1.000
1	Wright, Jacobi	9	13	.692
10	Brown, Hayden	28	41	.683
23	Jackson II, Gregory "GG"	28	44	.636
31	Bosmans-Verdonk, Benjamin	9	16	.563
2	Carter, Jr., Chico	7	13	.538
5	Johnson, Meechie	10	20	.500
30	Hankins-Sanford, Daniel	6	12	.500
33	Gray, Josh	7	15	.467

Free Throw Attempts

##	Player	G	Att	Att/G
23	Jackson II, Gregory "GG"	12	44	3.7
10	Brown, Hayden	12	41	3.4
5	Johnson, Meechie	10	20	2.0
31	Bosmans-Verdonk, Benjamin	11	16	1.5
33	Gray, Josh	12	15	1.3

Free Throws Made

##	Player	G	Made	Made/G
23	Jackson II, Gregory "GG"	12	28	2.3
10	Brown, Hayden	12	28	2.3
5	Johnson, Meechie	10	10	1.0
1	Wright, Jacobi	12	9	0.8
31	Bosmans-Verdonk, Benjamin	11	9	0.8

Rebounds

##	Player	G	Reb	Reb/G
23	Jackson II, Gregory "GG"	12	89	7.4
10	Brown, Hayden	12	65	5.4
31	Bosmans-Verdonk, Benjamin	11	51	4.6
33	Gray, Josh	12	49	4.1
5	Johnson, Meechie	10	41	4.1

Assists

##	Player	G	Ast	Ast/G
5	Johnson, Meechie	10	38	3.8
1	Wright, Jacobi	12	25	2.1
2	Carter, Jr., Chico	11	20	1.8
31	Bosmans-Verdonk, Benjamin	11	17	1.5
10	Brown, Hayden	12	12	1.0

Rebounds Average

ven	oullus Average			
##	Player	G	Reb	Reb/G
23	Jackson II, Gregory "GG"	12	89	7.4
10	Brown, Hayden	12	65	5.4
31	Bosmans-Verdonk, Benjamin	11	51	4.6
5	Johnson, Meechie	10	41	4.1
33	Gray, Josh	12	49	4.1

Steals

##	Player	G	Stl	StI/G
23	Jackson II, Gregory "GG"	12	10	0.8
10	Brown, Hayden	12	9	0.8
5	Johnson, Meechie	10	8	0.8
31	Bosmans-Verdonk, Benjamin	11	7	0.6
2	Carter, Jr., Chico	11	6	0.5

Offensive Rebounds

##	Player	G	OReb	OReb/G
31	Bosmans-Verdonk, Benjamin	11	31	2.8
23	Jackson II, Gregory "GG"	12	25	2.1
33	Gray, Josh	12	23	1.9
10	Brown, Hayden	12	17	1.4
30	Hankins-Sanford, Daniel	8	14	1.8

Blocked Shots

D.00	nocked Shots				
##	Player	G	Blk	Blk/G	
23	Jackson II, Gregory "GG"	12	13	1.1	
33	Gray, Josh	12	13	1.1	
10	Brown, Hayden	12	7	0.6	
31	Bosmans-Verdonk, Benjamin	11	2	0.2	
5	Johnson, Meechie	10	1	0.1	

Defensive Rebounds

	Detensive Repounds				
##	Player	G	DReb	DReb/G	
23	Jackson II, Gregory "GG"	12	64	5.3	
10	Brown, Hayden	12	48	4.0	
5	Johnson, Meechie	10	33	3.3	
33	Gray, Josh	12	26	2.2	
1	Wright Jacobi	12	21	1 8	

Minutes

##	Player	G	Min	Min/G
23	Jackson II, Gregory "GG"	12	403	33:34
10	Brown, Hayden	12	376	31:22
2	Carter, Jr., Chico	11	345	31:21
1	Wright, Jacobi	12	345	28:43
5	Johnson, Meechie	10	310	31:01

Fouls

##	Player	G	PF	PF/G
10	Brown, Hayden	12	39	3.3
33	Gray, Josh	12	27	2.3
31	Bosmans-Verdonk, Benjamin	11	26	2.4
23	Jackson II, Gregory "GG"	12	23	1.9
1	Wright, Jacobi	12	17	1.4

Turnovers

##	Player	G	TO	TO/G
23	Jackson II, Gregory "GG"	12	30	2.5
10	Brown, Hayden	12	28	2.3
5	Johnson, Meechie	10	20	2.0
31	Bosmans-Verdonk, Benjamin	11	20	1.8
2	Carter, Jr., Chico	11	17	1.5





2022-23 South Carolina Men's Basketball Category Leaders All games

Page 3/3 **as of Dec 23, 2022**

Foul Outs

##	Player	G	FO
10	Brown, Hayden	12	2
33	Gray, Josh	12	1





Page 1/4 as of Dec 23, 2022

South Carolina - Game Highs

South Carolina - Game Highs			
POINTS	80		South Carolina St. (11/08/2022)
	74		at Georgetown (12/03/2022)
	70		at UAB (12/14/2022)
	68		Presbyterian (12/11/2022)
	68		USC Upstate (11/25/2022)
FIELD GOALS MADE	28		at Georgetown (12/03/2022)
	28		USC Upstate (11/25/2022)
FIELD GOAL ATTEMPTS	65		at George Washington (11/30/2022)
	64		Western Ky. (12/22/2022)
	64		Clemson (11/11/2022)
FIELD GOAL PERCENTAGE	.491	(27-55)	Presbyterian (12/11/2022)
	.475	(28-59)	USC Upstate (11/25/2022)
3 PT FG MADE	10		at UAB (12/14/2022)
	10		at Georgetown (12/03/2022)
	10		Clemson (11/11/2022)
3 PT FG ATTEMPTS	31		at Georgetown (12/03/2022)
	28		Western Ky. (12/22/2022)
3 PT FG PERCENTAGE	.400	(10-25)	at UAB (12/14/2022)
	.385	(10-26)	·
FREE THROWS MADE	21		South Carolina St. (11/08/2022)
	12		Western Ky. (12/22/2022)
FREE THROW ATTEMPTS	32		South Carolina St. (11/08/2022)
	25		Western Ky. (12/22/2022)
FREE THROW PERCENTAGE	.778	(7-9)	vs Colorado St. (N) (11/17/2022)
	.727	(8-11)	USC Upstate (11/25/2022)
REBOUNDS	51		Western Ky. (12/22/2022)
	50		Clemson (11/11/2022)
ASSISTS	18		at Georgetown (12/03/2022)
	15		at UAB (12/14/2022)
STEALS	8		vs Davidson (N) (11/18/2022)
	6		Clemson (11/11/2022)
BLOCKED SHOTS	7		vs Davidson (N) (11/18/2022)
	5		South Carolina St. (11/08/2022)
TURNOVERS	19		Clemson (11/11/2022)
	17		vs Furman (N) (11/20/2022)
FOULS	22		Western Ky. (12/22/2022)
	19		at Georgetown (12/03/2022)
	19		vs Colorado St. (N) (11/17/2022)





Page 2/4 as of Dec 23, 2022

Opponent - Game Highs

30	Opponent - Game Highs			
Top	POINTS	85		vs Colorado St. (N) (11/17/2022)
79		84		at UAB (12/14/2022)
FIELD GOALS MADE 35		79		at George Washington (11/30/2022)
FIELD GOALS MADE		79		vs Furman (N) (11/20/2022)
A		77		South Carolina St. (11/08/2022)
A George Washington (11/30/2022) vs Furman (N) (11/20/2022) vs Furma	FIELD GOALS MADE	35		vs Colorado St. (N) (11/17/2022)
September Sept		30		at UAB (12/14/2022)
FIELD GOAL ATTEMPTS		30		at George Washington (11/30/2022)
Second S		30		vs Furman (N) (11/20/2022)
Section Sect	FIELD GOAL ATTEMPTS	67		at UAB (12/14/2022)
S.522 (24-46) Presbyterian (12/11/2022) 3 PT FG MADE 12 at George Washington (11/30/2022) vs Furman (N) (11/20/2022) at George Washington (11/30/2022) vs Furman (N) (11/20/2022) at George Washington (11/30/2022) vs Furman (N) (11/20/2022) vs Furman (N) (1		65		at Georgetown (12/03/2022)
3 PT FG MADE	FIELD GOAL PERCENTAGE	.583	(35-60)	vs Colorado St. (N) (11/17/2022)
12		.522	(24-46)	Presbyterian (12/11/2022)
3 PT FG ATTEMPTS 27 27 27 27 27 27 28 27 27	3 PT FG MADE	12		at George Washington (11/30/2022)
27 vs Furman (N) (11/20/2022) 3 PT FG PERCENTAGE		12		vs Furman (N) (11/20/2022)
3 PT FG PERCENTAGE	3 PT FG ATTEMPTS	27		at George Washington (11/30/2022)
A44 (12-27) vs Furman (N) (11/20/2022)		27		vs Furman (N) (11/20/2022)
The transmission of tran	3 PT FG PERCENTAGE	.444	(12-27)	at George Washington (11/30/2022)
15 Western Ky. (12/22/2022) FREE THROW ATTEMPTS 25 Western Ky. (12/22/2022) 75 76 76 76 76 76 76 76		.444	(12-27)	vs Furman (N) (11/20/2022)
Section Sect	FREE THROWS MADE	16		at UAB (12/14/2022)
20		15		Western Ky. (12/22/2022)
The color of the	FREE THROW ATTEMPTS	25		Western Ky. (12/22/2022)
S89 (8-9) vs Davidson (N) (11/18/2022)		20		vs East Carolina (N) (12/17/2022)
REBOUNDS 41 at UAB (12/14/2022) 40 at George Washington (11/30/2022) 40 vs Colorado St. (N) (11/17/2022) 40 vs Furman (N) (11/20/2022) 40 vs Furman (N) (11/20/2022) 41 at George Washington (11/30/2022) 42 vs Furman (N) (11/20/2022) 43 at Georgetown (12/03/2022) 44 vs East Carolina (N) (12/17/2022) 45 vs Furman (N) (11/20/2022) 46 Vestern Ky. (12/22/2022) 47 South Carolina St. (11/08/2022) 48 TURNOVERS 49 Vs Davidson (N) (11/18/2022) 40 Vs Davidson (N) (11/18/2022) 41 Clemson (11/11/2022) 42 South Carolina St. (11/08/2022)	FREE THROW PERCENTAGE	.941	(16-17)	at UAB (12/14/2022)
## do		.889	(8-9)	vs Davidson (N) (11/18/2022)
ASSISTS 22 vs Furman (N) (11/20/2022) at George Washington (11/30/2022) at George Washington (11/30/2022) seast Carolina (N) (12/17/2022) vs East Carolina (N) (12/17/2022) vs Furman (N) (11/20/2022) ys Furman (N) (11/20/2022) Clemson (11/11/2022) Clemson (11/11/2022) Clemson (11/11/2022) Clemson (11/11/2022) Clemson (N) (12/22/2022) Clemson (N) (11/18/2022) Clemson (11/11/2022) Clemson (11/11/2022) Clemson (11/11/2022) Clemson (11/11/2022) FOULS South Carolina St. (11/08/2022) South Carolina St. (11/08/2022) Clemson (11/11/2022) Clemson (11/11/2022)	REBOUNDS	41		at UAB (12/14/2022)
ASSISTS 22		40		at George Washington (11/30/2022)
STEALS 13 at George Washington (11/30/2022) 9 vs East Carolina (N) (12/17/2022) 9 vs Furman (N) (11/20/2022) 10 Clemson (11/11/2022) 11 Western Ky. (12/22/2022) 12 South Carolina St. (11/08/2022) 13 USC Upstate (11/25/2022) 13 vs Davidson (N) (11/18/2022) 13 Clemson (11/11/2022) FOULS 24		40		vs Colorado St. (N) (11/17/2022)
STEALS 13 at Georgetown (12/03/2022) 9 vs East Carolina (N) (12/17/2022) 9 vs Furman (N) (11/20/2022) Clemson (11/11/2022) Clemson (11/11/2022) BLOCKED SHOTS 6 Western Ky. (12/22/2022) South Carolina St. (11/08/2022) South Carolina St. (11/08/2022) TURNOVERS 13 USC Upstate (11/25/2022) 13 vs Davidson (N) (11/18/2022) Clemson (11/11/2022) Clemson (11/11/2022) FOULS 24 South Carolina St. (11/08/2022)	ASSISTS	22		vs Furman (N) (11/20/2022)
9 vs East Carolina (N) (12/17/2022) 9 vs Furman (N) (11/20/2022) Clemson (11/11/2022) BLOCKED SHOTS 6 Western Ky. (12/22/2022) South Carolina St. (11/08/2022) TURNOVERS 13 USC Upstate (11/25/2022) vs Davidson (N) (11/18/2022) Clemson (11/11/2022) FOULS 5 Outh Carolina St. (11/08/2022) South Carolina St. (11/08/2022)		21		at George Washington (11/30/2022)
9 vs Furman (N) (11/20/2022) Clemson (11/11/2022) BLOCKED SHOTS 6 Western Ky. (12/22/2022) South Carolina St. (11/08/2022) TURNOVERS 13 USC Upstate (11/25/2022) vs Davidson (N) (11/18/2022) Clemson (11/11/2022) FOULS 24 South Carolina St. (11/08/2022)	STEALS	13		at Georgetown (12/03/2022)
9 Clemson (11/11/2022) BLOCKED SHOTS		9		vs East Carolina (N) (12/17/2022)
BLOCKED SHOTS 6 Western Ky. (12/22/2022) 6 South Carolina St. (11/08/2022) TURNOVERS 13 USC Upstate (11/25/2022) 13 vs Davidson (N) (11/18/2022) Clemson (11/11/2022) Clemson (11/11/2022) FOULS 24 South Carolina St. (11/08/2022)		9		vs Furman (N) (11/20/2022)
TURNOVERS 13 USC Upstate (11/25/2022) 13 vs Davidson (N) (11/18/2022) 13 Clemson (11/11/2022) FOULS 24 South Carolina St. (11/08/2022)		9		Clemson (11/11/2022)
TURNOVERS 13 USC Upstate (11/25/2022) 13 vs Davidson (N) (11/18/2022) 13 Clemson (11/11/2022) FOULS 24 South Carolina St. (11/08/2022)	BLOCKED SHOTS	6		Western Ky. (12/22/2022)
13 vs Davidson (N) (11/18/2022) 13 Clemson (11/11/2022) FOULS 24 South Carolina St. (11/08/2022)		6		South Carolina St. (11/08/2022)
13 Clemson (11/11/2022) FOULS 24 South Carolina St. (11/08/2022)	TURNOVERS	13		USC Upstate (11/25/2022)
FOULS 24 South Carolina St. (11/08/2022)		13		vs Davidson (N) (11/18/2022)
		13		Clemson (11/11/2022)
18 Western Ky. (12/22/2022)	FOULS	24		South Carolina St. (11/08/2022)
		18		Western Ky. (12/22/2022)





Page 3/4 as of Dec 23, 2022

South Carolina - Game Lows

South Carollia - Galile Lows			
POINTS	53		vs Colorado St. (N) (11/17/2022)
	55		at George Washington (11/30/2022)
	56		vs East Carolina (N) (12/17/2022)
	60		vs Furman (N) (11/20/2022)
	60		vs Davidson (N) (11/18/2022)
	60		Clemson (11/11/2022)
FIELD GOALS MADE	19		vs Colorado St. (N) (11/17/2022)
	21		vs East Carolina (N) (12/17/2022)
	21		at George Washington (11/30/2022)
FIELD GOAL ATTEMPTS	49		vs Furman (N) (11/20/2022)
	55		vs East Carolina (N) (12/17/2022)
	55		Presbyterian (12/11/2022)
FIELD GOAL PERCENTAGE	.311	(19-61)	vs Colorado St. (N) (11/17/2022)
	.323	(21-65)	at George Washington (11/30/2022)
3 PT FG MADE	4		USC Upstate (11/25/2022)
	6		vs East Carolina (N) (12/17/2022)
	6		vs Davidson (N) (11/18/2022)
3 PT FG ATTEMPTS	18		USC Upstate (11/25/2022)
	18		vs Davidson (N) (11/18/2022)
3 PT FG PERCENTAGE	.222	(4-18)	USC Upstate (11/25/2022)
	.250	(6-24)	vs East Carolina (N) (12/17/2022)
FREE THROWS MADE	5		at George Washington (11/30/2022)
	6		Presbyterian (12/11/2022)
	6		Clemson (11/11/2022)
FREE THROW ATTEMPTS	9		at George Washington (11/30/2022)
	9		vs Colorado St. (N) (11/17/2022)
FREE THROW PERCENTAGE	.462	(6-13)	Clemson (11/11/2022)
	.480	(12-25)	Western Ky. (12/22/2022)
REBOUNDS	24		vs Furman (N) (11/20/2022)
	25		Presbyterian (12/11/2022)
ASSISTS	6		vs East Carolina (N) (12/17/2022)
	7		vs Davidson (N) (11/18/2022)
STEALS	2		Western Ky. (12/22/2022)
	3		at Georgetown (12/03/2022)
	3		vs Furman (N) (11/20/2022)
	3		vs Colorado St. (N) (11/17/2022)
	3		South Carolina St. (11/08/2022)
BLOCKED SHOTS	0		at Georgetown (12/03/2022)
	1		vs East Carolina (N) (12/17/2022)
TURNOVERS	6		Presbyterian (12/11/2022)
	8		USC Upstate (11/25/2022)
FOULS	9		Presbyterian (12/11/2022)
	10		vs Furman (N) (11/20/2022)





Page 4/4 as of Dec 23, 2022

Opponent - Game Lows

Opponent - Game Lows			
POINTS	53		USC Upstate (11/25/2022)
	57		Presbyterian (12/11/2022)
	58		Western Ky. (12/22/2022)
	58		Clemson (11/11/2022)
	64		vs East Carolina (N) (12/17/2022)
FIELD GOALS MADE	20		Western Ky. (12/22/2022)
	22		vs East Carolina (N) (12/17/2022)
FIELD GOAL ATTEMPTS	44		vs East Carolina (N) (12/17/2022)
	46		Presbyterian (12/11/2022)
FIELD GOAL PERCENTAGE	.364	(20-55)	Western Ky. (12/22/2022)
	.377	(23-61)	Clemson (11/11/2022)
3 PT FG MADE	2		USC Upstate (11/25/2022)
	3		Western Ky. (12/22/2022)
	3		at Georgetown (12/03/2022)
3 PT FG ATTEMPTS	12		USC Upstate (11/25/2022)
	13		Presbyterian (12/11/2022)
3 PT FG PERCENTAGE	.136	(3-22)	Western Ky. (12/22/2022)
	.167	(3-18)	at Georgetown (12/03/2022)
	.167	(2-12)	USC Upstate (11/25/2022)
FREE THROWS MADE	3		USC Upstate (11/25/2022)
	4		Presbyterian (12/11/2022)
FREE THROW ATTEMPTS	7		Presbyterian (12/11/2022)
	9		USC Upstate (11/25/2022)
	9		vs Furman (N) (11/20/2022)
	9		vs Davidson (N) (11/18/2022)
	9		Clemson (11/11/2022)
FREE THROW PERCENTAGE	.333	(3-9)	USC Upstate (11/25/2022)
	.550	(11-20)	vs East Carolina (N) (12/17/2022)
REBOUNDS	25		Presbyterian (12/11/2022)
	28		vs East Carolina (N) (12/17/2022)
	28		USC Upstate (11/25/2022)
ASSISTS	4		Western Ky. (12/22/2022)
	8		USC Upstate (11/25/2022)
STEALS	3		Presbyterian (12/11/2022)
	3		USC Upstate (11/25/2022)
BLOCKED SHOTS	1		vs East Carolina (N) (12/17/2022)
	1		vs Davidson (N) (11/18/2022)
TURNOVERS	8		Western Ky. (12/22/2022)
	8		vs Colorado St. (N) (11/17/2022)
FOULS	11		at George Washington (11/30/2022)
	13		at UAB (12/14/2022)
	13		Presbyterian (12/11/2022)
	13		USC Upstate (11/25/2022)





Page 1/2 as of Dec 23, 2022

South Carolina - Individual Game Highs

South Carolina - Individual Game Highs			
POINTS	26		Chico Carter, Jr. vs Davidson (N) (11/18/2022)
	25		Meechie Johnson vs Western Ky. (12/22/2022)
	22		Gregory "GG" Jackson II at Georgetown (12/03/2022)
	22		Gregory "GG" Jackson II vs USC Upstate (11/25/2022)
	21		Hayden Brown vs South Carolina St. (11/08/2022)
FIELD GOALS MADE	9		Gregory "GG" Jackson II at Georgetown (12/03/2022)
	9		Chico Carter, Jr. vs Davidson (N) (11/18/2022)
FIELD GOAL ATTEMPTS	19		Gregory "GG" Jackson II at Georgetown (12/03/2022)
	18		Gregory "GG" Jackson II vs Colorado St. (N) (11/17/2022)
FIELD GOAL PERCENTAGE (min 5 made)	.667	(6-9)	Hayden Brown vs USC Upstate (11/25/2022)
	.667	(6-9)	Chico Carter, Jr. vs Clemson (11/11/2022)
3 PT FG MADE	6		Meechie Johnson vs Western Ky. (12/22/2022)
	6		Chico Carter, Jr. vs Davidson (N) (11/18/2022)
3 PT FG ATTEMPTS	11		Meechie Johnson vs Western Ky. (12/22/2022)
	10		Meechie Johnson at Georgetown (12/03/2022)
3 PT FG PERCENTAGE (min 2 made)	1.000	(4-4)	Chico Carter, Jr. at UAB (12/14/2022)
	1.000	(2-2)	Jacobi Wright vs Clemson (11/11/2022)
	1.000	(2-2)	Gregory "GG" Jackson II vs South Carolina St. (11/08/2022)
FREE THROWS MADE	9		Hayden Brown vs South Carolina St. (11/08/2022)
	5		Hayden Brown vs Western Ky. (12/22/2022)
FREE THROW ATTEMPTS	12		Hayden Brown vs South Carolina St. (11/08/2022)
	9		Hayden Brown vs Western Ky. (12/22/2022)
FREE THROW PERCENTAGE (min 3 made)	1.000	(4-4)	Hayden Brown vs Davidson (N) (11/18/2022)
	1.000	(3-3)	Hayden Brown vs East Carolina (N) (12/17/2022)
	1.000	(3-3)	Hayden Brown vs USC Upstate (11/25/2022)
	1.000	(3-3)	Daniel Hankins-Sanford vs South Carolina St. (11/08/2022)
REBOUNDS	16		Gregory "GG" Jackson II vs Western Ky. (12/22/2022)
	10		Josh Gray vs Clemson (11/11/2022)
	10		Gregory "GG" Jackson II vs South Carolina St. (11/08/2022)
ASSISTS	8		Meechie Johnson at Georgetown (12/03/2022)
	7		Meechie Johnson at UAB (12/14/2022)
STEALS	3		Meechie Johnson at UAB (12/14/2022)
	3		Gregory "GG" Jackson II vs Davidson (N) (11/18/2022)
BLOCKED SHOTS	3		Gregory "GG" Jackson II at George Washington (11/30/2022)
	3		Hayden Brown vs Davidson (N) (11/18/2022)
	3		Josh Gray vs Clemson (11/11/2022)
TURNOVERS	7		Benjamin Bosmans-Verdonk vs Clemson (11/11/2022)
	5		Gregory "GG" Jackson II at UAB (12/14/2022)
	5		Hayden Brown at George Washington (11/30/2022)
	5		Gregory "GG" Jackson II vs Furman (N) (11/20/2022)
FOULS	5		Hayden Brown at Georgetown (12/03/2022)
	5		Hayden Brown vs USC Upstate (11/25/2022)
	5		Josh Gray vs South Carolina St. (11/08/2022)
			·





Page 2/2 as of Dec 23, 2022

Opponent - Individual Game Highs

Opponent - Individual Game Highs			
POINTS	28		Dayvion McKnight vs Western Ky. (12/22/2022)
	25		KJ Buffen at UAB (12/14/2022)
	24		James Bishop at George Washington (11/30/2022)
	24		James Moors vs Colorado St. (N) (11/17/2022)
	23		Jay Heath at Georgetown (12/03/2022)
FIELD GOALS MADE	10		Dayvion McKnight vs Western Ky. (12/22/2022)
	10		KJ Buffen at UAB (12/14/2022)
	10		James Moors vs Colorado St. (N) (11/17/2022)
FIELD GOAL ATTEMPTS	19		James Bishop at George Washington (11/30/2022)
	18		Primo Spears at Georgetown (12/03/2022)
FIELD GOAL PERCENTAGE (min 5 made)	.833	(10-12)	
,	.833	(5-6)	Patrick Cartier vs Colorado St. (N) (11/17/2022)
3 PT FG MADE	5	(/	Jordan Walker at UAB (12/14/2022)
	5		James Bishop at George Washington (11/30/2022)
3 PT FG ATTEMPTS	12		Jordan Walker at UAB (12/14/2022)
	9		Jay Heath at Georgetown (12/03/2022)
	9		Brendan Adams at George Washington (11/30/2022)
	9		Foster Loyer vs Davidson (N) (11/18/2022)
	9		Rakeim Gary vs South Carolina St. (11/08/2022)
3 PT FG PERCENTAGE (min 2 made)	1.000	(2-2)	James Moors vs Colorado St. (N) (11/17/2022)
3111 GT ERCENTAGE (IIIII 2 IIIdde)	.750	(3-4)	Garrett Hien vs Furman (N) (11/20/2022)
FREE THROWS MADE	8	(3 1)	Dayvion McKnight vs Western Ky. (12/22/2022)
TREE TIMOWS PIADE	6		Jay Heath at Georgetown (12/03/2022)
	6		Lesown Hallums vs South Carolina St. (11/08/2022)
FREE THROW ATTEMPTS	10		Dayvion McKnight vs Western Ky. (12/22/2022)
TREE THROW ATTEMPTS	9		Jamarion Sharp vs Western Ky. (12/22/2022)
FREE THROW PERCENTAGE (min 3 made)	1.000	(6-6)	Jay Heath at Georgetown (12/03/2022)
FREE THROW PERCENTAGE (IIIII 3 IIIade)	1.000	(5-5)	Jordan Walker at UAB (12/14/2022)
	1.000	(4-4)	KJ Buffen at UAB (12/14/2022)
	1.000	(4-4)	Foster Loyer vs Davidson (N) (11/18/2022)
	1.000	(3-3)	Eric Gaines at UAB (12/14/2022)
	1.000	(3-3)	James Bishop at George Washington (11/30/2022)
REBOUNDS	9	(3-3)	Qudus Wahab at Georgetown (12/03/2022)
REBOUNDS	9		Trae Broadnax vs USC Upstate (11/25/2022)
	9		James Moors vs Colorado St. (N) (11/17/2022)
ASSISTS	8		James Bishop at George Washington (11/30/2022)
M331313	8		Mike Bothwell vs Furman (N) (11/20/2022)
STEALS	4		-
STEALS	3		Ezra Ausar vs East Carolina (N) (12/17/2022) Dayvion McKnight vs Western Ky. (12/22/2022)
	3		RJ Felton vs East Carolina (N) (12/17/2022)
			Primo Spears at Georgetown (12/03/2022)
	3		Brandon Murray at Georgetown (12/03/2022)
BLOCKED SHOTS	3		Jamarion Sharp vs Western Ky. (12/22/2022)
BLUCKED SHUTS	3		Trey Jemison at UAB (12/14/2022)
TURNOVERS	6		+
IUNNUVERS	1		Trae Broadnax vs USC Upstate (11/25/2022)
	4		Javon Small vs East Carolina (N) (12/17/2022)
	4		Brendan Adams at George Washington (11/30/2022)
	4		James Bishop at George Washington (11/30/2022)
			Garrett Hien vs Furman (N) (11/20/2022)
	4		L L CL E (AL) (44 (00 (0000))
	4		Jalen Slawson vs Furman (N) (11/20/2022)
	4 4		Foster Loyer vs Davidson (N) (11/18/2022)
FOULS	4		

