

Ole Miss at South Carolina | Tue., Jan. 17 | 5:30 PM CT | SEC Network | Colonial Life Arena (18,000)

🌐 OleMissSports.com | 🌐 OleMissGameday.com | 🎔 @OleMissMBB | 🔞 OleMissMBB | 👫 OleMissMBB

2022-23 SCHEDULE

	2022-23 301	IEDULE	
DATE	OPPONENT	TV T	IME/RESULT
Nov. 1	WEST GEORGIA (Ex.)	None	W, 91-62
Nov. 7	ALCORN STATE	SECN+	W, 73-58
Nov. 11	FLORIDA ATLANTIC	SECN+	W, 80-67
Nov. 15	CHATTANOOGA	SECN+	W, 70-58
<u>Nov. 18</u>	UT MARTIN	SECN+	W, 72-68
Nov. 24	vs. Stanford @	ESPNU	W, 72-68
Nov. 25	vs. Siena @	ESPN2	W, 74-62
<u>Nov. 27</u>	vs. Oklahoma @	ESPN	L, 55-59
Dec. 3	at Memphis	ESPN2	L, 57-68
Dec. 10	VALPARAISO	SEC Network	W, 98-61
Dec. 14	UCF	SECN+	L, 61-72
Dec. 17	TEMPLE	SEC Network	W, 63-55
Dec. 20	NORTH ALABAMA	SECN+	L, 65-66
Dec. 28	#7 TENNESSEE *	SEC Network	L, 59-63
Jan. 3	at #7 Alabama *	SEC Network	L, 62-84
Jan. 7	at Mississippi State *	CBS	L, 54-64
Jan. 10	AUBURN *	ESPNU	L, 73-82
Jan. 14	GEORGIA *	SEC Network	L, 58-62
Jan. 17	at South Carolina *	SEC Network	5:30 PM
Jan. 21	at Arkansas *	ESPN2	11 AM
Jan. 24	MISSOURI *	SEC Network	6 PM
Jan. 28	at Oklahoma State %	ESPN2	7 PM
Jan. 31	KENTUCKY *	ESPN/ESPN2	8 PM
Feb. 4	at Vanderbilt *	SEC Network	12 PM
Feb. 7	at Georgia *	SEC Network	6 PM
Feb. 11	South Carolina *	SEC Network	12 PM
Feb. 15	at Florida *	SEC Network	5:30 PM
Feb. 18	MISSISSIPPI STATE *	SEC Network	2:30 PM
Feb. 22	at Auburn *	SEC Network	8 PM
Feb. 25	LSU *	SEC Network	7:30 PM
Feb. 28	TEXAS A&M *	ESPN/2/U	8 PM
March 4	at Missouri *	SEC Network	2:30 PM
March 8-	12 - SEC Tournament (Na	shville, Tenn.)	^

ALL TIMES CENTRAL

* SEC contest

@ ESPN Events Invitational (Orlando, Fla.)

% SEC/Big 12 Challenge

^ SEC Tournament (Nashville, Tenn.)



OLE MISS REBELS 8-9, 0-5 SEC Head Coach: Kermit Davis Career: 541-333 (28th Yes

Head Coach: Kermit Davis Career: 541-333 (28th Year) at Ole Miss: 72-70 (5th Year)

VS.



SOUTH CAROLINA GAMECOCKS

8-9, 1-2 SEC Head Coach: Lamont Paris Career: 95-81 (6th Year) at SC: 8-9 (1st Year)

ON THE AIR SEC NETWORK Play-by-Play: Mike Morgan

Play-by-Play: Mike Morgan Analyst: Daymeon Fishback Sideline: None



OLE MISS LEARFIELD Radio: Ole Miss Network Online: OleMissSports.com Play-by-Play: David Kellum Analyst: Marc Dukes

SIRIUSXM

(((SiriusXM))) SiriusXM 380 SiriusXM App 970

The programs first met in Dec. of 1960, when South Carolina defeated Ole Miss 85-79. After joining the SEC in 1991, the two began regularly meeting with the Rebels defeating the Gamecocks 76-61 in Feb. of 1992.
--

STARTING FIVE

The Rebels have taken on some of the fiercest competition in all of college basketball, with the sixth-highest strength of schedule and a combined opponent record of 182-99.



Junior **Matthew Murrell** leads the conference with an 89.7% clip from the free throw line, and ranks ninth in points per game (15.1).



Logtown, Ga. • Upson Lee • Georgia

Senior transfer **Myles Burns** is fourth in the SEC in SPG (2.2) and seventh in offensive RPG (2.3). Combined with his NAIA stats, his 395 career steals would lead all active players across all divisions, and his 1,177 career rebounds would rank third.

Senior transfers **Theo Akwuba** and **Jayveous McKinnis** are the only two active teammates in college basketball who each have 200 career blocks (253 for McKinnis, 206 for Akwuba).

PROJECTED STARTERS

Cost Titles	1 AMAREE ABRAM Guard • 6-4 • 190 • Freshman Dallas, Texas • Faith Family Academy	PTS 8.2	REB 2.1	AST 2.0	STL 0.6	FG% .442	FT% .833
	4 JAEMYN BRAKEFIELD Forward • 6-8 • 220 • Junior Jackson, Miss. • Huntington Prep • Duke	PTS 9.0	REB 5.3	AST 1.1	STL 0.5	FG% .528	FT% .625
	10 THEO AKWUBA Forward + G-11 + 225 + Senior Montgomery, Ala. + Brewbaker Tech + Louisiana	PTS 3.2	REB 2.9	AST 0.3	STL 0.2	FG% .478	FT% .526
Okatika	11 Guard • 6-4 • 200 • Junior Memphis, Tenn. • IMG Academy	PTS 15.1	REB 3.4	Ast 2.6	STL 1.5	FG% .386	FT% .897
	14 TYE FAGAN Guard • 6-3 • 198 • Senior	PTS 2.4	REB 0.8	AST 0.3	STL 0.3	FG% .414	FT% .750

QUICK FACTS

Name Ole Miss (T	
Nickname	
Location	
Founded	November 6, 1848
Enrollment	22,967
School Colors	Cardinal Red and Navy Blue
Chancellor	
Faculty Representative	Dr. Ron Rychlak
Athletics Director	Keith Carter
Conference	Southeastern (SEC)
Stadium	
Capacity	
Head Coach	
Record at Ole Miss	
Career Record	
2021-22 Record	
SEC Record/Finish	4-14/13th
Postseason	None
Letterwinners Returning/Lost	6/8
Starters Returning/Lost	2/3
All-Time Record	
	()

MEDIA SERVICES

CREDENTIALS

Please contact the Athletics Communications office for game credentials. Requests for credentials should be emailed to maswartz@olemiss.edu, and will be limited to working members of the media. Credentials will be held at Will Call located at the media entrance on the Hill Drive side of The Pavilion at Ole Miss. Seating priority will be given to the media that cover Ole $\ensuremath{\mathsf{Miss}}$ basketball on a regular basis. Credentials are non-transferable and unauthorized use is strictly prohibited. Priority will be given to media representatives that cover Ole Miss Basketball on a regular basis. Credentials will be held at the will call table located at the media entrance (parking level 1) connected to the parking garage, southwest corner of The Pavilion at Ole Miss). Media will call will open one hour prior to tipoff.

INTERVIEW POLICY

All interview requests - coaches and players - MUST be coordinated through Mike Swartz in the Athletics Communications office. During the week, head coach Kermit Davis and Rebel student-athletes can be made available for interview before or after practice unless arranged otherwise. There will be no gameday player interviews until after the game.

POSTGAME INTERVIEWS

Coach Davis will be brought into the media room approximately 10 minutes after the game, and will be followed by select student-athletes. Visiting coach and player interviews will be coordinated through the visiting team's media relations contact

MEDIA TIMEOUTS

Media timeouts (2:15) will occur in the following manner: - The first deadball AT or UNDER 16:00, 12:00, 8:00 and 4:00 of each half: OR, if a timeout or officials' review is called within 30 seconds of those times - First called timeout of the second half becomes a media timeout

- If there is a free throw situation, shots will be taken following the timeout per NCAA regulations

Each team will have one full timeout (60 seconds) and three 30-second timeouts to call. The first called timeout of the SECOND HALF will be a media (full; 2:15) timeout. Three timeouts can be carried over to the second half, and each team receives one 30-second timeout for each extra period, in addition to any unused second half timeouts.

WORKING PRESS AREA

Credentialed media have a reserved seat in the media seating area, which is located in the southwest corner of SJB Pavilion on the concourse level.

The media workroom offers media a place to gather materials provided by the Ole Miss Athletics Communications staff, write and submit stories, transmit photographs and participate in postgame press conferences. The workroom is located in the southwest corner of the floor level through the visiting team tunnel.

PARKING

Media parking for men's basketball is located in the garage or at the Ole Miss Track Complex. Visit OleMissGameday.com for a map and more information. Media members should request parking in advance. Media members that attend practices, press conferences and other on-campus events during the week should make arrangements with campus parking by visiting olemiss. edu/parking/media.html.

NUMERICAL ROSTER

#	NAME	POS.	HTWT.	YREXP.	HOMETOWN / PREVIOUS SCHOOL
00	Jayveous McKinnis	F	6-7-225	SrTR	Pearl, Miss. / Jackson State
1	Amaree Abram	G	6-4-190	FrHS	Port Arthur, Texas / Southern California Academy
2	TJ Caldwell	G	6-4-190	FrHS	Dallas, Texas / Faith Family Academy
3	Myles Burns	F	6-6-210	SrTR	Houston, Texas / Loyola New Orleans
4	Jaemyn Brakefield	F	6-8-220	Jr1L	Jackson, Miss. / Duke
5	James White	G	6-5-190	So1L	Conyers, Ga. / Heritage
10	Theo Akwuba	F	6-11-225	SrTR	Montgomery, Ala. / Louisiana
11	Matthew Murrell	G	6-4-200	Jr2L	Memphis, Tenn. / IMG Academy
12	Malique Ewin	F	6-10-220	FrHS	Lawrenceville, Ga. / Berkmar
13	Robert Cowherd	G	6-5-195	FrHS	Grayson, Ga. / Southern California Academy
14	Tye Fagan	G	6-3-198	Sr1L	Logtown, Ga. / Georgia
21	Robert Allen	F	6-8-230	Sr2L	Orlando, Fla. / Samford
23	Bert Passman	F	6-6-225	FrHS	McComb, Miss. / Parklane Academy
24	Daeshun Ruffin	G	5-9-160	So1L	Jackson, Miss. / Callaway
33	Josh Mballa	F	6-7-220	SrTR	Bordeaux, France / Buffalo
45	Davis Ambuehl	F	6-7-230	FrHS	Los Angeles, Calif. / Palisades Charter
55	Cam Brent	G	5-4-130	FrHS	Jackson, Miss. / Jackson Prep
ΛΙΡ	HARFTICAL ROS	TFR			

ALPHABETICAL KUSIEK # NAME

#	NAME	POS.	HT.	YREXP.		HOMETOWN / PREVIOUS SCHOOL
1	Amaree Abram	G	6-4-190	FrHS	Port Arth	hur, Texas / Southern California Academy
10	Theo Akwuba	F	6-11-225	SrTR		Montgomery, Ala. / Louisiana
21	Robert Allen	F	6-8-230	Sr2L		Orlando, Fla. / Samford
45	Davis Ambuehl	F	6-7-230	FrHS		Los Angeles, Calif. / Palisades Charter
4	Jaemyn Brakefield	F	6-8-220	Jr1L		Jackson, Miss. / Duke
55	Cam Brent	G	5-4-130	FrHS		Jackson, Miss. / Jackson Prep
3	Myles Burns	F	6-6-210	SrTR		Houston, Texas / Loyola New Orleans
2	TJ Caldwell	G	6-4-190	FrHS		Dallas, Texas / Faith Family Academy
13	Robert Cowherd	G	6-5-195	FrHS	Gra	ayson, Ga. / Southern California Academy
12	Malique Ewin	F	6-10-220	FrHS		Lawrenceville, Ga. / Berkmar
14	Tye Fagan	G	6-3-198	Sr1L		Logtown, Ga. / Georgia
33	Josh Mballa	F	6-7-220	SrTR		Bordeaux, France / Buffalo
00	Jayveous McKinnis	F	6-7-225	SrTR		Pearl, Miss. / Jackson State
11	Matthew Murrell	G	6-4-200	Jr2L		Memphis, Tenn. / IMG Academy
23	Bert Passman	F	6-6-225	FrHS		McComb, Miss. / Parklane Academy
24	Daeshun Ruffin	G	5-9-160	So1L		Jackson, Miss. / Callaway
5	James White	G	6-5-190	So1L		Conyers, Ga. / Heritage
_	COACH				BY LOCATION	
	t Davis - Fifth Year (Missis	ssippi State, 1	1982)		Mississippi (5)	Brakefield, Brent, McKinnis, Passman, Ruffin
	d at Ole Miss: 72-70				Georgia (4)	Cowherd, Fagan, Ewin, White
Caree	r Record: 541-333 (28th	Year)			Texas (3)	Abram, Burns, Caldwell
					Alabama (1)	Akwuba
	TANT COACHES			- \	California (1)	Ambuehl
	ase - Fifth Year (Univ. of S			o)	Florida (1)	Allen
	r t Kirby - First Year (UT-Ri		iey, 1983)		Tennessee (1)	Murrell
DIOCK	Morris - First Year (Alaba	ama, 2008)			International (1)	Mballa (France)

BY CLASS

Juniors (2)

BY HEIGHT

6-11 (1)

6-10 (1)

6-8 (2)

6-7 (3)

6-6 (2)

6-5 (2)

6-4 (3)

6-3 (1)

Sophomores (2)

Freshmen (7)

PRONUNCIATION GUIDE

AMAREE ABRAM	uh-MARR-ee Abram (no S)
Theo AKWUBA	uh-KOO-buh (W is silent)
JAEMYN Brakefield	JAY-min
Robert COWHERD	COW-herd
MALIQUE EWIN	muh-LEEK YOU-in
Tye FAGAN	FAY-gan
Josh MBALLA	emm-BAH-luh
JAYVEOUS McKinnis	JAY-vee-us
Matthew MURRELL	murr-ELL
DAESHUN Ruffin	DAY-shawn
SUPPORT STAFF	
Stacy Hollowell - Assoc. AD for Me	n's Basketball
Vic Meena - Director of Operations	(External Affairs)

Vi Michael VanHooser - Video Coordinator Andrew Beyke - Athletic Trainer Riley Allen - Strength & Conditioning

NAME

Ole Miss (preferred) University of Mississippi

Mississippi

NICKNAME



1. 110sa

COLORS Cardinal Red (PMS 186) Navy Blue (PMS 2767)

Seniors (6) Akwuba, Allen, Burns, Fagan, Mballa, McKinnis

Brakefield, Murrell

Abram, Ambuehl, Brent, Caldwell

Cowherd, Ewin, Passman

Ambuehl, Mballa, McKinnis

Abram, Caldwell, Murrell

Ruffin, White

Akwuba

Allen, Brakefield

Burns, Passman

Cowherd, White

Fwin

Fagan

Ruffin

Brent



•••	all the		Pronunciation: JAY-vee-us	LACT CAME on UCA 7 with Cash and 2 blacks 25 winds
00		JAYVEOUS MCKINNIS 6-7 225 Sr. Pearl, Miss. Brandon		LAST GAME: vs. UGA: 7 points, 6 rebounds, 3 blocks, 25 minutes NOTES: 1/8 NCAA w/1K pts (1,146), rebs (1,069) NCAA active #5 rebs, #5 blks
F	hêr t	PTS REB AST S 4.1 3.7 0.4 0.6	FG% FT% .625 .316	(253), #8 dbl-dbls (38), #10 RPG (8.9), #10 BPG (2.1), #24 FG% (.609) 104 gms, 98 starts at JSU 2x HBCU All-American 3x SWAC Def. PotY 4x All-SWAC.
1	0	AMAREE ABRAM Pronunciation: 6-4 190 Fr. Port Arthur, Texas Sou	uh-MARR-ee Abram (no S)	LAST GAME: vs. UGA: 12 points, 5 assists, 2 rebounds, 1 steal, 29 minutes
G	E	PTS REB AST S	FG% FT%	NOTES: 12 starts SEC Co-Fr. of the Week (11/28) 26 pts vs. Stanford (most by OM Fr. since 2019; most in non-con since 2011) 20.7 PPG at ESPN Events Invite
•		8.2 2.1 2.0 0.6 TJ CALDWELL	.442 .833	(30.1% all OM scoring) ESPN No. 98, 4-star No. 20 PG, No. 11 player from TX.
2		6-4 190 Fr. Dallas, Texas Faith Far	nily Academy	LAST GAME: vs. UGA: 2 points, 1 assist, 1 block, 13 minutes NOTES: Starter in 4 SEC games 10 pts 3x, last vs. Oklahoma ESPN No. 97 overall,
G		PTS REB AST S 4.5 1.6 1.4 0.5	FG% FT% .333 .818	4-star prospect No. 19 SG nationally, No. 10 player from Texas 3x UIL Class 4A state champ 2022 TABC Class 4A PotY All-State, All-Region, First-Team All-District.
3		MYLES BURNS		LAST GAME: vs. UGA: 6 points, 4 rebounds, 2 steals, 1 assist, 22 minutes
5		6-6 210 Sr. Houston, Texas Lamar PTS REB AST S	Loyola New Orleans	NOTES: #4 SEC in SPG (2.2) and #7 O-RPG (2.3) 120GP/111GS at Loyola NO w/1,852 pts, 1,069 reb, 358 stl, 298 ast, 116 blk 4x NAIA All-American 4x First-Team All-SSAC
- F		6.6 6.4 1.1 2.2	.398 .625	3x SSAC Def. PotY 2022 Marques Haynes Award Led Loyola to 2022 NAIA title.
4		JAEMYN BRAKEFIELD 6-8 220 Jr. Jackson, Miss. Hunting		LAST GAME: vs. UGA: 7 points, 6 rebounds, 25 minutes NOTES: 40 starts at Ole Miss Season-high 18 points vs Tenn 8th player 100% from 3 in
E.		PTS REB AST S	FG% FT%	a game (min. 4 att.) vs Tenn Career-high 10 reb vs. OU Career-high 19 pts, 7-8 FG, 4-5
		9.0 5.3 1.1 0.5 James White	.528 .625	3PT at UGA in 2022 2021-22: 9 w/10+ pts, 6 w/2+ 3PM 5-star, No. 29 U.S. in 2020. LAST GAME: vs. UGA: 5 points, 1 assist, 13 minutes
5	1000	6-5 190 So. Conyers, Ga. Heritage		NOTES: Career-high 7 reb vs. Valpo 1st start vs. TAMU (Feb. 26) 2021-22 Last
G	No.	PTS REB AST S 2.9 1.7 0.7 0.1	FG% FT% .321 .625	5: 25 pts; Previous 13: 14 pts Career-high 8 pts vs. Valpo and at #6 UK last year No. 9 recruit in GA 1T All-St 1,412 pts Sr: 27.5 PPG, 8.2 RPG, 3.0 APG
10			n: uh-KOO-buh (W is silent)	LAST GAME: vs. UGA: 2 points, 2 rebounds, 9 minutes
Е	137	6-11 225 Sr. Montgomery, Ala. Bro PTS REB AST S	FG% FT%	NOTES: NCAA active 10th in blocks (206), and 27th in BPG (1.7) 103 gms, 70 starts, 710 pts, 639 reb, 182 blk at Portland & Louisiana 2021 Sun Belt Def. PotY,
r.		3.2 2.9 0.3 0.2	.478 .526	2nd-Team All-Conf 2020-21: only NCAA player top-10 in blks and o-reb.
	CONTRACTOR OF THE OWNER	MATTICH MUNDELL	Pronunciation: murr ELL	
11		MATTHEW MURRELL 6-4 200 Jr. Memphis, Tenn. IMG Ad	Pronunciation: murr-ELL	LAST GAME: vs. UGA: 13 points, 4 rebounds, 4 assists, 2 steals, 37 minutes NOTES: 2T PS All-SEC #1 SEC FT% #9 SEC PPG Career 6 3PM vs. UTC
11 G				NOTES: 2T PS All-SEC #1 SEC FT% #9 SEC PPG Career 6 3PM vs. UTC 9 20pt career gms (5 this year) 4 career gms 5+ 3PM, 8 w/4+, 13 w/3+, 27
G		6-4 200 Jr. Memphis, Tenn. IMG Active PTS REB AST S 15.1 3.4 2.6 1.5	rademy FGY FTY .386 .897 unciation: muh-LEEK YOU-in	NOTES: 2T PS All-SEC #1 SEC FT% #9 SEC PPG Career 6 3PM vs. UTC
_		6-4 200 Jr. Memphis, Tenn. IMG Addition PTS REB AST S 15.1 3.4 2.6 1.5 MALIQUE EWIN Promotion 6-10 220 Fr. Lawrenceville, Ga. Berlin	rademy FGY FTY .386 .897 unciation: muh-LEEK YOU-in erkmar	NOTES: 2T PS All-SEC #1 SEC FT% #9 SEC PPG Career 6 3PM vs. UTC 9 20pt career gms (5 this year) 4 career gms 5+ 3PM, 8 w/4+, 13 w/3+, 27 w/2+ 25-straight w/1+ 3PM ended vs. Stanford Top signee of Davis era (#39). LAST GAME: vs. UGA: DNP NOTES: Season-best in pts. (10), rbs. (5) and blk (5) vs. UCF ESPN No. 81 overall,
G		AST REB AST S 15.1 3.4 2.6 1.5 MALIQUE EWIN Promus 6-10 220 Fr. Lawrenceville, Ga. Beg PTS REB AST S 1.4 1.1 0.4 0.1	rademy FG% FT% .386 .897 unciation: muh-LEEK YOU-in rrkmar FG% FT% .571 .800	NOTES: 2T PS All-SEC #1 SEC FT% #9 SEC PPG Career 6 3PM vs. UTC 9 20pt career gms (5 this year) 4 career gms 5+ 3PM, 8 w/4+, 13 w/3+, 27 w/2+ 25-straight w/1+ 3PM ended vs. Stanford Top signee of Davis era (#39). LAST GAME: vs. UGA: DNP
G		6-4 200 Jr. Memphis, Tenn. IMG Active PTS REB AST S 15.1 3.4 2.6 1.5 MALIQUE EWIN Promotion Promotion 6-10 220 Fr. Lawrenceville, Ga. Be PTS REB AST S 1.4 1.1 0.4 0.1	rademy F6% FT% .386 .897 unciation: muh-LEEK YOU-in erkmar F6% FT% .571 .800 Pronunciation: COW-herd	NOTES: 2T PS All-SEC #1 SEC FT% #9 SEC PPG Career 6 3PM vs. UTC 9 20pt career gms (5 this year) 4 career gms 5+ 3PM, 8 w/4+, 13 w/3+, 27 w/2+ 25-straight w/1+ 3PM ended vs. Stanford Top signee of Davis era (#39). LAST GAME: vs. UGA: DNP NOTES: Season-best in pts. (10), rbs. (5) and blk (5) vs. UCF ESPN No. 81 overall, 4-star center No. 19 C nationally, No. 4 player from Georgia GA Region 7-AAAAAAA Player of the Year All-State, All-Metro, All-County 2x Gwinnett Daily Post Super Six. LAST GAME: vs. UGA: DNP
G 12 F 13		6-4 200 Jr. Memphis, Tenn. IMG Act PTS REB AST S 15.1 3.4 2.6 1.5 MALIQUE EWIN Promotion 6-10 220 Fr. Lawrenceville, Ga. Be PTS REB AST S S 1.4 1.1 0.4 0.1 ROBERT COWHERD 6-5 195 Fr. Grayson, Ga. Southern PTS REB AST S S S	rademy FG% FT% .386 .897 unciation: muh-LEEK YOU-in erkmar FG% FT% .571 .800 Pronunciation: COW-herd (California Academy FG% FT%	 NOTES: 2T PS All-SEC #1 SEC FT% #9 SEC PPG Career 6 3PM vs. UTC 9 20pt career gms (5 this year) 4 career gms 5+ 3PM, 8 w/4+, 13 w/3+, 27 w/2+ 25-straight w/1+ 3PM ended vs. Stanford Top signee of Davis era (#39). LAST GAME: vs. UGA: DNP NOTES: Season-best in pts. (10), rbs. (5) and blk (5) vs. UCF ESPN No. 81 overall, 4-star center No. 19 C nationally, No. 4 player from Georgia GA Region 7-AAAAAAA Player of the Year All-State, All-Metro, All-County 2x Gwinnett Daily Post Super Six. LAST GAME: vs. UGA: DNP NOTES: 4-star SG No. 29 SG nationally, No. 24 player from California GA Region 4-AAAAAA 1st-Team All-Region 2nd-Team All-State in GA Played with fellow
G 12 F 13 G		6-4 200 Jr. Memphis, Tenn. IMG Action PTS REB AST S 15.1 3.4 2.6 1.5 MALIQUE EWIN Promotion Promotion 6-10 220 Fr. Lawrenceville, Ga. Better PTS REB AST S S 1.4 1.1 0.4 0.1 ROBERT COWHERD 6-5 195 Fr. Grayson, Ga. Southern PTS REB AST S S S S 0.0 0.0 0.0 0.0 S S	rademy F6% FT% .386 .897 unciation: muh-LEEK YOU-in erkmar F6% FT% .571 .800 Pronunciation: COW-herd I California Academy	 NOTES: 2T PS All-SEC #1 SEC FT% #9 SEC PPG Career 6 3PM vs. UTC 9 20pt career gms (5 this year) 4 career gms 5+ 3PM, 8 w/4+, 13 w/3+, 27 w/2+ 25-straight w/1+ 3PM ended vs. Stanford Top signee of Davis era (#39). LAST GAME: vs. UGA: DNP NOTES: Season-best in pts. (10), rbs. (5) and blk (5) vs. UCF ESPN No. 81 overall, 4-star center No. 19 C nationally, No. 4 player from Georgia GA Region 7-AAAAAAA Player of the Year All-State, All-Metro, All-County 2x Gwinnett Daily Post Super Six. LAST GAME: vs. UGA: DNP NOTES: 4-star SG No. 29 SG nationally, No. 24 player from California GA Region 4-AAAAAAA 1st-Team All-Region 2nd-Team All-State in GA Played with fellow Rebel Amaree Abram 2022 McDonald's All-America nominee (West Region).
G 12 F 13 G 14		6-4 200 Jr. Memphis, Ten IMG Action PTS REB AST S 15.1 3.4 2.6 1.5 MALIQUE EWIN Promotion Promotion 6-10 220 Fr. Lawrenceville, Ga. Be PTS REB AST S 1.4 1.1 0.4 0.1 ROBERT COWHERD Southern S 6-5 195 Fr. Grayson, Ga. Southern PTS REB AST S 0.0 0.0 0.0 0.0 TYE FAGAN 6-3 198 Sr. Logtown, Ga. Upson-L	rademy FG% FT% .386 .897 unciation: muh-LEEK YOU-in erkmar FG% FT% .571 .800 Pronunciation: COW-herd California Academy FG% FT% .000 .000 Pronunciation: FAY-gan ee Georgia	 NOTES: 2T PS All-SEC #1 SEC FT% #9 SEC PPG Career 6 3PM vs. UTC 9 20pt career gms (5 this year) 4 career gms 5+ 3PM, 8 w/4+, 13 w/3+, 27 w/2+ 25-straight w/1+ 3PM ended vs. Stanford Top signee of Davis era (#39). LAST GAME: vs. UGA: DNP NOTES: Season-best in pts. (10), rbs. (5) and blk (5) vs. UCF ESPN No. 81 overall, 4-star center No. 19 C nationally, No. 4 player from Georgia GA Region 7-AAAAAAA Player of the Year All-State, All-Metro, All-County 2x Gwinnett Daily Post Super Six. LAST GAME: vs. UGA: DNP NOTES: 4-star SG No. 29 SG nationally, No. 24 player from California GA Region 4-AAAAAAA 1st-Team All-Region 2nd-Team All-State in GA Played with fellow Rebel Amaree Abram 2022 McDonald's All-America nominee (West Region). LAST GAME: vs. UGA: 2 points, 2 rebounds, 1 assist, 8 minutes NOTES: #4 SEC active games played (135) #1 active in SEC-games played (77)
G 12 F 13 G		6-4 200 Jr. Memphis, Ten IMG Action PTS REB AST S 15.1 3.4 2.6 1.5 MALIQUE EWIN Promotion Promotion Promotion 6-10 220 Fr. Lawrenceville, Ga. Be PTS REB AST S S 1.4 1.1 0.4 0.1 S 6-5 195 Fr. Grayson, Ga. Southerm PTS REB AST S S 0.0 0.0 0.0 0.0 O TYE FAGAN S S S S	rademy F6% FT% .386 .897 unciation: muh-LEEK YOU-in erkmar F6% FT% .571 .800 Pronunciation: COW-herd California Academy F6% FT% .000 .000 Pronunciation: FAY-gan	 NOTES: 2T PS All-SEC #1 SEC FT% #9 SEC PPG Career 6 3PM vs. UTC 9 20pt career gms (5 this year) 4 career gms 5+ 3PM, 8 w/4+, 13 w/3+, 27 w/2+ 25-straight w/1+ 3PM ended vs. Stanford Top signee of Davis era (#39). LAST GAME: vs. UGA: DNP NOTES: Season-best in pts. (10), rbs. (5) and blk (5) vs. UCF ESPN No. 81 overall, 4-star center No. 19 C nationally, No. 4 player from Georgia GA Region 7-AAAAAAA Player of the Year All-State, All-Metro, All-County 2x Gwinnett Daily Post Super Six. LAST GAME: vs. UGA: DNP NOTES: 4-star SG No. 29 SG nationally, No. 24 player from California GA Region 4-AAAAAAA 1st-Team All-Region 2nd-Team All-State in GA Played with fellow Rebel Amaree Abram 2022 McDonald's All-America nominee (West Region). LAST GAME: vs. UGA: 2 points, 2 rebounds, 1 assist, 8 minutes
G 12 F 13 G 14		6-4 200 Jr. Memphis, Tenn. IMG Act PTS REB AST S 15.1 3.4 2.6 1.5 MALIQUE EWIN Promotion Promotion Promotion 6-10 220 Fr. Lawrenceville, Ga. Between the second s	rademy FG% FT% .386 .897 unciation: muh-LEEK YOU-in erkmar FG% FT% .571 .800 Pronunciation: COW-herd California Academy FG% FT% .000 .000 Pronunciation: FAY-gan ee Georgia FG% FT% .414 .750	 NOTES: 2T PS All-SEC #1 SEC FT% #9 SEC PPG Career 6 3PM vs. UTC 9 20pt career gms (5 this year) 4 career gms 5+ 3PM, 8 w/4+, 13 w/3+, 27 w/2+ 25-straight w/1+ 3PM ended vs. Stanford Top signee of Davis era (#39). LAST GAME: vs. UGA: DNP NOTES: Season-best in pts. (10), rbs. (5) and blk (5) vs. UCF ESPN No. 81 overall, 4-star center No. 19 C nationally, No. 4 player from Georgia GA Region 7-AAAAAAA Player of the Year All-State, All-Metro, All-County 2x Gwinnett Daily Post Super Six. LAST GAME: vs. UGA: DNP NOTES: 4-star SG No. 29 SG nationally, No. 24 player from California GA Region 4-AAAAAAA 1st-Team All-Region 2nd-Team All-State in GA Played with fellow Rebel Amaree Abram 2022 McDonald's All-America nominee (West Region). LAST GAME: vs. UGA: 2 points, 2 rebounds, 1 assist, 8 minutes NOTES: #4 SEC active games played (135) #1 active in SEC-games played (77) Season-high 13 pts. vs. Auburn Career-high 23 pts, 5 3PM at #18 Tenn. last year 20 pts in return to UGA12 starts last season 450 pts, .564 FG, 89 GP at UGA. LAST GAME: vs. UGA: 8 minutes
G 12 F 13 G 14 G 21		6-4 200 Jr. Memphis, Ten IMG Action PTS REB AST S 15.1 3.4 2.6 1.5 MALIQUE EWIN Promotion Promotion 6-10 220 Fr. Lawrenceville, Ga. Be PTS REB AST S S 1.4 1.1 0.4 0.1 S 6-5 195 Fr. Grayson, Ga. Southerr PTS REB AST S S 0.0 0.0 0.0 0.0 S 0.0 0.0 0.0 0.0 S TYE FAGAN S S S S 6-3 198 Sr. Logtown, Ga. Upson-L PTS REB AST S S 2.4 0.8 0.3 0.3 S ROBERT ALLEN S S S S 6-8 230 Sr. Orlando, Fla. Edgewate	rademy FG% FT% .386 .897 unciation: muh-LEEK YOU-in rkmar FG% FT% .571 .800 Pronunciation: COW-herd California Academy FG% FT% .000 .000 Pronunciation: FAY-gan ee Georgia FG% FT% .414 .750 er Samford FG% FT%	 NOTES: 2T PS All-SEC #1 SEC FT% #9 SEC PPG Career 6 3PM vs. UTC 9 20pt career gms (5 this year) 4 career gms 5+ 3PM, 8 w/4+, 13 w/3+, 27 w/2+ 25-straight w/1+ 3PM ended vs. Stanford Top signee of Davis era (#39). LAST GAME: vs. UGA: DNP NOTES: Season-best in pts. (10), rbs. (5) and blk (5) vs. UCF ESPN No. 81 overall, 4-star center No. 19 C nationally, No. 4 player from Georgia GA Region 7-AAAAAAA Player of the Year All-State, All-Metro, All-County 2x Gwinnett Daily Post Super Six. LAST GAME: vs. UGA: DNP NOTES: 4-star SG No. 29 SG nationally, No. 24 player from California GA Region 4-AAAAAAA 1st-Team All-Region 2nd-Team All-State in GA Played with fellow Rebel Amaree Abram 2022 McDonald's All-America nominee (West Region). LAST GAME: vs. UGA: 2 points, 2 rebounds, 1 assist, 8 minutes NOTES: #4 SEC active games played (135) #1 active in SEC-games played (77) Season-high 13 pts. vs. Auburn Career-high 23 pts, 5 3PM at #18 Tenn. last year 20 pts in return to UGA12 starts last season 450 pts, .564 FG, 89 GP at UGA. LAST GAME: vs. UGA: 8 minutes NOTES: Ole Miss career-high 15 pts vs. Alcorn Tore ACL vs. #18 Memphis last year Four starts 2021-22; 11 pts 2x, 8 reb 2x, 5+ reb in 5 games 12.0 PPG, 7.7 RPG, 11
G 12 F 13 G 14 G 21 F		6-4 200 Jr. Memphis, Ten IMG Act PTS REB AST S 15.1 3.4 2.6 1.5 MALIQUE EWIN Promotion Promotion 6-10 220 Fr. Lawrenceville, Ga. Be PTS REB AST S S 1.4 1.1 0.4 0.1 S 6-5 195 Fr. Grayson, Ga. Southerr PTS REB AST S S 0.0 0.0 0.0 0.0 O TYE FAGAN S S S S 6-3 198 Sr. Logtown, Ga. Upson-L PTS REB AST S S 0.0 0.0 0.3 0.3 S FREB AST S S S 0.3 0.3 0.3 S S 6-3 198 Sr. Logtown, Ga. Upson-L PTS REB AST S S	F6% F1% .386 .897 unciation: muh-LEEK YOU-in rkmar F6% FT% .571 .800 Pronunciation: COW-herd 1 California Academy F6% FT% .000 .000 Pronunciation: FAY-gan ee Georgia F6% FT% .414 .750 er Samford F6% FT% .439 .676	 NOTES: 2T PS All-SEC #1 SEC FT% #9 SEC PPG Career 6 3PM vs. UTC 9 20pt career gms (5 this year) 4 career gms 5+ 3PM, 8 w/4+, 13 w/3+, 27 w/2+ 25-straight w/1+ 3PM ended vs. Stanford Top signee of Davis era (#39). LAST GAME: vs. UGA: DNP NOTES: Season-best in pts. (10), rbs. (5) and blk (5) vs. UCF ESPN No. 81 overall, 4-star center No. 19 C nationally, No. 4 player from Georgia GA Region 7-AAAAAAA Player of the Year All-State, All-Metro, All-County 2x Gwinnett Daily Post Super Six. LAST GAME: vs. UGA: DNP NOTES: 4-star SG No. 29 SG nationally, No. 24 player from California GA Region 4-AAAAAAA 1st-Team All-Region 2nd-Team All-State in GA Played with fellow Rebel Amaree Abram 2022 McDonald's All-America nominee (West Region). LAST GAME: vs. UGA: 2 points, 2 rebounds, 1 assist, 8 minutes NOTES: #4 SEC active games played (135) #1 active in SEC-games played (77) Season-high 13 pts. vs. Auburn Career-high 23 pts, 5 3PM at #18 Tenn. last year 20 pts in return to UGA 12 starts last season 450 pts, .564 FG, 89 GP at UGA. LAST GAME: vs. UGA: 8 minutes NOTES: Ole Miss career-high 15 pts vs. Alcorn Tore ACL vs. #18 Memphis last year Four starts 2021-22; 11 pts 2x, 8 reb 2x, 5+ reb in 5 games 12.0 PPG, 7.7 RPG, 11 double-doubles in 2 years at Samford Led Samford w/43 blocks in 2019-20.
G 12 F 13 G 14 G 21		6-4 200 Jr. Memphis, Tenn. IMG Act PTS REB AST S 15.1 3.4 2.6 1.5 MALIQUE EWIN Promotion Promotion Promotion 6-10 220 Fr. Lawrenceville, Ga. Bact PTS REB AST S S 1.4 1.1 0.4 0.1 S FOBERT COWHERD S S S S 6-5 195 Fr. Grayson, Ga. Southern PTS REB AST S S 0.0 0.0 0.0 0.0 O 0.3 198 Sr. Logtown, Ga. Upson-L PTS REB AST S S 2.4 0.8 0.3 0.3 S ROBERT ALLEN S S S S 6-8 230 Sr. Orlando, Fla. Edgewatt PTS REB AST S S 3.5 2.8 0.5	F6% F1% .386 .897 unciation: muh-LEEK YOU-in rrKmar F6% F1% .571 .800 Pronunciation: COW-herd .64/67 F1% .600 .000 Pronunciation: FAY-gan ee Georgia F6% F1% .414 .750 er Samford F6% F1% .439 .676	 NOTES: 2T PS All-SEC #1 SEC FT% #9 SEC PPG Career 6 3PM vs. UTC 9 20pt career gms (5 this year) 4 career gms 5+ 3PM, 8 w/4+, 13 w/3+, 27 w/2+ 25-straight w/1+ 3PM ended vs. Stanford Top signee of Davis era (#39). LAST GAME: vs. UGA: DNP NOTES: Season-best in pts. (10), rbs. (5) and blk (5) vs. UCF ESPN No. 81 overall, 4-star center No. 19 C nationally, No. 4 player from Georgia GA Region 7-AAAAAAA Player of the Year All-State, All-Metro, All-County 2x Gwinnett Daily Post Super Six. LAST GAME: vs. UGA: DNP NOTES: 4-star SG No. 29 SG nationally, No. 24 player from California GA Region 4-AAAAAAA 1st-Team All-Region 2nd-Team All-State in GA Played with fellow Rebel Amaree Abram 2022 McDonald's All-America nominee (West Region). LAST GAME: vs. UGA: 2 points, 2 rebounds, 1 assist, 8 minutes NOTES: #4 SEC active games played (135) #1 active in SEC-games played (77) Season-high 13 pts. vs. Auburn Career-high 23 pts, 5 3PM at #18 Tenn. last year 20 pts in return to UGA12 starts last season 450 pts, .564 FG, 89 GP at UGA. LAST GAME: vs. UGA: 8 minutes NOTES: Ole Miss career-high 15 pts vs. Alcorn Tore ACL vs. #18 Memphis last year Four starts 2021-22; 11 pts 2x, 8 reb 2x, 5+ reb in 5 games 12.0 PPG, 7.7 RPG, 11 double-doubles in 2 years at Samford Led Samford w/43 blocks in 2019-20. LAST GAME: vs. UGA: DNP NOTES: Season debut 12/3 at Memphis 17 pts vs Temple season-best 12 career
G 12 F 13 G 14 G 21 F		6-4 200 Jr. Memphis, Tenn. IMG Act PTS REB AST S 15.1 3.4 2.6 1.5 MALIQUE EWIN Promotion Promotion 6-10 220 Fr. Lawrenceville, Ga. Be PTS REB AST S S 1.4 1.1 0.4 0.1 PTS REB AST S S 0.0 0.0 0.0 0.0 S 0.0 0.0 0.0 0.0 S C-3 198 Sr. Logtown, Ga. Upson-L PTS REB AST S S 0.3 198 Sr. Logtown, Ga. Upson-L PTS REB AST S S 2.4 0.8 0.3 0.3 S ROBERT ALLEN S S S S 3.5 2.8 0.5 0.5 S 3.5 2.8 0.5 0.5	F6% F1% .386 .897 unciation: muh-LEEK YOU-in trikter F6% FT% .571 .800 Pronunciation: COW-herd .571 .800 Pronunciation: COW-herd .61ifornia Academy F6% FT% .000 .000 Pronunciation: FAY-gan ee Georgia F6% FT% .414 .750 er Samford F6% FT% .439 .676 Pronunciation: D/Y-shawn	 NOTES: 2T PS All-SEC #1 SEC FT% #9 SEC PPG Career 6 3PM vs. UTC 9 20pt career gms (5 this year) 4 career gms 5+ 3PM, 8 w/4+, 13 w/3+, 27 w/2+ 25-straight w/1+ 3PM ended vs. Stanford Top signee of Davis era (#39). LAST GAME: vs. UGA: DNP NOTES: Season-best in pts. (10), rbs. (5) and blk (5) vs. UCF ESPN No. 81 overall, 4-star center No. 19 C nationally, No. 4 player from Georgia GA Region 7-AAAAAAA Player of the Year All-State, All-Metro, All-County 2x Gwinnett Daily Post Super Six. LAST GAME: vs. UGA: DNP NOTES: 4-star SG No. 29 SG nationally, No. 24 player from California GA Region 4-AAAAAAA 1st-Team All-Region 2nd-Team All-State in GA Played with fellow Rebel Amaree Abram 2022 McDonald's All-America nominee (West Region). LAST GAME: vs. UGA: 2 points, 2 rebounds, 1 assist, 8 minutes NOTES: #4 SEC active games played (135) #1 active in SEC-games played (77) Season-high 13 pts. vs. Auburn Career-high 23 pts, 5 3PM at #18 Tenn. last year 20 pts in return to UGA12 starts last season 450 pts, .564 FG, 89 GP at UGA. LAST GAME: vs. UGA: 8 minutes NOTES: Ole Miss career-high 15 pts vs. Alcorn Tore ACL vs. #18 Memphis last year Four starts 2021-22; 11 pts 2x, 8 reb 2x, 5+ reb in 5 games 12.0 PPG, 7.7 RPG, 11 double-doubles in 2 years at Samford Led Samford w/43 blocks in 2019-20. LAST GAME: vs. UGA: DNP
G 12 F 13 G 14 G 21 F 24 G		6-4 200 Jr. Memphis, Ten IMG Act PTS REB AST S 15.1 3.4 2.6 1.5 MALIQUE EWIN Promotion 6-10 220 Fr. Lawrenceville, Ga. Be 6-10 220 Fr. Lawrenceville, Ga. Be Promotion 6-10 220 Fr. Lawrenceville, Ga. Be PTS REB AST S S 1.4 1.1 0.4 0.1 S PTS REB AST S S 0.0 0.0 0.0 0.0 S 0.0 0.0 0.0 0.0 S 6-3 198 Sr. Logtown, Ga. Upson-Le PTS REB AST S S S 6-3 198 Sr. Logtown, Ga. Upson-Le S PTS REB AST S S S S 6-8 230 Sr. Orlando, Fla. Edgewat S S	F6% F1% .386 .897 unciation: muh-LEEK YOU-in rkmar F6% F1% .571 .800 Pronunciation: COW-herd 1 California Academy F6% F1% .000 .000 Pronunciation: FAY-gan ee Georgia F6% F1% .414 .750 er Samford F6% F1% .439 .676 Pronunciation: DAY-shawn .387 .387 .765 ronunciation: emm-BAH-luh .387	 NOTES: 2T PS All-SEC #1 SEC FT% #9 SEC PPG Career 6 3PM vs. UTC 9 20pt career gms (5 this year) 4 career gms 5 + 3PM, 8 w/4+, 13 w/3+, 27 w/2+ 25-straight w/1+ 3PM ended vs. Stanford Top signee of Davis era (#39). LAST GAME: vs. UGA: DNP NOTES: Season-best in pts. (10), rbs. (5) and blk (5) vs. UCF ESPN No. 81 overall, 4-star center No. 19 C nationally, No. 4 player from Georgia GA Region 7-AAAAAA Player of the Year All-State, All-Metro, All-County 2x Gwinnett Daily Post Super Six. LAST GAME: vs. UGA: DNP NOTES: 4-star SG No. 29 SG nationally, No. 24 player from California GA Region 4-AAAAAAA 1st-Team All-Region 2nd-Team All-State in GA Played with fellow Rebel Amaree Abram 2022 McDonald's All-America nominee (West Region). LAST GAME: vs. UGA: 2 points, 2 rebounds, 1 assist, 8 minutes NOTES: #4 SEC active games played (135) #1 active in SEC-games played (77) Season-high 13 pts. vs. Auburn Career-high 23 pts, 5 3PM at #18 Tenn. last year 20 pts in return to UGA12 starts last season 450 pts, .564 FG, 89 GP at UGA. LAST GAME: vs. UGA: 8 minutes NOTES: Ole Miss career-high 15 pts vs. Alcorn Tore ACL vs. #18 Memphis last year Four starts 2021-22; 11 pts 2x, 8 reb 2x, 5 + reb in 5 games 12.0 PPG, 7.7 RPG, 11 double-doubles in 2 years at Samford Led Samford w/43 blocks in 2019-20. LAST GAME: vs. UGA: DNP NOTES: Season debut 12/3 at Memphis 17 pts vs Temple season-best 12 career starts Missed first 7 games of 22-23 w/ bone bruise Career highs: 21 pts (Florida); 8 ast (MSU); 7 reb (K-State), 5 stl (Tenn.) 1st McDonald's All-American in program history. LAST GAME: vs. UGA: 2 points, 2 rebounds, 9 minutes
G 12 F 13 G 14 G 21 F 24		6-4 200 Jr. Memphis, Ten IMG Action PTS REB AST S 15.1 3.4 2.6 1.5 MALIQUE EWIN Promotion Promotion 6-10 220 Fr. Lawrenceville, Ga. Be PTS REB AST S S 1.4 1.1 0.4 0.1 S REB AST S S 6-5 195 Fr. Grayson, Ga. Southern PTS REB AST S S 0.0 0.0 0.0 0.0 0.0 7 REB AST S S 0.0 0.0 0.0 0.0 0.0 7 REB AST S S 2.4 0.8 0.3 0.3 S C6-8 230 Sr. Orlando, Fla. Edgewatt PTS REB AST S S 3.5 2.8 0.5 0.5 S DAESHUN R	F6% F1% .386 .897 unciation: muh-LEEK YOU-in rkmar F6% F1% .571 .800 Pronunciation: COW-herd 1 California Academy F6% F1% .000 .000 Pronunciation: FAY-gan ee Georgia F6% F1% .414 .750 er Samford F6% F1% .439 .676 Pronunciation: DAY-shawn .387 .387 .765 ronunciation: emm-BAH-luh .387	 NOTES: 2T PS All-SEC #1 SEC FT% #9 SEC PPG Career 6 3PM vs. UTC 9 20pt career gms (5 this year) 4 career gms 5+ 3PM, 8 w/4+, 13 w/3+, 27 w/2+ 25-straight w/1+ 3PM ended vs. Stanford Top signee of Davis era (#39). LAST GAME: vs. UGA: DNP NOTES: Season-best in pts. (10), rbs. (5) and blk (5) vs. UCF ESPN No. 81 overall, 4-star center No. 19 C nationally, No. 4 player from Georgia GA Region 7-AAAAAA Player of the Year All-State, All-Metro, All-County 2x Gwinnett Daily Post Super Six. LAST GAME: vs. UGA: DNP NOTES: 4-star SG No. 29 SG nationally, No. 24 player from California GA Region 4-AAAAAAA 1st-Team All-Region 2nd-Team All-State in GA Played with fellow Rebel Amaree Abram 2022 McDonald's All-America nominee (West Region). LAST GAME: vs. UGA: 2 points, 2 rebounds, 1 assist, 8 minutes NOTES: #4 SEC active games played (135) #1 active in SEC-games played (77) Season-high 13 pts. vs. Auburn Career-high 23 pts, 5 3PM at #18 Tenn. last year 20 pts in return to UGA12 starts last season 450 pts, .564 FG, 89 GP at UGA. LAST GAME: vs. UGA: 8 minutes NOTES: Ole Miss career-high 15 pts vs. Alcorn Tore ACL vs. #18 Memphis last year Four starts 2021-22; 11 pts 2x, 8 reb 2x, 5+ reb in 5 games 12.0 PPG, 7.7 RPG, 11 double-doubles in 2 years at Samford Led Samford w/43 blocks in 2019-20. LAST GAME: vs. UGA: DNP NOTES: Season debut 12/3 at Memphis 17 pts vs Temple season-best 12 career starts Missed first 7 games of 22-23 w/ bone bruise Career highs: 21 pts (Florida); 8 ast (MSU); 7 reb (K-State), 5 stl (Tenn.) 1st McDonald's All-American in program history.

HEAD COACH KERMIT DAVIS

CAREER RECORD AS A HEAD COACH (ALL DIVISIONS): 541-333 (.619 pct. / 28 seasons)

CAREER RECORD AS A HEAD COACH (DIVISION I):

475-307 (.607 pct. / 25 seasons)

COACHING HONORS

- 1989 Big Sky Coach of the Year (league)
- 1990 Big Sky Coach of the Year (league)
- 2003 Sun Belt Coach of the Year (league)
- 2008 Sun Belt Coach of the Year (CollegeInsider. com)
- 2010 Sun Belt Coach of the Year (CollegeInsider.com)
- 2012 Sun Belt Coach of the Year (league, CollegeInsider.com)
- 2012 NABC District 24 Coach of the Year
- 2013 Sun Belt Coach of the Year (league, CollegeInsider.com)
- 2016 Daily News Journal Sportsperson of the Year
- 2017 Conference USA Coach of the Year (league)
- 2017 NABC District 11 Coach of the Year
- 2017 TSWA Coach of the Year
- 2019 Jim Phelan Award Finalist (CollegeInsider.com)
- 2019 SEC Coach of the Year (league, AP)

COACHING CAREER

Concentration Content		Destition	Descuel/Descharges
Season 1984-85	School	Position Head Coach	Record/Postseason
	Southwest Mississippi CC		17-9
1985-86	Southwest Mississippi CC		22-11
1986-87	Idaho Idaho	Assistant Coach	16-14
1987-88		Assistant Coach	<u>19-11</u>
1988-89	Idaho	Head Coach	25-6/NCAA First Round
1989-90	Idaho T. A GM	Head Coach	25-6/NCAA First Round
1990-91	Texas A&M	Head Coach	8-21
1991-92	Chipola	Associate Head Coach	
1992-93	Chipola	Associate Head Coach	07 5 10 1 0 10 1
1993-94	Chipola	Head Coach	27-5/State Semifinals
1994-95	Utah State	Associate Head Coach	21-8/NIT
1995-96	Utah State	Associate Head Coach	18-15
1996-97	Idaho	Head Coach	13-17
1997-98	LSU	Associate Head Coach	9-18
1998-99	LSU	Associate Head Coach	12-15
1999-2000		Associate Head Coach	28-6/NCAA Sweet Sixteen
2000-01	LSU	Associate Head Coach	13-16
2001-02	LSU	Associate Head Coach	19-15/NIT Second Round
2002-03	Middle Tennessee	Head Coach	16-14
2003-04	Middle Tennessee	Head Coach	17-12
2004-05	Middle Tennessee	Head Coach	19-12
2005-06	Middle Tennessee	Head Coach	16-12
2006-07	Middle Tennessee	Head Coach	15-17
2007-08	Middle Tennessee	Head Coach	17-15
2008-09	Middle Tennessee	Head Coach	18-14
2009-10	Middle Tennessee	Head Coach	19-14/CIT First Round
2010-11	Middle Tennessee	Head Coach	16-16
2011-12	Middle Tennessee	Head Coach	27-7/NIT Quarterfinals
2012-13	Middle Tennessee	Head Coach	28-6/NCAA First Four
2013-14	Middle Tennessee	Head Coach	24-9
2014-15	Middle Tennessee	Head Coach	19-17/CIT First Round
2015-16	Middle Tennessee	Head Coach	25-10/NCAA Second Round
2016-17	Middle Tennessee	Head Coach	31-5/NCAA Second Round
2017-18	Middle Tennessee	Head Coach	25-8/NIT Second Round
2018-19	Ole Miss	Head Coach	20-13/NCAA First Round
2019-20	Ole Miss	Head Coach	15-17
2020-21	Ole Miss	Head Coach	16-12/NIT First Round
2021-22	Ole Miss	Head Coach	13-19
2022-23	Ole Miss	Head Coach	8-9
	0.01.100	noud couch	


EDUCATION: Bachelor's (1982); Master's (1984) - Mississippi State



FASTBREAK FACTS ON KERMIT DAVIS

- \bullet Tied for 151st all-time in career wins and 29th among active Division-I head coaches
- One of three active coaches to be named coach of the year in four different conferences
- One of 63 coaches in college basketball history to take three different schools to the NCAA Tournament
- Has guided teams to 15 postseason appearances as a head coach
- One of eight active head coaches to be the son of a former Division I head coach
- Nine seasons of 24 or more wins as a head coach
- · Nine-time conference coach of the year
- Sixth Ole Miss coach to earn SEC Coach of the Year honors, only the second to do so in his first year
- First coach in Ole Miss history to win his first three SEC games
- \bullet Third coach in Ole Miss history to win 20 games in his first season as head coach
- Winningest head coach in Middle Tennessee history
- Winningest head coach in Sun Belt Conference history
- Coached Middle Tennessee to 179 wins in his last seven seasons, in Murfreesboro, the most by any school in the state of Tennessee during that span
- Won eight conference championships (six regular season, two conference tournaments) at Middle Tennessee over his final nine seasons
- Coached one of the biggest upsets in NCAA Tournament history, leading No. 15 seed Middle Tennessee to a win over No. 2 seed Michigan State in the 2016 NCAA Tournament
- One year later, led Middle Tennessee back to the NCAA Tournament as a No. 12 seed, where they beat No. 5 seed Minnesota
- As a head coach, has led his teams to 14 conference championships (10 regular season, four conference tournaments)
- Serving as associate head coach, helped Utah State and LSU earn conference titles; took LSU to the Sweet 16 to conclude a 28-6 campaign
 Inducted into the Southwest Mississippi College Hall of Fame in
- October 2018
- Youngest Division I head coach in the nation at Idaho at age 28
- Youngest junior college coach in the nation at Southwest Mississippi at age 24
- He and his wife Betty have two daughters, Ally and Claire

*Coach Davis' full bio can be found on OleMissSports.com



NOTES PARTY

SERIES HISTORY VS. SOUTH CAROLINA (LEAD 23-21)

LAST 10 GAMES

Date	Result	Location
2/15/22 3/11/21 2/13/21 2/5/20 2/19/19 3/7/18 12/31/17 3/4/17	L, 74-77 (OT) W, 76-59 W, 81-74 W, 84-70 L, 64-79 L, 84-85 W, 74-69 W, 75-70	Oxford, Miss. Nashville, Tenn. (SEC-T) Columbia, S.C. Oxford, Miss. Columbia, S.C. St. Louis, Mo. (SEC-T) Oxford, Miss. Oxford, Miss.
1/14/17 1/19/16	L, 56-67 L, 74-77 (OT)	Columbia, S.C. Oxford, Miss.
SERIES NOTI In Columbia: In Oxford: O Netural Site: Postseason: In Overtime: Last 10 Mee	ES South Carolina le le Miss leads, 16- South Carolina le	eads, 12-3 -2 eads, 6-5 eads, 3-0

SERIES HISTORY VS. SOUTH CAROLINA

The programs first met in December of 1960, when South Carolina defeated Ole Miss 85-79. After joining the SEC in 1991, the two began regularly meeting with the Rebels defeating the Gamecocks 76-61 in February of 1992. Overall, the Rebels lead the all-time series 23-21, but the two programs are tied at five games apiece over the last 10 meetings. Under head coach Kermit Davis, the Rebels have won three compared to South Carolina's two.

LAST MEETING: FEBRUARY 15, 2022 (L, 74-77 (OT), Oxford, MISS., SJB PAVILION)

• The Rebels led by one at halftime

29-28, but South Carolina forced overtime before defeating Ole Miss by three.Three Rebels scored 18 points: Matthew Murrell, Nysier Brooks, and Jarkel Joiner.

• Luis Rodriguez had a season-high 13 rebounds.

SCOUTING THE GAMECOCKS

South Carolina enters their matchup with the Rebels with an identical 8-9 record. They opened up the 2022-23 campaign with wins over South Carolina State and Clemson before losing three straight. In conference play, the Gamecocks began with loses to Vanderbilt and Tennessee before defeating Kentucky on January 10th 71-68. In their last game, South Carolina fell to Texas A&M 94-53.

Gregory "GG" Jackson II leads USC in scoring, averaging 15.1 points per game and a team best 6.6 rebounds on the season. One of the top recruits in last year's class, the freshman has averaged 8.5 points per game in the Gamecock's four conference games.

ANOTHER ONE

With an average of 12.4 offensive rebounds per game, the Rebels have been among the best in the country in earning second chances on the glass, currently ranking 43rd in the nation. The team is led by senior transfer **Myles Burns** with 39 offensive rebounds (2.3 per game, 7th in the SEC).

TAKING THE FREE ONES

Junior **Matthew Murrell** is shooting an impressive 89.7% (52-58) from the free throw line to begin the season, which is tops in the SEC and ranks 24th in the country. As it stands, his current percentage would rank as the fourth-best free throw percentage in a single season at Ole Miss.

Ole Miss Men's Basketball - Free Throw Percentage in a Season Top Five

- 1. Chris Warren, 2011: 92.8%
- 2. Stefan Moody, 2015: 90.3%
- 3. David Rhodes, 1972: 90.1%
- 4. Marshall Henderson, 2013: 88.3%
- 5. Deandre Burnett, 2017: 88.1%

BY THE NUMBERS

• Overall. 8-9 • SEC Games 0-5 • Streak L6 • Overtime 0-0 • Home Overall (SEC) 6-5 (0-3) • Road Overall (SEC) 0-3 (0-2) • Neutral Games 2-1 • vs. Ranked Opponents 0-3
Day Games
Monday Games
• Red Jerseys. 1-1 • Navy Jerseys. 0-1 • White Jerseys. 5-3 • White Throwback Jerseys. 1-3 • Powder Blue Jerseys. 1-1
REBELS RECORD WHEN

Leading at the half
Scores 90 points or more
Out-rebounds opponent
Shoots 50 percent or better
 Shoots 40 percent or better from 3-pt 1-0 Shoots between 30-39 percent from 3-pt 5-4 Shoots under 30 percent from 3-pt 2-5
 Shoots 70 percent or better from FT line 3-6 Shoots 60-69 percent from FT line 4-2 Shoots under 60 percent from FT line 1-1
Opp. shoots 50 percent or better0-1 Opp. shoots 40-49 percent4-5 Opp. shoots under 40 percent4-3
 Opp. shoots 40 percent or better from 3-pt 1-3 Opp. shoots between 30-39% from 3-pt 6-3 Opp. shoots under 30 percent from 3-pt 1-3
Commits 15 turnovers or more 4-5 Commits less than 15 turnovers 4-4
Forces 15 turnovers or more
Has less (or same) turnovers than opp 5-3 Has more turnovers than opponent 3-6

BY THE NUMBERS (UNDER DAVIS)

Overall
 Day Games
 Monday Games
• Red Jerseys. 10-16 • Navy Jerseys. 4-12 • White Jerseys. 40-23 • White Throwback Jerseys. 2-6 • Gray Jerseys. 9-4 • Powder Blue Jerseys. 7-9

REBELS' RECORD WHEN... (UNDER DAVIS)

Leading at the half
Scores 90 points or more
Out-rebounds opponent
 Shoots 50 percent or better
 Shoots 40 percent or better from 3-pt20-8 Shoots between 30-39 percent 3-pt37-26 Shoots under 30 percent from 3-pt15-36
 Shoots 70% or better from FT line 48-42 Shoots 60-69 percent from FT line 20-11 Shoots under 60 percent from FT line 4-17
 Opp. shoots 50 percent or better
 Opp. shoots 40% or better from 3-pt 13-31 Opp. shoots between 30-39% from 3-pt 27-18 Opp. shoots under 30% from 3-pt 32-21
Commits 15 turnovers or more 23-29 Commits less than 15 turnovers 49-41
 Forces 15 turnovers or more

WHEN IT COUNTS

Ole Miss has been especially strong in the second half this season, shooting 45.9 percent overall in the back half. Additionally, the Rebels have put up a +2.4 rebounding margin in the second half this season, while junior **Matthew Murrell** is averaging 9.1 points per second half this season. At the ESPN Events Invitational, Ole Miss shot a blistering 55 percent overall, led by 14.3 points per second half by **Amaree Abram**, who was also 5-of-6 from three and a perfect 6-of-6 from the free throw line in the back half.

BLOCK PARTY

The Ole Miss defense currently aver-

ages 65.7 points allowed per game, only letting their opponents top 70 points three times this year. A major part of their defensive identity has been enforcing the paint, as the Rebels rank 25th in the country and fifth in the SEC in blocks per game (5.1). They are led down low by senior transfers **Theo Akwuba** (24 total blocks, 1.4 per game) and **Jayveous McKinnis** (21 total blocks, 1.3 per game).

On January 3 at No. 7 Alabama, Akwuba and McKinnis combined for seven blocks, with Akwuba's four bringing his collegiate career total to 200. He and McKinnis (251 career blocks) are the only two teammates in college basketball with over 200 swats in their careers, and each rank among the top-10 in active career leaders.

DEEP POCKETS

The Rebels' depth has been on full display to begin the season, as the Ole Miss bench has accounted for over a third of the team's scoring through their first 16 games (37.5%, 430 of 1,146 points). The Rebs have topped their opponents in bench points in 12 of 17 contests, and are outscoring their foes' benches by 129 on the year (430 to 301). Their 25.3 points per game off the bench rank 58th across college basketball and fifth in the SEC.

RENAISSANCE MAN

Senior transfer **Myles Burns** has made an immediate impact for the Rebels on both ends of the floor with a unique talent blend as a defensive force and a gogetter on the offensive glass. Burns ranks 37th in the NCAA with an average of 2.2 steals per game, while also ranking seventh in the conference at 2.3 offensive boards per game.

Prior to Ole Miss, Burns had an extraordinary career at Loyola New Orleans, where he was a four-time NAIA All-American and three-time SSAC Defensive Player of the Year. With the Wolf Pack, Burns played in 120 career games with 111 starts, while setting career averages of 15.3 points (1,852), 8.8 rebounds (1,069), 3.0 steals (358), 2.5 assists (298) and 1.0 blocks (116). In Loyola's record book, Burns ranks No. 1 in steals (358), No. 2 all-time in points (1,852), No. 2 in rebounds (1,069), No. 4 in blocks (116) and No. 7 in assists (298), with his 358 steals resting 163 more than any other player in Loyola history.

COMPARING THE TEAMS

Statistic	Ole Miss	South Carolina
Scoring Offense	67.4	64.0
Scoring Defense	65.7	72.3
Scoring Margin	+1.7	-8.3
Field Goal Pct.	.429	.400
Opp. Field Goal Pct.	.412	.470
3-Point Pct.	.288	.321
Opp. 3-Point Pct.	.337	.361
Free Throw Pct.	.693	.638
Rebounds Per Game	37.3	34.6
Opp. Rebounds Per Game	34.6	35.2
Rebound Margin	+2.7	-0.6
Assists Per Game	12.4	10.9
Turnovers Per Game	13.2	13.0
Opp. Turnovers Per Game	12.8	10.8
Turnover Margin	-0.4	-2.2
Steals Per Game	7.4	4.7
Blocks Per Game	5.1	2.9

BELSHOT	Y ARE YOU REA	DY? Ole Miss	IN E	OXFORD			14/15	NOTES	800
GA	AME LEADERS	RD OleMiss RE	BELS	GAME-BY-GAM	E SPECIALTY S	STATS (OLE MI	SS/OPPONENT)		
POINTS	DOUBLE-DIGITS PTS	Opponent	Date	Result	Paint	Off TO	2nd Chance	FB	Bench
Murrell - 11	Murrell - 13	Alcorn State	11-07	W, 73-58	22/22	16/12	31/15	5/12	34/21
Abram - 3	Brakefield - 8	Florida Atlantic	11-11	W, 80-67	42/28	11/14	21/16	9/0	35/14
Brakefield - 3	Abram - 5	Chattanooga	11-15	W, 70-58	28/14	11/9	10/8	15/2	25/2
	Burns - 4	UT Martin	11-18	W, 72-68	28/32	19/18	15/16	11/7	24/19
REBOUNDS	Ruffin - 4	vs. Stanford	11-24	W, 72-68	40/30	11/13	8/13	6/4	4/15
Brakefield - 6	Allen - 3	vs. Siena	11-25	W, 74-62	40/30	16/12	8/7	16/7	14/10
Branonola	Caldwell - 3	vs. Oklahoma	11-27	L, 55-59	26/36	14/15	5/4	13/10	15/23
Burns - 6		at Memphis	12-03	L, 57-68	30/46	14/12	18/9	15/10	28/10
Allen - 2	Akwuba - 2	Valpo	12-10	W, 98-61	64/26	36/0	11/13	20/2	54/25
Mballa - 2	Fagan - 2	UCF	12-14	L, 61-72	30/28	10/18	12/20	10/6	35/6
McKinnis - 2	Mballa - 2	Temple	12-17	W, 63-55	32/18	3/18	12/10	1/0	27/7
Murrell - 2	Ewin - 1	North Alabama	12-20	L, 65-66	36/22	15/14	10/7	14/7	19/32
Abram - 1	McKinnis - 1	Tennessee	12-28	L, 59-63	20/30	13/15	8/16	5/8	25/26
Akwuba - 1		at Alabama	01-03	L, 62-84	36/38	6/12	16/14	4/10	30/23
White - 1	DOUBLE-DIGIT REBS	at MSU	01-07	L, 54-64	24/34	9/10	12/15	16/11	12/28
	Burns - 3	Auburn	01-10	L, 73-82	26/46	9/13	10/7	11/11	27/25
ASSISTS	Akwuba - 1	Georgia at South Carolina	01-14	L, 58-62	32/28	13/8	7/13	14/0	22/15
Ruffin - 6		at South Carolina at Arkansas	01-17						
	Brakefield - 1	Missouri	01-21						
Abram - 5		at Oklahoma State							
Murrell - 5	DOUBLE-DIGIT ASTS	Kentucky	01-28						
Burns - 2		at Vanderbilt	02-04						
Caldwell - 2		at Georgia	02-04						
Brakefield - 1	DOUBLE-DOUBLES	South Carolina	02-07						
	Burns - 1	at Florida	02-15						
20-PT GAMES		MSU	02-13						
Murrell - 5		at Auburn	02-22						
Abram - 1		LSU	02-25						
Abraill - I		Texas A&M	02-28						
		at Missouri	03-04						

TEAM RANKINGS (NCAA TOP-100) • JAN. 15

Totals

	SEC	NCAA	Category
Ole Miss	5	25	Blocks/Game (5.1)
Ole Miss	7	43	Off. Rebonds/Game (12.4)
Ole Miss	5	58	Bench Points/Game (25.3)
Ole Miss	8	75	FG % Defense (.412)
Ole Miss	5	87	Scoring Defense (65.7)
Ole Miss	8	90	Rebounds/Game (37.3)

INDIVIDUAL RANKINGS (NCAA TOP-100) • JAN. 15

	SEC	NCAA	Category
Murrell	1	24	FT % (.897)
Burns	2	37	Total Steals (37)
Burns	4	37	Steals/Game (2.2)
Akwuba	6	97	Blocks/Game (1.4)
Akwuba	6	98	Total Blocks (24)

INDIVIDUAL RANKINGS (SEC TOP-10) • JAN. 15

	Rank	Category
Murrell	1	FT % (.897)
Murrell	3	Minutes/Game (33:54)
Burns	4	Steals/Game (2.2)
Akwuba	6	Blocks/Game (1.4)
Burns	7	Off. Rebounds/Game (2.3)
McKinnis	8	Blocks/Game (1.3)
Burns	9	Rebounds/Game (6.4)
Murrell	9	Points/Game (15.1)

GAME-BY-GAME LEAD/DEFICIT							
Opponent	Date	Result	Largest Lead	Largest Deficit	Time Led	Time Trailed	Time Tied
Alcorn State	11-07	W, 73-58	18 (2nd, 3:11)	5 (1st, 18:41)	31:21	6:00	2:39
Florida Atlantic	11-11	W, 80-67	17 (2nd, 16:08)	2 (1st, 19:32)	36:23	2:35	1:02
Chattanooga	11-15	W, 70-58	16 (2nd, 6:14)	7 (1st, 15:12)	22:24	7:08	10:28
UT Martin	11-18	W, 72-68	10 (2nd, 4:24)	12 (2nd, 17:38)	13:24	24:29	2:07
vs. Stanford	11-24	W, 72-68	11 (2nd, 14:39)		37:36		2:24
vs. Siena	11-25	W, 74-62	14 (2nd, 8:22)	5 (1st, 18:25)	30:04	8:41	1:15
vs. Oklahoma	11-27	L, 55-59	5 (1st, 4:22)	6 (2nd, 9:16)	20:45	12:14	7:01
at Memphis	12-03	L, 57-68		22 (1st, 7:41)		38:06	1:54
Valpo	12-10	W, 98-61	42 (2nd, 4:02)		39:31		0:29
UCF	12-14	L, 61-72		22 (1st, 5:44)		39:42	0:18
Temple	12-17	W, 63-55	8 (2nd, 3:43)	8 (1st, 8:14)	15:08	22:40	2:12
North Alabama	12-20	L, 65-66	10 (1st, 6:02)	5 (2nd, 16:15)	21:55	14:14	3:52
Tennessee	12-28	L, 59-63	10 (1st, 8:24)	7 (2nd, 7:52)	21:59	12:57	5:04
at Alabama	01-03	L, 62-84	3 (1st, 15:11)	27 (2nd, 14:46)	3:13	35:10	1:37
at MSU	01-07	L, 54-64	7 (2nd, 12:43)	13 (2nd, 1:22)	10:14	27:38	2:08
Auburn	01-10	L, 73-82	7 (1st, 13:27)	14 (2nd, 9:29)	13:54	23:00	3:06
Georgia	01-14	L, 58-62	6 (2nd, 16:09)	4 (2nd, 1:04)	21:14	14:31	4:15
at S. Carolina	01-17						
at Arkansas	01-21						
Missouri	01-24						
at Oklahoma St.	01-28						
Kentucky	01-31						
at Vanderbilt	02-04						
at Georgia	02-07						
South Carolina	02-11						
at Florida	02-15						
MSU	02-18						
at Auburn	02-22						
LSU	02-25						
Texas A&M	02-28						
at Missouri	03-04						

556/508

226/223

214/203

185/107

430/301

AP TOP-25 • JAN. 16, 2023

		,		
Ran	k Team (1st-Place)	W-L	Points	Last
1	Houston (34)	17-1	1,460	1
2	Kansas (23)	16-1	1,446	2
2 3	Purdue (3)	16-1	1,382	2 3 4
4	Alabama	15-2	1,347	4
5	UCLA	16-2	1,237	7
6	Gonzaga	16-3	1,178	8
7	Texas	15-2	1,122	10
8	Xavier	15-3	1,047	12
9	Tennessee	14-3	1,019	5
10	Virginia	13-3	926	13
11	Arizona	15-3	838	9
12	Iowa State	13-3	795	14
13	Kansas State	15-2	771	11
14	TCU	14-3	753	17
15	UConn	15-4	668	6
16	Auburn	14-3	553	21
17	Miami (Fla.)	14-3	487	16
18	Charleston	18-1	351	22
19	Clemson	15-3	339	NR
20	Marquette	14-5	306	25
21	Baylor	12-5		NR
22	Providence	14-4	262	19
23	Rutgers	13-5		NR
24	Florida Atlantic	16-1	126	NR
25	Arkansas	12-5	115	15

Others receiving votes: NC State 111, Saint Mary's 106, Arizona State 79, New Mexico 67, Illinois 61, San Diego State 44, Michigan State 29, Duke 24, Wisconsin 14, Creighton 9, Kent State 8, Boise State 6, Texas A&M 5, Ohio State 3, Missouri 3, VCU 2, Iowa 2, North Carolina 1

USA TODAY COACHES TOP-25 • JAN. 16, 2023

		_		_
Rk	Team (Record)	Pts	1st	Prev
1	Houston (17-1)	777	17	1
2	Kansas (16-1)	768	9	2
3	Purdue (16-1)	743	5	3
4	Alabama (15-2)	699	1	4
5	UCLA (16-2)	645	0	6
6	Gonzaga (16-3)	616	0	8
7	Texas (15-2)	574	0	10
8	Xavier (15-3)	555	0	11
9	Tennessee (14-3)	537	0	5
10	Virginia (13-3)	499	0	12
11	Arizona (15-3)	410	0	9
12	lowa State (13-3)	379	0	14
13	TCU (14-3)	372	0	17
14	Connecticut (15-4)	367	0	7
15	Kansas State (15-2)	364	0	13
16	Miami-Florida (14-3)	266	0	15
17	Auburn (14-3)	235	0	22
18	Marquette (14-5)	197	0	23
19	Clemson (15-3)	177	0	NR
20	Providence (14-4)	172	0	19
21	Charleston (18-1)	153	0	24
22	Baylor (12-5)	133	0	NR
23	Illinois (12-5)	97	0	NR
24	Saint Mary's (16-4)	88	0	NR
25	Arkansas (12-5)	82	0	16
	(<i>/ /</i>			

Others receiving votes: Rutgers 74; Duke 64; Florida Atlantic 58; Michigan St. 42; Wisconsin 41; Indiana 32; New Mexico 25; San Diego St. 24; Iowa 23; Ohio St. 21; Missouri 21; Arizona State 20; NC State 16; Kentucky 10; Texas A&M 8; Boise St. 7; Texas Tech 3; North Carolina 3; Nevada 2; Tulane 1 Burns helped lead Loyola to the 2022 NAIA National Championship title, the first in school history since 1945, as the tournament MVP at 19.8 points, 11.8 rebounds and 5.2 steals with four double-doubles in six tournament games.

Burns is no stranger to dominating these two distinct statistical categories, as his 151 offensive rebounds and 152 steals in 2021-22 had no rival in all of college basketball, with the nearest Division I comparison being defending national player of the year Oscar Tshiebwe of Kentucky, who had 179 offensive rebounds and 60 steals last

REBELS IN NCAA CAREER ACTIVE LEADERS (TOP-100)

Name	Categ.	Value	D-I	All Div
McKinnis	Total Reb	1,069	5	5
McKinnis	Total Blk	253	5	7
McKinnis	Dbl-Dbls	38	8	13
McKinnis	Reb/Gm	8.9	10	48
Akwuba	Total Blk	206	10	17
McKinnis	Blk/Gm	2.1	10	26
Mballa	Dbl-Dbls	29	16	35
Mballa	Total Reb	827	26	37
McKinnis	FG%	.609	24	
Akwuba	Blk/Gm	1.7	27	
Mballa	Reb/Gm	7.4	36	151
Mballa	FT Att.	460	42	
Akwuba	Total Reb	689	70	116
Allen	Total Reb	678	78	128
Fagan	Gms Played	135	95	103

season. Furthermore, Burns' 152 steals last season earned him the 2022 Marques Haynes Award, which is given annually to the player with the most steals in all of college basketball, regardless of division.

BEST OF THE BEST

Ole Miss' four senior transfers are among some of the best returning big men in all of college basketball. **Jayveous McKinnis** stands as one of the best returners in the nation this year, currently fifth in total rebounds (1,069), fifth in total blocks (253), eighth in career double-doubles (38), 10th in rebounds per game (8.9), 10th in blocks per game (2.1) and 24th in field goal shooting (.609). McKinnis is one of just nine active players in all of college basketball with 1,000 career rebounds alongside South Alabama's Kevin Samuel (1,211), North Carolina's Armando Bacot (1,187), Nicholls' Manny Littles (1,102), Kentucky's Oscar Tshiebwe (1,077), Lipscomb's Ahsan Asadullah (1,053), LSU's KJ Williams (1,011), Iowa's Filip Rebraca (1,008) and Virginia's Jayden Gardner (1,006). He is also just one of eight, alongside Samuel, Bacot, Tshiebwe, Asadullah, Williams, Rebraca, and Gardner with 1,000 career points (1,146) and 1,000 career rebounds.

Ole Miss ranks highly on the career blocks list with two top-10 entries. McKinnis ranks fifth at 253 swats, while **Theo Akwuba** is 10th at 206. Ole Miss stands as the only school with multiple top-10 active blockers and is the only school with two within the top-25. The Rebel trio of McKinnis (38, No. 8), Mballa (29, No. 16) and Akwuba (17) combine for 84 career double-doubles, with McKinnis and Mballa owning the second-most by a pair of teammates at 67 behind Texas Tech's Almag (41) and Obanor (36) at 77.

* Note: **Myles Burns**' 1,069 career rebounds while at NAIA Loyola New Orleans do not transfer over to the NCAA records lists, but he would rank third in the nation at 1,177 if they did and give Ole Miss a combined 4,440 boards between Burns (1,177), McKinnis (1,069), Mballa (827), Akwuba (689) and **Robert Allen** (678). Burns' combined career total of 1,965 points would also rank No. 20 among all NCAA divisions.

CAN'T BRAKE HIS COMPOSURE

In Ole Miss' game against No. 7 Tennessee, **Jaemyn Brakefield** shot a perfect 4-4 from three-point range, setting a season-high with 18 points in the process. The junior from Jackson, Miss. became just the eighth Rebel in program history to remain perfect from deep in a game with a minimum of four attempts. The last to do so was Devontae Shuler on Dec. 10, 2020 against Jackson State when he went 5-5.

AIN'T WASTING TIME NO MORE

With eight new faces for Ole Miss this season, the Rebel newcomers are already seeing serious minutes, and contributing in all major stat categories.

Newcomer Splits:

Minutes: 52.9% (1,799 of 3,400) Scoring: 45.6% (523 of 1,146) Rebounding: 52.7% (334 of 634) Assists: 46.2% (97 of 210) Steals: 59.5% (75 of 126) Blocks: 82.6% (71 of 86)

Newcomer Scoring:

vs. Alcorn State: 29 of 73 (39.7%) vs. Florida Atlantic: 36 of 80 (45.0%) vs. Chattanooga: 33 of 70 (47.1%) vs. UT Martin: 35 of 72 (48.6%) vs. Stanford: 48 of 72 (66.7%) vs. Siena: 37 of 74 (50.0%) vs. Stanford: 39 of 55 (70.1%) at Memphis: 32 of 57 (56.1%) vs. Valparaiso: 27 of 98 (27.6%) vs. UCF: 38 of 61 (62.3%) vs. Temple: 24 of 63 (38.1%) vs. North Alabama: 26 of 65 (40.0%) vs. Tennessee: 27 of 59 (45.8%) vs. Alabama: 25 of 62 (40.3%) at Mississippi State: 19 of 54 (35.2%) vs. Auburn: 17 of 73 (23.3%) vs. Georgia: 31 of 58 (53.5%)

SEC STANDINGS (JAN. 15)					
School	SEC	Overall			
Alabama	5-0	15-2			
Texas A&M	4-0	12-5			
Auburn	4-1	14-3			
Tennessee	4-1	14-3			
Georgia	3-1	13-4			
Florida	3-2	10-7			
Vanderbilt	2-2	9-8			
Missouri	2-3	13-4			
Kentucky	2-3	11-6			
South Carolina	1-3	8-9			
LSU	1-4	12-5			
Arkansas	1-4	12-5			
Mississippi State	1-4	12-5			
Ole Miss	0-5	8-9			

DYNAMIC DUO

Matthew Murrell and sophomore **Daeshun Ruffin** were a potent combo when on the court together last season, giving Ole Miss two of the SEC's top returning guards for 2022-23. Last year, the duo combined for 24.7 PPG, 5.1 APG, 3.1 SPG, shot a combined .408 from the field and .343 from 3PT.

So far this season the two rank first (Murrell) and third (Ruffin) on the team in scoring average, and have combined for 25.1 PPG, 5.1 APG, and 1.7 SPG in their nine games together.

SUPERLATIVES

BIGGEST OLE MISS LEAD: 42, vs. Valparaiso (12-10-22)

BIGGEST OLE MISS DEFICIT: 27, at #7 Alabama (1-3-23)

BIGGEST OLE MISS LEAD IN A LOSS: 10, 2x, MR: vs. #7 Tennessee (12-29-22)

BIGGEST OLE MISS DEFICIT IN A WIN: 12, vs. UT Martin (11-18-22)

BIGGEST OLE MISS HALFTIME LEAD: 23, vs. Valparaiso (12-10-22)

BIGGEST OLE MISS HALFTIME DEFICIT: 21, at #7 Alabama (1-3-23)

BEST OLE MISS 1ST HALF FG%: 56.4%, vs. Valparaiso (12-10-22)

WORST OLE MISS 1ST HALF FG%: 24.2%, at Memphis (12-03-22)

BEST OLE MISS 2ND HALF FG%: 62.1%, vs. Siena (11-25-22)

WORST OLE MISS 2ND HALF FG%: 28.0%, vs. #7 Tennessee (12-28-22)

MOST POINTS BY OLE MISS IN 1ST HALF: 53, vs. Valparaiso (12-10-22)

FEWEST POINTS BY OLE MISS IN 1ST HALF: 22, at Memphis (12-03-22)

MOST POINTS BY OPPONENT IN 1ST HALF: 44, at #7 Alabama (1-3-23)

FEWEST POINTS BY OPPONENT IN 1ST HALF: 22, vs. Stanford (11-24-22)

MOST POINTS BY OLE MISS IN 2ND HALF: 48, vs. Siena (11-25-22)

FEWEST POINTS BY OLE MISS IN 2ND HALF: 21, vs. Oklahoma (11-27-22)

MOST POINTS BY OPPONENT IN 2ND HALF: 48, vs. Auburn (01-10-23)

FEWEST POINTS BY OPPONENT IN 2ND HALF: 25, vs. Chattanooga (11-15-22)

BIGGEST HALFTIME LEAD BLOWN: 6, vs. #7 Tennessee (12-28-22)

BIGGEST HALFTIME DEFICIT ERASED: 7, vs. UT Martin (11-18-22)

BIGGEST MARGIN OF VICTORY: 37, vs. Valparaiso (12-10-22)

BIGGEST MARGIN OF DEFEAT: 22, at #7 Alabama (1-3-23)

DIAPER DANDY!

Amaree Abram came into the ESPN Events Invitational as a skilled but inexperienced freshman point guard filling in for the injured **Daeshun Ruffin**, but came out of it as a serious scoring threat for the Rebels. Abram was named the SEC Co-Freshman of the Week for his efforts in Orlando, leading the Rebels to a 2-1 record and a trip to the title game against Oklahoma. All told, Abram accounted for 30.1 percent of all Rebel scoring in the tournament, averaging 20.7 points per game across three contests against Stanford (26 points; W, 72-68), Siena (19 points; W, 74-62) and Oklahoma (17 points; L, 59-55). He also averaged 3.3 assists, 3.0 rebounds and 1.0 steals, while shooting .641 overall (25-39), .750 from three (6-8) and a perfect 6-of-6 from the free throw line.

Abram scored a career and Ole Miss team season-high 26 points against Stanford in the opener, the most points scored by a Rebel freshman since 2018-19 (26, Blake Hinson, at Mississippi State, Jan. 12, 2019) and the most by a Rebel freshman in a non-conference game since 2011-12 (27, Jarvis Summers, at Penn State, Dec. 4, 2011). He scored 43 of his 62 total points in the second

OLE MISS IN WINS VS. LOSSES Wins Category Losses <u>Change</u> Scoring 75.3 60.4 +14.9Scoring Defense 62.1 68.9 -6.8 Scoring Margin +13.1-8.5 +21.6 FG% .467 .393 +.0743PT% .320 .262 +.058 FT% .681 .708 -.027 Opp. FG% .390 .431 -.041 Opp. 3PT% .342 .331 +.01140.5 Rebounds 344 +6.1Reb. Margin +9.0-2.9 +11.9Assists 13.9 11.0 +2.9Steals 9.3 5.8 +3.5Blocks 4.0 6.0 -2.0 Turnovers 12.6 13.7 -1.1 Turnovers Forced 14.6 11.1 +3.5

halves of games at the Invitational, averaging 14.3 points in the back half while shooting .696 overall (16-23), .833 from three (5-6) and a perfect 6-of-6 from the free throw line.

Abram -- a native of Port Arthur, Texas -- came to Ole Miss from Southern California Academy, where he was a four-star ESPN Top-100 prospect (No. 98 overall).

A TASTE OF REVENGE

On Dec. 10th, the Ole Miss Rebels took on Valparaiso for the first time since the 1998 NCAA Tournament upset, defeating them 98-61 and setting a new program record for points scored in the SJB Pavilion. The Rebels never trailed in the game and dominated the secondary stats such as points off turnovers (36 to 0), points in the paint (64 to 26), fast break points (20 to 2), and points off the bench (54 to 25).

THROUGH THE FIRE

Ole Miss has faced off with some of the best competition college basketball has to offer, as the Rebels current strength of schedule ranks sixth in the nation. With a combined opponent record of 182-99 (0.648), they have taken on nine foes with a current NET ranking in the top-100, including seven in the top-50 and two in the top-10.

GUESS WHO'S BACK?

After missing the final month of the season last year and first seven games of the 2022-23 season, **Daeshun Ruffin** returned to action on Dec. 3 against Memphis, coming off the bench and playing 14 minutes. Tearing his ACL at No. 25 LSU on Feb. 1 last season following an incredible effort to help the Rebels earn their second AP Top-25 win of the year, Ruffin's return this season was delayed due to a minor bone bruise. In nine games since his return, he ranks third on the team with 8.6 points per game and leads the team with 2.9 assists per contest while averaging 17.0 minutes. His 20.1 points per 40 minutes lead the Rebels so far this season.

Last year against LSU, Ruffin led Ole Miss with 19 points, three assists and two steals alongside a 6-of-11 line from the field, a 2-of-4 clip from three and a perfect 5-of-5 from the free throw line in 20 minutes of action. Ruffin had been electric since returning to the team following an eight-game absence due to a broken right hand suffered in last year's season opener against New Orleans. On the season, Ruffin averaged a team-high 2.3 steals per game and led the Rebels with a 52-of-69 (.754) clip from the charity stripe, to go along with 12.6 points, 3.4 assists and 1.5 rebounds per game. In SEC season he was just as impressive against some of the best in the nation, ranking at the time of his injury second in the conference in SEC-only action in steals (2.7/game), ninth in free throw shooting (.833) and 10th in assists (3.9/game).

Ruffin was named SEC Freshman of the Week on Jan. 31 – the first such honor by a Rebel since Jarvis Summers on Dec. 5, 2011. His honor came courtesy of an excellent three-game stretch from Jan. 24-29, during which he averaged 16.0 points, 3.0 assists, 2.0 steals with a 19-of-24 (.792) mark from the free throw line – at one point hitting 14 in a row during those three games. Ruffin was on pace to break Elston Turner's 1978 record for steals by a freshman of 47, but ended his season at 32 swipes. Ruffin came to Ole Miss following a superb high school career at Callaway High School in Jackson, Miss., joining as the first McDonald's All-American signee in program history.

YEAR FIVE FOR COACH DAVIS

Kermit Davis enters his fifth season at the helm of Ole Miss basketball. Over his first four seasons, Davis has led the Rebels to a pair of postseason appearances, going to the NCAA Tournament in 2019 and the NIT in 2021 (2020 postseason was cancelled due to COVID-19). With 72 victories as head coach of the Rebels, Davis is one of only four coaches in Ole Miss history to rack up at least 50 wins over their first three seasons. A nine-time conference coach of the year, Davis has 475 career Division I wins over 25 seasons, including stints at Middle Tennessee, Idaho and Texas A&M. In 28 seasons as a college basketball head coach, he has amassed 541 wins.

DAVIS ERA TRENDS TO WATCH

- 58-24 when leading at half
- 6-0 when scoring 90+, 30-4 when scoring 80+, 56-23 when scoring 70+
- 51-21 when winning the rebounding battle
- 33-5 when at 50 percent shooting or better
- · 20-8 when shooting 40 percent or better from three
- 39-9 when keeping opponents below 40 percent shooting

WHAT'S BACK?

Letterwinners Returning/Lost: 6/8 Starters Returning/Lost: 2/3 3-Pointers: 127 of 222 (57.2%) - 26.6% from Matthew Murrell Points: 1,116 of 2,180 (51.2%) - 17.1% from Matthew Murrell Assists: 198 of 422 (46.9%) Steals: 104 of 227 (45.8%) Rebounds: 403 of 1,070 (37.7%) Blocks: 27 of 89 (30.3%)

COACH DAVIS ON REBEL NEWCOMERS

#00 Jayveous McKinnis: "Jayveous had a fantastic career at Jackson State. He is an elite-level athlete. He was second in the nation in rebounding two years ago, and against us two seasons ago he had 12 points, 12 rebounds and three blocks. I think Jay will continue to make great strides facing-up and shooting the ball. He comes from a great family, and he is truly Mississippi Made."

#1 Amaree Abram: "Amaree is one of the very best two-way players in the '22 class. He plays with great pace, he's super competitive, and he can score at all three levels."

#2 TJ Caldwell: "TJ Caldwell we feel is one of the most athletic players in the class of 2022. He comes from an unbelievable family. We watched him a bunch on the EYBL circuit this summer. He can shoot from three, he has a great pull-up game, he can be an elite defender, he can play the one and the two. TJ is going to be a great addition to Ole Miss basketball."

OPPONENT NET RATINGS (JAN. 15)

		,
Opponent	NET	Result
Alcorn State	251	W, 73-58
Florida Atlantic	13	W, 80-67
Chattanooga	133	W, 70-58
UT Martin	254	W, 72-68
Stanford	152	W, 72-68
Siena	147	W, 74-62
Oklahoma	45	L, 55-59
Memphis	50	L, 57-68
Valparaiso	317	W, 98-61
UCF	43	L, 61-72
Temple	153	W, 63-55
North Alabama	305	L, 65-66
Tennessee	2	L, 59-63
Alabama	3	L, 62-84
MSU	52	L, 54-64
Auburn	25	L, 73-82
Georgia	93	L, 58-62
South Carolina	269	
Arkansas	26	
Missouri	53	
Oklahoma State	56	
Kentucky	42	
Vanderbilt	92	
Georgia	93	
South Carolina	269	
Florida	48	
MSU	52	
Auburn	25	
LSU	110	
Texas A&M	57	
Missouri	53	

OLE MISS NET RATINGS (JAN. 15)

Record Net SOS Future SOS 8-9 113 6 53 NCAA MEN'S BASKETBALL TOP-10 SOS (JAN. 15)

Team	Conf.	<u> Opp. W-L (Pct.)</u>
1. Alabama	SEC	193-92 (0.677)
2. Oregon	Pac-12	205-104 (0.663)
3. Creighton	Big East	206-106 (0.660)
4. Gonzaga	WCC	203-106 (0.657)
5. San Diego St.	MWC	184-99 (0.650)
6. Ole Miss	SEC	182-99 (0.648)
7. Kansas	Big 12	182-100 (0.645)
Arkansas	SEC	185-102 (0.645)

SEC

MWC

9. Vanderbilt

10. Nevada

184-102 (0.643)

196-110 (0.641)

#3 Myles Burns: "Some have thought Myles was the most impactful player in NAIA basketball since Dennis Rodman. Myles has an unbelievable motor and is super athletic in the open floor. He led the NAIA with 151 offensive rebounds and had the most steals by a player at any collegiate level during the 21-22 season. Myles is a fantastic student, a terrific teammate, and has been coached at a very high level by Stacy Hollowell."

#10 Theo Akwuba: "Theo has tremendous presence with a 7-6 wingspan, and he has ranked in the top-10 of college basketball in blocks and offensive rebounds. He is a fantastic rim runner, he has great hands and possesses an unbelievable work ethic. Theo has made great strides offensively at Louisiana, and we feel he will continue to make a huge jump in expanding his offensive game in the SEC."

#12 Malique Ewin: "We watched Malique, and what we loved was his size and his skill. He can drive it, he can make a three, he can really pass it. He's got real good footwork around the post."

#13 Robert Cowherd: "Robert is one of the toughest guys in the class of '22. He's like TJ, he's an elite shooter. He can really shoot it from three. He's got great size at 6-5, and he's really tough. He's one of those guys you go watch in practice and in games and he's the first on the floor. He understands basketball, he has a good IQ and comes from an unbelievable family. (He played) for a really good team in California, and we think Robert will have a great year."

#33 Josh Mballa: "Josh Mballa has an unbelievable motor and a fantastic work ethic, and he brings great talent, character and experience to Ole Miss. He's already a 1,000-point scorer with nearly 800 rebounds and 29 career double-doubles. I'm impressed with Josh's skill level and feel he will make a great jump playmaking this season in the SEC."

HIGHLY-TOUTED FRESHMAN CLASS

Ole Miss' freshman class isn't just highly thought of by the Rebel coaches, but by the national recruiting services as well. This Ole Miss class ended up No. 12 in ESPN's final rankings, with three top-100 players and all four owning a four-star rating.

#1 Amaree Abram • G • 6-4, 190 • Port Arthur, Texas • Southern California Academy

ESPN No. 98 overall, 4-star prospect ... No. 20 PG nationally, No. 11 player from Texas ... Avg 16 pts, 7 ast in senior season at Southern California Academy ... 2022 McDonald's All-America nominee (West Region) ... Played with Robert Cowherd.

<u>#2 **TJ Caldwell** • G • 6-4, 190 • Dallas, Texas • Faith Family Academy</u>

ESPN No. 97 overall, 4-star prospect ... No. 19 SG nationally, No. 10 player from Texas ... 3x UIL Class 4A state champ ... 2022 TABC Class 4A PotY ... 24K Showcase ... All-State, All-Region, First-Team All-District.

#12 Malique Ewin • F • 6-10, 220 • Lawrenceville, Ga. • Berkmar

ESPN No. 81 overall, 4-star center ... No. 19 C nationally, No. 4 player from Georgia ... GA Region 7-AAAAAAA Player of the Year ... All-State, All-Metro, All-County ... 2x Gwinnett Daily Post Super Six.

#13 Robert Cowherd • G • 6-5, 195 • Grayson, Ga. • Southern California Academy

4-star SG ... No. 29 SG nationally, No. 24 player from California ... GA Region 4-AAAAAAA 1st-Team All-Region ... 2nd-Team All-State in GA ... Played with fellow Rebel Amaree Abram ... 2022 McDonald's All-America nominee (West Region).

WELCOME TO THE 'SIP

The pipeline hasn't shut off for the Rebels yet, as Ole Miss added four more highly-ranked recruits for the 2023-24 class. Included in that are three four-star prospects and two ESPN 100 signees, helping push Ole Miss to No. 13 nationally and No. 3 in the SEC. in the current ESPN top recruiting classes for next year.

Jordan Burks • G/F • 6-8, 200 • Decatur, Ala. • Southern California Academy

ESPN 4-star prospect (82 grade) ... ESPN No. 11 forward in Florida (prior to transferring to SCA) ... ESPN No. 20 forward nationally.

Coach Davis: "At 6-8 and 200 pounds, he's a big wing who is really athletic in the open floor. He's a good shooter, has great length, has unbelievable upside, and he's off to a great start with an outstanding Southern California Academy program."

Jacob Gazzo • F •6-8, 210 • McComb, Miss. • Briarcrest Christian School

ESPN 3-star rated prospect ... ESPN No. 3 player in Mississippi ... ESPN No. 52 forward nationally

Coach Davis: "Jacob has been committed to us now for a couple of years. He's an athletic 6-8, 210 pounds. He's an excellent shooter as a power forward. He's transferred to Briarcrest. He had a significant injury in the summer, and now he's about to get cleared pretty soon to go back to 5-on-5. An unbelievable family, a great guy, and we think Jacob has great upside at Ole Miss."

Josh Hubbard • PG • 6-0, 185 • Madison, Miss. • Madison-Ridgeland Academy

ESPN 4-star rated prospect (93 grade) ... ESPN Top-100 (No. 74) ... ESPN No. 1 player in Mississippi ... ESPN No. 18 point guard nationally ... 247Composite 4-star rated prospect (0.9609 grade) ... 247Composite No. 1 player in Mississippi ... 247Composite No. 14 point guard nationally ... 247Composite No. 92 player nationally.

Coach Davis: "Josh Hubbard is the No. 1 rated player in Mississippi. We've been involved with Josh for a long time. I think he's as explosive of an athlete at his position as a point guard as anybody in his class. He's a phenomenal shooter, and a fantastic guy. He comes from an unbelievable family, and a really successful and winning program at MRA."

Rashaud Marshall • F • 6-8, 235 • Blytheville, Ark. • Blytheville HS

ESPN 4-star rated prospect (82 grade) ... ESPN Top-100 (No. 96) ... ESPN No. 2 player in Arkansas ... ESPN No. 15 center nationally ... 247/247Composite 4-star rated prospect (92/0.9642 grade) ... 247/247Composite No. 1 player in Arkansas ... 247/247Composite No. 11 center nationally ... 247 No. 79 player nationally.

Coach Davis: "He's rated as the No. 1 player in Arkansas, and at 6-9, 235 pounds he is an explosive, tough and physical player with a great motor. Rashaud is going to have an unbelievable senior year, and he plays for a really good Blytheville program."

EXPERIENCE FROM THE PORTAL

Ole Miss went into the portal looking for experienced big men, and came away with four of the most well-seasoned options available. Those four senior transfers -- F **Theo Akwuba**, F **Myles Burns**, F **Josh Mballa** and F **Jayveous McKinnis** -- hold an incredible combined career stat lines across their respective careers prior to Ole Miss:

Combined Career Stats (NAIA included for Burns):

- 489 games played
- 376 games started
- 4,987 points
- 3,762 rebounds
- 666 steals (395 from Burns alone)
- 659 blocks

#00 Jayveous McKinnis • F • 6-7, 225 • Pearl, Miss. • Jackson State

38 dbl-dbls ... 104 games, 98 starts at Jackson St. ... JSU top-10 in reb. (2nd, 1,010), reb/gm (2nd, 9.7), blks (3rd, 232), blks/gm (3rd, 2.2) ... 1,080 career pts ... 2x HBCU All-American ... 3x SWAC Def. PotY ... 4x All-SWAC.

#3 Myles Burns • F • 6-6, 210 • Houston, Texas • Loyola New Orleans

120 games, 111 starts at Loyola New Orleans ... 1,852 pts, 1,069 reb, 358 stl, 298 ast, 116 blk ... 4x NAIA All-American ... 4x First-Team All-SSAC ... 3x SSAC Def. PotY ... 2022 Marques Haynes Award (most steals in all of college basketball, regardless of division) ... Led Loyola to 2022 NAIA title.

#10 Theo Akwuba • F • 6-11, 225 • Montgomery, Ala. • Portland / Louisiana

103 games, 70 starts, 710 pts, 639 reb, 182 blk at Portland & Louisiana ... 2021 Sun Belt Def. PotY, 2nd-Team All-Conf. ... At La.: No. 3 all-time in blk/gm (2.3), No. 6 in reb/gm (8.6) ... 2020-21: only NCAA player top-10 in blks and o-reb.

#33 Josh Mballa • F • 6-7, 220 • Bordeaux, France • Texas Tech / Buffalo

99 games, 64 starts, 1,058 pts, 790 reb, 71 blk at Texas Tech & Buffalo ... 2x All-MAC ... 2021 MAC Def. PotY ... Buffalo No. 2 in reb/gm (9.6), o-reb (461), No. 5 reb (785) ... 29 career double-doubles.

			GAME-I	BY-GAME STARTI	NG LINEUPS				
Opponent	Date	Result	PG	G	G	G/F	F/C	Lineup	Record
Alcorn State	11-07	W, 73-58	Abram	Murrell	Burns	Brakefield	Allen	#1	1-0
Florida Atlantic	11-11	W, 80-67	Abram	Murrell	Burns	Brakefield	Akwuba	#2	1-0
Chattanooga	11-15	W, 70-58	Abram	Murrell	Burns	Brakefield	Mballa	#3	1-0
UT Martin	11-18	W, 72-68	Abram	Murrell	Burns	Brakefield	Akwuba	#2	2-0
Stanford	11-24	W, 72-68	Abram	Murrell	Burns	Brakefield	McKinnis	#4	1-0
Siena	11-25	W, 74-62	Abram	Murrell	Burns	Brakefield	McKinnis	#4	2-0
Oklahoma	11-27	L, 55-59	Abram	Murrell	Burns	Brakefield	McKinnis	#4	2-1
Memphis	12-03	L, 57-68	Abram	Murrell	Burns	Brakefield	Allen	#1	1-1
Valparaiso	12-10	W, 98-61	Abram	Murrell	Burns	Brakefield	McKinnis	#4	3-1
UCF	12-14	L, 61-72	Ruffin	Murrell	Burns	Brakefield	McKinnis	#5	0-1
Temple	12-17	W, 63-55	Abram	Murrell	Burns	Mballa	McKinnis	#6	1-0
North Alabama	12-20	L, 65-66	Abram	Murrell	Burns	Brakefield	McKinnis	#4	3-2
#7 Tennessee	12-28	L, 59-63	Caldwell	Murrell	Burns	Brakefield	McKinnis	#7	0-1
#7 Alabama	01-03	L, 62-84	Caldwell	Murrell	Burns	Brakefield	McKinnis	#7	0-2
Mississippi State	01-07	L, 54-64	Caldwell	Murrell	Burns	Brakefield	Akwuba	#8	0-1
#21 Auburn	01-10	L, 73-82	Caldwell	Murrell	Murrell Burns Brakefield Akwuba		#8	0-2	
Georgia	01-14	L, 58-62	Abram	Murrell	Fagan	Brakefield	Akwuba	#9	0-1

	l	REBEL STARTING/GA	MES PLAYED HISTORY		
	<u>CAREER STARTS</u>		<u>C.</u>	AREER GAMES PLAYED	
Name	Season	Career	Name	Season	Career
Amaree Abram	12	12	Amaree Abram	17	17
Theo Akwuba	5	75	Theo Akwuba	17	120
Robert Allen	2	75	Robert Allen	17	118
Jaemyn Brakefield	16	43	Jaemyn Brakefield	17	71
Myles Burns	16	16	Myles Burns	17	17
TJ Caldwell	4	4	TJ Caldwell	17	17
Robert Cowherd	0	0	Robert Cowherd	0	0
Malique Ewin	0	0	Malique Ewin	14	14
Tye Fagan	1	41	Tye Fagan	14	135
Josh Mballa	2	66	Josh Mballa	13	112
Jayveous McKinnis	9	108	Jayveous McKinnis	16	120
Matthew Murrell	17	44	Matthew Murrell	17	76
Daeshun Ruffin	1	11	Daeshun Ruffin	9	23
James White	0	1	James White	15	33

SEASON STATS

OVERALL STATS

Game Records					Score by Periods				
Record	Overall	Home	Away	Neutral	Team	1st	2nd	ОТ	тот
ALL GAMES	8-9	6-5	0-3	2-1		-	620	0	-
CONFERENCE	0-5	0-3	0-2	0-0	Ole Miss	526		0	1146
NON-CONFERENCE	8-4	6-2	0-1	2-1	Opponents	535	582	0	1117

Team Box Score

0 1

SEASON STATS

No	Player				Tota	I	3-Poi				;											
NO.	Player	GP-GS	MIN	AVG	FG-FGA	FG%	3FG-3FGA	3FG%	FT-FTA	FT%	OFF	DEF	тот	AVG	PF	DQ	Α	то	BLK	STL	PTS	AVG
11	MURRELL, Matthew	17-17	576:10	33.9	86-223	.386	33-117	.282	52-58	.897	13	45	58	3.4	29	2	44	31	3	25	257	15.1
4	BRAKEFIELD, Jaemyn	17-16	413:48	24.3	56-106	.528	16-41	.390	25-40	.625	19	71	90	5.3	20	0	19	23	4	8	153	9.0
24	RUFFIN, Daeshun	9-1	155:11	17.2	29-75	.387	6-27	.222	13-17	.765	1	9	10	1.1	23	2	26	12	1	5	77	8.6
1	ABRAM, Amaree	17-12	339:06	19.9	57-129	.442	16-48	.333	10-12	.833	4	32	36	2.1	34	1	34	35	3	10	140	8.2
3	BURNS, Myles	17-16	432:43	25.5	45-113	.398	3-29	.103	20-32	.625	39	69	108	6.4	30	0	19	21	10	37	113	6.6
2	CALDWELL, TJ	17-4	296:21	17.4	24-72	.333	10-30	.333	18-22	.818	7	21	28	1.6	27	0	24	18	2	8	76	4.5
33	MBALLA, Josh	13-2	136:03	10.5	19-37	.514	2-2	1.000	14-23	.609	21	16	37	2.8	13	0	4	13	3	6	54	4.2
00	MCKINNIS, Jayveous	16-10	278:56	17.4	30-48	.625	0-0	.000	6-19	.316	23	36	59	3.7	30	0	6	8	21	9	66	4.1
21	ALLEN, Robert	17-1	210:55	12.4	18-41	.439	0-6	.000	23-34	.676	21	26	47	2.8	19	0	9	18	6	8	59	3.5
10	AKWUBA, Theo	17-5	239:54	14.1	22-46	.478	0-0	.000	10-19	.526	21	29	50	2.9	31	0	5	18	24	4	54	3.2
5	WHITE, James	15-0	153:30	10.2	18-56	.321	2-12	.167	5-8	.625	5	20	25	1.7	13	0	11	5	1	1	43	2.9
14	FAGAN, Tye	14-1	107:41	7.7	12-29	.414	7-18	.389	3-4	.750	1	10	11	0.8	1	0	4	7	0	4	34	2.4
12	EWIN, Malique	14-0	86:03	6.1	8-14	.571	0-0	.000	4-5	.800	3	13	16	1.1	5	0	5	7	8	1	20	1.4
Теа	m										33	26	59					8				
Tot	al	17	3426		424-989	.429	95-330	.288	203-293	.693	211	423	634	37.3	275	5	210	224	86	126	1146	67.4
Ор	ponents	17	3400		406-986	.412	103-306	.337	202-279	.724	196	392	588	34.6	271	5	230	217	51	131	1117	65.7

Team Statistics

	ОМ	OPP			
Scoring	1146	1117			
Points per game	67.4	65.7			
Scoring margin	+1.7	-			
Field goals-att	424-989	406-986			
Field goal pct	.429	.412			
3 point fg-att	95-330	103-306			
3-point FG pct	.288	.337			
3-pt FG made per game	5.6	6.1			
Free throws-att	203-293	202-279			
Free throw pct	.693	.724			
F-Throws made per game	11.9	11.9			
Rebounds	634	588			
Rebounds per game	37.3	34.6			
Rebounding margin	+2.7	-			
Assists	210	230			
Assists per game	12.4	13.5			
Turnovers	224	217			
Turnovers per game	13.2	12.8			
Turnover margin	-0.4	-			
Assist/turnover ratio	0.9	1.1			
Steals	126	131			
Steals per game	7.4	7.7			
Blocks	86	51			
Blocks per game	5.1	3.0			
Winning streak	0	-			
Home win streak	0	-			
Attendance	63933	31064			
Home games-Avg/Game	11-5812	3-10355			
Neutral site-Avg/Game	-	3-742			

Team Results				
Date	Opponent		Score	Att.
11/07/2022	Alcorn	W	73-58	5990
11/11/2022	Fla. Atlantic	W	80-67	5974
11/15/2022	Chattanooga	W	70-58	5479
11/18/2022	UT Martin	W	72-68	5024
11/24/2022	vs Stanford	W	72-68	1211
11/25/2022	vs Siena	W	74-62	0
11/27/2022	vs Oklahoma	L	55-59	1014
12/03/2022	at Memphis	L	57-68	13264
12/10/2022	Valparaiso	W	98-61	5517
12/14/2022	UCF	L	61-72	5215
12/17/2022	Temple	W	63-55	6154
12/20/2022	North Ala.	L	65-66	5477
12/28/2022	Tennessee	L	59-63	7013
01/03/2023	at Alabama	L	62-84	8505
01/07/2023	at Mississippi St.	L	54-64	9295
01/10/2023	Auburn	L	73-82	5973
01/14/2023	Georgia	L	58-62	6117

CONFERENCE

Game Records					Score by Periods				
Record	Overall	Home	Away	Neutral	Team	1st	2nd	ОТ	тот
ALL GAMES	0-5	0-3	0-2	0-0	Ole Miss	144	-	0	306
CONFERENCE	0-5	0-3	0-2	0-0	OIE MISS			0	
NON-CONFERENCE	0-0	0-0	0-0	0-0	Opponents	162	193	0	355

Team Box Score

No	Blaver				Tota	ıl	3-Poir	nt	F-Thr	row	w Rebounds			5								
NO.	Player	GP-GS	MIN	AVG	FG-FGA	FG%	3FG-3FGA	3FG%	FT-FTA	FT%	OFF	DEF	тот	AVG	PF	DQ	Α	то	BLK	STL	PTS	AVG
11	MURRELL, Matthew	5-5	180:25	36.1	23-68	.338	6-36	.167	18-19	.947	2	12	14	2.8	8	1	14	10	0	4	70	14.0
4	BRAKEFIELD, Jaemyn	5-5	153:54	30.8	22-40	.550	8-15	.533	9-16	.563	6	24	30	6.0	11	0	3	10	3	3	61	12.2
24	RUFFIN, Daeshun	4-0	60:56	15.2	11-34	.324	2-16	.125	5-5	1.000	0	3	3	0.8	15	2	8	5	1	2	29	7.3
1	ABRAM, Amaree	5-1	78:19	15.7	14-36	.389	3-16	.188	1-2	.500	2	8	10	2.0	8	0	6	8	2	2	32	6.4
3	BURNS, Myles	5-4	129:05	25.8	10-28	.357	1-6	.167	6-7	.857	5	21	26	5.2	10	0	6	9	1	6	27	5.4
10	AKWUBA, Theo	5-3	93:45	18.8	8-14	.571	0-0	.000	5-8	.625	7	12	19	3.8	11	0	1	5	11	3	21	4.2
14	FAGAN, Tye	4-1	38:10	9.5	5-11	.455	3-7	.429	2-2	1.000	0	5	5	1.3	0	0	3	5	0	0	15	3.8
00	MCKINNIS, Jayveous	5-2	99:09	19.8	8-15	.533	0-0	.000	2-7	.286	5	14	19	3.8	8	0	1	1	9	1	18	3.6
2	CALDWELL, TJ	5-4	97:42	19.5	4-23	.174	2-10	.200	5-6	.833	1	10	11	2.2	13	0	6	3	1	2	15	3.0
5	WHITE, James	3-0	18:44	6.2	2-6	.333	1-3	.333	0-0	.000	0	0	0	0.0	3	0	1	0	0	0	5	1.7
21	ALLEN, Robert	5-0	31:12	6.2	2-5	.400	0-1	.000	3-4	.750	5	4	9	1.8	6	0	3	3	0	1	7	1.4
12	EWIN, Malique	3-0	27:21	9.1	1-3	.333	0-0	.000	2-2	1.000	1	5	6	2.0	2	0	0	2	0	0	4	1.3
33	MBALLA, Josh	2-0	11:15	5.6	1-4	.250	0-0	.000	0-0	.000	2	0	2	1.0	1	0	0	1	0	0	2	1.0
Tea	m										15	3	18					3				
Tot	al	5	1020		111-287	.387	26-110	.236	58-78	.744	51	121	172	34.4	96	3	52	65	28	24	306	61.2
Op	ponents	5	1000		124-290	.428	28-86	.326	79-113	.699	64	132	196	39.2	71	2	71	51	14	41	355	71.0

NON-CONFERENCE

Game Records					Score by Periods				
Record	Overall	Home	Away	Neutral	Team	1st	2nd	ОТ	тот
ALL GAMES	8-4	6-2	0-1	2-1	Ole Miss	382	458	0	840
CONFERENCE	0-0	0-0	0-0	0-0				0	
NON-CONFERENCE	8-4	6-2	0-1	2-1	Opponents	373	389	0	762

Na	Diawar				Tota		3-Poi	nt	F-Thre	w		Rebo	ounds	;								
NO.	Player	GP-GS	MIN	AVG	FG-FGA	FG%	3FG-3FGA	3FG%	FT-FTA	FT%	OFF	DEF	тот	AVG	PF	DQ	Α	то	BLK	STL	PTS	AVG
11	MURRELL, Matthew	12-12	395:45	33.0	63-155	.406	27-81	.333	34-39	.872	11	33	44	3.7	21	1	30	21	3	21	187	15.6
24	RUFFIN, Daeshun	5-1	94:15	18.9	18-41	.439	4-11	.364	8-12	.667	1	6	7	1.4	8	0	18	7	0	3	48	9.6
1	ABRAM, Amaree	12-11	260:47	21.7	43-93	.462	13-32	.406	9-10	.900	2	24	26	2.2	26	1	28	27	1	8	108	9.0
4	BRAKEFIELD, Jaemyn	12-11	259:53	21.7	34-66	.515	8-26	.308	16-24	.667	13	47	60	5.0	9	0	16	13	1	5	92	7.7
3	BURNS, Myles	12-12	303:37	25.3	35-85	.412	2-23	.087	14-25	.560	34	48	82	6.8	20	0	13	12	9	31	86	7.2
2	CALDWELL, TJ	12-0	198:40	16.6	20-49	.408	8-20	.400	13-16	.813	6	11	17	1.4	14	0	18	15	1	6	61	5.1
33	MBALLA, Josh	11-2	124:48	11.3	18-33	.545	2-2	1.000	14-23	.609	19	16	35	3.2	12	0	4	12	3	6	52	4.7
00	MCKINNIS, Jayveous	11-8	179:47	16.3	22-33	.667	0-0	.000	4-12	.333	18	22	40	3.6	22	0	5	7	12	8	48	4.4
21	ALLEN, Robert	12-1	179:43	15.0	16-36	.444	0-5	.000	20-30	.667	16	22	38	3.2	13	0	6	15	6	7	52	4.3
5	WHITE, James	12-0	134:46	11.2	16-50	.320	1-9	.111	5-8	.625	5	20	25	2.1	10	0	10	5	1	1	38	3.2
10	AKWUBA, Theo	12-2	146:08	12.2	14-32	.438	0-0	.000	5-11	.455	14	17	31	2.6	20	0	4	13	13	1	33	2.8
14	FAGAN, Tye	10-0	69:31	7.0	7-18	.389	4-11	.364	1-2	.500	1	5	6	0.6	1	0	1	2	0	4	19	1.9
12	EWIN, Malique	11-0	58:42	5.3	7-11	.636	0-0	.000	2-3	.667	2	8	10	0.9	3	0	5	5	8	1	16	1.5
Tea	im										18	23	41					5				
Tot	tal	12	2406		313-702	.446	69-220	.314	145-215	.674	160	302	462	38.5	179	2	158	159	58	102	840	70.0
Op	ponents	12	2400		282-696	.405	75-220	.341	123-166	.741	132	260	392	32.7	200	3	159	166	37	90	762	63.5

SEASON STATS

0

s,

HOME STATS

Gan	e Records								Score by	Period	ls											
Reco	· · · · · · · · · · · · · · · · · · ·		Ove		Home			eutral	Team						1st		2	nd	C	т		тот
	GAMES			6-5	6-5		0-0	0-0	Ole Miss						369		4	.03		0		772
	FERENCE			0-3	0-3		0-0	0-0	Opponent	c .					348			64		0		712
NON	-CONFERENCE			6-2	6-2		0-0	0-0	opponent	5				-	940			04		0		/12
Tea	m Box Score																					
Ne	Diavar				Tota	I	3-Poi	nt	F-Thro	w		Rebo	ounds	5								
110.	Player	GP-GS	MIN	AVG	FG-FGA	FG%	3FG-3FGA	3FG%	FT-FTA	FT%	OFF	DEF	тот	AVG	PF	DQ	Α	то	BLK	STL	PTS	AVG
11	MURRELL, Matthew	11-11	387:32	35.2	61-154	.396	26-84	.310	40-43	.930	10	35	45	4.1	16	1	32	23	2	19	188	17.1
24	RUFFIN, Daeshun	6-1	105:01	17.5	22-48	.458	6-17	.353	9-12	.750	1	7	8	1.3	12	0	16	8	0	2	59	9.8
4	BRAKEFIELD, Jaemyn	11-10	231:50	21.1	31-61	.508	10-24	.417	18-28	.643	11	36	47	4.3	10	0	10	14	3	4	90	8.2
3	BURNS, Myles	11-10	265:58	24.2	32-73	.438	2-19	.105	13-24	.542	26	47	73	6.6	20	0	10	12	7	24	79	7.2
1	ABRAM, Amaree	11-8	212:04	19.3	28-77	.364	10-35	.286	3-4	.750	2	18	20	1.8	31	1	24	21	3	7	69	6.3
33	MBALLA, Josh	9-2	113:14	12.6	18-33	.545	2-2	1.000	11-19	.579	17	13	30	3.3	9	0	3	10	3	5	49	5.4
21	ALLEN, Robert	11-0	143:03	13.0	15-27	.556	0-4	.000	20-30	.667	13	16	29	2.6	11	0	8	11	3	6	50	4.5
2	CALDWELL, TJ	11-2	187:36	17.1	15-42	.357	5-18	.278	12-15	.800	5	13	18	1.6	19	0	16	10	1	5	47	4.3
14	FAGAN, Tye	9-1	77:39	8.6	11-20	.550	6-11	.545	3-4	.750	1	7	8	0.9	1	0	2	4	0	2	31	3.4
00	MCKINNIS, Jayveous	11-6	170:03	15.5	15-24	.625	0-0	.000	5-14	.357	13	20	33	3.0	19	0	4	4	12	6	35	3.2
5	WHITE, James	10-0	99:43	10.0	13-40	.325	1-8	.125	4-6	.667	4	14	18	1.8	6	0	10	4	1	0	31	3.1
10	AKWUBA, Theo	11-4	168:28	15.3	11-28	.393	0-0	.000	4-10	.400	11	25	36	3.3	19	0	3	11	17	3	26	2.4
12	EWIN, Malique	10-0	64:08	6.4	7-10	.700	0-0	.000	4-5	.800	3	9	12	1.2	3	0	5	6	6	0	18	1.8
Tea	m										21	20	41					3				
Tot	al	11	2226		279-637	.438	68-222	.306	146-214	.682	138	280	418	38.0	176	2	143	141	58	83	772	70.2
Ор	ponents	11	2200		257-640	.402	72-212	.340	126-171	.737	130	252	382	34.7	189	4	147	152	31	84	712	64.7

AWAY STATS

Game Records					Score by Periods				
Record	Overall	Home	Away	Neutral	Team	1st	2nd	ОТ	тот
ALL GAMES	0-3	0-0	0-3	0-0	Ole Miss	68	105	0	172
CONFERENCE	0-2	0-0	0-2	0-0	OIE MISS			0	1/5
NON-CONFERENCE	0-1	0-0	0-1	0-0	Opponents	106	110	0	216

Team B	ox Score
--------	----------

SEASON STATS

Na	Diawar				Tota	al	3-Poi	nt	F-Th	row		Reb	ound	5								
NO.	Player	GP-GS	MIN	AVG	FG-FGA	FG%	3FG-3FGA	3FG%	FT-FTA	FT%	OFF	DEF	тот	AVG	PF	DQ	Α	то	BLK	STL	PTS	AVG
11	MURRELL, Matthew	3-3	103:32	34.5	15-38	.395	4-17	.235	7-8	.875	1	6	7	2.3	5	0	5	5	0	1	41	13.7
4	BRAKEFIELD, Jaemyn	3-3	79:15	26.4	10-18	.556	2-8	.250	2-5	.400	5	13	18	6.0	4	0	2	4	1	2	24	8.0
10	AKWUBA, Theo	3-1	53:40	17.9	8-13	.615	0-0	.000	5-7	.714	9	3	12	4.0	9	0	2	4	5	1	21	7.0
3	BURNS, Myles	3-3	76:44	25.6	7-21	.333	1-6	.167	5-5	1.000	7	11	18	6.0	5	0	2	6	1	4	20	6.7
24	RUFFIN, Daeshun	3-0	50:09	16.7	7-27	.259	0-10	.000	4-5	.800	0	2	2	0.7	11	2	10	4	1	3	18	6.0
2	CALDWELL, TJ	3-2	56:37	18.9	3-17	.176	3-8	.375	4-4	1.000	1	7	8	2.7	7	0	4	1	1	0	13	4.3
5	WHITE, James	2-0	23:33	11.8	3-9	.333	1-2	.500	0-0	.000	0	3	3	1.5	4	0	0	0	0	1	7	3.5
1	ABRAM, Amaree	3-1	40:42	13.6	4-13	.308	0-5	.000	1-2	.500	1	6	7	2.3	1	0	0	9	0	0	9	3.0
00	MCKINNIS, Jayveous	2-1	32:60	16.5	3-7	.429	0-0	.000	0-3	.000	1	7	8	4.0	4	0	1	0	5	0	6	3.0
33	MBALLA, Josh	2-0	16:09	8.1	1-3	.333	0-0	.000	3-4	.750	4	2	6	3.0	3	0	1	2	0	0	5	2.5
21	ALLEN, Robert	3-1	36:57	12.3	2-11	.182	0-2	.000	3-4	.750	7	7	14	4.7	5	0	1	5	1	1	7	2.3
12	EWIN, Malique	2-0	15:52	7.9	1-4	.250	0-0	.000	0-0	.000	0	3	3	1.5	2	0	0	1	2	1	2	1.0
14	FAGAN, Tye	2-0	13:52	6.9	0-4	.000	0-3	.000	0-0	.000	0	1	1	0.5	0	0	2	1	0	0	0	0.0
Теа	m										11	3	14					2				
Tot	al	3	600		64-185	.346	11-61	.180	34-47	.723	47	74	121	40.3	60	2	30	44	17	14	173	57.7
Ор	ponents	3	600		79-190	.416	15-50	.300	43-67	.642	46	77	123	41.0	43	1	43	27	13	26	216	72.0

IN WINS

Game Records					Score by Periods				
Record	Overall	Home	Away	Neutral	Team	1st	2nd	ОТ	тот
ALL GAMES	8-0	6-0	0-0	2-0	Ole Miss	264	338	0	602
CONFERENCE	0-0	0-0	0-0	0-0	OIE MISS			0	
NON-CONFERENCE	8-0	6-0	0-0	2-0	Opponents	235	262	0	497

Team Box Score

No	Player				Tota	I	3-Poi	nt	F-Thro	ow		Rebo	ounds	;								
NO.	Player	GP-GS	MIN	AVG	FG-FGA	FG%	3FG-3FGA	3FG%	FT-FTA	FT%	OFF	DEF	тот	AVG	PF	DQ	Α	то	BLK	STL	PTS	AVG
11	MURRELL, Matthew	8-8	258:44	32.3	45-114	.395	18-58	.310	21-24	.875	9	24	33	4.1	13	1	22	12	2	15	129	16.1
24	RUFFIN, Daeshun	2-0	35:59	18.0	11-17	.647	2-5	.400	7-8	.875	0	3	3	1.5	4	0	5	0	0	1	31	15.5
4	BRAKEFIELD, Jaemyn	8-7	188:11	23.5	29-48	.604	6-17	.353	14-22	.636	10	31	41	5.1	6	0	11	10	0	4	78	9.8
1	ABRAM, Amaree	8-8	176:05	22.0	30-62	.484	10-20	.500	7-8	.875	1	17	18	2.3	20	1	19	16	0	6	77	9.6
3	BURNS, Myles	8-8	198:12	24.8	23-52	.442	2-15	.133	10-17	.588	22	34	56	7.0	11	0	12	7	4	22	58	7.3
21	ALLEN, Robert	8-0	124:44	15.6	15-26	.577	0-3	.000	20-30	.667	13	17	30	3.8	8	0	6	13	3	6	50	6.3
2	CALDWELL, TJ	8-0	150:28	18.8	15-39	.385	5-14	.357	13-16	.813	5	9	14	1.8	9	0	14	10	0	6	48	6.0
00	MCKINNIS, Jayveous	8-5	124:04	15.5	17-26	.654	0-0	.000	3-10	.300	14	17	31	3.9	17	0	5	2	8	5	37	4.6
5	WHITE, James	8-0	99:22	12.4	12-37	.324	0-7	.000	5-8	.625	5	16	21	2.6	8	0	8	5	1	0	29	3.6
33	MBALLA, Josh	8-2	73:47	9.2	9-18	.500	1-1	1.000	7-10	.700	10	10	20	2.5	6	0	2	8	2	6	26	3.3
14	FAGAN, Tye	6-0	53:27	8.9	6-13	.462	3-7	.429	1-2	.500	1	5	6	1.0	1	0	0	1	0	3	16	2.7
10	AKWUBA, Theo	8-2	97:30	12.2	7-18	.389	0-0	.000	3-8	.375	8	14	22	2.8	14	0	3	10	12	0	17	2.1
12	EWIN, Malique	7-0	25:49	3.7	3-5	.600	0-0	.000	0-0	.000	0	3	3	0.4	1	0	4	3	0	0	6	0.9
Теа	m										10	16	26					4				
Tot	al	8	1606		222-475	.467	47-147	.320	111-163	.681	108	216	324	40.5	118	2	111	101	32	74	602	75.3
Ор	ponents	8	1600		180-462	.390	54-158	.342	83-111	.748	83	169	252	31.5	140	2	106	117	20	59	497	62.1

IN LOSSES

Game Records					Score by Periods				
Record	Overall	Home	Away	Neutral	Team	1st	2nd	ОТ	тот
ALL GAMES	0-9	0-5	0-3	0-1	Ole Miss	262	282	0	544
CONFERENCE	0-5	0-3	0-2	0-0				0	-
NON-CONFERENCE	0-4	0-2	0-1	0-1	Opponents	300	320	0	620

	Diaway				Tota	l I	3-Poir	nt	F-Thr	ow		Rebo	ounds									
NO.	Player	GP-GS	MIN	AVG	FG-FGA	FG%	3FG-3FGA	3FG%	FT-FTA	FT%	OFF	DEF	тот	AVG	PF	DQ	Α	то	BLK	STL	PTS	AVG
11	MURRELL, Matthew	9-9	317:26	35.3	41-109	.376	15-59	.254	31-34	.912	4	21	25	2.8	16	1	22	19	1	10	128	14.2
4	BRAKEFIELD, Jaemyn	9-9	225:36	25.1	27-58	.466	10-24	.417	11-18	.611	9	40	49	5.4	14	0	8	13	4	4	75	8.3
1	ABRAM, Amaree	9-4	163:01	18.1	27-67	.403	6-28	.214	3-4	.750	3	15	18	2.0	14	0	15	19	3	4	63	7.0
24	RUFFIN, Daeshun	7-1	119:12	17.0	18-58	.310	4-22	.182	6-9	.667	1	6	7	1.0	19	2	21	12	1	4	46	6.6
3	BURNS, Myles	9-8	234:31	26.1	22-61	.361	1-14	.071	10-15	.667	17	35	52	5.8	19	0	7	14	6	15	55	6.1
33	MBALLA, Josh	5-0	62:16	12.5	10-19	.526	1-1	1.000	7-13	.538	11	6	17	3.4	7	0	2	5	1	0	28	5.6
10	AKWUBA, Theo	9-3	142:23	15.8	15-28	.536	0-0	.000	7-11	.636	13	15	28	3.1	17	0	2	8	12	4	37	4.1
00	MCKINNIS, Jayveous	8-5	154:52	19.4	13-22	.591	0-0	.000	3-9	.333	9	19	28	3.5	13	0	1	6	13	4	29	3.6
2	CALDWELL, TJ	9-4	145:53	16.2	9-33	.273	5-16	.313	5-6	.833	2	12	14	1.6	18	0	10	8	2	2	28	3.1
14	FAGAN, Tye	8-1	54:14	6.8	6-16	.375	4-11	.364	2-2	1.000	0	5	5	0.6	0	0	4	6	0	1	18	2.3
5	WHITE, James	7-0	54:08	7.7	6-19	.316	2-5	.400	0-0	.000	0	4	4	0.6	5	0	3	0	0	1	14	2.0
12	EWIN, Malique	7-0	60:14	8.6	5-9	.556	0-0	.000	4-5	.800	3	10	13	1.9	4	0	1	4	8	1	14	2.0
21	ALLEN, Robert	9-1	86:11	9.6	3-15	.200	0-3	.000	3-4	.750	8	9	17	1.9	11	0	3	5	3	2	9	1.0
Tea	m										23	10	33					4				
Tot	al	9	1820		202-514	.393	48-183	.262	92-130	.708	103	207	310	34.4	157	3	99	123	54	52	544	60.4
Op	ponents	9	1800		226-524	.431	49-148	.331	119-168	.708	113	223	336	37.3	131	3	124	100	31	72	620	68.9

Team Statistics

Team Results

SEASON STATS

0

s,

TEAM GAME-BY-GAME

				Tata				For a blo			Dala									
		:		Tota		3-Pointe		Free th				ounds				:				
Opponent	Date	Score		FG-FGA	РСТ	3FG-3FGA	РСТ	FT-FTA	РСТ	OFF	DEF	тот	AVG	PF	Α	то	BLK	STL	PTS	AVG
Alcorn	11/07/2022	73-58	W	22-59	.373	9-25	.360	20-28	.714	21	24	45	45.0	16	11	16	5	8	73	73.0
Fla. Atlantic	11/11/2022	80-67	W	30-59	.508	6-15	.400	14-21	.667	14	26	40	42.5	15	15	10	3	8	80	76.5
Chattanooga	11/15/2022	70-58	W	29-59	.492	9-24	.375	3-6	.500	12	30	42	42.3	13	17	15	5	8	70	74.3
UT Martin	11/18/2022	72-68	W	21-54	.389	5-19	.263	25-38	.658	17	24	41	42.0	16	12	17	3	11	72	73.8
vs Stanford	11/24/2022	72-68	W	29-58	.500	4-11	.364	10-15	.667	8	27	35	40.6	14	14	11	2	6	72	73.4
vs Siena	11/25/2022	74-62	W	29-58	.500	6-18	.333	10-14	.714	12	24	36	39.8	11	13	16	5	13	74	73.5
vs Oklahoma	11/27/2022	55-59	L	23-51	.451	6-18	.333	3-3	1.000	6	18	24	37.6	14	10	12	4	10	55	70.9
at Memphis	12/03/2022	57-68	L	21-63	.333	5-20	.250	10-13	.769	19	20	39	37.8	16	12	16	5	5	57	69.1
Valparaiso	12/10/2022	98-61	W	41-73	.562	4-13	.308	12-16	.750	10	29	39	37.9	13	19	5	2	14	98	72.3
UCF	12/14/2022	61-72	L	23-52	.442	6-18	.333	9-17	.529	12	20	32	37.3	15	14	15	9	5	61	71.2
Temple	12/17/2022	63-55	W	21-55	.382	4-22	.182	17-25	.680	14	32	46	38.1	20	10	11	7	6	63	70.5
North Ala.	12/20/2022	65-66	L	24-61	.393	5-17	.294	12-19	.632	15	28	43	38.5	16	11	15	8	8	65	70.0
Tennessee	12/28/2022	59-63	L	19-51	.373	8-25	.320	13-18	.722	7	21	28	37.7	21	7	15	4	4	59	69.2
at Alabama	01/03/2023	62-84	L	24-69	.348	2-24	.083	12-17	.706	17	31	48	38.4	23	9	13	8	4	62	68.6
at Mississippi St.	01/07/2023	54-64	L	19-53	.358	4-17	.235	12-17	.706	11	23	34	38.1	21	9	15	4	5	54	67.7
Auburn	01/10/2023	73-82	L	24-55	.436	9-25	.360	16-18	.889	6	22	28	37.5	17	14	11	8	6	73	68.0
Georgia	01/14/2023	58-62	L	25-59	.424	3-19	.158	5-8	.625	10	24	34	37.3	14	13	11	4	5	58	67.4
Total		1146		424-989	.429	95-330	.288	203-293	.693	211	423	634	37.3	275	210	224	86	126	1146	67.4
Opponents		1117		406-986	.412	103-306	.337	202-279	.724	196	392	588	34.6	271	230	217	51	131	1117	65.7

Ole Miss Averages

SEASON STATS

1

Games Played	Points/ game	FG Pct	3FG Pct	FT Pct	Rebounds/ game	Assists/ game	Turnovers/ game	Assist/Turnover ratio	Steals/ game	Blocks/ game
17	67.4	42.9	28.8	69.3	37.3	12.4	13.2	0.9	7.4	5.1

COMPARISON GAME-BY-GAME

Opponent	1st	2nd	Score	Mar	Total FG	FG Pct	3-Pointers	3FG Pct	Free Throws	FT Pct	Rebo	unds	Assist	T/Over	Block	Steal	Fouls
ALCORN	28/27	45/31	73-58	+15	22-59/21-57	.373/.368	9-25/7-15	.360/.467	20-28/9-11	.714/.818	45/33	+12	11/12	16/18	5/5	8/11	16/25
FLA. ATLANTIC	39/30	41/37	80-67	+13	30-59/26-62	.508/.419	6-15/8-21	.400/.381	14-21/7-12	.667/.583	40/31	+9	15/16	10/12	3/2	8/4	15/15
CHATTANOOGA	33/33	37/25	70-58	+12	29-59/21-58	.492/.362	9-24/10-28	.375/.357	3-6/6-10	.500/.600	42/28	+14	17/16	15/12	5/2	8/11	13/10
UT MARTIN	32/39	40/29	72-68	+4	21-54/26-58	.389/.448	5-19/7-20	.263/.350	25-38/9-15	.658/.600	41/34	+7	12/12	17/19	3/2	11/12	16/28
Stanford	29/22	43/46	72-68	+4	29-58/23-57	.500/.404	4-11/7-22	.364/.318	10-15/15-16	.667/.938	35/30	+5	14/14	11/9	2/3	6/5	14/13
Siena	26/27	48/35	74-62	+12	29-58/24-56	.500/.429	6-18/5-15	.333/.333	10-14/9-12	.714/.750	36/27	+9	13/14	16/17	5/2	13/8	11/16
Oklahoma	34/32	21/27	55-59	(4)	23-51/23-43	.451/.535	6-18/4-7	.333/.571	3-3/9-13	1000/.692	24/26	(2)	10/12	12/12	4/2	10/8	14/10
Memphis	22/36	35/32	57-68	(11)	21-63/27-69	.333/.391	5-20/1-15	.250/.067	10-13/13-16	.769/.813	39/42	(3)	12/15	16/11	5/7	5/7	16/14
VALPARAISO	53/30	45/31	98-61	+37	41-73/22-57	.562/.386	4-13/5-13	.308/.385	12-16/12-16	.750/.750	39/35	+4	19/12	5/21	2/2	14/2	13/13
UCF	26/36	35/36	61-72	(11)	23-52/27-63	.442/.429	6-18/7-18	.333/.389	9-17/11-14	.529/.786	32/39	(7)	14/14	15/11	9/4	5/8	15/18
TEMPLE	24/27	39/28	63-55	+8	21-55/17-57	.382/.298	4-22/5-24	.182/.208	17-25/16-19	.680/.842	46/34	+12	10/10	11/9	7/2	6/6	20/20
NORTH ALA.	36/34	29/32	65-66	(1)	24-61/25-59	.393/.424	5-17/9-22	.294/.409	12-19/7-12	.632/.583	43/33	+10	11/12	15/15	8/4	8/8	16/18
TENNESSEE	34/28	25/35	59-63	(4)	19-51/21-49	.373/.429	8-25/3-15	.320/.200	13-18/18-26	.722/.692	28/38	(10)	7/13	15/14	4/4	4/8	21/16
Alabama	23/44	39/40	62-84	(22)	24-69/29-63	.348/.460	2-24/9-20	.083/.450	12-17/17-25	.706/.680	48/39	+9	9/13	13/7	8/5	4/7	23/15
Mississippi St.	23/26	31/38	54-64	(10)	19-53/23-58	.358/.397	4-17/5-15	.235/.333	12-17/13-26	.706/.500	34/42	(8)	9/15	15/9	4/1	5/12	21/14
AUBURN	35/34	38/48	73-82	(9)	24-55/30-61	.436/.492	9-25/4-14	.360/.286	16-18/18-22	.889/.818	28/38	(10)	14/19	11/10	8/1	6/8	17/17
GEORGIA	29/30	29/32	58-62	(4)	25-59/21-59	.424/.356	3-19/7-22	.158/.318	5-8/13-14	.625/.929	34/39	(5)	13/11	11/11	4/3	5/6	14/9

Note: Game totals are displayed in the format $\ensuremath{\mathsf{TEAM}}\xspace/\ensuremath{\mathsf{OPPONENT}}\xspace$ for each category

SEASON STATS

0

s,

THE LAST TIME ...

AN OLE MISS PLAYER...

AN OLE MISS TEAM...

LAST TIME

Made 10+ three-point field goals 12 vs. Alabama (Feb. 9, 2022) Made 12+ three-point field goals 12 vs. Alabama (Feb. 9, 2022) Made 15+ three-point field goals 15 at Syracuse (March 18, 2017) Allowed 10+ three-point field goals 10, vs. Chattanooga (Nov. 15, 2022) Had 15+ rebound margin 21 vs. Rider (Nov. 30, 2021) Had 25+ rebound margin 21 vs. Rider (Nov. 30, 2021) Had 25+ rebound margin 24 vs. UT Martin (Dec. 22, 2020)) Had 50+ rebounds 64 vs. Troy (Nov. 27, 2007) Had two players with 10+ rebounds vs. Rider (Nov. 30, 2021) Made three players with 10+ rebounds vs. Rider (Nov. 30, 2021) Made three players with 10+ rebounds vs. Georgia (Jan. 9, 2016) Made three players with 20+ points vs. Florida (January 24, 2022) Daeshun Ruffin (21), Matthew Murrell (20) Daeshun Ruffin (21), Matthew Murrell (20) Made 40+ free throws40 vs. Georgia Southern (Nov. 17, 2015) Had 20+ assists 23 vs. Charleston Southern (Nov. 12, 2021) Had 20+ assists in two straight vs. UNO (23) and Charleston So. (23), 2021-22 Had 25+ assists 25 vs. UT Martin (Dec. 22, 2020) Had 30+ assists 32 vs. Centenary (Dec. 19, 2009) Blocked 5+ shots 8 vs. #21 Auburn (Jan. 10, 2023) Blocked 10+ shots 10 vs. Texas A&M-Corpus Christi (Dec. 19, 2017) Blocked 12+ shots 13 vs. Bradley (Dec. 19, 2016) Kept every opposing player out of double figures.....vs. UT Martin (Dec. 22, 2020) Had all five starters score in double figures at Middle Tennessee (Dec. 16, 2020) Had five players score in double figuresvs. Valparaiso (Dec. 10, 2022) Had six players score in double figuresvs. Valparaiso (Dec. 10, 2022 Had no players score in double figures...... vs. Oklahoma State (Nov. 29, 2019) Overcame a 5-point+ halftime deficit to win 7 vs. UT Martin (Nov. 18, 2022) Overcame a 20-point+ halftime deficit to win...... 20 vs. Auburn (Feb. 11, 2017) Overcame a 15-point+ second half deficit to win...... 21 vs. Penn State (Nov. 27, 2019) Overcame a 20-point+ second half deficit to win..... 21 vs. Penn State (Nov. 27, 2019)

Scored 20+ points	
Scored 30+ points	
Scored 35+ points	
Scored 40+ points	
Scored 50+ points	
Scored 20+ points in 5 straight gamesBreein Tyree (Jan. 26-Feb. 14, 2019)	
Scored 20 points in 10 straight School (New 25 2015 Jan 29 2016)	
Scored 20+ points in 10 straight Stefan Moody (Nov. 25, 2015-Jan. 28, 2016)	
Scored 20+ points in 14 straight Stefan Moody (Nov. 25, 2015-Jan. 28, 2016)	
Scored 20+ points in 18 straightJoe Gibbon (Dec. 10, 1956-Feb. 28, 1957)	
Scored 20+ points in 22 straightJohnny Neumann (Dec. 1, 1970-Feb. 22, 1971)	
Made 5+ 3-pointers	
Made 7+ 3-pointers	
Plade 7+ 5-politiers	
Made 8+ 3-pointers	
Made 9+ 3-pointers	
Made 10+ 3-pointers	
That shall the tot of the second seco	
Attempted 10+ 3-pointers	
Attempted 15+ 3-pointers 17, Stefan Moody vs. Alabama (March 10, 2016)	
······································	
Had a double-double Myles Burns (11 points, 13 rebounds) vs North Ala. (Dec. 20, 2022)	
Had a double-double in 2 straight gamesSebastian Saiz (3/4/17-3/9/17)	
Had a double-double in 3 straight gamesSebastian Saiz (1/28/17-2/4/17)	
Had a double-double in 4 straight gamesSebastian Saiz (1/28/17-2/8/17)	
Had a double-double in 5 straight games	
Had a double-double in 6 straight games Sebastian Saiz (12/15/16-1/7/17)	
Had a double-double in 7 straight gamesRahim Lockhart (11/19/99-12/4/99)	
Had 5+ double-doubles in a season	
Had 10+ double-doubles in a season	
Had 18+ double-doubles in a season23, Sebastian Saiz - 2016-17 season	
Had 20+ double-doubles in a season23, Sebastian Saiz - 2016-17 season	
Lind 20 Line interned 4E Line have de Cabactine Cabactin	
Had 20+ points and 15+ reboundsSebastian Saiz, 21 pts/15 rebs	
vs. South Carolina (March 4, 2017)	
vs. South Carolina (March 4, 2017)	
Had 20+ points and 20+ rebounds	
vs. South Carolina (March 4, 2017) Had 20+ points and 20+ reboundsWalter Actwood, 22 pts/22 rebs vs. ISU-Evansville (Dec. 1, 1975)	
vs. South Carolina (March 4, 2017) Had 20+ points and 20+ rebounds	
vs. South Carolina (March 4, 2017) Had 20+ points and 20+ rebounds	
vs. South Carolina (March 4, 2017) Had 20+ points and 20+ reboundsWalter Actwood, 22 pts/22 rebs vs. ISU-Evansville (Dec. 1, 1975)	
vs. South Carolina (March 4, 2017) Had 20+ points and 20+ reboundsWalter Actwood, 22 pts/22 rebs vs. ISU-Evansville (Dec. 1, 1975) Had 30+ points and 10+ reboundsRomello White (30 points, 10 rebounds) at Auburn (Feb. 6, 2021)	
 vs. South Carolina (March 4, 2017) Had 20+ points and 20+ rebounds	
 ws. South Carolina (March 4, 2017) Had 20+ points and 20+ rebounds	
 ws. South Carolina (March 4, 2017) Had 20+ points and 20+ rebounds	
vs. South Carolina (March 4, 2017) Had 20+ points and 20+ rebounds	
 vs. South Carolina (March 4, 2017) Had 20+ points and 20+ rebounds	
vs. South Carolina (March 4, 2017) Had 20+ points and 20+ rebounds	
 vs. South Carolina (March 4, 2017) Had 20+ points and 20+ rebounds	
 vs. South Carolina (March 4, 2017) Had 20+ points and 20+ rebounds	
vs. South Carolina (March 4, 2017) Had 20+ points and 20+ rebounds	
ws. South Carolina (March 4, 2017) Had 20+ points and 20+ rebounds. Walter Actwood, 22 pts/22 rebs ws. ISU-Evansville (Dec. 1, 1975) Had 30+ points and 10+ rebounds. Romello White (30 points, 10 rebounds)	
 vs. South Carolina (March 4, 2017) Had 20+ points and 20+ rebounds	
 vs. South Carolina (March 4, 2017) Had 20+ points and 20+ rebounds	
ws. South Carolina (March 4, 2017) Had 20+ points and 20+ rebounds. Walter Actwood, 22 pts/22 rebs ws. ISU-Evansville (Dec. 1, 1975) Had 30+ points and 10+ rebounds. Romello White (30 points, 10 rebounds)	
ws. South Carolina (March 4, 2017) Had 20+ points and 20+ rebounds	
ws. South Carolina (March 4, 2017) Had 20+ points and 20+ rebounds. Walter Actwood, 22 pts/22 rebs ws. ISU-Evansville (Dec. 1, 1975) Had 30+ points and 10+ rebounds. Romello White (30 points, 10 rebounds)	
ws. South Carolina (March 4, 2017) Had 20+ points and 20+ rebounds. Walter Actwood, 22 pts/22 rebs ws. ISU-Evansville (Dec. 1, 1975) Had 30+ points and 10+ rebounds. Romello White (30 points, 10 rebounds)	
ws. South Carolina (March 4, 2017) Had 20+ points and 20+ rebounds	
 vs. South Carolina (March 4, 2017) Had 20+ points and 20+ rebounds	
ws. South Carolina (March 4, 2017) Had 20+ points and 20+ rebounds. Walter Actwood, 22 pts/22 rebs ws. ISU-Evansville (Dec. 1, 1975) Had 30+ points and 10+ rebounds. Romello White (30 points, 10 rebounds)	
ws. South Carolina (March 4, 2017) Had 20+ points and 20+ rebounds. Walter Actwood, 22 pts/22 rebs ws. ISU-Evansville (Dec. 1, 1975) Had 30+ points and 10+ rebounds. Romello White (30 points, 10 rebounds)	
 vs. South Carolina (March 4, 2017) Had 20+ points and 20+ rebounds	
 vs. South Carolina (March 4, 2017) Had 20+ points and 20+ rebounds	
ws. South Carolina (March 4, 2017) Had 20+ points and 20+ rebounds. Walter Actwood, 22 pts/22 rebs ws. ISU-Evansville (Dec. 1, 1975) Had 30+ points and 10+ rebounds. Romello White (30 points, 10 rebounds)	
ws. South Carolina (March 4, 2017) Had 20+ points and 20+ rebounds. Walter Actwood, 22 pts/22 rebs ws. ISU-Evansville (Dec. 1, 1975) Had 30+ points and 10+ rebounds. Romello White (30 points, 10 rebounds)	
ws. South Carolina (March 4, 2017) Had 20+ points and 20+ rebounds. Walter Actwood, 22 pts/22 rebs ws. ISU-Evansville (Dec. 1, 1975) Had 30+ points and 10+ rebounds. Romello White (30 points, 10 rebounds)	
ws. South Carolina (March 4, 2017) Had 20+ points and 20+ rebounds. Walter Actwood, 22 pts/22 rebs ws. ISU-Evansville (Dec. 1, 1975) Had 30+ points and 10+ rebounds. Romello White (30 points, 10 rebounds)	
ws. South Carolina (March 4, 2017) Had 20+ points and 20+ rebounds. Walter Actwood, 22 pts/22 rebs ws. ISU-Evansville (Dec. 1, 1975) Had 30+ points and 10+ rebounds. Romello White (30 points, 10 rebounds) at Auburn (Feb. 6, 2021) Had 15+ rebounds. 16, Nysier Brooks vs. Mississippi St. (Jan. 8, 2022) Had 20+ rebounds. 20, Murphy Holloway vs. Auburn (Feb. 24, 2010) Had 10+ rebounds in 2 straight games. Myles Burns (12/17/22-12/20/22) Had 10+ defensive rebounds 10, Dawyne Curtis vs. Auburn (Feb. 25, 2006) Had 10+ defensive rebounds 10, Jaemyn Brakefield vs. Oklahoma (Nov. 27, 2022) Had 10+ assists 10, Devontae Shuler vs. Auburn (Jan. 6, 2021) Had 10+ assists and 0 turnovers. 9, Luis Rodriguez vs. Alabama (Feb. 9, 2022) Had 5+ blocks 5, Theo Akwuba vs. #21 Auburn (Jan. 10, 2023) Had 5+ steals 5, Myles Burns vs. Siena (Nov. 25, 2022) Had 5+ steals 7, Terence Davis vs. Texas A&M (Feb. 6, 2019) Had 5+ steals 13, Devontae Shuler at South Carolina (Feb. 13, 2021) Made 10+ free throws 13, Devontae Shuler at South Carolina (Feb. 13, 2021) Made 10+ free throws 16, Devontae Shuler at South Carolina (Feb. 13, 2021) Made 10+ free throws 16, Devontae Shuler at	
ws. South Carolina (March 4, 2017) Had 20+ points and 20+ rebounds. Walter Actwood, 22 pts/22 rebs ws. ISU-Evansville (Dec. 1, 1975) Had 30+ points and 10+ rebounds. Romello White (30 points, 10 rebounds) at Auburn (Feb. 6, 2021) Had 15+ rebounds. 16, Nysier Brooks vs. Mississippi St. (Jan. 8, 2022) Had 20+ rebounds. 20, Murphy Holloway vs. Auburn (Feb. 24, 2010) Had 10+ rebounds in 2 straight games. Myles Burns (12/17/22-12/20/22) Had 10+ defensive rebounds 10, Dawyne Curtis vs. Auburn (Feb. 25, 2006) Had 10+ defensive rebounds 10, Jaemyn Brakefield vs. Oklahoma (Nov. 27, 2022) Had 10+ assists 10, Devontae Shuler vs. Auburn (Jan. 6, 2021) Had 10+ assists and 0 turnovers. 9, Luis Rodriguez vs. Alabama (Feb. 9, 2022) Had 5+ blocks 5, Theo Akwuba vs. #21 Auburn (Jan. 10, 2023) Had 5+ steals 5, Myles Burns vs. Siena (Nov. 25, 2022) Had 5+ steals 7, Terence Davis vs. Texas A&M (Feb. 6, 2019) Had 5+ steals 13, Devontae Shuler at South Carolina (Feb. 13, 2021) Made 10+ free throws 13, Devontae Shuler at South Carolina (Feb. 13, 2021) Made 10+ free throws 16, Devontae Shuler at South Carolina (Feb. 13, 2021) Made 10+ free throws 16, Devontae Shuler at	
ws. South Carolina (March 4, 2017) Had 20+ points and 20+ rebounds. Walter Actwood, 22 pts/22 rebs ws. ISU-Evansville (Dec. 1, 1975) Had 30+ points and 10+ rebounds. Romello White (30 points, 10 rebounds)	

Shot 100% from the floor (min. 5)Jaemyn Brakefield, 6-6 vs. FAU (Nov. 11, 2022) Shot 90% from the floor (min. 10)Matthew Murrell, 10-11 vs. Mississippi St. (Jan. 8, 2022) Shot 100% from three (min. 4)Jaymyn Brakefield, 4-4 vs. #7 Tennessee (Dec. 28, 2022) Played 40+ minutes40, Matthew Murrell vs. Temple (Dec. 17, 2022)

Fouled outDaeshun Ruffin at Mississippi State (Jan. 7, 2023)



GAME HIGHS/LOWS

OLE MISS SEASON HIGHS

Category	Stat	Game
Points	98	vs. Valparaiso (12-10-22)
Field Goals Made	41	vs. Valparaiso (12-10-22)
Field Goal Attempts	73	vs. Valparaiso (12-10-22)
Field Goal Percentage	.562 (41-73)	vs. Valparaiso (12-10-22)
3 Pt Field Goals Made	9	
3 Pt Fg Attempts	25	
3 Pt Fg Percentage	.400 (6-15)	vs. FAU (11-11-22)
Free Throws Made	25	vs. UT Martin (11-18-22)
Free Throw Attempts	38	vs. UT Martin (11-18-22)
Free Throw Percentage	1.000 (3-3)	vs. Oklahoma (11-27-22)
Rebounds	48	at #7 Alabama (1-3-23)
Assists	19	vs. Valparaiso (12-10-22)
Steals		vs. Valparaiso (12-10-22)
Blocked Shots	9	vs. UCF (12-14-22)
Turnovers	17	vs. UT Martin (11-18-22)
Fouls	23	at #7 Alabama (1-3-23)

OLE MISS SEASON LOWS

Category	Stat	Game
Points	54	at Mississippi State (1-7-23)
Field Goals Made	19	2x, MR: at Mississippi State (1-7-23)
Field Goal Attempts	51	2x, MR: vs. #7 Tennessee (12-28-22)
Field Goal Percentage	.333 (21-63)	at Memphis (12-03-22)
3 Pt Field Goals Made	2	at #7 Alabama (1-3-23)
3 Pt Fg Attempts	11	vs. Stanford (11-24-22)
3 Pt Fg Percentage	.083 (2-24)	at #7 Alabama (1-3-23)
Free Throws Made	3	
Free Throw Attempts	3	vs. Oklahoma (11-27-22)
Free Throw Percentage	.500 (3-6)	vs. Chattanooga (11-15-22)
Rebounds	24	vs. Oklahoma (11-27-22)
Assists	7	vs. #7 Tennessee (12-28-22)
Steals	4	2x, MR: at #7 Alabama (1-3-23)
Blocked Shots	2	2x, MR: vs. Valparaiso (12-10-22)
Turnovers	5	vs. Valparaiso (12-10-22)
Fouls	11	vs. Siena (11-25-22)

OPPONENT SEASON HIGHS

•••••••••		
<u>Category</u>	Stat	Game
Points	84	at #7 Alabama (1-3-23)
Field Goals Made	30	vs. #21 Auburn (1-10-23)
Field Goal Attempts	69	at Memphis (12-03-22)
Field Goal Percentage	.535 (23-43)	vs. Oklahoma (11-27-22)
3 Pt Field Goals Made	10	vs. Chattanooga (11-15-22)
3 Pt Fg Attempts	28	vs. Chattanooga (11-15-22)
3 Pt Fg Percentage	.571 (4-7)	vs. Oklahoma (11-27-22)
Free Throws Made	18	2x, MR: vs. #21 Auburn (1-10-23)
Free Throw Attempts	26	2x, MR: at Mississippi State (1-7-23)
Free Throw Percentage	.938 (15-16)	vs. Stanford (11-24-22)
Rebounds	42	2x, MR: at Mississippi State (1-7-23)
Assists	19	vs. #21 Auburn (1-10-23)
Steals	12	2x, MR: at Mississippi State (1-7-23)
Blocked Shots	7	at Memphis (12-03-22)
Turnovers	21	vs. Valparaiso (12-10-22)
Fouls	28	vs. UT Martin (11-18-22)

OPPONENT SEASON LOWS

Category	Stat	Game
Points	55	vs. Temple (12-17-22)
Field Goals Made	17	vs. Temple (12-17-22)
Field Goal Attempts	43	vs. Oklahoma (11-27-22)
Field Goal Percentage	.298 (17-57)	vs. Temple (12-17-22)
3 Pt Field Goals Made	1	at Memphis (12-03-22)
3 Pt Fg Attempts	7	vs. Oklahoma (11-27-22)
3 Pt Fg Percentage	.067 (1-15)	at Memphis (12-03-22)
Free Throws Made		vs. Chattanooga (11-15-22)
Free Throw Attempts	10	vs. Chattanooga (11-15-22)
Free Throw Percentage	.500 (13-26)	at Mississippi State (1-7-23)
Rebounds	26	vs. Oklahoma (11-27-22)
Assists	10	vs. Temple (12-17-22)
Steals	2	vs. Valparaiso (12-10-22)
Blocked Shots	1	2x, MR: vs. #21 Auburn (1-10-23)
Turnovers	7	at #7 Alabama (1-3-23)
Fouls	9	vs. Georgia (1-14-23)

OLE MISS INDIVIDUAL HIGHS

Category	Stat	Game
Points	26	Amaree Abram vs. Stanford (11-24-22)
Field Goals Made	12	Amaree Abram vs. Stanford (11-24-22)
Field Goal Att.	20	Matthew Murrell vs. vs. Temple (12-17-22)
Fg Pct (Min 5 Made)	1.000 (6-6).	Jaemyn Brakefield vs. FAU (11-11-22)
3-Point Fg Made	6	Matthew Murrell vs. Chattanooga (11-15-22)
3-Point Fg Att.	12	Matthew Murrell vs. Alcorn State (11-07-22)
3-Pt Fg Pct (Min 2 Made)	1.000	2x, MR: Jaemyn Brakefield (4-4) vs. #7 Tenn. (12-28-22)
Free Throws Made	8	Matthew Murrell vs. #21 Auburn (1-10-23)
Free Throw Att.	10	Robert Allen vs. UT Martin (11-18-22)
Rebounds	13	Myles Burns vs. North Alabama (12-20-22)
Assists	7	Matthew Murrell vs. FAU (11-11-22)
Steals	5	
Blocked Shots	52	x, MR: Theo Akwuba vs. #21 Auburn (1-10-23)
Turnovers	6	Amaree Abram at Memphis (12-03-22)
Minutes	40	Matthew Murrell vs. Temple (12-17-22)

OPPONENT INDIVIDUAL HIGHS

Category	Stat	Game
Points	24	2x, MR: Javian McCollum, Siena (11-25-22)
Field Goals Made	93	, MR: Jacari Lane, North Alabama (12-20-22)
Field Goal Att.	20	Terry Roberts, Georgia (1-14-23)
Fg Pct (Min 5 Made)	.800 (8-10)	C.J. Kelly, UCF (12-14-22)
3-Point Fg Made	6	Daniel Ortiz, North Alabama (12-20-22)
3-Point Fg Att.	11	Daniel Ortiz, North Alabama (12-20-22)
3-Pt Fg Pct (Min 2 Made)	1.000 (2-2)	AJ Caldwell, Chattanooga (11-15-22)
Free Throws Made	11	Wendell Green Jr. vs. #21 Auburn (1-10-23)
Free Throw Att.	12	Jaden Bradley, #7 Alabama (1-3-23)
Rebounds	14	DeAndre Williams, Memphis (12-03-22)
Assists	8	Javian McCollum, Siena (11-25-22)
Steals	4	4x, MR: D.J. Jeffries, Mississippi State (1-7-23)
Blocked Shots	34	x, MR: Charles Bediako, #7 Alabama (1-2-23)
Turnovers	6	Nick Edwards, Valparaiso (12-10-22)

GAME 1 • vs. ALCORN STATE (W, 73-58)

BOX SCORES

NC	ад				11/07/2	C 2 The Sar	l ndy ar	Alcor nd John	n at Black	Ole Pavili		e Miss,	, Oxfor	d, Mis		i al a la -	Anthon	ıy Jordan, Rob	Game D Atten	ime: 8:00 Pl uration: 2:0 dance: 5,99
Alcon	n - 58		Re	cord: 0-	1										On	iciais:	Anthor	iy Jordan, Hob	ert Feider,	Lucas Santo
				FG	3P	FT	Rel	bound	ds F	oul	s		-		Blo	cks		Shoo	ting By P	eriod
NO.	Name		Min	M-A	M-A	M-A	OR	DR T	от р	F F	D TP	AS	то	ST	BS	BA	+/-	1 st FG%	10-26	38.5%
1	Dontrell McQu	uarter F	27:34	1-4	0-0	0-0	1	1	2 4	4 2	2	0	2	2	1	0	-7	3PT%	2-5	40.0%
13	Jeremiah Ken	dall F	10:28	2-3	0-0	1-2	0	0	0 4	1 1		0	2	1	0	0	5	FT%	5-7	71.4%
2	Byron Joshua		30:41	4-10	2-3	5-5	0		3 3			6	4	3	õ	1	-9	2nd FG%	11-31	35.5%
11	Oddyst Walke		13:48	1-3	1-2	0-0	1		2 4			Ō	0	0	1	0	-6	2 . G//		50.0%
23	Dominic Brew		28:58	6-18	0-1	0-0	2		6 2			5	4	1	1	2	-13	SP1%	4-4	100%
5	Keondre Mont		27:42	5-11	2-5	2-2	2		7 .			0	2	2	0	0	-13	GM FG%	21-57	36.8%
21	Ladarius Mars		18:47	0-2	0-0	0-0	1			1 1	0	0	0	1	2	1	-19	3PT%		46.7%
12	Dekedran Tho		15:21	1-1	1-1	0-0	0		1 3			1	1	1	0	0	-9	5P1%	9-11	40.7%
42	Shaun Walker		15:09	0-1	0-0	0-0	0		1			0	0	0	0	1	-3			
									· .					~				Dea	d Ball Reb	ounds: 1, I
4	Devin Carter		10:13	1-4	1-3	1-2	0		0			0	1	0	0	0	-1			
10	Mike Pajeaud		01:19	0-0	0-0	0-0	0	-	0 () (0	0	0	0	0	0			
Tear	n						6	÷	7		0		2							
Tota	ls			21-57	7-15	9-11	13	20 3	33 2	5 1	5 58	12	18	11	5	5	-15			
																	9:23			
Die M	liss - 73		Re	cord: 1-						_			_							
				FG	3P	FT		bour		Fou	TE	AS	то	ST		ocks	+/-		ting By P	
NO.	Name		Min	FG M-A	3P M-A	M-A	OR	DR	тот	PF	TF		-	-	BS	BA		1 st FG%	9-29	31.0%
NO. 00	Name Jayveous McI		Min 07:11	FG M-A 0-1	3P M-A 0-0	M-A 0-0	OR 0	DR 1	тот 1	PF I	D TF	0	0	0	BS 0	ва 1	-4	1 st FG% 3PT%	9-29 4-13	31.0% 30.8%
NO. 00 3	Name Jayveous McI Myles Burns	F	Min 07:11 29:21	FG M-A 0-1 3-7	3P M-A 0-0 2-4	M-A 0-0 1-3	0R 0 3	DR 1 3	тот 1 6	PF 1	0 0 2 9	0	0	0	вs 0 1	ва 1 0	-4 5	1 st FG% 3PT% FT%	9-29 4-13 6-10	31.0% 30.8% 60%
NO. 00 3 4	Name Jayveous McI Myles Burns Jaemyn Brake	Feld F	Min 07:11 29:21 13:58	FG M-A 0-1 3-7 1-1	3P M-A 0-0 2-4 0-0	M-A 0-0 1-3 1-2	0R 0 3 0	DR 1 3 0	тот 1 6 0	PF 1 1 1 0	0 0 2 9 3 3	0 1 0	0 0 1	0 2 0	BS 0 1 0	BA 1 0 0	-4 5 -2	1 st FG% 3PT% FT% 2 nd FG%	9-29 4-13 6-10 13-30	31.0% 30.8% 60% 43.3%
NO. 00 3 4 1	Name Jayveous McI Myles Burns Jaemyn Brake Amaree Abran	F efield F n G	Min 07:11 29:21 13:58 24:11	FG M-A 0-1 3-7 1-1 2-6	3P M-A 0-0 2-4 0-0 1-4	M-A 0-0 1-3 1-2 2-2	0R 0 3 0 0	DR 1 3 0 1	тот 1 6 0 1	PF 1 1 0 3	0 0 2 9 3 3 3 7	0 1 0 0	0 0 1 5	0 2 0 0	BS 0 1 0 0	BA 1 0 0	-4 5 -2 10	1 st FG% 3PT% FT%	9-29 4-13 6-10 13-30 5-12	31.0% 30.8% 60% 43.3% 41.7%
NO. 00 3 4 1	Name Jayveous McI Myles Burns Jaemyn Brake Amaree Abran Matthew Murn	F efield F n G	Min 07:11 29:21 13:58 24:11 33:22	FG M-A 0-1 3-7 1-1 2-6 7-19	3P M-A 0-0 2-4 0-0 1-4 5-12	M-A 0-0 1-3 1-2 2-2 1-1	0R 0 3 0 0 4	DR 1 3 0 1 2	тот 1 6 0 1 6	PF 1 1 0 3 2	0 0 2 9 3 3 3 7 2 20	0 1 0 0 3	0 0 1 5 1	0 2 0 0 3	BS 0 1 0 0 0	BA 1 0 0 0 1	-4 5 -2 10 13	1 st FG% 3PT% FT% 2 nd FG%	9-29 4-13 6-10 13-30	31.0% 30.8% 60% 43.3%
NO. 00 3 4 1 11 5	Name Jayveous McI Myles Burns Jaemyn Brake Amaree Abran Matthew Murn James White	F efield F n G	Min 07:11 29:21 13:58 24:11 33:22 15:36	FG M-A 0-1 3-7 1-1 2-6 7-19 1-6	3P M-A 0-0 2-4 0-0 1-4 5-12 0-1	M-A 0-0 1-3 1-2 2-2 1-1 4-4	0R 0 3 0 0 4 0	DR 1 3 0 1 2 0	TOT 1 6 0 1 6 0	PF 1 1 0 3 2 1	0 0 2 9 3 3 3 7 2 20 2 6	0 1 0 3 2	0 0 1 5 1 1	0 2 0 0 3 0	BS 0 1 0 0 0 0 0	BA 1 0 0 0 1 1	-4 5 -2 10 13 6	1 st FG% 3PT% FT% 2 nd FG% 3PT%	9-29 4-13 6-10 13-30 5-12	31.0% 30.8% 60% 43.3% 41.7%
NO. 00 3 4 1 11 5 10	Name Jayveous McI Myles Burns Jaemyn Brake Amaree Abrar Matthew Murn James White Theo Akwuba	F efield F n G	Min 07:11 29:21 13:58 24:11 33:22 15:36 20:01	FG M-A 0-1 3-7 1-1 2-6 7-19 1-6 0-4	3P M-A 0-0 2-4 0-0 1-4 5-12 0-1 0-0	M-A 0-0 1-3 1-2 2-2 1-1 4-4 0-3	0R 0 3 0 0 4 0 3	DR 1 3 0 1 2 0 7	TOT 1 6 0 1 6 0 1 0 10	PF 1 1 0 3 2 1 3	0 0 2 9 3 3 3 7 2 20 2 6 3 0	0 1 0 0 3 2 1	0 0 1 5 1 1 3	0 2 0 0 3 0 0	BS 0 1 0 0 0 0 2	BA 1 0 0 1 1 1	-4 5 -2 10 13 6 17	1 st FG% 3PT% FT% 2 nd FG% 3PT% FT% GM FG% 3PT%	9-29 4-13 6-10 13-30 5-12 14-18 22-59 9-25	31.0% 30.8% 60% 43.3% 41.7% 77.8% 37.3% 36.0%
NO. 00 3 4 1 11 5	Name Jayveous McI Myles Burns Jaemyn Brake Amaree Abrar Matthew Murn James White Theo Akwuba Robert Allen	F efield F n G	Min 07:11 29:21 13:58 24:11 33:22 15:36 20:01 22:23	FG M-A 0-1 3-7 1-1 2-6 7-19 1-6	3P M-A 0-0 2-4 0-0 1-4 5-12 0-1	M-A 0-0 1-3 1-2 2-2 1-1 4-4	0R 0 3 0 0 4 0	DR 1 3 0 1 2 0	TOT 1 6 0 1 6 0 10 7	PF 1 1 0 3 2 1 3 1	0 0 2 9 3 3 3 7 2 20 2 6 3 0 4 15	0 1 0 0 3 2 1	0 0 1 5 1 1 3 3	0 2 0 0 3 0 0 0 1	BS 0 1 0 0 0 0 0	BA 1 0 0 1 1 1 1 1	-4 5 -2 10 13 6	1 st FG% 3PT% FT% 2 nd FG% 3PT% FT% GM FG%	9-29 4-13 6-10 13-30 5-12 14-18 22-59	31.0% 30.8% 60% 43.3% 41.7% 77.8% 37.3%
NO. 00 3 4 1 11 5 10	Name Jayveous McI Myles Burns Jaemyn Brake Amaree Abrar Matthew Murn James White Theo Akwuba	F efield F n G	Min 07:11 29:21 13:58 24:11 33:22 15:36 20:01	FG M-A 0-1 3-7 1-1 2-6 7-19 1-6 0-4	3P M-A 0-0 2-4 0-0 1-4 5-12 0-1 0-0	M-A 0-0 1-3 1-2 2-2 1-1 4-4 0-3	OR 0 3 0 0 4 0 3 5 1	DR 1 3 0 1 2 0 7	TOT 1 6 0 1 6 0 1 0 10	PF 1 1 0 3 2 1 3 1 1 1	0 0 2 9 3 3 3 7 2 20 2 6 3 0 4 15 2 10	0 1 0 3 2 1 2	0 0 1 5 1 1 3 3 0	0 2 0 0 3 0 0	BS 0 1 0 0 0 0 2	BA 1 0 0 1 1 1	-4 5 -2 10 13 6 17	1 st FG% 3PT% FT% 2 nd FG% 3PT% FT% GM FG% 3PT% FT%	9-29 4-13 6-10 13-30 5-12 14-18 22-59 9-25 20-28	31.0% 30.8% 60% 43.3% 41.7% 77.8% 37.3% 36.0% 71.4%
NO. 00 3 4 11 5 10 21	Name Jayveous McI Myles Burns Jaemyn Brake Amaree Abrar Matthew Murn James White Theo Akwuba Robert Allen	F efield F n G	Min 07:11 29:21 13:58 24:11 33:22 15:36 20:01 22:23	FG M-A 0-1 3-7 1-1 2-6 7-19 1-6 0-4 4-8	3P M-A 0-0 2-4 0-0 1-4 5-12 0-1 0-0 0-2	M-A 0-0 1-3 1-2 2-2 1-1 4-4 0-3 7-7	0R 0 3 0 0 4 0 3 5	DR 1 3 0 1 2 0 7 2	TOT 1 6 0 1 6 0 10 7	PF 1 1 0 3 2 1 3 1 1 1	0 0 2 9 3 3 3 7 2 20 2 6 3 0 4 15	0 1 0 3 2 1 2	0 0 1 5 1 1 3 3	0 2 0 0 3 0 0 0 1	BS 0 1 0 0 0 0 2 1	BA 1 0 0 1 1 1 1 1	-4 5 -2 10 13 6 17 9	1 st FG% 3PT% FT% 2 nd FG% 3PT% FT% GM FG% 3PT% FT%	9-29 4-13 6-10 13-30 5-12 14-18 22-59 9-25 20-28	31.0% 30.8% 60% 43.3% 41.7% 77.8% 37.3% 36.0% 71.4%
NO. 00 3 4 11 5 10 21 2	Name Jayveous McI Myles Burns Jaemyn Brake Amaree Abrar Matthew Murn James White Theo Akwuba Robert Allen TJ Caldwell	F efield F n G	Min 07:11 29:21 13:58 24:11 33:22 15:36 20:01 22:23 17:55	FG M-A 0-1 3-7 1-1 2-6 7-19 1-6 0-4 4-8 4-6	3P M-A 0-0 2-4 0-0 1-4 5-12 0-1 0-0 0-2 1-2	M-A 0-0 1-3 1-2 2-2 1-1 4-4 0-3 7-7 1-2	OR 0 3 0 0 4 0 3 5 1	DR 1 3 0 1 2 0 7 2 1	TOT 1 6 0 1 6 0 10 7 2	PF 1 1 0 3 2 1 3 1 1 3	0 0 2 9 3 3 3 7 2 20 2 6 3 0 4 15 2 10	0 1 0 3 2 1 5 2 1	0 0 1 5 1 1 3 3 0	0 2 0 3 0 0 1 2	BS 0 1 0 0 0 2 1 0	BA 1 0 0 1 1 1 1 1 0	-4 5 -2 10 13 6 17 9 11	1 st FG% 3PT% FT% 2 nd FG% 3PT% FT% GM FG% 3PT% FT%	9-29 4-13 6-10 13-30 5-12 14-18 22-59 9-25 20-28	31.0% 30.8% 60% 43.3% 41.7% 77.8% 37.3% 36.0% 71.4%
NO. 00 3 4 1 11 5 10 21 2 33 14	Name Jayveous McI Myles Burns Jaemyn Brake Amaree Abrar Matthew Murn James White Theo Akwuba Robert Allen Josh Mballa	F efield F n G	Min 07:11 29:21 13:58 24:11 33:22 15:36 20:01 22:23 17:55 12:59	FG M-A 0-1 3-7 1-1 2-6 7-19 1-6 0-4 4-8 4-6 0-1	3P M-A 0-0 2-4 0-0 1-4 5-12 0-1 0-0 0-2 1-2 0-0	M-A 0-0 1-3 1-2 2-2 1-1 4-4 0-3 7-7 1-2 3-4	0 0 0 0 0 0 4 0 3 5 1 2	DR 1 3 0 1 2 0 7 2 1 4	TOT 1 6 0 1 6 0 10 7 2 6	PF 1 1 1 0 3 2 1 3 1 1 3 0 0	0 0 2 9 3 3 3 7 2 20 2 6 3 0 4 15 2 10 3 3	0 1 0 3 2 1 2 1 5 2 1 0	0 0 1 5 1 1 3 3 0 2	0 2 0 3 0 0 1 2 0	BS 0 1 0 0 0 2 1 0 1 0	BA 1 0 0 1 1 1 1 1 0 0	-4 5 -2 10 13 6 17 9 11 11	1 st FG% 3PT% FT% 2 nd FG% 3PT% FT% GM FG% 3PT% FT%	9-29 4-13 6-10 13-30 5-12 14-18 22-59 9-25 20-28	31.0% 30.8% 60% 43.3% 41.7% 77.8% 37.3% 36.0% 71.4%
NO. 00 3 4 1 11 5 10 21 2 33 14	Name Jayveous Mcl Myles Burns Jaemyn Brake Amaree Abrar Matthew Murr James White Theo Akwuba Robert Allen TJ Caldwell Josh Mballa Josh Mballa Malique Ewin	F efield F n G	Min 07:11 29:21 13:58 24:11 33:22 15:36 20:01 22:23 17:55 12:59 00:57	FG M-A 0-1 3-7 1-1 2-6 7-19 1-6 0-4 4-8 4-6 0-1 0-0	3P M-A 0-0 2-4 0-0 1-4 5-12 0-1 0-0 0-2 1-2 0-0 0-0 0-0	M-A 0-0 1-3 1-2 2-2 1-1 4-4 0-3 7-7 1-2 3-4 0-0	0R 0 3 0 0 4 0 3 5 1 2 0	DR 1 3 0 1 2 0 7 2 1 4 0	TOT 1 6 0 1 6 0 10 7 2 6 0 0	PF 1 1 1 0 3 2 1 3 1 1 3 0 0	TF TF 0 0 0 2 9 3 3 3 3 7 2 20 2 6 3 0 0 4 15 2 10 3 3 3 3 0	0 1 0 3 2 1 2 1 0 0 0 0 0 0 0 0 0 0 0 0 0 0 0 0	0 0 1 5 1 1 3 3 0 2 0	0 2 0 3 0 0 1 2 0 1 2 0 0	BS 0 1 0 0 0 2 1 0 1 0 1 0	BA 1 0 0 1 1 1 1 0 0 0 0 0 0	-4 5 -2 10 13 6 17 9 11 11 0	1 st FG% 3PT% FT% 2 nd FG% 3PT% FT% GM FG% 3PT% FT%	9-29 4-13 6-10 13-30 5-12 14-18 22-59 9-25 20-28	31.0% 30.8% 60% 43.3% 41.7% 77.8% 37.3% 36.0% 71.4%
NO. 00 3 4 1 11 5 10 21 2 33 14 12	Name Jayveous Mcł Myles Burns Jaemyn Brake Amaree Abran Matthew Murn James White Theo Akwuba Robert Allen Josh Mballa Tye Fagan Malique Ewin n	F efield F n G	Min 07:11 29:21 13:58 24:11 33:22 15:36 20:01 22:23 17:55 12:59 00:57	FG M-A 0-1 3-7 1-1 2-6 7-19 1-6 0-4 4-8 4-6 0-1 0-0	3P M-A 0-0 2-4 0-0 1-4 5-12 0-1 0-0 0-2 1-2 0-0 0-0 0-0	M-A 0-0 1-3 1-2 2-2 1-1 4-4 0-3 7-7 1-2 3-4 0-0	0R 0 3 0 0 4 0 3 5 1 2 0 0	DR 1 3 0 1 2 0 7 2 1 4 0 0 3	TOT 1 6 0 1 6 0 10 7 2 6 0 0 6 0 6	PF 1 1 1 0 3 2 1 3 1 1 3 0 0 0	TF TF 0 0 0 2 9 3 3 3 3 7 2 2 2 6 3 0 4 15 2 10 3 3 3 0 0 0 0 0 0 0	0 1 0 3 2 1 2 1 0 1 0 0 1	0 0 1 5 1 1 3 0 2 0 0	0 2 0 3 0 0 1 2 0 1 2 0 0	BS 0 1 0 0 0 2 1 0 1 0 1 0	BA 1 0 0 1 1 1 1 0 0 0 0 0 0	-4 5 -2 10 13 6 17 9 11 11 0	1 st FG% 3PT% FT% 2 nd FG% 3PT% FT% GM FG% 3PT% FT%	9-29 4-13 6-10 13-30 5-12 14-18 22-59 9-25 20-28	31.0% 30.8% 60% 43.3% 41.7% 77.8% 37.3% 36.0% 71.4%
NO. 00 3 4 1 11 5 10 21 2 33 14 12 Tean	Name Jayveous Mcł Myles Burns Jaemyn Brake Amaree Abran Matthew Murn James White Theo Akwuba Robert Allen Josh Mballa Tye Fagan Malique Ewin n	F efield F n G	Min 07:11 29:21 13:58 24:11 33:22 15:36 20:01 22:23 17:55 12:59 00:57	FG M-A 0-1 3-7 1-1 2-6 7-19 1-6 0-4 4-8 4-6 0-1 0-0 0-0	3P M-A 0-0 2-4 0-0 1-4 5-12 0-1 0-0 0-2 1-2 0-0 0-0 0-0 0-0	M-A 0-0 1-3 1-2 2-2 1-1 4-4 0-3 7-7 1-2 3-4 0-0 0-0	OR 0 3 0 0 4 0 3 5 1 2 0 0 3 3	DR 1 3 0 1 2 0 7 2 1 4 0 0 3	TOT 1 6 0 1 6 0 10 7 2 6 0 0 6 0 6	PF 1 1 1 0 3 2 1 3 1 1 3 0 0 0	TF TF 0 0 0 2 9 3 3 3 7 2 20 2 6 3 0 4 15 2 10 3 3 0 0 0 0 0 0 0 0 24 73 3 3 3	0 1 0 3 2 1 3 2 1 0 0 1 0 0 1 0 0 1 1 0 0 1 1 0 0 1 1 0 0 1 1 0 0 0 1 1 0 0 0 1 1 0 0 0 0 1 1 0 0 0 0 1 1 0 0 0 0 1 1 0 0 0 0 1 1 0 0 0 0 0 0 1 1 0	0 0 1 5 1 1 3 3 0 2 0 0 0 0 1 6	0 2 0 0 3 0 0 1 2 0 0 0 1 2 0 0 0 8 8	BS 0 1 0 0 0 2 1 0 0 1 0 0 5	BA 1 0 0 1 1 1 1 1 0 0 0 0 0 5	-4 5 -2 10 13 6 17 9 11 11 11 0 -1	1 st FG% 3PT% FT% 2 nd FG% 3PT% FT% GM FG% 3PT% FT%	9-29 4-13 6-10 13-30 5-12 14-18 22-59 9-25 20-28	31.0% 30.8% 60% 43.3% 41.7% 77.8% 37.3% 36.0% 71.4%
NO. 00 3 4 1 11 5 10 21 2 33 14 12 Tean	Name Jayveous Mcł Myles Burns Jaemyn Brake Amaree Abran Matthew Murn James White Theo Akwuba Robert Allen Josh Mballa Tye Fagan Malique Ewin n	F efield F n G	Min 07:11 29:21 13:58 24:11 33:22 15:36 20:01 22:23 17:55 12:59 00:57	FG M-A 0-1 3-7 1-1 2-6 7-19 1-6 0-4 4-8 4-6 0-1 0-0 0-0 22-59	3P M-A 0-0 2-4 0-0 1-4 5-12 0-1 0-0 0-2 1-2 0-0 0-0 0-0 9-25	M-A 0-0 1-3 1-2 2-2 1-1 4-4 0-3 7-7 1-2 3-4 0-0 0-0 20-28	OR 0 3 0 0 4 0 3 5 1 2 0 0 3 3	DR 1 3 0 1 2 0 7 2 1 4 0 0 3 24	rot 1 6 0 1 6 0 1 6 0 1 7 2 6 0 0 0 6 45	PF 1 1 1 0 3 2 1 3 1 1 3 0 0 0	TF TF 0 0 0 2 9 3 3 7 2 2 2 6 3 0 0 4 15 2 3 3 3 0 0 0 0 0 0 24 73	0 1 0 0 3 2 1 5 2 1 0 1 0 0 1 0 0 1 1 8 11	0 0 1 5 1 1 3 3 0 2 0 0 0 0 0 0 16	0 2 0 3 0 0 1 2 0 0 0 1 2 0 0 0 0 8 8	BS 0 1 0 0 0 2 1 0 1 0 1 0 0 5 5	BA 1 0 0 1 1 1 1 1 0 0 0 0 5 a 2 ⁿⁱ	-4 5 -2 10 13 6 17 9 11 11 0 -1	1 st FG% 3PT% FT% 2 nd FG% 3PT% FT% GM FG% 3PT% FT%	9-29 4-13 6-10 13-30 5-12 14-18 22-59 9-25 20-28	31.0% 30.8% 60% 43.3% 41.7% 77.8% 37.3% 36.0% 71.4%
NO. 00 3 4 1 11 5 10 21 2 33 14 12 Tean Tota	Name Jayveous McI Myles Burns Jaemyn Brake Amaree Abrar Matthew Murn James White Theo Akwuba Robert Allen Tyo Fagan Malique Ewin n	F sfield F n G ell G	Min 07:11 29:21 13:58 24:11 33:22 15:36 20:01 22:23 17:55 12:59 00:57 02:06 OM	FG M-A 0-1 3-7 1-1 2-6 7-19 1-6 0-4 4-8 4-6 0-1 0-0 0-0 22-59	3P M-A 0-0 2-4 0-0 1-4 5-12 0-1 0-2 1-2 0-0 0-2 1-2 0-0 0-0 0-0 9-25	M-A 0-0 1-3 1-2 2-2 1-1 4-4 0-3 7-7 1-2 3-4 0-0 0-0 20-28	OR 0 3 0 0 4 0 3 5 1 2 0 0 3 3	DR 1 1 3 0 1 2 0 7 2 1 4 0 7 2 1 4 0 3 24 AS	TOT 1 6 0 1 6 0 10 7 2 6 0 0 6 45 OM	PF 1 1 1 0 3 2 1 3 1 1 3 0 0 0	TF TF 0 0 0 2 9 3 3 3 7 2 20 2 6 3 0 4 15 2 10 3 3 0 0 0 0 0 0 0 0 24 73 3 3 3	0 1 0 0 3 2 1 0 0 1 0 0 1 0 0 1 1 1 hnic:	0 0 1 5 1 1 3 3 0 2 0 0 0 0 0 0 0 0 0 1 6 0 0 0 0 0 0 0 0 0	0 2 0 3 0 0 1 2 0 0 0 1 2 0 0 0 0 1 2 0 0 0 1 2 0 0 0 1 2 0 0 0 3 0 0 0 1 2 0 0 0 0 3 0 0 0 0 0 0 0 0 0 0 0 0 0 0	BS 0 1 0 0 0 2 1 0 1 0 0 1 0 0 5 Mbal	BA 1 0 0 1 1 1 1 1 0 0 0 0 5 a 2 ^{nt}	-4 5 -2 10 13 6 17 9 11 11 0 -1	1 st FG% 3PT% FT% 2 nd FG% 3PT% FT% GM FG% 3PT% FT%	9-29 4-13 6-10 13-30 5-12 14-18 22-59 9-25 20-28	31.0% 30.8% 60% 43.3% 41.7% 77.8% 37.3% 36.0% 71.4%
NO. 00 3 4 1 11 5 10 21 2 33 14 12 Tean Tota Bigg	Name Jayveous McI Myles Burns Jaemyn Brake Amaree Abrar Matthew Murn James White Theo Akwuba Robert Allen Tyo Fagan Malique Ewin n	AS 5 (1 st 18:41) 1	Min 07:11 29:21 13:58 24:11 33:22 15:36 20:01 22:23 17:55 12:59 00:57 02:06 00:57 02:06 8 (2 nd 3	FG M-A 0-1 3-7 1-1 2-6 7-19 1-6 0-4 4-8 4-6 0-1 0-0 0-0 22-59 3:11)	3P M-A 0-0 2-4 0-0 1-4 5-12 0-1 0-0 0-2 1-2 0-0 0-0 0-0 9-25	M-A 0-0 1-3 1-2 2-2 1-1 4-4 0-3 7-7 1-2 3-4 0-0 0-0 20-28	OR 0 3 0 0 4 0 3 5 1 2 0 0 3 3	DR 1 3 0 1 2 0 7 2 1 4 0 0 3 24	ToT 1 6 0 1 6 0 1 6 0 1 7 2 6 0 0 6 4 5 OM 16 0 10 7 2 6 0 0 10 7 2 6 0 0 10 7 10 10 7 10 10 10 10 10 10 10 10 10 10	PF 1 1 1 0 3 2 1 3 1 1 3 0 0 0	TF TF 0 0 0 0 2 9 3 3 3 3 7 2 20 20 3 3 7 2 20 20 3 3 0 </td <td>0 1 0 0 3 2 1 5 2 1 0 1 0 0 1 1 0 0 1 1 1 1 1 1 1 1 1 1</td> <td>0 0 1 5 1 1 3 3 0 2 0 0 0 0 0 0 16</td> <td>0 2 0 3 0 0 1 2 0 0 0 1 2 0 0 0 0 1 2 0 0 0 1 2 0 0 0 1 2 0 0 0 3 0 0 0 1 2 0 0 0 0 3 0 0 0 0 0 0 0 0 0 0 0 0 0 0</td> <td>BS 0 1 0 0 0 2 1 0 1 0 1 0 0 5 5</td> <td>BA 1 0 0 1 1 1 1 1 0 0 0 0 5 a 2^{nt}</td> <td>-4 5 -2 10 13 6 17 9 11 11 0 -1</td> <td>1st FG% 3PT% FT% 2nd FG% 3PT% FT% GM FG% 3PT% FT%</td> <td>9-29 4-13 6-10 13-30 5-12 14-18 22-59 9-25 20-28</td> <td>31.0% 30.8% 60% 43.3% 41.7% 77.8% 37.3% 36.0% 71.4%</td>	0 1 0 0 3 2 1 5 2 1 0 1 0 0 1 1 0 0 1 1 1 1 1 1 1 1 1 1	0 0 1 5 1 1 3 3 0 2 0 0 0 0 0 0 16	0 2 0 3 0 0 1 2 0 0 0 1 2 0 0 0 0 1 2 0 0 0 1 2 0 0 0 1 2 0 0 0 3 0 0 0 1 2 0 0 0 0 3 0 0 0 0 0 0 0 0 0 0 0 0 0 0	BS 0 1 0 0 0 2 1 0 1 0 1 0 0 5 5	BA 1 0 0 1 1 1 1 1 0 0 0 0 5 a 2 ^{nt}	-4 5 -2 10 13 6 17 9 11 11 0 -1	1 st FG% 3PT% FT% 2 nd FG% 3PT% FT% GM FG% 3PT% FT%	9-29 4-13 6-10 13-30 5-12 14-18 22-59 9-25 20-28	31.0% 30.8% 60% 43.3% 41.7% 77.8% 37.3% 36.0% 71.4%
NO. 00 3 4 1 11 5 10 21 2 33 14 12 Tean Tota Bigg	Name Jayveous McI Myles Burns Jaymoy Brakk Amaree Abrar Matthew Murn James White Theo Akwuba Robert Allen TJ Caldwell Josh Mballa Tye Fagan Malique Ewin n Is set lead Scoring Run	AS 5 (1 st 18:41) 1	Min 07:11 29:21 13:58 24:11 33:22 15:36 20:01 22:23 17:55 12:59 00:57 02:06 OM	FG M-A 0-1 3-7 1-1 2-6 7-19 1-6 0-4 4-8 4-6 0-1 0-0 0-0 22-59 22-59	3P M-A 0-0 2-4 0-0 1-4 5-12 0-1 0-2 1-2 0-0 0-2 1-2 0-0 0-0 0-2 1-2 9-25 Points Turno Paint	M-A 0.0 1-3 1-2 2-2 1-1 4.4 0.3 7.7 1-2 3.4 0.0 0.0 20-28 a from vers	OR 0 3 0 0 4 0 3 5 1 2 0 0 3 21	DR 1 3 0 1 2 0 1 2 0 7 2 1 4 0 0 7 2 1 4 0 0 3 2 4 5 2 4 5 2 4 5 2 4 5 2 4 5 5 5 5 5 5 5 5 5 5 5 5 5	ToT 1 6 0 1 6 0 1 6 0 1 7 2 6 0 0 6 45 OM 16 22	PF 1 1 1 0 3 2 1 3 1 1 3 0 0 0	TF TF 0 0 0 2 9 3 3 7 2 2 2 6 3 0 0 4 15 2 3 3 3 0 0 0 0 0 0 24 73	0 1 0 0 3 2 1 0 0 1 0 0 1 0 0 1 1 1 hnic:	0 0 1 5 1 1 3 3 0 2 0 0 0 0 0 0 0 0 1 6 0 0 0 0 0 0 0 0 0 0	0 2 0 0 3 0 0 1 2 0 0 0 0 0 0 0 0 0 0 0 0 0 0 0 0	BS 0 1 0 0 0 2 1 0 1 0 0 1 0 0 5 Mbal	BA 1 0 0 1 1 1 1 1 0 0 0 0 5 a 2 ^{nt}	-4 5 -2 10 13 6 17 9 11 11 0 -1	1 st FG% 3PT% FT% 2 nd FG% 3PT% FT% GM FG% 3PT% FT%	9-29 4-13 6-10 13-30 5-12 14-18 22-59 9-25 20-28	31.0% 30.8% 60% 43.3% 41.7% 77.8% 37.3% 36.0% 71.4%
NO. 00 3 4 1 11 5 10 21 2 33 14 12 Tean Tota Bigg Best Lead	Name Jayveous McI Myles Burns Jaenyn Brakk Amaree Abrau Matthew Murn James White Thoe Akwuba Robert Allen Tyo Fagan Malique Ewin n Is	AS 5 (1 st 18:41) 1	Min 07:11 29:21 13:58 24:11 33:22 15:36 20:01 22:23 17:55 12:59 00:57 02:06 00:57 02:06 8 (2 nd 3	FG M-A 0-1 3-7 1-1 2-6 2-7-19 1-6 0-4 4-8 4-6 0-1 0-0 0-0 0-0 22-59	3P M-A 0-0 2-4 0-0 1-4 5-12 0-1 0-2 1-2 0-0 0-2 1-2 0-0 0-0 0-2 1-2 9-25 Points Turno Paint	M-A 0-0 1-3 1-2 2-2 2-2 1-1 4-4 0-0 0-3 7-7 1-2 3-4 0-0 0-0 20-28 s from vers	OR 0 3 0 0 4 0 3 5 1 2 0 0 3 21	DR 1 3 0 1 2 0 1 2 0 7 2 1 4 0 0 7 2 1 4 0 0 3 2 4 5 1 1 2 1 4 0 0 7 2 1 4 0 0 1 1 2 1 1 1 2 1 1 1 1 1 1 1 1 1 1 1 1 1	ToT 1 6 0 1 6 0 1 6 0 1 7 2 6 0 0 6 4 5 OM 16 0 10 7 2 6 0 0 10 7 2 6 0 0 10 7 10 10 7 10 10 10 10 10 10 10 10 10 10	PF 1 1 1 0 3 2 1 3 1 1 3 0 0 0	TF TF 0 0 0 0 2 9 3 3 3 3 7 2 20 20 3 3 7 2 20 20 3 3 0 </td <td>0 1 0 0 3 2 1 5 2 1 0 1 0 0 1 1 0 0 1 1 1 1 1 1 1 1 1 1</td> <td>0 0 1 5 1 1 3 3 0 2 0 0 0 0 0 16 16 Perio</td> <td>0 2 0 0 3 0 0 1 2 0 0 0 0 0 0 0 0 0 0 0 0 0 0 0 0</td> <td>BS 0 1 0 0 0 2 1 0 2 1 0 0 2 1 0 0 2 1 0 0 5 Wbal S</td> <td>BA 1 0 0 1 1 1 1 1 0 0 0 0 5 a 2^{nt}</td> <td>-4 5 -2 10 13 6 17 9 11 11 0 -1</td> <td>1st FG% 3PT% FT% 2nd FG% 3PT% FT% GM FG% 3PT% FT%</td> <td>9-29 4-13 6-10 13-30 5-12 14-18 22-59 9-25 20-28</td> <td>31.0% 30.8% 60% 43.3% 41.7% 77.8% 37.3% 36.0%</td>	0 1 0 0 3 2 1 5 2 1 0 1 0 0 1 1 0 0 1 1 1 1 1 1 1 1 1 1	0 0 1 5 1 1 3 3 0 2 0 0 0 0 0 16 16 Perio	0 2 0 0 3 0 0 1 2 0 0 0 0 0 0 0 0 0 0 0 0 0 0 0 0	BS 0 1 0 0 0 2 1 0 2 1 0 0 2 1 0 0 2 1 0 0 5 Wbal S	BA 1 0 0 1 1 1 1 1 0 0 0 0 5 a 2 ^{nt}	-4 5 -2 10 13 6 17 9 11 11 0 -1	1 st FG% 3PT% FT% 2 nd FG% 3PT% FT% GM FG% 3PT% FT%	9-29 4-13 6-10 13-30 5-12 14-18 22-59 9-25 20-28	31.0% 30.8% 60% 43.3% 41.7% 77.8% 37.3% 36.0%

NC	ад				11/11/2	1 2 The Sa	Fla ndy a	al Bask . Atla nd Joh 2-23 O	n Blac	c at	Ole	at Ole	iS Miss,	Oxfor	d, Mis							aration: dance: 5
Fla. A	Atlantic - 67		Re	cord: 1-	1											Of	ficials	: Todd	Austin,	John Har	npton, Mic	hael Wa
			1	FG	3P	FT	Re	boun	ds	For	ıls	_				Blo	cks			Shooti	ng By P	eriod
NO.	Name		Min	M-A	M-A	M-A	OR	DR 1	тот	PF	FD	TP	AS	то	ST	BS	BA	+/-	1 st	FG%	12-32	37.5
50	Vladislav Gold	din F	30:27	9-13	0-0	1-3	6	3	9	2	3	19	0	2	1	1	2	5		3PT%	2-10	20.0
1	Johnell Davis	G	22:43	4-9	2-3	0-0	1	2	3	3	0	10	2	1	1	0	0	-23		FT%	4-5	80
2	Nick Boyd	G	23:16	1-3	0-1	1-2	1	3	4	3	1	3	4	2	0	0	0	-22	2nd	FG%	14-30	46.7
4	Bryan Greenle	e G	28:59	2-8	1-4	0-0	0	3	3	1	0	5	3	0	0	0	0	-8	-	3PT%	6-11	54.5
15	Alijah Martin	G	29:53	6-10	3-5	1-2	0	2	2	2	4	16	1	3	1	1	0	-13		FT%	3-7	42.9
3	Giancarlo Ros	ado	19:52	1-5	0-0	1-2	3	0	3	1	3	3	4	0	0	0	0	-11	GM	FG%	26-62	41.9
12	Jalen Gaffney		16:12	1-6	0-3	3-3	0	0	0	1	4	5	1	2	0	0	0	-4		3PT%	8-21	38.1
23	Brandon Weat	therspoon	14:59	2-6	2-5	0-0	0	2	2	2	0	6	1	0	1	0	0	16		FT%	7-12	58.3
5	Isaiah Gaines		10:28	0-2	0-0	0-0	0	1	1	0	0	0	0	0	0	0	1	-5	-	Dead	Ball Reb	ounds:
25	Tre Carroll		03:11	0-0	0-0	0-0	0	0	0	0	0	0	0	1	0	0	0	0				
Tear	n						3	1	4			0		1								
Tota	lls			26-62	8-21	7-12	14	17	31	15	15	67	16	12	4	2	3	-13				
				cord: 2-																		
Ole M				FG	3P	FT	Re	bou	nds	Fo	uls	тр	46	то	ст	Blo	cks	. /.		Shooti	ng By P	eriod
NO.	Name		Min	FG M-A	3P M-A	M-A	OR	DR	тот	PF	FD	TP	AS	то	-	BS	BA	+/-	1 st	FG%	16-30	53.3
	Name Myles Burns	F	23:12	FG M-A 3-7	3P M-A 0-2		0R 2	DR 3	тот 5	PF 0	FD 1	6	AS 1	1	4	BS 1	ва 0	26	1 st	FG% 3PT%	16-30 5-10	53.3 50.0
NO. 3 4	Name Myles Burns Jaemyn Brake	efield F	23:12 22:13	FG M-A 3-7 6-6	3P M-A 0-2 2-2	M-A 0-0 3-4	0R 2 3	DR 3 5	тот 5 8	PF 0 1	FD 1 2	6 17	1	1	4	вs 1 0	ва 0 0	26 15	1 st	FG% 3PT% FT%	16-30 5-10 2-4	53.3 50.0 50
NO. 3 4 10	Name Myles Burns Jaemyn Brake Theo Akwuba	efield F	23:12 22:13 12:03	FG M-A 3-7 6-6 2-4	3P M-A 0-2 2-2 0-0	M-A 0-0 3-4 0-0	0R 2 3 1	DR 3 5 1	тот 5 8 2	PF 0 1 2	FD 1 2 1	6 17 4	1 1 0	1 0 1	4 0 0	BS 1 0 0	BA 0 0	26 15 -2	1 st 2 nd	FG% 3PT% FT% FG%	16-30 5-10	53.3 50.0 50 48.3
NO. 3 4 10 1	Name Myles Burns Jaemyn Brake Theo Akwuba Amaree Abran	efield F F m G	23:12 22:13 12:03 18:22	FG M-A 3-7 6-6 2-4 3-9	3P M-A 0-2 2-2 0-0 1-3	M-A 0-0 3-4 0-0 1-2	OR 2 3 1 0	DR 3 5 1 2	5 8 2 2	PF 0 1 2 2	FD 1 2 1	6 17 4 8	1 1 0 3	1 0 1	4 0 0	BS 1 0 0	ва 0 0 1	26 15 -2 12	1 st 2 nd	FG% 3PT% FT%	16-30 5-10 2-4 14-29 1-5	53.3 50.0 50 48.3 20.0
NO. 3 4 10 1 11	Name Myles Burns Jaemyn Brake Theo Akwuba Amaree Abran Matthew Murro	efield F F m G	23:12 22:13 12:03 18:22 35:24	FG M-A 3-7 6-6 2-4 3-9 3-11	3P M-A 0-2 2-2 0-0 1-3 1-5	M-A 0-0 3-4 0-0 1-2 3-3	0R 2 3 1 0 0	DR 3 5 1 2 4	TOT 5 8 2 2 4	PF 0 1 2 2 1	FD 1 2 1 1 1	6 17 4 8 10	1 1 0 3 7	1 0 1 1 4	4 0 0 1 2	BS 1 0 0 0 0	BA 0 0 0 1 0	26 15 -2 12 17	1 st 2 nd	FG% 3PT% FT% FG% 3PT% FT%	16-30 5-10 2-4 14-29 1-5 12-17	53.3 50.0 50 48.3 20.0 70.6
NO. 3 4 10 1 11 21	Name Myles Burns Jaemyn Brake Theo Akwuba Amaree Abrar Matthew Murn Robert Allen	efield F F m G rell G	23:12 22:13 12:03 18:22 35:24 20:48	FG M-A 3-7 6-6 2-4 3-9 3-11 4-6	3P M-A 0-2 2-2 0-0 1-3 1-5 0-0	M-A 0-0 3-4 0-0 1-2 3-3 2-4	OR 2 3 1 0 0 1	DR 3 5 1 2 4 3	TOT 5 8 2 2 4 4	PF 0 1 2 2 1 1	FD 1 2 1 1 1 2 2	6 17 4 8 10	1 1 0 3 7 0	1 0 1 1 4 1	4 0 1 2 0	BS 1 0 0 0 0 0	BA 0 0 0 1 0 0	26 15 -2 12 17 3	1 st 2 nd GM	FG% 3PT% FT% FG% 3PT% FT% FG%	16-30 5-10 2-4 14-29 1-5 12-17 30-59	53.3 50.0 50 48.3 20.0 70.6 50.8
NO. 3 4 10 1 11 21 00	Name Myles Burns Jaemyn Brake Theo Akwuba Amaree Abrar Matthew Murn Robert Allen Jayveous McH	efield F F m G rell G	23:12 22:13 12:03 18:22 35:24 20:48 11:46	FG M-A 3-7 6-6 2-4 3-9 3-11 4-6 1-3	3P M-A 0-2 2-2 0-0 1-3 1-5 0-0 0-0 0-0	M-A 0-0 3-4 0-0 1-2 3-3 2-4 0-2	0R 2 3 1 0 0 1 3	DR 3 5 1 2 4 3 2	TOT 5 8 2 2 4 4 5	PF 0 1 2 2 1 1 2	FD 1 2 1 1 1 2 2 2	6 17 4 8 10 10 2	1 1 3 7 0 0	1 0 1 1 4 1 1	4 0 1 2 0 0	BS 1 0 0 0 0 2	BA 0 0 1 0 0 1 0 0	26 15 -2 12 17 3 5	1 st 2 nd GM	FG% 3PT% FT% 3PT% FT% FG% 3PT%	16-30 5-10 2-4 14-29 1-5 12-17 30-59 6-15	53.3 50.0 50 48.3 20.0 70.6 50.8 40.0
NO. 3 4 10 1 11 21 00 2	Name Myles Burns Jaemyn Brake Theo Akwuba Amaree Abrar Matthew Murn Robert Allen Jayveous McH TJ Caldwell	efield F F m G rell G	23:12 22:13 12:03 18:22 35:24 20:48 11:46 22:54	FG M-A 3-7 6-6 2-4 3-9 3-11 4-6 1-3 2-4	3P M-A 0-2 2-2 0-0 1-3 1-5 0-0 0-0 0-0 0-0	M-A 0-0 3-4 0-0 1-2 3-3 2-4 0-2 2-2	0R 2 3 1 0 0 1 3 1 3 1	DR 3 5 1 2 4 3 2 2 2	TOT 5 8 2 2 4 4 5 3	PF 0 1 2 2 1 1 2 1 2 1 1 2 1	FD 1 2 1 1 1 2 2 2 1	6 17 4 8 10 10 2 6	1 1 3 7 0 0 3	1 0 1 1 4 1 1 0	4 0 1 2 0 0 0 0	BS 1 0 0 0 0 2 0	BA 0 0 1 0 0 1 0 1 0	26 15 -2 12 17 3 5 -1	1 st 2 nd GM	FG% 3PT% FT% FG% 3PT% FT% FG%	16-30 5-10 2-4 14-29 1-5 12-17 30-59	53.3 50.0 50 48.3 20.0 70.6 50.8 40.0
NO. 3 4 10 1 11 21 00 2 5	Name Myles Burns Jaemyn Brake Theo Akwuba Amaree Abrar Matthew Murn Robert Allen Jayveous McH TJ Caldwell James White	efield F F m G rell G	23:12 22:13 12:03 18:22 35:24 20:48 11:46 22:54 09:32	FG M-A 3-7 6-6 2-4 3-9 3-11 4-6 1-3 2-4 2-3	3P M-A 0-2 2-2 0-0 1-3 1-5 0-0 0-0 0-0 0-0 0-0 0-0	M-A 0-0 3-4 0-0 1-2 3-3 2-4 0-2 2-2 0-0	0R 2 3 1 0 0 1 3 1 0 0	DR 3 5 1 2 4 3 2 2 2 2	TOT 5 8 2 2 4 4 5 3 2 2 4 2 4 2 4 2 2 4 2 2 4 2 2 4 2 2 2 2 4 2	PF 0 1 2 2 1 1 2 1 3	FD 1 2 1 1 1 2 2 1 1 1 1 1 1	6 17 4 8 10 10 2 6 4	1 1 0 3 7 0 0 3 0 3 0	1 0 1 1 4 1 1 0 1	4 0 1 2 0 0 0 0 0	BS 1 0 0 0 0 2 0 0 0	BA 0 0 1 0 0 1 0 1 0 0	26 15 -2 12 17 3 5 -1 -3	1 st 2 nd GM	FG% 3PT% FT% 3PT% FT% FG% 3PT% FT%	16-30 5-10 2-4 14-29 1-5 12-17 30-59 6-15	53.3 50.0 50 48.3 20.0 70.6 50.8 40.0 66.7
NO. 3 4 10 1 11 21 00 2 5 14	Name Myles Burns Jaemyn Brake Theo Akwuba Amaree Abrar Matthew Murn Robert Allen Jayveous McH TJ Caldwell James White Tye Fagan	efield F F m G rell G	23:12 22:13 12:03 18:22 35:24 20:48 11:46 22:54 09:32 16:59	FG M-A 3-7 6-6 2-4 3-9 3-11 4-6 1-3 2-4 2-3 1-3	3P M-A 0-2 2-2 0-0 1-3 1-5 0-0 0-0 0-0 0-0 0-0 1-2	M-A 0-0 3-4 0-0 1-2 3-3 2-4 0-2 2-2 0-0 0-0	0R 2 3 1 0 0 1 3 1 0 0 1 3 1 0 0	DR 3 5 1 2 4 3 2 2 2 2 0	TOT 5 8 2 2 4 4 5 3 2 0	PF 0 1 2 2 1 1 2 1 3 1 3	FD 1 2 1 1 1 2 2 1 1 2 1 1 0	6 17 4 8 10 10 2 6 4 3	1 1 0 3 7 0 0 3 0 3 0 0	1 0 1 1 4 1 1 0 1 0 1 0	4 0 1 2 0 0 0 0 0 0 0	BS 1 0 0 0 0 2 0 0 0 0 0 0	BA 0 0 1 0 0 1 0 0 1 0 0 0 0	26 15 -2 12 17 3 5 -1 -3 -12	1 st 2 nd GM	FG% 3PT% FT% 3PT% FT% FG% 3PT% FT%	16-30 5-10 2-4 14-29 1-5 12-17 30-59 6-15 14-21	53.3 50.0 50 48.3 20.0 70.6 50.8 40.0 66.7
NO. 3 4 10 1 11 21 00 2 5 14 33	Name Myles Burns Jaemyn Brake Theo Akwuba Amaree Abran Matthew Murn Pobert Allen Jayveous Mcf TJ Caldwell James White Tye Fagan Josh Mballa	efield F F m G rell G	23:12 22:13 12:03 18:22 35:24 20:48 11:46 22:54 09:32 16:59 11:55	FG M-A 3-7 6-6 2-4 3-9 3-11 4-6 1-3 2-4 2-3 1-3 3-3	3P M-A 0-2 2-2 0-0 1-3 1-5 0-0 0-0 0-0 0-0 0-0 0-0 1-2 1-1	M-A 0-0 3-4 0-0 1-2 3-3 2-4 0-2 2-2 0-0 0-0 3-4	OR 2 3 1 0 0 1 3 1 0 0 2	DR 3 5 1 2 4 3 2 2 2 2 0 1	TOT 5 8 2 4 4 5 3 2 0 3	PF 0 1 2 2 1 1 2 1 3 1 3 1 1	FD 1 2 1 1 1 2 2 1 1 2 2 1 1 0 3	6 17 4 8 10 10 2 6 4 3 10	1 1 0 3 7 0 0 3 0 0 3 0 0 0	1 0 1 4 1 1 0 1 0 0	4 0 1 2 0 0 0 0 0 0 0 1	BS 1 0 0 0 0 2 0 0 0 0 0 0 0 0 0	BA 0 0 1 0 1 0 1 0 0 0 0 0 0 0	26 15 -2 12 17 3 5 -1 -3 -12 5	1 st 2 nd GM	FG% 3PT% FT% 3PT% FT% FG% 3PT% FT%	16-30 5-10 2-4 14-29 1-5 12-17 30-59 6-15 14-21	53.3 50.0 50 48.3 20.0 70.6 50.8 40.0 66.7
NO. 3 4 10 1 11 21 00 2 5 14 33 12	Name Myles Burns Jaemyn Brake Theo Akwuba Amaree Abrar Matthew Murr Robert Allen Jayveous Mcf TJ Caldwell James White Tye Fagan Josh Mballa Malique Ewin	efield F F m G rell G	23:12 22:13 12:03 18:22 35:24 20:48 11:46 22:54 09:32 16:59	FG M-A 3-7 6-6 2-4 3-9 3-11 4-6 1-3 2-4 2-3 1-3	3P M-A 0-2 2-2 0-0 1-3 1-5 0-0 0-0 0-0 0-0 0-0 1-2	M-A 0-0 3-4 0-0 1-2 3-3 2-4 0-2 2-2 0-0 0-0	0R 2 3 1 0 0 1 3 1 0 0 2 0 2 0	DR 3 5 1 2 4 3 2 2 2 2 0 1 0	TOT 5 8 2 4 4 5 3 2 0 3 0 3 0	PF 0 1 2 2 1 1 2 1 3 1 3	FD 1 2 1 1 1 2 2 1 1 2 1 1 0	6 17 4 8 10 10 2 6 4 3 10 0	1 1 0 3 7 0 0 3 0 3 0 0	1 0 1 1 4 1 1 0 1 0 0 0 0	4 0 1 2 0 0 0 0 0 0 0	BS 1 0 0 0 0 2 0 0 0 0 0 0	BA 0 0 1 0 0 1 0 0 1 0 0 0 0	26 15 -2 12 17 3 5 -1 -3 -12	1 st 2 nd GM	FG% 3PT% FT% 3PT% FT% FG% 3PT% FT%	16-30 5-10 2-4 14-29 1-5 12-17 30-59 6-15 14-21	53.3 50.0 50 48.3 20.0 70.6 50.8 40.0 66.7
NO. 3 4 10 1 11 21 00 2 5 14 33 12 Tear	Name Myles Burns Jaemyn Brake Theo Akwuba Amaree Abrau Matthew Murn Robert Allen Jayveous McI J Caldwell James White Tye Fagan Josh Mballa Malique Ewin	efield F F m G rell G	23:12 22:13 12:03 18:22 35:24 20:48 11:46 22:54 09:32 16:59 11:55	FG M-A 3-7 6-6 2-4 3-9 3-11 4-6 1-3 2-4 2-3 1-3 3-3 0-0	3P M-A 0-2 2-2 0-0 1-3 1-5 0-0 0-0 0-0 0-0 0-0 1-2 1-1 0-0	M-A 0-0 3-4 0-0 1-2 3-3 2-4 0-2 2-2 0-0 0-0 3-4 0-0	08 2 3 1 0 0 1 3 1 0 0 2 0 1	DR 3 5 1 2 4 3 2 2 2 2 0 1 0 1 0	TOT 5 8 2 2 4 4 5 3 2 0 3 0 2 2	PF 0 1 2 2 1 1 2 1 1 2 1 3 1 1 0	FD 1 2 1 1 1 2 2 1 1 2 1 1 0 3 0	6 17 4 8 10 10 2 6 4 3 10 0 0	1 1 0 3 7 0 0 3 0 0 0 0 0 0 0	1 0 1 1 1 4 1 1 0 1 0 0 0 0 0 0	4 0 1 2 0 0 0 0 0 0 0 0 1 0	BS 1 0 0 0 0 0 2 0 0 0 0 0 0 0 0 0 0 0 0 0	BA 0 0 0 1 0 0 1 0 0 0 0 0 0 0 0 0	26 15 -2 12 17 3 5 -1 -3 -12 5 0	1 st 2 nd GM	FG% 3PT% FT% 3PT% FT% FG% 3PT% FT%	16-30 5-10 2-4 14-29 1-5 12-17 30-59 6-15 14-21	53.3 50.0 48.3 20.0 70.6 50.8 40.0 66.7
NO. 3 4 10 1 11 21 00 2 5 14 33 12	Name Myles Burns Jaemyn Brake Theo Akwuba Amaree Abrau Matthew Murn Robert Allen Jayveous McI J Caldwell James White Tye Fagan Josh Mballa Malique Ewin	efield F F m G rell G	23:12 22:13 12:03 18:22 35:24 20:48 11:46 22:54 09:32 16:59 11:55	FG M-A 3-7 6-6 2-4 3-9 3-11 4-6 1-3 2-4 2-3 1-3 3-3	3P M-A 0-2 2-2 0-0 1-3 1-5 0-0 0-0 0-0 0-0 0-0 0-0 1-2 1-1	M-A 0-0 3-4 0-0 1-2 3-3 2-4 0-2 2-2 0-0 0-0 3-4	08 2 3 1 0 0 1 3 1 0 0 2 0 1	DR 3 5 1 2 4 3 2 2 2 2 0 1 0	TOT 5 8 2 4 4 5 3 2 0 3 0 3 0	PF 0 1 2 2 1 1 2 1 3 1 3 1 1	FD 1 2 1 1 1 2 2 1 1 2 2 1 1 0 3	6 17 4 8 10 10 2 6 4 3 10 0	1 1 0 3 7 0 0 3 0 0 0 0 0 0 0 0 15	1 0 1 1 4 1 1 1 0 0 0 0 0 0 0 10	4 0 1 2 0 0 0 0 0 0 0 0 0 1 0 0 8	BS 1 0 0 0 0 0 0 0 0 0 0 0 0 0 0 0 0 3	BA 0 0 0 1 0 0 1 0 0 0 0 0 0 0 0 0 2	26 15 -2 12 17 3 5 -1 -3 -12 5 0 13	1 st 2 nd GM	FG% 3PT% FT% 3PT% FT% FG% 3PT% FT%	16-30 5-10 2-4 14-29 1-5 12-17 30-59 6-15 14-21	53.3 50.0 48.3 20.0 70.6 50.8 40.0 66.7
NO. 3 4 10 1 11 21 00 2 5 14 33 12 Tear	Name Myles Burns Jaemyn Brake Theo Akwuba Amaree Abrau Matthew Murn Robert Allen Jayveous McI J Caldwell James White Tye Fagan Josh Mballa Malique Ewin	efield F F m G rell G	23:12 22:13 12:03 18:22 35:24 20:48 11:46 22:54 09:32 16:59 11:55	FG M-A 3-7 6-6 2-4 3-9 3-11 4-6 1-3 2-4 2-3 1-3 3-3 0-0 30-59	3P M-A 0-2 2-2 2-2 0-0 1-3 1-5 0-0 0-0 0-0 0-0 0-0 0-0 1-2 1-1 0-0 6-15	M-A 0-0 3-4 0-0 1-2 3-3 2-4 0-2 2-2 0-0 0-0 3-4 0-0 3-4 0-0 14-21	OR 2 3 1 0 0 1 3 1 0 0 2 0 0 1 1 4	DR 3 5 1 2 4 3 2 2 2 2 0 1 0 1 26	TOT 5 8 2 4 4 5 3 2 0 3 0 2 40	PF 0 1 2 2 1 1 2 1 1 2 1 3 1 1 0 15	FD 1 2 1 1 1 2 2 1 1 1 2 2 1 1 0 3 0 15	6 17 4 8 10 2 6 4 3 10 0 0 80	1 1 0 3 7 0 0 0 3 0 0 0 0 0 0 0 0 0 15	1 0 1 1 4 1 1 0 0 0 0 0 0 0 0 0 0 0 0 0	4 0 1 2 0 0 0 0 0 0 0 0 0 0 1 0 0 8 8	BS 1 0 0 0 0 2 0 0 0 0 0 0 0 0 0 0 0 5 0 0 0 5 7 5 0	BA 0 0 0 1 0 0 1 0 0 0 0 0 0 0 0 0 2 1 s::N	26 15 -2 12 17 3 5 -1 -3 -12 5 0	1 st 2 nd GM	FG% 3PT% FT% 3PT% FT% FG% 3PT% FT%	16-30 5-10 2-4 14-29 1-5 12-17 30-59 6-15 14-21	53.3 50.0 50 48.3 20.0 70.6 50.8 40.0 66.7
NO. 3 4 10 1 11 21 00 2 5 14 33 12 Tear Tota	Name Myles Burns Jaemyn Brake Theo Akwuba Amaree Abrar Matthew Murn Robert Allen Jayveous Mcł TJ Caldwell James White Tye Fagan Josh Mballa Malique Ewin m	efield F m G rell G Kinnis	23:12 22:13 12:03 18:22 35:24 20:48 11:46 22:54 09:32 16:59 11:55 01:15	FG M-A 3-7 6-6 2-4 3-9 3-11 4-6 1-3 2-4 2-3 1-3 3-3 0-0 30-59	3P M-A 0-2 2-2 0-0 1-3 1-5 0-0 0-0 0-0 0-0 0-0 0-0 0-0 1-2 1-1 0-0 6-15 Point	M-A 0·0 3·4 0·0 1·2 3·3 2·4 0·2 2·2 0·0 0·0 3·4 0·0 14-21 14-21 ts fror	OR 2 3 1 0 0 1 3 1 0 0 2 0 0 1 1 4	DR 3 5 1 2 4 3 2 2 2 0 1 0 1 26 FA	TOT 5 8 2 4 4 5 3 2 4 0 3 0 2 40 U 0	PF 0 1 2 2 1 1 2 1 1 2 1 3 1 1 1 0 15	FD 1 2 1 1 1 2 2 1 1 1 2 2 1 1 0 3 0 15	6 17 4 8 10 2 6 4 3 10 0 0 80	1 1 0 3 7 0 0 3 0 0 0 0 0 0 0 0 0 0 15 To	1 0 1 1 4 1 1 0 0 0 0 0 0 0 0 0 0 0 0 0	4 0 1 2 0 0 0 0 0 0 0 0 0 0 1 0 0 8 8 iical	BS 1 0 0 0 0 0 0 0 0 0 0 0 0 0	BA 0 0 0 1 0 0 1 0 0 0 0 0 0 0 0 0 0 0 0	26 15 -2 12 17 3 5 -1 -3 -12 5 0 13	1 st 2 nd GM	FG% 3PT% FT% 3PT% FT% FG% 3PT% FT%	16-30 5-10 2-4 14-29 1-5 12-17 30-59 6-15 14-21	53.3 50.0 48.3 20.0 70.6 50.8 40.0 66.7
NO. 3 4 10 1 11 21 00 2 5 14 33 12 Tear Tota Bigg	Name Myles Burns Jaemyn Brake Theo Akwuba Amaree Abra Mathew Murn Robert Allen Jayveous McT J Caldwell Jayweb White Tye Fagan Malique Ewin m Is Is Is	efield F F m G eell G Kinnis FAU 2 (1 st 19:32)	23:12 22:13 12:03 18:22 35:24 20:48 11:46 22:54 09:32 16:59 11:55 01:15 01:15	FG M-A 3-7 6-6 2-4 3-9 3-11 4-6 1-3 2-4 2-3 1-3 3-3 0-0 30-59	3P M-A 0-2 2-2 0-0 1-3 1-5 0-0 0-0 0-0 0-0 0-0 0-0 0-0 1-2 1-1 0-0 6-15 Point Turn	MA 0.0 3.4 0.0 1.2 3.3 2.4 0.2 2.2 0.0 0.0 3.4 0.0 0.0 3.4 0.0 0 14-21 14-21	OR 2 3 1 0 0 1 3 1 0 0 2 0 0 1 1 4	DR 3 5 1 2 4 3 2 2 2 0 1 0 1 26 FA	TOT 5 8 2 2 4 4 5 3 2 0 3 0 2 40 U (4 0 1 0 2 40 U (4 1 0 1 1 1 1 1 1 1 1 1 1 1 1 1	PF 0 1 2 2 1 1 2 1 1 2 1 1 2 1 1 3 1 1 1 0 1 5 0 M	FD 1 2 1 1 1 2 2 1 1 1 2 2 1 1 0 3 0 15	6 17 4 8 10 2 6 4 3 10 0 0 80	1 1 0 3 7 0 0 0 3 0 0 0 0 0 0 0 0 0 15	1 0 1 1 4 1 1 0 0 0 0 0 0 0 0 0 0 0 0 0	4 0 1 2 0 0 0 0 0 0 0 0 0 0 1 0 0 8 8	BS 1 0 0 0 0 2 0 0 0 0 0 0 0 0 0 0 0 5 0 0 0 5 7 5 0	BA 0 0 0 1 0 0 1 0 0 0 0 0 0 0 0 0 0 0 0	26 15 -2 12 17 3 5 -1 -3 -12 5 0 13	1 st 2 nd GM	FG% 3PT% FT% 3PT% FT% FG% 3PT% FT%	16-30 5-10 2-4 14-29 1-5 12-17 30-59 6-15 14-21	53.3 50.0 48.3 20.0 70.6 50.8 40.0 66.7
NO. 3 4 10 1 11 21 00 2 5 14 33 12 Tear Tota Bigg Best	Name Myles Burns Jaemyn Brak Theo Akwuba Amaree Abrau Matthew Murr Robert Allen Jayveous Mci Tyo Fagan Josh Mballa Malique Ewin m Is Is Scoring Run	efield F m G ell G Kinnis 2 2 (1 ^{s1} 19:32) 6(1 ^{s1} 1:23)	23:12 22:13 12:03 18:22 35:24 20:48 11:46 22:54 09:32 16:59 11:55 01:15 01:15	FG M-A 3-7 6-6 2-4 3-9 3-11 4-6 1-3 2-4 2-3 1-3 3-3 0-0 30-59	3P M-A 0-2 2-2 0-0 1-3 1-5 0-0 0-0 0-0 0-0 0-0 1-2 1-1 0-0 6-15 Point Turn Paint	M-A 0-0 3-4 0-0 1-2 3-3 2-4 0-2 2-2 2-2 0-0 0-0 3-4 0-0 14-21 14-21	0R 2 3 1 0 0 1 3 1 0 0 2 0 1 1 4 14	DR 3 5 1 2 4 3 2 2 2 0 1 2 0 1 2 6 FA 14 26 FA	TOT 5 8 2 4 4 5 3 2 4 4 5 3 2 0 3 0 2 40 U C 4 4 5 5 8 2 2 4 4 5 5 8 2 2 4 4 4 5 5 8 2 2 4 4 4 5 5 8 2 2 4 4 5 5 8 2 2 4 4 5 5 6 7 8 8 7 8 8 8 7 8 7 8 7 8 8 8 7 8 8 8 7 8 8 8 8 8 8 8 8 8 8 8 8 8	PF 0 1 2 2 1 1 2 1 1 2 1 1 3 1 1 1 0 15 0 0 1 1 5 0 0 1 2 2 1 1 1 2 2 1 1 1 2 2 1 1 1 2 1 5 1 1 1 2 1 5 1 1 1 1	FD 1 2 1 1 1 2 1 1 2 1 1 2 1 1 1 2 1 1 1 2 1 1 1 2 1 1 1 2 1 1 1 1 1 2 1 1 1 1 1 1 1 1 1 1 1 1 1	6 17 4 8 10 2 6 4 3 10 0 0 80	1 1 0 3 7 0 0 3 0 0 0 0 0 0 0 0 0 0 15 To	1 0 1 1 4 1 1 0 0 0 0 0 0 0 0 0 0 0 0 0	4 0 1 2 0 0 0 0 0 0 0 0 0 0 1 0 0 8 8 iical	BS 1 0 0 0 0 0 0 0 0 0 0 0 0 0	BA 0 0 0 1 0 0 1 0 0 0 0 0 0 0 0 0 0 0 0	26 15 -2 12 17 3 5 -1 -3 -12 5 0 13	1 st 2 nd GM	FG% 3PT% FT% 3PT% FT% FG% 3PT% FT%	16-30 5-10 2-4 14-29 1-5 12-17 30-59 6-15 14-21	53.3 50.0 48.3 20.0 70.6 50.8 40.0 66.7
NO. 3 4 10 1 11 21 00 2 5 14 33 12 Tear Tota Bigg Best Lead	Name Myles Burns Jaemyn Brake Theo Akwuba Amaree Abra Mathew Murn Robert Allen Jayveous McT J Caldwell Jayweb White Tye Fagan Malique Ewin m Is Is Is	efield F F m G eell G Kinnis FAU 2 (1 st 19:32)	23:12 22:13 12:03 18:22 35:24 20:48 11:46 22:54 09:32 16:59 11:55 01:15 01:15	FG M-A 3-7 6-6 2-4 3-9 3-11 4-6 1-3 2-4 2-3 1-3 3-3 0-0 30-59	3P M-A 0-2 2-2 0-0 1-3 1-5 0-0 0-0 0-0 0-0 0-0 1-2 1-1 0-0 6-15 Point Turn Paint Seco	MA 0.0 3.4 0.0 1.2 3.3 2.4 0.2 2.2 0.0 0.0 3.4 0.0 0.0 3.4 0.0 0 14-21 14-21	OR 2 3 1 0 0 1 3 1 0 0 2 0 0 1 1 14	DR 3 5 1 2 4 3 2 2 2 0 1 2 0 1 2 6 FA 14 26 FA	ToT 5 8 2 2 4 4 5 3 2 4 4 5 3 2 0 3 0 2 40 U C 4 4 5 5 6 6 7 7 7 8 7 7 8 7 7 8 8 8 7 8 7 8 7 8 8 8 7 8 8 7 8 8 8 8 8 8 8 8 8 8 8 8 8	PF 0 1 2 2 1 1 2 1 1 2 1 1 2 1 1 3 1 1 1 0 1 5 0 M	FD 1 2 1 1 1 2 1 1 2 1 1 2 1 1 1 2 1 1 1 2 1 1 1 2 1 1 1 2 1 1 1 1 1 2 1 1 1 1 1 1 1 1 1 1 1 1 1	6 17 4 8 10 2 6 4 3 10 0 0 80 Perio	1 1 0 3 7 0 0 3 0 0 0 0 0 0 0 0 0 0 0 0 0 0	1 0 1 1 4 1 1 0 0 0 0 0 0 0 0 0 0 0 0 0	4 0 1 2 0 0 0 0 0 0 0 0 0 0 0 0 0 0 0 0 0	BS 1 0 0 0 0 0 0 0 0 0 0 0 0 0	BA 0 0 0 1 0 0 1 0 0 0 0 0 0 0 0 0 0 0 0	26 15 -2 12 17 3 5 -1 -3 -12 5 0 13	1 st 2 nd GM	FG% 3PT% FT% 3PT% FT% FG% 3PT% FT%	16-30 5-10 2-4 14-29 1-5 12-17 30-59 6-15 14-21	53.3 50.0 50 48.3 20.0 70.6 50.8 40.0 66.7

GAME 2 • vs. FLORIDA ATLANTIC (W, 80-67)

GAME 3 • vs. CHATTANOOGA (W, 70-58)

																· .					
							Offic	ial Ba	sketba	II Bo	x Sci	ore - F	inal								me: 6:30 PN
							Ch	atta	nood	ia a	t Ol	e Mi	ss								ance: 5.479
M	7.7.7				11/15/22	The Sa	indy	and J	ohn Bla	k Pa	vilion	at Ok	Miss,	Oxfor	d, Mis	s.				Attend	iance: 5,475
							200	22-23	Ole Mit	s Me	n's B	iskett	all								
			_													Offi	cials: /	Anthony	Jordan, Steven	Anderson	, Erroll Lewis
Chatt	anooga - 58		Rec	FG	2 3P					-				1					01		
	Name		Min	FG M·A	3P M-A	FT M·A	1.11		unds	PF	UIS	ΤР	AS	то	ST	BIC	BA	+/-	1 st FG%	12-30	
		_																10			40.0%
22			26:16	4-13 7-15	2-10	1-1	1	1	2	3	2	11	1	0	3	0	0	-13	3PT% FT%	4-12 5-5	33.3% 100%
33 0			35:09	7-15 2-4	2-4	0-0	3		8	1	4	16 6	5	3	1	2	2	-14 -12			
-			34:00	4-12	2-2	5-6	1	3	4	2	5	15	1	2	1	0	1		2 nd FG%	9-28	32.1%
5			36:33															-10	3PT%	6-16	37.5%
10			28:42	3-8	2-4	0-0	0		2	0	0	8	6	1	3	0	1	3	FT%	1-5	20%
34	Randy Brady	17	22:57	1-5	0-2	0-2			4	0	1	2	1	0	0	0	0	-8	GM FG%	21-58	36.2%
55	Brody Robinson		05:14	0-0	0-0	0-0	0		0	0	0	0	0	3			0	-12	3PT%	10-28	35.7%
4	Sam Alexis		04:51	0-0		0-1	-	_	-	-		0	0	1	0	0	0	2	FT%	6-10	60.0%
2	Jamaal Walker	C	06:18	0-1	0-0	0-0	0		0	1	0	0	1	0	0	0	1	4	Dead	Ball Reb	ounds: 1, 1
Tear							2		3			0		0							
Tota	ls			21-58	10-28	6-10	10) 18	28	10	13	58	16	12	11	2	5	-12			
													т	echr	nical	Fou	Is::N	ONE			
Ole M	liss - 70		Rec	ord: 3-0	0																
				FG	3P	FT	Re	bou	nds	Fou	ıls	тр	AS	то	ST	Blo	ocks	+/-	Shooti	ng By P	eriod
NO.	Name		Min	M-A	M-A	M-A	OR	DR	TOT	PF	FD		2	10	51	BS	BA		1 st FG%	14-26	53.8%
3			18:47	2-6	0-3	0-0	2	2	4	4	1	4	1	1	2	0	0	7	3PT%	4-9	44 4%
4	Jaemvn Brakefield	EI 1	19:33																		
				2-4	0-2	1-1	2	2	4	1	2	5	3	4	0	0	0	8	FT%	1-2	50%
33	Josh Mballa	F	08:21	2-4	0-0	0-0	1	0	1	0	0	5 4	0	0	0	0	1	-4	FT% 2 nd FG%	1-2 15-33	
	Josh Mballa Amaree Abram	F (G 2	08:21 24:31		0-0 1-3	0-0 0-0			1 5	0 1	0 0	5 4 7		0 0	0		1	-4 -9			50%
33 1 11	Josh Mballa Amaree Abram Matthew Murrell	F (G 2 G 3	08:21 24:31 37:04	2-4 3-6 9-14	0-0 1-3 6-10	0-0 0-0 1-2	1 0 1	0 5 4	1 5 5	0 1 1	0 0 2	5 4 7 25	0 3 1	0 0 2	0 0 2	0 0 1	1 0 0	-4 -9 13	2 nd FG%	15-33	50% 45.5%
33 1 11 10	Josh Mballa Amaree Abram Matthew Murrell Theo Akwuba	F (G 2 G 3	08:21 24:31 37:04 06:46	2-4 3-6 9-14 0-1	0-0 1-3 6-10 0-0	0-0 0-0 1-2 0-0	1 0 1	0 5 4 1	1 5 5 1	0 1 1	0 0 2 0	5 4 7 25 0	0 3 1 0	0 0 2 2	0 0 2 0	0 0 1 2	1 0 0	-4 -9 13 -3	2 nd FG% 3PT%	15-33 5-15	50% 45.5% 33.3%
33 1 11 10 21	Josh Mballa Amaree Abram (Matthew Murrell Theo Akwuba Robert Allen	F () G 2 G 3 G 3 () 2 2	08:21 24:31 37:04 06:46 25:02	2-4 3-6 9-14 0-1 1-3	0-0 1-3 6-10 0-0 0-0	0-0 0-0 1-2 0-0 1-3	1 0 1 0 3	0 5 4 1 2	1 5 5 1 5	0 1 1 1 2	0 0 2 0 4	5 4 7 25 0 3	0 3 1 0 2	0 2 2 4	0 2 0 3	0 0 1 2 1	1 0 0 0	-4 -9 13 -3 6	2 nd FG% 3PT% FT% GM FG% 3PT%	15-33 5-15 2-4 29-59 9-24	50% 45.5% 33.3% 50% 49.2% 37.5%
33 1 11 10 21 2	Josh Mballa Amaree Abram () Matthew Murrell () Theo Akwuba Robert Allen TJ Caldwell	F 0 G 2 G 3 G 3 G 3 G 3 G 3 G 3 G 3 G 3 G 3 G 3	08:21 24:31 37:04 06:46 25:02 22:40	2-4 3-6 9-14 0-1 1-3 4-9	0-0 1-3 6-10 0-0 0-0 2-5	0-0 0-0 1-2 0-0 1-3 0-0	1 0 1 0 3 1	0 5 4 1 2 3	1 5 5 1 5 4	0 1 1 2 1	0 2 0 4	5 4 7 25 0 3 10	0 3 1 0 2 2	0 0 2 2	0 0 2 0 3 0	0 0 1 2 1 0	1 0 0 0 0	-4 -9 13 -3 6 20	2 nd FG% 3PT% FT% GM FG%	15-33 5-15 2-4 29-59	50% 45.5% 33.3% 50% 49.2%
33 1 11 10 21	Josh Mballa Amaree Abram (Matthew Murrell Theo Akwuba Robert Allen	F 0 G 2 G 3 G 3 G 3 G 3 G 3 G 3 G 3 G 3 G 3 G 3	08:21 24:31 37:04 06:46 25:02	2-4 3-6 9-14 0-1 1-3	0-0 1-3 6-10 0-0 0-0	0-0 0-0 1-2 0-0 1-3	1 0 1 0 3	0 5 4 1 2 3 5	1 5 5 1 5 4 5	0 1 1 2 1 0	0 2 0 4 1	5 4 7 25 0 3 10 4	0 3 1 0 2 2 2	0 2 2 4	0 0 2 0 3 0 0	0 0 1 2 1 0	1 0 0 0	-4 -9 13 -3 6	2 nd FG% 3PT% FT% GM FG% 3PT% FT%	15-33 5-15 2-4 29-59 9-24 3-6	50% 45.5% 33.3% 50% 49.2% 37.5%
33 1 11 10 21 2	Josh Mballa Amaree Abram () Matthew Murrell () Theo Akwuba Robert Allen TJ Caldwell	F () G 2 G 3 G 3 G 3 G 3 G 3 G 3 G 3 G 3 G 3 G 3	08:21 24:31 37:04 06:46 25:02 22:40	2-4 3-6 9-14 0-1 1-3 4-9	0-0 1-3 6-10 0-0 0-0 2-5	0-0 0-0 1-2 0-0 1-3 0-0	1 0 1 0 3 1	0 5 4 1 2 3	1 5 5 1 5 4	0 1 1 2 1 0 2	0 2 0 4	5 4 7 25 0 3 10 4 4	0 3 1 0 2 2	0 2 2 4 0	0 0 2 0 3 0 0 1	0 0 1 2 1 0 1 0	1 0 0 0 0 0 0 0 1	-4 -9 13 -3 6 20 5 14	2 nd FG% 3PT% FT% GM FG% 3PT% FT%	15-33 5-15 2-4 29-59 9-24 3-6	50% 45.5% 33.3% 50% 49.2% 37.5% 50.0%
33 1 11 10 21 2 5	Josh Mballa Amaree Abram (Matthew Murrell) Theo Akwuba Robert Allen TJ Caldwell James White	F () G 2 G 3 () 2 4 1 1	08:21 24:31 37:04 06:46 25:02 22:40 16:58	2-4 3-6 9-14 0-1 1-3 4-9 2-7	0-0 1-3 6-10 0-0 0-0 2-5 0-1	0-0 0-0 1-2 0-0 1-3 0-0 0-0	1 0 1 3 1 0	0 5 4 1 2 3 5	1 5 5 1 5 4 5	0 1 1 2 1 0	0 2 0 4 1	5 4 7 25 0 3 10 4	0 3 1 0 2 2 2	0 2 2 4 0	0 0 2 0 3 0 0	0 0 1 2 1 0	1 0 0 0 0 0 0	-4 -9 13 -3 6 20 5	2 nd FG% 3PT% FT% GM FG% 3PT% FT%	15-33 5-15 2-4 29-59 9-24 3-6	50% 45.5% 33.3% 50% 49.2% 37.5% 50.0%
33 1 11 10 21 2 5 00	Josh Mballa Amaree Abram (Matthew Murrell Theo Akwuba Robert Allen TJ Caldwell James White Jayveous McKinnis Malique Ewin	F () G 2 G 3 () 2 4 1 1	08:21 24:31 37:04 06:46 25:02 22:40 16:58 16:15	2-4 3-6 9-14 0-1 1-3 4-9 2-7 2-3	0-0 1-3 6-10 0-0 2-5 0-1 0-0	0-0 0-0 1-2 0-0 1-3 0-0 0-0 0-0	1 0 1 3 1 0 1	0 5 4 1 2 3 5 2	1 5 5 1 5 4 5 3	0 1 1 2 1 0 2	0 2 0 4 1 0	5 4 7 25 0 3 10 4 4	0 3 1 0 2 2 2 2	0 2 2 4 0 1	0 0 2 0 3 0 0 1	0 0 1 2 1 0 1 0	1 0 0 0 0 0 0 0 1	-4 -9 13 -3 6 20 5 14	2 nd FG% 3PT% FT% GM FG% 3PT% FT%	15-33 5-15 2-4 29-59 9-24 3-6	50% 45.5% 33.3% 50% 49.2% 37.5% 50.0%
33 1 11 10 21 2 5 00 12	Josh Mballa Amaree Abram Matthew Murrell Theo Akwuba Robert Allen Tj Caldwell James White Jayveous McKinnis Malique Ewin n	F () G 2 G 3 () 2 4 1 1	08:21 24:31 37:04 06:46 25:02 22:40 16:58 16:15	2-4 3-6 9-14 0-1 1-3 4-9 2-7 2-3	0-0 1-3 6-10 0-0 2-5 0-1 0-0	0-0 0-0 1-2 0-0 1-3 0-0 0-0 0-0 0-0	1 0 1 3 1 0 1	0 5 4 1 2 3 5 2 0	1 5 5 1 5 4 5 3 0	0 1 1 2 1 0 2 0	0 2 0 4 1 0	5 4 7 25 0 3 10 4 4 4	0 3 1 0 2 2 2 2	0 2 2 4 0 1 0	0 0 2 0 3 0 0 1	0 0 1 2 1 0 1 0	1 0 0 0 0 0 0 0 1	-4 -9 13 -3 6 20 5 14	2 nd FG% 3PT% FT% GM FG% 3PT% FT%	15-33 5-15 2-4 29-59 9-24 3-6	50% 45.5% 33.3% 50% 49.2% 37.5% 50.0%
33 1 11 10 21 2 5 00 12 Tear	Josh Mballa Amaree Abram Matthew Murrell Theo Akwuba Robert Allen Tj Caldwell James White Jayveous McKinnis Malique Ewin n	F () G 2 G 3 C 2 Z 2 I I I I	08:21 24:31 37:04 06:46 25:02 22:40 16:58 16:15	2-4 3-6 9-14 0-1 1-3 4-9 2-7 2-3 2-2	0-0 1-3 6-10 0-0 2-5 0-1 0-0 0-0	0-0 0-0 1-2 0-0 1-3 0-0 0-0 0-0 0-0	1 0 3 1 0 1 0 1 0	0 5 4 1 2 3 5 2 0 4	1 5 5 1 5 4 5 3 0 5	0 1 1 2 1 0 2 0	0 2 0 4 1 0 0 0	5 4 7 25 0 3 10 4 4 4 4 0	0 3 1 0 2 2 2 2 1 17	0 2 2 4 0 1 0 1 0 15	0 2 0 3 0 0 1 0 8	0 0 1 2 1 0 1 0 0 5	1 0 0 0 0 0 0 1 0 2	-4 -9 13 -3 6 20 5 14 3	2 nd FG% 3PT% FT% GM FG% 3PT% FT%	15-33 5-15 2-4 29-59 9-24 3-6	50% 45.5% 33.3% 50% 49.2% 37.5% 50.0%
33 1 11 10 21 2 5 00 12 Tear	Josh Mballa Amaree Abram Matthew Murrell Theo Akwuba Robert Allen Tj Caldwell James White Jayveous McKinnis Malique Ewin n	F () G 2 G 3 C 2 Z 2 I I I I	08:21 24:31 37:04 06:46 25:02 22:40 16:58 16:15	2-4 3-6 9-14 0-1 1-3 4-9 2-7 2-3 2-2 29-59	0-0 1-3 6-10 0-0 2-5 0-1 0-0 0-0 9-24	0-0 0-0 1-2 0-0 1-3 0-0 0-0 0-0 0-0 0-0 3-6	1 0 3 1 0 1 0 1 12	0 5 4 1 2 3 5 2 0 4 30	1 5 5 1 5 4 5 3 0 5 42	0 1 1 2 1 0 2 0	0 2 0 4 1 0 0 0 0	5 4 7 25 0 3 10 4 4 4 4 0 70	0 3 1 0 2 2 2 2 1 17	0 2 2 4 0 1 0 15 echr	0 2 0 3 0 0 1 0 8	0 0 1 2 1 0 1 0 0 5 Fou	1 0 0 0 0 0 1 0 2 4	-4 -9 13 -3 6 20 5 14 3 12	2 nd FG% 3PT% FT% GM FG% 3PT% FT%	15-33 5-15 2-4 29-59 9-24 3-6	50% 45.5% 33.3% 50% 49.2% 37.5% 50.0%
33 1 11 10 21 2 5 00 12 Tear Tota	Josh Mballa Amaree Abram 1 Matthew Murrol 1 Theo Akwuba Theo Akwuba Hobert Allen TJ Caldwell Jayveous McKinnis Malique Ewin n the CHAT	F (G 2 G 3 ((2 1 1 1 (08:21 24:31 37:04 06:46 25:02 22:40 16:58 16:15 04:03 OM	2-4 3-6 9-14 0-1 1-3 4-9 2-7 2-3 2-2 29-59	0-0 1-3 6-10 0-0 2-5 0-1 0-0 0-0 9-24	0-0 0-0 1-2 0-0 1-3 0-0 0-0 0-0 0-0 0-0 3-6	1 0 3 1 0 1 0 1 12	0 5 4 1 2 3 5 2 0 4 30	1 5 5 1 5 4 5 3 0 5 42 HAT	0 1 1 2 1 0 2 0 1 3 0 0 0 0 0 0 0 0 0 0 0 0 0 0 0 0 0	0 2 0 4 1 0 0 0 0	5 4 7 25 0 3 10 4 4 4 4 0 70	0 3 1 0 2 2 2 2 1 17 T	0 0 2 4 0 1 0 15 echr / Per	0 0 2 0 3 0 0 0 1 0 0 1 0 8 8 nical	0 0 1 2 1 0 1 0 0 5 Fou	1 0 0 0 0 0 0 1 0 2 Is:: N	-4 -9 13 -3 6 20 5 14 3 12	2 nd FG% 3PT% FT% GM FG% 3PT% FT%	15-33 5-15 2-4 29-59 9-24 3-6	50% 45.5% 33.3% 50% 49.2% 37.5% 50.0%
33 1 11 10 21 2 5 00 12 Tear Tota Bigg	Josh Mballa Amaroa Abram d Matthew Murrell Theo Akwuba Robert Alken TJ Gakwell Jaayreous McKinnis Malque Ewin n is S CHAT 7 (1 st 15.12)	F (G 2 2 2 2 1 1 1 (0 1 1 1 1 1 1 1 1 1 1 1 1 1	08:21 24:31 37:04 06:46 25:02 22:40 16:58 16:15 04:03 OM	2-4 3-6 9-14 0-1 1-3 4-9 2-7 2-3 2-2 29-59	0-0 1-3 6-10 0-0 2-5 0-1 0-0 0-0 9-24 Points Turno	0-0 0-0 1-2 0-0 1-3 0-0 0-0 0-0 0-0 0-0 3-6	1 0 3 1 0 1 0 1 12	0 5 4 1 2 3 5 2 0 4 30	1 5 5 1 5 4 5 3 0 5 42 HAT 9	0 1 1 2 1 0 2 0 13 0 13	0 2 0 4 1 0 0 0 0	5 4 7 25 0 3 10 4 4 4 4 0 70	0 3 1 0 2 2 2 2 1 17 T	0 2 2 4 0 1 0 15 echr	0 2 0 3 0 0 1 0 8	0 0 1 2 1 0 1 0 0 5 Fou	1 0 0 0 0 0 1 0 2 4	-4 -9 13 -3 6 20 5 14 3 12	2 nd FG% 3PT% FT% GM FG% 3PT% FT%	15-33 5-15 2-4 29-59 9-24 3-6	50% 45.5% 33.3% 50% 49.2% 37.5% 50.0%
33 1 11 10 21 2 5 00 12 Tear Tota Bigg Best	Josh Mballa Amaree Abram d Mathew Murrell d Theo Akwuba Robert Alen TJ Caldwell Jawres White Jawres White Malque Ewin Malque Ewin Malque Zint 15:12) Scoring Run g(1 ⁴¹ 15:12)	F (G 2 2 2 1 1 1 (0 16 10(08:21 24:31 37:04 06:46 25:02 22:40 16:58 16:15 04:03 OM	2-4 3-6 9-14 0-1 1-3 4-9 2-7 2-3 2-2 29-59	0-0 1-3 6-10 0-0 2-5 0-1 0-0 0-0 9-24 Points Turno Paint	0-0 0-0 1-2 0-0 1-3 0-0 0-0 0-0 0-0 0-0 3-6 3-6	1 0 1 0 1 0 1 1 12	0 5 4 1 2 3 5 2 0 4 30	1 5 5 1 5 4 5 3 0 5 42 42 HAT 9 14	0 1 1 2 1 0 2 0 1 3 0 1 1 3 0 0 0 1 3 0 0 0 1 1 1 2 0 0 1 1 1 2 0 0 1 1 1 2 0 0 1 1 1 2 0 0 1 1 1 1	0 2 0 4 1 0 0 0 0	5 4 7 25 0 3 10 4 4 4 4 0 70	0 3 1 0 2 2 2 2 2 1 17 T	0 0 2 4 0 1 0 15 echr / Per	0 0 2 0 3 0 0 0 1 0 0 1 0 8 8 nical	0 0 1 2 1 0 1 0 0 5 Fou	1 0 0 0 0 0 0 1 0 2 Is:: N	-4 -9 13 -3 6 20 5 14 3 12	2 nd FG% 3PT% FT% GM FG% 3PT% FT%	15-33 5-15 2-4 29-59 9-24 3-6	50% 45.5% 33.3% 50% 49.2% 37.5% 50.0%
33 1 11 10 21 2 5 00 12 Tear Tota Bigg Best	Josh Mballa Amarea Abram Martee Abram Matthew Murrell Theo Akwuka Robert Allen Janese White Janyeous McKinnis Maltgue Evin n is CHAT Scoring Run 9(1 ^{eff} 15:12) Scoring Run 10 Fanges	F (G 2 G 2 (2 1 1 1 (0 16 10(9	08:21 24:31 37:04 06:46 25:02 22:40 16:58 16:15 04:03 OM	2-4 3-6 9-14 0-1 1-3 4-9 2-7 2-3 2-2 29-59	0-0 1-3 6-10 0-0 2-5 0-1 0-0 0-0 9-24 9-24 Points Turno Paint Secon	0-0 0-0 1-2 0-0 1-3 0-0 0-0 0-0 0-0 3-6 s from vers d Ch:	1 0 1 0 1 0 1 1 12	0 5 4 1 2 3 5 2 0 4 30	1 5 5 1 5 4 5 3 0 5 42 HAT 9 9 14 8	0 1 1 2 1 0 2 0 13 13 0 11 28 10	0 2 0 4 1 0 0 0 0	5 4 7 25 0 3 10 4 4 4 4 0 70	0 3 1 0 2 2 2 2 2 2 1 17 T	0 2 2 4 0 1 0 15 echr 1st	0 0 2 0 3 0 0 1 0 1 0 8 nical iod \$	0 0 1 2 1 0 1 0 0 5 Fou	1 0 0 0 0 0 0 0 1 0 2 2 s::N	-4 -9 13 -3 6 20 5 14 3 12	2 nd FG% 3PT% FT% GM FG% 3PT% FT%	15-33 5-15 2-4 29-59 9-24 3-6	50% 45.5% 33.3% 50% 49.2% 37.5% 50.0%
33 1 11 10 21 2 5 00 12 Tear Tota Bigg Best Leac Time	Josh Mballa Amarea Abram Martee Abram Matthew Murrell Theo Akwuka Robert Allen Janese White Janyeous McKinnis Maltgue Evin n is CHAT Scoring Run 9(1 ^{eff} 15:12) Scoring Run 10 Fanges	F (G 2 2 2 1 1 1 (0 16 10(08:21 24:31 37:04 06:46 25:02 22:40 16:58 16:15 04:03 OM	2-4 3-6 9-14 0-1 1-3 4-9 2-7 2-3 2-2 29-59 29-59	0-0 1-3 6-10 0-0 2-5 0-1 0-0 0-0 9-24 Points Turno Paint	0-0 0-0 1-2 0-0 1-3 0-0 0-0 0-0 0-0 0-0 3-6 s from vers d Characteria	1 0 1 0 1 0 1 1 12	0 5 4 1 2 3 5 2 0 4 30	1 5 5 1 5 4 5 3 0 5 42 42 HAT 9 14	0 1 1 2 1 0 2 0 1 3 0 1 1 3 0 0 0 1 3 0 0 0 1 1 1 2 0 0 1 1 1 2 0 0 1 1 1 2 0 0 1 1 1 2 0 0 1 1 1 1	0 2 0 4 1 0 0 0 0	5 4 7 25 0 3 10 4 4 4 4 0 70	0 3 1 0 2 2 2 2 2 1 17 T 0 d by	0 2 2 4 0 1 0 15 echr 1st	0 0 2 0 3 0 0 1 0 1 0 8 nical iod \$	0 0 1 2 1 0 1 0 0 5 Fou	1 0 0 0 0 0 0 0 1 0 2 2 s::N	-4 -9 13 -3 6 20 5 14 3 12	2 nd FG% 3PT% FT% GM FG% 3PT% FT%	15-33 5-15 2-4 29-59 9-24 3-6	50% 45.5% 33.3% 50% 49.2% 37.5% 50.0%

GAME 4 • vs. UT MARTIN (W, 72-68)

-	e e e						2022	-23 O	le Mis	s Men	's Ba	isketb	al		Offic	ials: Mi	ce Na	ance, '	Vladimir Vı	oyard-1	ladal, Gari	ick Shann
JT Ma	artin - 68		Re	FG	3 3P			our		-											na By Pe	
NO	Name		Min	FG M-A	3P M-A	FT M-A		DR		Fou PF		ΤР	AS	то	ST	Bloc	KS BA	+/-	1st F		16-31	51.6%
0	KK Curry	F		5-7	0-0	2-2	0	3	3	4	1	12	0	1	4	0	1	-5		PT%	6-11	54.5%
5	Chris Nix	F		5-8	0-0	0-2	5	4	9	5	3	10	2	1	0	0	0	-4	-	T%	1-2	50%
2	KJ Simon	G	29:07	3-11	1-3	0-0	1	3	4	5	1	7	2	3	2	1	1	-3	2nd F		10-27	37.09
3	Jordan Sears	G	16:10	3-4	0-0	1-2	0	1	1	2	3	7	1	4	2	0	0	-6		PT%	1-9	11.19
	Parker Stewa		34:38	4-16	2-8	3-3	2	4	6	1	2	13	1	4	3	0	1	-1	-	T%	8-13	61.5%
	Rifen Miguel		14:42	2-2	1-1	1-2	0	1	1	3	2	6	1	0	0	0	0	0	GM F		26-58	44.8%
1	Koby Jeffries		14:51	0-1	0-0	1-2	0	1	1	2	2	1	2	1	0	0	0	0		PT%	7-20	35.0%
	Desmond Wil	liams	25:14	3-8	3-8	1-2	1	1	2	2	2	10	3	2	1	0	0	-2		Т%	9-15	60.0%
23	Jalen Myers		14:22	0-0	0-0	0-0	0	2	2	3	0	0	õ	3	0	õ	ō	-1	<u> </u>	Dead	Ball Rebr	
4	Josh Endicott		02:12	1-1	0-0	0-0	0	0	0	1	0	2	0	0	0	1	0	2		Deud	Dunnicov	/unus. 2,
Tear	n						3	2	5			0		0								
Tota	ls			26-58	7-20	9-15	12	22	34	28	16	68	12	19	12	2	3	-4				
										-	-		Т	echr	nical	Fouls	··N	ONE				
	liss - 72			cord: 4-	•									Jein	iicai	i ouia						
Jie M	155 - 72		ne	FG	3P	FT	Po	bou	nde	Fo	ule	1	1			Bloc	ke		9	booti	ng By Pe	boing
NO	Name		Min	M·A	M-A	M-A			тот	PF	FD	TP	AS	то	ST		BA	+/-	1 st F		12-33	36.4%
3	Myles Burns	F	26:54	4-9	0-2	5-8	5	3	8	0	4	13	0	1	5	1	1	11		PT%	3-12	25.0%
4	Jaemvn Brak		24:43	2-4	0-1	3-6	1	6	7	0	5	7	2	1	0	0	0	4		T%	5-8	62.5%
10	Theo Akwuba		21:36	2-4	0-0	2-3	1	0	1	3	3	6	0	1	0	2	0	4	and F	6%	9-21	42.9%
1	Amaree Abrar		16:08	2-4	2-2	0-0	0	0	0	5	1	6	3	3	3	0	0	8		PT%	2-7	28.6%
11	Matthew Murr		38:06	6-17	2-9	2-2	1	4	5	2	1	16	2	3	1	0	0	1	-	T%	20-30	66.7%
14	Tye Fagan		07:16	1-2	1-1	0-0	0	2	2	0	0	3	0	0	0	0	0	-4	GM F	6%	21-54	38.9%
	Jayveous Mc	Kinnis	03:44	1-1	0-0	1-3	0	0	0	1	2	3	0	0	0	0	0	-6		PT%	5-19	26.3%
2	TJ Caldwell		17:46	0-4	0-2	4-4	1	1	2	0	4	4	4	4	1	0	0	2	F	Т%	25-38	65.8%
21	Robert Allen		19:02	1-3	0-1	7-10	3	4	7	3	6	9	1	2	1	0	0	5	L	Dead	Ball Rebo	ounds: 7.
5	James White		14:06	1-4	0-1	0-0	1	0	1	0	0	2	0	0	0	0	0	-4				
33	Josh Mballa		07:26	1-2	0-0	1-2	2	1	3	1	2	3	0	1	0	0	1	-3				
12	Malique Ewin		03:13	0-0	0-0	0-0	0	0	0	1	0	0	0	0	0	0	0	2				
Tear	n						2	3	5			0		1								
Tota	ls			21-54	5-19	25-38	17	24	41	16	28	72	12	17	11	3	2	4				
													Te	echr	nical	Fouls	::N	ONE				
		UTM	0	м																		
Biaa	est lead	12 (2 nd 17:38)	10 (20	d 4.94)		ts froi				OM	ļĮ	Peric				Scori						
		,				overs			18	19	ŧμ		1	st	2nd	TO	Т					
	Scoring Run	7(2 nd 18:57)	7(2 nd	16:02)	Pain				32	28	41	UTN	1 3	39	29	68						
	Changes	9				ond Cl			16	15	ιĻ		1	-		1	4					
	es Tied	4	·			Break	s		7	11	41	OM	1 3	32	40	72						
	with Lead	24:29	1 13	:24	Ben	ch		1 1	19	24	11		1.1		-	1 17						



Off

Game Time: 11:00 AM Game Duration: 1:53

A.J. Desai, Vlad Tada

GAME 5 • vs. STANFORD (W, 72-68)

NC	тал					C 11/24/22 5	O	le M Farm	ketbal liss a Field H 23 Me	at S louse	Lake	ord Buer		a, Fia.				Minink	er Dom		Game Du Attend	ne: 1:30 PM ration: 1:58 ance: 1,211 gs, Jeff Pon
Ole N	liss - 72		Re	cord: 5-	0													moran	s. nogi	n Ayers, c	snane olaş	iys, seir Poli
				FG	3P	FT	Re	bou	nds	Fo	uls	_			_	Blo	cks			Shootin	ng By Pe	riod
NO.	Name		Min	M-A	M-A	M-A	OR	DR	тот	PF	FD	TP	AS	то	ST	BS	BA	+/-	1 st	FG%	12-30	40.0%
00	Jayveous Mc	Kinnis F	24:57	7-10	0-0	1-1	3	2	5	2	1	15	0	1	0	1	0	5		3PT%	1-5	20.0%
3	Myles Burns	F	31:40	2-6	0-1	0-0	2	5	7	0	0	4	4	0	2	1	1	3		FT%	4-6	66.7%
4	Jaemyn Brak			5-6	2-2	5-7	1	7	8	1	6	17	3	2	0	0	0	14	2 ^{nc}	FG%	17-28	60.7%
1	Amaree Abra			12-18	2-2	0-0	0	4	4	1	2	26	2	1	1	0	0	5		3PT%	3-6	50.0%
11	Matthew Murr	ell G		2-8	0-3	2-3	0	1	1	5	2	6	4	1	1	0	1	11		FT%	6-9	66.7%
2	TJ Caldwell		19:16	1-3	0-1	1-2	0	0	0	1	1	3	0	2	0	0	0	-3	GN	FG%	29-58	50.0%
21	Robert Allen		09:03	0-1	0-0	0-0	1	2	3	1	0	0	0	2	0	0	1	0		3PT%	4-11	36.4%
5	James White		11:50	0-2	0-0	1-2	0	2	2	2	1	1	1	0	0	0	0	-11		FT%	10-15	66.7%
33	Josh Mballa		03:54	0-1	0-0	0-0	0	0	0	0	0	0	0	0	1	0	0	-10		Dead	Ball Rebo	unds: 3, 0
10	Theo Akwuba		02:33	0-1	0-0	0-0	0	0	0	1	0	0	0	0	0	0	0	-2				
14	Tye Fagan		06:46	0-2	0-2	0-0	0	1	1	0	0	0	0	1	1	0	0	7				
12	Malique Ewin		03:27	0-0	0-0	0-0	0	1	1	0	0	0	0	0	0	0	0	1				
Tear							1	2	3			0		1								
Tota	ils			29-58	4-11	10-15	8	27	35	14	13	72	14	11	6	2	3	4				
													Te	echn	ical	Fou	Is::N	IONE				
Stanf	ord - 68		Re	cord: 2-	3																	
				FG	3P	FT		bou		Fo		ΤР	AS	то	ST		cks	+/-			ng By Pe	
-	Name		Min	M-A	M-A	M-A		DR		PF	FD		-	-	-	BS	BA		1 st	FG%	8-25	32.0%
14	Spencer Jone			5-9	3-4	0-0	2	0	2	0	0	13	2	2	1	1	0	-10		3PT%	1-7	14.3%
	James Keefe	F		3-5	0-0	1-1	1	1	2	3	1	7	1	0	0	0	1	7		FT%	5-5	100%
23	Brandon Ange			1-4	1-4	0-0	0	4	4	0	0	3	2	1	1	0	0	-14	2 nd	FG%	15-32	46.9%
	Harrison Ingra		25:03	6-12	3-5	9-10	2	2	4	3	6	24	2	2	0	0	0	5		3PT%	6-15	40.0%
1	Isa Silva	G		3-7	0-0	0-0	0	0	0	2	1	6	2	2	1	0	0	-11		FT%	10-11	90.9%
13	Michael Jone		25:07	2-7	0-4	3-3	0	4	4	1	3	7	4	1	0	0	0	-1	GN	FG%	23-57	40.4%
42	Maxime Rayr		20:22	1-6	0-3	0-0	1	4	5	1	1	2	0	1	0	2	0	-11		3PT%	7-22	31.8%
5	Michael O'Co	nnell	15:44	1-3	0-1	2-2	0	1	1	0	2	4	0	0	1	0	1	6		FT%	15-16	93.8%
	Max Murrell		18:12	1-4	0-1	0-0	0	5	5	3	0	2	1	0	1	0	0	13		Dead	Ball Rebo	unds: 1, 0
11	Ryan Agarwa		02:51	0-0	0-0	0-0	0	0	0	0	0	0	0	0	0	0	0	-4				
Tear					_		1	2	3			0		0				_				
Tota	ils			23-57	7-22	15-16	7	23	30	13	14	68	14	9	5	3	2	-4				
													Т	echn	ical	Fou	ls::N	IONE				
		OM	ST	AN	Doin	ts from		0	MO	TAN	а н					_						
Bigg	jest lead	11 (2 nd 14:39) 0 (1 st	20:00)		IS IFOR		1	-	13	4 5	Peric	od by	/ Per 1st	iod 2nd		ning OT					
Best	Scoring Run	6(1 st 15:18)	8(2 nd	1:02)	Pain			4		30	┥┝		-									
Lead	Changes	e(ee)		/		- ond Ch		ع ا			41	0	4	29	43		72					
			,		Secu	mu cn	anc	8 C	2	13												
	es Tied	1				Breaks		6	-	13 4	┥┝	STA		22	46		58					

iena	- 62											_									
				FG	3P	FT		ounds	Fo		ΤР	AS	то	ST	Blo		+/-			g By P	e
NO.	Name		Min	M-A	M-A	M-A	OR D		PF			~~		-	BS	BA				12-25	
55	Jackson Storm			6-12	0-0	1-2		36	3	0	13	1	4	0	1	1	-2		•Т%	2-6	
1	Jared Billups	(3-7	0-3	5-7		56	2	5	11	0	5	0	0	0	-7	FT	۳%	1-2	
2	Javian McCollu			9-17	3-6	3-3		24	1	4	24	8	2	2	0	1	-5	2nd FG	3%	12-31	
	Jayce Johnson			0-3	0-1	0-0		23	1	0	0	1	0	0	0	1	-3	3P	•Т%	3-9	
22	Andrew Platek	(G 30:42	2-7	0-2	0-0	0 3	22	0	0	4	3	0	3	0	1	-9	FT	۳%	8-10	
0	Zek Tekin		06:28	0-0	0-0	0-0		0 0	0	0	0	0	3	1	0	0	-8	GM FG	3% 3	24-56	
3	Michael Eley		12:09	2-6	1-1	0-0		0 0	2	0	5	0	1	0	0	1	-9	3P	PT%	5-15	
24	Michael Baer		25:44	1-2	1-1	0-0		34	4	0	3	1	1	0	1	0	-7	FT	1%	9-12	
32	Eduardo Lane		03:17	0-0	0-0	0-0	0 0	0 0	0	0	0	0	0	1	0	0	-5	D	Dead Ba	all Reb	,
14	Jordan Kellier		03:30	0-0	0-0	0-0	0 (0 0	0	2	0	0	1	1	0	0	-3				
20	Killian Gribben		13:34	1-2	0-1	0-0	0	1 1	3	0	2	0	0	0	0	0	-2				
12	Sveinn Birgisso	n	00:44	0-0	0-0	0-0	0 1	0 0	0	0	0	0	0	0	0	0	0				
Tean	n						1 (0 1			0		0								
Fota	ls			24-56	5-15	9-12	9 1	8 27	16	11	62	14	17	8	2	5	-12				
le M	iss - 74		Re	cord: 6-	0									Juio	:Ben		1.51				
				FG	3P	FT		oound		buls	тр	۵s	то	ST		cks	a/a		nooting		
	Name		Min	M-A	3P M-A	M-A	OR	DR TO	T PF	FD	TP	AS	то	-	BS	BA	+/-	Sh 1 st FG		g By P 11-29	1
00	Jayveous McK		23:44	M-A 2-3	M-A 0-0	M-A 0-1	OR 3	DR TO	T PF	FD 2	TP	1	0	0	BS 1	ва 0	6	1 st FG 3P	3% PT%	11-29 2-9	2
00 3	Jayveous McK Myles Burns	1	23:44 29:26	M-A 2-3 2-7	M-A 0-0 0-2	M-A 0-1 2-3	оя 3 2	DR ТО 4 7 4 6	т рғ 3	FD 2 2	4 6	1 3	0	0	вs 1 0	ва 0 0	6 10	1 st FG	3% PT%	11-29	
00 3 4	Jayveous McK Myles Burns Jaemyn Brakel	ield I	23:44 29:26 33:47	M-A 2-3 2-7 8-14	M-A 0-0 0-2 1-4	M-A 0-1 2-3 0-0	OR 3 2 2	DR то 4 7 4 6 5 7	T PF 3 1 2	FD 2 2 0	4 6 17	1 3 2	031	0 5 2	BS 1 0 0	ва 0 0	6 10 8	1 st FG 3P	3% PT% F%	11-29 2-9	
00 3	Jayveous McK Myles Burns Jaemyn Brakel Amaree Abram	ield l	23:44 29:26 33:47 25:29	M-A 2-3 2-7 8-14 6-8	M-A 0-0 0-2 1-4 3-3	M-A 0-1 2-3 0-0 4-4	0R 3 2 2 1	DR TO 4 7 4 6 5 7 3 4	T PF 3 1 2 1	FD 2 2 0 3	4 6 17 19	1 3	0 3 1 3	0 5 2 0	BS 1 0 0 0	BA 0 1 0	6 10 8 -2	1 st FG 3P FT 2 nd FG	3% PT% F%	11-29 2-9 2-2	
00 3 4 1 11	Jayveous McK Myles Burns Jaemyn Brakel Amaree Abram Matthew Murre	ield l	23:44 29:26 33:47 25:29 34:32	M-A 2-3 2-7 8-14 6-8 5-14	M-A 0-0 0-2 1-4 3-3 2-7	M-A 0-1 2-3 0-0 4-4 2-3	OR 3 2 2 1 2	DR TO 4 7 4 6 5 7 3 4 2 4	T PF 3 1 2 1 0	FD 2 2 0 3 1	TP 4 6 17 19 14	1 3 2 3 1	0 3 1 3 0	0 5 2 0 3	BS 1 0 0 0 1	BA 0 0 1 0 1	6 10 8 -2 18	1 st FG 3P FT 2 nd FG	3% PT% F% 3% PT%	11-29 2-9 2-2 18-29	
00 3 4 1 11 2	Jayveous McK Myles Burns Jaemyn Brakel Amaree Abram Matthew Murre TJ Caldwell	ield l	23:44 29:26 33:47 6 25:29 6 34:32 14:31	M-A 2-3 2-7 8-14 6-8 5-14 1-4	M-A 0-0 0-2 1-4 3-3 2-7 0-0	M-A 0-1 2-3 0-0 4-4 2-3 1-1	OR 3 2 2 1 2 0	DR TO 4 7 4 6 5 7 3 4 2 4 1 1	T PF 3 1 2 1 0 0	FD 2 2 0 3 1 2	4 6 17 19 14 3	1 3 2 3 1 3	0 3 1 3 0 3	0 5 2 0 3 3	BS 1 0 0 1 0	BA 0 0 1 0 1 0	6 10 8 -2 18 14	1 st FG 3P FT 2 nd FG 3P	3% PT% F% 3% PT% F%	11-29 2-9 2-2 18-29 4-9	
00 3 4 1 11 2 5	Jayveous McK Myles Burns Jaemyn Brakel Amaree Abram Matthew Murre TJ Caldwell James White	ield l	23:44 29:26 33:47 6 25:29 6 34:32 14:31 13:13	M-A 2-3 2-7 8-14 6-8 5-14 1-4 2-5	M-A 0-0 0-2 1-4 3-3 2-7 0-0 0-2	M-A 0-1 2-3 0-0 4-4 2-3 1-1 0-0	OR 3 2 2 1 2 0 1	DR TO 4 7 4 6 5 7 3 4 2 4 1 1 1 2	T PF 3 1 2 1 0 0 1	FD 2 2 0 3 1 2 0	TP 4 6 17 19 14 3 4	1 3 2 3 1 3 0	0 3 1 3 0 3 1	0 5 2 0 3 3 0	BS 1 0 0 1 0 0 0	BA 0 0 1 0 1 0 0	6 10 8 -2 18 14 2	1 st FG 3P FT 2 nd FG 3P FT GM FG 3P	3% PT% 3% PT% 6% 3% 2% 2%	11-29 2-9 2-2 18-29 4-9 8-12 29-58 6-18	
00 3 4 1 11 2 5 10	Jayveous McK Myles Burns Jaemyn Brakel Amaree Abram Matthew Murre TJ Caldwell James White Theo Akwuba	ield l	23:44 29:26 33:47 25:29 34:32 14:31 13:13 10:01	M-A 2-3 2-7 8-14 6-8 5-14 1-4 2-5 2-2	M-A 0-0 0-2 1-4 3-3 2-7 0-0 0-2 0-0	M-A 0-1 2-3 0-0 4-4 2-3 1-1 0-0 1-2	OR 3 2 2 1 2 0 1 1 1	DR TO 4 7 4 6 5 7 3 4 2 4 1 1 1 2 1 2	T PF 3 1 2 1 0 0 1 2	FD 2 2 0 3 1 2 0 4	TP 4 6 17 19 14 3 4 5	1 3 3 1 3 0 0	0 3 1 3 0 3 1 2	0 5 2 0 3 3 0 0 0	BS 1 0 0 1 0 0 0 2	BA 0 0 1 0 1 0 0 0 0	6 10 8 -2 18 14 2 4	1 st FG 3P FT 2 nd FG 3P FT GM FG	3% PT% 3% PT% 6% 3% 2% 2%	11-29 2-9 2-2 18-29 4-9 8-12 29-58	
00 3 4 11 2 5 10 21	Jayveous McK Myles Burns Jaemyn Brakel Amaree Abram Matthew Murre TJ Caldwell James White Theo Akwuba Robert Allen	ield l	23:44 29:26 33:47 25:29 34:32 14:31 13:13 10:01 09:42	M-A 2-3 2-7 8-14 6-8 5-14 1-4 2-5 2-2 1-1	M-A 0-0 0-2 1-4 3-3 2-7 0-0 0-2 0-0 0-2 0-0 0-0	M-A 0-1 2-3 0-0 4-4 2-3 1-1 0-0 1-2 0-0	OR 3 2 2 1 2 0 1 1 1 0	DR TO 4 7 4 6 5 7 3 4 2 4 1 1 1 2 1 2 0 0	T PF 3 1 2 1 0 0 1 2 0 1 2 0 0	FD 2 2 0 3 1 2 0 4 2	TP 4 6 17 19 14 3 4 5 2	1 3 3 1 3 0 0 0	0 3 1 3 0 3 1 2 0	0 5 2 0 3 3 0 0 0 0	BS 1 0 0 1 0 0 2 1	BA 0 1 0 1 0 0 0 0 0	6 10 8 -2 18 14 2 4 6	1 st FG 3P FT 2 nd FG 3P FT GM FG 3P FT	3% PT% 3% PT% 6% 3% 2% 2%	11-29 2-9 2-2 18-29 8-12 29-58 6-18 10-14	
00 3 4 1 11 2 5 10 21 14	Jayveous McK Myles Burns Jaemyn Brakel Amaree Abram Matthew Murre TJ Caldwell James White Theo Akwuba Robert Allen Tye Fagan	ield l	23:44 29:26 33:47 25:29 34:32 14:31 13:13 10:01 09:42 02:49	M-A 2-3 2-7 8-14 6-8 5-14 1-4 2-5 2-2 1-1 0-0	M-A 0-0 0-2 1-4 3-3 2-7 0-0 0-2 0-0 0-0 0-0 0-0	M-A 0-1 2-3 0-0 4-4 2-3 1-1 0-0 1-2 0-0 0-0	OR 3 2 2 1 2 0 1 1 0 0 0 0 0	DR TO 4 7 4 6 5 7 3 4 2 4 1 1 1 2 1 2 0 0 1 1	T PF 3 1 2 1 0 0 1 2 0 1 2 0 0 0	FD 2 2 0 3 1 2 0 4 2 0 4 2 0	TP 4 6 17 19 14 3 4 5 2 0	1 3 2 3 1 3 0 0 0 0 0	0 3 1 3 0 3 1 2 0 0	0 5 2 0 3 3 0 0 0 0 0 0	BS 1 0 0 1 0 0 2 1 0	BA 0 1 0 1 0 0 0 0 0 0 0	6 10 8 -2 18 14 2 4 6 -6	1 st FG 3P FT 2 nd FG 3P FT GM FG 3P FT	3% PT% 1% 3% PT% 5% 3% 2 PT% 1%	11-29 2-9 2-2 18-29 8-12 29-58 6-18 10-14	
00 3 4 1 11 2 5 10 21 14	Jayveous McK Myles Burns Jaemyn Brakel Amaree Abram Matthew Murre TJ Caldwell James White Theo Akwuba Robert Allen	ield l	23:44 29:26 33:47 25:29 34:32 14:31 13:13 10:01 09:42	M-A 2-3 2-7 8-14 6-8 5-14 1-4 2-5 2-2 1-1	M-A 0-0 0-2 1-4 3-3 2-7 0-0 0-2 0-0 0-2 0-0 0-0	M-A 0-1 2-3 0-0 4-4 2-3 1-1 0-0 1-2 0-0	OR 3 2 2 1 2 0 1 1 0 0 0 0 0	DR TO 4 7 4 6 5 7 3 4 2 4 1 1 1 2 1 2 0 0	T PF 3 1 2 1 0 0 1 2 0 1 2 0 0	FD 2 2 0 3 1 2 0 4 2	TP 4 6 17 19 14 3 4 5 2 0 0	1 3 3 1 3 0 0 0	0 3 1 3 0 3 1 2 0 0 1	0 5 2 0 3 3 0 0 0 0	BS 1 0 0 1 0 0 2 1	BA 0 1 0 1 0 0 0 0 0	6 10 8 -2 18 14 2 4 6	1 st FG 3P FT 2 nd FG 3P FT GM FG 3P FT	3% PT% 1% 3% PT% 5% 3% 2 PT% 1%	11-29 2-9 2-2 18-29 4-9 8-12 29-58 6-18 10-14	
00 3 4 1 11 2 5 10 21 14 33	Jayveous McK Myles Burns Jaemyn Brakel Amaree Abram Matthew Murre TJ Caldwell James White Theo Akwuba Robert Allen Tye Fagan Josh Mballa	ield l	23:44 29:26 33:47 25:29 34:32 14:31 13:13 10:01 09:42 02:49	M-A 2-3 2-7 8-14 6-8 5-14 1-4 2-5 2-2 1-1 0-0 0-0	M-A 0-0 0-2 1-4 3-3 2-7 0-0 0-2 0-0 0-2 0-0 0-0 0-0 0-0	M-A 0-1 2-3 0-0 4-4 2-3 1-1 0-0 1-2 0-0 0-0 0-0 0-0	OR 3 2 1 2 1 2 0 1 1 1 0 0 0 0 0	DR TO 4 7 4 6 5 7 3 4 2 4 1 1 1 2 0 0 1 1 1 1 1 1 1 1	T PF 3 1 2 1 0 0 1 2 0 0 1 2 0 0 1	FD 2 2 0 3 1 2 0 4 2 0 4 2 0 0	TP 4 6 17 19 14 3 4 5 2 0 0 0 0	1 3 1 3 0 0 0 0 0 0	0 3 1 3 0 3 1 2 0 0 1 2	0 5 2 0 3 3 0 0 0 0 0 0 0	BS 1 0 0 1 0 0 2 1 0 0 0	BA 0 0 1 0 1 0 0 0 0 0 0 0 0 0 0	6 10 8 -2 18 14 2 4 6 -6 0	1 st FG 3P FT 2 nd FG 3P FT GM FG 3P FT	3% PT% 1% 3% PT% 5% 3% 2 PT% 1%	11-29 2-9 2-2 18-29 4-9 8-12 29-58 6-18 10-14	
00 3 4 1 11 2 5 10 21 14 33	Jayveous McK Myles Burns Jaemyn Brakel Amaree Abram Matthew Murre TJ Caldwell James White Theo Akwuba Robert Allen Tye Fagan Josh Mballa	ield l	23:44 29:26 33:47 25:29 34:32 14:31 13:13 10:01 09:42 02:49	M-A 2-3 2-7 8-14 6-8 5-14 1-4 2-5 2-2 1-1 0-0	M-A 0-0 0-2 1-4 3-3 2-7 0-0 0-2 0-0 0-2 0-0 0-0 0-0 0-0	M-A 0-1 2-3 0-0 4-4 2-3 1-1 0-0 1-2 0-0 0-0 0-0 0-0	OR 3 2 1 2 1 2 0 1 1 1 0 0 0 0 0	DR TO 4 7 4 6 5 7 3 4 2 4 1 1 1 2 0 0 1 1 1 1 1 1 1 1	T PF 3 1 2 1 0 0 1 2 0 0 1 2 0 0 1	FD 2 2 0 3 1 2 0 4 2 0 4 2 0 0	TP 4 6 17 19 14 3 4 5 2 0 0 0 0	1 3 2 3 1 3 0 0 0 0 0	0 3 1 3 0 3 1 2 0 0 1	0 5 2 0 3 3 0 0 0 0 0 0	BS 1 0 0 1 0 0 2 1 0	BA 0 1 0 1 0 0 0 0 0 0 0	6 10 8 -2 18 14 2 4 6 -6	1 st FG 3P FT 2 nd FG 3P FT GM FG 3P FT	3% PT% 1% 3% PT% 5% 3% 2 PT% 1%	11-29 2-9 2-2 18-29 8-12 29-58 6-18 10-14	
00 3 4 1 11 2 5 10 21 14 33	Jayveous McK Myles Burns Jaemyn Brakel Amaree Abram Matthew Murre TJ Caldwell James White Theo Akwuba Robert Allen Tye Fagan Josh Mballa	ield I	23:44 29:26 33:47 25:29 34:32 14:31 13:13 10:01 09:42 02:49 02:46	M-A 2-3 2-7 8-14 6-8 5-14 1-4 2-5 2-2 1-1 0-0 0-0 29-58	M-A 0-0 0-2 1-4 3-3 2-7 0-0 0-2 0-0 0-2 0-0 0-0 0-0 0-0	M-A 0-1 2-3 0-0 4-4 2-3 1-1 0-0 1-2 0-0 0-0 0-0 0-0	OR 3 2 1 2 1 2 0 1 1 1 0 0 0 0 0	DR TO 4 7 4 6 5 7 3 4 2 4 1 1 1 2 0 0 1 1 1 1 1 1 1 1	T PF 3 1 2 1 0 0 1 2 0 0 1 2 0 0 1	FD 2 2 0 3 1 2 0 4 2 0 4 2 0 0	TP 4 6 177 19 14 3 4 5 2 0 0 0 0 0 74	1 3 2 3 1 3 0 0 0 0 0 0 1 3	0 3 1 3 0 3 1 2 0 0 1 2 16	0 5 2 0 3 3 3 0 0 0 0 0 0 0 0 1 3	BS 1 0 0 1 0 0 2 1 0 0 0	BA 0 0 1 0 1 0 0 0 0 0 0 0 0 0 2	6 10 8 -2 18 14 2 4 6 -6 0	1 st FG 3P FT 2 nd FG 3P FT GM FG 3P FT	3% PT% 1% 3% PT% 5% 3% 2 PT% 1%	11-29 2-9 2-2 18-29 8-12 29-58 6-18 10-14	
00 3 4 1 11 2 5 10 21 14 33 Fean	Jayveous McK Myles Burns Jaemyn Braked Amaree Abram Matthew Murre TJ Caldwell Theo Akwuba Robert Allen Tye Fagan Josh Mballa n Is	ield (23:44 29:26 33:47 25:29 34:32 14:31 13:13 10:01 09:42 02:49 02:46	M-A 2-3 2-7 8-14 6-8 5-14 1-4 2-5 2-2 1-1 0-0 0-0 29-58	M-A 0-0 0-2 1-4 3-3 2-7 0-0 0-2 0-0 0-2 0-0 0-0 0-0 0-0 0-0 0-0	M-A 0-1 2-3 0-0 4-4 2-3 1-1 0-0 1-2 0-0 0-0 0-0 0-0 10-14	OR 3 2 2 1 2 1 2 0 1 1 2 0 1 1 1 0 0 0 0 0 1 12	DR TO 4 7 4 6 5 7 3 4 2 4 1 1 2 4 1 1 1 2 0 0 1 1 1 1 2 3	T PF 3 1 2 1 0 0 1 2 0 0 1 2 0 0 1 1 2 0 0 1 1 2 0 0 1 1 2 0 0 1 1 2 0 0 0 1 1 2 0 0 0 1 1 2 0 0 0 1 1 2 0 0 0 1 1 2 0 0 0 1 1 2 0 0 0 1 1 1 2 0 0 0 0	FD 2 2 0 3 1 2 0 4 2 0 4 2 0 0 1 6	TP 4 6 17 19 14 3 4 5 2 0 0 0 0 74 Tech	1 3 2 3 1 3 0 0 0 0 0 0 0 0 1 3 13	0 3 1 3 0 3 1 2 0 0 1 2 16 Fou	0 5 2 0 3 3 0 0 0 0 0 0 0 0 1 3 8 13	BS 1 0 0 1 0 0 2 1 0 0 0 5	BA 0 0 1 0 1 0 0 0 0 0 0 0 0 0 0 2 2 nd	6 10 8 -2 18 14 2 4 6 -6 0	1 st FG 3P FT 2 nd FG 3P FT GM FG 3P FT	3% PT% 1% 3% PT% 5% 3% 2 PT% 1%	11-29 2-9 2-2 18-29 8-12 29-58 6-18 10-14	
00 3 4 1 11 2 5 10 21 14 33 Fean Fota Bigg	Jayveous McK Myles Burns Jaemyn Brakel Amaree Abram Matthew Murre TJ Caldwell James White Theo Akwuba Robert Allen Tye Fagan Josh Mballa n Is	ield () () () () () () () () () () () () () (23:44 29:26 33:47 25:29 34:32 14:31 13:13 10:01 09:42 02:49 02:46 02:46	M-A 2-3 2-7 8-14 6-8 5-14 1-4 2-5 2-2 1-1 0-0 0-0 29-58 3:22)	M-A 0-0 0-2 1-4 3-3 2-7 0-0 0-2 0-0 0-2 0-0 0-0 0-0 0-0 0-0 0-0	M-A 0-1 2-3 0-0 4-4 2-3 1-1 0-0 1-2 0-0 0-0 0-0 0-0 10-14	OR 3 2 2 1 2 1 2 0 1 1 2 0 1 1 1 0 0 0 0 0 1 12	DR TO 4 7 4 6 5 7 3 4 2 4 1 1 1 2 0 0 1 1 1 1 24 36 SIE 1	T PF 3 1 2 1 0 0 1 2 0 0 1 2 1 0 0 1 1 2 1 0 0 1 1 2 1 0 0 1 1 2 1 0 0 0 1 1 2 1 0 0 0 1 1 2 1 0 0 0 0 1 1 2 1 0 0 0 0 1 1 2 1 0 0 0 0 1 1 2 1 0 0 0 0 1 1 2 1 0 0 0 0 1 1 2 1 0 0 0 0 1 1 2 1 0 0 0 0 1 1 1 2 1 0 0 0 0 1 1 1 1 1 1 1 1 1 1 1 1 1	FD 2 2 0 3 1 2 0 4 2 0 4 2 0 0 1 6	TP 4 6 17 19 14 3 4 5 2 0 0 0 0 74 Tech	1 3 2 3 1 3 0 0 0 0 0 0 0 0 1 3 13	0 3 1 3 0 3 1 2 0 0 1 2 16 Fou	0 5 2 0 3 3 0 0 0 0 0 0 0 0 0 0 1 3 3 0 0 0 0	BS 1 0 0 1 0 0 2 1 0 0 2 1 0 0 0 5 ench	BA 0 0 1 0 1 0 0 0 0 0 0 0 0 0 0 0 2 2 ^{nd.}	6 10 8 -2 18 14 2 4 6 -6 0	1 st FG 3P FT 2 nd FG 3P FT GM FG 3P FT	3% PT% 1% 3% PT% 5% 3% 2 PT% 1%	11-29 2-9 2-2 18-29 8-12 29-58 6-18 10-14	
00 3 4 1 1 2 5 10 21 14 33 Fean Fota Bigg Best	Jayveous McK Myles Burns Jaemyn Brakel Amaree Abram Matthew Murre TJ Caldweli James White Theo Akwuba Robert Allen Tye Fagan Josh Mballa n Is Scoring Run	iield (() II () SIE (1 st 18:25) 9(2 nd 4:40)	23:44 29:26 33:47 25:29 34:32 14:31 13:13 10:01 09:42 02:49 02:46 02:46	M-A 2-3 2-7 8-14 6-8 5-14 1-4 2-5 2-2 1-1 0-0 0-0 0-0 29-58 3:22) 3:52)	M-A 0-0 0-2 1-4 3-3 2-7 0-0 0-2 0-0 0-2 0-0 0-0 0-0 0-0 0-0 0-0	M-A 0-1 2-3 0-0 4-4 2-3 1-1 0-0 4-4 2-3 1-1 0-0 0-0 0-0 0-0 0-0 0-0 0-0 0-0 0-0	OR 3 2 2 1 2 2 1 2 0 1 1 2 0 1 1 1 0 0 0 0 0	DR TO 4 7 4 6 5 7 3 4 2 4 1 1 2 4 1 1 2 4 1 1 1 2 0 0 1 1	T PF 3 1 2 1 0 0 1 2 0 0 1 2 0 0 1 1 2 0 0 1 1 2 0 0 0 1 1 2 0 0 0 1 1 2 0 0 0 0 1 1 2 0 0 0 0 0 0 0 0 0 0 0 0 0	FD 2 2 0 3 1 2 0 4 2 0 4 2 0 0 1 6 7 1 9 6	TP 4 6 17 19 14 3 4 5 2 0 0 0 0 74 riod	1 3 1 3 0 0 0 0 0 0 0 0 0 1 3 1 3 0 0 0 0	0 3 1 3 0 3 1 2 0 0 1 2 16 Four 2 n	0 5 2 0 3 3 0 0 0 0 0 0 0 0 0 0 13 13 IS:B	BS 1 0 0 1 0 0 2 1 0 0 2 1 0 0 5 ench	BA 0 0 1 0 1 0 0 0 0 0 0 0 0 0 0 0 2 2 ^{nd.}	6 10 8 -2 18 14 2 4 6 -6 0	1 st FG 3P FT 2 nd FG 3P FT GM FG 3P FT	3% PT% 1% 3% PT% 5% 3% 2 PT% 1%	11-29 2-9 2-2 18-29 4-9 8-12 29-58 6-18 10-14	
00 3 4 1 1 2 5 10 21 14 33 Fean Fota Bigg Best .ead	Jayveous McK Myles Burns Jaemyn Brakel Amaree Abram Matthew Murre TJ Caldwell James White Theo Akwuba Robert Allen Tye Fagan Josh Mballa n Is	ield () () () () () () () () () () () () () (23:44 29:26 33:47 25:29 34:32 14:31 13:13 10:01 09:42 02:49 02:46 02:49 02:46 02:49 14 (2 nd 18 8(2 nd 18	M-A 2-3 2-7 8-14 6-8 5-14 1-4 2-5 2-2 1-1 0-0 0-0 29-58 3:22) 3:52)	0-0 0-2 1-4 3-3 2-7 0-0 0-2 0-0 0-2 0-0 0-0 0-0 0-0 0-0 0-0	M-A 0-1 2-3 0-0 4-4 2-3 1-1 0-0 1-2 0-0 0-0 0-0 0-0 10-14	OR 3 2 2 1 2 2 1 2 0 1 1 2 0 1 1 1 0 0 0 0 0	DR TO 4 7 4 6 5 7 3 4 2 4 1 1 1 2 0 0 1 1 1 1 24 36 SIE 1	T PF 3 1 2 1 0 0 1 2 0 0 1 2 1 0 0 1 1 2 1 0 0 1 1 2 1 0 0 1 1 2 1 0 0 0 1 1 2 1 0 0 0 1 1 2 1 0 0 0 0 1 1 2 1 0 0 0 0 1 1 2 1 0 0 0 0 1 1 2 1 0 0 0 0 1 1 2 1 0 0 0 0 1 1 2 1 0 0 0 0 1 1 2 1 0 0 0 0 1 1 1 2 1 0 0 0 0 1 1 1 1 1 1 1 1 1 1 1 1 1	FD 2 2 0 3 1 2 0 4 2 0 4 2 0 0 1 6 7 1 9 6	TP 4 6 17 19 14 3 4 5 2 0 0 0 0 0 74 ech	1 3 2 3 1 3 0 0 0 0 0 0 0 0 0 1 3 13 nical	0 3 1 3 0 3 1 2 0 0 1 2 16 Fou	0 5 2 0 3 3 0 0 0 0 0 0 0 0 0 0 13 13 IS:B	BS 1 0 0 1 0 0 2 1 0 0 5 ench	BA 0 0 1 0 1 0 0 0 0 0 0 0 0 0 0 0 2 2 ^{nd.}	6 10 8 -2 18 14 2 4 6 -6 0	1 st FG 3P FT 2 nd FG 3P FT GM FG 3P FT	3% PT% 1% 3% PT% 5% 3% 2 PT% 1%	11-29 2-9 2-2 18-29 4-9 8-12 29-58 6-18 10-14	

NCAA

Official Basketball Box Score - Final

Siena at Ole Miss

11/25/22 State Farm Field House, Lake Buena Vista, Fla. 2022-23 Man's Backathall

GAME 7 • vs. OKLAHOMA (L, 59-55)

NC	ZAA.				,	1/27/2	C	Die N e Farn	isketb ISS (n Field 2-23 M	at C	Oklal	hom ce Bue	a	ta, Fla		Offic	ials: D	inun Si	mons	Roger Av	Atten	me: 1:30 P aration: 1:4 lance: 1,01
le M	liss - 55		Rec	ord: 6-1												onne		oug o		, noger ry	ura, marq	ies i engre
	Name		Min	FG M-A	3P M-A	FT M·A	Re	bou DB	nds TOT		FD	TP	AS	то	ST	Blo	RA	+/-		Shooti	ng By P 14-28	eriod 50.0%
00	Jayveous McKinnis	F	27:13	3-4	0-0	0-0	3	3	6	2	0	6	0	3	3	2	0	-4	1-	3PT%	5-11	45.5%
3	Myles Burns	F	28:55	2-6	0-1	0-0	2	2	4	4	1	4	0	0	2	1	0	-6		5P1%	1-1	45.5%
4	Jaemyn Brakefield	Ē	32:50	2-7	1-3	0-0	0	10	10	3	3	5	2	2	0	0	1	-2	00	d FG%	9-23	39.1%
1	Amaree Abram	G	31:29	7-13	1-3	2-2	0	1	1	0	3	17	5	1	2	0	0	4	2.	3PT%	1-7	14.3%
11	Matthew Murrell	G	29:28	3-9	1-6	1-1	0	1	1	3	2	8	2	2	1	0	0	-5		5P1%	2-2	14.3%
2	TJ Caldwell	ŭ	18:22	4-6	2-3	0-0	1	0	1	0	0	10	1	2	0	0	0	1		M FG%	23-51	45.1%
5	James White		05:11	0-0	0-0	0-0	0	0	0	0	0	0	0	0	0	0	0	-2	G	3PT%	6-18	33.3%
10	Theo Akwuba		05:11	1-2	0-0	0-0	0	0	0	0	0	2	0	1	0	0	0	-2		FT%	3-3	100.0%
21	Robert Allen		12:10	0-1	0-0	0-0	0	1	1	2	0	0	0	0	1	1	1	-2	-			unds: 0.0
12	Malique Ewin		02:36	0-0	0-0	0-0	0	0	0	0	1	0	0	0	0	0	0	2		Deau	Dun Heb	
14	Tye Fagan		06:35	1-3	1-2	0-0	0	0	õ	0	0	3	0	1	1	0	0	-4				
Tear					1 : -	1	0	0	0	Ť	-	0	Ť	0	L.	÷		1 ·				
						_				_		÷	10	4.0	10							
	noma - 59		Rec	23-51			6	18	24			55 Tech		12 I Fou			2 rell 1 ^s	-4 st 7:17	! . —	Shooti	ng Py P	ariod
)klah	-		Rec			FT M-A	Re	bou			-						rell 1 ^e			Shooti t FG%	ng By P 11-21	eriod 52.4%
Oklah	noma - 59	F		cord: 6-1 FG	3P	FT	Re	bou	nds	Fo	uls.	Tech	nica	l Fou	IIS:C	aldw	rell 1 ^s	st 7:17		t FG% 3PT%		
Oklah	noma - 59 Name	F	Min	FG M-A	3P M-A	FT M-A	Re	bou	nds TOT	Fo	uls FD	Tech	nica AS	I Fou TO	IIS:C	Blo BS	cks	st 7:17 +/-		t FG%	11-21	52.4%
NO. 1 35 22	noma - 59 Name Jalen Hill	F	Min 33:21	FG M-A 2-5	3P M-A 1-1 0-0 0-0	FT M-A 2-3 2-3 0-0	Re or 0 0	DR 4 2 1	nds TOT 4 2 1	Fo PF 2 1	uls FD 3	TP 7 10 0	AS 1 1	TO 1 3 1	ST 0 1	Blo BS 0	cks BA 0	*7:17 +/- 14	1 ⁵	t FG% 3PT%	11-21 4-6	52.4% 66.7%
NO. 1 35	noma - 59 Name Jalen Hill Tanner Groves CJ Noland Grant Sherfield	F	Min 33:21 22:54	FG M-A 2-5 4-5	3P M-A 1-1 0-0 0-0 2-4	FT M-A 2-3 2-3	Re or 0	DR 4 2 1 2	nds TOT 4 2 1 2	Fo PF 2	FD 3 2 0	TP 7 10 0 12	AS 1	TO 1 3 1 2	ST 0 1 2	Blo BS 0 0	cks BA 0 0	*/7:17 +/- 14 -13	1 ⁵	t FG% 3PT% FT%	11-21 4-6 6-7	52.4% 66.7% 85.7%
NO. 1 35 22 25 34	Noma - 59 Jalen Hill Tanner Groves CJ Noland Grant Sherfield Jacob Groves	F	Min 33:21 22:54 16:50 36:24 29:11	FG M-A 2-5 4-5 0-1 4-12 3-6	3P M-A 1-1 0-0 0-0 2-4 1-2	FT M-A 2-3 2-3 0-0 2-3 0-0	Re 0R 0 0 0 0 0	DR 4 2 1 2 2	nds ToT 4 2 1 2 2	Fo PF 2 1 1 2 1	UIS FD 3 2 0 1 3	TP 7 10 0 12 7	AS 1 1 1 5 1	TO 1 3 1 2 1	ST 0 1 2 0	Blo BS 0 0 0 0 0	cks BA 0 1 1 0	*/- 14 -13 -2 4 -6	1 ⁵	* FG% 3PT% FT% d FG%	11-21 4-6 6-7 12-22	52.4% 66.7% 85.7% 54.5%
NO. 1 35 22 25 34 12	Name Jalen Hill Tanner Groves CJ Noland Grant Sherfield Jacob Groves Milos Uzan	F G G	Min 33:21 22:54 16:50 36:24 29:11 18:20	Cord: 6-1 FG M-A 2-5 4-5 0-1 4-12 3-6 1-2	3P M-A 1-1 0-0 0-0 2-4 1-2 0-0	FT M-A 2-3 2-3 0-0 2-3 0-0 0-0 0-0	Re 0R 0 0 0 0 0 0 0 0	DR 4 2 1 2 2 3	nds TOT 4 2 1 2 2 3	Fo PF 2 1 1 2 1 0	FD 3 2 0 1 3 0	TP 7 10 0 12 7 2	AS 1 1 1 5 1 1 1 1 1 1 1 1 1 1 1 1 1 1 1	TO 1 3 1 2 1 1	ST 0 1 2 0 1	Blo BS 0 0 0 0 0 1	cks BA 0 1 1 0 1	*/- 14 -13 -2 4 -6 -5	1 ^s 2 ⁿ	FG% 3PT% FT% GR% 3PT% FT% FT%	11-21 4-6 6-7 12-22 0-1	52.4% 66.7% 85.7% 54.5% 0.0%
NO. 1 35 22 25 34 12 4	Name Jalen Hill Tanner Groves CJ Noland Grant Sherfield Jacob Groves Milos Uzan Joe Bamisile	F G G	Min 33:21 22:54 16:50 36:24 29:11 18:20 02:02	Cord: 6-1 FG M-A 2-5 4-5 0-1 4-12 3-6 1-2 0-1	3P M-A 1-1 0-0 2-4 1-2 0-0 0-0 0-0	FT M-A 2-3 2-3 0-0 2-3 0-0 0-0 0-0 0-0	Re 0R 0 0 0 0 0 0 1	DR 4 2 1 2 2 3 1	nds ToT 4 2 1 2 2 3 2	Fo PF 2 1 1 2 1 0 0	FD 3 2 0 1 3 0 0	TP 7 10 0 12 7 2 0	nica AS 1 1 1 5 1 1 1 0	TO 1 3 1 2 1 1 1	ST 0 1 2 0 1 0	Blo BS 0 0 0 0 0 0 1 0	cks BA 0 1 1 0 1 0	+/- 14 -13 -2 4 -6 -5 -3	1 ^s 2 ⁿ	FG% 3PT% FT% FG% 3PT% FT% FG% 3PT%	11-21 4-6 6-7 12-22 0-1 3-6 23-43 4-7	52.4% 66.7% 85.7% 54.5% 0.0% 50% 53.5% 57.1%
NO. 1 35 22 25 34 12 4 10	Noma - 59 Jalen Hill Tanner Groves CJ Noland Grant Sherfield Jacob Groves Milos Uzan Joe Barnisile Sam Godwin	F G G	Min 33:21 22:54 16:50 36:24 29:11 18:20 02:02 17:01	Cord: 6-1 FG M-A 2-5 4-5 0-1 4-12 3-6 1-2 0-1 5-7	3P M-A 1-1 0-0 2-4 1-2 0-0 0-0 0-0 0-0	FT M-A 2-3 2-3 0-0 2-3 0-0 0-0 0-0 0-0 1-2	Re 0R 0 0 0 0 0 0 1 2	DR 4 2 1 2 2 3 1 4	nds ToT 4 2 1 2 2 3 2 6	Fo PF 2 1 1 2 1 0 0 1	UIS FD 3 2 0 1 3 0 1 3 0 0 2	TP 7 10 0 12 7 2 0 11	nica AS 1 1 1 5 1 1 0 0	TO 1 3 1 2 1 1 1 1 0	ST 0 1 2 0 1 0 0	Blo BS 0 0 0 0 0 0 1 0 1	cks BA 0 1 1 0 1 0 1 0 1 0	+/- 14 -13 -2 4 -6 -5 -3 17	1 ^s 2 ⁿ	FG% 3PT% FT% GR% 3PT% FT% FT%	11-21 4-6 6-7 12-22 0-1 3-6 23-43	52.4% 66.7% 85.7% 54.5% 0.0% 50% 53.5%
NO. 1 35 22 25 34 12 4 10 14	Noma - 59 Name Jalen Hill Tanner Groves CJ Noland Grant Sherfield Jacob Groves Milos Uzan Joe Barnisile Sam Godwin Bijan Cortes	F G G	Min 33:21 22:54 16:50 36:24 29:11 18:20 02:02 17:01 22:37	Cord: 6-1 FG M-A 2-5 4-5 0-1 4-12 3-6 1-2 0-1 5-7 4-4	3P M-A 1-1 0-0 2-4 1-2 0-0 0-0 0-0 0-0 0-0 0-0	FT 2-3 2-3 0-0 2-3 0-0 0-0 0-0 1-2 2-2	Re 0R 0 0 0 0 0 0 1 2 0	DR 4 2 1 2 2 3 1 4 3	nds ToT 4 2 1 2 2 3 2 6 3	Fo PF 2 1 1 2 1 0 0 0 1 0	Uls FD 3 2 0 1 3 0 0 0 2 3	TP 7 10 0 12 7 2 0 11 10	AS 1 1 1 5 1 0 0 2	TO 1 3 1 2 1 1 1 1 0 2	ST 0 0 1 2 0 1 0 1 0 4	Blo BS 0 0 0 0 0 0 1 0 1 0	cks BA 0 0 1 1 0 1 0 1 0 1 0	+/- 14 -13 -2 4 -6 -5 -3 17 16	1 ^s 2 ⁿ	* FG% 3PT% FT% d FG% 3PT% FT% 3PT% FT%	11-21 4-6 6-7 12-22 0-1 3-6 23-43 4-7 9-13	52.4% 66.7% 85.7% 54.5% 0.0% 50% 53.5% 57.1%
NO. 1 35 22 25 34 12 4 10 14 3	Noma - 59 Name Jalen Hill Tanner Groves CJ Noland Grant Sherlield Jacob Groves Milos Uzan Joe Bamisile Sam Godwin Bijan Cortes Otega Oweh	F G G	Min 33:21 22:54 16:50 36:24 29:11 18:20 02:02 17:01	Cord: 6-1 FG M-A 2-5 4-5 0-1 4-12 3-6 1-2 0-1 5-7	3P M-A 1-1 0-0 2-4 1-2 0-0 0-0 0-0 0-0	FT M-A 2-3 2-3 0-0 2-3 0-0 0-0 0-0 0-0 1-2	Re OR 0 0 0 0 0 0 1 2 0 0	bound DR 4 2 1 2 2 3 1 4 3 0	nds ToT 4 2 1 2 2 3 2 6 3 0	Fo PF 2 1 1 2 1 0 0 1	UIS FD 3 2 0 1 3 0 1 3 0 0 2	TP 7 10 0 12 7 2 0 11 10 0 0	nica AS 1 1 1 5 1 1 0 0	TO 1 3 1 2 1 1 1 1 0 2 0	ST 0 1 2 0 1 0 0	Blo BS 0 0 0 0 0 0 1 0 1	cks BA 0 1 1 0 1 0 1 0 1 0	+/- 14 -13 -2 4 -6 -5 -3 17	1 ^s 2 ⁿ	* FG% 3PT% FT% d FG% 3PT% FT% 3PT% FT%	11-21 4-6 6-7 12-22 0-1 3-6 23-43 4-7 9-13	52.4% 66.7% 85.7% 54.5% 0.0% 50% 53.5% 57.1% 69.2%
0klah NO. 1 35 22 25 34 12 4 10 14 3 Tear	Name Jaken Hill Tanner Groves CJ Noland Grant Sherfield Jacob Groves Milos Uzan Joe Bamisile Sam Godwin Bijan Cortes Otega Oweh m	F G G	Min 33:21 22:54 16:50 36:24 29:11 18:20 02:02 17:01 22:37	FG M-A 2-5 4-5 0-1 4-12 3-6 1-2 0-1 5-7 4-4 0-0	3P M-A 1-1 0-0 2-4 1-2 0-0 0-0 0-0 0-0 0-0 0-0 0-0	FT M-A 2-3 2-3 0-0 2-3 0-0 0-0 0-0 0-0 0-0 1-2 2-2 0-0	Re 0R 0 0 0 0 0 0 1 2 0 0 1 1 1	bour DR 4 2 1 2 3 1 4 3 0 0	nds TOT 4 2 1 2 3 2 6 3 0 1	Fo PF 2 1 1 2 1 0 0 1 0 2	FD 3 2 0 1 3 0 0 2 3 0 0	TP 7 10 0 12 7 2 0 11 10 0 0 0	AS 1 1 1 1 5 1 1 0 0 2 0	TO 1 3 1 2 1 1 1 1 2 0 0 0	ST 0 0 1 2 0 1 0 0 4 0	Blo BS 0 0 0 0 0 0 0 0 0 0 1 0 0 1 0 0	rell 1 ⁵ cks BA 0 0 1 1 0 1 0 1 0 1 0 0 0 1 1 0 0 1 1 0 0 1 1 0 0 1 1 0 0 1 1 0 0 1 1 0 0 1 1 0 0 0 1 1 0 0 0 1 0 0 0 0 1 0 0 0 0 0 0 0 0 0 0 0 0 0	+/- 14 -13 -2 4 -6 -5 -3 17 16 -2	1 ^s 2 ⁿ	* FG% 3PT% FT% d FG% 3PT% FT% 3PT% FT%	11-21 4-6 6-7 12-22 0-1 3-6 23-43 4-7 9-13	52.4% 66.7% 85.7% 54.5% 0.0% 50% 53.5% 57.1% 69.2%
NO. 1 35 22 25 34 12 4 10 14 3	Name Jaken Hill Tanner Groves CJ Noland Grant Sherfield Jacob Groves Milos Uzan Joe Bamisile Sam Godwin Bijan Cortes Otega Oweh m	F G G	Min 33:21 22:54 16:50 36:24 29:11 18:20 02:02 17:01 22:37	Cord: 6-1 FG M-A 2-5 4-5 0-1 4-12 3-6 1-2 0-1 5-7 4-4	3P M-A 1-1 0-0 2-4 1-2 0-0 0-0 0-0 0-0 0-0 0-0 0-0	FT 2-3 2-3 0-0 2-3 0-0 0-0 0-0 1-2 2-2	Re OR 0 0 0 0 0 0 1 2 0 0	bound DR 4 2 1 2 2 3 1 4 3 0	nds ToT 4 2 1 2 2 3 2 6 3 0	Fo PF 2 1 1 2 1 0 0 0 1 0	FD 3 2 0 1 3 0 0 2 3 0 0	TP 7 10 0 12 7 2 0 11 10 0 0	AS 1 1 1 1 1 1 0 0 2 0 12	TO 1 3 1 2 1 1 1 2 1 1 2 0 0 12	ST 0 1 2 0 1 0 0 4 0 8	Blo BS 0 0 0 0 0 0 0 0 0 0 1 0 0 1 0 0 2	rell 1 ⁵ cks BA 0 0 1 1 0 1 0 1 0 1 0 1 0 1 0 1 4	+/- 14 -13 -2 4 -6 -5 -3 17 16 -2 4 -2 4 -2 -2 -3 -2 -2 -3 -2 -2 -2 -2 -3 -2 -2 -2 -2 -2 -2 -2 -2 -2 -2	1 ^s 2 ⁿ	* FG% 3PT% FT% d FG% 3PT% FT% 3PT% FT%	11-21 4-6 6-7 12-22 0-1 3-6 23-43 4-7 9-13	52.4% 66.7% 85.7% 54.5% 0.0% 50% 53.5% 57.1% 69.2%
NO. 1 35 22 25 34 12 4 10 14 3 Tear	Name Jalen Hill Tanner Groves CJ Noland Grant Sherfield Jacob Groves Milos Uzan Joe Barnisile Sam Godwin Bijan Cortes Otega Oweh m	F G G	Min 33:21 22:54 16:50 36:24 29:11 18:20 02:02 17:01 22:37 01:20	FG M-A 2-5 4-5 0-1 4-12 3-6 1-2 0-1 5-7 4-4 0-0	3P M-A 1-1 0-0 2-4 1-2 0-0 0-0 0-0 0-0 0-0 0-0 0-0	FT M-A 2-3 2-3 0-0 2-3 0-0 0-0 0-0 0-0 0-0 1-2 2-2 0-0	Re 0R 0 0 0 0 0 0 1 2 0 0 1 1 1	bour DR 4 2 1 2 3 1 4 3 0 0	nds TOT 4 2 1 2 3 2 6 3 0 1	Fo PF 2 1 1 2 1 0 0 1 0 2	FD 3 2 0 1 3 0 0 2 3 0 0	TP 7 10 0 12 7 2 0 11 10 0 0 0	AS 1 1 1 1 1 1 0 0 2 0 12	TO 1 3 1 2 1 1 1 2 1 1 2 0 0 12	ST 0 1 2 0 1 0 0 4 0 8	Blo BS 0 0 0 0 0 0 0 0 0 0 1 0 0 1 0 0 2	rell 1 ⁵ cks BA 0 0 1 1 0 1 0 1 0 1 0 0 0 1 1 0 0 1 1 0 0 1 1 0 0 1 1 0 0 1 1 0 0 1 1 0 0 1 1 0 0 0 1 1 0 0 0 1 0 0 0 0 1 0 0 0 0 0 0 0 0 0 0 0 0 0	+/- 14 -13 -2 4 -6 -5 -3 17 16 -2 4 -2 4 -2 -2 -3 -2 -2 -3 -2 -2 -2 -2 -3 -2 -2 -2 -2 -2 -2 -2 -2 -2 -2	1 ^s 2 ⁿ	* FG% 3PT% FT% d FG% 3PT% FT% 3PT% FT%	11-21 4-6 6-7 12-22 0-1 3-6 23-43 4-7 9-13	52.4% 66.7% 85.7% 54.5% 0.0% 50% 53.5% 57.1% 69.2%
0klah 1 35 22 25 34 12 4 10 14 3 Tear Tota	Name Jalen Hill Tanner Groves CJ Noland Grant Sherfield Jacob Groves Milos Uzan Joe Bamisile Sam Godwin Bijan Cortes Otega Oweh m Is S	F G G	Min 33:21 22:54 16:50 36:24 29:11 18:20 02:02 17:01 22:37 01:20 01:20	2-5 4-5 0-1 4-12 3-6 1-2 0-1 5-7 4-4 0-0 23-43	3P M-A 1-1 0-0 2-4 1-2 0-0 0-0 0-0 0-0 0-0 0-0 0-0	FT M-A 2-3 2-3 0-0 2-3 0-0 0-0 0-0 1-2 2-2 0-0 9-13	Re 0R 0 0 0 0 0 0 1 2 0 0 1 1 1	bour DR 4 2 1 2 3 1 4 3 0 0	nds TOT 4 2 1 2 2 3 2 6 3 0 1 26	Fo PF 2 1 1 2 1 0 0 1 0 2 10	FD 3 2 0 1 3 0 0 2 3 0 0 1 4	TP 7 10 0 12 7 2 0 11 10 0 0 59	AS 1 1 1 1 1 1 0 0 2 0 12 T	TO 1 3 1 2 1 1 1 2 0 0 12 echr	ST 0 1 2 0 1 0 0 4 0 8 8	Caldw Bio Bis 0 0 0 0 0 0 0 0 0 0 1 0 0 1 0 0 1 0 0 7 Four	BA 0 0 1 1 0 1 0 1 0 1 0 1 0 1 0 1 0 1 0 1 0 1 0 1 0 1 0 1 0 1 0 1 0	+/- 14 -13 -2 4 -6 -5 -3 17 16 -2 4 -2 4 -2 -2 -3 -2 -2 -3 -2 -2 -2 -2 -3 -2 -2 -2 -2 -2 -2 -2 -2 -2 -2	1 ^s 2 ⁿ	* FG% 3PT% FT% d FG% 3PT% FT% 3PT% FT%	11-21 4-6 6-7 12-22 0-1 3-6 23-43 4-7 9-13	52.4% 66.7% 85.7% 54.5% 0.0% 50% 53.5% 57.1% 69.2%
0klah 1 35 22 25 34 12 4 10 14 3 Tear Tota	noma - 89 Name Jalen Hill Tanner Groves CJ Noland Grant Sherfield Jacob Groves Milos Uzan Joe Bamisile Sam Godwin Bijan Cortes Otega Oweh m tis pest lead 5 (1 ^{ef} 4.2	F G G G 2) 6	Min 33:21 22:54 16:50 36:24 29:11 18:20 02:02 17:01 22:37 01:20 OU (2 nd 9:1	Cord: 6-1 FG M-A 2-5 4-5 0-1 4-12 3-6 1-2 0-1 5-7 4-4 0-0 23-43 6) Pc 6) Tu	3P M-A 1-1 0-0 2-4 1-2 0-0 0-0 0-0 0-0 0-0 0-0 0-0 0-0 0-0 0	FT M-A 2-3 2-3 0-0 2-3 0-0 0-0 0-0 0-0 1-2 2-2 0-0 9-13	Re 0R 0 0 0 0 0 0 1 2 0 0 1 1 1	DR 4 2 1 2 3 1 4 3 0 0 22	nds TOT 4 2 1 2 2 3 2 6 3 0 1 26	Fo PF 2 1 1 2 1 0 0 1 0 2 10 U	FD 3 2 0 1 3 0 0 2 3 0 0 1 4	TP 7 10 0 12 7 2 0 11 10 0 0 59 iod I	AS 1 1 1 1 1 1 0 0 2 0 12 T	TO 1 3 1 2 1 1 1 2 1 1 2 0 0 12	ST 0 0 1 2 0 1 0 1 0 4 0 8 nical	Caldw Bio Bis 0 0 0 0 0 0 0 0 0 0 1 0 0 1 0 0 2 Fou	BA 0 0 1 1 0 1 0 1 0 1 0 1 0 1 0 1 0 1 0 1 0 1 0 1 0 1 0 1 0 1 0 1 0	+/- 14 -13 -2 4 -6 -5 -3 17 16 -2 4 -2 4 -2 -2 -3 -2 -2 -3 -2 -2 -2 -2 -3 -2 -2 -2 -2 -2 -2 -2 -2 -2 -2	1 ^s 2 ⁿ	* FG% 3PT% FT% d FG% 3PT% FT% 3PT% FT%	11-21 4-6 6-7 12-22 0-1 3-6 23-43 4-7 9-13	52.4% 66.7% 85.7% 54.5% 0.0% 50% 53.5% 57.1% 69.2%
NO. 1 35 22 34 12 4 10 14 3 Tear Tota	Name Jalen Hill Tanner Groves CJ Noland Grant Sherfield Jacob Groves Milos Uzan Joe Bamisile Sam Godwin Bijan Cortes Otega Oweh m Is S	F G G G 2) 6	Min 33:21 22:54 16:50 36:24 29:11 18:20 02:02 17:01 22:37 01:20 01:20	Cord: 6-1 FG M-A 2-5 4-5 0-1 4-12 3-6 1-2 0-1 5-7 4-4 0-0 23-43 6) Pc 6) Tu	3P M-A 1-1 0-0 2-4 1-2 0-0 0-0 0-0 0-0 0-0 0-0 0-0 0-0 0-0 0	FT M-A 2-3 2-3 0-0 2-3 0-0 0-0 0-0 0-0 1-2 2-2 0-0 9-13	Re 0R 0 0 0 0 0 0 1 2 0 0 1 1 1	DR 4 2 1 2 3 1 4 3 0 0 22 OM	nds TOT 4 2 2 3 2 6 3 0 1 26 1 0	Fo PF 2 1 1 2 1 0 0 1 0 1 0 2 10 U 5	PD FD 3 2 0 1 3 0 0 2 3 0 0 2 3 0 1 4 Per	TP 7 10 0 12 7 2 0 11 10 0 0 59	AS 1 1 1 1 1 1 0 0 2 0 12 T T Dy Pe	TO 1 3 1 2 1 1 1 2 1 1 1 0 2 0 0 12 echr eriod 2nd	ST 0 0 1 2 0 1 0 1 0 4 0 8 nical	Caldw Blo BS 0 0 0 0 0 0 0 0 0 1 0 0 1 0 0 1 0 0 2 Four Four Four	BA 0 0 1 1 0 1 0 1 0 1 0 1 0 1 0 1 0 1 0 1 0 1 0 1 0 1 0 1 0 1 0 1 0	+/- 14 -13 -2 4 -6 -5 -3 17 16 -2 4 -2 4 -2 -2 -3 -2 -2 -3 -2 -2 -2 -2 -3 -2 -2 -2 -2 -2 -2 -2 -2 -2 -2	1 ^s 2 ⁿ	* FG% 3PT% FT% d FG% 3PT% FT% 3PT% FT%	11-21 4-6 6-7 12-22 0-1 3-6 23-43 4-7 9-13	52.4% 66.7% 85.7% 54.5% 0.0% 50% 53.5% 57.1% 69.2%
NO. 1 35 22 34 12 4 10 14 3 Tear Tota Bigg	noma - 89 Name Jalen Hill Tanner Groves CJ Noland Grant Sherfield Jacob Groves Milos Uzan Joe Bamisile Sam Godwin Bijan Cortes Otega Oweh m tis pest lead 5 (1 ^{ef} 4.2	F G G G 2) 6	Min 33:21 22:54 16:50 36:24 29:11 18:20 02:02 17:01 22:37 01:20 OU (2 nd 9:1	xord: 6-1 FG MA 2-5 4-5 0-1 4-12 3-6 1-2 0-1 5-7 4-4 0-0 23-43 0-0 23-43 0-0 23-43	3P M-A 1-1 0-0 2-4 1-2 0-0 0-0 0-0 0-0 0-0 0-0 0-0 0-0 0-0 0	FT M-A 2-3 2-3 0-0 2-3 0-0 0-0 0-0 1-2 2-2 0-0 9-13 9-13	Re OR 0 0 0 0 0 0 1 2 0 0 1 4	DR 4 2 1 2 2 3 1 4 3 0 0 22 OM 14	nds TOT 4 2 1 2 3 2 6 3 0 1 26 0 1 5 0 1 5 0 1 5 0 1 5 0 1 5 0 1 5 0 1 5 0 1 5 0 1 5 0 1 5 0 1 5 0 1 1 1 1 1 1 1 1 1 1 1 1 1	Fo PF 2 1 1 2 1 0 0 1 0 2 10 U 5 6	FD 3 2 0 1 3 0 0 2 3 0 0 1 4	TP 7 10 0 12 7 2 0 11 10 0 0 59	AS 1 1 1 1 1 1 0 0 2 0 12 T T Dy Pe	TO 1 3 1 2 1 1 1 2 0 0 12 rechr	ST 0 0 1 2 0 1 0 1 0 4 0 8 nical	Caldw Blo BS 0 0 0 0 0 0 0 0 0 0 0 0 0 0 0 0 1 0 0 1 0 0 7 0 0 7 0 0 7 0 0 7 0 0 7 0 0 0 0	BA 0 0 1 1 0 1 0 1 0 1 0 1 0 1 0 1 0 1 0 1 0 1 0 1 0 1 0 1 0 1 0 1 0	+/- 14 -13 -2 4 -6 -5 -3 17 16 -2 4 -2 4 -2 -2 -3 -2 -2 -3 -2 -2 -2 -2 -3 -2 -2 -2 -2 -2 -2 -2 -2 -2 -2	1 ^s 2 ⁿ	* FG% 3PT% FT% d FG% 3PT% FT% 3PT% FT%	11-21 4-6 6-7 12-22 0-1 3-6 23-43 4-7 9-13	52.4% 66.7% 85.7% 54.5% 0.0% 50% 53.5% 57.1% 69.2%
NO. 1 35 22 34 12 4 10 14 3 Tear Bigg Best	Name Name Jalen Hill Tanner Groves CJ Noland Grant Sherfield Jacob Groves Jacob Groves Jacob Groves Jacob Groves Jacob Groves Joe Barnisile Cottes Ottoga Oweh m Jacob Solorida Solorid	F G G G G 2) 6 (6) 10	Min 33:21 22:54 16:50 36:24 29:11 18:20 02:02 17:01 22:37 01:20 OU (2 nd 9:1	Cord: 6-1 FG M-A 2-5 4-5 0-1 4-12 3-6 1-2 0-1 5-7 4-4 0-0 23-43 0-0 23-43 6 6 7 Tu 6 6 8 Se	3P M-A 1-1 0-0 0-0 2-4 1-2 0-0 0-0 0-0 0-0 0-0 0-0 0-0 0-0 0-0 0	FT M-A 2-3 2-3 0-0 0-0 0-0 0-0 1-2 2-2 0-0 9-13 from ers	Re OR 0 0 0 0 0 0 1 2 0 0 1 4	DR 4 2 1 2 2 3 1 4 3 0 0 22 OM 14 26	nds TOT 4 2 1 2 2 6 3 0 1 26 1 5 36 30 1 5 36 30 1 26 30 1 26 30 1 26 30 1 26 30 1 26 30 1 26 30 1 26 1 1 1 26 1 26 1 26 1 1 1 1 1 1 1 1 1 1 1 1 1	Fo PF 2 1 1 2 1 0 0 1 0 2 10 10 5 5 6	PD FD 3 2 0 1 3 0 0 2 3 0 0 2 3 0 1 4 Per	TP 7 10 0 12 7 2 0 11 10 0 0 59 iod I 1 10 0 0 59	AS 1 1 1 1 1 1 0 0 2 0 12 T T Dy Pe	TO 1 3 1 2 1 1 1 2 1 1 1 0 2 0 0 12 echr eriod 2nd	ST 0 0 1 2 0 1 0 0 4 0 8 mical	Caldw Blo BS 0 0 0 0 0 0 0 0 0 1 0 0 1 0 0 1 0 0 2 Four Four Four	BA 0 0 1 1 0 1 0 1 0 1 0 1 0 1 0 1 0 1 0 1 0 1 0 1 0 1 0 1 0 1 0 1 0	+/- 14 -13 -2 4 -6 -5 -3 17 16 -2 4 -2 4 -2 -2 -3 -2 -2 -3 -2 -2 -2 -2 -3 -2 -2 -2 -2 -2 -2 -2 -2 -2 -2	1 ^s 2 ⁿ	* FG% 3PT% FT% d FG% 3PT% FT% 3PT% FT%	11-21 4-6 6-7 12-22 0-1 3-6 23-43 4-7 9-13	52.4% 66.7% 85.7% 54.5% 0.0% 50% 53.5% 57.1% 69.2%

Game Time: 6:30 PM Game Duration: 2:06 Attendance: 13,264 Ole Miss at Memphis NC44 2/03/22 FedExForum, M 2022-23 Men's Basket Rob R Offic Don Daily, Str Records 6-2 FG SPG SPA F1 2130 4.7 0-2 F1 3230 0-2 0-2 F2 2130 2.7 0-32 G 2103 2.7 0-33 G 3211 4.9 3.5 10/21 1-2 1.4 1.6 14:16 1.6 0.1 18:19 4.7 14:11 1.3 0-0 1.4 1.4 1.4 0.3311 4.7 0.2 0.2 1.4 < Ole Miss - 57 AS TO ST Blocks BS BA 0 2 2 1 0 0 0 0 2 0 1 0 0 0 0 0 2 0 1 0 0 0 0 0 0 0 0 0 0 0 0 0 1 0 0 0 0 1 0 0 0 1 0 0 0 1 0 0 0 1 0 0 0 1 0 0 0 1 0 1 0 0 0 1 1 0 0 0 1 1 0 1 0 1 0 1 0 1 0 1 0 1 1 1 0 1 1 1 1 1 1 0 1 1 1 1 1 1 < No. Name Myles Burns Jaemyn Brakefield I Robert Allen Amarea Abram Mathew Murrell TJ Catkwell TJ Catkwell TJ Catkwell SJ Josh Murrell The Akwuba SJ Josh Motela SJ Josh Motela TJ Allye Fagan Team FT Shooting By Period Rebounds Fouls on TP 0.0 0.0 70 FF 70 1 1 2 0 1 1 1 1 2 0 1 0 1 3 3 6 2 1 2 1 1 0 3 3 1 3 1 1 3 0 0 4 0 4 3 3 10 1 1 4 0 4 3 3 10 1 1 3 4 2 6 2 3 5 10 3 1 13 0 0 0 0 1 1 1 1 4 2 4 3 1 1 0 1 0 1 0 1 0 1 0 1 1 1 1 1 1 1 1 1 1 1 1< Rebounds Fouls Shootir 1st FG% 3PT% FT% 2nd FG% 3PT% FT% GM FG% 3PT% FT% M-A 2-2 0-0 2-2 0-0 1-2 2-3 3-4 0-0 0-0 0-0 0-0 8-33 2-11 4-6 13-30 3-9 6-7 21-63 5-20 10-13 24.2% 18.2% 66.7% 43.3% 33.3% 85.7% 33.3% 25.0% 76.9% -15 -6 -12 -6 -12 -1 3 8 0 39 16 14 57 12 16 5 5 Totals 21-63 5-20 10-13 19 20 7 -11 Technical Fouls::NON emphis - 68 Beauti 52 Min SA FI Relowers Found F 21:10 4-8 0-0 1-1 5 1 6 F 21:10 4-8 0-0 1-1 5 1 6 3 1 F 21:10 4-8 0-0 1-1 5 1 6 3 1 G 3:55 6-12 0-3 2-3 0 2 2 3 G 3:55 6-12 0-3 2-2 1 3 1 1 2 3 0 2 2 3 6 1 2 3 0 2 2 3 6 1 3 0 1 1 0 1 1 0 1 1 1 1 1 1 1 1 0 1 1 1 0 1 1 1 0 1 1 0 Shooting By Period 1^{aff} F0% 16-34 47.1% 3PT% 1-9 11.1% FT% 3-3 100% 2nd F0% 11-35 31.4% 3PT% 0-6 0.0% FT% 10-13 76.9% GM F0% 27-69 38.1% 3PT% 13-16 8.1% FT% 13-16 8.13% T As TO ST Biocks Biocks Bis 1 0 1 1 0 1 3 17 7 4 0 1 1 3 17 7 4 0 4 0 1 5 14 2 0 1 0 0 0 0 4 0 0 0 0 0 0 0 0 0 4 0 TP AS TO ST NO. Name 4 Chandler Lawson 12 DeAndre Williams 12 DeAndre Williams 2 Alex Lomax 3 Kendric Davis 25 Jayden Hardaway 1 Keonte Kennedy 23 Malcolm Dandridge 5 Kaodirichi Akobundu-Ehlogu 11 Johnathan Lawson 0 Elijah McCadden Team Team Totals 3 3 6 0 1 27-69 1-15 13-16 20 22 42 14 16 68 15 11 7 7 5 11 Technical Fouls: NON

GAME 8 • at MEMPHIS (L, 68-57)

	OLE	MEM							
[Points from	OLE	MEM	Period	by Pe	riod S	Scoring
	0 (1 st 20:00)	22 (1 st 7:41)	Turnovers	14	12		1st	2nd	TOT
Best Scoring Run	6(1st 5:12)	9(1st7:41)	Paint	30	46				
Lead Changes	(5	Second Chance	18	9	OLE	22	35	57
Times Tied		1	Fast Breaks	15	10	MEM	36	32	68
Time with Lead	00:00	38:06	Bench	28	10	MEM	30	32	68

GAME 9 • vs. VALPARAISO • DEC. 10

1 **BOX SCORES**

M	CAA				12/10/3	C 22 The Sa	Va ndy a	l Bask Ipara Ind Joh	n Blac	at C k Pan	Die I	Mis: at Ok	S e Miss,	Oxfo							Game Du Attend	me: 2:00 PM aration: 1:43 lance: 5,517
Valn	araiso - 61		Re	cord: 4-	7											Officia	is: Ba	irt Len	ox, Vla	dimir Voya	rd-Tadal, I	Brian Dorsey
Tuip			1	FG	3P	FT	Be	boun	Ids	Fou	ıls					Blog	sks			Shootir	na By Pe	eriod
NO	. Name		Min	M-A	M-A	M-A					FD	TP	AS	то	ST	BS	BA	+/-	1 st	FG%	10-27	37.0%
13	Maximus Nel	son F	04:56	0-0	0-0	0-0	0	0	0	0	0	0	0	0	0	0	0	-9		3PT%	3-6	50.0%
23	Ben Krikke	F	37:53	5-15	0-2	6-7	1	2	3	0	4	16	1	2	0	1	0	-36		FT%	7-9	77.8%
2	Preston Rued	linger G	12:15	0-3	0-1	0-0	0	3	3	1	0	0	1	1	0	0	0	-19	2nd	FG%	12-30	40.0%
14	Quinton Gree	n G	10:31	0-3	0-1	0-0	0	2	2	3	0	0	0	2	0	0	0	-16	-	3PT%	2-7	28.6%
35	Kobe King	G	34:24	8-18	2-4	2-2	1	4	5	0	3	20	0	3	0	1	1	-22		FT%	5-7	71.4%
5	Nick Edwards	5	25:37	4-9	2-3	4-7	1	2	3	2	5	14	1	6	1	0	1	-30	GN	IFG%	22-57	38.6%
12	Ibra Bayu		23:50	2-4	0-0	0-0	3	10	13	3	0	4	1	4	1	0	0	-19		3PT%	5-13	38.5%
3	Connor Barre	tt	12:54	2-3	1-2	0-0	0	0	0	1	0	5	1	0	0	0	0	1		FT%	12-16	75.0%
33	Jerome Palm		15:43	1-1	0-0	0-0	0	1	1	2	0	2	0	0	0	0	0	-18	_	Dead I	Ball Rebo	ounds: 1, 0
4	Darius DeAve	eiro	21:57	0-1	0-0	0-0	0	0	0	1	1	0	7	3	0	0	0	-17				
Теа	m						3	2	5			0		0								
Tota	als			22-57	5-13	12-16	9	26	35	13	13	61	12	21	2	2	2	-37				
											٦	lech	inica	l Fou	uls:(Greer	n 1 st 1	6:12				
Olel	Aiss - 98		Re	cord: 7- FG	2 3P		-			_		_	-		_	line and		_	-			
	. Name		Min			FT		bour		FOI		TΡ	AS	то	ST	Blo		+/-		FG%	22-39	
00	Jayveous Mc	Kinnis F		M-A 1-2	M-A 0-0	M-A 0-0	0R 1	DR 3	тот 4	2	FD	2	2	0	3	BS 1	BA	25	154	3PT%	22-39	56.4% 12.5%
3		runnis P		5-7	0-0	2-2	2	6	8	2	2	2	2	0	3	0	0	25		SP1%	1-8	12.5%
	Myles Burns Jaemyn Brak			5-7	1-3	0-0	2	3	3	0	2	11	0	0	1	0	0	21		FI%		55.9%
4	Amaree Abra			5-8 1-7	0-1	0-0	0	2	2	3	2	2	4	2	1	0	1	25	2"	3PT%	19-34 3-5	55.9% 60.0%
11	Matthew Mur			6-11	1-3	4-4	0	1	2	0	2	17	3	2	3	0	1	25		SP1%	3-5 4-6	66.7%
24	Daeshun Buff		10:19	6-7	0-1	2-2	0	0	0	2	1	14	1	0	0	0	0	10		FT%	4-0	56.2%
24	T.I Caldwell		16:23	1-5	1-2	0-0	0	0	0	3	0	3	0	0	0	0	0	15	GN	3PT%	41-73	30.8%
10	Theo Akwuba		14:35	1-2	0-0	0-0	1	2	3	1	0	2	1	0	0	1	0	3		5P1%	4-13	75.0%
21	Bobert Allen		14:17	4-4	0-0	3-6	0	4	4	0	5	11	1	0	0	0	0	12	L			73.078 punds: 0. 0
5	James White		14:53	4-9	0-1	0-0	3	4	7	1	0	8	3	1	0	0	0	7		Dead	ball neod	bunds: 0, 0
33	Josh Mballa		10:07	2-3	0-0	0-0	2	3	5	0	0	4	2	1	3	0	0	9				
14	Tye Fagan		18:40	4-6	1-2	1-2	1	1	2	0	1	10	0	0	2	0	0	11				
12			07:17	1-2	0-0	0-0	0	0	0	0	0	2	1	1	0	ō	0	0				
Tea							0	0	0	-	-	0	<u> </u>	0	-		-	, ÷				
Tota				41-73	4-13	12-16	10	29	39	13	12	98	19	5	14	2	2	37				
									50							Foul	_	÷.				
		VU	ОМ	,													_					
Big	gest lead	0 (1 st 20:00)	-			s from		0	36		Per	-	by P				g					
Bes																						
	t Scoring Run	/		- /	Turno Paint	vers		26		_		-	1st	2n	a	TOT	-					
	t Scoring Run		11(1 st 6	:44)	Paint	vers	nce	-	36 64		v	-	1 st 30	2n 31	-	61						
Lea		8(2 nd 7:00)	11(1 st 6	:44)	Paint Secor		nce	26	64		v	U			1							

NC	ZAA.				12/14/2	(22 The S	andy		F at hn Bla	Ole	Mis	at Ok	e Miss	, Oxfo	rd, M	S		Officiale	- Dat Aria		Game Du Attend	me: 6:30 PN ration: 2:0 lance: 5,21 Wesley For
UCF -	70		Po	cord: 8-	2													/menuna			a nonce,	rearcy i on
UCF -	- 12		ne	FG	2 3P	FT	D.	bou	ndo	Fo	uls	r –				Pla	cks		c	hootir	na By Pe	vried
NO	Name		Min	M-A	M-A	M-A			TOT		FD	TP	AS	то	ST	BS	RA	+/-	1 st Fi		15-29	51.7%
2	Michael Durr	F	28.44	4-7	0-0	0-0	4	3	7	5	0	8	3	1	1	1	3	19		PT%	2-6	33.3%
-	Taylor Hendricks	F	34:35	5-11	1-3	6-6	4	3	7	1	4	17	1	1	0	3	1	24		T%	4-6	66.7%
3	Darius Johnson	G	36:28	4-17	2-7	0-1	1	3	4	2	5	10	3	2	2	0	2	7	2 nd FI		12-34	35.3%
12	Ithiel Horton	G	25:48	4-9	1-3	2-2	1	2	3	2	1	11	1	0	1	0	1	7		DT%	5-12	41.7%
	C.J. Kelly	G	34:45	8-10	3-4	1-1	2	7	9	3	3	20	3	1	3	0	0	15		T%	7-8	41.7%
1	Javhlon Young	ŭ	11:28	0-2	0-0	0-0	0	1	1	2	0	0	1	1	1	0	0	15	GM F		27-63	42.9%
4	Brandon Suggs		11:44	1-3	0-0	2-2	0	2	2	3	1	4	1	3	0	0	2	-13		DT%	7-18	38.9%
0	Lahat Thioune		11:16	1-3	0-0	0-0	3	0	3	0	0	2	1	0	0	0	0	-8		T%	11-14	78.6%
31	Thierno Svlla		05:12	0-1	0-1	0-2	0	0	0	0	1	0	0	1	0	0	0	-11				unds: 2. 0
Tear				• •	1 * *		2	1	3	÷	-	0	÷	1	÷	÷	-			Deau	San Neur	101105.2,0
Tota				27-63	7-18	11-14	17	22	39	19	15	72	14	. 11	8	4	9	11				
1018	115			27-03	7-10	11-14	17	22	39	10	10	12	_		-	· ·	-					
													т	echr	lical	Fou	Is::N	ONE				
Ole N	liss - 61		Re	cord: 7-																		
				FG	3P	FT		bour		Fou		ΤР	AS	то	ST	Blo		+/-			ng By Pe	
NO.	Name		Min	M-A	M-A	M-A	OR	DR	тот		FD		~~		•••	BS	BA		1 st F	G%	10-24	41.7%
00	Jayveous McKinnis	F	06:52	0-1	0-0	0-0	1	0	1	0	0	0	0	0	0	0	1	-22		PT%	4-8	50.0%
3	Myles Burns	F	22:09	1-9	0-3	1-4	1	3	4	1	3	3	0	0	2	1	2	-13	F	Т%	2-7	28.6%
4	Jaemyn Brakefield	F	08:23	0-1	0-1	0-0	0	0	0	0	3	0	0	1	1	0	0	-12	2nd Fi	G%	13-28	46.4%
11	Matthew Murrell	G	38:33	7-13	4-8	3-3	2	2	4	1	5	21	3	4	2	1	1	-7	38	РТ%	2-10	20.0%
24	Daeshun Ruffin	G	17:53	1-5	0-1	0-2	0	1	1	1	1	2	6	2	0	0	0	-13	F	T%	7-10	70%
1	Amaree Abram		22:07	2-5	1-3	0-0	0	2	2	2	0	5	3	2	0	1	0	2	GM F	G%	23-52	44.2%
21	Robert Allen		03:21	0-0	0-0	0-0	0	0	0	1	0	0	0	0	0	0	0	-8	38	PT%	6-18	33.3%
5	James White		04:16	0-2	0-0	0-0	0	0	0	0	0	0	0	0	0	0	0	-5	F	Т%	9-17	52.9%
14	Tye Fagan		03:30	0-1	0-1	0-0	0	0	0	0	1	0	0	0	0	0	0	-3	1	Dead I	Ball Rebo	unds: 3, 0
33	Josh Mballa		29:43	7-9	1-1	3-5	3	4	7	3	3	18	0	2	0	1	0	5				
2	TJ Caldwell		11:32	0-1	0-0	0-0	0	0	0	3	0	0	1	2	0	0	0	6				
10	Theo Akwuba		10:41	1-1	0-0	0-0	1	1	2	1	0	2	0	0	0	0	0	-3				
12	Malique Ewin		21:00	4-4	0-0	2-3	2	3	5	2	2	10	1	1	0	5	0	18				
Tear	n						2	4	6			0		1								
Tota	lls			23-52	6-18	9-17	12	20	32	15	18	61	14	15	5	9	4	-11				
													Te	echr	ical	Fou	Is::N	ONE				
	UCF		OM																			
Dies		_			Points			UCI			Pe	riod	by F	Perio	d Se	corir	g					
	gest lead 22 (1st 5	:44)	0 (1 st 20	0:00)	Turno	vers		18	1	0			1st	2r	nd	TO	Ť					
Best	t Scoring Run 21(1st 12	:54)	11(1 st 0	:05)	Paint			28	3	0							+					
	d Changes	0			Secon	d Cha	nce	20	1	2	ΙU	CF	36	3	б	72						
Lead																						
	es Tied	0			Fast E	reaks		6	1	0		м	26	3	-	61	+					

GAME 10 • vs. UCF • DEC. 14

GAME 11 • vs. TEMPLE • DEC. 17

NC	ZAA				12/17/	C 22 The Sa	T ndy a	em	iketbal ple a chn Blac -23 Mer	t O	e M	iss at Ok		, Oxfor	rd, MS		ficial	s: Anti	iony Jordan, J	Game D Atten	ime: 4:00 P uration: 2:0 dance: 6,15
Temp	le - 55		Ree	cord: 6-	6																
				FG	3P	FT			inds	Fo		ΤР	۵S	то	ST	Blo		+/-		ting By P	eriod
	Name		Min	M-A	M-A	M-A			TOT	PF	FD		-	-	- · ·	BS	BA		1 st FG%	10-28	35.7%
15	Kur Jongkuch	F	20:23	2-2	0-0	0-0	1	3	4	2	1	4	0	2	1	1	0	-3	3PT9		21.4%
24	Zach Hicks	F	33:34	2-8	2-7	0-1	0	7	7	1	1	6	0	0	1	0	1	3	FT%	4-6	66.7%
0	Khalif Battle	G	40:00	4-17	2-7	5-5	0	5	5	3	6	15	1	2	2	0	3	-8	2nd FG%	7-29	24.1%
1	Damian Dunn	G	27:35	5-13	0-2	6-7	0	4	4	4	7	16	2	3	0	0	1	-11	3PT9	6 2-10	20.0%
3	Hysier Miller	G	33:12	2-10	1-5	2-2	2	2	4	2	2	7	5	1	2	0	2	-14	FT%	12-13	92.3%
21	Emmanuel Okpomo		09:35	0-0	0-0	0-0	0	0	0	2	0	0	0	0	0	0	0	0	GM FG%	17-57	29.8%
2	Jahlil White		20:40	1-6	0-3	2-2	2	0	2	3	2	4	2	0	0	0	0	-1	3PT9	6 5-24	20.8%
11	Nick Jourdain		15:01	1-1	0-0	1-2	0	3	3	3	1	3	0	0	0	1	0	-6	FT%	16-19	84.2%
Tear	n						4	1	5			0		1					Dea	d Ball Reb	ounds: 2, 0
Tota	ls			17-57	5-24	16-19	9	25	34	20	20	55	10	9	6	2	7	-8			
Die N	liss - 63		Re	cord: 8-	3 3P	FT	Pr	hou	inds	Fo	uls						cks	ONE	Shor	ting By P	eriod
NO.	Name		Min	M-A	M·A	M-A			тот		FD	TP	AS	то	ST	BS	BA	+/-	1 st FG%	7-26	26.9%
00	Jayveous McKinnis	F	21:10	3-3	0-0	1-3	3	3	6	4	2	7	0	0	1	3	0	-1	3PT9	2-13	15.4%
3	Myles Burns	F	21:31	2-3	0-1	0-1	4	8	12	4	1	4	1	1	1	0	0	13	FT%	8-13	61.5%
33	Josh Mballa	F	16:19	1-4	0-0	0-0	1	0	1	0	0	2	0	3	1	1	0	1	and FG%	14-29	48.3%
1	Amaree Abram	G	14:48	1-4	0-2	0-0	0	0	0	4	0	2	1	1	0	0	0	5	3PT9		22.2%
11	Matthew Murrell	G	40:00	7-20	1-9	6-6	1	6	7	2	5	21	1	1	0	0	0	8	FT%	9-12	75%
5	James White		03:14	0-1	0-1	0-2	0	2	2	0	1	0	0	0	0	Ō	0	-6	GM EG%	21-55	38.2%
24	Daeshun Ruffin		25:40	5-10	2-4	5-6	0	3	3	2	4	17	4	ō	1	ō	1	4	3PT9		18.2%
4	Jaemvn Brakefield		19:25	0-5	0-3	1-2	1	3	4	1	3	1	0	1	1	0	0	4	FT%	17-25	68.0%
21	Robert Allen		04:26	0-0	0-0	0-0	0	0	0	0	0	0	0	1	1	0	0	1	Des	d Ball Reb	ounds:3.0
2	TJ Caldwell		19:03	2-4	1-2	4-5	1	1	2	2	3	9	1	1	0	0	0	3	000		
12	Malique Ewin		04:28	0-1	0-0	0-0	0	2	2	0	0	0	1	1	0	ō	1	1			
							17		-	1.		1 °	· ·	1 .		1 .					
10	Theo Akwuba		09:56	0-0	0-0	0-0	1	2	3	1	1	0	1	1	0	3	0	7			

Official Basketball Box Score - Final Temple at Ole Miss	Game Time: Game Durati Attendanc
7/22 The Sandy and John Black Pavilion at Ole Miss, Oxford, MS	Attendanto
2022-23 Men's Basketbal	
	Officials: Anthony Jordan, Jason Baker, Owe

Game Duration: 2:05	
Attendance: 6,154	NCAA
an, Jason Baker, Owen Shortt	
	North Ala.
basting Du Design	

21-55 4-22 17-25 14 32 46 20 20 63 10 11 6 7 2 8

	TEMP	OM	Points from	TEMP	0.11				
Biggest lead	0.4810.44	8 (2 nd 3:43)			-	Period b	y Pe	riod S	coring
	- (-)	- 1/	Turnovers	18	3		1st	2nd	TOT
Best Scoring Run	6(1 st 13:49)	8(2 nd 6:12)	Paint	18	32	TEMP	07	28	
Lead Changes	(6	Second Chance	10	12	TEMP	27	28	55
Times Tied	,	4	Fast Breaks	0	1	ОМ	24	39	63
Time with Lead	22:40	15:08	Bench	7	27	OW	24	39	63

GAME 12 • vs. NORTH ALABAMA • DEC. 20

Game Time: 2:00 PM

											ore - F									ration: 2
								orth A												ance: 5.
N	7AA)				12/20/22	2 The Sar	ndy a	nd John 2022-23				Miss,	Oxfore	d, Mis:	s.					
	8							2022-2	mens	Baske	(Dali				Of	ficials	Daua	Shows, Chuck	lones Lan	don Brar
lorth	Ala 66		Re	cord: 7-	5										0.	neiura.	Doog	onowa, onoci c	onea, cun	oon bra
			1	FG	3P	FT	Re	bound	ls F	ouls					Blo	ocks		Shooti	ng By Pe	eriod
NO.	Name		Min	M-A	M-A	M-A	OR	DR T	DT P	F FD	TP	AS	то	ST	BS	BA	+/-	1 st FG%	12-33	36.4
25	Daniel Braste	r F	00:22	0-0	0-0	0-0	0	0) 1	0	0	0	0	0	0	0	0	3PT%	6-14	42.9
33	Damian Forre	st F	28:30	0-3	0-0	1-2	1	3	4 2	2 1	1	0	0	0	2	0	-2	FT%	4-7	57.1
0	Will Soucie	G	06:34	0-3	0-0	0-0	0	0	0 3	8 0	0	0	1	0	0	2	-7	2nd FG%	13-26	50.0
2	Daniel Ortiz	G		7-15	6-11	2-3	1		3 1		22	1	4	2	0	1	-1	3PT%	3-8	37.5
3	KJ Johnson	G		5-10	1-2	0-0	0	6	3 3		11	5	1	1	0	0	-1	FT%	3-5	60
34	Dallas Howell		23:06	0.4	0-3	0-0	0		1 2		0	0	2	2	0	0	-2	GM EG%	25-59	42.4
1	Detalian Brow	'n	11:09	0-4	0-2	2-2	0	2	2 1		2	0	2	0	0	2	-2	3PT%	9-22	40.9
4	Bryson Dawk		17:30	2-4	1-1	0-2	2		4 2	3	5	0	1	1	1	1	5	FT%	7-12	58.3
5	Jacari Lane		24:09	9-12	0-1	1-1	1		3 1		19	5	3	2	0	1	1		Ball Rebo	
22	Eoin Nelson		09:29	1-1	0-0	1-2	1		1 1		3	0	0	0	1	0	3	Dead	ball neod	Junds: .
23	Deraie Adbao	ei	18:33	0-1	0-0	0-0	0		1 0		0	1	0	0	0	1	3			
11	Aidan Kuhl	31	07:37	1-2	1-2	0-0	0		1 1		3	0	0	0	0	0	8			
Tear			01.01	1-2	1-2	0.0	2		7	0	0	0	1	0	0	0	0			
rear				25-59	9-22	7-12	8			8 16	66	10	15	•	4	8	1			
												12	10	8	4					
Tota	ls			20 00	VLL		0	25 0	5 1	5 16			_							
	-						0	20 0	5 [1	5 16		Т	echn	ical	Foul	Is::N				
	lls liss - 65		Re	cord: 8-	-4	II						Т	echn	ical		Is::N				
Die N	liss - 65			cord: 8- FG	4 3P	FT	Re	boun	ds F	ouls	TP	T AS		ical ST	Blo	ls::No			ng By Pe	
Die N	liss - 65 Name		Min	Cord: 8- FG M-A	-4 ЗР м-а	FT M-A	Re	boun DR 1	ds F ot P	ouls	ТР	AS	то	ST	Blo BS	CKS BA	=/+	1 st FG%	14-36	38.9
Die N NO.	liss - 65 Name Jayveous Mc		Min 21:38	FG M-A 2-2	-4 3P M-A 0-0	FT M-A 1-2	Re or	boun DR 1 2	dis F ot P 2 3	Fouls	TP 5	AS 0	TO	ST	Blo BS 2	cks BA 0	+/+ -8	1 st FG% 3PT%	14-36 5-14	38.9 35.7
NO. 00 3	liss - 65 Name Jayveous McI Myles Burns	F	Min 21:38 32:51	Cord: 8- FG M-A 2-2 5-11	-4 3P M-A 0-0 0-2	FT M-A 1-2 1-2	Re OR 0 6	boun DR 1 2 7	ds F ot P 2 3	Fouls F FD 3 3 3 2	TP 5 11	AS 0	TO 2 3	ST 0 3	Blo BS 2 2	cks BA 0 0	+/- -8 1	1 st FG% 3PT% FT%	14-36 5-14 3-6	38.9 35.7 50
NO. 00 3 4	liss - 65 Name Jayveous McI Myles Burns Jaemyn Brake	F efield F	Min 21:38 32:51 16:31	Cord: 8- FG M-A 2-2 5-11 3-8	4 3P M-A 0-0 0-2 1-3	FT M-A 1-2 1-2 2-2	Re 0R 0 6 2	boun DR 1 2 7 5	ds F ot P 2 3 13 3	F FD 3 3 3 2) 3	TP 5 11 9	AS 0 1	TO 2 3 0	ST 0 3 0	Blo BS 2 2 1	cks BA 0 0 0	+/- -8 1 -11	1 st FG% 3PT%	14-36 5-14	38.9 35.7 50
NO. 00 3 4 1	liss - 65 Name Jayveous McI Myles Burns Jaemyn Brake Amaree Abrar	F efield F m G	Min 21:38 32:51 16:31 10:03	Cord: 8- FG M-A 2-2 5-11 3-8 2-6	-4 M-A 0-0 0-2 1-3 1-3	FT M-A 1-2 1-2 2-2 0-0	Re oR 0 6 2 0	boun DR 1 2 7 5 2	ds F ot P 2 3 13 3 7 0 2 4	F FD 3 3 3 2 3 3 4 0	TP 5 11 9 5	AS 0 1 1	TO 2 3 0 2	ST 0 3 0 0	Blo BS 2 2 1 0	cks BA 0 0 1	+/- -8 1 -11 0	1 st FG% 3PT% FT% 2 nd FG% 3PT%	14-36 5-14 3-6 10-25 0-3	38.9 35.7 50 40.0
NO. 00 3 4 1	liss - 65 Name Jayveous McI Myles Burns Jaemyn Brake Amaree Abrar Matthew Murr	F efield F m G	Min 21:38 32:51 16:31 10:03 35:49	cord: 8- FG M-A 2-2 5-11 3-8 2-6 4-10	4 3P M-A 0-0 0-2 1-3 1-3 1-4	FT M-A 1-2 1-2 2-2 0-0 7-9	Re 0R 0 6 2 0 0	boun DR 1 2 7 5 2 3	ds F ot P 2 3 13 3 7 0 2 4 3 3	Fouls FFD 3 3 3 2 3 2 3 3 4 0 1 7	TP 5 11 9 5 16	AS 0 1 1 1 1	TO 2 3 0 2 2	ST 0 3 0 3	Blo BS 2 2 1 0 0	cks BA 0 0 0 1 0	+/- -8 1 -11 0 2	1 st FG% 3PT% FT% 2 nd FG% 3PT% FT%	14-36 5-14 3-6 10-25	38.9 35.7 50 40.0
NO. 00 3 4 11 21	liss - 65 Name Jayveous McI Myles Burns Jaemyn Brake Amaree Abrar Matthew Murr Robert Allen	F efield F m G rell G	Min 21:38 32:51 16:31 10:03 35:49 15:35	cord: 8- FG M-A 2-2 5-11 3-8 2-6 4-10 0-0	4 3P M-A 0-0 0-2 1-3 1-3 1-4 0-0	FT M-A 1-2 1-2 2-2 0-0 7-9 0-0	Re 0R 0 2 0 0 0 0	boun 2 7 5 2 3 1	ds F ot P 2 3 3 3 7 0 2 4 3 7	Fouls F FD 3 3 3 2 0 3 4 0 1 7 0 0	TP 5 11 9 5 16 0	AS 0 1 1 1 1 0	TO 2 3 0 2 2 0	ST 0 3 0 3 0 3 0	Blo BS 2 2 1 0 0 1	cks BA 0 0 1 0 0	+/- -8 1 -11 0 2 -1	1 st FG% 3PT% FT% 2 nd FG% 3PT% FT% GM FG%	14-36 5-14 3-6 10-25 0-3	38.9 35.7 50 40.0 69.2
NO. 00 3 4 11 21 24	liss - 65 Name Jayveous Mci Myles Burns Jaemyn Brakk Amaree Abrar Matthew Murr Robert Allen Daeshun Ruff	F efield F m G rell G	Min 21:38 32:51 16:31 10:03 35:49 15:35 26:07	Cord: 8- FG M-A 2-2 5-11 3-8 2-6 4-10 0-0 5-13	4 3P M-A 0-0 0-2 1-3 1-3 1-4 0-0 2-4	FT M-A 1-2 2-2 0-0 7-9 0-0 0-0 0-0	Re 0R 0 6 2 0 0 0 0 1	boun <u>DR 1</u> 2 7 5 2 3 1 1	ds F ot P 2 3 13 3 7 0 2 4 3 7 1 0 2 2	Fouls FFD 3 3 3 2 3 2 3 2 3 2 3 2 3 3 4 0 1 7 0 0 2 1	TP 5 11 9 5 16 0 12	AS 0 1 1 1 1 3	TO 2 3 0 2 2 0 3	ST 0 3 0 3 0 3 0 1	Blo BS 2 2 1 0 0 1 0	cks BA 0 0 0 1 0 0 0 0 0	+/- -8 1 -11 0 2 -1 5	1 st FG% 3PT% FT% 2 nd FG% 3PT% FT% GM FG% 3PT%	14-36 5-14 3-6 10-25 0-3 9-13 24-61 5-17	38.9 35.7 50 40.0 69.2 39.3 29.4
NO. 00 3 4 11 21 24 33	liss - 65 Name Jayveous Mci Myles Burns Jaemyn Brakk Amaree Abrar Matthew Murr Robert Allen Daeshun Ruff Josh Mballa	F efield F m G rell G	Min 21:38 32:51 16:31 10:03 35:49 15:35 26:07 07:07	Cord: 8- FG M-A 2-2 5-11 3-8 2-6 4-10 0-0 5-13 1-3	4 3P M-A 0-0 0-2 1-3 1-3 1-3 1-4 0-0 2-4 0-0	FT M-A 1-2 2-2 0-0 7-9 0-0 0-0 1-4	Re 08 0 6 2 0 0 0 1 2	boun <u>DR 1</u> 2 7 5 2 3 1 1 0	dis F ot P 2 3 3 3 1 0 2 4 3 3 1 0 2 4 2 4 3 3 1 0 2 4 2 4 2 4 3 1 1 0 2 4 2 4 2 4 3 1 1 0 2 4 2 4 2 4 3 1 1 0 1 0 1 0 1 0 1 0 1 0 1 0 1 0 1 0 1	Fouls F FD 3 3 3 2 3 3 4 0 1 7 0 0 2 1 1 1	TP 5 11 9 5 16 0 12 3	AS 0 1 1 1 1 0 3 1	TO 2 3 0 2 2 0 3 1	ST 0 3 0 3 0 3 0 1 0	Blo BS 2 2 1 0 0 1 0 0 0	cks BA 0 0 0 1 0 0 0 0 0 1 0 0 0 1	+/- -8 1 -11 0 2 -1 5 1	1 st FG% 3PT% FT% 2 nd FG% 3PT% FT% GM FG%	14-36 5-14 3-6 10-25 0-3 9-13 24-61	38.9 35.7 50 40.0 69.2 39.3 29.4
NO. 00 3 4 1 11 21 24 33 2	Name Jayveous Mci Myles Burns Jaemyn Brakk Amaree Abrar Matthew Murr Robert Allen Daeshun Ruff Josh Mballa TJ Caldwell	F efield F m G rell G	Min 21:38 32:51 16:31 10:03 35:49 15:35 26:07 07:07 07:57	Cord: 8- FG M-A 2-2 5-11 3-8 2-6 4-10 0-0 5-13 1-3 0-1	4 3P M-A 0-0 0-2 1-3 1-3 1-4 0-0 2-4 0-0 0-1	FT M-A 1-2 2-2 0-0 7-9 0-0 0-0 0-0 1-4 0-0	Re OR 0 6 2 0 0 0 1 2 0 0 1 2 0	boun 2 7 5 2 3 1 1 0 2	dis F ot P 2 3 3 3 7 0 2 4 3 7 1 0 2 4 3 7 1 0 2 4 2 2 2 0	Fouls FFD 3 3 2 3 3 2 3 2 3 2 3 4 0 3 4 0 1 7 0 0 2 1 1 1 0 1	TP 5 11 9 5 16 0 12 3 0	AS 0 1 1 1 1 0 3 1 1	TO 2 3 0 2 2 0 3 1 1	ST 0 3 0 3 0 3 0 1 0 0	Blo BS 2 2 1 0 0 1 0 0 0 0 0	cks BA 0 0 0 1 0 0 0 0 1 0 0 1 0	+/- -8 1 -11 0 2 -1 5 1 -8	1 st FG% 3PT% FT% 2 nd FG% 3PT% FT% 3PT% FT%	14-36 5-14 3-6 10-25 0-3 9-13 24-61 5-17	38.9 35.7 50 40.0 69.2 39.3 29.4 63.2
NO. 00 3 4 1 11 21 24 33 2 14	liss - 65 Name Jayveous McI Myles Burns Jaemyn Brake Amaree Abran Matthew Murr Robert Allen Daeshun Ruff Josh Mballa TJ Caldwell Ty Caldwell	F efield F m G rell G	Min 21:38 32:51 16:31 10:03 35:49 15:35 26:07 07:07 07:57 01:46	Cord: 8- FG M-A 2-2 5-11 3-8 2-6 4-10 0-0 5-13 1-3 0-1 0-0	4 3P M-A 0-0 0-2 1-3 1-3 1-4 0-0 2-4 0-0 0-1 0-0	FT M-A 1-2 2-2 0-0 7-9 0-0 0-0 1-4 0-0 0-0	Re OR 0 6 2 0 0 0 1 2 0 0 0 1 2 0 0 0 1 2 0 0 0 0 0 0 0 0 0 0 0 0 0	DR 1 2 7 5 2 3 1 1 0 2 0	ds F 2 3 13 3 7 0 2 4 3 3 1 0 2 4 2 4 2 4 2 4 2 4 0 0 0 0	Fouls F FD 3 3 3 2 3 3 4 0 1 7 0 0 2 1 1 1 0 1 0 0	TP 5 11 9 5 16 0 12 3 0 0	AS 0 1 1 1 1 1 0 3 1 1 1 0	TO 2 3 0 2 2 0 3 1 1 0	ST 0 3 0 0 3 0 0 3 0 1 0 0 1 0 0 0	Blo BS 2 2 1 0 0 1 0 0 1 0 0 0 0 0 0	cks BA 0 0 0 1 0 0 0 1 0 0 0 1 0 0 0	+/- -8 1 -11 0 2 -1 5 1 -8 0	1 st FG% 3PT% FT% 2 nd FG% 3PT% FT% 3PT% FT%	14-36 5-14 3-6 10-25 0-3 9-13 24-61 5-17 12-19	38.9 35.7 50 40.0 69.2 39.3 29.4 63.2
NO. 00 3 4 1 11 21 24 33 2	Name Jayveous McI Myles Burns Jaemyn Brakk Amaree Abrar Matthew Murr Robert Allen Daeshun Ruff Josh Mballa TJ Caldwell Tye Fagan James White	F efield F n G ell G	Min 21:38 32:51 16:31 10:03 35:49 15:35 26:07 07:07 07:57	Cord: 8- FG M-A 2-2 5-11 3-8 2-6 4-10 0-0 5-13 1-3 0-1	4 3P M-A 0-0 0-2 1-3 1-3 1-4 0-0 2-4 0-0 0-1	FT M-A 1-2 2-2 0-0 7-9 0-0 0-0 0-0 1-4 0-0	Re OR 0 6 2 0 0 0 1 2 0 0 1 2 0	boun 2 7 5 2 3 1 1 0 2 0 1	ds F P 2 : 13 : 13 : 1 : 2 : 2 : 2 : 2 : 0 : 0 : 1 : 0 : 0 : 0 : 0 : 0 : 0 : 0 : 0	Fouls F FD 3 3 4 0 1 7 0 0 2 1 1 1 1 1 0 1 0 0 0 0 0 0 0 0	TP 5 11 9 5 16 0 12 3 0 0 2	AS 0 1 1 1 1 1 0 3 1 1 1 0 2	TO 2 3 0 2 2 0 3 1 1	ST 0 3 0 3 0 3 0 1 0 0	Blo BS 2 2 1 0 0 1 0 0 0 0 0	cks BA 0 0 0 1 0 0 0 0 1 0 0 1 0	+/- 	1 st FG% 3PT% FT% 2 nd FG% 3PT% FT% 3PT% FT%	14-36 5-14 3-6 10-25 0-3 9-13 24-61 5-17 12-19	38.9 35.7 50 40.0 69.2 39.3 29.4 63.2
NO. 00 3 4 1 11 21 24 33 2 14 5 10	Name Jayveous McI Myles Burns Jaemyn Brakk Amaree Abrar Matthew Murr Robert Allen Daeshun Ruff Josh Mballa TJ Caldwell Tye Fagan James White Theo Akwuba	F efield F n G ell G	Min 21:38 32:51 16:31 10:03 35:49 15:35 26:07 07:07 07:57 01:46 06:18 14:27	Cord: 8- FG M-A 2-2 5-11 3-8 2-6 4-10 0-0 5-13 1-3 0-1 0-0 1-3 1-4	4 3P M-A 0-0 0-2 1-3 1-3 1-3 1-4 0-0 2-4 0-0 0-1 0-0 0-0 0-0 0-0 0-0 0-0	FT M-A 1-2 2-2 0-0 7-9 0-0 0-0 1-4 0-0 0-0	Re OR 0 6 2 0 0 0 1 2 0 0 0 1 2 0 0 0 1 2 0 0 0 0 0 0 0 0 0 0 0 0 0	DR 1 2 7 5 2 3 1 1 0 2 0	ds F por P 2 (13 (7 (2 4 3 - 1 (2 2 2 (0 (1 (3 2 2 (1 - 1 - 1 - 1 - 1 - 1 - 1 - 1 -	Fouls F FD 3 3 3 2 3 3 4 0 1 7 0 0 2 1 1 1 0 1 0 0 0 0 0 0 2 0	TP 5 11 9 5 16 0 12 3 0 0 2 2	AS 0 1 1 1 1 1 0 3 1 1 1 0 2 0	TO 2 3 0 2 2 0 3 1 1 1 0 0 1	ST 0 3 0 0 3 0 1 0 0 0 0 0 0 0 1	Blo BS 2 2 1 0 0 1 0 0 0 0 0 0 0 0 1	BA 0 0 0 1 0 0 0 1 0 0 0 1 0 0 0 1 0 0 0 1 0 0 0 1 0 0 0 1 0 0 0 2 0	+/- 	1 st FG% 3PT% FT% 2 nd FG% 3PT% FT% 3PT% FT%	14-36 5-14 3-6 10-25 0-3 9-13 24-61 5-17 12-19	38.9 35.7 50 40.0 69.2 39.3 29.4 63.2
NO. 00 3 4 1 11 21 24 33 2 14 5 10	Name Jayveous McI Myles Burns Jaemyn Brakk Amaree Abrar Matthew Murr Robert Allen Daeshun Ruff Josh Mballa TJ Caldwell Tye Fagan James White	F efield F n G ell G	Min 21:38 32:51 16:31 10:03 35:49 15:35 26:07 07:07 07:57 01:46 06:18	Cord: 8- FG M-A 2-2 5-11 3-8 2-6 4-10 0-0 5-13 1-3 0-1 0-0 1-3	4 3P M-A 0-0 0-2 1-3 1-3 1-3 1-4 0-0 2-4 0-0 0-1 0-0 0-0 0-0	FT M-A 1-2 2-2 0-0 7-9 0-0 0-0 1-4 0-0 0-0 0-0 0-0 0-0	Re or 0 0 0 0 0 1 2 0 0 0 0 0 0 0 0	boun 2 7 5 2 3 1 1 0 2 0 1	ds F por P 2 (13 (7 (2 4 3 - 1 (2 2 2 (0 (1 (3 2 2 (1 - 1 - 1 - 1 - 1 - 1 - 1 - 1 -	Fouls F FD 3 3 4 0 1 7 0 0 2 1 1 1 1 1 0 1 0 0 0 0 0 0 0 0	TP 5 11 9 5 16 0 12 3 0 0 2	AS 0 1 1 1 1 1 0 3 1 1 1 0 2	TO 2 3 0 2 2 0 3 1 1 1 0 0	ST 0 3 0 0 3 0 1 0 0 1 0 0 0 0 0	Blo BS 2 2 1 0 0 1 0 0 0 0 0 0 0 0 0	cks BA 0 0 0 1 0 0 1 0 0 1 0 0 1 0 0 2	+/- 	1 st FG% 3PT% FT% 2 nd FG% 3PT% FT% 3PT% FT%	14-36 5-14 3-6 10-25 0-3 9-13 24-61 5-17 12-19	38.9 35.7 50 40.0 69.2 39.3 29.4 63.2
NO. 00 3 4 1 11 21 24 33 2 14 5 10	Name Jayveous Mci Myles Burns Jaemyn Brak Amaree Abrar Matthew Murr Robert Allen Daeshun Ruff Josh Mballa Josh Mballa TJ Caldwell TJ Caldwell TJ Caldwell TJ Caldwell TJ Caldwell TJ Caldwell Malique Ewin	F efield F n G ell G	Min 21:38 32:51 16:31 10:03 35:49 15:35 26:07 07:07 07:57 01:46 06:18 14:27	Cord: 8- FG M-A 2-2 5-11 3-8 2-6 4-10 0-0 5-13 1-3 0-1 0-0 1-3 1-4	4 3P M-A 0-0 0-2 1-3 1-3 1-3 1-4 0-0 2-4 0-0 0-1 0-0 0-0 0-0 0-0 0-0 0-0	FT M-A 1-2 1-2 2-2 0-0 7-9 0-0 0-0 0-0 1-4 0-0 0-0 0-0 0-0 0-0 0-0 0-0	Re or 0 0 0 0 0 1 2 0 0 0 1 2 0 0 1 2 0 1 1 2 0 0 1 2 0 0 1 2 0 0 1 1 2 0 0 1 1 1 1 1 1 1 1 1 1 1 1 1	boun DR 1 2 7 5 2 3 1 1 0 2 0 1 2 0 1 2	ds F por P 2 (13 (7 (2 4 3 - 1 (2 2 2 (0 (1 (3 2 2 (1 - 1 - 1 - 1 - 1 - 1 - 1 - 1 -	Fouls F FD 3 3 3 2 3 3 4 0 1 7 0 0 2 1 1 1 0 1 0 0 0 0 0 0 2 0	TP 5 11 9 5 16 0 12 3 0 0 2 2	AS 0 1 1 1 1 1 0 3 1 1 1 0 2 0	TO 2 3 0 2 2 0 3 1 1 1 0 0 1	ST 0 3 0 0 3 0 1 0 0 0 0 0 0 0 1	Blo BS 2 2 1 0 0 1 0 0 0 0 0 0 0 0 1	BA 0 0 0 1 0 0 0 1 0 0 0 1 0 0 0 1 0 0 0 1 0 0 0 1 0 0 0 2 0	+/- 	1 st FG% 3PT% FT% 2 nd FG% 3PT% FT% 3PT% FT%	14-36 5-14 3-6 10-25 0-3 9-13 24-61 5-17 12-19	38.9 35.7 50 40.0 69.2 39.3 29.4 63.2
NO. 00 3 4 1 11 21 24 33 2 14 5 10 12	liss - 65 Name Jayveous McI Myles Burns Jaemyn Brakk Amaree Abrat Matthew Murr Robert Allen Daeshun Ruff Josh Mballa TJ Caldwell Tye Fagan James White Theo Akwuba Malique Ewin n	F efield F n G ell G	Min 21:38 32:51 16:31 10:03 35:49 15:35 26:07 07:07 07:57 01:46 06:18 14:27	Cord: 8- FG M-A 2-2 5-11 3-8 2-6 4-10 0-0 5-13 1-3 0-1 0-0 1-3 1-4	4 3P M-A 0-0 0-2 1-3 1-3 1-3 1-4 0-0 2-4 0-0 0-1 0-0 0-0 0-0 0-0 0-0 0-0	FT M-A 1-2 1-2 2-2 0-0 7-9 0-0 0-0 0-0 1-4 0-0 0-0 0-0 0-0 0-0 0-0 0-0	Re 0R 0 0 0 0 0 0 1 2 0 0 0 1 2 0 0 1 2 0 0 1 2 0 0 1 2 0 0 1 2 0 0 0 1 2 0 0 0 1 1 2 0 0 0 0 1 1 2 0 0 0 0 0 1 1 2 0 0 0 0 0 0 0 1 1 2 0 0 0 0 0 0 0 0 0 0 0 0 0	boun DR 1 2 7 5 2 3 1 1 0 2 0 1 2 0 1 2 1	ds F P 2 : 3 : 1 : 2 : 2 : 2 : 2 : 2 : 1 : 0 : 1 : 0 : 1 : 0 : 1 : 0 : 1 : 0 : 1 : 0 : 2 : 4 : 3 : 1 : 0 : 1 : 1 : 1 : 1 : 1 : 1 : 1 : 1	Fouls F FD 3 3 3 2 3 3 4 0 1 7 0 0 2 1 1 1 0 1 0 0 0 0 0 0 2 0	TP 5 11 9 5 16 0 12 3 0 0 2 2 0	AS 0 1 1 1 1 1 0 3 1 1 1 0 2 0	TO 2 3 0 2 2 0 3 1 1 1 0 0 1 0	ST 0 3 0 0 3 0 1 0 0 0 0 0 0 0 1	Blo BS 2 2 1 0 0 1 0 0 0 0 0 0 0 0 1	BA 0 0 0 1 0 0 0 1 0 0 0 1 0 0 0 1 0 0 0 1 0 0 0 1 0 0 0 2 0	+/- 	1 st FG% 3PT% FT% 2 nd FG% 3PT% FT% 3PT% FT%	14-36 5-14 3-6 10-25 0-3 9-13 24-61 5-17 12-19	38.9 35.7 50 40.0 69.2 39.3 29.4 63.2
00 NO. 00 3 4 1 11 21 24 33 2 14 5 10 12 Tear	liss - 65 Name Jayveous McI Myles Burns Jaemyn Brakk Amaree Abrat Matthew Murr Robert Allen Daeshun Ruff Josh Mballa TJ Caldwell Tye Fagan James White Theo Akwuba Malique Ewin n	F efield F n G ell G	Min 21:38 32:51 16:31 10:03 35:49 15:35 26:07 07:07 07:57 01:46 06:18 14:27	Cord: 8- FG M-A 2-2 5-11 3-8 2-6 4-10 0-0 5-13 1-3 0-1 0-0 1-3 1-4 0-0	4 3P M-A 0-0 0-2 1-3 1-3 1-3 1-4 0-0 2-4 0-0 0-1 0-0 0-0 0-0 0-0 0-0 0-0	FT M-A 1-2 2-2 0-0 7-9 0-0 0-0 1-4 0-0 0-0 0-0 0-0 0-0 0-0 0-0	Re 0R 0 0 0 0 0 0 1 2 0 0 0 1 2 0 0 1 2 0 0 1 2 0 0 1 2 0 0 1 2 0 0 0 1 2 0 0 0 1 1 2 0 0 0 0 1 1 2 0 0 0 0 0 0 1 1 2 0 0 0 0 0 0 0 1 1 2 0 0 0 0 0 0 0 0 0 0 0 0 0	boun DR 1 2 7 5 2 3 1 1 0 2 0 1 2 0 1 2 1	ds F P 2 : 3 : 1 : 2 : 2 : 2 : 2 : 2 : 1 : 0 : 1 : 0 : 1 : 0 : 1 : 0 : 1 : 0 : 1 : 0 : 2 : 4 : 3 : 1 : 0 : 1 : 1 : 1 : 1 : 1 : 1 : 1 : 1	Fouls F FD 3 3 2 3 3 4 0 1 7 0 0 2 1 1 1 0 1 0 0 0 0 0 0 0 0 0 0 0	TP 5 11 9 5 16 0 12 3 0 0 2 2 0 0	AS 0 1 1 1 1 1 0 3 1 1 0 2 0 0 0 1 1 1 1 1 1 1 1 1 1 1 1 1	TO 2 3 0 2 2 0 3 1 1 0 0 1 0 1 5	ST 0 3 0 0 3 0 1 0 0 0 0 1 0 0 0 1 0 8	Blo BS 2 2 1 0 0 1 0 0 0 0 0 0 0 1 1 1 8	cks BA 0 0 0 0 1 0 0 0 1 0 0 0 1 0 0 0 1 0 0 0 1 0 0 0 0 0 0 0 0 0 0 0	+/- 	1 st FG% 3PT% FT% 2 nd FG% 3PT% FT% 3PT% FT%	14-36 5-14 3-6 10-25 0-3 9-13 24-61 5-17 12-19	38.9 35.7 50 40.0 69.2 39.3 29.4 63.2
00 NO. 00 3 4 1 11 21 24 33 2 14 5 10 12 Tear	liss - 65 Name Jayveous McI Myles Burns Jaemyn Brakk Amaree Abrat Matthew Murr Robert Allen Daeshun Ruff Josh Mballa TJ Caldwell Tye Fagan James White Theo Akwuba Malique Ewin n	F efield F n G ell G	Min 21:38 32:51 16:31 10:03 35:49 15:35 26:07 07:07 07:57 01:46 06:18 14:27	Cord: 8 FG M-A 2-2 5-11 3-8 2-6 4-10 0-0 5-13 1-3 0-1 0-0 1-3 1-4 0-0 24-61	4 3P M-A 0-0 0-2 1-3 1-3 1-3 1-4 0-0 2-4 0-0 0-1 0-0 0-0 0-0 0-0 5-17	FT MA 1.2 2.2 0.0 7.9 0.0 0.0 0.0 0.0 0.0 0.0 0.0 0	Re 0R 0 0 0 0 0 0 1 2 0 0 0 1 2 0 0 1 2 0 0 1 2 0 0 1 2 0 0 1 2 0 0 0 1 2 0 0 0 1 1 2 0 0 0 0 1 1 2 0 0 0 0 0 0 1 1 2 0 0 0 0 0 0 0 1 1 2 0 0 0 0 0 0 0 0 0 0 0 0 0	boun 2 7 5 2 3 1 1 0 2 0 1 2 0 1 2 1 1 2 8 4 1 1 2 8 4 1 2 1 2 3 3 1 1 1 2 2 3 3 1 1 1 2 2 3 3 1 1 2 2 3 3 1 1 2 2 3 3 1 1 2 2 3 3 1 1 2 2 3 3 1 1 2 2 3 3 1 1 2 2 3 3 1 1 2 2 3 3 1 1 2 2 2 3 3 1 1 2 2 3 3 1 1 2 2 3 3 1 1 1 2 2 3 3 1 1 2 2 3 3 1 1 2 2 3 3 1 1 2 2 3 3 1 1 2 2 3 3 1 1 2 2 2 3 3 1 1 2 2 3 3 1 1 2 2 2 3 3 1 1 2 2 2 2	ds F P 2 3 3 3 7 (2 4 3 3 1 (2 2 2 2 1 (2 2 2 (0 0 (1 1 (3 2 1 1 (1 1 (1)))))))))))))))))))))))))))))))))	Fouls F FD 3 3 3 2 3 3 4 0 1 7 0 0 2 1 1 1 0 0 2 1 1 1 0 0 0 0 0 0 0 0 0 0 0 0 0	TP 5 11 9 5 16 0 12 3 0 0 2 2 0 0 65	AS 0 1 1 1 1 0 3 1 1 0 2 0 0 0 1 1 T	TO 2 3 0 2 2 0 3 1 1 0 0 1 0 0 15 echn	ST 0 3 0 0 3 0 1 0 0 0 1 0 0 1 0 8 8 ical	Blo BS 2 2 1 0 0 0 1 0 0 0 0 0 0 1 1 1 8 Foul	cks BA 0 0 0 1 0 0 1 0 0 1 0 0 1 0 0 0 1 0 0 0 1 0 0 0 1 0 0 0 1 0 2 0 0 0 4 Is::No	+/- 	1 st FG% 3PT% FT% 2 nd FG% 3PT% FT% 3PT% FT%	14-36 5-14 3-6 10-25 0-3 9-13 24-61 5-17 12-19	38.9 35.7 50 40.0 69.2 39.3 29.4 63.2
NO. 00 3 4 1 11 21 24 33 2 14 5 10 12 Tear Tota	liss - 65 Name Jayveous Mci Myles Burns Jaemyn Brak Amaree Abra Mathew Murr Robert Allen Daeshun Ruff Josh Mballa Tye Fagan James White Theo Akwuba Malique Ewin n	F efield F m G eell G in N. Ala	Min 21:38 32:51 16:31 10:03 35:49 15:35 26:07 07:07 07:57 01:46 06:18 14:27 03:51	cord: 8 FG M-A 2-2 5-11 3-8 2-6 4-10 0-0 5-13 1-3 0-1 3-1-3 0-0 1-3 1-4 0-0 24-61	4 3P M-A 0-0 0-2 1-3 1-3 1-3 1-4 0-0 0-1 0-0 0-0 0-0 0-0 0-0 0-0	FT M-A 1-2 2-2 2-2 0-0 7-9 0-0 0-0 0-0 0-0 0-0 0-0 0-0 0-0 0-0 0	Re 0R 0 0 0 0 0 0 1 2 0 0 0 1 2 0 0 1 2 0 0 1 2 0 0 1 2 0 0 1 2 0 0 0 1 2 0 0 0 1 1 2 0 0 0 0 1 1 2 0 0 0 0 0 0 1 1 2 0 0 0 0 0 0 0 1 1 2 0 0 0 0 0 0 0 0 0 0 0 0 0	boun DR 1 2 7 5 2 3 1 1 0 2 0 1 2 1 2 N. Al	ds F P 2 3 3 7 1 (2 4 3 7 2 4 3 7 2 4 2 2 2 7 2 (0 0 (1 1 (3 2 2 1 2 1 1 (4 1 3 1 1 (4 1 4 1 3 1	Fouls F FD 3 3 3 2 3 3 4 0 1 7 0 0 2 1 1 1 1 0 0 0 0 0 0 0 0 0 0 0 0	TP 5 11 9 5 16 0 12 3 0 0 2 2 0 0	AS 0 1 1 1 1 0 3 1 1 0 2 0 0 0 1 1 T	TO 2 3 0 2 2 0 3 1 1 0 0 1 0 0 1 5 echn	ST 0 3 0 0 3 0 1 0 0 0 1 0 0 1 0 0 1 0 0 1 0 0 1 0 0 0 1 0 0 0 0 0 0 0 0 0 0 0 0 0	Blo BS 2 2 1 0 0 1 0 0 0 0 0 0 1 1 8 Foul	cks BA 0 0 0 1 0 0 1 0 0 1 0 0 1 0 0 0 1 0 0 0 1 0 0 0 1 0 0 0 1 0 0 0 1 0 2 0 0 0 4 Is::No	+/- 	1 st FG% 3PT% FT% 2 nd FG% 3PT% FT% 3PT% FT%	14-36 5-14 3-6 10-25 0-3 9-13 24-61 5-17 12-19	38.9 35.7 50 40.0 69.2 39.3 29.4 63.2
NO. 00 3 4 1 11 21 24 33 2 14 5 10 12 Tear Tota Bigg	liss - 65 Name Jayveous McI Myles Burns Jaerwn Brak Amaree Abra Mathww Murr Robert Allen Daeshun Ruff Josh Mballa Tye Fagan James While Theo Akwuba Malque Ewin n Is Is	Field F m G ell G in <u>N. Ala</u> 5 (2 nd 16:15)	Min 21:38 32:51 16:31 10:03 35:49 15:35 26:07 07:07 07:57 01:46 06:18 14:27 03:51 OM 10 (1 st e	cord: 8- FG M-A 2-2 5-11 3-8 2-6 4-10 0-0 5-13 1-3 0-1 1-3 0-1 1-3 1-4 0-0 24-61 1-4 0-0 1-4 0-0 1-4 0-0 1-4 0-0 1-4 1-4 0-0 1-4 1-4 1-4 1-4 1-4 1-4 1-4 1-4	4 3P M-A 0-0 0-2 1-3 1-3 1-3 1-3 1-3 1-3 1-3 1-3	FT M-A 1-2 2-2 2-2 0-0 7-9 0-0 0-0 0-0 0-0 0-0 0-0 0-0 0-0 0-0 0	Re 0R 0 0 0 0 0 0 1 2 0 0 0 1 2 0 0 1 2 0 0 1 2 0 0 1 2 0 0 1 2 0 0 0 1 2 0 0 0 1 1 2 0 0 0 0 1 1 2 0 0 0 0 0 0 1 1 2 0 0 0 0 0 0 0 1 1 2 0 0 0 0 0 0 0 0 0 0 0 0 0	boun DR 1 2 7 5 2 3 1 1 0 2 0 1 2 1 2 8 N. Al 14	ds F or P 2 1 13 1 2 2 3 1 1 1 2 2 2 2 1 1 1 1 1 1 1 1 1 1 1 1 1 1 1 1 1 1 1 1 1 1	Fouls F FD 3 3 3 2 0 3 3 2 0 3 4 0 1 7 0 0 0 0 2 1 1 1 0 0 0 0 0 0 0 0 0 0 0 0 0	TP 5 11 9 5 16 0 12 3 0 0 2 2 0 0 65	AS 0 1 1 1 1 0 3 1 1 0 2 0 0 1 1 1 T d by	TO 2 3 0 2 2 0 3 1 1 0 0 1 0 0 1 5 echn	ST 0 3 0 0 3 0 1 0 0 0 1 0 0 1 0 8 8 ical	Blo BS 2 2 1 0 0 0 1 0 0 0 0 0 0 1 1 1 8 Foul	cks BA 0 0 0 1 0 0 1 0 0 1 0 0 1 0 0 0 1 0 0 0 1 0 0 0 1 0 0 0 1 0 0 0 1 0 2 0 0 0 4 Is::No	+/- 	1 st FG% 3PT% FT% 2 nd FG% 3PT% FT% 3PT% FT%	14-36 5-14 3-6 10-25 0-3 9-13 24-61 5-17 12-19	38.9 35.7 50 40.0 69.2 39.3 29.4 63.2
NO. 00 3 4 1 11 21 24 33 2 14 5 10 12 Tear Tota Bigg	Ilss - 65 Name Jayveous Mci Myles Burns Jaemyn Brakk Amaree Abara Matthew Murr Robert Allen Daeshun Ruff Jacshun Ruff Jacshun Ruff Jacshun Ruff Jacshun Ruff Jacshun Ruff Jacshun Ruff Malque Ewin n Is est lead Scoring Run	F F field F m G ell G in G 5 (2 nd 16:15) 9(2 nd 16:15)	Min 21:38 32:51 16:31 10:03 35:49 15:35 26:07 07:07 07:07 07:07 01:46 06:18 14:27 03:51 00M	cord: 8- FG M-A 2-2 5-11 3-8 2-6 4-10 0-0 5-13 1-3 0-1 0-0 1-3 1-4 0-0 24-61 1-4 0-0 0-2 24-61 1-4 0-0 0-2 1-4 1-4 1-4 1-4 1-4 1-4 1-4 1-4	4 3P M-A 0-0 0-2 1-3 1-3 1-3 1-3 1-3 1-3 1-3 0-0 0-1 0-0 0-0 0-0 0-0 0-0 5-17 Points Turno	FT M-A 1-2 2-2 2-2 2-2 0-0 7-9 0-0 0-0 0-0 0-0 0-0 0-0 0-0 0	Re OR 0 2 0 0 0 1 2 0 0 0 1 1 3 15	boun 2 7 5 2 3 1 1 0 2 0 1 2 0 1 1 2 8 N. Al 14 22	ds F or P 2 1 13 1 2 2 2 2 2 2 2 2 2 2 2 1 1 1 2 2 1 1 1 1 1 1 1 1 1 1 1 1 1 1 1 1 1 1 1 1	Fouls F FD 3 3 3 2 3 3 2 3 3 2 3 3 2 1 1 1 1 7 0 0 2 1 1 1 1 0 1 7 0 0 2 0 0 0 0 0 0 0 0 0 0 0 0 0	TP 5 11 9 5 16 0 12 3 0 0 2 2 0 0 65	AS 0 1 1 1 1 1 1 1 1 1 1 2 0 0 0 1 1 1 1 1 1 1 1 1 1 1 1 1	TO 2 3 0 2 2 0 3 1 1 0 0 1 1 0 0 15 echn Period	ST 0 3 0 0 0 0 0 0 0 0 0 0 1 0 0 0 1 0 0 0 1 0 0 0 0 0 0 0 0 0 0 0 0 0	Blo BS 2 2 1 0 0 1 0 0 0 0 0 0 0 1 1 8 Foul	cks BA 0 0 0 0 1 0 0 0 1 0 0 0 1 0 0 0 1 0 0 0 1 0 0 0 1 0 0 0 1 0 0 0 1 0 2 0 0 0 1 0 1 0 1 0 1 0 1 0 1 0 1 0 1 0 1 0 1 0 1 0 1 0 1 0 1 0 1 0 1 0	+/- 	1 st FG% 3PT% FT% 2 nd FG% 3PT% FT% 3PT% FT%	14-36 5-14 3-6 10-25 0-3 9-13 24-61 5-17 12-19	38.9 35.7 50 40.0 69.2 39.3 29.4 63.2
NO. 00 3 1 11 21 24 33 2 14 5 10 12 Tear Bigg Best	liss - 65 Name Jayveous McI Myles Burns Janeny Brakk Amaree Abrar Robert Allen Daeshun Ruff Janes Mbile Tu Cadwell Tyo Fagan James White Theo Akwubu Ewin n Is social page 1 Scoring Run I Changes	Feffeld F m G ell G in 5 (2 nd 16:15) 9(2 nd 16:15) 17	Min 21:38 32:51 16:31 16:33 35:49 15:35 26:07 07:07 07:07 07:07 07:07 07:57 01:46 06:18 14:27 03:51 10:1 st 8(1 st 6, st) 10:1 st 8(1 st) 10:1 st 10:1	Cord: 8- FG M-A 2-2 2-5-11 3-8 2-6 4-10 0-0 5-13 1-3 0-1 1-3 1-3 0-1 1-3 1-4 0-0 24-61 1-3 1-4 0-0 24-61 1-4 0-0 1-3 1-4 0-0 1-3 1-3 1-4 0-0 1-3 1-3 1-4 1-4 1-4 1-4 1-4 1-4 1-4 1-4	4 3P MA 0-0 0-2 1-3 1-3 1-3 1-4 0-0 2-4 0-0 0-1 0-0 0-0 0-0 0-0 5-17 Points Secon	FT MA 1-2 2-2 0-0 7-9 0-0 0-0 0-0 0-0 0-0 0-0 0-0 0	Re OR 0 2 0 0 0 1 2 0 0 0 1 1 3 15	boun 2 7 5 2 3 1 1 2 0 1 2 0 1 2 1 1 2 0 1 2 1 1 2 0 1 2 1 1 2 0 1 1 2 0 1 1 2 0 1 1 2 0 1 1 2 0 1 1 2 0 1 1 2 1 1 1 2 0 1 1 2 1 1 1 1 1 1 1 1 1 1 1 1 1	ds F 0T P 2 13 13 1 2 4 3 1 12 2 2 1 2 2 11 1 12 2 13 1 13 1 4 15 36 10	Fouls F FD 3 3 3 3 2 3 3 4 0 1 7 0 0 2 1 1 1 0 0 0 0 2 0 0 0 0 0 0 0 0 0 0 0	TP 5 11 9 5 16 0 12 3 0 0 2 2 0 0 65	AS 0 1 1 1 1 1 1 1 1 1 1 2 0 0 0 1 1 1 1 1 1 1 1 1 1 1 1 1	TO 2 3 0 2 2 0 3 1 1 0 0 1 1 0 0 15 echn Period	ST 0 3 0 0 3 0 1 0 0 0 1 0 0 1 0 0 1 0 0 1 0 0 1 0 0 0 1 0 0 0 0 0 0 0 0 0 0 0 0 0	Blo BS 2 2 1 0 0 1 0 0 0 0 0 0 1 1 8 Foul	cks BA 0 0 0 0 1 0 0 0 1 0 0 0 1 0 0 0 1 0 0 0 1 0 0 0 1 0 0 0 1 0 0 0 1 0 2 0 0 0 1 0 1 0 1 0 1 0 1 0 1 0 1 0 1 0 1 0 1 0 1 0 1 0 1 0 1 0 1 0 1 0	+/- 	1 st FG% 3PT% FT% 2 nd FG% 3PT% FT% 3PT% FT%	14-36 5-14 3-6 10-25 0-3 9-13 24-61 5-17 12-19	38.9 35.7 50 40.0 69.2 39.3 29.4 63.2
NO. 00 3 1 11 21 24 33 2 14 5 10 12 Tear Bigg Best Lead	Ilss - 65 Name Jayveous Mci Myles Burns Jaemyn Brakk Amaree Abara Matthew Murr Robert Allen Daeshun Ruff Jacshun Ruff Jacshun Ruff Jacshun Ruff Jacshun Ruff Jacshun Ruff Jacshun Ruff Malque Ewin n Is est lead Scoring Run	F F field F m G ell G in G N. Ala S 5 (2 nd 16:15) 9(2 nd 16:15)	Min 21:38 32:51 16:31 16:33 35:49 15:35 26:07 07:07 07:07 07:07 07:07 07:57 01:46 06:18 14:27 03:51 10:1 st 8(1 st 6, st) 10:1 st 8(1 st) 10:1 st 10:1	Cord: 8- FG M-A 2-2 5-111 3-8 2-6 4-10 0-0 5-13 1-3 0-1 0-0 1-3 1-3 1-4 0-0 24-61 1-4 0-0 24-61 1-4 0-0 24-61 1-4 0-0 24-61 1-4 0-0 1-3 1-3 1-3 1-3 1-3 1-3 1-3 1-3	4 3P M-A 0-0 0-2 1-3 1-3 1-3 1-3 1-3 1-3 1-3 0-0 0-1 0-0 0-0 0-0 0-0 0-0 5-17 Points Turno	FT MA 1-2 1-2 2-2 0-0 7-9 0-0 0-0 0-0 0-0 0-0 0-0 0-0 0	Re OR 0 2 0 0 0 1 2 0 0 0 1 1 3 15	boun 2 7 5 2 3 1 1 0 2 0 1 2 0 1 1 2 8 N. Al 14 22	ds F or P 2 1 13 1 2 2 2 2 2 2 2 2 2 2 2 1 1 1 2 2 1 1 1 1 1 1 1 1 1 1 1 1 1 1 1 1 1 1 1 1 1 1 1 1 1 1 1 1	Fouls F FD 3 3 3 3 2 3 3 4 0 1 7 0 0 2 1 1 1 0 1 0 0 2 0 0 0 6 18 F F F F F F F F F F F F F	TP 5 11 9 5 16 0 12 3 0 0 2 2 0 0 65	AS 0 1 1 1 1 0 3 1 1 0 2 0 0 0 1 1 1 1 1 1 1 0 2 0 0 0 1 1 1 1 1 1 1 1 1 1 1 1 1	TO 2 3 0 2 2 0 3 1 1 0 0 1 0 0 1 5 echn Peri 34	ST 0 3 0 0 0 0 0 0 0 0 0 0 1 0 0 0 1 0 0 0 1 0 0 0 0 0 0 0 0 0 0 0 0 0	Blo BS 2 2 1 0 0 1 0 0 0 0 0 0 0 1 1 8 Foul	Is::No BA 0 0 0 0 1 0 0 1 0 0 1 0 0 1 0 0 1 0 0 1 0 0 1 0 0 1 0 1 0 0 1 0 1 0 1 0 1 0 1 1 1 1 1 1 1 1 1 1 1 1 1 1 </td <td>+/- </td> <td>1st FG% 3PT% FT% 2nd FG% 3PT% FT% 3PT% FT%</td> <td>14-36 5-14 3-6 10-25 0-3 9-13 24-61 5-17 12-19</td> <td>38.9 35.7 50 40.0 69.2 39.3 29.4 63.2</td>	+/- 	1 st FG% 3PT% FT% 2 nd FG% 3PT% FT% 3PT% FT%	14-36 5-14 3-6 10-25 0-3 9-13 24-61 5-17 12-19	38.9 35.7 50 40.0 69.2 39.3 29.4 63.2

Totals



GAME 13 • vs. TENNESSEE • DEC. 28

N	744				12/28/2	C 2 The Sar	Ter dy ar	nne: Id Joł	ketbal SSEE In Blaci 23 Mer	at (k Pav	Ole	Mis at Ole	s	Oxfore	i, Mise				n Daily, Stev	G	ame Du Attend	ne: 4:00 PM ration: 2:09 ance: 7,013
Tenn	essee - 63		Re	cord: 11	1.2 (1.0	0											Officia	als: Do	n Daily, Stev	en And	derson, E	Inan Dorsey
Tenni	65566 - 05		ne	FG	3P	FT	Re	hou	nds	Fo	uls					Blo	ocks		Sho	otina	a By Pe	riod
NO	Name		Min	M-A	M-A	M-A			тот		FD	TP	AS	то	ST	BS	BA	+/-	1 st FG?		9-24	37.5%
2	Julian Phillips	F	25:55	2-5	0-1	0-0	2	4	6	2	0	4	0	0	2	0	0	0	3PT	%	2-8	25.0%
13	Olivier Nkamhou	a F	21:24	4-8	0-0	0-0	0	1	1	5	1	8	2	1	0	0	1	0	FT9	6 1	8-11	72.7%
33	Uros Plavsic	F	11:12	0-1	0-0	0-0	0	3	3	1	0	0	0	2	0	0	0	6	2 nd FG	6 1	12-25	48.0%
4	Tyreke Key	G	18:31	0-2	0-2	3-5	0	3	3	1	4	3	1	2	0	0	0	-3	3PT	%	1-7	14.3%
25	Santiago Vescov	ri G	37:09	8-14	3-7	3-7	0	1	1	1	6	22	1	1	2	0	0	7	FT9	6 1	10-15	66.7%
0	Jonas Aidoo		28:50	4-8	0-1	0-0	6	7	13	1	2	8	2	2	0	3	2	-5	GM FG	6 2	21-49	42.9%
5	Zakai Zeigler		28:35	2-9	0-4	9-10	1	0	1	2	5	13	3	2	2	1	1	2	3PT	%	3-15	20.0%
11	Tobe Awaka		06:18	1-2	0-0	2-2	1	1	2	3	1	4	1	1	0	0	0	1	FT9	6 1	18-26	69.2%
15	Jahmai Mashack	(22:06	0-0	0-0	1-2	1	2	3	0	2	1	3	1	2	0	0	12	De	ad Ba	all Rebo	unds: 4, 0
Теа	m						0	5	5			0		2								
Tota	als			21-49	3-15	18-26	11	27	38	16	21	63	13	14	8	4	4	4				
Ole N	Aiss - 59		Re	cord: 8-									Te	echn	ical		ls::N	ONE				
				FG	3P	FT			inds		uls	ТР		TO	ical ST	Blo	ocks	ONE +/-			g By Pe	
NO	. Name		Min	FG M-A	3P M-A	M-A	OR	DR	тот	PF	FD		AS	то	ST	Blo	BA	+/-	1 st FG	x6 1	12-26	46.2%
NO	. Name Jayveous McKin		Min 14:08	FG M-A 2-2	3P M-A 0-0	M-A 1-2	оя 2	DR 2	тот 4	PF 1	FD 1	5	AS 0	то 0	ST	Blc BS	BA 0	+/-	1 st FG 3PT	% 1 % .	12-26 4-12	46.2% 33.3%
NO 00 3	. Name Jayveous McKin Myles Burns	F	Min 14:08 31:36	FG M-A 2-2 1-4	3P M-A 0-0 0-1	M-A 1-2 3-4	0R 2 0	DR 2 6	тот 4 6	PF 1 4	FD 1 3	5 5	AS 0	TO 0 0	ST 1 0	Blc BS 1 0	BA 0 0	+/- -1 -4	1 st FG 3PT FT%	% 1 % ·	12-26 4-12 6-8	46.2% 33.3% 75%
NO 00 3 4	. Name Jayveous McKin Myles Burns Jaemyn Brakefie	F F	Min 14:08 31:36 31:21	FG M-A 2-2 1-4 5-9	3P M-A 0-0 0-1 4-4	M-A 1-2 3-4 4-6	0R 2 0 1	DR 2 6 3	тот 4 6 4	PF 1 4 2	FD 1 3 5	5 5 18	AS 0 1 0	TO 0 4	ST 1 0 0	Blc BS 1 0 1	BA 0 0 2	+/- -1 -4 -2	1 st FG 3PT FT 2 nd FG		12-26 4-12 6-8 7-25	46.2% 33.3% 75% 28.0%
NO 00 3 4 2	Name Jayveous McKin Myles Burns Jaemyn Brakefie TJ Caldwell	F Nd F G	Min 14:08 31:36 31:21 16:07	FG M-A 2-2 1-4 5-9 0-2	3P M-A 0-0 0-1 4-4 0-1	M-A 1-2 3-4 4-6 1-2	OR 2 0 1 0	DR 2 6 3 2	тот 4 6 4 2	PF 1 4 2 3	FD 1 3 5 1	5 5 18 1	AS 0 1 0	TO 0 4 1	ST 1 0 0	Blc BS 1 0 1 0	0 0 0 2 0	+/- -1 -4 -2 1	1 st FG 3PT FT 2 nd FG 3PT		12-26 4-12 6-8 7-25 4-13	46.2% 33.3% 75% 28.0% 30.8%
NO 00 3 4 2 11	. Name Jayveous McKin Myles Burns Jaemyn Brakefie TJ Caldwell Matthew Murrell	F F	Min 14:08 31:36 31:21 16:07 33:43	FG M-A 2-2 1-4 5-9 0-2 1-11	3P M-A 0-0 0-1 4-4 0-1 1-9	M-A 1-2 3-4 4-6 1-2 2-2	OR 2 0 1 0 0 0	DR 2 6 3 2 0	тот 4 6 4 2 0	PF 1 4 2 3 5	FD 1 3 5 1 1	5 5 18 1 5	AS 0 1 0 1 3	TO 0 4 1 4	ST 1 0 0 1	Blc BS 1 0 1 0 0	0 0 0 0 0 0 0 0 0 0 0 0 0 0 0 0 0 0 0	+/- -1 -4 -2 1 -5	1 st FG 3PT FT? 2 nd FG? 3PT FT?		12-26 4-12 6-8 7-25 4-13 7-10	46.2% 33.3% 75% 28.0% 30.8% 70%
NO 00 3 4 2 11 24	Name Jayveous McKin Myles Burns Jaemyn Brakefie TJ Caldwell Matthew Murrell Daeshun Ruffin	F Nd F G	Min 14:08 31:36 31:21 16:07 33:43 14:23	FG M-A 2-2 1-4 5-9 0-2 1-11 4-9	3P M-A 0-0 0-1 4-4 0-1 1-9 1-4	M-A 1-2 3-4 4-6 1-2 2-2 0-0	OR 2 0 1 0 0 0 0	DR 2 6 3 2 0 2	TOT 4 6 4 2 0 2	PF 1 4 2 3 5 3	FD 1 3 5 1 1 2	5 5 18 1 5 9	AS 0 1 0 1 3 2	TO 0 4 1 4 1	ST 1 0 0 1 0	Blc BS 1 0 1 0 0 0	0 0 0 2 0 0 0 1	+/- -1 -4 -2 1 -5 -4	1 st FG9 3PT FT9 2 nd FG9 3PT FT9 GM FG9		12-26 4-12 6-8 7-25 4-13 7-10 19-51	46.2% 33.3% 75% 28.0% 30.8% 70% 37.3%
NO 00 3 4 2 11 24 10	Name Jayveous McKin Myles Burns Jaemyn Brakefie TJ Caldwell Matthew Murrell Daeshun Ruffin Theo Akwuba	F Nd F G	Min 14:08 31:36 31:21 16:07 33:43 14:23 25:33	FG M-A 2-2 1-4 5-9 0-2 1-11 4-9 2-4	3P M-A 0-0 0-1 4-4 0-1 1-9 1-4 0-0	M-A 1-2 3-4 4-6 1-2 2-2 0-0 2-2	OR 2 0 1 0 0 0 0 1	DR 2 6 3 2 0 2 4	TOT 4 6 4 2 0 2 5	PF 1 4 2 3 5 3 0	FD 1 3 5 1 1 2 2	5 5 18 1 5 9 6	AS 0 1 0 1 3 2 0	TO 0 4 1 4 1 0	ST 1 0 0 1 0 2	Blc BS 1 0 1 0 0 0 1	0 0 0 2 0 0 1 1	+/- -1 -2 1 -5 -4 -4	1 st FG 3PT FT? 2 nd FG? 3PT FT? GM FG? 3PT		12-26 4-12 6-8 7-25 4-13 7-10 19-51 8-25	46.2% 33.3% 75% 28.0% 30.8% 70% 37.3% 32.0%
NO 00 3 4 2 11 24 10 1	Name Jayveous McKin Myles Burns Jaemyn Brakefie TJ Caldwell Matthew Murrell Daeshun Ruffin Theo Akwuba Amaree Abram	F Nd F G	Min 14:08 31:36 31:21 16:07 33:43 14:23 25:33 16:52	FG M-A 2-2 1-4 5-9 0-2 1-11 4-9 2-4 4-9	3P M-A 0-0 0-1 4-4 0-1 1-9 1-4 0-0 2-5	M-A 1-2 3-4 4-6 1-2 2-2 0-0 2-2 0-0	OR 2 0 1 0 0 0 1 1 1	DR 2 6 3 2 0 2 4 0	TOT 4 6 4 2 0 2 5 1	PF 1 4 2 3 5 3 0 3	FD 1 3 5 1 1 2 2 1	5 5 18 1 5 9 6 10	AS 0 1 0 1 3 2 0 0	TO 0 4 1 4 1 0 2	ST 1 0 0 1 0 2 0	Blc BS 1 0 1 0 0 0 1 1	0 0 0 2 0 0 1 1 0	+/- -1 -4 -2 1 -5 -4 -4 -1	1 st FG 3PT FT 2 nd FG 3PT FT GM FG 3PT FT		12-26 4-12 6-8 7-25 4-13 7-10 19-51 8-25 13-18	46.2% 33.3% 75% 28.0% 30.8% 70% 37.3% 32.0% 72.2%
NO 00 3 4 2 11 24 10 1 12	Name Jayveous McKin Myles Burns Jaemyn Brakefie TJ Caldwell Matthew Murrell Daeshun Ruffin Theo Akwuba Amaree Abram Malique Ewin	F Nd F G	Min 14:08 31:36 31:21 16:07 33:43 14:23 25:33 16:52 06:42	FG M-A 2-2 1-4 5-9 0-2 1-11 4-9 2-4 4-9 0-0	3P M-A 0-0 0-1 4-4 0-1 1-9 1-4 0-0 2-5 0-0	M-A 1-2 3-4 4-6 1-2 2-2 0-0 2-2 0-0 0-0 0-0	OR 2 0 1 0 0 0 1 1 1 0	DR 2 6 3 2 0 2 4 0 1	TOT 4 6 4 2 0 2 5 1 1	PF 1 4 2 3 5 3 0 3 0 0	FD 1 3 5 1 1 2 2 1 0	5 5 18 1 5 9 6 10 0	AS 0 1 0 1 3 2 0 0 0	TO 0 4 1 4 1 0 2 2	ST 1 0 0 1 0 2 0 0	Bic BS 1 0 1 0 0 0 1 1 1 0	0 0 0 2 0 0 1 1 1 0 0 0	+/- -1 -4 -2 1 -5 -4 -4 -1 3	1 st FG 3PT FT 2 nd FG 3PT FT GM FG 3PT FT		12-26 4-12 6-8 7-25 4-13 7-10 19-51 8-25 13-18	46.2% 33.3% 75% 28.0% 30.8% 70% 37.3% 32.0%
NO 00 3 4 2 11 24 10 1 12 14	Name Jayveous McKin Myles Burns Jaemyn Brakefie TJ Caldwell Matthew Murrell Daeshun Ruffin Theo Akwuba Amaree Abram Malique Ewin Tye Fagan	F Nd F G	Min 14:08 31:36 31:21 16:07 33:43 14:23 25:33 16:52 06:42 07:38	FG M-A 2-2 1-4 5-9 0-2 1-11 4-9 2-4 4-9 0-0 0-1	3P M-A 0-0 0-1 4-4 0-1 1-9 1-4 0-0 2-5 0-0 0-1	M-A 1-2 3-4 4-6 1-2 2-2 0-0 2-2 0-0 2-2 0-0 0-0 0	OR 2 0 1 0 0 0 1 1 0 0 0	DR 2 6 3 2 0 2 4 0 1 0	TOT 4 6 4 2 0 2 5 1 1 0	PF 1 4 2 3 5 3 0 3 0 0	FD 1 3 5 1 1 2 2 1 0 0 0	5 5 18 1 5 9 6 10 0 0	AS 0 1 0 1 3 2 0 0 0 0 0	TO 0 4 1 4 1 2 2 1	ST 1 0 0 1 0 2 0 0 0 0 0	Blc BS 1 0 1 0 0 0 1 1 1 0 0	0 0 0 0 2 0 0 1 1 0 0 0 0 0 0 0 0 0 0 0 0 0	+/- -1 -4 -2 1 -5 -4 -1 3 2	1 st FG 3PT FT 2 nd FG 3PT FT GM FG 3PT FT		12-26 4-12 6-8 7-25 4-13 7-10 19-51 8-25 13-18	46.2% 33.3% 75% 28.0% 30.8% 70% 37.3% 32.0% 72.2%
NO 00 3 4 2 11 24 10 1 12 14 21	Name Jayveous McKin Myles Burns Jaemyn Brakefie TJ Caldwell Matthew Murrell Daeshun Ruffin Theo Akwuba Amaree Abram Malique Ewin Tye Fagan Robert Allen	F Nd F G	Min 14:08 31:36 31:21 16:07 33:43 14:23 25:33 16:52 06:42	FG M-A 2-2 1-4 5-9 0-2 1-11 4-9 2-4 4-9 0-0	3P M-A 0-0 0-1 4-4 0-1 1-9 1-4 0-0 2-5 0-0	M-A 1-2 3-4 4-6 1-2 2-2 0-0 2-2 0-0 0-0 0-0	0R 2 0 1 0 0 0 1 1 1 0 0 0 0	DR 2 6 3 2 0 2 4 0 1 0 1 0 0 0	TOT 4 6 4 2 0 2 5 1 1 0 0 0	PF 1 4 2 3 5 3 0 3 0 0	FD 1 3 5 1 1 2 2 1 0	5 5 18 1 5 9 6 10 0 0 0	AS 0 1 0 1 3 2 0 0 0	TO 0 4 1 4 1 2 2 1 0	ST 1 0 0 1 0 2 0 0	Bic BS 1 0 1 0 0 0 1 1 1 0	0 0 0 2 0 0 1 1 1 0 0 0	+/- -1 -4 -2 1 -5 -4 -4 -1 3	1 st FG 3PT FT 2 nd FG 3PT FT GM FG 3PT FT		12-26 4-12 6-8 7-25 4-13 7-10 19-51 8-25 13-18	46.2% 33.3% 75% 28.0% 30.8% 70% 37.3% 32.0% 72.2%
NO 00 3 4 2 11 24 10 1 12 14 21 Tea	Name Jayveous McKin Myles Burns Jaemyn Brakefie TJ Caldwell Matthew Murrell Daeshun Ruffin Theo Akwuba Amaree Abram Malique Ewin Tye Fagan Robert Allen m	F Nd F G	Min 14:08 31:36 31:21 16:07 33:43 14:23 25:33 16:52 06:42 07:38	FG M-A 2-2 1-4 5-9 0-2 1-11 4-9 2-4 4-9 0-0 0-1 0-0	3P M-A 0-0 0-1 4-4 0-1 1-9 1-4 0-0 2-5 0-0 0-1 0-0	M-A 1-2 3-4 4-6 1-2 2-2 0-0 2-2 0-0 0-0 0-0 0-0 0	OR 2 0 1 0 0 0 1 1 0 0 0 2	DR 2 6 3 2 0 2 4 0 1 0 0 1 0 0 1	TOT 4 6 4 2 0 2 5 1 1 0 0 3	PF 1 4 2 3 5 3 0 0 0 0 0 0	FD 1 3 5 1 1 2 2 1 0 0 0 0	5 5 18 1 5 9 6 10 0 0 0 0 0	AS 0 1 0 1 3 2 0 0 0 0 0	TO 0 4 1 4 1 0 2 2 1 0 0	ST 1 0 0 1 0 2 0 0 0 0 0 0 0	BIC BS 1 0 1 0 0 0 1 1 1 0 0 0 0	0 0 0 2 0 0 1 1 1 0 0 0 0 0 0 0 0 0 0	+/- -1 -2 1 -5 -4 -1 3 2 -5 -5	1 st FG 3PT FT 2 nd FG 3PT FT GM FG 3PT FT		12-26 4-12 6-8 7-25 4-13 7-10 19-51 8-25 13-18	46.2% 33.3% 75% 28.0% 30.8% 70% 37.3% 32.0% 72.2%
NO 00 3 4 2 11 24 10 1 12 14 21	Name Jayveous McKin Myles Burns Jaemyn Brakefie TJ Caldwell Matthew Murrell Daeshun Ruffin Theo Akwuba Amaree Abram Malique Ewin Tye Fagan Robert Allen m	F Nd F G	Min 14:08 31:36 31:21 16:07 33:43 14:23 25:33 16:52 06:42 07:38	FG M-A 2-2 1-4 5-9 0-2 1-11 4-9 2-4 4-9 0-0 0-1 0-0	3P M-A 0-0 0-1 4-4 0-1 1-9 1-4 0-0 2-5 0-0 0-1	M-A 1-2 3-4 4-6 1-2 2-2 0-0 2-2 0-0 2-2 0-0 0-0 0	0R 2 0 1 0 0 0 1 1 1 0 0 0 0	DR 2 6 3 2 0 2 4 0 1 0 1 0 0 0	TOT 4 6 4 2 0 2 5 1 1 0 0 0	PF 1 4 2 3 5 3 0 3 0 0	FD 1 3 5 1 1 2 2 1 0 0 0	5 5 18 1 5 9 6 10 0 0 0	AS 0 1 0 1 3 2 0 0 0 0 0	TO 0 4 1 4 1 2 2 1 0	ST 1 0 0 1 0 2 0 0 0 0 0	Blc BS 1 0 1 0 0 0 1 1 1 0 0	0 0 0 0 2 0 0 1 1 0 0 0 0 0 0 0 0 0 0 0 0 0	+/- -1 -4 -2 1 -5 -4 -1 3 2	1 st FG 3PT FT 2 nd FG 3PT FT GM FG 3PT FT		12-26 4-12 6-8 7-25 4-13 7-10 19-51 8-25 13-18	46.2% 33.3% 75% 28.0% 30.8% 70% 37.3% 32.0% 72.2%
NO 00 3 4 2 11 24 10 1 12 14 21 Tea	Name Jayveous McKin Myles Burns Jaemyn Brakefie TJ Caldwell Matthew Murrell Daeshun Ruffin Theo Akwuba Amaree Abram Malique Ewin Tye Fagan Robert Allen m	F Nd F G	Min 14:08 31:36 31:21 16:07 33:43 14:23 25:33 16:52 06:42 07:38	FG M-A 2-2 1-4 5-9 0-2 1-11 4-9 2-4 4-9 0-0 0-1 0-0	3P M-A 0-0 0-1 4-4 0-1 1-9 1-4 0-0 2-5 0-0 0-1 0-0	M-A 1-2 3-4 4-6 1-2 2-2 0-0 2-2 0-0 0-0 0-0 0-0 0	OR 2 0 1 0 0 0 1 1 0 0 0 2	DR 2 6 3 2 0 2 4 0 1 0 0 1 0 0 1	TOT 4 6 4 2 0 2 5 1 1 0 0 3	PF 1 4 2 3 5 3 0 0 0 0 0 0	FD 1 3 5 1 1 2 2 1 0 0 0 0	5 5 18 1 5 9 6 10 0 0 0 0 0	AS 0 1 0 1 3 2 0 0 0 0 0 0 0 7	TO 0 4 1 4 1 0 2 2 1 0 0 15	ST 1 0 0 1 0 2 0 0 0 0 0 0 4	BIC BS 1 0 1 0 0 0 1 1 1 0 0 0 0 4	0 0 0 2 0 0 1 1 1 0 0 0 0 0 0 0 0 0 0	+/- -1 -4 -2 1 -5 -4 -4 -1 3 2 -5 -5 -4 -4 -5 -5 -4 -4 -2 -5 -4 -4 -2 -5 -4 -4 -4 -4 -4 -4 -4 -4 -4 -4	1 st FG 3PT FT 2 nd FG 3PT FT GM FG 3PT FT		12-26 4-12 6-8 7-25 4-13 7-10 19-51 8-25 13-18	46.2% 33.3% 75% 28.0% 30.8% 70% 37.3% 32.0% 72.2%

	VOLS	OM	-						
			Points from	VOLS	OM	Period b	v Pe	riod S	corina
	· ·)	10 (1 st 8:24)	Turnovers	15	13		1st	2nd	TOT
Best Scoring Run	7(2 nd 9:12)	7(1 st 8:24)	Paint	30	20	VOLS		35	
Lead Changes		2	Second Chance	16	8	VOLS	28	35	63
Times Tied		7	Fast Breaks	8	5	ОМ	34	25	59
Time with Lead	12:57	21:59	Bench	26	25	Ow	34	20	39

NC	тад						0	le M	ketbal liSS a eman C -23 Mer	t A	laba um, T	ama uscal					o	officials	: Bart I	Lenox, R		uration: dance: 8 Ron Gro
Ole N	liss - 62		Re	cord: 8-	-6 (0-2) 3P	FT	De	hou	nds	Fo	ule					Blo	cks		_	Shoot	ing By P	oriod
NO	Name		Min	M-A	M-A	M-A		DR		PF		TP	AS	то	ST	BS	BA	+/-	.st	FG%	10-35	28.6
00	Jayveous Mo	Kinnis F		1-3	0-0	0-0	0	2	2	1	0	2	1	0	0	3	1	-5	Ľ	3PT%	2-15	13.3
3	Myles Burns	F		2-6	1-3	0-0	1	2	3	2	0	5	0	1	0	0	2	-15		FT%	1-3	33.3
4	Jaemyn Brak			6-10	1-3	1-3	2	7	9	3	3	14	0	3	2	0	0	-9	ond	FG%	14-34	41.4
2	TJ Caldwell	G	21:53	0-7	0-2	2-2	0	5	5	3	3	2	2	1	0	0	1	-4	-	3PT%	0-9	0.0
11	Matthew Mur	rell G	33:03	4-13	0-5	1-1	0	3	3	0	1	9	1	1	1	0	1	-11		FT%	11-14	78.6
10	Theo Akwuba	L	21:21	4-6	0-0	3-4	5	3	8	3	2	11	1	0	0	4	0	-14	GM	FG%	24-69	34.1
24	Daeshun Ruft	lin	22:20	5-13	0-7	3-3	0	1	1	5	2	13	3	1	1	1	0	-10		3PT%	2-24	8.3
1	Amaree Abra	m	11:46	1-5	0-2	1-2	0	2	2	1	1	3	0	2	0	0	0	-11		FT%	12-17	70.6
21	Robert Allen		04:39	0-0	0-0	1-2	3	2	5	0	2	1	0	1	0	0	0	-8	_	Dead	Ball Reb	ounds:
12	Malique Ewin		10:26	1-2	0-0	0-0	0	2	2	2	0	2	0	0	0	0	0	-6				
14	Tye Fagan		09:39	0-3	0-2	0-0	0	1	1	0	1	0	1	1	0	0	0	-6				
5	James White		03:54	0-1	0-0	0-0	0	0	0	2	0	0	0	0	0	0	0	-9				
33	Josh Mballa		01:58	0-0	0-0	0-0	0	0	0	1	0	0	0	1	0	0	0	-2				
Tear	n						6	1	7			0		1								
Tota	le			24.69	2-24	12-17	17	31	48	23	15	62	9	13	4	8	5	00				
	ima - 84		Re	cord: 12					inds		uls	то			ical	Fou	Is::N			Shoot	ing By P	eriod
Alaba	ma - 84 Name		Min	FG M-A	2-2 (2-0 3P M-A) FT M-A	Re	ebou DR	Inds TOT	Fo	FD	тр	AS	то	ical ST	Fou	IS::N DCKS BA	ONE +/-	1 st	Shoot FG%	ing By P 17-30	
NO.	ma - 84 Name Noah Clowne		Min 29:15	FG M-A 4-6	2-2 (2-0 3P M-A 1-1) FT M-A 1-3	Re OR	bou DR 6	Inds TOT 8	Fo PF	FD 4	10	AS 0	то 0	ical ST 0	Fou Blo BS	IS::N DCKS BA 0	ONE +/- 13	1 st	FG% 3PT%	17-30 5-8	56. 62.
NO. 15 24	Mame Noah Clowne Brandon Mille	r F	Min 29:15 29:26	FG M-A 4-6 7-12	2-2 (2-0 3P M-A 1-1 2-6	FT M-A 1-3 1-2	Re 0R 2 0	DR 6 5	Inds TOT 8 5	Fo PF 1 2	FD 4 2	10 17	AS 0 2	TO 0 1	ST 0 3	Fou BIC BS 1	Is::N DCks BA 0 0	+/- 13 24	Ĺ	FG% 3PT% FT%	17-30 5-8 5-8	56. 62.5
NO. 15 24 14	Mame Noah Clowne Brandon Mille Charles Bedia	r F ako C	Min 29:15 29:26 22:40	FG M-A 4-6 7-12 2-10	2-2 (2-0 3P M-A 1-1 2-6 0-1	FT M-A 1-3 1-2 0-0	В е ов 2 0 1	bou DR 6 5 5	Inds TOT 8 5 6	F0 PF 1 2 5	FD 4 2 0	10 17 4	AS 0 2 1	TO 0 1 0	ST 0 3 2	Foul BS 1 1 3	Is::N DCks BA 0 0 2	+/- 13 24 9	Ĺ	FG% 3PT% FT% FG%	17-30 5-8 5-8 12-33	56. 62.9 62.9 36.4
NO. 15 24 14 0	Mame Noah Clowne Brandon Mille Charles Bedia Jaden Bradle	r F ako C y G	Min 29:15 29:26 22:40 23:51	FG M-A 4-6 7-12 2-10 2-8	2-2 (2-0 3P M-A 1-1 2-6 0-1 0-0	FT M-A 1-3 1-2 0-0 10-12	Re OR 2 0 1	DR 6 5 5 3	Inds TOT 8 5 6 3	F0 PF 1 2 5 2	FD 4 2 0 7	10 17 4 14	AS 0 2 1 3	TO 0 1 0 1	ical ST 0 3 2 0	Bio BS 1 1 3 0	Is::N Docks BA 0 0 2 1	+/- 13 24 9 13	Ĺ	FG% 3PT% FT% FG% 3PT%	17-30 5-8 5-8 12-33 4-12	56. 62.9 62.9 36.4 33.3
NO. 15 24 14 0 1	Mame Noah Clowne Brandon Mille Charles Bedia Jaden Bradle Mark Sears	r F ako C	Min 29:15 29:26 22:40 23:51 26:19	FG M-A 4-6 7-12 2-10 2-8 5-11	2-2 (2-0 3P M-A 1-1 2-6 0-1 0-0 1-3	FT M-A 1-3 1-2 0-0 10-12 5-7	Re OR 2 0 1 0 3	DR 6 5 5 3 3	Inds TOT 8 5 6 3 6	F0 PF 1 2 5 2 2	FD 4 2 0 7 5	10 17 4 14 16	AS 0 2 1 3 1	TO 0 1 0 1 3	ical ST 0 3 2 0 1	Foul BS 1 1 3 0 0	0 0 2 1 3	+/- 13 24 9 13 10	2 nd	FG% 3PT% FT% FG% 3PT% FT%	17-30 5-8 5-8 12-33 4-12 12-17	56. 62.9 62.9 36.4 33.3 70.0
NO. 15 24 14 0 1 3	ma - 84 Name Noah Clowne Brandon Mille Charles Bedia Jaden Bradle Mark Sears Rylan Griffen	r F ako C y G	Min 29:15 29:26 22:40 23:51 26:19 16:43	FG M-A 4-6 7-12 2-10 2-8 5-11 1-2	2-2 (2-0 3P M-A 1-1 2-6 0-1 0-0 1-3 1-1	FT M-A 1-3 1-2 0-0 10-12 5-7 0-0	Re OR 2 0 1 0 3 0	2000 DR 6 5 5 3 3 0	Inds TOT 8 5 6 3 6 0	F0 PF 1 2 5 2 2 0	FD 4 2 0 7 5 0	10 17 4 14 16 3	AS 0 2 1 3 1 1	TO 0 1 0 1 3 1	ical ST 0 3 2 0 1 0	Foul BS 1 1 3 0 0 0	0 0 2 1 3 1	+/- 13 24 9 13 10 6	2 nd	FG% 3PT% FT% FG% 3PT% FT% FG%	17-30 5-8 5-8 12-33 4-12 12-17 29-63	56. 62.9 62.9 36.4 33.3 70.0 46.0
NO. 15 24 14 0 1 3 4	ma - 84 Noah Clowne Brandon Mille Charles Bedie Jaden Bradleg Mark Sears Rylan Griffen Noah Gurley	r F ako C y G G	Min 29:15 29:26 22:40 23:51 26:19 16:43 11:13	FG M-A 4-6 7-12 2-10 2-8 5-11 1-2 3-5	2-2 (2-0 3P M-A 1-1 2-6 0-1 0-0 1-3 1-1 1-2	FT M-A 1-3 1-2 0-0 10-12 5-7 0-0 0-0	Re OR 2 0 1 0 3 0 1	DR 6 5 3 3 0 1	Inds TOT 8 5 6 3 6 0 2	Fo PF 1 2 5 2 2 0 0	FD 4 2 0 7 5 0 0	10 17 4 14 16 3 7	AS 0 2 1 3 1 1 0	TO 0 1 0 1 3 1 0	ical ST 0 3 2 0 1 0 0 0	Fou BIC BS 1 1 1 3 0 0 0 0 0	Is::N BA 0 0 2 1 3 1 0	+/- 13 24 9 13 10 6 13	2 nd	FG% 3PT% FT% 3PT% FT% FG% 3PT%	17-30 5-8 5-8 12-33 4-12 12-17 29-63 9-20	56.1 62.1 62.1 36.4 33.1 70.1 46.1 45.1
NO. 15 24 14 0 1 3 4 5	ma - 84 Noah Clowne Brandon Mille Charles Bedia Jaden Bradler Mark Sears Rylan Griffen Noah Gurley Jahvon Quine	r F ako C y G G	Min 29:15 29:26 22:40 23:51 26:19 16:43 11:13 16:26	FG M-A 4-6 7-12 2-10 2-8 5-11 1-2 3-5 4-7	2-2 (2-0 3P M-A 1-1 2-6 0-1 0-0 1-3 1-1 1-2 3-5	FT M-A 1-3 1-2 0-0 10-12 5-7 0-0 0-0 0-0 0-0	Re OR 2 0 1 0 3 0 1 0 1 0	DR 6 5 3 3 0 1	Inds TOT 8 5 6 3 6 0 2 1	Fo PF 1 2 2 0 0 0	FD 4 2 0 7 5 0 0 0 0 0	10 17 4 14 16 3 7 11	AS 0 2 1 3 1 1 0 3	TO 0 1 0 1 3 1 0 0	ST 0 3 2 0 1 0 0 1	Blc BS 1 1 3 0 0 0 0 0 0	Is::N DCks BA 0 0 2 1 3 1 0 1 0 1	ONE +/- 13 13 10 6 13 6 13 6 13 6 13 6 13 6 13 14 15 16 16 17 17 18 19 19 19 10	2 nd	FG% 3PT% FT% FG% 3PT% FG% 3PT% FT%	17-30 5-8 5-8 12-33 4-12 12-17 29-63 9-20 17-25	56.1 62.1 62.1 36.4 33.1 70.1 46.1 45.1 68.1
NO. 15 24 14 0 1 3 4 5 10	ma - 84 Name Noah Clowne Brandon Mille Charles Bedi Jaden Bradley Mark Sears Rylan Griffen Noah Gurley Jahvon Quine Dom Welch	r F ako C y G G	Min 29:15 29:26 22:40 23:51 26:19 16:43 11:13 16:26 13:09	FG M-A 4-6 7-12 2-10 2-8 5-11 1-2 3-5 4-7 0-1	2-2 (2-0 3P M-A 1-1 2-6 0-1 0-0 1-3 1-1 1-2 3-5 0-1	FT M-A 1-3 1-2 0-0 10-12 5-7 0-0 0-0 0-0 0-0 0-0	Re OR 2 0 1 0 3 0 1 0 0 0	DR 6 5 3 3 0 1 1 1	Inds TOT 8 5 6 3 6 0 2 1 1	Fo PF 1 2 2 2 0 0 0 1	FD 4 2 0 7 5 0 0 0 0 0 1	10 17 4 14 16 3 7 11 0	AS 0 2 1 3 1 1 0 3 1	TO 0 1 0 1 3 1 0 0 1	ST 0 3 2 0 1 0 0 1 0 0	Blc BS 1 1 3 0 0 0 0 0 0 0 0 0 0	Is::N DCks BA 0 2 1 3 1 0 1 0 1 0 1 0	ONE +/- 13 13 10 6 13 13 6 12	2 nd	FG% 3PT% FT% FG% 3PT% FG% 3PT% FT%	17-30 5-8 5-8 12-33 4-12 12-17 29-63 9-20	56.1 62.1 62.1 36.4 33.1 70.1 46.1 45.1 68.1
NO. 15 24 14 0 1 3 4 5 10 23	ma - 84 Noah Clowne Brandon Mille Charles Bedia Jaden Bradler Mark Sears Rylan Griffen Noah Gurley Jahvon Quine Dom Welch Nick Pringle	r F ako C y G G arly	Min 29:15 29:26 22:40 23:51 26:19 16:43 11:13 16:26 13:09 09:07	FG M-A 4-6 7-12 2-10 2-8 5-11 1-2 3-5 4-7 0-1 1-1	2-2 (2-0 3P M-A 1-1 2-6 0-1 0-0 1-3 1-1 1-2 3-5 0-1 0-0	FT M-A 1-3 1-2 0-0 10-12 5-7 0-0 0-0 0-0 0-0 0-0 0-0 0-1	Re OR 2 0 1 0 3 0 1 1 1 1 1 1 1 1 1 1 1 1 1	DR 6 5 3 3 0 1 1 1 2	Inds TOT 8 5 6 3 6 0 2 1 1 3	Fo PF 1 2 5 2 2 0 0 0 1 2	FD 4 2 0 7 5 0 0 0 0 1 4	10 17 4 14 16 3 7 11 0 2	AS 0 2 1 3 1 1 0 3 1 1 1 1	TO 0 1 0 1 3 1 0 0 1 0 0 1 0	ST 0 3 2 0 1 0 0 1 0 0 1 0 0	Blc BS 1 1 3 0 0 0 0 0 0 0 0 0 0 0 0 0	BA 0 0 2 1 3 1 0 1 0 1 0 0 0	ONE +/- 13 14 13 10 6 13 13 10 6 12 1	2 nd	FG% 3PT% FT% FG% 3PT% FG% 3PT% FT%	17-30 5-8 5-8 12-33 4-12 12-17 29-63 9-20 17-25	56.1 62.1 62.1 36.4 33.1 70.1 46.1 45.1 68.1
NO. 15 24 14 0 1 3 4 5 10 23 12	ma - 84 Name Noah Clowne Brandon Mille Charles Bedia Jaden Bradle Mark Sears Rylan Griffen Noah Gurley Jahvon Quine Dom Welch Nick Pringle Delaney Hear	r F ako C y G mly rd	Min 29:15 29:26 22:40 23:51 26:19 16:43 11:13 16:26 13:09 09:07 00:37	FG M-A 4-6 7-12 2-10 2-8 5-11 1-2 3-5 4-7 0-1	2-2 (2-0 3P M-A 1-1 2-6 0-1 0-0 1-3 1-1 1-2 3-5 0-1 0-0 0-0 0-0 0-0	FT M-A 1-3 1-2 0-0 10-12 5-7 0-0 0-0 0-0 0-0 0-0 0-0 0-1 0-0	Re OR 2 0 1 0 3 0 1 0 1 0 1 0 1 0 1 0 1 0 1 0 1 0 1 0 1 0 1 0 0 1 0 0 0 0 0 0 0 0 0 0 0 0 0	DR 6 5 3 3 0 1 1 1 1 2 0	Inds TOT 8 5 6 3 6 0 2 1 1	Fo PF 1 2 5 2 2 0 0 0 0 1 2 0	FD 4 2 0 7 5 0 0 0 0 1 4 0	10 17 4 14 16 3 7 11 0 2 0	AS 0 2 1 3 1 1 0 3 1 1 1 0 0	TO 0 1 0 1 3 1 0 0 1 0 0 1 0 0	ST 0 3 2 0 1 0 0 1 0 0 1 0 0 0 0	Bic Bic Bic Bic Bic Bic Bic Bic Bic Bic Bic Bic Bic Bic Bic Bic Bic Bic Constant Constant Constant Constant Constant Constant Constant Constant Constant Constant Constant Constant Constant Constant Constant Constant Constant Constant Constant Constant Constant Constant Constant Constant Constant Constant Constant Constant Constant Constant Constant Constant Constant Constant Constant Constant Constant Constant Constant Constant Constant Constant Constant Constant Constant Constant Constant Constant Constant Constant Constant Constant Constant Constant Constant Constant Constant Constant Constant Constant Constant Constant Constant Constant Constant Constant Constant Constant Constant Constant Constant Constant Constant Constant Constant Constant Constant Constant Constant Constant Constant Constant Constant Constant Constant Constant Constant Constant Constant Constant Constant Constant Constant Constant Constant Constant Constant Constant Constant Constant Constant Constant Constant Constant Constant Constant Constant Constant Constant Constant Constant Constant Constant Constant Constant Constant Constant Constant Constant Constant Constant Constant Constant Constant Constant Constant Constant Constant Constant Constant Constant Constant Constant Constant Constant Constant Constant Constant Constant Constant Constant Constant Constant Constant Constant Constant Constant Constant Constant Constant Constant Constant Constant Constant Constant Constant Constant Constant Constant Constant	b b b b b b b b	+/- 13 24 9 13 10 6 13 6 12 1 1 1	2 nd	FG% 3PT% FT% FG% 3PT% FG% 3PT% FT%	17-30 5-8 5-8 12-33 4-12 12-17 29-63 9-20 17-25	56.1 62.1 62.1 36.4 33.1 70.1 46.1 45.1 68.1
NO. 15 24 14 0 1 3 4 5 10 23	ma - 84 Noah Clowne Brandon Mille Charles Bedia Jaden Bradler Mark Sears Rylan Griffen Noah Gurley Jahvon Quine Dom Welch Nick Pringle	r F ako C y G miy rd	Min 29:15 29:26 22:40 23:51 26:19 16:43 11:13 16:26 13:09 09:07	FG M-A 4-6 7-12 2-10 2-8 5-11 1-2 3-5 4-7 0-1 1-1 0-0	2-2 (2-0 3P M-A 1-1 2-6 0-1 0-0 1-3 1-1 1-2 3-5 0-1 0-0	FT M-A 1-3 1-2 0-0 10-12 5-7 0-0 0-0 0-0 0-0 0-0 0-0 0-1	Re OR 2 0 1 0 3 0 1 1 1 1 1 1 1 1 1 1 1 1 1	DR 6 5 3 3 0 1 1 1 2	Inds Tot 8 5 6 3 6 0 2 1 1 3 0	Fo PF 1 2 5 2 2 0 0 0 1 2	FD 4 2 0 7 5 0 0 0 0 1 4	10 17 4 14 16 3 7 11 0 2	AS 0 2 1 3 1 1 0 3 1 1 1 1	TO 0 1 0 1 3 1 0 0 1 0 0 1 0	ST 0 3 2 0 1 0 0 1 0 0 1 0 0	Blc BS 1 1 3 0 0 0 0 0 0 0 0 0 0 0 0 0	BA 0 0 2 1 3 1 0 1 0 1 0 0 0	ONE +/- 13 14 13 10 6 13 13 10 6 12 1	2 nd	FG% 3PT% FT% FG% 3PT% FG% 3PT% FT%	17-30 5-8 5-8 12-33 4-12 12-17 29-63 9-20 17-25	56.1 62.1 62.1 36.4 33.1 70.1 46.1 45.1 68.1
NO. 15 24 14 0 1 3 4 5 10 23 12 30	ma - 84 Noah Clowne Brandon Mile Charles Bedi Jaden Bradle Mark Sears Rylan Griffen Noah Gurley Jahvon Quine Dom Welch Nick Pringle Delaney Heau Adam Cottrell Jaden Quiner	r F ako C y G miy rd	Min 29:15 29:26 22:40 23:51 26:19 16:43 11:13 16:26 13:09 09:07 00:37 00:37	FG M-A 4-6 7-12 2-10 2-8 5-11 1-2 3-5 4-7 0-1 1-1 0-0 0-0	2-2 (2-0 3P M-A 1-1 2-6 0-1 0-0 1-3 1-1 1-2 3-5 0-1 0-0 0-0 0-0 0-0 0-0	FT M-A 1-3 1-2 0-0 10-12 5-7 0-0 0-0 0-0 0-0 0-0 0-1 0-0 0-0	Re OR 2 0 1 0 3 0 1 0 1 0 1 0 0 1 0 0 1 0 0 0 1 0 0 0 0 0 0 0 0 0 0 0 0 0	DR 6 5 3 3 0 1 1 1 2 0 0	inds ToT 8 5 6 3 6 0 2 1 1 1 3 0 0 0	Fo PF 1 2 2 2 0 0 0 1 2 0 0 0 1 2 0 0 0 0 0 0 0 0 0 0 0 0 0	FD 4 2 0 7 5 0 0 0 0 1 4 0 0	10 17 4 14 16 3 7 11 0 2 0 0	AS 0 2 1 3 1 1 0 3 1 1 0 0 0	TO 0 1 0 1 3 1 0 0 1 0 0 0 0 0 0	ST 0 3 2 0 1 0 0 1 0 0 0 0 0 0 0 0 0	Bic Bic Bic Bic Bic Bic Bic Bic Bic Bic Bic Bic Bic Bic Bic Bic Bic Bic Bic Bic Bic Bic Constant Constant Constant Constant Constant Constant Constant Constant Constant Constant Constant Constant Constant Constant Constant Constant Constant Constant Constant Constant Constant Constant Constant Constant Constant Constant Constant Constant Constant Constant Constant Constant Constant Constant Constant Constant Constant Constant Constant Constant Constant Constant Constant Constant Constant Constant Constant Constant Constant Constant Constant Constant Constant Constant Constant Constant Constant Constant Constant Constant Constant Constant Constant Constant Constant Constant Constant Constant Constant Constant Constant Constant Constant Constant Constant Constant Constant Constant Constant Constant Constant Constant Constant Constant Constant Constant Constant Constant Constant Constant Constant Constant Constant Constant Constant Constant Constant Constant Constant Constant Constant Constant Constant Constant Constant Constant Constant Constant Constant Constant Constant Constant Constant Constant Constant Constant Constant Constant Constant Constant Constant Constant Constant Constant Constant Constant Constant Constant Constant Constant Constant Constant Constant Constant Constant Constant Constant Constant Constant Constant Constant Constant Constant Constant Constant Constant Constant Constant Constant Constant Constant Constant Constant Constant Constant Constant Constant Constan	BA 0 0 2 1 3 1 0 1 0 0 0 0 0 0 0 0 0 0 0 0 0	+/- 13 24 9 13 10 6 13 6 12 1 1 1 1 1	2 nd	FG% 3PT% FT% FG% 3PT% FG% 3PT% FT%	17-30 5-8 5-8 12-33 4-12 12-17 29-63 9-20 17-25	56.1 62.1 62.1 36.4 33.1 70.1 46.1 45.1 68.1
NO. 15 24 14 0 1 3 4 5 10 23 12 30 34	ma - 84 Name Noah Clowne Brandon Mille Charles Bedit Jadhen Bradley Mark Sears Rylan Griffen Noah Gurley Jahvon Quine Dom Weich Nick Pringle Delaney Heaa Adam Cottrell Jaden Quiner n	r F ako C y G miy rd	Min 29:15 29:26 22:40 23:51 26:19 16:43 11:13 16:26 13:09 09:07 00:37 00:37	FG M-A 4-6 7-12 2-10 2-8 5-11 1-2 3-5 4-7 0-1 1-1 0-0 0-0	2-2 (2-0 3P M-A 1-1 2-6 0-1 1-2 3-5 0-1 1-2 3-5 0-1 0-0 0-0 0-0 0-0 0-0 0-0 0-0	FT M-A 1-3 1-2 0-0 10-12 5-7 0-0 0-0 0-0 0-0 0-0 0-1 0-0 0-0	Re OR 2 0 1 0 3 0 1 0 0 1 0 0 0 0 0 0 0 0 0 0 0 0 0	DR 6 5 3 3 0 1 1 1 1 2 0 0 0 0	inds Tot 8 5 6 3 6 0 2 1 1 1 3 0 0 0 0 0	Fo PF 1 2 2 2 0 0 0 1 2 0 0 0 1 2 0 0 0 0 0 0 0 0 0 0 0 0 0	FD 4 2 0 7 5 0 0 0 0 1 4 0 0 0 0 0	10 17 4 14 16 3 7 11 0 2 0 0 0 0	AS 0 2 1 3 1 1 0 3 1 1 0 0 0	TO 0 1 0 1 3 1 0 0 1 0 0 0 0 0 0 0	ST 0 3 2 0 1 0 0 1 0 0 0 0 0 0 0 0 0	Bic Bic Bic Bic Bic Bic Bic Bic Bic Bic Bic Bic Bic Bic Bic Bic Bic Bic Bic Bic Bic Bic Constant Constant Constant Constant Constant Constant Constant Constant Constant Constant Constant Constant Constant Constant Constant Constant Constant Constant Constant Constant Constant Constant Constant Constant Constant Constant Constant Constant Constant Constant Constant Constant Constant Constant Constant Constant Constant Constant Constant Constant Constant Constant Constant Constant Constant Constant Constant Constant Constant Constant Constant Constant Constant Constant Constant Constant Constant Constant Constant Constant Constant Constant Constant Constant Constant Constant Constant Constant Constant Constant Constant Constant Constant Constant Constant Constant Constant Constant Constant Constant Constant Constant Constant Constant Constant Constant Constant Constant Constant Constant Constant Constant Constant Constant Constant Constant Constant Constant Constant Constant Constant Constant Constant Constant Constant Constant Constant Constant Constant Constant Constant Constant Constant Constant Constant Constant Constant Constant Constant Constant Constant Constant Constant Constant Constant Constant Constant Constant Constant Constant Constant Constant Constant Constant Constant Constant Constant Constant Constant Constant Constant Constant Constant Constant Constant Constant Constant Constant Constant Constant Constant Constant Constant Constant Constant Constant Constant Constan	BA 0 0 2 1 3 1 0 1 0 0 0 0 0 0 0 0 0 0 0 0 0	+/- 13 24 9 13 10 6 13 6 12 1 1 1 1 1	2 nd	FG% 3PT% FT% FG% 3PT% FG% 3PT% FT%	17-30 5-8 5-8 12-33 4-12 12-17 29-63 9-20 17-25	56.1 62.1 62.1 36.4 33.1 70.1 46.1 45.1 68.1
NO. 15 24 14 0 1 3 4 5 10 23 12 30 34 Tear	ma - 84 Name Noah Clowne Brandon Mille Charles Bedit Jadhen Bradley Mark Sears Rylan Griffen Noah Gurley Jahvon Quine Dom Weich Nick Pringle Delaney Heaa Adam Cottrell Jaden Quiner n	r F ako C y G srly d l y	Min 29:15 29:26 22:40 23:51 26:19 16:43 11:13 16:26 13:09 09:07 00:37 00:37	FG M-A 4-6 7-12 2-10 2-8 5-11 1-2 3-5 4-7 0-1 1-1 0-0 0-0 0-0 0-0 29-63	2-2 (2-0 3P M-A 1-1 2-6 0-1 1-2 3-5 0-1 1-2 3-5 0-1 0-0 0-0 0-0 0-0 0-0 0-0 0-0	FT M-A 1-3 1-2 0-0 10-12 5-7 0-0 0-0 0-0 0-0 0-0 0-0 0-0 0	Re OR 2 0 1 0 3 0 1 0 0 1 0 0 1 0 0 1 0 0 1 0 1 0 1 0 1 0 0 1 0 0 1 0 0 1 0 0 1 0 0 1 0 0 1 0 0 1 0 0 1 0 0 1 0 0 0 1 0 0 1 0 0 1 0 0 0 1 0 0 0 0 1 0 0 0 0 1 0 0 0 0 0 1 0 0 0 0 0 1 0 0 0 0 0 1 0 0 0 0 0 1 0 0 0 0 0 0 0 0 0 0 0 0 0	DR 6 5 5 3 3 0 1 1 1 2 0 0 0 0 3	inds Tot 8 5 6 0 2 1 1 1 3 0 0 0 0 0 4	Fo PF 1 2 5 2 2 0 0 0 0 1 2 0 0 0 1 2 0 0 0	FD 4 2 0 7 5 0 0 0 0 1 4 0 0 0 0 0	10 17 4 14 16 3 7 11 0 2 0 0 0 0 0 0	AS 0 2 1 3 1 1 0 3 1 1 0 0 0 0 13	TO 0 1 0 1 3 1 0 0 1 0 0 0 0 0 0 7	ST 0 3 2 0 1 0 0 1 0 0 0 0 0 0 0 0 0 7	Bic BS 1 1 3 0 0 0 0 0 0 0 0 0 0 0 0 0	BA 0 0 0 0 2 1 3 1 0 1 0 1 0 0 0 0 0 0 0 0 0 0 0 0 0	+/- 13 24 9 13 10 6 13 6 12 1 1 1 1 1 1	2 nd	FG% 3PT% FT% FG% 3PT% FG% 3PT% FT%	17-30 5-8 5-8 12-33 4-12 12-17 29-63 9-20 17-25	56. 62. 36. 33. 70. 46. 45. 68.
NO. 15 24 14 0 1 3 4 5 10 23 12 30 34 Tear Tota	ma - 84 Name Noah Clowne Brandon Mille Charles Bedia Jaden Bradle Mark Sears Rylan Griffen Dom Weich Nick Pringle Delaney Heaa Adam Cottrell Jaden Quiner n	r F ako C y G erly d ly OM	Min 29:15 29:26 22:40 23:51 26:19 16:43 11:13 16:26 13:09 09:07 00:37 00:37 00:37	Cord: 12 FG M-A 4-6 7-12 2-10 2-8 5-511 1-2 3-5 5-511 1-2 3-5 5-511 1-2 3-5 4-7 0-1 1-1 1-1 0-0 0-0 0-0 0-0 29-63	2-2 (2-0 3P M-A 1-1 2-6 0-1 0-0 1-3 1-1 1-2 3-5 0-1 0-0 0-0 0-0 0-0 0-0 0-0 0-0	FT M-A 1-3 1-2 0-0 10-12 5-7 0-0 0-0 0-0 0-0 0-0 0-0 0-0 0	Re OR 2 0 1 0 3 0 1 0 0 1 0 0 1 0 0 1 9	DR 6 5 5 3 3 0 1 1 1 2 0 0 0 0 3	inds TOT 8 5 6 3 6 0 2 1 1 1 3 0 0 0 0 4 39	Fo PF 1 2 5 2 2 0 0 0 0 1 2 0 0 0 1 2 0 0 0	FD 4 2 0 7 5 0 0 0 0 1 4 0 0 0 23	10 17 4 14 16 3 7 11 0 2 0 0 0 0 0 84	AS 0 2 1 3 1 1 0 3 1 1 0 0 0 0 13 Te	TO 0 1 0 1 3 1 0 0 1 0 0 0 0 0 7 echn	ST 0 3 2 0 1 0 0 1 0 0 0 0 0 0 0 0 0 7 ical	Foul Blc BS 1 1 3 0 0 0 0 0 0 0 0 0 0 0 0 0	IS::N BA 0 0 2 1 3 1 0 1 0 0 0 0 0 0 8 IS::N	<pre>> +/- 13 24 9 13 10 6 13 6 12 1 1 1 1 222</pre>	2 nd	FG% 3PT% FT% FG% 3PT% FG% 3PT% FT%	17-30 5-8 5-8 12-33 4-12 12-17 29-63 9-20 17-25	56. 62. 36. 33. 70. 46. 45. 68.
NO. 15 24 14 0 1 3 4 5 10 23 12 30 34 Tear Tota	ma - 84 Name Noah Clowne Brandon Mille Charles Bedit Jadhen Bradley Mark Sears Rylan Griffen Noah Gurley Jahvon Quine Dom Weich Nick Pringle Delaney Heaa Adam Cottrell Jaden Quiner n	r F ako C y G srly d l y	Min 29:15 29:26 22:40 23:51 26:19 16:43 11:13 16:26 13:09 09:07 00:37 00:37 00:37	Cord: 12 FG M-A 4-6 7-12 2-10 2-8 5-511 1-2 3-5 5-511 1-2 3-5 5-511 1-2 3-5 4-7 0-1 1-1 1-1 0-0 0-0 0-0 0-0 29-63	2-2 (2-0 3P M-A 1-1 2-6 0-1 0-0 1-3 1-1 1-2 3-5 0-1 0-0 0-0 0-0 0-0 0-0 0-0 0-0	FT M-A 1-3 1-2 0-0 10-12 5-7 0-0 0-0 0-0 0-0 0-0 0-1 0-0 10-2 10-12	Re OR 2 0 1 0 3 0 1 0 0 1 0 0 1 0 0 1 9	DR 6 5 3 3 0 1 1 1 2 0 0 0 3 30 0 0	Inds TOT 8 5 6 3 6 0 2 1 1 3 0 0 0 4 39 M A	Fo PF 2 2 2 0 0 0 1 2 0 0 0 1 2 0 0 0 1 5	FD 4 2 0 7 5 0 0 0 0 1 4 0 0 0 23	10 17 4 14 16 3 7 11 0 2 0 0 0 0 0 84	AS 0 2 1 3 1 1 0 3 1 1 0 0 0 1 1 1 0 0 0 0 1 1 1 0 0 0 0 0 0 0 0 0 0 0 0 0	TO 0 1 0 1 3 1 0 0 1 0 0 0 0 0 0 7 Peri	ST 0 3 2 0 1 0 0 1 0 0 0 0 0 0 0 0 0 0 0 0 0 0	Foul Blc BS 1 1 3 0 0 0 0 0 0 0 0 0 0 5 Foul	Is::N DCks BA 0 0 2 1 3 1 0 1 0 0 0 0 0 0 0 0 0 1 1 1 0 0 0 0 1 3 1 0 0 1 3 1 0 0 1 3 1 0 0 1 1 0 0 1 1 0 0 0 1 1 0 0 0 1 1 0 0 0 1 1 0 0 0 1 1 0 0 0 1 1 0 0 0 0 1 1 0 0 0 0 0 0 0 0 0 0 0 0 0	<pre>> +/- 13 24 9 13 10 6 13 6 12 1 1 1 1 222</pre>	2 nd	FG% 3PT% FT% FG% 3PT% FG% 3PT% FT%	17-30 5-8 5-8 12-33 4-12 12-17 29-63 9-20 17-25	56. 62. 36. 33. 70. 46. 45. 68.
NO. 15 24 14 0 1 3 4 5 10 23 12 30 34 Tear Tota Bigg	ma - 84 Name Noah Clowne Brandon Mille Charles Bedia Jaden Bradle Mark Sears Rylan Griffen Dom Weich Nick Pringle Delaney Heaa Adam Cottrell Jaden Quiner n	r F sko C y G srly d y OM 3 (1 st 15:11);	Min 29:15 29:26 22:40 23:51 26:19 16:43 11:13 16:26 13:09 09:07 00:37 00:37 00:37	Cord: 12 FG M-A 4-6 7-12 2-10 2-8 5-11 1-2 2-8 5-11 1-2 -3-5 4-7 0-1 1-1 0-0 0-0 0-0 0-0 0-0 29-63 A 14:46)	2-2 (2-0 3P M-A 1-1 2-6 0-1 0-0 1-3 1-1 1-2 3-5 0-1 0-0 0-0 0-0 0-0 0-0 0-0 0-0	FT M-A 1-3 1-2 0-0 10-12 5-7 0-0 0-1 0-0 0-0 0-0 0-0 0-0 17-25 ts from rovers	Re OR 2 0 1 0 3 0 1 0 0 1 0 0 1 0 0 1 9	DR 6 5 3 3 0 1 1 1 2 0 0 0 3 30 0 0	Inds Tot 8 5 6 3 6 2 1 3 0 0 4 39	Fo PF 1 2 2 2 2 0 0 0 1 2 0 0 0 1 2 0 0 0 1 5 5 2 2 2 0 0 0 1 2 0 0 0 1 2 5 2 2 0 0 0 1 1 2 0 5 1 5 1 2 0 5 1 1 2 0 5 1 1 2 0 1 1 1 2 1 1 2 1 1 2 1 1 2 1 1 1 1	FD 4 2 0 7 5 0 0 0 1 4 0 0 0 23 P	10 17 4 14 16 3 7 11 0 2 0 0 0 0 0 0 84	AS 0 2 1 3 1 1 0 0 0 13 Te d by	TO 0 1 0 1 3 1 0 0 1 0 0 1 0 0 0 0 0 7 echn St	ST 0 3 2 0 1 0 0 1 0 0 0 0 0 0 0 0 0 0 0 0 0 0	Foul Blc BS 1 1 1 3 0 0 0 0 0 0 0 0 0 0 0 0 0 0 0 0	Is::N BA 0 0 2 1 3 1 0 1 1 0 0 0 0 0 0 0 0 0 0 0 0 0	<pre>> +/- 13 24 9 13 10 6 13 6 12 1 1 1 1 222</pre>	2 nd	FG% 3PT% FT% FG% 3PT% FG% 3PT% FT%	17-30 5-8 5-8 12-33 4-12 12-17 29-63 9-20 17-25	56. 62. 36. 33. 70. 46. 45. 68.
NO. 15 24 14 0 1 3 4 5 10 23 12 30 34 Tear Tota Bigg	ma - 84 Name Noah Clowne Brandon Mille Charles Bedi Jaden Bradley Mark Sears Rylan Griffen Nack Pringle Delancy Hea Adam Cottrell Jaden Quiner n Is sest lead	r F sko C y G srly d y OM 3 (1 st 15:11);	Min 29:15 29:26 22:40 23:51 16:43 11:13 16:26 13:09 09:07 00:37 00:37 00:37 00:37 00:37	Cord: 12 FG M-A 4-6 7-12 2-10 2-8 5-11 1-2 2-8 5-11 1-2 -3-5 4-7 0-1 1-1 0-0 0-0 0-0 0-0 0-0 29-63 A 14:46)	2-2 (2-0 3P M-A 1-1 2-6 0-1 1-2 3-5 0-1 1-2 3-5 0-1 1-2 3-5 0-1 0-0 0-0 0-0 0-0 0-0 0-0 0-0 0-0 0-0	FT M-A 1-3 1-2 0-0 10-12 5-7 0-0 0-1 0-0 0-0 0-0 0-0 0-0 17-25 ts from rovers	Re OR 2 0 1 0 3 0 1 0 0 1 0 0 1 9 1 9	Bool DR 6 5 5 3 0 1 1 1 2 0 0 3 30 0 0 3 30 0	Inds Tot 8 5 6 3 6 2 1 3 0 0 4 39 M A 6 16	Fo PF 1 2 5 2 2 0 0 0 0 1 2 0 0 0 1 5 15	FD 4 2 0 7 5 0 0 0 1 4 0 0 0 23 P	10 17 4 14 16 3 7 11 0 2 0 0 0 0 0 84	AS 0 2 1 3 1 1 0 3 1 1 0 0 0 1 1 1 0 0 0 0 1 1 1 0 0 0 0 0 0 0 0 0 0 0 0 0	TO 0 1 0 1 3 1 0 0 1 0 0 1 0 0 0 0 0 7 echn St	ST 0 3 2 0 1 0 0 1 0 0 0 0 0 0 0 0 0 0 0 0 0 0	Foul Blc BS 1 1 3 0 0 0 0 0 0 0 0 0 0 5 Foul	Is::N BA 0 0 2 1 3 1 0 1 1 0 0 0 0 0 0 0 0 0 0 0 0 0	<pre>> +/- 13 24 9 13 10 6 13 6 12 1 1 1 1 222</pre>	2 nd	FG% 3PT% FT% FG% 3PT% FG% 3PT% FT%	17-30 5-8 5-8 12-33 4-12 12-17 29-63 9-20 17-25	56.1 62.1 62.1 36.4 33.1 70.1 46.1 45.1 68.1
NO. 15 24 14 0 1 3 4 5 10 23 12 30 34 Tear Tota Bigg Bess Lead	ma - 94 Name Noah Clowne Brandon Mille Charles Bedi Jaden Bradley Mark Sears Rylan Griffen Dahwa Cuirley Jahwan Cuirley Jahwan Cuirley Delaney Heai Adam Cottrell Jaden Cuirley Jaden Cuirley Isaden Cuirley Isaden Cuirley Isaden Search Isaden Search Sea	r F kko C y G G rfly d 3 (1 st 15:11) 6(2 nd 12:57)	Min 29:15 29:26 23:51 26:19 16:43 11:13 16:26 09:07 00:37 00:37 27:(2 nd) 9(1 st):2	Cord: 12 FG M-A 4-6 7-12 2-10 2-8 5-11 1-2 2-8 5-11 1-2 -3-5 4-7 0-1 1-1 0-0 0-0 0-0 0-0 0-0 29-63 A 14:46)	2-2 (2-0 3P M-A 1-1 2-6 0-1 1-2 3-5 0-1 1-2 3-5 0-1 1-2 3-5 0-1 1-2 3-5 0-1 0-0 0-0 0-0 0-0 0-0 0-0 0-0 0-0 0-0	FT MA 1-3 1-2 0-0 10-12 5-7 0-0 0-0 0-0 0-0 0-0 0-0 0-0 17-25 17-25 ts from overs t	Re OR 2 0 1 0 3 0 1 0 0 1 0 0 1 0 0 1 0 0 1 0 0 1 0 0 1 0 0 1 0 0 1 0 0 1 0 0 1 0 0 1 0 0 0 1 0 0 0 0 0 0 0 0 0 0 0 0 0	Bool DR 6 5 5 3 0 1 1 1 2 0 0 3 30 0 6 6 7 30	Inds Tot 8 5 6 3 6 0 2 1 3 0 0 4 39 M A 6 6 6	Fo PF 1 2 5 2 2 0 0 0 1 2 0 0 0 1 2 0 0 0 1 2 0 0 0 1 2 2 38	FD 4 2 0 7 5 0 0 0 1 4 0 0 0 23 P	10 17 4 14 16 3 7 11 0 2 0 0 0 0 0 0 84	AS 0 2 1 3 1 1 0 0 0 13 Te d by	TO 0 1 0 1 3 1 0 0 1 0 0 0 0 0 0 7 7 7 7 7 7 7 7 7 7 7 7 7	ST 0 3 2 0 1 0 0 1 0 0 0 0 0 0 0 0 0 0 0 0 0 0	Foul Blc BS 1 1 1 3 0 0 0 0 0 0 0 0 0 0 0 0 0 0 0 0	Is::N BA 0 0 2 1 3 1 0 1 0 0 0 0 0 0 0 0 0 0 0 0 0	<pre>>>>>>>>>>>>>>>>>>>>>>>>>>>>>>>>>>>></pre>	2 nd	FG% 3PT% FT% FG% 3PT% FG% 3PT% FT%	17-30 5-8 5-8 12-33 4-12 12-17 29-63 9-20 17-25	56.7 62.5 62.5 36.4 33.3 70.6 46.0 45.0 68.0

I Changes 2 Second Chance 16 14 OM 23 39	
	5 14 OW 23 39
es Tied 3 Fast Breaks 4 10 ALA 44 40	10 11 11 10
e with Lead 03:13 35:10 Bench 30 23 ALA 44 40	23 ALA 44 40

	liss - 54		Re	cord: 8-	7 (0-3)	Ċ)le	Miss 23 Hu	ketbal at N mphrey 23 Me	Aiss Coli	issi	ppi Starl	St.				Offi	cials: D	oug Sl		Game Du Attend	ne: 1:15 PM ration: 2:03 ance: 9,295 Todd Austin
				FG	3P	FT	Re	bou	nds	Fo	uls	ΤР	AS	то	OT	Blo	cks	+/-		Shootin	ng By Pe	riod
NO.	Name		Min	M-A	M-A	M-A	OR	DR	тот	PF	FD	IP	AS	10	51	BS	BA	+/-	1 st	FG%	7-25	28.0%
3	Myles Burns	F	37:49	1-8	0-1	3-3	3	7	10	2	2	5	2	3	2	0	0	-11		3PT%	1-5	20.0%
4	Jaemyn Brakefield	F	34:48	4-6	1-3	1-2	2	5	7	1	1	10	0	1	0	1	0	-9		FT%	8-12	66.7%
10	Theo Akwuba	F	14:00	0-0	0-0	0-0	0	0	0	3	1	0	0	3	1	1	0	-10	2nd	FG%	12-28	42.9%
2	TJ Caldwell	G	24:23	2-8	2-4	2-2	1	2	3	2	1	8	1	0	0	0	0	3		3PT%	3-12	25.0%
11	Matthew Murrell	G	37:18	7-16	1-7	4-5	1	0	1	2	4	19	2	3	0	0	0	-11		FT%	4-5	80%
24	Daeshun Ruffin		13:33	1-8	0-2	0-0	0	0	0	5	0	2	3	1	1	0	1	-11	GM	FG%	19-53	35.8%
00	Jayveous McKinnis		21:52	2-4	0-0	0-3	1	5	6	3	3	4	0	0	0	2	0	-1		3PT%	4-17	23.5%
1	Amaree Abram		07:52	1-1	0-0	0-0	0	2	2	0	0	2	0	1	0	0	0	-1		FT%	12-17	70.6%
21	Robert Allen		08:25	1-2	0-0	2-2	1	2	3	3	2	4	1	2	1	0	0	1	-	Dead	Ball Rebo	unds: 3, 2
Tear	n					•	2	0	2			0		1								
Tota	ls			19-53	4-17	12-17	11	23	34	21	14	54	9	15	5	4	1	-10				
Micci	ssippi St 64		Po	cord: 12		n							Te	echr	ical	Fou	s::N	ONE				

GAME 15 • at MISSISSIPPI STATE • JAN. 7

Missi	ssippi St 64		Re	cord: 12								_	_					_	-		
				FG	3P	FT	Re	bou	nds	Fo	uls	тр	AS	то	ст	Blo	cks	+/-	Shooti	ng By Pe	riod
NO.	Name		Min	M-A	M-A	M-A	OR	DR	тот	PF	FD		AS	10	31	BS	BA	+/-	1 st FG%	10-32	31.3%
0	D.J. Jeffries	F	27:40	2-8	1-5	1-6	0	8	8	1	4	6	1	0	4	0	0	-3	3PT%	1-5	20.0%
1	Tolu Smith	F	14:47	5-7	0-0	2-3	4	1	5	4	2	12	1	3	1	0	1	-3	FT%	5-6	83.3%
4	Cameron Matthews	F	31:23	2-9	0-1	1-2	2	3	5	1	5	5	5	2	1	0	1	5	2 nd FG%	13-26	50.0%
10	Dashawn Davis	G	19:21	1-4	1-2	1-3	0	0	0	2	2	4	2	0	2	0	0	2	3PT%	4-10	40.0%
11	Eric Reed, Jr.	G	28:30	3-9	2-3	1-2	5	3	8	3	1	9	1	0	1	0	1	7	FT%	8-20	40%
2	Jamel Horton Jr.		06:04	0-0	0-0	0-0	1	0	1	0	0	0	0	0	0	0	0	-1	GM FG%	23-58	39.7%
3	Shakeel Moore		22:13	2-6	1-3	2-2	1	1	2	0	2	7	3	3	2	0	0	15	3PT%	5-15	33.3%
13	Will McNair Jr.		25:13	5-7	0-0	3-4	1	6	7	1	3	13	0	0	0	1	1	13	FT%	13-26	50.0%
14	Tyler Stevenson		07:29	0-3	0-0	1-2	1	1	2	1	1	1	1	0	1	0	0	3	Dead	Ball Rebo	unds: 6,
12	KeShawn Murphy		17:20	3-5	0-1	1-2	2	1	3	1	1	7	1	1	0	0	0	12			
Tear	n						0	1	1			0		0							
Tota	lls			23-58	5-15	13-26	17	25	42	14	21	64	15	9	12	1	4	10			
													T	chn	leal	Foul	s: N	ONE			

 OLE
 MSU

 7 (2nd 12:43)
 13 (2nd 1:22)

 DLE
 MSU
 Points from
 OLE
 MSU
 Period by Period Scoring

 Begsest lead
 7 (2rd 12:43)
 13 (2rd 12:24)
 Turnovers
 9
 10
 1st
 2nd
 ToT

 Best Scoring Run
 7(2rd 12:43)
 13 (2rd 12:43)
 Paint
 24
 34
 54

 Lead Changes
 5
 Second Chance
 12
 15
 14
 2nd
 0LE
 23
 31
 54

 Times Tide
 2
 Fast Breaks
 16
 11
 MSU
 26
 38
 64

GAME 16 • vs. AUBURN • JAN. 10

NC	ад				01/10/2	C 3 The Sar	A dy an	ubu d Joh	ketbal I rn a n Blaci 23 Mer	t Ole Pavi	e M	liss at Ole		Oxford	i, Mist	ş.		lialata	. Inc Li	indaau D	Game D Atten	ime: 8:00 F uration: 2:1 dance: 5,9 Byron Jarn
Aubu	rn - 82		Re	cord: 13	3-3 (3-1)											01	iciais	. JUE L	nusay, r	ai Auarris,	Byron Jan
				FG	3P	FT		bou		Fou		TP	AS	то	ST	Blo		+/-			ing By P	
	Name		Min	M-A	M-A	M-A	OR		TOT		FD		-	-	-	BS	BA		1 st	FG%	13-33	39.4%
2	Jaylin William Johni Broome		30:42 30:08	5-8 8-13	0-2	2-3 3-4	1	2	3 11	3	3	12 19	5 3	3	2	0	0	0		3PT% FT%	1-8 7-8	12.5% 87.5%
4	Chris Moore	F F	02:24	0-1	0-0	0-0	0	0	0	4	3	0	0	0	1	0	2	-4		FI%	17-28	60.7%
1	Wendell Gree		32:32	5-15	2-5	11-11	2	3	5	0	8	23	7	2	3	0	2	4	2"	3PT%	3-6	
12	Zep Jasper	G	19:40	1-2	1-2	0-0	2	1	1	3	0	3	1	2	0	0	2	*		SP1%	3-6	50.0% 78.6%
22	Allen Flanigan		34:06	6-12	1-2	2-2	0	5	5	1	1	15	2	0	0	0	2	0	~	FI%	30-61	49.2%
0	K.D. Johnson		20:20	2-5	0-1	0.2	0	1	1	2	1	4	1	0	1	0	0	1	Giv	3PT%	4-14	49.2%
3	Tre Donaldsor		07:28	0-0	0-0	0-0	0	0	0	1	1	0	0	0	0	0	0	5		FT%	18-22	81.8%
44	Dylan Cardwe		09:52	2-3	0-0	0-0	1	3	4	0	0	4	0	1	0	0	1	6				ounds: 1.
21	Yohan Traore		09:18	1-2	0-1	0-0	0	0	0	1	0	2	0	1	0	0	0	9		Deau	Dun Heu	001105.1,
24	Lior Berman		03:30	0-0	0-0	0-0	0	0	ō	1	0	0	ō	0	Ō	0	õ	2				
Tear	n						5	3	8		-	0		1		-	-					
Tota	le			30-61	4-14	18-22	12	26	38	17	17	82	19	10	8	1	8	9				
)le N	liss - 73		Re	cord: 8-	8 (0-4) 3P	FT	Re	bou		Foi		70				Foul	s::N	ONE		Shoot	ing By P	eriod
	liss - 73 Name		Re				Re	bou		Foi		ТР	Te AS	chn TO	ical ST		s::N		1 st	Shooti FG%	ing By P 12-31	
	Name Myles Burns	F	Min 20:10	FG M-A 3-5	3P M-A 0-0	FT M-A 0-0	OR 1	bou DR 2	nds	Foi PF	JIS FD 3	TP	AS 2	TO	ST	Blo BS	s::No	+/- 3	1 st			38.7% 30.8%
NO.	Name Myles Burns Jaemyn Brak	efield F	Min 20:10 32:08	FG M-A	3P M-A	FT M-A 0-0 2-2	OR	bou DR 2 4	nds тот	Fou	JIS FD	6 12	AS	то	ST	Blo BS 1	s::No cks BA 0 0	+/- 3 -6	1 st	FG%	12-31	38.7% 30.8%
NO. 3 4 10	Name Myles Burns Jaemyn Brake Theo Akwuba	efield F	Min 20:10 32:08 25:47	FG M-A 3-5 4-9 1-3	3P M-A 0-0 2-5 0-0	FT M-A 0-0 2-2 0-2	OR 1 0 1	bou DR 2 4 3	nds TOT 3 4 4	Foi PF 0 2 4	JIS FD 3 1	6 12 2	AS 2 3 0	TO 2 1	ST 2 1	Blo BS 1 1 5	s::Ne BA 0 0	+/- 3 -6 -9	Ĺ	FG% 3PT% FT% FG%	12-31 4-13 7-7 12-24	38.7% 30.8% 100% 50.0%
NO. 3 4 10 2	Name Myles Burns Jaemyn Brak Theo Akwuba TJ Caldwell	efield F F G	Min 20:10 32:08 25:47 22:40	FG M-A 3-5 4-9 1-3 1-4	3P M-A 0-0 2-5 0-0 0-2	FT M-A 0-0 2-2 0-2 0-2	OR 1 0 1 0	bou DR 2 4 3 1	nds TOT 3 4 4 1	For PF 0 2 4 3	JIS FD 3 1 1 0	6 12 2 2	AS 2 3 0 1	TO 2 1 1 1	ST 2 1 0 2	Blo BS 1 1 5 0	s::Ne BA 0 0 0 0	+/- 3 -6 -9 -3	Ĺ	FG% 3PT% FT% FG% 3PT%	12-31 4-13 7-7 12-24 5-12	38.7% 30.8% 100% 50.0% 41.7%
NO. 3 4 10 2 11	Name Myles Burns Jaemyn Brak Theo Akwuba TJ Caldwell Matthew Murr	efield F F G	Min 20:10 32:08 25:47 22:40 38:52	FG M-A 3-5 4-9 1-3 1-4 7-16	3P M-A 0-0 2-5 0-0 0-2 2-8	FT M-A 0-0 2-2 0-2 0-0 8-8	OR 1 0 1 0 1	bou DR 2 4 3 1 5	nds TOT 3 4 4 1 6	Foi PF 0 2 4 3 0	JIS FD 3 1 1 0 8	6 12 2 2 24	AS 2 3 0 1 4	TO 2 1 1 1 1	2 1 0 2 0	Blo BS 1 1 5 0 0	s::No bcks BA 0 0 0 0 0 0 0	+/- 3 -6 -9 -3 -9	2 ^{nc}	FG% 3PT% FT% FG% 3PT% FT%	12-31 4-13 7-7 12-24 5-12 9-11	38.7% 30.8% 100% 50.0% 41.7% 81.8%
NO. 3 4 10 2 11 12	Name Myles Burns Jaemyn Brak Theo Akwuba TJ Caldwell Matthew Murr Malique Ewin	efield F F G rell G	Min 20:10 32:08 25:47 22:40 38:52 10:13	FG M-A 3-5 4-9 1-3 1-4 7-16 0-1	3P M-A 0-0 2-5 0-0 0-2 2-8 0-0	FT M-A 0-0 2-2 0-2 0-0 8-8 2-2	OR 1 0 1 0 1 1 1	bou DR 2 4 3 1 5 2	nds TOT 3 4 4 1 6 3	Foi PF 0 2 4 3 0 0	JIS FD 3 1 1 0 8 1	6 12 2 24 2	AS 2 3 0 1 4 0	TO 2 1 1 1 1 0	ST 2 1 0 2 0	Blo BS 1 1 5 0 0 0	s::No bcks BA 0 0 0 0 0 0 0	+/- 3 -6 -9 -3 -9 0	2 ^{nc}	FG% 3PT% FT% FG% 3PT% FT% FG%	12-31 4-13 7-7 12-24 5-12 9-11 24-55	38.7% 30.8% 100% 50.0% 41.7% 81.8%
NO. 3 4 10 2 11 12 1	Name Myles Burns Jaemyn Brak Theo Akwuba TJ Caldwell Matthew Murr Malique Ewin Amaree Abrar	efield F F G rell G	Min 20:10 32:08 25:47 22:40 38:52 10:13 12:04	FG M-A 3-5 4-9 1-3 1-4 7-16 0-1 2-5	3P M-A 0-0 2-5 0-0 0-2 2-8 0-0 1-3	FT M-A 0-0 2-2 0-2 0-2 0-0 8-8 2-2 0-0	OR 1 0 1 0 1 1 1 0	bou 2 4 3 1 5 2 3	nds TOT 3 4 4 1 6 3 3	For PF 0 2 4 3 0 0 4	FD 3 1 1 0 8 1 0	6 12 2 24 2 5	AS 2 3 0 1 4 0 1	TO 2 1 1 1 1 2 2	ST 2 1 0 2 0 0 1	Blo BS 1 1 5 0 0 0 1	s::No BA 0 0 0 0 0 0 0 0 0	+/- 3 -6 -9 -3 -9 0 -8	2 ^{nc}	FG% 3PT% FT% 3PT% FT% FG% 3PT%	12-31 4-13 7-7 12-24 5-12 9-11 24-55 9-25	38.7% 30.8% 100% 50.0% 41.7% 81.8% 43.6% 36.0%
NO. 3 4 10 2 11 12 1 21	Name Myles Burns Jaemyn Brak Theo Akwuba TJ Caldwell Matthew Murr Malique Ewin Amaree Abrar Robert Allen	efield F F G rell G	Min 20:10 32:08 25:47 22:40 38:52 10:13 12:04 08:30	FG M-A 3-5 4-9 1-3 1-4 7-16 0-1 2-5 1-2	3P M-A 0-0 2-5 0-0 0-2 2-8 0-0 1-3 0-0	FT M-A 0-0 2-2 0-2 0-0 8-8 2-2 0-0 0-0 0-0	OR 1 0 1 0 1 1 0 1 1 0 1	bou DR 2 4 3 1 5 2 3 0	nds TOT 3 4 4 1 6 3 3 3 1	PF 0 2 4 3 0 0 4 1	JIS FD 3 1 1 0 8 1 0 0 0	6 12 2 24 2 5 2	AS 2 3 0 1 4 0 1 2	TO 2 1 1 1 1 2 0 2 0	ST 2 1 0 2 0 0 1 0	Blo BS 1 1 5 0 0 0 1 0 1	s::No BA 0 0 0 0 0 0 0 0 0 1	-9 -8 -2	2 ^{nc}	FG% 3PT% FT% 4 FG% 3PT% FT% 3PT% FT%	12-31 4-13 7-7 12-24 5-12 9-11 24-55 9-25 16-18	38.7% 30.8% 100% 50.0% 41.7% 81.8% 43.6% 36.0% 88.9%
NO. 3 4 10 2 11 12 1 21 24	Name Myles Burns Jaemyn Brake Theo Akwuba TJ Caldwell Matthew Murr Malique Ewin Amaree Abrar Robert Allen Daeshun Ruff	efield F F G rell G m	Min 20:10 32:08 25:47 22:40 38:52 10:13 12:04	FG M-A 3-5 4-9 1-3 1-4 7-16 0-1 2-5	3P M-A 0-0 2-5 0-0 0-2 2-8 0-0 1-3 0-0 1-3	FT M-A 0-0 2-2 0-2 0-2 0-0 8-8 2-2 0-0	OR 1 0 1 0 1 1 1 0	bou 2 4 3 1 5 2 3	nds TOT 3 4 4 1 6 3 3	For PF 0 2 4 3 0 0 4	FD 3 1 1 0 8 1 0 0 1	6 12 2 24 2 5 2 5 2 5	AS 2 3 0 1 4 0 1 2 0	TO 2 1 1 1 1 2 0 2 0 2	ST 2 1 0 2 0 0 1	Blo BS 1 1 5 0 0 0 1 0 0 1 0 0	s::No BA 0 0 0 0 0 0 0 0 0	+/- 3 -6 -9 -3 -9 0 -8 -2 -9	2 ^{nc}	FG% 3PT% FT% 4 FG% 3PT% FT% 3PT% FT%	12-31 4-13 7-7 12-24 5-12 9-11 24-55 9-25 16-18	38.7% 30.8% 100% 50.0% 41.7% 81.8% 43.6% 36.0% 88.9%
NO. 3 4 10 2 11 12 1 21	Name Myles Burns Jaemyn Brak Theo Akwuba TJ Caldwell Matthew Murr Malique Ewin Amaree Abrar Robert Allen	efield F F G rell G m	Min 20:10 32:08 25:47 22:40 38:52 10:13 12:04 08:30 10:39	FG M-A 3-5 4-9 1-3 1-4 7-16 0-1 2-5 1-2 1-2 1-4	3P M-A 0-0 2-5 0-0 0-2 2-8 0-0 1-3 0-0	FT M-A 0-0 2-2 0-2 0-0 8-8 2-2 0-0 0-0 0-0 2-2	OR 1 0 1 0 1 1 0 1 1 0 1 1 1 1 1 1 1 1 1 1 1 1 1	bou DR 2 4 3 1 5 2 3 0 0 0	nds TOT 3 4 4 1 6 3 3 3 1 0	PF 0 2 4 3 0 0 4 1 2	JIS FD 3 1 1 0 8 1 0 0 0	6 12 2 24 2 5 2	AS 2 3 0 1 4 0 1 2	TO 2 1 1 1 1 2 0 2 0	ST 2 1 0 2 0 0 1 0 0	Blo BS 1 1 5 0 0 0 1 0 1	s::No bcks BA 0 0 0 0 0 0 0 0 0 0 0 0 0 0 0 0 0 0	+/- 3 -6 -9 -3 -9 0 -8 -2	2 ^{nc}	FG% 3PT% FT% 4 FG% 3PT% FT% 3PT% FT%	12-31 4-13 7-7 12-24 5-12 9-11 24-55 9-25 16-18	38.7% 30.8% 100% 50.0% 41.7% 81.8% 43.6% 36.0% 88.9%
NO. 3 4 10 2 11 12 1 21 24 00	Name Myles Burns Jaemyn Brak Theo Akwuba TJ Caldwell Matthew Murr Malique Ewin Amaree Abrar Robert Allen Daeshun Ruff Jayveous Mc	efield F F G rell G m	Min 20:10 32:08 25:47 22:40 38:52 10:13 12:04 08:30 10:39 04:00	FG M-A 3-5 4-9 1-3 1-4 7-16 0-1 2-5 1-2 1-4 0-1 0-1	3P M-A 0-0 2-5 0-0 0-2 2-8 0-0 1-3 0-0 1-3 0-0 1-3 0-0	FT M-A 0-0 2-2 0-2 0-0 8-8 2-2 0-0 0-0 2-2 0-0	OR 1 0 1 0 1 1 0 1 1 0 1 1 0 1 1 1 1 1 1 1 1 1 1 1 1 1	bou DR 2 4 3 1 5 2 3 0 0 0 0	nds TOT 3 4 4 1 6 3 3 1 0 1 1	PF 0 2 4 3 0 0 4 1 2 1	FD 3 1 1 0 8 1 0 0 1 0 1 0	6 12 2 24 2 5 2 5 2 5 0	AS 2 3 0 1 4 0 1 2 0 0	TO 2 1 1 1 1 1 2 0 2 0 2 0	ST 2 1 0 2 0 0 1 0 0 0 0	Blo BS 1 1 5 0 0 0 0 1 0 0 0 0 0 0	s::N bcks BA 0 0 0 0 0 0 0 0 0 0 0 0 0 0 0 0 0 0	+/- 3 -6 -9 -3 -9 0 -8 -2 -9 0	2 ^{nc}	FG% 3PT% FT% 4 FG% 3PT% FT% 3PT% FT%	12-31 4-13 7-7 12-24 5-12 9-11 24-55 9-25 16-18	38.7% 30.8% 100% 50.0% 41.7% 81.8% 43.6% 36.0% 88.9%
NO. 3 4 10 2 11 12 1 21 21 24 00 14	Name Myles Burns Jaemyn Brak Theo Akwuba TJ Caldwell Matthew Murr Malique Ewin Amaree Abrar Robert Allen Daeshun Ruff Jayveous Mc Tye Fagan James White	efield F F G rell G m	Min 20:10 32:08 25:47 22:40 38:52 10:13 12:04 08:30 10:39 04:00 13:06	FG M-A 3-5 4-9 1-3 1-4 7-16 0-1 2-5 1-2 1-4 0-1 4-5	3P M-A 0-0 2-5 0-0 0-2 2-8 0-0 1-3 0-0 1-3 0-0 3-4	FT M-A 0-0 2-2 0-2 0-0 8-8 2-2 0-0 8-8 2-2 0-0 0-0 2-2 0-0 2-2	OR 1 0 1 1 0 1 1 1 1 1 1 1 1 1 1 1 1 1	bou DR 2 4 3 1 5 2 3 0 0 0 0 0 2	nds TOT 3 4 4 4 1 6 3 3 3 1 0 1 2	For PF 0 2 4 3 0 0 4 1 2 1 0	JIS FD 3 1 1 0 8 1 0 8 1 0 1 0 1 0 2	6 12 2 2 2 4 2 5 2 5 0 13	AS 2 3 0 1 4 0 1 2 0 0 1	TO 2 1 1 1 1 1 2 0 2 0 2 0 1	ST 2 1 0 2 0 0 1 0 0 1 0 0 0 0 0 0	Blo BS 1 1 5 0 0 0 0 1 0 0 0 0 0 0 0	CKS BA 0 0 0 0 0 0 0 0 0 0 0 0 0 0 0 0 0 0	+/- 3 -6 -9 -3 -9 0 -8 -2 -9 0 -2	2 ^{nc}	FG% 3PT% FT% 4 FG% 3PT% FT% 3PT% FT%	12-31 4-13 7-7 12-24 5-12 9-11 24-55 9-25 16-18	38.7% 30.8% 100% 50.0% 41.7% 81.8% 43.6% 36.0% 88.9%
NO. 3 4 10 2 11 12 1 21 24 00 14 5	Name Myles Burns Jaemyn Brak, Theo Akwuba TJ Caldweil Matthew Murr Malique Ewin Amaree Abrar Robert Allen Daeshun Ruff Jayveous Mc Tye Fagan James White n	efield F F G rell G m	Min 20:10 32:08 25:47 22:40 38:52 10:13 12:04 08:30 10:39 04:00 13:06	FG M-A 3-5 4-9 1-3 1-4 7-16 0-1 2-5 1-2 1-4 0-1 4-5	3P M-A 0-0 2-5 0-0 0-2 2-8 0-0 1-3 0-0 1-3 0-0 3-4	FT M-A 0-0 2-2 0-2 0-0 8-8 2-2 0-0 8-8 2-2 0-0 0-0 2-2 0-0 2-2	OR 1 0 0 1 0 0 1 0 0 1 0 0 1 0 0 1 0 0 0 1 0 0 0 0 0 0 0 0 0 0 0 0 0	bou DR 2 4 3 1 5 2 3 0 0 0 0 0 2 0	nds TOT 3 4 4 4 1 6 3 3 1 0 1 2 0	For PF 0 2 4 3 0 0 4 1 2 1 0 0	JIS FD 3 1 1 0 8 1 0 8 1 0 1 0 1 0 2	6 12 2 2 2 4 2 5 2 5 0 13 0	AS 2 3 0 1 4 0 1 2 0 0 1	TO 2 1 1 1 1 1 0 2 0 2 0 1 0 1 0	ST 2 1 0 2 0 0 1 0 0 1 0 0 0 0 0 0	Blo BS 1 1 5 0 0 0 0 1 0 0 0 0 0 0 0	CKS BA 0 0 0 0 0 0 0 0 0 0 0 0 0 0 0 0 0 0	+/- 3 -6 -9 -3 -9 0 -8 -2 -9 0 -2	2 ^{nc}	FG% 3PT% FT% 4 FG% 3PT% FT% 3PT% FT%	12-31 4-13 7-7 12-24 5-12 9-11 24-55 9-25 16-18	38.7% 30.8% 100% 50.0% 41.7% 81.8% 43.6% 36.0% 88.9%
NO. 3 4 10 2 11 12 1 21 24 00 14 5 Tear	Name Myles Burns Jaemyn Brak, Theo Akwuba TJ Caldweil Matthew Murr Malique Ewin Amaree Abrar Robert Allen Daeshun Ruff Jayveous Mc Tye Fagan James White n	efield F F G rell G m	Min 20:10 32:08 25:47 22:40 38:52 10:13 12:04 08:30 10:39 04:00 13:06	FG M-A 3-5 4-9 1-3 1-4 7-16 0-1 2-5 1-2 1-4 0-1 4-5 0-0	3P M-A 0-0 2-5 0-0 0-2 2-8 0-0 1-3 0-0 1-3 0-0 3-4 0-0 3-4 0-0	FT M-A 0-0 2-2 0-2 0-0 8-8 2-2 0-0 2-2 0-0 2-2 0-0 2-2 0-0	OR 1 0 0 1 0 0 1 0 0 0 0 0 0 0 0 0 0 0 0 0	bou DR 2 4 3 1 5 2 3 0 0 0 0 2 0 0 0	nds TOT 3 4 4 1 6 3 3 1 0 1 2 0 0 0	For PF 0 2 4 3 0 0 4 1 2 1 0 0	JIS FD 3 1 1 0 8 1 0 8 1 0 0 1 0 2 0	6 12 2 2 4 2 5 2 5 0 13 0 0	AS 2 3 0 1 4 0 1 2 0 0 1 2 0 1 1 0 1 1 4	TO 2 1 1 1 1 1 2 0 2 0 2 0 1 0 1 0 0 1 1 0 0	ST 2 1 0 2 0 0 1 0 0 0 0 0 0 6	Blo BS 1 1 5 0 0 0 0 1 0 0 0 0 0 0 0 0 0 0 0 0	S::No BA 0 0 0 0 0 0 0 0 0 0 0 0 0	+/- 3 -6 -9 -3 -9 0 -8 -2 -9 0 -2 0 -2 0 -2 0 -2 0 -2 0 -2 -9 -2 -9 -2 -9 -2 -9 -9 -2 -9 -9 -9 -9 -9 -9 -9 -9 -9 -9	2 ^{nc}	FG% 3PT% FT% 4 FG% 3PT% FT% 3PT% FT%	12-31 4-13 7-7 12-24 5-12 9-11 24-55 9-25 16-18	38.7% 30.8% 100% 50.0% 41.7% 81.8% 43.6% 36.0% 88.9%
NO. 3 4 10 2 11 12 1 21 24 00 14 5 Tear	Name Myles Burns Jaemyn Brak, Theo Akwuba TJ Caldweil Matthew Murr Malique Ewin Amaree Abrar Robert Allen Daeshun Ruff Jayveous Mc Tye Fagan James White n	efield F F G rell G m	Min 20:10 32:08 25:47 22:40 38:52 10:13 12:04 08:30 10:39 04:00 13:06	FG M-A 3-5 4-9 1-3 1-4 7-16 0-1 2-5 1-2 1-4 0-1 4-5 0-0 24-55	3P M-A 0-0 2-5 0-0 0-2 2-8 0-0 1-3 0-0 1-3 0-0 1-3 0-0 3-4 0-0 9-25	FT M-A 0-0 2-2 0-2 0-0 8-8 2-2 0-0 0-0 2-2 0-0 2-2 0-0 2-2 0-0 16-18	OR 1 0 1 0 1 0 1 0 1 0 1 0 1 0 0 0 6	bou DR 2 4 3 1 5 2 3 0 0 0 2 0 0 2 2 0 0 2 2 2	nds TOT 3 4 4 1 6 3 3 1 0 1 2 0 0 28	PF 0 2 4 3 0 0 4 1 2 1 0 0 17	FD 3 1 1 0 8 1 0 1 0 2 0 17 17	6 12 2 2 2 2 2 2 2 2 2 5 2 5 0 13 0 0 73	AS 2 3 0 1 4 0 1 2 0 0 1 0 1 1 0 1 1 2 0 1 1 4 0 1 1 2 0 1 1 4 0 1 1 4 0 1 1 4 0 1 1 4 0 1 1 4 0 1 1 4 0 0 1 1 4 0 1 1 2 0 0 1 1 4 0 0 1 1 1 4 0 0 1 1 1 1 1 1 1 1 1 1 1 1 1	TO 2 1 1 1 1 1 0 2 0 1 0 0 1 0 0 1 1 0 0 1 1 0 2 0 1 0 2 0 1 0 2 0 1 0 1 0 1 0 0 0 0 0 0 0 0 0 0 0 0 0	ST 2 1 0 2 0 0 1 0 0 0 0 0 0 0 0 0 0 0 0 0	Blo BS 1 1 5 0 0 0 1 0 0 0 0 0 0 0 8 Fouls	S::No BA 0 0 0 0 0 0 0 0 0 0 0 0 0 0 0 0 0 0	+/- 3 -6 -9 -3 -9 0 -8 -2 -9 0 -2 0 -2 0 -2 0 -2 0 -2 0 -2 -9 -2 -9 -2 -9 -2 -9 -9 -2 -9 -9 -9 -9 -9 -9 -9 -9 -9 -9	2 ^{nc}	FG% 3PT% FT% 4 FG% 3PT% FT% 3PT% FT%	12-31 4-13 7-7 12-24 5-12 9-11 24-55 9-25 16-18	38.7% 30.8% 100% 50.0% 41.7% 81.8% 43.6% 36.0% 88.9%
NO. 3 4 10 2 11 12 1 21 24 00 14 5 Tear Tota	Name Myles Burns Jaemyn Brak, Theo Akwuba TJ Caldweil Matthew Murr Malique Ewin Amaree Abrar Robert Allen Daeshun Ruff Jayveous Mc Tye Fagan James White n	efield F G rell G m Kinnis	Min 20:10 32:08 25:47 22:40 38:52 10:13 12:04 08:30 10:39 04:00 13:06 01:51	FG M-A 3-5 4-9 1-3 1-4 7-16 0-1 2-5 1-2 1-4 0-1 4-5 0-0 24-55	3P M-A 0-0 2-5 0-0 0-2 2-8 0-0 1-3 0-0 1-3 0-0 1-3 0-0 3-4 0-0 9-25 9-25	FT M-A 0-0 2-2 0-2 0-2 0-0 8-8 8-2 2-2 0-0 0-0 2-2 0-0 2-2 0-0 16-18	OR 1 0 1 0 1 0 1 0 1 0 1 0 1 0 0 0 6	bou DR 2 4 3 1 5 2 3 0 0 0 0 2 0 0 0	nds TOT 3 4 4 1 6 3 3 1 0 1 2 0 0 28 wrn	For PF 0 2 4 3 0 0 4 1 2 1 0 0 17 OM	FD 3 1 1 0 8 1 0 1 0 2 0 17 17	6 12 2 2 2 2 2 2 2 2 2 5 2 5 0 13 0 0 73	AS 2 3 0 1 4 0 1 2 0 0 1 0 1 1 0 1 1 2 0 1 1 4 0 1 1 2 0 1 1 4 0 1 1 4 0 1 1 4 0 1 1 4 0 1 1 4 0 1 1 4 0 0 1 1 4 0 1 1 1 2 0 0 1 1 4 0 0 1 1 1 4 0 0 1 1 1 1 1 1 1 1 1 1 1 1 1	TO 2 1 1 1 1 1 2 0 2 0 1 0 0 1 0 0 1 1 0 0 1 1 1 1 1 1 1 1 1 1 1 1 0 2 0 0 1 1 1 1 1 1 1 1 1 1 1 1 1	ST 2 1 0 2 0 0 1 0 0 0 0 0 0 0 0 0 0 0 0 0	Blo BS 1 1 5 0 0 0 0 1 0 0 0 0 0 0 0 0 8 Foul: Score	s::No backs BA 0 0 0 0 0 0 0 0 0 0 0 0 0	+/- 3 -6 -9 -3 -9 0 -8 -2 -9 0 -2 0 -2 0 -2 0 -2 0 -2 0 -2 -9 -2 -9 -2 -9 -2 -9 -9 -2 -9 -9 -9 -8 -9 -9 -9 -8 -9 -8 -9 -9 -8 -9 -9 -8 -8 -9 -8 -8 -9 -8 -9 -8 -8 -9 -8 -9 -8 -8 -9 -8 -9 -8 -9 -8 -9 -8 -8 -9 -8 -8 -9 -8 -8 -9 -8 -8 -9 -8 -8 -9 -8 -8 -9 -8 -8 -9 -9 -8 -8 -9 -8 -8 -9 -8 -8 -8 -8 -8 -8 -8 -8 -8 -8	2 ^{nc}	FG% 3PT% FT% 4 FG% 3PT% FT% 3PT% FT%	12-31 4-13 7-7 12-24 5-12 9-11 24-55 9-25 16-18	38.7% 30.8% 100% 50.0% 41.7% 81.8% 43.6% 36.0% 88.9%
NO. 3 4 10 2 11 12 1 21 24 00 14 5 Tear Tota Bigg	Name Myles Burns Jaemyn Brak Theo Akwuba Mathew Murr Malique Ewin Amaree Abrar Robert Allen Jayveous Mc Tye Fagan James White n	efield F a F rell G m Kinnis Auburn 14 (2 nd 9:29)	Min 20:10 32:08 25:47 22:40 38:52 10:13 12:04 08:30 10:39 04:00 13:06 01:51	FG M-A 3-5 4-9 1-3 1-4 7-16 0-1 2-5 1-2 1-4 0-1 4-5 0-0 24-55 3:27)	3P M-A 0-0 2-5 0-0 0-2 2-8 0-0 1-3 0-0 1-3 0-0 1-3 0-0 3-4 0-0 9-25	FT M-A 0-0 2-2 0-2 0-2 0-0 8-8 8-2 2-2 0-0 0-0 2-2 0-0 2-2 0-0 16-18	OR 1 0 1 0 1 0 1 0 1 0 1 0 1 0 0 0 6	bou DR 2 4 3 1 5 2 3 0 0 0 2 0 0 2 2 0 0 2 2 7 4 0 0 0 2 2 0 0 0 2 2 4 3 0 0 0 2 2 0 0 0 2 2 4 3 0 0 0 0 1 0 0 0 0 0 0 0 0 0 0 0 0 0 0	nds TOT 3 4 4 1 6 3 3 1 0 1 2 0 0 28 urn 3	PF 0 2 4 3 0 0 4 1 2 1 0 0 17	FD 3 1 1 0 8 1 0 1 0 2 0 17 17	6 12 2 2 4 2 5 2 5 0 13 0 0 73 Perio	AS 2 3 0 1 4 0 1 2 0 1 0 1 0 1 1 0 1 1 5 C 1 1 2 0 1 1 5 C 1 1 2 0 1 1 5 C 1 1 5 C C C C C C C C C C C C C	TO 2 1 1 1 1 1 2 0 2 0 1 0 0 1 1 0 0 1 1 1 1 0 2 0 1 1 1 1 1 0 2 0 1 1 1 1 1 1 1 0 2 0 1 1 1 1 1 1 0 2 0 1 1 1 1 1 0 2 0 1 1 1 1 1 1 1 1 1 1 1 1 1	ST 2 1 0 2 0 1 0 0 1 0 0 0 0 0 0 0 0 0 0 0 0 0	BIO BS 1 1 5 0 0 0 0 1 0 0 0 0 0 0 0 0 8 Fouls Score d T	s::N backs bac	+/- 3 -6 -9 -3 -9 0 -8 -2 -9 0 -2 0 -2 0 -2 0 -2 0 -2 0 -2 -9 -2 -9 -2 -9 -2 -9 -9 -2 -9 -9 -9 -8 -9 -9 -9 -8 -9 -8 -9 -9 -8 -9 -9 -8 -8 -9 -8 -8 -9 -8 -9 -8 -8 -9 -8 -9 -8 -8 -9 -8 -9 -8 -9 -8 -9 -8 -8 -9 -8 -8 -9 -8 -8 -9 -8 -8 -9 -8 -8 -9 -8 -8 -9 -8 -8 -9 -9 -8 -8 -9 -8 -8 -9 -8 -8 -8 -8 -8 -8 -8 -8 -8 -8	2 ^{nc}	FG% 3PT% FT% 4 FG% 3PT% FT% 3PT% FT%	12-31 4-13 7-7 12-24 5-12 9-11 24-55 9-25 16-18	38.7% 30.8% 100% 50.0% 41.7% 81.8% 43.6% 36.0% 88.9%
NO. 3 4 10 2 11 12 1 21 21 21 21 21 21	Name Myles Burns Jaemyn Brak Theo Akwuba Ti Catkwell Matthew Murr Malique Ewin Amaree Abra Amaree Abra Manare Abra Jayveous Mc Tye Fagan James White n is jest lead	efield F a F rell G m Kinnis Auburn 14 (2 nd 9:29)	Min 20:10 32:08 25:47 22:40 38:52 10:13 12:04 08:30 10:39 04:00 13:06 01:51 01:51 OM 7 (1 st 13 7(1 st 15	FG M-A 3-5 4-9 1-3 1-4 7-16 0-1 2-5 1-2 1-4 0-1 4-5 0-0 24-55 227) 229	3P M-A 0-0 2-5 0-0 0-2 2-8 0-0 1-3 0-0 1-3 0-0 1-3 0-0 1-3 3-4 0-0 9-25 9-25 Points Turno Paint	FT M-A 0-0 2-2 0-2 0-2 0-0 8-8 8-2 2-2 0-0 0-0 2-2 0-0 2-2 0-0 16-18	OR 1 0 1 0 1 0 1 0 1 0 0 0 0 6	bou DR 2 4 3 1 5 2 3 0 0 2 0 0 2 2 0 0 2 2 4 3 1 5 2 3 0 0 0 2 2 4 3 1 5 2 3 0 0 0 2 2 4 3 1 5 2 3 0 0 0 1 2 1 5 2 3 0 0 0 1 1 5 2 3 0 0 1 1 5 2 3 0 0 1 1 5 2 3 0 0 1 1 5 2 3 0 0 1 1 5 2 1 1 5 2 3 0 0 1 1 5 2 2 3 0 0 1 1 5 2 2 1 1 5 2 1 1 5 2 2 1 1 5 2 2 1 1 5 2 2 1 1 5 2 1 1 5 2 1 1 1 1 1 1 1 1 1 1 1 1 1	nds <u>TOT</u> 3 4 4 1 6 3 1 0 1 2 0 0 28 urn 3 6	For PF 0 2 4 3 0 4 1 2 1 0 0 17 OM 9	FD 3 1 1 0 8 1 0 1 0 2 0 17 17	6 12 2 2 4 2 5 2 5 0 13 0 0 73 Perio	AS 2 3 0 1 4 0 1 2 0 0 1 0 1 1 0 1 1 2 0 1 1 4 0 1 1 2 0 1 1 4 0 1 1 4 0 1 1 4 0 1 1 4 0 1 1 4 0 1 1 4 0 0 1 1 4 0 1 1 1 2 0 0 1 1 4 0 0 1 1 1 4 0 0 1 1 1 1 1 1 1 1 1 1 1 1 1	TO 2 1 1 1 1 1 2 0 2 0 1 0 0 1 0 0 1 1 0 0 1 1 1 1 1 1 1 1 1 1 1 1 0 2 0 0 1 1 1 1 1 1 1 1 1 1 1 1 1	ST 2 1 0 2 0 1 0 0 1 0 0 0 0 0 0 0 0 0 0 0 0 0	BIO BS 1 1 5 0 0 0 0 1 0 0 0 0 0 0 0 0 8 Fouls Score d T	s::No backs BA 0 0 0 0 0 0 0 0 0 0 0 0 0	+/- 3 -6 -9 -3 -9 0 -8 -2 -9 0 -2 0 -2 0 -2 0 -2 0 -2 0 -2 -9 -2 -9 -2 -9 -2 -9 -9 -2 -9 -9 -9 -8 -9 -9 -9 -8 -9 -8 -9 -9 -8 -9 -9 -8 -8 -9 -8 -8 -9 -8 -9 -8 -8 -9 -8 -9 -8 -8 -9 -8 -9 -8 -9 -8 -9 -8 -8 -9 -8 -8 -9 -8 -8 -9 -8 -8 -9 -8 -8 -9 -8 -8 -9 -8 -8 -9 -9 -8 -8 -9 -8 -8 -9 -8 -8 -8 -8 -8 -8 -8 -8 -8 -8	2 ^{nc}	FG% 3PT% FT% 4 FG% 3PT% FT% 3PT% FT%	12-31 4-13 7-7 12-24 5-12 9-11 24-55 9-25 16-18	eriod 38.7% 30.8% 100% 50.0% 41.7% 43.6% 36.0% 88.9% ounds: 1,1
NO. 3 4 10 2 11 12 1 21 21 21 21 24 00 14 5 Tear Bigg Best Leac	Name Myles Burns Jaemyn Brak Theo Akwuba Theo Akwuba TJ Caldwell Matthew Murn Mailque Ewin Amaree Abrar Robert Allen Daeshun Ruff Jayveous Mc Tye Fagan James White π Is set lead	efield F a F G G rell G in Kinnis	Min 20:10 32:08 25:47 22:40 38:52 10:13 12:04 08:30 10:39 04:00 13:06 01:51 01:51 OM 7 (1 st 13 7(1 st 15	FG M-A 3-5 4-9 1-3 1-4 1-4 7-16 0-1 2-5 1-2 1-4 4-5 0-0 24-55 29	3P M-A 0-0 2-5 0-0 0-2 2-8 0-0 1-3 0-0 1-3 0-0 1-3 0-0 1-3 0-0 1-3 0-0 1-3 0-0 1-3 0-0 1-3 0-0 1-3 0-0 1-3 0-0 1-3 0-0 1-3 0-0 1-3 0-0 1-3 1-3 0-0 1-3 1-3 1-3 1-3 1-3 1-3 1-3 1-3	FT M-A 0-0 2-2 0-2 0-0 8-8 2-2 0-0 0-0 2-2 0-0 2-2 0-0 2-2 0-0 16-18 s from vers	OR 1 0 1 0 1 0 1 0 1 0 0 0 0 6	bou DR 2 4 3 1 5 2 3 0 0 0 2 0 0 2 2 0 0 2 2 3 1 5 2 3 0 0 0 2 2 4 3 1 5 2 3 0 0 0 0 2 4 3 1 5 2 3 0 0 0 0 1 2 3 0 0 0 0 0 1 1 1 1 1 1 1 1 1 1 1 1 1	nds TOT 3 4 4 1 6 3 1 0 1 2 0 0 28 wrn 3 6 7	For PF 0 2 4 3 0 4 1 2 1 0 0 17 OM 9 26	FD 3 1 1 0 8 1 0 1 0 2 0 17 17	6 12 2 2 24 2 5 2 5 0 13 0 0 73 Peric	AS 2 3 0 1 4 0 1 2 0 1 0 1 0 1 1 0 1 1 0 1 1 5 1 1 2 0 1 1 5 1 1 5 1 1 5 1 1 5 1 1 5 1 1 1 1 1 1 1 1 1 1 1 1 1	TO 2 1 1 1 1 1 2 0 2 0 1 0 0 1 1 0 0 1 1 1 1 0 2 0 1 1 1 1 1 0 2 0 1 1 1 1 1 1 1 0 2 0 1 1 1 1 1 1 0 2 0 1 1 1 1 1 0 2 0 1 1 1 1 1 1 1 1 1 1 1 1 1	ST 2 1 0 2 0 0 1 0 0 0 0 0 0 0 0 0 0 0 0 0	BIO BS 1 1 5 0 0 0 0 1 0 0 0 0 0 0 0 0 0 0 5 COI 8 5 5 0 0 0 0 0 1 8 5 5 8 7 1 1 5 7 9 0 0 0 0 9 8 5 7 1 1 5 7 9 7 9 9 8 9 7 9 9 9 9 9 9 9 9 9 9 9 9	s::N backs bac	+/- 3 -6 -9 -3 -9 0 -8 -2 -9 0 -2 0 -2 0 -2 0 -2 0 -2 0 -2 -9 -2 -9 -2 -9 -2 -9 -9 -2 -9 -9 -9 -9 -9 -9 -9 -9 -9 -9	2 ^{nc}	FG% 3PT% FT% 4 FG% 3PT% FT% 3PT% FT%	12-31 4-13 7-7 12-24 5-12 9-11 24-55 9-25 16-18	38.7% 30.8% 100% 50.0% 41.7% 81.8% 43.6% 36.0% 88.9%

GAME 17 • vs. GEORGIA • JAN. 14

BOX SCORES

NC					01/14/23	The S		Geo and J		at (Die I avilion	Aiss at Ole		Oxfor	d, Mis	s.					Game Du	e: 12:00 P ration: 1:5 lance: 6,11
	8							202	2-23 M	en's l	Baske	tball			Off	icials-	Anth	onv Jo	xdan Ste	ven Andi	wson Co	rtnev Gree
eor	ia - 62		Re	cord: 13	-4 (3-1)										-			,				,
				FG	3P	FT	F	lebo	unds	F	ouls	TP	AS	то	ST	Blo	ocks	+/-		Shooti	ng By Pe	eriod
NO.	Name		Min	M-A	M-A	M-A	0	R DF	TOT 8	P	F FD		2	10	31	BS	BA	- /-	1 st	FG%	10-28	35.7%
12	Matthew-Alexander Moncrieffe	F	28:19	2-5	0-0	3-4	з	2	5	1	3	7	0	0	0	1	1	6		3PT% FT%	2-9 8-9	22.2% 88.9%
23	Braelen Bridges	С	24:29	3-6	0-0	2-2	1	2	3	C	3	8	1	4	1	0	0	-1	and	FG%	11-31	35.5%
0	Terry Roberts	G	33:21	5-20	2-9	2-2	1	6	7	2		14	5	1	1	0	1	3	-	3PT%	5-13	38.5%
3	Kario Oquendo	G	27:43	5-10	3-4	2-2	1	1	2	1	3	15	0	2	0	0	1	-7		FT%	5-5	100%
13	Mardrez McBride	G	11:31	1-3	1-3	0-0	C	1	1	C	0	3	0	0	0	0	0	-2		FG%	21-59	35.6%
4	Jusaun Holt		17:09	0-2	0-1	0-0	1	3	4	2	1	0	0	2	2	0	1	13		3PT%	7-22	31.8%
5	Frank Anselem		15:31	2-3	0-0	0-0	1	2	3	0	0	4	1	0	0	2	0	5		FT%	13-14	92.9%
1	Jabri Abdur-Rahim		15:06	1-4	1-2	0-0	2	1	3	1	0	3	0	0	1	0	0	-3			-	unds: 0.
11	Justin Hill		19:57	2-4	0-1	4-4	2	2	4	2	2	8	4	2	1	0	0	5		Dead	ball neod	unds: 0,
15	Jailyn Ingram		06:54	0-2	0-2	0-0	C	1	1	C	0	0	0	0	0	0	0	1				
Fear	n						3	3	6			0		0								
lota	s			21-59	7-22	13-1-	1 1	5 24	1 39	g	14	62	11	11	6	3	4	4				
le N	iss - 58		Re	FG	9 (0-5) 3P	FT	Re	bou	nds	Fo	uls					Blo	cks		1	Shootii	ng By Pe	eriod
NO.	Name		Min	M-A	M-A	M-A	OR	DR	тот	PF	FD	TP	AS	то	ST	BS	BA	+/-	1 st	FG%	13-27	48.1%
4	Jaemyn Brakefield	F	25:09	3-6	0-0	1-3	1	5	6	3	3	7	0	1	0	0	0	-1	11	3PT%	0-6	0.0%
10	Theo Akwuba	F	08:21	1-1	0-0	0-0	0	2	2	1	0	2	0	1	0	0	0	1		FT%	3-5	60%
1	Amaree Abram	G	29:45	6-16	0-6	0-0	1	1	2	0	1	12	5	1	1	0	0	12	2nd	FG%	12-32	37.5%
11	Matthew Murrell	G	37:29	4-12	2-7	3-3	0	4	4	1	2	13	4	1	2	0	0	-3	11	3PT%	3-13	23.1%
14	Tye Fagan	G	07:47	1-2	0-0	0-0	0	2	2	0	0	2	1	2	0	0	0	-3		FT%	2-3	66.7%
00	Jayveous McKinnis		26:47	3-5	0-0	1-2	1	5	6	2	2	7	0	1	0	3	0	-4	GM	FG%	25-59	42 4%
3	Myles Burns		22:06	3-5	0-1	0-0	0	4	4	2	0	6	1	3	2	0	1	-11		3PT%	3-19	15.8%
2	TJ Caldwell		12:39	1-2	0-1	0-0	0	0	0	2	1	2	1	0	0	1	0	-13	11 -	FT%	5-8	62.5%
21	Robert Allen		07:41	0-1	0-1	0-0	0	0	0	2	0	0	0	0	0	0	0	0	1	Dead	Ball Reb	unds: 2.
5	James White		12:59	2-5	1-3	0-0	0	0	0	1	0	5	1	0	0	0	0	3	1	- 540		
33	Josh Mballa		09:17	1-4	0-0	0-0	2	0	2	0	0	2	0	0	0	0	2	-1	1			
Tear	n						5	1	6			0		1					1			
Γota	ls			25-59	3-19	5-8	10	24	34	14	9	58	13	11	5	4	3	-4	1			
													т	echn	ical	Fou	ls::N	IONE				
	UG		OM		oints			110	3 0													

	UG	OW		Points from	UG	MO	-			
Biggest lead	t cond t o th	a cond to any			UG	-	Perio	od by F	eriod :	Scoring
55		6 (2 nd 16:09)		Turnovers	8	13		1st	2nd	TOT
Best Scoring Run	8(2 nd 1:04)	7(2 nd 16:09)		Paint	28	32	UG		32	
Lead Changes	1	20	1	Second Chance	13	7	UG	30	32	62
Times Tied		5	1	Fast Breaks	0	14	ом	29	29	58
Time with Lead	14:31	21:14	1	Bench	15	22	OM	29	29	38

GAME 19 • at ARKANSAS • JAN. 21

GAME 18 • at SOUTH CAROLINA • JAN. 17

GAME 20 • vs. MISSOURI • JAN. 24



ELS UDDIN JNUXFURD Utalilias REBELS	
GAME 21 • at OKLAHOMA STATE • JAN. 28	GAME 22 • vs. KENTUCKY • JAN. 31
GAME 23 • at VANDERBILT • FEB. 4	GAME 24 • at GEORGIA • FEB. 7
GAME 23 • at VANDERBILT • FEB. 4	GAME 24 • at GEORGIA • FEB. 7
GAME 23 • at VANDERBILT • FEB. 4	GAME 24 • at GEORGIA • FEB. 7
GAME 23 • at VANDERBILT • FEB. 4	GAME 24 • at GEORGIA • FEB. 7
GAME 23 • at VANDERBILT • FEB. 4	GAME 24 • at GEORGIA • FEB. 7
GAME 23 • at VANDERBILT • FEB. 4	GAME 24 • at GEORGIA • FEB. 7
GAME 23 • at VANDERBILT • FEB. 4	GAME 24 • at GEORGIA • FEB. 7
GAME 23 • at VANDERBILT • FEB. 4	GAME 24 • at GEORGIA • FEB. 7
GAME 23 • at VANDERBILT • FEB. 4	GAME 24 • at GEORGIA • FEB. 7
GAME 23 • at VANDERBILT • FEB. 4	GAME 24 • at GEORGIA • FEB. 7
GAME 23 • at VANDERBILT • FEB. 4	GAME 24 • at GEORGIA • FEB. 7
GAME 23 • at VANDERBILT • FEB. 4	GAME 24 • at GEORGIA • FEB. 7
GAME 23 • at VANDERBILT • FEB. 4	GAME 24 • at GEORGIA • FEB. 7
GAME 23 • at VANDERBILT • FEB. 4	GAME 24 • at GEORGIA • FEB. 7
GAME 23 • at VANDERBILT • FEB. 4	GAME 24 • at GEORGIA • FEB. 7
GAME 23 • at VANDERBILT • FEB. 4	GAME 24 • at GEORGIA • FEB. 7
GAME 23 • at VANDERBILT • FEB. 4	GAME 24 • at GEORGIA • FEB. 7



00

CAREER HIGHS

JAYVEOUS MCKINNIS Sr. • F • 6-7 • 225

Points: 21, at Bradley (12/17/20) Rebounds: 20, vs. MVSU (02/29/20) Assists: 3, 2x, last at Illinois State (12/04/21) Steals: 5, at Illinois (11/09/21) Blocks: 9, 2x, last at Beth.-Cookman (01/22/22) Field Goals: 9, 4x Free Throws: 7, at Southern (02/08/21) Three Pointers: --

MYLES BURNS 3 Sr. • F • 6-6 • 210

Points: 39, at William Carey (02/02/21) **Rebounds:** 19, vs. Dillard (11/30/21) Assists: 10, vs. William Carey (01/22/22) Steals: 10, 3x, MR: vs. Benedictine Mesa (03/11/22) Blocks: 5, vs. Florida College (01/24/19) Field Goals: 15, at William Carey (02/02/21) Free Throws: 9, So. New Orleans (10/28/18) Three Pointers: 3, 3x, MR: vs. William Carey (02/24/22) * NAIA stats included

THEO AKWUBA 10 Sr. • F • 6-11 • 225

Points: 24, vs. Arkansas St. (01/22/21) Rebounds: 16, at Little Rock (02/27/21) Assists: 4, vs. Arkansas St. (01/23/21) Steals: 3, vs. Xavier (La.) (11/17/21) Blocks: 7, 2x, last vs. McNeese St. (12/19/20) Field Goals: 10, vs. Arkansas St. (01/22/21) Free Throws: 6, 5x Three Pointers: 1, 4x

13

Points: --Rebounds: --Assists: --Steals: --Blocks: --Field Goals: --Free Throws: --Three Pointers: --

1

4

11

AMAREE ABRAM Fr. • G • 6-4 • 190

2

5

12

21

Points: 26, vs. Stanford (11/24/22) Rebounds: 5, vs. Chattanooga (11/15/22) Assists: 5, 2x, MR: vs. Georgia (1/14/23) Steals: 3, vs. UT Martin (11/18/22) Blocks: 1, 3x, MR vs. #21 Auburn (1/10/23) Field Goals: 12, vs. Stanford (11/24/22) Free Throws: 4, vs. Siena (11/25/22) Three Pointers: 3, vs. Siena (11/25/22)

JAEMYN BRAKEFIELD Jr. • F • 6-8 • 220

Points: 19, at Georgia (02/19/22) **Rebounds:** 10, vs. Oklahoma (11/27/22) Assists: 5, vs. Auburn (01/15/22) Steals: 3, 3x, last vs. Samford (12/21/21) Blocks: 4, vs. Virginia (02/20/21) Field Goals: 8, vs. Siena (11/25/22) Free Throws: 5, 2x, MR: vs. Stanford (11/24/22) Three Pointers: 4, 3x, MR vs. #7 Tenn. (12/28/22)

MATTHEW MURRELL Jr. • G • 6-4 • 200

TYE FAGAN

Points: 31, vs. Mississippi St. (01/08/22) Rebounds: 8, vs. Auburn (01/15/22) Assists: 7, vs. FAU (11/11/22) Steals: 3, 5x, MR: vs. North Ala. (12/20/22) Blocks: 2, 2x, MR: vs. LA Tech (03/19/21) Field Goals: 10, vs. Mississippi St. (01/08/22) Free Throws: 8, 2x, MR: vs. Auburn (1/10/23) Three Pointers: 6, vs. Chattanooga (11/15/22)

14

ROBERT COWHERD

24

Fr. • G • 6-5 • 195

Sr. • G • 6-3 • 198 Points: 23, at Tennessee (01/05/22) **Rebounds:** 10, 2x, last vs. Rider (11/30/21) Assists: 8, vs. Texas A&M (02/26/22) Steals: 4, at Georgia (02/19/22) Blocks: 2, 4x, last vs. Texas A&M (02/26/22) Field Goals: 9, 2x, last at Ole Miss (01/16/21) Free Throws: 6, vs. Arkansas (01/26/22) Three Pointers: 5, at Tennessee (01/05/22)

DAESHUN RUFFIN So. • G • 5-9 • 160

Points: 21, vs. Florida (01/24/22) Rebounds: 7 vs. Kansas State (01/29/22) Assists: 8, vs. Mississippi St. (01/08/22) Steals: 5, at Tennessee (01/05/22) Blocks: 1, 3x, MR at #7 Alabama (1/3/23) Field Goals: 6, 5x, MR: vs. Valpo (12/10/22) Free Throws: 9, 2x, last vs. Florida (01/24/22) Three Pointers: 3, vs. Mississippi St. (01/08/22)

33

Points: 29, vs. Illinois State (11/24/21) **Rebounds:** 20, vs. Akron (03/12/21) Assists: 6, vs. Ball State (01/09/21) Steals: 7, at Kent State (01/19/21) Blocks: 5, vs. Miami-Ohio (12/29/21) Field Goals: 12, vs. Illinois State (11/24/21) Free Throws: 9, at Ball State (02/02/21) Three Pointers: 3, at WKU (12/08/21)

TJ CALDWELL Fr. • G • 6-4 • 160

Points: 10, 3x, MR: vs. Oklahoma (11/27/22) Rebounds: 5, at #7 Alabama (1/23/23) Assists: 4, vs. UT Martin (11/18/22) Steals: 3, vs. Siena (11/25/22) Blocks: 1, 2x, MR: vs. Georgia (1/14/23) Field Goals: 4, 3x, MR: vs. Oklahoma (11/27/22) Free Throws: 4, 2X, MR vs. Temple (12/17/22) Three Pointers: 2, 3x, MR: at MSU (1/7/23)

JAMES WHITE So. • G • 6-5 • 190

Points: 8, 2x, MR: vs. Valparaiso (12/10/22) Rebounds: 7, vs. Valparaiso (12/10/22) Assists: 3, vs. Valparaiso (12/10/22) Steals: 1, 2x, MR: at Memphis (12/03/22) Blocks: 1, 2x, MR: vs. Chattanooga (11/15/22) Field Goals: 4, 2x, MR: vs. Valpo (12/10/22) Free Throws: 4, vs. Alcorn State (11/07/22) Three Pointers: 1, 4x, MR: vs. Georgia (1/14/23)

MALIQUE EWIN Fr. • F • 6-10 • 220

Points: 10, vs. UCF (12/14/22) Rebounds: 5, vs. UCF (12/14/22) Assists: 1, 5x, MR: vs. Temple (12/17/22) Steals: 1, at Memphis (12/03/22) Blocks: 5, vs. UCF (12/14/22) Field Goals: 4, vs. UCF (12/14/22) Free Throws: 2, 2x, MR: vs. Auburn (1/10/23) Three Pointers: --

ROBERT ALLEN Sr. • F • 6-8 • 230

Points: 28, at UNCG (02/09/20) Rebounds: 18, at The Citadel (02/23/19) Assists: 5, vs. Morehead State (12/13/18) Steals: 5, vs. AUM (12/03/19) Blocks: 5, 2x, last vs. ETSU (02/22/20) Field Goals: 10, vs. ETSU (02/22/20) Free Throws: 9, vs. VMI (02/29/20) Three Pointers: 4, 2x, last vs. UNCG (02/09/20)

JOSH MBALLA

Sr. • F • 6-7 • 220

SEASON HIGHS

JAYVEOUS MCKINNIS Sr. • F • 6-7 • 225

00

Points: 15, vs. Stanford (11/24/22) **Rebounds:** 7, vs. Siena (11/25/22) Assists: 2, 2x, MR: vs. Valparaiso (12/10/22) Steals: 3, 2x, MR: vs. Valparaiso (12/10/22) Blocks: 3, 3x, MR: vs. Georgia (1/14/23) Field Goals: 7, vs. Stanford (11/24/22) Free Throws: 1, 4x, MR: vs. Georgia (1/14/23) Three Pointers: --

MYLES BURNS 3 Sr. • F • 6-6 • 210

Points: 13, vs. UT Martin (11/18/22) **Rebounds:** 13, vs. North Ala. (12/20/22) Assists: 4, vs. Stanford (11/24/22) Steals: 5, 2x, MR: vs. Siena (11/25/22) Blocks: 2, vs. North Ala. (12/20/22) Field Goals: 5, 2x, MR: vs. North Ala. (12/20/22) Free Throws: 5, vs. UT Martin (11/18/22) Three Pointers: 2, vs. Alcorn State (11/07/22)

THEO AKWUBA 10 Sr. • F • 6-11 • 225

Points: 11, at #7 Alabama (1/3/23) Rebounds: 10, vs. Alcorn State (11/07/22) Assists: 1, 5x, MR: at #7 Alabama (1/3/23) Steals: 2, vs. #7 Tenn. (12/28/22) Blocks: 5, vs. #21 Auburn (1/10/23) Field Goals: 4, 2x, MR: at #7 Alabama (1/3/23) Free Throws: 3, at #7 Alabama (1/3/23) Three Pointers: --

ROBERT COWHERD

24

Fr. • G • 6-5 • 195

13

Points: --Rebounds: --Assists: --Steals: --Blocks: --Field Goals: --Free Throws: --Three Pointers: --

1

4

11

AMAREE ABRAM Fr. • G • 6-4 • 190

Jr. • F • 6-8 • 220

MATTHEW MURRELL

Jr. • G • 6-4 • 200

TYE FAGAN

Sr. • G • 6-3 • 198

2

5

12

21

Points: 26, vs. Stanford (11/24/22) Rebounds: 5, vs. Chattanooga (11/15/22) Assists: 5, 2x, MR: vs. Georgia (1/14/23) Steals: 3, vs. UT Martin (11/18/22) Blocks: 1, 3x, MR vs. #21 Auburn (1/10/23) Field Goals: 12, vs. Stanford (11/24/22) Free Throws: 4, vs. Siena (11/25/22) Three Pointers: 3, vs. Siena (11/25/22)

JAEMYN BRAKEFIELD

Points: 18, vs. #7 Tenn. (12/28/22) **Rebounds:** 10, vs. Oklahoma (11/27/22) Assists: 3, 3x, MR: vs. #21 Auburn (1/10/23) Steals: 2, 2x, MR: at #7 Alabama (1/3/23) Blocks: 1, 4x, MR: vs. #21 Auburn (1/10/23) Field Goals: 8, vs. Siena (11/25/22) Free Throws: 5, vs. Stanford (11/24/22) Three Pointers: 4, vs. #7 Tenn. (12/28/22)

Points: 25, vs. Chattanooga (11/15/22) Rebounds: 7, vs. vs. Temple (12-17-22) Assists: 7, vs. FAU (11/11/22) Steals: 3, 4x, MR: vs. North Ala. (12/20/22) Blocks: 1, 3x, MR: vs. UCF (12/14/22) Field Goals: 9, vs. Chattanooga (11/15/22) Free Throws: 8, vs. #21 Auburn (1/10/23) Three Pointers: 6, vs. Chattanooga (11/15/22)

14

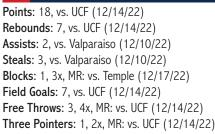
Points: 13, vs. #21 Auburn (1/10/23) **Rebounds:** 2, 4x, MR: vs. Georgia (1/14/23) Assists: 1, 4x, MR: vs. Georgia (1/14/23) Steals: 2, vs. Valparaiso (12/10/22) Blocks: --Field Goals: 4, 2x, MR: vs. Auburn (1/10/23)

Free Throws: 2, vs. #21 Auburn (1/10/23) Three Pointers: 3, vs. #21 Auburn (1/10/23)

DAESHUN RUFFIN So. • G • 5-9 • 160

Points: 17, vs. Temple (12/17/22) **Rebounds:** 3, vs. Temple (12/17/22) Assists: 6, vs. UCF (12/14/22) Steals: 1, 5x, MR: at Miss. St. (1/7/23) Blocks: 1, at #7 Alabama (1/3/23) Field Goals: 6, vs. Valparaiso (12/10/22) Free Throws: 5, vs. Temple (12/17/22) Three Pointers: 2, vs. Temple (12/17/22)

33



TJ CALDWELL Fr. • G • 6-4 • 160

Points: 10, 3x, MR: vs. Oklahoma (11/27/22) **Rebounds:** 5, at #7 Alabama (1/23/23) Assists: 4, vs. UT Martin (11/18/22) Steals: 3, vs. Siena (11/25/22) Blocks: 1, 2x, MR: vs. Georgia (1/14/23) Field Goals: 4, 3x, MR: vs. Oklahoma (11/27/22) Free Throws: 4, 2X, MR vs. Temple (12/17/22) Three Pointers: 2, 3x, MR: at MSU (1/7/23)

JAMES WHITE So. • G • 6-5 • 190

Points: 8, vs. Valparaiso (12/10/22) Rebounds: 7, vs. Valparaiso (12/10/22) Assists: 3, vs. Valparaiso (12/10/22) Steals: 1, at Memphis (12/03/22) Blocks: 1, vs. Chattanooga (11/15/22) Field Goals: 4, vs. Valparaiso (12/10/22) Free Throws: 4, vs. Alcorn State (11/07/22) Three Pointers: 1, 2x, MR: vs. Georgia (1/14/23)

MALIQUE EWIN Fr. • F • 6-10 • 220

Points: 10, vs. UCF (12/14/22) Rebounds: 5, vs. UCF (12/14/22) Assists: 1, 5x, MR: vs. Temple (12/17/22) Steals: 1, at Memphis (12/03/22) Blocks: 5, vs. UCF (12/14/22) Field Goals: 4, vs. UCF (12/14/22) Free Throws: 2, 2x, MR: vs. Auburn (1/10/23) Three Pointers: --

ROBERT ALLEN Sr. • F • 6-8 • 230

Points: 15, vs. Alcorn State (11/07/22) Rebounds: 7, 2x, MR: vs. UT Martin (11/18/22) Assists: 2, 3x, MR: vs. #21 Auburn (1/10/23) Steals: 3, vs. Chattanooga (11/15/22) Blocks: 1, 6x, MR: vs. North Ala. (12/20/22) Field Goals: 4, 3x, MR: vs. Valpo (12/10/22) Free Throws: 7, 2x, MR: vs. Martin (11/18/22) Three Pointers: --

JOSH MBALLA

Sr. • F • 6-7 • 220





OVERALL

• Ended 2021-22 ranked career top-25 among active NCAA players in: rebounding average (9.7; No. 7 Division I, No. 32 all divisions), total blocks (232; No. 9 Division I, No. 12 all divisions), double-doubles (38; No. 10 Division I, No. 19 all divisions), total rebounds (1,010; No. 12 Division I, No. 19 all divisions), blocks per game (2.2; No. 18 Division I, No. 33 all divisions), field goal percentage (.608; No. 23 Division I).

AT JACKSON STATE

- 104 games played and 98 starts in four seasons
- Ended ranked No. 2 all-time in rebounding (1,010), No.
- 2 in rebounds per game (9.7), No. 3 in blocks (232), No.
- 3 in blocks per game (2.2) ... Scored 1,080 points.
- 2x BOXTOROW HBCU All-American
- 3x SWAC Defensive Player of the Year; 4x All-SWAC

HIGH SCHOOL

- 9.6 points, 8.6 rebounds and 2.7 blocks during his senior season at Brandon High School
- Named Defensive Player of the Year senior year

PERSONAL

• Pursuing a master's in criminal justice with an emphasis in criminal justice leadership.

	THE MCKINNIS FILE
BIRTHDAY	AUGUST 19, 1999
MAJOR	CRIMINAL JUSTICE (MASTER'S)
PARENTS	CHIQUITA WILLIAMS & TROY MCKINNIS
	CAREER HIGHS

Points: 21, at Bradley (12/17/20) Rebounds: 20, vs. MVSU (02/29/20) Assists: 3, 2x, last at Illinois State (12/04/21) Steals: 5, at Illinois (11/09/21) Blocks: 9, 2x, last at Beth.-Cookman (01/22/22) Field Goals: 9, 4x Free Throws: 7, at Southern (02/08/21) Three Pointers: --

SEASON HIGHS

Points: 15, vs. Stanford (11/24/22) **Rebounds:** 7, vs. Siena (11/25/22) Assists: 2, 2x, MR: vs. Valparaiso (12/10/22) Steals: 3, 2x, MR: vs. Valparaiso (12/10/22) Blocks: 3, 3x, MR: vs. Georgia (1/14/23) Field Goals: 7, vs. Stanford (11/24/22) Free Throws: 1, 4x, MR: vs. Georgia (1/14/23) Three Pointers: --

SEASON SUPERLATIVES

Double-Figure Points: 1 Double-Figure Rebounds: --Double-Doubles: --5+ Rebounds: 7 5+Assists: --Led Team in Points: --Led Team in Rebounds: 2 Led Team in Assists: --

				Tot	al	3-Point	ers	Free t	nrows		Rebo	unds	5							
Opponent	Date	GS	MIN	FG-FGA	PCT	3FG-3FGA	РСТ	FT-FTA	PCT	OFF	DEF	тот	AVG	PF	Α	то	BLK	STL	PTS	AV
Alcorn	11/07/2022	*	07:11	0-1	.000	0-0	.000	0-0	.000	0	1	1	1.0	1	0	0	0	0	0	0.0
Fla. Atlantic	11/11/2022		11:46	1-3	.333	0-0	.000	0-2	.000	3	2	5	3.0	2	0	1	2	0	2	1.0
Chattanooga	11/15/2022		16:15	2-3	.667	0-0	.000	0-0	.000	1	2	3	3.0	2	2	0	0	1	4	2.0
UT Martin	11/18/2022		03:44	1-1	1.000	0-0	.000	1-3	.333	0	0	0	2.3	1	0	0	0	0	3	2.3
vs Stanford	11/24/2022	*	24:57	7-10	.700	0-0	.000	1-1	1.000	3	2	5	2.8	2	0	1	1	0	15	4.8
vs Siena	11/25/2022	*	23:44	2-3	.667	0-0	.000	0-1	.000	3	4	7	3.5	3	1	0	1	0	4	4.7
vs Oklahoma	11/27/2022	*	27:13	3-4	.750	0-0	.000	0-0	.000	3	3	6	3.9	2	0	3	2	3	6	4.9
Valparaiso	12/10/2022	*	15:18	1-2	.500	0-0	.000	0-0	.000	1	3	4	3.9	2	2	0	1	3	2	4.5
UCF	12/14/2022	*	06:52	0-1	.000	0-0	.000	0-0	.000	1	0	1	3.6	0	0	0	0	0	0	4.0
Temple	12/17/2022	*	21:10	3-3	1.000	0-0	.000	1-3	.333	3	3	6	3.8	4	0	0	3	1	7	4.3
North Ala.	12/20/2022	*	21:38	2-2	1.000	0-0	.000	1-2	.500	0	2	2	3.6	3	0	2	2	0	5	4.4
Tennessee	12/28/2022	*	14:08	2-2	1.000	0-0	.000	1-2	.500	2	2	4	3.7	1	0	0	1	1	5	4.4
at Alabama	01/03/2023	*	11:08	1-3	.333	0-0	.000	0-0	.000	0	2	2	3.5	1	1	0	3	0	2	4.2
at Mississippi St.	01/07/2023		21:52	2-4	.500	0-0	.000	0-3	.000	1	5	6	3.7	3	0	0	2	0	4	4.2
Auburn	01/10/2023		25:14	0-1	.000	0-0	.000	0-0	.000	1	0	1	3.5	1	0	0	0	0	0	3.9
Georgia	01/14/2023		26:47	3-5	.600	0-0	.000	1-2	.500	1	5	6	3.7	2	0	1	3	0	7	4.1
Totals		10	278:56	30-48	.625	0-0	.000	6-19	.316	23	36	59	3.7	30	6	8	21	9	66	4.1

SFASON GAME-RY-GAME

Games Played	Minutes/ game	Points/ game	FG Pct	3FG Pct	FT Pct	Rebounds/ game	Assists/ game	Turnovers/ game	Assist/Turnover ratio	Steals/ game	Blocks/ game
16	17.4	4.1	62.5	0.0	31.6	3.7	0.4	0.5	0.8	0.6	1.3

							CARE	ER STAT	S											
				Field G	oals	3-Poir	nt	F-Thro	ws		Reb	ounds							Scor	ing
SEASON	TEAM	GP-GS	MIN/AVG	FG-FGA	FG%	3FG-3FGA	3FG%	FT-FTA	FT%	OFF	DEF	тот	AVG	PF-FO	Α	то	BLK	STL	PTS	AVG
2018-19	JSU	29-27	754/26.0	105-158	.665	0-1	.000	30-61	.492	83	144	227	7.8	81-1	8	20	59	29	240	8.3
2019-20	JSU	32-31	967/30.2	125-195	.641	0-1	.000	55-113	.487	98	199	297	9.3	96-3	12	30	60	29	305	9.5
2020-21	JSU	16-14	520/32.5	78-136	.574	0-0	.000	44-71	.620	60	151	211	13.2	46-1	10	30	34	18	200	12.5
2021-22	JSU	27-26	859/31.8	142-251	.566	0-1	.000	51-88	.580	89	186	275	10.2	67-3	17	36	79	28	335	12.4
2022-23	ОМ	16-10	279/17.4	30-48	.625	0-0	.000	6-19	.316	23	36	59	3.7	30-0	6	8	21	9	66	4.1
TOTAL FO	OR OM	16-10	279/17.4	30-48	.625	0-0	.000	6-19	.316	23	36	59	3.7	30-0	6	8	21	9	66	4.1
тоти	4L	120-108	3378/28.2	480-788	.609	0-3	.000	186-352	.528	353	716	1069	8.9	320-8	53	124	253	113	1146	9.6

GAME 18 • AT SOUTH CAROLINA • TUE., JAN. 17



HIGH SCHOOL

- ESPN No. 98 overall; four-star point guard
- No. 20 point guard nationally
- No. 11 ranked player from Texas

• Led Southern California Academy to 2022 Saint James Invitational Tournament Championship; SJIT All-Tournament Team

• Averaged 16 points, 7 assists in senior season

• 38 points, 11 rebounds, 8 assists, school-record 10 threes made to lead his nationally ranked squad over 1-of-1 Academy

• 2021 John Wall Holiday Invitational champs (TJ Warren Bracket)

• All-District and All-Region Team selection throughout his high school playing career

2022 McDonald's All-America West Region nominee

SEASON GAME-BY-GAME

					al	3-Point	ers	Free th	nrows	1	Rebo	unds	5							
Opponent	Date	GS	MIN	FG-FGA	PCT	3FG-3FGA	PCT	FT-FTA	PCT	OFF	DEF	тот	AVG	PF	Α	то	BLK	STL	PTS	AVG
Alcorn	11/07/2022	*	24:11	2-6	.333	1-4	.250	2-2	1.000	0	1	1	1.0	3	0	5	0	0	7	7.0
Fla. Atlantic	11/11/2022	*	18:22	3-9	.333	1-3	.333	1-2	.500	0	2	2	1.5	2	3	1	0	1	8	7.5
Chattanooga	11/15/2022	*	24:31	3-6	.500	1-3	.333	0-0	.000	0	5	5	2.7	1	3	0	0	0	7	7.3
UT Martin	11/18/2022	*	16:08	2-4	.500	2-2	1.000	0-0	.000	0	0	0	2.0	5	3	3	0	3	6	7.0
vs Stanford	11/24/2022	*	29:22	12-18	.667	2-2	1.000	0-0	.000	0	4	4	2.4	1	2	1	0	1	26	10.8
vs Siena	11/25/2022	*	25:29	6-8	.750	3-3	1.000	4-4	1.000	1	3	4	2.7	1	3	3	0	0	19	12.2
vs Oklahoma	11/27/2022	*	31:29	7-13	.538	1-3	.333	2-2	1.000	0	1	1	2.4	0	5	1	0	2	17	12.9
at Memphis	12/03/2022	*	21:03	2-7	.286	0-3	.000	0-0	.000	1	2	3	2.5	0	0	6	0	0	4	11.8
Valparaiso	12/10/2022	*	23:14	1-7	.143	0-1	.000	0-0	.000	0	2	2	2.4	3	4	2	0	1	2	10.7
UCF	12/14/2022		22:07	2-5	.400	1-3	.333	0-0	.000	0	2	2	2.4	2	3	2	1	0	5	10.1
Temple	12/17/2022	*	14:48	1-4	.250	0-2	.000	0-0	.000	0	0	0	2.2	4	1	1	0	0	2	9.4
North Ala.	12/20/2022	*	10:03	2-6	.333	1-3	.333	0-0	.000	0	2	2	2.2	4	1	2	0	0	5	9.0
Tennessee	12/28/2022		16:52	4-9	.444	2-5	.400	0-0	.000	1	0	1	2.1	3	0	2	1	0	10	9.1
at Alabama	01/03/2023		11:46	1-5	.200	0-2	.000	1-2	.500	0	2	2	2.1	1	0	2	0	0	3	8.6
at Mississippi St.	01/07/2023		07:52	1-1	1.000	0-0	.000	0-0	.000	0	2	2	2.1	0	0	1	0	0	2	8.2
Auburn	01/10/2023		12:04	2-5	.400	1-3	.333	0-0	.000	0	3	3	2.1	4	1	2	1	1	5	8.0
Georgia	01/14/2023	*	29:45	6-16	.375	0-6	.000	0-0	.000	1	1	2	2.1	0	5	1	0	1	12	8.2
Totals		12	339:06	57-129	.442	16-48	.333	10-12	.833	4	32	36	2.1	34	34	35	3	10	140	8.2

Player Averages

Games Played	Minutes/ game	Points/ game	FG Pct	3FG Pct	FT Pct	Rebounds/ game	Assists/ game	Turnovers/ game	Assist/Turnover ratio	Steals/ game	Blocks/ game
17	19.9	8.2	44.2	33.3	83.3	2.1	2.0	2.1	1.0	0.6	0.2

	THE ABRAM FILE
BIRTHDAY	MAY 22, 2004
MAJOR	GENERAL BUSINESS
PARENTS	JAMIE LOTT
	CAREER HIGHS

Points: 26, vs. Stanford (11/24/22) Rebounds: 5, vs. Chattanooga (11/15/22) Assists: 5, 2x, MR: vs. Georgia (1/14/23) Steals: 3, vs. UT Martin (11/18/22) Blocks: 1, 3x, MR vs. #21 Auburn (1/10/23) Field Goals: 12, vs. Stanford (11/24/22) Free Throws: 4, vs. Siena (11/25/22) Three Pointers: 3, vs. Siena (11/25/22)

SEASON HIGHS

Points: 26, vs. Stanford (11/24/22) Rebounds: 5, vs. Chattanooga (11/15/22) Assists: 5, 2x, MR: vs. Georgia (1/14/23) Steals: 3, vs. UT Martin (11/18/22) Blocks: 1, 3x, MR vs. #21 Auburn (1/10/23) Field Goals: 12, vs. Stanford (11/24/22) Free Throws: 4, vs. Siena (11/25/22) Three Pointers: 3, vs. Siena (11/25/22)

SEASON SUPERLATIVES

Double-Figure Points: 5 Double-Figure Rebounds: --Double-Doubles: --5+ Rebounds: 1 5+Assists: 2 Led Team in Points: 3 Led Team in Rebounds: 1 Led Team in Assists: 5

					C	AREE	R STATS)											
	F	Rebo	unds	5						Sco	ring								
SEASON TEAM	GP-GS	MIN/AVG	FG-FGA	FG%	3FG-3FGA	3FG%	FT-FTA	FT%	OFF	DEF	тот	AVG	PF-FO	Α	то	BLK	STL	PTS	AVG
2022-23 OM	17-12	339/19.9	57-129	.442	16-48	.333	10-12	.833	4	32	36	2.1	34-1	34	35	3	10	140	8.2
TOTAL	17-12	339/19.9	57-129	.442	16-48	.333	10-12	.833	4	32	36	2.1	34-1	34	35	3	10	140	8.2





BIO

HIGH SCHOOL

• ESPN No. 97 overall; four-star point guard

• No. 19 shooting guard nationally

• No. 10 ranked player from Texas

• All-State, All-Region and First-Team All-District while at Faith Family Academy

• Led Faith Family Academy to three UIL Class 4A Texas State titles (2022, 2020, 2019)

• 2022 TABC Class 4A Player of the Year

• MVP of the 2022 UIL Class 4A State Championship game, scoring 20 points on 8-of-14 shooting while going 4-of-8 from behind the arc

- Selected to participate in the 24K Showcase at the 2022 lverson Classic

• Concluded junior season averaging 17.0 points and 5.0 assists per game while shooting .390 from the field.

T	HE CALDWELL FILE
BIRTHDAY	MARCH 23, 2004
MAJOR	FRESHMAN STUDIES
PARENTS	TYRONE CALDWELL SR. & CORETTA PILOT-CALDWELL
	CAREER HIGHS

Points: 10, 3x, MR: vs. Oklahoma (11/27/22) Rebounds: 5, at #7 Alabama (1/23/23) Assists: 4, vs. UT Martin (11/18/22) Steals: 3, vs. Siena (11/25/22) Blocks: 1, 2x, MR: vs. Georgia (1/14/23) Field Goals: 4, 3x, MR: vs. Oklahoma (11/27/22) Free Throws: 4, 2X, MR vs. Temple (12/17/22) Three Pointers: 2, 3x, MR: at MSU (1/7/23)

SEASON HIGHS

Points: 10, 3x, MR: vs. Oklahoma (11/27/22) Rebounds: 5, at #7 Alabama (1/23/23) Assists: 4, vs. UT Martin (11/18/22) Steals: 3, vs. Siena (11/25/22) Blocks: 1, 2x, MR: vs. Georgia (1/14/23) Field Goals: 4, 3x, MR: vs. Oklahoma (11/27/22) Free Throws: 4, 2X, MR vs. Temple (12/17/22) Three Pointers: 2, 3x, MR: at MSU (1/7/23)

SEASON SUPERLATIVES

Double-Figure Points: 3 Double-Figure Rebounds: --Double-Doubles: --5+ Rebounds: 1 5+Assists: --Led Team in Points: --Led Team in Rebounds: --Led Team in Assists: 2

SEASON GAME-BY-GAM	E

				Tota	al	3-Pointe	ers	Free t	hrows		Rebo	und	5							
Opponent	Date	GS	MIN	FG-FGA	PCT	3FG-3FGA	РСТ	FT-FTA	РСТ	OFF	DEF	тот	AVG	PF	Α	то	BLK	STL	PTS	AVG
Alcorn	11/07/2022		17:55	4-6	.667	1-2	.500	1-2	.500	1	1	2	2.0	1	1	0	0	2	10	10.0
Fla. Atlantic	11/11/2022		22:54	2-4	.500	0-0	.000	2-2	1.000	1	2	3	2.5	1	3	0	0	0	6	8.0
Chattanooga	11/15/2022		22:40	4-9	.444	2-5	.400	0-0	.000	1	3	4	3.0	1	2	0	0	0	10	8.7
UT Martin	11/18/2022		17:46	0-4	.000	0-2	.000	4-4	1.000	1	1	2	2.8	0	4	4	0	1	4	7.5
vs Stanford	11/24/2022		19:16	1-3	.333	0-1	.000	1-2	.500	0	0	0	2.2	1	0	2	0	0	3	6.6
vs Siena	11/25/2022		14:31	1-4	.250	0-0	.000	1-1	1.000	0	1	1	2.0	0	3	3	0	3	3	6.0
vs Oklahoma	11/27/2022		18:22	4-6	.667	2-3	.667	0-0	.000	1	0	1	1.9	0	1	2	0	0	10	6.6
at Memphis	12/03/2022		10:21	1-2	.500	1-2	.500	0-0	.000	0	0	0	1.6	2	1	0	1	0	3	6.1
Valparaiso	12/10/2022		16:23	1-5	.200	1-2	.500	0-0	.000	0	0	0	1.4	3	0	0	0	0	3	5.8
UCF	12/14/2022		11:32	0-1	.000	0-0	.000	0-0	.000	0	0	0	1.3	3	1	2	0	0	0	5.2
Temple	12/17/2022		19:03	2-4	.500	1-2	.500	4-5	.800	1	1	2	1.4	2	1	1	0	0	9	5.5
North Ala.	12/20/2022		07:57	0-1	.000	0-1	.000	0-0	.000	0	2	2	1.4	0	1	1	0	0	0	5.1
Tennessee	12/28/2022	*	16:07	0-2	.000	0-1	.000	1-2	.500	0	2	2	1.5	3	1	1	0	0	1	4.8
at Alabama	01/03/2023	*	21:53	0-7	.000	0-2	.000	2-2	1.000	0	5	5	1.7	3	2	1	0	0	2	4.6
at Mississippi St.	01/07/2023	*	24:23	2-8	.250	2-4	.500	2-2	1.000	1	2	3	1.8	2	1	0	0	0	8	4.8
Auburn	01/10/2023	*	22:40	1-4	.250	0-2	.000	0-0	.000	0	1	1	1.8	3	1	1	0	2	2	4.6
Georgia	01/14/2023		12:39	1-2	.500	0-1	.000	0-0	.000	0	0	0	1.6	2	1	0	1	0	2	4.5
Totals		4	296:21	24-72	.333	10-30	.333	18-22	.818	7	21	28	1.6	27	24	18	2	8	76	4.5

riayei <i>r</i>	werages										
Games Played	Minutes/ game	Points/ game	FG Pct	3FG Pct	FT Pct	Rebounds/ game	Assists/ game	Turnovers/ game	Assist/Turnover ratio	Steals/ game	Blocks/ game
17	17.4	4.5	33.3	33.3	81.8	1.6	1.4	1.1	1.3	0.5	0.1

					(CAREE	R STATS												
			Field G	ioals	3-Poi	nt	F-Thr	ows		Rebo	unds	5						Sco	ring
SEASON TE	AM GP-G	5 MIN/AVG	FG-FGA	FG%	3FG-3FGA	3FG%	FT-FTA	FT%	OFF	DEF	тот	AVG	PF-FO	Α	то	BLK	STL	PTS	AVG
2022-23 0			24-72	.333	10-30	.333	18-22	.818	7	21	28	1.6	27-0	24	18	2	8	76	4.5
TOTAL	17-4	296/17.4	24-72	.333	10-30	.333	18-22	.818	7	21	28	1.6	27-0	24	18	2	8	76	4.5



AT LOYOLA NEW ORLEANS

- 120 games played, 111 starts in four seasons
- 4x NAIA All-American
- 4x First-Team All-SSAC
- 3x SSAC Defensive Player of the Year

 2022 Marques Haynes Award winner, which is given annually to the player with the most steals in all of college basketball, regardless of division

• Helped lead Loyola-New Orleans to the 2022 NAIA National Championship, the first in school history since 1945

 2022 NAIA Tournament MVP (Chuck Taylor MVP); averaged 19.8 points, 11.8 rebounds, 5.2 steals and notched four doubledoubles in six games

- Also led Loyola to two SSAC titles in 2019 and 2022
- Career averages: 15.3 points (1,852), 8.8 rebounds (1,069), 3.0 steals (358), 2.5 assists (298), 1.0 blocks (116)

BIO

 Finished No. 1 in steals (358), No. 2 all-time in points (1,852), No. 2 in rebounds (1,069), No. 4 in blocks (116), No. 7 in assists (298)

• His 358 career steals ranks 163 more than any other Wolf Pack player in program history

 Had 151 offensive rebounds and 152 steals in 2021-22; nearest Division I comparison is reigning national player of the year Oscar Tshiebwe of Kentucky at 179 offensive boards and 60 steals

HIGH SCHOOL

 $\bullet\,$ First-Team All-Defensive selection while at Lamar High School

• Averaged 18 points and 12 rebounds per game his senior season to help lead the Texans to a No. 23 ranking in Texas

• Two-sport star for Lamar, playing both basketball and football for the Texans.

SEASON GAME-BY-GAME

				Tota	al	3-Pointe	ers	Free t	hrows		Rebo	ounds	5							
Opponent	Date	GS	MIN	FG-FGA	РСТ	3FG-3FGA	РСТ	FT-FTA	РСТ	OFF	DEF	тот	AVG	PF	Α	то	BLK	STL	PTS	AVG
Alcorn	11/07/2022	*	29:21	3-7	.429	2-4	.500	1-3	.333	3	3	6	6.0	1	1	0	1	2	9	9.0
Fla. Atlantic	11/11/2022	*	23:12	3-7	.429	0-2	.000	0-0	.000	2	3	5	5.5	0	1	1	1	4	6	7.5
Chattanooga	11/15/2022	*	18:47	2-6	.333	0-3	.000	0-0	.000	2	2	4	5.0	4	1	1	0	2	4	6.3
UT Martin	11/18/2022	*	26:54	4-9	.444	0-2	.000	5-8	.625	5	3	8	5.8	0	0	1	1	5	13	8.0
vs Stanford	11/24/2022	*	31:40	2-6	.333	0-1	.000	0-0	.000	2	5	7	6.0	0	4	0	1	2	4	7.2
vs Siena	11/25/2022	*	29:26	2-7	.286	0-2	.000	2-3	.667	2	4	6	6.0	1	3	3	0	5	6	7.0
vs Oklahoma	11/27/2022	*	28:55	2-6	.333	0-1	.000	0-0	.000	2	2	4	5.7	4	0	0	1	2	4	6.6
at Memphis	12/03/2022	*	21:30	4-7	.571	0-2	.000	2-2	1.000	3	2	5	5.6	1	0	2	1	2	10	7.0
Valparaiso	12/10/2022	*	17:21	5-7	.714	0-0	.000	2-2	1.000	2	6	8	5.9	1	1	0	0	1	12	7.6
UCF	12/14/2022	*	22:09	1-9	.111	0-3	.000	1-4	.250	1	3	4	5.7	1	0	0	1	2	3	7.1
Temple	12/17/2022	*	21:31	2-3	.667	0-1	.000	0-1	.000	4	8	12	6.3	4	1	1	0	1	4	6.8
North Ala.	12/20/2022	*	32:51	5-11	.455	0-2	.000	1-2	.500	6	7	13	6.8	3	1	3	2	3	11	7.2
Tennessee	12/28/2022	*	31:36	1-4	.250	0-1	.000	3-4	.750	0	6	6	6.8	4	1	0	0	0	5	7.0
at Alabama	01/03/2023	*	17:25	2-6	.333	1-3	.333	0-0	.000	1	2	3	6.5	2	0	1	0	0	5	6.9
at Mississippi St.	01/07/2023	*	37:48	1-8	.125	0-1	.000	3-3	1.000	3	7	10	6.7	2	2	3	0	2	5	6.7
Auburn	01/10/2023	*	20:10	3-5	.600	0-0	.000	0-0	.000	1	2	3	6.5	0	2	2	1	2	6	6.7
Georgia	01/14/2023		22:06	3-5	.600	0-1	.000	0-0	.000	0	4	4	6.4	2	1	3	0	2	6	6.6
Totals		16	432:43	45-113	.398	3-29	.103	20-32	.625	39	69	108	6.4	30	19	21	10	37	113	6.6

Player Averages

Games Played	Minutes/ game	Points/ game	FG Pct	3FG Pct	FT Pct	Rebounds/ game	Assists/ game	Turnovers/ game	Assist/Turnover ratio	Steals/ game	Blocks/ game
17	25.5	6.6	39.8	10.3	62.5	6.4	1.1	1.2	0.9	2.2	0.6

THE BURNS FILE BIRTHDAY FEB. 12, 2000 MAJOR Integrated Marketing communications PARENTS JUANITA COLLINS CAREER HIGHS (NAIA INCLUDED)

Points: 39, at William Carey (02/02/21) Rebounds: 19, vs. Dillard (11/30/21) Assists: 10, vs. William Carey (01/22/22) Steals: 10, 3x, MR: vs. Benedictine Mesa (03/11/22) Blocks: 5, vs. Florida College (01/24/19) Field Goals: 15, at William Carey (02/02/21) Free Throws: 9, So. New Orleans (10/28/18) Three Pointers: 3, 3x, MR: vs. William Carey (02/24/22)

SEASON HIGHS

Points: 13, vs. UT Martin (11/18/22) Rebounds: 13, vs. North Ala. (12-20-22) Assists: 4, vs. Stanford (11/24/22) Steals: 5, 2x, MR: vs. Siena (11/25/22) Blocks: 2, vs. North Ala. (12/20/22) Field Goals: 5, 2x, MR: vs. North Ala. (12/20/22) Free Throws: 5, vs. UT Martin (11/18/22) Three Pointers: 2, vs. Alcorn State (11/07/22)

SEASON SUPERLATIVES

Double-Figure Points: 4 Double-Figure Rebounds: 3 Double-Doubles: 1 5+ Rebounds: 11 5+Assists: --Led Team in Points: --Led Team in Rebounds: 6 Led Team in Assists: 2

OVERALL CAREER NUMBERS (NAIA INCLUDED)

Games Played: 137 Games Started: 127 Points: 1,965 (14.3/game) Rebounds: 1,177 (8.6/game) Steals: 395 (2.9/game) Assists: 317 (2.3/game) Blocks: 126 (0.9/game)

OLE MISS CAREER STATS

-			Field G	oals	3-Poir	nt	F-Thr	ows		Rebo	ounds	5						Sco	ring
SEASON TEAM	GP-GS	MIN/AVG	FG-FGA	FG%	3FG-3FGA	3FG%	FT-FTA	FT%	OFF	DEF	тот	AVG	PF-FO	Α	то	BLK	STL	PTS	AVG
2022-23 OM	17-16	433/25.5	45-113	.398	3-29	.103	20-32	.625	39	69	108	6.4	30-0	19	21	10	37	113	6.6
TOTAL	17-16	433/25.5	45-113	.398	3-29	.103	20-32	.625	39	69	108	6.4	30-0	19	21	10	37	113	6.6





SOPHOMORE (2021-22)

- Played all 32 games, started 25
- Averaged 7.7 points, 4.2 rebounds, 25.5 minutes
- Shot .471 overall, .373 from three
- 9 double-digit games
- Career-high 19 points at Georgia with new high seven field goals; tied career-high four threes made
- SEC First-Year Academic Honor Roll
- SECTING ACADEMIC HONOL NO

FRESHMAN (2020-21, AT DUKE)

- Played in 22 of 24 games
- 3.5 PPG, 2.5 RPG, .408 FG, .314 3PT, .417 FT
 11 points, four rebounds off bench against No. 8 Michigan State in Champions Classic

 vs. Bellarmine, became first freshman in Cameron Indoor history to go a perfect 4-for-4 from beyond the arc; only the third Duke freshman to do so in any game

All-ACC Academic Team

BIO

HIGH SCHOOL

- Five-star power forward
- ESPN No. 29 nationally
- ESPN No. 4 power forward nationally
- ESPN No. 1 prospect in Mississippi

 Three-time West Virginia Gatorade Player of the Year as a sophomore, junior and senior; first player to win the honor three times in the award's history

- 19.2 PPG, 8.3 RPG, 3.0 APG as a senior
- 2020 Jordan Brand Classic

PERSONAL

• Six siblings: Jake, Andrew, Jamal, Daimen, Kristen and Jennifer

SEASON GAME-BY-GAME

				Tot	al	3-Point	ers	Free t	nrows		Rebo	und	s							
Opponent	Date	GS	MIN	FG-FGA	PCT	3FG-3FGA	PCT	FT-FTA	PCT	OFF	DEF	тот	AVG	PF	Α	то	BLK	STL	PTS	AVG
Alcorn	11/07/2022	*	13:58	1-1	1.000	0-0	.000	1-2	.500	0	0	0	0.0	0	0	1	0	0	3	3.0
Fla. Atlantic	11/11/2022	*	22:13	6-6	1.000	2-2	1.000	3-4	.750	3	5	8	4.0	1	1	0	0	0	17	10.0
Chattanooga	11/15/2022	*	19:33	2-4	.500	0-2	.000	1-1	1.000	2	2	4	4.0	1	3	4	0	0	5	8.3
UT Martin	11/18/2022	*	24:43	2-4	.500	0-1	.000	3-6	.500	1	6	7	4.8	0	2	1	0	0	7	8.0
vs Stanford	11/24/2022	*	36:06	5-6	.833	2-2	1.000	5-7	.714	1	7	8	5.4	1	3	2	0	0	17	9.8
vs Siena	11/25/2022	*	33:47	8-14	.571	1-4	.250	0-0	.000	2	5	7	5.7	2	2	1	0	2	17	11.0
vs Oklahoma	11/27/2022	*	32:50	2-7	.286	1-3	.333	0-0	.000	0	10	10	6.3	3	2	2	0	0	5	10.1
at Memphis	12/03/2022	*	13:58	0-2	.000	0-2	.000	0-0	.000	1	1	2	5.8	0	2	0	0	0	0	8.9
Valparaiso	12/10/2022	*	18:26	5-8	.625	1-3	.333	0-0	.000	0	3	3	5.4	0	0	0	0	1	11	9.1
UCF	12/14/2022	*	08:23	0-1	.000	0-1	.000	0-0	.000	0	0	0	4.9	0	0	1	0	1	0	8.2
Temple	12/17/2022		19:25	0-5	.000	0-3	.000	1-2	.500	1	3	4	4.8	1	0	1	0	1	1	7.5
North Ala.	12/20/2022	*	16:31	3-8	.375	1-3	.333	2-2	1.000	2	5	7	5.0	0	1	0	1	0	9	7.7
Tennessee	12/28/2022	*	31:21	5-9	.556	4-4	1.000	4-6	.667	1	3	4	4.9	2	0	4	1	0	18	8.5
at Alabama	01/03/2023	*	30:28	6-10	.600	1-3	.333	1-3	.333	2	7	9	5.2	3	0	3	0	2	14	8.9
at Mississippi St.	01/07/2023	*	34:48	4-6	.667	1-3	.333	1-2	.500	2	5	7	5.3	1	0	1	1	0	10	8.9
Auburn	01/10/2023	*	32:08	4-9	.444	2-5	.400	2-2	1.000	0	4	4	5.3	2	3	1	1	1	12	9.1
Georgia	01/14/2023	*	25:09	3-6	.500	0-0	.000	1-3	.333	1	5	6	5.3	3	0	1	0	0	7	9.0
Totals		16	413:48	56-106	.528	16-41	.390	25-40	.625	19	71	90	5.3	20	19	23	4	8	153	9.0

P	lay	er	Αv	er	ag	jes	

Games Played	Minutes/ game	Points/ game	FG Pct	3FG Pct	FT Pct	Rebounds/ game	Assists/ game	Turnovers/ game	Assist/Turnover ratio	Steals/ game	Blocks/ game
17	24.3	9.0	52.8	39.0	62.5	5.3	1.1	1.4	0.8	0.5	0.2

THE BRAKEFIELD FILE BIRTHDAY DEC. 19, 2000 MAJOR MULTI-DISCIPLINARY STUDIES PARENTS PAMELA ROOT & JAMES BRAKEFIELD CAREER HIGHS

Points: 19, at Georgia (02/19/22) Rebounds: 10, vs. Oklahoma (11/27/22) Assists: 5, vs. Auburn (01/15/22) Steals: 3, 3x, last vs. Samford (12/21/21) Blocks: 4, vs. Virginia (02/20/21) Field Goals: 8, vs. Siena (11/25/22) Free Throws: 5, 2x, MR: vs. Stanford (11/24/22) Three Pointers: 4, 3x, MR vs. #7 Tenn. (12/28/22)

SEASON HIGHS

Points: 18, vs. #7 Tenn. (12/28/22) Rebounds: 10, vs. Oklahoma (11/27/22) Assists: 3, 3x, MR: vs. #21 Auburn (1/10/23) Steals: 2, 2x, MR: at #7 Alabama (1/3/23) Blocks: 1, 4x, MR: vs. #21 Auburn (1/10/23) Field Goals: 8, vs. Siena (11/25/22) Free Throws: 5, vs. Stanford (11/24/22) Three Pointers: 4, vs. #7 Tenn. (12/28/22)

SEASON SUPERLATIVES

Double-Figure Points: 8 Double-Figure Rebounds: 1 Double-Doubles: --5+ Rebounds: 9 5+Assists: --Led Team in Points: 3 Led Team in Rebounds: 6 Led Team in Assists: 1

						CA	REER	STATS												
				Field G	oals	3-Poir	nt	F-Thre	ows		Rebo	ounds	;						Sco	ring
SEASON	TEAM	GP-GS	MIN/AVG	FG-FGA	FG%	3FG-3FGA	3FG%	FT-FTA	FT%	OFF	DEF	тот	AVG	PF-FO	Α	то	BLK	STL	PTS	AVG
2020-21	DU	22-2	273/12.4	31-76	.408	11-35	.314	5-12	.417	15	41	56	2.5	27-0	10	10	9	8	78	3.5
2021-22	ОМ	32-25	808/25.2	90-191	.471	31-83	.373	35-51	.686	26	108	134	4.2	43-1	24	50	7	22	246	7.7
2022-23	ОМ	17-16	414/24.3	56-106	.528	16-41	.390	25-40	.625	19	71	90	5.3	20-0	19	23	4	8	153	9.0
TOTAL F	OR OM	49-41	1222/24.9	146-297	.492	47-124	.379	60-91	.659	45	179	224	4.6	63-1	43	73	11	30	399	8.1
тот	AL	71-43	1495/21.1	177-373	.475	58-159	.365	65-103	.631	60	220	280	3.9	90-1	53	83	20	38	477	6.7

GAME 18 • AT SOUTH CAROLINA • TUE., JAN. 17



FRESHMAN (2021-22)

- 18 games played, 1 start vs. Texas A&M
- 2.2 points, 0.8 rebounds
- Shot .436 overall
- Career-bests at No. 6 Kentucky: 8 points, 3 rebounds,
- 4 field goals made
- Debut against New Orleans: 1 rebound, 4 minutes
- First points vs. Charleston Southern; ended with 6 pts
- SEC First-Year Academic Honor Roll

BIO

HIGH SCHOOL

- No. 135 nationally, No. 9 player in Georgia
- Two-time First-Team All-State
- 2021 Region 3 6A Player of the Year
- Scored 1,412 points in two varsity seasons
- 27.5 PPG, 8.2 RPG, 3.0 APG as a senior
- Ranked among state's top five scorers as a junior with 724 points (24.1 PPG)

PERSONAL

• Has two siblings, Jared and Jada

THE WHITE FILE BIRTHDAY JULY 12, 2003 MAJOR FRESHMAN STUDIES PARENTS JAMES AND NICOLE WHITE CAREER HIGHS

Points: 8, 2x, MR: vs. Valparaiso (12/10/22) Rebounds: 7, vs. Valparaiso (12/10/22) Assists: 3, vs. Valparaiso (12/10/22) Steals: 1, 2x, MR: at Memphis (12/03/22) Blocks: 1, 2x, MR: vs. Chattanooga (11/15/22) Field Goals: 4, 2x, MR: vs. Valpo (12/10/22) Free Throws: 4, vs. Alcorn State (11/07/22) Three Pointers: 1, 4x, MR: vs. Georgia (1/14/23)

SEASON HIGHS

Points: 8, vs. Valparaiso (12/10/22) Rebounds: 7, vs. Valparaiso (12/10/22) Assists: 3, vs. Valparaiso (12/10/22) Steals: 1, at Memphis (12/03/22) Blocks: 1, vs. Chattanooga (11/15/22) Field Goals: 4, vs. Valparaiso (12/10/22) Free Throws: 4, vs. Alcorn State (11/07/22) Three Pointers: 1, 2x, MR: vs. Georgia (1/14/23)

SEASON SUPERLATIVES

Double-Figure Points: --Double-Figure Rebounds: --Double-Doubles: --5+ Rebounds: 2 5+Assists: --Led Team in Points: --Led Team in Rebounds: 1 Led Team in Assists: --

				Tota	al	3-Pointe	ers	Free th	nrows		Rebo	unds	5							
Opponent	Date	GS	MIN	FG-FGA	PCT	3FG-3FGA	РСТ	FT-FTA	PCT	OFF	DEF	тот	AVG	PF	Α	тοι	BLK	STL	PTS	AVG
Alcorn	11/07/2022		15:36	1-6	.167	0-1	.000	4-4	1.000	0	0	0	0.0	1	2	1	0	0	6	6.0
Fla. Atlantic	11/11/2022		09:32	2-3	.667	0-0	.000	0-0	.000	0	2	2	1.0	3	0	1	0	0	4	5.0
Chattanooga	11/15/2022		16:58	2-7	.286	0-1	.000	0-0	.000	0	5	5	2.3	0	2	1	1	0	4	4.7
UT Martin	11/18/2022		14:06	1-4	.250	0-1	.000	0-0	.000	1	0	1	2.0	0	0	0	0	0	2	4.0
vs Stanford	11/24/2022		11:50	0-2	.000	0-0	.000	1-2	.500	0	2	2	2.0	2	1	0	0	0	1	3.4
vs Siena	11/25/2022		13:13	2-5	.400	0-2	.000	0-0	.000	1	1	2	2.0	1	0	1	0	0	4	3.5
vs Oklahoma	11/27/2022		05:11	0-0	.000	0-0	.000	0-0	.000	0	0	0	1.7	0	0	0	0	0	0	3.0
at Memphis	12/03/2022		19:39	3-8	.375	1-2	.500	0-0	.000	0	3	3	1.9	2	0	0	0	1	7	3.5
Valparaiso	12/10/2022		14:53	4-9	.444	0-1	.000	0-0	.000	3	4	7	2.4	1	3	1	0	0	8	4.0
UCF	12/14/2022		04:16	0-2	.000	0-0	.000	0-0	.000	0	0	0	2.2	0	0	0	0	0	0	3.6
Temple	12/17/2022		03:14	0-1	.000	0-1	.000	0-2	.000	0	2	2	2.2	0	0	0	0	0	0	3.3
North Ala.	12/20/2022		06:18	1-3	.333	0-0	.000	0-0	.000	0	1	1	2.1	0	2	0	0	0	2	3.2
at Alabama	01/03/2023		03:54	0-1	.000	0-0	.000	0-0	.000	0	0	0	1.9	2	0	0	0	0	0	2.9
Auburn	01/10/2023		01:51	0-0	.000	0-0	.000	0-0	.000	0	0	0	1.8	0	0	0	0	0	0	2.7
Georgia	01/14/2023		12:59	2-5	.400	1-3	.333	0-0	.000	0	0	0	1.7	1	1	0	0	0	5	2.9
Totals		0	153:30	18-56	.321	2-12	.167	5-8	.625	5	20	25	1.7	13	11	5	1	1	43	2.9

SEASON GAME-BY-GAME

Ρ	lay	er	A	ve	ra	g	es

Games Played	Minutes/ game	Points/ game	FG Pct	3FG Pct	FT Pct	Rebounds/ game	Assists/ game	Turnovers/ game	Assist/Turnover ratio	Steals/ game	Blocks/ game
15	10.2	2.9	32.1	16.7	62.5	1.7	0.7	0.3	2.2	0.1	0.1

							CAREE	R STATS	5											
	Field Goals 3-Point F-Throws Rebounds Solution Solutity is a solity is a solution Solution															Sco	ring			
SEASON	TEAM	GP-GS	MIN/AVG	FG-FGA	FG%	3FG-3FGA	3FG%	FT-FTA	FT%	OFF	DEF	тот	AVG	PF-FO	Α	то	BLK	STL	PTS	AVG
2021-22	ОМ	18-1	123/6.9	17-39	.436	2-9	.222	3-9	.333	1	14	15	0.8	13-0	4	5	1	1	39	2.2
2022-23	ОМ	15-0	153/10.2	18-56	.321	2-12	.167	5-8	.625	5	20	25	1.7	13-0	11	5	1	1	43	2.9
тоти	AL	33-1	277/8.4	35-95	.368	4-21	.190	8-17	.471	6	34	40	1.2	26-0	15	10	2	2	82	2.5

PLAYER BIOS

10 AKWUBA

Montgomery, Ala. • Brewbaker Technology Magnet • Louisiana

Senior • Forward • 6-11 • 225

OVERALL

• Ended 2021-22 ranked career top-50 among active NCAA players in: total blocks (182; No. 26 Division I, No. 38 all divisions) and blocks per game (1.8; No. 34 Division I)

AT LOUISIANA

- 51 games, 44 starts in two seasons at Louisiana
- 2021 Sun Belt Defensive Player of the Year (2021)
- 2021 Second-Team All-Sun Belt
- 2021 Lefty Driesell Defensive All-American
- 2021 Second-Team All-Louisiana
- 2021 LSWA Newcomer of the Year
- 2021-22 Lou Henson Award Preseason Watch List

• Ended No. 3 all-time in blocks per game (2.3), No. 6 in rebounds per game (8.6), No. 7 in total blocks (117), No. 8 in total offensive rebounds (171)

In 2020-21, was only player in NCAA to finish top-10 in blocks and offensive rebounds; No. 8 in total blocks (68), No. 9 in blocks per game (2.6), No. 9 in offensive rebounds per game (3.8)
Opened 2020-21 with 22 points, 8 rebounds and 2 blocks

on 9-of-9 shooting against eventual national champions, Baylor

BIO

AT PORTLAND

- 52 games, 26 starts in two seasons at Portland
- 15.2 minutes, 3.6 points, 3.8 rebounds and 1.2 blocks

HIGH SCHOOL

• Averaged a triple-double as a senior with 11.7 points, 14.1 rebounds and 10.4 blocks per game along with 1.1 steals and a shooting clip of 57 percent

- Class 5A First-Team All-State (ASWA)
- · Led state of Alabama in blocks both junior and senior seasons
- · Sixth nationally in blocks as a junior
- Participated in the AHSAA North-South All-Star Game

• Career-high 22 blocks in a single game against Robert Lee High School; had 18 blocks vs. Lanier High School

 \bullet Only played two years of varsity basketball; limited time on AAU circuit

PERSONAL

• Pursuing a master's in hospitality management.

THE AKWUBA FILE BIRTHDAY APRIL 27, 2000 Major Hospitality MgMt (Master's) Parents Lilian & Theodore Akwuba Career Highs

Points: 24, vs. Arkansas St. (01/22/21) Rebounds: 16, at Little Rock (02/27/21) Assists: 4, vs. Arkansas St. (01/23/21) Steals: 3, vs. Xavier (La.) (11/17/21) Blocks: 7, 2x, last vs. McNeese St. (12/19/20) Field Goals: 10, vs. Arkansas St. (01/22/21) Free Throws: 6, 5x

Three Pointers: 1, 4x

SEASON HIGHS

Points: 11, at #7 Alabama (1/3/23) Rebounds: 10, vs. Alcorn State (11/07/22) Assists: 1, 5x, MR: at #7 Alabama (1/3/23) Steals: 2, vs. #7 Tenn. (12/28/22) Blocks: 5, vs. #21 Auburn (1/10/23) Field Goals: 4, 2x, MR: at #7 Alabama (1/3/23) Free Throws: 3, at #7 Alabama (1/3/23) Three Pointers: --

SEASON SUPERLATIVES

Double-Figure Points: 2 Double-Figure Rebounds: 1 Double-Doubles: --5+ Rebounds: 3 5+Assists: --Led Team in Points: --Led Team in Rebounds: 1 Led Team in Assists: --

				Tot	al	3-Pointe	ers	Free th	nrows		Rebo	und	5							
Opponent	Date	GS	MIN	FG-FGA	PCT	3FG-3FGA	PCT	FT-FTA	PCT	OFF	DEF	тот	AVG	PF	Α	то	BLK	STL	PTS	AVG
Alcorn	11/07/2022		20:01	0-4	.000	0-0	.000	0-3	.000	3	7	10	10.0	3	1	3	2	0	0	0.0
Fla. Atlantic	11/11/2022	*	12:03	2-4	.500	0-0	.000	0-0	.000	1	1	2	6.0	2	0	1	0	0	4	2.0
Chattanooga	11/15/2022		06:46	0-1	.000	0-0	.000	0-0	.000	0	1	1	4.3	1	0	2	2	0	0	1.3
UT Martin	11/18/2022	*	21:35	2-4	.500	0-0	.000	2-3	.667	1	0	1	3.5	3	0	1	2	0	6	2.5
vs Stanford	11/24/2022		02:33	0-1	.000	0-0	.000	0-0	.000	0	0	0	2.8	1	0	0	0	0	0	2.0
vs Siena	11/25/2022		10:01	2-2	1.000	0-0	.000	1-2	.500	1	1	2	2.7	2	0	2	2	0	5	2.5
vs Oklahoma	11/27/2022		05:11	1-2	.500	0-0	.000	0-0	.000	0	0	0	2.3	0	0	1	0	0	2	2.4
at Memphis	12/03/2022		18:19	4-7	.571	0-0	.000	2-3	.667	4	0	4	2.5	3	1	1	0	0	10	3.4
Valparaiso	12/10/2022		14:35	1-2	.500	0-0	.000	0-0	.000	1	2	3	2.6	1	1	0	1	0	2	3.2
UCF	12/14/2022		10:41	1-1	1.000	0-0	.000	0-0	.000	1	1	2	2.5	1	0	0	0	0	2	3.1
Temple	12/17/2022		09:56	0-0	.000	0-0	.000	0-0	.000	1	2	3	2.5	1	1	1	3	0	0	2.8
North Ala.	12/20/2022		14:27	1-4	.250	0-0	.000	0-0	.000	1	2	3	2.6	2	0	1	1	1	2	2.8
Tennessee	12/28/2022		25:33	2-4	.500	0-0	.000	2-2	1.000	1	4	5	2.8	0	0	0	1	2	6	3.0
at Alabama	01/03/2023		21:21	4-6	.667	0-0	.000	3-4	.750	5	3	8	3.1	3	1	0	4	0	11	3.6
at Mississippi St.	01/07/2023	*	14:00	0-0	.000	0-0	.000	0-0	.000	0	0	0	2.9	3	0	3	1	1	0	3.3
Auburn	01/10/2023	*	24:30	1-3	.333	0-0	.000	0-2	.000	1	3	4	3.0	4	0	1	5	0	2	3.3
Georgia	01/14/2023	*	08:21	1-1	1.000	0-0	.000	0-0	.000	0	2	2	2.9	1	0	1	0	0	2	3.2
Totals		5	239:54	22-46	.478	0-0	.000	10-19	.526	21	29	50	2.9	31	5	18	24	4	54	3.2

Player A	verages										
Games Played	Minutes/ game	Points/ game	FG Pct	3FG Pct	FT Pct	Rebounds/ game	Assists/ game	Turnovers/ game	Assist/Turnover ratio	Steals/ game	Blocks/ game
17	14.1	3.2	47.8	0.0	52.6	2.9	0.3	1.1	0.3	0.2	1.4

						(CAREE	R STATS												
				Field G	oals	3-Poi	nt	F-Thro	ws		Rebo	unds							Sco	ring
SEASON	TEAM	GP-GS	MIN/AVG	FG-FGA	FG%	3FG-3FGA	3FG%	FT-FTA	FT%	OFF	DEF	тот	AVG	PF-FO	Α	то	BLK	STL	PTS	AVG
2018-19	UP	30-26	510/17.0	41-84	.488	0-0	.000	20-46	.435	35	86	121	4.0	72-0	7	23	46	8	102	3.4
2019-20	UP	22-0	280/12.7	37-66	.561	0-0	.000	13-27	.481	26	51	77	3.5	44-1	6	24	18	5	87	4.0
2020-21	LA	26-26	728/28.0	113-178	.635	2-2	1.000	66-93	.710	98	145	243	9.3	74-4	25	52	68	9	294	11.3
2021-22	LA	25-18	643/25.7	85-155	.548	2-4	.500	55-81	.679	73	125	198	7.9	55-1	17	42	50	15	227	9.1
2022-23	ОМ	17-5	240/14.1	22-46	.478	0-0	.000	10-19	.526	21	29	50	2.9	31-0	5	18	24	4	54	3.2
TOTAL F	2022-23 OM OTAL FOR OM		240/14.1	22-46	.478	0-0	.000	10-19	.526	21	29	50	2.9	31-0	5	18	24	4	54	3.2
тот	AL	120-75	2401/20.0	298-529	.563	4-6	.667	164-266	.617	253	436	689	5.7	276-6	60	159	206	41	764	6.4



SOPHOMORE (2021-22)

- Started 24 of 31 games played
- 29.6 MPG, 12.1 PPG, 3.0 RPG, 1.7 APG
- Led team with .386 3PT percentage
- 18 double-digit scoring games, led team in nine games
- 20+ points in four games
- Career-high 31 points vs. Mississippi State after going 10-of-11 overall and 5-of-5 from beyond the arc, becoming only the third Rebel to go 5-for-5
- No. 4 spot in the Sportscenter Top-10 (Nov. 30) following his windmill dunk against Rider

FRESHMAN (2020-21)

- One of four Rebels to play all 28 games (3 starts)
- 4.2 PPG, 2.0 RPG, .323 FG, .311 3PT, .556 FT
- Career-high 13 points in win over UT Martin
- Named to the SEC First-Year Academic Honor Roll

BIO

HIGH SCHOOL

- Four-star guard by 247Sports, ESPN and Rivals
- ESPN and 247Sports No. 39 player nationally
- No. 2 prospect out of Tennessee
- Highest ranked recruit under Kermit Davis
- Spent final season at IMG Academy in Bradenton, Florida
 Played his first three high school seasons at Whitehaven High School in Memphis
- 20.1 PPG, 4.0 RPG, 3.2 APG as a junior
- First-Team All-Metro
- \bullet Led Whitehaven to Region-16 AAA title and an appearance in the Class AAA semifinals in 2019
- 2019 UAA Defensive Player of the Year

PERSONAL

- Three brothers, Carl Jr., Cameron and Joshua
- Older brother Carl attended Ole Miss
- Full name is Matthew Everett Murrell
- Exercise science major

SEASON GAME-BY-GAME

				Tota	al	3-Point	ers	Free t	hrows	I	Rebo	unds	5							
Opponent	Date	GS	MIN	FG-FGA	PCT	3FG-3FGA	PCT	FT-FTA	РСТ	OFF	DEF	тот	AVG	PF	Α	то	BLK	STL	PTS	AVG
Alcorn	11/07/2022	*	33:22	7-19	.368	5-12	.417	1-1	1.000	4	2	6	6.0	2	3	1	0	3	20	20.0
Fla. Atlantic	11/11/2022	*	35:24	3-11	.273	1-5	.200	3-3	1.000	0	4	4	5.0	1	7	4	0	2	10	15.0
Chattanooga	11/15/2022	*	37:04	9-14	.643	6-10	.600	1-2	.500	1	4	5	5.0	1	1	2	1	2	25	18.3
UT Martin	11/18/2022	*	38:06	6-17	.353	2-9	.222	2-2	1.000	1	4	5	5.0	2	2	3	0	1	16	17.8
vs Stanford	11/24/2022	*	21:06	2-8	.250	0-3	.000	2-3	.667	0	1	1	4.2	5	4	1	0	1	6	15.4
vs Siena	11/25/2022	*	34:32	5-14	.357	2-7	.286	2-3	.667	2	2	4	4.2	0	1	0	1	3	14	15.2
vs Oklahoma	11/27/2022	*	29:28	3-9	.333	1-6	.167	1-1	1.000	0	1	1	3.7	3	2	2	0	1	8	14.1
at Memphis	12/03/2022	*	33:11	4-9	.444	3-5	.600	2-2	1.000	0	3	3	3.6	3	2	1	0	0	13	14.0
Valparaiso	12/10/2022	*	19:10	6-11	.545	1-3	.333	4-4	1.000	0	1	1	3.3	0	3	0	0	3	17	14.3
UCF	12/14/2022	*	38:33	7-13	.538	4-8	.500	3-3	1.000	2	2	4	3.4	1	3	4	1	2	21	15.0
Temple	12/17/2022	*	40:00	7-20	.350	1-9	.111	6-6	1.000	1	6	7	3.7	2	1	1	0	0	21	15.5
North Ala.	12/20/2022	*	35:49	4-10	.400	1-4	.250	7-9	.778	0	3	3	3.7	1	1	2	0	3	16	15.6
Tennessee	12/28/2022	*	33:43	1-11	.091	1-9	.111	2-2	1.000	0	0	0	3.4	5	3	4	0	1	5	14.8
at Alabama	01/03/2023	*	33:03	4-13	.308	0-5	.000	1-1	1.000	0	3	3	3.4	0	1	1	0	1	9	14.4
at Mississippi St.	01/07/2023	*	37:18	7-16	.438	1-7	.143	4-5	.800	1	0	1	3.2	2	2	3	0	0	19	14.7
Auburn	01/10/2023	*	38:52	7-16	.438	2-8	.250	8-8	1.000	1	5	6	3.4	0	4	1	0	0	24	15.3
Georgia	01/14/2023	*	37:29	4-12	.333	2-7	.286	3-3	1.000	0	4	4	3.4	1	4	1	0	2	13	15.1
Totals		17	576:10	86-223	.386	33-117	.282	52-58	.897	13	45	58	3.4	29	44	31	3	25	257	15.1

Player P	verages										
Games Played	Minutes/ game	Points/ game	FG Pct	3FG Pct	FT Pct	Rebounds/ game	Assists/ game	Turnovers/ game	Assist/Turnover ratio	Steals/ game	Blocks/ game
17	33.9	15.1	38.6	28.2	89.7	3.4	2.6	1.8	1.4	1.5	0.2

THE MURRELL FILE BIRTHDAY DEC. 19, 2001 MAJOR PUBLIC HEALTH & HEALTH SCIENCES PARENTS CARL MURRELL & GLADYS ROBINSON CAREER HIGHS

Points: 31, vs. Mississippi St. (01/08/22) Rebounds: 8, vs. Auburn (01/15/22) Assists: 7, vs. FAU (11/11/22) Steals: 3, 5x, MR: vs. North Ala. (12/20/22) Blocks: 2, 2x, MR: vs. LA Tech (03/19/21) Field Goals: 10, vs. Mississippi St. (01/08/22) Free Throws: 8, 2x, MR: vs. Auburn (1/10/23) Three Pointers: 6, vs. Chattanooga (11/15/22)

SEASON HIGHS

Points: 25, vs. Chattanooga (11/15/22) Rebounds: 7, vs. vs. Temple (12-17-22) Assists: 7, vs. FAU (11/11/22) Steals: 3, 4x, MR: vs. North Ala. (12/20/22) Blocks: 1, 3x, MR: vs. UCF (12/14/22) Field Goals: 9, vs. Chattanooga (11/15/22) Free Throws: 8, vs. #21 Auburn (1/10/23) Three Pointers: 6, vs. Chattanooga (11/15/22)

SEASON SUPERLATIVES

Double-Figure Points: 13 Double-Figure Rebounds: --Double-Doubles: --5+ Rebounds: 5 5+Assists: 1 Led Team in Points: 11 Led Team in Rebounds: 2 Led Team in Assists: 5

CAREER STATS

				Field G	oals	3-Poir	nt	F-Thro	ws		Rebo	unds							Sco	ring
SEASON	TEAM	GP-GS	MIN/AVG	FG-FGA	FG%	3FG-3FGA	3FG%	FT-FTA	FT%	OFF	DEF	тот	AVG	PF-FO	Α	то	BLK	STL	PTS	AVG
2020-21	ОМ	28-3	483/17.2	42-130	.323	19-61	.311	15-27	.556	16	40	56	2.0	29-0	22	39	8	13	118	4.2
2021-22	ОМ	31-24	917/29.6	123-288	.427	59-153	.386	69-92	.750	14	79	93	3.0	52-0	53	41	4	24	374	12.1
2022-23	ОМ	17-17	576/33.9	86-223	.386	33-117	.282	52-58	.897	13	45	58	3.4	29-2	44	31	3	25	257	15.1
тот	AL	76-44	1976/26.0	251-641	.392	111-331	.335	136-177	.768	43	164	207	2.7	110-2	119	111	15	62	749	9.9





BIO

HIGH SCHOOL

- ESPN No. 81 overall; four-star center
- No. 19 center nationally
- No. 4 ranked player from Georgia
- Georgia's Region 7-AAAAAAA Player of the Year
- All-State, All-Metro and All-County selection throughout his high school career
- 2x Gwinnett Daily Post Preseason Super Six Selection
- Wrapped up his junior season averaging 17.1 points,
- 10.3 rebounds, 2.1 blocks and 1.9 assists per game

	THE EWIN FILE
BIRTHDAY	MAY 13, 2003
MAJOR	FRESHMAN STUDIES
PARENTS	NATASHA LEWIS
	CAREER HIGHS

Points: 10, vs. UCF (12/14/22) Rebounds: 5, vs. UCF (12/14/22) Assists: 1, 5x, MR: vs. Temple (12/17/22) Steals: 1, at Memphis (12/03/22) Blocks: 5, vs. UCF (12/14/22) Field Goals: 4, vs. UCF (12/14/22) Free Throws: 2, 2x, MR: vs. Auburn (1/10/23) Three Pointers: --

SEASON HIGHS

Points: 10, vs. UCF (12/14/22) Rebounds: 5, vs. UCF (12/14/22) Assists: 1, 5x, MR: vs. Temple (12/17/22) Steals: 1, at Memphis (12/03/22) Blocks: 5, vs. UCF (12/14/22) Field Goals: 4, vs. UCF (12/14/22) Free Throws: 2, 2x, MR: vs. Auburn (1/10/23) Three Pointers: --

SEASON SUPERLATIVES

Double-Figure Points: 1 Double-Figure Rebounds: --Double-Doubles: --5+ Rebounds: 1 5+Assists: --Led Team in Points: --Led Team in Rebounds: --Led Team in Assists: --

					JLA	SUN UA		ט־וע־	/_\\/											
				Tot	al	3-Point	ers	Free th	nrows	I	Rebo	unds	5							
Opponent	Date	GS	MIN	FG-FGA	PCT	3FG-3FGA	PCT	FT-FTA	PCT	OFF	DEF	тот	AVG	PF	Α	то	BLK	STL	PTS	AV
Alcorn	11/07/2022		02:06	0-0	.000	0-0	.000	0-0	.000	0	0	0	0.0	0	1	0	0	0	0	0.
Fla. Atlantic	11/11/2022		01:15	0-0	.000	0-0	.000	0-0	.000	0	0	0	0.0	0	0	0	0	0	0	0.
Chattanooga	11/15/2022		04:03	2-2	1.000	0-0	.000	0-0	.000	0	0	0	0.0	0	1	1	0	0	4	1.
UT Martin	11/18/2022		03:13	0-0	.000	0-0	.000	0-0	.000	0	0	0	0.0	1	0	0	0	0	0	1.
vs Stanford	11/24/2022		03:27	0-0	.000	0-0	.000	0-0	.000	0	1	1	0.2	0	0	0	0	0	0	0.
vs Oklahoma	11/27/2022		02:36	0-0	.000	0-0	.000	0-0	.000	0	0	0	0.2	0	0	0	0	0	0	0.
at Memphis	12/03/2022		05:26	0-2	.000	0-0	.000	0-0	.000	0	1	1	0.3	0	0	1	2	1	0	0.
Valparaiso	12/10/2022		07:17	1-2	.500	0-0	.000	0-0	.000	0	0	0	0.3	0	1	1	0	0	2	0.
UCF	12/14/2022		21:00	4-4	1.000	0-0	.000	2-3	.667	2	3	5	0.8	2	1	1	5	0	10	1.
Temple	12/17/2022		04:28	0-1	.000	0-0	.000	0-0	.000	0	2	2	0.9	0	1	1	0	0	0	1.
North Ala.	12/20/2022		03:51	0-0	.000	0-0	.000	0-0	.000	0	1	1	0.9	0	0	0	1	0	0	1.
Tennessee	12/28/2022		06:42	0-0	.000	0-0	.000	0-0	.000	0	1	1	0.9	0	0	2	0	0	0	1.
at Alabama	01/03/2023		10:26	1-2	.500	0-0	.000	0-0	.000	0	2	2	1.0	2	0	0	0	0	2	1.
Auburn	01/10/2023		10:13	0-1	.000	0-0	.000	2-2	1.000	1	2	3	1.1	0	0	0	0	0	2	1.
Totals		0	86:03	8-14	.571	0-0	.000	4-5	.800	3	13	16	1.1	5	5	7	8	1	20	1.

SEASON GAME-RY-GAME

Player Averages

Games Played	Minutes/ game	Points/ game	FG Pct	3FG Pct	FT Pct	Rebounds/ game	Assists/ game	Turnovers/ game	Assist/Turnover ratio	Steals/ game	Blocks/ game
14	6.1	1.4	57.1	0.0	80.0	1.1	0.4	0.5	0.7	0.1	0.6

						C	AREER	STATS												
				Field G	ioals	3-Poi	nt	F-Thr	ows		Rebo	unds	;						Sco	ring
SEASON	TEAM	GP-GS	MIN/AVG	FG-FGA	FG%	3FG-3FGA	3FG%	FT-FTA	FT%	OFF	DEF	тот	AVG	PF-FO	A	то	BLK	STL	PTS	AVG
2022-23	ОМ	14-0	86/6.1	8-14	.571	0-0	.000	4-5	.800	3	13	16	1.1	5-0	5	7	8	1	20	1.4
тоти	AL .	14-0	86/6.1	8-14	.571	0-0	.000	4-5	.800	3	13	16	1.1	5-0	5	7	8	1	20	1.4



BIO

HIGH SCHOOL

13

• Four-star shooting guard; No. 216 overall by 247Sports

- No. 29 shooting guard nationally
- No. 24 ranked player from California
- Georgia Region 4-AAAAAAA First-Team All-Region
- Second-Team All-State in Georgia

• Helped lead Southern California Academy to 2022 Saint James Invitational Tournament Championship win alongside Rebel teammate Amaree Abram

• 2021 John Wall Holiday Invitational champs (TJ Warren Bracket)

• Selected to play in The 24 High School All-Star Game presented by Academy Sports in 2022

• 2022 McDonald's All-America West Region nominee

SEASON GAME-BY-GAME

	HE COWHERD FILE
BIRTHDAY	JUNE 23, 2003
MAJOR	GENERAL BUSINESS
PARENTS	ROBERT & STACEY COWHERD
	CAREER HIGHS
Points:	
Rebounds:	
Assists:	
Steals:	
Blocks:	
Field Goals:	
Free Throws:	
Three Pointers:	
	SEASON HIGHS
Points:	
Rebounds:	
Assists:	
Steals:	

BIOS

Steals: --Blocks: --Field Goals: --Free Throws: --Three Pointers: --

SEASON SUPERLATIVES

Double-Figure Points: --Double-Figure Rebounds: --Double-Doubles: --5+ Rebounds: --5+Assists: --Led Team in Points: --Led Team in Rebounds: --Led Team in Assists: --

CAREER STATS





PRIOR TO OLE MISS

Spent three years at Georgia (89 GP); 450 points, .564 FG

SENIOR* (2021-22)

• One of four Rebels to play all 32 games; 12 starts (21.5 min./game) • 7.1 points, 3.1 rebounds and 2.0 assists per game; shot .448 overall and .725 from the free throw line

· Eight double-digit games; led Ole Miss four times

· Career-high 23 points at No. 18 Tennessee; career-high 5 threes made, went 8-of-11 overall

- Dropped 20 points, career-high 4 steals at Georgia
- · Led Ole Miss in assists five times; career-high 8 vs. Texas A&M
- Second on the team in total assists on the year with 63
- SEC First-Year Academic Honor Roll

JUNIOR (2020-21, AT GEORGIA)

- Started 25 of 26 games; Double-digits in 11 games
- 9.2 PPG, 4.3 RPG in 22.2 MPG; shot team-high .587 FG
- Began season with career highs in points (21) and rebounds (10) his first career double-double against Florida A&M and won the first SEC

Player of the Week honors of 2020-21

· Scored 19 points on 9-of-9 shooting vs. Ole Miss in Oxford

BIO

SOPHOMORE (2019-20, AT GEORGIA)

• One of five Bulldogs to play all 32 games; 4.1 PPG, 1.7 RPG, .560 FG

FRESHMAN (2018-19, AT GEORGIA)

- · Played 31 of 32 games, trio of starts at the Cayman Islands Classic
- .508 FG, perfect 10-of-10 from free throw line · Led Bulldogs in assists twice, in steals twice and in blocks once

HIGH SCHOOL

- No. 10 prospect in Georgia, nation's No. 18 combo guard
- No. 205 overall nationally by 247Sports
- . Two-time Class 4A State Player of the Year as a junior and senior after leading the Knights to back-to-back state titles and undefeated seasons
- 2018 Second Team All-Georgia by USA Today
 School record 2,038 points for Upson-Lee

· Helped Upson-Lee go a combined 63-0 during his junior and senior campaigns, the third-longest winning streak in boys' basketball history for Georgia high schools

• 25.0 PPG, 7.3 RPG, 4.6 APG, 2.4 SPG as a senior

SEASON GAME-BY-GAME

				Tota	al	3-Point	ers	Free th	nrows	F	۱ebo	unds	5							
Opponent	Date	GS	MIN	FG-FGA	PCT	3FG-3FGA	PCT	FT-FTA	PCT	OFF	DEF	тот	AVG	PF	A	то	BLK	STL	PTS	AVG
Alcorn	11/07/2022		00:57	0-0	.000	0-0	.000	0-0	.000	0	0	0	0.0	0	0	0	0	0	0	0.0
Fla. Atlantic	11/11/2022		16:59	1-3	.333	1-2	.500	0-0	.000	0	0	0	0.0	1	0	0	0	0	3	1.5
UT Martin	11/18/2022		07:16	1-2	.500	1-1	1.000	0-0	.000	0	2	2	0.7	0	0	0	0	0	3	2.0
vs Stanford	11/24/2022		06:46	0-2	.000	0-2	.000	0-0	.000	0	1	1	0.8	0	0	1	0	1	0	1.5
vs Siena	11/25/2022		02:49	0-0	.000	0-0	.000	0-0	.000	0	1	1	0.8	0	0	0	0	0	0	1.2
vs Oklahoma	11/27/2022		06:35	1-3	.333	1-2	.500	0-0	.000	0	0	0	0.7	0	0	1	0	1	3	1.5
at Memphis	12/03/2022		04:13	0-1	.000	0-1	.000	0-0	.000	0	0	0	0.6	0	1	0	0	0	0	1.3
Valparaiso	12/10/2022		18:40	4-6	.667	1-2	.500	1-2	.500	1	1	2	0.8	0	0	0	0	2	10	2.4
UCF	12/14/2022		03:30	0-1	.000	0-1	.000	0-0	.000	0	0	0	0.7	0	0	0	0	0	0	2.1
North Ala.	12/20/2022		01:46	0-0	.000	0-0	.000	0-0	.000	0	0	0	0.6	0	0	0	0	0	0	1.9
Tennessee	12/28/2022		07:38	0-1	.000	0-1	.000	0-0	.000	0	0	0	0.5	0	0	1	0	0	0	1.7
at Alabama	01/03/2023		09:39	0-3	.000	0-2	.000	0-0	.000	0	1	1	0.6	0	1	1	0	0	0	1.6
Auburn	01/10/2023		13:06	4-5	.800	3-4	.750	2-2	1.000	0	2	2	0.7	0	1	1	0	0	13	2.5
Georgia	01/14/2023	*	07:47	1-2	.500	0-0	.000	0-0	.000	0	2	2	0.8	0	1	2	0	0	2	2.4
Totals		1	107:41	12-29	.414	7-18	.389	3-4	.750	1	10	11	0.8	1	4	7	0	4	34	2.4

Player Averages

	Games Played	Minutes/ game	Points/ game	FG Pct	3FG Pct	FT Pct	Rebounds/ game	Assists/ game	Turnovers/ game	Assist/Turnover ratio	Steals/ game	Blocks/ game
[14	7.7	2.4	41.4	38.9	75.0	0.8	0.3	0.5	0.6	0.3	0.0

THE FAGAN FILE BIRTHDAY **SEPTEMBER 12, 1999** MAJOR MULTI-DISCIPLINARY STUDIES PARENTS KENDRA FAGAN CAREER HIGHS

Points: 23, at Tennessee (01/05/22) **Rebounds:** 10, 2x, last vs. Rider (11/30/21) Assists: 8, vs. Texas A&M (02/26/22) Steals: 4, at Georgia (02/19/22) Blocks: 2, 4x, last vs. Texas A&M (02/26/22) Field Goals: 9, 2x, last at Ole Miss (01/16/21) Free Throws: 6, vs. Arkansas (01/26/22) Three Pointers: 5, at Tennessee (01/05/22)

SEASON HIGHS

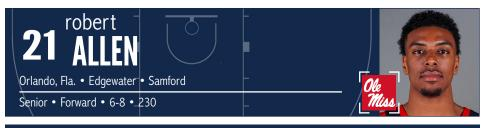
Points: 13, vs. #21 Auburn (1/10/23) **Rebounds:** 2, 4x, MR: vs. Georgia (1/14/23) Assists: 1, 4x, MR: vs. Georgia (1/14/23) **Steals:** 2, vs. Valparaiso (12/10/22) Blocks: --

Field Goals: 4, 2x, MR: vs. Auburn (1/10/23) Free Throws: 2, vs. #21 Auburn (1/10/23) Three Pointers: 3, vs. #21 Auburn (1/10/23)

SEASON SUPERLATIVES

Double-Figure Points: 2 Double-Figure Rebounds: --Double-Doubles: --5+ Rebounds: --5+Assists: --Led Team in Points: --Led Team in Rebounds: --Led Team in Assists: --

						C	AREE	R STATS												
				Field G	oals	3-Poi	nt	F-Thr	ows		Rebo	unds							Sco	ring
SEASON	TEAM	GP-GS	MIN/AVG	FG-FGA	FG%	3FG-3FGA	3FG%	FT-FTA	FT%	OFF	DEF	тот	AVG	PF-FO	Α	то	BLK	STL	PTS	AVG
2018-19	UGa	31-3	355/11.4	32-63	.508	4-12	.333	10-10	1.000	16	31	47	1.5	14-0	22	29	6	6	78	2.5
2019-20	UGa	32-0	370/11.6	56-100	.560	5-19	.263	15-24	.625	24	31	55	1.7	13-0	17	15	9	14	132	4.1
2020-21	UGa	26-25	576/22.2	105-179	.587	10-37	.270	20-36	.556	40	73	113	4.3	32-0	29	40	8	14	240	9.2
2021-22	ОМ	32-12	689/21.5	88-195	.451	23-69	.333	29-40	.725	19	78	97	3.0	28-0	63	52	6	20	228	7.1
2022-23	ОМ	14-1	108/7.7	12-29	.414	7-18	.389	3-4	.750	1	10	11	0.8	1-0	4	7	0	4	34	2.4
TOTAL FO	OR OM	46-13	796/17.3	100-224	.446	30-87	.345	32-44	.727	20	88	108	2.3	29-0	67	59	6	24	262	5.7
тоти	AL	135-41	2098/15.5	293-566	.518	49-155	.316	77-114	.675	100	223	323	2.4	88-0	135	143	29	58	712	5.3



SENIOR* (2021-22)

- 8 games played, 4 starts
- Tore ACL vs. Memphis on Dec. 4; missed rest of year
- 6.5 points, 5.4 rebounds per game

· Double-digit scoring in back-to-back games vs. Mississippi Valley State and Rider, where he notched 11 points in each contest while shooting 7-of-15 (46.7 percent) from the field across that two-game stretch SEC Winter Academic Honor Roll

JUNIOR (2020-21)

- One of four Rebels to play all 28 games (8 starts)
- 3.6 PPG, 3.2 RPG, 16.1 MPG, .464 FG, .686 FT
- SEC First-Year Academic Honor Roll

AT SAMFORD

- 65 games in two years; 12.0 PPG, 7.7 RPG
- 11 double-doubles

BIO

SOPHOMORE (2019-20, AT SAMFORD)

- Team-high 43 blocks through 32 games
- Second on team with 14.1 PPG, 7.0 RPG (5th SoCon)
- 1.3 BPG (3rd SoCon) • Four 20-point games; .430 FG, 32 3PM

FRESHMAN (2018-19, AT SAMFORD)

- 33 games played (31 starts)
- 9.9 PPG, 8.3 RPG (5th SoCon), .475 FG
- 18 double-digit scoring games
- Season-high 19 points in 107-106 OT loss at Wofford Five double-doubles

HIGH SCHOOL

- 11.2 PPG, 9.3 RPG, 4.3 APG as a senior
- · Led team to pair of state runner-up finishes, two
- regional championships and three district titles • Also played volleyball and was a on the swim team

PERSONAL

• Has one sister, Jessica

				Tot	al	3-Pointe	ers	Free ti	nrows	1	Rebo	unds	5							
Opponent	Date	GS	MIN	FG-FGA	РСТ	3FG-3FGA	РСТ	FT-FTA	PCT	OFF	DEF	тот	AVG	PF	Α	то	BLK S	STL	PTS	AV
Alcorn	11/07/2022		22:23	4-8	.500	0-2	.000	7-7	1.000	5	2	7	7.0	1	2	3	1	1	15	15.
Fla. Atlantic	11/11/2022		20:48	4-6	.667	0-0	.000	2-4	.500	1	3	4	5.5	1	0	1	0	0	10	12.
Chattanooga	11/15/2022		25:02	1-3	.333	0-0	.000	1-3	.333	3	2	5	5.3	2	2	4	1	3	3	9.
UT Martin	11/18/2022		19:02	1-3	.333	0-1	.000	7-10	.700	3	4	7	5.8	3	1	2	0	1	9	9.
vs Stanford	11/24/2022		09:04	0-1	.000	0-0	.000	0-0	.000	1	2	3	5.2	1	0	2	0	0	0	7.
vs Siena	11/25/2022		09:42	1-1	1.000	0-0	.000	0-0	.000	0	0	0	4.3	0	0	0	1	0	2	6.
vs Oklahoma	11/27/2022		12:10	0-1	.000	0-0	.000	0-0	.000	0	1	1	3.9	2	0	0	1	1	0	5
at Memphis	12/03/2022	*	23:53	1-9	.111	0-2	.000	0-0	.000	3	3	6	4.1	2	0	2	1	0	2	5
Valparaiso	12/10/2022		14:17	4-4	1.000	0-0	.000	3-6	.500	0	4	4	4.1	0	1	0	0	0	11	5
UCF	12/14/2022		03:21	0-0	.000	0-0	.000	0-0	.000	0	0	0	3.7	1	0	0	0	0	0	5
Temple	12/17/2022		04:26	0-0	.000	0-0	.000	0-0	.000	0	0	0	3.4	0	0	1	0	1	0	4
North Ala.	12/20/2022		15:35	0-0	.000	0-0	.000	0-0	.000	0	1	1	3.2	0	0	0	1	0	0	4
Tennessee	12/28/2022		01:57	0-0	.000	0-0	.000	0-0	.000	0	0	0	2.9	0	0	0	0	0	0	4
at Alabama	01/03/2023		04:39	0-0	.000	0-0	.000	1-2	.500	3	2	5	3.1	0	0	1	0	0	1	3
at Mississippi St.	01/07/2023		08:25	1-2	.500	0-0	.000	2-2	1.000	1	2	3	3.1	3	1	2	0	1	4	3
Auburn	01/10/2023		08:30	1-2	.500	0-0	.000	0-0	.000	1	0	1	2.9	1	2	0	0	0	2	3
Georgia	01/14/2023		07:41	0-1	.000	0-1	.000	0-0	.000	0	0	0	2.8	2	0	0	0	0	0	3
Totals		1	210:55	18-41	.439	0-6	.000	23-34	.676	21	26	47	2.8	19	9	18	6	8	59	3

Flayel P	werages										
Games Played	Minutes/ game	Points/ game	FG Pct	3FG Pct	FT Pct	Rebounds/ game	Assists/ game	Turnovers/ game	Assist/Turnover ratio	Steals/ game	Blocks/ game
17	12.4	3.5	43.9	0.0	67.6	2.8	0.5	1.1	0.5	0.5	0.4

THE ALLEN FILE BIRTHDAY FEB. 24, 2000 MAJOR HOSPITALITY MGMT (MASTER'S) PARENTS **ROBERT AND DEBORAH ALLEN** CAREER HIGHS

Points: 28, at UNCG (02/09/20) **Rebounds:** 18, at The Citadel (02/23/19) Assists: 5, vs. Morehead State (12/13/18) Steals: 5, vs. AUM (12/03/19) Blocks: 5, 2x, last vs. ETSU (02/22/20) Field Goals: 10, vs. ETSU (02/22/20) Free Throws: 9, vs. VMI (02/29/20) Three Pointers: 4, 2x, last vs. UNCG (02/09/20)

SEASON HIGHS

Points: 15, vs. Alcorn State (11/07/22) **Rebounds:** 7, 2x, MR: vs. UT Martin (11/18/22) Assists: 2, 3x, MR: vs. #21 Auburn (1/10/23) Steals: 3, vs. Chattanooga (11/15/22) Blocks: 1, 6x, MR: vs. North Ala. (12/20/22) Field Goals: 4, 3x, MR: vs. Valpo (12/10/22) Free Throws: 7, 2x, MR: vs. Martin (11/18/22) Three Pointers: --

SEASON SUPERLATIVES

Double-Figure Points: 3 Double-Figure Rebounds: --Double-Doubles: --5+ Rebounds: 5 5+Assists: --Led Team in Points: --Led Team in Rebounds: 2 Led Team in Assists: --

							CAREE	R STATS))											
				Field G	oals	3-Poir	nt	F-Thro	ws		Rebo	unds							Sco	ring
SEASON	TEAM	GP-GS	MIN/AVG	FG-FGA	FG%	3FG-3FGA	3FG%	FT-FTA	FT%	OFF	DEF	тот	AVG	PF-FO	Α	то	BLK	STL	PTS	AVG
2018-19	SU	33-31	1058/32.0	124-261	.475	23-83	.277	57-87	.655	70	203	273	8.3	87-1	49	64	30	28	328	9.9
2019-20	SU	32-31	1056/33.0	171-398	.430	32-111	.288	78-120	.650	62	163	225	7.0	75-4	44	82	43	34	452	14.1
2020-21	ОМ	28-8	450/16.1	32-69	.464	2-12	.167	35-51	.686	46	44	90	3.2	39-0	23	28	12	16	101	3.6
2021-22	ОМ	8-4	151/18.9	18-40	.450	1-7	.143	15-25	.600	19	24	43	5.4	14-0	6	8	7	5	52	6.5
2022-23	ОМ	17-1	211/12.4	18-41	.439	0-6	.000	23-34	.676	21	26	47	2.8	19-0	9	18	6	8	59	3.5
TOTAL FO	OR OM	53-13	813/15.3	68-150	.453	3-25	.120	73-110	.664	86	94	180	3.4	72-0	38	54	25	29	212	4.0
тоти	AL.	118-75	2926/24.8	363-809	.449	58-219	.265	208-317	.656	218	460	678	5.7	234-5	131	200	98	91	992	8.4





FRESHMAN (2021-22)

- Played in 14 games, started 10
- SEC Freshman of the Week for week of Jan. 31, 2022; first at Ole Miss since 2011-12
- Second on team with 12.6 PPG, 32 steals
- Career-high 21 points vs. Florida
- 25.9 minutes, 3.4 assists, 2.3 steals
- Debut vs. New Orleans; fractured hand and missed next eight games
- Returned with double-digits against Middle Tennessee
- (12), Dayton (19) and Samford (17)
- Tore ACL in ranked win at No. 25 LSU on Feb. 1,
- missed remainder of season

BIO

HIGH SCHOOL

- First McDonald's All-American signee in program history
- Consensus 4-star
- No. 40 nationally, No. 1 in Mississippi
- Two-time Mississippi Gatorade Player of the Year
- 2021 MaxPreps Mississippi High School Basketball Player of the Year
- Allen Iverson Roundball Classic
- 2,337 points in high school, averaging 25.4 ppg under the guidance of Ole Miss alum David Sanders
- Four-time All-State
- 33.1 PPG, 3.3 RPG, 2.0 APG, 2.8 SPG as a senior
- Led Callaway to state title as a junior

PERSONAL

Has five siblings

SEASON GAME-BY-GAME

				Tota	al	3-Pointe	ers	Free t	hrows	I	Rebo	und	5							
Opponent	Date	GS	MIN	FG-FGA	РСТ	3FG-3FGA	РСТ	FT-FTA	PCT	OFF	DEF	тот	AVG	PF	Α	то	BLK	STL	PTS	AVG
at Memphis	12/03/2022		14:16	1-6	.167	0-1	.000	1-2	.500	0	1	1	1.0	1	4	2	0	1	3	3.0
Valparaiso	12/10/2022		10:19	6-7	.857	0-1	.000	2-2	1.000	0	0	0	0.5	2	1	0	0	0	14	8.5
UCF	12/14/2022	*	17:53	1-5	.200	0-1	.000	0-2	.000	0	1	1	0.7	1	6	2	0	0	2	6.3
Temple	12/17/2022		25:40	5-10	.500	2-4	.500	5-6	.833	0	3	3	1.3	2	4	0	0	1	17	9.0
North Ala.	12/20/2022		26:07	5-13	.385	2-4	.500	0-0	.000	1	1	2	1.4	2	3	3	0	1	12	9.6
Tennessee	12/28/2022		14:23	4-9	.444	1-4	.250	0-0	.000	0	2	2	1.5	3	2	1	0	0	9	9.5
at Alabama	01/03/2023		22:20	5-13	.385	0-7	.000	3-3	1.000	0	1	1	1.4	5	3	1	1	1	13	10.0
at Mississippi St.	01/07/2023		13:33	1-8	.125	0-2	.000	0-0	.000	0	0	0	1.3	5	3	1	0	1	2	9.0
Auburn	01/10/2023		10:39	1-4	.250	1-3	.333	2-2	1.000	0	0	0	1.1	2	0	2	0	0	5	8.6
Totals		1	155:11	29-75	.387	6-27	.222	13-17	.765	1	9	10	1.1	23	26	12	1	5	77	8.6

Player Averages

Games Played	Minutes/ game	Points/ game	FG Pct	3FG Pct	FT Pct	Rebounds/ game	Assists/ game	Turnovers/ game	Assist/Turnover ratio	Steals/ game	Blocks/ game
9	17.2	8.6	38.7	22.2	76.5	1.1	2.9	1.3	2.2	0.6	0.1

	THE RUFFIN FILE
BIRTHDAY	MARCH 19, 2002
MAJOR	MULTI-DISCIPLINARY STUDIES
PARENTS	TWYLA RUFFIN-MCDONALD
	CAREER HIGHS

Points: 21, vs. Florida (01/24/22) Rebounds: 7 vs. Kansas State (01/29/22) Assists: 8, vs. Mississippi St. (01/08/22) Steals: 5, at Tennessee (01/05/22) Blocks: 1, 3x, MR at #7 Alabama (1/3/23) Field Goals: 6, 5x, MR: vs. Valpo (12/10/22) Free Throws: 9, 2x, last vs. Florida (01/24/22) Three Pointers: 3, vs. Mississippi St. (01/08/22)

SEASON HIGHS

Points: 17, vs. Temple (12/17/22) Rebounds: 3, vs. Temple (12/17/22) Assists: 6, vs. UCF (12/14/22) Steals: 1, 5x, MR: at Miss. St. (1/7/23) Blocks: 1, at #7 Alabama (1/3/23) Field Goals: 6, vs. Valparaiso (12/10/22) Free Throws: 5, vs. Temple (12/17/22) Three Pointers: 2, vs. Temple (12/17/22)

SEASON SUPERLATIVES

Double-Figure Points: 4 Double-Figure Rebounds: --Double-Doubles: --5+ Rebounds: --5+Assists: 1 Led Team in Points: --Led Team in Rebounds: --Led Team in Assists: 6

						(CAREE	R STAT	S											
				Field G	ioals	3-Poir	nt	F-Thr	ows	I	Rebo	ound	5						Sco	oring
SEASON	TEAM	GP-GS	MIN/AVG	FG-FGA	FG%	3FG-3FGA	3FG%	FT-FTA	FT%	OFF	DEF	тот	AVG	PF-FO	Α	то	BLK	STL	PTS	AVG
2021-22	ОМ	14-10	362/25.9	57-153	.373	11-51	.216	52-69	.754	4	17	21	1.5	25-0	48	37	2	32	177	12.6
2022-23	ОМ	9-1	155/17.2	29-75	.387	6-27	.222	13-17	.765	1	9	10	1.1	23-2	26	12	1	5	77	8.6
TOTA	AL	23-11	517/22.5	86-228	.377	17-78	.218	65-86	.756	5	26	31	1.3	48-2	74	49	3	37	254	11.0

GAME 18 • AT SOUTH CAROLINA • TUE., JAN. 17



OVERALL

• Ended 2021-22 ranked career top-100 among active NCAA players in: double-doubles (29; No. 23 Division I, No. 47 all divisions), rebounds per game (8.0; No. 34 Division I, No. 124 all divisions) and total rebounds (790; No. 66 Division I, No. 98 all divisions).

AT BUFFALO

• 82 games played, 64 starts in three seasons for the Bulls

- 2x Second-Team All-MAC
- 2021 MAC Defensive Player of the Year
- Helped the Bulls make 2021 NIT

• Ended ranked No. 2 all-time in rebounds per game (9.6), No. 2 in total offensive rebounds (324), No. 5 in total defensive rebounds (461), No. 5 in total rebounds (785), No. 8 in blocks per game (0.8), and No. 10 in total blocks (69)

• Buffalo's single-season record holder for most offensive rebounds (127) in 2019-20

• Set single-game records in offensive rebounds (11, 2x), total rebounds (20, vs. Akron 2021), steals (7, vs. Kent State 2021)

BIO

AT TEXAS TECH

- Played 17 games in freshman season at Texas Tech (2018-19)
- 3.4 minutes, scored 13 total points, 5 rebounds, 2 assists, 2 steals, 2 blocks
- Part of 31-7 Texas Tech that reached NCAA title game

HIGH SCHOOL

- Prepped at Putnam Science Academy in Connecticut
- 38-4 record, won the program's first national title in 2018

 Born in Detroit, grew up in Bordeaux, France, where he played for Kameet Academy before coming back to the United States for high school

• Has experience with the French National Team; Played in the FIBA U17 World Championships in 2016 and the FIBA U18 European Championships in 2017

THE MBALLA FILE BIRTHDAY JULY 29, 1999 MAJOR SPORT & RECREATION ADMIN PARENTS MIERELLE MBALLA CAREER HIGHS

Points: 29, vs. Illinois State (11/24/21) Rebounds: 20, vs. Akron (03/12/21) Assists: 6, vs. Ball State (01/09/21) Steals: 7, at Kent State (01/19/21) Blocks: 5, vs. Miami-Ohio (12/29/21) Field Goals: 12, vs. Illinois State (11/24/21) Free Throws: 9, at Ball State (02/02/21) Three Pointers: 3, at WKU (12/08/21)

SEASON HIGHS

Points: 18, vs. UCF (12/14/22) Rebounds: 7, vs. UCF (12/14/22) Assists: 2, vs. Valparaiso (12/10/22) Steals: 3, vs. Valparaiso (12/10/22) Blocks: 1, 3x, MR: vs. Temple (12/17/22) Field Goals: 7, vs. UCF (12/14/22) Free Throws: 3, 4x, MR: vs. UCF (12/14/22) Three Pointers: 1, 2x, MR: vs. UCF (12/14/22)

SEASON SUPERLATIVES

Double-Figure Points: 2 Double-Figure Rebounds: --Double-Doubles: --5+ Rebounds: 4 5+Assists: --Led Team in Points: --Led Team in Rebounds: 2 Led Team in Assists: --

SEASON GAME-BY-GAME

				Tot	al	3-Point	ers	Free th	rows		Rebo	unds	5							
Opponent	Date	GS	MIN	FG-FGA	РСТ	3FG-3FGA	РСТ	FT-FTA	РСТ	OFF	DEF	тот	AVG	PF	A	то	BLK	STL	PTS	AVG
Alcorn	11/07/2022		12:59	0-1	.000	0-0	.000	3-4	.750	2	4	6	6.0	3	0	2	1	0	3	3.0
Fla. Atlantic	11/11/2022		11:55	3-3	1.000	1-1	1.000	3-4	.750	2	1	3	4.5	1	0	0	0	1	10	6.5
Chattanooga	11/15/2022	*	08:21	2-4	.500	0-0	.000	0-0	.000	1	0	1	3.3	0	0	0	0	0	4	5.7
UT Martin	11/18/2022		07:26	1-2	.500	0-0	.000	1-2	.500	2	1	3	3.3	1	0	1	0	0	3	5.0
vs Stanford	11/24/2022		03:54	0-1	.000	0-0	.000	0-0	.000	0	0	0	2.6	0	0	0	0	1	0	4.0
vs Siena	11/25/2022		02:46	0-0	.000	0-0	.000	0-0	.000	0	1	1	2.3	1	0	1	0	0	0	3.3
at Memphis	12/03/2022		14:11	1-3	.333	0-0	.000	3-4	.750	4	2	6	2.9	2	1	1	0	0	5	3.6
Valparaiso	12/10/2022		10:07	2-3	.667	0-0	.000	0-0	.000	2	3	5	3.1	0	2	1	0	3	4	3.6
UCF	12/14/2022		29:43	7-9	.778	1-1	1.000	3-5	.600	3	4	7	3.6	3	0	2	1	0	18	5.2
Temple	12/17/2022	*	16:19	1-4	.250	0-0	.000	0-0	.000	1	0	1	3.3	0	0	3	1	1	2	4.9
North Ala.	12/20/2022		07:07	1-3	.333	0-0	.000	1-4	.250	2	0	2	3.2	1	1	1	0	0	3	4.7
at Alabama	01/03/2023		01:58	0-0	.000	0-0	.000	0-0	.000	0	0	0	2.9	1	0	1	0	0	0	4.3
Georgia	01/14/2023		09:17	1-4	.250	0-0	.000	0-0	.000	2	0	2	2.8	0	0	0	0	0	2	4.2
Totals		2	136:03	19-37	.514	2-2	1.000	14-23	.609	21	16	37	2.8	13	4	13	3	6	54	4.2

Player A	verages										
Games Played	Minutes/ game	Points/ game	FG Pct	3FG Pct	FT Pct	Rebounds/ game	Assists/ game	Turnovers/ game	Assist/Turnover ratio	Steals/ game	Blocks/ game
13	10.5	4.2	51.4	100.0	60.9	2.8	0.3	1.0	0.3	0.5	0.2

							CARE	ER STAT	S											
				Field G	oals	3-Poi	nt	F-Thro	ws		Rebo	unds							Scor	ing
SEASON	TEAM	GP-GS	MIN/AVG	FG-FGA	FG%	3FG-3FGA	3FG%	FT-FTA	FT%	OFF	DEF	тот	AVG	PF-FO	Α	то	BLK	STL	PTS	AVG
2018-19	TTU	17-0	57/3.3	4-9	.444	0-1	.000	5-14	.357	2	3	5	0.3	6-0	2	3	2	2	13	0.8
2019-20	UB	32-20	832/26.0	127-226	.562	0-1	.000	92-156	.590	127	181	308	9.6	98-4	31	55	35	42	346	10.8
2020-21	UB	22-19	645/29.3	120-247	.486	5-20	.250	91-134	.679	94	143	237	10.8	55-2	41	52	10	34	336	15.3
2021-22	UB	28-25	771/27.5	134-274	.489	9-35	.257	86-133	.647	103	137	240	8.6	72-2	31	65	24	34	363	13.0
2022-23	ОМ	13-2	136/10.5	19-37	.514	2-2	1.000	14-23	.609	21	16	37	2.8	13-0	4	13	3	6	54	4.2
TOTAL FO	OR OM	13-2	136/10.5	19-37	.514	2-2	1.000	14-23	.609	21	16	37	2.8	13-0	4	13	3	6	54	4.2
тоти	AL	112-66	2440/21.8	404-793	.509	16-59	.271	288-460	.626	347	480	827	7.4	244-8	109	188	74	118	1112	9.9

RFCORDS/INFO

SJB PAVILION RECORD BOOK

INDIVIDUAL	(OLE MISS)		1
Points:	43	Stefan Moody vs. Mississippi St. (03-03-16)	F
FG att:	25	Stefan Moody vs. Vanderbilt (02-06-16)	F
FG made:	13	2x, MR: Breein Tyree vs. Mississippi St. (02-11-20)	F
3-pt att:	15	Stefan Moody vs. Vanderbilt (02-06-16)	3
3-pt made:	8	Breein Tyree vs. Middle Tennessee (12-14-19)	3
FT att:	18	3x, MR: D. Shuler vs. No. 16 Auburn (01-28-20)	F
FT made:	15	2x, MR: Stefan Moody vs. Mississippi St. (03-03-16)	F
Rebounds:	19	Sebastian Saiz vs. UMass (11-14-16)	F
Assists:	10	Devontae Shuler vs. Auburn (01-06-21)	A
Blocks:	6	Sebastian Saiz vs. Bradley (12-19-16)	E
Steals:	7	2x, MR: Terence Davis vs. Texas A&M (02-06-19)	5

VIDUAL (OPPONENT)

DIVIDUAL	(OI I ONLAI)
ints:	34	2x, MR: Isaiah Joe, Arkansas (1-11-20)
i att:	24	Bryce Brown, #10 Auburn (1-9-19)
i made:	12	Malik Monk, #8 Kentucky (12-29-16)
pt att:	19	Bryce Brown, #10 Auburn (1-9-19)
pt made:	8	Jaden Shackelford, Alabama (2-9-22)
att:	18	Keith Stone, Florida (1-13-18)
made:	13	Keith Stone, Florida (1-13-18)
bounds:	16	Mark Smith, Kansas State (1-29-22)
sists:	11	2x, MR: Malachi Smith, Dayton (12-18-21)
ocks:	8	Clevon Brown, Vanderbilt (3-3-18)
eals:	5	J.J. Frazier, Georgia (1-9-16)

TEAM (OLE MISS)			TEAM (OPPO	TEAM (OPPONENT)		
Points:	98	vs. Valparaiso (12-10-22)	Points:	103	Alabama (2-22-20)	
Few points:	47	vs. Georgia (01-11-17)	Few points:	43	2x, MR: UT Martin (12-22-20)	
FG att:	75	vs. Charleston Southern (11-12-21)	FG att:	74	2x, MR: South Dakota State (11-28-17)	
FG made:	41	vs. Valparaiso (12-10-22)	FG made:	38	#24 Iowa State (1-26-19)	
FG pct:	61.5	vs. Chattanooga (12-16-18)	FG pct:	69.1	#24 Iowa State (1-26-19)	
3-pt att:	33	2x, MR: vs. Montana (11-24-16)	3-pt att:	41	South Dakota State (11-28-17)	
3-pt made:	14	2x, MR: vs. Middle Tennessee (12-14-19)	3-pt made:	18	South Dakota State (11-28-17)	
3-pt pct:	63.6	14-22 vs. Middle Tennessee (12-14-19)	3-pt pct:	63.6	Alabama (2-9-22)	
FT att:	46	vs. UMass (11-14-16)	FT att:	37	#18 Memphis (12-4-21)	
FT made:	33	vs. UMass (11-14-16)	FT made:	26	2x, MR: #16 Auburn (1-28-20)	
FT pct:	100.0	(15-15) vs. #4 Auburn (01-15-22)	FT pct:	92.9	13-14, Georgia (1-14-23)	
Rebounds:	57	vs. Rider (11-30-21)	Rebounds:	49	2x, MR: Illinois State (12-16-17)	
Assists:	26	vs. Vanderbilt (02-29-20)	Assists:	26	#24 Iowa State (1-26-19)	
Blocks:	13	vs. Bradley (12-19-16)	Blocks:	9	#4 Auburn (1-15-22)	
Steals:	15	vs. Western Michigan (11-10-18)	Steals:	12	3x, MR: UT Martin (11-19-22)	

SJB PAVILION FAQ

What is the official name?

The official name as of 2021 is the Sandy and John Black Pavilion at Ole Miss, or SJB Pavilion for short.

Does The Pavilion have a nickname like the Tad Pad? No.

When did SJB Pavilion open? January 7, 2016

What was the total cost? \$96.5 million

Where is media parking?

Media parking is in either the garage or Lot A, and will be distributed by men's basketball contact Mike Swartz.

Where is the media entrance?

The media will-call table is located in the southwest corner of The Pavilion. For those parking inside the garage, media willcall is located on the Parking Level 1 of the parking garage (P1 on elevators). The media entrance will open 1.5 hours prior to tipoff.

Where is the media workroom?

In The Pavilion, the workroom is located in the southwest corner of the floor level through the visiting team tunnel.

Where is the media seating?

Media seating is located in the at the top of section 101 in the southwest corner of The Pavilion.

How do I obtain media credentials for games at the **Pavilion?**

Media credentials may be requested through the Athletics Communications Office for game credentials. Requests for credentials should be emailed to Mike Swartz (mgswartz@ olemiss.edu) and will be limited to working members of the media.

Where are the scouting seats located?

Scouting seats are available in the media seating area at the top of section 101. Additional seating may be purchased by contacting Mike Swartz in the Athletics Communications office.

What is the postgame interview policy?

Both team locker rooms are CLOSED to the media following the game. Ole Miss head coach Kermit Davis will be brought into the media room approximately 10 minutes after the game. Selected players will be follow Coach Davis. Visiting coach and player interviews will be coordinated through the visiting team's communications contact.

SJB PAVILION QUICK FACTS

Arena Name	SJB Pavilion
Ground Breaking	July 31, 2014
Opening Date	Jan. 7, 2016
Capacity	
Record Crowd	9,500 (9 times)
All-Time Record	79-43 (.648)
Current Streak	L4
Longest Winning Streak	W9


THE PAVILION FIRSTS

First Gamevs. Alabama (1/7/16)
First Win vs. Alabama (1/7/16)
First Overtime Gamevs. USC (1/19/16)
First Point Tomasz Gielo (3FG, 19:11/1H)
First FG Tomasz Gielo (3FG, 19:11/1H)
First 3-PointerTomasz Gielo (19:11/1H)
First DunkJimmie Taylor, Alabama (11:0/1H)
First Dunk (OM)Sebastian Saiz (17:09/2H)

RADIO/TV ROSTER




























RADIO/TV ROSTER





-24 DAESHUN RÜFFIN So. • G • 5-9 • 160

12 MALIQUE EWIN Fr. • F • 6-10 • 220

