# << 2022-23 GAMECOCK BASKETBALL >>

## 2022-23 SCHEDULE

**OVERALL**: 8-11 | **SEC**: 1-5

HOME: 6-4 | AWAY: 2-3 | NEUTRAL: 0-4 | NET: 279

#### **NOVEMBER**

2	-/-	Mars Hill (exhibition)	W, 80-41
7	-/-	SC State	W, 80-77
11	-/-	Clemson	W, 60-58
17	-/-	vs. Colorado State ^	L, 53-80
18	-/-	vs. Davidson ^	L, 60-69
20	-/-	vs. Furman ^	L, 60-79
25	-/-	USC Upstate	W, 68-53
30	-/-	at George Washington	L, 55-79

#### **DECEMBER**

3	-/-	at Georgetown	W, 74-71 (OT)
11	-/-	Presbyterian	W, 68-57
14	-/-	at UAB	L, 70-84
17	-/-	vs. East Carolina %	L, 56-64
22	-/-	Western Kentucky	W, 65-58
30	-/-	Eastern Michigan	W, 64-54

#### I A NII I A DV

JAN	IUARY		
3	-/-	at Vanderbilt*	L, 79-84 (OT)
7	-/-	#8/9 Tennessee*	L, 42-85
10	-/-	at Kentucky	W, 71-68
14	-/-	Texas A&M*	L, 53-94
17	-/-	Ole Miss*	L, 58-70
21	-/-	#16/17 Auburn*	L, 66-81
25	-/-	at Florida*	7 p.m. • ESPN2
28	-/-	at Georgia*	6 p.m. • SECN
31	-/-	vs. Mississippi State*	6:30 p.m. • SECN

#### **FEBRUARY**

4	-/-	Arkansas*	3:30 p.m. • SECN
7	-/-	at Missouri*	9 p.m. • SECN
11	-/-	at Ole Miss*	1 p.m. • SECN
14	-/-	Vanderbilt*	6:30 p.m. • SECN
18	-/-	at LSU*	1 p.m. • SECN
22	-/-	#2/2 Alabama*	9 p.m. • ESPN/2/U
25	-/-	at #4/4 Tennessee*	6 p.m. • SECN
28	-/-	at Mississippi State*	9 p.m. • SECN

#### MARCH

1-3 -/-

4	-/-	Georgia*	1 p.m. • S	ECN
8-12	-/-	vs. SEC Tournament &		TBA
16-17	-/-	NCAA Tournament First Rour	nd =	TBA
18-19	-/-	NCAA Tournament Second Ro	ound =	TBA
23-24	-/-	Sweet 16 #		TBA
25-26	-/-	Elite 8 #		TBA
APRI	L			

All home games in **bold** | All times listed Eastern | **SECN+** - SEC Network + | **SECN** - SEC Network | **CBSSN** - CBS Sports Network | \* indicates SEC contest | ^ - Charleston Classic (Charleston, S.C.) |

Final Four /

% - Greenville Winter Inv. (Greenville, S.C.) | & - SEC Tournament (Nashville, Tenn.) | = - NCAA Tournament First and Second Rounds (various sites) | # - NCAA Regionals (various sites) | / - Final Four (Houston, Texas) | \*\* rankings listed are at time of game

GAMECOCK.

#### ASSOCIATE DIRECTOR

#### **COMMUNICATIONS & PUBLIC RELATIONS:**

 ${\tt MICHAEL\ DeBATES\ /\!/\ MDEBATES@MAILBOX.SC.EDU}$ 

CELL: 712-348-5863 // TWITTER: @MDEBATES


#### CAROLINA MEN'S BASKETBALL ON SOCIAL MEDIA:

#GAMECOCKS // #FOREVERTOTHEE

TWITTER AND INSTAGRAM: @GAMECOCKMBB

FACEBOOK: /GAMECOCKMBB

ON THE WEB: GAMECOCKSONLINE.COM



8-11, 1-5 SEC SOUTH CAROLINA

**HEAD COACH:** Lamont Paris (Wooster, '96;

Indiana State, '00)

AT CAROLINA: 8-11 (1st season)

CAREER: 95-83 (6th season)

VS. FLORIDA: 0-0

**TOP SCORER:** Jackson II (15.9 ppg) **TOP REBOUNDER:** Jackson II (6.7 rpg)

**TOP ASSIST MAKER:** Johnson (3.5 apg) **TOP SHOT BLOCKER:** Gray, Jackson II (0.8 bpg)

**TOP STEALS LEADER:** Brown (1.0 spg) **COMMUNICATIONS/PR:** Michael DeBates **TWITTER UPDATES:** @GamecockMBB

at



11-8, 4-3 SEC FLORIDA

**HEAD COACH:** Todd Golden (St. Mary's , '08)

**AT FLORIDA:** 11-8 (1st season)

CAREER: 68-44 (4th season)

VS. CAROLINA: 0-0
TOP SCORER: Castleton (14.8 ppg)

**TOP REBOUNDER:** Castleton (7.8 rpg) **TOP ASSIST MAKER:** Lofton (3.2 apg)

TOP SHOT BLOCKER: Castleton (3.1 bpg)

TOP STEALS LEADER: Castleton (1.1 spg)
COMMUNICATIONS/PR: Denver Parler

TWITTER UPDATES: @GatorsMBK

#### **TIPOFF NOTABLES**

- > *A New Chapter* of Gamecock Men's Basketball is underway with first-year head coach Lamont Paris this season.
- > Paris, who has been a part of nine NCAA Division I Tournaments and 17 twenty-win seasons as a college head and assistant coach, was named the University of South Carolina's 33rd head coach by Director of Athletics Ray Tanner on Thursday, March 24, 2022.
- > This new-look Gamecock squad features eight new players (four transfers and four freshman) headlined by standout freshman forward Gregory "GG" Jackson II, the highest rated recruit in program history (recruit rankings started in early 2000s). He joined former Carolina standout PJ Dozier (2015-17) as the only five-star signees in program history.

# GAME 20

**VENUE:** Exactech Arena (10,133) **BROADCAST:** ESPN2 (on-site) **PLAY-BY-PLAY:** Kevin Fitzgerald

**ANALYST:** Pat Bradley **RADIO:** Gamecock Radio Network

IN COLUMBIA: 107.5 The Game PLAY-BY-PLAY: Derek Scott ANALYST: Casey Manning SIRIUSXM: 382 | SXM APP: 972

**WATCH:** ESPN.com/watch **LIVE STATS:** GamecocksOnline.com

**SERIES:** Florida leads, 47-28

IN GAINESVILLE: Florida leads, 21-10 NEUTRAL: Carolina leads, 3-2 SERIES TREND: split last 12 meetings; Carolina won three-straight in Gainesville dating back to 77-72 win on Jan. 24, 2018

**LAST MEETING:** 71-63, Florida win on Ian. 15, 2022 at Colonial Life Arena

#### NUMBERS OF NOTE

- .691 New head coach Lamont Paris spent the past five seasons as head coach at Chattanooga. He led the team to a 65-29 record the last three seasons and a berth in the 2022 NCAA Tournament after winning the SoCon Tournament Championship.
- 12 Paris was an assistant for 17 seasons prior to becoming a head coach in 2017-18. He was a part of 12 NCAA Tournament appearances (Division I and II) as an assistant, including a pair of Final Fours at Wisconsin in 2014 and 2015.
- 17 In 22 seasons as a head or assistant coach in college, Paris has been a part of 17 teams that have won 20-or-more games in a season.
- 8 Carolina's roster features eight new players, including four transfers: Benjamin Bosmans-Verdonk (Illinois), Hayden Brown (The Citadel), Ebrima Dibba (Coastal Carolina) and Meechie Johnson (Ohio State).

#### PROBABLE GAMECOCK STARTERS (BASED ON TREND FROM PAST SEVERAL GAMES)

#	Name	Ht.	Wt.	Cl.	Hometown	PPG	RPG	Misc.
5	Meechie Johnson	6-2	180	So.	Cleveland, Ohio	12.4	4.2	Career-high 26 points at UK (Jan. 10); made 6 3s in game
2	Chico Carter Jr.	6-3	192	Sr.	Columbia, S.C.	10.9	2.1	36-of-74 from 3 (48.6 %); hit game-winner vs. Clemson
10	Hayden Brown	6-5	234	Gr.	Greer, S.C.	10.8	4.8	Part of 1,400 point-700 rebound club at The Citadel
23	Gregory "GG" Jackson II	6-9	215	Fr.	Columbia, S.C.	15.9*	6.7*	Fresh off career-high 30 points vs. No. 16/17 Auburn
33	Josh Gray	7-0	255	Jr.	Brooklyn, N.Y.	2.8	3.9	Made first start of season in road win at Kentucky (Jan. 10)
* inc	licates team leader							

#### COMING UP NEXT

> The Gamecocks remain on the road and head to Athens, Ga. on Saturday to face the Georgia Bulldogs (13-6, 3-3 SEC). Tipoff is set for 6 p.m. (ET) at Stegeman Coliseum with Dave Neal (pxp) and Joe Kleine (analyst) on the call for the broadcast. Carolina has won 12-straight in the series, the longest win streak on either side all-time.

#### 2022-23 SOUTH CAROLINA BASKETBALL BROADCAST SPOT CHART

#### Ebrima Dibba Ee-BRIME-uh DEEB-ah CAROLINA MIN **PTS REB** AST FG% 3FG% FT%

Career Highs: 19 points, 10 rebounds, 12 assists, 6 steals

• Suffered season-ending Achilles injury in summer workouts; had successful surgey and will miss the entire 2022-23 season

- Played in 90 career games at Coastal Carolina (2018-22)
- Averaged 8.2 points, 5.2 assists and 4.8 rebounds per game over his four seasons as a Chant
- Standout student and was named to President's List (4.0 GPA) while at Coastal in 2021



Jacobi Wright T MILL MIN **REB AST** FG% <u>3FG%</u> FT% 22-23 27.1 5.4 1.6 34.6 26.8 76.0 20.0 4.2 1.9 33.2 26.2

Career Highs: 14 points\*, 6 rebounds\*, 6 assists, 2 steals\*

- Started vs. Upstate (Nov. 25) and had 10 points, matching career high for minutes played (38) Came off the bench vs. Clemson (Nov. 11) and had 10 points, knocking down pair of 3s Started in the opener vs. SC State (Nov. 8) and scored a career-high 14 points, going 4-for-7 from the floor and 3-for-5 behind the arc; also had five rebounds and four assists

  • Appeared in 31 games making nine starts in first season on campus in 2021-22

  • Logged four games in SEC play with four assists in 2021-22; team was 4-0 in those games



Chico Carter Jr. FG% 3FG% FT% **AST** 56.5 78.7 22-23 32.2 20.3 2.1 1.4 10.9 48.0 46.3 1.6 Career 8.5 47.4 43.3 Career Highs: 27 points, 6 rebounds\*, 9 assists, 3 steals

Has six games this season with 3 or more made 3s
Had 24 points in SEC opener at Vandy (Jan. 3); went 4-of-6 from 3, had 6 rebounds & 4 assists
Was 1-point shy of tying career-high with 26 points vs. Davidson (Nov. 18); was 6-of-8 from 3 (both career highs) and went 9-for-14 from the field in the game

 $\bullet$  Shooting 50.0 percent (33-of-66) from behind the arc; 7 double-figure outings; 2 20-point games

• 16 points in 60-58 win vs. Clemson (Nov. 11) ; was 4-of-6 from 3 & hit game-winner with 0.9 seconds left



Tre-Vaughn Minott MY-not **PTS** REB **BLK** FG% 3FG% FT% 0.0 0.0 0.0 2.6 0.3 0.3 0.0 7.3 1.8 1.8 0.4 67.6 0.0 Career 18.2 Career Highs: 8 points, 6 rebounds, 3 blocks, 2 steals

- Played in 14 games in 2021-22 with a pair of starts, averaging 2.0 points and 1.9 rebounds per game • Shot 81.3 percent from the floor (13-of-16) last season
- Made six appearances in SEC play scoring four points at Miss. State (Feb. 1, 2022) and four points vs. No. 22/20 Tennessee (Feb. 5, 2022)
  Had a career-high eight points in blowout win vs. Army (Dec. 22, 2021); Had six rebounds (tied career high) and three blocks (career high) at Clemson (Dec. 18, 2021)



Meechie Johnson 22-23 12 4 4.2 3.5 35 9 31.5 725 2.0 34.2 32.7 18.6 5.8 1.6 67.7 Career Career Highs: 26 points\*, 8 assists\*, 7 rebounds\*, 4 steals

- Has scored in double figures 11 of last 12 games ; leads team in assists at 3.5 per game (9th in SEC) Scored career-high 26 points (6 3s) with 6 rebounds and 6 assists at UK (Jan. 10) to lead team to
  first win at Rupp Arena since 2009; first Gamecock since Sindarius Thornwell (2017) with 25, 5 & 5
- Hit 6 3s and had 25 points in 65-58 win over WKU (Dec. 22)

while shooting 50.1 percent (516-of-1030) from the floor

Scored 17 points with 8 assists and 7 rebounds (both career highs) in OT win at Georgetown (Dec. 3)
 Played in 43 games in two seasons at Ohio State (2020-22) making five starts

• In 111 career games at The Citadel (2017-2022), averaged 12.6 points, 6.7 rebounds and 1.7 assists

- Hayden Brown // THE CITADEL **PTS REB** AST FG% 3FG% FT% 22-23 Career 247 12 4 6.5 16 489 281 67.3 Career Highs: 37 points, 21 rebounds, 7 assists, 4 steals, 3 blocks\*
- Scored 1,402 career points for The Citadel over five seasons, which is the seventh-most in program history
   Became the second player in The Citadel's program history to score 1,400 points and collect 700 rebounds
   Two-time First Team All-Southern Conference selection (2021, 2022)
   Nearly approach a double double design to 2021 22 • Nearly averaged a double-double during the 2021-22 season, averaging 18.8 points and 9.5 rebounds
- Led team with career-high 13 points vs. Texas A&M (Jan. 14); first career game in double figures

Pulled down career-high six rebounds and had his first career block vs. EMU (Dec. 30)

- Zachary Davis // DENMARK-OLAR REB **AST** FG% 3FG% 22-23 13.0 2.6 2.3 0.5 43.2 15.0 Season Highs: 13 points\*, 6 rebounds\*, 2 assists\*, 2 blocks\*, 2 steals\*
- Made first career start vs. Upstate (Nov. 25); had seven points and four rebounds in 25 minutes • As a senior in HS, led Denmark-Olar to an 18-7 record after averaging 24.2 points, 9.3 rebounds, 8.2
- assists, 3.1 steals and 2.6 blocks per game ; dad, Hercules, was high school coach ; two-time all-state pick Named 2022 1A Boys South Carolina Basketball Coaches Association Player of the Year



- Ja'Von Benson JUH-Von 22-23 3.3 7.2 8.0 8.0 0.0 16.7 0.0 25.0 18.2 34.3 22 2.6 30.0 Career 0.5 Career Highs: 8 points, 8 rebounds, 2 blocks, 1 steal
- Played in six games, averaging 3.3 points and 4.2 rebounds per contest in 2021-22 • Had six points and five rebounds in season-high 17 minutes at Clemson (Dec. 18, 2021)
- Scored career-high eight points vs. Allen (Dec. 14, 2021); went 3-for-6 from the floor
- Pulled down a career-high eight rebounds in season-opening win vs. USC Upstate (Nov. 9, 2021) • Led Ridge View to back-to-back state titles his junior and senior year of high school



- Gregory "GG" Jackson II FR. - F - 6-9 - 215 - COLUMBIA, S.C. // RIDGE VIEW PTS REB BLK FG% 3FG%
- Season Highs: 30 points\*, 16 rebounds\*, 3 steals\*, 3 blocks\*, 3 assists\*

Has scored in double-figures in 17 of 19 games as Gamecock; team's leading scorer/rebounder
Had career-high 30 points vs. No. 16/17 Auburn (Jan. 21); missed first eight shots and finished game 10-of-13 (76.9%)
First 30-point game by a freshman in program history since Bruce Ellington (31) on Dec. 22, 2010 at Furman
Pulled down career-high 16 rebounds vs. WKU (Dec. 22); most rebounds in game since Chris Silva (17 - 3/5/19 at A&M)
Had 22 points (all in second half) in comeback road win at Georgetown (Dec. 3)
Scored 18 points and pulled down 10 rebounds for double-double in his collegiate debut against SC State (Nov. 8)
Highest ranked incoming freshman in program history and joined former standour PJ Dozier as the only five-star signees
Was named MVP of the 2022 National Basketball Players Association (NBPA) Top 100 Camp in early July
Avg. 22.1 points, 10.9 rebounds & 2.3 blocks per game in helping lead Ridge View to second-straight 5A title

- Daniel Hankins-Sanford // JULIUS L. CHAMBERS FR. - F - 6-8 - 233 - CHARLOTTE, N.C. REB FG% 3FG% FT% BLK 9.0 2.5 2.6 0.1 31.3 28.6
- Season Highs: 8 points\*, 8 rebounds\*, 3 assists\*, 1 block\*, 1 steal\*

Came off the bench and scored a career-high eight points in 74-64 win over EMU (Dec. 30) Had career-high eight rebounds (three offensive) in just 12 minutes of action vs. WKU (Dec. 22) • Three-star prospect, rated in the top-200 nationally and fifth in the state of the North Carolina via 247Sports

• Played varsity all four years at Julius L. Chambers High School (2018-22) • As a senior, led the Cougars to a 22-7 overall record after averaging 16.5 points, 7.9 rebounds, 1.9 steals and 1.8 assists per game; averaged 21.4 points, 9.9 rebounds, 2.4 assists and 2.0 blocks as a junior

31



• Matched career-high with eight points vs. Upstate (Nov. 25); added seven rebounds, eight assists, pair of steals and a block; team was +22 in his 30 minutes on the floor
• Graduated in three years from Illinois and is currently enrolled in South Carolina School of Law
• Saw limited action in 41 games with two starts in three seasons at Illinois (2019-22)
• Played in a career-high 24 games for the Illini in 2021-22, averaging 1.6 points and 2.1 rebounds in 7.8 minutes

Career Career Highs: 8 points\*, 10 rebounds, 6 assists, 2 steals\*, 2 blocks per contest • Shot 47.2 percent (17-for-36) from the floor in redshirt sophomore season at Illinois • Was on pair of NCAA Tournament teams (2021, 2022) Big Ten Champion squads (2021, 2022)



- JOSH GRAY JR. - F - 7-0 - 255 - BROOKLYN, N.Y. // LSU **REB BLK** MIN PTS FG% 3FG% FT% 3.9 0.8 52.4 52.6 10.3 25 3.2 0.6 51.9 0.0 Career Highs: 9 points, 11 rebounds, 3 blocks\*, 2 steals\*, 2 assists\*
- Had game-high 10 rebounds in just 19 minutes vs. Clemson (Nov. 11); second career double-figure rebounding game; also tied career-high with three blocks; did it three times during the 2021-22 season Saw action in 25 games (three starts) during first season in Garnet and Black in 2021-22 • Averaged 2.9 points and 3.5 rebounds per game in 21-22; was 30-for-58 from the field (51.7 percent) Pulled down a career-high 11 rebounds at Arkansas (Jan. 18, 2022); also had eight points and was 4-of-6 from the field



- FORD COOPER JR. N.C. // MISSOURI STATE **REB** FG% 3FG% 22-23 1.0 0.8 0.2 21.1 20.0 100 Career 10.3 1.6 0.9 0.8 Career Highs: 7 points, 7 rebounds, 5 assists, 3 steals, 1 block
- Had a career-high nine points in 80-67 win vs. Georgetown (Dec. 5, 2021) • Has played in a career high 12 games so far this season for the Gamecocks
- Scored six points (most as Gamecock) and hit two 3s vs. Texas A&M (Jan. 14) • Played 16 minutes off the bench in 74-71 overtime road win at Georgetown (Dec. 3)
- Had four points and a pair of rebounds vs. USC Upstate (Nov. 25) in 28 minutes • Played one season at Missouri State (2019-20) and saw action in 27 games, making five starts



ELI SPARKMAN - projected starters shaded in gray FR. - G - 6-0 - 153 CLEVELAND, TENN. - projected starters based on Joined team as

walkon prior to

academic year

previous game - \* career high reached this season

#### STAT COMPARISON NCAA CAROLINA FLOIRDA Rank Record 8-11 11-8 255/143 Conference Record Current Streak L3 Scoring Avg. 63.8 72.3 333/160 Opponent Scoring Avg. 72.6 65.3 265/73 Scoring Margin -8.8 +7.0 336/100 39.6 Field Goal % 43.9 342/213 Opponent Field Goal % 47.1 39.9 333/34 3-Point Field Goal % 31.3 33.5 299/216 Opponent 3-Point Field Goal % 35.6 31.3 284/80 3-Point Field Goals Made PG 7.6 6.9 166/233 3-Point Field Goal Attempts PG 20.7 83/224 24.2 Free Throw % 65.0 74.5 324/60 Opponent Free Throw % 64.6 70.6 Rebounding Avg. 34.4 36.1 221/136 Opponent Rebounding Avg. 35.6 36.2 Rebounding Margin -1.2 -0.1 Turnovers Avg. 12.8 11.9 190/92 10.8 Opponent Turnover Avg. 13.0 329/177 10.6 12.2 Assists Avg. 333/260 Blocks Avg. 2.8 233/5

NCAA stats games through Sunday, Jan. 22

#### INTERVIEW POLICIES

Steals Avg.

All interview requests must be made in advance to Associate Director. Michael DeBates in the South Carolina Athletics Communications and Public Relations Office.

4.8

6.5

332/186

Post-Game Interview Policy: After each home game, the South Carolina student-athletes will address the media first, then head coach Lamont Paris. Visiting team press conferences may be conducted via Zoom. Each team will provide a link to its own press conference. There may be exceptions in which the visiting head coach will come to the media room for an in-person press conference. (Depending on deadline, this may be altered on a game-by-game basis).

Road Interview Policy: Interviews with coach Paris and Gamecock student-athletes while on the road will be scheduled according to the home/event post-game media procedure (non-conference play).

All interviews are to be coordinated through the Communications and Public Relations Office. This allows the staff to arrange the interview when it best suits the student-athlete's and the reporter's schedules. Please contact the Communications and Public Relations Office in advance to make your interview requests. Media are not permitted to contact student-athletes on their own at any time.

All interviews will take place at the designated media interview site for that day as listed in the weekly availability schedule.

Dormitory, apartment and cell phone numbers for student-athletes will not be provided to the media. Should you need to conduct a telephone interview with a student-athlete, a call will be placed to you from the student-athlete at a mutually agreeable time.

#### SOUTH CAROLINA MEDIA RELATIONS

Michael DeBates, primary contact Associate Director

cell: 712-348-5863

e-mail: mdebates@mailbox.sc.edu Twitter: @mdebates

#### SOUTH CAROLINA MEN'S BASKETBALL ONLINE

Website: www.GamecocksOnline.com/sports/mens-basketball Facebook: www.Facebook.com/GamecockMBB Twitter: @GamecockMBB Instagram: @GamecockMBB

#### **NOTABLE NUMBERS**

> In four SEC games at home, the Gamecocks are shooting just 34.1 percent (73-of-214) from the field and 23.0 percent (23-of-100) from behind the arc. Carolina is shooting 44.5 percent (57-of-128) and 40.8 percent (20-of-49) from 3 in two SEC road

> Head coach Lamont Paris has been a part of

nine NCAA Tournament teams as an assistant coach or head coach at the NCAA Divison I level. He was on the Wisconsin staff that made back-to-back Final Four appearances in 2014 and

*14.9%* 

percent of its

scoring from the

2021-22 season

(327 of 2,200

total points).

> South Carolina returns just 14.9

> The Gamecocks bring back just 18.4 percent of the team's minutes from the 2021-22 season (1,447 of 6,225 total minutes played).

#### A SOUTH CAROLINA WIN WOULD ...

- Mark four-straight victories in Gainesville dating back to 2018
- Be the team's third true road win of the season and second in SEC play
- Snap a three-game losing skid dating back to Texas A&M (Jan. 14)
- Be Lamont Paris' first ever win over Florida

#### SHOWING UP AT RUPP

> The Gamecocks shocked Big Blue Nation with a 71-68, wire-to-wire victory on Jan. 10 thanks to a career-high 26 points from Meechie Johnson (6-of-10 from 3). It was Carolina's first win at Rupp Arena since 2009 and just its third all-time since joining the SEC in 1992. Lamont Paris joined Eddie Fogler (1997) and Darrin Horn (2009) as the only Gamecock head coaches all-time to win in the historic building. The Gamecocks out-rebounded the Wildcats 32-28 and held a 21-12 advantage in second chance points. Carolina made a season-high 11 3s and shot 55.0 percent (11-of-20) from behind the arc.

#### FREE THROWS FREE THROWS FREE THROWS FREE THROWS

> Vanderbilt took a hard-fought game over the Gamecocks on SEC opening night (Jan. 3), 84-79 in overtime at Memorial Gym. Hayden Brown forced OT with a made alley-op with .03 seconds remaining. In OT, the Commodores went 13-of-14 at the free throw line, nearly shooting as many free throws as Carolina did the entire game (15). Chico Carter Jr. led the Gamecocks with 24 points, six rebounds and four assists. It was Carter's first career 20-point game in SEC play.

#### REAL RECOGNIZE REAL

> GG Jackson was named the CBS Sports/ USBWA Freshman of the Week for the second time this season on Tuesday, Jan. 3, fresh off a game in which he scored a career-high 24 points in the non-conference finale vs. Eastern Michigan (Dec. 30), squaring off against the Eagles' Emoni Bates. Jackson had a game-high nine rebounds and also made a career-best four 3s in the contest.

#### GG WAS HITTIN' FROM THREE

> GG Jackson scored a career-high 24 points in the team's 74-64 win over Emoni Bates and Eastern Michigan in the non-conference finale. He made a career-high four 3s and also pulled down a game-high nine rebounds. Carolina had its best first half of the season, scoring 40 points while shooting 54.8 percent (17-of-31) in building a double-digit advantage over the Eagles. The Gamecocks were dominate on the glass again with a 46-30 advantage. Chico Carter Jr. has 15 points and was an efficient 6-of-7 from the floor. Meechie Johnson had 10 to extend his double-figure scoring streak to six games. Carloina finished the non-conference slate a perfect 6-0 at CLA.

## **MEECHIE ON THE NICE LIST**

> Meechie Johnson scored a career-high 25 points, going 6-of-11 from downtown, in a 65-58 victory over Western Kentucky (Dec. 22) right before Christmas. He had 15 points in the first half after going 5-of-8 from behind the arc. GG Jackson pulled down a career-high 16 rebounds (most by a Gamecock since Chris Silva had 17 at A&M on 3/5/19) and added 12 points for his second double-double of the season. The Gamecocks pulled down a season-high 51 rebounds and also limited the Hilltoppers to just 36.4 percent shooting and 20 made field goals, both season lows for opponents. WKU came into the game fourth in the nation in 3-point shooting at 42.1 percent. The Gamecocks limited the Hilltoppers to just 13.6 percent (3-of-22) from distance.

#### **GRINDIN' IT OUT**

> After trailing by three, 44-41, with just over 12 minutes to go, South Carolina took control thanks to a 14-0 run over a 6-minute stretch to defeat Presbyterian, 68-57, on

## CAROLINA BENCH PRODUCTION

			SC HIGH
GAME	SC-OPP	DIFF.	BENCH SCORER
SC State	13-40	-27	Hankins-Sanford, 5
Clemson	18-17	+1	Wright, 10
vs. Colorado State	15-27	-12	Wright, 8
vs. Davidson	4-15	-9 G1	ay, Hankins-Sanford, 2
vs. Furman	12-31	-19	Wright, 7
USC Upstate	6-18	-12	Cooper Jr., 4
at George Washingto	on 20-9	+11	Johnson, 6
at Georgetown	8-6	+2	Wright, 6
Presbyterian	10-21	-11	Wright, 6
at UAB	6-11	-5	Wright, 6
vs. East Carolina	4-8	-4	Gray, Wright, 2
Western Kentucky	5-8	-3	Wright, 3
Eastern Michigan	17-7	+10	Hankins-Sanford, 8
at Vanderbilt	10-64	-54	Gray, 5
Tennessee	12-35	-23	Wright, 7
at Kentucky	11-31	-20	Hankins-Sanford, 5
Texas A&M	14-31	-17	Cooper Jr., 6
Ole Miss	13-10	+3	Davis, 6
Auburn	10-14	-4	Gray, 6
at Florida			
at Georiga			
Miss. State			
Arkansas			
at Missouri			
at Ole Miss			
Vanderbilt			
at LSU			
Alabama			
at Tennessee			
at Miss. State			
Georgia			

#### **CAROLINA SPECIALTY STATS**

(PP) points in paint; (OT) points off turnovers; (2nd) second chance points; (FB) fast break points

(South Carolina-Opponent)

GAME	PP	OT	2ND	FB
C State	34-22	16-15	24-6	17-18
Clemson	20-30	16-25	8-6	4-12
rs. Colorado State	14-54	11-19	11-5	0-7
vs. Davidson	30-28	14-14	10-8	11-2
vs. Furman	32-24	4-23	10-10	3-18
USC Upstate	40-36	13-4	10-12	5-2
t George Washington	22-34	10-11	6-23	11-16
at Georgetown	34-36	4-23	21-11	4-10
Presbyterian	36-36	14-10	12-3	8-4
at UAB	26-40	19-14	12-19	10-6
vs. East Carolina	26-22	6-16	16-4	0-10
Western Kentucky	20-26	7-10	11-7	7-11
Eastern Michigan	34-10	14-7	12-4	12-6
at Vanderbilt	32-36	14-11	8-6	4-20
Tennessee	16-36	4-20	2-20	6-8
it Kentucky	26-32	9-20	21-12	6-12
Гехаs A&M	16-38	21-18	7-27	7-10
Ole Miss	30-20	9-10	6-8	13-15
Auburn	20-46	5-22	7-12	9-27
nt Florida				
nt Georiga				
Miss. State				
Arkansas				
at Missouri				
at Ole Miss				
Vanderbilt				
t LSU				
Alabama				
t Tennessee				
nt Miss. State				
Georgia				
SC Total	508	217	225	137
SC Average	26.7	11.4	11.8	7.2
Opp Total	566	292	203	204
Opp Average	29.8	15.4	10.7	10.7



# SOUTHEASTERN CONFERENCE STANDINGS

As of Monday, Jan. 23, 2023

Team	Conference	Overall
Alabama	7-0	17-2
Auburn	6-1	16-3
Tennessee	6-1	16-3
Texas A&M	5-1	13-6
Florida	4-3	11-8
Kentucky	4-3	13-6
Georgia	3-3	13-6
Vanderbilt	3-3	10-9
Missouri	3-4	14-5
Arkansas	2-5	13-6
South Carolina	1-5	8-11
LSU	1-6	12-7
Ole Miss	1-6	9-10
Mississippi State	1-6	12-7

#### SCORES AND SCHEDULE IN THE SEC

#### Saturday, January 21

- at #25 Arkansas 69, \*Ole Miss 57
- \*Vanderbilt 85, at Georgia 82
- \*at Kentucky 76, Texas A&M 67
- \*#16 Auburn 81, at South Carolina 66
- \*#9 Tennessee 77, at LSU 56
- \*#4 Alabama 85, at Missouri 64
- \*Florida 61, at Mississippi State 59

#### Tuesday, January 24

- \*Missouri at Ole Miss SECN 7:00 pm
- \*LSU at Arkansas ESPN2 7:00 pm
- \*Kentucky at Vanderbilt SECN 9:00 pm

## Wednesday, January 25

## \*South Carolina at Florida ESPN2 7:00 pm

- \*Georgia at Tennessee SECN 7:00 pm
- \*Texas A&M at Auburn ESPN2 9:00 pm
- \*Mississippi State at Alabama SECN 9:00 pm

#### Saturday, January 28

SEC/Big 12 Challenge

Auburn at West Virginia ESPN 12:00 pm
Alabama at Oklahoma ESPN 2:00 pm
Texas Tech at LSU ESPNU 2:00 pm
Iowa State at Missouri ESPN2 2:00 pm
TCU at Mississippi State ESPN2 4:00 pm
Arkansas at Baylor ESPN 4:00 pm
Texas at Tennessee ESPN 6:00 pm
Florida at Kansas State ESPN2 6:00 pm
Kansas at Kentucky ESPN 8:00 pm
Ole Miss at Oklahoma State ESPN2 8:00 pm

\*South Carolina at Georgia SECN 6:00 pm \*Vanderbilt at Texas A&M SECN 8:30 pm

## Tuesday, January 31

- \*Mississippi State at South Carolina SECN 6:30 pm
- \*Texas A&M at Arkansas ESPN/2/U 7:00 pm
- \*Vanderbilt at Alabama SECN 8:30 pm
- \*Kentucky at Ole Miss ESPN/2 9:00 pm

#### ASSOCIATED PRESS TOP 25

Week 12 (Jan. 23, 2023)

RK	TEA	М	REC	PTS	TREND
1	<b>H</b>	Houston (34)	17-1	1460	-
2	*	Kansas (23)	16-1	1446	100
3	2	Purdue (3)	16-1	1382	12
4	A	Alabama	15-2	1347	
5	Ucla	UCLA	16-2	1237	<b>^2</b>
6	(3)	Gonzaga	16-3	1178	<b>1</b> 2
7	$\checkmark$	Texas	15-2	1122	^3
8	X	Xavier	15-3	1047	<b>1</b> 4
9	T	Tennessee	14-3	1019	<b>↓</b> 4
10	Y	Virginia	13-3	926	13
11	A	Arizona	15-3	838	<b>√</b> 2
12	grana	Iowa State	13-3	795	<b>^2</b>
13	7	Kansas State	15-2	771	<b>√</b> 2
14	TCU	TCU	14-3	753	^3
15		UConn	15-4	668	<b>√</b> 9
16	A	Auburn	14-3	553	<b>↑</b> 5
17	U	Miami	14-3	487	<b>√</b> 1
18	8	Charleston	18-1	351	<b>1</b> 4
19	30	Clemson	15-3	339	<b>1</b> 7
20	1	Marquette	14-5	306	↑5
21	昼	Baylor	12-5	267	<b>↑</b> 5
22	4	Providence	14-4	262	√3
23	R	Rutgers	13-5	131	^3
24		Florida Atlantic	16-1	126	<b>^2</b>
25	•	Arkansas	12-5	115	<b>↓10</b>

Others receiving votes: NC State 111, Saint Mary's 106, Arizona State 79, New Mexico 67, Illinois 61, San Diego State 44, Michigan State 29, Duke 24, Wisconsin 14, Creighton 9, Kent State 8, Boise State 6, Texas A&M 5, Ohio State 3, Missouri 3, VCU 2, Iowa 2, North Carolina 1

**Dropped from rankings:** Wisconsin 18, Missouri 20, San Diego State 23, Duke 24

#### **COACHES POLL TOP 25**

Week 12 (Jan. 23, 2023)

RK	TEA	REC		PTS	TREND	
1	¥k.	Houston (17)	17-1	777	-	
2	8	Kansas (9)	16-1	768	-	
3	P	Purdue (5)	16-1	743	_	
4	A	Alabama (1)	15-2	699	-	
5	Weda	UCLA	16-2	645	11	
6	0	Gonzaga	16-3	616	12	
7	~	Texas	15-2	574	13	
8	X	Xavier	15-3	555	13	
9	T	Tennessee	14-3	537	<b>↓</b> 4	
10	y	Virginia	13-3	499	^2	
11	B	Arizona	15-3	410	<b>√</b> 2	
12	4	Iowa State	13-3	379	↑2	
13	100	TCU	14-3	372	14	
14	0	UConn	15-4	367	<b>↓</b> 7	
15	*	Kansas State	15-2	364	<b>√</b> 2	
16	U	Miami	14-3	266	↓1	
17	*	Auburn	14-3	235	<b>↑</b> 5	
18	哑	Marquette	14-5	197	<b>↑</b> 5	
19	4	Clemson	15-3	177	<b>↑</b> 7	
20	4	Providence	14-4	172	<b>↓</b> 1	
21	8	Charleston	18-1	153	13	
22	髩	Baylor	12-5	133	14	
23	I	Illinois	12-5	97	1€3	
24	4	Saint Mary's	16-4	88	^2	
25		Arkansas	12-5	82	<b>√</b> 9	

Others receiving votes: Rutgers 74, Duke 64, Florida Atlantic 58, Michigan State 42, Wisconsin 41, Indiana 32, New Mexico 25, San Diego State 24, Iowa 23, Ohio State 21, Missourl 21, Arizona State 20, NC State 16, Kentucky 10, Texas A&M 8, Boise State 7, Texas Tech 3, North Carolina 3, Nevada 2, Tulane 1

Dropped from rankings: Wisconsin 18, Missouri 20, Duke 21, San Diego State 25

#### SERIES BREAKDOWN

- > South Carolina has won four times in the last seven meetings, each win coming on the road or at a neutral site dating back to the 2017 Elite Eight win over the Gators at Madison Square Garden
- > Florida has won the last three meetings at Colonial Life Arena (2018, 2020, 2022)
- > A win Wednesday night would be the fourth-straight for the Gamecocks in Gainesville dating back to 1/24/18

#### VS. FLORIDA (47-28, GATORS LEAD)

#### H: 15-24 ; A: 10-21 ; N: 3-2

Last 10 games in the series...

F. 20, 2016	Н	73-69	W (OT)
J. 18, 2017	Н	57-53	W
F. 21, 2017	A	66-81	L
M. 26, 2017	N	77-70	W
J. 24, 2018	Α	77-71	W
F. 10, 2018	Н	41-65	L
J. 5, 2019	Α	69-71	W
J. 7, 2020	Н	68-81	L
F. 3, 2021	A	72-66	W
J. 15, 2022	Н	63-71	L

#### **3EECHIE JOHNSON EN FUEGO**

- > Transfer point guard Meechie Johnson went on a 10-game tear after a breakout game in a road win at Gerogetown back on Dec. 3. He scored in double-figures in 10-straight games (best mark of his career and was snapped vs. Ole Miss on Jan. 17) and averaged 16.8 points, 4.7 rebounds and 3.9 assists per game in the stretch. He went 58-of-137 (42.3%) from the field, 30-of-83 (36.1%) from 3 and 22of-29 (75.9%) at the free throw line (has made 18-straight FTs to start league play).
- > The Cleveland, Ohio, native scored a career-high 26 points on Jan. 10 in helping lead the Gamecocks to thier first win at Rupp Arena over Kentucky since 2009. He also led the team with six rebounds and six assists. Johnson became the first South Carolina player with 25 points, five rebounds and five assists in a game since Gamecock great Sindarius Thornwell (25 points, eight rebounds and six assists) on March 4, 2017 at Ole Miss.
- > He had two games in the 10-game scoring stretch where he made six 3s: vs. Western Kentucky (Dec. 22) and at Kentucky (Jan. 10).



#### **NOTABLE NUMBERS**

Jackson II is averaging 15.9 the fifth-most by any freshman



Jackson recently scored a career-high 30 points vs. No. 16/17 Auburn (Jan. 21). He bcame the first freshman in program history with a 30-point game since Bruce Ellington (31 points on 12/22/10 at Furman).

Paris was a part of the Wisconsin coaching staff that made seven straight appearances in the NCAA Tournament. Included in that stretch was a National Championship Game appearance (2015), Final Four (2014) and four Sweet 16s (2011-12, 2016-17).

#### TOUGH TRIP TO THE LOWCOUNTRY

> South Carolina was handed three tough losses to a trio of good teams in the Charleston Classic vs. Colorado State (Nov. 17), Davidson (Nov. 18) and Furman (Nov. 20). Turnovers and poor shooting plagued the Gamecocks at TD Arena. Freshman GG Jackson continued his strong start, averaging 17.0 points and 7.3 rebounds while shooting 46.7 percent (21-for-45). Chico Carter Ir. had a pair of strong performances with 26 points vs. Davidson and 17 points vs. Furman. He was 10-for-16 from behind the arc in the tournament (62.5 percent).

#### EXTRA! EXTRA! READ ALL ABOUT HIM -JACKSON II EARNS SEC FRESHMAN OF THE WEEK

> Forward Gregory "GG" Jackson II was named SEC Freshman of the Week on Monday, Nov. 14, after leading the Gamecocks to a pair of wins the first week of the season. He averaged 15.0 points and 9.0 rebounds.

#### CASH MONEY CARTER CLOSES OUT TI-GERS IN RIVALRY MATCHUP AT CLA

> Chico Carter Jr. went the length of the floor and made a contested jumper with 0.9 seconds left to lead South Carolina to victory over instate rival Clemson, 60-58. The Columbia, S.C., native scored a game-high 16 points and went 4-of-6 from deep. Gregory "GG" Jackson II had 12 points and eight rebounds. Jacobi Wright added 10 points off the bench and Josh Gray contributed with a game-high 10 rebounds and three blocks. It marked the team's first win at home vs. the Tigers since a 68-45 victory on Dec. 19, 2014. New head coach Lamont Paris became the first Gamecock coach since Dave Odom (won 81-59 on 12/8/01 at Clemson) to defeat Clemson in his first season.

#### **NEWCOMERS SHINE NIGHT ONE**

> The team opened the season with an 80-77 victory over SC State on Tuesday night led by the oldest player on the team, graduate transfer Hayden Brown, and the youngest player on the team, freshman Gregory "GG" Jackson II ; Brown had 21 to lead all scorers and Jackson had 18 points and a game-high 10 rebounds for his first career double-double; sophomore Jacobi Wright had a career-high 14 points after going 3-for-5 behind the arc in the first victory of the Lamont Paris era.

# Five-star freshman Gregory "GG"

points per game (5th in SEC), in the country. He's led the team in scoring nine times and has six 20-point games.

Sunday, Dec. 11. The Gamecocks moved to 4-0 at home with the win. Freshman GG Jackson led the way again with 18 points on 6-of-12 shooting. Junior Meechie Johnson added 16 points while graduate transfer Hayden Brown had 14 points. The Gamecocks are 2-0 when the trio scores in double figures. Junior big Josh Gray added valuable minutes off the bench with a team-high seven rebounds in 21 minutes of action.

#### **ROAD DAWGS**

> Carolina bounced back from a tough road loss to start its two-game D.C. road swing with a 74-71 overtime victory at Georgetown (Dec. 3). Meechie Johnson made the go-ahead, 3-point basket with 25 seconds to go. He had a career day with 17 points, eight assists and seven rebounds - all career highs. GG Jackson scored a team-high 22 points (9-for-19 FGs), all coming in the second half after going 0-for-5 the first 20 minutes. The Gamecocks trailed by 11 at the half. In the second half and overtime, South Carolina combined to shoot 20-of-37 (54.1 percent) from the field. The Gamecocks were 15-for-21 (71.4 percent) on 2-point shots in the second half and overtime combined.It was the team's first true road win and first win away from Colonial Life Arena this season.

#### **HOME SWEET HOME**

> The Gamecocks snapped a three-game skid with a big comeback victory at home, 68-53, over USC Upstate on Black Friday (Nov. 25). Trailing by three at halftime, Carolina dominated the final 20 minutes, outscoring the Spartans 40-22 in the second half. The Gamecocks shot 58.1 percent (18-for-31) in half two. Freshman sensation Gregory "GG" Jackson II scored a career-high 22 points with an efficient 8-for-14 shooting day, including 3-of-6 shooting from behind the arc. Carolina was shorthanded, missing two starters in Chico Carter Jr. and Meechie Johnson. Sophomore Jacobi Wright and freshman Zachary Davis started in their place. Wright had 10 points and Davis had seven points and four rebounds. Davis and Jackson in the starting five marked the first time since Nov. 30, 2018 two freshmen cracked the starting lineup (Keyshawn Bryant and AJ Lawson) for Carolina.

# PARIS WELCOMES TWO PALMETTO PRODUCTS ON SIGNING DAY

> Arden Conyers and Collin Murray-Boyles, both Palmetto State products, each signed National Letters of Intent to continue their athletic careers as Gamecocks in the fall of 2023 on Nov. 9 as a part of the early signing period. They're the first high school signees in Garnet & Black under Paris' watch at Carolina. Conyers, a 6-6, 180-pound guard from Blythewood, S.C., is the third ranked player in the state per 247Sports and No. 4 by On3.com. He ranks just outside the top-200 nationally. An all-region pick last season at Westwood High School, he averaged 18.5 points, 5.8 rebounds and 1.5 assists per game for the Redhawks. He will hit the 1,000-career point mark in his senior season. He was recently named one of five to the South Carolina Basketball Coaches Association (SCBA) Elite Boys Preseason Team. Murray-Boyles, a 6-7, 200-pound forward from Columbia, S.C. is the third-ranked player in the state and No. 117 in his class via On3.com. He is set to finish his high school career this winter at Wasatch Academy in Mount Pleasant, Utah after prepping at AC Flora the past three seasons. He helped lead the Falcons to a 24-7 record as a junior and appearance in the state title game. Murray-Boyles averaged 18.3 points, 11.4 rebounds, 5.3 blocks and 2.5 assists per game last season at Flora. His older brother played collegiately at UNC Pembroke.

#### ORDER ON THE COURT

- > The Honorable L. Casey Manning enters his 30th season as an analyst for men's basketball games on the Gamecock Radio Network. He joined the broadcast team for the 1993-94 season and worked alongside legendary South Carolina play-by-play man Bob Fulton. Manning has worked alongside current play-by-play man Derek Scott since 2016-17. The Gamecocks advanced to the school's first ever Final Four their first year working together. Manning, a Dillon, S.C. native, played for the Gamecocks from 1970-73 and made history as the first African-American scholarship player in program history. He graduated from the South Carolina School of Law in 1977 and has served as Circuit Court Judge for the Fifth Judicial Court since 1994. Manning retired on Dec. 31, 2022.
- > On Dec. 8, 2022, at a retirement function at the USC Alumni Center, Manning received the Order of the Plametto from Gov. Henry McMaster, the highest civilian honor granted in the state of South Carolina.
- > Two streets were also named after him, one in downtwon Columbia near the courthouse he worked in and the other in his hometown of Dillon, S.C.
- > On May 7, 2022, Manning received an honorary doctor of laws degree from the Board of Trustees at commencement. It is the highest degree you can receive from the university.
- > He joins Dave Kellum (33rd season as Ole

Miss pxp) as the only members of the 30-year club on radio broadcast in the SEC.

#### **WATCH LIST SZN**

> GG Jackson was one of 20 players in the country to be named to the Karl Malone Power Forward of the Year Award Watch List on Oct. 27, 2022. He joined former Gamecock Chris Silva (2015-19) as the only Carolina players on the watch list in the nine-year history of the award.

#### **BY THE NUMBERS**

- **30** GG Jackson posted his first career 30-burger with a career-high 30 points vs. No. 16/17 Auburn (Jan. 21). After missing his first eight shots, he finished the game 10-of-13 (76.9 percent). It was the first 30-point game by a Gamecock freshman since Bruce Ellington (31 points on 12/22/10 at Furman).
- **28** South Carolina snapped Kentucky's 28-game home win streak (second longest in nation) with a 71-68 win at Rupp Arena on Jan. 10.
- **6-0** Carolina finished the non-conference slate a perfect 6-0 at CLA.
- **46.3%** Chico Carter Jr. is 37-of-80 from behind the arc, good for a team-leading 46.3 percent field goal percentage from distance. **51** The Gamecocks had a season-high 51 rebounds vs. WKU (Dec. 22). It's the second time the team has had 50-plus rebounds this
- 16 GG Jackson pulled down a career-high 16 rebounds in a win over WKU (Dec. 22). It was the most rebounds in a game by a Gamecock since Chris Silva had 17 boards on March 5, 2019 in a victory at Texas A&M. Jackson added 12 points in the game for his team leading second double-double.
- **4-1** South Carolina is 4-1 this season in games with 10 or fewer turnovers.
- **20 -** Gregory "GG" Jackson II has six 20-point performances on his resume so far this season. He's scored in double-figures in 17 of 19 games this season and has led the team in scoring eight times.
- **3.5** Meechie Johnson is currently averaging 3.5 assists per game (9th in the SEC). The last Gamecock to average 4.0 or more assists per game was Devan Downey (4.5) during the 2008-09 season.
- **50** South Carolina had 50 rebounds vs. Clemson (Nov. 11), the first 50+ rebound game for the Gamecocks vs. a Power Five opponent since pulling down 52 vs. Alabama (Feb. 7, 2017), a game that went four overtime periods.
- **18 & 10** Jackson got his career going in emphatic fashion with 18 points and 10 rebounds in his debut as a Gamecock, an 80-77 win over SC State (Nov. 8) in the opener at CLA.
- **1,402** Graduate transfer Hayden Brown scored 1,402 career points for The Citadel over five seasons, which is the seventh-most in pro-

gram history.

- **2** Brown is one of two players in The Citadel's history to score 1,400 points and collect 700 rebounds in his career. A 6-5, 234-pound forward, he averaged 18.8 points and 9.5 rebounds per game in 2021-22.
- **.691** New head coach Lamont Paris spent the past five seasons as head coach at Chattanooga. He led the team to a 65-29 record the last three seasons and a berth in the 2022 NCAA Tournament after winning the SoCon Tournament Championship.
- 12 Paris was an assistant for 17 seasons prior to becoming a head coach in 2017-18. He was a part of 12 NCAA Tournament appearances as an assistant (NCAA Division I and II), including a pair of Final Fours at Wisconsin in 2014 and 2015.
- 17 In 22 seasons as a head or assistant coach in college, Paris has been a part of 17 teams that have won 20-or-more games in a season.

#### TRACKING GG

> Highly touted freshman Gregory "GG" Jackson II is currently one of two freshmen in the country averaging at least 15.5 points and 6.5 rebounds per game. Alabama's Brandon Miller (19.8 points, 8.3 rebounds) is the only other player on the list. Jackson's 15.9 points per game average is fifth nationally amongst freshmen. Jackson has had a team-high, six 20-point games this season.

#### NATIONAL FRESHMEN SCORING LEADERS

1. Brandon Miller (Alabama) - 19.8 ppg
2. Brice Sensabaugh (Dhio State) - 17.5 ppg
3. Keyonte George (Baylor) - 17.4 ppg
4. Nate Calmese (Lamar) - 16.7 ppg
5. Gregory "66" Jackson II (South Carolina) - 15.9 ppg
16. Aidan Mahaney (St. Mary's) - 15.0 ppg
16. Kyle Filipowski (Duke) - 15.0 ppg
8. Judah Mintz (Syracuse) - 14.8 ppg
9. Jett Howard (Michigan) - 14.6 ppg
10. Gradey Dick (Kansas) - 14.4 ppg

Through games played Sunday, Jan. 22\*



#### **KEY STAT**

South Carolina is 0-6 this season when scoring 59 points or less. The team is also 2-10 when trailing at the half as opposed to 6-1 when leading at the break.

# ROSTER BREAKDOWN

## **Returning Letterwinners (6)**

Ja'Von Benson

Chico Carter Jr.

Ford Cooper Jr.

Josh Gray

Tre-Vaughn Minott

Jacobi Wright

#### Guards (7)

Chico Carter Jr.

Ford Cooper Jr.

Zachary Davis

Ebrima Dibba

Meechie Johnson

Eli Sparkman

Jacobi Wright

#### Forwards (7)

Ja'Von Benson

Benjamin Bosmans-Verdonk

Hayden Brown

Josh Gray

Daniel Hankins-Sanford

Gregory "GG" Jackson

Tre-Vaughn Minott

#### By Height

Eli Sparkman (6-0)

Chico Carter Jr. (6-2)

Meechie Johnson (6-2)

Jacobi Wright (6-2)

Ford Cooper Jr. (6-3)

Ebrima Dibba (6-5)

Hayden Brown (6-5)

Ja'Von Benson (6-7)

Zachary Davis (6-7)

Daniel Hankins-Sanford (6-7)

Tre-Vaughn Minott (6-8)

Benjamin Bosmans-Verdonk (6-9)

Gregory "GG" Jackson (6-9)

Josh Gray (7-0)

## 2022-23 SOUTH CAROLINA MEN'S BASKETBALL ROSTER

#### Alphabetical Roster

No.	Name	Pos.	Ht.	Wt.	Cl.	Exp.	Hometown // Last School
21	Ja'Von Benson	F	6-7	253	JR	2L	Columbia, S.C. // Ridge View
31	Benjamin Bosmans-Verdonl	κF	6-9	250	RJR	3L	Lommel, Belgium // Illinois
10	Hayden Brown	F	6-5	234	GR	4L	Greer, S.C. // The Citadel
2	Chico Carter Jr.	G	6-2	192	SR	3L	Columbia, S.C. // Murray State
44	Ford Cooper Jr.	G	6-3	193	SR	1L	Charlotte, N.C. // Missouri State
12	Zachary Davis	G	6-8	192	FR	HS	Denmark, S.C. // Denmark-Olar
0	Ebrima Dibba	G	6-5	214	RSR	4L	Bredäng, Sweden // Coastal Carolina
33	Josh Gray	F	7-0	255	JR	2L	Brooklyn, N.Y. // LSU
30	Daniel-Hankins Sanford	F	6-7	233	FR	HS	Charlotte, N.C. // Julius L. Chambers (Charlotte, N.C.)
23	Gregory "GG" Jackson II	F	6-9	215	FR	HS	Columbia, S.C. // Ridge View
5	Meechie Johnson	G	6-2	180	SO	2L	Cleveland, Ohio // Ohio State
4	Tre-Vaughn Minott	F	6-8	258	JR	2L	Montreal, Quebec // NBA Academy Latin America (Mexico City)
14	Eli Sparkman	G	6-0	153	FR	HS	Cleveland, Tenn. // Baylor School (Chattanooga, Tenn.)
1	Jacobi Wright	G	6-2	188	SO	1L	Fort Mill, S.C. // Legacy Early Colleg

#### Numerical Roster

11411	iciicai icostci						
No.	Name	Pos.	Ht.	Wt.	Cl.	Exp.	Hometown // Last School
0	Ebrima Dibba	G	6-5	214	RSR	4L	Bredäng, Sweden // Coastal Carolina
1	Jacobi Wright	G	6-2	188	SO	1L	Fort Mill, S.C. // Legacy Early College
2	Chico Carter Jr.	G	6-2	192	SR	3L	Columbia, S.C. // Murray State
4	Tre-Vaughn Minott	F	6-8	258	JR	2L	Montreal, Quebec // NBA Academy Latin America (Mexico City)
5	Meechie Johnson	G	6-2	180	SO	2L	Cleveland, Ohio // Ohio State
10	Hayden Brown	F	6-5	234	GR	4L	Greer, S.C. // The Citadel
12	Zachary Davis	G	6-8	192	FR	HS	Denmark, S.C. // Denmark-Olar
14	Eli Sparkman	G	6-0	153	FR	HS	Cleveland, Tenn. // Baylor School (Chattanooga, Tenn.)
21	Ja'Von Benson	F	6-7	253	JR	2L	Columbia, S.C. // Ridge View
23	Gregory "GG" Jackson II	F	6-9	215	FR	HS	Columbia, S.C. // Ridge View
30	Daniel-Hankins Sanford	F	6-7	233	FR	HS	Charlotte, N.C. // Julius L. Chambers (Charlotte, N.C.)
31	Benjamin Bosmans-Verdonk	κF	6-9	250	RJR	3L	Lommel, Belgium // Illinois
33	Josh Gray	F	7-0	255	JR	2L	Brooklyn, N.Y. // LSU
44	Ford Cooper Jr.	G	6-3	193	SR	1L	Charlotte, N.C. // Missouri State

Head Coach: Lamont Paris (Wooster, '96; Indiana State '00)

Assistant Coach: Tim Buckley (Bemidji State, '88)

Assistant Coach: Tanner Bronson (Wisconsin, '08)

Assistant Coach: Eddie Shannon (Florida, '99)

Strength & Conditioning Coach: Scott Greenawalt (Muskingum College, '98)

Director of Basketball Operations: Colby Arendale (Chattanooga, '18)

**Director of Player Development:** David McKinley (Ohio, '13)

Director of Video Services: Roman DiPasquale (Wisconsin, '11)

Athletic Trainer: Mark Rodger (Buffalo, '01)

**Special Assistant to the Head Coach:** Carey Rich (South Carolina, '95)

Associate Director of Athletics Communications and Public Relations: Michael DeBates (Iowa State, '14)

## TOP RETURNING ...

Scorer	Carter Jr., 4.2 ppg
Rebounder	Benson, 4.2 rpg
Assist Maker	Wright, 1.8 apg
FG Shooter *	Carter Jr., 40.7%
3-Point FG Shooter \$	Carter Jr, 37.9%
FT Shooter \$	Carter Jr., 82.6%
Shot Blocker	Gray, 0.7 bpg
Steal Maker	Wright, 0.5 spg

<sup>\*</sup> at least 75 attempts \$ at least 20 attempts

#### **PRONUNCIATION GUIDE**

- JUH-Von Benson
- Ee-BRIME-uh DEEB-ah
- Tre-Vaughn MY-not
- Benjamin BOSE-mans-ver-DONK



# **HEAD COACH LAMONT PARIS**

HEAD COACH | SIXTH SEASON OVERALL | 95-83 (.534) | FIRST SEASON AT SOUTH CAROLINA | 8-11 (.421)

#### THE PARIS FILE

#### COACHING

Experience 26th year

<u>College Head Coach Experience</u> 6th season

Hire Date At Carolina Thursday, March 24, 2022

#### PERSONAL

<u>Hometown</u>

Findlay, Ohio

Alma Mater

Wooster, 1996 (Bachelors - Economics) Indiana State, 2000 (Masters - Rec. & Sport Mgmt.)

#### **COACHING RESUME**

College Assistant Coach Wooster, 1997-98 DePauw, 1998-99 IUP, 2000-04 Akron, 2004-10 Wisconsin, 2010-17

<u>College Head Coach</u> Chattanooga, 2017-22 South Carolina, 2022-present Lamont Paris, who has been a part of nine NCAA Division I Tournaments and 17 twenty-win seasons as a college head and assistant coach, was named the University of South Carolina's 33rd head coach by Director of Athletics Ray Tanner on Thursday, March 24, 2022.

Paris, 47, is the first African-American head coach in the history of the Gamecock men's basketball program.

Paris comes to Carolina after five seasons as the head coach at University of Tennessee at Chattanooga, coaching the Mocs to an 87-72 overall record (.547), including a 65-29 mark the last three seasons.

This past season, he led the Mocs to their first Southern Conference title and NCAA berth since 2016. Chattanooga finished the season with a 27-8 mark. He was one of 20 finalists for the Hugh Durham Award, given by CollegeInsider.com to the top Division I mid-major coach in college basketball. The Mocs' NCAA NET ranking improved in each of his seasons at Chattanooga, finishing with a 63 ranking this season.

In his 17 seasons as a collegiate assistant coach prior to becomming head coach at Chattanooga, teams associated with Paris were 497-217 (.696) with five conference titles and 12 NCAA Tournament appearances (Division I and II), reaching two Final Fours.

Paris spent seven seasons as an assistant at Wisconsin from 2010-17 working for Bo Ryan and Greg Gard. The Badgers went to the NCAA Tournament every year with four Sweet 16 appearances and back-to-back trips to the Final Four in 2014 and 2015. Wisconsin played for the National Championship in 2015 after going 36-4 and winning both the Big Ten regular season and tournament titles. The Badgers took down No. 1 overall seed Kentucky in the National Semifinal, ending the Wildcats' previously undefeated season.

Prior to joining the Wisconsin staff, he was an assistant coach at Akron for five seasons (2005-10) under head coach Keith Drambrot (coached LeBron James at St. Vincent-St. Mary High School for two seasons).

Paris was on the Zips staff in 2005-06 season when the squad achieved its first 20-win season since 1974-75, going 23-10. Akron won 20-or-more games in each of Paris' years on the staff. The Zips were 2009 Mid-American Conference Champions and earned NIT bids in 2006 and 2008 and went to the CBI in 2010.



PARIS' CAR	EER RECOR	D, YEAR-BY-YEAR		
SEASON	RECORD	<b>CONFERENCE (FINISH)</b>	POSTSEASON	
<b>2017-18</b> (CHATT)	10-23	3-15 (10th)	-	
<b>2018-19</b> (CHATT)	12-20	7-11 (5th)	-	
<b>2019-20</b> (CHATT)	20-13	10-8 (T-5th)	-	
<b>2020-21</b> (CHATT)	18-7	9-7 (4th)	-	
<b>2021-22</b> (CHATT)	27-8	14-4 (1st)	0-1; NCAA First Round	
<b>2022-23</b> (SC)	8-11	1-5	-	
Totals	95-83 (.534)	44-50 (.468)	0-1 (.000) • 1 NCAA	

#### GAMECOCK SUPERLATIVES UNDER PARIS

#### Most Field Goals Made

Most Field Goals Made
1. 30, at Vanderbilt, Jan. 5, 2023
T2. 28, vs. Eastern Michigan, Dec. 30, 2022
T2. 28, at Georgetown, Dec. 3, 2022
T2. 28, vs. USC Upstate, Nov. 25, 2022
T5. 27, at Kentucky, Jan. 10, 2023
T5. 27, vs. Presbyterian, Dec. 11, 2022

#### Most Field Goals Attempted

1. 72, at Vanderbilt, Jan. 5, 2023

2. 65, at George Washington, Nov. 30, 2022 T3. 64, vs. WKU, Dec. 22, 2022 T3. 64, vs. Clemson, Nov. 11, 2022

5. 63, vs. Eastern Michigan, Dec. 30, 2022

#### **Highest Field Goal Percent**

1. 49.1 percent (27-55), vs. Presbyterian, Dec. 11, 2022 2. 48.2 percent (27-56), at Kentucky, Jan. 10, 2023

3. 47.5 percent (28-59), vs. USC Upstate, Nov. 25, 2022 4. 45.2 percent (28-62), at Georgetown, Dec. 3, 2022

5. 44.9 percent (22-49), vs. Furman, Nov. 20, 2022

#### **Lowest Field Goal Percent**

1. 25.0 percent (12-48), vs. #8/9 Tennessee, Jan. 7, 2023

2. 31.1 perecent (19-61), vs. Colorado State, Nov. 17, 2022

3. 32.3 percent (21-65), at George Washington, Nov. 30, 2022 T4. 34.4 percent (22-64), vs. WKU, Dec. 22, 2022

## T4. 34.4 percent (22-64) vs. Clemson, Nov. 11, 2022

#### Most 3-Point Field Goals Made

1. 11, at Kentucky, Jan. 10, 2023 T2. 10, at UAB, Dec. 14, 2022

T2. 10, at Georgetown, Dec. 3, 2022 T2. 10, vs. Clemson, Nov. 11, 2022

T5. 9, at Vanderbilt, Jan. 5, 2023

T5. 9, vs. WKU, Dec. 22, 2022

#### Most 3-Point Field Goals Attempted

1. 31, at Georgetown, Dec. 3, 2022 2. 29, at Vanderbilt, Jan. 5, 2023 T3. 28, vs. #16/17 Auburn, Jan. 21, 2023 T3. 28, vs. WKU, Dec. 22, 2022 T5. 26, vs. #8/9 Tennessee, Jan. 7, 2023

T5. 26, vs. Eastern Michigan, Dec. 30, 2022

T5. 26, vs. Colorado State, Nov. 17, 2022

T5. 26, vs. Clemson, Nov. 11, 2022

#### Highest 3-Point Field Goal Percentage (min. 10 attempts)

1. 55.0 (11-20), at Kentucky, Jan. 10, 2023

2. 40.0 (10-25), at UAB, Dec. 14, 2022

3. 38.5 (10-26), vs. Clemson, Nov. 11, 2022

4. 36.4 (8-22), vs. Presbyterian, Dec. 11, 2022

5. 35.0 percent (7-20), vs. SC State, Nov. 8, 2022

#### Most Free Throws Made

1. 21, vs. SC State, Nov. 8, 2022

2. 19, vs. #16/17 Auburn, Jan. 21, 2023

3. 14, vs. #8/9 Tennessee, Jan. 7, 2023

4. 12, vs. WKU, Dec. 22, 2022

T5. 10, at Vanderbilt, Jan. 5, 2023

T5. 10, vs. Eastern Michigan, Dec. 30, 2022

T5. 10, vs. Davidson, Nov. 18, 2022

#### Most Free Throws Attempted

1. 30, vs. SC State, Nov. 8, 2022

1. 50, vs. 50 State, 1vv. 6, 2022 2. 25, vs. WKU, Dec. 22, 2022 3. 24, vs. #16/17 Auburn, Jan. 21, 2023

4. 17, vs. Eastern Michigan, Dec. 30, 2022 5. 16, vs. Furman, Nov. 20, 2022

Highest Free Throw Percentage (min. 10 attempts)
1. 93.3 percent (14-15), vs. #8/9 Tennessee, Jan. 7, 2023
2. 79.2 percent (19-24), vs. #16/17 Auburn, Jan. 21, 2023
3. 72.7 percent (8-11), vs. USC Upstate, Nov. 25, 2022

4. 69.2 percent (9-13), vs. Texas A&M, Jan. 14, 2023 T5. 66.7 percent (10-15), at Vanderbilt, Jan. 5, 2023

T5. 66.7 percent (10-15), vs. Davidson, Nov. 18, 2022

#### **Most Offensive Rebounds**

1. 19, vs. Clemson, Nov. 11, 2022

2. 18, vs. Eastern Michigan, Dec. 30, 2022

3. 17, vs. WKU, Dec. 22, 2022

T4. 15, at Kentucky, Jan. 10, 2023 T4. 15, vs. ECU, Dec. 17, 2022

T4. 15, at Georgetown, Dec. 3, 2022

T4. 15, at George Washington, Nov. 30, 2022

#### Most Defensive Rebounds

1. 38, at Vanderbilt, Jan. 5, 2023

2. 34, vs. WKU, Dec. 22, 2022

3. 31, vs. Clemson, Nov. 11, 2022 4. 28, vs. Eastern Michigan, Dec. 30, 2022

T5. 26, vs. Ole Miss, Jan. 17, 2023

T5. 26, vs. SC State, Nov. 8, 2022

#### **Most Total Rebounds**

1. 51, vs. WKU, Dec. 22, 2022

2. 50, vs. Clemson, Nov. 11, 2022 3. 46, vs. Eastern Michigan, Dec. 30, 2022

4. 40, vs. SC State, Nov. 8, 2022

5. 39, at Georgetown, Dec. 3, 2022

## **Most Personal Fouls**

1. 25, at Vanderbilt, Jan. 5, 2023 2. 23, vs. #16/17 Auburn, Jan. 21, 2023

3. 22, vs. WKU, Dec. 22, 2022

4. 20, vs. Ole Miss, Jan. 17, 2023

T5. 19, at Georgetown, Dec. 3, 2022

T5. 19, vs. Colorado State, Nov. 17, 2022

#### **Most Points**

1. 80, vs. SC State, Nov. 8, 2022

2. 79, at Vanderbilt, Jan. 5, 2023

T3. 74, vs. Eastern Michigan, Dec. 30, 2022 T3. 74, at Georgetown, Dec. 3, 2022 5. 71, at Kentucky, Jan. 10, 2023

1. 42, vs. #8/9 Tennessee, Jan. 7, 2023

T2. 53, vs. Texas A&M, Jan. 14, 2023

T2. 53, vs. Colorado State, Nov. 17, 2022 4. 55, at George Washington, Nov. 30, 2022

5. 56, vs. ECU, Dec. 17, 2022

Most Assists 1. 18, at Georgetown, Dec. 3, 2022

2. 15, at UAB, Dec. 14, 2022

T3. 13, at George Washington, Nov. 30, 2022

T3. 13, vs. Clemson, Nov. 11, 2022

T3. 13, vs. Furman, Nov. 20, 2022

#### Fewest Turnovers

1. 6, vs. Presbyterian, Dec. 11, 2022

2. 8, vs. USC Upstate, Nov. 25, 2022

T3. 9, vs. Ole Miss, Jan. 17, 2023

T3. 9, vs. Eastern Michigan, Dec. 30, 2022 5. 10, vs. WKU, Dec. 22, 2022

Most Turnovers 1. 19, vs. Clemson, Nov. 11, 2022

2. 18, vs. #8/9 Tennessee, Jan. 7, 2023

3. 17, vs. Furman, Nov. 20, 2022

T4. 16, at Georgetown, Dec. 3, 2022

T4. 16, vs. Davidson, Nov. 18, 2022

T4. 16, vs. Colorado State, Nov. 17, 2022

#### Most Blocks

1. 7, vs. Davidson, Nov. 18, 2022

2. 5, vs. #8/9 Tennessee, Jan. 7, 2023 2. 5, vs. SC State, Nov. 8, 2022

T3. 4, at UAB, Dec. 14, 2022

T3. 4, at George Washington, Nov. 30, 2022 T3. 4, vs. USC Upstate, Nov. 25, 2022

T3. 4, vs. Clemson, Nov. 11, 2022

Most Steals

Most Steals
1. 10, vs. #8/9 Tennessee, Jan. 7, 2023
2. 9, vs. ECU, Dec. 17, 2022
3. 8, vs. Davidson, Nov. 18, 2022
4. 7, vs. Texas A&M, Jan. 14, 2023
T5. 6, vs. #16/17 Auburn, Jan. 21, 2023
T5. 6, vs. Ole Miss, Jan. 17, 2023

T5. 6, vs. Clemson, Nov. 11, 2022

## **Most Points By Opponent**

1. 94, Texas A&M, Jan. 14, 2023

T2. 85, #8/9 Tennessee, Jan. 7, 2023 T2. 85, Colorado State, Nov. 17, 2022

T4. 84, at Vanderbilt, Jan. 5, 2023 T4. 84, at UAB, Dec. 14, 2022

Fewest Points By Opponent 1. 53, USC Upstate, Nov. 25, 2022 2. 57, Presbyterian, Dec. 11, 2022

3. 58, WKU, Dec. 22, 2022

4. 60, Clemson, Nov. 11, 2022 T5. 64, Eastern Michigan, Dec. 30, 2022

T5. 64, ECU, Dec. 17, 2022

Most Field Goals Made By Opponent T1. 35, #8/9 Tennessee, Jan. 7, 2023

T1. 35, Colorado State, Nov. 17, 2022

3. 34, Texas A&M, Jan. 14, 2023 T4. 30, vs. #16/17 Auburn, Jan. 21, 2023

14. 30, vs. #1017 / Mubuin, Jain. 27, 2025 T4. 30, at UAB, Dec. 14, 2022 T4. 30, at George Washington, Nov. 30, 2022 T4. 30, Furman, Nov. 20, 2022

## Fewest Field Goals Made By Opponent

1. 20, WKU, Dec. 22, 2022

2. 22, ECU, Dec. 17, 2022

T3. 23, Ole Miss, Jan. 17, 2023

T3. 23, Clemson, Nov. 11, 2022

T5. 24, Presbyterian, Dec. 11, 2022 T5. 24, USC Upstate, Nov. 25, 2022

## Highest Opponent Field Goal Percent

1. 58.3 (35-60), Colorado State, Nov. 17, 2022

2. 54.8 (34-62), Texas A&M, Jan. 14, 2023

3. 52.2 (24-46), Presbyterian, Dec. 11, 2022 4. 51.5 (35-68), #8/9 Tennessee, Jan. 7, 2023

#### 5. 50.9 (29-57), at Kentucky, Jan. 10, 2023

Lowest Opponent Field Goal Percent

1. 36.4 percent (20-55), WKU, Dec. 22, 2022 2. 37.3 percent (23-61), Clemson, Nov. 11, 2022

3. 39.7 percent (25-63), Eastern Michigan, Dec. 30, 2022

4. 43.1 percent (28-65), at Georgetown, Dec. 3, 2022 5. 43.8 percent (28-64), SC State, Nov. 8, 2022

Most Rebounds By Opponent

T1. 48, Texas A&M, Jan. 14, 2023 T1. 48, #8/9 Tennessee, Jan. 7, 2023

# 3. 44, at Vanderbilt, Jan. 5, 2023 4. 43, Ole Miss, Jan. 17, 2023 5. 41, at UAB, Dec. 14, 2022

Fewest Rebounds By Opponent

1. 25, Presbyterian, Dec. 11, 2022

T2. 28, at Kentucky, Jan. 10, 2023 T2. 28, ECU, Dec. 17, 2022 T2. 28, USC Upstate, Nov. 25, 2022

#### 5. 30, Eastern Michigan, Dec. 30, 2022

Most Turnovers By Opponent T1. 14, #8/9 Tennessee, Jan. 7, 2023 T1. 14, at Vanderbilt, Jan. 5, 2023 T3. 13, USC Upstate, Nov. 25, 2022

#### GAMECOCK BASKETBALL ASSISTANT COACHES & SUPPORT STAFF



#### > Tanner Bronson, Assistant Coach (Wisconsin, '08)

- Served in same capacity at Chattanooga the past five seasons (2017-22) under Paris
- Was assistant at St. Louis (2012-16) prior to joining the Mocs; team won 103 games in his five seasons there and made three NCAA appearances, winning a game each time
- Went from manager, to walk-on to scholarship player at Wisconsin under Bo Ryan ; was on four NCAA teams (Elite Eight in 05' and Sweet Sixteen in 08')



#### > Tim Buckley, Assistant Coach (Bemidji State, '88)

- Most recently was at UNLV (2019-22); was a scout for two seasons with the Minnesota Timberwolves (2017-19)
- Was on staff for the entire Tom Crean tenure at Indiana where he was a part of two Big Ten titles (2013, 2016), four NCAA Appearances, including three trips to the Sweet Sixteen; the Hooisers went 138-69 (.667) the last six seasons he was there
- Has had two stints as a head coach at Ball State (2000-06) and Rockford (1989-93)



#### > Eddie Shannon, Assistant Coach (Florida, '99)

- Served in same capacity at Chattanooga the past three seasons (2019-22) under Paris; also was assistant at Canisius (2017-19)
- Played professionally overseas for 10 seasons with stops in Italy, France, Russia, Sweden, Croatia, Latvia, Greece, Australia, and Cyprus
- Four-year starter at Florida (1995-99), helping usher in the Billy Donovan era in Gainesville; scored 1,168 career points and left as the career leader in steals (204); only player in school history with 200+ steals and he was also second in assists (493)



#### > Colby Arendale, Director of Operations (Chattanooga, '18)

- Served in the same capacity at Chattanooga under Paris for the past three seasons (2019-22)
- Was a student manager in 2017-18 and then a graduate manager for the Mocs from 2018-19
- Recently completed his MBA



#### > David McKinley, Director of Player Development (Ohio, '13)

- Was on Paris' staff at Chattanooga for five seasons (2017-22) in variety of roles
  Served as an assistant coach for the Mocs the last three seasons (2019-22)
- Played collegiately at Ohio University where he was a four-year letterwinner from 2010-13; team captain his last two years and member of Bobcat team that won school record 29 games and advanced to the Sweet Sixteen



#### > Carey Rich, Special Assistant to the Head Coach (South Carolina, '95)

- First official hire of the Paris era at South Carolina
- Served the past seven years as rec superintendent with the City of Columbia's Parks and Recreation Department;
- Played one season at Western Carolina before returning home to finish his career with the Gamecocks (1993-95); scored 784 career points in Garnet & Black and dished out 340 assists in 79 games; his 4.30 assists per game average is sixth all-time at Carolina



## > Roman DiPasquale, Director of Video Services (Wisconsin, '11)

- Was on the Chattanooga staff the last five seasons (2017-22) in a variety of roles
- Worked as the video coordinator at Stanford (2014-16)
- Also has stints in the NBA with Portland (2013-14) and Philadelphia (2011-12); was a student manager at Wiscon-



## > Scott Greenawalt, Strength & Conditioning Coach (Muskingum College, '98)

- Enters his 11th season with men's basketball program in 2022-23; worked with men's and women's basketball at Kansas State from 2006-12 before coming to South Carolina with head coach Frank Martin
- Was a part of the staff for the best season in school history which culminated with a trip to the 2017 Final Four



Rodger Athletic Trainer



Jack Samonsky Graduate Assistant



Michael DeBates Associate Director Communications & Public Relations



Joe O'Clair Assistant AD Marketing & Fan Experience



Danie Carter Creative Media Producer



Leevy Johnson Life Coach/ Director of Team Development



Jeremy **Ford** Sports Dietician



# COLONIAL LIFE ARENA (CELEBRATING 20 YEARS THIS SEASON)

HOME OF GAMECOCK BASKETBALL [COLONIAL LIFE ARENA RECORD: 229-110 (.676)]

#### FUN FACTS ABOUT COLONIAL LIFE ARENA

- > 16,880 cubic yards of earth moved, which is enough to fill 222 swimming pools
- > 3,848 tons of steel, which would weigh equal to 96,200 quarters, which would equal \$24,050
- > 125 miles of cable, which would stretch between Columbia and Folly Beach
- > **1,872** tons of cooling, which would cool an average of 12 grocery stores
- > 205,384 bricks and 60,137 concrete blocks, which would stretch the entire length of Lake Murray (41 miles)
- > 8,750 gallons of paint, which would paint approximately 115 average Columbia 2-story houses
- > 4,781 square yards of carpet, which would carpet approximately the field at Williams-Brice Stadium
- > 443 people working on building the arena at a given time, which would staff 44 fast food restaurants
- > 1,158,000 man-hours to complete Colonial Life Arena, which would equal two working hours from each person living in the Columbia Metro area



CHRIS SILVA THROWS IN A SILVA SLAM FOR TWO OF HIS 27 POINTS THAT LED THE GAMECOCKS TO VICTORY VS. NO. 18 KENTUCKY, 76-68, ON JAN. 16, 2018. CAROLINA TRAILED BY AS MANY AS 14 POINTS IN THE SECOND HALF.

#### KEY ARENA DATES/ MEMORABLE MOMENTS

- > April 2001 Construction begins
- > **Nov. 24, 2002 -** Carolina defeates ETSU, 71-66, in its first contest in the building
- > Jan. 8, 2003 The Gamecocks post a 55-49 win in the first SEC contest at the building over Ole Miss.
- > March 15, 2006 Carolina defeats Western Kentucky, 74-55, in the first round of the Postseason NIT. The Gamecocks would go on to win their second straight NIT Championship later that month.
- > **Jan. 21, 2009** Zam Fredrick scores on a last second lay-in to propel the Gamecocks past Florida, 70-69, at the buzzer. Carolina would go on to capture the 2009 SEC Eastern Division Co-Championship.
- > **Jan. 26, 2010** Led by heralded senior Devan Downey, Carolina posted its first win over a No. 1 ranked opponent (AP poll) in school history when it defeated top-ranked Kentucky, 68-62.
- > **Feb. 7, 2017** The Gamecocks would battle Alabama into a four-overtime contest, with the Crimson Tide eventually closing the 90-86 win. Senior guard Sindarius Thornwell scored 44 points and pulled down 21 rebounds in the game. Carolina would go on to its first Final Four in program history later that season.
- > **Nov. 15, 2019 -** Carolina captures its 200th victory at Colonial Life Arena with a 90-63 win over Cleveland State.





DEVAN DOWNEY VS. KENTUCKY, JAN. 26, 2010 - HE SCORED 30 POINTS AS CAROLINA BEAT THE TOP-RANKED WILDCATS, 68-62.



SINDARIUS THORNWELL HIGH FIVES FANS AFTER SOUTH CAROLINA'S 61-46 WIN VS. NO. 25/24 MICHIGAN ON NOV. 23, 2016

## 2022-23 GAMECOCK SUPERLATIVES

At home	6-4
On the road	2-3
At neutral sites In overtime	0-4
vs. Top 25 team	0-0
vs. Top 10 team	0-1
vs. Top 3 team	0-0
Leading at half	6-1
Trailing at half	2-10
Tied at half	0-0
Shooting 50% or better Shooting between 39-49.9%	0-0
Shooting less than 39%	2-7
Opp. shooting 50% or better	2-7
Opp. shooting between 39-49.9%	4-4
Opp. shooting less than 39%	2-0
Shooting better than opp.	4-(
Shooting worse then/equal to opp.	4-11
Starters out-score opp. starter	7-2
Opp. starters score/equal more Bench out-scores opp. bench	3-2
Opp. bench scores/equals more	5-9
Having more FTs than opp.	5-4
Having equal/less FTs than opp.	3-7
Have more TOs than opp.	6-9
Having equal/less TOs than opp.	2-2
Having more rebounds than opp.	7-2
Having equal/less rebounds than opp.  Making 6 or more 3FGs	7-10
Having 15 or more assists	1-1
Score more points in paint than opp.	3-3
Scoring equal/less points in paint than opp.	5-8
Scoring more points off TOs than opp.	4-3
Scoring equal/less points off TOs than opp.	4-8
Scoring more 2nd-chance points than opp.	6-4
Scoring equal/less 2nd-chance points than opp. Scoring more fast break points than opp.	3-2
Scoring equal/less fast break points than opp.	5-9
Wearing White uniforms	6-7
Wearing Garnet uniforms	2-2
Wearing Black uniforms	0-2
Wearing Throwback White uniforms	1-2
Wearing Throwback Garnet uniforms Playing on live TV/live broadcast	0-0 8-11
Playing in November	3-4
Playing in December	4-2
Playing in January	1-5
Playing in February	0-0
Playing in March	0-0
Playing a day-game	2-4
Playing a night-game	5-7
Playing on Sunday Playing on a Monday	1-( 0-(
Playing on a Tuesday	1-2
Playing on a Wednesday	0-2
Playing on a Thursday	1-:
Playing on a Friday	3-:
Playing on a Saturday	1-4
Playing on a Sunday	0-
Scoring margin is 5 points or less Margin is between 6-10	2-2
Margin is between 11-20	2-4
Margin is more than 20	0-4
Scoring 59 points or less	0-0
Scoring 60-69 points	4-3
Scoring 70-79 points	3-1
Scoring 80-89 points	1-(
Scoring 90-99 points	0-(
Scoring 100+ points	0-0
MISCELLANEOUS  Current streak	Ţ
Home court streak	L3
	W
Away streak	

Scoring Leaders	'22-23	Career
Chico Carter Gregory "GG" Jackson II	4 9	16 9
Meechie Johnson	3	3*
Hayden Brown Zachary Davis	2 1	2* 1
Rebounding Leaders	'22-23	Career
Gregory "GG" Jackson II	12	12
Josh Gray Hayden Brown	5 2	8* 2*
Meechie Johnson	1	1*
Benjamin Bosmans-Verdonk Daniel Hankins-Sanford	1 1	1* 1
Ja'Von Benson		1
Assists Leaders	'22-23	Career
Jacobi Wright Meechie Johnson	5 10	13 10*
Chico Carter	4	6* 2*
Benjamin Bosmans-Verdonk Gregory "GG" Jackson II	2 1	2* 1
Zachary Davis Ja'Von Benson	1	1 1
	100.00	
Blocks Leaders Josh Gray	<b>'22-23</b>	Career 13*
Gregory "GG" Jackson II Tre-Vaughn Minott	7	7 4
Hayden Brown	4	4*
Benjamin Bosmans-Verdonk Zachary Davis	2 2	2* 2
Ja'Von Benson	2	1
Jacobi Wright		1
Steals Leaders Chico Carter	<b>'22-23</b>	Career 11*
Hayden Brown	9	9*
Gregory "GG" Jackson II Meechie Johnson	8	8 6*
Zachary Davis	4	4
Jacobi Wright Josh Gray	3 1	4 3*
Benjamin Bosmans-Verdonk	3	3*
Ford Cooper Jr. Daniel Hankins-Sanford	1 1	1 1
Tre-Vaughn Minott Ja'Von Benson		1 1
Double-Figure Scoring	'22-23	Career
Hayden Brown	10	75
Chico Carter Gregory "GG" Jackson II	8 17	36 17
Meechie Johnson Jacobi Wright	11 3	13 5
Zachary Davis	1	1
20+ points	'22-23	Career
Hayden Brown	1 2	24 10
Chico Carter Gregory "GG" Jackson II	6	6
Meechie Johnson	2	2
30+ points Hayden Brown	'22-23	Career 4
Gregory "GG" Jackson II	1	1
Double-Figure Rebounding	'22-23	Career
Hayden Brown Gregory "GG" Jackson II	2	29 2
Josh Gray	1	2
5+ assists	'22-23	Career
Hayden Brown Chico Carter Jr.		8 4
Meechie Johnson	5	5
Jacobi Wright		1
3+ steals Hayden Brown	'22-23	Career 10
	- 1	
Chico Carer	1	4
Meechie Johnson Gregory "GG" Jackson II	1 1 1	

Miscellaneo	ous
Largest Half	ftime Lead
SČ	10 - vs. Eastern Michigan, Dec. 30, 2022
	at Kentucky, Jan. 10, 2023
Opp	32 - vs. Texas A&M, Jan. 14, 2023
Smallest Ha	lftime Lead
SC	2 - vs. WKU, Dec. 22, 2022
Opp	2 - at Vanderbilt, Jan. 3, 2023
	ts In First Half
SC	18 - vs. Texas A&M, Jan. 14, 2023
	vs. ECU, Dec. 17, 2022
Opp	25 - vs. Davidson, Nov. 18, 2022
	In First Half
SC	42 - at Kentucky, Jan. 10, 2023
Орр	50 - vs. Texas A&M, Jan. 14, 2023
	ts In Second Half
SC	21 - vs. No. 8/9 Tennessee, Jan. 7, 2023
Орр	22 - vs. USC Upstate, Nov. 25, 2022
	In Second Half
SC	44 - vs. No. 16/17 Auburn, Jan. 21, 2023
	vs. SC State, Nov. 8, 2022
Орр	45 - vs. Colorado State, Nov. 17, 2022
	in Overtime
SC	12 - at Vanderbilt, Jan. 3, 2023
Орр	17 - at Vanderbilt, Jan. 3, 2023
	gin of Victory
SC	15 - vs. USC Upstate, Nov. 25, 2022
Орр	43 - vs. No. 8/9 Tennessee, Jan. 7, 2023
	rgin of Victory
_	2 - vs. Clemson, Nov. 11, 2022
Орр	5 - at Vanderbilt, Jan. 3, 2023

2+ blocks	'22-23	Career
Josh Gray	3	6
Hayden Brown	1	5
Gregory "GG" Jackson II	6	6
Zachary Davis	1	1
Tre-Vaughn Minott		1
Ja'Von Benson		1
Double-Doubles	'22-23	Career

Hayden Brown		28
Gregory "GG" Jackson II	2	2
Dunks	'22-23	Career
Gregory "GG" Jackson II	12	12
Josh Gray	9	13*
Tre-Vaughn Minott		11
Hayden Brown	6	6*
JaVon Benson		2
Zachary Davis	2	2
Daniel Hankins-Sanford	2	2
Benjamin-Bosmans Verdonk	1	1*
*		

tied for team lead also included \* indicates at Carolina

					20:	22-23	GAME	-BY-	GAME								
	Date	Result	FG-A	Pct	3FG-A	Pct	FT-A	Pct	O-D-Total	PF	Pts	A	то	Blk	Stl	Min	Half
SC State			28-64	.438	11-26	.423	10-16	.625	10-23-33	24	77	17	10	6	5	200	33
South Carolina	Nov. 8, 2022	W, 80-77	26-59	.441	7-20	.350	21-32	.656	14-26-40	17	80	12	11	5	3	200	36
Clemson			23-61	.377	7-18	.389	5-9	.556	9-23-32	17	58	13	13	4	9	200	26
South Carolina	Nov. 11, 2022	W, 60-58	22-64	.344	10-26	.385	6-13	.462	19-31-50	15	60	12	19	4	6	200	35
Colorado State 6	rg.		35-60	.583	6-20	.300	9-15	.600	5-35-40	16	85	18	8	2	7	200	40
South Carolina	Nov. 17, 2022	L, 53-85	19-61	.311	8-26	.308	7-9	.778	9-25-34	19	53	11	16	2	3	200	19
Davidson &			26-58	.448	9-25	.360	8-9	.889	8-24-32	14	69	17	13	1	7	200	25
South Carolina	Nov. 18, 2022	L, 60-69	22-56	.393	6-18	.333	10-15	.667	12-24-36	18	60	7	16	7	8	200	29
Furman 🕏			30-59	.508	12-27	.444	7-9	.778	10-24-34	15	79	22	12	3	9	200	38
South Carolina	Nov. 20, 2022	L, 60-79	22-49	.449	7-22	.318	9-16	.563	5-19-24	10	60	13	17	3	3	200	31
USC Upstate			24-52	.462	2-12	.167	3-9	.333	10-18-28	13	53	8	13	2	3	200	31
South Carolina	Nov. 25, 2022	W, 68-53	28-59	.475	4-18	.222	8-11	.727	13-21-34	15	68	10	8	4	5	200	28
George Washing	ton		30-59	.508	12-27	.444	7-10	.700	11-29-40	11	79	21	12	3	6	200	40
South Carolina	Nov. 30, 2022	L, 55-79	21-65	.323	8-25	.320	5-9	.556	15-20-35	11	55	13	11	4	5	200	20
Georgetown			28-65	.431	3-18	.167	12-19	.632	15-21-36	14	71	10	9	2	13	205	37
South Carolina	Dec. 3, 2022 \	W, 74-71 (OT)	28-62	.452	10-31	.323	8-13	.615	15-24-39	19	74	18	16	0	3	205	26
Presbyterian			24-46	.522	5-13	.385	4-7	.571	5-20-25	13	57	11	11	2	3	200	33
	Dec. 11, 2022	W, 68-57	27-55	.491	8-22	.364	6-10	.600	9-16-25	9	68	10	6	2	5	200	37
UAB			30-67	.448	8-20	.400	16-17	.941	17-24-41	13	84	16	12	4	6	200	42
	Dec. 14, 2022	L, 70-84	26-61	.426	10-25	.400	8-13	.615	12-20-32	17	70	15	14	4	4	200	28
East Carolina ^			22-44	.500	9-22	.409	11-20	.550	5-23-28	16	64	14	11	1	9	200	37
South Carolina	Dec. 17, 2022	L, 56-64	21-55	.382	6-24	.250	8-13	.615	15-20-35	15	56	6	12	1	5	200	18
Western Kentucl	ky		20-55	.364	3-22	.136	15-25	.600	5-26-31	18	58	4	8	6	5	200	32
South Carolina	Dec. 22, 2022	W, 65-58	22-64	.344	9-28	.321	12-25	.480	17-34-51	22	65	10	10	2	2	200	34
Eastern Michiga	n		25-63	.397	10-28	.357	4-9	.444	10-20-30	15	64	9	8	3	6	200	30
South Carolina	Dec. 30, 2022	W, 74-64	28-63	.444	8-26	.308	10-17	.588	18-28-46	10	74	12	9	3	5	200	40
Vanderbilt			27-60	.450	7-19	.368	23-35	.657	14-30-44	15	84	13	13	7	3	200	34
South Carolina	Jan. 3, 2023 I	., 79-84 (OT)	30-72	.417	9-29	.310	10-15	.667	14-24-38	25	79	11	11	1	4	200	32
No. 8/9 Tenness	ee		35-68	.515	10-22	.455	5-7	.714	18-30-48	18	85	19	14	3	13	200	43
South Carolina	Jan. 7, 2023	L, 42-85	12-48	.250	4-26	.154	14-15	.933	7-14-21	11	42	5	18	5	10	200	21
Kentucky			29-57	.509	3-10	.300	7-14	.500	14-14-28	11	68	9	6	6	6	200	32
South Carolina	Jan. 10, 2023	W, 71-68	27-56	.482	11-20	.550	6-7	.857	15-17-32	15	71	11	15	1	2	200	42
Texas A&M			34-62	.548	9-20	.450	17-21	.810	20-28-48	16	94	16	11	4	4	200	50
South Carolina	Jan. 14, 2023	L, 53-94	19-50	.380	6-22	.273	9-13	.692	5-11-16	17	53	9	12	2	7	200	18
Ole Miss			23-50	.460	10-24	.417	14-26	.538	7-36-43	16	70	18	12	3	3	200	30
South Carolina	Jan. 17, 2023	L, 58-70	22-60	.367	6-24	.250	8-13	.615	5-26-31	20	58	9	9	1	6	200	20
No. 16/17 Aubu	ırn		30-60	.500	3-17	.176	18-25	.720	10-25-35	16	81	20	9	4	8	200	39
South Carolina	Jan. 21, 2023	L, 66-81	20-56	.357	7-28	.250	19-24	.792	12-23-35	23	66	8	14	2	6	200	22

 $<sup>\</sup>emph{\'e}' - \textit{Charleston Classic (Charleston, S.C.)} \mid \land - \textit{Greenville Winter Inv. (Greenville, S.C.)} \mid \ ^* - \textit{indicates SEC conteset}$ 



# 2022-23 SOUTH CAROLINA BASKETBALL

OVERALL: 8-11 // SEC: 1-5 // HOME: 6-4 // AWAY: 2-3 // NEUTRAL: 0-4

DATE OPP.	W/L	SCORE	RECORD (SEC)	POINTS	REBOUNDS	ASSISTS	BLOCKS	STEALS	ATTENDANCE
11/8/22 SC State	w	80-77	1-0	Brown (21)	Jackson II (10)	Wright (4)	Gray (2)	Three tied (1)	12,012
11/11/22 Clemson	w	60-58	2-0	Carter Jr. (16)	Gray (10)	Carter Jr. (3)	Gray (3)	Carter Jr. // Jackson II (2)	13,380
11/17/22 &Colorado Stat	e L	53-85	2-1	Jackson II (20)	Jackson II (7)	Johnson (4)	Brown // Gray (2)	Johnson (2)	5,017
11/18/22 &Davidson	L	60-69	2-2	Carter Jr. (26)	Jackson II (9)	Three tied (2)	Brown (3)	Jackson II (3)	3,459
11/20/22 &Furman	L	60-79	2-3	Jackson II (19)	Jackson II (6)	Johnson (5)	Three tied (1)	Three tied (1)	1,621
11/25/22 USC Upstate	W	68-53	3-3	Jackson II (22)	Brown (9)	BBV (4)	Jackson II (2)	BBV // Brown (2)	9,347
11/30/22 at George Washing	on L	55-79	3-4	Carter Jr. (13)	Jackson II // BBV (6)	Wright (4)	Jackson II (3)	Five tied (1)	2,216
12/3/22 at Georgetown	W	74-71 (OT	) 4-4	Jackson II (22)	Brown Jackson II (8)	Johnson (8)	-	Three tied (1)	5,391
12/11/22 vs. Presbyterian	W	68-57	5-4	Jackson II (18)	Gray (7)	Johnson (4)	Gray // BBV(1)	Carter Jr. (2)	9,276
12/14/22 at UAB	L	70-84	5-5	Jackson II (20)	Gray (7)	Johnson (7)	Gray // Jackson II (2)	Johnson (3)	5,126
12/17/22 ^ECU	L	56-64	5-6	Brown (15)	Gray (7)	Johnson (3)	Gray (1)	Jackson II (2)	4,117
12/22/22 vs. Western Kentu	ky W	65-58	6-6	Johnson (25)	Jackson II (16)	Wright // Carter (3)	Jackson II (2)	Brown // Davis (1)	9,163
12/30/22 vs. Eastern Michig	an W	74-64	7-6	Jackson II (24)	Jackson II (9)	Johnson // Wright (3)	Three tied (1)	Carter Jr. (2)	9,023
1/3/23 at Vanderbilt	L	79-84 (OT	7-7 (0-1)	Carter Jr. (24)	Jackson II (7)	Carter Jr. (4)	Brown (1)	Jackson II (2)	6,344
1/7/23 vs. No. 8/9 Tenness	ee L	42-85	7-8 (0-2)	Johnson (19)	Gray (5)	Davis (2)	Davis (2)	Four tied (2)	10,704
1/10/23 at Kentucky	W	71-68	8-8 (1-2)	Johnson (26)	Johnson (6)	Johnson (6)	Gray (1)	Brown // Wright (1)	19,393
1/14/23 vs. Texas A&M	L	53-94	8-9 (1-3)	Davis (13)	Jackson II // DHS (3)	Johnson (3)	Jackson II // Gray (1)	Davis // Wright (2)	10,883
1/17/23 vs. Ole Miss	L	58-70	8-10 (1-4)	Jackson II (15)	Jackson II (7)	Jackson II (3)	Gray (1)	Six tied (1)	9,171
1/21/23 vs. No. 16/17 Aub	ırn L	66-81	8-11 (1-5)	Jackson II (30)	Jackson II (8)	Johnson (5)	Jackson II (2)	Brown (3)	13,048

 $<sup>\</sup>dot{\mathscr{C}} \text{-} \textit{Charleston Classic (Charleston, S.C.)} \mid \land \text{-} \textit{Greenville Winter Inv. (Greenville, S.C.)} \mid \ \ast \text{-} \textit{indicates SEC conteset} \quad \mid \ \textit{home games in bold}$ 



80



#### GAME 1

Columbia, S.C. Colonial Life Arena Nov. 8, 2022 Brown, Jackson II Power Gamecocks to First Win of Paris Era

COLUMBIA, S.C. (AP) — Hayden Brown scored 21 points, freshman Gregory Jackson II had 18 points and 10 rebounds in his debut and South Carolina beat South Carolina State 80-77 on Tuesday night for the first victory for coach Lamont Paris.

S.C. State's Davion Everett tipped in a miss with 4.5 seconds left to pull within 79-77, and the Bulldogs fouled Jacobi Wright, who made 1 of 2 free throws. South Carolina elected to foul Rakeim Gary in the backcourt and it paid off as he missed the first free throw and the second was waived off after a lane violation.

Wright added 14 points and Meechie Johnson, a transfer from Ohio State, scored nine points for South Carolina. Jackson, who was rated the country's sixth-best college prospect by ESPN.com, was 7 of 15 from the field.

Lesown Hallums led South Carolina State with 20 points. Rahsaan Edwards added 13 points, Gary had 12 and Everett scored 11.

Paris, who spent the past five seasons coaching Chattanooga, leads a relatively new roster as eight players, including all five starters, departed.

South Carolina faces state rival Clemson on Nov. 11, then plays in the Charleston Classic, an in-state, eightteam tournament that also features ACC Tournament champion Virginia Tech and Penn State of the Big Ten.







#### **GAME 2**

Columbia, S.C.
Colonial Life Arena
Nov. 11, 2022
Carter Jr.'s Late Bucket Lifts South
Carolina over Clemson

**COLUMBIA, S.C.** (**AP**) — Chico Carter Jr. had 16 points, including a turn-around basket with 0.9 seconds left to lift South Carolina to a 60-58 win over rival Clemson on Friday night.

The Tigers (1-1) were down nine points at the half and trailed 58-51 with less than three minutes to play. But they tied the game on Brevin Galloway's two foul shots with 7.8 to play. That's when Carter dribbled the ball down the left side into a defender, then turned to loft a soft shot that sent the crowd into hysterics.

Clemson didn't get off a final shot in time.

Carter, among the few holdovers from last year's team for new coach Lamont Paris, had four of the Gamecocks (2-0) 10 3-pointers. Carter's last one followed a three from Hayden Brown to put South Carolina ahead 55-49 with 5:04 remaining.

The Tigers fell to the Gamecocks for the first time in three meetings — and on Paris' 48th birthday.

Paris became South Carolina's first first-year head coach to win the rivalry game since Dave Odom did it in 2001.

Freshman Gregory "GG" Jackson II had 12 points and eight rebounds while Josh Gray led the team with 10 rebounds and three of its four blocks.

Clemson, picked 11th in the Atlantic Coast Conference this season, was down 35-26 at the half and trailed throughout the second half. The Tigers got within two points twice, the last at 58-56 on PJ Hall's basket with 1:19 to play.





# 25

Charleston S

Charleston, S.C.
TD Arena
Nov. 17, 2022
Rams shot nearly 60 percent against
the Gamecocks at TD Arena

CHARLESTON, S.C. (AP) — James Moors scored a career-high 24 points and grabbed nine rebounds, and Colorado State beat South Carolina 85-53 on Thursday in the Charleston Classic.

Colorado State (4-0) scored 54 points in the paint — one more than South Carolina's point total. The Gamecocks turned it over 16 times and made 19 field goals.

Colorado State made nine straight shots in the first half and led 40-19 at halftime as South Carolina went the final five minutes, 20 seconds without scoring. The Gamecocks had seven field goals and 10 turnovers in the half.

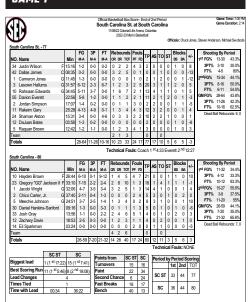
Meechie Johnson made South Carolina's fourth 3-pointer in the opening four minutes of the second half to cap a 9-0 run to get within 48-34. But the Rams stayed hot, making 11 of their first 18 field goals to build a 66-38 lead.

John Tonje added 14 points and Isaiah Rivera and Chico Carter Jr. each scored 12 for Colorado State. The Rams led by as many as 34 points.

G.G. Jackson II, a highly regarded freshman forward from Columbia, had 20 points and seven rebounds for South Carolina (2-1). He was the only player for the Gamecocks in double figures.

## GAME 1

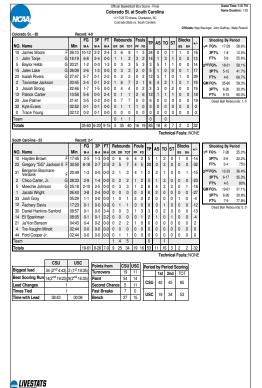
GAMECOCK





<u> </u>								skeb n at						_							Time: 7:00 P Ouration: 20
111								in at Ionial Li													dance: 13,38
117							202	2-23 N	len's	Bask	lede										
		_												Off	icials	Terry	Ogles	by, Viz	dimir Vo	yard-Tada	il, Jerry Heate
lemson - 58		ME	cord: 1	-1 3P	FT	D.	bou	nda.	For	da	_		_		Blo	alia			Chaoth	na By P	orlad
NO. Name		Min	M-A	M-A	M-A		DOUI			FD.	TP	AS	TΟ	ST	RS	BA	+/-		FG%	10-28	35.7%
5 Hunter Tyson	F		4-11	2-5	0-1	0	4	4	4	3	10	2	3	1	0	1	10		3PT%	4-9	44.4%
10 Ben Middlebro			1-3	0-0	0-1	1	1	2	0	1	2	0	0	2	1	1	-9		FT%	2-3	66.7%
Chase Hunter			5-12	0-0	3-4	1	4	5	1	5	13	5	1	1	0	1	4	2nc	FG%	13-33	39.4%
11 Brevin Gallow			4-9	3-6	2-2	1	2	3	4		13	2	2	2	1	0	6	П	3PT%	3-9	33.3%
12 Alex Hemenw			1-2	1-1	0-0	0	3	3	2	2	3	2	2	0	1	0	6		FT%	3-6	50%
22 RJ Godfrev	., .	08:24	0-2	0-1	0-0	0	1	1	1	0	0	0	0	0	0	0	-7	GM	FG%	23-61	37.7%
24 P.I Hall		22-12	7-12	1-4	0-0	1	4	5	3	2	15	0	2	1	1	0	8		3PT%	7-18	38.9%
2 Dillon Hunter		07:26	0-1	0-0	0-0	0	0	0	1	0	0	1	0	0	0	0	-11	ш	FT%	5-9	55.6%
Josh Readle		14:29	0-4	0-0	0-0	1	1	2	0	1	0	0	1	2	0	0	-5		Dead E	lall Rebo	unds: 2, 2
4 Ian Schieffelin		11:31	0-4	0-0	0-0	1	1	2	0	0	0	1	1	0	0	1	-9				
21 Chauncey Wi	agins	02:37	1-1	0-0	0-0	0	0	0	1	0	2	0	1	0	0	0	-3				
eam	00	1				3	2	5	÷	-	0	•	0	_	÷	_					
otals			23-61	7-18	5-9	9	23	32	17	15	58	13	13	9	4	4	-2				
- Culio			2001	, 10	0.0	Ü	20	OL.		10	ω,		chn								
outh Carolina - 60		D.	cond: 2										-Calli	iicai	· ou	10. IV	OIVE				
odui Carollia - oo		I No	FG.	3P	FI	I R	oho	unds	F	ouls		П			Ric	ocks			Shooti	ng By P	eriod
IO. Name																					
		Min	M-A	M-A	M-I	١a	R DB	TOT			TP	AS	TO	ST			+/-	1st	FG%	12-32	37.5%
	n F	Min 27:22	M-A 3-12	M-A	M-J			TOT	PF	FD				-	BS	BA	+/-	1 <sup>st</sup>	FG% 3PT%	12-32 6-14	37.5% 42.9%
10 Hayden Brow		27:22	3-12	2-6	1-2	2 3	3	6	РF 4	3 3	9	1	3	1	BS 0	BA 1	5	1 <sup>st</sup>			
10 Hayden Brown 23 Gregory "GG"	Jackson II F	27:22 33:55	3-12 4-13	2-6 1-3	1-2 3-4	3	3	8	4 1	3 4	9	1	3	1 2	0 0	1 1	-1		3PT%	6-14	42.9%
10 Hayden Brown 23 Gregory "GG" 31 Benjamin Bos Verdonk	Jackson II F mans-	27:22 33:55 15:28	3-12 4-13 1-1	2-6 1-3 0-0	1-2 3-4 0-0	3 1 3	3 5	6 8 4	4 1 4	3 4 1	9 12 2	1 0 2	3 1 7	1 2 0	0 0 0	1 1 0	-1 -5		3PT% FT% FG% 3PT%	6-14 5-11 10-32 4-12	42.9% 45.5% 31.3% 33.3%
10 Hayden Brown 23 Gregory "GG" 31 Benjamin Bos Verdonk 2 Chico Carter,	Jackson II F mans- Jr. G	27:22 33:55 15:28 30:57	3-12 4-13 1-1 6-9	2-6 1-3 0-0 4-6	1-2 3-4 0-0	2 3 3 3 1 1 1 1 1 1 1 1 1 1 1 1 1 1 1 1	3 5 3	6 8 4	4 1 4 0	3 4 1	9 12 2 16	1 0 2	3 1 7 3	1 2 0 2	0 0 0 0	1 1 0	-1 -5 2	200	3PT% FT% FG% 3PT% FT%	6-14 5-11 10-32 4-12 1-2	42.9% 45.5% 31.3% 33.3% 50%
10 Hayden Brown 23 Gregory "GG" 31 Benjamin Bos Verdonk 2 Chico Carter, 5 Meechie John	Jackson II F mans- F Jr. G son G	27:22 33:55 15:28 30:57 31:15	3-12 4-13 1-1 6-9 1-8	2-6 1-3 0-0 4-6 1-6	1-2 3-4 0-0 0-1	2 3 3 3 0 1 0 0	3 5 3 1 3 1 4	6 8 4 1 5	4 1 4 0 3	3 4 1 1 3	9 12 2 16 3	1 0 2 3 2	3 1 7 3 4	1 2 0 2	0 0 0 0	1 1 0 1 0	-1 -5 2	200	3PT% FT% FG% 3PT% FT%	6-14 5-11 10-32 4-12 1-2 22-64	42.9% 45.5% 31.3% 33.3% 50% 34.4%
10 Hayden Brow 23 Gregory "GG" 31 Benjamin Bos Verdonk 2 Chico Carter, 5 Meechie John 1 Jacobi Wright	Jackson II F mans- F Jr. G son G	27:22 33:55 15:28 30:57 31:15 22:32	3-12 4-13 1-1 6-9 1-8 4-8	2-6 1-3 0-0 4-6 1-6 2-2	1-2 3-4 0-0 0-1 0-1	2 3 3 3 0 1 0 0 1 1	3 3 5 3 3 3 1 3 1 3 1 4 1 3 3 1 3 3 3 3 3 3 3	6 8 4 1 5 4	4 1 4 0 3	3 4 1 1 3 0	9 12 2 16 3	1 0 2 3 2 2	3 1 7 3 4 1	1 2 0 2 0	0 0 0 0 1	1 1 0 1 0	-1 -5 2 0 8	200	3PT% FG% 3PT% FT% FG% 3PT%	6-14 5-11 10-32 4-12 1-2 22-64 10-26	42.9% 45.5% 31.3% 33.3% 50% 34.4% 38.5%
10 Hayden Brow 23 Gregory "GG" 31 Benjamin Bos Verdonk 2 Chico Carter, 5 Meechie John 1 Jacobi Wright 12 Zachary Davis	Jackson II F mans- F Jr. G son G	27:22 33:55 15:28 30:57 31:15 22:32 12:28	3-12 4-13 1-1 6-9 1-8 4-8 0-2	2-6 1-3 0-0 4-6 1-6 2-2 0-2	1-2 3-4 0-0 0-1 0-0 0-1	2 3 3 3 0 1 0 0 1 1 1 1	3 3 5 3 3 1 3 1 4 1 3 1 2	6 8 4 1 5 4 3	4 1 4 0 3 1 0	3 4 1 1 3 0	9 12 2 16 3 10 0	1 0 2 3 2 2	3 1 7 3 4 1 0	1 2 0 2 0 1	0 0 0 0 1 0	1 1 0 1 0 0 0 0 0	-1 -5 2 0 8 -3	200	3PT% FG% 3PT% FT% FG% 3PT% FF%	6-14 5-11 10-32 4-12 1-2 22-64 10-26 6-13	42.9% 45.5% 31.3% 33.3% 50% 34.4% 38.5% 46.2%
10 Hayden Brow 23 Gregory "GG" 31 Benjamin Bos Verdonk 2 Chico Carter, 5 Meechie John 1 Jacobi Wright 12 Zachary Davis 33 Josh Gray	Jackson II F mans- F Jr. G son G	27:22 33:55 15:28 30:57 31:15 22:32 12:28 19:03	3-12 4-13 1-1 6-9 1-8 4-8 0-2 2-6	2-6 1-3 0-0 4-6 1-6 2-2 0-2	1-2 3-4 0-0 0-1 0-0 0-1 2-5	2 3 3 3 0 1 0 0 1 1 1 1 5 5	3 3 5 3 3 1 3 1 4 1 3 1 2 5 5	6 8 4 1 5 4 3	9F 4 1 4 0 3 1 0 1	3 4 1 1 3 0 1 4	9 12 2 16 3 10 0 6	1 0 2 3 2 2 1 1	3 1 7 3 4 1 0	1 2 0 2 0 1	0 0 0 1 0 0 3	1 1 0 1 0 0 0	-1 -5 2 0 8 -3 7	200	3PT% FG% 3PT% FT% FG% 3PT% FF%	6-14 5-11 10-32 4-12 1-2 22-64 10-26 6-13	42.9% 45.5% 31.3% 33.3% 50% 34.4% 38.5%
10 Hayden Brow 23 Gregory "GG" 31 Benjamin Bos Verdonk 2 Chico Carler, 5 Meechie John 1 Jacobi Wright 12 Zachary Davis 33 Josh Gray 30 Daniel Hankin	Jackson II F mans- F Jr. G son G	27:22 33:55 15:28 30:57 31:15 22:32 12:28	3-12 4-13 1-1 6-9 1-8 4-8 0-2	2-6 1-3 0-0 4-6 1-6 2-2 0-2	1-2 3-4 0-0 0-1 0-0 0-1	2 3 3 3 1 3 1 3 1 3 1 3 1 3 1 3 1 3 1 3 1	3 3 5 3 1 3 1 4 1 3 1 2 5 5 4	6 8 4 1 5 4 3 10 5	4 1 4 0 3 1 0	3 4 1 1 3 0	9 12 2 16 3 10 0 6 2	1 0 2 3 2 2	3 1 7 3 4 1 0 0	1 2 0 2 0 1	0 0 0 0 1 0	1 1 0 1 0 0 0 0 0	-1 -5 2 0 8 -3	200	3PT% FG% 3PT% FT% FG% 3PT% FF%	6-14 5-11 10-32 4-12 1-2 22-64 10-26 6-13	42.9% 45.5% 31.3% 33.3% 50% 34.4% 38.5% 46.2%
10 Hayden Brow 23 Gregory "GG" 31 Benjamin Bos Verdonk 2 Chico Carter, 5 Meechie John 1 Jacobi Wright 12 Zachary Davis 33 Josh Gray 30 Daniel Hankin Feem	Jackson II F mans- F Jr. G son G	27:22 33:55 15:28 30:57 31:15 22:32 12:28 19:03	3-12 4-13 1-1 6-9 1-8 4-8 0-2 2-6 1-5	2-6 1-3 0-0 4-6 1-6 2-2 0-2 0-0 0-1	1-2 3-4 0-0 0-1 0-0 0-1 2-5 0-0	2 3 3 3 3 3 3 3 3 3 3 3	3 3 5 3 1 4 1 3 1 2 5 5 1 4 1 3 1	6 8 4 1 5 4 3 10 5	PF 4 1 4 0 3 1 1 0 1 1 1	3 4 1 1 3 0 1 4 0	9 12 2 16 3 10 0 6 2	1 0 2 3 2 2 1 1	3 1 7 3 4 1 0 0 0	1 2 0 2 0 1 0 0	0 0 0 1 0 0 3 0	BA 1 1 0 0 0 0 0 1 1	-1 -5 2 0 8 -3 7 -3	200	3PT% FG% 3PT% FT% FG% 3PT% FF%	6-14 5-11 10-32 4-12 1-2 22-64 10-26 6-13	42.9% 45.5% 31.3% 33.3% 50% 34.4% 38.5% 46.2%
10 Hayden Brow 23 Gregory "GG" 31 Benjamin Bos Verdonk 2 Chico Carter, 5 Meechie John 1 Jacobi Wright 12 Zachary Davis 33 Josh Gray 30 Daniel Hankin	Jackson II F mans- F Jr. G son G	27:22 33:55 15:28 30:57 31:15 22:32 12:28 19:03	3-12 4-13 1-1 6-9 1-8 4-8 0-2 2-6	2-6 1-3 0-0 4-6 1-6 2-2 0-2	1-2 3-4 0-0 0-1 0-0 0-1 2-5 0-0	2 3 3 3 3 3 3 3 3 3 3 3	3 3 5 3 1 3 1 4 1 3 1 2 5 5 4	6 8 4 1 5 4 3 10 5	PF 4 1 4 0 3 1 1 0 1 1 1	3 4 1 1 3 0 1 4	9 12 2 16 3 10 0 6 2	1 0 2 3 2 2 1 1 0	3 1 7 3 4 1 0 0 0 0	1 2 0 2 0 0 1 0 0	0 0 0 0 1 0 0 3 0	BA 1 1 0 0 0 0 0 1 1 4	-1 -5 2 0 8 -3 7 -3	200	3PT% FG% 3PT% FT% FG% 3PT% FF%	6-14 5-11 10-32 4-12 1-2 22-64 10-26 6-13	42.9% 45.5% 31.3% 33.3% 50% 34.4% 38.5% 46.2%
10 Hayden Brow 23 Gregory "GG" 31 Benjamin Bos Verdonk 2 Chico Carter, 5 Meechie John 1 Jacobi Wright 12 Zachary Davis 33 Josh Gray 30 Daniel Hankin Feem	Jackson II F mans- F Jr. G son G	27:22 33:55 15:28 30:57 31:15 22:32 12:28 19:03	3-12 4-13 1-1 6-9 1-8 4-8 0-2 2-6 1-5	2-6 1-3 0-0 4-6 1-6 2-2 0-2 0-0 0-1	1-2 3-4 0-0 0-1 0-0 0-1 2-5 0-0	2 3 3 3 3 3 3 3 3 3 3 3	3 3 5 3 1 4 1 3 1 2 5 5 1 4 1 3 1	6 8 4 1 5 4 3 10 5	PF 4 1 4 0 3 1 1 0 1 1 1	3 4 1 1 3 0 1 4 0	9 12 2 16 3 10 0 6 2	1 0 2 3 2 2 1 1 0	3 1 7 3 4 1 0 0 0	1 2 0 2 0 0 1 0 0	0 0 0 0 1 0 0 3 0	BA 1 1 0 0 0 0 0 1 1 4	-1 -5 2 0 8 -3 7 -3	200	3PT% FG% 3PT% FT% FG% 3PT% FF%	6-14 5-11 10-32 4-12 1-2 22-64 10-26 6-13	42.9% 45.5% 31.3% 33.3% 50% 34.4% 38.5% 46.2%
10 Hayden Brow 23 Gregory "GG" 31 Benjamin Bos Verdonk 2 Chico Carter, 5 Meechie John 1 Jacobi Wright 12 Zachary Davis 33 Josh Gray 30 Daniel Hankin Feem	Jackson II F mans- F Jr. G son G	27:22 33:55 15:28 30:57 31:15 22:32 12:28 19:03	3-12 4-13 1-1 6-9 1-8 4-8 0-2 2-6 1-5	2-6 1-3 0-0 4-6 1-6 2-2 0-2 0-0 0-1	1-2-3-4 0-0 0-1 0-1 0-1 2-5 0-0	2 3 3 3 1 3 1 1 1 1 1 1 1 1 1 1 1 1 1 1 1	3 3 5 5 1 3 1 4 1 4 1 3 1 2 1 2 1 4 3 1 1 4 3 1 1 9 31	6 8 4 1 5 4 3 10 5 4 5	98 4 1 4 0 3 1 0 1 1 1	3 4 1 1 3 0 1 4 0	9 12 2 16 3 10 0 6 2 0	1 0 2 3 2 2 1 1 0	3 1 7 3 4 1 0 0 0	1 2 0 2 0 1 1 0 0 6 ical	0 0 0 1 0 0 3 0	BA 1 1 0 1 0 0 0 0 1 1 4 ls: N	-1 -5 2 0 8 -3 7 -3	2 <sup>nc</sup> GM	3PT% FG% 3PT% FT% FG% 3PT% FF%	6-14 5-11 10-32 4-12 1-2 22-64 10-26 6-13	42.9% 45.5% 31.3% 33.3% 50% 34.4% 38.5% 46.2%
10 Hayden Brow 23 Gregory "GG" 31 Benjamin Bos Verdonk 2 Chico Carter, 5 Meschie John 1 Jacobi Wright 12 Zachary Davis 33 Josh Gray 30 Daniel Hankin Feam	Jackson II F mans- F Jr. G son G s s-Sanford	27:22 33:55 15:28 30:57 31:15 22:32 12:28 19:03 07:00	3-12 4-13 1-1 6-9 1-8 4-8 0-2 2-6 1-5	2-6 1-3 0-0 4-6 1-6 2-2 0-2 0-0 0-1	1-2 3-4 0-0 0-1 0-0 0-1 2-5 0-0	2 3 3 3 1 1 1 1 1 1 1 1 1 1 1 1 1 1 1 1	3 3 5 5 1 3 1 4 1 4 1 3 1 2 1 2 1 4 3 1 1 4 3 1 1 9 31	6 8 4 1 5 4 3 10 5	4 0 3 1 0 1 1 1 1 1 5 EM	3 4 1 1 3 0 1 4 0	9 12 2 16 3 10 0 6 2 0	1 0 2 3 2 2 1 1 0	3 1 7 3 4 1 0 0 0 0	1 2 0 2 0 0 1 0 0 6 ical	0 0 0 1 0 0 3 0	BA 1 1 0 0 0 0 0 1 1 4 Is: N	-1 -5 2 0 8 -3 7 -3	2 <sup>nc</sup> GM	3PT% FG% 3PT% FT% FG% 3PT% FF%	6-14 5-11 10-32 4-12 1-2 22-64 10-26 6-13	42.9% 45.5% 31.3% 33.3% 50% 34.4% 38.5% 46.2%
10 Hayden Brow 23 Gregory "GG" 31 Benjamin Bos Verdonk 2 Chico Carter 5 Meechie John 1 Jacobi Wright 12 Zachary Davis 33 Josh Gray 30 Daniel Hankin Totals	Jackson II F mans- F Jr. G sson G s- s-Sanford  CLEM 6 (1 st 14:18	27:22 33:55 15:28 30:57 31:15 22:32 12:28 19:03 07:00	3-12 4-13 1-1 6-9 1-8 4-8 0-2 2-6 1-5 22-64	2-6 1-3 0-0 4-6 1-6 2-2 0-2 0-0 0-1	1-2 3-4 0-0 0-1 0-1 0-1 2-5 0-0	2 3 3 3 1 1 1 1 1 1 1 1 1 1 1 1 1 1 1 1	3 3 5 5 1 3 1 4 1 4 1 3 1 2 1 2 1 4 3 1 1 4 3 1 1 9 31	6 8 4 1 5 4 3 10 5 4 10 5 0	4 0 3 1 0 1 1 1 1 5 EM	3 4 1 1 3 0 1 4 0 5 17	9 12 2 16 3 10 0 6 2 0	1 0 2 3 2 2 1 1 0 Te	3 1 7 3 4 1 0 0 0 0 19	1 2 0 2 0 0 1 0 0 0 6 ical	0 0 0 1 0 0 3 0 Four erioc	BA 1 1 0 0 0 0 0 1 1 Scored I	-1 -5 2 0 8 -3 7 -3	2 <sup>nc</sup> GM	3PT% FG% 3PT% FT% FG% 3PT% FF%	6-14 5-11 10-32 4-12 1-2 22-64 10-26 6-13	42.9% 45.5% 31.3% 33.3% 50% 34.4% 38.5% 46.2%
10 Hayden Brow 23 Gregory "GG" 31 Benjamin Bos Verdonk 2 Chico Carter 5 Meechie John 1 Jacobi Wright 12 Zachary Davis 33 Josh Gray 30 Daniel Hankin Feam Totals  Biggest lead  Best Scoring Rur	Jackson II F mans- F Jr. G sson G s s-Sanford  CLEM 6 (1 st 14:18 7 (2 nd 0:07	27:22 33:55 15:28 30:57 31:15 22:32 12:28 19:03 07:00 S	3-12 4-13 1-1 6-9 1-8 4-8 0-2 2-6 1-5 22-64	2-6 1-3 0-0 4-6 1-6 2-2 0-2 0-0 0-1 10-26	1-2 3-4 0-0 0-1 0-1 0-1 2-5 0-0	2 3 3 3 1 3 0 1 1 1 1 1 1 1 1 1 1 3 3 3 19	3 3 5 5 1 3 1 4 1 3 1 3 1 3 1 4 4 1 4 1 4 1 4 1	6 8 4 1 5 4 3 10 5 4 1 50 CLE	4 0 3 1 0 1 1 1 1 5 EM	3 4 1 1 3 0 1 4 0 5 17	9 12 2 16 3 10 0 6 2 0	1 0 2 3 2 2 1 1 0 Te	3 1 7 3 4 1 0 0 0	1 2 0 2 0 0 1 0 0 6 ical	0 0 0 1 0 0 3 0	BA 1 1 0 0 0 0 0 1 1 Scored I	-1 -5 2 0 8 -3 7 -3	2 <sup>nc</sup> GM	3PT% FG% 3PT% FT% FG% 3PT% FF%	6-14 5-11 10-32 4-12 1-2 22-64 10-26 6-13	42.9% 45.5% 31.3% 33.3% 50% 34.4% 38.5% 46.2%
10 Hayden Brow 23 Gregory '16G' 31 Verdonk 25 Chico Carter, 5 Meechie John 1 Jacobi Wright 1 Zacobi Wright 27 Zachary Davis 33 Josh Gray 30 Daniel Hankin Feath Totals  Biggest lead  Best Scoring Rur Lead Changes	Jackson II F mans- Jr. G son G s-Sanford  CLEM 6 (1 st 14:18 7 (2 nd 0:07	27:22 33:55 15:28 30:57 31:15 22:32 12:28 19:03 07:00	3-12 4-13 1-1 6-9 1-8 4-8 0-2 2-6 1-5 22-64	2-6 1-3 0-0 4-6 1-6 2-2 0-2 0-0 0-1 10-26 Poir Tur Pair Sec	1-2 3-4 0-0 0-1 0-0 0-1 2-8 0-0 1 1-1 1-1 1-1 1-1 1-1 1-1 1-1 1-1 1	2 3 4 3 0 1 1 1 1 1 1 1 1 1 1 3 3 3 19	3 3 5 5 1 3 1 1 4 1 3 1 2 2 5 5 5 5 1 4 1 9 31	6 8 4 1 5 4 3 100 5 4 50 CLE	PF 4 1 1 4 0 3 3 1 1 0 1 1 1 1 5 1 5 1 5 1 5 1 1 5 1 5 1	3 4 1 1 3 0 1 4 0 5 17 5 5 6 20	9 12 2 16 3 10 0 6 2 0	1 0 2 3 2 2 1 1 1 0 Te	3 1 7 3 4 1 0 0 0 0 19 echn	1 2 0 2 0 0 1 0 0 0 6 ical by Pe 26	0 0 0 1 0 0 3 0 0 Four serior	BA 1 1 0 0 0 0 0 1 1 Scc add 1 2 2	-1 -5 2 0 8 -3 7 -3 2 ONE	2 <sup>nc</sup> GM	3PT% FG% 3PT% FT% FG% 3PT% FF%	6-14 5-11 10-32 4-12 1-2 22-64 10-26 6-13	42.9% 45.5% 31.3% 33.3% 50% 34.4% 38.5% 46.2%
10 Hayden Brow 23 Gregory "GG" 31 Benjamin Bos Verdonk 2 Chico Carter, 5 Meechie John 1 Jacobi Wright 12 Zachary Davis 33 Josh Gray	Jackson II F mans- Jr. G son G s-Sanford  CLEM 6 (1 st 14:18 7 (2 nd 0:07	27:22 33:55 15:28 30:57 31:15 22:32 12:28 19:03 07:00 8) 9 (1 street) 9 (1 street) 1 street) 1 street)	3-12 4-13 1-1 6-9 1-8 4-8 0-2 2-6 1-5 22-64 (-0:01) 3:59)	2-6 1-3 0-0 4-6 1-6 2-2 0-2 0-0 0-1 10-26 Poir Tur Pair Sec	1-2 3-4 0-0 0-1 0-1 0-1 2-5 0-0 1 2-5 0-1 1 1 1 1 1 1 1 1 1 1 1 1 1 1 1 1 1 1	2 3 4 3 0 1 1 1 1 1 1 1 1 1 1 3 3 3 19	3 3 5 5 1 3 1 1 4 1 3 1 2 2 5 5 5 5 1 4 1 9 31	6 8 4 1 5 4 3 10 5 4 4 1 50 CLE 25 30 6	PF 4 1 4 0 3 3 1 0 1 1 1 1 5 5 0 0 0 0 0 0 0 0 0 0 0 0	3 4 1 1 3 0 1 4 0 SC 16 20 8	9 12 2 16 3 10 0 6 2 0	1 0 2 3 2 2 1 1 0 Te	3 1 7 3 4 1 0 0 0 0 19 echn	1 2 0 2 0 0 1 0 0 0 6 ical	0 0 0 1 0 0 3 0 0 Four serior	BA 1 1 0 0 0 0 0 1 1 Scc add 1 2 2	-1 -5 2 0 8 -3 7 -3	2 <sup>nc</sup> GM	3PT% FG% 3PT% FT% FG% 3PT% FF%	6-14 5-11 10-32 4-12 1-2 22-64 10-26 6-13	42.9% 45.5% 31.3% 33.3% 50% 34.4% 38.5% 46.2%

#### GAME 3



GAMECOCK







#### **GAME 4** Charleston, S.C.

TD Arena Nov. 18, 2022 Wildcats outscored Gamecocks 44-31 in final 20 minutes of the game

CHARLESTON, S.C. (AP) — Foster Loyer scored 18 points and Sam Mennenga scored 15 and Davidson used a 10-2 run in the second half to beat South Carolina 69-60 on Friday night.

The Gamecocks led 29-25 halftime, but after the break Connor Kochera made a layup and followed with a 3-pointer to give Davidson (4-1) a 42-38 lead and the Wildcats stayed ahead the rest of the game.

Kochera scored 12 points on 4-for-8 shooting.

Davidson sank mid-range baskets and 3s against the Gamecocks' zone defense and continued their strong shooting when South Carolina (2-2) went to man-to-man. The Wildcats moved the ball effectively distributing 17 assists on 26-made baskets.

The Wildcats held off South Carolina's Chico Carter Jr. who missed tying his career high with 26 points on 9-for-14 shooting including 6 of 8 from 3-point range.

Gregory "GG" Jackson II scored 12 points and Hayden Brown 10 for South Carolina.







#### **GAME 5**

Charleston, S.C. TD Arena Nov. 20, 2022

Rams shot nearly 60 percent against the Gamecocks at TD Arena

CHARLESTON, S.C. (AP) – Garrett Hien came off the bench and scored 13 of his career-high 20 points in the second half and Furman pulled away from South Carolina in the seventh-place game of the Charleston

Hien made 8-of-12 shots, including 3-of-4 3-pointers and had five rebounds and three assists.

Both teams entered the Charleston Classic with 2-0 records. The Gamecocks lost to Colorado State 85-53 and Davidson 69-60. The Paladins fell to Penn State 73-68 and Old Dominion 82-77.

Jalen Slawson had 14 points, seven rebounds, five assists and two blocks for the Paladins. Tyrese Hughey added 12 points and Mike Bothwell had 11 points, five rebounds, eight assists and two steals.

GG Jackson II scored 19 points and grabbed six rebounds for the Gamecocks and Chico Carter Jr., added 17 points.

Hughey hit a 3-pointer with 12 1/2 minutes to play to put Furman ahead 56-45 and the Paladins were up by double figures the rest of the way.

Marcus Foster scored all eight of his points and three players had seven as the Paladins took a 38-31 halftime lead. Carter and Jackson both had 12 points for the Gamecocks on 5-of-7 shooting but their teammates were a combined 2 of 11.

Furman took the lead when Foster's 3-pointer started a 15-0 run for a 30-18 lead. Six different players scored in that five-minute stretch that saw South Carolina miss three shots of commit three turnovers.

South Carolina shot 42% in the second half while Furman shot 58%, going 7-of-13 from 3-point range. The Paladins finished at 51%, including 12-of-27 behind





#### **GAME 6**

Columbia, S.C. Colonial Life Arena Nov. 25, 2022 Jackson scores career-high 22 points and

was an efficient 8-of-14 from the floor

COLUMBIA, S.C. (AP) - Freshman Gregory "GG" Jackson II scored 22 points, Hayden Brown added 15 points, and South Carolina snapped a three-game losing streak with a 68-53 victory over USC Upstate on Friday.

Jackson, averaging 16.5 ppg coming in, bettered his previous high of 20 set in a 32-point loss to Colorado State last week.

Jacobi Wright scored 10 points for South Carolina (3-3) and Brown had a team-high nine rebounds.

There were 11 lead changes in the first half and Upstate led 31-28 at the break. The Gamecocks took the lead for good with a 10-2 run to open the second half. The Spartans were unable to string together consecutive baskets at any point in the second half while the Gamecocks gradually increased their lead. The largest margin was 17 points with about 1 1/2 minutes to go.

Ahmir Langlais had 14 points and seven rebounds off the bench for the Spartans (2-4) and Jordan Gainey added 13 points.

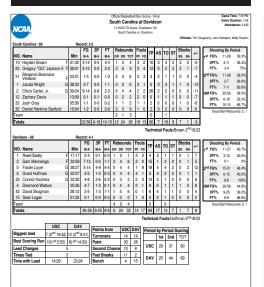
South Carolina committed only eight turnovers.

South Carolina was coming off consecutive losses to Colorado State, Davidson and Furman at the Charleston Classic.

South Carolina will play out of state for the first time this season when the Gamecocks travel to Washington, D.C., to play George Washington on Wednesday.

#### **GAME 4**

<u>a Livestats</u>



#### GAME 5

<u> LIVESTATS</u>

								Box So										uration: 12
				F				uth C									Game Di	aration: 1>
VCAA								Charle		SC.								
<u> </u>						y	12. 04	un us						Officia	ls: Ant	inio Petty, Bro	ks Wells, J	ohn Hampto
urman - 79	Re	cord: 3-	2															
		FG	3P	FT	Re	boun	ds I	ouls	TP	AS	TO	ST	Blo	cks		Shoo	ting By P	eriod
NO. Name	Min	M-A	M-A	M-A	OR	DR T	от	F FD		AS	10	31	BS	ВА	+/-	1st FG%	15-33	45.5%
4 Ben VanderWal F		0-2	0-1	2-2	1			0 1	2	1	0	1	0	1	-5	3PT%	5-14	35.7%
15 Tyrese Hughey F		5-8	2-4	0-0	1			3 0	12	0	0	1	0	0	8	FT%	3-4	75%
20 Jalen Slawson F		6-11	1-4	1-2	2			3 3	14	5	4	1	2	0	18	2 <sup>nd</sup> FG%	15-26	57.7%
1 JP Pegues G		3-7	1-3	2-2	0			2 2	9	1	1	1	1	0	9	3PT%	7-13	53.8%
3 Mike Bothwell G		4-10	2-5	1-1	2			1 2	11	8	3	2	0	0	11	FT%	4-5	80%
5 Marcus Foster	28:51	3-6	2-4	0-0	0			1 0	8	0	0	1	0	1	23	GM FG%		50.8%
13 Garrett Hien	26:07	8-12	3-4	1-2	3			3 1	20	3	4	1	0	1	13		12-27	44.4%
11 Carter Whitt	09:44	0-2	0-1	0-0	0			0 0	0	2	0	0	0	0	9	FT%	7-9	77.8%
22 Joe Anderson	11:57	1-1	1-1	0-0	0			2 0	3	2	0	1	0	0	9	Dea	d Ball Reb	ounds: 2,
Team					1	-	4		0		0							
Totals		30-59	12-27	7-9	10	24 3	34 1	15 9	79	22	12	9	3	3	19			
								Te	hni	al F	ouls	:Slav	vson	2nd	0.00			
outh Carolina - 60	n.																	
		cord: 2-	3												3.29			
obiii da diiia - do	ne	FG		FT	Rel	ooung	is F	ouls					Blo	ks		Shoo	ting By P	eriod
	Min		3P	FT MA		oound DR TI		ouls	TP	AS	то	ST		ks BA	+/-	Shoo 1st FG%	ting By P	eriod 48.0%
	Min	FG	3P M-A			DR T	DT F		<b>TP</b>	AS 1	TO 4	ST 1		BA			12-25	
NO. Name  10 Hayden Brown  23 Grenory "GG", Jackson III F	Min 34:04	FG M-A	3P M-A 1-4	M-A 0-2	OR	DR T	DT F	F FD		-		•	BS	BA 0	+/-	1 <sup>st</sup> FG%	12-25	48.0%
NO. Name  10 Hayden Brown F  23 Gregory "GG" Jackson III F	Min 34:04 34:36	FG M-A 2-5 8-15	3P M-A 1-4 2-5	M-A 0-2 1-2	0R 1	0R T	5 : 6 !	F FD 3 3 0 2	5	1	4 5	1	BS 1	BA 0 0	+/- -17 -13	1 <sup>st</sup> FG% 3PT% FT%	12-25 5-13 2-5	48.0% 38.5% 40%
NO. Name  10 Hayden Brown F 23 Gregory 'GG" Jackson III F 31 Benjamin Bosmans- Verdorik F	Min 34:04 34:36 19:24	FG M-A 2-5 8-15 0-0	3P M-A 1-4 2-5 0-0	0-2 1-2 4-5	0R 1 1	0R T	5 : 6 !	F FD 3 3 0 2	5 19 4	1 1 1	4 5 1	1 1 0	1 1 0	0 0 0	+/- -17 -13 -8	1 <sup>st</sup> FG% 3PT%	12-25 5-13 2-5 10-24	48.0% 38.5%
NO. Name  10 Hayden Brown F 23 Gregory "GG" Jackson II F 31 Benjamin Bosmans- Verdorik 2 Chico Carter, Jr. G	Min 34:04 34:36 19:24 32:28	FG M-A 2-5 8-15 0-0 7-11	3P 8-A 1-4 2-5 0-0 3-4	MA 0-2 1-2 4-5 0-0	0R 1 1 2	0R T	5 : 6 : 4 :	F FD 3 3 0 2 0 3	5 19 4	1 1 1 2	4 5 1 2	1 1 0 0	1 1 0 0	0 0 0 2	+/- -17 -13 -8	1 <sup>st</sup> FG% 3PT% FT% 2 <sup>nd</sup> FG%	12-25 5-13 2-5 10-24	48.0% 38.5% 40% 41.7%
NO. Name  10 Hayden Brown F  23 Gregory "GG" Jackson III F  31 Benjamin Bosmans- Verdorik F  2 Chico Carter, Jr. G  5 Meechie Johnson G	Min 34:04 34:36 19:24 32:28 25:36	FG M-A 2-5 8-15 0-0 7-11 1-7	3P M-A 1-4 2-5 0-0 3-4 1-6	0-2 1-2 4-5 0-0 0-0	0R 1 1 2 0 0	0R T	5 : 6 ! 4 ! 1 : 2 : 1	F FD 3 3 3 0 2 0 3 1 1 1 2 1	5 19 4 17 3	1 1 2 5	4 5 1 2	1 1 0 0 0	1 1 0 0	BA 0 0 0 0 2 0	+/- -17 -13 -8 -9 -20	1 <sup>st</sup> FG% 3PT% FT% 2 <sup>nd</sup> FG% 3PT%	12-25 5-13 2-5 10-24 2-9 7-11	48.0% 38.5% 40% 41.7% 22.2%
NO. Name  10 Hayden Brown  23 Gregory "GG" Jackson II F  31 Benjamin Bosmans- Verdonk  2 Chioo Carter, Jr.  5 Meechie Johnson  1 Jacobi Wright	Min 34:04 34:36 19:24 32:28 25:36 24:44	FG M-A 2-5 8-15 0-0 7-11 1-7 2-4	3P M-A 1-4 2-5 0-0 3-4 1-6 0-1	MA 0-2 1-2 4-5 0-0 0-0 3-4	0R 1 1 2 0 0	0R Tr	DT F	F FD 3 3 3 0 2 0 3 1 1 1 2 1 2 2	5 19 4 17 3 7	1 1 2 5 0	4 5 1 2 2	1 1 0 0 0 0	1 1 0 0 0 0 0 0 0	BA 0 0 0 0 2 0 0 0 0	+/- -17 -13 -8 -9 -20 -12	1 <sup>st</sup> FG% 3PT% FT% 2 <sup>nd</sup> FG% 3PT% FT%	12-25 5-13 2-5 10-24 2-9 7-11 22-49	48.0% 38.5% 40% 41.7% 22.2% 63.6%
NO. Name  10 Hayden Brown F 23 Gregory 'GG' Jackson II F 23 Benjismin Bosmans- Verdork F 2 Chico Carter, Jr. C 5 Meechie Johnson G 1 Jacobi Wright 30 Daniel Hankins-Sanford	Min 34:04 34:36 19:24 32:28 25:36 24:44 14:20	FG M-A 2-5 8-15 0-0 7-11 1-7 2-4 1-5	3P M-A 1-4 2-5 0-0 3-4 1-6 0-1 0-2	MA 0-2 1-2 4-5 0-0 0-0 3-4 0-1	0R 1 1 2 0 0 0 1	0R T	DT F	F FD 3 3 3 0 2 0 3 1 1 1 2 1 2 2 2 0 1	5 19 4 17 3 7	1 1 2 5 0 3	4 5 1 2 2 1 0	1 1 0 0 0 0 0 0	1 1 0 0 0 0	BA 0 0 0 0 2 0 0 0 0 0	+/- -17 -13 -8 -9 -20 -12 -9	1 <sup>81</sup> FG% 3PT% FT% 2 <sup>nd</sup> FG% 3PT% FT% GM FG%	12-25 5-13 2-5 10-24 2-9 7-11 22-49	48.0% 38.5% 40% 41.7% 22.2% 63.6% 44.9%
NO. Name  10 Hayden Brown F 23 Gregory "GG" Jackson III F 31 Benjamin Bosmans- Verdom's 2 Chico Carter, IT. C 5 Meechie Johnson C 1 Jacobi Wright 33 Josh Gray 33 Josh Gray	Min 34:04 34:36 19:24 32:28 25:36 24:44 14:20 09:11	FG M-A 2-5 8-15 0-0 7-11 1-7 2-4 1-5 1-1	3P MA 2-5 0-0 3-4 1-6 0-1 0-2 0-0	MA 0-2 1-2 4-5 0-0 0-0 3-4 0-1 1-2	0R 1 1 2 0 0 0 1	DR T	DT F 5 : 6   1   1   2   2   2   1   1   1   1   1	F FD 3 3 3 0 2 0 3 1 1 1 2 1 2 2 0 1 1 1 1	5 19 4 17 3 7 2	1 1 2 5 0 3 0	4 5 1 2 2 1 0 2	1 1 0 0 0 0 0 0 0	1 1 0 0 0 0 0 1	BA 0 0 0 0 0 0 0 0 0 0 0	+/17 -13 -8 -9 -20 -12 -9 -9	1st FG% 3PT% FT% 2nd FG% 3PT% FT% GM FG% 3PT% FT%	12-25 5-13 2-5 10-24 2-9 7-11 22-49 7-22	48.0% 38.5% 40% 41.7% 22.2% 63.8% 44.9% 31.8% 56.3%
NO. Name  10 Hayden Brown F 23 Gregory "GG" Jackson III F 31 Benjamin Bosmans- Verdonk F 2 Chico Carter, Jr. C 5 Meechie Johnson C 1 Jacobi Wright 30 Daniel Hankins-Sanford 33 Josh Gray 12 Zachary Davis	Min 34:04 34:36 19:24 32:28 25:36 24:44 14:20 09:11 04:13	FG M-A 2-5 8-15 0-0 7-11 1-7 2-4 1-5 1-1 0-1	3P M-A 1-4 2-5 0-0 3-4 1-6 0-1 0-2 0-0 0-0	MA 0-2 1-2 4-5 0-0 0-0 3-4 0-1 1-2 0-0	OR 1 1 1 2 0 0 0 1 0 0 0 0 0 0 0 0 0 0 0 0	DR T	DT F 5 : 6 ! 4 ! 1 : 2 : 2 : 1 : 1 : 1	F FD 3 3 3 0 2 0 3 1 1 1 2 1 2 2 0 1 1 1 1 0	5 19 4 17 3 7 2 3	1 1 1 2 5 0 3 0	4 5 1 2 2 1 0 2	1 1 0 0 0 0 0 0 1	1 1 0 0 0 0 0 1	BA 0 0 0 2 0 0 0 0 1	+/17 -13 -8 -9 -20 -12 -9 -9	1st FG% 3PT% FT% 2nd FG% 3PT% FT% GM FG% 3PT% FT%	12-25 5-13 2-5 10-24 2-9 7-11 22-49 7-22 9-16	48.0% 38.5% 40% 41.7% 22.2% 63.8% 44.9% 31.8% 56.3%
NO. Name 10 Hayden Brown 23 Gregory "GG" Jackson II F 23 Gregory "GG" Jackson II F 23 Gregory "GG" Jackson II F 25 Chico Carter, Jr. 5 Meechie Johnson C 5 Meechie Johnson C 1 Jacobi Wright 30 Daniel Hankins-Sanford 33 Josh Gray Davis 44 Ford Cooper Jr.	Min 34:04 34:36 19:24 32:28 25:36 24:44 14:20 09:11	FG M-A 2-5 8-15 0-0 7-11 1-7 2-4 1-5 1-1	3P M-A 1-4 2-5 0-0 3-4 1-6 0-1 0-2 0-0 0-0	MA 0-2 1-2 4-5 0-0 0-0 3-4 0-1 1-2	OR 1 1 2 0 0 0 1 0 0 0 0 0	DR T	DT F F F F F F F F F F F F F F F F F F F	F FD 3 3 3 0 2 0 3 1 1 1 2 1 2 2 0 1 1 1 1	5 19 4 17 3 7 2 3 0 0	1 1 2 5 0 3 0	4 5 1 2 2 1 0 2 0	1 1 0 0 0 0 0 0 0	1 1 0 0 0 0 0 1	BA 0 0 0 0 0 0 0 0 0 0 0	+/17 -13 -8 -9 -20 -12 -9 -9	1st FG% 3PT% FT% 2nd FG% 3PT% FT% GM FG% 3PT% FT%	12-25 5-13 2-5 10-24 2-9 7-11 22-49 7-22 9-16	48.0% 38.5% 40% 41.7% 22.2% 63.8% 44.9% 31.8% 56.3%
NO. Name 10 Hayden Brown 15 Hayden Brown 16 Hayden Brown 18 Gregory 'GG' Jackson II II 28 Gregory 'GG' Jackson II 38 Benjamin Boamane 1 Verdorik 18 Chisio Carler, Jr. 19 Chisio Carler, Jr. 19 Meeche Johnson 10 Jacobi Wig	Min 34:04 34:36 19:24 32:28 25:36 24:44 14:20 09:11 04:13	FG M-A 2-5 8-15 0-0 7-11 1-7 2-4 1-5 1-1 0-1	3P M-A 1-4 2-5 0-0 3-4 1-6 0-1 0-2 0-0 0-0 0-0	M-A 0-2 1-2 4-5 0-0 3-4 0-1 1-2 0-0 0-0	OR 1 1 2 0 0 0 1 0 0 0 0 0 0 0 0 0 0 0 0 0	0R T	DT F55 : 55 : 55 : 55 : 55 : 55 : 55 : 55	F FD 3 3 3 0 2 0 3 1 1 1 2 1 2 2 0 1 1 1 1 0 0 0	5 19 4 17 3 7 2 3 0 0	1 1 1 2 5 0 3 0 0	4 5 1 2 2 1 0 2	1 1 0 0 0 0 0 0	0 0 0 0 0 1 0 0	BA 0 0 0 0 0 0 0 0 0 1 0 0	+/17 -13 -8 -9 -20 -12 -9 -9 1	1st FG% 3PT% FT% 2nd FG% 3PT% FT% GM FG% 3PT% FT%	12-25 5-13 2-5 10-24 2-9 7-11 22-49 7-22 9-16	48.0% 38.5% 40% 41.7% 22.2% 63.8% 44.9% 31.8% 56.3%
NO. Name 10 Hayden Brown 15 Hayden Brown 16 Hayden Brown 18 Gregory 'GG' Jackson II II 28 Gregory 'GG' Jackson II 38 Benjamin Boamane 1 Verdorik 18 Chisio Carler, Jr. 19 Chisio Carler, Jr. 19 Meeche Johnson 10 Jacobi Wig	Min 34:04 34:36 19:24 32:28 25:36 24:44 14:20 09:11 04:13	FG M-A 2-5 8-15 0-0 7-11 1-7 2-4 1-5 1-1 0-1	3P M-A 1-4 2-5 0-0 3-4 1-6 0-1 0-2 0-0 0-0	M-A 0-2 1-2 4-5 0-0 3-4 0-1 1-2 0-0 0-0	OR 1 1 2 0 0 0 1 0 0 0 0 0 0 0 0 0 0 0 0 0	0R T	DT F55 : 55 : 55 : 55 : 55 : 55 : 55 : 55	F FD 3 3 3 0 2 0 3 1 1 1 2 1 2 2 0 1 1 1 1 0	5 19 4 17 3 7 2 3 0 0	1 1 1 2 5 0 3 0	4 5 1 2 2 1 0 2 0	1 1 0 0 0 0 0 0 1	1 1 0 0 0 0 0 1	BA 0 0 0 2 0 0 0 0 1	+/17 -13 -8 -9 -20 -12 -9 -9	1st FG% 3PT% FT% 2nd FG% 3PT% FT% GM FG% 3PT% FT%	12-25 5-13 2-5 10-24 2-9 7-11 22-49 7-22 9-16	48.0% 38.5% 40% 41.7% 22.2% 63.8% 44.9% 31.8% 56.3%
NO. Name  10 Hayden Brown F 23 Gregory "GG" Jackson III F 31 Benjamin Bosmans- Verdonk F 2 Chico Carter, Jr. C 5 Meechie Johnson C 1 Jacobi Wright 30 Daniel Hankins-Sanford 33 Josh Gray 12 Zachary Davis	Min 34:04 34:36 19:24 32:28 25:36 24:44 14:20 09:11 04:13	FG M-A 2-5 8-15 0-0 7-11 1-7 2-4 1-5 1-1 0-1	3P M-A 1-4 2-5 0-0 3-4 1-6 0-1 0-2 0-0 0-0 0-0	M-A 0-2 1-2 4-5 0-0 3-4 0-1 1-2 0-0 0-0	OR 1 1 2 0 0 0 1 0 0 0 0 0 0 0 0 0 0 0 0 0	0R T	DT F55 : 55 : 55 : 55 : 55 : 55 : 55 : 55	F FD 3 3 3 0 2 0 3 1 1 1 2 1 2 2 0 1 1 1 1 0 0 0	5 19 4 17 3 7 2 3 0 0	1 1 1 2 5 0 3 0 0	4 5 1 2 2 1 0 0 0 0	1 1 0 0 0 0 0 0	85 1 1 0 0 0 0 0 0 1 0 0	BA 0 0 0 0 0 0 0 0 0 1 0 0 0 1 0 0 0 0 0	+/17 -13 -8 -9 -20 -12 -9 -1 1	1st FG% 3PT% FT% 2nd FG% 3PT% FT% GM FG% 3PT% FT%	12-25 5-13 2-5 10-24 2-9 7-11 22-49 7-22 9-16	48.0% 38.5% 40% 41.7% 22.2% 63.8% 44.9% 31.8% 56.3%
NO. Name  10 Hayden Brown  13 Gregory "GG" Jackson II F  23 Gregory "GG" Jackson II F  24 Critico Carter, Jr.  2 Critico Carter, Jr.  2 Critico Carter, Jr.  3 Mecche Johnson  4 Jacob Whigh  30 Daniel Harkins-Sanford  33 Daniel Harkins-Sanford  33 Josh Gray  12 Zachay Davie  44 Ford Cooper Jr.  Feam  Totals	Min 34:04 34:36 19:24 32:28 25:36 24:44 14:20 09:11 04:13 01:24	FG M-A 2-5 8-15 0-0 7-11 1-7 2-4 1-5 1-1 0-1 0-0	3P M-A 1-4 2-5 0-0 3-4 1-6 0-1 0-2 0-0 0-0 0-0	M-A 0-2 1-2 4-5 0-0 3-4 0-1 1-2 0-0 0-0	OR 1 1 2 0 0 0 1 0 0 0 0 0 0 0 0 0 0 0 0 0	0R T	DT F55 : 55 : 55 : 55 : 55 : 55 : 55 : 55	F FD 3 3 3 0 2 0 3 1 1 1 2 1 2 2 0 1 1 1 1 0 0 0	5 19 4 17 3 7 2 3 0 0	1 1 1 2 5 0 3 0 0	4 5 1 2 2 1 0 0 0 0	1 1 0 0 0 0 0 0	85 1 1 0 0 0 0 0 0 1 0 0	BA 0 0 0 0 0 0 0 0 0 1 0 0	+/17 -13 -8 -9 -20 -12 -9 -1 1	1st FG% 3PT% FT% 2nd FG% 3PT% FT% GM FG% 3PT% FT%	12-25 5-13 2-5 10-24 2-9 7-11 22-49 7-22 9-16	48.0% 38.5% 40% 41.7% 22.2% 63.8% 44.9% 31.8% 56.3%
NO. Name 10 Hayden Brown 15 Hayden Brown 15 Heighen Brown 18 Beiginnin Bosmans 18 Beiginnin Bosmans 19 Verdonk 19 College Brown 19 College 10 Hayden 10 Hayden 10 Hayden 10 Hayden 11 Jacobi Wight 10 Daniel Hardine-Sanford 13 Josh Gray 12 Zachay Davis 14 Ford Cooper Jr. Fean  Totals  FUR	Min 34:04 34:36 19:24 32:28 25:36 24:44 14:20 09:11 04:13 01:24	FG M-A 2-5 8-15 0-0 7-11 1-7 2-4 1-5 1-1 0-1 0-0	3P M-A 1-4 2-5 0-0 3-4 1-6 0-1 0-2 0-0 0-0 0-0	0-2 1-2 4-5 0-0 0-0 3-4 0-1 1-2 0-0 0-0 9-16	OR 1 1 2 0 0 0 1 0 0 0 0 0 0 0 0 0 0 0 0 0	0R T 4 : 5 : 2 : 2 : 1 : 1 : 1 : 1 : 0	DT F55 : 55 : 55 : 55 : 55 : 55 : 55 : 55	F FD 3 3 3 3 3 0 2 2 1 1 1 1 1 1 1 1 0 0 1 1 4	5 19 4 17 3 7 2 3 0 0 0 60	1 1 1 2 5 0 3 0 0	4 5 1 2 2 1 0 2 0 0 0	1 1 0 0 0 0 0 0 1 0	8S 1 1 0 0 0 0 0 1 0 0 0 3 Gray	BA 0 0 0 0 2 0 0 0 0 1 0 0 3 2 nd 1	+/17 -13 -8 -9 -20 -12 -9 -1 1	1st FG% 3PT% FT% 2nd FG% 3PT% FT% GM FG% 3PT% FT%	12-25 5-13 2-5 10-24 2-9 7-11 22-49 7-22 9-16	48.0% 38.5% 40% 41.7% 22.2% 63.8% 44.9% 31.8% 56.3%
NO. Name 10 Hayden Brown 10 Hayden Brown 10 Hayden Brown 13 Benjamin Bosmana- Verdook 12 Chiese Carter, Jr. 2 Chiese Carter, Jr. 30 Banel Handrin-Sanford 30 Daniel Handrin-Sanford 30 Janel Handrin-Sanford 33 Janel Handrin-Sanford 12 Zachany Davis 14 Ford Cooper Jr. Feat	Min 34:04 34:36 34:36 19:24 32:28 25:36 24:44 14:20 09:11 04:13 01:24	FG M-A 2-5 8-15 0-0 7-11 1-7 2-4 1-5 1-1 0-0 22-49	3P M-A 1-4 2-5 0-0 3-4 1-6 0-1 0-2 0-0 0-0 0-0 7-22	0-2 1-2 4-5 0-0 0-0 3-4 0-1 1-2 0-0 0-0 9-16	OR 1 1 2 0 0 0 1 0 0 0 0 0 0 0 0 0 0 0 0 0	00 T	DT F 5 :: 56 :: 4 :: 4 :: 22 :: 11 :: 11 :: 10 :	F FD 3 3 3 3 3 0 2 2 1 1 1 1 1 1 1 1 0 0 1 1 4	5 19 4 17 3 7 2 3 0 0 0 60	1 1 1 2 5 0 3 0 0 0	4 5 1 2 2 1 0 0 0 0 17	1 1 0 0 0 0 0 0 1 0	8S 1 1 0 0 0 0 0 1 0 0 0 3 Gray	BA 0 0 0 0 2 0 0 0 1 0 0 3 2 nd 1	+/17 -13 -8 -9 -20 -12 -9 -1 1	1st FG% 3PT% FT% 2nd FG% 3PT% FT% GM FG% 3PT% FT%	12-25 5-13 2-5 10-24 2-9 7-11 22-49 7-22 9-16	48.0% 38.5% 40% 41.7% 22.2% 63.8% 44.9% 31.8% 56.3%
NO. Name 10 Hayden Brown 10 Hayden Brown 11 Hayden Brown 13 Benjamin Bosmana- Verdook 12 Chiese Carter, Jr. 2 Chiese Carter, Jr. 3 Daniel Harbins-Sanford 30 Daniel Harbins-Sanford 30 Janiel Harbins-Sanford 30 Janiel Harbins-Sanford 31 Janiel Harbins-Sanford 12 Zachany Davis 14 Ford Cooper Jr. Feath Totals  FUR Biggest lead 21 (2 <sup>rd</sup> -0.31)	Min 34:04 34:36 19:24 32:28 25:36 24:44 14:20 09:11 04:13 01:24	FG M-A 2-5 8-15 0-0 7-11 1-7 2-4 1-5 1-1 0-0 22-49	3P MA 1-4 2-5 0-0 3-4 1-6 0-1 0-2 0-0 0-0 0-0	0-2 1-2 4-5 0-0 0-0 3-4 0-1 1-2 0-0 0-0 9-16	OR 1 1 2 0 0 0 1 0 0 0 0 0 0 0 0 0 0 0 0 0	0R T 4 : 5 : 2 : 2 : 1 : 1 : 1 : 1 : 0	DT F F F F F F F F F F F F F F F F F F F	F FD 3 3 3 3 3 3 3 3 3 3 3 3 3 3 3 3 3 3	5 19 4 17 3 7 2 3 0 0 0 0 0 Teci	1 1 1 2 5 0 3 0 0 0 0 13 by F 1st	4 5 1 2 2 1 0 0 0 0 17 Perio	1 1 0 0 0 0 0 0 0 1 0	85 1 1 0 0 0 0 0 0 1 0 0 0 0 0 0 0 0 0 0	BA 0 0 0 0 2 0 0 0 1 0 0 3 2 nd 1	+/17 -13 -8 -9 -20 -12 -9 -1 1	1st FG% 3PT% FT% 2nd FG% 3PT% FT% GM FG% 3PT% FT%	12-25 5-13 2-5 10-24 2-9 7-11 22-49 7-22 9-16	48.0% 38.5% 40% 41.7% 22.2% 63.8% 44.9% 31.8% 56.3%
NO. Name 10 Hayden Brown 10 Hayden Brown 10 Hayden Brown 13 Benjamin Bosmana- Verdook 12 Chiese Carter, Jr. 2 Chiese Carter, Jr. 30 Banel Handrin-Sanford 30 Daniel Handrin-Sanford 30 Janel Handrin-Sanford 33 Janel Handrin-Sanford 12 Zachany Davis 14 Ford Cooper Jr. Feat	Min 34:04 34:36 34:36 19:24 32:28 25:36 24:44 14:20 09:11 04:13 01:24	FG N-A 2-5 8-15 0-0 7-11 1-7 2-4 1-5 1-1 0-1 0-0 22-49	3P MA 1-4 2-5 0-0 3-4 1-6 0-1 0-2 0-0 0-0 7-22 1	M-A 0-2 1-2 4-5 0-0 0-0 3-4 0-1 1-2 0-0 0-0 9-16	OR 1 1 2 0 0 0 0 1 0 0 5	00 T 4 : 5 : 2 : 2 : 1 : 1 : 1 : 1 : 0 : 1 : 1 : 1 : 1 : 0 : 1 : 1	DT F F F F F F F F F F F F F F F F F F F	F FD 3 3 3 3 3 3 3 3 3 3 3 3 3 3 3 3 3 3	5 19 4 17 3 7 2 3 0 0 0 60	1 1 1 2 5 0 3 0 0 0 0 13 hnics	4 5 1 2 2 1 0 0 0 0 17	1 1 0 0 0 0 0 0 0 1 0	85 1 1 0 0 0 0 0 0 0 0 0 0 0 0 0 0 0 0 0	BA 0 0 0 0 2 0 0 0 1 0 0 3 2 nd 1	+/17 -13 -8 -9 -20 -12 -9 -1 1	1st FG% 3PT% FT% 2nd FG% 3PT% FT% GM FG% 3PT% FT%	12-25 5-13 2-5 10-24 2-9 7-11 22-49 7-22 9-16	48.0% 38.5% 40% 41.7% 22.2% 63.8% 44.9% 31.8% 56.3%
NO. Name 10 Haydre Brown 10 Haydre Brown 11 Haydre Brown 12 Gregory 'GG' Jackson II it Verbonk 2 Choc Clarker, Jr. 2 Choc Clarker, Jr. 2 Choc Clarker, Jr. 3 Josh Clarker 3 Josh Clarker 3 Josh Clarker 3 Josh Clarker 4 Ford Cooper Jr. Full Bildgest lead 2 (25°0'31) Best Scoring Rim. 15(16°6'38)	Min 34:04 34:36 34:36 19:24 32:28 25:36 24:44 14:20 09:11 04:13 01:24	FG M-A 2-5 8-15 0-0 7-11 1-7 2-4 1-5 1-1 0-0 0-22-49	3P MA 1-4 2-5 0-0 3-4 1-6 0-1 0-2 0-0 0-0 7-22 1	M-A 0-2 1-2 4-5 0-0 0-0 3-4 0-1 1-2 0-0 0-0 9-16 from	OR 1 1 2 0 0 0 0 1 0 0 5	5 2 2 2 1 1 2 1 1 1 1 1 1 1 1 1 1 1 1 1	DT F 55 : 66   14   14   14   15   15   15   15   15	F FD 3 3 3 3 3 0 2 2 3 3 3 1 1 1 1 2 2 1 2 2 2 2 2 1 1 1 1	5 19 4 17 3 7 2 3 0 0 0 0 0 Teci	1 1 1 2 5 0 3 0 0 0 0 13 by F 1st	4 5 1 2 2 1 0 0 0 0 17 Perio	1 1 0 0 0 0 0 0 1 0 0 0 0 0 0 0 0 0 0 0	85 1 1 0 0 0 0 0 0 1 0 0 0 0 0 0 0 0 0 0	BA 0 0 0 0 2 0 0 0 1 0 0 3 2 nd 1	+/17 -13 -8 -9 -20 -12 -9 -1 1	1st FG% 3PT% FT% 2nd FG% 3PT% FT% GM FG% 3PT% FT%	12-25 5-13 2-5 10-24 2-9 7-11 22-49 7-22 9-16	48.0% 38.5% 40% 41.7% 22.2% 63.8% 44.9% 31.8% 56.3%

#### GAME 6

Ţ	7					US			ate	at S	ou	th C	aro	lina							Durat endan
1	ש						11/2					efal					~		ony Greene.	40 Lieuw	
USC	Upstate - 53		R	ecord: 2	14												Oili	uas. I	uly Geale,	riii ruwa	iu, ruus
				FG	3P	FT		bour		For		TP	AS	то	ST		ocks	+/-		ting By	
	. Name		Min	M-A	M-A	M-A	OR	DR 1		PF						BS			1st FG%		5 52
0	Khydarius Sm		15:30	2-3	0-0	0-0	1	1	2	0	2	4	0	1	0	2	1	-10	3PT FT%		33
1			28:42	3-7	1-3	0-1		2	2	3	1	7	0	2	0	0	- 1	-11	and FG%		
	Jordan Gainey		24:08		1-2	0-0		0	0	3	0	13	1	2	1	0	0	-13	2 SPT		4
	Trae Broadna		32:07	3-10	0-3	1-4		5	9	2	3	7	3	6	0	0	0	-19	SP1		
	Floyd Rideau .	Jr. G	36:34	2-7	0-2	0-0		1	3	1	2	4	3	1	2	0	2	-11	GMFG%		2 46
	Justin Bailey		25:00	1-3	0-1	2-3		1	1	1	1	4	0	0	0	0	0	-8	3PT		
	Jordyn Surratt		07:33	0-0	0-0	0-0		0	1	2	2	0	0	1	0	0	0	2	FT%		33
	Ahmir Langlais		24:30	7-9	0-0	0-1		5	7	1	4	14	0	0	0	0	0	-5		Rall Re	
22	Thomas Sheic	da	05:56	0-1	0-1	0-0	0	1	1	0	0	0	1	0	0	0	0	0	Deal	Dali No	DOUING
Tear							0	2	2			0		0							
Tota	als			24-52	2-12	3-9	10	18	28	13	15	53	8	13	3	2	4	-15			
													T	echn	iical	Fo	uls: N	IONE			
Souti	h Carolina - 68		R	FG :	-3 3P	FT		bou		le.	- 1				_	l n	l L -	_			
	Name		Min	M-A	M-A	M-A		DOU DR			uls	TF	AS	то	ST	B	locks	+/-	1st FG9	ting By	
			MIN 30:20	6-9	0-1	3-3	3	6	9	5	2	15	2	1	2	(			3PT		
	Havden Brown	1 F																12			
																		1.0	ETW	67	0.5
	Gregory "GG"	Jackson II F	33:04	8-14	3-6	3-4	1	5	6	2	3	22		3	0	2		18	FT%		
	Benjamin Bos	Jackson II F															0	18	2 <sup>nd</sup> FG%	18-3	1 58
23 31	Benjamin Bos Verdonk	Jackson II F mans- F	33:04	8-14	3-6	3-4	1	5	6	2	3	22	4	3	0	2	1			18-3	1 58
23 31 1	Benjamin Bos Verdonk Jacobi Wright	Jackson II F mans- F G	33:04 29:52 37:47	8-14 4-7 5-12	3-6 0-0 0-3	3-4 0-0 0-1	1 3 0	5 4 2	6 7 2	2 2	3	8 10	4 2	3 2 0	0 2 1	1	1 1	22 17	2 <sup>nd</sup> FG% 3PT FT%	18-3 6 2-8 2-4	1 58
23 31 1 12	Benjamin Bos Verdonk Jacobi Wright Zachary Davis	Jackson II F mans- F G	33:04 29:52 37:47 24:32	8-14 4-7 5-12 3-8	3-6 0-0 0-3 1-5	3-4 0-0 0-1 0-0	1 3 0 2	5 4 2 2	6 7 2 4	2 2 1	2 2 1	8 10 7	1 4 2 1	3 2 0 0	0 2 1 0	1	1 1 0 0	22 17 7	2 <sup>nd</sup> FG% 3PT	18-3 6 2-8 2-4 28-5	1 58
23 31 1 12 33	Benjamin Bosi Verdonk Jacobi Wright Zachary Davis Josh Gray	Jackson II F mans- F G	33:04 29:52 37:47 24:32 08:36	8-14 4-7 5-12 3-8 1-2	3-6 0-0 0-3 1-5 0-0	3-4 0-0 0-1 0-0 0-1	1 3 0 2	5 4 2 2 1	6 7 2 4 2	2 2 1 1	3 2 2 1	8 10 7 2	1 4 2 1 0	3 2 0 0	0 2 1 0	1 0	1 1 0 0 0 0	22 17 7 -6	2 <sup>nd</sup> FG% 3PT' FT% GMFG%	18-3 6 2-8 2-4 28-5 6 4-18	1 58 25 3 47 1 22
23 31 1 12 33 44	Benjamin Bosi Verdonk Jacobi Wright Zachary Davis Josh Gray Ford Cooper J	Jackson II F mans- F G G	33:04 29:52 37:47 24:32 08:36 28:20	8-14 4-7 5-12 3-8 1-2 1-5	3-6 0-0 0-3 1-5 0-0 0-3	3-4 0-0 0-1 0-0 0-1 2-2	1 3 0 2 1	5 4 2 2 1	6 7 2 4 2	2 2 1 1 1	2 1 1 1	8 10 7 2 4	1 4 2 1 0 0	3 2 0 0 0	0 2 1 0 0	1 0	1 0 1 0 0 0	22 17 7 -6 4	2 <sup>nd</sup> FG <sup>5</sup> / <sub>3</sub> PT <sup>6</sup> FT <sup>5</sup> / <sub>6</sub> GM FG <sup>5</sup> / <sub>3</sub> PT <sup>6</sup> / <sub>7</sub> FT <sup>5</sup> / <sub>6</sub>	18-3 6 2-8 2-4 28-5 6 4-18	25 9 47 1 22 72
23 31 1 12 33 44	Benjamin Bos Verdonk Jacobi Wright Zachary Davis Josh Gray Ford Cooper J Daniel Hankins	Jackson II F mans- F G G Ir. s-Sanford	33:04 29:52 37:47 24:32 08:36 28:20 05:00	8-14 4-7 5-12 3-8 1-2 1-5 0-2	3-6 0-0 0-3 1-5 0-0 0-3 0-0	3-4 0-0 0-1 0-0 0-1 2-2 0-0	1 3 0 2 1 1 2	5 4 2 2 1 1 0	6 7 2 4 2 2 2	2 2 1 1 1 0	3 2 1 1 1	8 10 7 2 4 0	1 4 2 1 0 0	3 2 0 0 0 0	0 2 1 0 0 0	1 0 0	1 0 1 0 0 0 0 0	22 17 7 -6 4 0	2 <sup>nd</sup> FG <sup>5</sup> / <sub>3</sub> PT <sup>6</sup> FT <sup>5</sup> / <sub>6</sub> GM FG <sup>5</sup> / <sub>3</sub> PT <sup>6</sup> / <sub>7</sub> FT <sup>5</sup> / <sub>6</sub>	18-3 6 2-8 2-4 28-5 6 4-18 8-11	1 58 25 3 47 4 22 72
23 31 1 12 33 44 30 4	Benjamin Bos Verdonk Jacobi Wright Zachary Davis Josh Gray Ford Cooper J Daniel Hankins Tre-Vaughn M	Jackson II F mans- F G G Ir. s-Sanford	33:04 29:52 37:47 24:32 08:36 28:20 05:00 00:41	8-14 4-7 5-12 3-8 1-2 1-5 0-2 0-0	3-6 0-0 0-3 1-5 0-0 0-3 0-0 0-0	3-4 0-0 0-1 0-0 0-1 2-2 0-0 0-0	1 3 0 2 1 1 2 0	5 4 2 2 1 1 0 0	6 7 2 4 2 2 2 0	2 2 1 1 1 0 1	3 2 2 1 1 1 0	8 10 7 2 4 0	1 4 2 1 0 0 0	3 2 0 0 0 1	0 2 1 0 0 0 0	1 0 0 0 0	1 0 1 0 0 0 0 0 0 0	22 17 7 -6 4 0	2 <sup>nd</sup> FG <sup>5</sup> / <sub>3</sub> PT <sup>6</sup> FT <sup>5</sup> / <sub>6</sub> GM FG <sup>5</sup> / <sub>3</sub> PT <sup>6</sup> / <sub>7</sub> FT <sup>5</sup> / <sub>6</sub>	18-3 6 2-8 2-4 28-5 6 4-18 8-11	1 58 25 3 47 4 22 72
23 31 1 12 33 44 30 4 14	Benjamin Bos Verdonk Jacobi Wright Zachary Davis Josh Gray Ford Cooper J Daniel Hankins Tre-Vaughn M Eli Sparkman	Jackson II F mans- F G G Ir. s-Sanford	33:04 29:52 37:47 24:32 08:36 28:20 05:00	8-14 4-7 5-12 3-8 1-2 1-5 0-2	3-6 0-0 0-3 1-5 0-0 0-3 0-0	3-4 0-0 0-1 0-0 0-1 2-2 0-0	1 3 0 2 1 1 2 0 0	5 4 2 2 1 1 0 0	6 7 2 4 2 2 2 0 0	2 2 1 1 1 0	3 2 1 1 1	22 8 10 7 2 4 0 0	1 4 2 1 0 0	3 2 0 0 0 0	0 2 1 0 0 0	1 0 0	1 0 1 0 0 0 0 0 0 0	22 17 7 -6 4 0	2 <sup>nd</sup> FG <sup>5</sup> / <sub>3</sub> PT <sup>6</sup> FT <sup>5</sup> / <sub>6</sub> GM FG <sup>5</sup> / <sub>3</sub> PT <sup>6</sup> / <sub>7</sub> FT <sup>5</sup> / <sub>6</sub>	18-3 6 2-8 2-4 28-5 6 4-18 8-11	1 58 25 3 47 4 22 72
23 31 1 12 33 44 30 4 14 Tear	Benjamin Bos Verdonk Jacobi Wright Zachary Davis Josh Gray Ford Cooper J Daniel Hankins Tre-Vaughn M Eli Sparkman	Jackson II F mans- F G G Ir. s-Sanford	33:04 29:52 37:47 24:32 08:36 28:20 05:00 00:41	8-14 4-7 5-12 3-8 1-2 1-5 0-2 0-0	3-6 0-0 0-3 1-5 0-0 0-3 0-0 0-0	3-4 0-0 0-1 0-0 0-1 2-2 0-0 0-0	1 3 0 2 1 1 2 0 0	5 4 2 2 1 1 0 0 0	6 7 2 4 2 2 2 0	2 2 1 1 1 0 1 0	3 2 2 1 1 1 0	22 8 10 7 2 4 0 0 0	1 4 2 1 0 0 0 0	3 2 0 0 0 1 0 0	0 2 1 0 0 0 0	1 0 0 0 0	1 0 1 0 0 0 0 0 0 0 0 0 0 0 0 0 0 0 0 0	22 17 7 -6 4 0	2 <sup>nd</sup> FG <sup>5</sup> / <sub>3</sub> PT <sup>6</sup> FT <sup>5</sup> / <sub>6</sub> GM FG <sup>5</sup> / <sub>3</sub> PT <sup>6</sup> / <sub>7</sub> FT <sup>5</sup> / <sub>6</sub>	18-3 6 2-8 2-4 28-5 6 4-18 8-11	1 58 25 25 3 47 7 77
23 31 1 12 33 44 30 4 14	Benjamin Bos Verdonk Jacobi Wright Zachary Davis Josh Gray Ford Cooper J Daniel Hankins Tre-Vaughn M Eli Sparkman	Jackson II F mans- F G G Ir. s-Sanford	33:04 29:52 37:47 24:32 08:36 28:20 05:00 00:41	8-14 4-7 5-12 3-8 1-2 1-5 0-2 0-0 0-0	3-6 0-0 0-3 1-5 0-0 0-3 0-0 0-0	3-4 0-0 0-1 0-0 0-1 2-2 0-0 0-0	1 3 0 2 1 1 2 0 0	5 4 2 2 1 1 0 0 0	6 7 2 4 2 2 2 2 0 0	2 2 1 1 1 0 1 0	3 2 2 1 1 1 1 0 0	22 8 10 7 2 4 0 0 0	1 4 2 1 0 0 0 0	3 2 0 0 0 0 1 0 0 1 8	0 2 1 0 0 0 0 0	11 00 00 00 00 00 00 00 00 00 00 00 00 0	0 1 0 0 0 0 0 0 0 0 0 0 0 0 0 0 0 0 0 0	22 17 7 -6 4 0 -1 2	2 <sup>nd</sup> FG <sup>5</sup> / <sub>3</sub> PT <sup>6</sup> FT <sup>5</sup> / <sub>6</sub> GM FG <sup>5</sup> / <sub>3</sub> PT <sup>6</sup> / <sub>7</sub> FT <sup>5</sup> / <sub>6</sub>	18-3 6 2-8 2-4 28-5 6 4-18 8-11	1 58 25 25 3 47 7 77
23 31 1 12 33 44 30 4 14 Tear	Benjamin Bos Verdonk Jacobi Wright Zachary Davis Josh Gray Ford Cooper J Daniel Hankins Tre-Vaughn M Eli Sparkman	Jackson II F mans- F G G Ir. s-Sanford	33:04 29:52 37:47 24:32 08:36 28:20 05:00 00:41 01:48	8-14 4-7 5-12 3-8 1-2 1-5 0-2 0-0 0-0	3-6 0-0 0-3 1-5 0-0 0-3 0-0 0-0	3-4 0-0 0-1 0-0 0-1 2-2 0-0 0-0 0-0	1 3 0 2 1 1 1 2 0 0	5 4 2 2 1 1 0 0 0 0	6 7 2 4 2 2 2 2 0 0	2 2 2 1 1 1 0 1 0	3 2 2 1 1 1 1 0 0	222 8 10 7 2 4 0 0 0 0 0	1 4 2 1 0 0 0 0 0	3 2 0 0 0 0 1 0 0 1 8	0 2 1 0 0 0 0 0 0	2 1 0 0 0 0 0 0	1 0 1 0 0 0 0 0 0 0 0 0 0 0 0 0 0 0 0 0	22 17 7 -6 4 0 -1 2	2 <sup>nd</sup> FG <sup>9</sup> ) 3PT <sup>9</sup> FT <sup>9</sup> GM FG <sup>9</sup> 3PT FT <sup>9</sup> Dead	18-3 6 2-8 2-4 28-5 6 4-18 8-11	1 58 25 25 3 47 7 77
23 31 1 12 33 44 30 4 14 Tear	Benjamin Bos Verdork Jacobi Wright Zachary Davis Josh Gray Ford Cooper J Daniel Hankins Tre-Vaughn M Eli Sparkman m	Jackson II F mans- F G G Ir. s-Sanford inott	33:04 29:52 37:47 24:32 08:36 28:20 05:00 00:41 01:48	8-14 4-7 5-12 3-8 1-2 1-5 0-2 0-0 0-0 28-59	3-6 0-0 0-3 1-5 0-0 0-3 0-0 0-0 0-0	3-4 0-0 0-1 0-0 0-1 2-2 0-0 0-0 0-0 8-11	1 3 0 2 1 1 2 0 0 0 0 1 13	5 4 2 2 1 1 0 0 0 0 21	6 7 2 4 2 2 2 2 0 0	2 2 2 1 1 1 0 1 0	3 2 2 1 1 1 1 0 0	22 8 10 7 2 4 0 0 0 0 0	1 4 2 1 0 0 0 0 0	3 2 0 0 0 0 1 0 0 1 8	0 2 1 0 0 0 0 0 0	2 1 0 0 0 0 0 0	1 0 1 0 0 0 0 0 0 0 0 0 0 0	22 17 7 -6 4 0 -1 2	2 <sup>nd</sup> FG <sup>9</sup> ) 3PT <sup>9</sup> FT <sup>9</sup> GM FG <sup>9</sup> 3PT FT <sup>9</sup> Dead	18-3 6 2-8 2-4 28-5 6 4-18 8-11	1 58 25 25 3 47 7 77
23 31 1 12 33 44 30 4 14 Tear Tota	Benjamin Bos Verdork Jacobi Wright Zachary Davis Josh Gray Ford Cooper J Daniel Hankins Tre-Vaughn M Eli Sparkman m als	Jackson II F mans- F G G Ir. s-Sanford Inott  UPS 5 (2 <sup>nd</sup> 19:48	33:04 29:52 37:47 24:32 08:36 28:20 05:00 00:41 01:48	8-14 4-7 5-12 3-8 1-2 1-5 0-2 0-0 0-0 28-59 USC	3-6 0-0 0-3 1-5 0-0 0-3 0-0 0-0 0-0	3-4 0-0 0-1 0-0 0-1 2-2 0-0 0-0 0-0 Turr	1 3 0 2 1 1 2 0 0 0 1 13 tts fr	5 4 2 2 1 1 0 0 0 0 21	6 7 2 4 2 2 2 2 0 0	2 2 2 1 1 1 0 1 0 1 0	3 2 2 1 1 1 1 0 0	22 8 10 7 2 4 0 0 0 0 68	1 4 2 1 0 0 0 0 0	3 2 0 0 0 0 1 0 0 1 8	0 2 1 0 0 0 0 0 0	2 1 0 0 0 0 0 0	1 0 1 0 0 0 0 0 0 0 0 0 0 0 0 0 0 0 0 0	22 17 7 -6 4 0 -1 2	2 <sup>nd</sup> FG <sup>9</sup> 3PT <sup>1</sup> FT <sup>9</sup> GM FG <sup>9</sup> 3PT <sup>1</sup> FT <sup>9</sup> Desc	18-3 6 2-8 2-4 28-5 6 4-18 8-11	1 58 25 25 3 47 4 27
23 31 1 12 33 44 30 4 14 Tear Tota Bigg	Benjamin Bos Verdorik Jacobi Wright Zachary Davis Josh Gray Ford Cooper J Daniel Hankins Tre-Vaughn M Eli Sparkman m als	Jackson II F mans- F G G Ir. s-Sanford Inott  UPS 5 (2 <sup>nd</sup> 19:48	33:04 29:52 37:47 24:32 08:36 28:20 05:00 00:41 01:48	8-14 4-7 5-12 3-8 1-2 1-5 0-2 0-0 0-0 28-59 USC	3-6 0-0 0-3 1-5 0-0 0-3 0-0 0-0 0-0	3-4 0-0 0-1 0-0 0-1 2-2 0-0 0-0 0-0 8-11 Poin	1 3 0 2 1 1 2 0 0 0 0 1 13 tts fr	5 4 2 2 1 1 0 0 0 0 21	6 7 2 4 2 2 2 0 0 0 34	2 2 2 1 1 1 1 0 1 0 1 0 1 0	3 2 2 1 1 1 1 0 0	22 8 10 7 2 4 0 0 0 0 0 68	1 4 2 1 0 0 0 0 0 T	3 2 0 0 0 0 1 0 0 1 8 echr	0 2 1 0 0 0 0 0 0 0 0 5 iical	2 1 0 0 0 0 0 0 0 0 0 0 0 0 0 0 0 0 0 0	0 1 1 1 0 0 0 0 0 0 0 0 0 0 0 0 0 0 0 0	22 17 7 -6 4 0 -1 2 15 IONE	2nd FG9; 3PT* FT% GM FG9; 3PT* Dead	18-3 6 2-8 2-4 28-5 6 4-18 8-11	1 58 25 25 3 47 4 27
23 31 1 12 33 44 30 4 14 Tear Tota Bigg Bess	Benjamin Bos Verdork Jacobi Wright Zachary Davis Josh Gray Ford Cooper J Daniel Hankins Tre-Vaughn M Eli Sparkman m als gest lead t Scoring Run d Changes	Jackson II F mans- F G G Ir. s-Sanford Inott  UPS 5 (2 <sup>nd</sup> 19:48	33:04 29:52 37:47 24:32 08:36 28:20 05:00 00:41 01:48	8-14 4-7 5-12 3-8 1-2 1-5 0-2 0-0 0-0 28-59 USC	3-6 0-0 0-3 1-5 0-0 0-3 0-0 0-0 0-0	3-4 0-0 0-1 0-0 0-1 2-2 0-0 0-0 0-0 Turr Pain Seco	1 3 0 2 1 1 1 2 0 0 0 1 13 tts frove	5 4 2 2 1 1 0 0 0 0 21	6 7 2 4 2 2 2 0 0 0 34	2 2 2 1 1 1 1 0 1 0 1 0 1 0 1 0 1 1 0 1	3 2 2 1 1 1 1 0 0	22 8 10 7 2 4 0 0 0 0 0 68 13 40 10	1 4 2 1 0 0 0 0 0 T	3 2 0 0 0 0 1 0 0 1 8	0 2 1 0 0 0 0 0 0	2 1 0 0 0 0 0 0 0 0 0 0 0 0 0 0 0 0 0 0	1 0 1 1 0 0 0 0 0 0 0 0 0 0 0 0 0 0 0 0	22 17 7 -6 4 0 -1 2	2nd FG9; 3PT* FT% GM FG9; 3PT* Dead	18-3 6 2-8 2-4 28-5 6 4-18 8-11	1 58 25 25 3 47 4 27
23 31 1 12 33 44 30 4 14 Tear Tota Bigg Best	Benjamin Bos Verdorik Jacobi Wright Zachary Davis Josh Gray Ford Cooper J Daniel Hankins Tre-Vaughn M Eli Sparkman m als	Jackson II F mans- F G G Ir. s-Sanford Inott  UPS 5 (2 <sup>nd</sup> 19:48	33:04 29:52 37:47 24:32 08:36 05:00 00:41 01:48 5) 17 (2 12 3	8-14 4-7 5-12 3-8 1-2 1-5 0-2 0-0 0-0 28-59 USC	3-6 0-0 0-3 1-5 0-0 0-3 0-0 0-0 0-0	3-4 0-0 0-1 0-0 0-1 2-2 0-0 0-0 0-0 8-11 Poin	1 3 0 2 1 1 1 2 0 0 0 0 1 13 tts from to ve t ond ( Bre:	5 4 2 2 1 1 0 0 0 0 21	6 7 2 4 2 2 2 0 0 0 34	2 2 2 1 1 1 1 0 1 0 1 0 1 0	3 2 2 1 1 1 1 0 0	22 8 10 7 2 4 0 0 0 0 0 68	1 4 2 1 0 0 0 0 0 T	3 2 0 0 0 0 1 0 0 1 8 echr	0 2 1 0 0 0 0 0 0 0 5 iical d by	2 1 0 0 0 0 0 0 0 0 0 0 0 0 0 0 0 0 0 0	0 1 1 1 0 0 0 0 0 0 0 0 0 0 0 0 0 0 0 0	22 17 7 -6 4 0 -1 2 15 IONE	2nd FG9 3PT* FT96 GM FG9 3PT* FT96 Desc	18-3 6 2-8 2-4 28-5 6 4-18 8-11	1 58 25 3 47 4 22 72

GAMECOCK



55



#### **GAME 7**

Washington, D.C. Charles E. Smith Center Nov. 30, 2022 ecocks shot just 32.3 percent co

Gamecocks shot just 32.3 percent compared to 50.8 percent for the Colonials

**WASHINGTON (AP)** — James Bishop IV scored 15 of his 24 points in the first half when George Washington took a 20-point lead and didn't look back, beating South Carolina 79-55 on Wednesday night.

Bishop was 8-of-19 shooting, made 5 of 8 3-point attempts, and had eight assists for the Colonials (5-2), who shot 51%. Brendan Adams added four more 3-pointers and finished with 18 points while Ricky Lindo Jr. had 15.

Chico Carter Jr., who missed the Gamecocks' previous game, scored 13 points with three 3-pointers. Freshman Gregory "GG" Jackson II, who came in averaging over 17 points per game, finished with 11 on 4-of-17 shooting and had just two points in the first half when South Carolina (3-4) fell behind 40-20. The Gamecocks shot just 32%.

George Washington never trailed in the game and led by as many 35 in the second half.

The Colonials took their first win over a Power 5 team since beating Florida in the 2016 NIT quarterfinals.







#### **GAME 8**

Washington, D.C. Capital One Arena Dec. 3, 2022

Gamecocks trailed by 11 at halftime and shot over 70 percent from 2-point range the final 25 minutes

**WASHINGTON (AP)** — Meechie Johnson hit a long 3-pointer with 25.9 seconds to go and Georgetown missed two 3s in the closing seconds and South Carolina rallied to defeat the Hoyas 74-71 in overtime on Saturday.

After Jay Heath made two free throws for Georgetown to tie the game at 71 with 52.7 seconds left, South Carolina put up a 3 from the left corner but Benjamin Bosmans-Verdonk snagged the rebound and found Johnson on the right wing.

South Carolina (4-4) rallied from an 11-point second-half deficit behind Gregory "GG" Jackson II, who scored all 22 of his points after halftime. Johnson had 17 points, eight assists and seven rebounds. Hayden Brown added 16 points and matched Jackson's eight rebounds.

Heath had 23 points to lead the Hoyas (4-5), who have been outscored by 67 points in the second half of their five losses. Primo Spears added 18 points and Brandon Murray 13.

It was a wild finish at regulation. After South Carolina missed the front end of a one-and-one with 24 seconds left, Spears had a mean cross-over outside the left elbow that led to a pull-up jumper at the foul line to give Georgetown a 65-64 lead at 5.6 seconds

South Carolina threw the ball away on a long pass. However, after lengthy review, it was determined that Heath pulled Brown's jersey, keeping him from reaching the throw. A flagrant-two foul call led to free throws for Brown at 3.8 seconds and he made 1 of 2 to tie it.

On the ensuing possession, Jackson missed a 10-foot turn-around jumper as time expired.

South Carolina shot 32% and had 10 turnovers to trail 37-26 at the half. Jackson came to life with two quick buckets and at one point scored 11-straight before Johnson hit a 3-pointer to make it a one-point game with 5:25 to play.

After a Georgetown turnover, Jackson fed Brown for a layup to put the Gamecocks up 62-61, their first lead since 10-7. Another turnover led to a Jacobi Wright basket for a 64-61 lead. But Murray scored with 1:02 to play and the then Spears gave the Hovas the lead.

Georgetown is home against Siena on Wednesday, South Carolina has a week off before hosting Presbyterian on Dec. 11.





#### GAME 9

Columbia, S.C. Colonial Life Arena Dec. 11, 2022

Trio of Jackson (18), Johnson (16) and Brown (14) combine for 48 of the team's 68 points

COLUMBIA, S.C. (AP) — Freshman Gregory "GG" Jackson II scored 18 points, Meechie Johnson added 16 and South Carolina used a 14-0 run midway through the second half to pull away for a 68-57 win over Presbyterian on Sunday night.

Jackson has scored in double figures in each game as a member of the Gamecocks and went into the game leading the team in scoring (17.0 per game) and rebounding (7.5).

Jackson threw down a dunk with about 12 minutes remaining to spark the big run — including seven points by Hayden Brown — over the next 6 minutes that gave South Carolina a 55-44 lead. Marquis Barnett hit a 3-pointer that trimmed Presbyterian's deficit to 63-55 with 2:41 left, but the Blue Hose got no closer.

Brown, a graduate transfer who scored 1,402 career points for The Citadel over five seasons, finished with 14 points — 11 in the second half — for South Carolina (5-4).

Winston Hill made 8 of 10 from the field and led Presbyterian (2-9) with 18 points and five assists. Terrell Ard Jr. added 13 points on 6-of-13 shooting.

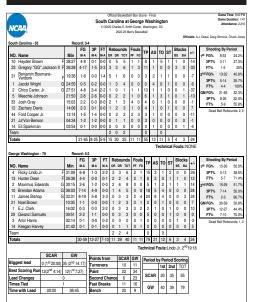
South Carolina committed a season-low six turnovers.

Benjamin Bosmans-Verdonk made back-to-back baskets before he blocked a shot by Ard that led to a fast-break dunk by Jackson to give South Carolina a 6-0 lead less than 90 seconds into the game.

Jackson and Johnson scored five points apiece — and each hit a 3-pointer — in a 10-3 spurt that made it 16-5 with 14 minutes left in the first half. Jackson made another 3 to give the Gamecocks a 13-point lead with 5 minutes before halftime but Presbyterian scored 11 straight points before a Jackson layup made it 37-33 at the break.

Owen McCormack hit a 3 and Trevon Reddish-Rhone followed with four consecutive points to open the second half — while South Carolina missed its first six shots — to give the Blue Hose their first lead of the game at 40-37 with 17 minutes to play.

#### GAME 7



#### **GAME 8**

<u>a Livestats</u>

						C	fficia	l Bask	efball	Вак	Score	2 - FI	nal	-	_	_					ne: 12:00 PM
						Sou	ıth	Caro	lina	at C	Geor	raei	towr	1							aration: 2:21 dance: 5:391
M	244							2 Capit												Attend	sance: 5,391
4								2022-2	3 Mer	's Ba	ketta	a.									
			_													Off	ficials:	Mike I	Roberts, John G	iaffney, Lar	mar Simpson
Sout	h Carolina - 74		He	cord: 4						_						-					
	Name		Min	FG M-A	3P M-A	FT M-A		bour		Fou		TP	AS	то	ST	Blo	cks RA	+/-		ng By Po	
			Min 36:23	6-10	3-5	1-2	2	6	8	5						0			1 <sup>st</sup> FG%	8-25	32.0%
10	Hayden Brow								-			16	1	1	0		1	18	3PT%	5-15 5-6	83.3%
	Gregory "GG"			9-19	2-5	2-3	3	5	8	2	3	22	2	3	1	0	0	4			00.0.0
31	Benjamin Bos Verdonk	mans-	19:20	2-4	0-0	0-1	5	1	6	4	1	4	2	2	0	0	0	-4	2 <sup>nd</sup> FG% 3PT%	16-31 4-13	51.6%
2	Chico Carter,	Jr.	32:36	3-10	1-8	0-0	1	2	3	1	2	7	3	3	0	0	0	0	FT%	3-7	42.9%
5	Meechie John	ison i	40:36	5-13	4-10	3-5	2	5	7	1		17	8	3	1	0	1	7	OTFG%	46	66.7%
33	Josh Gray		06:14	1-1	0-0	0-0	1	0	1	1		2	1	1	0	0	0	-8	3PT%	1.3	33.3%
1	Jacobi Wright		31:25	2-3	0-1	2-2	0	3	3	4	1	6	1	1	0	0	0	1	FT%	0-0	0%
12	Zachary Davi	S	03:45	0-1	0-1	0-0	0	0	0	0	0	0	0	0	0	0	0	-6	GM FG%	28-62	45.2%
44	Ford Cooper	lr.	16:05	0-1	0-1	0-0	0	1	1	1	0	0	0	0	1	0	0	3	3PT%	10-31	32.3%
Tear	n						1	1	2			0		2					FT%	8-13	61.5%
Tota	ıls			28-62	10-31	8-13	15	24	39	19	14	74	18	16	3	0	2	3	Dead	Rall Rebo	nunds: 3.1
													Te	chn	ical	Foul	ls::N	ONE			
Geor	getown - 71		Re	cord: 4	-5																
				FG	3P	FT	Re	bour	ıds	Fou	ıls .	TP	AS	то	~=	Blo	icks		Shooti	ng By Pe	eriod
NO	Name		Min	M-A		M-A									SI	RS.		+/-			45.2%
	. Name		MID	M-A	M-A	M-A	OR	DR '	TOT	PF	FD					83	BA		1st FG%	14-31	45.2%
11	Akok Akok		Min 40:40	3-5	M-A 0-1	0-1	OR 3	DR 1	7	PF 2	PD 2	6	2	3	2	1	DA 0	-9	1 <sup>34</sup> FG% 3PT%	14-31	12.5%
11							•				2	6	2	3	2	1		-9 3			
11	Akok Akok	)	F 40:40	3-5	0-1	0-1	3	4	7	2	2		0		2	1 0 1	0	3	3PT%	1-8	12.5%
11 34	Akok Akok Qudus Wahab	ay i	40:40 24:37	3-5 2-6	0-1 0-0	0-1 1-3	3	4	7	2	2 3 6	5	0	1	2	1	0	3	3PT% FT%	1-8 8-12	12.5% 66.7%
11 34 0	Akok Akok Qudus Wahat Brandon Murr	ay .	40:40 24:37 41:48	3-5 2-6 5-14	0-1 0-0 0-5	0-1 1-3 3-5	3 1	4 6 0	7 9 1	2 2 1	2 3 6 2 3	5 13 18 23	0 5 3 0	1	2	1 0 1 0 0	0 0 0 0 0	3 .7 .3 .3	3PT% FT% 2 <sup>nd</sup> FG%	1-8 8-12 12-26	12.5% 66.7% 46.2%
11 34 0 1 5	Akok Akok Qudus Wahat Brandon Murr Primo Spears Jay Heath Bryson Mozoi	ay i	F 40:40 24:37 3 41:48 41:07 3 42:30 08:27	3-5 2-6 5-14 8-18 7-14 0-1	0-1 0-0 0-5 0-2 3-9 0-1	0-1 1-3 3-5 2-2 6-6 0-0	3 1 2 0	4 6 0 2	7 9 1 4 6	2 1 3 4 0	2 3 6 2 3	5 13 18 23 0	0 5 3 0 0	1 3 0 1 0	2 3	1 0 1 0 0 0	0 0 0 0 0 0	3 7 3 3 6	3PT% FT% 2 <sup>nd</sup> FG% 3PT%	1-8 8-12 12-26 2-7	12.5% 66.7% 46.2% 28.6%
11 34 0 1 5 15	Akok Akok Qudus Wahat Brandon Murr Primo Spears Jay Heath Bryson Mozo Bradley Ezew	ay ne	40:40 24:37 3 41:48 3 41:07 3 42:30 08:27 09:55	3-5 2-6 5-14 8-18 7-14 0-1 3-5	0-1 0-0 0-5 0-2 3-9 0-1 0-0	0-1 1-3 3-5 2-2 6-6 0-0 0-2	3 1 2 0 0 2	4 6 0 2 6 1	7 9 1 4 6 1 3	2 1 3 4 0 0	2 3 6 2 3 1	5 13 18 23 0 6	0 5 3 0 0 0	1 3 0 1 0 0	2 3 1 0 1	1 0 1 0 0 0 0	0 0 0 0 0 0 0	3 7 3 3 6 3	3PT% FT% 2 <sup>nd</sup> FG% 3PT% FT%	1-8 8-12 12-26 2-7 2-4	12.5% 66.7% 46.2% 28.6% 50% 25.0% 0.0%
11 34 0 1 5 15	Akok Akok Qudus Wahab Brandon Murr Primo Spears Jay Heath Bryson Mozoi Bradley Ezew Wayne Bristol	ne iro I, Jr.	40:40 24:37 3 41:48 3 41:07 3 42:30 08:27 09:55 15:30	3-5 2-6 5-14 8-18 7-14 0-1 3-5 0-2	0-1 0-0 0-5 0-2 3-9 0-1 0-0	0-1 1-3 3-5 2-2 6-6 0-0 0-2 0-0	3 1 2 0 0 2 3	4 6 0 2 6 1 1	7 9 1 4 6 1 3 4	2 1 3 4 0 2	2 3 6 2 3 1 1	5 13 18 23 0 6	0 5 3 0 0 0 0	1 3 0 1 0 0 0	2 3 1 0 1 1	1 0 1 0 0 0 0 0 0	0 0 0 0 0 0 0	3 7 3 3 6	3PT% FT% 2 <sup>nd</sup> FG% 3PT% FT% :OT FG%	1-8 8-12 12-26 2-7 2-4 2-8	12.5% 66.7% 46.2% 28.6% 50% 25.0%
11 34 0 1 5 15	Akok Akok Qudus Wahat Brandon Murr Primo Spears Jay Heath Bryson Mozo Bradley Ezew	ne iro I, Jr.	40:40 24:37 3 41:48 3 41:07 3 42:30 08:27 09:55	3-5 2-6 5-14 8-18 7-14 0-1 3-5	0-1 0-0 0-5 0-2 3-9 0-1 0-0	0-1 1-3 3-5 2-2 6-6 0-0 0-2	3 1 2 0 0 2	4 6 0 2 6 1	7 9 1 4 6 1 3	2 1 3 4 0 0	2 3 6 2 3 1 1	5 13 18 23 0 6 0	0 5 3 0 0 0	1 3 0 1 0 0	2 3 1 0 1	1 0 1 0 0 0 0	0 0 0 0 0 0 0	3 7 3 3 6 3	3PT% FT% 2nd FG% 3PT% FT% :OT FG% 3PT% FT% GM FG%	1-8 8-12 12-26 2-7 2-4 2-8 0-3 2-3 28-65	12.5% 66.7% 46.2% 28.6% 50% 25.0% 0.0% 66.7% 43.1%
11 34 0 1 5 15 22 31	Akok Akok Qudus Wahab Brandon Murr Primo Spears Jay Heath Bryson Mozor Bradley Ezew Wayne Bristol Denver Anglin	ne iro I, Jr.	40:40 24:37 3 41:48 3 41:07 3 42:30 08:27 09:55 15:30	3-5 2-6 5-14 8-18 7-14 0-1 3-5 0-2 0-0	0-1 0-0 0-5 0-2 3-9 0-1 0-0 0-0	0-1 1-3 3-5 2-2 6-6 0-0 0-2 0-0 0-0	3 3 1 2 0 0 2 3 0	4 6 0 2 6 1 1 1 0	7 9 1 4 6 1 3 4 0	2 2 1 3 4 0 0 2 0	2 3 6 2 3 1 1 0	5 13 18 23 0 6	0 5 3 0 0 0 0	1 3 0 1 0 0 0	2 3 1 0 1 1	1 0 1 0 0 0 0 0 0	0 0 0 0 0 0 0	3 7 3 3 6 3 2	3PT% FT% 2 <sup>nd</sup> FG% 3PT% FT% :OT FG% 3PT% FT% GM FG% 3PT%	1-8 8-12 12-26 2-7 2-4 2-8 0-3 2-3 28-65 3-18	12.5% 66.7% 46.2% 28.6% 50% 25.0% 0.0% 66.7% 43.1% 16.7%
11 34 0 1 5 15 22 31 4	Akok Akok Qudus Wahal Brandon Murr Primo Spears Jay Heath Bryson Mozor Bradley Ezew Wayne Bristol Denver Anglin	ne iro I, Jr.	40:40 24:37 3 41:48 3 41:07 3 42:30 08:27 09:55 15:30	3-5 2-6 5-14 8-18 7-14 0-1 3-5 0-2	0-1 0-0 0-5 0-2 3-9 0-1 0-0 0-0	0-1 1-3 3-5 2-2 6-6 0-0 0-2 0-0	3 1 2 0 2 3 0	4 6 0 2 6 1 1 1 0	7 9 1 4 6 1 3 4 0	2 2 1 3 4 0 0 2 0	2 3 6 2 3 1 1 0	5 13 18 23 0 6 0	0 5 3 0 0 0 0	1 3 0 1 0 0 0	2 3 1 0 1 1	1 0 1 0 0 0 0 0 0	0 0 0 0 0 0 0	3 7 3 3 6 3 2	3PT% FT% 2 <sup>nd</sup> FG% 3PT% FT% :OT FG% 3PT% FT% GM FG% 3PT% FT%	1-8 8-12 12-26 2-7 2-4 2-8 0-3 2-3 28-65 3-18 12-19	12.5% 66.7% 46.2% 28.6% 50% 25.0% 0.0% 66.7% 43.1% 16.7% 63.2%
11 34 0 1 5 15 22 31 4	Akok Akok Qudus Wahal Brandon Murr Primo Spears Jay Heath Bryson Mozor Bradley Ezew Wayne Bristol Denver Anglin	ne iro I, Jr.	40:40 24:37 3 41:48 3 41:07 3 42:30 08:27 09:55 15:30	3-5 2-6 5-14 8-18 7-14 0-1 3-5 0-2 0-0	0-1 0-0 0-5 0-2 3-9 0-1 0-0 0-0	0-1 1-3 3-5 2-2 6-6 0-0 0-2 0-0 0-0	3 3 1 2 0 0 2 3 0	4 6 0 2 6 1 1 1 0	7 9 1 4 6 1 3 4 0	2 2 1 3 4 0 0 2 0	2 3 6 2 3 1 1 0	5 13 18 23 0 6 0 0	0 5 3 0 0 0 0	1 3 0 1 0 0 0 0	2 3 3 1 0 1 1 0	1 0 1 0 0 0 0 0 0 0 0	0 0 0 0 0 0 0	3 7 3 3 6 3 2 1	3PT% FT% 2 <sup>nd</sup> FG% 3PT% FT% :OT FG% 3PT% FT% GM FG% 3PT% FT%	1-8 8-12 12-26 2-7 2-4 2-8 0-3 2-3 28-65 3-18 12-19	12.5% 66.7% 46.2% 28.6% 50% 25.0% 0.0% 66.7% 43.1% 16.7%
11 34 0 1 5 15 22 31 4	Akok Akok Qudus Wahal Brandon Murr Primo Spears Jay Heath Bryson Mozor Bradley Ezew Wayne Bristol Denver Anglin	ne iro I, Jr.	40:40 24:37 3 41:48 3 41:07 3 42:30 08:27 09:55 15:30	3-5 2-6 5-14 8-18 7-14 0-1 3-5 0-2 0-0	0-1 0-0 0-5 0-2 3-9 0-1 0-0 0-0 0-0	0-1 1-3 3-5 2-2 6-6 0-0 0-2 0-0 0-0	3 3 1 2 0 0 2 3 0	4 6 0 2 6 1 1 1 0 0	7 9 1 4 6 1 3 4 0 1	2 2 1 3 4 0 0 2 0	2 3 6 2 3 1 1 1 0	5 13 18 23 0 6 0 0 71	0 5 3 0 0 0 0 0	1 3 0 1 0 0 0 0 1	2 3 3 1 0 1 1 0	1 0 1 0 0 0 0 0 0 0 0 Foul	0 0 0 0 0 0 0 0	3 7 3 3 6 3 2 1	3PT% FT% 2 <sup>nd</sup> FG% 3PT% FT% :OT FG% 3PT% FT% GM FG% 3PT% FT%	1-8 8-12 12-26 2-7 2-4 2-8 0-3 2-3 28-65 3-18 12-19	12.5% 66.7% 46.2% 28.6% 50% 25.0% 0.0% 66.7% 43.1% 16.7% 63.2%
11 34 0 1 5 15 22 31 4 Tear	Akok Akok Qudus Wahal Brandon Murr Primo Spears Jay Heath Bryson Mozor Bradley Ezew Wayne Bristol Denver Anglin	ne iro , Jr.	F 40:40 2 24:37 3 41:48 3 41:07 3 42:30 08:27 09:55 15:30 00:26	3-5 2-6 5-14 8-18 7-14 0-1 3-5 0-2 0-0	0-1 0-0 0-5 0-2 3-9 0-1 0-0 0-0	0-1 1-3 3-5 2-2 6-6 0-0 0-2 0-0 0-0 12-19	3 3 1 2 0 0 2 3 0	4 6 0 2 6 1 1 1 0	7 9 1 4 6 1 3 4 0 1	2 2 1 3 4 0 0 2 0	2 3 6 2 3 1 1 1 0	5 13 18 23 0 6 0 0 71	0 5 3 0 0 0 0 0	1 3 0 1 0 0 0 0 1 9 echn	2 3 3 1 0 1 1 0 13 ical	1 0 1 0 0 0 0 0 0 0 0 0 0 0 0 0 0 0 0 0	0 0 0 0 0 0 0 0 0	3 7 3 3 6 3 2 1	3PT% FT% 2 <sup>nd</sup> FG% 3PT% FT% :OT FG% 3PT% FT% GM FG% 3PT% FT%	1-8 8-12 12-26 2-7 2-4 2-8 0-3 2-3 28-65 3-18 12-19	12.5% 66.7% 46.2% 28.6% 50% 25.0% 0.0% 66.7% 43.1% 16.7% 63.2%
111 344 0 0 1 5 155 222 31 4 Team	Akok Akok Qudus Wahab Brandon Murr Primo Spears Jay Heath Bryson Mozor Bradley Ezew Wayne Bristol Denver Anglin m	ne iro	F 40:40 2 24:37 3 41:48 3 41:07 6 42:30 08:27 09:55 15:30 00:26	3-5 2-6 5-14 8-18 7-14 0-1 3-5 0-2 0-0 28-65	0-1 0-0 0-5 0-2 3-9 0-1 0-0 0-0 0-0 3-18	0-1 1-3 3-5 2-2 6-6 0-0 0-2 0-0 0-0 12-19	3 3 1 2 0 0 2 3 0	4 6 0 2 6 1 1 1 0 0 2 1	7 9 1 4 6 1 3 4 0 1	2 2 1 3 4 0 0 2 0	2 3 6 2 3 1 1 1 0	5 13 18 23 0 6 0 0 71	0 5 3 0 0 0 0 0 0 Te	1 3 0 1 0 0 0 0 1 9 echn	2 3 3 1 0 1 1 0 13 ical	1 0 1 0 0 0 0 0 0 0 0 0 TO	0 0 0 0 0 0 0 0 0 0	3 7 3 3 6 3 2 1	3PT% FT% 2 <sup>nd</sup> FG% 3PT% FT% :OT FG% 3PT% FT% GM FG% 3PT% FT%	1-8 8-12 12-26 2-7 2-4 2-8 0-3 2-3 28-65 3-18 12-19	12.5% 66.7% 46.2% 28.6% 50% 25.0% 0.0% 66.7% 43.1% 16.7% 63.2%
111 344 0 1 1 5 15 222 31 4 Teal Total	Akok Akok Qudus Wahab Brandon Murr Primo Spears Jay Heath Bryson Mozor Bradley Ezew Wayne Bristol Denver Anglin m	usc 3 (1st 15:24) 6(2rd 18:08)	F 40:40 2 24:37 6 41:48 6 41:07 6 42:30 08:27 09:55 15:30 00:26	3-5 2-6 5-14 8-18 7-14 0-1 3-5 0-2 0-0 28-65	0-1 0-0 0-5 0-2 3-9 0-1 0-0 0-0 0-0 Turnor	0-1 1-3 3-5 2-2 6-6 0-0 0-2 0-0 12-19 from	3 3 1 2 0 0 2 3 0 1 1 15	4 6 0 2 6 1 1 1 0 0 2 2 4	7 9 1 4 6 1 3 4 0 1 36	2 2 1 3 4 0 0 2 0	2 3 6 2 3 1 1 1 0	5 13 18 23 0 6 0 0 71	0 5 3 0 0 0 0 0 0 Te	1 3 0 1 0 0 0 0 1 9 echn	2 3 3 1 0 1 1 0 13 ical	1 0 1 0 0 0 0 0 0 0 0 0 0 0 0 0 0 0 0 0	0 0 0 0 0 0 0 0 0 0	3 7 3 3 6 3 2 1	3PT% FT% 2 <sup>nd</sup> FG% 3PT% FT% :OT FG% 3PT% FT% GM FG% 3PT% FT%	1-8 8-12 12-26 2-7 2-4 2-8 0-3 2-3 28-65 3-18 12-19	12.5% 66.7% 46.2% 28.6% 50% 25.0% 0.0% 66.7% 43.1% 16.7% 63.2%
111 344 0 1 1 5 15 222 31 4 Teat Total	Akok Akok Qudus Wahak Brandon Murr Primo Spears Jay Heath Bryson Mozo Bradley Ezew Wayne Bristol Denver Anglir m als gest lead s Scoring Run	usc 3 (1 <sup>st</sup> 15:24)	F 40:40 C 24:37 G 41:48 G 41:07 G 42:30 08:27 09:55 15:30 00:26	3-5 2-6 5-14 8-18 7-14 0-1 3-5 0-2 0-0 28-65	0-1 0-0 0-5 0-2 3-9 0-1 0-0 0-0 0-0 Turnor Paint	0-1 1-3 3-5 2-2 6-6 0-0 0-2 0-0 12-19 from vers	3 3 1 2 0 0 2 3 0 1 1 15	4 6 0 2 6 1 1 1 0 0 2 1 2 4 34	7 9 1 4 6 1 3 4 0 1 36	2 2 1 3 4 0 0 2 0	2 3 6 2 3 1 1 1 0 Peri	5 13 18 23 0 6 0 0 71	0 5 3 0 0 0 0 0 Te	1 3 0 1 0 0 0 0 1 9 echni	2 3 3 1 0 1 1 0 13 ical 9	1 0 1 0 0 0 0 0 0 0 0 0 0 0 0 0 0 0 0 0	0 0 0 0 0 0 0 0 0 0	3 7 3 3 6 3 2 1	3PT% FT% 2 <sup>nd</sup> FG% 3PT% FT% :OT FG% 3PT% FT% GM FG% 3PT% FT%	1-8 8-12 12-26 2-7 2-4 2-8 0-3 2-3 28-65 3-18 12-19	12.5% 66.7% 46.2% 28.6% 50% 25.0% 0.0% 66.7% 43.1% 16.7% 63.2%
111 344 0 1 1 5 15 22 31 4 Teat Total Bigg	Akok Akok Qudus Wahak Brandon Murr Primo Spears Jay Heath Bryson Mozo Bradley Ezew Wayne Bristol Denver Anglir n gest lead Scoring Run I Changes	usc 3 (1 <sup>st</sup> 15:24)	F 40:40 24:37 6 41:48 6 41:07 6 42:30 08:27 09:55 15:30 00:26	3-5 2-6 5-14 8-18 7-14 0-1 3-5 0-2 0-0 [28-65	0-1 0-0 0-5 0-2 3-9 0-1 0-0 0-0 0-0 3-18 Points Turnor Paint Secon	0-1 1-3 3-5 2-2 6-6 0-0 0-2 0-0 12-19 from vers	3 3 1 2 0 0 2 3 0 1 1 15	4 6 0 2 6 1 1 1 0 0 21 USC 4 34 21	7 9 1 4 6 1 3 4 0 1 36 SE 23 36	2 2 1 3 4 0 0 2 0	2 3 6 2 3 1 1 1 0	5 13 18 23 0 6 0 0 71	0 5 3 0 0 0 0 0 Te	1 3 0 1 0 0 0 0 1 9 echn	2 3 3 1 0 1 1 0 13 ical	1 0 1 0 0 0 0 0 0 0 0 0 TO	0 0 0 0 0 0 0 0 0 0	3 7 3 3 6 3 2 1	3PT% FT% 2 <sup>nd</sup> FG% 3PT% FT% :OT FG% 3PT% FT% GM FG% 3PT% FT%	1-8 8-12 12-26 2-7 2-4 2-8 0-3 2-3 28-65 3-18 12-19	12.5% 66.7% 46.2% 28.6% 50% 25.0% 0.0% 66.7% 43.1% 16.7% 63.2%
111 344 0 1 1 5 15 22 31 4 Teat Total Bigg	Akok Akok Qudus Wahak Brandon Murr Primo Spears Jay Heath Bryson Mozo Bradley Exe Wayne Bristol Denver Anglin als gest lead at Scoring Run d Changes es Tied	usc 3 (1st 15:24) 6(2nd 18:08)	GE6 11 (1st 1 11 (1st 1 5 7	3-5 2-6 5-14 8-18 7-14 0-1 3-5 0-2 0-0 [28-65	0-1 0-0 0-5 0-2 3-9 0-1 0-0 0-0 0-0 3-18 Points Turnor Paint Secon Fast B	0-1 1-3 3-5 2-2 6-6 0-0 0-2 0-0 12-19 from vers	3 3 1 2 0 0 2 3 0 1 1 15	4 6 0 2 6 1 1 1 0 0 21	7 9 1 4 6 1 3 4 0 1 36 GE 23 36 11 10	2 2 1 3 4 0 0 2 0	2 3 6 2 3 1 1 1 0 Peri	5 13 18 23 0 6 0 0 71	0 5 3 0 0 0 0 0 Te	1 3 0 1 0 0 0 0 1 9 echni	2 3 3 1 0 1 1 0 13 ical 9	1 0 1 0 0 0 0 0 0 0 0 0 0 0 0 0 0 0 0 0	0 0 0 0 0 0 0 0 0 0	3 7 3 3 6 3 2 1	3PT% FT% 2 <sup>nd</sup> FG% 3PT% FT% :OT FG% 3PT% FT% GM FG% 3PT% FT%	1-8 8-12 12-26 2-7 2-4 2-8 0-3 2-3 28-65 3-18 12-19	12.5% 66.7% 46.2% 28.6% 50% 25.0% 0.0% 66.7% 43.1% 16.7% 63.2%
111 344 0 1 1 5 15 22 31 4 Teat Total Bigg	Akok Akok Qudus Wahak Brandon Murr Primo Spears Jay Heath Bryson Mozo Bradley Exe Wayne Bristol Denver Anglin als gest lead at Scoring Run d Changes es Tied	usc 3 (1st 15:24) 6(2nd 18:08)	GE6 11 (1st 1 11 (1st 1 5 7	3-5 2-6 5-14 8-18 7-14 0-1 3-5 0-2 0-0 [28-65	0-1 0-0 0-5 0-2 3-9 0-1 0-0 0-0 0-0 3-18 Points Turnor Paint Secon Fast B	0-1 1-3 3-5 2-2 6-6 0-0 0-2 0-0 12-19 from vers	3 3 1 2 0 0 2 3 0 1 1 15	4 6 0 2 6 1 1 1 0 0 21	7 9 1 4 6 1 3 4 0 1 36 GE 23 36 11 10	2 2 1 3 4 0 0 2 0	2 3 6 2 3 1 1 1 0 Peri	5 13 18 23 0 6 0 0 71	0 5 3 0 0 0 0 0 Te	1 3 0 1 0 0 0 0 1 9 echni	2 3 3 1 0 1 1 0 13 ical 9	1 0 1 0 0 0 0 0 0 0 0 0 0 0 0 0 0 0 0 0	0 0 0 0 0 0 0 0 0 0	3 7 3 3 6 3 2 1	3PT% FT% 2 <sup>nd</sup> FG% 3PT% FT% :OT FG% 3PT% FT% GM FG% 3PT% FT%	1-8 8-12 12-26 2-7 2-4 2-8 0-3 2-3 28-65 3-18 12-19	12.5% 66.7% 46.2% 28.6% 50% 25.0% 0.0% 66.7% 43.1% 16.7% 63.2%

#### GAME 9

						esb	yteri	an a	at S	outi	h C	arol	ina							Game I Game E Atten	
Presbyterian - 57			ecord: 2				202			,,,,,,	JAMES .				0	fficial	s: Jaso	n Baker, F	an Gr	cover, M	Ichael V
rresbytenan - 5/		PG	FG.	3P	FT	Rol	bour	rle	Fou	le					Blo	rke		Shr	odir	na By P	eriod
NO. Name		Min	M-A	M-A			DR 1		PF		TΡ	AS	TO	ST	BS	BA	+/-	1st FG		14-27	51.9
13 Terrell Ard.	Jr. F	31:25	6-13	1-2	0-0	2	4	6	1	0	13	0	3	1	0	1	-12		T%	3-7	42.9
15 Owen McC	ormack F	12:33	1-1	1-1	0-0	0	0	0	3	0	3	0	0	1	0	0	-11	FT		2-4	5
0 Crosby Jan	nes G	34:32	3-9	1-4	1-2	0	1	1	1	1	8	1	1	1	0	1	-17	2 <sup>nd</sup> FG		10-19	52
1 Marquis Ba	rnett G	32:18	2-7	1-4	0-0	0	6	6	3	1	5	0	1	0	1	0	5		T%	2-6	33.
23 Trevon Rei	ddish-Rhone G	38:57	2-4	0-0	3-5	1	3	4	3	4	7	3	3	0	0	0	-9	FT		2-3	66.
4 Winston H	4	27:02	8-10	0-1	0-0	1	3	4	0	3	16	5	2	0	0	0	2	GMFG		24-46	52
3 Kobe Stew	art	23:13	2-2	1-1	0-0	0	2	2	2	0	5	2	1	0	1	0	-13	3P FT	T%	5-13 4-7	38.
Team						1	1	2		T	0		0						,,,	4-/ all Rehn	57.
Totals			24-46	5-13	4-7	5	20	25	13	9 !	57	11	11	3	2	2	-11	De	3d B	all Rebo	unds:
										_	_	Te	chn	ical	Fou	ls: N	ONE				
South Carolina -	68	Re	ecord: 5	4																	
			FG	3P	FT	Re	bou	nds	Fo	uls	_				Blo	cks		Shr	ootin	ng By P	eriod
NO. Name		Min	M-A	M-A	M-A	-			PF	-	TP	AS	TO	ST	RS	PΔ	+/-	1st FG	4/	15-27	55.
						uk	DR	TOT													
10 Hayden Bri	wn F	35:18	6-11	2-4	0-0	0	3	3	1	4	14	3	1	0	0	0	13	3P	T%	5-10	50.
10 Hayden Bri	own F IG" Jackson II F	35:18	6-11						1		14 18	3	1	0	-		13	3P FT	T% %	5-10 2-6	50. 33.
10 Hayden Bri	G" Jackson II F	35:18	6-11	2-4	0-0	0	3	3	1	4					0	0		3P FT 2nd FG	T% %	5-10	50. 33.
10 Hayden Bri 23 Gregory "G Beniamin E	G" Jackson II F Bosmans- F	35:18	6-11 6-12	2-4 2-6	0-0 4-6	0 1 2	3	3 5	1	4	18	0	0	0	0	0	-3	3P FT 2nd FG	T% % 7% T%	5-10 2-6 12-28	50. 33. 42. 25.
10 Hayden Bro 23 Gregory "G 31 Benjamin E Verdonk	G" Jackson II F Bosmans- er, Jr. G	35:18 33:55 08:52	6-11 6-12 2-4 2-4	2-4 2-6 0-0	0-0 4-6 0-0	0 1 2	3 4 0	3 5 2	1 0 3	4 1	18 4	0	0	0	0 0	0	-3 -6	3P FT 2 <sup>nd</sup> FG 3P	T% % 1% T% %	5-10 2-6 12-28 3-12	50. 33. 42. 25. 10
10 Hayden Bri 23 Gregory 'G 31 Benjamin E Verdonk 2 Chico Cart	G" Jackson II F Bosmans- er, Jr. G	35:18 33:55 08:52 36:28	6-11 6-12 2-4 2-4	2-4 2-6 0-0 2-4	0-0 4-6 0-0 0-0	0 1 2 2	3 4 0	3 5 2 4	1 0 3	4 1 1	18 4 6	0 0	0 3	1 2	0 0 1 0	0 0 0 1	3 6 9	3P FT 2 <sup>nd</sup> FG 3P FT GM FG 3P	T% % 1% T% % 1%	5-10 2-6 12-28 3-12 4-4 27-55 8-22	50. 33. 42. 25. 10 49. 36.
10 Hayden Bri 23 Gregory G 31 Benjamin E Verdonk 2 Chico Cart 5 Meechie Jo	G" Jackson II F Bosmans- er, Jr. G shnson G	35:18 33:55 08:52 36:28 37:56	6-11 6-12 2-4 2-4 7-17	2-4 2-6 0-0 2-4 2-8	0-0 4-6 0-0 0-0 0-1	0 1 2 2	3 4 0 2 2	3 5 2 4 3	1 0 3 1 0	4 1 1	18 4 6 16	0 0 0 4	0 3 1 1	0 1 2 1	0 0 1 0	0 0 0 1 1	-3 -6 9	3P FT 2 <sup>nd</sup> FG 3P FT GM FG 3P FT	T% % 7% T% % T% 7%	5-10 2-6 12-28 3-12 4-4 27-55 8-22 6-10	50. 33. 42. 25. 10 49. 36. 60.
10 Hayden Bri 23 Gregory "G 31 Benjamin E Verdonk 2 Chico Cart 5 Meechie Jo 33 Josh Gray	G" Jackson II F Bosmans- F er, Jr. G shnson G	35:18 33:55 08:52 36:28 37:56 20:56	6-11 6-12 2-4 2-4 7-17 1-2	2-4 2-6 0-0 2-4 2-8 0-0	0-0 4-6 0-0 0-0 0-1 2-2	0 1 2 2 1 3	3 4 0 2 2 4	3 5 2 4 3 7	1 0 3 1 0 3	4 1 1 1 1	18 4 6 16 4	0 0 4 0	0 3 1 1 0	0 1 2 1 1	0 0 1 0 0	0 0 1 1 0	-3 -6 9 11	3P FT 2 <sup>nd</sup> FG 3P FT GM FG 3P FT	T% % 7% T% % T% 7%	5-10 2-6 12-28 3-12 4-4 27-55 8-22	50. 33. 42. 25. 10 49. 36. 60.
10 Hayden Bri 23 Gregory "G 31 Benjamin E Verdonk 2 Chico Cart 5 Meechie Jo 33 Josh Gray 1 Jacobi Wri 44 Ford Coop	G" Jackson II F Bosmans- F er, Jr. G shnson G	35:18 33:55 08:52 36:28 37:56 20:56 23:56	6-11 6-12 2-4 2-4 7-17 1-2 3-5	2-4 2-6 0-0 2-4 2-8 0-0 0-0	0-0 4-6 0-0 0-0 0-1 2-2 0-1	0 1 2 2 1 3	3 4 0 2 2 4 0	3 5 2 4 3 7	1 0 3 1 0 3 0	4 1 1 1 1 1	18 4 6 16 4 6	0 0 4 0 3	0 3 1 1 0 0	0 1 2 1 1 0	0 0 1 0 0 1	0 0 0 1 1 0 0	-3 -6 9 11 16	3P FT 2 <sup>nd</sup> FG 3P FT GM FG 3P FT	T% % 7% T% % T% 7%	5-10 2-6 12-28 3-12 4-4 27-55 8-22 6-10	50. 33. 42. 25. 10 49. 36. 60.
10 Hayden Bri 23 Gregory "G 31 Benjamin E Verdonk 2 Chico Cart 5 Meechie Jo 33 Josh Gray 1 Jacobi Wri 44 Ford Coop	G" Jackson II F Bosmans- F er, Jr. G shnson G	35:18 33:55 08:52 36:28 37:56 20:56 23:56	6-11 6-12 2-4 2-4 7-17 1-2 3-5	2-4 2-6 0-0 2-4 2-8 0-0 0-0	0-0 4-6 0-0 0-0 0-1 2-2 0-1 0-0	0 1 2 2 1 3 0 0	3 4 0 2 2 4 0	3 5 2 4 3 7 0	1 0 3 1 0 3 0	4 4 1 1 1 1 1 0	18 4 6 16 4 6 0	0 0 4 0 3	0 3 1 1 0 0	0 1 2 1 1 0	0 0 1 0 0 1	0 0 0 1 1 0 0	-3 -6 9 11 16	3P FT 2 <sup>nd</sup> FG 3P FT GM FG 3P FT	T% % 7% T% % T% 7%	5-10 2-6 12-28 3-12 4-4 27-55 8-22 6-10	50.0 33.1 42.5 100 49.1 36.4 60.0
10 Hayden Bri 23 Gregory "G 31 Benjamin E Verdonk 2 Chico Cart 5 Meechie Jo 33 Josh Gray 1 Jacobi Wri 44 Ford Coop	G" Jackson II F Bosmans- F er, Jr. G shnson G	35:18 33:55 08:52 36:28 37:56 20:56 23:56	6-11 6-12 2-4 2-4 7-17 1-2 3-5 0-0	2-4 2-6 0-0 2-4 2-8 0-0 0-0	0-0 4-6 0-0 0-0 0-1 2-2 0-1 0-0	0 1 2 2 1 3 0 0	3 4 0 2 2 4 0 0	3 5 2 4 3 7 0 0	1 0 3 1 0 3 0 1	4 4 1 1 1 1 1 0	18 4 6 16 4 6 0	0 0 4 0 3 0	0 3 1 1 0 0 0	0 1 2 1 1 0 0	0 0 1 0 0 1 0 0	0 0 0 1 1 0 0 0	-3 -6 9 11 16 15 0	3P FT 2 <sup>nd</sup> FG 3P FT GM FG 3P FT	T% % 7% T% % T% 7%	5-10 2-6 12-28 3-12 4-4 27-55 8-22 6-10	50.0 33.1 42.5 100 49.1 36.4 60.0
10 Hayden Bri 23 Gregory "G 31 Benjamin E Verdonk 2 Chico Cart 5 Meechie Jo 33 Josh Gray 1 Jacobi Wri 44 Ford Coop	G" Jackson II F Bosmans- F er, Jr. G shnson G	35:18 33:55 08:52 36:28 37:56 20:56 23:56 02:39	6-11 6-12 2-4 2-4 7-17 1-2 3-5 0-0	2-4 2-6 0-0 2-4 2-8 0-0 0-0 0-0 8-22	0-0 4-6 0-0 0-1 2-2 0-1 0-0	0 1 2 2 1 3 0 0 0	3 4 0 2 2 4 0 0 1	3 5 2 4 3 7 0 0 1 25	1 0 3 1 0 3 0 1	4 4 1 1 1 1 1 0	18 4 6 16 4 6 0 0 68	0 0 4 0 3 0	0 3 1 1 0 0 0 0	0 1 2 1 1 0 0	0 0 1 0 0 1 0 0	0 0 0 1 1 0 0 0	-3 -6 9 11 16 15 0	3P FT 2nd FG 3P FT GM FG 3P FT	T% % 7% T% % T% 7%	5-10 2-6 12-28 3-12 4-4 27-55 8-22 6-10	50.0 33.1 42.5 100 49.1 36.4 60.0
10 Hayden Bri 23 Gregory "G 31 Benjamin E Verdonk 2 Chico Cart 5 Meechie Jo 33 Josh Gray 1 Jacobi Wri 44 Ford Coop Team	G" Jackson II F Bosmans- Fer, Jr. G shhnson G ght er Jr.	35:18 33:55 08:52 36:28 37:56 20:56 23:56 02:39	6-11 6-12 2-4 2-4 7-17 1-2 3-5 0-0 27-55	2-4 2-6 0-0 2-4 2-8 0-0 0-0 0-0 8-22	0-0 4-6 0-0 0-1 2-2 0-1 0-0	0 1 2 2 1 3 0 0 0	3 4 0 2 2 4 0 0 1 16	3 5 2 4 3 7 0 0 1 25	1 0 3 1 0 3 0 1	4 4 1 1 1 1 1 0	18 4 6 16 4 6 0 0 68	0 0 4 0 3 0	0 3 1 1 0 0 0 0	0 1 2 1 1 0 0	0 0 1 0 0 1 0 0	0 0 0 1 1 0 0 0	-3 -6 9 11 16 15 0	3P FT 2nd FG 3P FT GM FG 3P FT	T% % 7% T% % T% 7%	5-10 2-6 12-28 3-12 4-4 27-55 8-22 6-10	50. 33. 42. 25. 10 49. 36. 60.
10 Hayden Bri 23 Gregory "G 31 Benjamin E Verdonk 2 Chico Cart 5 Meechie Jo 33 Josh Gray 1 Jacobi Wri 14 Ford Coop Team Totals	G' Jackson II F Rosmans- er, Jr. G shnson G ght er Jr.  PRE 3 (2 <sup>nd</sup> 17:10	35:18 33:55 08:52 36:28 37:56 20:56 23:56 02:39	6-11 6-12 2-4 2-4 7-17 1-2 3-5 0-0 27-55 USC	2-4 2-6 0-0 2-4 2-8 0-0 0-0 0-0	0-0 4-6 0-0 0-1 2-2 0-1 0-0 6-10	0 1 2 2 1 3 0 0 0	3 4 0 2 2 4 0 0 1 16	3 5 2 4 3 7 0 0 1 25	1 0 3 1 0 3 0 1	4 4 1 1 1 1 1 0 US	18 4 6 16 4 6 0 0 68	0 0 4 0 3 0	0 3 1 1 0 0 0 0	0 1 2 1 1 0 0	0 0 1 0 0 1 0 0	0 0 0 1 1 0 0 0	-3 -6 9 11 16 15 0	3P FT 2nd FG 3P FT GM FG 3P FT De	T% % 7% T% % T% 7%	5-10 2-6 12-28 3-12 4-4 27-55 8-22 6-10	50.0 33.1 42.5 100 49.1 36.4 60.0
10 Hayden Bri 23 Gregory G 31 Benjamin E Verdonk 2 Chico Cart 5 Meechie Jc 33 Josh Gray 1 Jacobi Wri 44 Ford Coop Team Totals Biggest lead Best Scoring R	G' Jackson II F Rosmans- er, Jr. G shnson G ght er Jr.  PRE 3 (2 <sup>nd</sup> 17:10	35:18 33:55 08:52 36:28 37:56 20:56 23:56 02:39	6-11 6-12 2-4 2-4 7-17 1-2 3-5 0-0 27-55 USC	2-4 2-6 0-0 2-4 2-8 0-0 0-0 0-0 8-22	0-0 4-6 0-0 0-1 2-2 0-1 0-0 6-10	0 1 2 2 1 3 0 0 0 9	3 4 0 2 2 4 0 0 1 16	3 5 2 4 3 7 0 0 1 25	1 0 3 1 0 3 0 1 1 9	4 4 1 1 1 1 1 0 13	18 4 6 16 4 6 0 0 68	0 0 4 0 3 0 10 Te	0 3 1 1 0 0 0 6 echn	0 1 2 1 1 0 0 5 ical	0 0 1 0 0 1 0 0 1 0 0	0 0 0 1 1 0 0 0	-3 -6 9 11 16 15 0	3P FT 2nd FG 3P FT GM FG 3P FT De	T% % 7% T% % T% 7%	5-10 2-6 12-28 3-12 4-4 27-55 8-22 6-10	50.0 33.1 42.5 100 49.1 36.4 60.0
10 Hayden Bn 23 Gregory 'G 31 Benjamin E Verdonk 2 Chico Cart 5 Mecchie Jc 33 Josh Gray 1 Jacobi Wri 44 Ford Coop Team Totals  Biggest lead Best Scoring R Lead Changes	G' Jackson II F Rosmans- er, Jr. G shnson G ght er Jr.  PRE 3 (2 <sup>nd</sup> 17:10	35:18 33:55 08:52 36:28 37:56 20:56 23:56 02:39 0) 15 (1	6-11 6-12 2-4 2-4 7-17 1-2 3-5 0-0 27-55 USC	2-4 2-6 0-0 2-4 2-8 0-0 0-0 0-0 0-0 8-22	0-0 4-6 0-0 0-1 2-2 0-1 0-0 6-10 Points Furno	0 1 2 2 1 3 0 0 0 9	3 4 0 2 2 4 0 0 1 16	3 5 2 4 3 7 0 0 1 25	1 0 3 1 0 3 0 1 1 9	4 4 1 1 1 1 1 0 13 13	18 4 6 16 4 6 0 0 68	0 0 4 0 3 0 10 Te	0 3 1 1 0 0 0 0	0 1 2 1 1 0 0	0 0 1 0 0 1 0 0	0 0 0 1 1 0 0 0	-3 -6 9 11 16 15 0	3P FT 2nd FG 3P FT GM FG 3P FT De	T% % 7% T% % T% 7%	5-10 2-6 12-28 3-12 4-4 27-55 8-22 6-10	50.0 33.1 42.5 100 49.1 36.4 60.0
10 Hayden Bri 23 Gregory G 31 Benjamin E Verdonk 2 Chico Cart 5 Meechie Jo 33 Josh Gray 1 Jacobi Wri	G" Jackson II F oosmans- F er, Jr. G ohnson G ght er Jr.  PRE 3 (2 nd 17:1) I (1 st 0.46	35:18 33:55 08:52 36:28 37:56 20:56 20:56 02:39 00) 15 (1 4 0	6-11 6-12 2-4 2-4 7-17 1-2 3-5 0-0 27-55 USC	2-4 2-6 0-0 2-4 2-8 0-0 0-0 0-0 0-0 8-22	0-0 4-6 0-0 0-1 2-2 0-1 0-0 6-10	0 1 2 2 1 3 0 0 0 9	3 4 0 2 2 4 0 0 1 16	3 5 2 4 3 7 0 0 1 25	1 0 3 1 0 3 0 1 1 9	4 4 1 1 1 1 1 0 13	18 4 6 16 4 6 0 0 68	0 0 4 0 3 0 10 Te	0 3 1 1 0 0 0 6 echn	0 1 2 1 1 0 0 5 ical	0 0 1 0 0 1 0 0 1 0 0	0 0 0 1 1 0 0 0 2	-3 -6 9 11 16 15 0	3P FT 2nd FG 3P FT GM FG 3P FT De	T% % 7% T% % T% 7%	5-10 2-6 12-28 3-12 4-4 27-55 8-22 6-10	50.0 33.1 42.5 100 49.1 36.4 60.0

GAMECOCK.





#### **GAME 10**

Birmingham, Ala. Bartow Arena Dec. 14, 2022

Gregory "GG" Jackson II led South Carolina with 20 points, 15 coming in the second half

BIRMINGHAM, Ala. - UAB's sixth ranked scoring offense (87.9 ppg) held suit as the Blazers (8-2) defeated South Carolina (5-5), 84-70, Wednesday night at Bartow Arena.

The Blazers led 24-20 at the 8:21 mark in the opening half and closed the half on an 18-8 run to take a 14-point lead at the break, 42-28. The Gamecocks would pull within 11 early in the half but could not get over the hump and get it to single digits.

UAB out-rebounded Carolina 22-11 in the second half and held a 19-12 advantage in second chance points and 40-26 edge in points in the paint for the game.

The Gamecocks shot it well in the second half at 51.6 percent (16-for-31), but couldn't get the stops the team needed on the defensive end of the floor.

Carolina's game in Birmingham tonight was the team's first since Feb. 8, 1986.







#### **GAME 11**

Greenville, S.C. Bon Secours Wellness Arena Dec. 17, 2022

Hayden Brown led South Carolina with 15 points in tough shooting day for the team

GREENVILLE, S.C. - South Carolina (5-6) fell 64-56 to East Carolina (8-4) on Saturday in the inaugural Greenville Winter Invitational. The Pirates started the game on a 12-0 run and led by 19 at the half.

The Gamecocks battled back in the second half however, going on a 15-2 run to pull within seven, 44-37, at the 11:07 mark. Carolina would cut it to seven again, 53-46, with 4:01 to go but could not get the deficit trimmed beyond that as ECU had a quick 5-0 spurt thanks to RJ Felton that pushed its lead to 12 with 1:50 on the clock.

Carolina shot 48.3 percent (14-for-29) in the second half but was plagued by a poor shooting performance in half one (26.9 percent, 7-for-26). The Gamecocks were just 6-for-24 (25.0 percent) from behind the arc.

Graduate transfer Hayden Brown (15), sophomore Meechie Johnson (13) and freshman Gregory "GG" Jackson II (13) scored in double figures for the Gamecocks. The rest of the team scored just four points and went 6-for-19 (31.6 percent) from the field.

Felton scored a game-high 21 points on 8-of-13 shooting. Javon Small was the only other player in double figures for the Pirates with 12 points.





#### **GAME 12**

Columbia, S.C. Colonial Life Arena Dec. 22, 2022

Sophomore guard had 15 points in the first half, going 6-of-11 from downtown

COLUMBIA, S.C. (AP) — Meechie Johnson hit six 3-pointers and finished with 25 points - both career bests - and freshman Gregory Jackson II added 12 points and a season-high 16 rebounds to help South Carolina beat Western Kentucky 65-58 Thursday night.

Hayden Brown scored 11 points but shot just 3 of 11 from the field and 0 for 6 from 3-point range for South Carolina (6-6). The Gamecocks shot 34% (22 of 64) from the field and made just 12 of 25 (48%) from the free-throw line but hit nine 3-pointers and outrebounded Western Kentucky 51-31.

Emmanuel Akot hit a 3-pointer that capped an 9-0 run and gave Western Kentucky a 49-44 lead midway through the second half but the Hilltoppers went without a made field goal for the next 7-plus minutes. Jacobi Wright answered with a 3 and Johnson hit another in a 15-2 spurt that culminated when Johnson converted a traditional three-point play that gave South Carolina a 10-point lead with 2:15 remaining.

Dayvion McKnight scored 28 points with eight rebounds and three steals for Western Kentucky (8-3). The 6-foot-1 junior was 10-of-16 shooting — 0 for 5 from 3-point range — and is averaging 28.3 points on 61.8% shooting over the last three games.

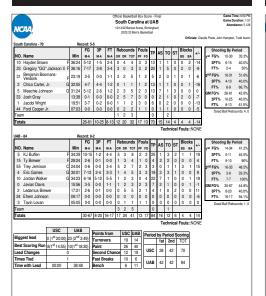
The Hilltoppers shot 36% (20 of 55), made just 3 of 22 (14%) behind the arc and hit 15 of 25 from the foul line.

Jamarion Sharp scored six points before Luke Frampton hit a 3-pointer to cap Western Kentucky's 11-2 opening run as the Gamecocks made just one of their first 10 field-goal attempts. Johnson hit two 3-pointers and Chico Carter Jr. added another 3 as South Carolina responded with a 12-2 spurt to take a 14-13 lead with 12 minutes left in the first half.

The Hilltoppers, who had their five-game win streak snapped with a 93-84 loss at Louisville on Dec. 14, have lost back-toback games for the first time this season

#### **GAME 10**

<u>a Livestats</u>



#### GAME 11

			_				Eas	st Ca	arol	sketsa ina a	t Sc	outh	Ca	rolin									me: 2:00 PM tration: 1:55
NC	44						12/17/22			urs Wel					, S.C.								
4	•							202	2 Gn	eenvee	wree	er inw	szon	20			om	rials	Jorom	v Mnsi	or Jama	Barker D	avis Maxwell
Fast C	arolina - 64			Re	cord: 8-	4																	
					FG	3P	FT	Re	ebo	unds	Fo	uls	ΤP	AS	то	ST	Blo	icks			Shoot	ing By P	eriod
NO.	Name			Min	M-A	M-A	M-A	OR	DA	TOT	PF	FD	IP	AS	10	51	BS	ВА	+/-	1 <sup>st</sup>	FG%	14-26	53.8%
2	Ezra Ausar		F	22:20	3-3	0-0	2-6	1	3	4	3	3	8	0	1	4	1	0	11		3PT%	7-13	53.8%
23	Brandon John			38:17	2-6	2-6	0-1	1	4	5	3	2	6	1	2	0	0	0	10	Ш	FT%	2-4	50%
	RJ Felton		G	32:38	8-13	3-6	2-2	0	1	- 1	2	1	21	3	1	3	0	0	7	2 <sup>nd</sup>	FG%	8-18	44.4%
	Benjamin Bay				2-5	1-4	4-5	0	0	0	0	2	9	0	0	2	0	0	7		3PT%	2-9	22.2%
	Javon Small		G	36:51	5-11	2-5	0-0	0	4	4	4	1	12	6	4	0	0	0	7		FT%	9-16	56.3%
	Jaden Walker			31:46	2-6	1-1	1-2	2		7	2	2	6	3	0	0	0	1	4	GM	FG%	22-44	50.0%
	Ludgy Debaut			08:35	0-0	0-0	1-2	0	3	3	2	3	1	1	3	0	0	0	2			9-22	40.9%
	Valentino Pine			07:23	0-0	0-0	1-2	0	0	0	0	1	1	0	0	0	0	0	-8	_	FT%	11-20	55.0%
	Kalib LaCount			04:07	0-0	0-0	0-0	0	0	0	0	0	0	0	0	0	0	0	0		Dead	Ball Rebo	ounds: 6, 0
Team					_	_		1	3	4	_		0	_	0		_		_				
Total	S				22-44	9-22	11-20	5	23	28	16		64	14	11	9	1	1	8				
												Te	chni	ical I	ouls	:Joh	nso	n 1 <sup>st</sup> 1	10:39				
South	Carolina - 56			Re	cord: 5-	6																	
					FG	3P	FT				Fou		TP	AS	то		Blo					ing By P	eriod
	Name			Min	M-A	M-A	M-A			TOT	PF			-		•	BS	BA	Ψ)*	1 <sup>st</sup>	FG%	7-26	26.9%
	Hayden Brown		т	38:52	6-11	0-3	3-3	2	3	c,		4	15	0	3	0	0	0	άo		3PT%		15.4%
	Gregory "GG"		F	31:42	5-14	2-6	1-3	1	4	5	4	5	13	0	2	2	0	0	-4	Ш	FT%	2-3	66.7%
31	Benjamin Bos Verdonk	mans-	_	15:53	2-3	0-0	2-3	2	1	3	1	2	6	0	1	1	0	0	-5	2 <sup>nd</sup>	FG%		48.3%
	Chico Carter,		G	21:51	2-7	1-4	0-1	0	1	1	2	2	5	1	1	1	0	1	-14		3PT%		36.4%
	Meechie John			36:18	4-11	3-9	2-2	0	5	5	2	1	13	3	2	0	0	0	-7		FT%	6-10	60%
	Jacobi Wright	SUII	ď	30:23	1-5	0-2	0-0	1	0	1	1	1	2	2	1	1	0	0	2	GM		21-55	38.2%
	Josh Grav			17:21	1-3	0-0	0-1	4	3	7	3	1	2	0	1	0	1	0	2	Ш	3PT%		25.0%
	Zachary Davis			02:47	0-0	0-0	0-0	0	1	1		0	0	0	1	0	0	0	-1	ш	FT%	8-13	61.5%
	Daniel Hankin			03:44	0-1	0-0	0-0	1	1	2		0	0	0	0	0	0	0	0		Dead	Ball Rebo	ounds: 1, 0
	Ford Cooper J			01:09	0-0	0-0	0-0	0	0	0	0	0	0	0	0	0	0	0	-5				
Team	1							4	1	5			0		0								
Total	s				21-55	6-24	8-13	15	20	35	15	16	56	6	12	5	1	1	-8				
						_								T	echn	ical	Foul	s::N	ONE				
	1	FCU	_	SI	^																		
	est lead		_	_	-	Poin	ts fro	n	E	CU	SC	P	'erio	d by	Peri	iod S	cor	ing					
		21 (2 <sup>nd</sup> 17:					overs			16	6	J٢		1:	st 2	2nd	TC	T					
	Scoring Run	12(1 <sup>st</sup> 14:5		8(2 <sup>nd</sup> 1	15:00)	Pain					26	J٢	FCU	1 3	2	27	6						
	Changes		0				nd Ch				16	Ш	EUU	'  3	4	21		٠					
	s Tied		0	!			Break	S		10	0	16	sc	1		38	58						
Time	with Lead	38:38		00:	00	Beno	:h			8	4	JL	30	١,	٥	30	5	,					
<b>⊕</b> L	IVESTATS	;																					

#### **GAME 12**

WC	7 B B					We	ste	m K	ketba y. at iai Life	So	uth	Car	olin								Game Ti Game Du Attend	ration
	ALI.					2	122-2	3 Sou	h Car	eina I	Men's	Bask	etball				Minin	las Dor		ams, James E	anodon D	
Weste	em Ky 58		Re	cord: 8-															-	una, umma t	areasing, o	oug o
ш	Name		Min	FG	3P M-A	FT		bou DR			uls FD	TP	AS	то	ST	Blo	cks BA	+/-	Ш	Shooti	ing By Pi 11-26	eriod
	Jairus Hamilti	20	F 25:14	2-6	0-2	0-2	UH	A.	4	5	2	4	1	1	0	U	1 1	-1	H	1 <sup>31</sup> PG%	2-10	20
	Jamarion Sha		28:21	3-4	0-0	4-9	2	3	5	3	9	10	0	1	0	3	0	-4	Ш	FT%	8-14	57
	Emmanuel Ak			2-11	1-5	0-0	2	1	3	2	1	5	1	1	0	1	1	-10	Ш	2 <sup>nd</sup> FG%	9-29	31
14	Luke Frampto	n (	30:18	1-5	1-2	0-0	0	4	4	2	2	3	0	0	0	1	0	-2	П	3PT%	1-12	8
20	Dayvion McK	night (	35:03	10-16	0-5	8-10	1	7	8	3	6	28	1	3	3	0	0	-5	Ш	FT%	7-11	63
4	Khristian Land	ier	18:40	1-8	1-6	0-0	0	2	2	1	0	3	0	0	1	0	0	-7	Ш	GM FG%	20-55	36
24	Tyrone Marsh	all	07:26	0-0	0-0	0-0	0	2	2	0	0	0	0	0	1	1	0	-1	Ш	3PT%	3-22	13
2	Jordan Rawls		09:55	1-3	0-0	3-4	0	1	1	0	2	5	1	2	0	0	0	-5	Ш	FT%	15-25	60
	Dontaie Allen		07:59	0-2	0-2	0-0	0	0	0	1	0	0	0	0	0	0	0	-1	ı.	Dead	Ball Rebo	und
1	Fallou Diagne		02:10	0-0	0-0	0-0	0	0	0	1	0	0	0	0	0	0	0	1	ı			
Tean	n						0	2	2			0		0					1			
Total	ıls			20-55	3-22	15-25	5	26	31	18	22	58	4	8	5	6	2	-7	1			
				•		•							Te	echr	ical	Fou	ls::N	ONE				
South	Carolina - 65		Re	cord: 6-	6																	
				FG	3P	FT		ebou			uls	TP	AS	то	ST		icks	+/-	Ш		ing By Pr	
	Name	_	Min F 33:08	M-A 3-14	M-A 0-6	M-A 5-9	OR 4	DR 1		A.	FD 7		1			BS n	BA		H	1 <sup>st</sup> FG%	12-36	33
	Hayden Brow Gregory "GG"			4-14		3-5		14	5	2		11	1	3	1	2	3	11	Ш	3PT% FT%	7-20 3-5	35
					1-3		-		16		3	-		-	-	-	-	4	Ш	and FG%	10-28	35
31	Benjamin Bos Verdonk	mans-	12:13	2-3	0-0	0-0	4	1	5	4	0	4	0	1	0	0	1	0	Н	2 <sup>nd</sup> FG% 3PT%	2-8	
2	Chico Carter.	Jr. (	3 25:14	3-5	1-2	1-2	0	1	1	4	1	8	3	0	0	0	0	6	Ш		2-8 9-20	25
5	Meechie John	ison (	35:01	8-16	6-11	3-5	1	5	6	4	4	25	1	0	0	0	0	8	Ш	FT% GM FG%	9-20	34
1	Jacobi Wright		31:38	1-6	1-5	0-0	0	5	5	0	0	3	3	1	0	0	0	9	Ш	GM FG%	9-28	34
33	Josh Gray		06:22	0-0	0-0	0-0	1	1	2	1	0	0	1	0	0	0	0	4	Ш	5P1%	12-25	48
30	Daniel Hankin	is-Sanford	12:27	1-4	0-0	0-4	3	5	8	1	3	2	0	1	0	0	0	-10	ŀ		Rall Rebr	
44	Ford Cooper	Jr.	04:58	0-1	0-1	0-0	0	0	0	1	0	0	0	0	0	0	0	3	L	Dead	Dall NEU	iuiu:
	Zachary Davi	S	06:46	0-1	0-0	0-0	1	1	2	1	0	0	0	1	1	0	0	0	1			
Tean							1	0	1			0		1					1			
Tota	ils			22-64	9-28	12-25	17	34	51	22	18	65	10	10	2	2	6	7	1			
													Te	echr	ical	Fou	ls::N	ONE	Ξ			
		WKU	USC	)	Doint	s from		wĸ	ulu	20						_	_					
			10 (2 <sup>nd</sup> :		Turno		_	10		7	PE	riod	by F		nd S	TO						
Bigg	jest lead	9 (1st 16:26)	10 (2"								$\perp$		18	1 2	na	10	4					
					Paint																	
Best	Scoring Run	9(2 <sup>nd</sup> 9:43)	10(2 <sup>nd</sup> 7	7:00)	Paint Secor	nd Cha	nce	26		1	W	ΚU	32	2 2	6	58						
Best Lead		9(2 <sup>nd</sup> 9:43)		7:00)	Secor	nd Cha	nce		1		F	KU	32	+	16	58 65	4					



#### GAME 13

Columbia, S.C. Colonial Life Arena Dec. 30, 2022

Freshman sensation scored a career-high 24 points, his fifth 20-point game of the season

COLUMBIA, S.C. (AP) - Gregory Jackson II threw down three dunks in the first half and knocked down four 3-pointers in the second to score a career-high 24 points and help South Carolina power its way past Eastern Michigan, 74-64 on Friday night.

The game featured a pair of highly rated recruits. Jackson, originally the top-rated recruit in the Class of 2023 before reclassifying himself and committing to South Carolina for the 2022-23 season, finished with a career-high 24 points. Sophomore Emoni Bates, the No. 3 recruit from the Class of 2021 who played at Memphis as a freshman, hit 8 of 15 from 3-point range and posted a career-high 36 points to lead Eastern Michigan.

Jackson, who turned 18 years old December 17 and is the highest-rated recruit in program history, was 9 of 19 from the field and hit 4 of 9 from beyond the arc while pulling down nine rebounds.

South Carolina built a 10-point lead in the first half and held a 40-30 advantage at intermission.

Chico Carter Jr. had 15 points for the Gamecocks (7-6). Meechie Johnson added 10 points, six rebounds and three assists.

Eastern Michigan had trouble finding offense outside of Bates, who shot 13 of 25 from the field, including 8 of 15 from distance, and was the only player to reach double-figure scoring. As a team the Eagles were 25 of 63 from the field (39.7%).





# **79**

84

Nashville, Tenn. Memorial Gym Jan. 3, 2023 Chico Carter Jr. led South Carolina with 24 points

GAME 14

NASHVILLE, Tenn. (AP) — Reserve Ezra Manjon scored 24 points and fellow backup Liam Robbins scored 22 points and Vanderbilt used overtime to create safe space for an 84-79 win over South Carolina on Tuesday night.

In an SEC opener for both teams, Vanderbilt (8-6, 1-0) built its largest lead of the game at 82-75 with 21 seconds left in the extra session.

Despite their 22-for-35 effort from the free-throw line, the Commodores went 12 for 15 from the line in over-time to seal it with Manjon and Robbins the only Vandy players going to the line.

Reserve Jordan Wright scored 13 points for Vanderbilt, which saw its bench account for 64 points. Tyrin Lawrence was the only starter to score in double figures with 10 points.

South Carolina tied it at the end of regulation on its frantic final possession when Meechie Johnson found a wide-open Hayden Brown who laid it in underneath the basket without landing on the ground upon the receiving the pass with .3 seconds left.

Johnson recovered the loose ball after Robbins blocked Chico Carter Jr.'s 3-point attempts with a second left. Carter recovered the long rebound after Johnson missed a deep 3 with four seconds left.

Robbins' put-back basket following Manjon's miss on a reverse-layup attempt put Vanderbilt ahead 63-61 with 3:20 left, its first lead in more than 13 minutes.

Carter scored 24 points, Johnson 18, Gregory Jackson II 13 and Brown 12 for the Gamecocks (7-7, 0-1).

South Carolina coach Lamont Paris was seeking to become the first coach in program history to win his first SEC road opener. The Gamecocks joined the league in 1991-92.

South Carolina host No. 8 Tennessee on Saturday.





# Columbia, S.C.

Colonial Life Arena Jan. 7, 2023 Meechie Johnson scored 19 points to lead the Gamecocks

**GAME 15** 

COLUMBIA, S.C. (AP) - Olivier Nkamhoua scored a season-high 21 points on 10-of-10 shooting and No. 8 Tennessee dominated from the start for an 85-42 victory over South Carolina on Saturday.

The Vols (13-2) started 3-0 in the Southeastern Conference for the first time in four seasons and showed the depth and talent to think that streak in the rugged league could continue.

Nkamhoua, a 6-foot-9 senior forward, led Tennessee with 10 rebounds for his second double-double this season.

Nkamhoua, who went 5 for 5 for 10 points in an 83-57 win over Mississippi State on Tuesday, continued his run of perfection against the Gamecocks

He was a major part in the Vols' quick start, scoring seven points the first 10 minutes as Tennessee built a 24-7 lead on the way to its ninth victory in the past 10 games with South Carolina (7-8, 0-2).

The Vols broke out to a 15-3 lead and never looked back.

South Carolina missed 10 of 11 shots during one stretch and settled for outside shots, which the Gamecocks struggled to connect on as they were 1 of 13 on 3s the first 20 minutes.

Tennessee took advantage of South Carolina's defensive lapses to build a 43-21 lead at the break.

Nkamhoua hit all five of his shots and the Vols shot 60.7% (17 of 28) in the opening half.

Tennessee was in such command that coach Rick Barnes called a timeout — the Vols led 40-21 — with 15.5 seconds before halftime to practice a late-game situation. It worked perfectly as the Vols worked the ball around to Santiago Vescovi, who drained an uncontested 3-pointer as the clock ran out.

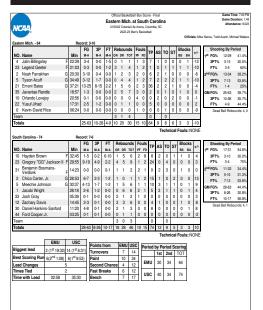
Jonas Aidoo had 15 points, while Vescovi and Josiah-Jordan James added 12 apiece for the Vols, who shot better than 50% for the third time in the past four games.

Official Basketball Box Score - Final Tennessee at South Carolina

Meechie Johnson had 19 points for South Carolina.

#### GAME 13

<u>a Livestats</u>



#### GAME 14

						0	rick	I Bas	ketbal	l Ba	« Sco	re - F	inal								me: 6:00 PM
						Sc	uth	ı Ca	rolin	a a	t Va	nde	rbilt								uration: 220 dancer 6.344
M	'AA					01	03/2	3 Mer	norial C	yme	asiun	, Nasi	hville							Attend	dance: 6,344
								2022	23 Me	n's B	asket	ball									
$\sim$																Offi	cials: I	Chuck	Jones, Steven	Anderson, E	Eddle Shanor
South	h Carolina - 79		Record	j: 7-	7 (0-1)																
			F	O	3P	FT	Re	bou	ınds	Fo	uls	TP	AS	то	ST	Blo	cks	*	Shoot	ing By P	eriod
NO.	. Name	M	n M	-A	M-A	M-A	OR	DR	TOT	PF	FD	IP	MO	10	31	BS	BA	+/-	1st FG%	13-36	36.1%
10	Hayden Brown	32:	36 5-	14	2-6	0-0	0	4	4	5	0	12	1	1	1	1	0	6	3PT%	6-14	42.9%
23	Gregory "GG" Jackson II	40	6 6-	16	0-7	1-3	2	5	7	3	6	13	1	2	2	0	0	-4	FT%	0-0	0%
31	Benjamin Bosmans- Verdonk		33 0	2	0-0	2-2	4	0	4	5	2	2	1	2	0	0	1	-4	2 <sup>nd</sup> FG%	14-31	45.2%
•	Chico Carter, Jr. (		13 9-		4-6	2-4	3	3	6	2	2	24	4	0	0	0	3	4	3PT%	3-14	21.4%
	Meechie Johnson (				2-6	2-4	1	4	5	3	3	18	3	4	0	0	1	4	FT%	4-7	57.1%
		30			0-3	2-2	0	3	3			2	1	0	1		1		:OTFG%	3-5	60.0%
1	Jacobi Wright				0-3	1-2		2	3	3	1	5		1	0	0	0	-12 -5	3PT%	0-1	0.0%
	Josh Gray	06:					1	_		3	1		0						FT%	6-8	75%
	Zachary Davis	09:			1-1	0-0	0	1	1	0	0	3	0	0	0	0	0	-7	GM FG%	30-72	41.7%
21	Ja'Von Benson	00:			0-0	0-0	0	0	0	0	0	0	0	0	0	0	0	-3	3PT%	9-29	31.0%
30	Daniel Hankins-Sanford	07:	55 0	-3	0-0	0-0	1	0	1	1	0	0	0	0	0	0	1	-4	FT%	10-15	66.7%
Tear	m						2	2	4			0		1							ounds:3.1
Tota	als		30	-72	9-29	10-15	14	24	38	25	15	79	11	11	4	1	7	-5	Dead	Dall Paul	ounus. s, i
			100					-					7.			F	ls::N				
													16	cnn	icai	rou	IS:.IV	UNE			
/and	lerbilt - 84	_	Record			_	_			_		_	_		_	_		_			
			F		3P	FT			ınds		uls	TP	AS	то	ST		ocks	+/-		ing By P	
NO.	. Name	M		-A	M-A	M-A	•		TOT	PF	FD					BS	BA		1 <sup>st</sup> FG%	13-27	48.1%
1	Colin Smith	15:	56 1	-6	1-5	0-0	3	1	4	1	1	3	2	0	2	0	0	-5	3PT%	5-10	50.0%
10	Myles Stute	F 30:	18 2	-7	1-5	0-0	1	7	8	3	0	5	1	1	0	0	0	3	FT%	3-8	37.5%
42	Quentin Millora-Brown			-1								2		3		n	0	-5	and FG%		40.0%
	Quenn Millora-Brown	F 16:			0-0	0-0	4	3	7	2	2	2	0		0	U	U			12-30	
0	Tyrin Lawrence (				0-0 1-3	0-0 3-7	4	3	7	1	4	10	0	0	0	0	1	-3	3PT%	12-30	22.2%
	Tyrin Lawrence 0	33:	34 3-	11																	
	Tyrin Lawrence Co	33:	34 3- 54 0	11	1-3	3-7	0	3	3	1	4	10	0	0	0	0	1	.3 .5	3PT% FT%	2-9 7-13	53.8%
12	Tyrin Lawrence C Trey Thomas C Jordan Wright	33:	34 3- 54 0 15 4	11	1-3 0-1	3-7 0-0	0	3	3	1	4 0 2	10 0	0	0 0 3	0	0	1	-3	3PT% FT% :OT FG%	2-9 7-13 2-3	53.8% 66.7%
12 4 5	Tyrin Lawrence C Trey Thomas C Jordan Wright Ezra Manjon	33: 3 18: 29: 32:	34 3- 54 0 15 4 21 8-	11 -2 -9 13	1-3 0-1 3-4 0-0	3-7 0-0 2-4 8-9	0 1 0 0	3 1 3 4	3 2 3 4	1 0 4 3	4 0 2 6	10 0 13 24	0 0 3	0 0 3 3	0 0 0	0 0 0	0 0	-3 -5 6 11	3PT% FT% :OT FG% 3PT%	2-9 7-13 2-3 0-0	53.8% 66.7% 0.0%
12 4 5 21	Tyrin Lawrence (C Trey Thomas (C Jordan Wright Ezra Manjon Liam Robbins	33: 18: 29: 32: 28:	34 3- 54 0 15 4 21 8- 14 6	11 -2 -9 13 -8	1-3 0-1 3-4 0-0 0-0	3-7 0-0 2-4 8-9 10-15	0 1 0 0 3	3 1 3 4 4	3 2 3 4 7	1 0 4 3	4 0 2 6 10	10 0 13 24 22	0 0 3 3 4	0 0 3 3 0	0 0 0 0 1	0 0 0 0 6	1 0 0 0 0 0	-3 -5 6 11	3PT% FT% :OT FG% 3PT% FT%	2-9 7-13 2-3 0-0 13-14	53.8% 66.7% 0.0% 92.9%
12 4 5 21 2	Tyrin Lawrence (C Trey Thomas (C Jordan Wright Ezra Manjon Liam Robbins Noah Shelby	33: 18: 29: 32: 28: 08:	34 3- 54 0 15 4 21 8- 14 6 12 1	11 -2 -9 13 -8	1-3 0-1 3-4 0-0 0-0 1-1	3-7 0-0 2-4 8-9 10-15 0-0	0 1 0 0 3 0	3 1 3 4 4 0	3 2 3 4 7 0	1 0 4 3 1 0	4 0 2 6 10 0	10 0 13 24 22 3	0 0 3 3 4 0	0 0 3 3 0 0	0 0 0 0 1 0	0 0 0	1 0 0 0 0 0 0	-3 -5 6 11 10	3PT% FT% :OT FG% 3PT% FT% GM FG%	2-9 7-13 2-3 0-0 13-14 27-60	53.8% 66.7% 0.0% 92.9% 45.0%
12 4 5 21 2 20	Tyrin Lawrence (C Trey Thomas (C Jordan Wright Ezra Manjon Liam Robbins Noah Sheby Emmanuel Ansong	33: 18: 29: 32: 28:	34 3- 54 0 15 4 21 8- 14 6 12 1	11 -2 -9 13 -8	1-3 0-1 3-4 0-0 0-0	3-7 0-0 2-4 8-9 10-15	0 1 0 0 3 0 1	3 1 3 4 4 0 2	3 2 3 4 7 0 3	1 0 4 3	4 0 2 6 10	10 0 13 24 22 3 2	0 0 3 3 4	0 0 3 3 0 0	0 0 0 0 1	0 0 0 0 6	1 0 0 0 0 0	-3 -5 6 11	3PT% FT% :OT FG% 3PT% FT% GM FG% 3PT%	2-9 7-13 2-3 0-0 13-14 27-60 7-19	53.8% 66.7% 0.0% 92.9% 45.0% 36.8%
12 4 5 21 2 20 Tear	Tyrin Lawrence ( Trey Thomas ( Jordan Wright Ezra Marjon Liam Robbins Noah Sheby Emmanuel Ansong	33: 18: 29: 32: 28: 08:	34 3- 54 0 15 4 21 8- 14 6 12 1 30 1	11 -2 -9 13 -8 -1 -2	1-3 0-1 3-4 0-0 0-0 1-1 0-0	3-7 0-0 2-4 8-9 10-15 0-0 0-0	0 1 0 0 3 0 1 1	3 1 3 4 4 0 2	3 2 3 4 7 0 3	1 0 4 3 1 0	4 0 2 6 10 0	10 0 13 24 22 3 2	0 0 3 3 4 0	0 0 3 3 0 0 1	0 0 0 1 0 0	0 0 0 0 6	1 0 0 0 0 0 0	-3 -5 6 11 10 10 3	3PT% FT% :OTFG% 3PT% FT% GM FG% 3PT% FT%	2-9 7-13 2-3 0-0 13-14 27-60 7-19 23-35	53.8% 66.7% 0.0% 92.9% 45.0% 36.8% 65.7%
12 4 5 21 2 20	Tyrin Lawrence ( Trey Thomas ( Jordan Wright Ezra Marjon Liam Robbins Noah Sheby Emmanuel Ansong	33: 18: 29: 32: 28: 08:	34 3- 54 0 15 4 21 8- 14 6 12 1 30 1	11 -2 -9 13 -8 -1 -2	1-3 0-1 3-4 0-0 0-0 1-1	3-7 0-0 2-4 8-9 10-15 0-0	0 1 0 0 3 0 1	3 1 3 4 4 0 2	3 2 3 4 7 0 3	1 0 4 3 1 0	4 0 2 6 10 0	10 0 13 24 22 3 2	0 0 3 3 4 0	0 0 3 3 0 0	0 0 0 0 1 0	0 0 0 0 6	1 0 0 0 0 0 0	-3 -5 6 11 10	3PT% FT% :OTFG% 3PT% FT% GM FG% 3PT% FT%	2-9 7-13 2-3 0-0 13-14 27-60 7-19 23-35	53.8% 66.7% 0.0% 92.9% 45.0% 36.8%
12 4 5 21 2 20 Tear	Tyrin Lawrence ( Trey Thomas ( Jordan Wright Ezra Marjon Liam Robbins Noah Sheby Emmanuel Ansong	33: 18: 29: 32: 28: 08:	34 3- 54 0 15 4 21 8- 14 6 12 1 30 1	11 -2 -9 13 -8 -1 -2	1-3 0-1 3-4 0-0 0-0 1-1 0-0	3-7 0-0 2-4 8-9 10-15 0-0 0-0	0 1 0 0 3 0 1 1	3 1 3 4 4 0 2	3 2 3 4 7 0 3	1 0 4 3 1 0	4 0 2 6 10 0	10 0 13 24 22 3 2	0 0 3 3 4 0 0	0 0 3 3 0 0 1 2	0 0 0 1 0 0	0 0 0 0 6 0	1 0 0 0 0 0 0	-3 -5 6 11 10 10 3	3PT% FT% :OTFG% 3PT% FT% GM FG% 3PT% FT%	2-9 7-13 2-3 0-0 13-14 27-60 7-19 23-35	53.8% 66.7% 0.0% 92.9% 45.0% 36.8% 65.7%
12 4 5 21 2 20 Tear	Tyrin Lawrence ( Trey Thomas ( ) Jordan Wright Ezra Marijon Liam Robbins Noah Shelby Emmanuel Ansong m	33: 18: 29: 32: 28: 08:	34 3- 54 0 15 4 21 8- 14 6 12 1 30 1	11 -2 -9 13 -8 -1 -2	1-3 0-1 3-4 0-0 0-0 1-1 0-0 7-19	3-7 0-0 2-4 8-9 10-15 0-0 0-0	0 1 0 0 3 0 1 1	3 1 3 4 4 0 2 2 30	3 2 3 4 7 0 3 3 4	1 0 4 3 1 0 0	4 0 2 6 10 0 0	10 0 13 24 22 3 2	0 0 3 3 4 0 0	0 0 3 3 0 0 1 2	0 0 0 1 0 0	0 0 0 0 6 0	1 0 0 0 0 0 0 0	-3 -5 6 11 10 10 3	3PT% FT% :OTFG% 3PT% FT% GM FG% 3PT% FT%	2-9 7-13 2-3 0-0 13-14 27-60 7-19 23-35	53.8% 66.7% 0.0% 92.9% 45.0% 36.8% 65.7%
12 4 5 21 2 20 Tear	Tyrin Lawrence ( Trey Thomas ( Jordan Wright Ezra Manjon Llam Robbins Noat Sheby Emmanuel Ansong m July USC	33: 3 18: 29: 32: 28: 08: 11:	04 3- 54 0 15 4 21 8- 14 6 12 1 30 1	11 -2 -9 13 -8 -1 -2	1-3 0-1 3-4 0-0 0-0 1-1 0-0 7-19	3-7 0-0 2-4 8-9 10-15 0-0 0-0	0 1 0 0 3 0 1 1	3 1 3 4 4 0 2 2 30	3 2 3 4 7 0 3 3 4	1 0 4 3 1 0	4 0 2 6 10 0 0	10 0 13 24 22 3 2	0 0 3 3 4 0 0	0 0 3 3 0 0 1 2	0 0 0 0 1 0 0	0 0 0 0 6 0 1	1 0 0 0 0 0 0	-3 -5 6 11 10 10 3	3PT% FT% :OTFG% 3PT% FT% GM FG% 3PT% FT%	2-9 7-13 2-3 0-0 13-14 27-60 7-19 23-35	53.8% 66.7% 0.0% 92.9% 45.0% 36.8% 65.7%
12 4 5 21 2 20 Tear	Tyrin Lawrence ( Trey Thomas ( ) Jordan Wright Ezra Marijon Liam Robbins Noah Shelby Emmanuel Ansong m	33: 3 18: 29: 32: 28: 08: 11:	34 3- 54 0 15 4 21 8- 14 6 12 1 30 1	11 -2 -9 13 -8 -1 -2	1-3 0-1 3-4 0-0 0-0 1-1 0-0 7-19	3-7 0-0 2-4 8-9 10-15 0-0 0-0	0 1 0 0 3 0 1 1	3 1 3 4 4 0 2 2 30	3 2 3 4 7 0 3 3 4	1 0 4 3 1 0 0	4 0 2 6 10 0 0	10 0 13 24 22 3 2 0 84	0 0 3 3 4 0 0	0 0 3 3 0 0 1 2 13	0 0 0 0 1 0 0 3	0 0 0 0 6 0 1	1 0 0 0 0 0 0	-3 -5 6 11 10 10 3	3PT% FT% :OTFG% 3PT% FT% GM FG% 3PT% FT%	2-9 7-13 2-3 0-0 13-14 27-60 7-19 23-35	53.8% 66.7% 0.0% 92.9% 45.0% 36.8% 65.7%
12 4 5 21 2 20 Tear	Tyrin Lawrence ( Trey Thomas ( Jordan Wright Ezra Manjon Llam Robbins Noat Sheby Emmanuel Ansong m July USC	33: 18: 29: 32: 28: 08: 11: 7 (1	04 3- 54 0 15 4 21 8- 14 6 12 1 30 1	111 -2 -9 13 -8 -1 -2 -60	1-3 0-1 3-4 0-0 0-0 1-1 0-0 7-19	3-7 0-0 2-4 8-9 10-15 0-0 0-0 23-35	0 1 0 0 3 0 1 1	3 1 3 4 4 0 2 2 30	3 2 3 4 7 0 3 3 3 44 44 SC 14 32	1 0 4 3 1 0 0 0 15 15 17 11 36	4 0 2 6 10 0 0	10 0 13 24 22 3 2 0 84	0 0 3 3 4 0 0 Te	0 0 3 3 0 0 1 2 13 Perhn	0 0 0 1 0 0 0 3 ical	0 0 0 0 6 0 1	1 0 0 0 0 0 0 0 1 1 Is::N	-3 -5 6 11 10 10 3	3PT% FT% :OTFG% 3PT% FT% GM FG% 3PT% FT%	2-9 7-13 2-3 0-0 13-14 27-60 7-19 23-35	53.8% 66.7% 0.0% 92.9% 45.0% 36.8% 65.7%
12 4 5 21 2 20 Tear Tota	Tyrin Lawrence	33: 18: 29: 32: 28: 08: 11: 7 (1	04 3- 54 0 15 4 21 8- 14 6 12 1 30 1 27	111 -2 -9 13 -8 -1 -2 -60	1-3 0-1 3-4 0-0 0-0 1-1 0-0 7-19	3-7 0-0 2-4 8-9 10-15 0-0 0-0	0 1 0 0 3 0 1 1	3 1 3 4 4 0 2 2 30	3 2 3 4 7 0 3 3 44	1 0 4 3 1 0 0 15 /AN 11	4 0 2 6 10 0 0	10 0 13 24 22 3 2 0 84	0 0 3 3 4 0 0	0 0 3 3 0 0 1 2 13	0 0 0 0 1 0 0 3	0 0 0 0 6 0 1	1 0 0 0 0 0 0	-3 -5 6 11 10 10 3	3PT% FT% :OTFG% 3PT% FT% GM FG% 3PT% FT%	2-9 7-13 2-3 0-0 13-14 27-60 7-19 23-35	53.8% 66.7% 0.0% 92.9% 45.0% 36.8% 65.7%
12 4 5 21 2 20 Tear Tota	Tyrin Lawrence   C	333 3 18: 3 18: 29: 32: 28: 08: 11:	04 3- 54 0 15 4 21 8- 14 6 12 1 30 1 27	111 -2 -9 13 -8 -1 -2 -60	1-3 0-1 3-4 0-0 0-0 1-1 0-0 7-19 Poir Turr Pair Sec	3-7 0-0 2-4 8-9 10-15 0-0 0-0 23-35	0 1 0 0 3 0 1 1 1	3 1 3 4 4 0 2 2 30	3 2 3 4 7 0 3 3 3 44 44 SC 14 32	1 0 4 3 1 0 0 0 15 15 17 11 36	4 0 2 6 10 0 0	10 0 13 24 22 3 2 0 84	0 0 3 3 4 0 0 13 Te	0 0 3 3 0 0 1 2 13 echn	0 0 0 0 1 0 0 0 ical	0 0 0 0 6 0 1	1 0 0 0 0 0 0 0 1 Is::N	-3 -5 6 11 10 10 3	3PT% FT% :OTFG% 3PT% FT% GM FG% 3PT% FT%	2-9 7-13 2-3 0-0 13-14 27-60 7-19 23-35	53.8% 66.7% 0.0% 92.9% 45.0% 36.8% 65.7%
12 4 5 21 2 20 Tear Tota Bigg Best Leac	Tyrin Lawrence   C	3333 3 18: 29: 32: 28: 08: 11: 7 (1	04 3- 54 0 15 4 21 8- 14 6 12 1 30 1 27	111 -2 -9 13 -8 -1 -2 -60	1-3 0-1 3-4 0-0 0-0 1-1 0-0 7-19 Poir Turr Pair Sec	3-7 0-0 2-4 8-9 10-15 0-0 0-0 23-35 att sfrom overs att	0 1 0 0 3 0 1 1 1	3 1 3 4 4 0 2 2 30	3 2 3 4 7 0 3 3 3 44 44 SSC 114 322 8	1 0 4 3 1 0 0 15 15 15 16 6	4 0 2 6 10 0 0	10 0 13 24 22 3 2 0 84	0 0 3 3 4 0 0 Te	0 0 3 3 0 0 1 2 13 Perhn	0 0 0 1 0 0 0 3 ical	0 0 0 0 6 0 1	1 0 0 0 0 0 0 0 1 1 Is::N	-3 -5 6 11 10 10 3	3PT% FT% :OTFG% 3PT% FT% GM FG% 3PT% FT%	2-9 7-13 2-3 0-0 13-14 27-60 7-19 23-35	53.8% 66.7% 0.0% 92.9% 45.0% 36.8% 65.7%

#### **GAME 15**

NCAA						01/07		olonial I				bia								Attenda	ance: 10,704
							2022	-23 MG	uz B	ES ES	Dall				Officia	ás: Ba	rt Leno	c. OI	andis Poole	. Vladinir V	/oyard-Tadal
Tennessee - 85		Re	cord: 1	3-2 (3-0)																	.,
			FG	3P	FT		bou		Fo		ΤP	AS	то	ST		cks	46	Γ		ng By Po	
NO. Name	_	Min	M-A	M-A	M-A		DR		PF					-	BS	BA		13	# FG%	17-28	60.7%
Julian Phillips     Olivier Nkamhoua	F		3-4	1-1	1-2	0	6	10	2	1	8 21	1	0	1	0	0	27 29	ı	3PT% FT%	5-8	62.5%
33 Uros Plavsic	F		3-5	0-0	0-0	4	4	8	2	2	6	0	1	0	0	1	4	١.,	nd FG%		0.010
4 Tyreke Key	G		1-7	1-4	0-0	1	3	4	3	2	3	2	2	0	0	0	23	2	** FG% 3PT%	18-40 5-14	45.0% 35.7%
25 Santiago Vescovi	G		5-9	2-4	0-0	0	4	4	3	2	12	4	0	2	0	1	26	ı	3P1%	1-2	50%
Jonas Aidoo		19:41	6-9	2-3	1-2	1	2	3	1	1	15	1	2	1	2	0	23		M FG%	35-68	51.5%
5 Zakai Zeigler		19:10	1-5	1-2	0-0	0	3	3	3	1	3	8	2	4	0	1	24	ľ	3PT%	10-22	45.5%
15 Jahmai Mashack		16:17	0-6	0-2	0-0	1	2	3	2	0	0	0	2	4	1	2	12	ı	FT%	5-7	71.4%
30 Josiah-Jordan James		17:31	4-9	2-5	2-2	1	2	3	0	1	12	2	1	0	0	0	27	_	Dead	Ball Rebo	ounds: 0, 0
11 Tobe Awaka		10:55	2-4	0-0	1-1	4	2	6	2	1	5	1	1	0	0	0	20				
1 B.J. Edwards		03:34	0-0	0-0	0-0	0	1	1	0	0	0	0	0	0	0	0	3				
31 Isaiah Sulack		01:11	0-0	0-0	0-0	1	0	1	0	0	0	0	1	0	0	0	-2				
35 Colin Coyne		01:11	0-0	0-0	0-0	0	0	0	0	0	0	0	0	0	0	0	-1				
Team			•		•	1	0	1			0		0								
Totals			35-68	10-22	5-7	18	30	48	18	11	85	19	14	13	3	5	43				
												Te	chn	ical	Fou	ls::N	ONE				
South Carolina - 42		De	cord: 7-	9 (0.2)																	
South Carolina - 42		1	FG	3P	FT	R	ebou	ınds	Fo	uls					Blo	cks		г	Shooti	ng By Pe	eriod
NO. Name		Min	M-A	M-A	M-A		DR		PF	FD	TP	AS	то	ST	BS	ВА	+/-	1	# FG%	7-27	25.9%
10 Hayden Brown	F	19:53	2-3	0-1	2-2	0	2	2	4	3	6	1	1	2	1	n	-22	ľ	3PT%	1-13	7.7%
23 Gregory "GG" Jackso	n II F	21:40	0-8	0-4	0-0	0	1	1	1	1	0	0	4	0	0	0	-33	ı	FT%	6-6	100%
Reniamin Bosmans-			0-1	0-0	0-0	1	1	2	3	0	0	0	0	0	0	0	-18		nd FG%	5-21	23.8%
31 Verdonk	F	1				1.			1									ľ	3PT%	3-13	23.1%
2 Chico Carter, Jr.	G		1-5	1-5	2-2	0	3	3	1	3	5	1	4	2	1	0	-29	ı	FT%	8-9	88.9%
5 Meechie Johnson	G		6-16	1-9	6-6	0	2	2	0	5	19	1	5	2	0	0	-37	G	M FG%	12-48	25.0%
33 Josh Gray		16:07	1-3	0-0	0-0	5	0	5	1	1	2	0	1	2	0	0	-23	ı	3PT%	4-26	15.4%
12 Zachary Davis		13:25	0-2	0-1	0-0	0	2	2	0	0	0	2	0	1	2	1	-12	ı	FT%	14-15	93.3%
Jacobi Wright     Tre-Vaugho Minott		25:51	1-4	1-3	4-4	0	0	0	0	3	7	0	1	0	0	0	-28		Dead	Ball Rebo	ounds: 0, 3
		05:00	0-0	0-0	0-1	0	1	1	0	1	0	0	0	0	1	2	-3				
30 Daniel Hankins-Sanfor 44 Ford Cooper Jr.	ď	08:50	1-3	1-1	0-0	0	1	1	1	1	0	0	0	1	0	0	-12				
21 Ja'Von Benson		02:06	0-0	0-0	0-0	0	0	0	0	0	0	0	0	0	0	0	0				
Team		02.00	0-0	0-0	0-0	1	1	2	U	U	0	٥	1	U	U	U	U				
			12-48	4-26		7	•	21			42		·				- 10				
Totals			12-48	4-26	14-15	1	14	21	11	18	42	5	18	10	5	3	-43				
												Te	echn	iical	Fou	Is::N	ONE				
TEN	_	USC	;	Points	from		TE	мПн	SC			bv F			-	_					
Biggest lead 45 (2 <sup>nd</sup>	1:24)	0 (1 <sup>st</sup> 20		Turnov			20		4	Pe	fiod										
Best Scoring Run 15(2 <sup>nd</sup>		5/2 <sup>nd</sup> 4		Paint	CIS	_	36		6	L		1st	2r	nd	TOT	Ц					
Lead Changes	0.33)	JĮZ 4	.41)	Secon	1 Cha	maa	20		2	T	EN	43	4	2	85						
Times Tied	0		$\rightarrow$	Fast B		IIICC	8		ŝ	⊢		_	+	_		4					
Time with Lead 39:1		00:0	0	Bench	cans		35		2	U	SC	21	2	1	42						
Time with Lead 39.1	4	00.0	U	bencn			30	)   '	2	ᆫ			_	_							
E LIVESTATS																					

<u>a Livestats</u>







#### **GAME 16** Columbia, S.C.

Colonial Life Arena Jan. 14, 2023 Gamecocks win at Rupp for first time

since 2009 ; Johnson scores career-high 26

**LEXINGTON, Ky.** – Meechie Johnson hit six 3-pointers and scored a career-high 26 points to lead South Carolina over Kentucky 71-68, winning at Rupp Arena for the first time in 14 years and giving coach Lamont Paris his first SEC victory.

The win was just the third for the Gamecocks (8-8, 1-2) in 31 games at Kentucky (10-6, 1-3) and the first at Rupp Arena since January 2009.

Kentucky had its SEC-leading 28-game home win streak snapped in what has been a decidedly disappointing start to the season with its worst start in SEC play since 1986-87.

Gregory "GG" Jackson II added 16 points for the Gamecocks, who shot 48%, making 11 of 20 3-point attempts, outscoring the Wildcats 21-12 on second-chance points and surviving 15 turnovers.

Oscar Tshiebwe scored 19 points and grabbed 12 rebounds, his ninth double this season for Kentucky, CJ Fredrick added 14 points and Antonio Reeves 13, both off the bench. The Wildcats shot 51% but made just 3 of 10 from the arc and 7 of 14 from the line.

Kentucky was missing forward Jacob Toppin with a right shoulder injury and guard Cason Wallace left midway through the first half with a lower back issue. Both are double-figure scorers. Toppins status is day-to-day to-day.

South Carolina led throughout and was up by 12 with 13 minutes remaining. Kentucky made a couple of runs at the Gamecocks and got within a point with 51 seconds to go after a 10-0 surge with Reeves and Fredrick hitting 3-pointers. Johnson then lost an inbounds pass out of bounds with 20.2 left, the fourth turnover during the Wildcats' run. But Kentucky missed a pair of 3-point attempts to end the game.

Both teams were coming off lopsided losses to top-10 teams, Kentucky falling to Alabama 78-52 and South Carolina losing to Tennessee 85-42. But only the Gamecocks responded at the start, taking a 21-6 lead in the first seven minutes and a 42-32 halftime edge after shooting 57% with Johnson scoring 16 points.





#### **GAME 17**

Columbia, S.C. Colonial Life Arena Jan. 14, 2023

Aggies dominated on the glass, key to their victory Saturday at CLA

COLUMBIA, S.C. - Wade Taylor IV knocked down 8 of his 10 shots from the field, with his only misses coming from behind the 3-point arc where he was 4 of 6, and Texas A&M led wire-to-wire in a 94-53 rout of South Carolina on Saturday.

The Aggies exploded out of the gate, racing to a 32-9 lead with 7:30 left in the first half before the Gamecocks could reach double digits and led, 50-18 by intermission. Texas A&M shot 34 of 62 from the field (54.8%) including 9 of 20 from distance and converted 17 of 21 from the line en route to its sixth straight win.

Taylor finished with 20 points to lead Texas A&M. Julius Marble and Dexter Dennis added 14 and 13 points, respectively. Henry Coleman III posted a double-double with 12 points and 11 rebounds and Khalen Robinson chipped in 12 points off the bench. In all, a dozen players figured in the scoring for the Aggies.

Zachary Davis had 13 points to lead South Carolina (8-9, 1-3 Southeastern Conference), which shot 19 of 50 from the field (38%), including 6 of 22 from long range. Meechie Johnson had 11 points and three assists.

Texas A&M snapped a six-game losing streak to South Carolina. The last five losses to the Gamecocks have been by double-digits.

Texas A&M knocked off Florida 66-63 on the road on Jan. 4 for the program's first-ever win at Gainesville and plays host for the rematch Wednesday in College Station. South Carolina plays host to Ole Miss Tuesday.





#### **GAME 18**

Columbia, S.C. Colonial Life Arena Jan. 17, 2023 Ole Miss out-rebounded South Carolina 43-31 and made 10 3s

COLUMBIA, S.C. (AP) - Matthew Murrell made five 3-pointers and scored 23 points, Jayveous McKinnis had 14 points and 10 rebounds and Mississippi beat South Carolina 70-58 on Tuesday night for the Rebels' first SEC victory this season.

It was the first SEC win for Ole Miss (9-9, 1-5) since beating Georgia on Feb. 19 before losing its final four conference games last season.

Murrell scored 16 of his points in the second half, including 3-pointers on back-to-back possessions to extend the Ole Miss lead to 55-42 with 4:16 left. He finished two points shy of his season high.

Freshman Amaree Abram added eight points and James White, making his second career start, had seven points for Ole Miss, which plays No. 25 Arkansas on Saturday.

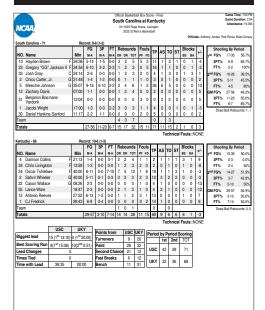
Ole Miss led 30-20 at the break after holding South Carolina to 30% shooting. The Gamecocks went seven-plus minutes without making a field goal and closed the half making just two of their final 14 shots.

Ole Miss went on a 10-0 run in the second half, with five straight points from TJ Caldwell, to take a 45-31 lead with 11 minutes left.

Star freshman Gregory Jackson II scored 15 points on 5-of-20 shooting and Chico Carter Jr. added 12 points for South Carolina (8-10, 1-4). The Gamecocks shot 37% from the field and were out-rebounded 43-31.

#### **GAME 16**

<u>LIVESTATS</u>



#### **GAME 17**

<u> LIVESTATS</u>

						-	Offici:	al Bask	ets:	Ber	Son	re - F	inal	_	_	_	_	_			me: 600 Pl
	<b>\</b>							A&N													uration: 1:49
ANTHE	•							/23 Col						•						Attend	ance: 10,883
WC44	Z.							2022-2													
																	Off	icials:	Tony Greene, C	Owen Short	t, Wi Howard
Texas A&M	1 - 94		Re	cord: 12						_		_	_	_	_	_		_			
NO. Nam			Min	FG M-A	3P	FT		eboui	nds TOT	Fo	uls	TP	AS	то	ST	Blo	cks	4/-	Shoot 1st FG%	ing By P 18-35	eriod 51.4%
		n III F		6-9	0-0	0-0	5	6	11	1	0		3	1	2	U BS	1	38	1 <sup>34</sup> PG%		46.2%
	ry Colema											12									
34 Juliu		F		4-8	0-1	6-7	0	0	0	3	5	14	0	1	1	2	0	20	FT%	8-8	100%
	ter Dennis	G		5-7	2-4	1-1	3		8	0	1	13	0	1	1	0	0	34	2 <sup>nd</sup> FG%	16-27	59.3%
	de Taylor IV			8-10	4-6	0-0	2		5	1	1	20	3	2	0	0	0	41	3PT%	3-7	42.9%
	ece Radfor			2-9	0-1	0-0	3	3	6	2	2	4	3	1	1	0	0	31	FT%	9-13	69.2%
	ersson Ga	rcia	16:50	0-0	0-0	2-2	2		3	2	1	2	2	0	0	0	0	23		34-62	54.8%
	re Gordon		17:48	2-4	1-1	0-0	0		1	2	0	5	1	0	1	0	1	13	3PT%		45.0%
	den Hefne		14:28	2-4	2-4	0-0	0		1	1	0	6	3	1	1	0	0	10	FT%	17-21	81.0%
	omon Wasi		17:31	1-2	0-0	1-2	2		6	2	1	3	0	1	0	2	0	5	Dead	Ball Reb	ounds: 1, 0
	len Robins	on	10:24	3-4	0-1	6-7	1		3	2	5	12	1	2	0	0	0	-2			
3 Erik			03:57	0-2	0-2	0-0	0		0	0	0	0	0	0	0	0	0	-4			
31 Javo	onte Brown	1	03:56	1-3	0-0	0-0	2	0	2	0	0	2	0	0	0	0	0	-4			
22 Davi	in Watkins		01:57	0-0	0-0	1-2	0	0	0	0	1	1	0	0	1	0	0	0			
Team							0	2	2			0		1							
Totals				34-62	9-20	17-21	20	28	48	16	17	94	16	11	8	4	2	41			
													Te	echn	ical	Fou	s::N	ONE			
South Card	olina - 53		Re	cord: 8-																	
				FG	3P	FT		boun		Fo		TP	AS	5	ST	Blo		4		ing By P	
NO. Nam			Min	M-A	M-A	M-A	OR		тот	PF					•	BS	BA		1st FG%	7-24	29.2%
		Jackson II F		2-13	0-6	1-2	1		3	2	2	5	1	1	1	1	1	-40	3PT%	2-11	18.2%
33 Josh		C		1-2	0-0	0-0	0		1	3	1	2	0	0	0	1	0	-20	FT%	2-4	50%
	co Carter, c			4-9	0-2	0-0	0		0	2	1	8	2	2	1	0	0	-46	2 <sup>nd</sup> FG%	12-26	46.2%
	echie Johns			3-8	3-7	2-2	0		2	0	2	11	3	3	0	0	1	-45	3PT%	4-11	36.4%
	hary Davis	G	21:42	4-6	1-2	4-5	0	2	2	3	5	13	1	2	2	0	1	-26	FT%	7-9	77.8%
	obi Wright		24:38	1-4	0-1	2-4	0	1	1	1	2	4	1	0	2	0	0	-8	GM FG%	19-50	38.0%
31 Benj	jamin Bosr	mans-	13:44	0-1	0-0	0-0	0	1	1	2	2	0	1	2	0	0	1	-17	3PT%	6-22	27.3%
veid																			FT%	9-13	69.2%
	iel Hankins		15:54	2-4	0-1	0-0	2		3	1	1	4	0	1	0	0	0	-20	Dead	Ball Reb	ounds: 2, 0
	d Cooper J		09:52	2-3	2-3	0-0	1		1	2	0	6	0	1	0	0	0	9			
	Vaughn M	inott	02:00	0-0	0-0	0-0	0		0	0	0	0	0	0	0	0	0	6			
	Sparkman		03:57	0-0	0-0	0-0	1		2	1	0	0	0	0	1	0	0	4			
	on Bensor	1	01:57	0-0	0-0	0-0	0		0	0	0	0	0	0	0	0	0	-2			
Team							0		0			0		0							
Totals				19-50	6-22	9-13	5	11	16	17	16	53	9	12	7	2	4	-41			
													Te	echn	ical	Fou	s::N	ONE			
		M&A	USC		Points	from		A&N	n us	20	n-	riod	b #		10.		-				
Biggest le	ead	46 (2 <sup>nd</sup> 3:38)	0 (1#20		Turno			18	2		re	1100	15			TO					
Best Sco	ring Run	9(1 <sup>st</sup> 12:48)	7(2 <sup>nd</sup> 2	:33)	Paint			38	1	6	Н		-	+		_	-				
Lead Cha			_		Secor	nd Cha	nce	27	1	7	А	&M	50	4	4	94					
Times Tie		- 0				reaks		10	1	7	Н	_	-	+	_	_	+				
		39:28	00:0		Bench		_	31	1		U	SC	18	3	5	53					
Time with				•		_	_		١.	_	_						_				
					Dello				٠.	7	ᆫ		_				_				

#### **GAME 18**

	D					Ċ	Ole N	Aiss a 23 Ostor 2022-23	t Sou	uth (	Card a, Cal				Offi	icials	Terry	Ogle	sby, Olandi	Atter	Ouration:
le N	Aiss - 70		R	ecord:						_			_	_		_	_	-			
				FG	3P	FT		boun				AS	то	ST		ocks	+/-	Ш	Shootin		
	Name		Min	M-A	M-A	M-A		DR T		F FD	_	_			BS	BA		12		11-26	42.3
00	Jayveous McKi		25:03	5-7	0-0	4-4	3		10 1		14	0	0	0	1	0	11	Ш	3PT%	5-13	38.5
	Jaemyn Braket		32:22	2-6	0-2	4-6	2		6 4		8	4	1	0	0	0	13	Ш	FT%	3-4	75
	Amaree Abram		27:46	2-5	2-3	2-4	0		5 4		8	3	3	0	0	0	3	2	ndFG%	12-24	50.0
5	James White	G	27:37	3-6	1-2	0-2	0	4	4 2		7	3	1	1	1	0	6	Ш	3PT%	5-11	45.5
11	Matthew Murrel	ll G	35:52	8-15	5-11	2-6	1	8	9 0	5	23	3	3	0	0	0	8	ш	FT%	11-22	50
3	Myles Burns		14:55	0-2	0-2	0-2	1	4	5 0	1.1	0	1	0	2	0	0	6	G	MFG%	23-50	46.0
21	Robert Allen		12:39	0-1	0-0	2-2	0	3	3 3	2	2	2	1	0	1	1	-1	Ш	3PT%		41.7
14	Tye Fagan		01:23	0-0	0-0	0-0	0	0	0 0	0	0	1	0	0	0	0	-3	L	FT%	14-26	53.8
	Josh Mballa		02:47	0-0	0-0	0-0	0	0	0 1	0	0	0	0	0	0	0	2		Dead B	all Rebo	unds: 5
2	T.I.Caldwell		14:31	3-7	2-4	0-0	0	1	1 1	0	8	1	3	0	0	0	12				
10	Theo Akwuha		05:05	0-1	0-0	0-0	0		0 0		0	0	0	0	0	0	3				
Fear	m					1	0	0	0	_	0	Ė	0	Ť	-	Ť	-				
ota				23-50	10-24	14-26				6 20		18	12	3	3	1	12				
	#5			23-30	10-24	14-20			13	0 20	10		12	3	3	- 1					
outi	h Carolina - 58		R	ecord: 1		4)						Te	chn	ical	Foul	ls: N	ONE				
				FG	3P	FT		ound			ΤP		_	ST	Blo	cks	e/-	L.	Shootin		
NO.	. Name		Min	FG M-A	3P M-A	FT M-A	OR	DR TO	T PF	FD		AS	то	ST	Blo	cks BA	+/-	1°	st FG%	8-27	29.6
<b>NO</b> .	Name Hayden Brown		Min 20:50	FG M-A 4-7	3P M-A 0-2	FT M-A 1-2	OR I	2 2	T PF	FD 3	9	AS 1	<b>TO</b>	ST 1	Blo BS	cks BA	+/-	15			29.6 18.2
NO. 10 23	Name Hayden Brown Gregory "GG" .	Jackson II F	Min 20:50 35:56	FG M-A 4-7 5-20	3P M-A 0-2 2-8	FT M-A 1-2 3-5	0 0	2 2 7 7	5 0	FD 3	9	<b>AS</b> 1	TO 1	<b>ST</b>	Blo BS 0	cks BA 0	+/- -10 -7	ľ	st FG% 3PT% FT%	8-27 2-11 2-4	29.6 18.2 50
NO. 10 23 33	Name Hayden Brown Gregory "GG" Josh Gray	Jackson II F	Min 20:50 35:56 12:49	FG M-A 4-7 5-20 2-3	3P M-A 0-2 2-8 0-0	FT M-A 1-2 3-5 0-0	0 0 0	2 2 7 7 2 2	5 0 2	3 4 0	9 15 4	AS 1 3	1 1 0	ST 1 1	Blo BS 0 0	cks BA 0 1	+/- -10 -7 0	ľ	st FG% 3PT% FT% ndFG%	8-27 2-11 2-4 14-33	29.6 18.2 50 42.4
NO. 10 23 33 2	Name Hayden Brown Gregory "GG" Josh Gray Chico Carter,	Jackson II F C Jr. G	Min 20:50 35:56 12:49 37:06	FG M-A 4-7 5-20 2-3 5-10	3P M-A 0-2 2-8 0-0 2-4	FT M-A 1-2 3-5 0-0 0-0	0 0 0 0	2 2 7 7 2 2 3 4	5 0 2 5	3 4 0 2	9 15 4 12	AS 1 3 1 2	1 1 0 2	ST 1 1 0	Blo BS 0 0 1	0 1 0	+/- -10 -7 0 -9	ľ	st FG% 3PT% FT%	8-27 2-11 2-4	29.6 18.2 50 42.4 30.8
10 23 33 2 5	Name Hayden Brown Gregory "GG" , Josh Gray Chico Carter, , Meechie Johns	Jackson II F C Jr. G son G	Min 20:50 35:56 12:49 37:06	FG M-A 4-7 5-20 2-3	3P M-A 0-2 2-8 0-0	FT M-A 1-2 3-5 0-0	0 0 0 0	2 2 7 7 2 2	5 0 2	3 4 0	9 15 4	AS 1 3	1 1 0	ST 1 1	Blo BS 0 0	cks BA 0 1	+/- -10 -7 0	2	st FG% 3PT% FT% nd FG% 3PT% FT%	8-27 2-11 2-4 14-33 4-13 6-9	29.6 18.2 50 42.4 30.8 66.7
10 23 33 2 5	Name Hayden Brown Gregory "GG" Josh Gray Chico Carter,	Jackson II F C Jr. G son G	Min 20:50 35:56 12:49 37:06	FG M-A 4-7 5-20 2-3 5-10	3P M-A 0-2 2-8 0-0 2-4	FT M-A 1-2 3-5 0-0 0-0	0 0 0 0 1	2 2 7 7 2 2 3 4	5 0 2 5	3 4 0 2	9 15 4 12	AS 1 3 1 2	1 1 0 2	ST 1 1 0	Blo BS 0 0 1	0 1 0	+/- -10 -7 0 -9	2	ST FG% 3PT% FT% nd FG% 3PT%	8-27 2-11 2-4 14-33 4-13	29.6 18.2 50 42.4 30.8 66.7 36.7
NO. 10 23 33 2 5	Name Hayden Brown Gregory "GG", Josh Gray Chico Carter, Meechie Johns Benjamin Bosr Verdonk	Jackson II F C Jr. G son G	Min 20:50 35:56 12:49 37:06 34:15	FG M-A 4-7 5-20 2-3 5-10 2-10	3P M-A 0-2 2-8 0-0 2-4 1-7	FT M-A 1-2 3-5 0-0 0-0 0-0	0 0 0 1 1	2 2 7 7 2 2 3 4 3 4	5 0 2 5 2	3 4 0 2 2	9 15 4 12 5	1 3 1 2 1	1 1 0 2 2	1 1 0 1	Blo BS 0 0 1 0	0 1 0 1 0	+/- -10 -7 0 -9 -19	2	st FG% 3PT% FT% nd FG% 3PT% FT%	8-27 2-11 2-4 14-33 4-13 6-9 22-60	29.6 18.2 50 42.4 30.8 66.7 36.7 25.0
NO. 10 23 33 2 5 31	Hayden Brown Gregory "GG" . Josh Gray Chico Carter, . Meechie Johns Benjamin Bosr Verdonk Jacobi Wright	Jackson II F C Jr. G son G	Min 20:50 35:56 12:49 37:06 34:15 13:06	FG M-A 4-7 5-20 2-3 5-10 2-10 0-0	3P M-A 0-2 2-8 0-0 2-4 1-7 0-0	FT M-A 1-2 3-5 0-0 0-0 0-0 4-6	0 0 0 0 1 1 0	DR TO 2 2 7 7 2 2 3 4 3 4 1 1	5 0 2 5 2 1	3 4 0 2 2	9 15 4 12 5 4	AS 1 3 1 2 1 1 1	1 1 0 2 2	1 1 0 1 1	Blo BS 0 0 1 0 0 0	0 1 0 1 0 0 0	+/- -10 -7 0 -9 -19 -6	2	st FG% 3PT% FT% ad FG% 3PT% FT% MFG% 3PT% FT%	8-27 2-11 2-4 14-33 4-13 6-9 22-60 6-24	29.6 18.2 50 42.4 30.8 66.7 25.0 61.5
NO. 10 23 33 2 5 31 1 12	Name Hayden Brown Gregory "GG", Josh Gray Chico Carter, Meechie Johns Benjamin Bosr Verdonk	Jackson II F C Jr. G son G mans-	Min 20:50 35:56 12:49 37:06 34:15 13:06 24:31	FG M-A 4-7 5-20 2-3 5-10 2-10 0-0 1-4	3P M-A 0-2 2-8 0-0 2-4 1-7 0-0 1-3	FT M-A 1-2 3-5 0-0 0-0 0-0 4-6 0-0	0 0 0 1 1 0 0 1 1 1 0 1 1	DR TO 2 2 7 7 2 2 3 4 3 4 1 1	5 0 2 5 2 1	3 4 0 2 2 3	9 15 4 12 5 4 3	AS 1 3 1 2 1 1 0	1 1 0 2 2 3	ST 1 1 0 1 1 1 0 0	Blo BS 0 0 1 0 0	0 1 0 0 1 1 0 1	+/- -10 -7 0 -9 -19 -6 -16	2	st FG% 3PT% FT% ad FG% 3PT% FT% MFG% 3PT% FT%	8-27 2-11 2-4 14-33 4-13 6-9 22-60 6-24 8-13	29.6 18.2 50 42.4 30.8 66.7 25.0 61.5
NO. 10 23 33 2 5 31 1 12 30	Name Hayden Brown Gregory "GG". Josh Gray Chico Carter, Meechie Johns Benjamin Bor Verdonik Jacobi Wright Zachary Davis Daniel Hankins	Jackson II F C Jr. G on G mans-	Min 20:50 35:56 12:49 37:06 34:15 13:06 24:31 17:09 04:05	FG M-A 4-7 5-20 2-3 5-10 2-10 0-0 1-4 3-4 0-2	3P M-A 0-2 2-8 0-0 2-4 1-7 0-0 1-3 0-0 0-0	FT M-A 1-2 3-5 0-0 0-0 0-0 4-6 0-0 0-0 0-0	0 0 0 1 1 0 0 1 0 0 1 0 0 1 0 0 0 0 0 0	2 2 7 7 2 2 3 4 3 4 1 1 1 1 3 4 1 1 1	5 0 2 5 2 1 2 3 0	80 3 4 0 2 2 3 2 0 0	9 15 4 12 5 4 3 6 0	AS 1 3 1 2 1 1 0 0 0 0	1 1 0 2 2 3 0 0	1 1 0 1 1 1 0 0	Blo BS 0 0 1 0 0 0 0 0	0 1 0 0 1 0 0 0 0 0 0 0 0 0 0 0 0 0 0 0	+/10 -7 0 -9 -19 -6 -16 5 3	2	st FG% 3PT% FT% ad FG% 3PT% FT% MFG% 3PT% FT%	8-27 2-11 2-4 14-33 4-13 6-9 22-60 6-24 8-13	29.6 18.2 50 42.4 30.8 66.7 25.0 61.5
10 23 33 2 5 31 1 12 30 44	Name Hayden Brown Gregory "GG", Josh Gray Chico Carter, Meechie Johns Benjamin Bosr Verdonk Jacobi Wright Zachary Davis Daniel Hankins Ford Cooper Ji	Jackson II F C Jr. G on G mans-	Min 20:50 35:56 12:49 37:06 34:15 13:06 24:31 17:09	FG M-A 4-7 5-20 2-3 5-10 2-10 0-0 1-4 3-4	3P M-A 0-2 2-8 0-0 2-4 1-7 0-0 1-3 0-0	FT M-A 1-2 3-5 0-0 0-0 0-0 4-6 0-0 0-0	0 0 0 0 1 1 0 0 0 0 0 0 0 0 0 0 0 0 0 0	0R TO 2 2 7 7 2 2 3 4 3 4 1 1 1 1 3 4 1 1 0 0	5 0 2 5 2 1 2 3	3 4 0 2 2 3 2	9 15 4 12 5 4 3 6 0	AS 1 3 1 2 1 1 0 0	1 1 0 2 2 3 0 0 0	ST 1 1 0 1 1 1 0 0 0	Blo BS 0 0 1 0 0 0 0	0 1 0 0 1 0 0 1 0 0 1 0 0 0 0 0 0 0 0 0	+/- -10 -7 0 -9 -19 -6 -16 5	2	st FG% 3PT% FT% ad FG% 3PT% FT% MFG% 3PT% FT%	8-27 2-11 2-4 14-33 4-13 6-9 22-60 6-24 8-13	29.6 18.2 50 42.4 30.8 66.7 25.0 61.5
NO. 10 23 33 2 5 31 1 12 30 44 Tear	Name Hayden Brown Gregory "GG", Josh Gray Chico Carter, Meechie Johns Benjamin Bosr Verdonk Jacobi Wright Zachary Davis Daniel Hankins Ford Cooper Ju	Jackson II F C Jr. G on G mans-	Min 20:50 35:56 12:49 37:06 34:15 13:06 24:31 17:09 04:05	FG M-A 4-7 5-20 2-3 5-10 2-10 0-0 1-4 3-4 0-2 0-0	3P M-A 0-2 2-8 0-0 2-4 1-7 0-0 1-3 0-0 0-0 0-0	FT M-A 1-2 3-5 0-0 0-0 0-0 4-6 0-0 0-0 0-0 0-0	0R 1 0 0 1 1 0 0 1 1 0 2	2 2 7 7 2 2 3 4 3 4 1 1 1 1 3 4 1 1 0 0 0 3 5	5 0 2 5 2 1 2 3 0 0 0	3 4 0 2 2 3 2 0 0 0	9 15 4 12 5 4 3 6 0 0	AS 1 3 1 2 1 1 0 0 0 0 0	1 1 0 2 2 3 0 0 0 0 0 0	1 1 0 1 1 1 0 0 1 0	Blo 88 0 0 1 0 0 0 0 0 0	0 1 0 0 0 0 0 0 0 0 0 0 0 0 0 0 0 0 0 0	+/10 -7 0 -9 -19 -6 -16 5 3 -1	2	st FG% 3PT% FT% ad FG% 3PT% FT% MFG% 3PT% FT%	8-27 2-11 2-4 14-33 4-13 6-9 22-60 6-24 8-13	29.6 18.2 50 42.4 30.8 66.7 25.0 61.5
NO. 10 23 33 2 5 31 1 12 30 44 Tear	Name Hayden Brown Gregory "GG", Josh Gray Chico Carter, Meechie Johns Benjamin Bosr Verdonk Jacobi Wright Zachary Davis Daniel Hankins Ford Cooper Ju	Jackson II F C Jr. G on G mans-	Min 20:50 35:56 12:49 37:06 34:15 13:06 24:31 17:09 04:05	FG M-A 4-7 5-20 2-3 5-10 2-10 0-0 1-4 3-4 0-2 0-0	3P M-A 0-2 2-8 0-0 2-4 1-7 0-0 1-3 0-0 0-0 0-0	FT M-A 1-2 3-5 0-0 0-0 0-0 4-6 0-0 0-0 0-0	0R 1 0 0 0 1 1 1 0 0 1 0 0 2	0R TO 2 2 7 7 2 2 3 4 3 4 1 1 1 1 3 4 1 1 0 0	5 0 2 5 2 1 2 3 0 0 0	3 4 0 2 2 3 2 0 0 0	9 15 4 12 5 4 3 6 0	AS 1 3 1 2 1 1 0 0 0 0 0 9	TO  1 1 0 2 2 3 0 0 0 0 9	ST 1 1 0 1 1 1 0 0 1 0 0 6	Blo BS 0 0 1 0 0 0 0 0 0 0 0 1	0 1 0 0 0 0 0 3	+/10 -7 0 -9 -19 -6 -16 5 3 -1	2	st FG% 3PT% FT% ad FG% 3PT% FT% MFG% 3PT% FT%	8-27 2-11 2-4 14-33 4-13 6-9 22-60 6-24 8-13	29.6 18.2 50 42.4 30.8 66.7 25.0 61.5
NO. 10 23 33 2 5 31 1 12 30 44 Tear	Name Hayden Brown Gregory "GG", Josh Gray Chico Carter, Meechie Johns Benjamin Bosr Verdonk Jacobi Wright Zachary Davis Daniel Hankins Ford Cooper Ju	Jackson II F C C Jr. G son G mans- Sanford r.	Min 20:50 35:56 12:49 37:06 34:15 13:06 24:31 17:09 04:05	FG M-A 4-7 5-20 2-3 5-10 2-10 0-0 1-4 3-4 0-2 0-0	3P M-A 0-2 2-8 0-0 2-4 1-7 0-0 1-3 0-0 0-0 0-0	FT M-A 1-2 3-5 0-0 0-0 0-0 4-6 0-0 0-0 0-0 0-0 8-13	0R 1 0 0 0 1 1 1 0 0 1 0 0 2	DR TO 2 2 7 7 2 2 3 4 3 4 1 1 1 1 1 1 0 0 3 5 26 31	5 0 2 5 2 1 2 3 0 0 0 1 20	3 4 0 2 2 3 2 0 0 0	9 15 4 12 5 4 3 6 0 0 0 58	AS 1 3 1 2 1 1 0 0 0 0 0 9	TO  1 1 0 2 2 3 0 0 0 0 9	ST 1 1 0 1 1 1 0 0 1 0 0 6	Blo BS 0 0 1 0 0 0 0 0 0 0 0 1	0 1 0 0 0 0 0 3	+/10 -7 0 -9 -19 -6 -16 5 3 -1	2	st FG% 3PT% FT% ad FG% 3PT% FT% MFG% 3PT% FT%	8-27 2-11 2-4 14-33 4-13 6-9 22-60 6-24 8-13	29.6 18.2 50 42.4 30.8 66.7 25.0 61.5
NO. 10 23 33 2 5 31 1 12 30 44 Tear	Name Hayden Brown Gregory "GG", Josh Gray Chico Carter, Meechie Johns Benjamin Bosr Verdonk Jacobi Wright Zachary Davis Daniel Hankins Ford Cooper Ju	Jackson II F C Jr. G Jr. G G G Mans- S-Sanford F C SIP	Min 20:50 35:56 12:49 37:06 34:15 13:06 24:31 17:09 04:05 00:13	FG M-A 4-7 5-20 2-3 5-10 2-10 0-0 1-4 3-4 0-2 0-0 22-60 USC	3P M-A 0-2 2-8 0-0 2-4 1-7 0-0 1-3 0-0 0-0 0-0	FT M-A 1-2 3-5 0-0 0-0 0-0 4-6 0-0 0-0 0-0 8-13	0R 1 0 0 1 1 0 0 2 5 3	pr TO 2 2 2 7 7 7 2 2 2 3 4 3 4 1 1 1 1 1 1 3 4 1 1 0 0 3 5 26 31	5 0 2 5 2 1 2 3 0 0 0 SIF	3 4 0 2 2 3 2 0 0 0 0	9 15 4 12 5 4 3 6 0 0 0 58	AS 1 3 1 2 1 1 0 0 0 0 0 Te	1 1 0 2 2 3 0 0 0 0 0 0 9 chn	ST 1 1 0 1 1 1 0 0 1 0 6 ical	8 0 0 0 1 0 0 0 0 0 0 0 1 Foul	0 1 0 0 0 0 0 0 0 0 0 0 0 0 0 0 0 0 0 0	+/10 -7 0 -9 -19 -6 -16 5 3 -1 -12 ONE	2º G	st FG% 3PT% FT% ad FG% 3PT% FT% MFG% 3PT% FT%	8-27 2-11 2-4 14-33 4-13 6-9 22-60 6-24 8-13	29.6 18.2 50 42.4 30.8 66.7 25.0 61.5
10 23 33 2 5 31 1 12 30 44 Tear	Name Hayden Brown Gregory "GG" , Josh Gray Chico Carter , Meechie Johns Benjamin Bosr Verdonik Jacobi Wright Zachary Davis Daniel Hankins Ford Cooper Jim m als gest lead	Jackson II F C Jr. G Jr. G Sion G mans- S-Sanford r. SIP 16 (2 <sup>nd</sup> 2:3	Min 20:50 35:56 12:49 37:06 34:15 13:06 24:31 17:09 04:05 00:13	FG MA 4-7 5-20 2-3 5-10 0-0 1-4 3-4 0-2 0-0 USC USC	3P M-A 0-2 2-8 0-0 2-4 1-7 0-0 1-3 0-0 0-0 0-0	FT M-A 1-2 3-5 0-0 0-0 0-0 4-6 0-0 0-0 0-0 8-13  Point Turno	0 0 0 0 1 1 0 0 1 0 0 2 5 5 5	pr TO 2 2 2 7 7 7 2 2 2 3 4 3 4 1 1 1 1 1 1 3 4 1 1 0 0 3 5 26 31	5 0 2 5 5 2 1 2 3 0 0 0 SIF 10	3 4 0 2 2 3 2 0 0 0 0 16	9 15 4 12 5 4 3 6 0 0 0 58	AS 1 3 1 2 1 1 0 0 0 0 0 Te	1 1 0 2 2 3 0 0 0 0 0 0 9 chn	ST 1 1 0 1 1 1 0 0 1 0 1 0 6 ical	8 0 0 0 1 0 0 0 0 0 0 0 1 Foul	0 1 0 0 0 0 0 1s: N	+/10 -7 0 -9 -19 -6 -16 5 3 -1	2º G	st FG% 3PT% FT% ad FG% 3PT% FT% MFG% 3PT% FT%	8-27 2-11 2-4 14-33 4-13 6-9 22-60 6-24 8-13	29.6 18.2 50 42.4 30.8 66.7 25.0 61.5
10 23 33 2 5 31 1 12 30 44 Tear	Name Hayden Brown Gregory 'GG' . Josh Gray Chico Carter , Mechie Johns Benjamin Bosr Verdonk Jacobi Wright Zachary Davis Daniel Hankins Ford Cooper Jt m gest lead t Scoring Run	Jackson II F C Jr. G Jr. G G G Mans- S-Sanford F C SIP	Min 20:50 35:56 12:49 37:06 34:15 13:06 24:31 17:09 04:05 00:13	FG M-A 4-7 5-20 2-3 5-10 2-10 0-0 1-4 3-4 0-2 0-0 22-60 USC	3P M-A 0-2 2-8 0-0 2-4 1-7 0-0 1-3 0-0 0-0 0-0	FT M-A 1-2 3-5 0-0 0-0 0-0 4-6 0-0 0-0 0-0 8-13  Point Turno Paint	0 0 0 0 1 1 0 0 1 0 0 2 5 :	DR TO 2 2 2 7 7 7 2 2 2 3 4 1 1 1 1 1 1 3 4 1 1 1 0 0 0 3 5 26 31	5 0 2 5 2 1 2 3 0 0 0 1 20 SIF 10 20 20 20 1 20 20 20 20 20 20 20 20 20 20 20 20 20	3 4 0 2 2 3 2 0 0 0 0	9 15 4 12 5 4 3 6 0 0 0 58 <b>SC</b> 9	AS 1 3 1 2 1 1 0 0 0 0 Pe	1 1 0 2 2 3 0 0 0 0 0 0 9 chn	ST 1 1 0 1 1 1 0 0 1 0 6 ical	0 0 0 0 0 0 0 Peri	0 1 0 0 0 0 0 0 0 0 0 0 0 0 0 0 0 0 0 0	+/10 -7 0 -9 -19 -6 -16 5 3 -1 -12 ONE	2º G	st FG% 3PT% FT% ad FG% 3PT% FT% MFG% 3PT% FT%	8-27 2-11 2-4 14-33 4-13 6-9 22-60 6-24 8-13	29.6 18.2 50 42.4 30.8 66.7 25.0 61.5
NO. 10 23 33 2 5 31 1 12 30 44 Tear Tota	Name Hayden Brown Gregony "GG" . Josh Gray Chico Carter, . Meechie Johns Benjamin Bosr Verdonik Jacobi Wright Zachary Davis Daniel Hankhor Tord Cooper Jit mats gest lead & Sooring Run d Changes	Jackson II F C Jr. G Jr. G Sion G mans- S-Sanford r. SIP 16 (2 <sup>nd</sup> 2:3	Min 20:50 35:56 12:49 37:06 34:15 13:06 24:31 17:09 04:05 00:13	FG MA 4-7 5-20 2-3 5-10 0-0 1-4 3-4 0-2 0-0 USC USC	3P M-A 0-2 2-8 0-0 2-4 1-7 0-0 1-3 0-0 0-0 0-0	FT M-A 1-2 3-5 0-0 0-0 0-0 0-0 0-0 0-0 0-0 0-0 8-13  Point Turno Paint Secon	0 0 0 0 1 1 0 0 0 2 5 5 5 cover	DR TO 2 2 2 7 7 7 2 2 2 3 4 3 4 1 1 1 1 1 1 3 4 1 1 1 0 0 0 3 5 26 31	5 0 2 5 2 1 2 3 0 0 0 1 200 20 8	3 4 0 2 2 3 2 0 0 0 0	9 15 4 12 5 4 3 6 0 0 0 58 <b>SC</b> 9	AS 1 3 1 2 1 1 0 0 0 0 9 Te	1 1 0 2 2 3 0 0 0 0 0 9 chn	ST 1 1 0 1 1 1 0 0 1 1 0 0 6 ical	0 0 0 0 0 0 0 Peri	0 1 0 0 1 0 0 0 0 1 1 0 0 0 1 1 0 0 0 1 1 0 0 0 1 1 0 0 0 1 1 0 0 0 1 1 0 1	+/10 -7 0 -9 -19 -6 -16 5 3 -1 -12 ONE	2º G	st FG% 3PT% FT% ad FG% 3PT% FT% MFG% 3PT% FT%	8-27 2-11 2-4 14-33 4-13 6-9 22-60 6-24 8-13	29.6 18.2 50 42.4 30.8 66.7 25.0 61.5
NO. 10 23 33 2 5 31 1 12 30 44 Tear Tota Bigg	Name Hayden Brown Gregory 'GG' . Josh Gray Chico Carter , Mechie Johns Benjamin Bosr Verdonk Jacobi Wright Zachary Davis Daniel Hankins Ford Cooper Jt m gest lead t Scoring Run	Jackson II F C Jr. G Jr. G Sion G mans- S-Sanford r. SIP 16 (2 <sup>nd</sup> 2:3	Min 20:50 35:56 12:49 37:06 34:15 13:06 24:31 17:09 04:05 00:13	FG MA 4-7 5-20 2-3 5-10 0-0 1-4 3-4 0-2 0-0 USC USC	3P M-A 0-2 2-8 0-0 2-4 1-7 0-0 1-3 0-0 0-0 0-0	FT M-A 1-2 3-5 0-0 0-0 0-0 4-6 0-0 0-0 0-0 8-13  Point Turno Paint	0 0 0 1 1 0 0 1 0 0 2 5 5 5 5 5 5 5 5 5 5 5 5 5 5 5 5 5	DR TO 2 2 2 7 7 7 2 2 2 3 4 3 4 1 1 1 1 1 1 3 4 1 1 1 0 0 0 3 5 26 31	5 0 2 5 2 1 2 3 0 0 0 1 20 SIF 10 20 20 20 1 20 20 20 20 20 20 20 20 20 20 20 20 20	3 4 0 2 2 3 2 0 0 0 0 16	9 15 4 12 5 4 3 6 0 0 0 58 <b>SC</b> 9	AS 1 3 1 2 1 1 0 0 0 0 9 Te	1 1 0 2 2 3 0 0 0 0 0 0 9 chn	ST 1 1 0 1 1 1 0 0 1 1 0 0 6 ical	Blo BS 0 0 1 0 0 0 0 0 0 0 0 0 0 0 0 0 0 0 0	0 1 0 0 1 0 0 0 0 1 1 0 0 0 1 1 0 0 0 1 1 0 0 0 1 1 0 0 0 1 1 0 0 0 1 1 0 1	+/10 -7 0 -9 -19 -6 -16 5 3 -1 -12 ONE	g G	st FG% 3PT% FT% ad FG% 3PT% FT% MFG% 3PT% FT%	8-27 2-11 2-4 14-33 4-13 6-9 22-60 6-24 8-13	29.6° 18.2° 50° 42.4° 30.8° 66.7° 25.0° 61.5°

GAMECOCK





GAME 19

Columbia, S.C. Colonial Life Arena Jan. 21, 2023

Jackson scores career-high 30 ; first 30-point game for a Gamecock freshman since 2010

son-high 27 points and 11 rebounds as No. 16 Auburn took control late in the opening half to run past struggling South Carolina 81-66 on Saturday.

Gamecocks' freshman Gregory "GG" Jackson II.

Wendell Green Jr. had 16 points and Jaylin Williams had 12 for Auburn.





#### GAME 20

Gainesville, Fla. Exactech Arena Jan. 25, 2023 7 p.m. (ET) - ESPN2





## GAME 21

Athens, Ga. Stegeman Coliseum Jan. 28, 2023 6 p.m. (ET) - SEC Network

# COLUMBIA, S.C. (AP) - Johni Broome had a sea-

Broome's performance helped the Tigers to their fifth straight win and offset a career-best 30 points from

The 6-foot-10 Broome took full advantage of South Carolina's undersized interior for the Tigers (16-3, 6-1 Southeastern Conference).

He hit 12 of his 17 shots in 30 minutes for his sixth double-double this season and fifth against an SEC opponent.

Auburn got out in front early, but the Gamecocks (8-11, 1-5) were still in the game despite shooting less than 20% from the floor and not hitting a field goal for more than five minutes in the first half. That's when the Tigers closed the half with a 12-3 run and eventually led by as many as 26 points in the final 20 minutes.

The Gamecocks finished a three-game homestand with three double-digit losses, all after a stunning win over Kentucky at Rupp Arena on Jan. 10. South Carolina has not led any SEC home game at any point this season.

Meechie Johnson was South Carolina's only other player in double figures with 11 points.

Official Basketball BoxScore - Final #16/17 Auburn at South Carolina

GAME 19

GAMECOCK

#### GAME 20

## GAME 21

me een Jr	Min F 30:19 F 30:21 G 31:02 G 22:29 G 32:04 17:31 09:39 08:58 07:56 09:41	12-17 5-11 0-1 3-7 1-4 1-1 0-1 0-1 3-6	3P M-A 0-2 0-0 1-4 0-1 0-2 0-1 0-1 0-1 2-5	FT M-A 2-3 3-3 5-7 4-4 2-2 0-0 0-0 1-2 1-2 0-2 18-25	0R 4 2 0 0 2 0 0 2 0 0	2 1 8 1 0 1 0 1		PF 3 1 1 0 1 4 2 2	#D 4 4 5 4 1 1 1 1 1 1 1	12 27 16 4 8 2 1 1 8	1 0 12 1 3 0 2 1 0 0	1 1 1 4 0 0 0 0 1 1 1	1 0 2 1 2 0 1 1 0	Blocks BS B4 0 1 2 1 0 0 0 0 0 0 0 0 0 0 0 0 0 0 0 0 0 0	.,	Shooting By Period 1st F0%, 1628 571,1 3PT%, 29 222 FT%, 58 62.5 2sd F0%, 14-32 438, 3PT%, 1-8 12.5 FT%, 13-17 76.5 GM F0%, 30-00 50.0 3PT%, 3-17 17.6 FT%, 18-25 72.0 Dead Ball Rebounds: 4
me een Jr	Min State   Min State   Min State   Min State   Min State   Min Min State   Min Min State   Min State	FG M-A 5-11 12-17 5-11 12-17 5-11 0-1 3-7 1-4 1-1 0-1 3-6 30-60 30-60 FG	3P M-A 0-2 0-0 1-4 0-1 0-2 0-1 0-0 0-1 2-5 3-17	FT M-A 2-3 3-3 5-7 4-4 2-2 0-0 0-0 1-2 1-2 0-2 18-25	0R 4 2 0 0 2 0 0 2 0 0	2 9 2 1 8 1 0 1 0 1	11 2 1 10 1 2 1 1 0 0 1 0 0 0 0 0 0 0 0	9F 3 1 1 0 1 4 2 2 2 0	#D 4 4 5 4 1 1 1 1 1 1 1	12 27 16 4 8 2 2 1 1 8	1 0 12 1 3 0 2 1	1 1 4 0 0 0 1 1	1 0 2 1 2 0 1 1 0	0 1 2 1 0 0 0 0 0 0 0 0 0 0 0 0 0 0 0 0	16 16 23 12 22 3 -1 -8	1st FG% 16:28 57.1° 3PT% 2-9 22.2° FT% 5-8 62.5° 2sd FG% 18-12.5° FT% 13-17 76.5° GMFG% 30-60 50.0° 3PT% 3-17 76.6° FT% 18-25 72.0°
me een Jr	30:19 30:21 31:02 32:29 32:04 17:31 09:39 08:58 07:56 09:41	5-11 12-17 5-11 0-1 3-7 1-4 1-1 0-1 0-1 30-60	0-2 0-0 1-4 0-1 0-2 0-1 0-0 0-1 2-5 3-17	2-3 3-3 5-7 4-4 2-2 0-0 1-2 1-2 1-2 0-2	0R 4 2 0 0 2 0 0 2 0 0	2 9 2 1 8 1 0 1 0 1	11 2 1 10 1 2 1 1 0 0 1 0 0 0 0 0 0 0 0	9F 3 1 1 0 1 4 2 2 2 0	#D 4 4 5 4 1 1 1 1 1 1 1	12 27 16 4 8 2 2 1 1 8	1 0 12 1 3 0 2 1	1 1 4 0 0 0 1 1	1 0 2 1 2 0 1 1 0	0 1 2 1 0 0 0 0 0 0 0 0 0 0 0 0 0 0 0 0	16 16 23 12 22 3 -1 -8	1st FG% 16:28 57.1° 3PT% 2-9 22.2° FT% 5-8 62.5° 2sd FG% 18-12.5° FT% 13-17 76.5° GMFG% 30-60 50.0° 3PT% 3-17 76.6° FT% 18-25 72.0°
me een Jr	8 30:21 3 31:02 3 22:29 3 32:04 17:31 09:39 08:58 07:56 09:41	12-17 5-11 0-1 3-7 1-4 1-1 0-1 0-1 3-6 30-60	0-0 1-4 0-1 0-2 0-1 0-0 0-1 2-5 3-17	3-3 5-7 4-4 2-2 0-0 1-2 1-2 1-2 0-2	2 0 0 2 0 0 0 2 0	9 2 1 8 1 0 1 0 1	11 2 1 10 1 0 1 2 1	1 1 0 1 4 2 2 2	4 5 4 1 1 1 1 1	27 16 4 8 2 1 1 8	0 12 1 3 0 2 1 0	1 4 0 0 0 0 1 1 0	0 2 1 2 0 1 1 1	2 1 0 0 0 0 0 0 0 0 0 0 0 0 0 0	16 23 12 22 3 -1 -8 -7	FT% 58 62.5' 2 <sup>nd</sup> FG% 14-32 43.8' 3PT% 18 12.5' FT% 13-17 76.5' GMFG% 30-60 50.0' 3PT% 3-17 17.6' FT% 18-25 72.0'
een Jr.  gan on twel sson n ore  666	31:02 32:29 32:04 17:31 09:39 08:58 07:56 09:41	5-11 0-1 3-7 1-4 1-1 0-1 0-1 3-6 30-60	1-4 0-1 0-2 0-1 0-0 0-1 0-1 2-5	5-7 4-4 2-2 0-0 0-0 1-2 1-2 0-2	0 0 2 0 0 0 2 0	2 1 8 1 0 1 0 1	2 1 10 1 0 1 2 1	1 0 1 4 2 2 2	5 4 1 1 1 1 1 1	16 4 8 2 1 1 8	12 1 3 0 2 1 0	4 0 0 0 1 1	2 1 2 0 1 1 0	0 0 0 0 0 0 0 0 2 0 0 0	23 12 22 3 -1 -8 -7	2 <sup>nd</sup> FG% 14-32 43.8* 3PT% 1-8 12.5* FT% 13-17 76.5* GM FG% 30-60 50.0* 3PT% 3-17 17.6* FT% 18-25 72.0*
gan on twell sson n ore 66	3 22:29 3 32:04 17:31 09:39 08:58 07:56 09:41	0-1 3-7 1-4 1-1 0-1 0-1 3-6 30-60	0-1 0-2 0-1 0-0 0-1 0-1 2-5	4-4 2-2 0-0 0-0 1-2 1-2 0-2 18-25	0 2 0 0 2 0	1 8 1 0 1 0 1	1 10 1 0 1 2 1	0 1 4 2 2 2 0	4 1 1 1 1 1	4 8 2 1 1 8	1 3 0 2 1	0 0 0 1 1	1 2 0 1 1	0 0 0 0 0 0 2 0 0 0	12 22 3 -1 -8 -7	3PT% 1-8 12.5° FT% 13-17 76.5° GM FG% 30-60 50.0° 3PT% 3-17 17.6° FT% 18-25 72.0°
gan on well Ison n ore	32:04 17:31 09:39 08:58 07:56 09:41	3-7 1-4 1-1 0-1 0-1 3-6 30-60	0-2 0-1 0-0 0-1 0-1 2-5 3-17	2-2 0-0 0-0 1-2 1-2 0-2 18-25	2 0 0 2 0	8 1 0 1 0 1 0	10 1 0 1 2 1	1 4 2 2 2 0	1 1 1 1 1	8 2 1 1 8	3 0 2 1 0	0 0 1 1	2 0 1 1 0	0 0 0 0 2 0 0 0	22 3 -1 -8 -7	FT% 13-17 76.5' GM FG% 30-60 50.0' 3PT% 3-17 17.6' FT% 18-25 72.0'
on hwell Ison n ore 66	17:31 09:39 08:58 07:56 09:41	1-4 1-1 0-1 0-1 3-6 30-60	0-1 0-0 0-1 0-1 2-5 3-17	0-0 0-0 1-2 1-2 0-2 18-25	0 0 2 0	1 0 1 0 1	1 0 1 2 1	4 2 2 2 0	1 1 1 1	2 1 1 8	0 2 1 0	0 0 1 1 0	0 1 1 0	0 0 2 0 0 0 0 0	3 -1 -8 -7	GM FG% 30-60 50.0° 3PT% 3-17 17.6° FT% 18-25 72.0°
hwell Ison n nore 66	09:39 08:58 07:56 09:41	1-1 0-1 0-1 3-6 30-60	0-0 0-1 0-1 2-5 3-17	0-0 1-2 1-2 0-2 18-25	0 0 2 0	0 1 0 1	0 1 2 1	2 2 2 0	1 1 1	1 1 8	2 1 0	0 1 1	1 1 0	2 0 0 0 0 0	-1 -8 -7	3PT% 3-17 17.6° FT% 18-25 72.0°
ison n ore 66 own	08:58 07:56 09:41	0-1 0-1 3-6 30-60 ecord:	0-1 0-1 2-5 3-17	1-2 1-2 0-2 18-25	0 2 0	1 0 1	1 2 1	2 2 0	1 1 1	1 1 8	1	1 1 0	1	0 0	-8 -7	FT% 18-25 72.0°
n ore 66 own G* Jackson II	07:56 09:41	0-1 3-6 30-60 ecord:	0-1 2-5 3-17	1-2 0-2 18-25	0	0 1	1 0	0	1	1	0	1	0	0 0	-7	
66 own G* Jackson II	09:41	3-6 30-60 ecord:	2-5 3-17 8-11 (1	0-2 18-25 1-5)	0	1	1	0	1	8		0				Deau ball Nebbullus. 4
966 Own G* Jackson II	Min	30-60 ecord:	3-17 8-11 (1	18-25	0	0	0				0		0	0 0	-1	
own IG" Jackson II	Min	ecord:	8-11 (1	1-5)				16		0						
own IG" Jackson II	Min	ecord:	8-11 (1	1-5)	10	25	35	16			_	·				Į.
own IG" Jackson II	Min	FG						ė	23	81	20	9		4 2	15	1
own IG" Jackson II	Min	FG									Te	chni	cal F	ouls: I	ONE	
G" Jackson II			3P													
G" Jackson II		M-A		FT		bou				TP	AS	то		Blocks	+/-	Shooting By Period
G" Jackson II	19:29		M-A	M-A		DR		PF	Æ					BS BA		1st FG% 8-31 25.8
			1-3	4-6	1	2	3	4	3	7	2	5		0 0	-1	3PT% 2-14 14.3
nht the			4-8	6-8	3		8	2		30	0			2 1	-25	FT% 4-6 66.75
	19:18		0-0	0-0	0		2		1	0	0	1		0 1	-21	2nd FG% 12-25 48.0° 3PT% 5-14 35.7°
	38:22		1-6	1-2	0	2	2		1	8	0	0		0 0	-13	3PT% 5-14 35.79 FT% 15-18 83.39
hnson	37:57		1-9	6-6	0	6	6	3		11	5	1		0 1	-19	GM FG% 20-56 35.75
	21:02		0-0	2-2	5	3	8	1	2	6	0	1		0 0	12	3PT% 7-28 25.01
avis	19:05	1-4	0-2	0-0	0	0	0	4	0	2	1	1	0	0 1	3	FT% 19-24 79.25
Bosmans-	06:13	0-0	0-0	0-0	0	2	2	2	1	0	0	2	0	0 0	-3	Dead Ball Rebounds: 2
king-Sanford	04-57	1.3	0.0	0.0	1	0	1	1	1	2	٥	٥	٥	0 0	هـ	
inio Gariora	04.01	1.0	100	00				Ė	-		Ŭ		-		-	1
		20.56	7 20	10.24				22	16		۰	-	e	2 4	16	1
		20-30	1-20	15-24	12	23	30	23	10	00		•••	-			ļ
AUD		1100	_									uiiii	Cai i	ouis. i	WOI WE	
	_		-	Points	fro	m	-	AUB	US	SC	Pe	riod	by P	eriod	Scori	ina
26 (2 <sup>nd</sup> 15	16) 0 (	1 <sup>81</sup> 20:	00)	Turno	ver	s	T	22	5	5	t				TC	
tun 7 (1 st 17:	09) 8 (	2 nd 10:	35)	Paint				46	2	0	Н				_	
	0		_	Secor	nd C	han	ce	12	7	7	A	IJВ	39	42	8	1
	1			Fast E	Brea	ks		27	g	9	Н			1		
38:40		00:00		Bench	1			14	11	0	U	SC	22	44	- 68	6
	AUB 26 (2 <sup>nd</sup> 15 Run 7 (1 <sup>st</sup> 17:1	AUB 26 (2 <sup>nd</sup> 15:16) 0 (8un 7 (1 <sup>st</sup> 17:09) 8 (1 1 1 1 1 1 1 1 1 1 1 1 1 1 1 1 1 1	AUB USC 26 (2 <sup>nd</sup> 15:16) 0 (1 <sup>st</sup> 20: 50 nd 10: 10 nd	20.56   7-26     20.56   7-26     20.56   7-26     20.56   7-26     20.56   7-26     20.56   7-26     20.56     20.56     2.56	20-56   7-28   19-24	Name	20-56   728   9-34   1   20-56   1   20-56	Mark   Mark	20   50   74   75   75   75   75   75   75   75	10-5   1-3   0-0   0-0   1 0 1   1   1   1   1   1   1   1	0457   1-3   0-0   0-0   1 0 1 1 1 1 2   2   2   1 3   0 0   0 0   1 0 1 1 1 1   2   2   2   1 3   0 0   0   0   0   0   0   0   0   0	0.657   1-3   0-0   0-0   1 0 1   1 1 2 0	20.56   7-20   10.94   17   20   10   11   2   10   10   11   2   10   10	20   20   20   20   20   20   20   20	1   2   3   3   4   5   5   5   5   5   5   5   5   5	Second Chance   12

1		
1		
1		
1		
1		
1		
1		
1		
1		
1		
1		
1		
1		
1		
1		
1		
1		
1		
l		
l		
l		
I		
I		
I		
I		
I		
I		
I		
I		
l		
I		
I		
I		
I		
I		
I		
l		
I		
I		
I		
I		

# THE LAST TIME IN SOUTH CAROLINA BASKETBALL...

## AN INDIVIDUAL ...

Scored 20 or more points:	South Carolina: Meechie Johnson (26), at Kentucky (Jan. 10, 2023), in Lexington, Ky.
Scored 30 or more points:	Opponent: Johni Broome (27), No. 16/17 Auburn (Jan. 21, 2023) in Columbia, S.C. South Carolina: Gregory "GG" Jackson II (30) vs. No. 16/17 Auburn (Jan. 21, 2023) in Columbia, S.C.
	Opponent: Devontae Shuler (31), vs. Ole Miss (Feb. 13, 2021), in Columbia, S.C.
Scored 35 or more points:	South Carolina: Sindarius Thornwell (44) vs. Alabama (Feb. 7, 2017) in Columbia, S.C.
	Opponent: Emoni Bates (36), Eastern Michigan (Dec. 30, 2022), in Columbia, S.C.
Scored 40 or more points:	South Carolina: Sindarius Thornwell (44), vs. Alabama (Feb. 7, 2017) in Columbia, S.C.
0.11100	Opponent: Austin Carr (43), Notre Dame (Dec. 30, 1969) in New Orleans, La.
Collected 20 or more rebounds:	South Carolina: Sindarius Thornwell (21), vs. Alabama (Feb. 7, 2017) in Columbia, S.C.
C. II 115	Opponent: Ekpe Udoh (20), Baylor, (Jan. 2, 2010) in Columbia, S.C.
Collected 15 or more rebounds:	South Carolina: Gregory "GG" Jackson II (16), vs. Western Kentucky (Dec. 22, 2022), in Columbia, S.C.
W 1 12 C11 1	Opponent: Henry Coleman III (15), Texas A&M (Jan. 29, 2022) in College Station, Texas
Made 12 or more field goals:	South Carolina: Jermaine Couisnard (12) vs. LSU (Feb. 19, 2022) in Columbia, S.C.
W 1 10 C 11 1	Opponent: Johni Broome (12), No. 16/17 Auburn (Jan. 21, 2023) in Columbia, S.C.
Made 10 or more field goals:	South Carolina: Gregory "GG" Jackson II (10), vs. No. 16/17 Auburn (Jan. 21, 2023) in Columbia, S.C.
4	Opponent: Olivier Nkamhoua (10), No. 8/9 Tennessee (Jan. 7, 2023), in Columbia, S.C.
Attempted 20 or more field goals:	South Carolina: Gregory "GG" Jackson II (21), vs. No. 16/17 Auburn (Jan. 21, 2023) in Columbia, S.C.
4 107 011 1	Opponent: Iverson Molinar (20), Mississippi State (March 10, 2022) in Tampa, Fla.
Attempted 25 or more field goals:	South Carolina: Sindarius Thornwell (25), vs. Alabama (Feb. 7, 2017) in Columbia, S.C.
D. 1. 1.0	Opponent: Emoni Bates (25), Eastern Michigan (Dec. 30, 2022), in Columbia, S.C.
Dished 10 or more assists:	South Carolina: Jermaine Couisnard (10), vs. Miss. State (March 3, 2020) in Columbia, S.C.
	Opponent: Wendell Green Jr. (12), No. 16/17 Auburn (Jan. 21, 2023) in Columbia, S.C.
Swiped 5 or more steals:	South Carolina: Erik Stevenson (6), vs. Princeton (Nov. 12, 2021) in Asheville, N.C.
	Opponent: J.D. Notae (5), Arkansas (March 2, 2021) in Columbia, S.C.
Blocked 5 or more shots:	South Carolina: Maik Kotsar (6), vs. North Greenville (Dec. 31, 2018) in Columbia, S.C.
	Opponent: Liam Robbins (6), Vanderbilt (Jan. 3, 2023), in Nashville, Tenn.
Made 5 or more 3-point field goals:	South Carolina: Meechie Johnson (6), at Kentucky (Jan. 10, 2023), in Lexington, Ky.
	Opponent: Matthew Murrell (5), Ole Miss (Jan. 17, 2023), in Columbia, S.C.
Attempted 8 or more 3-point field goals:	South Carolina: Gregory "GG" Jackson II (8), vs. No. 16/17 Auburn (Jan. 21, 2023) in Columbia, S.C.
26.1.60	Opponent: Matthew Murrell (11), Ole Miss (Jan. 17, 2023), in Columbia, S.C.
Made 10 or more free throws:	South Carolina: AJ Lawson (12), vs. Cleveland State (Nov. 15, 2019) in Columbia, S.C.
. 1	Opponent: Liam Robbins (10), Vanderbilt (Jan. 3, 2023), in Nashville, Tenn.
Attempted 15 or more free throws:	South Carolina: Chris Silva (16), vs. Georgia (March 9, 2019) in Columbia, S.C.
71 11/0 1 0 1	Opponent: Liam Robbins (15), Vanderbilt (Jan. 3, 2023), in Nashville, Tenn.
Played all 40 minutes of regulation:	South Carolina: AJ Lawson, at LSU (Jan. 16, 2021) in Baton Rouge, La.
	Opponent: Oscar Tshiebwe & Sahvir Wheeler, Kentucky (Jan. 10, 2023), in Lexington, Ky.
A player hit a last-second shot (within 3 seconds) to win a ga	
	Opponent: JJ Frazier (Free Throws), Georgia (March 11, 2016) in Nashville, Tenn.
A player had a double-double: South Carolina: G	Gregory "GG" Jackson II (12 points, 16 rebounds), vs. Western Kentucky (Dec. 22, 2022), in Columbia, S.C.
	Opponent: Johni Broome (27 points, 11 rebounds), No. 16/17 Auburn (Jan. 21, 2023) in Columbia, S.C.
	tsar (19 points, 10 rebounds) & Keyshawn Bryant (16 points, 10 rebounds), vs. Georgia (Feb. 26, 2020) in Columbia, S.C.
**	ints, 10 rebounds) & Derek Ogbeide (11 points, 10 rebounds), Georgia (March 9, 2019) in Columbia, S.C
	Carolina: Sam Muldrow (16 points, 14 rebounds, 10 blocks) vs. Vanderbilt (Jan. 8, 2011) in Columbia, S.C.
**	Daniel Hackett (Southern California - 22 points, 10 rebounds, 10 assists) (Nov. 17, 2007) in Columbia, S.C.
2 1	rolina history (Chuck Eidson (25 points, 10 rebounds, 10 assists) vs. SC State (Nov. 29, 2002) in Columbia, S.C
Scored 30 or more points in back-to-back games:	South Carolina: Devan Downey, 30 vs. Kentucky (Jan. 26, 2010) in Columbia, S.C.
6125	33 vs. Georgia (Jan. 30, 2010) in Columbia, S.C.
Scored 25 or more points in back-to-back games:	South Carolina: AJ Lawson, 25 vs. Florida A&M (Jan. 2, 2021)
	30 vs. Texas A&M (Jan. 6, 2021)

## A TEAM ...

Scored 100 or more points:	South Carolina: 105 vs. Army (Dec. 22, 2021) in Columbia, S.C.
	Opponent: 101, Arkansas (March 2, 2021) in Columbia, S.C.
Scored 50 points or less:	South Carolina: 42, vs. No. 8/9 Tennessee (Jan. 7, 2023), in Columbia, S.C.
	Opponent: 32, Wyoming (Nov. 10, 2019) in Columbia, S.C.
Scored 50 points in a half:	South Carolina: 61 (1st half), vs. Army (Dec. 22, 2021) in Columbia, S.C.
	Opponent: 50 (1st half), Texas A&M (Jan. 14, 2023), in Columbia, S.C.
Failed to score 25 points in a half:	South Carolina: 22 (1st half), vs. No. 16/17 Auburn (Jan. 21, 2023) in Columbia, S.C.
	Opponent: 24 (2nd half), Presbyterian (Dec. 11, 2022), in Columbia, S.C.

Collected 50 or more rebounds:	South Carolina: 51, vs. Western Kentucky (Dec. 22, 2022), in Columbia, S.C.
Shot 60% or better from the field:	Opponent: 51, Clemson (Dec. 18, 2021) in Clemson, S.C. South Carolina: 60.0% (39-65), vs. High Point (March 15, 2016) in Columbia, S.C.
Shot 50% or better from the field:	Opponent: 69.6% (32-46) Missouri (Feb. 28, 2013) in Columbia, S.C. South Carolina: 51.0% (26-51), vs. LSU (Feb. 19, 2022) in Columbia, S.C.
Shot less than 30% from the field:	Opponent: 50.0% (30-60), No. 16/17 Auburn (Jan. 21, 2023) in Columbia, S.C. South Carolina: 25.0% (12-48), vs. No. 8/9 Tennessee (Jan. 7, 2023), in Columbia, S.C.
Shot 50% or better from 3-point range (at least 10 attempts):	Opponent: 27.3% (15-55), Texas A&M (Feb. 8, 2020) in Columbia, S.C. South Carolina: 55.0% (11-20), at Kentucky (Jan. 10, 2023), in Lexington, Ky.
Shot 20% or less from 3-point range (at least 10 attempts):	Opponent: 51.9% (14-27), No. 22/20 Tennessee, (Feb. 5, 2022), in Columbia, S.C. South Carolina: 15.4% (4-26), No. 8/9 Tennessee (Jan. 7, 2023), in Columbia, S.C.
	Opponent: 17.6% (3-17), No. 16/17 Auburn (Jan. 21, 2023) in Columbia, S.C.
Dished 20 or more assists:	South Carolina: 21, at Georgia (Feb. 14, 2022) in Athens, Ga. Opponent: 20, No. 16/17 Auburn (Jan. 21, 2023) in Columbia, S.C.
Made 35 or more shots:	South Carolina: 45, vs. Allen (Dec. 14, 2021) in Columbia, S.C. Opponent: 35, No. 8/9 Tennessee (Jan. 7, 2023), in Columbia, S.C.
Attempted 80 or more shots:	South Carolina: 82, vs. No. 5/4 Kentucky, (Feb. 8, 2022) in Columbia, S.C.  Opponent: 83, LSU (Feb. 10, 1996) in Columbia, S.C.
Attempted 70 or more shots:	South Carolina: 72, at Vanderbilt (Jan. 3, 2023), in Nashville, Tenn.
Made 10 or more 3-pointers:	Opponent: 72, Army (Dec. 22, 2021) in Columbia, S.C. South Carolina: 10, at UAB (Dec. 14, 2022), in Birmingham, Ala.
Did not make a 3-pointer:	Opponent: 10, Ole Miss (Jan. 17, 2023), in Columbia, S.C. South Carolina: vs. USC Upstate (Nov. 6, 2018) in Columbia
	Opponent: Mississippi State (Feb. 23, 2022) in Columbia, S.C.
Attempted 30 or more 3-pointers:	South Carolina: 31, at Georgetown (Dec. 3, 2022), in Washington, D.C. Opponent: 35, Wofford (Nov. 23, 2021) in Columbia, S.C.
Attempted 25 or more 3-pointers:	South Carolina: 28, vs. No. 16/17 Auburn (Jan. 21, 2023) in Columbia, S.C. Opponent: 28, Eastern Michigan (Dec. 30, 2022), in Columbia, S.C.
Made 30 or more free throws:	South Carolina: 35, vs. Alabama (Feb. 7, 2017) in Columbia, S.C.
Attempted 40 or more free throws:	Opponent: 34, Ole Miss (Feb. 13, 2021) in Columbia, S.C. South Carolina: 50, vs. Alabama (Feb. 7, 2017) in Columbia, S.C.
Swiped 15 or more steals:	Opponent: 44, Ole Miss (Feb. 13, 2021) in Columbia, S.C. South Carolina: 15, at Georgia (Feb. 27, 2021) in Athens, Ga.
	Opponent: 17, Western Kentucky (Nov. 14, 2021) in Asheville, N.C.
Blocked 12 or more shots:	South Carolina: 12, vs. Coastal Carolina (Nov. 30, 2018) in Coulmbia, S.C.  Opponent: 12, Florida (Feb. 3, 2021) in Gainesvlle, Fla.
Blocked 8 or more shots:	South Carolina: 8, vs. Army (Dec. 22, 2021) in Columbia, S.C.
Won by 30 or more points:	Opponent: 11, Florida (Jan. 15, 2022) in Columbia, S.C. South Carolina: 30, vs. Army (Dec. 22, 2021) in Columbia, S.C.
Won by 20 or more points:	Opponent: 41, Texas A&M (Jan. 14, 2023), in Columbia, S.C. South Carolina: 30, vs. Army (Dec. 22, 2021) in Columbia, S.C.
Non Dy 20 of more points.	Opponent: 24, George Washington (Nov. 30, 2022), in Washington, D.C.
Played a single overtime game:	Win: 74-71, at Georgetown (Dec. 3, 2022), in Washington, D.C. Loss: 84-79 at Vanderbilt (Jan. 3, 2023), in Nashville, Tenn.
Played a double overtime game:	Win: 87-85 vs. WKU (Nov. 27, 2010) in Bowling Green, Ky.
South Carolina played a No. 1 Team in the country:	Loss: 98-88 vs. Louisville (Feb. 20, 1988) in Columbia, S.C. Win: 68-62 vs. No. 1/1 Kentucky (Jan. 26, 2010) in Columbia, S.C.
	Loss: 85-73 loss to No. 1/1 Tennessee (Feb. 13, 2019) in Knoxville, Tenn.
South Carolina played a top-5 opponent:	Win: 68-62 vs. No. 1/1 Kentucky, (Jan. 26, 2010) in Columbia, S.C. Loss: 86-76 loss to No. 5/4 Kentucky, (Feb. 8, 2022) in Columbia, S.C.
South Carolina played a top-10 opponent:	Win: 81-78 win vs. No. 10/12 Kentucky (Jan. 15, 2020) in Columbia, S.C.
South Carolina played a top-25 opponent:	Loss: 85-42 loss vs. No. 8/9 Tennessee (Jan. 7, 2023), in Columbia, S.C. Win: 77-62 win at No. 22/23 Florida (Feb. 3, 2021) in Gainesvlle, Fla.
	Loss: 81-66 loss vs. vs. No. 16/17 Auburn (Jan. 21, 2023) in Columbia, S.C.
South Carolina defeated a ranked opponent:	Home: 81-78 win vs. No. 10/12 Kentucky (Jan. 15, 2020) in Columbia, S.C. Away: 77-62 win at Florida (Feb. 3, 2021) in Gainesvlle, Fla.
	Neutral: 77-70 vs. No. 20/17 Florida (March 26, 2017) in New York City
	SEC Home: 81-78 win vs. No. 10/12 Kentucky (Jan. 15, 2020) in Columbia, S.C.
	SEC Away: 77-72 win at No. 20/22 Florida (Jan. 24, 2018) in Gainesville, Fla. Non-conference away: 70-59 win at No. 9/7 Virginia (Dec. 22, 2019) in Charlottesville, Va.
South Carolina defeated a top-10 opponent:	Home: 81-78 win vs. No. 10/12 Kentucky (Jan. 15, 2020) in Columbia, S.C.
	Away: 70-59 win at No. 9/7 Virginia (Dec. 22, 2019) in Charlottesville, Va. Neutral: 88-81 win vs. No. 7/7 Duke (March 19, 2017) in Greenville, S.C.
A South Carolina win opened the season:	Home: 80-77 win vs. SC State (Nov. 8, 2022), in Columbia, S.C.
-	Away: 73-52 win at Wofford (Nov. 10, 2017) in Spartanburg, S.C.
South Carolina ananad SEC play.	Neutral: 74-61 win vs. Chaminade (Nov. 19, 2001) in Maui, Hawaii (Maui Invite)
South Carolina opened SEC play:	Home: 85-42 loss vs. No. 8/9 Tennessee (Jan. 7, 2023), in Columbia, S.C. Away: 84-79 OT loss at Vanderbilt (Jan. 3, 2023), in Nashville, Tenn.

# 21 JA'VON BENSON JUH-Von

#### Jr. • Forward • 6-7 • 253 • Columbia, S.C. // Ridge View

CAREER HIGHS		
Single Game Highs		
Statistic	Value	
Points	8	vs Allen 12/14/21
Rebounds	8	vs USC Upstate 11/09/21
Assists	2	vs Florida A&M 01/02/21
Steals	1	at Clemson 12/18/21, vs Tennessee 02/05/22
Blocks	2	vs Army West Point 12/22/21
FG Made	3	vs Allen 12/14/21, at Clemson 12/18/21
FG Attempts	6	vs Allen 12/14/21, at Clemson 12/18/21
3FG Made	1	vs Florida A&M 01/02/21, at George Washington 11/30/22
3FG Attempts	2	4 times
FT Made	2	vs Allen 12/14/21
FT Attempts	4	vs Florida A&M 01/02/21, vs Allen 12/14/21

	'22-23	Career
Double-figure scoring	-	_
Double-figure rebounding	-	-
Double-double	-	-
2+ blocks	-	1
Team high scoring	-	-
Team high rebounding	-	1
Team high blocks	-	1
Team high assists	-	1
Team high steals	-	1



INSTAGRAM: jbreeezzy
TWITTER: @jbrezzzzy

includes led, or shared team high

#### 2022-23 GAME-BY-GAME

				Total		3-Pointers		Free throws		Rebounds										
Opponent	Date	GS	MIN	FG-FGA	PCT	3FG-3FGA	PCT	FT-FTA	PCT	OFF	DEF	тот	AVG	PF	Α.	ТΟ	BLK	STL	PTS	AVG
vs Colorado St.	11/17/2022		04:43	0-4	.000	0-2	.000	0-0	.000	0	2	2	2.0	1	0	0	0	0	0	0.0
at George Washington	11/30/2022		04:34	1-2	.500	1-2	.500	0-0	.000	0	1	1	1.5	0	0	0	0	0	3	1.5
Tennessee	01/07/2023		02:06	0-0	.000	0-0	.000	0-0	.000	0	0	0	1.0	0	0	0	0	0	0	1.0
Texas A&M	01/14/2023		01:57	0-0	.000	0-0	.000	0-0	.000	0	0	0	0.8	0	0	0	0	0	0	0.8
Totals		0	13:20	1-6	.167	1-4	.250	0-0	.000	0	3	3	0.8	1	0	0	0	0	3	0.8

**Player Averages** 

Games	Minutes/	Points/	FG Pct	3FG	FT	Rebounds/	Assists/	Turnovers/	Assist/Turnover	Steals/	Blocks/
Played	game	game	I G FCC	Pct	Pct	game	game	game	ratio	game	game
4	3.3	0.8	16.7	25.0	0.0	0.8	0.0	0.0	0.0	0.0	0.0

#### PLAYER BIO

#### 2022-23

• Saw first action of the season vs. Colorado State (Nov. 17)

#### 2021-2

- Played in six games, averaging 3.3 points and 4.2 rebounds per contest
- Had six points and five rebounds in season-high 17 minutes at Clemson (Dec. 18)
- $\bullet$  Scored career-high eight points vs. Allen (Dec. 14) ; went 3-for-6 from the floor
- Pulled down a career-high eight rebounds in season-opening win vs. USC Upstate (Nov. 9)

#### **CAREER HIGHLIGHTS**

- > Saw action in three games during rookie season (2020-21)
- > Helped high school team post back-to-back state championships during junior and senior seasons
- > Averaged 17.5 points and 11.2 rebounds per game as a senior en route to Class 4A Player of the Year honors

#### PERSONAL

- > Son of James Benson and Rennè Outen-Pinckney
- > Has four brothers, Kwali, Michael, Miles and Mali, and a sister, La'La
- > Credits Lebron James as his inspiration in his basketball career
- > His advice to young people is to "be yourself and be you!"
- > After basketball, would like to be a coach
- > Began playing basketball at the age of five
- > Chose South Carolina because "they believed in my academic and athletic abilities"
- > Major is undecided

			Field C	ioals	3-Poi	nt	F-Thr	ows	ı	Rebo	und	5						Sco	ring
<b>SEASON TEA</b>	M GP-GS	MIN/AVG	FG-FGA	FG%	3FG-3FGA	3FG%	FT-FTA	FT%	OFF	DEF	TOT	AVG	PF-FO	Α	то	BLK	STL	PTS	AVG
2020-21 USC	3-0	23/7.7	2-7	.286	1-3	.333	1-4	.250	3	3	6	2.0	1-0	2	0	1	0	6	2.0
2021-22 USC	6-0	57/9.6	9-22	.409	0-4	.000	2-6	.333	7	18	25	4.2	10-0	2	8	5	2	20	3.3
2022-23 USC	4-0	13/3.3	1-6	.167	1-4	.250	0-0	.000	0	3	3	0.8	1-0	0	0	0	0	3	0.8
TOTAL	13-0	94/7.2	12-35	.343	2-11	.182	3-10	.300	10	24	34	2.6	12-0	4	8	6	2	29	2.2

# BENJAMIN BOSMANS-VERDONK BOSE-mans-ver-DONK

#### RJr. • Forward • 6-9 • 250 • Lommel, Belgium // Illinois // KA Pegasus

CAREER HIGHS													
Single Game Highs													
Statistic	Value												
Points	8	vs Arkansas St. 11/12/21, vs Michigan St. 01/25/22, vs USC Upstate 11/25/22											
Rebounds	10	vs Jackson St. 11/09/21, vs Arkansas St. 11/12/21											
Assists	6	vs UTRGV 11/26/21											
Steals	2	vs Hampton 11/23/19, vs Purdue 01/17/22, vs USC Upstate 11/25/22											
Blocks	2	vs The Citadel 11/20/19											
FG Made	4	vs Michigan St. 01/25/22, vs USC Upstate 11/25/22											
FG Attempts	7	vs Michigan St. 01/25/22, vs USC Upstate 11/25/22											
3FG Attempts	1	vs Nicholls 11/05/19, vs The Citadel 11/20/19											
FT Made	4	vs Ole Miss 01/17/23, vs Furman 11/20/22											
FT Attempts	6	vs Ole Miss 01/17/23											

SUPERLATIVES		
	'22-23	Career
Double-figure scoring	-	-
Double-figure rebounding	-	2
Double-double	-	-
5+ assists	-	1
2+ blocks	-	1
Team high scoring	-	-
Team high rebounding	1	1*
Team high blocks	2	2*
Team high assists	1	1*

includes led, or shared team high \*at Carolina only



**INSTAGRAM:** bosmansverdonk TWITTER: @BosmansVerdonk

#### 2022-23 GAME-BY-GAME

		Tot	al	3-Pointe	ers	Free ti	nrows	Rebounds			5									
Opponent	Date	GS	MIN	FG-FGA	PCT	3FG-3FGA	PCT	FT-FTA	PCT	OFF	DEF	тот	AVG	PF	Α	то	BLK	STL	PTS	AVG
Clemson	11/11/2022	*	15:28	1-1	1.000	0-0	.000	0-0	.000	1	3	4	4.0	4	2	7	0	0	2	2.0
vs Colorado St.	11/17/2022	*	20:49	1-3	.333	0-0	.000	0-0	.000	2	1	3	3.5	4	2	1	0	0	2	2.0
vs Davidson	11/18/2022	*	23:51	1-5	.200	0-0	.000	1-2	.500	2	4	6	4.3	3	2	1	0	1	3	2.3
vs Furman	11/20/2022	*	19:24	0-0	.000	0-0	.000	4-5	.800	2	2	4	4.3	0	1	1	0	0	4	2.8
USC Upstate	11/25/2022	*	29:52	4-7	.571	0-0	.000	0-0	.000	3	4	7	4.8	2	4	2	1	2	8	3.8
at George Washington	11/30/2022	*	19:38	1-6	.167	0-0	.000	1-4	.250	5	1	6	5.0	0	2	1	0	1	3	3.7
at Georgetown	12/03/2022	*	19:20	2-4	.500	0-0	.000	0-1	.000	5	1	6	5.1	4	2	2	0	0	4	3.7
Presbyterian	12/11/2022	*	08:52	2-4	.500	0-0	.000	0-0	.000	2	0	2	4.8	3	0	3	1	1	4	3.8
at UAB	12/14/2022	*	23:19	2-5	.400	0-0	.000	1-1	1.000	3	2	5	4.8	1	2	0	0	1	5	3.9
vs East Carolina	12/17/2022	*	15:53	2-3	.667	0-0	.000	2-3	.667	2	1	3	4.6	1	0	1	0	1	6	4.1
Western Ky.	12/22/2022	*	12:13	2-3	.667	0-0	.000	0-0	.000	4	1	5	4.6	4	0	1	0	0	4	4.1
Eastern Mich.	12/30/2022	*	14:23	0-0	.000	0-0	.000	0-1	.000	1	1	2	4.4	2	2	3	1	0	0	3.8
at Vanderbilt	01/03/2023	*	20:33	0-2	.000	0-0	.000	2-2	1.000	4	0	4	4.4	5	1	2	0	0	2	3.6
Tennessee	01/07/2023	*	14:37	0-1	.000	0-0	.000	0-0	.000	1	1	2	4.2	3	0	0	0	0	0	3.4
at Kentucky	01/10/2023		12:04	0-0	.000	0-0	.000	0-0	.000	0	0	0	3.9	3	2	0	0	0	0	3.1
Texas A&M	01/14/2023		13:44	0-1	.000	0-0	.000	0-0	.000	0	1	1	3.8	2	1	2	0	0	0	2.9
Ole Miss	01/17/2023		13:06	0-0	.000	0-0	.000	4-6	.667	0	1	1	3.6	1	1	3	0	1	4	3.0
Auburn	01/21/2023		06:13	0-0	.000	0-0	.000	0-0	.000	0	2	2	3.5	2	0	2	0	0	0	2.8
Totals		14	303:20	18-45	.400	0-0	.000	15-25	.600	37	26	63	3.5	44	24	32	3	8	51	2.8

riayei <i>r</i>	verages										
Games Played	Minutes/ game	Points/ game	FG Pct	3FG Pct	FT Pct	Rebounds/ game	Assists/ game	Turnovers/ game	Assist/Turnover ratio	Steals/ game	Blocks/ game
18	16.9	2.8	40.0	0.0	60.0	3.5	1.3	1.8	0.8	0.4	0.2

#### **PLAYER BIO**

#### 2022-23

- Had four points, six rebounds and two assists in just 19 minutes of action in a comeback, road win at Georgetown (Dec. 3)
- Matched career high with eight points, adding seven rebounds and a team-high four assists in victory over USC Upstate (Nov. 25); also had pair of steals and a block; led the team with a +/- of 22 in his 30 minutes on the floor
- Pulled down season-high six rebounds vs. Davidson (Nov. 18)
- Made Gamecock debut in 60-58 win vs. Clemson (Nov. 11)

#### PRE-SOUTH CAROLINA

- Saw limited action in 41 games with two starts in three seasons at Illinois (2019-22)
- Played in a career-high 24 games for the Illini in 2021-22, averaging 1.6 points and 2.1 rebounds in 7.8 minutes per contest
- Shot 47.2 percent (17-for-36) from the floor in redshirt sophomore season at Illinois
- Was on pair of NCAA Tournament teams (2021, 2022) and a member of the 2021 Big Ten Tournament Champions and 2022 Big Ten Regular Season Co-Champions
- Scored career high eight points twice: vs. Arkansas State (11/12/21) and vs. Michigan State (1/25/22)
- Pulled down career-high 10 rebounds in back-to-back games to open the 2021-22 season vs. Jackson State (11/9/21) and Arkansas State (11/12/21)
- Dished out a career-high six assists vs. Texas-Rio Grande Valley (11/26/21)

#### PERSONAL

- Son of Rony Verdonk and Luana Bosmans
- Has a younger brother, Mauro
- Played handball, soccer and swam competitively growing up
- · List playing the piano as one of his hobbies Graduated from Illinois in three years with a degree in psychology
- · Currently enrolled in the University of South Carolina School of Law

	EASON TEAM GP-GS MIN/AV				ioals	3-Poi	nt	F-Thr	ows		Rebo	unds	3						Sco	ring
SEASON	TEAM	GP-GS	MIN/AVG	FG-FGA	FG%	3FG-3FGA	3FG%	FT-FTA	FT%	OFF	DEF	тот	AVG	PF-FO	Α	то	BLK	STL	PTS	AVG
2019-20	Illini	9-0	57/6.3	4-11	.364	0-2	.000	3-4	.750	6	4	10	1.1	6-0	6	5	2	3	11	1.2
2020-21	Illini	8-0	18/2.2	1-3	.333	0-0	.000	0-0	.000	1	2	3	0.4	0-0	0	1	0	0	2	0.3
2021-22	Illini	24-2	186/7.8	17-36	.472	0-0	.000	5-17	.294	25	26	51	2.1	33-0	15	5	0	7	39	1.6
2022-23	USC	18-14	303/16.9	18-45	.400	0-0	.000	15-25	.600	37	26	63	3.5	44-1	24	32	3	8	51	2.8
TOTAL FO	R USC	18-14	303/16.9	18-45	.400	0-0	.000	15-25	.600	37	26	63	3.5	44-1	24	32	3	8	51	2.8
TOTA	\L	59-16	564/9.6	40-95	.421	0-2	.000	23-46	.500	69	58	127	2.2	83-1	45	43	5	18	103	1.7

# 10 HAYDEN BROWN

#### Gr. • Forward • 6-5 • 234 • Greer, S.C. // The Citadel // Byrnes HS (Duncan, S.C.)

#### **CAREER HIGHS**

Single Game Highs

Siligle daille Highs		
Statistic	Value	
Points	37	vs Chattanooga 01/09/21
Rebounds	21	vs Columbia Int'l 12/07/20
Assists	7	vs Columbia Int'l 12/07/20
Steals	4	4 times
Blocks	3	vs Davidson 11/18/22
FG Made	13	vs Columbia Int'l 12/07/20, vs Samford 02/05/22
FG Attempts	26	vs South Carolina St. 12/20/21
3FG Made	7	vs Chattanooga 01/09/21
3FG Attempts	10	vs Chattanooga 01/09/21
FT Made	11	at Longwood 12/19/20, vs Mercer 01/17/22
FT Attempts	14	vs Mercer 01/17/22

SUPERLATIVES		
	'22-23	Career
Double-figure scoring	10	75
Double-figure rebounding	-	29
Double-double	-	28
2+ blocks	1	5
2+ steals	4	4*
Team high scoring	2	2*
Team high rebounding	2	2
Team high blocks	3	3
Team high steals	9	9*

includes led, or shared team high; \*at Carolina only



**INSTAGRAM:** haybrochill **TWITTER:** @haybrochill

#### 2022-23 GAME-BY-GAME

			Total		3-Pointe	ers	Free th	nrows		Rebo	unds	5								
Opponent	Date	GS	MIN	FG-FGA	PCT	3FG-3FGA	PCT	FT-FTA	PCT	OFF	DEF	тот	AVG	PF	Α	то	BLK	STL	PTS	AVG
South Carolina St.	11/08/2022	*	26:44	6-10	.600	0-1	.000	9-12	.750	1	4	5	5.0	4	0	0	1	1	21	21.0
Clemson	11/11/2022	*	27:22	3-12	.250	2-6	.333	1-2	.500	3	3	6	5.5	4	1	3	0	1	9	15.0
vs Colorado St.	11/17/2022	*	17:45	2-5	.400	1-3	.333	0-0	.000	0	6	6	5.7	4	1	2	1	0	5	11.7
vs Davidson	11/18/2022	*	31:42	3-14	.214	0-5	.000	4-4	1.000	1	3	4	5.3	3	0	4	3	2	10	11.3
vs Furman	11/20/2022	*	34:04	2-5	.400	1-4	.250	0-2	.000	1	4	5	5.2	3	1	4	1	1	5	10.0
USC Upstate	11/25/2022	*	30:20	6-9	.667	0-1	.000	3-3	1.000	3	6	9	5.8	5	2	1	0	2	15	10.8
at George Washington	11/30/2022	*	28:27	4-8	.500	0-1	.000	0-0	.000	0	5	5	5.7	1	1	5	1	1	8	10.4
at Georgetown	12/03/2022	*	36:23	6-10	.600	3-5	.600	1-2	.500	2	6	8	6.0	5	1	1	0	0	16	11.1
Presbyterian	12/11/2022	*	35:18	6-11	.545	2-4	.500	0-0	.000	0	3	3	5.7	1	3	1	0	0	14	11.4
at UAB	12/14/2022	*	36:24	5-12	.417	1-5	.200	2-4	.500	0	4	4	5.5	3	1	1	0	0	13	11.6
vs East Carolina	12/17/2022	*	38:52	6-11	.545	0-3	.000	3-3	1.000	2	3	5	5.5	2	0	3	0	0	15	11.9
Western Ky.	12/22/2022	*	33:08	3-14	.214	0-6	.000	5-9	.556	4	1	5	5.4	4	1	3	0	1	11	11.8
Eastern Mich.	12/30/2022	*	32:45	1-5	.200	0-2	.000	6-10	.600	1	5	6	5.5	2	2	0	1	1	8	11.5
at Vanderbilt	01/03/2023	*	32:36	5-14	.357	2-6	.333	0-0	.000	0	4	4	5.4	5	1	1	1	1	12	11.6
Tennessee	01/07/2023	*	19:53	2-3	.667	0-1	.000	2-2	1.000	0	2	2	5.1	4	1	1	1	2	6	11.2
at Kentucky	01/10/2023	*	26:36	5-14	.357	1-5	.200	0-0	.000	3	2	5	5.1	5	1	2	0	1	11	11.2
Ole Miss	01/17/2023	*	20:50	4-7	.571	0-2	.000	1-2	.500	0	2	2	4.9	5	1	1	0	1	9	11.1
Auburn	01/21/2023	*	19:29	1-4	.250	1-3	.333	4-6	.667	1	2	3	4.8	4	2	5	0	3	7	10.8
Totals		18	528:38	70-168	.417	14-63	.222	41-61	.672	22	65	87	4.8	64	20	38	10	18	195	10.8

**Player Averages** 

Games Played	Minutes/ game	Points/ game	FG Pct	3FG Pct	FT Pct	Rebounds/ game	Assists/ game	Turnovers/ game	Assist/Turnover ratio	Steals/ game	Blocks/ game
18	29.4	10.8	41.7	22.2	67.2	4.8	1.1	2.1	0.5	1.0	0.6

#### **PLAYER BIO**

#### 2022-23

- Missed first game of season with deep thigh bruise vs. A&M (Jan. 14)
  Had 16 points and pulled down eight rebounds in comeback road win at Georgetown (Dec. 3)
- Scored 15 points and led team with nine rebounds in victory vs. USC Upstate (Nov. 25)
- Had 10 points, four rebounds and a career-high three blocks vs. Davidson (Nov. 18)
- Shined in Gamecock debut with game-high 21 points in an 80-77 win over SC State (Nov. 8)

#### PRE-SOUTH CAROLINA

- In 111 career games at The Citadel (2017-2022), averaged 12.6 points, 6.7 rebounds and 1.7 assists while shooting 50.1 percent (516-of-1030) from the floor
- $\bullet$  Scored 1,402 career points for The Citadel over five seasons, which is the seventh-most in program history
- Became the second player in The Citadel's program history to score 1,400 points and collect 700 rebounds

Two-time First Team All-Southern Conference selection (2021, 2022)

- $\bullet$  Nearly averaged a double-double during the 2021-22 season, averaging 18.8 points and 9.5 rebounds per game
- Averaged a double-double in 2020-21 with 18.8 points and 10.5 rebounds per game
- Scored 20 or more points in 24 career games, including 30 points or more on four different occasions
- $\bullet$  Notched 28 career double-doubles for The Citadel, which is a program record
- Grabbed 10 or more rebounds 29 times over the course of five seasons
- Scored 20 points or more and grabbed 10 or more rebounds 13 times at The Citadel
- A standout off the court in the classroom, Brown made the Dean's List five times at The Citadel and was a three-time SoCon Honor Roll selection

#### PERSONAL

- Son of Jeff and Jackie
- Has a brother, Janson, who played lacrosse at Lincoln Memorial University
- Earned a degree in business administration from The Citadel

				Field Go	als	3-Poir	nt	F-Thro	ws										Sco	ring
SEASON	TEAM	GP-GS	MIN/AVG	FG-FGA	FG%	3FG-3FGA	3FG%	FT-FTA	FT%	OFF	DEF	TOT	AVG	PF-FO	Α	то	BLK	STL	PTS	AVG
2017-18	Cit	29-9	390/13.4	56-130	.431	12-43	.279	26-37	.703	22	57	79	2.7	55-3	26	31	6	23	150	5.2
2018-19	Cit	22-13	437/19.9	63-128	.492	15-52	.288	17-22	.773	46	65	111	5.0	68-4	19	28	8	23	158	7.2
2019-20	Cit	6-5	112/18.7	31-57	.544	8-19	.421	10-14	.714	4	16	20	3.3	13-0	7	16	2	8	80	13.3
2020-21	Cit	24-24	755/31.5	159-313	.508	26-91	.286	107-152	.704	55	197	252	10.5	67-3	67	60	9	27	451	18.8
2021-22	Cit	30-30	964/32.1	207-402	.515	33-116	.284	116-185	.627	67	219	286	9.5	74-3	68	68	5	33	563	18.8
2022-23	USC	18-18	529/29.4	70-168	.417	14-63	.222	41-61	.672	22	65	87	4.8	64-5	20	38	10	18	195	10.8
TOTAL FO	OR USC	18-18	529/29.4	70-168	.417	14-63	.222	41-61	.672	22	65	87	4.8	64-5	20	38	10	18	195	10.8
TOT	ΔL	129-99	3187/24.7	586-1198	.489	108-384	.281	317-471	.673	216	619	835	6.5	341-18	207	241	40	132	1597	12.4

# 2 CHICO CARTER JR.

#### Sr. • Guard • 6-3 • 192 • Columbia, S.C. // Murray State // Cardinal Newman School (Columbia, S.C.)

#### **CAREER HIGHS**

Statistic	Value	
Points	27	at Tennessee Tech 02/27/21
Rebounds	6	at Vanderbilt 01/03/23
Assists	9	vs Brescia 11/16/19
Steals	3	4 times
Blocks	1	9 times
FG Made	9	5 times
FG Attempts	18	at Tennessee Tech 02/27/21
3FG Made	6	vs Davidson 11/18/22
3FG Attempts	8	at Georgetown 12/03/22, vs Davidson 11/18/22
FT Made	9	at Clemson 12/18/21
FT Attempts	10	at Clemson 12/18/21

	200.00	
	'22-23	Career
Double-figure scoring	8	36
Double-figure rebounding	-	-
Double-double	-	-
3+ assists	5	24
2+ steals	4	22
Team high scoring	4	16
Team high rebounding	-	-
Team high assists	2	2
Team high steals	8	8*

includes led, or shared team high \* indicates at South Carolina

**INSTAGRAM:** chicocarterjr **TWITTER:** @ccarterjr3

#### 2022-23 GAME-BY-GAME

			Total 3-Pointers Free throw		hrows		Rebo	unds	5											
Opponent	Date	GS	MIN	FG-FGA	PCT	3FG-3FGA	PCT	FT-FTA	PCT	OFF	DEF	тот	AVG	PF	Α	то	BLK	STL	PTS	AVG
South Carolina St.	11/08/2022	*	37:40	2-11	.182	0-4	.000	1-3	.333	0	0	0	0.0	2	3	0	0	1	5	5.0
Clemson	11/11/2022	*	30:57	6-9	.667	4-6	.667	0-0	.000	0	1	1	0.5	0	3	3	0	2	16	10.5
vs Colorado St.	11/17/2022	*	28:33	2-9	.222	1-4	.250	0-0	.000	0	2	2	1.0	1	1	3	0	0	5	8.7
vs Davidson	11/18/2022	*	39:04	9-14	.643	6-8	.750	2-3	.667	0	4	4	1.8	2	2	2	0	0	26	13.0
vs Furman	11/20/2022	*	32:28	7-11	.636	3-4	.750	0-0	.000	0	2	2	1.8	1	2	2	0	0	17	13.8
at George Washington	11/30/2022	*	27:51	4-8	.500	3-4	.750	2-2	1.000	1	0	1	1.7	1	1	1	0	0	13	13.7
at Georgetown	12/03/2022	*	32:36	3-10	.300	1-8	.125	0-0	.000	1	2	3	1.9	1	3	3	0	0	7	12.7
Presbyterian	12/11/2022	*	36:28	2-4	.500	2-4	.500	0-0	.000	2	2	4	2.1	1	0	1	0	2	6	11.9
at UAB	12/14/2022	*	32:05	4-7	.571	4-4	1.000	1-2	.500	0	1	1	2.0	1	1	1	0	0	13	12.0
vs East Carolina	12/17/2022	*	21:51	2-7	.286	1-4	.250	0-1	.000	0	1	1	1.9	2	1	1	0	1	5	11.3
Western Ky.	12/22/2022	*	25:14	3-5	.600	1-2	.500	1-2	.500	0	1	1	1.8	4	3	0	0	0	8	11.0
Eastern Mich.	12/30/2022	*	28:53	6-7	.857	2-3	.667	1-2	.500	1	0	1	1.8	1	1	0	0	2	15	11.3
at Vanderbilt	01/03/2023	*	36:13	9-14	.643	4-6	.667	2-4	.500	3	3	6	2.1	2	4	0	0	0	24	12.3
Tennessee	01/07/2023	*	31:20	1-5	.200	1-5	.200	2-2	1.000	0	3	3	2.1	1	1	4	1	2	5	11.8
at Kentucky	01/10/2023	*	31:48	1-4	.250	1-2	.500	0-0	.000	0	1	1	2.1	1	0	1	0	0	3	11.2
Texas A&M	01/14/2023	*	30:49	4-9	.444	0-2	.000	0-0	.000	0	0	0	1.9	2	2	2	0	1	8	11.0
Ole Miss	01/17/2023	*	37:06	5-10	.500	2-4	.500	0-0	.000	1	3	4	2.1	5	2	2	0	1	12	11.1
Auburn	01/21/2023	*	38:22	3-8	.375	1-6	.167	1-2	.500	0	2	2	2.1	5	0	0	0	2	8	10.9
Totals		18	579:18	73-152	.480	37-80	.463	13-23	.565	9	28	37	2.1	33	30	26	1	14	196	10.9

Player Averages

Games Played	Minutes/ game	Points/ game	FG Pct	3FG Pct	FT Pct	Rebounds/ game	Assists/ game	Turnovers/ game	Assist/Turnover ratio	Steals/ game	Blocks/ game
18	32.2	10.9	48.0	46.3	56.5	2.1	1.7	1.4	1.2	0.8	0.1

#### PLAYER BIO

#### 2022-23

- Missed Upstate game (Nov. 25) with ankle injury
- Went 7-of-11 and 3-for-4 from distance, scoring 17 points vs. Furman (Nov. 20) in the team's final game of the Charleston Classic
- Had season-high 26 points vs. Davidson (Nov. 18), with six makes on eight attempts from behind the arc (both career highs)
- $\bullet$  Hit game-winning bucket with 0.9 seconds left to knockoff in-state rival Clemson (Nov. 11), 60-58 ; had game-high 16 points and was 4-of-6 from 3

#### 2021-2

- Saw action in 24 games, making his lone start in a 105-75 rout of Army (Dec. 22); was 7-of-13 from the field and had 20 points
- Averaged 4.2 points per game in limited minutes
- Scored season-high 21 points at Clemson (Dec. 18); went 9-of-10 at the free throw line (both career highs) in the game
- Had one double figure outing in SEC play, scoring 12 points vs. Florida (Jan. 15) on 5-of-9 shooting

#### PRE-SOUTH CAROLINA

- Earned two letters at Murray State, averaging 9.7 points, 1.6 rebounds and 2.1 assists in 21.3 minutes per game (48 games played)
- As a sophomore for the Racers, started the final nine games of the season, averaging 16.9 points during the stretch, hitting 51.8 percent (57-110) of his attempts from the field
- As a freshman, saw action in 22 games, averaging 6.3 points per game with 51 assists on the year
- Played high school basketball at Cardinal Newman School where he left the school's all-time leading scorer (1,868 points)
- Averaged 24.5 points, 5.6 rebounds and 4.0 assists per game as a senior when he helped Cardinal Newman to the state title

#### PERSONAL

- Son of Chico Sr. and Kitty Carter
- Has a sister, Cierra
- Both parents played basketball at Morris College, and his sister played basketball at Furman University
- Cierra had a standout career on the court for Furman (2015-18), earning several postseason accolades
- After basketball, he would like to coach, or own his own business
- Chose South Carolina because "I'm from Columbia, so when I got the opportunity to come back I couldn't pass it up. Coach Martin and I had a relationship coming out of high school, so that played a part in my coming to South Carolina as well."
- A sociology major

			Field G	oals	3-Poi	nt	F-Thro	ws		Rebo	unds							Sco	ring	
SEASON	TEAM	GP-GS	MIN/AVG	FG-FGA	FG%	3FG-3FGA	3FG%	FT-FTA	FT%	OFF	DEF	TOT	AVG	PF-FO	Α	TO	BLK	STL	PTS	AVG
2019-20	MUR	22-2	396/18.0	48-108	.444	13-34	.382	29-33	.879	3	31	34	1.5	39-0	51	34	3	13	138	6.3
2020-21	MUR	26-9	626/24.1	122-240	.508	46-104	.442	39-48	.813	3	41	44	1.7	36-0	50	52	3	29	329	12.7
2021-22	USC	24-1	228/9.5	35-86	.407	11-29	.379	19-23	.826	1	12	13	0.5	13-0	14	19	2	10	100	4.2
2022-23	USC	18-18	579/32.2	73-152	.480	37-80	.463	13-23	.565	9	28	37	2.1	33-2	30	26	1	14	196	10.9
TOTAL FO	OR USC	42-19	807/19.2	108-238	.454	48-109	.440	32-46	.696	10	40	50	1.2	46-2	44	45	3	24	296	7.0
TOT	AL	90-30	1830/20.3	278-586	.474	107-247	.433	100-127	.787	16	112	128	1.4	121-2	145	131	9	66	763	8.5

# 44 FORD COOPER JR.

#### Sr. • Guard • 6-3 • 193 • Charlotte, N.C. // Missouri State // United Faith Christian Academy (Charlotte, N.C.)

CAREER HIGHS												
Single Game Highs												
Statistic	Value											
Points	7	at Evansville 01/18/20										
Rebounds	7	vs Valparaiso 01/23/20										
Assists	5	at Drake 01/26/20										
Steals	3	vs Bradley 01/15/20										
Blocks	1	vs Murray St. 12/03/19										
FG Made	2	vs Bradley 01/15/20, vs Saint Joseph's 11/22/19, vs Texas A&M 01/14/23										
FG Attempts	5	5 times										
3FG Made	2	vs Bradley 01/15/20, vs Saint Joseph's 11/22/19, vs Texas A&M 01/14/23										
3FG Attempts	4	at UNI 01/29/20, vs Bradley 01/15/20, at George Washington 11/30/22										
FT Made	5	at Evansville 01/18/20										
FT Attempts	5	at Evansville 01/18/20										

	'22-23	Career
Double-figure scoring		-
Double-figure rebounding	-	-
Double-double	-	-
2+ assists	1	11
Team high scoring*	-	-
Team high rebounding*	-	-
Team high assists*	-	-
Team high steals*	1	1

includes led, or shared team high \* at South Carolina



INSTAGRAM: fordcooper1\_
TWITTER: -

#### 2022-23 GAME-BY-GAME

				Tota	al	3-Point	ers	Free ti	hrows	- 1	Rebo	unds	5							
Opponent	Date	GS	MIN	FG-FGA	PCT	3FG-3FGA	PCT	FT-FTA	PCT	OFF	DEF	тот	AVG	PF	Α	то	BLK	STL	PTS	AVG
vs Colorado St.	11/17/2022		02:44	0-0	.000	0-0	.000	0-0	.000	0	1	1	1.0	0	0	0	0	0	0	0.0
vs Furman	11/20/2022		01:24	0-0	.000	0-0	.000	0-0	.000	0	0	0	0.5	0	0	0	0	0	0	0.0
USC Upstate	11/25/2022		28:20	1-5	.200	0-3	.000	2-2	1.000	1	1	2	1.0	1	0	0	0	0	4	1.3
at George Washington	11/30/2022		13:14	1-5	.200	1-4	.250	0-0	.000	0	2	2	1.3	2	1	0	0	0	3	1.8
at Georgetown	12/03/2022		16:04	0-1	.000	0-1	.000	0-0	.000	0	1	1	1.2	1	0	0	0	1	0	1.4
Presbyterian	12/11/2022		02:39	0-0	.000	0-0	.000	0-0	.000	0	0	0	1.0	1	0	0	0	0	0	1.2
at UAB	12/14/2022		07:03	0-0	.000	0-0	.000	0-0	.000	0	2	2	1.1	1	1	1	0	0	0	1.0
vs East Carolina	12/17/2022		01:09	0-0	.000	0-0	.000	0-0	.000	0	0	0	1.0	0	0	0	0	0	0	0.9
Western Ky.	12/22/2022		04:58	0-1	.000	0-1	.000	0-0	.000	0	0	0	0.9	1	0	0	0	0	0	0.8
Eastern Mich.	12/30/2022		03:25	0-1	.000	0-1	.000	0-0	.000	0	1	1	0.9	0	0	0	0	0	0	0.7
Tennessee	01/07/2023		09:29	0-3	.000	0-2	.000	0-0	.000	0	0	0	0.8	0	0	1	0	0	0	0.6
Texas A&M	01/14/2023		09:52	2-3	.667	2-3	.667	0-0	.000	1	0	1	0.8	2	0	1	0	0	6	1.1
Ole Miss	01/17/2023		00:13	0-0	.000	0-0	.000	0-0	.000	0	0	0	0.8	0	0	0	0	0	0	1.0
Totals		0	100:35	4-19	.211	3-15	.200	2-2	1.000	2	8	10	0.8	9	2	3	0	1	13	1.0

Player Averages

Games Played		Points/ game	FG Pct	3FG Pct	FT Pct	Rebounds/ game	Assists/ game	Turnovers/ game	Assist/Turnover ratio	Steals/ game	Blocks/ game
13	3 77	1.0	21.1	20.0	100.0	0.8	0.2	0.2	0.7	0.1	0.0

#### PLAYER BIO

#### 2022-23

- $\bullet$  Hit two 3s and scored six points, his most as a Gamecock, vs. Texas A&M (Jan. 14)
- Had first career steal as a Gamecock at Georgetown (Dec. 3)
- Played career-high 28 minutes in a Gamecock uniform in comeback victory over USC Upstate (Nov. 25); had four points and pair of rebounds
- Made his first two appearnces of the season at the Charleston Classic vs. Colorado State (Nov. 18) and Furman (Nov. 20)
- Has not played yet this season

#### 2021-22

• Made season debut in blowout win vs. Allen (Dec. 14); scored first career points as a Gamecock knocking down a corner three; also had two assists in seven minutes of action

#### 2020-21

 $\bullet$  Saw first action career action in Garnet & Black vs. Texas A&M (Jan. 6)

#### PRE-SOUTH CAROLINA

- $\bullet\,$  Spent freshman season at Missouri State where he played in 27 games with five starts
- His 2.9 assist-to-turnover ratio in MVC games ranked third in the league (20 assists, 7 turnovers) in 2019-20

#### PERSONAL

- Son of Ruby and Ford Cooper Sr.
- Has two sisters, Riley and Elle
- $\bullet$  His advice to young people is "never stop imagining"
- Credits Mexico as his favorite vacation destination, and his favorite dessert is cake
- An African American Studies major

				Field C	Goals	3-Poi	nt	F-Thi	rows	ı	Rebo	und	5						Sco	ring
SEASON	TEAM	GP-GS	MIN/AVG	FG-FGA	FG%	3FG-3FGA	3FG%	FT-FTA	FT%	OFF	DEF	тот	AVG	PF-FO	Α	то	BLK	STL	PTS	AVG
2019-20	MOST	27-5	323/12.0	14-48	.292	13-35	.371	9-11	.818	2	24	26	1.0	38-1	31	21	1	14	50	1.9
2020-21	USC	1-0	2/1.6	0-0	.000	0-0	.000	0-0	.000	0	0	0	0.0	0-0	0	0	0	0	0	0.0
2021-22	USC	1-0	7/7.4	1-1	1.000	1-1	1.000	0-0	.000	0	0	0	0.0	0-0	2	1	0	0	3	3.0
2022-23	USC	13-0	101/7.7	4-19	.211	3-15	.200	2-2	1.000	2	8	10	0.8	9-0	2	3	0	1	13	1.0
TOTAL FO	OR USC	15-0	110/7.3	5-20	.250	4-16	.250	2-2	1.000	2	8	10	0.7	9-0	4	4	0	1	16	1.1
ТОТ	AL	42-5	433/10.3	19-68	.279	17-51	.333	11-13	.846	4	32	36	0.9	47-1	35	25	1	15	66	1.6

# 12 ZACHARY DAVIS

#### Fr. • 6-8 • 192 • Orangeburg, S.C. // Denmark-Olar (Denmark, S.C.)

#### **CAREER HIGHS**

Single Game High	s	
Statistic	Value	
Points	13	vs Texas A&M 01/14/23
Rebounds	6	vs Eastern Mich. 12/30/22
Assists	2	vs Tennessee 01/07/23
Steals	2	vs Texas A&M 01/14/23
Blocks	2	vs Tennessee 01/07/23
FG Made	4	vs Texas A&M 01/14/23
FG Attempts	8	vs USC Upstate 11/25/22
3FG Made	1	vs USC Upstate 11/25/22, at Vanderbilt 01/03/23, vs Texas A&M 01/14/23
3FG Attempts	5	vs USC Upstate 11/25/22
FT Made	4	vs Texas A&M 01/14/23
FT Attempts	5	vs Texas A&M 01/14/23

#### SUPERLATIVES

	'22-2
Double-figure scoring	1
Double-figure rebounding	-
Double-double	-
3+ assists	-
2+ steals	1
Team high scoring	1
Team high rebounding	-
Team high assists	1
Team high steals	4

includes led, or shared team high

**INSTAGRAM:** therealzloo **TWITTER:** @ ZachDavis12

#### 2022-23 GAME-BY-GAME

				Tot	al	3-Point	ers	Free th	rows	- 1	Rebo	unds	5							
Opponent	Date	GS	MIN	FG-FGA	PCT	3FG-3FGA	PCT	FT-FTA	PCT	OFF	DEF	тот	AVG	PF	Α	то	BLK	STL	PTS	AVG
South Carolina St.	11/08/2022		18:53	2-5	.400	0-3	.000	0-0	.000	1	2	3	3.0	1	0	2	0	0	4	4.0
Clemson	11/11/2022		12:28	0-2	.000	0-2	.000	0-1	.000	1	2	3	3.0	0	1	0	0	1	0	2.0
vs Colorado St.	11/17/2022		17:23	0-1	.000	0-0	.000	0-0	.000	0	1	1	2.3	0	0	1	0	0	0	1.3
vs Davidson	11/18/2022		13:09	0-1	.000	0-1	.000	0-0	.000	0	2	2	2.3	2	1	1	0	1	0	1.0
vs Furman	11/20/2022		04:13	0-1	.000	0-0	.000	0-0	.000	0	1	1	2.0	1	0	0	0	1	0	0.8
USC Upstate	11/25/2022	*	24:32	3-8	.375	1-5	.200	0-0	.000	2	2	4	2.3	1	1	0	0	0	7	1.8
at George Washington	11/30/2022		14:06	2-3	.667	0-1	.000	0-0	.000	1	2	3	2.4	1	1	0	0	1	4	2.1
at Georgetown	12/03/2022		03:45	0-1	.000	0-1	.000	0-0	.000	0	0	0	2.1	0	0	0	0	0	0	1.9
vs East Carolina	12/17/2022		02:47	0-0	.000	0-0	.000	0-0	.000	0	1	1	2.0	0	0	1	0	0	0	1.7
Western Ky.	12/22/2022		06:46	0-1	.000	0-0	.000	0-0	.000	1	1	2	2.0	1	0	1	0	1	0	1.5
Eastern Mich.	12/30/2022		14:45	2-3	.667	0-1	.000	0-0	.000	3	3	6	2.4	0	1	0	1	0	4	1.7
at Vanderbilt	01/03/2023		09:51	1-1	1.000	1-1	1.000	0-0	.000	0	1	1	2.3	0	0	0	0	0	3	1.8
Tennessee	01/07/2023		13:25	0-2	.000	0-1	.000	0-0	.000	0	2	2	2.2	0	2	0	2	1	0	1.7
at Kentucky	01/10/2023		06:60	1-1	1.000	0-0	.000	0-0	.000	1	3	4	2.4	0	0	0	0	0	2	1.7
Texas A&M	01/14/2023	*	21:42	4-6	.667	1-2	.500	4-5	.800	0	2	2	2.3	3	1	2	0	2	13	2.5
Ole Miss	01/17/2023		17:09	3-4	.750	0-0	.000	0-0	.000	1	3	4	2.4	3	0	0	0	0	6	2.7
Auburn	01/21/2023		19:05	1-4	.250	0-2	.000	0-0	.000	0	0	0	2.3	4	1	1	0	0	2	2.6
Totals		2	220:58	19-44	.432	3-20	.150	4-6	.667	11	28	39	2.3	17	9	9	3	8	45	2.6

Player Averages

Games Played	Minutes/ game	Points/ game	FG Pct	3FG Pct	FT Pct	Rebounds/ game	Assists/ game	Turnovers/ game	Assist/Turnover ratio	Steals/ game	Blocks/ game
17	13.0	2.6	43.2	15.0	66.7	2.3	0.5	0.5	1.0	0.5	0.2

#### PLAYER BIO

#### 2022-23

- Scored in double-figures for the first time as a Gamecock vs. Texas A&M (Jan. 14); led team with 13 points and pair of steals
- $\bullet$  Logged first career start vs. USC Upstate (Nov. 25) ; had seven points and four rebounds
- Made Gamecock debut in 80-77 win vs. SC State (Nov. 8); had four points and three rebounds in 19 minutes of action

#### PRE-SOUTH CAROLINA

- $\bullet$  Three-star prospect, rated fourth-best player in the state via 247Sports and On3
- As a senior, led Denmark-Olar to an 18-7 record after averaging 24.2 points, 9.3 rebounds, 8.2 assists, 3.1 steals and 2.6 blocks per game
- Named 2022 1A Boys South Carolina Basketball Coaches Association Player of the Year
- Two-time all-state selection and three-time all-region pick
- Averaged 16.9 points per game as a junior and 16.6 points per game as a sophomore for the Vikings

#### Personal

- $\bullet$  Son of Hercules and Karla Davis has an older sister, Danielle
- Dad was his high school coach at Denmark-Olar
- Earned a spot on the A-B honor roll every year of high school
- Born on July 28
- Mass communication major

				Field G	ioals	3-Poi	nt	F-Thr	ows	l	Rebo	und	5						Scori	ng
<b>SEASON</b>	TEAM	GP-GS	MIN/AVG	FG-FGA	FG%	3FG-3FGA	3FG%	FT-FTA	FT%	OFF	DEF	TOT	AVG	PF-FO	Α	то	BLK	STL	PTS A	VG
2022-23	USC	17-2	221/13.0	19-44	.432	3-20	.150	4-6	.667	11	28	39	2.3	17-0	9	9	3	8	45 2	2.6
TOTA	4L	17-2	221/13.0	19-44	.432	3-20	.150	4-6	.667	11	28	39	2.3	17-0	9	9	3	8	45 2	2.6

# 33 JOSH GRAY

#### <u>Jr. • Forward • 7-0 • 25</u>5 • Brooklyn, N.Y. // LSU // Putnam Science Academy (Putnam, Conn.)

CAREER HIG	HS							
Single Game Hig	hs							
Statistic	Value							
Points	9	vs Georgetown 12/05/21						
Rebounds	11	at Arkansas 01/18/22						
Assists 2 vs USC Upstate 11/09/21, vs Wofford 11/23/21, at UAB 12/14/22								
Steals 2 at Coastal Carolina 12/01/21, at Auburn 03/05/22, vs Tennessee 01/07/23								
Blocks	3	4 times						
FG Made	4	vs USC Upstate 11/09/21, at Arkansas 01/18/22						
FG Attempts	7	vs USC Upstate 11/09/21, vs Army West Point 12/22/21						
3FG Attempts	1	vs Western Ky. 11/14/21						
FT Made	3	vs Georgetown 12/05/21						
FT Attempts	6	vs Georgetown 12/05/21, vs Vanderhilt 01/26/22						

SUPERLATIVES		
	'22-23	Career
Double-figure scoring	-	_
Double-figure rebounding	1	2
Double-double	-	-
2+ blocks	3	6
Team high scoring	-	-
Team high rebounding	4	7*
Team high blocks	8	12*

includes led, or shared team high \* at South Carolina



**INSTAGRAM:** joshgrayofficial **TWITTER:** @NWNBJosh

#### 2022-23 GAME-BY-GAME

				Tot	al	3-Point	ers	Free ti	nrows	ı	Rebo	und	5							
Opponent	Date	GS	MIN	FG-FGA	PCT	3FG-3FGA	PCT	FT-FTA	PCT	OFF	DEF	тот	AVG	PF	Α	то	BLK	STL	PTS	AVG
South Carolina St.	11/08/2022		13:56	1-1	1.000	0-0	.000	2-2	1.000	2	4	6	6.0	5	0	1	2	0	4	4.0
Clemson	11/11/2022		19:03	2-6	.333	0-0	.000	2-5	.400	5	5	10	8.0	1	1	0	3	0	6	5.0
vs Colorado St.	11/17/2022		05:29	1-1	1.000	0-0	.000	0-0	.000	1	0	1	5.7	3	0	0	1	0	2	4.0
vs Davidson	11/18/2022		05:36	1-1	1.000	0-0	.000	0-2	.000	1	1	2	4.8	1	0	0	1	0	2	3.5
vs Furman	11/20/2022		09:11	1-1	1.000	0-0	.000	1-2	.500	0	1	1	4.0	1	0	2	1	0	3	3.4
USC Upstate	11/25/2022		08:36	1-2	.500	0-0	.000	0-1	.000	1	1	2	3.7	1	0	0	1	0	2	3.2
at George Washington	11/30/2022		15:03	2-2	1.000	0-0	.000	0-0	.000	2	1	3	3.6	4	0	1	0	0	4	3.3
at Georgetown	12/03/2022		06:14	1-1	1.000	0-0	.000	0-0	.000	1	0	1	3.3	1	1	1	0	0	2	3.1
Presbyterian	12/11/2022		20:56	1-2	.500	0-0	.000	2-2	1.000	3	4	7	3.7	3	0	0	1	1	4	3.2
at UAB	12/14/2022		13:38	0-1	.000	0-0	.000	0-0	.000	2	5	7	4.0	3	2	1	2	0	0	2.9
vs East Carolina	12/17/2022		17:21	1-3	.333	0-0	.000	0-1	.000	4	3	7	4.3	3	0	1	1	0	2	2.8
Western Ky.	12/22/2022		06:22	0-0	.000	0-0	.000	0-0	.000	1	1	2	4.1	1	1	0	0	0	0	2.6
Eastern Mich.	12/30/2022		05:39	0-1	.000	0-0	.000	0-0	.000	2	1	3	4.0	1	0	0	0	0	0	2.4
at Vanderbilt	01/03/2023		06:10	2-2	1.000	0-0	.000	1-2	.500	1	2	3	3.9	3	0	1	0	0	5	2.6
Tennessee	01/07/2023		16:07	1-3	.333	0-0	.000	0-0	.000	5	0	5	4.0	1	0	1	0	2	2	2.5
at Kentucky	01/10/2023	*	24:14	2-6	.333	0-0	.000	0-0	.000	1	2	3	3.9	2	1	3	1	0	4	2.6
Texas A&M	01/14/2023	*	10:55	1-2	.500	0-0	.000	0-0	.000	0	1	1	3.8	3	0	0	1	0	2	2.6
Ole Miss	01/17/2023	*	12:49	2-3	.667	0-0	.000	0-0	.000	0	2	2	3.7	2	1	0	1	0	4	2.7
Auburn	01/21/2023		21:02	2-4	.500	0-0	.000	2-2	1.000	5	3	8	3.9	1	0	1	0	0	6	2.8
Totals		3	238:21	22-42	.524	0-0	.000	10-19	.526	37	37	74	3.9	40	7	13	16	3	54	2.8

**Player Averages** 

	Games Played	Minutes/ game	Points/ game	FG Pct	3FG Pct	FT Pct	Rebounds/ game	Assists/ game	Turnovers/ game	Assist/Turnover ratio	Steals/ game	Blocks/ game
Γ	19	12.5	2.8	52.4	0.0	52.6	3.9	0.4	0.7	0.5	0.2	0.8

#### PLAYER BIO

#### 2022-23

 Gave the team big minutes off the bench in 60-58 rivalry game win vs. Clemson (Nov. 11); had six points, 10 rebounds (second career double figure rebounding performance) and matched his career high with three blocks

#### 2021-22

- Saw action in 25 games during first season in Garnet and Black;
   started the first three games then came off the bench the remainder of the season, averaging 11.3 minutes per contest
- Averaged 2.9 points and 3.5 rebounds per game ; was 30-for-58 from the field (51.7 percent)
- Had a career-high three blocks on three separate occasions: vs. Rider (Nov. 28), vs. Vanderbilt (Jan. 26) and at No. 5/5 Auburn (March 5)
- $\bullet$  Pulled down a career-high 11 rebounds at Arkansas (Jan. 18) ; also had eight points and was 4-of-6 from the field
- Had a career-high nine points in 80-67 win vs. Georgetown (Dec. 5)

#### PRE-SOUTH CAROLINA

- $\bullet$  Played freshman season at LSU where he averaged 0.8 points and 1.2 rebounds in 10 games
- Prior to college career, spent a season at Putnam Science Academy (Connecticut) helping his team capture the co-National Prep Championship and a 36-4 overall record
- At Putnam, averaged 9.8 points, 8.9 rebounds and 2.1 blocks per game
- Also participated in track and soccer in high school

#### PERSONAL

- Son of Mr. and Mrs. Gray
- Is the youngest of three siblings
- Lists Giannis Antetokounmpo as his favorite professional basketball player
- $\bullet$  His favorite dessert is cheesecake, and his favorite vacation spot is France
- A mass communications major

				Field G	ioals	3-Poi	nt	F-Thr	ows		Rebo	unds	5						Scor	ring
SEASON	TEAM	GP-GS	MIN/AVG	FG-FGA	FG%	3FG-3FGA	3FG%	FT-FTA	FT%	OFF	DEF	TOT	AVG	PF-FO	Α	то	BLK	STL	PTS	AVG
2020-21	LSU	10-0	33/3.3	3-6	.500	0-0	.000	2-7	.286	5	7	12	1.2	7-0	0	2	1	0	8	0.8
2021-22	USC	25-3	284/11.3	30-58	.517	0-1	.000	13-34	.382	36	51	87	3.5	37-0	9	12	17	11	73	2.9
2022-23	USC	19-3	238/12.5	22-42	.524	0-0	.000	10-19	.526	37	37	74	3.9	40-1	7	13	16	3	54	2.8
TOTAL FO	R USC	44-6	522/11.9	52-100	.520	0-1	.000	23-53	.434	73	88	161	3.7	77-1	16	25	33	14	127	2.9
TOTA	۱L	54-6	555/10.3	55-106	.519	0-1	.000	25-60	.417	78	95	173	3.2	84-1	16	27	34	14	135	2.5

# 30 DANIEL HANKINS-SANFORD

## Fr. • Forward • 6-8 • 233 • Charlotte, N.C. // Julius L. Chambers (Charlotte, N.C.)

#### **CAREER HIGHS**

Single Game Highs		
Statistic	Value	
Points	8	vs Eastern Mich. 12/30/22
Rebounds	8	vs Western Ky. 12/22/22
Assists	3	vs Furman 11/20/22
Steals	1	vs Tennessee 01/07/23, vs Ole Miss 01/17/23
Blocks	1	vs South Carolina St. 11/08/22
FG Made	4	vs Eastern Mich. 12/30/22
FG Attempts	8	vs Eastern Mich. 12/30/22
3FG Made	1	vs Tennessee 01/07/23, at Kentucky 01/10/23
3FG Attempts	2	vs Furman 11/20/22

#### SUPERLATIVES

	'22-23
Double-figure scoring	-
Double-figure rebounding	-
Double-double	-
2+ blocks	-
2+ steals	-
Team high scoring	-
Team high rebounding	1
Team high blocks	-
Team high steals	1

includes led, or shared team high

# 

**INSTAGRAM:** danwitthestackzz **TWITTER:** @danielsanford30

#### 2022-23 GAME-BY-GAME

				Tot	al	3-Point	ers	Free ti	nrows		Rebo	unds	5							
Opponent	Date	GS	MIN	FG-FGA	PCT	3FG-3FGA	PCT	FT-FTA	PCT	OFF	DEF	тот	AVG	PF	Α	то	BLK	STL	PTS	AVG
South Carolina St.	11/08/2022		09:15	1-3	.333	0-0	.000	3-3	1.000	0	1	1	1.0	1	0	1	1	0	5	5.0
Clemson	11/11/2022		07:00	1-5	.200	0-1	.000	0-0	.000	1	4	5	3.0	1	0	0	0	0	2	3.5
vs Colorado St.	11/17/2022		08:57	0-1	.000	0-0	.000	3-4	.750	3	0	3	3.0	1	0	2	0	0	3	3.3
vs Davidson	11/18/2022		10:04	1-2	.500	0-0	.000	0-0	.000	3	3	6	3.8	1	0	2	0	0	2	3.0
vs Furman	11/20/2022		14:20	1-5	.200	0-2	.000	0-1	.000	1	1	2	3.4	0	3	0	0	0	2	2.8
USC Upstate	11/25/2022		05:00	0-2	.000	0-0	.000	0-0	.000	2	0	2	3.2	0	0	1	0	0	0	2.3
vs East Carolina	12/17/2022		03:44	0-1	.000	0-0	.000	0-0	.000	1	1	2	3.0	0	0	0	0	0	0	2.0
Western Ky.	12/22/2022		12:27	1-4	.250	0-0	.000	0-4	.000	3	5	8	3.6	1	0	1	0	0	2	2.0
Eastern Mich.	12/30/2022		11:20	4-8	.500	0-1	.000	0-0	.000	2	1	3	3.6	0	0	0	0	0	8	2.7
at Vanderbilt	01/03/2023		07:55	0-3	.000	0-0	.000	0-0	.000	1	0	1	3.3	1	0	0	0	0	0	2.4
Tennessee	01/07/2023		08:50	1-3	.333	1-1	1.000	0-0	.000	0	1	1	3.1	1	0	0	0	1	3	2.5
at Kentucky	01/10/2023		11:18	2-2	1.000	1-1	1.000	0-0	.000	0	0	0	2.8	2	0	0	0	0	5	2.7
Texas A&M	01/14/2023		15:54	2-4	.500	0-1	.000	0-0	.000	2	1	3	2.8	1	0	1	0	0	4	2.8
Ole Miss	01/17/2023		04:05	0-2	.000	0-0	.000	0-0	.000	0	1	1	2.7	0	0	0	0	1	0	2.6
Auburn	01/21/2023		04:57	1-3	.333	0-0	.000	0-0	.000	1	0	1	2.6	1	0	0	0	0	2	2.5
Totals		0	135:06	15-48	.313	2-7	.286	6-12	.500	20	19	39	2.6	11	3	8	1	2	38	2.5

#### **Player Averages**

Games Played	Minutes/ game	Points/ game	FG Pct	3FG Pct	FT Pct	Rebounds/ game	Assists/ game	Turnovers/ game	Assist/Turnover ratio	Steals/ game	Blocks/ game
15	9.0	2.5	31.3	28.6	50.0	2.6	0.2	0.5	0.4	0.1	0.1

#### PLAYER BIO

#### 2022-23

- Grabbed a career-high eight rebounds in 65-58 win over WKU (Dec. 22) in just 12 minutes of action
- Did not travel due to illness and missed both of team's games on D.C. roadtrip: at George Washington (Nov. 30) and at Georgetown (Dec. 3)
- Had season-high six rebounds in just 10 minutes of action vs. Davidson (Nov. 18)
- Pulled down five rebounds in just 7 minutes of game time in a 60-58 win vs. in-state rival Clemson (Nov. 11)
- Made Gamecock debut in 80-77 win vs. SC State (Nov. 8); had five points, a rebound and a block in 9 minutes of action

#### PRE-SOUTH CAROLINA

- $\bullet$  Three-star prospect, rated in the top-200 nationally and fifth in the state of the North Carolina via 247Sports
- Played varsity all four years at Julius L. Chambers High School (2018-22)
- As a senior, led the Cougars to a 22-7 overall record after averaging 16.5 points, 7.9 rebounds, 1.9 steals and 1.8 assists per game
- As a junior, averaged 21.4 points, 9.9 rebounds, 2.4 assists and 2.0 blocks per game

#### Personal

• Sport and entertainment management major

				Field G	ioals	3-Poii	nt	F-Thre	ows	F	Rebo	unds							Sco	ring
SEASON	TEAM	GP-GS	MIN/AVG	FG-FGA	FG%	3FG-3FGA	3FG%	FT-FTA	FT%	OFF	DEF	TOT A	/G P	F-FO	Α	ТО	BLK	STL	PTS	AVG
2022-23	USC	15-0	135/9.0	15-48	.313	2-7	.286	6-12	.500	20	19	39 2	.6	11-0	3	8	1	2	38	2.5
TOTA	<b>AL</b>	15-0	135/9.0	15-48	.313	2-7	.286	6-12	.500	20	19	39 2	.6	11-0	3	8	1	2	38	2.5

## GREGORY "GG" JACKSON II 23

#### Jr. • Forward • 6-9 • 215 • Columbia, S.C. // Ridge View (Columbia, S.C.)

#### **CAREER HIGHS**

Single Game Highs

Statistic	Value	
Points	30	vs Auburn 01/21/23
Rebounds	16	vs Western Ky. 12/22/22
Assists	3	vs Ole Miss 01/17/23
Steals	3	vs Davidson 11/18/22
Blocks	3	at George Washington 11/30/22
FG Made	10	vs Auburn 01/21/23
FG Attempts	21	vs Auburn 01/21/23
3FG Made	4	vs Eastern Mich. 12/30/22, vs Auburn 01/21/23
3FG Attempts	9	vs Eastern Mich. 12/30/22
FT Made	6	vs Auburn 01/21/23
FT Attempts	8	vs Auburn 01/21/23

#### **SUPERLATIVES**

	'22-23
Double-figure scoring	17
Double-figure rebounding	2
Double-double	2
2+ blocks	6
2+ steals	4
Team high scoring	9
Team high rebounding	12
Team high blocks	6
Team high steals	8

includes led, or shared team high



INSTAGRAM: gregupnxt TWITTER: @\_ggjackson

#### 2022-23 GAME-BY-GAME

				Tota	ıl	3-Point	ers	Free t	hrows		Reb	ound	5							
Opponent	Date	GS	MIN	FG-FGA	PCT	3FG-3FGA	PCT	FT-FTA	PCT	OFF	DEF	TOT	AVG	PF	Α	то	BLK	STL	PTS	AVG
South Carolina St.	11/08/2022	*	33:10	7-15	.467	2-2	1.000	2-4	.500	2	8	10	10.0	1	1	4	1	1	18	18.0
Clemson	11/11/2022	*	33:55	4-13	.308	1-3	.333	3-4	.750	3	5	8	9.0	1	0	1	0	2	12	15.0
vs Colorado St.	11/17/2022	*	30:50	8-18	.444	2-7	.286	2-3	.667	2	5	7	8.3	4	0	3	0	0	20	16.7
vs Davidson	11/18/2022	*	38:01	5-12	.417	0-2	.000	2-3	.667	3	6	9	8.5	3	0	2	2	3	12	15.5
vs Furman	11/20/2022	*	34:36	8-15	.533	2-5	.400	1-2	.500	1	5	6	8.0	0	1	5	1	1	19	16.2
USC Upstate	11/25/2022	*	33:04	8-14	.571	3-6	.500	3-4	.750	1	5	6	7.7	2	1	3	2	0	22	17.2
at George Washington	11/30/2022	*	26:28	4-17	.235	1-5	.200	2-3	.667	3	3	6	7.4	1	1	0	3	0	11	16.3
at Georgetown	12/03/2022	*	38:36	9-19	.474	2-5	.400	2-3	.667	3	5	8	7.5	2	2	3	0	1	22	17.0
Presbyterian	12/11/2022	*	33:55	6-12	.500	2-6	.333	4-6	.667	1	4	5	7.2	0	0	0	0	0	18	17.1
at UAB	12/14/2022	*	36:16	7-17	.412	3-8	.375	3-4	.750	3	0	3	6.8	3	1	5	2	0	20	17.4
vs East Carolina	12/17/2022	*	31:42	5-14	.357	2-6	.333	1-3	.333	1	4	5	6.6	4	0	2	0	2	13	17.0
Western Ky.	12/22/2022	*	32:13	4-14	.286	1-3	.333	3-5	.600	2	14	16	7.4	2	1	2	2	0	12	16.6
Eastern Mich.	12/30/2022	*	29:55	9-19	.474	4-9	.444	2-2	1.000	4	5	9	7.5	1	0	4	0	0	24	17.2
at Vanderbilt	01/03/2023	*	40:26	6-16	.375	0-7	.000	1-3	.333	2	5	7	7.5	3	1	2	0	2	13	16.9
Tennessee	01/07/2023	*	21:40	0-8	.000	0-4	.000	0-0	.000	0	1	1	7.1	1	0	4	0	0	0	15.7
at Kentucky	01/10/2023	*	34:54	6-10	.600	2-2	1.000	2-3	.667	1	2	3	6.8	0	1	1	0	0	16	15.8
Texas A&M	01/14/2023	*	32:19	2-13	.154	0-6	.000	1-2	.500	1	2	3	6.6	2	1	1	1	1	5	15.1
Ole Miss	01/17/2023	*	35:56	5-20	.250	2-8	.250	3-5	.600	0	7	7	6.6	0	3	1	0	1	15	15.1
Auburn	01/21/2023	*	33:37	10-21	.476	4-8	.500	6-8	.750	3	5	8	6.7	2	0	2	2	1	30	15.9
Totals		19	631:33	113-287	.394	33-102	.324	43-67	.642	36	91	127	6.7	32	14	45	16	15	302	15.9

**Player Averages** 

Games Played	Minutes/ game	Points/ game	FG Pct	3FG Pct	FT Pct	Rebounds/ game	Assists/ game	Turnovers/ game	Assist/Turnover ratio	Steals/ game	Blocks/ game
19	33.2	15.9	39.4	32.4	64.2	6.7	0.7	2.4	0.3	0.8	0.8

#### **PLAYER BIO**

#### 2022-23

- Had career-high 30 points vs. No. 16/17 Auburn (Jan. 21); missed his first eight shots and finished the game 10-of-13 (76.9 percent); first freshman since Bruce Ellington (12/22/10) to score 30 or more points in a game
   Scored 24 points and had nine rebounds in win vs. EMU (Dec. 30)
   Had 22 points (all in the second half) in a comeback road win at Georgetown (Dec. 31); went 9-fo-19 from the floor of the line of the state of the second half).
- at Georgetown (Dec. 3); went 9-fo-19 from the floor (both career highs) and led team with eight rebounds
  • Poured in 22 points in win over USC Upstate (Nov. 25); went
  8-of-14 and 3-of-6 from 3 in the game

- Has scored in double figures in every game as a Gamecock
   Went 8-for-15 (53.3 percent) and scored 19 points vs. Furman (Nov. 20) in the team's final game of Charleston Classic
- Recorded 12 points, nine rebounds, three steals and a pair of blocks vs. Davidson (Nov. 18)

- Had first career 20 point game vs. Colorado State (Nov. 17)
   Named SEC Freshman of the Week (Nov. 14)
   Had 12 points, eight rebounds and a pair of steals in a 60-58 win vs. in-state rival Clemson (Nov. 11); had 10 points in the first half and helped Gamecocks jump out to 9-point lead at halftime
  • Had 18 points and 10 rebounds in Gamecock debut, a 80-77
- victory vs. SC State (Nov. 8)

#### PRE-SOUTH CAROLINA

- The consensus top player in the 2023 class, reclassified in late

- July to become a part of the 2022 class

   A five-star prospect, ranked No. 6 in the final 247Sports and No.

  7 in the final On3 player rankings for the 2022 class

   Highest ranked incoming freshman in program history and joined former standout PJ Dozier as the only five-star signees all-
- Played in the Nike Elite Youth Basketball League for Team CP3; in 20 games, averaged 12.8 points, 10.6 rebounds (led the league) and 1.9 blocks per game while shooting 49.5 percent from the field and 35.1 percent from behind the arc

  • Was named MVP of the 2022 National Basketball Players Asso-
- ciation (NBPA) Top 100 Camp in early July; over 300 alums have gone on to successful careers in the NBA since 1994
   Part of Team USA squad that brought home the Gold Medal at
- the 2022 FIBA U18 Americas Championship in Tijuana, Mexico
   As a junior, averaged 22.1 points, 10.9 rebounds and 2.3 blocks
  per game in helping lead the Blazers to the 2022 South Carolina
  Class 5A State Championship
   2021-22 South Carolina Boys Basketball Gatorade Player of the
- Year; 2022 5A Boys South Carolina Basketball Coaches Association Player of the Year

#### Personal

- Son of Gregory Jackson and LaKeysha Alston
  Has an older sister, Nyla, who is also a student at the University of South Carolina
  • Born on Dec. 17, 2004
- · Sport and entertainment management major

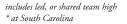
				Field G	oals	3-Poir	nt	F-Thr	ows		Rebo	unds	5						Sco	ring
SEASON	TEAM	GP-GS	MIN/AVG	FG-FGA	FG%	3FG-3FGA	3FG%	FT-FTA	FT%	OFF	DEF	TOT	AVG	PF-FO	Α	то	BLK	STL	PTS	AVG
2022-23	USC	19-19	632/33.2	113-287	.394	33-102	.324	43-67	.642	36	91	127	6.7	32-0	14	45	16	15	302	15.9
TOTA	\L	19-19	632/33.2	113-287	.394	33-102	.324	43-67	.642	36	91	127	6.7	32-0	14	45	16	15	302	15.9

# MEECHIE JOHNSON

#### So. • Guard • 6-2 • 180 • Cleveland, Ohio // Ohio State // Garfield Heights (Cleveland, Ohio)

CAREER HIGHS		
Single Game Highs		
Statistic	Value	
Points	26	at Kentucky 01/10/23
Rebounds	7	at Georgetown 12/03/22
Assists	8	at Georgetown 12/03/22
Steals	4	vs Bowling Green 11/15/21
Blocks	1	5 times
FG Made	9	at Kentucky 01/10/23
FG Attempts	17	vs Presbyterian 12/11/22
3FG Made	6	vs Western Ky. 12/22/22, at Kentucky 01/10/23
3FG Attempts	11	vs Western Ky. 12/22/22
FT Made	6	vs Tennessee 01/07/23, vs Auburn 01/21/23
FT Attempts	6	vs Tennessee 01/07/23, vs Auburn 01/21/23

SUPERLATIVES		
	'22-23	Career
Double-figure scoring	11	13
Double-figure rebounding	-	-
Double-double	-	-
3+ assists	12	12
2+ steals	3	4
Team high scoring	3	3
Team high assists	10	10*
Team high steals	6	6*





INSTAGRAM: meechie.1 TWITTER: @MeechieJohnson0

#### 2022-23 GAME-BY-GAME

				Tota	al	3-Pointe	ers	Free ti	nrows		Rebo	unds	5							
Opponent	Date	GS	MIN	FG-FGA	PCT	3FG-3FGA	PCT	FT-FTA	PCT	OFF	DEF	тот	AVG	PF	Α	то	BLK	STL	PTS	AVG
South Carolina St.	11/08/2022	*	24:51	3-7	.429	2-5	.400	1-4	.250	1	3	4	4.0	0	3	1	0	0	9	9.0
Clemson	11/11/2022	*	31:15	1-8	.125	1-6	.167	0-1	.000	1	4	5	4.5	3	2	4	1	0	3	6.0
vs Colorado St.	11/17/2022	*	25:18	2-10	.200	2-5	.400	0-0	.000	0	3	3	4.0	1	4	3	0	2	6	6.0
vs Furman	11/20/2022	*	25:36	1-7	.143	1-6	.167	0-0	.000	0	1	1	3.3	2	5	2	0	0	3	5.3
at George Washington	11/30/2022		21:50	2-8	.250	2-6	.333	0-0	.000	0	2	2	3.0	1	1	3	0	1	6	5.4
at Georgetown	12/03/2022	*	40:36	5-13	.385	4-10	.400	3-5	.600	2	5	7	3.7	1	8	3	0	1	17	7.3
Presbyterian	12/11/2022	*	37:56	7-17	.412	2-8	.250	0-1	.000	1	2	3	3.6	0	4	1	0	1	16	8.6
at UAB	12/14/2022	*	31:24	5-12	.417	2-6	.333	1-2	.500	2	3	5	3.8	2	7	1	0	3	13	9.1
vs East Carolina	12/17/2022	*	36:18	4-11	.364	3-9	.333	2-2	1.000	0	5	5	3.9	2	3	2	0	0	13	9.6
Western Ky.	12/22/2022	*	35:01	8-16	.500	6-11	.545	3-5	.600	1	5	6	4.1	4	1	0	0	0	25	11.1
Eastern Mich.	12/30/2022	*	30:37	4-13	.308	1-7	.143	1-2	.500	1	5	6	4.3	1	3	1	0	1	10	11.0
at Vanderbilt	01/03/2023	*	40:55	7-15	.467	2-6	.333	2-2	1.000	1	4	5	4.3	3	3	4	0	0	18	11.6
Tennessee	01/07/2023	*	31:42	6-16	.375	1-9	.111	6-6	1.000	0	2	2	4.2	0	1	5	0	2	19	12.2
at Kentucky	01/10/2023	*	35:07	9-16	.563	6-10	.600	2-2	1.000	2	4	6	4.3	1	6	5	0	0	26	13.1
Texas A&M	01/14/2023	*	32:13	3-8	.375	3-7	.429	2-2	1.000	0	2	2	4.1	0	3	3	0	0	11	13.0
Ole Miss	01/17/2023	*	34:15	2-10	.200	1-7	.143	0-0	.000	1	3	4	4.1	2	1	2	0	1	5	12.5
Auburn	01/21/2023	*	37:57	2-11	.182	1-9	.111	6-6	1.000	0	6	6	4.2	3	5	1	0	0	11	12.4
Totals		16	552:51	71-198	.359	40-127	.315	29-40	.725	13	59	72	4.2	26	60	41	1	12	211	12.4

**Player Averages** 

Games Played	Minutes/ game	Points/ game	FG Pct	3FG Pct	FT Pct	Rebounds/ game	Assists/ game	Turnovers/ game	Assist/Turnover ratio	Steals/ game	Blocks/ game
17	32.5	12.4	35.9	31.5	72.5	4.2	3.5	2.4	1.5	0.7	0.1

#### PLAYER BIO

#### 2022-23

- Had career-high 26 points in helping team to first win at Rupp Arena over Kentucky (Jan. 10) since 2009; made six 3s and also led team with six rebounds and six assists
- Led team with 19 points (6-for-6 FT line) vs. No. 8/9 Tennessee (Jan. 7) ; marked his eighth-straight game in double-figures
- Had career-high 25 points and made 6 3s in a 65-58 win over Western Kentucky (Jan. 9)
- Played best game in college to date with career highs in points (17), assists (8) and rebounds (7) in a comeback road win at Georgetown (Dec. 3); went 4-of-10 from 3 and played 41 minutes of OT contest
- Missed Davidson (Nov. 18) and Upstate games (Nov. 25) with
- Dished out career-high five assists vs. Furman (Nov. 20)
- Matched career high with five rebounds in 60-58 win vs. Clemson
- Made Gamecock debut vs. SC State (Nov. 8) and had nine points, four rebounds and three assists in a 80-77 win over the Bulldogs

#### PRE-SOUTH CAROLINA

- Played in 43 games in two seasons at Ohio State (2020-22) making five starts; saw action off the bench in both of the team's NCAA Tournament games in 2022
- Finished high school early and joined the Buckeyes for the start of Big Ten play in January of 2020
- · Scored 10 or more points twice in a OSU uniform
- Scored a career-high 14 points against Xavier on Nov. 18, 2021
- Also scored in double figures on Nov. 15, 2021, against Bowling Green when he put up 13 points
  • Shot 34.4 percent (33-of-96) from 3-point range as a Buckeye
- Collected five or more rebounds twice and swiped multiple steals in five games, including a career-high four steals against Bowling Green (11/15/21)
- Averaged 23 points per game as a sophomore at Garfield Heights before suffering a knee injury; did not compete as a junior while recovering from the injury
- · Elected to forgo his senior season of high school to enroll early at Ohio State
- As a freshman in just his second high school game, scored 50 points vs. Benedictine

#### PERSONAL.

- Son of Meechie Johnson Sr. and Mannuella Cooper
- Full name is Demterius Johnson but goes by Meechie
- · Enjoys spending time with family and attending church

				Field G	oals	3-Point F-Throws Rebounds							Scoring							
SEASON	TEAM	GP-GS	MIN/AVG	FG-FGA	FG%	3FG-3FGA	3FG%	FT-FTA	FT%	OFF	DEF	TOT	AVG	PF-FO	Α	то	BLK	STL	PTS	AVG
2020-21	OSU	17-0	100/5.9	7-18	.389	6-12	.500	1-6	.167	1	6	7	0.4	6-0	3	5	1	3	21	1.2
2021-22	OSU	26-5	461/17.7	37-120	.308	27-84	.321	14-19	.737	8	32	40	1.5	40-0	31	35	3	17	115	4.4
2022-23	USC	17-16	553/32.5	71-198	.359	40-127	.315	29-40	.725	13	59	72	4.2	26-0	60	41	1	12	211	12.4
TOTAL FO	R USC	17-16	553/32.5	71-198	.359	40-127	.315	29-40	.725	13	59	72	4.2	26-0	60	41	1	12	211	12.4
TOTA	\L	60-21	1114/18.6	115-336	.342	73-223	.327	44-65	.677	22	97	119	2.0	72-0	94	81	5	32	347	5.8

FT Made

FT Attempts

# TRE-VAUGHN MINOTT MY-not

#### Jr. • Forward • 6-9 • 258 • Montreal, Quebec, Canada // NBA Academy Latin America

CAREER HIGHS		
Single Game Highs		
Statistic	Value	
Points	8	vs Army West Point 12/22/21
Rebounds	6	vs Arkansas 03/02/21, at Clemson 12/18/21
Assists	1	at Mississippi St. 02/01/22, vs Tennessee 02/05/22
Steals	2	at Mississippi St. 02/01/22
Blocks	3	at Clemson 12/18/21
FG Made	4	vs Army West Point 12/22/21
FG Attempts	4	4 times

2 vs Allen 12/14/21

2 4 times

SUPERLATIVES		
	'22-23	Career
D 11 6		
Double-figure scoring	-	-
Double-figure rebounding	-	-
Double-double	-	-
2+ blocks	-	1
Team high scoring	-	-
Team high rebounding	-	-
Team high blocks	-	2

includes led, or shared team high



INSTAGRAM: 4\_realtv TWITTER: @4\_realtv

#### 2022-23 GAME-BY-GAME

				Tota	Total 3-Pointers				Free throws			Rebounds								
Opponent	Date	GS	MIN	FG-FGA	PCT	3FG-3FGA	PCT	FT-FTA	PCT	OFF	DEF	тот	AVG	PF	Α	то	BLK	STL	PTS	AVG
vs Colorado St.	11/17/2022		02:44	0-0	.000	0-0	.000	0-0	.000	0	0	0	0.0	0	0	0	0	0	0	0.0
USC Upstate	11/25/2022		00:41	0-0	.000	0-0	.000	0-0	.000	0	0	0	0.0	1	0	0	0	0	0	0.0
Tennessee	01/07/2023		05:00	0-0	.000	0-0	.000	0-1	.000	0	1	1	0.3	0	0	0	1	0	0	0.0
Texas A&M	01/14/2023		02:00	0-0	.000	0-0	.000	0-0	.000	0	0	0	0.3	0	0	0	0	0	0	0.0
Totals		0	10:25	0-0	.000	0-0	.000	0-1	.000	0	1	1	0.3	1	0	0	1	0	0	0.0

- 1	riayei <i>F</i>	werayes										
	Games	Minutes/	Points/	FG	3FG	FT	Rebounds/	Assists/	Turnovers/	Assist/Turnover	Steals/	Blocks/
	Played	game	game	Pct	Pct	Pct	game	game	game	ratio	game	game
ı	4	2.6	0.0	0.0	0.0	0.0	0.3	0.0	0.0	0.0	0.0	0.3

#### PLAYER BIO

#### 2022-23

• Made first appearance of the season vs. Colorado State (Nov. 17)

- Played in 14 games with a pair of starts, averaging 2.0 points and 1.9 rebounds per game
- Shot 81.3 percent from the floor (13-of-16)
- Made six appearances in SEC play scoring four points at Miss.
- State (Feb. 1) and four points vs. No. 22/20 Tennessee (Feb. 5) • Had a career-high eight points in blowout win vs. Army (Dec.
- Had six rebounds (tied career high) and three blocks (career
- high) at Clemson (Dec. 18)

#### PERSONAL

- Son of Michelle Minott
- Has one sister, Ann-Marie Wright
   His advice to young people is: "Keep working. Your time will come and neveral feel discouraged. Someone is out there watching you and they'll find you in time, just keep working and keep a positive spirit."
- Can play seven instruments: piano, drums, bass guitar, acoustic guitar, trumpet, tenor saxophone and the flute
- Wears jersey number four because it is the number of his birth month of April
- His favorite professional basketball player is LeBron James
- Began playing basketball at age seven
- Chose South Carolina because "I felt it was the perfect fit for the way I play."
- A sport and entertainment management major

				Field G	ioals	3-Poir	nt	F-Throws Rebounds					Scoring							
SEASON	TEAM	GP-GS	MIN/AVG	FG-FGA	FG%	3FG-3FGA	3FG%	FT-FTA	FT%	OFF	DEF	тот	AVG	PF-FO	Α	то	BLK	STL	PTS	AVG
2020-21	USC	8-3	73/9.1	10-18	.556	0-0	.000	0-2	.000	8	11	19	2.4	9-0	0	3	4	0	20	2.5
2021-22	USC	14-2	106/7.5	13-16	.813	0-0	.000	2-8	.250	10	17	27	1.9	21-0	2	9	6	4	28	2.0
2022-23	USC	4-0	10/2.6	0-0	.000	0-0	.000	0-1	.000	0	1	1	0.3	1-0	0	0	1	0	0	0.0
TOTA	AL	26-5	189/7.3	23-34	.676	0-0	.000	2-11	.182	18	29	47	1.8	31-0	2	12	11	4	48	1.8

# 14 ELI SPARKMAN

#### Fr. • Guard • 6-0 • 153 • Cleveland, Tenn. // Baylor School (Chattanooga, Tenn.)

#### **CAREER HIGHS**

Single Game I	lighs	
Statistic	Value	
Points	2	vs Colorado St. 11/17/22
Rebounds	2	vs Texas A&M 01/14/23
Assists	1	vs South Carolina St. 11/08/22, vs Colorado St. 11/17/22, at George Washington 11/30/22
Steals	1	vs Colorado St. 11/17/22, vs Texas A&M 01/14/23
FG Attempts	1	vs Colorado St. 11/17/22, at George Washington 11/30/22
3FG Attempts	1	vs Colorado St. 11/17/22
FT Made	2	vs Colorado St. 11/17/22
ET Attompts	1 2	vs Colorado St. 11/17/22

#### SUPERLATIVES

	'22-23
Double-figure scoring	-
Double-figure rebounding	-
Double-double	-
3+ assists	-
2+ steals	-
Team high scoring	-
Team high assists	-
Team high stelas	-

includes led, or shared team high

**INSTAGRAM:** elisparkmann **TWITTER:** @SparkmanEli

#### 2022-23 GAME-BY-GAME

				Total		3-Pointers		Free tl	Rebounds											
Opponent	Date	GS	MIN	FG-FGA	PCT	3FG-3FGA	PCT	FT-FTA	PCT	OFF	DEF	тот	AVG	PF	Α	TO E	BLK	STL F	TS	AVG
South Carolina St.	11/08/2022		03:24	0-0	.000	0-0	.000	0-0	.000	0	0	0	0.0	2	1	1	0	0	0	0.0
vs Colorado St.	11/17/2022		08:05	0-1	.000	0-1	.000	2-2	1.000	0	0	0	0.0	0	1	0	0	1	2	1.0
USC Upstate	11/25/2022		01:48	0-0	.000	0-0	.000	0-0	.000	0	0	0	0.0	0	0	0	0	0	0	0.7
at George Washington	11/30/2022		03:54	0-1	.000	0-0	.000	0-0	.000	0	0	0	0.0	0	1	0	0	0	0	0.5
Texas A&M	01/14/2023		03:57	0-0	.000	0-0	.000	0-0	.000	1	1	2	0.4	1	0	0	0	1	0	0.4
Totals		0	21:08	0-2	.000	0-1	.000	2-2	1.000	1	1	2	0.4	3	3	1	0	2	2	0.4

Player Averages

- 1	i luyel F	weruges										
	Games Played	Minutes/ game	Points/ game	FG Pct	3FG Pct	FT Pct	Rebounds/ game	Assists/ game	Turnovers/ game	Assist/Turnover ratio	Steals/ game	Blocks/ game
	5	4.2	0.4	0.0	0.0	100.0	0.4	0.6	0.2	3.0	0.4	0.0

#### PLAYER BIO

#### 2022-23

- $\bullet$  Made Gamecock debut in 80-77 win vs. SC State (Nov. 8) ; had his first career assist in 3 minutes of action
- Joined the Gamecocks as a walk-on prior to the start of the academic year

#### PRE-SOUTH CAROLINA

- •Was a three-year starter for the Baylor School
- Member of the D2-AA East All-Region Team
- Led the Red Raiders to a state semifinal appearance and a pair of quarterfinal appearances
- Member of the National Honor Society

#### Personal

- Son of Jon and Libby Sparkman
- Has an older brother, Ben, who was his high school teammate at the Baylor School
- Born on Jan. 23, 2004
- International business major

				Field (	Goals	3-Point		F-Th		Rebo	unds		Scoring							
9	EASON	TEAM	GP-GS	MIN/AVG	FG-FGA	FG%	3FG-3FGA	3FG%	FT-FTA	FT%	OFF	DEF	тот	AVG	PF-FO	Α	то	BLK	STL	PTS AV
	2022-23	USC	5-0	21/4.2	0-2	.000	0-1	.000	2-2	1.000	1	1	2	0.4	3-0	3	1	0	2	2 0.4
	TOTA	AL.	5-0	21/4.2	0-2	.000	0-1	.000	2-2	1.000	1	1	2	0.4	3-0	3	1	0	2	2 0.4

# JACOBI WRIGHT

#### So. • Guard • 6-2 • 188 • Fort Mill, S.C. // Legacy Early College (Greenville, S.C.)

#### **CAREER HIGHS**

Statistic         Value           Points         1 ½ vs South Carolina St. 11/08/22           Rebounds         6 vs Georgetown 12/05/21, vs Eastern Mich. 12/30/22		ighs	Single Game H
		Value	Statistic
Rebounds 6 vs Georgetown 12/05/21 vs Fastern Mich 12/30/22		14	Points
	:h. 12/30/22	6	Rebounds
Assists 6 vs Georgetown 12/05/21		6	Assists
Steals 2 4 times		2	Steals
Blocks 1 vs Florida 01/15/22, vs Davidson 11/18/22	22	1	Blocks
FG Made 5 vs USC Upstate 11/25/22		5	FG Made
FG Attempts 12 vs USC Upstate 11/25/22		12	FG Attempts
3FG Made 3 at Coastal Carolina 12/01/21, vs South Carolina St. 11/08/22	Carolina St. 11/08/22	3	3FG Made
3FG Attempts 5 at Coastal Carolina 12/01/21, vs South Carolina St. 11/08/22, vs Western Ky. 12/22/22	Carolina St. 11/08/22, vs Western Ky. 12/22/22	5	3FG Attempts
FT Made 4 vs Georgia 01/22/22, vs Tennessee 02/05/22, vs Tennessee 01/07/23	5/22, vs Tennessee 01/07/23	4	FT Made
FT Attempts 5 vs Georgetown 12/05/21		5	FT Attempts

SUPERLATIVES		
	'22-23	Career
Double-figure scoring	3	5
Double-figure rebounding	-	-
Double-double	-	-
3+ assists	5	15
2+ steals	1	4
Team high scoring	-	-
Team high rebounding	-	-
Team high assists	4	12
Team high steals	3	4
includes led, or shared team h	igh	



INSTAGRAM: \_jacobi TWITTER: @JacobiWright

#### 2020-21 GAME-BY-GAME

		Total		3-Pointers		Free ti	Rebounds													
Opponent	Date	GS	MIN	FG-FGA	PCT	3FG-3FGA	PCT	FT-FTA	PCT	OFF	DEF	тот	AVG	PF	Α	то	BLK S	STL	PTS	AVG
South Carolina St.	11/08/2022	*	32:06	4-7	.571	3-5	.600	3-4	.750	3	2	5	5.0	1	4	1	0	0	14	14.0
Clemson	11/11/2022		22:32	4-8	.500	2-2	1.000	0-0	.000	1	3	4	4.5	1	2	1	0	0	10	12.0
vs Colorado St.	11/17/2022		26:40	3-8	.375	2-4	.500	0-0	.000	0	0	0	3.0	0	2	0	0	0	8	10.7
vs Davidson	11/18/2022	*	38:33	2-7	.286	0-2	.000	1-1	1.000	0	0	0	2.3	3	2	3	1	1	5	9.3
vs Furman	11/20/2022		24:44	2-4	.500	0-1	.000	3-4	.750	0	2	2	2.2	2	0	1	0	0	7	8.8
USC Upstate	11/25/2022	*	37:47	5-12	.417	0-3	.000	0-1	.000	0	2	2	2.2	2	2	0	0	1	10	9.0
at George Washington	11/30/2022	*	24:55	0-5	.000	0-2	.000	0-0	.000	1	3	4	2.4	0	4	0	0	1	0	7.7
at Georgetown	12/03/2022		31:25	2-3	.667	0-1	.000	2-2	1.000	0	3	3	2.5	4	1	1	0	0	6	7.5
Presbyterian	12/11/2022		23:56	3-5	.600	0-0	.000	0-1	.000	0	0	0	2.2	0	3	0	0	0	6	7.3
at UAB	12/14/2022		19:51	3-7	.429	0-2	.000	0-0	.000	1	1	2	2.2	3	0	2	0	0	6	7.2
vs East Carolina	12/17/2022		30:23	1-5	.200	0-2	.000	0-0	.000	1	0	1	2.1	1	2	1	0	1	2	6.7
Western Ky.	12/22/2022		31:38	1-6	.167	1-5	.200	0-0	.000	0	5	5	2.3	0	3	1	0	0	3	6.4
Eastern Mich.	12/30/2022		28:18	2-6	.333	1-2	.500	0-0	.000	0	6	6	2.6	2	3	1	0	1	5	6.3
at Vanderbilt	01/03/2023		30:21	0-5	.000	0-3	.000	2-2	1.000	0	3	3	2.6	3	1	0	0	1	2	6.0
Tennessee	01/07/2023		25:51	1-4	.250	1-3	.333	4-4	1.000	0	0	0	2.5	0	0	1	0	0	7	6.1
at Kentucky	01/10/2023		17:00	1-3	.333	0-0	.000	2-2	1.000	3	0	3	2.5	1	0	0	0	1	4	5.9
Texas A&M	01/14/2023		24:38	1-4	.250	0-1	.000	2-4	.500	0	1	1	2.4	1	1	0	0	2	4	5.8
Ole Miss	01/17/2023		24:31	1-4	.250	1-3	.333	0-0	.000	0	1	1	2.3	2	0	0	0	0	3	5.7
Auburn	01/21/2023	*	19:18	0-1	.000	0-0	.000	0-0	.000	0	2	2	2.3	1	0	1	0	0	0	5.4
Totals		5	514:27	36-104	.346	11-41	.268	19-25	.760	10	34	44	2.3	27	30	14	1	9	102	5.4

**Player Averages** 

Games Played	Minutes/ game	Points/ game	FG Pct	3FG Pct	FT Pct	Rebounds/ game	Assists/ game	Turnovers/ game	Assist/Turnover ratio	Steals/ game	Blocks/ game
19	27.1	5.4	34.6	26.8	76.0	2.3	1.6	0.7	2.1	0.5	0.1

#### PLAYER BIO

#### 2022-23

- Started and scored 10 points in 38 minutes in victory over USC Upstate (Nov .25)
- Played career high 39 minutes vs. Davidson (Nov. 18)
- Had 10 points and four rebounds off the bench in a 60-58 rivalry game win vs. Clemson (Nov. 11)
- Tallied career-high 14 points in a 80-77 win vs. SC State (Nov. 8); led the team with four assists and also had five rebounds

- Appeared in 31 games making nine starts in first season on campus
- Averaged 3.4 points, 1.8 assists and 1.6 rebounds per game Scored season-high 11 points at Coastal Carolina (Dec. 1) and vs.
- Had eight points, six rebounds and six assists (both season highs) in a 80-67 win vs. Georgetown (Dec. 5)
- Logged four games in SEC play with four assists; team was 4-0 in those games
- Named to the SEC Community Service Team

#### PRE-SOUTH CAROLINA

- > A four star prospect according to ESPN.com and the No. 4 prospect in the state
- > Spent junior and senior seasons at Legacy Early College High School
- > Averaged 16.4 points, 3.6 rebounds, 3.7 assists and 1.2 steals per game as a senior; team captain as a senior
- > As a junior, averaged 17.4 points, 3.7 rebounds, 5.3 assists and 1.7 steals per game
- > Spent sophomore season at Fort Mill High School, averaging 25.3 points per game

#### Personal

- > Son of Chris and Mikisha Wright
- > Has a sister, Kiana
- > His advice to young people is "believe in yourself, or nobody else will, everyone's journey is different."
- > Chose South Carolina because "it feels like home, the family environment. I felt like I fit the system, and I felt like the coaching staff and style fit me. I wanted to play at the highest level in the SEC."
- > Began playing basketball at the age of five
- > Lists Devin Booker as his favorite professional basketball player
- > A sport and entertainment management major

				Field G		3-Poir		F-Thr			unds							Scoring		
SEASON	TEAM	GP-GS	MIN/AVG	FG-FGA	FG%	3FG-3FGA	3FG%	FT-FTA	FT%	OFF	DEF	тот	AVG	PF-FO	Α	то	BLK	STL	PTS	AVG
2021-22	USC	30-9	465/15.5	36-113	.319	11-43	.256	20-28	.714	7	40	47	1.6	36-0	55	38	1	15	103	3.4
2022-23	USC	19-5	514/27.1	36-104	.346	11-41	.268	19-25	.760	10	34	44	2.3	27-0	30	14	1	9	102	5.4
TOTA	AL.	49-14	979/20.0	72-217	.332	22-84	.262	39-53	.736	17	74	91	1.9	63-0	85	52	2	24	205	4.2