<< 2022-23 GAMEGOCK BASKETBALL >>

2022-23 SCHEDULE OVERALL: 7-7 | SEC: 0-0

HOME: 6-0 | AWAY: 1-3 | NEUTRAL: 0-4 | NET: 255

NON	/EMBER		
2	-/-	Mars Hill (exhibition)	W, 80-41
7	-/-	SC State	W, 80- 77
11	-/-	Clemson	W, 60-58
17	-/-	vs. Colorado State ^	L, 53-80
18	-/-	vs. Davidson ^	L, 60-69
20	-/-	vs. Furman ^	L, 60-79
25	-/-	USC Upstate	W, 68-53
30	-/-	at George Washington	L, 55-79
DEC	EMBER		
3	-/-	at Georgetown	W, 74-71 (OT)
11	-/-	Presbyterian	W, 68-57
14	-/-	at UAB	L, 70-84
17	-/-	vs. East Carolina %	L, 56-64
22	-/-	Western Kentucky	W, 65-58
30	-/-	Eastern Michigan	W, 64-54

JANUARY

3	-/-	at Vanderbilt*	L, 79-84 (OT)
7	-/-	#8/9 Tennessee*	3:30 p.m. • SECN
10	-/-	at Kentucky	7 p.m. • ESPN/ESPN2
14	-/-	Texas A&M*	6 p.m. • SECN
17	-/-	Ole Miss*	6:30 p.m. • SECN
21	-/-	Auburn*	3:30 p.m. • SECN
25	-/-	at Florida*	7 p.m. • ESPN2/U
28	-/-	at Georgia*	6 p.m. • SECN
31	-/-	vs. Mississippi State*	6:30 p.m. • SECN
	RUARY		
4	-/-	vs. Arkansas*	3:30 p.m. • SECN
7	-/-	at Missouri*	9 p.m. • SECN
11	-/-	at Ole Miss*	1 p.m. • SECN
14	-/-	Vanderbilt*	6:30 p.m. • SECN
18	-/-	at LSU*	1 p.m. • SECN
22	-/-	Alabama*	9 p.m. • ESPN/2/U
25	-/-	at Tennessee*	6 p.m. • SECN
28	-/-	at Mississippi State*	9 p.m. • SECN
MAI	RCH		
4	-/-	Georgia*	1 p.m. • SECN
8-12	-/-	vs. SEC Tournament &	
16-1	7 -/-	NCAA Tournament Fir	rst Round = TBA
18-1	9 -/-	NCAA Tournament See	cond Round = TBA
23-2	4 -/-	Sweet 16 #	TBA
25-2	6 -/-	Elite 8 #	TBA
APF	RIL		

All home games in **bold** | All times listed Eastern | SECN+ - SEC Network + | SECN - SEC Network | CBSSN - CBS Sports Network |* indicates SEC contest | ^ - Charleston Classic (Charleston, S.C.) | % - Greenville Winter Inv. (Greenville, S.C.) | & - SEC Tournament (Nashville, Tenn.) | = - NCAA Tournament First and Second Rounds (various sites) | # - NCAA Regionals (various sites) | / - Final Four (Houston, Texas) | ** rankings listed are at time of game

Final Four /

1-3 -/-



Indiana State, '00)

VS. TENN: 0-1

AT CAROLINA: 7-7 (1st season)

CAREER: 94-79 (6th season)

TOP SCORER: Jackson II (16.9 ppg)

TOP REBOUNDER: Jackson II (7.5 rpg)

TOP ASSIST MAKER: Johnson (3.7 apg)

TOP SHOT BLOCKER: Jackson II (0.9 bpg)

TOP STEALS LEADER: Jackson II (0.9 spg)

TWITTER UPDATES: @GamecockMBB

COMMUNICATIONS/PR: Michael DeBates



7-7. 0-1 SEC SOUTH CAROLINA

at



HEAD COACH: Rick Barnes (Lenoir-Rhyne, '77) **AT TENN:** 162-83 (8th season) CAREER: 766-397 (36th season) VS. CAROLINA: 13-5 (9-4 while at UT) TOP SCORER: Vescovi (12.8 ppg) TOP REBOUNDER: Aidoo (5.8 rpg) TOP ASSIST MAKER: Zeigler (3.8 apg) TOP SHOT BLOCKER: Aidoo (1.2 bpg) TOP STEALS LEADER: Vescovi (2.4 spg) COMMUNICATIONS/PR: Tom Satkowiak TWITTER UPDATES: @Vol Hoops

HEAD COACH: Lamont Paris (Wooster, '96;

TIPOFF NOTABLES

> A New Chapter of Gamecock Men's Basketball is underway with first-year head coach Lamont Paris this season. > Paris, who has been a part of nine NCAA Division I Tournaments and 17 twenty-win seasons as a college head and assistant coach, was named the University of South Carolina's 33rd head coach by Director of Athletics Ray Tanner on Thursday, March 24, 2022.

> This new-look Gamecock squad features eight new players (four transfers and four freshman) headlined by standout freshman forward Gregory "GG" Jackson II, the highest rated recruit in program history (recruit rankings started in early 2000s). He joined former Carolina standout PJ Dozier (2015-17) as the only five-star signees in program history.

PROBABLE GAMECOCK STARTERS (BASED ON PREVIOUS GAME)

#	Name	Ht.	Wt.	Cl.	Hometown	PPG	RPG	Misc.
5	Meechie Johnson	6-2	180	So.	Cleveland, Ohio	11.6	4.3	Career-high 25 points vs. WKU (Dec. 22) ; made 6 3s in game
2	Chico Carter Jr.	6-3	192	Sr.	Columbia, S.C.	12.3	2.1	32-of-61 from 3 (52.5 %); hit game-winner vs. Clemson
10	Hayden Brown	6-5	234	Gr.	Greer, S.C.	11.6	5.4	Part of 1,400 point-700 rebound club at The Citadel
23	Gregory "GG" Jackson II	6-9	215	Fr.	Columbia, S.C.	16.9*	7.5*	Second leading freshmen scorer in the country
31	Benjamin Bosmans-Verdon	k 6-9	250	RJr.	Lommel, Belgium	3.6	4.4	Graduated in 3 years from Illinois ; currently in law school
* ind	dicates team leader							

TBA

GAME 15

ASSOCIATE DIRECTOR

COMMUNICATIONS & PUBLIC RELATIONS:

MICHAEL DeBATES // MDEBATES@MAILBOX.SC.EDU

CELL: 712-348-5863 // TWITTER: @MDEBATES

CAROLINA MEN'S BASKETBALL ON SOCIAL MEDIA:

#GAMECOCKS // #FOREVERTOTHEE

TWITTER AND INSTAGRAM: @GAMECOCKMBB

FACEBOOK: /GAMECOCKMBB

ON THE WEB: GAMECOCKSONLINE.COM

VENUE: Colonial Life Arena BROADCAST: SEC Network (on-site) PLAY-BY-PLAY: Kevin Fitzgerald **ANALYST:** Mark Wise **RADIO:** Gamecock Radio Network **IN COLUMBIA:** 107.5 The Game PLAY-BY-PLAY: Derek Scott **ANALYST:** Casey Manning **SIRIUSXM: 391 | SXM APP: 981** WATCH: ESPN.com/watch LIVE STATS: GamecocksOnline.com SERIES: UT leads, 50-28 IN COLUMBIA: UT leads, 18-17 **NEUTRAL:** tied, 2-2 SERIES TREND: Vols have won eight of the last nine matchups, the lone loss back in 2020 at CLA

LAST MEETING: 81-57, UT win on Feb. 5, 2022 at Colonial Life Arena

NUMBERS OF NOTE

.691 - New head coach Lamont Paris spent the past five seasons as head coach at Chattanooga. He led the team to a 65-29 record the last three seasons and a berth in the 2022 NCAA Tournament after winning the SoCon Tournament Championship. 12 - Paris was an assistant for 17 seasons prior to becoming a head coach in 2017-18. He was a part of 12 NCAA Tournament appearances (Division I and II) as an assistant, including a pair of Final Fours at Wisconsin in 2014 and 2015.

17 - In 22 seasons as a head or assistant coach in college, Paris has been a part of 17 teams that have won 20-or-more games in a season.

8 - Carolina's roster features eight new players, including four transfers: Benjamin Bosmans-Verdonk (Illinois), Hayden Brown (The Citadel), Ebrima Dibba (Coastal Carolina) and Meechie Johnson (Ohio State).

COMING UP NEXT

> South Carolina travels to Rupp Arena to face Kentucky (10-4, 1-1 SEC) on Tuesday, Jan. 10. The game will tip at 7 p.m. (ET) and be nationally televised on ESPN/ESPN2 with Karl Ravech (pxp) and Jimmy Dykes (analyst) on the call for the broadcast.

2022-23 SOUTH CAROLINA BASKETBALL BROADCAST SPOT CHART

0		Ebrima Dibba Ee-BRIME-uh DEEB-ah RSR G - 6-6 - 214 - BREDÄNG, SWEDEN // COASTAL CAROLINA MIN PTS REB AST FG% 3FG% FT% Career 32.2 8.2 4.8 5.2 45.0 32.2 79.0 Career Highs: 19 points, 10 rebounds, 12 assists, 6 steals	 Suffered season-ending Achilles injury in summer workouts ; had successful surgey and will miss the entire 2022-23 season Played in 90 career games at Coastal Carolina (2018-22) Averaged 8.2 points, 5.2 assists and 4.8 rebounds per game over his four seasons as a Chant Standout student and was named to President's List (4.0 GPA) while at Coastal in 2021
1		Min PTS REB AST FG% 3FG% FT% 22-23 28.8 6.0 2.6 2.1 36.4 26.5 73.3 Career 19.7 4.3 1.9 1.9 33.8 26.0 72.1 Career Highs: 14 points*, 6 rebounds, 6 assists, 2 steals	 Started vs. Upstate (Nov. 25) and had 10 points, matching career high for minutes played (38) Came off the bench vs. Clemson (Nov. 11) and had 10 points, knocking down pair of 3s Started in the opener vs. SC State (Nov. 8) and scored a career-high 14 points, going 4-for-7 from the floor and 3-for-5 behind the arc ; also had five rebounds and four assists Appeared in 31 games making nine starts in first season on campus in 2021-22 Logged four games in SEC play with four assists in 2021-22 ; team was 4-0 in those games
2		Min PTS REB AST FG% 3FG% FT% 22-23 31.5 12.3 2.1 1.9 50.9 52.5 52.6 Career 19.5 8.6 1.4 1.6 48.0 44.7 78.9 Career Highs: 27 points, 6 rebounds, 9 assists, 3 steals	 Shooting 52.5 percent (32-of-61) from behind the arc; 7 double-figure outings; 2 20-point games Has six games this season with 3 or more made 3s Had 24 points in SEC opener at Vandy (Jan. 3); went 4-of-6 from 3, had 6 rebounds & 4 assists Was 1-point shy of tying career-high with 26 points vs. Davidson (Nov. 18); was 6-of-8 from 3 (both career highs) and went 9-for-14 from the field in the game 16 points in 60-58 win vs. Clemson (Nov. 11); was 4-of-6 from 3 & hit game-winner with 0.9 seconds left
4		Minott MY-not JR-F-6-9-258-MONTREAL, QUEBEC // NBA ACADEMY LATIN AMERICA MIN PTS REB BLK FG% 3FG% FT% 22-23 1.7 - <	 Played in 14 games in 2021-22 with a pair of starts, averaging 2.0 points and 1.9 rebounds per game Shot 81.3 percent from the floor (13-of-16) last season Made six appearances in SEC play scoring four points at Miss. State (Feb. 1, 2022) and four points vs. No. 22/20 Tennessee (Feb. 5, 2022) Had a career-high eight points in blowout win vs. Army (Dec. 22, 2021) ; Had six rebounds (tied career high) and three blocks (career high) at Clemson (Dec. 18, 2021)
5		Meechie Johnson SQG6-2-180-CLEVELAND, OHIO // OHIO STATE MIN PTS REB AST FG% 3FG% FT% 22-23 31.8 11.6 4.3 3.7 35.8 32.9 54.2 Career 17.1 5.0 1.8 1.4 33.8 33.7 57.1 Career Highs: 25 points, 8 assists, 7 rebounds, 4 steals	 Has scored in double figures seven-straight games (career best) ; leads team in assists at 3.7 per game Hit 6 3s and had a career-high 25 points in 65-58 win over WKU (Dec. 22) Had career day with 17 points, 8 assists and 7 rebounds (career highs) in OT win at Georgetown (Dec. 3) Played in 43 games in two seasons at Ohio State (2020-22) making five starts Shot 34.4 percent (33-of-96) from 3-point range while in a Buckeye uniform Moving back to point guard for the Gamecocks, his more natural position from the two-guard spot
10		Mayden Brown GR F - 6-5 - 234 - GREER, S.C. // THE CITADEL MIN PTS REB AST FG% 3FG% FT% 22-23 31.6 11.6 5.4 1.1 41.4 23.1 66.7 Career 24.8 12.5 6.6 1.6 49.1 28.4 67.2 Career Highs: 37 points, 21 rebounds, 7 assists, 4 steals, 3 blocks	 In 111 career games at The Citadel (2017-2022), averaged 12.6 points, 6.7 rebounds and 1.7 assists while shooting 50.1 percent (516-of-1030) from the floor Scored 1,402 career points for The Citadel over five seasons, which is the seventh-most in program history Became the second player in The Citadel's program history to score 1,400 points and collect 700 rebounds Two-time First Team All-Southern Conference selection (2021, 2022) Nearly averaged a double-double during the 2021-22 season, averaging 18.8 points and 9.5 rebounds
12		Min PTS REB AST FG% 3FG% FT% 22-23 11.9 1.8 2.3 0.4 37.0 13.3 0.0	 Pulled down career-high six rebounds and had his first career block vs. EMU (Dec. 30) Made first career start vs. Upstate (Nov. 25) ; had seven points and four rebounds in 25 minutes Three-star prospect, rated fourth-best player in the state via 247Sports and On3 As a senior, led Denmark-Olar to an 18-7 record after averaging 24.2 points, 9.3 rebounds, 8.2 assists, 3.1 steals and 2.6 blocks per game ; dad, Hercules, was high school coach ; two-time all-state pick Named 2022 1A Boys South Carolina Basketball Coaches Association Player of the Year
21		Ja'Von Benson JUH-VON JR F - 6-7 - 253 - COLUMBIA, S.C. // RIDGE VIEW MIN PTS REB EG% 3FG% FT% 22-23 4.6 1.5 1.5 0.0 16.7 25.0 0.0 Career 8.2 2.6 3.1 0.5 34.3 18.2 30.0 Career Highs: 8 points, 8 rebounds, 2 blocks, 1 steal	 Played in six games, averaging 3.3 points and 4.2 rebounds per contest in 2021-22 Had six points and five rebounds in season-high 17 minutes at Clemson (Dec. 18, 2021) Scored career-high eight points vs. Allen (Dec. 14, 2021) ; went 3-for-6 from the floor Pulled down a career-high eight rebounds in season-opening win vs. USC Upstate (Nov. 9, 2021) Led Ridge View to back-to-back state titles his junior and senior year of high school
23	H OF	Bigs Bigs <th< th=""><th> Has scored in double-figures in each of his first 14 games as Gamecock; team's leading scoret/rebounder Had career-high 24 points in 74-64 win vs. EMU (Dec. 30), making four 3s; also had game-high nine rebounds Pulled down career-high 16 rebounds vs. WKU (Dec. 22); most rebounds in game since Chris Silva (17 - 3/5/19 at A&M) Had 22 points (all in second half) in comeback road win at Georgetown (Dec. 3) Scored 18 points and pulled down 10 rebounds for double-double in his collegiate debut against SC State (Nov. 8); had 12 points & eight rebounds vs. Clemson (Nov. 11); named SEC Treshman of the Week Highest ranked incoming freshman in program history and joined former standour PJ Dozier as the only five-star signees Was named MVP of the 2022 National Basketball Players Association (NBPA) Top 100 Camp in early July </th></th<>	 Has scored in double-figures in each of his first 14 games as Gamecock; team's leading scoret/rebounder Had career-high 24 points in 74-64 win vs. EMU (Dec. 30), making four 3s; also had game-high nine rebounds Pulled down career-high 16 rebounds vs. WKU (Dec. 22); most rebounds in game since Chris Silva (17 - 3/5/19 at A&M) Had 22 points (all in second half) in comeback road win at Georgetown (Dec. 3) Scored 18 points and pulled down 10 rebounds for double-double in his collegiate debut against SC State (Nov. 8); had 12 points & eight rebounds vs. Clemson (Nov. 11); named SEC Treshman of the Week Highest ranked incoming freshman in program history and joined former standour PJ Dozier as the only five-star signees Was named MVP of the 2022 National Basketball Players Association (NBPA) Top 100 Camp in early July
30		Min REB BLK FG% 3FG% FT% 22-23 9.0 2.4 3.3 0.1 26.5 0.0 50.0 Season Highs: 8 points, 8 rebounds, 3 assists, 1 block 8 8 8 8 8	 Came off the bench and scored a career-high eight points in 74-64 win over EMU (Dec. 30) Had career-high eight rebounds (three offensive) in just 12 minutes of action vs. WKU (Dec. 22) Three-star prospect, rated in the top-200 nationally and fifth in the state of the North Carolina via 247Sports Played varsity all four years at Julius L. Chambers High School (2018-22) As a senior, led the Cougars to a 22-7 overall record after averaging 16.5 points, 7.9 rebounds, 1.9 steals and 1.8 assists per game ; averaged 21.4 points, 9.9 rebounds, 2.4 assists and 2.0 blocks as a junior
31		Benjamin Bosmans-Verdonk BOSE-mans-ver-DONK RJR F - 6-9 - 250 - LOMMEL, BELGIUM // ILLINOIS MIN PTS REB BLK FG% 3FG% FT% 22-23 18.7 3.6 4.4 0.2 41.9 0.0 57.9 Career 9.3 1.8 2.2 0.1 43.0 0.0 47.5 Career Highs: 8 points, 10 rebounds, 6 assists, 2 steals, 2 blocks 2 blocks 2 blocks	 Matched career-high with eight points vs. Upstate (Nov. 25) ; added seven rebounds, eight assists, pair of steals and a block ; team was +22 in his 30 minutes on the floor Graduated in three years from Illinois and is currently enrolled in South Carolina School of Law Saw limited action in 41 games with two starts in three seasons at Illinois (2019-22) Played in a career-high 24 games for the Illini in 2021-22, averaging 1.6 points and 2.1 rebounds in 7.8 minutes per contest Shot 47.2 percent (17-for-36) from the floor in redshirt sophomore season at Illinois Was on pair of NCAA Tournament teams (2021, 2022) Big Ten Champion squads (2021, 2022)
33		Min PTS REB BLK FG% 3FG% FT% 22-23 10.9 2.6 3.9 0.9 58.3 0.0 47.1 Career 9.6 2.4 3.1 0.6 53.4 0.0 39.7 Career Highs: 9 points, 11 rebounds, 3 blocks, 2 steals, 2 assists 9.6 9.7 9.6 9.6 9.6 9.6 9.7 <th> Had game-high 10 rebounds in just 19 minutes vs. Clemson (Nov. 11) ; second career double-figure rebounding game ; also tied career-high with three blocks ; did it three times during the 2021-22 season Saw action in 25 games (three starts) during first season in Garnet and Black in 2021-22 Averaged 2.9 points and 3.5 rebounds per game in 21-22 ; was 30-for-58 from the field (51.7 percent) Pulled down a career-high 11 rebounds at Arkansas (Jan. 18, 2022) ; also had eight points and was 4-of-6 from the field Had a career-high nine points in 80-67 win vs. Georgetown (Dec. 5, 2021) </th>	 Had game-high 10 rebounds in just 19 minutes vs. Clemson (Nov. 11) ; second career double-figure rebounding game ; also tied career-high with three blocks ; did it three times during the 2021-22 season Saw action in 25 games (three starts) during first season in Garnet and Black in 2021-22 Averaged 2.9 points and 3.5 rebounds per game in 21-22 ; was 30-for-58 from the field (51.7 percent) Pulled down a career-high 11 rebounds at Arkansas (Jan. 18, 2022) ; also had eight points and was 4-of-6 from the field Had a career-high nine points in 80-67 win vs. Georgetown (Dec. 5, 2021)
44		MIN PTS REB BLK FG% 3FG% FT% 22-23 8.1 0.7 0.9 0.0 15.4 10.0 100 Career 10.6 1.5 0.9 0.0 27.4 32.6 84.6 Career Highs: 7 points, 7 rebounds, 5 assists, 3 steals, 1 block 100 100	 Has played in a career high 10 games so far this season for the Gamecocks Played 16 minutes off the bench in 74-71 overtime road win at Georgetown (Dec. 3) Had four points and a pair of rebounds vs. USC Upstate (Nov. 25) in 28 minutes of action, his most in three seasons at South Carolina Played one season at Missouri State (2019-20) and saw action in 27 games, making five starts
14	F CLE - Joi walk the s	SPARKMAN - projected starters shaded in gray G - G-O - 153 - projected starters shaded in gray VELAND, TENN. - projected starters based on ned team as previous game scon priot - * career high reached this season lemic year -	

STAT COMPARISON

	CAROLINA	TENN	NCAA Rank
Record	7-7	12-2	203/16
Conference Record	0-1	2-0	-
Current Streak	L1	W3	-
Scoring Avg.	65.9	74.7	312/129
Opponent Scoring Avg.	70.1	53.2	219/3
Scoring Margin	-4.3	+21.5	302/4
Field Goal %	40.5	43.6	327/230
Opponent Field Goal %	45.8	33.7	303/2
3-Point Field Goal %	32.4	33.9	253/180
Opponent 3-Point Field Goal %	35.0	21.2	272/1
3-Point Field Goals Made PG	7.9	8.1	150/106
3-Point Field Goal Attempts PG	24.3	24.0	88/97
Free Throw %	60.7	71.7	346/139
Opponent Free Throw %	64.1	72.2	-
Rebounding Avg.	37.1	40.9	109/13
Opponent Rebounding Avg.	33.9	31.9	-
Rebounding Margin	+3.2	+9.0	122/10
Turnovers Avg.	12.6	13.9	144/262
Opponent Turnover Avg.	10.9	17.7	324/14
Assists Avg.	11.4	17.9	308/15
Blocks Avg.	3.0	4.2	202/72
Steals Avg.	4.4	10.4	344/7

NCAA stats games through Wednesday, Jan. 4

INTERVIEW POLICIES

All interview requests must be made in advance to Associate Director Michael DeBates in the South Carolina Athletics Communications and Public Relations Office.

Post-Game Interview Policy: After each home game, the South Carolina student-athletes will address the media first, then head coach Lamont Paris. Visiting team press conferences may be conducted via Zoom. Each team will provide a link to its own press conference. There may be exceptions in which the visiting head coach will come to the media room for an in-person press conference. (Depending on deadline, this may be altered on a game-by-game basis).

Road Interview Policy: Interviews with coach Paris and Gamecock student-athletes while on the road will be scheduled according to the home/event post-game media procedure (non-conference play).

All interviews are to be coordinated through the Communications and Public Relations Office. This allows the staff to arrange the interview when it best suits the student-athlete's and the reporter's schedules. Please contact the Communications and Public Relations Office in advance to make your interview requests. Media are not permitted to contact student-athletes on their own at any time.

All interviews will take place at the designated media interview site for that day as listed in the weekly availability schedule.

Dormitory, apartment and cell phone numbers for student-athletes will not be provided to the media. Should you need to conduct a telephone interview with a student-athlete, a call will be placed to you from the student-athlete at a mutually agreeable time.

SOUTH CAROLINA MEDIA RELATIONS

Michael DeBates, primary contact Associate Director cell: 712-348-5863 e-mail: mdebates@mailbox.sc.edu Twitter: @mdebates

SOUTH CAROLINA MEN'S BASKETBALL ONLINE

Website: www.GamecocksOnline.com/sports/mens-basketball Facebook: www.Facebook.com/GamecockMBB Twitter: @GamecockMBB Instagram: @GamecockMBB

NOTABLE NUMBERS

<i>3.</i> 7	9	14.9%	18.4%
> Meechie Johnson's 3.7 assists per game are currently 9th in the SEC. The last Gamecock to average 4.0 assists per game or more was Devan Downey (averaged 4.5 assists per game during the 2008-09 season).	> Head coach Lamont Paris has been a part of nine NCAA Tournament teams as an assistant coach or head coach at the NCAA Divison I level. He was on the Wisconsin staff that made back-to-back Final Four appearances in 2014 and 2015.	> South Carolina returns just 14.9 percent of its scoring from the 2021-22 season (327 of 2,200 total points).	> The Gamecocks bring back just 18.4 percent of the team's minutes from the 2021-22 season (1,447 of 6,225 total minutes played).

A SOUTH CAROLINA WIN WOULD ...

- Give Lamont Paris his first SEC win and first career victory over UT
- Snap a three-game losing streak to the Vols

• Be the team's first win over a top-10 opponent since an 81-78 win vs. No. 10/12 Kentucky (Jan. 15, 2020) in Columbia, S.C.

FREE THROWS FREE THROWS FREE THROWS FREE THROWS

> Vanderbilt took a hard-fought game over the Gamecocks on SEC opening night (Jan. 3), 84-79 in overtime at Memorial Gym. Hayden Brown forced OT with a made alley-op with .03 seconds remaining. In OT, the Commodores went 13-of-14 at the free throw line, nearly shooting as many free throws as Carolina did the entire game (15). Chico Carter Jr. led the Gamecocks with 24 points, six rebounds and four assists. It was Carter's first career 20-point game in SEC play.

REAL RECOGNIZE REAL

> GG Jackson was named the CBS Sports/ USBWA Freshman of the Week for the second time this season on Tuesday, Jan. 3, fresh off a game in which he scored a career-high 24 points in the non-conference finale vs. Eastern Michigan (Dec. 30), squaring off against the Eagles' Emoni Bates. Jackson had a game-high nine rebounds and also made a career-best four 3s in the contest.

GG WAS HITTIN' FROM THREE

> GG Jackson scored a career-high 24 points in the team's 74-64 win over Emoni Bates and Eastern Michigan in the non-conference finale. He made a career-high four 3s and also pulled down a game-high nine rebounds. Carolina had its best first half of the season, scoring 40 points while shooting 54.8 percent (17-of-31) in building a double-digit advantage over the Eagles. The Gamecocks were dominate on the glass again with a 46-30 advantage. Chico Carter Jr. has 15 points and was an efficient 6-of-7 from the floor. Meechie Johnson had 10 to extend his double-figure scoring streak to six games. Carloina finished the non-conference slate a perfect 6-0 at CLA.

MEECHIE ON THE NICE LIST

> Meechie Johnson scored a career-high 25 points, going 6-of-11 from downtown, in a 65-58 victory over Western Kentucky (Dec. 22) right before Christmas. He had 15 points in the first half after going 5-of-8 from behind the arc. GG Jackson pulled down a career-high 16 rebounds (most by a Gamecock since Chris Silva had 17 at A&M on 3/5/19) and added 12 points for his second double-double of the season. The Gamecocks pulled down a season-high 51 rebounds and also limited the Hilltoppers to just 36.4 percent shooting and 20 made field goals, both season lows for opponents. WKU came into the game fourth in the nation in 3-point shooting at 42.1 percent. The Gamecocks limited the Hilltoppers to just 13.6 percent (3-of-22) from distance.

GRINDIN' IT OUT

> After trailing by three, 44-41, with just over 12 minutes to go, South Carolina took control thanks to a 14-0 run over a 6-minute stretch to defeat Presbyterian, 68-57, on Sunday, Dec. 11. The Gamecocks moved to 4-0 at home with the win. Freshman GG Jackson led the way again with 18 points on 6-of-12 shooting. Junior Meechie Johnson added 16 points while graduate transfer Hayden Brown had 14 points. The Gamecocks are 2-0 when the trio scores in double figures. Junior big Josh Gray added valuable minutes off the bench with a team-high seven rebounds in 21 minutes of action.

ROAD DAWGS

> Carolina bounced back from a tough road loss to start its two-game D.C. road swing with a 74-71 overtime victory at Georgetown (Dec. 3). Meechie Johnson made the go-ahead, 3-point basket with 25 seconds to

CAROLINA BENCH PRODUCTION

			SC HIGH
GAME	SC-OPP	DIFI	E. BENCH SCORER
SC State	13-40	-27	Hankins-Sanford, 5
Clemson	18-17	+1	Wright, 10
vs. Colorado State	15-27	-12	Wright, 8
vs. Davidson	4-15	-9	Gray, Hankins-Sanford, 2
vs. Furman	12-31	-19	Wright, 7
USC Upstate	6-18	-12	Cooper Jr., 4
at George Washingto	n 20-9	+11	Johnson, 6
at Georgetown	8-6	+2	Wright, 6
Presbyterian	10-21	-11	Wright, 6
at UAB	6-11	-5	Wright, 6
vs. East Carolina	4-8	-4	Gray, Wright, 2
Western Kentucky	5-8	-3	Wright, 3
Eastern Michigan	17-7	+10	Hankins-Sanford, 8
at Vanderbilt	10-64	-54	Gray, 5
Tennessee			
at Kentucky			
Texas A&M			
Ole Miss			
Auburn			
at Florida			
at Georiga			
Miss. State			
Arkansas			
at Missouri			
at Ole Miss			
Vanderbilt			
at LSU			
Alabama			
at Tennessee			
at Miss. State			
Georgia			

CAROLINA SPECIALTY STATS

(PP) points in paint; (OT) points off turnovers; (2nd) second chance points; (FB) fast break points

(South Carolina-Opponent)

GAME	РР	ОТ	2ND	FB
SC State	34-22	16-15	24-6	17-18
Clemson	20-30	16-25	8-6	4-12
vs. Colorado State	14-54	11-19	11-5	0-7
vs. Davidson	30-28	14-14	10-8	11-2
vs. Furman	32-24	4-23	10-10	3-18
USC Upstate	40-36	13-4	10-12	5-2
at George Washington	22-34	10-11	6-23	11-16
at Georgetown	34-36	4-23	21-11	4-10
Presbyterian	36-36	14-10	12-3	8-4
at UAB	26-40	19-14	12-19	10-6
vs. East Carolina	26-22	6-16	16-4	0-10
Western Kentucky	20-26	7-10	11-7	7-11
Eastern Michigan	34-10	14-7	12-4	12-6
at Vanderbilt	32-36	14-11	8-6	4-20
Tennessee				
at Kentucky				
Texas A&M				
Ole Miss				
Auburn				
at Florida				
at Georiga				
Miss. State				
Arkansas				
at Missouri				
at Ole Miss				
Vanderbilt				
at LSU				
Alabama				
at Tennessee				
at Miss. State				
Georgia				
SC Total	400	169	182	103
SC Average	28.6	12.1	13.0	7.4
Opp Total	394	202	124	142
Opp Average	28.1	14.4	8.9	10.1



SOUTHEASTERN CONFERENCE STANDINGS

As of Thursday, Jan. 5, 2022

Team	Conference	Overall
Alabama	2-0	12-2
Georgia	1-0	11-3
Tennessee	2-0	12-2
Texas A&M	1-0	9-5
Vanderbilt	1-0	8-6
Arkansas	1-1	12-2
Auburn	1-1	11-3
Kentucky	1-1	10-4
LSU	1-1	11-2
Missouri	1-1	12-2
Florida	0-2	7-7
Ole Miss	0-2	8-6
Mississippi State	0-2	11-3
South Carolina	0-1	7-7

SCORES AND SCHEDULE IN THE SEC

Tuesday, January 3

*at Vanderbilt 84, South Carolina 79 ot *at #8 Tennessee 87, Mississippi State 53 *at Kentucky 74, LSU 74 *at #7 Alabama 84, Ole Miss 62

Wednesday, January 4

*at Georgia 76, #22 Auburn 64 *Texas A&M 66, at Florida 63 *at #13 Arkansas 74, #20 Missouri 68

Saturday, January 7

*Vanderbilt at Missouri CBS 12:00 pm *Georgia at Florida SECN 1:00 pm *Kentucky at Alabama ESPN 1:00 pm *Ole Miss at Mississippi State CBS 2:00 pm ***Tennessee at South Carolina SECN 3:30 pm** *LSU at Texas A&M SECN 6:00 pm *Arkansas at Auburn SECN 8:30 pm

Tuesday, January 10

*South Carolina at Kentucky ESPN/2 7:00 pm *Florida at LSU SECN 7:00 pm *Vanderbilt at Tennessee SECN 9:00 pm *Auburn at Ole Miss ESPN2/U 9:00 pm

Wednesday, January 11

*Mississippi State at Georgia SECN 6:30 pm *Alabama at Arkansas ESPN2 7:00 pm *Missouri at Texas A&M SECN 8:30 pm

Saturday, January 14

*Kentucky at Tennessee ESPN 12:00 pm *Georgia at Ole Miss SECN 1:00 pm *Arkansas at Vanderbilt ESPN2/U 2:00 pm *Missouri at Florida SECN 3:30 pm

- *LSU at Alabama ESPN/2 4:00 pm
- *Texas A&M at South Carolina SECN 6:00 pm

*Mississippi State at Auburn SECN 8:30 pm

ASSOCIATED PRESS TOP 25

Week 9 (Jan. 2, 2022)

RK	TEAL	M	REC	PTS	TREND
1	P	Purdue (60)	13-0	1524	-
2	ч	Houston	14-1	1417	1
3	\$	Kansas	12-1	1351	1
4	۲	UConn (1)	14-1	1342	↓2
5	A	Arizona	13-1	1334	1
6	\mathbf{Y}	Texas	12-1	1185	5
7	A	Alabama	11-2	1132	1
8	т	Tennessee	11-2	1114	+1
9	0	Gonzaga	12-3	1003	1
10	Mela	UCLA	13-2	993	1
11	х.	Virginia	10-2	926	↑ 2
12	U	Miami	13-1	814	↑ 2
13		Arkansas	11-2	717	↓4
14	97	Wisconsin	10-2	639	<u>↑1</u>
15	ψ	Indiana	10-3	558	1
16	I	Duke	11-3	554	↑ 1
17	TCU	тси	12-1	545	<u>↑</u> 1
18	x	Xavier	12-3	531	† 4
19	毛	Baylor	10-3	520	↓7
20		Missouri	12-1	329	↑6
21	Φ	New Mexico	14-0	290	↑ 1
22	8	Auburn	11-2	287	↓2
23	8	Charleston	14-1	116	↑3
24	0	Ohio State	10-3	114	↑ 2
25	A	Iowa State	10-2	94	1

Others receiving votes: LSU 83, San Diego State 72, Mississippi State 62, Kentucky 53, Kansas State 41, Illinois 21, Marquette 20, Providence 14, Virginia Tech 7, Memphis 6, West Virgina 5, Michigan State 5, Saint Mary's 3, Florida Atlantic 3, Creighton 1

Dropped from rankings: Kentucky 19, Mississippi State 21, West Virginia 24, North Carolina 25

COACHES POLL TOP 25

Week 9 (Jan. 2, 2022)

RK	TEA	м	REC	PTS	TREND
1	P	Purdue (30)	13-0	798	- 5
2	툨	Houston (2)	14-1	740	↑ 1
3	\$	Kansas	12-1	720	1
4	<u>.</u>	Arizona	13-1	693	1
5	۲	UConn	14-1	659	43
6	\mathbf{Y}	Texas	12-1	652	-
7	A	Alabama	11-2	560	1↑2
8	Meda	UCLA	13-2	559	21
9	т	Tennessee	11-2	556	1
10	(%)	Gonzaga	12-3	510	1 ↑1
11	×	Virginia	10-2	494	↑ 1
12	U	Miami	13-1	380	↑4
13		Arkansas	11-2	377	46
14	П	Duke	11-3	370	27
15	-	Wisconsin	10-2	326	
16	Ð	Baylor	10-3	290	43
17	TOU	тси	12-1	273	↑2
18	х	Xavier	12-3	246	↑7
19	ψ	Indiana	10-3	226	↓1
20	ø	Auburn	11-2	131	13
21		Missouri	12-1	130	1 5
22	5	New Mexico	14-0	118	↑4
23	.0	Ohio State	10-3	112	13
24	Ι	Illinois	9-4	65	42
25	¥	Kentucky	9-4	62	48
	-	Iowa State	10-2	62	1

Others receiving votes: Mississippi State 47, Kansas State 38, LSU 35, Providence 30, West Virginia 28, Charleston 24, San Diego State 17, Marquette 14, Michigan State 14, Saint Mary's 12, Penn State 11, Maryland 9, Virginia Tech 6, Florida Atlantic 3, UAB 2, Texas Tech 1

Dropped from rankings: Mississippi State 20, Maryland 21, West Viroinia 24

SERIES BREAKDOWN

> Tennessee leads the all-time series 50-28 > The Vols have won eight of the last nine matchups dating back to a 70-63 win on Jan. 20, 2018 in Knoxville

> Carolina's lone victory in the stretch was a 63-61 win at home on Feb. 15, 2020 ; Maik Kotsar had 13 points and eight rebounds in 38 minutes - Jermaine Couisnard ad 12 points, going 7-of-11 at the FT line

VS. TENNESSEE (50-28, VOLS LEAD)

H: 17-18 ; A: 9-30 ; N: 2-2

Last 10 games in the series...

F. 25, 2017	Η	82-55	W	
J. 20, 2018	Η	63-70		L
F. 13, 2018	А	67-70		L
J. 29, 2019	Η	70-92		L
F. 13, 2019	А	73-85		L
J. 11, 2020	А	55-66		L
F. 15, 2020	Η	63-61	W	
F. 17, 2021	А	73-93		L
J. 11, 2022	А	46-66		L
F. 5, 2022	Η	57-81		L

TRACKING GG

> Highly touted freshman Gregory "GG" Jackson II is currently one of two freshmen in the country averaging at least 16.0 points and 7.0 rebounds per game. Alabama's Brandon Miller (19.1 points, 8.6 rebounds) is the only other player on the list. Jackon's 16.9 points per game average is second nationally amongst freshmen behind only Miller. Jackson and Miller have each had five 20-point games this season.

NATIONAL FRESHMEN SCORING LEADERS

- 1. Brandon Miller (Alabama) 19.1 ppg <mark>2. Gregory "GG" Jackson II (South Carolina) 16.9 ppg</mark>
- 3. Keyonte George (Baylor) 16.4 ppg 4. Brice Sensabaugh (Dhio State) 15.9 ppg
- 5. Judah Mintz (Syracuse) 15.8 ppg
- 6. Jackson Paveletzke (Wofford) 15.2 ppg 7. Nate Calmese (Lamar) 15.1 ppg TB. Gradey Dick (Kansas) 14.6 ppg

- T8. Taylor Hendricks (UCF) 14.6 ppg T8. Jett Howard (Michigan) 14.6 ppg
- 10. Asher Woods (VMI) 14.3 ppg

Through games played Jan. 4*



NOTABLE NUMBERS

16.9

Five-star freshman Gregory "GG" Jackson II is averaging 16.9 points per game (fourth in SEC), the second most by any freshman in the country. He's led the team in scoring seven times and has five 20-point games. -

go. He had a career day with 17 points, eight assists and seven rebounds - all career highs. GG Jackson scored a team-high 22 points (9-for-19 FGs), all coming in the second half after going 0-for-5 the first 20 minutes. The Gamecocks trailed by 11 at the half. In the second half and overtime, South Carolina combined to shoot 20-of-37 (54.1 percent) from the field. The Gamecocks were 15-for-21 (71.4 percent) on 2-point shots in the second half and overtime combined.It was the team's first true road win and first win away from Colonial Life Arena this season.

HOME SWEET HOME

> The Gamecocks snapped a three-game skid with a big comeback victory at home, 68-53, over USC Upstate on Black Friday (Nov. 25). Trailing by three at halftime, Carolina dominated the final 20 minutes, outscoring the Spartans 40-22 in the second half. The Gamecocks shot 58.1 percent (18-for-31) in half two. Freshman sensation Gregory "GG" Jackson II scored a career-high 22 points with an efficient 8-for-14 shooting day, including 3-of-6 shooting from behind the arc. Carolina was shorthanded, missing two starters in Chico Carter Jr. and Meechie Johnson. Sophomore Jacobi Wright and freshman Zachary Davis started in their place. Wright had 10 points and Davis had seven points and four rebounds. Davis and Jackson in the starting five marked the first time since Nov. 30, 2018 two freshmen cracked the starting lineup (Keyshawn Bryant and AJ Lawson) for Carolina.

TOUGH TRIP TO THE LOWCOUNTRY

> South Carolina was handed three tough losses to a trio of good teams in the Charleston Classic vs. Colorado State (Nov. 17), Davidson (Nov. 18) and Furman (Nov. 20). Turnovers and poor shooting plagued the Gamecocks at TD Arena. Freshman GG Jackson continued his strong start, averaging 17.0 points and 7.3 rebounds while shooting 46.7 percent (21-for-45). Chico Carter Jr. had a pair of strong performances with 26 points vs. Davidson and 17 points vs. Furman. He was 10-for-16 from behind the arc in the tournament (62.5 percent).

EXTRA! EXTRA! READ ALL ABOUT HIM -JACKSON II EARNS SEC FRESHMAN OF THE WEEK

17

During his 22 seasons as a head or assistant coach, Paris has been a part of 17 teams that have won 20-or-more games in a season (7x Wisconsin, 5x Akron, 2x Chattanooga, 2x IUP, 1x Wooster).

Paris was a part of the Wisconsin coaching staff that made seven straight appearances in the NCAA Tournament. Included in that stretch was a National Championship Game appearance (2015), Final Four (2014) and four Sweet 16s (2011-12, 2016-17).

> Forward Gregory "GG" Jackson II was named SEC Freshman of the Week on Monday, Nov. 14, after leading the Gamecocks to a pair of wins the first week of the season. He averaged 15.0 points and 9.0 rebounds.

CASH MONEY CARTER CLOSES OUT TI-**GERS IN RIVALRY MATCHUP AT CLA**

> Chico Carter Jr. went the length of the floor and made a contested jumper with 0.9 seconds left to lead South Carolina to victory over instate rival Clemson, 60-58. The Columbia, S.C., native scored a game-high 16 points and went 4-of-6 from deep. Gregory "GG" Jackson II had 12 points and eight rebounds. Jacobi Wright added 10 points off the bench and Josh Gray contributed with a game-high 10 rebounds and three blocks. It marked the team's first win at home vs. the Tigers since a 68-45 victory on Dec. 19, 2014. New head coach Lamont Paris became the first Gamecock coach since Dave Odom (won 81-59 on 12/8/01 at Clemson) to defeat Clemson in his first season.

NEWCOMERS SHINE NIGHT ONE

> The team opened the season with an 80-77 victory over SC State on Tuesday night led by the oldest player on the team, graduate transfer Hayden Brown, and the youngest player on the team, freshman Gregory "GG" Jackson II ; Brown had 21 to lead all scorers and Jackson had 18 points and a game-high 10 rebounds for his first career double-double ; sophomore Jacobi Wright had a career-high 14 points after going 3-for-5 behind the arc in the first victory of the Lamont Paris era.

PARIS WELCOMES TWO PALMETTO **PRODUCTS ON SIGNING DAY**

> Arden Convers and Collin Murray-Boyles, both Palmetto State products, each signed National Letters of Intent to continue their athletic careers as Gamecocks in the fall of 2023 on Nov. 9 as a part of the early signing period. They're the first high school signees in Garnet & Black under Paris' watch at Carolina. Conyers, a 6-6, 180-pound guard from Blythewood, S.C., is the third ranked player in the state per 247Sports and No. 4 by On3.com. He ranks just outside the top-200 nationally. An all-region pick last season at Westwood High School, he averaged 18.5 points, 5.8 rebounds and 1.5 assists per game for the Redhawks. He

will hit the 1,000-career point mark in his senior season. He was recently named one of five to the South Carolina Basketball Coaches Association (SCBA) Elite Boys Preseason Team. Murray-Boyles, a 6-7, 200-pound forward from Columbia, S.C. is the third-ranked player in the state and No. 117 in his class via On3.com. He is set to finish his high school career this winter at Wasatch Academy in Mount Pleasant, Utah after prepping at AC Flora the past three seasons. He helped lead the Falcons to a 24-7 record as a junior and appearance in the state title game. Murray-Boyles averaged 18.3 points, 11.4 rebounds, 5.3 blocks and 2.5 assists per game last season at Flora. His older brother played collegiately at UNC Pembroke.

ORDER ON THE COURT

> The Honorable L. Casey Manning enters his 30th season as an analyst for men's basketball games on the Gamecock Radio Network. He joined the broadcast team for the 1993-94 season and worked alongside legendary South Carolina play-by-play man Bob Fulton. Manning has worked alongside current play-by-play man Derek Scott since 2016-17. The Gamecocks advanced to the school's first ever Final Four their first year working together. Manning, a Dillon, S.C. native, played for the Gamecocks from 1970-73 and made history as the first African-American scholarship player in program history. He graduated from the South Carolina School of Law in 1977 and has served as Circuit Court Judge for the Fifth Judicial Court since 1994. Manning retired on Dec. 31, 2022.

> On Dec. 8, 2022, at a retirement function at the USC Alumni Center, Manning received the Order of the Plametto from Gov. Henry McMaster, the highest civilian honor granted in the state of South Carolina.

> Two streets were also named after him, one in downtwon Columbia near the courthouse he worked in and the other in his hometown of Dillon, S.C.

> On May 7, 2022, Manning received an honorary doctor of laws degree from the Board of Trustees at commencement. It is the highest degree you can receive from the university.

> He joins Dave Kellum (33rd season as Ole Miss pxp) as the only members of the 30-year club on radio broadcast in the SEC.

WATCH LIST SZN

> GG Jackson was one of 20 players in the country to be named to the Karl Malone Power Forward of the Year Award Watch List on Oct. 27, 2022. He joined former Gamecock Chris Silva (2015-19) as the only Carolina players on the watch list in the nine-year history of the award.

BY THE NUMBERS

6-0 - Carloina finished the non-conference slate a perfect 6-0 at CLA.

52.5% - Chico Carter Jr. is 32-of-61 from behind the arc, good for a team-leading 52.5

percent field goal percentage from distance.
24 - GG Jackson scored a career-high 24 points in a 74-64 win vs. Eastern Michigan (Dec. 30). He knocked down a career-high four 3s.
51 - The Gamecocks had a season-high 51 rebounds vs. WKU (Dec. 22). It's the second time the team has had 50-plus rebounds this season.

16 - GG Jackson pulled down a career-high 16 rebounds in a win over WKU (Dec. 22). It was the most rebounds in a game by a Gamecock since Chris Silva had 17 boards on March 5, 2019 in a victory at Texas A&M. Jackson add-ed 12 points in the game for his team leading second double-double.

4-0 - South Carolina is 4-0 this season in games with 10 or fewer turnovers.

20 - Gregory "GG" Jackson II has five 20-point performances on his resume so far this season. He's scored in double-figures in all 14 games this season (only freshman in the country to score 10+ every game) and has led the team in scoring seven times.

3.7 - Meechie Johnson is currently averaging 3.7 assists per game (9th in the SEC). The last Gamecock to average 4.0 or more assists per game was Devan Downey (4.5) during the 2008-09 season.

50 - South Carolina had 50 rebounds vs. Clemson (Nov. 11), the first 50+ rebound game for the Gamecocks vs. a Power Five opponent since pulling down 52 vs. Alabama (Feb. 7, 2017), a game that went four overtime periods.

6 & 7 - Gregory "GG" Jackson II, a Columbia native, steps on campus ranked No. 6 in the final 247Sports and No. 7 in the final On3 player rankings for the 2022 class after reclassifying from 2023 over the summer.

18 & 10 - Jackson got his career going in emphatic fashion with 18 points and 10 rebounds in his debut as a Gamecock, an 80-77 win over SC State (Nov. 8) in the opener at CLA.

1,402 - Graduate transfer Hayden Brown scored 1,402 career points for The Citadel over five seasons, which is the seventh-most in program history.

2 - Brown is one of two players in The Citadel's history to score 1,400 points and collect 700 rebounds in his career. A 6-5, 234-pound forward, he averaged 18.8 points and 9.5 rebounds per game in 2021-22.

.691 - New head coach Lamont Paris spent the past five seasons as head coach at Chattanooga. He led the team to a 65-29 record the last three seasons and a berth in the 2022 NCAA Tournament after winning the SoCon Tournament Championship.

12 - Paris was an assistant for 17 seasons prior to becoming a head coach in 2017-18. He was a part of 12 NCAA Tournament appearances as an assistant (NCAA Division I and II), including a pair of Final Fours at Wisconsin in 2014 and 2015.

17 - In 22 seasons as a head or assistant coach

KEY STAT

South Carolina had a season-low six turnovers in the team's win over Presbyterian on Dec. 11. The Gamecocks are 4-0 in games with 10 or fewer turnovers this season.

ROSTER BREAKDOWN

2022-23 SOUTH CAROLINA MEN'S BASKETBALL ROSTER

Returning Letterwinners (6)

Ja'Von Benson Chico Carter Jr. Ford Cooper Jr. Josh Gray Tre-Vaughn Minott Jacobi Wright

Guards (7)

Chico Carter Jr. Ford Cooper Jr. Zachary Davis Ebrima Dibba Meechie Johnson Eli Sparkman Jacobi Wright

Forwards (7)

Ja'Von Benson
Benjamin Bosmans-Verdonk
Hayden Brown
Josh Gray
Daniel Hankins-Sanford
Gregory "GG" Jackson
Tre-Vaughn Minott

By Height

Eli Sparkman (6-0) Chico Carter Jr. (6-2) Meechie Johnson (6-2) Jacobi Wright (6-2) Ford Cooper Jr. (6-3) Ebrima Dibba (6-5) Hayden Brown (6-5) Ja'Von Benson (6-7) Zachary Davis (6-7) Daniel Hankins-Sanford (6-7) Tre-Vaughn Minott (6-8) Benjamin Bosmans-Verdonk (6-9) Gregory "GG" Jackson (6-9) Josh Gray (7-0)

· · · P	nuberieur Roster						
No.	Name	Pos.	Ht.	Wt.	Cl.	Exp.	Hometown // Last School
21	Ja'Von Benson	F	6-7	253	JR	2L	Columbia, S.C. // Ridge View
31	Benjamin Bosmans-Verdonk	κF	6-9	250	RJR	3L	Lommel, Belgium // Illinois
10	Hayden Brown	F	6-5	234	GR	4L	Greer, S.C. // The Citadel
2	Chico Carter Jr.	G	6-2	192	SR	3L	Columbia, S.C. // Murray State
44	Ford Cooper Jr.	G	6-3	193	SR	1L	Charlotte, N.C. // Missouri State
12	Zachary Davis	G	6-8	192	FR	HS	Denmark, S.C. // Denmark-Olar
0	Ebrima Dibba	G	6-5	214	RSR	4L	Bredäng, Sweden // Coastal Carolina
33	Josh Gray	F	7-0	255	JR	2L	Brooklyn, N.Y. // LSU
30	Daniel-Hankins Sanford	F	6-7	233	FR	HS	Charlotte, N.C. // Julius L. Chambers (Charlotte, N.C.)
23	Gregory "GG" Jackson II	F	6-9	215	FR	HS	Columbia, S.C. // Ridge View
5	Meechie Johnson	G	6-2	180	SO	2L	Cleveland, Ohio // Ohio State
4	Tre-Vaughn Minott	F	6-8	258	JR	2L	Montreal, Quebec // NBA Academy Latin America (Mexico City)
14	Eli Sparkman	G	6-0	153	FR	HS	Cleveland, Tenn. // Baylor School (Chattanooga, Tenn.)
1	Jacobi Wright	G	6-2	188	SO	1L	Fort Mill, S.C. // Legacy Early Colleg

Numerical Roster

Alphabetical Roster

1 1 64 11	icitcui icoscei						
No.	Name	Pos.	Ht.	Wt.	Cl.	Exp.	Hometown // Last School
0	Ebrima Dibba	G	6-5	214	RSR	4L	Bredäng, Sweden // Coastal Carolina
1	Jacobi Wright	G	6-2	188	SO	1L	Fort Mill, S.C. // Legacy Early College
2	Chico Carter Jr.	G	6-2	192	SR	3L	Columbia, S.C. // Murray State
4	Tre-Vaughn Minott	F	6-8	258	JR	2L	Montreal, Quebec // NBA Academy Latin America (Mexico City)
5	Meechie Johnson	G	6-2	180	SO	2L	Cleveland, Ohio // Ohio State
10	Hayden Brown	F	6-5	234	GR	4L	Greer, S.C. // The Citadel
12	Zachary Davis	G	6-8	192	FR	HS	Denmark, S.C. // Denmark-Olar
14	Eli Sparkman	G	6-0	153	FR	HS	Cleveland, Tenn. // Baylor School (Chattanooga, Tenn.)
21	Ja'Von Benson	F	6-7	253	JR	2L	Columbia, S.C. // Ridge View
23	Gregory "GG" Jackson II	F	6-9	215	FR	HS	Columbia, S.C. // Ridge View
30	Daniel-Hankins Sanford	F	6-7	233	FR	HS	Charlotte, N.C. // Julius L. Chambers (Charlotte, N.C.)
31	Benjamin Bosmans-Verdonk	κF	6-9	250	RJR	3L	Lommel, Belgium // Illinois
33	Josh Gray	F	7-0	255	JR	2L	Brooklyn, N.Y. // LSU
44	Ford Cooper Jr.	G	6-3	193	SR	1L	Charlotte, N.C. // Missouri State

Head Coach: Lamont Paris (Wooster, '96 ; Indiana State '00)
Assistant Coach: Tim Buckley (Bemidji State, '88)
Assistant Coach: Tanner Bronson (Wisconsin, '08)
Assistant Coach: Eddie Shannon (Florida, '99)
Strength & Conditioning Coach: Scott Greenawalt (Muskingum College, '98)
Director of Basketball Operations: Colby Arendale (Chattanooga, '18)
Director of Player Development: David McKinley (Ohio, '13)
Director of Video Services: Roman DiPasquale (Wisconsin, '11)
Athletic Trainer: Mark Rodger (Buffalo, '01)
Special Assistant to the Head Coach: Carey Rich (South Carolina, '95)
Associate Director of Athletics Communications and Public Relations: Michael DeBates (Iowa State, '14)

TOP RETURNING

Scorer	Carter Jr., 4.2 ppg
Rebounder	Benson, 4.2 rpg
Assist Maker	Wright, 1.8 apg
FG Shooter *	Carter Jr., 40.7%
3-Point FG Shooter \$	Carter Jr, 37.9%
FT Shooter \$	Carter Jr., 82.6%
Shot Blocker	Gray, 0.7 bpg
Steal Maker	Wright, 0.5 spg

PRONUNCIATION GUIDE

- JUH-Von Benson
- Ee-BRIME-uh DEEB-ah
- Tre-Vaughn **MY**-not
- Benjamin BOSE-mans-ver-DONK

* at least 75 attempts

\$ at least 20 attempts



HEAD COACH LAMONT PARIS

HEAD COACH | SIXTH SEASON OVERALL | 94-79 (.543) | FIRST SEASON AT SOUTH CAROLINA | 7-7 (.500)

THE PARIS FILE

COACHING

Experience 26th year College Head Coach Experience 6th season <u>Hire Date At Carolina</u> Thursday, March 24, 2022

PERSONAL

<u>Hometown</u> Findlay, Ohio <u>Alma Mater</u> Wooster, 1996 (Bachelors - Economics) Indiana State, 2000 (Masters - Rec. & Sport Mgmt.)

COACHING RESUME

College Assistant Coach Wooster, 1997-98 DePauw, 1998-99 IUP, 2000-04 Akron, 2004-10 Wisconsin, 2010-17 College Head Coach Chattanooga, 2017-22 South Carolina, 2022-present Lamont Paris, who has been a part of nine NCAA Division I Tournaments and 17 twenty-win seasons as a college head and assistant coach, was named the University of South Carolina's 33rd head coach by Director of Athletics Ray Tanner on Thursday, March 24, 2022.

Paris, 47, is the first African-American head coach in the history of the Gamecock men's basketball program.

Paris comes to Carolina after five seasons as the head coach at University of Tennessee at Chattanooga, coaching the Mocs to an 87-72 overall record (.547), including a 65-29 mark the last three seasons.

This past season, he led the Mocs to their first Southern Conference title and NCAA berth since 2016. Chattanooga finished the season with a 27-8 mark. He was one of 20 finalists for the Hugh Durham Award, given by CollegeInsider.com to the top Division I mid-major coach in college basketball. The Mocs' NCAA NET ranking improved in each of his seasons at Chattanooga, finishing with a 63 ranking this season.

In his 17 seasons as a collegiate assistant coach prior to becomming head coach at Chattanooga, teams associated with Paris were 497-217 (.696) with five conference titles and 12 NCAA Tournament appearances (Division I and II), reaching two Final Fours.

Paris spent seven seasons as an assistant at Wisconsin from 2010-17 working for Bo Ryan and Greg Gard. The Badgers went to the NCAA Tournament every year with four Sweet 16 appearances and back-to-back trips to the Final Four in 2014 and 2015. Wisconsin played for the National Championship in 2015 after going 36-4 and winning both the Big Ten regular season and tournament titles. The Badgers took down No. 1 overall seed Kentucky in the National Semifinal, ending the Wildcats' previously undefeated season.

Prior to joining the Wisconsin staff, he was an assistant coach at Akron for five seasons (2005-10) under head coach Keith Drambrot (coached LeBron James at St. Vincent-St. Mary High School for two seasons).

Paris was on the Zips staff in 2005-06 season when the squad achieved its first 20-win season since 1974-75, going 23-10. Akron won 20-or-more games in each of Paris' years on the staff. The Zips were 2009 Mid-American Conference Champions and earned NIT bids in 2006 and 2008 and went to the CBI in 2010.



PARIS' CAREER RECORD, YEAR-BY-YEAR

SEASON	RECORD	CONFERENCE (FINISH)	POSTSEASON	
2017-18 (CHATT)	10-23	3-15 (10th)	-	
2018-19 (CHATT)	12-20	7-11 (5th)	-	
2019-20 (CHATT)	20-13	10-8 (T-5th)	-	
2020-21 (CHATT)	18-7	9-7 (4th)	-	
2021-22 (CHATT)	27-8	14-4 (1st)	0-1 ; NCAA First Round	
2022-23 (SC)	7-7	0-1	-	
Totals	94-79 (.543)	43-46 (.483)	0-1 (.000) • 1 NCAA	

GAMECOCK SUPERLATIVES UNDER PARIS

Most Field Goals Made

1. 30, at Vanderbilt, Jan. 5, 2023
12. 28, vs. Eastern Michigan, Dec. 30, 2022
12. 28, at Georgetown, Dec. 3, 2022
12. 28, vs. USC Upstate, Nov. 25, 2022
5. 27, vs. Presbyterian, Dec. 11, 2022

Most Field Goals Attempted 1. 72, at Vanderbilt, Jan. 5, 2023 2. 65, at George Washington, Nov. 30, 2022 T3. 64, vs. WKU, Dec. 22, 2022 T3. 64, vs. Clemson, Nov. 11, 2022 5. 63, vs. Eastern Michigan, Dec. 30, 2022

Highest Field Goal Percent

- 1. 49.1 percent (27-55), vs. Presbyterian, Dec. 11, 2022
- 2. 47.5 percent (28-59), vs. USC Upstate, Nov. 25, 2022
- 3. 45.2 percent (28-62), at Georgetown, Dec. 3, 2022
- 4. 44.9 percent (22-49), vs. Furman, Nov. 20, 2022 5. 44.4 percent (28-63), vs. Eastern Michigan, Dec. 30, 2022

Lowest Field Goal Percent

1. 31.1 perecent (19-61), vs. Colorado State, Nov. 17, 2022 2. 32.3 percent (21-65), at George Washington, Nov. 30, 2022 T3. 34.4 percent (22-64), vs. WKU, Dec. 22, 2022 T3. 34.4 percent (22-64) vs. Clemson, Nov. 11, 2022 5. 38.2 percent (21-55) vs. East Carolina, Dec. 17, 2022

Most 3-Point Field Goals Made

T1. 10, at UAB, Dec. 14, 2022 T1. 10, at Georgetown, Dec. 3, 2022 T1. 10, vs. Clemson, Nov. 11, 2022
T4. 9, at Vanderbilt, Jan. 5, 2023
T4. 9, vs. WKU, Dec. 22, 2022

Most 3-Point Field Goals Attempted 1. 31, at Georgetown, Dec. 3, 2022 2. 29, at Vanderbilt, Jan. 5, 2023
 28, vs. WKU, Dec. 22, 2022
 74. 26, vs. Eastern Michigan, Dec. 30, 2022 T4. 26, vs. Colorado State, Nov. 17, 2022 T4. 26, vs. Clemson, Nov. 11, 2022

Highest 3-Point Field Goal Percentage (min. 10 attempts)

- 1. 40.0 (10-25), at UAB, Dec. 14, 2022 2. 38.5 (10-26), vs. Clemson, Nov. 11, 2022 3. 36.4 (8-22), vs. Presbyterian, Dec. 11, 2022
- 4. 35.0 percent (7-20), vs. SC State, Nov. 8, 2022
- 5. 33.3 percent (6-18), vs. Davidson, Nov. 18, 2022

Most Free Throws Made

1. 21, vs. SC State, Nov. 8, 2022 2. 12, vs. WKU, Dec. 22, 2022 T3. 10, at Vanderbilt, Jan. 5, 2023 T3. 10, vs. Eastern Michigan, Dec. 30, 2022 T3. 10, vs. Davidson, Nov. 18, 2022

Most Free Throws Attempted

1. 30, vs. SC State, Nov. 8, 2022 2. 25, vs. WKU, Dec. 22, 2022 3. 17, vs. Eastern Michigan, Dec. 30, 2022 4. 16, vs. Furman, Nov. 20, 2022 T5. 15, at Vanderbilt, Jan. 5, 2023 T5. 15, vs. Davidson, Nov. 18, 2022

Highest Free Throw Percentage (min. 10 attempts) 1. 72.7 percent (8-11), vs. USC Upstate, Nov. 25, 2022 T2. 66.7 percent (10-15), at Vanderbilt, Jan. 5, 2023 T2. 66.7 percent (10-15), vs. Davidson, Nov. 18, 2022 4. 65.6 percent (21-32), vs. SC State, Nov. 8, 2022 T5. 61.5 percent (8-13), vs. ECU, Dec. 17, 2022 T5. 61.5 percent (8-13), at UAB, Dec. 14, 2022 T5. 61.5 percent (8-13), at Georgetown, Dec. 3, 2022

Most Offensive Rebounds

- 1. 19, vs. Clemson, Nov. 11, 2022
- 2. 18, vs. Eastern Michigan, Dec. 30, 2022
- 3. 17, vs. WKU, Dec. 22, 2022
- T4. 15, vs. ECU, Dec. 17, 2022 T4. 15, at Georgetown, Dec. 3, 2022
- T4. 15, at George Washington, Nov. 30, 2022

Most Defensive Rebounds

1. 38, at Vanderbilt, Jan. 5, 2023 2. 34, vs. WKU, Dec. 22, 2022 3. 31, vs. Clemson, Nov. 11, 2022 4. 28, vs. Eastern Michigan, Dec. 30, 2022 5. 26, vs. SC State, Nov. 8, 2022

Most Total Rebounds

1. 51, vs. WKU, Dec. 22, 2022 2. 50, vs. Clemson, Nov. 11, 2022
 3. 46, vs. Eastern Michigan, Dec. 30, 2022
 4. 40, vs. SC State, Nov. 8, 2022 5. 39, at Georgetown, Dec. 3, 2022

Most Personal Fouls

1. 25, at Vanderbilt, Jan. 5, 2023 2. 22, vs. WKU, Dec. 22, 2022 T3. 19, at Georgetown, Dec. 3, 2022 T3. 19, vs. Colorado State, Nov. 17, 2022 5. 18, vs. Davidson, Nov. 18, 2022

Most Points

1. 80, vs. SC State, Nov. 8, 2022 2. 79, at Vanderbilt, Jan. 5, 2023 T3. 74, vs. Eastern Michigan, Dec. 30, 2022 T3. 74, at Georgetown, Dec. 3, 2022 5. 70, at UAB, Dec. 14, 2022

Fewest Points

 Fewest Points

 1. 53, vs. Colorado State, Nov. 17, 2022

 2. 55, at George Washington, Nov. 30, 2022

 3. 56, vs. ECU, Dec. 17, 2022

 T4. 60, vs. Clemson, Nov. 11, 2022

 T4. 60, vs. Furman, Nov. 20, 2022

 T4. 60, vs. Davidson, Nov. 18, 2022

Most Assists

1. 18, at Georgetown, Dec. 3, 2022 2. 15, at UAB, Dec. 14, 2022 T3. 13, at George Washington, Nov. 30, 2022 T3. 13, vs. Clemson, Nov. 11, 2022 T3. 13, vs. Furman, Nov. 20, 2022

Fewest Turnovers

1. 6, vs. Presbyterian, Dec. 11, 2022 2. 8, vs. USC Upstate, Nov. 25, 2022 3. 9, vs. Eastern Michigan, Dec. 30, 2022 4. 10, vs. WKU, Dec. 22, 2022 T5. 11, at Vanderbilt, Jan. 5, 2023 T5. 11, at George Washington, Nov. 30, 2022 T5. 11, vs. SC State, Nov. 8, 2022

Most Turnovers

1. 19, vs. Clemson, Nov. 11, 2022 2. 17, vs. Furman, Nov. 20, 2022 T3. 16, at Georgetown, Dec. 3, 2022 T3. 16, vs. Davidson, Nov. 18, 2022 T3. 16, vs. Colorado State, Nov. 17, 2022

Most Blocks

1. 7, vs. Davidson, Nov. 18, 2022 2. 5, vs. SC State, Nov. 8, 2022 T3. 4, at UAB, Dec. 14, 2022 T3. 4, at George Washington, Nov. 30, 2022 T3. 4, vs. USC Upstate, Nov. 25, 2022 T3. 4, vs. Clemson, Nov. 11, 2022

Most Steals

1. 9, vs. ECU, Dec. 17, 2022 2. 8, vs. Davidson, Nov. 18, 2022 3. 6, vs. Clemson, Nov. 11, 2022 T4. 5, at George Washington, Nov. 30, 2022 T4. 5, vs. USC Upstate, Nov. 25, 2022 T4. 5, vs. Presbyterian, Dec. 11, 2022

Most Points By Opponent

1. 85, Colorado State, Nov. 17, 2022 T2. 84, at Vanderbilt, Jan. 5, 2023 T2. 84, at UAB, Dec. 14, 2022 T4. 79, at George Washington, Nov. 30, 2022 T4. 79, Furman, Nov. 20, 2022

Fewest Points By Opponent

1. 53, USC Upstate, Nov. 25, 2022 2. 57, Presbyterian, Dec. 11, 2022 3. 58, WKU, Dec. 22, 2022 4. 60, Clemson, Nov. 11, 2022 T5. 64, Eastern Michigan, Dec. 30, 2022 T5. 64, ECU, Dec. 17, 2022

Most Field Goals Made By Opponent

1. 35, Colorado State, Nov. 17, 2022 T2. 30, at UAB, Dec. 14, 2022 T2. 30, at George Washington, Nov. 30, 2022 T2. 30, Furman, Nov. 20, 2022 T5. 28, at Georgetown, Dec. 3, 2022 T5. 28, SC State, Nov. 8, 2022

Fewest Field Goals Made By Opponent

1. 20, WKU, Dec. 22, 2022 2. 22, ECU, Dec. 17, 2022 3. 23, Clemson, Nov. 11, 2022 T4. 24, Presbyterian, Dec. 11, 2022 T4. 24, USC Upstate, Nov. 25, 2022

Highest Opponent Field Goal Percent

1. 58.3 (35-60), Colorado State, Nov. 17, 2022 2. 52.2 (24-46), Presbyterian, Dec. 11, 2022 T3. 50.8 (30-59), at George Washington, Nov. 30, 2022 T3. 50.8 (30-59), Furman, Nov. 20, 2022 5. 50.0 (22-41), ECU, Dec. 17, 2022

Lowest Opponent Field Goal Percent

36.4 percent (20-55), WKU, Dec. 22, 2022
 37.3 percent (23-61), Clemson, Nov. 11, 2022
 39.7 percent (25-63), Eastern Michigan, Dec. 30, 2022
 43.1 percent (28-65), at Georgetown, Dec. 3, 2022
 43.8 percent (28-64), SC State, Nov. 8, 2022

Most Rebounds By Opponent

1. 44, at Vanderbilt, Jan. 5, 2023 2. 41, at UAB, Dec. 14, 2022 T3. 40, at George Washington, Nov. 30, 2022 T3. 40, Colorado State, Nov. 17, 2022 5. 36, at Georgetown, Dec. 3, 2022

Fewest Rebounds By Opponent

1. 25, Presbyterian, Dec. 11, 2022 T2. 28, ECU, Dec. 17, 2022 T2. 28, USC Upstate, Nov. 25, 2022 4. 30, Eastern Michigan, Dec. 30, 2022 5. 31, WKU, Dec. 22, 2022

Most Turnovers By Opponent T1. 14, at Vanderbilt, Jan. 5, 2023 T1. 13, USC Upstate, Nov. 25, 2022 T1. 13, Davidson, Nov. 18, 2022 T1. 13, Clemson, Nov. 11, 2022 T4. 12, at UAB, Dec. 14, 2022 T4. 12, at George Washington, Nov. 30, 2022 T4. 12, Furman, Nov. 20, 2022

GAMECOCK BASKETBALL ASSISTANT COACHES & SUPPORT STAFF



> Tanner Bronson, Assistant Coach (Wisconsin, '08)

- Served in same capacity at Chattanooga the past five seasons (2017-22) under Paris
- Was assistant at St. Louis (2012-16) prior to joining the Mocs ; team won 103 games in his five seasons there and made three NCAA appearances, winning a game each time

• Went from manager, to walk-on to scholarship player at Wisconsin under Bo Ryan ; was on four NCAA teams (Elite Eight in 05' and Sweet Sixteen in 08')



> Tim Buckley, Assistant Coach (Bemidji State, '88)

- Most recently was at UNLV (2019-22) ; was a scout for two seasons with the Minnesota Timberwolves (2017-19)
- Was on staff for the entire Tom Crean tenure at Indiana where he was a part of two Big Ten titles (2013, 2016), four NCAA Ap-
- pearances, including three trips to the Sweet Sixteen ; the Hooisers went 138-69 (.667) the last six seasons he was there
- Has had two stints as a head coach at Ball State (2000-06) and Rockford (1989-93)



> Eddie Shannon, Assistant Coach (Florida, '99)

- Served in same capacity at Chattanooga the past three seasons (2019-22) under Paris ; also was assistant at Canisius (2017-19)
- Played professionally overseas for 10 seasons with stops in Italy, France, Russia, Sweden, Croatia, Latvia, Greece, Australia, and Cyprus
- Four-year starter at Florida (1995-99), helping usher in the Billy Donovan era in Gainesville ; scored 1,168 career points and left
- as the career leader in steals (204); only player in school history with 200+ steals and he was also second in assists (493)



> Colby Arendale, Director of Operations (Chattanooga, '18)

- Served in the same capacity at Chattanooga under Paris for the past three seasons (2019-22)
- Was a student manager in 2017-18 and then a graduate manager for the Mocs from 2018-19
- Recently completed his MBA



> David McKinley, Director of Player Development (Ohio, '13)

- Was on Paris' staff at Chattanooga for five seasons (2017-22) in variety of roles
 Served as an assistant coach for the Mocs the last three seasons (2019-22)

• Played collegiately at Ohio University where he was a four-year letterwinner from 2010-13 ; team captain his last two years and member of Bobcat team that won school record 29 games and advanced to the Sweet Sixteen



> Carey Rich, Special Assistant to the Head Coach (South Carolina, '95)

- First official hire of the Paris era at South Carolina
- Served the past seven years as rec superintendent with the City of Columbia's Parks and Recreation Department;
- Played one season at Western Carolina before returning home to finish his career with the Gamecocks (1993-95); scored 784 career points in Garnet & Black and dished out 340 assists in 79 games ; his 4.30 assists per game average is sixth all-time at Carolina



> Roman DiPasquale, Director of Video Services (Wisconsin, '11)

- Was on the Chattanooga staff the last five seasons (2017-22) in a variety of roles
- Worked as the video coordinator at Stanford (2014-16)
- Also has stints in the NBA with Portland (2013-14) and Philadelphia (2011-12) ; was a student manager at Wiscon-



> Scott Greenawalt, Strength & Conditioning Coach (Muskingum College, '98)

• Enters his 11th season with men's basketball program in 2022-23 ; worked with men's and women's basketball at Kansas State from 2006-12 before coming to South Carolina with head coach Frank Martin

• Was a part of the staff for the best season in school history which culminated with a trip to the 2017 Final Four



Mark Rodger Athletic Trainer



Jack Samonsky Graduate Assistant



Michael DeBates Associate Director Communications & Public Relations



Joe O'Clair Assistant AD Marketing & Fan Experience



Danie Carter Creative Media Producer



Life Coach/

Director of Team

Development

Jeremy Leevy Johnson Ford Sports Dietician





COLONIAL LIFE ARENA (CELEBRATING 20 YEARS THIS SEASON) HOME OF GAMECOCK BASKETBALL [COLONIAL LIFE ARENA RECORD: 229-106 (.684)]

FUN FACTS ABOUT COLONIAL LIFE ARENA

> **16,880** cubic yards of earth moved, which is enough to fill 222 swimming pools

> 3,848 tons of steel, which would weigh equal to 96,200 quarters, which would equal \$24,050

> 125 miles of cable, which would stretch between Columbia and Folly Beach

> 1,872 tons of cooling, which would cool an average of 12 grocery stores

> 205,384 bricks and 60,137 concrete blocks, which would stretch the entire length of Lake Murray (41 miles)

> 8,750 gallons of paint, which would paint approximately 115 average Columbia 2-story houses

> **4,781** square yards of carpet, which would carpet approximately the field at Williams-Brice Stadium

> **443** people working on building the arena at a given time, which would staff 44 fast food restaurants

> 1,158,000 man-hours to complete Colonial Life Arena, which would equal two working hours from each person living in the Columbia Metro area



CHRIS SILVA THROWS IN A SILVA SLAM FOR TWO OF HIS 27 POINTS THAT LED THE GAMECOCKS TO VICTORY VS. NO. 18 KENTUCKY, 76-68, ON JAN. 16, 2018. CAROLINA TRAILED BY AS MANY AS 14 POINTS IN THE SECOND HALF.

KEY ARENA DATES/ MEMORABLE MOMENTS

> April 2001 - Construction begins

> Nov. 24, 2002 - Carolina defeates ETSU, 71-66, in its first contest in the building

> Jan. 8, 2003 - The Gamecocks post a 55-49 win in the first SEC contest at the building over Ole Miss.

> March 15, 2006 - Carolina defeats Western Kentucky, 74-55, in the first round of the Postseason NIT. The Gamecocks would go on to win their second straight NIT Championship later that month.

> Jan. 21, 2009 - Zam Fredrick scores on a last second lay-in to propel the Gamecocks past Florida, 70-69, at the buzzer. Carolina would go on to capture the 2009 SEC Eastern Division Co-Championship.

> Jan. 26, 2010 - Led by heralded senior Devan Downey, Carolina posted its first win over a No. 1 ranked opponent (AP poll) in school history when it defeated top-ranked Kentucky, 68-62.

> Feb. 7, 2017 - The Gamecocks would battle Alabama into a four-overtime contest, with the Crimson Tide eventually closing the 90-86 win. Senior guard Sindarius Thornwell scored 44 points and pulled down 21 rebounds in the game. Carolina would go on to its first Final Four in program history later that season.

> Nov. 15, 2019 - Carolina captures its 200th victory at Colonial Life Arena with a 90-63 win over Cleveland State.





DEVAN DOWNEY VS. KENTUCKY, JAN. 26, 2010 - HE SCORED 30 POINTS AS CAROLINA BEAT THE TOP-RANKED WILDCATS, 68-62.



SINDARIUS THORNWELL HIGH FIVES FANS AFTER SOUTH CAROLINA'S 61-46 WIN VS. NO. 25/24 MICHIGAN ON NOV. 23, 2016.

2022-23 GAMECOCK SUPERLATIVES

GAMECOCKS' RECORD WHEN ...

	<i></i>
At home On the road	<u>6-0</u> 1-3
At neutral sites	0-4
In overtime	0-0
vs. Top 25 team	0-0
vs. Top 10 team	0-0
vs. Top 3 team	0-0
Leading at half	5-1
Trailing at half	2-6
Tied at half	0-0
Shooting 50% or better Shooting between 39-49.9%	0-0
Shooting less than 39%	2-3
Opp. shooting 50% or better	1-4
Opp. shooting between 39-49.9%	4-3
Opp. shooting less than 39%	2-0
Shooting better than opp.	4-0
Shooting worse then/equal to opp.	3-7
Starters out-score opp. starter	6-2
Opp. starters score/equal more	1-5
Bench out-scores opp. bench	3-1
Opp. bench scores/equals more	4-6
Having more FTs than opp. Having equal/less FTs than opp.	<u>5-2</u> 2-5
Have more TOs than opp.	5-6
Having equal/less TOs than opp.	2-1
Having more rebounds than opp.	6-2
Having equal/less rebounds than opp.	1-5
Making 6 or more 3FGs	6-7
Having 15 or more assists	1-1
Score more points in paint than opp.	3-2
Scoring equal/less points in paint than opp.	4-5
Scoring more points off TOs than opp.	4-2
Scoring equal/less points off TOs than opp.	3-5
Scoring more 2nd-chance points than opp.	5-4
Scoring equal/less 2nd-chance points than opp.	2-3
Scoring equal/less 2nd-chance points than opp. Scoring more fast break points than opp.	2-3 3-2
Scoring equal/less 2nd-chance points than opp. Scoring more fast break points than opp. Scoring equal/less fast break points than opp.	2-3
Scoring equal/less 2nd-chance points than opp. Scoring more fast break points than opp. Scoring equal/less fast break points than opp. Wearing White uniforms	2-3 3-2 4-5
Scoring equal/less 2nd-chance points than opp. Scoring more fast break points than opp. Scoring equal/less fast break points than opp.	2-3 3-2 4-5 6-3
Scoring equal/less 2nd-chance points than opp. Scoring more fast break points than opp. Scoring equal/less fast break points than opp. Wearing White uniforms Wearing Black uniforms Wearing Black uniforms Wearing Throwback White uniforms	2-3 3-2 4-5 6-3 1-2
Scoring equal/less 2nd-chance points than opp. Scoring more fast break points than opp. Scoring equal/less fast break points than opp. Wearing White uniforms Wearing Black uniforms Wearing Black uniforms Wearing Throwback White uniforms Wearing Throwback Garnet uniforms	2-3 3-2 4-5 6-3 1-2 0-2 1-2 0-0
Scoring equal/less 2nd-chance points than opp. Scoring more fast break points than opp. Scoring equal/less fast break points than opp. Wearing White uniforms Wearing Black uniforms Wearing Throwback White uniforms Wearing Throwback Garnet uniforms Playing on live TV/live broadcast	2-3 3-2 4-5 6-3 1-2 0-2 1-2 0-0 7-7
Scoring equal/less 2nd-chance points than opp. Scoring more fast break points than opp. Scoring equal/less fast break points than opp. Wearing White uniforms Wearing Garnet uniforms Wearing Throwback White uniforms Wearing Throwback Garnet uniforms Playing on live TV/live broadcast Playing in November	2-3 3-2 4-5 6-3 1-2 0-2 1-2 0-0 7-7 3-4
Scoring equal/less 2nd-chance points than opp. Scoring more fast break points than opp. Scoring equal/less fast break points than opp. Wearing White uniforms Wearing Garnet uniforms Wearing Black uniforms Wearing Throwback White uniforms Wearing Throwback Garnet uniforms Playing on live TV/live broadcast Playing in November Playing in December	2-3 3-2 4-5 6-3 1-2 0-2 1-2 0-0 7-7 3-4 4-2
Scoring equal/less 2nd-chance points than opp. Scoring more fast break points than opp. Scoring equal/less fast break points than opp. Wearing White uniforms Wearing Garnet uniforms Wearing Black uniforms Wearing Throwback White uniforms Wearing Throwback Garnet uniforms Playing on live TV/live broadcast Playing in November Playing in December Playing in January	2-3 3-2 4-5 6-3 1-2 0-2 1-2 0-0 7-7 3-4 4-2 0-1
Scoring equal/less 2nd-chance points than opp. Scoring more fast break points than opp. Scoring equal/less fast break points than opp. Wearing White uniforms Wearing Black uniforms Wearing Black uniforms Wearing Throwback White uniforms Wearing Throwback Garnet uniforms Playing on live TV/live broadcast Playing in November Playing in November Playing in January Playing in February	2-3 3-2 4-5 6-3 1-2 0-2 1-2 0-0 7-7 3-4 4-2 0-1 0-0
Scoring equal/less 2nd-chance points than opp. Scoring more fast break points than opp. Scoring equal/less fast break points than opp. Wearing White uniforms Wearing Black uniforms Wearing Black uniforms Wearing Throwback White uniforms Wearing Throwback Garnet uniforms Playing on live TV/live broadcast Playing in November Playing in November Playing in January Playing in January Playing in February Playing in March	$\begin{array}{c} 2-3 \\ 3-2 \\ 4-5 \\ 6-3 \\ 1-2 \\ 0-2 \\ 1-2 \\ 0-0 \\ 7-7 \\ 3-4 \\ 4-2 \\ 0-1 \\ 0-0 \\ 0-0 \\ 0-0 \end{array}$
Scoring equal/less 2nd-chance points than opp. Scoring more fast break points than opp. Scoring equal/less fast break points than opp. Wearing White uniforms Wearing Black uniforms Wearing Black uniforms Wearing Throwback White uniforms Wearing Throwback White uniforms Playing on live TV/live broadcast Playing in November Playing in December Playing in December Playing in February Playing in February Playing in March Playing a day-game	2-3 3-2 4-5 6-3 1-2 0-2 1-2 0-0 7-7 3-4 4-2 0-1 0-0
Scoring equal/less 2nd-chance points than opp. Scoring more fast break points than opp. Scoring equal/less fast break points than opp. Wearing White uniforms Wearing Black uniforms Wearing Black uniforms Wearing Throwback White uniforms Wearing Throwback Garnet uniforms Playing on live TV/live broadcast Playing in November Playing in November Playing in January Playing in January Playing in February Playing in March	$\begin{array}{c} 2-3 \\ 3-2 \\ 4-5 \\ 6-3 \\ 1-2 \\ 0-2 \\ 1-2 \\ 0-0 \\ 7-7 \\ 3-4 \\ 4-2 \\ 0-1 \\ 0-0 \\ 0-0 \\ 0-0 \\ 2-2 \end{array}$
Scoring equal/less 2nd-chance points than opp. Scoring more fast break points than opp. Scoring equal/less fast break points than opp. Wearing White uniforms Wearing Garnet uniforms Wearing Black uniforms Wearing Throwback White uniforms Wearing Throwback Garnet uniforms Playing on live TV/live broadcast Playing in November Playing in December Playing in January Playing in February Playing in February Playing in March Playing a day-game Playing a night-game	$\begin{array}{c} 2-3 \\ 3-2 \\ 4-5 \\ 6-3 \\ 1-2 \\ 0-2 \\ 1-2 \\ 0-0 \\ 7-7 \\ 3-4 \\ 4-2 \\ 0-1 \\ 0-0 \\ 0-0 \\ 0-0 \\ 2-2 \\ 5-5 \end{array}$
Scoring equal/less 2nd-chance points than opp. Scoring more fast break points than opp. Scoring equal/less fast break points than opp. Wearing Garnet uniforms Wearing Black uniforms Wearing Black uniforms Wearing Throwback White uniforms Wearing Throwback Garnet uniforms Playing on live TV/live broadcast Playing in November Playing in November Playing in December Playing in January Playing in February Playing in March Playing a night-game Playing on a Monday Playing on a Monday	$\begin{array}{c} 2-3 \\ 3-2 \\ 4-5 \\ 6-3 \\ 1-2 \\ 0-2 \\ 1-2 \\ 0-0 \\ 7-7 \\ 3-4 \\ 4-2 \\ 0-1 \\ 0-0 \\ 0-0 \\ 0-0 \\ 2-2 \\ 5-5 \\ 1-0 \end{array}$
Scoring equal/less 2nd-chance points than opp. Scoring more fast break points than opp. Scoring equal/less fast break points than opp. Wearing White uniforms Wearing Black uniforms Wearing Black uniforms Wearing Throwback White uniforms Playing on live TV/live broadcast Playing on live TV/live broadcast Playing in November Playing in November Playing in December Playing in January Playing in February Playing in February Playing a day-game Playing a night-game Playing on a Monday Playing on a Tuesday Playing on a Wednesday	$\begin{array}{c} 2-3 \\ 3-2 \\ 4-5 \\ 6-3 \\ 1-2 \\ 0-2 \\ 1-2 \\ 0-0 \\ 7-7 \\ 3-4 \\ 4-2 \\ 0-1 \\ 0-0 \\ 0-0 \\ 2-2 \\ 5-5 \\ 1-0 \\ 0-0 \\ 1-1 \\ 0-2 \end{array}$
Scoring equal/less 2nd-chance points than opp. Scoring more fast break points than opp. Scoring equal/less fast break points than opp. Wearing White uniforms Wearing Garnet uniforms Wearing Black uniforms Wearing Throwback White uniforms Wearing Throwback Garnet uniforms Playing on live TV/live broadcast Playing in November Playing in November Playing in December Playing in February Playing in February Playing a day-game Playing a night-game Playing on Sunday Playing on a Monday Playing on a Wednesday Playing on a Wednesday Playing on a Thursday	$\begin{array}{c} 2-3 \\ 3-2 \\ 4-5 \\ 6-3 \\ 1-2 \\ 0-2 \\ 1-2 \\ 0-0 \\ 7-7 \\ 3-4 \\ 4-2 \\ 0-1 \\ 0-0 \\ 0-0 \\ 2-2 \\ 5-5 \\ 1-0 \\ 0-0 \\ 1-1 \\ 0-2 \\ 1-1 \end{array}$
Scoring equal/less 2nd-chance points than opp. Scoring more fast break points than opp. Scoring equal/less fast break points than opp. Wearing White uniforms Wearing Garnet uniforms Wearing Black uniforms Wearing Throwback White uniforms Playing on live TV/live broadcast Playing in November Playing in January Playing in Jecember Playing in Jecember Playing in Geruary Playing in Geruary Playing a day-game Playing a night-game Playing on Sunday Playing on a Tuesday Playing on a Thursday Playing on a Friday	$\begin{array}{c} 2-3 \\ 3-2 \\ 4-5 \\ 6-3 \\ 1-2 \\ 0-2 \\ 1-2 \\ 0-0 \\ 7-7 \\ 3-4 \\ 4-2 \\ 0-1 \\ 0-0 \\ 0-0 \\ 0-0 \\ 2-2 \\ 5-5 \\ 1-0 \\ 0-0 \\ 1-1 \\ 0-2 \\ 1-1 \\ 3-1 \end{array}$
Scoring equal/less 2nd-chance points than opp. Scoring more fast break points than opp. Scoring equal/less fast break points than opp. Wearing White uniforms Wearing Garnet uniforms Wearing Black uniforms Wearing Throwback White uniforms Playing on live TV/live broadcast Playing on live TV/live broadcast Playing in November Playing in December Playing in January Playing in Gecember Playing in March Playing a day-game Playing an ight-game Playing on Sunday Playing on a Monday Playing on a Monday Playing on a Wednesday Playing on a Thursday Playing on a Thursday Playing on a Saturday	$\begin{array}{c} 2-3 \\ 3-2 \\ 4-5 \\ 6-3 \\ 1-2 \\ 0-2 \\ 1-2 \\ 0-0 \\ 7-7 \\ 3-4 \\ 4-2 \\ 0-1 \\ 0-0 \\ 0-0 \\ 0-0 \\ 2-2 \\ 5-5 \\ 1-0 \\ 0-0 \\ 1-1 \\ 0-2 \\ 1-1 \\ 3-1 \\ 1-1 \end{array}$
Scoring equal/less 2nd-chance points than opp. Scoring more fast break points than opp. Scoring equal/less fast break points than opp. Wearing White uniforms Wearing Garnet uniforms Wearing Black uniforms Wearing Throwback White uniforms Wearing Throwback Garnet uniforms Playing on live TV/live broadcast Playing on live TV/live broadcast Playing in November Playing in November Playing in January Playing in January Playing in Jecember Playing in Gecember Playing a night-game Playing an aday-game Playing on Sunday Playing on a Monday Playing on a Tuesday Playing on a Tuesday Playing on a Thursday Playing on a Saturday Playing on a Saturday Playing on a Sunday	$\begin{array}{c} 2-3 \\ 3-2 \\ 4-5 \\ 6-3 \\ 1-2 \\ 0-2 \\ 1-2 \\ 0-0 \\ 7-7 \\ 3-4 \\ 4-2 \\ 0-1 \\ 0-0 \\ 0-0 \\ 2-2 \\ 5-5 \\ 1-0 \\ 0-0 \\ 1-1 \\ 0-2 \\ 1-1 \\ 3-1 \\ 1-1 \\ 0-1 \\ 0-1 \\ \end{array}$
Scoring equal/less 2nd-chance points than opp. Scoring more fast break points than opp. Scoring equal/less fast break points than opp. Wearing White uniforms Wearing Garnet uniforms Wearing Black uniforms Wearing Throwback White uniforms Wearing Throwback Garnet uniforms Playing on live TV/live broadcast Playing in November Playing in November Playing in December Playing in Geneber Playing in February Playing in February Playing a night-game Playing on a Inday Playing on a Monday Playing on a Monday Playing on a Tuesday Playing on a Tuesday Playing on a Friday Playing on a Saturday Playing on a Sunday Scoring margin is 5 points or less	$\begin{array}{c} 2-3 \\ 3-2 \\ 4-5 \\ 6-3 \\ 1-2 \\ 0-2 \\ 1-2 \\ 0-0 \\ 7-7 \\ 3-4 \\ 4-2 \\ 0-1 \\ 0-0 \\ 0-0 \\ 0-0 \\ 2-2 \\ 5-5 \\ 1-0 \\ 0-0 \\ 1-1 \\ 0-2 \\ 1-1 \\ 3-1 \\ 1-1 \\ 0-1 \\ 3-1 \\ 1-1 \\ 0-1 \\ 3-1 \end{array}$
Scoring equal/less 2nd-chance points than opp. Scoring more fast break points than opp. Scoring equal/less fast break points than opp. Wearing White uniforms Wearing Garnet uniforms Wearing Black uniforms Wearing Throwback White uniforms Playing on live TV/live broadcast Playing on live TV/live broadcast Playing in November Playing in December Playing in January Playing in February Playing in February Playing a day-game Playing on Sunday Playing on a Sunday Playing on a Thursday Playing on a Friday Playing on a Sunday Scoring margin is 5 points or less Margin is between 6-10	$\begin{array}{c} 2-3 \\ 3-2 \\ 4-5 \\ 6-3 \\ 1-2 \\ 0-2 \\ 1-2 \\ 0-0 \\ 7-7 \\ 3-4 \\ 4-2 \\ 0-1 \\ 0-0 \\ 0-0 \\ 2-2 \\ 5-5 \\ 1-0 \\ 0-0 \\ 1-1 \\ 0-2 \\ 1-1 \\ 3-1 \\ 1-1 \\ 0-1 \\ 0-1 \\ \end{array}$
Scoring equal/less 2nd-chance points than opp. Scoring more fast break points than opp. Scoring equal/less fast break points than opp. Wearing White uniforms Wearing Garnet uniforms Wearing Black uniforms Wearing Throwback White uniforms Playing on live TV/live broadcast Playing in November Playing in January Playing in January Playing in Jecember Playing in Jenuary Playing a day-game Playing a day-game Playing on Sunday Playing on a Monday Playing on a Thursday Playing on a Thursday Playing on a Friday Playing on a Friday Playing on a Sunday Scoring margin is 5 points or less Margin is between 11-20	$\begin{array}{c} 2-3\\ 3-2\\ 4-5\\ 6-3\\ 1-2\\ 0-2\\ 1-2\\ 0-2\\ 1-2\\ 0-0\\ 0-2\\ 1-2\\ 0-0\\ 0-0\\ 0-0\\ 0-0\\ 2-2\\ 5-5\\ 1-0\\ 0-0\\ 0-0\\ 1-1\\ 0-2\\ 1-1\\ 3-1\\ 1-1\\ 0-1\\ 3-1\\ 2-2\\ \end{array}$
Scoring equal/less 2nd-chance points than opp. Scoring more fast break points than opp. Scoring equal/less fast break points than opp. Wearing White uniforms Wearing Garnet uniforms Wearing Black uniforms Wearing Throwback White uniforms Playing on live TV/live broadcast Playing on live TV/live broadcast Playing in November Playing in December Playing in January Playing in February Playing in February Playing a day-game Playing on Sunday Playing on a Sunday Playing on a Thursday Playing on a Friday Playing on a Sunday Scoring margin is 5 points or less Margin is between 6-10	$\begin{array}{c} 2-3 \\ 3-2 \\ 4-5 \\ 6-3 \\ 1-2 \\ 0-2 \\ 1-2 \\ 0-0 \\ 7-7 \\ 3-4 \\ 4-2 \\ 0-1 \\ 0-0 \\ 0-0 \\ 0-0 \\ 2-2 \\ 5-5 \\ 1-0 \\ 0-0 \\ 1-1 \\ 0-2 \\ 1-1 \\ 3-1 \\ 1-1 \\ 0-1 \\ 3-1 \\ 1-1 \\ 0-1 \\ 3-1 \\ 2-2 \\ 2-2 \\ 2-2 \end{array}$
Scoring equal/less 2nd-chance points than opp. Scoring more fast break points than opp. Scoring equal/less fast break points than opp. Wearing White uniforms Wearing Garnet uniforms Wearing Black uniforms Wearing Throwback White uniforms Playing on live TV/live broadcast Playing on live TV/live broadcast Playing in November Playing in November Playing in January Playing in Jecember Playing in Gecember Playing a day-game Playing a night-game Playing on Sunday Playing on a Monday Playing on a Monday Playing on a Thuesday Playing on a Thuesday Playing on a Friday Playing on a Saturday Playing on a Sunday Scoring margin is 5 points or less Margin is between 6-10 Margin is more than 20	$\begin{array}{c} 2-3 \\ 3-2 \\ 4-5 \\ 6-3 \\ 1-2 \\ 0-2 \\ 1-2 \\ 0-0 \\ 7-7 \\ 3-4 \\ 4-2 \\ 0-1 \\ 0-0 \\ 0-0 \\ 0-0 \\ 0-0 \\ 0-0 \\ 0-0 \\ 0-0 \\ 1-1 \\ 0-2 \\ 1-1 \\ 0-1 \\ 3-1 \\ 1-1 \\ 0-1 \\ 3-1 \\ 2-2 \\ 2-2 \\ 0-2 \\ 0-2 \\ 0-2 \end{array}$
Scoring equal/less 2nd-chance points than opp. Scoring more fast break points than opp. Wearing Garnet uniforms Wearing Garnet uniforms Wearing Black uniforms Wearing Throwback White uniforms Wearing Throwback Garnet uniforms Playing on live TV/live broadcast Playing in November Playing in December Playing in December Playing in February Playing a day-game Playing a night-game Playing on Sunday Playing on a Monday Playing on a Wednesday Playing on a Thursday Playing on a Friday Playing on a Friday Playing on a Sunday Scoring margin is 5 points or less Margin is between 11-20 Margin is more than 20 Scoring 59 points or less Scoring 60-69 points Scoring 70-79 points	$\begin{array}{c} 2-3 \\ 3-2 \\ 4-5 \\ 6-3 \\ 1-2 \\ 0-2 \\ 1-2 \\ 0-0 \\ 7-7 \\ 3-4 \\ 4-2 \\ 0-1 \\ 0-0 \\ 0-0 \\ 2-2 \\ 5-5 \\ 1-0 \\ 0-0 \\ 2-2 \\ 5-5 \\ 1-0 \\ 0-0 \\ 1-1 \\ 0-2 \\ 1-1 \\ 3-1 \\ 1-1 \\ 0-1 \\ 3-1 \\ 1-1 \\ 0-1 \\ 3-1 \\ 2-2 \\ 2-2 \\ 0-2 \\ 0-3 \\ 4-2 \\ 2-1 \end{array}$
Scoring equal/less 2nd-chance points than opp. Scoring more fast break points than opp. Scoring equal/less fast break points than opp. Wearing White uniforms Wearing Garnet uniforms Wearing Black uniforms Wearing Throwback White uniforms Wearing Throwback Garnet uniforms Playing on live TV/live broadcast Playing in November Playing in January Playing in January Playing in Jecember Playing in Jenuary Playing a day-game Playing a day-game Playing on Sunday Playing on a Monday Playing on a Thursday Playing on a Thursday Playing on a Friday Playing on a Friday Playing on a Sunday Scoring margin is 5 points or less Margin is between 6-10 Margin is between 11-20 Margin is more than 20 Scoring 50-points Scoring 70-79 points Scoring 80-89 points	$\begin{array}{c} 2-3 \\ 3-2 \\ 4-5 \\ 6-3 \\ 1-2 \\ 0-2 \\ 1-2 \\ 0-0 \\ 7-7 \\ 3-4 \\ 4-2 \\ 0-1 \\ 0-0 \\ 0-0 \\ 0-0 \\ 2-2 \\ 5-5 \\ 1-0 \\ 0-0 \\ 1-1 \\ 0-2 \\ 1-1 \\ 3-1 \\ 1-1 \\ 0-1 \\ 3-1 \\ 1-1 \\ 0-1 \\ 3-1 \\ 1-1 \\ 0-1 \\ 3-1 \\ 1-2 \\ 2-2 \\ 0-2 \\ 0-3 \\ 4-2 \\ 2-1 \\ 1-0 \end{array}$
Scoring equal/less 2nd-chance points than opp. Scoring more fast break points than opp. Scoring equal/less fast break points than opp. Wearing White uniforms Wearing Garnet uniforms Wearing Black uniforms Wearing Throwback White uniforms Playing on live TV/live broadcast Playing in November Playing in November Playing in January Playing in Jecember Playing in Gecember Playing a day-game Playing a day-game Playing on Sunday Playing on a Tuesday Playing on a Tuesday Playing on a Tuesday Playing on a Saturday Playing on a Saturday Playing on a Sturday Playing on a Sturday Playing in 5 points or less Margin is between 6-10 Margin is more than 20 Scoring 59 points or less Scoring 70-79 points Scoring 80-89 points	$\begin{array}{c} 2-3 \\ 3-2 \\ 4-5 \\ 6-3 \\ 1-2 \\ 0-2 \\ 1-2 \\ 0-0 \\ 7-7 \\ 3-4 \\ 4-2 \\ 0-1 \\ 0-0 \\ 0-0 \\ 0-0 \\ 0-0 \\ 2-2 \\ 5-5 \\ 1-0 \\ 0-0 \\ 1-1 \\ 0-2 \\ 1-1 \\ 3-1 \\ 1-1 \\ 0-1 \\ 3-1 \\ 1-1 \\ 0-1 \\ 3-1 \\ 2-2 \\ 2-2 \\ 0-2 \\ 0-3 \\ 4-2 \\ 2-1 \\ 1-0 \\ 0-0 \\$
Scoring equal/less 2nd-chance points than opp. Scoring more fast break points than opp. Scoring equal/less fast break points than opp. Wearing White uniforms Wearing Garnet uniforms Wearing Black uniforms Wearing Throwback White uniforms Wearing Throwback Garnet uniforms Playing on live TV/live broadcast Playing in November Playing in January Playing in January Playing in Jecember Playing in Jenuary Playing a day-game Playing a day-game Playing on Sunday Playing on a Monday Playing on a Thursday Playing on a Thursday Playing on a Friday Playing on a Friday Playing on a Sunday Scoring margin is 5 points or less Margin is between 6-10 Margin is between 11-20 Margin is more than 20 Scoring 50-points Scoring 70-79 points Scoring 80-89 points	$\begin{array}{c} 2-3 \\ 3-2 \\ 4-5 \\ 6-3 \\ 1-2 \\ 0-2 \\ 1-2 \\ 0-0 \\ 7-7 \\ 3-4 \\ 4-2 \\ 0-1 \\ 0-0 \\ 0-0 \\ 0-0 \\ 2-2 \\ 5-5 \\ 1-0 \\ 0-0 \\ 1-1 \\ 0-2 \\ 1-1 \\ 3-1 \\ 1-1 \\ 0-1 \\ 3-1 \\ 1-1 \\ 0-1 \\ 3-1 \\ 1-1 \\ 0-1 \\ 3-1 \\ 1-2 \\ 2-2 \\ 0-2 \\ 0-3 \\ 4-2 \\ 2-1 \\ 1-0 \end{array}$

Scoring Leaders '22-23 Career Chico Carter Gregory "GG" Jackson II 4 16 7 2* 7 Hayden Brown 2 Meechie Johnson 1 1^{*} Rebounding Leaders Gregory "GG" Jackson II '22-23 Career 9 9 7* Josh Gray 4 Hayden Brown 2* 2 Benjamin Bosmans-Verdonk 1* 1 Ja'Von Benson 1 22-23 Assists Leaders Career Jacobi Wright 13 7* 5 Meechie Johnson 7 , 6* Chico Carter 4 Benjamin Bosmans-Verdonk 2* 2 Ja'Von Benson 1 **Blocks** Leaders '22-23 Career Josh Gray Gregory "GG" Jackson II Tre-Vaughn Minott 11* 5 5 4 Hayden Brown 4* 4 2* Benjamin Bosmans-Verdonk 2 Zachary Davis 1 1 Ja'Von Benson 1 Jacobi Wright 1 '22-23 Steals Leaders Career 9* 7 Chico Carter 4 7 Gregory "GG" Jackson II Hayden Brown 5* 5 Meechie Johnson 4 4* Zachary Davis 3 3 Josh Gray 2* Benjamin Bosmans-Verdonk 2 2* Jacobi Wright 2 1 Ford Cooper Jr. 1 1 Tre-Vaughn Minott 1 Ja'Von Benson 1 Double-Figure Scoring '22-23 Career Hayden Brown 9 7 74 35 Chico Carter Gregory "GG" Jackson II Meechie Johnson 14 14 9 7 Jacobi Wright 3 5 22-23 Career 20+ points Hayden Brown 1 24 Chico Carter Gregory "GG" Jackson II Meechie Johnson 10 2 5 5 1 1 **30+ points** Hayden Brown '22-23 Career 4 **Double-Figure Rebounding** '22-23 Career Hayden Brown 29 Gregory "GG" Jackson II 2 2 Josh Gray 1 2 5+ assists '22-23 Career Hayden Brown 8 Chico Carter Jr. 4 Meechie Johnson 3 3 Jacobi Wright 1 3+ steals '22-23 Career Hayden Brown 9 Chico Carer 4 Meechie Johnson Gregory "GG" Jackson II 1 2 1 1 2+ blocks '22-23 Career Josh Gray 3 6 5 Hayden Brown 1 Gregory "GG" Jackson II Tre-Vaughn Minott 5 5 1 Ja'Von Benson 1

Miscellaneo	us
Largest Half	time Lead
SC	10 - vs. Eastern Michigan, Dec. 30, 2022
Орр	21 - Colorado State, Nov. 17, 2022
Smallest Hal	ftime Lead
SC	2 - vs. WKU, Dec. 22, 2022
Орр	2 - at Vanderbilt, Jan. 3, 2023
Fewest Point	s In First Half
SC	18 - vs. ECU, Dec. 17, 2022
Орр	25 - Davidson, Nov. 18, 2022
Most Points	In First Half
SC	40 - vs. Eastern Michigan, Dec. 30, 2022
Орр	42 - UAB, Dec. 14, 2022
Fewest Point	s In Second Half
SC	25 - vs. Clemson, Nov. 11, 2022
Орр	22 - USC Upstate, Nov. 25, 2022
Most Points	In Second Half
SC	44 - vs. SC State, Nov. 8, 2022
Орр	45 - Colorado State, Nov. 17, 2022
Most Points	in Overtime
SC	12 - at Vanderbilt, Jan. 3, 2023
Орр	17 - at Vanderbilt, Jan. 3, 2023
Largest Marg	gin of Victory
SC	15 - vs. USC Upstate, Nov. 25, 2022
Орр	32 - Colorado State, Nov. 17, 2022
Smallest Ma	rgin of Victory
SC	2 - vs. Clemson, Nov. 11, 2022
Орр	5 - at Vanderbilt, Jan. 3, 2023

Missellanoous

Double-Doubles	'22-23	Career
Hayden Brown		28
Gregory "GG" Jackson II	2	2
Dunks	'22-23	Career
Tre-Vaughn Minott		11
Gregory "GG" Jackson II	11	11
Josh Gray	4	8*
Hayden Brown	6	6*
JaVon Benson		2
Zachary Davis	2	2
Daniel Hankins-Sanford	2	2
Benjamin-Bosmans Verdonk	1	1*

tied for team lead also included * indicates at Carolina

MISCELLANEOUS

Current streak	L1
Home court streak	W6
Away streak	L2
Neutral court streak	L4

2022-23 GAME-BY-GAME

	Date	Result	FG-A	Pct	3FG-A	Pct	FT-A	Pct	O-D-Total	PF	Pts	A	то	Blk	Stl	Min	Half
SC State			28-64	.438	11-26	.423	10-16	.625	10-23-33	24	77	17	10	6	5	200	33
South Carolina	Nov. 8, 2022	W, 80-77	26-59	.441	7-20	.350	21-32	.656	14-26-40	17	80	12	11	5	3	200	36
Clemson			23-61	.377	7-18	.389	5-9	.556	9-23-32	17	58	13	13	4	9	200	26
South Carolina	Nov. 11, 2022	W, 60-58	22-64	.344	10-26	.385	6-13	.462	19-31-50	15	60	12	19	4	6	200	35
Colorado State e	dy.		35-60	.583	6-20	.300	9-15	.600	5-35-40	16	85	18	8	2	7	200	40
South Carolina	Nov. 17, 2022	L, 53-85	19-61	.311	8-26	.308	7-9	.778	9-25-34	19	53	11	16	2	3	200	19
Davidson &			26-58	.448	9-25	.360	8-9	.889	8-24-32	14	69	17	13	1	7	200	25
South Carolina	Nov. 18, 2022	L, 60-69	22-56	.393	6-18	.333	10-15	.667	12-24-36	18	60	7	16	7	8	200	29
Furman &			30-59	.508	12-27	.444	7-9	.778	10-24-34	15	79	22	12	3	9	200	38
South Carolina	Nov. 20, 2022	L, 60-79	22-49	.449	7-22	.318	9-16	.563	5-19-24	10	60	13	17	3	3	200	31
USC Upstate			24-52	.462	2-12	.167	3-9	.333	10-18-28	13	53	8	13	2	3	200	31
South Carolina	Nov. 25, 2022	W, 68-53	28-59	.475	4-18	.222	8-11	.727	13-21-34	15	68	10	8	4	5	200	28
George Washing	ton		30-59	.508	12-27	.444	7-10	.700	11-29-40	11	79	21	12	3	6	200	40
South Carolina	Nov. 30, 2022	L, 55-79	21-65	.323	8-25	.320	5-9	.556	15-20-35	11	55	13	11	4	5	200	20
Georgetown			28-65	.431	3-18	.167	12-19	.632	15-21-36	14	71	10	9	2	13	205	37
South Carolina	Dec. 3, 2022 V	W, 74-71 (OT)	28-62	.452	10-31	.323	8-13	.615	15-24-39	19	74	18	16	0	3	205	26
Presbyterian			24-46	.522	5-13	.385	4-7	.571	5-20-25	13	57	11	11	2	3	200	33
South Carolina	Dec. 11, 2022	W, 68-57	27-55	.491	8-22	.364	6-10	.600	9-16-25	9	68	10	6	2	5	200	37
UAB			30-67	.448	8-20	.400	16-17	.941	17-24-41	13	84	16	12	4	6	200	42
South Carolina	Dec. 14, 2022	L, 70-84	26-61	.426	10-25	.400	8-13	.615	12-20-32	17	70	15	14	4	4	200	28
East Carolina ^			22-44	.500	9-22	.409	11-20	.550	5-23-28	16	64	14	11	1	9	200	37
South Carolina	Dec. 17, 2022	L, 56-64	21-55	.382	6-24	.250	8-13	.615	15-20-35	15	56	6	12	1	5	200	18
Western Kentucl	cy		20-55	.364	3-22	.136	15-25	.600	5-26-31	18	58	4	8	6	5	200	32
South Carolina	Dec. 22, 2022	W, 65-58	22-64	.344	9-28	.321	12-25	.480	17-34-51	22	65	10	10	2	2	200	34
Eastern Michiga	n		25-63	.397	10-28	.357	4-9	.444	10-20-30	15	64	9	8	3	6	200	30
South Carolina	Dec. 30, 2022	W, 74-64	28-63	.444	8-26	.308	10-17	.588	18-28-46	10	74	12	9	3	5	200	40
Vanderbilt			27-60	.450	7-19	.368	23-35	.657	14-30-44	15	84	13	13	7	3	200	34
South Carolina	Jan. 3, 2023 L	., 79-84 (OT)	30-72	.417	9-29	.310	10-15	.667	14-24-38	25	79	11	11	1	4	200	32



2022-23 SOUTH CAROLINA BASKETBALL

OVERALL: 7-7 // SEC: 0-1 // HOME: 6-0 // AWAY: 1-3 // NEUTRAL: 0-4

DATE	OPP.	W/L	SCORE	RECORD (SEC)	POINTS	REBOUNDS	ASSISTS	BLOCKS	STEALS	ATTENDANCE
11/8/22	SC State	W	80- 77	1-0	H. Brown (21)	GG Jackson II (10)	J. Wright (4)	J. Gray (2)	Three tied (1)	12,012
11/11/22	2 Clemson	W	60-58	2-0	C. Carter Jr. (16)	J. Gray (10)	Carter Jr. (3)	J. Gray (3) C. C.	arter Jr. // GG Jackson	II (2) 13,380
11/17/22	&Colorado State	L	53-85	2-1	GG Jackson II (20)	GG Jackson II (7)	M. Johnson (4)	H. Brown // J. Gray (2)	M. Johnson (2)	5,017
11/18/22	&Davidson	L	60-69	2-2	C. Carter Jr. (26)	GG Jackson II (9)	Three tied (2)	H. Brown (3)	GG Jackson II (3)	3,459
11/20/22	&Furman	L	60-79	2-3	GG Jackson II (19)	GG Jackson II (6)	M. Johnson (5)	Three tied (1)	Three tied (1)	1,621
11/25/22	2 USC Upstate	W	68-53	3-3	GG Jackson II (22)	H. Brown (9)	Bosmans-Verdonk (4) GG Jackson II (2)Bos	mans-Verdonk // Brow	vn (2) 9,347
11/30/22	at George Washingtor	n L	55-79	3-4	C. Carter Jr. (13)GG J	ackson II // Bosmans-Verdo	nk (6)J. Wright (4)	GG Jackson II (3)	Five tied (1)	2,216
12/3/22	at Georgetown	W	74-71 (OT) 4-4	GG Jackson II (22)H.	Brown // GG Jackson II	(8) M. Johnson (8)	-	Three tied (1)	5,391
12/11/22	vs. Presbyterian	W	68-57	5-4	GG Jackson II (18)	J. Gray (7)	M. Johnson (4) J.	Gray // Bosmans-Verdonk (1) Carter Jr. (2)	9,276
12/14/22	at UAB	L	70-84	5-5	GG Jackson II (20)	J. Gray (7)	M. Johnson (7)	J. Gray // GG Jackson II (2)	M. Johnson (3)	5,126
12/17/22	^ECU	L	56-64	5-6	H. Brown (15)	J. Gray (7)	M. Johnson (3)	J. Gray (1)	GG Jackson II (2)	4,117
12/22/22	2 vs. Western Kentu	ckyW	65-58	6-6	M. Johnson (25)	GG Jackson II (16)]	. Wright // C. Carter	(3)GG Jackson II (2) H	I. Brown // Z. Davis (I) 9,163
12/30/22	2 vs. Eastern Michig	an W	74-64	7-6	GG Jackson II (24)	GG Jackson II (9)N	1. Johnson // J. Wrigl	nt (3) Three tied (1)	Carter Jr. (2)	9,023
1/3/23 at	Vanderbilt	L	79-84 (OT) 7-7 (0-1)	C. Carter Jr. (24)	GG Jackson II (7)	C. Carter Jr. (4)	H. Brown (1)	GG Jackson II (2)	6,344

& - Charleston Classic (Charleston, S.C.) | ^ - Greenville Winter Inv. (Greenville, S.C.) | * - indicates SEC conteset | home games in bold



GAME 1 Columbia, S.C. Colonial Life Arena Nov. 8, 2022 Brown, Jackson II Power Gamecocks to First Win of Paris Era

COLUMBIA, S.C. (AP) — Hayden Brown scored 21 points, freshman Gregory Jackson II had 18 points and 10 rebounds in his debut and South Carolina beat South Carolina State 80-77 on Tuesday night for the first victory for coach Lamont Paris.

S.C. State's Davion Everett tipped in a miss with 4.5 seconds left to pull within 79-77, and the Bulldogs fouled Jacobi Wright, who made 1 of 2 free throws. South Carolina elected to foul Rakeim Gary in the backcourt and it paid off as he missed the first free throw and the second was waived off after a lane violation.

Wright added 14 points and Meechie Johnson, a transfer from Ohio State, scored nine points for South Carolina. Jackson, who was rated the country's sixth-best college prospect by ESPN.com, was 7 of 15 from the field.

Lesown Hallums led South Carolina State with 20 points. Rahsaan Edwards added 13 points, Gary had 12 and Everett scored 11.

Paris, who spent the past five seasons coaching Chattanooga, leads a relatively new roster as eight players, including all five starters, departed.

South Carolina faces state rival Clemson on Nov. 11, then plays in the Charleston Classic, an in-state, eightteam tournament that also features ACC Tournament champion Virginia Tech and Penn State of the Big Ten.



GAME 2 Columbia, S.C. Colonial Life Arena Nov. 11, 2022 Carter Jr.'s Late Bucket Lifts South

Carolina over Clemson

COLUMBIA, S.C. (AP) — Chico Carter Jr. had 16 points, including a turn-around basket with 0.9 seconds left to lift South Carolina to a 60-58 win over rival Clemson on Friday night.

The Tigers (1-1) were down nine points at the half and trailed 58-51 with less than three minutes to play. But they tied the game on Brevin Galloway's two foul shots with 7.8 to play. That's when Carter dribbled the ball down the left side into a defender, then turned to loft a soft shot that sent the crowd into hysterics.

Clemson didn't get off a final shot in time.

Carter, among the few holdovers from last year's team for new coach Lamont Paris, had four of the Gamecocks (2-0) 10 3-pointers. Carter's last one followed a three from Hayden Brown to put South Carolina ahead 55-49 with 5:04 remaining.

The Tigers fell to the Gamecocks for the first time in three meetings — and on Paris' 48th birthday.

Paris became South Carolina's first first-year head coach to win the rivalry game since Dave Odom did it in 2001.

Freshman Gregory "GG" Jackson II had 12 points and eight rebounds while Josh Gray led the team with 10 rebounds and three of its four blocks.

Clemson, picked 11th in the Atlantic Coast Conference this season, was down 35-26 at the half and trailed throughout the second half. The Tigers got within two points twice, the last at 58-56 on PJ Hall's basket with 1:19 to play.



GAME 3

Charleston, S.C. TD Arena Nov. 17, 2022 Rams shot nearly 60 percent against the Gamecocks at TD Arena

CHARLESTON, S.C. (AP) — James Moors scored a career-high 24 points and grabbed nine rebounds, and Colorado State beat South Carolina 85-53 on Thursday in the Charleston Classic.

Colorado State (4-0) scored 54 points in the paint — one more than South Carolina's point total. The Gamecocks turned it over 16 times and made 19 field goals.

Colorado State made nine straight shots in the first half and led 40-19 at halftime as South Carolina went the final five minutes, 20 seconds without scoring. The Gamecocks had seven field goals and 10 turnovers in the half.

Meechie Johnson made South Carolina's fourth 3-pointer in the opening four minutes of the second half to cap a 9-0 run to get within 48-34. But the Rams stayed hot, making 11 of their first 18 field goals to build a 66-38 lead.

John Tonje added 14 points and Isaiah Rivera and Chico Carter Jr. each scored 12 for Colorado State. The Rams led by as many as 34 points.

G.G. Jackson II, a highly regarded freshman forward from Columbia, had 20 points and seven rebounds for South Carolina (2-1). He was the only player for the Gamecocks in double figures.

GAME 1

D -					Official I South	Ca	rolir	na S	t. at	So	uth	Ca									lime: 7:00 Juration:
								ionial -23 Me				ntia									
								arrit.						Off	icials:	Chuc	k Jone	s, Steven	Ande	rson, Mici	nael Swot
outh Carolina St	77	_	FG	3P	FT	In.		inds	Fo	da					Blo	alca		Ch		1g By P	and and
IO. Name		Min	M-A	M-A	M-A			TOT	PF		TP	AS	то	ST		BA	+/-			13-30	43.3%
34 Justin Wilson	F	15:16	1-2	0-0	0-2	0	2	2	4	3	2	0	0	0	1	0	8			3-10	30.0%
12 Dallas James	C	08:35	0-2	0-0	0-0	3	2	5	0	1	0	0	1	0	0	0	-13	FI		4-5	80%
1 Cameron Jone		11:45	1-3	0-0	0-0	0	0	0	1	0	2	1	2	0	0	1	-12	2 nd F0		15-34	44.1%
3 Lesown Hallur		31:57	6-12	2-3	6-7	1	2	3	2	5	20	3	1	1	2	0	5		РТ% Г%	8-16 6-11	50.0% 54.5%
10 Rahsaan Edw		34:45	5-11	3-7	0-0	1	6	7	2	1	13	4	1	1	0	1	5	GMF			43.8%
55 Davion Everet		22:56 17:07	5-8 1-4	1-2	0-0	1	1	2	2	1	11	2	1	2	0	1	-3 -5			11-26	42.3%
 Jordan Simps Rakeim Gary 	un	17:07 25:28	1-4	4-9	0-0	0	1	4	3	0	2	2	2	0	1	1	-5	FI	۳%	10-16	62.5%
24 Shaman Alsto	n	25.20	3-4	4-9	4-6	0	3	3	2	2	12	2	2	1	0	0	4	De	ead B	all Rebo	unds:6,
12 DaJuan Bates		03:58	1-3	0-2	0-0	0	0	0	0	0	2	0	0	0	1	0	-8				
5 Raquan Brow		12:42	1-2	1-1	0-0	1	2	3	4	1	3	0	0	0	1	0	3				
eam			· · · · ·			2	1	3	1		0		0				-				
otals			28-64	11-26	10-16	10	23	33	24	17	77	17	10	5	6	5	-3				
					T	ech	inica	l Fo	uls:	Coa	ach '	st,	:33	Ever	rett 2	nd	2:27				
outh Carolina - 80									-												
			FG	3P	FT		bou		Fo		TP	AS	то	ST	Blo	cks	+/-			1g By P	
IO. Name		Min	M-A	M-A	M-A		DR		PF		···				BS	BA	.,			11-32	34.4%
10 Hayden Brown		26:44	6-10	0-1	9-12	1	4	5	4	7	21	0	0	1	1	0	10			4-12	33.3%
23 Gregory "GG"		33:10	7-15	2-2	2-4	2	8	10	1	3	18	1	4	1	1	1	-1		F%	10-12 15-27	83.3%
1 Jacobi Wright	G	32:06	4-7	3-5	3-4	3	2	5	1	3	14	4	1	0	0	1	4	2 nd FC	3% 27%	3-8	55.6% 37.5%
2 Chico Carter,				0-4	1-3	0	0	0	2	4	5 9	3	0	1	0	2	0			11-20	37.5%
5 Meechie John 30 Daniel Hankin		24:51 09:16	3-7	2-5	1-4 3-3	1	3	4	1	2	9	3	1	0	0	1	10 -6	GMFC			44.1%
30 Daniel Hankin 33 Josh Grav	8-3411010	13:56	1-3	0-0	2-2	2	4	6	5	3	3	0	1	0	2	0	-0			7-20	35.0%
12 Zachary Davis		18:53		0-3	0-0	1	2	3	1	1	4	0	2	0	0	1	0			21-32	65.6%
14 Eli Soarkman		03:24	0-0	0-0	0-0	0	0	0	2	0	0	1	1	0	0	0	-5	De	ead B	all Rebo	unds:7,
eam						4	2	6			0		0				-				
otals			26-59	7-20	21-32	14	26	40	17	24	80	12	11	3	5	6	3				
											_	Te	chni	ical I	Foul	s: N	ONE				
	SC ST		SC] 6				100		0	_	Technical Fouls: NONE Period by Period Scoring						_			
liggest lead	1 (1 st 17:22	15(1	st7:41		oints t urnov	from SC ST SC				Pe	riod										
lest Scoring Run	11 (1 st 5:46		^{id} 19:08	-	aint	815			15 16 22 34			L		1	lst 2	2nd	TO	1			
ead Changes	11(1 3.40	4	19.00		econd	Ch	anci		6	2		s	C ST	r a	33	44	77	7			
imes Tied		1			ast Bri				18	1		H		+	-						
ime with Lead	00:34	<u> </u>	6:22		ench	cun	<u> </u>		10	1			SC	3	36	44	80)			
AMECOC																					

GAME 2

GAMECOCK

)						Cler	nsc 22 0.5	in at in at brial Li 22-23 M	SoL fe An	ith ma,	Car	tia, S	a	0#	cials	Terry	Online	by, Vladimir	,	Game D Attend	ime: 7:00 uration: 2 ance: 13,2
leme	ion - 58		R	cord: 1														Č				
	Name		Min	FG M-A	3P M-A	FT M-A	Rel	bou ne		Fou		ΤР	AS	то	ST	Blo	RA	+/-	Sho 1st FG		3 By Pe 10-28	eriod 35.7%
		F	MIN 27:31	M-A 4-11	M-A 2-5	0-1	01	4	4			10	2	3	1	0	ва 1	10	1º1 FG 3P1		4-9	35.7%
	Hunter Tyson Ben Middlebro		27:31	4-11	2-5	0-1	1	4	4		3	10	2	3	1	1	1	-9	FT		2-3	66.7%
	Ben Middlebro Chase Hunter		10:30	1-3 5-12	0-0	3-4		1	2			2	5	1	2	1	1	-9	2nd FG		13-33	39.4%
	Brevin Gallow		29:59	4-9	3-6	2-2		4	3			13	2	2	2	1	0	4 6	391		3.9	33.3%
	Alex Hemerwa		29.39	4-9	1-1	0-0		2	3		2	3	2	2	2	1	0	6	FT?	6	3-6	50%
	RJ Godfrev	ay G	08:24	0-2	0-1	0-0		1	1		0	0	0	0	0	0	0	-7	GMFG	6 :	23-61	37.7%
	PJ Hall		22:12	7-12	1-4	0-0		4	5			15	0	2	1	1	0	-/			7-18	38.9%
	Dillon Hunter		07:26	0-1	0-0	0-0		0	0		0	0	1	0	0	0	0	-11	FT?	6	5-9	55.6%
	Josh Readle		14:29	0-4	0-0	0-0	1	1	2		1	0	0	1	2	0	0	-5	Dea	id Ba	II Rebo	unds: 2, 2
	lan Schieffelin		11:31	0-4	0-0	0-0	1	1	2		0	0	1	1	0	0	1	-9				
	Chauncey Wig		02:37	1-1	0-0	0-0		0	0		0	2	0	1	0	0	0	-3				
еал		99=10	02.07				3	2	5	-	č	0	•	0	•	-	-					
ota				23-61	7-18	5-9	-	23		17	15	58	13	13	9	4	4	-2				
Old	5			23-01	/-10	5-9	9	23	32	17	13	30			9 ical			-				
	Carolina - 60			cord: 2									16	ecnn	icai	Fou	IS: N	ONE				
ouun	Carolina - ou		PG	FG FG	3P	FT	B	eho	unds	Fo	nle	1	1			Bld	ocks		Sho	otine	By Pe	eriod
0	Name		Min	M·A	MA	M-4			E TOT		RD.	TP	AS	то	ST	BS	BA	+/-	1 st FG			37.5%
	Havden Brown	ı F	27:22	3-12	2-6	1-2	2 3	3	6	4	3	9	1	3	1	0	1	5			6-14	42.9%
	Gregory "GG"		33:55	4-13	1-3	34			8	1	4	12		1	2	0	1	-1	FT?	6	5-11	45.5%
	Beniamin Bos								-					1.1	1.				2nd FG	%	10-32	31.3%
31	Verdonk	F	15:28	1-1	0-0	0-0	1	3	- 4	4	1	2	2	7	0	0	0	-5	3P1	%	4-12	33.3%
	Chico Carter,		30:57	6-9	4-6	0-0			1	0	1	16		3	2	0	1	2	FT?		1-2	50%
6	Meechie Johns	son G	31:15	1-8	1-6	0-1	1	- 4	5	3	3	3	2	4	0	1	0	0	GMFG		22-64	34.4%
																						38.5%
1	Jacobi Wright		22:32	4-8	2-2	0-0			- 4	1	0	10		1	0	0	0	8		%		
1 12	Zachary Davis		12:28	0-2	0-2	0-1	1	2	3	0	1	0	1	0	1	0	0	-3	FT?	6	6-13	46.2%
1 12 33	Zachary Davis Josh Gray		12:28 19:03	0-2 2-6	0-2 0-0	0-1 2-8	1 1 5 5	2	3 10	0 1	1	06	1	0	1	03	0	-3 7	FT?	6	6-13	
1 12 33 30	Zachary Davis Josh Gray Daniel Hankins		12:28	0-2	0-2	0-1	1 1 5 5 0 1	2 5 4	3 10 5	0	1	0 6 2	1	000000000000000000000000000000000000000	1	0	0	-3	FT?	6	6-13	
1 12 33 30	Zachary Davis Josh Gray Daniel Hankins		12:28 19:03	0-2 2-6 1-5	0-2 0-0 0-1	0-1 2-8 0-0	1 1 5 5 0 1 3	2 5 4	3 10	0 1	1	0 6 2 0	1 1 0	0	1	03	0	-3 7	FT?	6	6-13	
1 12 33 30 ean	Zachary Davis Josh Gray Daniel Hankins 1		12:28 19:03	0-2 2-6 1-5	0-2 0-0	0-1 2-8 0-0	1 1 5 5 0 1 3	2 5 4	3 10 5 4	0 1 1	1	0 6 2	1 1 0	000000000000000000000000000000000000000	1	03	0	-3 7	FT?	6	6-13	
1 12 33 30 ean	Zachary Davis Josh Gray Daniel Hankins 1		12:28 19:03	0-2 2-6 1-5	0-2 0-0 0-1	0-1 2-8 0-0	1 1 5 5 0 1 3	2 5 4	3 10 5 4	0 1 1	1 4 0	0 6 2 0	1 1 0	0 0 0 19	1 0 0	0 3 0 4	0 0 1 4	-3 7 -3 2	FT?	6	6-13	
1 12 33 30 ean	Zachary Davis Josh Gray Daniel Hankins 1		12:28 19:03	0-2 2-6 1-5 22-64	0-2 0-0 0-1 10-26	0-1 2-5 0-0	1 1 5 5 0 1 3 19	2 5 4 1 3 1	3 10 5 4 50	0 1 1 15	1 4 0	0 6 2 0 60	1 0 12 Te	0 0 0 19	1 0 0 6 ical	0 3 0 4 Fou	0 0 1 4 Is: N	-3 7 -3 2 0NE	FT* Des	6	6-13	
1 12 33 30 ean	Zachary Davis Josh Gray Daniel Hankins 1 Is	s-Sanford CLEM	12:28 19:03 07:00	0-2 2-6 1-5 22-64	0-2 0-0 0-1 10-26	0-' 2-5 0-0	1 1 5 5 0 1 3 19	2 5 4 1 3 1	3 10 5 4 50	0 1 15	1 4 0 17	0 6 2 0 60	1 0 12 Te	0 0 0 19	1 0 6 ical	0 3 0 4 Fou	0 0 1 4 Is: N	-3 7 -3 2 0NE	FT* Des	6	6-13	
1 12 33 30 iean iota	Zachary Davis Josh Gray Daniel Hankins I Is est lead	s-Sanford CLEM 6 (1 st 14:18)	12:28 19:03 07:00	0-2 2-6 1-5 22-64 C	0-2 0-0 0-1 10-26 Poi	0-1 2-5 0-0 5 6-1	1 1 5 5 0 1 3 19	2 5 4 1 3 1	3 10 5 4 50 CLE 25	0 1 15	1 4 0 17 50 16	0 6 2 0 60	1 0 12 Te	0 0 0 19	1 0 0 6 ical	0 3 0 4 Fou	0 0 1 4 Is: N	-3 7 -3 2 0NE	FT* Des	6	6-13	
1 12 33 30 ean ota	Zachary Davis Josh Gray Daniel Hankins Is Is est lead Scoring Run	s-Sanford CLEM 6 (1 st 14:18) 7 (2 nd 0:07)	12:28 19:03 07:00 9 (1 ^s 8 (1 ^s	0-2 2-6 1-5 22-64 C	0-2 0-0 0-1 10-20 Poi Tur Pai	0-1 2-5 0-0 6-1 nts f	1 1 5 5 0 1 3 19	2 5 4 1 3 3 1	3 10 5 4 50 CLE 25 30	0 1 15	1 4 0 17 50 16 20	0 6 2 0 60	1 0 12 Te	0 0 0 19 echn	1 0 6 ical	0 3 0 4 Fou	0 0 1 4 Is: N	-3 7 -3 0NE 0NE	FT* Des	6	6-13	
1 12 33 30 ean ota	Zachary Davis Josh Gray Daniel Hankins Is est lead Scoring Run Changes	5-Sanford CLEM 6 (1 st 14:18) 7 (2 nd 0:07)	12:28 19:03 07:00 9 (1 ^s 8 (1 ^s 3	0-2 2-6 1-5 22-64 C	0-2 0-0 0-1 10-26 Tur Pai Sec	0-1 2-5 0-0 6 6-1 nts f	1 1 5 5 0 1 3 19 70m ers	2 5 4 1 31	3 10 5 4 50 CLE 25 30 6	0 1 15 5 0	1 4 0 17 17 50 16 20 8	0 6 2 0 60	1 0 12 Te	0 0 0 19	1 0 6 ical	0 3 0 4 Fou	0 0 1 4 Is: N	-3 7 -3 2 0NE	FT* Des	6	6-13	
1 12 33 30 Fean Fota Bigg Best Lead	Zachary Davis Josh Gray Daniel Hankins Is Is est lead Scoring Run	s-Sanford CLEM 6 (1 st 14:18) 7 (2 nd 0:07)	12:28 19:03 07:00 9 (1 ^s 8 (1 ^s 3	0-2 2-6 1-5 22-64 C (0:01) (3:59)	0-2 0-0 0-1 10-26 Tur Pai Sec	0	1 1 5 5 0 1 3 19 70m ers	2 5 4 1 31	3 10 5 4 50 CLE 25 30	0 1 15 5 0	1 4 0 17 50 16 20	0 6 2 0 60	1 0 12 Te Peri	0 0 0 19 echn	1 0 6 ical	0 3 0 4 Fou	0 0 1 4 Is: N IScr id 2	-3 7 -3 0NE 0NE	FT* Des	6	6-13	46.2%

GAME 3

10.44					Co	olora	al Bask ado S	t. at	Sout	h Ca	rolin	a							me: 5:00 P aration: 1:5
						11/ Cc	17/22 TE Iorado S) Aren State v:	a, Charl s. South	aston, I Caroli	aC a								
														0	micial	s: Kpp	Kissinger, John	Gattrey, 1	Nally Rutes
olorado St.	- 85	Rec	cord: 4-		_						_	_	_			_			
NO. Name		Min	FG	3P	FT		boun DR 1		Fouls	TP	AS	то	ST	Blo	RA	+/-	Shooti	ng By P 17-29	eriod 58.6%
10 James			M-A 10-12	14-A	2-4	3	6	9	1 3	24	0	0	1	1	0	16	1# PG% 3PT%	1-8	12.5%
1 John 1			6-8	2.4	0-0	1		2	3 2	14	1	3	1	0	0	13	FT%	5-9	55.6%
5 Baylor			1-2	0-0	1-3	0	3	3	5 3	3	5	1	1	0	0	14	2 nd FG%	18-31	58.1%
15 Jalen I			2-6	1-3	0-0	0		3	2 0	5	1	0	0	0	1	17	3PT%	5-12	41.7%
23 Isaiah	Rivera G	27:47	5-7	0-1	2-2	0	2	2	0 2	12	3	1	0	1	0	29	FT%	46	66.7%
	ntae Jackson	20:45	2-4	0-1	2-2	1		7	2 1	6	4	2	1	0	1	19	GM FG%	35-60	58.3%
	n Strong	22:46	1-7	1-5	0-0	0	-	4	0 2	3	3	0	2	0	0	19	3PT%	6-20	30.0%
12 Patrick		10:58	5-6	0-0	2-4	0	1	1	2 6	12	1	1	1	0	0	18	FT%	9-15	60.0%
20 Joe Pa		21:41	3-5	0-2	0-0	0	7	7	0 0	6	0	0	0	0	0	19	Dead	Ball Reb	ounds: 1, I
32 Kyle E		02:52	0-1	0-1	0-0	0	1	1	1 0	0	0	0	0	0	0	-2			
0 Trace	Young	02:12	0-2	0-1	0-0	0	0	0	0 0	0	0	0	0	0	0	-2			
Team Totals			35-60	6-20	0.15	0	1	1 40	16 19	0		0	7	2	2	32			
IOTAIS			35-60	6-20	9-15	5	35	40	16 19	85	18	8		-		5			
											т	echr	nical	Fou	ls::N	ONE			
outh Carolin	na - 53	Rec	ord: 2-		FT	_			oule	_	_	_	_	Blo		_			
NO. Name		Min	FG	3P	FT M-4	Rel	DR TO		FOUIS	TP	AS	то	ST	Blo	RA	+/-	Shooti 1 st FG%	ng By P 7-28	eriod 25.0%
	en Brown F	Min 17:45	10-A 2-5	1-3	0-0	08	6 6		4 2	5	1	2	0	1	BA 0	-14	1** PG% 3PT%	2-9	22.0%
	rv "GG" Jackson II F		2-5 8-18	2.7	2-3	2			4 5	20	0	2	0	0	0	-14	JP1%	3-4	22.2%
Denier	nin Bosmans-															-	and EG%	12-33	36.4%
Verdor	nk F	20:49	1-3	0-0	0-0	2	1 3		4 1	2	2	1	0	0	1	-15	2*** PG% 3PT%	6-17	35.3%
	Carter, Jr. G		2-9	1-4	0-0	0		2		5	1	3	0	0	0	-23	ET%	4.5	80%
	nie Johnson G		2-10	2-5	0-0	0		3		6	4	3	2	0	1	-18	GM FG%	19-61	31.1%
	i Wright	26:40	3-8	2-4	0-0	0	0 0			8	2	0	0	0	0	-27	3PT%	8-26	30.8%
33 Josh C		05:29	1-1	0-0	0-0	1	0 1			2	0	0	0	1	0	-4	FT%	7-9	77.8%
12 Zacha	ry Davis Hankins-Sanford	17:23 08:57	0-1	0-0	0-0	0	1 1	1 I 3 ·		0	0	1	0	0	0	-12 -13	Dead	Ball Reb	ounds: 0,
14 Eli Spa		08:57	0-1	0-0	3-4	3		3		3	1	2	1	0	0	-13			
21 Ja'Vor		04:43	0-4	0-1	0-0	0	2 2			0	0	0	0	0	0	2			
	aughn Minott	02:44	0-0	0-0	0-0	0	0 0			0	0	0	0	0	0	0			
44 Ford C		02:44	0-0	0-0	0-0	0	1 1			0	0	0	0	0	0	0			
Team		<u> </u>				1	4 5	5		0	-	1	-	-	-	-			
Totals			19-61	8-26	7-9	9	25 3	4 1	9 16	53	11	16	3	2	2	-32			
								_			Т	echr	nical	Fou	Is::N	ONE			
101013																			
101010	CSII	110	<u> </u>						_										
	CSU	US		Point		n	CSI			Perio	d by	Peri	od S		ng				
Biggest lea	d 34 (2 nd 4:43)	2 (1 st 1	9:35)	Turno		n	19	1	1	Perio	d by 1s		od S Ind						
Biggest lea Best Scorir	d 34 (2 nd 4:43) ng Run 14(2 nd 19:23)		9:35)	Turno Paint	wers		19 54	1	1		15	it 2	nd	TO	π				
Biggest lea Best Scorir Lead Chang	d 34 (2 nd 4:43) 1g Run 14(2 nd 19:23) ges 1	2 (1 st 1	9:35)	Turno Paint Secor	wers	nanc	19 54 e 5	1	1 4 1	Perio CSU		it 2		cori	π				
Biggest lea Best Scorir	d 34 (2 nd 4:43) ng Run 14(2 nd 19:23) ges 1 1	2 (1 st 1	9:35) 6:35)	Turno Paint	nd Cl Break	nanc	19 54	1	1 4 1		15	at 2	nd	TO	т 5				



GAME 4 Charleston, S.C.

TD Arena Nov. 18, 2022 Wildcats outscored Gamecocks 44-31 in final 20 minutes of the game

CHARLESTON, S.C. (AP) — Foster Loyer scored 18 points and Sam Mennenga scored 15 and Davidson used a 10-2 run in the second half to beat South Carolina 69-60 on Friday night.

The Gamecocks led 29-25 halftime, but after the break Connor Kochera made a layup and followed with a 3-pointer to give Davidson (4-1) a 42-38 lead and the Wildcats stayed ahead the rest of the game.

Kochera scored 12 points on 4-for-8 shooting.

Davidson sank mid-range baskets and 3s against the Gamecocks' zone defense and continued their strong shooting when South Carolina (2-2) went to man-to-man. The Wildcats moved the ball effectively distributing 17 assists on 26-made baskets.

The Wildcats held off South Carolina's Chico Carter Jr. who missed tying his career high with 26 points on 9-for-14 shooting including 6 of 8 from 3-point range.

Gregory "GG" Jackson II scored 12 points and Hayden Brown 10 for South Carolina.

GAME 4

 60

 \$\$\$79

GAME 5

Charleston, S.C. TD Arena Nov. 20, 2022 Rams shot nearly 60 percent against the Gamecocks at TD Arena

CHARLESTON, S.C. (AP) – Garrett Hien came off the bench and scored 13 of his career-high 20 points in the second half and Furman pulled away from South Carolina in the seventh-place game of the Charleston Classic on Sunday.

Hien made 8-of-12 shots, including 3-of-4 3-pointers and had five rebounds and three assists.

Both teams entered the Charleston Classic with 2-0 records. The Gamecocks lost to Colorado State 85-53 and Davidson 69-60. The Paladins fell to Penn State 73-68 and Old Dominion 82-77.

Jalen Slawson had 14 points, seven rebounds, five assists and two blocks for the Paladins. Tyrese Hughey added 12 points and Mike Bothwell had 11 points, five rebounds, eight assists and two steals.

GG Jackson II scored 19 points and grabbed six rebounds for the Gamecocks and Chico Carter Jr., added 17 points.

Hughey hit a 3-pointer with 12 1/2 minutes to play to put Furman ahead 56-45 and the Paladins were up by double figures the rest of the way.

Marcus Foster scored all eight of his points and three players had seven as the Paladins took a 38-31 halftime lead. Carter and Jackson both had 12 points for the Gamecocks on 5-of-7 shooting but their teammates were a combined 2 of 11.

Furman took the lead when Foster's 3-pointer started a 15-0 run for a 30-18 lead. Six different players scored in that five-minute stretch that saw South Carolina miss three shots of commit three turnovers.

South Carolina shot 42% in the second half while Furman shot 58%, going 7-of-13 from 3-point range. The Paladins finished at 51%, including 12-of-27 behind the arc.

GAME 5

								al Basket												me: 7:30 P ration: 11
						5		h Caro												lance: 3.4
C	4 4							8/22 TD A South Can				C								
								South Carl	2016 V	na. Uan	ayon .				Offi	cials:	Tim C	bugherty, John H	Hampton, 1	Vally Puter
outh (Carolina - 60		Rec	cord: 2-																
	Name		Min	FG M-A	3P M-A	FT		BOUND		Fouls PF FD	TP	AS	то	ST	Blo	sks BA	+/-	Shooti 1# FG%	ng By P 11-28	eriod 39.3%
	Name Havden Brown	F	Min 31:42	M-A 3-14	M-A 0-5	4-4	1	3 4		3 2	10	0	4	2	3	0 0	-6	1× PG% 3PT%	4-11	35.3%
	Gregory "GG" Jackson II		38:01	5-14	0-5	2-3	3	6 9		34	12	0	4	2	2	1	-0	SP1%	3-4	35.4%
	Benjamin Bosmans-																_	2 nd FG%	11-28	39.3%
81 1	Verdonk	F	23:51	1-5	0-0	1-2	2	4 6	3	33	3	2	1	1	0	0	-4	2 PG% 3PT%	2.7	28.6%
			38:33	2-7	0-2	1-1	0	0 0		31	5	2	3	1	1	0	-12	FT%	7-11	63.6%
		G	39:04	9-14	6-8	2-3	0	4 4		22	26	2	2	0	0	0	-11		22-56	39.3%
	Zachary Davis		13:09	0-1	0-1	0-0	0	2 2		2 0	0	1	1	1	0	0	-7	3PT%	6-18	33.3%
	Josh Gray		05:36	1-1	0-0	0-2	1	1 2		1 1	2	0	0	0	1	0	-6	FT%	10-15	66.7%
	Daniel Hankins-Sanford		10:04	1-2	0-0	0-0	3	3 E		1 0	2	0	2	0	0	0	8	Dead	Ball Reb	unds: 2,
eam							2	1 3			0		1							
otals	s			22-56	6-18	10-1	5 12	24 3	6 1	8 13	60	7	16	8	7	1	-9			
										1	'echı	nical	Fou	ls:B	own	2 nd	8:23			
avida	ion - 69		Rec	cord: 4-																
10.1	Name		Min	FG M-A	3P M-A	FT M-A		DR TOT		ouls F FD	TP	AS	то	ST	Blo BS	BA BA	+/-	Shooti 1 st FG%	ng By P 11-27	40.7%
1 8	Reed Bailey	F	17:17	2-5	0-1	0-0	1	0 1	2		4	2	1	1	0	1	7	3PT%	3-10	30.0%
	Sam Mennenga	F	32:59	7-13	0-2	1-1	2	4 6	2		15	1	2	0	0	1	5	FT%	0-1	0%
		G	38:27	5-14	4-9	4-4	0	4 4	1		18	4	4	2	0	2	12	2 nd FG%	15-31	48.4%
			22:27	2-5	1-2	0-0	0	4 4	4		5	4	2	2	0	1	1	3PT%		40.0%
		G	33:30	4-8	2-6	2-2		3 3	2		12	2	1	0	0	0	6	FT%	8-8	100%
	Desmond Watson		25:36	4-7	1-2	0-1	0	4 4	2		9	0	1	1	1	2	8	GM FG%	26-58	44.8%
	David Skogman		28:12	2-5	1-3	1-1	1	5 6	0		6	4	1	1	0	0	4	3PT%	9-25	36.0%
	Sean Logan		01:32	0-1	0-0	0-0		0 0	1	0	0	U	1	0	0	0	2	FT%	8-9	88.9%
eam				26-58	9-25		4	4			0	17	0					Dead	Ball Reb	unds: 0, 1
otals	\$			26-58	9-25	8-9	8	24 32	14		69	17	13	7	1	7	9			
	USC									Ter	chnic	al F	ouls:	Hutt	man	210	823			
		+	DA		Points	s froi	n	USC	DA	V	erioo	i bv	Perio	od S	corir	10				
Biaae		81	12 (2 nd		Turno	wers		14	14		-	15		nd	TO					
	est lead 7 (2 nd 19:42			(30)	Paint			30	28	٦t.										
	est lead 7 (2 nd 19:42 Scoring Run 10(1 st 2:52)		8(1×14		Secon	id Cl		e 10	8	יור	USC	25	1	31	60					
Best S Lead (Scoring Run 10(1#2:52) Changes	5	8(1×14																	
Best S Lead (Scoring Run 10(1st 2:52) Changes s Tied	í.			Fast E		s	11	2		NAU		: .		60					
lest S .ead ('imes	Scoring Run 10(1#2:52) Changes	5	8(1** 14	94			s	11 4	2	5	DAV	25	6 4	44	69					
lest S .ead ('imes	Scoring Run 10(1st 2:52) Changes s Tied	5		94	Fast E		s				DAV	25	5 4	44	69					
lest S .ead ('imes	Scoring Run 10(1st 2:52) Changes s Tied	5		4	Fast E		s				DAV	25	5 4	44	69					
lest S .ead ('imes	Scoring Run 10(1st 2:52) Changes s Tied	5		94	Fast E		5				DAV	25	5 4	44	69					
lest S .ead ('imes	Scoring Run 10(1st 2:52) Changes s Tied	5		14	Fast E		5			;	DAV	25	5 4	44	69					
lest S .ead ('imes	Scoring Run 10(1st 2:52) Changes s Tied	5		4	Fast E		8				DAV	25	5 4	44	69					
lest S .ead ('imes	Scoring Run 10(1st 2:52) Changes s Tied	5		14	Fast E		s				DAV	25	5 4	44	69					
est S ead (imes	Scoring Run 10(1st 2:52) Changes s Tied	5		4	Fast E		s				DAV	25	5 4	44	69					
est S ead (imes	Scoring Run 10(1st 2:52) Changes s Tied	5		54	Fast E		5				DAV	25	5 4	44	69					
est S ead (imes	Scoring Run 10(1st 2:52) Changes s Tied	5		34	Fast E		5				DAV	25	5 4	44	69					
est S ead (imes	Scoring Run 10(1st 2:52) Changes s Tied	5		14	Fast E		5				DAV	25	5 4	44	69					
est S ead (imes	Scoring Run 10(1st 2:52) Changes s Tied	5		34	Fast E		5				DAV	25	5 4	44	69					
lest S .ead ('imes	Scoring Run 10(1st 2:52) Changes s Tied	5		54	Fast E		5				DAV	25	5 4	14	69					
lest S .ead ('imes	Scoring Run 10(1st 2:52) Changes s Tied	5		4	Fast E		5				DAV	25	5 4	14	69					
Best S Lead (Scoring Run 10(1st 2:52) Changes s Tied	5		4	Fast E		5			<u> </u>	DAV	25	5 4	14	69					
Best S Lead (Scoring Run 10(1st 2:52) Changes s Tied	5		4	Fast E		5			<u> </u>	DAV	25	5 4	44	69					
Best S Lead (Scoring Run 10(1st 2:52) Changes s Tied	5		14	Fast E		5				DAV	25	5 4	44	69					
Best S Lead (Scoring Run 10(1st 2:52) Changes s Tied	5		14	Fast E		5				DAV	25	5 4	14	69					
lest S .ead ('imes	Scoring Run 10(1st 2:52) Changes s Tied	5		4	Fast E		\$				DAV	25	5 4	44	69					
Best S Lead (Scoring Run 10(1st 2:52) Changes s Tied	5		4	Fast E		\$				DAV	25	5 4	44	69					
eest S ead I îmes îme 1	Scoring Run 10(1st 2:52) Changes s Tied	5		4	Fast E		\$				DAV	25	5 4	44	69					

15 Tyr									at S												Game Tin Game Du	
NO. Na 4 Bei 15 Tyr	4								TD Are													
NO. Na 4 Bei 15 Tyr								Furm	an vs.	South	n Can	sina										
NO. Na 4 Bei 15 Tyr	-			ord: 3-													Offici	als: An	tinio P	etty, Brook	s Wels, Jo	hn Hamp
4 Ber 15 Tyr	/9		HO	FG	2 3P	FT	Re	ebou	nds	Fo	uls	TP	AS	то	ST	Blo	cks	+/-	Г	Shooti	ng By Pi	riod
15 Tyr			Min	M-A	M-A	M-A		DR	тот		FD		AS		51	BS	BA		15	FG%	15-33	45.5%
	n VanderWa		07:21	0-2	0-1	2-2	1	0	1	0	1	2	1	0	1	0	1	-5		3PT%	5-14	35.71
	rese Hughe		18:24	5-8	2-4	0-0	1	1	2	3	0	12	0	0	1	0	0	8		FT%	3-4	751
	en Slawson		32:50	6-11	1-4	1-2	2	5	7	3	3	14	5	4	1	2	0	18	2 ⁿ	d FG%	15-26	57.7
	Pegues	G	28:56	3-7	1-3	2-2	0	5	5	2	2	9	1	1	1	1	0	9		3PT%	7-13	53.81
	ke Bothwell	G		4-10	2-5	1-1	2	3	5	1	2	11	8	3	2	0	0	11		FT%	4-5	80%
	rcus Foster	ſ	28:51	3-6	2-4	0-0	0	3	3	1	0	8	0	0	1	0	1	23	GI	M FG%		50.81
	rrett Hien rter Whitt		26:07	8-12 0-2	3-4 0-1	1-2	3	2	5	3	1	20 0	3	4	1	0	1	13 9		3PT% FT%	12-27	44.41
	rter whitt e Anderson		11:57	1-1	1-1		0	1	1	2	0	3	2	0	1	0	0	9	L		1.5	
ZZ JOR	e Anderson		11.5/	1-1	1-1	0-0	1	3	4	2	U	0	2	0	1	U	U	э		Dead	Ball Rebi	unds: 2,
Totals				20.50	12-27	17.0		24	34	15	9	70	22	12	9	3	3	19				
lotais				30-39	12-21	7-9	10	29	34	15		10										
			-								Ter	chnii	al F	ouls	:Sla	vsor	210	13:29				
outh Car	rolina - 60		Rei	FG	3 3P	FT	Re	hou	nde	Fo	ule					Blo	cke			Shooti	ng By Pi	riod
NO. Na	me		Min	M-A	MA	MA			TOT		FD	TP	AS	то	ST	BS	BA	+/-	15	FG%	12-25	48.01
	yden Browr	E F	34:04	2.5	1-4	0-2	1	4	5	3	3	5	1	4	1	1	0	-17		3PT%		38.55
		Jackson II F	34:36	8-15	2-5	1-2	1	5	6	0	2	19	1	5	1	1	0	-13		FT%	2.5	401
31 Ber	njamin Bosr rdonk	nans-	19:24	0-0	0-0	4-5	2		4	0	3	4	1	1	0	0	0	-8	22	d FG%	10-24	41.75
31 Ver	rðonk	F																	_	3PT%	2-9	22.29
	ico Carter, .			7-11	3-4	0-0	0		2	1	1	17	2	2	0	0	2	-9		FT%	7-11	63.69
	echie Johns	son G		1-7	1-6	0-0	0	1	1	2	1	3	5	2	0	0	0	-20	GI	M FG%	22-49	44.99
	cobi Wright		24:44	2-4	0-1	3-4	0	2	2	2	2	7	0	1	0	0	0	-12		3PT%	7-22	31.89
	niel Hankins	-Sanford	14:20 09:11	1-5	0-2	0-1	1			0		2	3	0	0	0	0	-9 -9		FT%	9-16	56.39
33 Jos			04:13	1-1	0-0	0-0	0	1	1	1	1	3	0	2	1	1	1	-9		Dead	Ball Rebo	unds: 4,
	chary Davis d Cooper J		04:13	0-0	0-0	0-0	0	0	1	1	0	0	0	0	1	0	1	1				
44 FUI Team	d Cooper 3		01.29	0-0	0-0	0-0	0	0	0	U	U	0	U	0	U	U	U	1				
Totals				22-49	7.22	9-16	5	19		10	14	60	13	17	3	3	3	-19				
lotars				LL 40	1.044	0.10		10	24	10		10.01						13:29				
	ſ	FUR	USC									rec	nnuca		uis:	uray	2	13.29				
Biggest	head		7 (1# 15		Points			FU		SC	Pe	riod	by F									
	oring Run				Turnov	vers		23		4	L		1st	2	nd	TOT	r					
		15(1 st 6:35)	7(1 st 5:		Paint			32		24	E	UR	38	4	1	79						
Lead Ch		1			Secon					0	Ľ			1	· ·							
Times Ti		2	47.5		Fast B	reaks		18		3	U	ISC	31	2	9	60						
	th Lead	30:30	07:5	3	Bench			31	1	2	Ľ		ĵ.		<u> </u>							

GAME 6

SC Upstate - 53						SCL	Jps 522	iskelb Late ; Colonia 2-23 M	at S	out	th C	aro	lina			06	rials.	[my (P	weee W	Game I Game I Atter	Duration Indance:
		R	ecord: 2	-4												Gill	uas.	iuny G	eale, n	i nowaru	Ruber
			FG	3P		Re			Fou		TP	AS	TO	ST		ocks	+/-			ng By P	
IO. Name 0 Khvdarius	Smith F	Min 15:30	M-A 2-3	M-A 0-0	M-A 0-0	0R 1	DR 1	2	PF 0	FD 2	4	0			BS	BA 1	-10			13-25 2-6	52.0 33.3
1 Nick Alves	Smith F		2-3	1-3	0-0	1	1	2		2	4	0	1	0	2	1	-10		FT%	3-9	33.3
11 Jordan Ga				1-2	0-0	0	0	0		0	13	1	2	1	0	0	-13	2nd	FG%	11-27	40.7
12 Trae Broar			3-10	0-3		4	5	9		3	7	3	6	0	0	0	-19		3PT%	0-6	0.0
14 Floyd Ride			2-7	0-2	0-0	2	1	3		2	4	3	1	2	0	2	-11		FT%	0-0	0
2 Justin Bail	ву	25:00	1-3	0-1	2-3	0	1	1	1	1	4	0	0	0	0	0	-8		IFG%		
5 Jordyn Sur		07:33	0-0	0-0	0-0	1	0	1		2	0	0	1	0	0	0	2		3PT% FT%	2-12 3-9	16.7 33.3
35 Ahmir Lan		24:30		0-0			5	7		4	14	0	0	0	0	0	-5			340 Ball Rebo	
22 Thomas S	heida	05:56	0-1	0-1	0-0	0	1	1	0	0	0	1	0	0	0	0	0		00001		
eam						0	2	2			0		0				_				
otals			24-52	2-12	3-9	10	18	28	13	15	53	8	13	3	2	4	-15				
												Te	chn	ical	Fol	ils: N	IONE				
outh Carolina -	68	R	FG	-3 3P	FT			inds	Le.	uls	-	-	-			ocks		u –			
NO. Name		Min	FG M-A	JP M-A	FI M-A			TOT		FD	TΡ	AS	то	ST	80		+/-			ng By P 10-28	enod 35.7
10 Hayden Br	owo F	30:20	6-9	0-1	3-3	3	6	9	5	2	15	2	1	2	0	0	12			2-10	20.0
	G" Jackson II F		8-14	3-6	3-4	- ×		9	, v	2	22		3	0	2	0	12		FT%	6-7	85.7
. Beniamin I	Bosmans-																	2 nd	FG%	18-31	
Verdonk	F	29:52	4-7	0-0	0-0		4	7		2	8	4	2	2	1	1	22		3PT%		25.0
1 Jacobi Wr			5-12	0-3	0-1	0	2	2	2		10	2	0	1	0	1	17		FT%	2-4	50
12 Zachary D		24:32 08:36	3-8 1-2	1-5	0-0	2	2	4	1	1	7	1	0	0	0	0	7		IFG%	28-59 4-18	47.5
33 Josh Gray 44 Ford Coop		28:20	1-2	0-0	2-2		1	2	1	1	2	0	0	0	1	0	-6 4		SP1%	4-18 8-11	72.2
44 Ford Coop 30 Daniel Har		28:20		0-0	0-0	1	1	2	1	1	4	0	1	0	0	0	4			Ball Rebo	
4 Tre-Vaugh		00:41	0-2	0-0	0-0	0	0	0	1	0	0	0	0	0	0	0	-1				
14 Eli Sparkm		01:48	0-0	0-0	0-0		0	0	0	0	0	0	0	0	0	0	2				
eam						0	0	0		_	0	L	1		_		<u> </u>				
otals			28-59	4-18	8-11	13	21	34	15	13	68	10	8	5	4	2	15				
												Te	chn	ical	Fol	ils: N	IONE				
	UPS		USC		Poin	te f-	07	- 1	UPS	s lu	ISC .	E									
Biggest lead	5 (2 nd 19:4	5) 17 (2 nd 1:2	8)	Turn				4		13L	P	erio				Scori				
Best Scoring F					Pain		10	_	4 36		13 40			1	st	2nd	TC	01			
ead Changes		12	1034		Seco		Che	nce	30		40 10		JPS	3	1	22	5	3			
imes Tied		3			Fast				2		5	H		+	+		+	-			
ime with Lead	08:41		30:35		Ben		unó		18		5		JSC	2	8	40	6	3			
Coat	00.41				2011				10	1	v	L		1	_		I				

GAME 6 Columbia, S.C.

Colonial Life Arena Nov. 25, 2022 Jackson scores career-high 22 points and was an efficient 8-of-14 from the floor

COLUMBIA, S.C. (AP) – Freshman Gregory "GG" Jackson II scored 22 points, Hayden Brown added 15 points, and South Carolina snapped a three-game losing streak with a 68-53 victory over USC Upstate on Friday.

68

53

Jackson, averaging 16.5 ppg coming in, bettered his previous high of 20 set in a 32-point loss to Colorado State last week.

Jacobi Wright scored 10 points for South Carolina (3-3) and Brown had a team-high nine rebounds.

There were 11 lead changes in the first half and Upstate led 31-28 at the break. The Gamecocks took the lead for good with a 10-2 run to open the second half. The Spartans were unable to string together consecutive baskets at any point in the second half while the Gamecocks gradually increased their lead. The largest margin was 17 points with about 1 1/2 minutes to go.

Ahmir Langlais had 14 points and seven rebounds off the bench for the Spartans (2-4) and Jordan Gainey added 13 points.

South Carolina committed only eight turnovers.

South Carolina was coming off consecutive losses to Colorado State, Davidson and Furman at the Charleston Classic.

South Carolina will play out of state for the first time this season when the Gamecocks travel to Washington, D.C., to play George Washington on Wednesday.



GAME 7 Washington, D.C. Charles E. Smith Center Nov. 30, 2022 Gamecocks shot just 32.3 percent com-

pared to 50.8 percent for the Colonials

WASHINGTON (AP) — James Bishop IV scored 15 of his 24 points in the first half when George Washington took a 20-point lead and didn't look back, beating South Carolina 79-55 on Wednesday night.

Bishop was 8-of-19 shooting, made 5 of 8 3-point attempts, and had eight assists for the Colonials (5-2), who shot 51%. Brendan Adams added four more 3-pointers and finished with 18 points while Ricky Lindo Jr. had 15.

Chico Carter Jr., who missed the Gamecocks' previous game, scored 13 points with three 3-pointers. Freshman Gregory "GG" Jackson II, who came in averaging over 17 points per game, finished with 11 on 4-of-17 shooting and had just two points in the first half when South Carolina (3-4) fell behind 40-20. The Gamecocks shot just 32%.

George Washington never trailed in the game and led by as many 35 in the second half.

The Colonials took their first win over a Power 5 team since beating Florida in the 2016 NIT quarterfinals.

Georgetown is home against Siena on Wednesday, South Carolina has a week off before hosting Presbyterian on Dec. 11.



GAME 8

Washington, D.C.

Capital One Arena

Dec. 3, 2022

Gamecocks trailed by 11 at halftime and shot over

70 percent from 2-point range the final 25 minutes

WASHINGTON (AP) - Meechie Johnson hit a long 3-point-

er with 25.9 seconds to go and Georgetown missed two 3s in the closing seconds and South Carolina rallied to defeat the Hoyas

After Jay Heath made two free throws for Georgetown to tie the game at 71 with 52.7 seconds left, South Carolina put up a 3 from the left corner but Benjamin Bosmans-Verdonk snagged the rebound and found Johnson on the right wing.

South Carolina (4-4) rallied from an 11-point second-half deficit behind Gregory "GG" Jackson II, who scored all 22 of his points after halftime. Johnson had 17 points, eight assists and seven rebounds. Hayden Brown added 16 points and matched

Heath had 23 points to lead the Hoyas (4-5), who have been outscored by 67 points in the second half of their five losses. Primo Spears added 18 points and Brandon Murray 13.

It was a wild finish at regulation. After South Carolina missed the front end of a one-and-one with 24 seconds left, Spears had a mean cross-over outside the left elbow that led to a pull-up jumper at the foul line to give Georgetown a 65-64 lead at 5.6

South Carolina threw the ball away on a long pass. However, after lengthy review, it was determined that Heath pulled Brown's jersey, keeping him from reaching the throw. A flagrant-two foul call led to free throws for Brown at 3.8 seconds and he made 1

On the ensuing possession, Jackson missed a 10-foot turnaround jumper as time expired.

South Carolina shot 32% and had 10 turnovers to trail 37-26 at

the half. Jackson came to life with two quick buckets and at one

point scored 11-straight before Johnson hit a 3-pointer to make it a one-point game with 5:25 to play.

After a Georgetown turnover, Jackson fed Brown for a layup to put the Gamecocks up 62-61, their first lead since 10-7. Another turnover led to a Jacobi Wright basket for a 64-61 lead. But Murray scored with 1:02 to play and the then Spears gave the

74

71

74-71 in overtime on Saturday.

Jackson's eight rebounds.

seconds.

of 2 to tie it.

GAME 9

Columbia, S.C. Colonial Life Arena Dec. 11, 2022 Trio of Jackson (18), Johnson (16) and Brown

(14) combine for 48 of the team's 68 points

COLUMBIA, S.C. (AP) — Freshman Gregory "GG" Jackson II scored 18 points, Meechie Johnson added 16 and South Carolina used a 14-0 run midway through the second half to pull away for a 68-57 win over Presbyterian on Sunday night.

Jackson has scored in double figures in each game as a member of the Gamecocks and went into the game leading the team in scoring (17.0 per game) and rebounding (7.5).

Jackson threw down a dunk with about 12 minutes remaining to spark the big run — including seven points by Hayden Brown — over the next 6 minutes that gave South Carolina a 55-44 lead. Marquis Barnett hit a 3-pointer that trimmed Presbyterian's deficit to 63-55 with 2:41 left, but the Blue Hose got no closer.

Brown, a graduate transfer who scored 1,402 career points for The Citadel over five seasons, finished with 14 points — 11 in the second half — for South Carolina (5-4).

Winston Hill made 8 of 10 from the field and led Presbyterian (2-9) with 18 points and five assists. Terrell Ard Jr. added 13 points on 6-of-13 shooting.

South Carolina committed a season-low six turnovers.

Benjamin Bosmans-Verdonk made back-to-back baskets before he blocked a shot by Ard that led to a fast-break dunk by Jackson to give South Carolina a 6-0 lead less than 90 seconds into the game.

Jackson and Johnson scored five points apiece — and each hit a 3-pointer — in a 10-3 spurt that made it 16-5 with 14 minutes left in the first half. Jackson made another 3 to give the Gamecocks a 13-point lead with 5 minutes before halftime but Presbyterian scored 11 straight points before a Jackson layup made it 37-33 at the break.

Owen McCormack hit a 3 and Trevon Reddish-Rhone followed with four consecutive points to open the second half — while South Carolina missed its first six shots — to give the Blue Hose their first lead of the game at 40-37 with 17 minutes to play.

GAME 7

dance: 2; Chuck Jor 24,24 27,39 207 40,61 35,79 1007 32,39 32,09 55,69 55,69 55,69
Period 24.21 27.31 201 40.61 35.71 1001 32.31 32.01 55.61
24.2' 27.3' 20' 40.6' 35.7' 100' 32.3' 32.0' 55.6'
24.21 27.31 201 40.61 35.71 1001 32.31 32.01 55.61
201 40.61 35.71 1001 32.31 32.01 55.61
40.61 35.71 1001 32.31 32.01 55.61
35.71 1001 32.31 32.01 55.61
32.31 32.01 55.61
32.01 55.61
55.6%
Period 50.01
38.51
71.41
51.71
50.01
66.75 50.85
44.41
70.01
counds: 1,
7

GAME 8

🕞 LIVESTATS

Hoyas the lead.

NO. Name Min 10 Hugden Brown F 3952 23 Grappy "(diskont) IF 79538 23 Signapin Bosmans- F 1923 F 39538 2 Ohco Carler, Jr. G 3528 2 Ohco Carler, Jr. G 3528 33 John Gray 0614 1 Jacobi Winght 312 2 Zheo Copper Jr. 16:05 Team Totals Totals	FG M-A 6-10 9-19 2-4 3-10 5-13 1-1 2-3 0-1 0-1	4 3P MA 3-5 2-5 0-0 1-8 4-10 0-0 0-1	SOL	Re	2 Capi 2022 - 2 bou DR 6	olina tal Ori 23 Mer nds	e Aren I's Ba Foi PF 5	Geo 14, W sketb	rgei ishin	towr #on	то	ST	Blor BS		Mike i		Game Du Attend iaffrey, Lar	riod
Sorth Carolina - 14 R No. Name Min. 10 Hughen Bown F8 2823 20 Grappy CVG Jackson IF 8388 31 Berginni Boamaner F1 0203 20 Disco Carolino III 2238 5 Macchina Jackson III 2328 5 Macchina Jackson IIII 2328 5 Jackson Mington IIIII 2245 1 Jackson Wington IIIIIIIIIIIIIIIIIIIIIIIIIIIIIIIIIIII	FG N-A 6-10 9-19 2-4 3-10 5-13 1-1 2-3 0-1	3P M-A 3-5 2-5 0-0 1-8 4-10 0-0	12 FT M-A 1-2 2-3 0-1	Re 08 2 3	2 Capi 2022 - 2 bou DR 6	tal Oni 23 Mer 13 Mer 10 T 10 T 8	e Arei 1s Ba Foi PF 5	uls FD	ahin al TP	pton AS	то	-	Blor BS	:ks	_	Shooti	Attend iattrey, Lar ng By Pe	ance: 5,39 nar Simpson riod
Sorth Carolina - 14 R No. Name Min. 10 Hughen Bown F8 2823 20 Grappy CVG Jackson IF 8388 31 Berginni Boamaner F1 0203 20 Disco Carolino III 2238 5 Macchina Jackson III 2328 5 Macchina Jackson IIII 2328 5 Jackson Mington IIIII 2245 1 Jackson Wington IIIIIIIIIIIIIIIIIIIIIIIIIIIIIIIIIIII	FG N-A 6-10 9-19 2-4 3-10 5-13 1-1 2-3 0-1	3P M-A 3-5 2-5 0-0 1-8 4-10 0-0	FT M-A 1-2 2-3 0-1	Re oR 2 3	bou DR 6	nds ToT 8	Foi PF 5	sketb uls FD	all TP	AS		-	Blor BS	:ks	_	Shooti	ng By Pe	riod
No. Name Min 10 Higher Bourn 13 562 23 Grappy "(d) calxon II F 1362 24 Singary "(d) calxon II F 1362 2 Ohto Carter, Ir. G 323 5 2 Ohto Carter, Ir. G 323 5 1661 33 Jach Gray 0614 312 2 1 Jacob World 312 2 16.05 Team Team Totals 0445 16.05 16.05	FG N-A 6-10 9-19 2-4 3-10 5-13 1-1 2-3 0-1	3P M-A 3-5 2-5 0-0 1-8 4-10 0-0	M-A 1-2 2-3 0-1	Re or 2 3	bou DR 6	nds TOT 8	Foi PF 5	uls FD	TP	-		-	Blor BS	:ks	_	Shooti	ng By Pe	riod
NO. Name Min 10 Hugden Brown F 3952 23 Grappy "(diskont) IF 79538 23 Signapin Bosmans- F 1923 F 39538 2 Ohco Carler, Jr. G 3528 2 Ohco Carler, Jr. G 3528 33 John Gray 0614 1 Jacobi Winght 312 2 Zheo Copper Jr. 16:05 Team Totals Totals	FG N-A 6-10 9-19 2-4 3-10 5-13 1-1 2-3 0-1	3P M-A 3-5 2-5 0-0 1-8 4-10 0-0	M-A 1-2 2-3 0-1	0R 2 3	DR 6	тот 8	PF 5	FD		-		-	BS		+/-			
10 Hoyden Brown F 3622 23 Gregory (762) clackon II F 3833 23 Stegnini Bosmans- Verbox F 1822 2 Chico Carler, Jr. G 3238 2 Chico Carler, Jr. G 3238 33 Josh Gray D 414 1 Jacob Wright 31 22 12 Zhany Davis 0345 44 Ford Cooper Jr. 16:05 Team Totals Totals	N-A 6-10 9-19 2-4 3-10 5-13 1-1 2-3 0-1	MA 3-5 2-5 0-0 1-8 4-10 0-0	M-A 1-2 2-3 0-1	0R 2 3	DR 6	тот 8	PF 5	FD		-		-	BS		+/-			
10 Hoyden Brown F 3622 23 Gregory (762) clackon II F 3833 23 Stegnini Bosmans- Verbox F 1822 2 Chico Carler, Jr. G 3238 2 Chico Carler, Jr. G 3238 33 Josh Gray D 414 1 Jacob Wright 31 22 12 Zhany Davis 0345 44 Ford Cooper Jr. 16:05 Team Totals Totals	9-19 2-4 3-10 5-13 1-1 2-3 0-1	2-5 0-0 1-8 4-10 0-0	2-3 0-1	3				3	16							1 st FG%	8-25	32.0%
23 Grappy "GG Jackson II F 3838 31 Versim Rosman- 1 1 2 Chico Carler, Jr. G 3238 5 Metchie Johnson G 4038 33 Josh Gray Get 4 1 Jacob Wright 3125 12 Zachary Davis 0345 44 Ford Cooper Jr. 16:05 Team Totals	9-19 2-4 3-10 5-13 1-1 2-3 0-1	2-5 0-0 1-8 4-10 0-0	2-3 0-1	3							1	0	0	1	18	3PT%	5-15	33.3%
31 Berginnin Bosmans- Verdonk F 1920 2 Ohco Carter, Jr. G 32:85 5 5 Meschie Johnson G 40:36 33 33 Jach Gray 06:14 1 3:25 12 Zachary Davis 05:45 44 Ford Cooper Jr. 16:05 Team Totals 5 5 5 5 5 5	2-4 3-10 5-13 1-1 2-3 0-1	0-0 1-8 4-10 0-0	0-1				2	3	22	2	3	1	0	0	4	FT%	5-6	83.3%
2 Chico Carter, Jr. G 3238 5 Meechie Johnson G 4038 3 Josh Gray 06:14 1 Jacobi Wright 3125 2 Zachary Davis 03:45 44 Ford Cooper Jr. 16:05 Team Totals	3-10 5-13 1-1 2-3 0-1	1-8 4-10 0-0								2	2		0			2nd FG%	16-31	51.6%
5 Meechie Johnson G 40:36 33 Josh Gray 66:14 1 Jacobi Wright 31:25 12 Zachary Davis 03:45 44 Ford Cooper Jr. 16:05 Team Totals	5-13 1-1 2-3 0-1	4-10 0-0	0-0		1	6	4	1	4			0		0	-4	397%	4-13	30.8%
33 Josh Gray 06:14 1 Jacobi Wright 31:25 12 Zachary Davis 03:45 44 Ford Cooper Jr. 16:05 Team Totals 10	1-1 2-3 0-1	0-0		1	2	3	1	2	7	3	3	0	0	0	0	FT%	3.7	42.9%
1 Jacobi Wright 31:25 12 Zachary Davis 03:45 44 Ford Cooper Jr. 16:05 Team Totals	2-3 0-1		3-5	2	5	7	1	4	17	8	3	1	0	1	7	OTFG%	4-6	66.7%
12 Zachary Davis 03:45 44 Ford Cooper Jr. 16:05 Team Totals	0-1	0-1	0-0	1	0	1	1	0	2	1	1	0	0	0	-8	3PT%	1-3	33.3%
44 Ford Cooper Jr. 16:05 Team Totals			2-2	0	3	3	4	1	6	1	1	0	0	0	1	FT%	0-0	0%
Team Totals	0-1	0-1	0-0	0	0	0	0	0	0	0	0	0	0	0	-6	GM FG%	28-62	45.2%
Totals		0-1	0-0	0	1	1	1	0	0	0	2	1	0	0	3	3PT%	10-31	32.3%
				1	1	2		_	0	_	-	_				FT%	8-13	61.5%
Constants 71 D	28-62	10-31	8-13	15	24	39	19	14	74	18	16	3	0	2	3	Dead	Ball Rebo	unds: 3, 1
Committeen 71 D										Te	chn	ical I	Fouls	8::N0	DNE			
	cord: 4-l																	
	FG	3P	FT		bou		Fo		TP	AS	то	ST	Blo		+/-		ng By Pe	
NO. Name Min	M-A	M-A	M-A		DR		PF	FD		-		-		BA		1 st FG%	14-31	45.2%
11 Akok Akok F 40:40	3-5	0-1	0-1	3	4	7	2	2	6	2	3	2	1	0	-9	3PT%	1-8	12.5%
34 Qudus Wahab C 24:37	2-6	0-0	1-3	3	6	9	2	3	5	0	1	2	0	0	3	FT%	8-12	66.7%
0 Brandon Murray G 41:48	5-14	0-5	3-5	1	0	1	1	6	13	5	3	3	1	0	-7	2 ^{nd FG%}	12-26	46.2%
1 Primo Spears G 41:07		0-2	2-2	2	2	4	3		18	3	0	3	0	0	-3	3PT%	2-7	28.6%
5 Jay Heath G 42:30	7-14	3-9	6-6	0	6	6	4		23	0	1	1	0	0	-3	FT%	2-4	50%
15 Bryson Mozone 08:27	0-1	0-1	0-0	0	1	1	0	1	0	0	0	0	0	0	6	:OT FG%	2-8	25.0%
22 Bradley Ezewiro 09:55	3-5	0-0	0-2	2	1	3	0	1	6	0	0	1	0	0	-3	3PT%	0-3	0.0%
31 Wayne Bristol, Jr. 15:30	0-2	0-0	0-0	3	1	4	2	1	0	0	0	1	0	0	2	FT%	2-3	66.7%
4 Denver Anglin 00:26	0-0	0-0	0-0	0	0	0	0	0	0	0	0	0	0	0	-1	GM FG%	28-65	43.1%
Team				1	0	<u> </u>			0							3PT% FT%	3-18 12-19	16.7% 63.2%
Totals	28-65	3-18	12-19	15	21	36	14	19	71	10	9	13	2	0	-3			unds: 4.0
										Те	chn	ical I	Fouls	8::N0	ONE	Deau	Ball Mebo	uius.+, u
USC GE) G	Points		_	USC	GE	0	_		_								
Biggest lead 3 (1st 15:24) 11 (1st		Turnov		-	4	2		Per		by P								
Best Scoring Run 6(2nd 18:08) 11(1st 1		Paint	015	-	34	36			1	st 2	nd (DT1	TOT					
Lead Changes 5		Secon	0		21	11		US	c	26 3	39	9	74					
Times Tied 7		Fast B		nce	4	10		_	+	_	_	_	_					
Time with Lead 07:33 30:3		Bench	Caks	-	8	6		GE	0	37 2	28	6	71					
Time with Lead 07.55 50.5		Dencii			0	0			_	_				1				

GAME 9

GAMECOCK.

TD					Pr	est	oyte 11/22	askelä rian Colonia 22-23 1	at S i Life	lou	h C	aro	lina						Game I Game I Atten	uratio
resbyterian - 57		R	ecord: 2	9			-				- Courter				C	fficial	s: Jaso	m Baker, Ron G	ircover, M	chael
			FG	3P	FT		bou		Fo		TP	AS	то	ST		cks	+/-		ng By P	
NO. Name	F	Min 31.25	M-A 6-13	M-A 1-2	M-A	0R 2	DR 4	TOT	PF	FD 0	13				BS 0	BA	-12	1 st FG% 3PT%		51. 42
13 Terrell Ard, Jr 15 Owen McCon			6-13	1-2	0-0	2	4	6 0	1	0	13	0	3	1	0	1	-12	5P1%	24	42
0 Crosby Jame			3-9	1-4	1-2	0	1	1	3	1	8	1	1	1	0	1	-17	2nd FG%		52
1 Marquis Barn			2-7	1-4	0-0	0	6	6		1	5	0	1	0	1	0	5	3PT%		33.
23 Trevon Reddi			2-4	0-0	3-5	1	3	4	3	4	7	3	3	0	0	0	-9	FT%	2-3	66.
4 Winston Hill		27:02	8-10	0-1	0-0	1	3	4	0	3	16	5	2	0	0	0	2	GMFG%		52
3 Kobe Stewart		23:13	2-2	1-1	0-0	0	2	2	2	0	5	2	1	0	1	0	-13	3PT% FT%	5-13 4-7	38. 57.
Team						1	1	2			0		0						4-7 Ball Rebo	
Totals			24-46	5-13	4-7	5	20	25	13	9	57	11	11	3	2	2	-11	Doub -	24111000	
												Te	echn	ical	Fou	ls: N	ONE			
South Carolina - 68		R	FG	4 3P									_	_			_			
NO. Name		Min	PG M-A	JP M-A	FT M-A			unds TOT		FD	TΡ	AS	то	ST	BIG	BA	+/-	1st FG%	ng By P 15-27	55.
10 Havden Brow	n F		6-11	2-4	0-0	0	3	3	1	4	14	3	1	0	0	0	13	3PT%	5-10	50.
23 Gregory "GG"	Jackson II F	33:55	6-12	2-6	4-6	1	-4	5	0	4	18	0	0	0	0	0	-3	FT%	2-6	33.
31 Benjamin Bos Verdonk	imans- F	08:52	2-4	0-0	0-0	2	0	2	3	1	4	0	3	1	1	0	-6	2nd FG%		
2 Chico Carter.			2-4	2-4	0-0			4	1	1	6	0	1	2	0	1	9	3PT% FT%	3-12 4-4	25. 10
5 Meechie John		37:56	2-4 7-17	2-4	0-0	1		3	0	1	16		1	2	0	1	9	GMFG%		
33 Josh Grav	son G	20:56	1-2	0-0	2-2			7	3	1	4	4	0	1	1	0	16		8-22	- 49. 36.
1 Jacobi Wright		23:56	3-5	0-0	0-1	0		0	0	1	6	3	0	0	0	0	15	FT%	6-10	60.
44 Ford Cooper		02:39	0-0	0-0	0-0	0		0	1		0	0	0	0	0	0	0	Dead B	Ball Rebo	unds:
Team						0	1	1	T		0		0		_		-			
Totals			27-55	8-22	6-10	9	16	25	9	13	68	10	6	5	2	2	11			
												Te	echr	ical	Fou	is: N	ONE			
	PRE		JSC] 6	Point	: fr	m	I.	RE	U	c.	D.		he of the second se	ha ni a		corin			
Biggest lead	3 (2 nd 17:10	0) 15 (1	st 8:09		Turno				10	1		re	nou	1st			TOT			
Best Scoring Run	11 (1 st 0:46	i) 14 (2	nd 6:27		Paint				36	3		H			+			-		
Lead Changes		4			Seco	nd (Char	ice	3	1		Ρ	RE	33	2	34	57			
Times Tied		0			ast E				4	8	1	L			٢.			-		
Time with Lead	07:13	3	2:27	Ī	Bencl	h			21	1	0	U	SC	37	3	11	68			



GAME 10 Birmingham, Ala. Bartow Arena

Bartow Arena Dec. 14, 2022 Gregory "GG" Jackson II led South Carolina with 20 points, 15 coming in the second half

BIRMINGHAM, Ala. – UAB's sixth ranked scoring offense (87.9 ppg) held suit as the Blazers (8-2) defeated South Carolina (5-5), 84-70, Wednesday night at Bartow Arena.

The Blazers led 24-20 at the 8:21 mark in the opening half and closed the half on an 18-8 run to take a 14-point lead at the break, 42-28. The Gamecocks would pull within 11 early in the half but could not get over the hump and get it to single digits.

UAB out-rebounded Carolina 22-11 in the second half and held a 19-12 advantage in second chance points and 40-26 edge in points in the paint for the game.

The Gamecocks shot it well in the second half at 51.6 percent (16-for-31), but couldn't get the stops the team needed on the defensive end of the floor.

Carolina's game in Birmingham tonight was the team's first since Feb. 8, 1986.



GAME 11 Greenville, S.C. Bon Secours Wellness Arena Dec. 17, 2022 Hayden Brown led South Carolina with 15 points in tough shooting day for the team

GREENVILLE, S.C. – South Carolina (5-6) fell 64-56 to East Carolina (8-4) on Saturday in the inaugural Greenville Winter Invitational. The Pirates started the game on a 12-0 run and led by 19 at the half.

The Gamecocks battled back in the second half however, going on a 15-2 run to pull within seven, 44-37, at the 11:07 mark. Carolina would cut it to seven again, 53-46, with 4:01 to go but could not get the deficit trimmed beyond that as ECU had a quick 5-0 spurt thanks to RJ Felton that pushed its lead to 12 with 1:50 on the clock.

Carolina shot 48.3 percent (14-for-29) in the second half but was plagued by a poor shooting performance in half one (26.9 percent, 7-for-26). The Gamecocks were just 6-for-24 (25.0 percent) from behind the arc.

Graduate transfer Hayden Brown (15), sophomore Meechie Johnson (13) and freshman Gregory "GG" Jackson II (13) scored in double figures for the Gamecocks. The rest of the team scored just four points and went 6-for-19 (31.6 percent) from the field.

Felton scored a game-high 21 points on 8-of-13 shooting. Javon Small was the only other player in double figures for the Pirates with 12 points.

GAME 10

						I Bask							_		_					me: 6:00 Pl ination: 1:5
						uth C														lance: 5,12
КАА					12/14	4/22 Ba 2022-2	ntow A 3 Mer	krena 1's Bø	, Birn skett	ingha sall	m									
outh Carolina - 70	Be	cord: 5-	5												Officia	is: Ol	ndis Pa	oole, John	Hampton	Todd Aust
		FG	3P	FT		bour		Fo		TP	AS	то	ST	Blo		+/-			ng By P	
IO. Name	Min	MA	M-A	M-A		DR		PF	FD 3			-		BS	BA		1 st	FG%	10-30	33.3%
10 Hayden Brown F 23 Gregory "GG" Jackson II F		5-12 7-17	1-5 3-8	2-4 3-4	0	4	4	3	3	13 20	1	1	0	0	2	-14 -9		3PT% FT%	6-15 2-4	40.0%
Benjamin Bosmane-										5	2						and	FG%	16-31	51.6%
		2-5	0-0	1-1	3		5	1	2	÷		0	1	0	1	-6	ŕ	3PT%	4-10	40.0%
2 Chico Carter, Jr. G		4-7	4-4	1-2		1	1	1	2	13	1	1	0	0	1	-16		FT%	6-9	66.7%
5 Meechie Johnson G 13 Josh Gray	31:24 13:38	5-12 0-1	2-6 0-0	1-2 0-0	2	3 5	5 7	2 3	3 0	13 0	7	1	3 0	0	0	0 -7	GM	FG%	26-61	42.6%
1 Jacobi Wright	19:51	3-7	0-0	0-0	2	1	2	3	0	6	2	2	0	2	0	-13			10-25	40.0%
44 Ford Cooper Jr.	07:03	0-0	0-0	0-0	0	2	2	1	1	0	1	1	0	0	0	-5	L	FT%	8-13	61.5%
eam					1	2	3			0		2						Dead	Ball Hebi	ounos: 4, u
otals		26-61	10-25	8-13	12	20	32	17	13	70	15	14	4	4	4	-14				
											Te	echni	ical	Foul	s::N	ONE				
B - 84	Re	cord: 8-	2 3P	FT		ebour		Fo					_	DI	cks	-	-	01		
O. Name	Min	M-A	MA	M-A		DR		PF		TP	AS	то	ST	BS	BA	+/-	1st	FG%	ng By P 14-34	41.2%
5 KJ Buffen F	34:29	10-15	1-2	4-4	5	3	8	2	2	25	1	3	2	1	1	19	Ľ	3PT%	5-11	45.5%
15 Ty Brewer P		2-6	0-1	0-0	1	3	4	1	0	4	2	2	0	0	0	4		FT%	9-10	90%
5 Trey Jemison C		0-6	0-0	3-4	5	2	7	2	3	3	0	1	1	3	1	15	2 nd	FG%	16-33	48.5%
4 Eric Gaines G 0 Jordan Walker G		7-13 6-16	2-4 5-12	3-3 5-5	1	4	5	3 0	3	19 22	3	3	1	0	0	9 19		3PT%	3-9	33.3% 100%
0 Javian Davis	15:56	3-5	0-0	1-1	1	2	3	2	3	7	2	1	0	0	1	-1		FT% FG%	7-7	44.8%
2 Ledarrius Brewer	17:21	2-6	0-1	0-0	0	5	5	2	1	4	1	0	2	0	0	11	GM		8-20	44.8%
24 Efrem Johnson	09:17	0-0	0-0	0-0	0	0	0	0	0	0	0	0	0	0	0	-6		FT%	16-17	94.1%
3 Tavin Lovan	05:05	0-0	0-0	0-0	0	1	1	1	1	0	0	0	0	0	0	0		Dead	Ball Rob	ounds: 1, C
eam					3	2	5			0		1								
otals		30-67	8-20	16-17	17	24	41	13	17	84	16	12	6	4	4	14 ONE				
USC	UAE	<u>.</u>									16	scnn	ical	Fou	S::N	ONE				
	23 (2 nd)		Points			USC			Pe	riod		erio								
			Turnov	vers		19	1				1st	2n	ıd	TOT						
	10(1 st 18		Paint	101-		26 12	4		U:	sc	28	4	2	70						
ead Changes 0 imes Tied 1			Secon Fast Br		nce	10	6		_	_	-	-	-	_	-					
ime with Lead 00:00	38:4		Bench		-	6	1		U.	AB	42	4	2	84						
	00.4	<u> </u>	o cincin		_	Ŭ	+ -	-				-								
LUNESTATS																				

GAME 11

👝 LIVESTATS

NC									ketha ina a													ne: 2:00 Pl ration: 1:5
						12/17/22																
	44						202	2 Gra	ervile	Winte	r Invi	ations	al I									
<u> </u>																om	cials:	Jeren	y Mosi	er, James	Barker, D	avis Maxw
ast Ca	arolina - 64		B	scord: 8-			_			_		_	_					_	_			
				FG	3P	FT			inds		uls	ΤР	AS	то	ST		icks	+/-			ng By Pi	
	Name Ezra Ausar		Min 22:20	8-A 3-3	M-A 0-0	M-A 2-6	0R	DR 3	тот 4	PF 3	FD		0	1	4	8S 1	BA	11	150	FG% 3PT%	14-26 7-13	53.8%
	Ezra Ausar Brandon John		F 38:17	2-6	2-6	2-6	1	4	4	3	3	8 6	1	1	4	1	0	11		SP1%	2-4	53.8%
	Brandon John R.I Felton		30:17		2-0	2-2	0	4	1	2	2	о 21	3	2	3	0	0	7		FG%	8-18	44,4%
	Benjamin Bay		32.30		1-4	4-5		0	0	0	2	9	0	0	2	0	0	7	2	3PT%	2-18	22.2%
	Javon Small				2-5	0-0		4	4	4	1	12	6	4	0	0	0	7		FT%	9-16	56.2%
21 .	Jaden Walker		31:46		1-1	1-2	2	5	7	2	2	6	3	0	0	0	1	4	GN	EG%	22-44	50.0%
24 L	Ludgy Debaut		08:35	0-0	0-0	1-2	0	3	3	2	3	1	1	3	0	0	0	2		3PT%	9-22	40.9%
	Valentino Pine		07:23		0-0	1-2	0	0	0	0	1	1	0	0	0	0	0	-8		FT%	11-20	55.0%
	Kalib LaCount	1	04:07	0-0	0-0	0-0	0	0	0	0	0	0	0	0	0	0	0	0		Dead	Ball Rebo	iunds: 6, 0
leam							1	3	4			0		0								
fotal:	s			22-44	9-22	11-20	5	23	28	16	15	64	14	11	9	1	1	8				
											Ter	chni	cal I	ouls	:Joh	inso	n 1 st 1	0:39				
outh	Carolina - 56		B	cord: 5-	6																	
				FG	3P	FT	Rel	boui	nds	For	ıls	ΤР	AS	то	ST	Blo	cks	.1		Shooti	ng By Pi	riod
	Name		Min	M-A	M-A	M-A		DR		PF	FD		-	-	÷		BA	+/-	1 st	FG%	7-26	26.9%
	Hayden Brow		F 38:52		0-3	3-3	2	3	5	2	4	15	0	3	0	0	0	ģ		3PT%	2-13	15.4%
	Gregory "GG"		F 31:42	5-14	2-6	1-3	1	4	5	4	5	13	0	2	2	0	0	-4		FT%	2-3	66.7%
31	Benjarnin Bos Verdonk	mans-	15:53	2-3	0-0	2-3	2	1	3	1	2	6	0	1	1	0	0	-5	2 nd	FG%	14-29	48.3%
	Chico Carter.		3 21:51	2-7	1-4	0-1	0	1	1	2	2	5	1	1	1	0	1	-14		3PT%	4-11	36.4%
	Meechie John		3 36:18		3-9	2-2	0	5	5	2	1	13	3	2	0	0	0	-7		FT%	6-10 21-55	60% 38.2%
	Jacobi Wright		30:23	1-5	0-2	0-0	1	0	1	1	1	2	2	1	1	0	0	2	GN	3PT%		38.2%
33 .	Josh Gray		17:21	1-3	0-0	0-1	4	3	7	3	1	2	0	1	0	1	0	2		FT%	8-13	61.5%
12 2	Zachary Davis	S	02:47	0-0	0-0	0-0	0	1	1	0	0	0	0	1	0	0	0	-1	-			unds: 1.0
	Daniel Hankin		03:44		0-0	0-0	1	1	2	0	0	0	0	0	0	0	0	0		0.000	Lagor Friedo	unner 1,5
	Ford Cooper J	lr.	01:09	0-0	0-0	0-0	0	0	0	0	0	0	0	0	0	0	0	-5				
Team							4	1	5			0		0								
Totals	s			21-55	6-24	8-13	15	20	35	15	16	56	6	12	5	1	1	-8				
													T	echn	ical	Foul	Is::N	ONE				
		ECU	5	iC				le.	CU	~~	1-						_					
Biaae	est lead	21 (2 nd 17:3	5) () (1 st	20:00)		ts fror	n		6	SC 6	Ρ	erio		Peri								
	Scorina Run	12(1st 14:56		15:00)	Pain	overs				6 26	ł۴		1:	st 2	nd	TC	T					
	Changes	12(1** 14.50	0	15.00)		und Ch			4	20	11	ECU	3	7	27	6	1					
	s Tied		0			Break			• 0	0	╢┝		_	_		_	_					
	with Lead	38:38		:00	Ben		5		0 8	4	11	SC	1	8	38	58	5					
mine	with Leau	30.30			Delli		_		5	4	ᄂ	_		_			_					

65 (58)

GAME 12

Columbia, S.C. Colonial Life Arena Dec. 22, 2022 Sophomore guard had 15 points in the first half, going 6-of-11 from downtown

COLUMBIA, S.C. (AP) — Meechie Johnson hit six 3-pointers and finished with 25 points — both career bests — and freshman Gregory Jackson II added 12 points and a season-high 16 rebounds to help South Carolina beat Western Kentucky 65-58 Thursday night.

Hayden Brown scored 11 points but shot just 3 of 11 from the field and 0 for 6 from 3-point range for South Carolina (6-6). The Gamecocks shot 34% (22 of 64) from the field and made just 12 of 25 (48%) from the free-throw line but hit nine 3-pointers and outrebounded Western Kentucky 51-31.

Emmanuel Akot hit a 3-pointer that capped an 9-0 run and gave Western Kentucky a 49-44 lead midway through the second half but the Hilltoppers went without a made field goal for the next 7-plus minutes. Jacobi Wright answered with a 3 and Johnson hit another in a 15-2 spurt that culminated when Johnson converted a traditional three-point play that gave South Carolina a 10-point lead with 2:15 remaining.

Dayvion McKnight scored 28 points with eight rebounds and three steals for Western Kentucky (8-3). The 6-foot-1 junior was 10-of-16 shooting — 0 for 5 from 3-point range — and is averaging 28.3 points on 61.8% shooting over the last three games.

The Hilltoppers shot 36% (20 of 55), made just 3 of 22 (14%) behind the arc and hit 15 of 25 from the foul line.

Jamarion Sharp scored six points before Luke Frampton hit a 3-pointer to cap Western Kentucky's 11-2 opening run as the Gamecocks made just one of their first 10 field-goal attempts. Johnson hit two 3-pointers and Chico Carter Jr. added another 3 as South Carolina responded with a 12-2 spurt to take a 14-13 lead with 12 minutes left in the first half.

The Hilltoppers, who had their five-game win streak snapped with a 93-84 loss at Louisville on Dec. 14, have lost back-to-back games for the first time this season.

GAME 12

NCAA					We 12	ste	m K	ketba y. at iial Lite	So	uth a. Co	Car	olin	a						Game D	me: 7:00 Pl aration: 2:0 dance: 9,16
					2	122-2	3 Sou	th Cars	olina N	leri's	Bask	ithail			0	micial	s: Pat.	Adams, James	Breeding, C	loug Sirmon
Vestern Ky 58		Re	cord: 8	3 3P	FT		bou		Fo						Blo		_			
NO. Name		Min	FG M-A	3P M-A	FI M-A		DR		PF		TP	AS	то	ST	BS	BA	*/-	1 st FG%	ing By P 11-26	42.3%
3 Jairus Hamilton		25:14	2-6	0-2	0-2	0	4	4	5	2	4	1	1	0	0	1	-1	3PT%	2-10	20.0%
33 Jamarion Shar			3-4	0-0	4-9	2	3	5	3	9	10	0	1	0	3	0	-4	FT%	8-14	57.1%
13 Emmanuel Ako			2-11	1-5	0-0	2	1	3	2	1	5	1	1	0	1	1	-10	2 nd FG%	9-29	31.0%
14 Luke Frampton 20 Dayvion McKn			1-5 10-16	1-2 0-5	0-0 8-10	0	4	4	2	2	3 28	0	0	0	1	0	-2 -5	3PT%	1-12	8.3%
 Dayvion McKn Khristian Lande 		18:40		1-6	8-10 0-0	1		2	3	0	28	1	3	3	0	0	-5	FT% GM EG%	7-11	63.6%
24 Tyrone Marsha		07:26	0-0	0-0	0-0	0	2	2	0	0	0	0	0	1	1	0	-1	GM PG% 3PT%	3.22	13.6%
2 Jordan Rawls	-	09:55	1-3	0-0	3-4	0	1	1	0	2	5	1	2	0	0	0	-5	FT%	15-25	60.0%
11 Dontaie Allen		07:59	0-2	0-2	0-0	0	0	0	1	0	0	0	0	0	0	0	-1	Dear	Ball Reb	ounds: 4, 4
1 Fallou Diagne		02:10	0-0	0-0	0-0	0	0	0	1	0	0	0	0	0	0	0	1			
Team						0	2	2			0		0							
Totals			20-55	3-22	15-25	5	26	31	18	22	58	4	8	5	6	2	-7			
South Carolina - 65		Be	cord: 6	6								Te	echn	ical	Fou	s::N	ONE			
		Min	FG	ЗP	FT		bou		Fo		TP	AS	то	ST	Blo	CKS RA	+/-	Shool	ing By P	eriod 33.3%
NO. Name 10 Hayden Brown			M-A 3-14	M-A 0-6	M-A 5-9	OR 4	DR 1	TOT 5	4	FD 7	11	1	3	1	BS	BA 3	11	1 ³⁴ FG% 3PT%	12-36 7-20	33.3%
23 Gregory "GG"			4-14	1-3	3-5		14	16	4	3	12	1	2	0	2	2	4	SP1%	3-5	35.0% 60%
31 Benjamin Bosh	nans-	10.10	2-3	0-0	0-0	-	1	5	4	0	4	0	1	0	0	1	0	and FG%	10-28	35.7%
										-								3PT%	2.8	25.0%
2 Chico Carter, J			3-5 8-16	1-2	1-2 3-5	0	1	1	4	1	8 25	3	0	0	0	0	6	FT%	9-20	45%
5 Meechie Johns 1 Jacobi Wright	son c	31:38	8-16	6-11 1-5	0-0	1	5	5	4	4	23	1	1	0	0	0	8 9	GM FG%	22-64	34.4%
33 Josh Grav		06:22	0-0	0-0	0-0	1	1	2	1	0	0	1	0	0	0	0	4	3PT%	9-28	32.1%
30 Daniel Hankins	-Sanford	12:27	1-4	0-0	0-4	3	5	8	1	3	2	0	1	0	0	0	-10	FT%	12-25	48.0% ounds: 8.2
44 Ford Cooper Jr		04:58	0-1	0-1	0-0	0	0	0	1	0	0	0	0	0	0	0	3	Dea	Bai Heo	ounds: 8, 2
12 Zachary Davis		06:46	0-1	0-0	0-0	1	1	2	1	0	0	0	1	1	0	0	0			
Team						1	0	1			0		1							
Totals			22-64	9-28	12-25	17	34	51	22	18	65	10	10	2	2	6	7			
Г	WKU	USC	. .									16	ecnn	ical	Fou	SUN	ONE			
Biggest lead		10 (2 nd)		Points				UU		Pe	riod				corir					
	1	10(2 nd		Turno Paint	vers		10					1s	t 2	nd	TO	1				
Lead Changes	9(2-9:43)		(00)		nd Cha		26	1		W	κυ	32	2	6	58					
Times Tied		,	_		reaks	nice	11		7	-		-	+	_		+				
Time with Lead	13:16	22:1		Bench		_	8			U	SC	34	1 3	11	65					
LIVESTATS																				1:



GAME 13 Columbia, S.C.

Colonial Life Arena Dec. 30, 2022 Freshman sensation scored a career-high 24 points, his fifth 20-point game of the season

COLUMBIA, S.C. (AP) — Gregory Jackson II threw down three dunks in the first half and knocked down four 3-pointers in the second to score a career-high 24 points and help South Carolina power its way past Eastern Michigan, 74-64 on Friday night.

The game featured a pair of highly rated recruits. Jackson, originally the top-rated recruit in the Class of 2023 before reclassifying himself and committing to South Carolina for the 2022-23 season, finished with a career-high 24 points. Sophomore Emoni Bates, the No. 3 recruit from the Class of 2021 who played at Memphis as a freshman, hit 8 of 15 from 3-point range and posted a career-high 36 points to lead Eastern Michigan.

Jackson, who turned 18 years old December 17 and is the highest-rated recruit in program history, was 9 of 19 from the field and hit 4 of 9 from beyond the arc while pulling down nine rebounds.

South Carolina built a 10-point lead in the first half and held a 40-30 advantage at intermission.

Chico Carter Jr. had 15 points for the Gamecocks (7-6). Meechie Johnson added 10 points, six rebounds and three assists.

Eastern Michigan had trouble finding offense outside of Bates, who shot 13 of 25 from the field, including 8 of 15 from distance, and was the only player to reach double-figure scoring. As a team the Eagles were 25 of 63 from the field (39.7%).



GAME 14

Nashville, Tenn. Memorial Gym Jan. 3, 2023 Chico Carter Jr. led South Carolina

with 24 points



GAME 15 Columbia, S.C. Colonial Life Arena Jan. 7, 2023 3:30 p.m. (ET) on SEC Network

NASHVILLE, Tenn. (AP) — Reserve Ezra Manjon scored 24 points and fellow backup Liam Robbins scored 22 points and Vanderbilt used overtime to create safe space for an 84-79 win over South Carolina on Tuesday night.

In an SEC opener for both teams, Vanderbilt (8-6, 1-0) built its largest lead of the game at 82-75 with 21 seconds left in the extra session.

Despite their 22-for-35 effort from the free-throw line, the Commodores went 12 for 15 from the line in overtime to seal it with Manjon and Robbins the only Vandy players going to the line.

Reserve Jordan Wright scored 13 points for Vanderbilt, which saw its bench account for 64 points. Tyrin Lawrence was the only starter to score in double figures with 10 points.

South Carolina tied it at the end of regulation on its frantic final possession when Meechie Johnson found a wide-open Hayden Brown who laid it in underneath the basket without landing on the ground upon the receiving the pass with .3 seconds left.

Johnson recovered the loose ball after Robbins blocked Chico Carter Jr.'s 3-point attempts with a second left. Carter recovered the long rebound after Johnson missed a deep 3 with four seconds left.

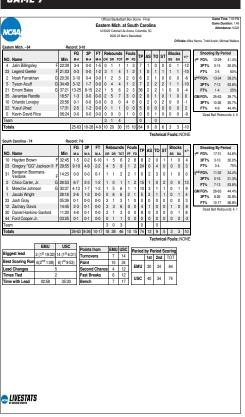
Robbins' put-back basket following Manjon's miss on a reverse-layup attempt put Vanderbilt ahead 63-61 with 3:20 left, its first lead in more than 13 minutes.

Carter scored 24 points, Johnson 18, Gregory Jackson II 13 and Brown 12 for the Gamecocks (7-7, 0-1).

South Carolina coach Lamont Paris was seeking to become the first coach in program history to win his first SEC road opener. The Gamecocks joined the league in 1991-92.

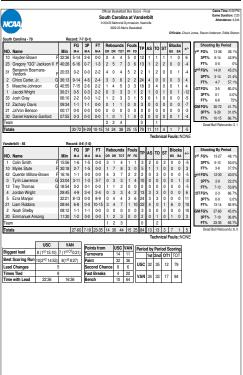
South Carolina host No. 8 Tennessee on Saturday.

GAME 7



GAME 8

😞 LIVESTATS



GAME 9

GAME 9	

THE LAST TIME IN SOUTH CAROLINA BASKETBALL...

AN INDIVIDUAL ...

Scored 20 or more points:	South Carolina: Chico Carter Jr. (24), at Vanderbilt (Jan. 3, 2023), in Nashville, Tenn.
6 120	Opponent: Ezra Manjon (24) & Liam Robbins (22), Vanderbilt (Jan. 3, 2023), in Nashville, Tenn.w
Scored 30 or more points:	South Carolina: Jermaine Couisnard (33) vs. LSU (Feb. 19, 2022) in Columbia, S.C. Opponent: Devontae Shuler (31), vs. Ole Miss (Feb. 13, 2021), in Columbia, S.C.
Scored 35 or more points:	South Carolina: Sindarius Thornwell (44) vs. Alabama (Feb. 7, 2017) in Columbia, S.C.
Scored 35 or more points.	Opponent: Emoni Bates (36), Eastern Michigan (Dec. 30, 2022), in Columbia, S.C.
Scored 40 or more points:	South Carolina: Sindarius Thornwell (44), vs. Alabama (Feb. 7, 2017) in Columbia, S.C.
•	Opponent: Austin Carr (43), Notre Dame (Dec. 30, 1969) in New Orleans, La.
Collected 20 or more rebounds:	South Carolina: Sindarius Thornwell (21), vs. Alabama (Feb. 7, 2017) in Columbia, S.C.
	Opponent: Ekpe Udoh (20), Baylor, (Jan. 2, 2010) in Columbia, S.C.
Collected 15 or more rebounds:	South Carolina: Gregory "GG" Jackson II (16), vs. Western Kentucky (Dec. 22, 2022), in Columbia, S.C.
	Opponent: Henry Coleman III (15), Texas A&M (Jan. 29, 2022) in College Station, Texas
Made 12 or more field goals:	South Carolina: Jermaine Couisnard (12) vs. LSU (Feb. 19, 2022) in Columbia, S.C.
	Opponent: Emoni Bates (13), Eastern Michigan (Dec. 30, 2022), in Columbia, S.C.
Made 10 or more field goals:	South Carolina: Jermaine Couisnard (12), vs. LSU (Feb. 19, 2022) in Columbia, S.C.
	Opponent: Dayvion McKnight (10), Western Kentucky (Dec. 22, 2022), in Columbia, S.C.
Attempted 20 or more field goals:	South Carolina: AJ Lawson (20), at Tennessee (Feb. 17, 2021), in Knoxville, Tenn.
Av. 125 C11 1	Opponent: Iverson Molinar (20), Mississippi State (March 10, 2022) in Tampa, Fla.
Attempted 25 or more field goals:	South Carolina: Sindarius Thornwell (25), vs. Alabama (Feb. 7, 2017) in Columbia, S.C.
Dided 10 company second	Opponent: Emoni Bates (25), Eastern Michigan (Dec. 30, 2022), in Columbia, S.C.
Dished 10 or more assists:	South Carolina: Jermaine Couisnard (10), vs. Miss. State (March 3, 2020) in Columbia, S.C.
	Opponent: Kennedy Chandler (10), No. 22/20 Tennessee (Feb. 5, 2022) in Columbia, S.C.
Swiped 5 or more steals:	South Carolina: Erik Stevenson (6), vs. Princeton (Nov. 12, 2021) in Asheville, N.C.
Blocked 5 or more shots:	Opponent: J.D. Notae (5), Arkansas (March 2, 2021) in Columbia, S.C.
blocked 5 of more shots:	South Carolina: Maik Kotsar (6), vs. North Greenville (Dec. 31, 2018) in Columbia, S.C. Opponent: Liam Robbins (6), Vanderbilt (Jan. 3, 2023), in Nashville, Tenn.
Made 5 or more 3-point field goals:	South Carolina: Meechie Johnson (6), vs. Western Kentucky (Dec. 22, 2022), in Columbia, S.C.
wade 9 of more 9-point net goals.	Opponent: Emoni Bates (8), Eastern Michigan (Dec. 30, 2022), in Columbia, S.C.
Attempted 8 or more 3-point field goals:	South Carolina: Meechie Johnson (11), vs. Western Kentucky (Dec. 22, 2022), in Columbia, S.C.
Attempted o of more 5 point new goals.	Opponent: Emoni Bates (15), Eastern Michigan (Dec. 30, 2022), in Columbia, S.C.
Made 10 or more free throws:	South Carolina: AJ Lawson (12), vs. Cleveland State (Nov. 15, 2019) in Columbia, S.C.
	Opponent: Liam Robbins (10), Vanderbilt (Jan. 3, 2023), in Nashville, Tenn.
Attempted 15 or more free throws:	South Carolina: Chris Silva (16), vs. Georgia (March 9, 2019) in Columbia, S.C.
1	Opponent: Liam Robbins (15), Vanderbilt (Jan. 3, 2023), in Nashville, Tenn.
Played all 40 minutes of regulation:	South Carolina: AJ Lawson, at LSU (Jan. 16, 2021) in Baton Rouge, La.
	Opponent: Dwight Murray, Jr., Rider (Nov. 28, 2021) in Columbia, S.C.
A player hit a last-second shot (within 3 se	econds) to win a game: South Carolina: Chico Carter Jr. (10-foot transition jumper), vs. Clemson, (Nov. 11, 2022), in Columbia, S.C.
	Opponent: JJ Frazier (Free Throws), Georgia (March 11, 2016) in Nashville, Tenn.
A player had a double-double:	South Carolina: Gregory "GG" Jackson II (12 points, 16 rebounds), vs. Western Kentucky (Dec. 22, 2022), in Columbia, S.C.
	Opponent: Tolu Smith (20 points, 12 rebounds), Mississippi State (March 10, 2022) in Tampa, Fla.
	uth Carolina: Maik Kotsar (19 points, 10 rebounds) & Keyshawn Bryant (16 points, 10 rebounds), vs. Georgia (Feb. 26, 2020) in Columbia, S.C.
	colas Claxton (13 points, 10 rebounds) & Derek Ogbeide (11 points, 10 rebounds), Georgia (March 9, 2019) in Columbia, S.C
A player had a triple-double:	South Carolina: Sam Muldrow (16 points, 14 rebounds, 10 blocks) vs. Vanderbilt (Jan. 8, 2011) in Columbia, S.C.
	Opponent: Daniel Hackett (Southern California - 22 points, 10 rebounds, 10 assists) (Nov. 17, 2007) in Columbia, S.C.
	e-double in South Carolina history (Chuck Eidson (25 points, 10 rebounds, 10 assists) vs. SC State (Nov. 29, 2002) in Columbia, S.C
Scored 30 or more points in back-to-back	
Second 25 on more sectors in body of 1	33 vs. Georgia (Jan. 30, 2010) in Columbia, S.C.
Scored 25 or more points in back-to-back	
	30 vs. Texas A&CM (Jan. 6, 2021)

A TEAM ...

Scored 100 or more points:	South Carolina: 105 vs. Army (Dec. 22, 2021) in Columbia, S.C.
	Opponent: 101, Arkansas (March 2, 2021) in Columbia, S.C.
Scored 50 points or less:	South Carolina: 46, at Tennessee (Jan. 11, 2022) in Knoxville, Tenn.
	Opponent: 32, Wyoming (Nov. 10, 2019) in Columbia, S.C.
Scored 50 points in a half:	South Carolina: 61 (1st half), vs. Army (Dec. 22, 2021) in Columbia, S.C.
	Opponent: 56 (2nd half), Kentucky (March 6, 2021) in Lexington, Ky.
Failed to score 25 points in a half:	South Carolina: 18 (1st half), vs. East Carolina (Dec. 17, 2022), in Greenville, S.C.
	Opponent: 24 (2nd half), Presbyterian (Dec. 11, 2022), in Columbia, S.C.

Collected 50 or more rebounds:	South Carolina: 51, vs. Western Kentucky (Dec. 22, 2022), in Columbia, S.C. Opponent: 51, Clemson (Dec. 18, 2021) in Clemson, S.C.
Shot 60% or better from the field:	South Carolina: 60.0% (39-65), vs. High Point (March 15, 2016) in Columbia, S.C. Opponent: 69.6% (32-46) Missouri (Feb. 28, 2013) in Columbia, S.C.
Shot 50% or better from the field:	South Carolina: 51.0% (26-51), vs. LSU (Feb. 19, 2022) in Columbia, S.C.
Shot less than 30% from the field:	Opponent: 50.0% (22-44), East Carolina (Dec. 17, 2022), in Greenville, S.C. South Carolina: 28.3% (17-60), vs. Mississippi State (March 10, 2022) in Tampa, Fla.
Shot 50% or better from 3-point range (at least 10 attempts):	Opponent: 27.3% (15-55), Texas A&M (Feb. 8, 2020) in Columbia, S.C. South Carolina: 53.3% (8-15), vs. Army (Dec. 22, 2021) in Columbia, S.C.
Shot 20% or less from 3-point range (at least 10 attempts):	Opponent: 51.9% (14-27), No. 22/20 Tennessee, (Feb. 5, 2022), in Columbia, S.C. South Carolina: 17.6% (3-17), at Vanderbilt (Jan. 8, 2022) in Nashville, Tenn.
Dished 20 or more assists:	Opponent: 13.6% (3-22), Western Kentucky (Dec. 22, 2022), in Columbia, S.C. South Carolina: 21, at Georgia (Feb. 14, 2022) in Athens, Ga.
	Opponent: 21, George Washington (Nov. 30, 2022), in Washington, D.C.
Made 35 or more shots:	South Carolina: 45, vs. Allen (Dec. 14, 2021) in Columbia, S.C. Opponent: 35, Colorado State (Nov. 17, 2022) in Charleston, S.C.
Attempted 80 or more shots:	South Carolina: 82, vs. No. 5/4 Kentucky, (Feb. 8, 2022) in Columbia, S.C. Opponent: 83, LSU (Feb. 10, 1996) in Columbia, S.C.
Attempted 70 or more shots:	South Carolina: 72, at Vanderbilt (Jan. 3, 2023), in Nashville, Tenn. Opponent: 72, Army (Dec. 22, 2021) in Columbia, S.C.
Made 10 or more 3-pointers:	South Carolina: 10, at UAB (Dec. 14, 2022), in Birmingham, Ala.
Did not make a 3-pointer:	Opponent: 10, Eastern Michigan (Dec. 30, 2022), in Columbia, S.C. South Carolina: vs. USC Upstate (Nov. 6, 2018) in Columbia
Attempted 30 or more 3-pointers:	Opponent: Mississippi State (Feb. 23, 2022) in Columbia, S.C. South Carolina: 31, at Georgetown (Dec. 3, 2022), in Washington, D.C.
	Opponent: 35, Wofford (Nov. 23, 2021) in Columbia, S.C.
Attempted 25 or more 3-pointers:	South Carolina: 29, at Vanderbilt (Jan. 3, 2023), in Nashville, Tenn. Opponent: 28, Eastern Michigan (Dec. 30, 2022), in Columbia, S.C.
Made 30 or more free throws:	South Carolina: 35, vs. Alabama (Feb. 7, 2017) in Columbia, S.C. Opponent: 34, Ole Miss (Feb. 13, 2021) in Columbia, S.C.
Attempted 40 or more free throws:	South Carolina: 50, vs. Alabama (Feb. 7, 2017) in Columbia, S.C.
Swiped 15 or more steals:	Opponent: 44, Ole Miss (Feb. 13, 2021) in Columbia, S.C. South Carolina: 15, at Georgia (Feb. 27, 2021) in Athens, Ga.
Blocked 12 or more shots:	Opponent: 17, Western Kentucky (Nov. 14, 2021) in Asheville, N.C. South Carolina: 12, vs. Coastal Carolina (Nov. 30, 2018) in Coulmbia, S.C.
Blocked 8 or more shots:	Opponent: 12, Florida (Feb. 3, 2021) in Gainesvlle, Fla. South Carolina: 8, vs. Army (Dec. 22, 2021) in Columbia, S.C.
	Opponent: 11, Florida (Jan. 15, 2022) in Columbia, S.C.
Won by 30 or more points:	South Carolina: 30, vs. Army (Dec. 22, 2021) in Columbia, S.C. Opponent: 32, Colorado State (Nov. 17, 2022) in Charleston, S.C.
Won by 20 or more points:	South Carolina: 30, vs. Army (Dec. 22, 2021) in Columbia, S.C. Opponent: 24, George Washington (Nov. 30, 2022), in Washington, D.C.
Played a single overtime game:	Win: 74-71, at Georgetown (Dec. 3, 2022), in Washington, D.C.
Played a double overtime game:	Loss: 84-79 at Vanderbilt (Jan. 3, 2023), in Nashville, Tenn. Win: 87-85 vs. WKU (Nov. 27, 2010) in Bowling Green, Ky.
South Carolina played a No. 1 Team in the country:	Loss: 98-88 vs. Louisville (Feb. 20, 1988) in Columbia, S.C. Win: 68-62 vs. No. 1/1 Kentucky (Jan. 26, 2010) in Columbia, S.C.
South Carolina played a top-5 opponent:	Loss: 85-73 loss to No. 1/1 Tennessee (Feb. 13, 2019) in Knoxville, Tenn. Win: 68-62 vs. No. 1/1 Kentucky, (Jan. 26, 2010) in Columbia, S.C.
	Loss: 86-76 loss to No. 5/4 Kentucky, (Feb. 8, 2022) in Columbia, S.C.
South Carolina played a top-10 opponent:	Win: 81-78 win vs. No. 10/12 Kentucky (Jan. 15, 2020) in Columbia, S.C. Loss: 81-66 loss vs. No. 9/9 Auburn (Jan. 4, 2022) in Columbia, S.C.
South Carolina played a top-25 opponent:	Win: 77-62 win at No. 22/23 Florida (Feb. 3, 2021) in Gainesvlle, Fla. Loss: 81-57 loss vs. No. 22/20 Tennessee (Feb. 5, 2022) in Columbia, S.C
South Carolina defeated a ranked opponent:	Home: 81-78 win vs. No. 10/12 Kentucky (Jan. 15, 2020) in Columbia, S.C.
	Away: 77-62 win at Florida (Feb. 3, 2021) in Gainesvlle, Fla. Neutral: 77-70 vs. No. 20/17 Florida (March 26, 2017) in New York City
	SEC Home: 81-78 win vs. No. 10/12 Kentucky (Jan. 15, 2020) in Columbia, S.C. SEC Away: 77-72 win at No. 20/22 Florida (Jan. 24, 2018) in Gainesville, Fla.
	Non-conference away: 70-59 win at No. 9/7 Virginia (Dec. 22, 2019) in Charlottesville, Va.
South Carolina defeated a top-10 opponent:	Home: 81-78 win vs. No. 10/12 Kentucky (Jan. 15, 2020) in Columbia, S.C.
	Away: 70-59 win at No. 9/7 Virginia (Dec. 22, 2019) in Charlottesville, Va. Neutral: 88-81 win vs. No. 7/7 Duke (March 19, 2017) in Greenville, S.C.
A South Carolina win opened the season:	Home: 80-77 win vs. SC State (Nov. 8, 2022), in Columbia, S.C.
	Away: 73-52 win at Wofford (Nov. 10, 2017) in Spartanburg, S.C.
South Carolina opened SEC play:	Neutral: 74-61 win vs. Chaminade (Nov. 19, 2001) in Maui, Hawaii (Maui Invite) Home: 81-66 loss vs. Auburn (Jan. 4, 2022) in Columbia, S.C.
Sound Should of Should be pray.	Away: 84-79 OT loss at Vanderbilt (Jan. 3, 2023), in Nashville, Tenn.

JA'VON BENSON JUH-Von 21

Jr. • Forward • 6-7 • 253 • Columbia, S.C. // Ridge View

CAREER HIGHS

Single Game Highs		
Statistic	Value	
Points	8	vs Allen 12/14/21
Rebounds	8	vs USC Upstate 11/09/21
Assists	2	vs Florida A&M 01/02/21
Steals	1	at Clemson 12/18/21, vs Tennessee 02/05/22
Blocks	2	vs Army West Point 12/22/21
FG Made	3	vs Allen 12/14/21, at Clemson 12/18/21
FG Attempts	6	vs Allen 12/14/21, at Clemson 12/18/21
3FG Made	1	vs Florida A&M 01/02/21, at George Washington 11/30/22
3FG Attempts	2	4 times
FT Made	2	vs Allen 12/14/21
FT Attempts	4	vs Florida A&M 01/02/21, vs Allen 12/14/21

	`22-23	Career
Double-figure scoring	-	-
Double-figure rebounding	-	-
Double-double	-	-
2+ blocks	-	1
Team high scoring	-	-
Team high rebounding	-	1
Team high blocks	-	1
Team high assists	-	1
Team high steals	-	1

2022-23 GAME-BY-GAME

				Tota	al	3-Pointers		Free throws		Rebounds										
Opponent	Date	GS	MIN	FG-FGA	PCT	3FG-3FGA	РСТ	FT-FTA	РСТ	OFF	DEF	тот	AVG	PF	A	то	BLK	STL	PTS	AVG
vs Colorado St.	11/17/2022		04:43	0-4	.000	0-2	.000	0-0	.000	0	2	2	2.0	1	0	0	0	0	0	0.0
at George Washington	11/30/2022		04:34	1-2	.500	1-2	.500	0-0	.000	0	1	1	1.5	0	0	0	0	0	3	1.5
Totals		0	09:17	1-6	.167	1-4	.250	0-0	.000	0	3	3	1.5	1	0	0	0	0	3	1.5

Player Averages

Games Played	Minutes/ game	Points/ game	FG Pct	3FG Pct	FT Pct	Rebounds/ game	Assists/ game	Turnovers/ game	Assist/Turnover ratio	Steals/ game	Blocks/ game
2	4.6	1.5	16.7	25.0	0.0	1.5	0.0	0.0	0.0	0.0	0.0

includes led, or shared team high



INSTAGRAM: jbreeezzy TWITTER: @jbrezzzzy

PLAYER BIO

2022-23

• Saw first action of the season vs. Colorado State (Nov. 17)

2021-22

• Played in six games, averaging 3.3 points and 4.2 rebounds per contest

• Had six points and five rebounds in season-high 17 minutes at Clemson (Dec. 18)

• Scored career-high eight points vs. Allen (Dec. 14) ; went 3-for-6 from the floor

• Pulled down a career-high eight rebounds in season-opening win vs. USC Upstate (Nov. 9)

CAREER HIGHLIGHTS

> Saw action in three games during rookie season (2020-21)

> Helped high school team post back-to-back state championships during junior and senior seasons

> Averaged 17.5 points and 11.2 rebounds per game as a senior en route to Class 4A Player of the Year honors

PERSONAL

> Son of James Benson and Rennè Outen-Pinckney

> Has four brothers, Kwali, Michael, Miles and Mali, and a sister, La'La

> Credits Lebron James as his inspiration in his basketball career

- > His advice to young people is to "be yourself and be you!"
- > After basketball, would like to be a coach
- > Began playing basketball at the age of five
- > Chose South Carolina because "they believed in my academic and
- athletic abilities"
- > Major is undecided

CAREER STATS

				Field G	ioals	3-Poir	3-Point		F-Throws		Rebounds									
SEASON	TEAM	GP-GS	MIN/AVG	FG-FGA	FG%	3FG-3FGA	3FG%	FT-FTA	FT%	OFF	DEF	тот	AVG	PF-FO	A	то	BLK	STL	PTS	AVG
2020-21	USC	3-0	23/7.7	2-7	.286	1-3	.333	1-4	.250	3	3	6	2.0	1-0	2	0	1	0	6	2.0
2021-22	USC	6-0	57/9.6	9-22	.409	0-4	.000	2-6	.333	7	18	25	4.2	10-0	2	8	5	2	20	3.3
2022-23	USC	2-0	9/4.6	1-6	.167	1-4	.250	0-0	.000	0	3	3	1.5	1-0	0	0	0	0	3	1.5
TOTA	4L	11-0	90/8.2	12-35	.343	2-11	.182	3-10	.300	10	24	34	3.1	12-0	4	8	6	2	29	2.6

BENJAMIN BOSMANS-VERDONK BOSE-mans-ver-DONK

RJr. • Forward • 6-9 • 250 • Lommel, Belgium // Illinois // KA Pegasus

CAREER HIGHS

Single Game Hig	lhs	
Statistic	Value	
Points	8	vs Arkansas St. 11/12/21, vs Michigan St. 01/25/22, vs USC Upstate 11/25/22
Rebounds	10	vs Jackson St. 11/09/21, vs Arkansas St. 11/12/21
Assists	6	vs UTRGV 11/26/21
Steals	2	vs Hampton 11/23/19, vs Purdue 01/17/22, vs USC Upstate 11/25/22
Blocks	2	vs The Citadel 11/20/19
FG Made	4	vs Michigan St. 01/25/22, vs USC Upstate 11/25/22
FG Attempts	7	vs Michigan St. 01/25/22, vs USC Upstate 11/25/22
3FG Attempts	1	vs Nicholls 11/05/19, vs The Citadel 11/20/19
FT Made	4	vs Furman 11/20/22
FT Attempts	5	vs Furman 11/20/22

	`22-23	Career
Double-figure scoring	-	-
Double-figure rebounding	-	2
Double-double	-	-
5+ assists	-	1
2+ blocks	-	1
Team high scoring	-	-
Team high rebounding	1	1*
Team high blocks	2	2*
Team high assists	1	1*

includes led, or shared team high *at Carolina only

2022-23 GAME-BY-GAME

				Tot	əl	3-Point	arc	Free t	hrowe		Rebo	und								
				-																
Opponent	Date	GS	MIN	FG-FGA	PCT	3FG-3FGA	PCT	FT-FTA	PCT	OFF	DEF	тот	AVG	PF	Α	то	BLK	STL	PTS	AVG
Clemson	11/11/2022	*	15:28	1-1	1.000	0-0	.000	0-0	.000	1	3	4	4.0	4	2	7	0	0	2	2.0
vs Colorado St.	11/17/2022	*	20:49	1-3	.333	0-0	.000	0-0	.000	2	1	3	3.5	4	2	1	0	0	2	2.0
vs Davidson	11/18/2022	*	23:51	1-5	.200	0-0	.000	1-2	.500	2	4	6	4.3	3	2	1	0	1	3	2.3
vs Furman	11/20/2022	*	19:24	0-0	.000	0-0	.000	4-5	.800	2	2	4	4.3	0	1	1	0	0	4	2.8
USC Upstate	11/25/2022	*	29:52	4-7	.571	0-0	.000	0-0	.000	3	4	7	4.8	2	4	2	1	2	8	3.8
at George Washington	11/30/2022	*	19:38	1-6	.167	0-0	.000	1-4	.250	5	1	6	5.0	0	2	1	0	1	3	3.7
at Georgetown	12/03/2022	*	19:20	2-4	.500	0-0	.000	0-1	.000	5	1	6	5.1	4	2	2	0	0	4	3.7
Presbyterian	12/11/2022	*	08:52	2-4	.500	0-0	.000	0-0	.000	2	0	2	4.8	3	0	3	1	1	4	3.8
at UAB	12/14/2022	*	23:19	2-5	.400	0-0	.000	1-1	1.000	3	2	5	4.8	1	2	0	0	1	5	3.9
vs East Carolina	12/17/2022	*	15:53	2-3	.667	0-0	.000	2-3	.667	2	1	3	4.6	1	0	1	0	1	6	4.1
Western Ky.	12/22/2022	*	12:13	2-3	.667	0-0	.000	0-0	.000	4	1	5	4.6	4	0	1	0	0	4	4.1
Eastern Mich.	12/30/2022	*	14:23	0-0	.000	0-0	.000	0-1	.000	1	1	2	4.4	2	2	3	1	0	0	3.8
at Vanderbilt	01/03/2023	*	20:33	0-2	.000	0-0	.000	2-2	1.000	4	0	4	4.4	5	1	2	0	0	2	3.6
Totals		13	243:36	18-43	.419	0-0	.000	11-19	.579	36	21	57	4.4	33	20	25	3	7	47	3.6

	Player A	verages										
Games Minutes/ Points/ Played game game			FG Pct	3FG Pct	FT Pct	Rebounds/ game	Assists/ game	Turnovers/ game	Assist/Turnover ratio	Steals/ game	Blocks/ game	
	13	18.7	3.6	41.9	0.0	57.9	4.4	1.5	1.9	0.8	0.5	0.2

PLAYER BIO

2022-23

- Had four points, six rebounds and two assists in just 19 minutes of action in a comeback, road win at Georgetown (Dec. 3)
- Matched career high with eight points, adding seven rebounds and a team-high four assists in victory over USC Upstate (Nov. 25); also had pair of steals and a block; led the team with a +/- of 22 in his 30 minutes on the floor
 - Pulled down season-high six rebounds vs. Davidson (Nov. 18)
 - Made Gamecock debut in 60-58 win vs. Clemson (Nov. 11)

PRE-SOUTH CAROLINA

- Saw limited action in 41 games with two starts in three seasons at Illinois (2019-22)
- Played in a career-high 24 games for the Illini in 2021-22, averaging 1.6 points and 2.1 rebounds in 7.8 minutes per contest
- Shot 47.2 percent (17-for-36) from the floor in redshirt sophomore season at Illinois

• Was on pair of NCAA Tournament teams (2021, 2022) and a member of the 2021 Big Ten Tournament Champions and 2022 Big Ten Regular Season Co-Champions

• Scored career high eight points twice: vs. Arkansas State (11/12/21) and vs. Michigan State (1/25/22)

• Pulled down career-high 10 rebounds in back-to-back games to open the 2021-22 season vs. Jackson State (11/9/21) and Arkansas State (11/12/21)


• Dished out a career-high six assists vs. Texas-Rio Grande Valley (11/26/21)

PERSONAL

- Son of Rony Verdonk and Luana Bosmans
- Has a younger brother, Mauro
- Played handball, soccer and swam competitively growing up
- List playing the piano as one of his hobbies
- Graduated from Illinois in three years with a degree in psychology
 Currently enrolled in the University of South Carolina School of Law

CAREER STATS

				Field G	oals	3-Poir	nt	F-Thr	ows		Rebo	ounds	;						Sco	ring
SEASON	TEAM	GP-GS	MIN/AVG	FG-FGA	FG%	3FG-3FGA	3FG%	FT-FTA	FT%	OFF	DEF	тот	AVG	PF-FO	Α	то	BLK	STL	PTS	AVG
2019-20	Illini	9-0	57/6.3	4-11	.364	0-2	.000	3-4	.750	6	4	10	1.1	6-0	6	5	2	3	11	1.2
2020-21	Illini	8-0	18/2.2	1-3	.333	0-0	.000	0-0	.000	1	2	3	0.4	0-0	0	1	0	0	2	0.3
2021-22	Illini	24-2	186/7.8	17-36	.472	0-0	.000	5-17	.294	25	26	51	2.1	33-0	15	5	0	7	39	1.6
2022-23	USC	13-13	244/18.7	18-43	.419	0-0	.000	11-19	.579	36	21	57	4.4	33-1	20	25	3	7	47	3.6
TOTAL FO	R USC	13-13	244/18.7	18-43	.419	0-0	.000	11-19	.579	36	21	57	4.4	33-1	20	25	3	7	47	3.6
TOTA	AL .	54-15	505/9.3	40-93	.430	0-2	.000	19-40	.475	68	53	121	2.2	72-1	41	36	5	17	99	1.8



TWITTER: @BosmansVerdonk

HAYDEN BROWN 10

Gr. • Forward • 6-5 • 234 • Greer, S.C. // The Citadel // Byrnes HS (Duncan, S.C.)

CAREER HIGHS

Single Game Highs		
Statistic	Value	
Points	37	vs Chattanooga 01/09/21
Rebounds	21	vs Columbia Int'l 12/07/20
Assists	7	vs Columbia Int'l 12/07/20
Steals	4	4 times
Blocks	3	vs Davidson 11/18/22
FG Made	13	vs Columbia Int'l 12/07/20, vs Samford 02/05/22
FG Attempts	26	vs South Carolina St. 12/20/21
3FG Made	7	vs Chattanooga 01/09/21
3FG Attempts	10	vs Chattanooga 01/09/21
FT Made	11	at Longwood 12/19/20, vs Mercer 01/17/22
FT Attempts	14	vs Mercer 01/17/22

SUPERLATIVES 22-23 Double-figure scoring 9 Double-figure rebounding D 2 T Т Te Te

*at Carolina only

2022-23 GAME-BY-GAME

				Tota	al	3-Point	ers	Free t	nrows		Rebo	unds	5							
Opponent	Date	GS	MIN	FG-FGA	РСТ	3FG-3FGA	PCT	FT-FTA	PCT	OFF	DEF	тот	AVG	PF	Α	то	BLK	STL	PTS	AVG
South Carolina St.	11/08/2022	*	26:44	6-10	.600	0-1	.000	9-12	.750	1	4	5	5.0	4	0	0	1	1	21	21.0
Clemson	11/11/2022	*	27:22	3-12	.250	2-6	.333	1-2	.500	3	3	6	5.5	4	1	3	0	1	9	15.0
vs Colorado St.	11/17/2022	*	17:45	2-5	.400	1-3	.333	0-0	.000	0	6	6	5.7	4	1	2	1	0	5	11.7
vs Davidson	11/18/2022	*	31:42	3-14	.214	0-5	.000	4-4	1.000	1	3	4	5.3	3	0	4	3	2	10	11.3
vs Furman	11/20/2022	*	34:04	2-5	.400	1-4	.250	0-2	.000	1	4	5	5.2	3	1	4	1	1	5	10.0
USC Upstate	11/25/2022	*	30:20	6-9	.667	0-1	.000	3-3	1.000	3	6	9	5.8	5	2	1	0	2	15	10.8
at George Washington	11/30/2022	*	28:27	4-8	.500	0-1	.000	0-0	.000	0	5	5	5.7	1	1	5	1	1	8	10.4
at Georgetown	12/03/2022	*	36:23	6-10	.600	3-5	.600	1-2	.500	2	6	8	6.0	5	1	1	0	0	16	11.1
Presbyterian	12/11/2022	*	35:18	6-11	.545	2-4	.500	0-0	.000	0	3	3	5.7	1	3	1	0	0	14	11.4
at UAB	12/14/2022	*	36:24	5-12	.417	1-5	.200	2-4	.500	0	4	4	5.5	3	1	1	0	0	13	11.6
vs East Carolina	12/17/2022	*	38:52	6-11	.545	0-3	.000	3-3	1.000	2	3	5	5.5	2	0	3	0	0	15	11.9
Western Ky.	12/22/2022	*	33:08	3-14	.214	0-6	.000	5-9	.556	4	1	5	5.4	4	1	3	0	1	11	11.8
Eastern Mich.	12/30/2022	*	32:45	1-5	.200	0-2	.000	6-10	.600	1	5	6	5.5	2	2	0	1	1	8	11.5
at Vanderbilt	01/03/2023	*	32:36	5-14	.357	2-6	.333	0-0	.000	0	4	4	5.4	5	1	1	1	1	12	11.6
Totals		14	441:50	58-140	.414	12-52	.231	34-51	.667	18	57	75	5.4	46	15	29	9	11	162	11.6

Player Averages

Games Played	Minutes/ game	Points/ game	FG Pct	3FG Pct	FT Pct	Rebounds/ game	Assists/ game	Turnovers/ game	Assist/Turnover ratio	Steals/ game	Blocks/ game
14	31.6	11.6	41.4	23.1	66.7	5.4	1.1	2.1	0.5	0.8	0.6

Double-double	-	28
+ blocks	1	5
Team high scoring	2	2*
Team high rebounding	2	2
eam high blocks	3	3
leam high steals	5	5*

includes led, or shared team high



INSTAGRAM: haybrochill TWITTER: @haybrochill

PLAYER BIO

Career

74

29

2022-23

• Had season-high 16 points and pulled down eight rebounds in comeback road win at Georgetown (Dec. 3)

- · Scored 15 points and led team with nine rebounds in victory vs. USC Upstate (Nov. 25)
- Had 10 points, four rebounds and a career-high three blocks vs. Davidson (Nov. 18)

• Shined in Gamecock debut with game-high 21 points in an 80-77 win over SC State (Nov. 8)

PRE-SOUTH CAROLINA

• In 111 career games at The Citadel (2017-2022), averaged 12.6 points, 6.7 rebounds and 1.7 assists while shooting 50.1 percent (516-of-1030) from the floor

· Scored 1,402 career points for The Citadel over five seasons, which is the seventh-most in program history

· Became the second player in The Citadel's program history to score 1,400 points and collect 700 rebounds

Two-time First Team All-Southern Conference selection (2021, 2022)

• Nearly averaged a double-double during the 2021-22 season, averaging 18.8 points and 9.5 rebounds per game

• Averaged a double-double in 2020-21 with 18.8 points and 10.5 rebounds per game

· Scored 20 or more points in 24 career games, including 30 points or more on four different occasions

• Notched 28 career double-doubles for The Citadel, which is a program record

· Grabbed 10 or more rebounds 29 times over the course of five seasons

• Scored 20 points or more and grabbed 10 or more rebounds 13 times at The Citadel

• A standout off the court in the classroom, Brown made the Dean's List five times at The Citadel and was a three-time SoCon Honor Roll selection

PERSONAL

• Son of Jeff and Jackie

• Has a brother, Janson, who played lacrosse at Lincoln Memorial University

• Earned a degree in business administration from The Citadel

CAREER STATS

				Field Go	als	3-Poi	nt	F-Thro	ws		Rebo	unds	;						Scol	ring
SEASON	TEAM	GP-GS	MIN/AVG	FG-FGA	FG%	3FG-3FGA	3FG%	FT-FTA	FT%	OFF	DEF	тот	AVG	PF-FO	Α	то	BLK	STL	PTS	AVG
2017-18	Cit	29-9	390/13.4	56-130	.431	12-43	.279	26-37	.703	22	57	79	2.7	55-3	26	31	6	23	150	5.2
2018-19	Cit	22-13	437/19.9	63-128	.492	15-52	.288	17-22	.773	46	65	111	5.0	68-4	19	28	8	23	158	7.2
2019-20	Cit	6-5	112/18.7	31-57	.544	8-19	.421	10-14	.714	4	16	20	3.3	13-0	7	16	2	8	80	13.3
2020-21	Cit	24-24	755/31.5	159-313	.508	26-91	.286	107-152	.704	55	197	252	10.5	67-3	67	60	9	27	451	18.8
2021-22	Cit	30-30	964/32.1	207-402	.515	33-116	.284	116-185	.627	67	219	286	9.5	74-3	68	68	5	33	563	18.8
2022-23	USC	14-14	442/31.6	58-140	.414	12-52	.231	34-51	.667	18	57	75	5.4	46-3	15	29	9	11	162	11.6
TOTAL FO	OR USC	14-14	442/31.6	58-140	.414	12-52	.231	34-51	.667	18	57	75	5.4	46-3	15	29	9	11	162	11.6
тоти	AL	125-95	3101/24.8	574-1170	.491	106-373	.284	310-461	.672	212	611	823	6.6	323-16	202	232	39	125	1564	12.5

2 CHICO CARTER JR.

Sr. • Guard • 6-3 • 192 • Columbia, S.C. // Murray State // Cardinal Newman School (Columbia, S.C.)

CAREER HIGHS

Statistic	Value	
Points	27	at Tennessee Tech 02/27/21
Rebounds	6	at Vanderbilt 01/03/23
Assists	9	vs Brescia 11/16/19
Steals	3	4 times
Blocks	1	8 times
FG Made	9	5 times
FG Attempts	18	at Tennessee Tech 02/27/21
3FG Made	6	vs Davidson 11/18/22
3FG Attempts	8	at Georgetown 12/03/22, vs Davidson 11/18/22
FT Made	9	at Clemson 12/18/21
FT Attempts	10	at Clemson 12/18/21

SUPERLATIVES		
	'22-23	Career
Double-figure scoring	7	35
Double-figure rebounding	-	-
Double-double	-	-
3+ assists	5	24
2+ steals	3	21
Team high scoring	4	16
Team high rebounding	-	-
Team high assists	2	2
Team high steals	6	6*

includes led, or shared team high * indicates at South Carolina

2022-23 GAME-BY-GAME

				Tota	al	3-Point	ters	Free t	hrows		Rebo	unds	5							
Opponent	Date	GS	MIN	FG-FGA	PCT	3FG-3FGA	РСТ	FT-FTA	РСТ	OFF	DEF	тот	AVG	PF	Α	то	BLK	STL	PTS	AVG
South Carolina St.	11/08/2022	*	37:40	2-11	.182	0-4	.000	1-3	.333	0	0	0	0.0	2	3	0	0	1	5	5.0
Clemson	11/11/2022	*	30:57	6-9	.667	4-6	.667	0-0	.000	0	1	1	0.5	0	3	3	0	2	16	10.5
vs Colorado St.	11/17/2022	*	28:33	2-9	.222	1-4	.250	0-0	.000	0	2	2	1.0	1	1	3	0	0	5	8.7
vs Davidson	11/18/2022	*	39:04	9-14	.643	6-8	.750	2-3	.667	0	4	4	1.8	2	2	2	0	0	26	13.0
vs Furman	11/20/2022	*	32:28	7-11	.636	3-4	.750	0-0	.000	0	2	2	1.8	1	2	2	0	0	17	13.8
at George Washington	11/30/2022	*	27:51	4-8	.500	3-4	.750	2-2	1.000	1	0	1	1.7	1	1	1	0	0	13	13.7
at Georgetown	12/03/2022	*	32:36	3-10	.300	1-8	.125	0-0	.000	1	2	3	1.9	1	3	3	0	0	7	12.7
Presbyterian	12/11/2022	*	36:28	2-4	.500	2-4	.500	0-0	.000	2	2	4	2.1	1	0	1	0	2	6	11.9
at UAB	12/14/2022	*	32:05	4-7	.571	4-4	1.000	1-2	.500	0	1	1	2.0	1	1	1	0	0	13	12.0
vs East Carolina	12/17/2022	*	21:51	2-7	.286	1-4	.250	0-1	.000	0	1	1	1.9	2	1	1	0	1	5	11.3
Western Ky.	12/22/2022	*	25:14	3-5	.600	1-2	.500	1-2	.500	0	1	1	1.8	4	3	0	0	0	8	11.0
Eastern Mich.	12/30/2022	*	28:53	6-7	.857	2-3	.667	1-2	.500	1	0	1	1.8	1	1	0	0	2	15	11.3
at Vanderbilt	01/03/2023	*	36:13	9-14	.643	4-6	.667	2-4	.500	3	3	6	2.1	2	4	0	0	0	24	12.3
Totals		13	409.53	59-116	.509	32-61	.525	10-19	.526	8	19	27	2.1	19	25	17	0	8	160	12.3

Player Averages

Games Played	Minutes/ game	Points/ game	FG Pct	3FG Pct	FT Pct	Rebounds/ game	Assists/ game	Turnovers/ game	Assist/Turnover ratio	Steals/ game	Blocks/ game
13	31.5	12.3	50.9	52.5	52.6	2.1	1.9	1.3	1.5	0.6	0.0

PLAYER BIO

2022-23

• Missed Upstate game (Nov. 25) with ankle injury

• Went 7-of-11 and 3-for-4 from distance, scoring 17 points vs. Furman (Nov. 20) in the team's final game of the Charleston Classic

Had season-high 26 points vs. Davidson (Nov. 18), with six makes on eight attempts from behind the arc (both career highs)
Hit game-winning bucket with 0.9 seconds left to knockoff in-state rival Clemson (Nov. 11), 60-58 ; had game-high 16 points and was 4-of-6 from 3

2021-22

Saw action in 24 games, making his lone start in a 105-75 rout of Army (Dec. 22); was 7-of-13 from the field and had 20 points
Averaged 4.2 points per game in limited minutes

• Scored season-high 21 points at Clemson (Dec. 18) ; went 9-of-

10 at the free throw line (both career highs) in the gameHad one double figure outing in SEC play, scoring 12 points vs. Florida (Jan. 15) on 5-of-9 shooting

PRE-SOUTH CAROLINA

• Earned two letters at Murray State, averaging 9.7 points, 1.6 rebounds and 2.1 assists in 21.3 minutes per game (48 games played)

• As a sophomore for the Racers, started the final nine games of the season, averaging 16.9 points during the stretch, hitting 51.8 percent (57-110) of his attempts from the field

• As a freshman, saw action in 22 games, averaging 6.3 points per game with 51 assists on the year

• Played high school basketball at Cardinal Newman School where he left the school's all-time leading scorer (1,868 points)

• Averaged 24.5 points, 5.6 rebounds and 4.0 assists per game as a senior when he helped Cardinal Newman to the state title

PERSONAL

• Son of Chico Sr. and Kitty Carter

• Has a sister, Cierra

• Both parents played basketball at Morris College, and his sister played basketball at Furman University

• Cierra had a standout career on the court for Furman (2015-18), earning several postseason accolades

After basketball, he would like to coach, or own his own business
Chose South Carolina because "I'm from Columbia, so when I got the opportunity to come back I couldn't pass it up. Coach Martin and I had a relationship coming out of high school, so that played a part in my coming to South Carolina as well."

A sociology major

CAREER STATS

				Field G	oals	3-Point		F-Thre	ows		Rebo	unds							Sco	ring
SEASON	TEAM	GP-GS	MIN/AVG	FG-FGA	FG%	3FG-3FGA	3FG%	FT-FTA	FT%	OFF	DEF	тот	AVG	PF-FO	Α	то	BLK	STL	PTS	AVG
2019-20	MUR	22-2	396/18.0	48-108	.444	13-34	.382	29-33	.879	3	31	34	1.5	39-0	51	34	3	13	138	6.3
2020-21	MUR	26-9	626/24.1	122-240	.508	46-104	.442	39-48	.813	3	41	44	1.7	36-0	50	52	3	29	329	12.7
2021-22	USC	24-1	228/9.5	35-86	.407	11-29	.379	19-23	.826	1	12	13	0.5	13-0	14	19	2	10	100	4.2
2022-23	USC	13-13	410/31.5	59-116	.509	32-61	.525	10-19	.526	8	19	27	2.1	19-0	25	17	0	8	160	12.3
TOTAL FO	OR USC	37-14	638/17.2	94-202	.465	43-90	.478	29-42	.690	9	31	40	1.1	32-0	39	36	2	18	260	7.0
тоти	AL .	85-25	1660/19.5	264-550	.480	102-228	.447	97-123	.789	15	103	118	1.4	107-0	140	122	8	60	727	8.6



INSTAGRAM: chicocarterjr

TWITTER: @ccarterjr3

44 FORD COOPER JR.

Sr. • Guard • 6-3 • 193 • Charlotte, N.C. // Missouri State // United Faith Christian Academy (Charlotte, N.C.)

CAREER HIGHS

Statistic	Value	
Points	7	at Evansville 01/18/20
Rebounds	7	vs Valparaiso 01/23/20
Assists	5	at Drake 01/26/20
Steals	3	vs Bradley 01/15/20
Blocks	1	vs Murray St. 12/03/19
FG Made	2	vs Bradley 01/15/20, vs Saint Joseph's 11/22/19
FG Attempts	5	5 times
3FG Made	2	vs Bradley 01/15/20, vs Saint Joseph's 11/22/19
3FG Attempts	4	at UNI 01/29/20, vs Bradley 01/15/20, at George Washington 11/30/22
FT Made	5	at Evansville 01/18/20
FT Attempts	5	at Evansville 01/18/20

	'22-23	Career
Double-figure scoring	-	-
Double-figure rebounding	-	-
Double-double	-	-
2+ assists	1	11
Team high scoring*	-	-
Team high rebounding*	-	-
Team high assists*	-	-
Team high steals*	1	1

includes led, or shared team high * at South Carolina

2022-23 GAME-BY-GAME

				Tota	al	3-Pointers		Free t	hrows		Rebo	unds	5							
Opponent	Date	GS	MIN	FG-FGA	PCT	3FG-3FGA	PCT	FT-FTA	PCT	OFF	DEF	тот	AVG	PF	Α	то	BLK	STL	PTS	AVG
vs Colorado St.	11/17/2022		02:44	0-0	.000	0-0	.000	0-0	.000	0	1	1	1.0	0	0	0	0	0	0	0.0
vs Furman	11/20/2022		01:24	0-0	.000	0-0	.000	0-0	.000	0	0	0	0.5	0	0	0	0	0	0	0.0
USC Upstate	11/25/2022		28:20	1-5	.200	0-3	.000	2-2	1.000	1	1	2	1.0	1	0	0	0	0	4	1.3
at George Washington	11/30/2022		13:14	1-5	.200	1-4	.250	0-0	.000	0	2	2	1.3	2	1	0	0	0	3	1.8
at Georgetown	12/03/2022		16:04	0-1	.000	0-1	.000	0-0	.000	0	1	1	1.2	1	0	0	0	1	0	1.4
Presbyterian	12/11/2022		02:39	0-0	.000	0-0	.000	0-0	.000	0	0	0	1.0	1	0	0	0	0	0	1.2
at UAB	12/14/2022		07:03	0-0	.000	0-0	.000	0-0	.000	0	2	2	1.1	1	1	1	0	0	0	1.0
vs East Carolina	12/17/2022		01:09	0-0	.000	0-0	.000	0-0	.000	0	0	0	1.0	0	0	0	0	0	0	0.9
Western Ky.	12/22/2022		04:58	0-1	.000	0-1	.000	0-0	.000	0	0	0	0.9	1	0	0	0	0	0	0.8
Eastern Mich.	12/30/2022		03:25	0-1	.000	0-1	.000	0-0	.000	0	1	1	0.9	0	0	0	0	0	0	0.7
Totals		0	81:00	2-13	.154	1-10	.100	2-2	1.000	1	8	9	0.9	7	2	1	0	1	7	0.7

Player Averages

Games Played	Minutes/ game	Points/ game	FG Pct	3FG Pct	FT Pct	Rebounds/ game	Assists/ game	Turnovers/ game	Assist/Turnover ratio	Steals/ game	Blocks/ game
10	8.1	0.7	15.4	10.0	100.0	0.9	0.2	0.1	2.0	0.1	0.0



PLAYER BIO

2022-23

• Had first career steal as a Gamecock at Georgetown (Dec. 3) • Played career-high 28 minutes in a Gamecock uniform in comeback victory over USC Upstate (Nov. 25) ; had four points and pair of rebounds

• Made his first two appearnces of the season at the Charleston Classic vs. Colorado State (Nov. 18) and Furman (Nov. 20) · Has not played yet this season

2021-22

• Made season debut in blowout win vs. Allen (Dec. 14) ; scored first career points as a Gamecock knocking down a corner three ; also had two assists in seven minutes of action

2020-21

• Saw first action career action in Garnet & Black vs. Texas A&M (Jan. 6)

PRE-SOUTH CAROLINA

• Spent freshman season at Missouri State where he played in 27 games with five starts

• His 2.9 assist-to-turnover ratio in MVC games ranked third in the league (20 assists, 7 turnovers) in 2019-20

PERSONAL

• Son of Ruby and Ford Cooper Sr.

- Has two sisters, Riley and Elle
- His advice to young people is "never stop imagining"
- Credits Mexico as his favorite vacation destination, and his favorite dessert is cake
- An African American Studies major

CAREER STATS

				Field C	Goals	3-Poi	nt	F-Th	ows		Rebo	unds	5						Sco	ring
SEASON	TEAM	GP-GS	MIN/AVG	FG-FGA	FG%	3FG-3FGA	3FG%	FT-FTA	FT%	OFF	DEF	тот	AVG	PF-FO	Α	то	BLK	STL	PTS	AVG
2019-20	MOST	27-5	323/12.0	14-48	.292	13-35	.371	9-11	.818	2	24	26	1.0	38-1	31	21	1	14	50	1.9
2020-21	USC	1-0	2/1.6	0-0	.000	0-0	.000	0-0	.000	0	0	0	0.0	0-0	0	0	0	0	0	0.0
2021-22	USC	1-0	7/7.4	1-1	1.000	1-1	1.000	0-0	.000	0	0	0	0.0	0-0	2	1	0	0	3	3.0
2022-23	USC	10-0	81/8.1	2-13	.154	1-10	.100	2-2	1.000	1	8	9	0.9	7-0	2	1	0	1	7	0.7
TOTAL FO	OR USC	12-0	90/7.5	3-14	.214	2-11	.182	2-2	1.000	1	8	9	0.8	7-0	4	2	0	1	10	0.8
тот	4L	39-5	413/10.6	17-62	.274	15-46	.326	11-13	.846	3	32	35	0.9	45-1	35	23	1	15	60	1.5

12 ZACHARY DAVIS

Fr. • 6-8 • 192 • Orangeburg, S.C. // Denmark-Olar (Denmark, S.C.)

CAREER HIGHS

Statistic	Value	
Points	7	vs USC Upstate 11/25/22
Rebounds	6	vs Eastern Mich. 12/30/22
Assists	1	5 times
Steals	1	5 times
Blocks	1	vs Eastern Mich. 12/30/22
FG Made	3	vs USC Upstate 11/25/22
FG Attempts	8	vs USC Upstate 11/25/22
3FG Made	1	vs USC Upstate 11/25/22, at Vanderbilt 01/03/23
3FG Attempts	5	vs USC Upstate 11/25/22
FT Attempts	1	vs Clemson 11/11/22

SUPERLATIVES

	'22-23
Double-figure scoring	-
Double-figure rebounding	-
Double-double	-
3+ assists	-
2+ steals	-
Team high scoring	-
Team high rebounding	-
Team high assists	-
Team high steals	3
-	

includes led, or shared team high

2022-23 GAME-BY-GAME

														_						
				Tot	al	3-Point	ers	Free th	rows		Rebo	unds	5							
Opponent	Date	GS	MIN	FG-FGA	PCT	3FG-3FGA	PCT	FT-FTA	PCT	OFF	DEF	тот	AVG	PF	Α	то	BLK	STL	PTS	AVG
South Carolina St.	11/08/2022		18:53	2-5	.400	0-3	.000	0-0	.000	1	2	3	3.0	1	0	2	0	0	4	4.0
Clemson	11/11/2022		12:28	0-2	.000	0-2	.000	0-1	.000	1	2	3	3.0	0	1	0	0	1	0	2.0
vs Colorado St.	11/17/2022		17:23	0-1	.000	0-0	.000	0-0	.000	0	1	1	2.3	0	0	1	0	0	0	1.3
vs Davidson	11/18/2022		13:09	0-1	.000	0-1	.000	0-0	.000	0	2	2	2.3	2	1	1	0	1	0	1.0
vs Furman	11/20/2022		04:13	0-1	.000	0-0	.000	0-0	.000	0	1	1	2.0	1	0	0	0	1	0	0.8
USC Upstate	11/25/2022	*	24:32	3-8	.375	1-5	.200	0-0	.000	2	2	4	2.3	1	1	0	0	0	7	1.8
at George Washington	11/30/2022		14:06	2-3	.667	0-1	.000	0-0	.000	1	2	3	2.4	1	1	0	0	1	4	2.1
at Georgetown	12/03/2022		03:45	0-1	.000	0-1	.000	0-0	.000	0	0	0	2.1	0	0	0	0	0	0	1.9
vs East Carolina	12/17/2022		02:47	0-0	.000	0-0	.000	0-0	.000	0	1	1	2.0	0	0	1	0	0	0	1.7
Western Ky.	12/22/2022		06:46	0-1	.000	0-0	.000	0-0	.000	1	1	2	2.0	1	0	1	0	1	0	1.5
Eastern Mich.	12/30/2022		14:45	2-3	.667	0-1	.000	0-0	.000	3	3	6	2.4	0	1	0	1	0	4	1.7
at Vanderbilt	01/03/2023		09:34	1-1	1.000	1-1	1.000	0-0	.000	0	1	1	2.3	0	0	0	0	0	3	1.8
Totals		1	142:21	10-27	.370	2-15	.133	0-1	.000	9	18	27	2.3	7	5	6	1	5	22	1.8

Player Averages

Gam Playe		Minutes/ game	Points/ game	FG Pct	3FG Pct	FT Pct	Rebounds/ game	Assists/ game	Turnovers/ game	Assist/Turnover ratio	Steals/ game	Blocks/ game
	12	11.9	1.8	37.0	13.3	0.0	2.3	0.4	0.5	0.8	0.4	0.1

PLAYER BIO

2022-23 • Logged first career start vs. USC Upstate (Nov. 25) ; had seven

points and four rebounds

 \bullet Made Gamecock debut in 80-77 win vs. SC State (Nov. 8) ; had four points and three rebounds in 19 minutes of action

PRE-SOUTH CAROLINA

• Three-star prospect, rated fourth-best player in the state via 247Sports and On3

• As a senior, led Denmark-Olar to an 18-7 record after averaging 24.2 points, 9.3 rebounds, 8.2 assists, 3.1 steals and 2.6 blocks per game

Named 2022 1A Boys South Carolina Basketball Coaches
 Association Player of the Year

• Two-time all-state selection and three-time all-region pick

• Averaged 16.9 points per game as a junior and 16.6 points per game as a sophomore for the Vikings

Personal

• Son of Hercules and Karla Davis – has an older sister, Danielle

• Dad was his high school coach at Denmark-Olar

• Earned a spot on the A-B honor roll every year of high school

Born on July 28

Mass communication major

CAREER STATS

				Field G	ioals	3-Poir	nt	F-Thr	ows	I	Rebo	unds	5						Sco	ring
SEASO	N TEAM	GP-GS	MIN/AVG	FG-FGA	FG%	3FG-3FGA	3FG%	FT-FTA	FT%	OFF	DEF	тот	AVG	PF-FO	A	то	BLK	STL	PTS	AVG
2022-23	3 USC	12-1	142/11.9	10-27	.370	2-15	.133	0-1	.000	9	18	27	2.3	7-0	5	6	1	5	22	1.8
тот	TAL	12-1	142/11.9	10-27	.370	2-15	.133	0-1	.000	9	18	27	2.3	7-0	5	6	1	5	22	1.8



INSTAGRAM: therealzloo **TWITTER:** @ ZachDavis12

JOSH GRAY 33

Jr. • Forward • 7-0 • 255 • Brooklyn, N.Y. // LSU // Putnam Science Academy (Putnam, Conn.)

CAREER HIGHS

Single Game Highs		
Statistic	Value	
Points	9	vs Georgetown 12/05/21
Rebounds	11	at Arkansas 01/18/22
Assists	2	vs USC Upstate 11/09/21, vs Wofford 11/23/21, at UAB 12/14/22
Steals	2	at Coastal Carolina 12/01/21, at Auburn 03/05/22
Blocks	3	4 times
FG Made	4	vs USC Upstate 11/09/21, at Arkansas 01/18/22
FG Attempts	7	vs USC Upstate 11/09/21, vs Army West Point 12/22/21
3FG Attempts	1	vs Western Ky. 11/14/21
FT Made	3	vs Georgetown 12/05/21
FT Attempts	6	vs Georgetown 12/05/21, vs Vanderbilt 01/26/22

SUPERLATIVES		
	`22-23	Career
Double-figure scoring	-	-
Double-figure rebounding	1	2
Double-double	-	-
2+ blocks	3	6
Team high scoring	-	-
Team high rebounding	4	7*
Team high blocks	5	9*

includes led, or shared team high * at South Carolina

2022-23 GAME-BY-GAME

				Tot	al	3-Point	ers	Free ti	hrows		Rebo	unds	5							
Opponent	Date	GS	MIN	FG-FGA	PCT	3FG-3FGA	PCT	FT-FTA	PCT	OFF	DEF	тот	AVG	PF	Α	то	BLK	STL	PTS	AVG
South Carolina St.	11/08/2022		13:56	1-1	1.000	0-0	.000	2-2	1.000	2	4	6	6.0	5	0	1	2	0	4	4.0
Clemson	11/11/2022		19:03	2-6	.333	0-0	.000	2-5	.400	5	5	10	8.0	1	1	0	3	0	6	5.0
vs Colorado St.	11/17/2022		05:29	1-1	1.000	0-0	.000	0-0	.000	1	0	1	5.7	3	0	0	1	0	2	4.0
vs Davidson	11/18/2022		05:36	1-1	1.000	0-0	.000	0-2	.000	1	1	2	4.8	1	0	0	1	0	2	3.5
vs Furman	11/20/2022		09:11	1-1	1.000	0-0	.000	1-2	.500	0	1	1	4.0	1	0	2	1	0	3	3.4
USC Upstate	11/25/2022		08:36	1-2	.500	0-0	.000	0-1	.000	1	1	2	3.7	1	0	0	1	0	2	3.2
at George Washington	11/30/2022		15:03	2-2	1.000	0-0	.000	0-0	.000	2	1	3	3.6	4	0	1	0	0	4	3.3
at Georgetown	12/03/2022		06:14	1-1	1.000	0-0	.000	0-0	.000	1	0	1	3.3	1	1	1	0	0	2	3.1
Presbyterian	12/11/2022		20:56	1-2	.500	0-0	.000	2-2	1.000	3	4	7	3.7	3	0	0	1	1	4	3.2
at UAB	12/14/2022		13:38	0-1	.000	0-0	.000	0-0	.000	2	5	7	4.0	3	2	1	2	0	0	2.9
vs East Carolina	12/17/2022		17:21	1-3	.333	0-0	.000	0-1	.000	4	3	7	4.3	3	0	1	1	0	2	2.8
Western Ky.	12/22/2022		06:22	0-0	.000	0-0	.000	0-0	.000	1	1	2	4.1	1	1	0	0	0	0	2.6
Eastern Mich.	12/30/2022		05:39	0-1	.000	0-0	.000	0-0	.000	2	1	3	4.0	1	0	0	0	0	0	2.4
at Vanderbilt	01/03/2023		06:10	2-2	1.000	0-0	.000	1-2	.500	1	2	3	3.9	3	0	1	0	0	5	2.6
Totals		0	153:14	14-24	.583	0-0	.000	8-17	.471	26	29	55	3.9	31	5	8	13	1	36	2.6

Plaver Averages

Games Played	Minutes/ game	Points/ game	FG Pct	3FG Pct	FT Pct	Rebounds/ game	Assists/ game	Turnovers/ game	Assist/Turnover ratio	Steals/ game	Blocks/ game
14	10.9	2.6	58.3	0.0	47.1	3.9	0.4	0.6	0.6	0.1	0.9

PLAYER BIO

2022-23

• Gave the team big minutes off the bench in 60-58 rivalry game win vs. Clemson (Nov. 11) ; had six points, 10 rebounds (second career double figure rebounding performance) and matched his career high with three blocks

2021-22

• Saw action in 25 games during first season in Garnet and Black ; started the first three games then came off the bench the remainder of the season, averaging 11.3 minutes per contest

• Averaged 2.9 points and 3.5 rebounds per game ; was 30-for-58 from the field (51.7 percent)

• Had a career-high three blocks on three separate occasions: vs. Rider (Nov. 28), vs. Vanderbilt (Jan. 26) and at No. 5/5 Auburn (March 5)

• Pulled down a career-high 11 rebounds at Arkansas (Jan. 18); also had eight points and was 4-of-6 from the field

• Had a career-high nine points in 80-67 win vs. Georgetown (Dec. 5)

PRE-SOUTH CAROLINA

• Played freshman season at LSU where he averaged 0.8 points and 1.2 rebounds in 10 games

• Prior to college career, spent a season at Putnam Science Academy (Connecticut) helping his team capture the co-National Prep Championship and a 36-4 overall record

• At Putnam, averaged 9.8 points, 8.9 rebounds and 2.1 blocks per game

• Also participated in track and soccer in high school

PERSONAL

• Son of Mr. and Mrs. Gray

• Is the youngest of three siblings

• Lists Giannis Antetokounmpo as his favorite professional basketball player

· His favorite dessert is cheesecake, and his favorite vacation spot

is France

• A mass communications major

CAREER STATS

				Field G	ioals	3-Poir	nt	F-Thr	ows		Rebo	ounds	5						Scol	ring
SEASON	TEAM	GP-GS	MIN/AVG	FG-FGA	FG%	3FG-3FGA	3FG%	FT-FTA	FT%	OFF	DEF	тот	AVG	PF-FO	Α	то	BLK	STL	PTS	AVG
2020-21	LSU	10-0	33/3.3	3-6	.500	0-0	.000	2-7	.286	5	7	12	1.2	7-0	0	2	1	0	8	0.8
2021-22	USC	25-3	284/11.3	30-58	.517	0-1	.000	13-34	.382	36	51	87	3.5	37-0	9	12	17	11	73	2.9
2022-23	USC	14-0	153/10.9	14-24	.583	0-0	.000	8-17	.471	26	29	55	3.9	31-1	5	8	13	1	36	2.6
TOTAL FO	R USC	39-3	437/11.2	44-82	.537	0-1	.000	21-51	.412	62	80	142	3.6	68-1	14	20	30	12	109	2.8
ΤΟΤΑ	\L	49-3	470/9.6	47-88	.534	0-1	.000	23-58	.397	67	87	154	3.1	75-1	14	22	31	12	117	2.4



INSTAGRAM: joshgrayofficial

TWITTER: @NWNBJosh

30 DANIEL HANKINS-SANFORD

Fr. • Forward • 6-8 • 233 • Charlotte, N.C. // Julius L. Chambers (Charlotte, N.C.)

CAREER HIGHS

Statistic	Value	
Points	8	vs Eastern Mich. 12/30/22
Rebounds	8	vs Western Ky. 12/22/22
Assists	3	vs Furman 11/20/22
Blocks	1	vs South Carolina St. 11/08/22
FG Made	4	vs Eastern Mich. 12/30/22
FG Attempts	8	vs Eastern Mich. 12/30/22
3FG Attempts	2	vs Furman 11/20/22
FT Made	3	vs South Carolina St. 11/08/22, vs Colorado St. 11/17/22
FT Attempts	4	vs Colorado St. 11/17/22, vs Western Ky. 12/22/22

SUPERLATIVES

	'22-23
Double-figure scoring	-
Double-figure rebounding	-
Double-double	-
2+ blocks	-
2+ steals	-
Team high scoring	-
Team high rebounding	-
Team high blocks	-
Team high steals	-

includes led, or shared team high

2022-23 GAME-BY-GAME

				Tota	al	3-Point	ers	Free t	nrows	F	Rebo	unds	5							
Opponent	Date	GS	MIN	FG-FGA	РСТ	3FG-3FGA	РСТ	FT-FTA	РСТ	OFF	DEF	тот	AVG	PF	A	то	BLK	STL	PTS	AVG
South Carolina St.	11/08/2022		09:15	1-3	.333	0-0	.000	3-3	1.000	0	1	1	1.0	1	0	1	1	0	5	5.0
Clemson	11/11/2022		07:00	1-5	.200	0-1	.000	0-0	.000	1	4	5	3.0	1	0	0	0	0	2	3.5
vs Colorado St.	11/17/2022		08:57	0-1	.000	0-0	.000	3-4	.750	3	0	3	3.0	1	0	2	0	0	3	3.3
vs Davidson	11/18/2022		10:04	1-2	.500	0-0	.000	0-0	.000	3	3	6	3.8	1	0	2	0	0	2	3.0
vs Furman	11/20/2022		14:20	1-5	.200	0-2	.000	0-1	.000	1	1	2	3.4	0	3	0	0	0	2	2.8
USC Upstate	11/25/2022		05:00	0-2	.000	0-0	.000	0-0	.000	2	0	2	3.2	0	0	1	0	0	0	2.3
vs East Carolina	12/17/2022		03:44	0-1	.000	0-0	.000	0-0	.000	1	1	2	3.0	0	0	0	0	0	0	2.0
Western Ky.	12/22/2022		12:27	1-4	.250	0-0	.000	0-4	.000	3	5	8	3.6	1	0	1	0	0	2	2.0
Eastern Mich.	12/30/2022		11:20	4-8	.500	0-1	.000	0-0	.000	2	1	3	3.6	0	0	0	0	0	8	2.7
at Vanderbilt	01/03/2023		07:55	0-3	.000	0-0	.000	0-0	.000	1	0	1	3.3	1	0	0	0	0	0	2.4
Totals		0	90:03	9-34	.265	0-4	.000	6-12	.500	17	16	33	3.3	6	3	7	1	0	24	2.4

Player Averages

Games Played	Minutes/ game	Points/ game	FG Pct	3FG Pct	FT Pct	Rebounds/ game	Assists/ game	Turnovers/ game	Assist/Turnover ratio	Steals/ game	Blocks/ game
10	9.0	2.4	26.5	0.0	50.0	3.3	0.3	0.7	0.4	0.0	0.1



INSTAGRAM: danwitthestackzz **TWITTER:** @danielsanford30

PLAYER BIO

2022-23

• Grabbed a career-high eight rebounds in 65-58 win over WKU (Dec. 22) in just 12 minutes of action

• Did not travel due to illness and missed both of team's games on D.C. roadtrip: at George Washington (Nov. 30) and at George-town (Dec. 3)

• Had season-high six rebounds in just 10 minutes of action vs. Davidson (Nov. 18)

• Pulled down five rebounds in just 7 minutes of game time in a 60-58 win vs. in-state rival Clemson (Nov. 11)

• Made Gamecock debut in 80-77 win vs. SC State (Nov. 8) ; had five points, a rebound and a block in 9 minutes of action

PRE-SOUTH CAROLINA

• Three-star prospect, rated in the top-200 nationally and fifth in the state of the North Carolina via 247Sports

• Played varsity all four years at Julius L. Chambers High School (2018-22)

As a senior, led the Cougars to a 22-7 overall record after averaging 16.5 points, 7.9 rebounds, 1.9 steals and 1.8 assists per game
As a junior, averaged 21.4 points, 9.9 rebounds, 2.4 assists and 2.0 blocks per game

Personal

• Sport and entertainment management major

CAREER STATS

				Field G	ioals	3-Poi	nt	F-Thr	ows		Rebo	unds	5						Sco	ring
SEASON ⁻	TEAM	GP-GS	MIN/AVG	FG-FGA	FG%	3FG-3FGA	3FG%	FT-FTA	FT%	OFF	DEF	тот	AVG	PF-FO	Α	то	BLK	STL	PTS	AVG
2022-23	USC	10-0	90/9.0	9-34	.265	0-4	.000	6-12	.500	17	16	33	3.3	6-0	3	7	1	0	24	2.4
ΤΟΤΑ	L	10-0	90/9.0	9-34	.265	0-4	.000	6-12	.500	17	16	33	3.3	6-0	3	7	1	0	24	2.4

GREGORY "GG" JACKSON II 23

Jr. • Forward • 6-9 • 215 • Columbia, S.C. // Ridge View (Columbia, S.C.)

CAREER HIGHS

Single Game Highs		
Statistic	Value	
Points	24	vs Eastern Mich. 12/30/22
Rebounds	16	vs Western Ky. 12/22/22
Assists	2	at Georgetown 12/03/22
Steals	3	vs Davidson 11/18/22
Blocks	3	at George Washington 11/30/22
FG Made	9	at Georgetown 12/03/22, vs Eastern Mich. 12/30/22
FG Attempts	19	at Georgetown 12/03/22, vs Eastern Mich. 12/30/22
3FG Made	4	vs Eastern Mich. 12/30/22
3FG Attempts	9	vs Eastern Mich. 12/30/22
FT Made	4	vs Presbyterian 12/11/22
FT Attempts	6	vs Presbyterian 12/11/22

SUPERLATIVES

	'22-23
Double-figure scoring	14
Double-figure rebounding	2
Double-double	2
2+ blocks	5
2+ steals	4
Team high scoring	8
Team high rebounding	9
Team high blocks	4
Team high steals	7

includes led, or shared team high

2022-23 GAME-BY-GAME

				Tota	al	3-Point	ers	Free th	nrows		Reb	ound	5							
Opponent	Date	GS	MIN	FG-FGA	PCT	3FG-3FGA	PCT	FT-FTA	PCT	OFF	DEF	тот	AVG	PF	Α	то	BLK	STL	PTS	AVG
South Carolina St.	11/08/2022	*	33:10	7-15	.467	2-2	1.000	2-4	.500	2	8	10	10.0	1	1	4	1	1	18	18.0
Clemson	11/11/2022	*	33:55	4-13	.308	1-3	.333	3-4	.750	3	5	8	9.0	1	0	1	0	2	12	15.0
vs Colorado St.	11/17/2022	*	30:50	8-18	.444	2-7	.286	2-3	.667	2	5	7	8.3	4	0	3	0	0	20	16.7
vs Davidson	11/18/2022	*	38:01	5-12	.417	0-2	.000	2-3	.667	3	6	9	8.5	3	0	2	2	3	12	15.5
vs Furman	11/20/2022	*	34:36	8-15	.533	2-5	.400	1-2	.500	1	5	6	8.0	0	1	5	1	1	19	16.2
USC Upstate	11/25/2022	*	33:04	8-14	.571	3-6	.500	3-4	.750	1	5	6	7.7	2	1	3	2	0	22	17.2
at George Washington	11/30/2022	*	26:28	4-17	.235	1-5	.200	2-3	.667	3	3	6	7.4	1	1	0	3	0	11	16.3
at Georgetown	12/03/2022	*	38:36	9-19	.474	2-5	.400	2-3	.667	3	5	8	7.5	2	2	3	0	1	22	17.0
Presbyterian	12/11/2022	*	33:55	6-12	.500	2-6	.333	4-6	.667	1	4	5	7.2	0	0	0	0	0	18	17.1
at UAB	12/14/2022	*	36:16	7-17	.412	3-8	.375	3-4	.750	3	0	3	6.8	3	1	5	2	0	20	17.4
vs East Carolina	12/17/2022	*	31:42	5-14	.357	2-6	.333	1-3	.333	1	4	5	6.6	4	0	2	0	2	13	17.0
Western Ky.	12/22/2022	*	32:13	4-14	.286	1-3	.333	3-5	.600	2	14	16	7.4	2	1	2	2	0	12	16.6
Eastern Mich.	12/30/2022	*	29:55	9-19	.474	4-9	.444	2-2	1.000	4	5	9	7.5	1	0	4	0	0	24	17.2
at Vanderbilt	01/03/2023	*	40:26	6-16	.375	0-7	.000	1-3	.333	2	5	7	7.5	3	1	2	0	2	13	16.9
Totals		14	473:07	90-215	.419	25-74	.338	31-49	.633	31	74	105	7.5	27	9	36	13	12	236	16.9

Player Averages

Games Played	Minutes/ game	Points/ game	FG Pct	3FG Pct	FT Pct	Rebounds/ game	Assists/ game	Turnovers/ game	Assist/Turnover ratio	Steals/ game	Blocks/ game
14	33.8	16.9	41.9	33.8	63.3	7.5	0.6	2.6	0.3	0.9	0.9



INSTAGRAM: gregupnxt TWITTER: @_ggjackson

PLAYER BIO

2022-23

• Matched career high with 22 points (all in the second half) in a comeback road win at Georgetown (Dec. 3) ; went 9-fo-19 from the floor (both career highs) and led team with eight rebounds • Had career-high 22 points in win over USC Upstate (Nov. 25) ; went 8-of-14 and 3-of-6 from 3 in the game

- Has scored in double figures in every game as a Gamecock • Went 8-for-15 (53.3 percent) and scored 19 points vs. Furman

(Nov. 20) in the team's final game of Charleston Classic • Recorded 12 points, nine rebounds, three steals and a pair of

- blocks vs. Davidson (Nov. 18) Had first career 20 point game vs. Colorado State (Nov. 17)
 Named SEC Freshman of the Week (Nov. 14)

• Had 12 points, eight rebounds and a pair of steals in a 60-58 win vs. in-state rival Clemson (Nov. 11); had 10 points in the first half and helped Gamecocks jump out to 9-point lead at halftime • Had 18 points and 10 rebounds in Gamecock debut, a 80-77

victory vs. SC State (Nov. 8)

PRE-SOUTH CAROLINA

• The consensus top player in the 2023 class, reclassified in late July to become a part of the 2022 class

• A five-star prospect, ranked No. 6 in the final 247Sports and No. 7 in the final On3 player rankings for the 2022 class · Highest ranked incoming freshman in program history and

joined former standout PJ Dozier as the only five-star signees all-time for the Gamecocks (recruit rankings started in early 2000s)

· Played in the Nike Elite Youth Basketball League for Team CP3 ; in 20 games, averaged 12.8 points, 10.6 rebounds (led the league) and 1.9 blocks per game while shooting 49.5 percent from the

field and 35.1 percent from behind the arc • Was named MVP of the 2022 National Basketball Players Association (NBPA) Top 100 Camp in early July; over 300 alums have gone on to successful careers in the NBA since 1994
Part of Team USA squad that brought home the Gold Medal at

the 2022 FIBA U18 Americas Championship in Tijuana, Mexico • Helped lead Ridge View to back-to-back state titles in 2021 and

2022 • As a junior, averaged 22.1 points, 10.9 rebounds and 2.3 blocks per game in helping lead the Blazers to the 2022 South Carolina Class 5A State Championship

• 2021-22 South Carolina Boys Basketball Gatorade Player of the Year ; 2022 5A Boys South Carolina Basketball Coaches Association Player of the Year

Personal

Son of Gregory Jackson and LaKeysha Alston

- Has an older sister, Nyla, who is also a student at the University of South Carolina
- Born on Dec. 17, 2004

Sport and entertainment management major

CAREER STATS

					Field G	oals	3-Poir	nt	F-Thr	ows	Re	ebou	Inds						Sco	oring
SI	EASON	TEAM	GP-GS	MIN/AVG	FG-FGA	FG%	3FG-3FGA	3FG%	FT-FTA	FT%	OFF D	EF T	ΓΟΤ	AVG	PF-FO	ΑΤ) BLK	STL	PTS	AVG
2	022-23	USC	14-14	473/33.8	90-215	.419	25-74	.338	31-49	.633	31	74 1	105	7.5	27-0	93	6 13	12	236	16.9
	TOT	4L	14-14	473/33.8	90-215	.419	25-74	.338	31-49	.633	31 7	74 1	L05	7.5	27-0	9 3	5 13	12	236	16.9

5

MEECHIE JOHNSON

So. • Guard • 6-2 • 180 • Cleveland, Ohio // Ohio State // Garfield Heights (Cleveland, Ohio)

CAREER HIGHS

Statistic	Value	
Points	25	vs Western Ky. 12/22/22
Rebounds	7	at Georgetown 12/03/22
Assists	8	at Georgetown 12/03/22
Steals	4	vs Bowling Green 11/15/21
Blocks	1	5 times
FG Made	8	vs Western Ky. 12/22/22
FG Attempts	17	vs Presbyterian 12/11/22
3FG Made	6	vs Western Ky. 12/22/22
3FG Attempts	11	vs Western Ky. 12/22/22
FT Made	4	vs Akron 11/09/21
FT Attempts	5	at Georgetown 12/03/22, vs Western Ky. 12/22/22

SUPERLATIVES		
	'22-23	Career
Double-figure scoring	7	9
Double-figure rebounding	-	-
Double-double	-	-
3+ assists	9	9
2+ steals	2	3
Team high scoring	1	1
Team high assists	7	7*
Team high steals	4	4*

includes led, or shared team high * at South Carolina

2022-23 GAME-BY-GAME

				Tota	al	3-Point	ers	Free t	nrows		Rebo	und	5							
Opponent	Date	GS	MIN	FG-FGA	РСТ	3FG-3FGA	PCT	FT-FTA	РСТ	OFF	DEF	тот	AVG	PF	Α	то	BLK	STL	PTS	AVG
South Carolina St.	11/08/2022	*	24:51	3-7	.429	2-5	.400	1-4	.250	1	3	4	4.0	0	3	1	0	0	9	9.0
Clemson	11/11/2022	*	31:15	1-8	.125	1-6	.167	0-1	.000	1	4	5	4.5	3	2	4	1	0	3	6.0
vs Colorado St.	11/17/2022	*	25:18	2-10	.200	2-5	.400	0-0	.000	0	3	3	4.0	1	4	3	0	2	6	6.0
vs Furman	11/20/2022	*	25:36	1-7	.143	1-6	.167	0-0	.000	0	1	1	3.3	2	5	2	0	0	3	5.3
at George Washington	11/30/2022		21:50	2-8	.250	2-6	.333	0-0	.000	0	2	2	3.0	1	1	3	0	1	6	5.4
at Georgetown	12/03/2022	*	40:36	5-13	.385	4-10	.400	3-5	.600	2	5	7	3.7	1	8	3	0	1	17	7.3
Presbyterian	12/11/2022	*	37:56	7-17	.412	2-8	.250	0-1	.000	1	2	3	3.6	0	4	1	0	1	16	8.6
at UAB	12/14/2022	*	31:24	5-12	.417	2-6	.333	1-2	.500	2	3	5	3.8	2	7	1	0	3	13	9.1
vs East Carolina	12/17/2022	*	36:18	4-11	.364	3-9	.333	2-2	1.000	0	5	5	3.9	2	3	2	0	0	13	9.6
Western Ky.	12/22/2022	*	35:01	8-16	.500	6-11	.545	3-5	.600	1	5	6	4.1	4	1	0	0	0	25	11.1
Eastern Mich.	12/30/2022	*	30:37	4-13	.308	1-7	.143	1-2	.500	1	5	6	4.3	1	3	1	0	1	10	11.0
at Vanderbilt	01/03/2023	*	40:55	7-15	.467	2-6	.333	2-2	1.000	1	4	5	4.3	3	3	4	0	0	18	11.6
Totals		11	381:38	49-137	.358	28-85	.329	13-24	.542	10	42	52	4.3	20	44	25	1	9	139	11.6

Player Averages

Games Played	Minutes/ game	Points/ game	FG Pct	3FG Pct	FT Pct	Rebounds/ game	Assists/ game	Turnovers/ game	Assist/Turnover ratio	Steals/ game	Blocks/ game
12	31.8	11.6	35.8	32.9	54.2	4.3	3.7	2.1	1.8	0.8	0.1

PLAYER BIO

2022-23

• Played best game in college with career highs in points (17), assists (8) and rebounds (7) in a comeback road win at Georgetown (Dec. 3) ; went 4-of-10 from 3 and played 41 minutes of OT contest

- Missed Davidson (Nov. 18) and Upstate games (Nov. 25) with ankle injury
- Dished out career-high five assists vs. Furman (Nov. 20)
- Matched career high with five rebounds in 60-58 win vs. Clemson (Nov. 11)

• Made Gamecock debut vs. SC State (Nov. 8) and had nine points, four rebounds and three assists in a 80-77 win over the Bulldogs

PRE-SOUTH CAROLINA

• Played in 43 games in two seasons at Ohio State (2020-22) making five starts ; saw action off the bench in both of the team's NCAA Tournament games in 2022

• Finished high school early and joined the Buckeyes for the start of Big Ten play in January of 2020

Scored 10 or more points twice in a OSU uniform

• Scored a career-high 14 points against Xavier on Nov. 18, 2021

• Also scored in double figures on Nov. 15, 2021, against Bowling Green when he put up 13 points

• Shot 34.4 percent (33-of-96) from 3-point range as a Buckeye

 Collected five or more rebounds twice and swiped multiple steals in five games, including a career-high four steals against Bowling Green (11/15/21)

• Averaged 23 points per game as a sophomore at Garfield Heights before suffering a knee injury ; did not compete as a junior while recovering from the injury

• Elected to forgo his senior season of high school to enroll early at Ohio State

• As a freshman in just his second high school game, scored 50 points vs. Benedictine

PERSONAL

• Son of Meechie Johnson Sr. and Mannuella Cooper

- Full name is Demterius Johnson but goes by Meechie
- Enjoys spending time with family and attending church

CAREER STATS

				Field G	ioals	3-Point F-Throws Rebounds							Scoring							
SEASON	TEAM	GP-GS	MIN/AVG	FG-FGA	FG%	3FG-3FGA	3FG%	FT-FTA	FT%	OFF	DEF	тот	AVG	PF-FO	Α	то	BLK	STL	PTS	AVG
2020-21	OSU	17-0	100/5.9	7-18	.389	6-12	.500	1-6	.167	1	6	7	0.4	6-0	3	5	1	3	21	1.2
2021-22	OSU	26-5	461/17.7	37-120	.308	27-84	.321	14-19	.737	8	32	40	1.5	40-0	31	35	3	17	115	4.4
2022-23	USC	12-11	382/31.8	49-137	.358	28-85	.329	13-24	.542	10	42	52	4.3	20-0	44	25	1	9	139	11.6
TOTAL FO	R USC	12-11	382/31.8	49-137	.358	28-85	.329	13-24	.542	10	42	52	4.3	20-0	44	25	1	9	139	11.6
тоти	AL .	55-16	943/17.1	93-275	.338	61-181	.337	28-49	.571	19	80	99	1.8	66-0	78	65	5	29	275	5.0



INSTAGRAM: meechie.1 TWITTER: @MeechieJohnson0

TRE-VAUGHN MINOTT MY-not 4

Jr. • Forward • 6-9 • 258 • Montreal, Quebec, Canada // NBA Academy Latin America

CAREER HIGHS

Statistic	Value		
Points	8	vs Army West Point 12/22/21	
Rebounds	6	vs Arkansas 03/02/21, at Clemson 12/18/21	
Assists	1	at Mississippi St. 02/01/22, vs Tennessee 02/05/22	
Steals	2	at Mississippi St. 02/01/22	
Blocks	3	at Clemson 12/18/21	
FG Made	4	vs Army West Point 12/22/21	
FG Attempts	4	4 times	
FT Made	2	vs Allen 12/14/21	
FT Attempts	2	4 times	

SUPERLATIVES		
	`22-23	Career
Double-figure scoring	-	-
Double-figure rebounding	-	-
Double-double	-	-
2+ blocks	-	1
Team high scoring	-	-
Team high rebounding	-	-
Team high blocks	-	2

includes led, or shared team high

2022-23 GAME-BY-GAME

				Tota	al	3-Pointe	ers	Free th	rows		Rebo	und	5							
Opponent	Date	GS	MIN	FG-FGA	РСТ	3FG-3FGA	PCT	FT-FTA	РСТ	OFF	DEF	тот	AVG	PF	Α.	то	BLK	STL	PTS	AVG
vs Colorado St.	11/17/2022		02:44	0-0	.000	0-0	.000	0-0	.000	0	0	0	0.0	0	0	0	0	0	0	0.0
USC Upstate	11/25/2022		00:41	0-0	.000	0-0	.000	0-0	.000	0	0	0	0.0	1	0	0	0	0	0	0.0
Totals		0	03:25	0-0	.000	0-0	.000	0-0	.000	0	0	0	0.0	1	0	0	0	0	0	0.0

Player Averages

Games	Minutes/	Points/	FG	3FG	FT	Rebounds/	Assists/	Turnovers/	Assist/Turnover	Steals/	Blocks/
Played	game	game	Pct	Pct	Pct	game	game	game	ratio	game	game
2	1.7	0.0	0.0	0.0	0.0	0.0	0.0	0.0	0.0	0.0	

PLAYER BIO

2022-23 • Made first appearance of the season vs. Colorado State (Nov. 17)

INSTAGRAM: 4_realtv

TWITTER: @4_realtv

2021-22

- Played in 14 games with a pair of starts, averaging 2.0 points and 1.9 rebounds per game
- Shot 81.3 percent from the floor (13-of-16)
- Made six appearances in SEC play scoring four points at Miss. State (Feb. 1) and four points vs. No. 22/20 Tennessee (Feb. 5) • Had a career-high eight points in blowout win vs. Army (Dec. 22)

• Had six rebounds (tied career high) and three blocks (career high) at Clemson (Dec. 18)

PERSONAL

- Son of Michelle Minott
- Has one sister, Ann-Marie Wright

• His advice to young people is: "Keep working. Your time will come and neveral feel discouraged. Someone is out there watching you and they'll find you in time, just keep working and keep a positive spirit."

- Can play seven instruments: piano, drums, bass guitar, acoustic guitar, trumpet, tenor saxophone and the flute
- Wears jersey number four because it is the number of his birth month of April
- His favorite professional basketball player is LeBron James
- Began playing basketball at age seven
- Chose South Carolina because "I felt it was the perfect fit for the way I play."
- A sport and entertainment management major

CAREER STATS

				Field G	ioals	3-Poir	nt	F-Thr	ows	I	Rebo	und	5						Sco	ring
SEASON	TEAM	GP-GS	MIN/AVG	FG-FGA	FG%	3FG-3FGA	3FG%	FT-FTA	FT%	OFF	DEF	тот	AVG	PF-FO	Α	то	BLK	STL	PTS	AVG
2020-21	USC	8-3	73/9.1	10-18	.556	0-0	.000	0-2	.000	8	11	19	2.4	9-0	0	3	4	0	20	2.5
2021-22	USC	14-2	106/7.5	13-16	.813	0-0	.000	2-8	.250	10	17	27	1.9	21-0	2	9	6	4	28	2.0
2022-23	USC	2-0	3/1.7	0-0	.000	0-0	.000	0-0	.000	0	0	0	0.0	1-0	0	0	0	0	0	0.0
ΤΟΤΑ	L	24-5	182/7.6	23-34	.676	0-0	.000	2-10	.200	18	28	46	1.9	31-0	2	12	10	4	48	2.0



14 ELI SPARKMAN

Fr. • Guard • 6-0 • 153 • Cleveland, Tenn. // Baylor School (Chattanooga, Tenn.)

CAREER HIGHS

Statistic	Value	
Points	2	vs Colorado St. 11/17/22
Assists	1	vs South Carolina St. 11/08/22, vs Colorado St. 11/17/22, at George Washington 11/30/22
Steals	1	vs Colorado St. 11/17/22
FG Attempts	1	vs Colorado St. 11/17/22, at George Washington 11/30/22
3FG Attempts	1	vs Colorado St. 11/17/22
FT Made	2	vs Colorado St. 11/17/22
FT Attempts	2	vs Colorado St. 11/17/22

SUPERLATIVES	
	'22-23
Double-figure scoring	-
Double-figure rebounding	-
Double-double	-
3+ assists	-
2+ steals	-
Team high scoring	-
Team high assists	-
Team high stelas	-

includes led, or shared team high



INSTAGRAM: elisparkmann **TWITTER:** @SparkmanEli

2022-23 GAME-BY-GAME

				Tota	al	3-Point	ers	Free t	hrows	I	Rebo	unds	5							
Opponent	Date	GS	MIN	FG-FGA	РСТ	3FG-3FGA	РСТ	FT-FTA	PCT	OFF	DEF	тот	AVG	PF	Α .	го в	LK S	STL P	TS A	VG
South Carolina St.	11/08/2022		03:24	0-0	.000	0-0	.000	0-0	.000	0	0	0	0.0	2	1	1	0	0	0 0	0.0
vs Colorado St.	11/17/2022		08:05	0-1	.000	0-1	.000	2-2	1.000	0	0	0	0.0	0	1	0	0	1	2 1	1.0
USC Upstate	11/25/2022		01:48	0-0	.000	0-0	.000	0-0	.000	0	0	0	0.0	0	0	0	0	0	0 0	0.7
at George Washington	11/30/2022		03:54	0-1	.000	0-0	.000	0-0	.000	0	0	0	0.0	0	1	0	0	0	0 0	0.5
Totals		0	17:11	0-2	.000	0-1	.000	2-2	1.000	0	0	0	0.0	2	3	1	0	1	2 0	0.5

Player Averages

Games Played	Minutes/ game	Points/ game	FG Pct	3FG Pct	FT Pct	Rebounds/ game	Assists/ game	Turnovers/ game	Assist/Turnover ratio	Steals/ game	Blocks/ game
4	4.3	0.5	0.0	0.0	100.0	0.0	0.8	0.3	3.0	0.3	0.0

PLAYER BIO

2022-23

- Made Gamecock debut in 80-77 win vs. SC State (Nov. 8) ; had
- his first career assist in 3 minutes of action • Joined the Gamecocks as a walk-on prior to the start of the
- academic year

PRE-SOUTH CAROLINA

- •Was a three-year starter for the Baylor School
- Member of the D2-AA East All-Region Team
- Led the Red Raiders to a state semifinal appearance and a pair of quarterfinal appearances
- Member of the National Honor Society

Personal

- Son of Jon and Libby Sparkman
- Has an older brother, Ben, who was his high school teammate at the Baylor School
- Born on Jan. 23, 2004
- International business major

CAREER STATS

				Field G	ioals	3-Poi	nt	F-Th	ows	Re	ebou	Inds				Sco	oring
SEASON	TEAM	GP-GS	MIN/AVG	FG-FGA	FG%	3FG-3FGA	3FG%	FT-FTA	FT%	OFF D	EF T	OT AVG	PF-FO /	\ ТО	BLK STI	PTS	AVG
2022-23	USC	4-0	17/4.3	0-2	.000	0-1	.000	2-2	1.000	0	0	0 0.0	2-0	31	0 1	2	0.5
тоти	4L	4-0	17/4.3	0-2	.000	0-1	.000	2-2	1.000	0	0	0.0	2-0 3	81	0 1	2	0.5

So. • Guard • 6-2 • 188 • Fort Mill, S.C. // Legacy Early College (Greenville, S.C.)

CAREER HIGHS

Single Game H	ighs	
Statistic	Value	
Points	14	vs South Carolina St. 11/08/22
Rebounds	6	vs Georgetown 12/05/21, vs Eastern Mich. 12/30/22
Assists	6	vs Georgetown 12/05/21
Steals	2	vs Army West Point 12/22/21, at Vanderbilt 01/08/22, at Ole Miss 02/15/22
Blocks	1	vs Florida 01/15/22, vs Davidson 11/18/22
FG Made	5	vs USC Upstate 11/25/22
FG Attempts	12	vs USC Upstate 11/25/22
3FG Made	3	at Coastal Carolina 12/01/21, vs South Carolina St. 11/08/22
3FG Attempts	5	at Coastal Carolina 12/01/21, vs South Carolina St. 11/08/22, vs Western Ky. 12/22/22
FT Made	4	vs Georgia 01/22/22, vs Tennessee 02/05/22
FT Attempts	5	vs Georgetown 12/05/21

SUPERLATIVES		
	'22-23	Career
Double-figure scoring	3	5
Double-figure rebounding	-	-
Double-double	-	-
3+ assists	5	15
2+ steals	-	3
Team high scoring	-	-
Team high rebounding	-	-
Team high assists	4	12

includes led, or shared team high

2020-21 GAME-BY-GAME

				Tota	al	3-Point	ers	Free t	hrows	1	Rebo	unds	5							
Opponent	Date	GS	MIN	FG-FGA	PCT	3FG-3FGA	РСТ	FT-FTA	РСТ	OFF	DEF	тот	AVG	PF	Α	то	BLK	STL	PTS	AVG
South Carolina St.	11/08/2022	*	32:06	4-7	.571	3-5	.600	3-4	.750	3	2	5	5.0	1	4	1	0	0	14	14.0
Clemson	11/11/2022		22:32	4-8	.500	2-2	1.000	0-0	.000	1	3	4	4.5	1	2	1	0	0	10	12.0
vs Colorado St.	11/17/2022		26:40	3-8	.375	2-4	.500	0-0	.000	0	0	0	3.0	0	2	0	0	0	8	10.7
vs Davidson	11/18/2022	*	38:33	2-7	.286	0-2	.000	1-1	1.000	0	0	0	2.3	3	2	3	1	1	5	9.3
vs Furman	11/20/2022		24:44	2-4	.500	0-1	.000	3-4	.750	0	2	2	2.2	2	0	1	0	0	7	8.8
USC Upstate	11/25/2022	*	37:47	5-12	.417	0-3	.000	0-1	.000	0	2	2	2.2	2	2	0	0	1	10	9.0
at George Washington	11/30/2022	*	24:55	0-5	.000	0-2	.000	0-0	.000	1	3	4	2.4	0	4	0	0	1	0	7.7
at Georgetown	12/03/2022		31:25	2-3	.667	0-1	.000	2-2	1.000	0	3	3	2.5	4	1	1	0	0	6	7.5
Presbyterian	12/11/2022		23:56	3-5	.600	0-0	.000	0-1	.000	0	0	0	2.2	0	3	0	0	0	6	7.3
at UAB	12/14/2022		19:51	3-7	.429	0-2	.000	0-0	.000	1	1	2	2.2	3	0	2	0	0	6	7.2
vs East Carolina	12/17/2022		30:23	1-5	.200	0-2	.000	0-0	.000	1	0	1	2.1	1	2	1	0	1	2	6.7
Western Ky.	12/22/2022		31:38	1-6	.167	1-5	.200	0-0	.000	0	5	5	2.3	0	3	1	0	0	3	6.4
Eastern Mich.	12/30/2022		28:18	2-6	.333	1-2	.500	0-0	.000	0	6	6	2.6	2	3	1	0	1	5	6.3
at Vanderbilt	01/03/2023		30:21	0-5	.000	0-3	.000	2-2	1.000	0	3	3	2.6	3	1	0	0	1	2	6.0
Totals		4	403:09	32-88	.364	9-34	.265	11-15	.733	7	30	37	2.6	22	29	12	1	6	84	6.0

Player Averages

Games Played	Minutes/ game	Points/ game	FG Pct	3FG Pct	FT Pct	Rebounds/ game	Assists/ game	Turnovers/ game	Assist/Turnover ratio	Steals/ game	Blocks/ game
14	28.8	6.0	36.4	26.5	73.3	2.6	2.1	0.9	2.4	0.4	0.1

PLAYER BIO

2022-23

- Started and scored 10 points in 38 minutes in victory over USC Upstate (Nov .25)
- Played career high 39 minutes vs. Davidson (Nov. 18)
- Had 10 points and four rebounds off the bench in a 60-58 rivalry game win vs. Clemson (Nov. 11)
- Tallied career-high 14 points in a 80-77 win vs. SC State (Nov.
- 8); led the team with four assists and also had five rebounds

2021-22

- Appeared in 31 games making nine starts in first season on campus
- Averaged 3.4 points, 1.8 assists and 1.6 rebounds per game
- Scored season-high 11 points at Coastal Carolina (Dec. 1) and vs. Army (Dec. 22)
- Had eight points, six rebounds and six assists (both season highs) in a 80-67 win vs. Georgetown (Dec. 5)
- Logged four games in SEC play with four assists ; team was 4-0 in those games
- Named to the SEC Community Service Team

PRE-SOUTH CAROLINA

> A four star prospect according to ESPN.com and the No. 4 prospect in the state

> Spent junior and senior seasons at Legacy Early College High School

> Averaged 16.4 points, 3.6 rebounds, 3.7 assists and 1.2 steals per game as a senior; team captain as a senior

> As a junior, averaged 17.4 points, 3.7 rebounds, 5.3 assists and 1.7 steals per game

> Spent sophomore season at Fort Mill High School, averaging 25.3 points per game

Personal

> Son of Chris and Mikisha Wright

> Has a sister, Kiana

> His advice to young people is "believe in yourself, or nobody else will, everyone's journey is different."

> Chose South Carolina because "it feels like home, the family envi-

ronment. I felt like I fit the system, and I felt like the coaching staff and style fit me. I wanted to play at the highest level in the SEC."

- > Began playing basketball at the age of five
- > Lists Devin Booker as his favorite professional basketball player
- > A sport and entertainment management major

CAREER STATS

				Field G	ioals	3-Poir	nt	F-Thr	ows	I	Rebo	ound	5						Sco	ring
SEASON	TEAM	GP-GS	MIN/AVG	FG-FGA	FG%	3FG-3FGA	3FG%	FT-FTA	FT%	OFF	DEF	тот	AVG	PF-FO	Α	то	BLK	STL	PTS	AVG
2021-22	USC	30-9	465/15.5	36-113	.319	11-43	.256	20-28	.714	7	40	47	1.6	36-0	55	38	1	15	103	3.4
2022-23	USC	14-4	403/28.8	32-88	.364	9-34	.265	11-15	.733	7	30	37	2.6	22-0	29	12	1	6	84	6.0
тот	AL	44-13	868/19.7	68-201	.338	20-77	.260	31-43	.721	14	70	84	1.9	58-0	84	50	2	21	187	4.3



TWITTER: @JacobiWright



2022-23 South Carolina Men's Basketball Combined Team Statistics All games

Game Records					Score by Periods				
Record	Overall	Home	Away	Neutral	Team	1st	2nd	от	тот
ALL GAMES	7-7	6-0	1-3	0-4	South Carolina	413	488	21	922
CONFERENCE	0-1	0-0	0-1	0-0				21	
NON-CONFERENCE	7-6	6-0	1-2	0-4	Opponents	478	481	23	982

	Diaman and a second sec				Tota		3-Poir	nt	F-Thr	ow		Rebo	ounds									
NO.	Player	GP-GS	MIN	AVG	FG-FGA	FG%	3FG-3FGA	3FG%	FT-FTA	FT%	OFF	DEF	тот	AVG	PF	DQ	Α	то	BLK	STL	PTS	AVG
23	JACKSON II, Gregory "GG"	14-14	473:07	33.8	90-215	.419	25-74	.338	31-49	.633	31	74	105	7.5	27	0	9	36	13	12	236	16.9
2	CARTER, JR., Chico	13-13	409:53	31.5	59-116	.509	32-61	.525	10-19	.526	8	19	27	2.1	19	0	25	17	0	8	160	12.3
5	JOHNSON, Meechie	12-11	381:38	31.8	49-137	.358	28-85	.329	13-24	.542	10	42	52	4.3	20	0	44	25	1	9	139	11.6
10	BROWN, Hayden	14-14	441:50	31.6	58-140	.414	12-52	.231	34-51	.667	18	57	75	5.4	46	3	15	29	9	11	162	11.6
1	WRIGHT, Jacobi	14-4	403:09	28.8	32-88	.364	9-34	.265	11-15	.733	7	30	37	2.6	22	0	29	12	1	6	84	6.0
31	BOSMANS-VERDONK, Benjamin	13-13	243:36	18.7	18-43	.419	0-0	.000	11-19	.579	36	21	57	4.4	33	1	20	25	3	7	47	3.6
33	GRAY, Josh	14-0	153:14	10.9	14-24	.583	0-0	.000	8-17	.471	26	29	55	3.9	31	1	5	8	13	1	36	2.6
30	HANKINS-SANFORD, Daniel	10-0	90:03	9.0	9-34	.265	0-4	.000	6-12	.500	17	16	33	3.3	6	0	3	7	1	0	24	2.4
12	DAVIS, Zachary	12-1	142:21	11.9	10-27	.370	2-15	.133	0-1	.000	9	18	27	2.3	7	0	5	6	1	5	22	1.8
21	BENSON, Ja'Von	3-0	09:34	3.2	1-6	.167	1-4	.250	0-0	.000	0	3	3	1.0	1	0	0	0	0	0	3	1.0
44	COOPER JR., Ford	10-0	81:00	8.1	2-13	.154	1-10	.100	2-2	1.000	1	8	9	0.9	7	0	2	1	0	1	7	0.7
14	SPARKMAN, Eli	4-0	17:11	4.3	0-2	.000	0-1	.000	2-2	1.000	0	0	0	0.0	2	0	3	1	0	1	2	0.5
4	MINOTT, Tre-Vaughn	2-0	03:25	1.7	0-0	.000	0-0	.000	0-0	.000	0	0	0	0.0	1	0	0	0	0	0	0	0.0
Теа	im										24	15	39					9				
Tot	al	14	2850		342-845	.405	110-340	.324	128-211	.607	187	332	519	37.1	222	5	160	176	42	61	922	65.9
Op	ponents	14	2850		372-813	.458	104-297	.350	134-209	.641	134	340	474	33.9	214	2	193	153	46	91	982	70.1

Team Statistics

	USC	OPP
Scoring	922	982
Points per game	65.9	70.1
Scoring margin	-4.3	-
Field goals-att	342-845	372-813
Field goal pct	.405	.458
3 point fg-att	110-340	104-297
3-point FG pct	.324	.350
3-pt FG made per game	7.9	7.4
Free throws-att	128-211	134-209
Free throw pct	.607	.641
F-Throws made per game	9.1	9.6
Rebounds	519	474
Rebounds per game	37.1	33.9
Rebounding margin	+3.2	-
Assists	160	193
Assists per game	11.4	13.8
Turnovers	176	153
Turnovers per game	12.6	10.9
Turnover margin	-1.6	-
Assist/turnover ratio	0.9	1.3
Steals	61	91
Steals per game	4.4	6.5
Blocks	42	46
Blocks per game	3.0	3.3
Winning streak	0	-
Home win streak	6	-
Attendance	62201	19077
Home games-Avg/Game	6-10367	4-4769
Neutral site-Avg/Game	-	4-3554

Team Results Date Opponent Score Att. 11/08/2022 South Carolina St. W 80-77 12012 11/11/2022 W 60-58 13380 Clemson 11/17/2022 vs Colorado St. L 53-85 5017 vs Davidson 11/18/2022 L 60-69 3459 11/20/2022 vs Furman L 60-79 1621 11/25/2022 USC Upstate W 68-53 9347 11/30/2022 at George Washington 55-79 2216 L Wot 74-71 12/03/2022 at Georgetown 5391 Presbyterian 12/11/2022 W 68-57 9276 at UAB 12/14/2022 70-84 5126 L 12/17/2022 vs East Carolina 56-64 4117 L 12/22/2022 Western Ky. W 65-58 9163 Eastern Mich. 12/30/2022 W 74-64 9023 01/03/2023 at Vanderbilt 79-84 6344 Lot





2022-23 South Carolina Men's Basketball Combined Team Statistics In Conference games

Att. 6344

Game Records					Score by Periods				
Record	Overall	Home	Away	Neutral	Team	1st	2nd	от	тот
ALL GAMES	0-1	0-0	0-1	0-0	South Carolina	32	25	12	79
CONFERENCE	0-1	0-0	0-1	0-0			22	12	
NON-CONFERENCE	0-0	0-0	0-0	0-0	Opponents	34	33	17	84

Team Box Score

No	Player				Tot	al	3-Poi	nt	F-Th	row		Rebo	ound	s								
NO.	Flayer	GP-GS	MIN	AVG	FG-FGA	FG%	3FG-3FGA	3FG%	FT-FTA	FT%	OFF	DEF	тот	AVG	PF	DQ	Α	то і	BLK	STL	PTS	AVG
2	CARTER, JR., Chico	1-1	36:13	36.2	9-14	.643	4-6	.667	2-4	.500	3	3	6	6.0	2	0	4	0	0	0	24	24.0
5	JOHNSON, Meechie	1-1	40:55	40.9	7-15	.467	2-6	.333	2-2	1.000	1	4	5	5.0	3	0	3	4	0	0	18	18.0
23	JACKSON II, Gregory "GG"	1-1	40:26	40.4	6-16	.375	0-7	.000	1-3	.333	2	5	7	7.0	3	0	1	2	0	2	13	13.0
10	BROWN, Hayden	1-1	32:36	32.6	5-14	.357	2-6	.333	0-0	.000	0	4	4	4.0	5	1	1	1	1	1	12	12.0
33	GRAY, Josh	1-0	06:10	6.2	2-2	1.000	0-0	.000	1-2	.500	1	2	3	3.0	3	0	0	1	0	0	5	5.0
12	DAVIS, Zachary	1-0	09:34	9.6	1-1	1.000	1-1	1.000	0-0	.000	0	1	1	1.0	0	0	0	0	0	0	3	3.0
1	WRIGHT, Jacobi	1-0	30:21	30.4	0-5	.000	0-3	.000	2-2	1.000	0	3	3	3.0	3	0	1	0	0	1	2	2.0
31	BOSMANS-VERDONK, Benjamin	1-1	20:33	20.6	0-2	.000	0-0	.000	2-2	1.000	4	0	4	4.0	5	1	1	2	0	0	2	2.0
30	HANKINS-SANFORD, Daniel	1-0	07:55	7.9	0-3	.000	0-0	.000	0-0	.000	1	0	1	1.0	1	0	0	0	0	0	0	0.0
21	BENSON, Ja'Von	1-0	00:17	0.3	0-0	.000	0-0	.000	0-0	.000	0	0	0	0.0	0	0	0	0	0	0	0	0.0
Tea	am										2	2	4					1				
Tot	tal	1	225		30-72	.417	9-29	.310	10-15	.667	14	24	38	38.0	25	2	11	11	1	4	79	79.0
Op	ponents	1	225		27-60	.450	7-19	.368	23-35	.657	14	30	44	44.0	15	0	13	13	7	3	84	84.0

Feam Statistics			Team Results	5			
	USC	OPP	Date	Opponent		S	core
Scoring	79	84	01/03/2023	at Vanderbilt	Lot	79-84	
Points per game	79.0	84.0					
Scoring margin	-5.0	-					
Field goals-att	30-72	27-60					
Field goal pct	.417	.450					
3 point fg-att	9-29	7-19					
3-point FG pct	.310	.368					
3-pt FG made per game	9.0	7.0					
Free throws-att	10-15	23-35					
Free throw pct	.667	.657					
F-Throws made per game	10.0	23.0					
Rebounds	38	44					
Rebounds per game	38.0	44.0					
Rebounding margin	-6.0	-					
Assists	11	13					
Assists per game	11.0	13.0					
Turnovers	11	13					
Turnovers per game	11.0	13.0					
Turnover margin	+2.0	-					
Assist/turnover ratio	1.0	1.0					
Steals	4	3					
Steals per game	4.0	3.0					
Blocks	1	7					
Blocks per game	1.0	7.0					
Winning streak	0	-					
Home win streak	0	-					
Attendance	0	6344					
Home games-Avg/Game	0-0	1-6344					
Neutral site-Avg/Game	-	0-0					





2022-23 South Carolina Men's Basketball Category Leaders All games

Poir	Points							
##	Player	G	Pts	Pts/G				
23	Jackson II, Gregory "GG"	14	236	16.9				
10	Brown, Hayden	14	162	11.6				
2	Carter, Jr., Chico	13	160	12.3				
5	Johnson, Meechie	12	139	11.6				
1	Wright, Jacobi	14	84	6.0				
31	Bosmans-Verdonk, Benjamin	13	47	3.6				
33	Gray, Josh	14	36	2.6				
30	Hankins-Sanford, Daniel	10	24	2.4				
12	Davis, Zachary	12	22	1.8				
44	Cooper Jr., Ford	10	7	0.7				
21	Benson, Ja'Von	3	3	1.0				
14	Sparkman, Eli	4	2	0.5				

Field Goal Percentage

##	Player	FG	Att	Pct
33	Gray, Josh	14	24	.583
2	Carter, Jr., Chico	59	116	.509
23	Jackson II, Gregory "GG"	90	215	.419
31	Bosmans-Verdonk, Benjamin	18	43	.419
10	Brown, Hayden	58	140	.414
12	Davis, Zachary	10	27	.370
1	Wright, Jacobi	32	88	.364
5	Johnson, Meechie	49	137	.358
30	Hankins-Sanford, Daniel	9	34	.265
21	Benson, Ja'Von	1	6	.167
44	Cooper Jr., Ford	2	13	.154

3-Point FG Percentage

##	Player	3FG	Att	Pct
2	Carter, Jr., Chico	32	61	.525
23	Jackson II, Gregory "GG"	25	74	.338
5	Johnson, Meechie	28	85	.329
1	Wright, Jacobi	9	34	.265
21	Benson, Ja'Von	1	4	.250
10	Brown, Hayden	12	52	.231
12	Davis, Zachary	2	15	.133
44	Cooper Jr., Ford	1	10	.100

Scoring Average ## Player Pts/G G Pts 23 Jackson II, Gregory "GG" 14 236 16.9 2 13 160 12.3 Carter, Jr., Chico 5 Johnson, Meechie 12 139 11.6 10 Brown, Hayden 14 162 11.6 1 Wright, Jacobi 14 84 6.0 31 Bosmans-Verdonk, Benjamin 13 47 3.6 33 Gray, Josh 14 36 2.6 30 Hankins-Sanford, Daniel 10 24 2.4 12 22 1.8 12 Davis, Zachary 3 21 Benson, Ja'Von 3 1.0 44 Cooper Jr., Ford 10 7 0.7 4 2 0.5 14 Sparkman, Eli

Field Goal Attempts

##	Player	G	Att	Att/G
23	Jackson II, Gregory "GG"	14	215	15.4
10	Brown, Hayden	14	140	10.0
5	Johnson, Meechie	12	137	11.4
2	Carter, Jr., Chico	13	116	8.9
1	Wright, Jacobi	14	88	6.3

Field Goals Made

##	Player	G	Made	Made/G
23	Jackson II, Gregory "GG"	14	90	6.4
2	Carter, Jr., Chico	13	59	4.5
10	Brown, Hayden	14	58	4.1
5	Johnson, Meechie	12	49	4.1
1	Wright, Jacobi	14	32	2.3

3-Point FG Attempts

	,								
##	Player	G	Att	Att/G					
5	Johnson, Meechie	12	85	7.1					
23	Jackson II, Gregory "GG"	14	74	5.3					
2	Carter, Jr., Chico	13	61	4.7					
10	Brown, Hayden	14	52	3.7					
1	Wright, Jacobi	14	34	2.4					

3-Point FG Made

##	Player	G	Made	Made/G
2	Carter, Jr., Chico	13	32	2.5
5	Johnson, Meechie	12	28	2.3
23	Jackson II, Gregory "GG"	14	25	1.8
10	Brown, Hayden	14	12	0.9
1	Wright, Jacobi	14	9	0.6





2022-23 South Carolina Men's Basketball Category Leaders All games

Free Throw Percentage

##	Player	Made	Att	Pct
44	Cooper Jr., Ford	2	2	1.000
14	Sparkman, Eli	2	2	1.000
1	Wright, Jacobi	11	15	.733
10	Brown, Hayden	34	51	.667
23	Jackson II, Gregory "GG"	31	49	.633
31	Bosmans-Verdonk, Benjamin	11	19	.579
5	Johnson, Meechie	13	24	.542
2	Carter, Jr., Chico	10	19	.526
30	Hankins-Sanford, Daniel	6	12	.500
33	Gray, Josh	8	17	.471

Free Throw Attempts

##	Player	G	Att	Att/G
10	Brown, Hayden	14	51	3.6
23	Jackson II, Gregory "GG"	14	49	3.5
5	Johnson, Meechie	12	24	2.0
2	Carter, Jr., Chico	13	19	1.5
31	Bosmans-Verdonk, Benjamin	13	19	1.5

Free Throws Made

##	Player	G	Made	Made/G
10	Brown, Hayden	14	34	2.4
23	Jackson II, Gregory "GG"	14	31	2.2
5	Johnson, Meechie	12	13	1.1
1	Wright, Jacobi	14	11	0.8
31	Bosmans-Verdonk, Benjamin	13	11	0.8

Rebounds

##	Player	G	Reb	Reb/G
23	Jackson II, Gregory "GG"	14	105	7.5
10	Brown, Hayden	14	75	5.4
31	Bosmans-Verdonk, Benjamin	13	57	4.4
33	Gray, Josh	14	55	3.9
5	Johnson, Meechie	12	52	4.3

Rebounds Average

##	Player	G	Reb	Reb/G
23	Jackson II, Gregory "GG"	14	105	7.5
10	Brown, Hayden	14	75	5.4
31	Bosmans-Verdonk, Benjamin	13	57	4.4
5	Johnson, Meechie	12	52	4.3
33	Gray, Josh	14	55	3.9

Offensive Rebounds

##	Player	G	OReb	OReb/G
31	Bosmans-Verdonk, Benjamin	13	36	2.8
23	Jackson II, Gregory "GG"	14	31	2.2
33	Gray, Josh	14	26	1.9
10	Brown, Hayden	14	18	1.3
30	Hankins-Sanford, Daniel	10	17	1.7

Defensive Rebounds

##	Player	G	DReb	DReb/G
23	Jackson II, Gregory "GG"	14	74	5.3
10	Brown, Hayden	14	57	4.1
5	Johnson, Meechie	12	42	3.5
1	Wright, Jacobi	14	30	2.1
33	Gray, Josh	14	29	2.1

Fouls

##	Player	G	PF	PF/G
10	Brown, Hayden	14	46	3.3
31	Bosmans-Verdonk, Benjamin	13	33	2.5
33	Gray, Josh	14	31	2.2
23	Jackson II, Gregory "GG"	14	27	1.9
1	Wright, Jacobi	14	22	1.6

Assi	ists			
##	Player	G	Ast	Ast/G
5	Johnson, Meechie	12	44	3.7
1	Wright, Jacobi	14	29	2.1
2	Carter, Jr., Chico	13	25	1.9
31	Bosmans-Verdonk, Benjamin	13	20	1.5
10	Brown, Hayden	14	15	1.1

Steals

##	Player	G	Stl	Stl/G
23	Jackson II, Gregory "GG"	14	12	0.9
10	Brown, Hayden	14	11	0.8
5	Johnson, Meechie	12	9	0.8
2	Carter, Jr., Chico	13	8	0.6
31	Bosmans-Verdonk, Benjamin	13	7	0.5

Blocked Shots

##	Player	G	Blk	Blk/G
23	Jackson II, Gregory "GG"	14	13	0.9
33	Gray, Josh	14	13	0.9
10	Brown, Hayden	14	9	0.6
31	Bosmans-Verdonk, Benjamin	13	3	0.2
5	Johnson, Meechie	12	1	0.1

Minutes

##	Player	G	Min	Min/G
23	Jackson II, Gregory "GG"	14	473	33:48
10	Brown, Hayden	14	442	31:34
2	Carter, Jr., Chico	13	410	31:32
1	Wright, Jacobi	14	403	28:48
5	Johnson, Meechie	12	382	31:48

Turnovers

##	Player	G	то	TO/G
23	Jackson II, Gregory "GG"	14	36	2.6
10	Brown, Hayden	14	29	2.1
5	Johnson, Meechie	12	25	2.1
31	Bosmans-Verdonk, Benjamin	13	25	1.9
2	Carter, Jr., Chico	13	17	1.3





Foul Outs

##	Player	G	FO
10	Brown, Hayden	14	3
31	Bosmans-Verdonk, Benjamin	13	1
33	Gray, Josh	14	1





2022-23 South Carolina Men's Basketball Team High/Low Analysis All games

South Carolina - Game Highs

POINTS	80		South Carolina St. (11/08/2022)
	79		at Vanderbilt (01/03/2023)
	74		Eastern Mich. (12/30/2022)
	74		at Georgetown (12/03/2022)
	70		at UAB (12/14/2022)
FIELD GOALS MADE	30		at Vanderbilt (01/03/2023)
	28		Eastern Mich. (12/30/2022)
	28		at Georgetown (12/03/2022)
	28		USC Upstate (11/25/2022)
FIELD GOAL ATTEMPTS	72		at Vanderbilt (01/03/2023)
	65		at George Washington (11/30/2022)
FIELD GOAL PERCENTAGE	.491	(27-55)	Presbyterian (12/11/2022)
	.475	(28-59)	USC Upstate (11/25/2022)
3 PT FG MADE	10		at UAB (12/14/2022)
	10		at Georgetown (12/03/2022)
	10		Clemson (11/11/2022)
3 PT FG ATTEMPTS	31		at Georgetown (12/03/2022)
	29		at Vanderbilt (01/03/2023)
3 PT FG PERCENTAGE	.400	(10-25)	at UAB (12/14/2022)
	.385	(10-26)	Clemson (11/11/2022)
FREE THROWS MADE	21		South Carolina St. (11/08/2022)
	12		Western Ky. (12/22/2022)
FREE THROW ATTEMPTS	32		South Carolina St. (11/08/2022)
	25		Western Ky. (12/22/2022)
FREE THROW PERCENTAGE	.778	(7-9)	vs Colorado St. (N) (11/17/2022)
	.727	(8-11)	USC Upstate (11/25/2022)
REBOUNDS	51		Western Ky. (12/22/2022)
	50		Clemson (11/11/2022)
ASSISTS	18		at Georgetown (12/03/2022)
	15		at UAB (12/14/2022)
STEALS	8		vs Davidson (N) (11/18/2022)
	6		Clemson (11/11/2022)
BLOCKED SHOTS	7		vs Davidson (N) (11/18/2022)
	5		South Carolina St. (11/08/2022)
TURNOVERS	19		Clemson (11/11/2022)
	17		vs Furman (N) (11/20/2022)
FOULS	25		at Vanderbilt (01/03/2023)
	22		Western Ky. (12/22/2022)





2022-23 South Carolina Men's Basketball Team High/Low Analysis All games

Opponent - Game Highs

POINTS	85		vs Colorado St. (N) (11/17/2022)
	84		at Vanderbilt (01/03/2023)
	84		at UAB (12/14/2022)
	79		at George Washington (11/30/2022)
	79		vs Furman (N) (11/20/2022)
FIELD GOALS MADE	35		vs Colorado St. (N) (11/17/2022)
	30		at UAB (12/14/2022)
	30		at George Washington (11/30/2022)
	30		vs Furman (N) (11/20/2022)
FIELD GOAL ATTEMPTS	67		at UAB (12/14/2022)
	65		at Georgetown (12/03/2022)
FIELD GOAL PERCENTAGE	.583	(35-60)	vs Colorado St. (N) (11/17/2022)
	.522	(24-46)	Presbyterian (12/11/2022)
3 PT FG MADE	12		at George Washington (11/30/2022)
	12		vs Furman (N) (11/20/2022)
3 PT FG ATTEMPTS	28		Eastern Mich. (12/30/2022)
	27		at George Washington (11/30/2022)
	27		vs Furman (N) (11/20/2022)
3 PT FG PERCENTAGE	.444	(12-27)	at George Washington (11/30/2022)
	.444	(12-27)	vs Furman (N) (11/20/2022)
FREE THROWS MADE	23		at Vanderbilt (01/03/2023)
	16		at UAB (12/14/2022)
FREE THROW ATTEMPTS	35		at Vanderbilt (01/03/2023)
	25		Western Ky. (12/22/2022)
FREE THROW PERCENTAGE	.941	(16-17)	at UAB (12/14/2022)
	.889	(8-9)	vs Davidson (N) (11/18/2022)
REBOUNDS	44		at Vanderbilt (01/03/2023)
	41		at UAB (12/14/2022)
ASSISTS	22		vs Furman (N) (11/20/2022)
	21		at George Washington (11/30/2022)
STEALS	13		at Georgetown (12/03/2022)
	9		vs East Carolina (N) (12/17/2022)
	9		vs Furman (N) (11/20/2022)
	9		Clemson (11/11/2022)
BLOCKED SHOTS	7		at Vanderbilt (01/03/2023)
	6		Western Ky. (12/22/2022)
	6		South Carolina St. (11/08/2022)
TURNOVERS	13		at Vanderbilt (01/03/2023)
	13		USC Upstate (11/25/2022)
	13		vs Davidson (N) (11/18/2022)
			Clamson (11/11/2022)
	13		Clemson (11/11/2022)
FOULS	13 24		South Carolina St. (11/08/2022)





South Carolina - Game Lows

South Carolina - Game Lows			
POINTS	53		vs Colorado St. (N) (11/17/2022)
	55		at George Washington (11/30/2022)
	56		vs East Carolina (N) (12/17/2022)
	60		vs Furman (N) (11/20/2022)
	60		vs Davidson (N) (11/18/2022)
	60		Clemson (11/11/2022)
FIELD GOALS MADE	19		vs Colorado St. (N) (11/17/2022)
	21		vs East Carolina (N) (12/17/2022)
	21		at George Washington (11/30/2022)
FIELD GOAL ATTEMPTS	49		vs Furman (N) (11/20/2022)
	55		vs East Carolina (N) (12/17/2022)
	55		Presbyterian (12/11/2022)
FIELD GOAL PERCENTAGE	.311	(19-61)	vs Colorado St. (N) (11/17/2022)
	.323	(21-65)	at George Washington (11/30/2022)
3 PT FG MADE	4		USC Upstate (11/25/2022)
	6		vs East Carolina (N) (12/17/2022)
	6		vs Davidson (N) (11/18/2022)
3 PT FG ATTEMPTS	18		USC Upstate (11/25/2022)
	18		vs Davidson (N) (11/18/2022)
3 PT FG PERCENTAGE	.222	(4-18)	USC Upstate (11/25/2022)
	.250	(6-24)	vs East Carolina (N) (12/17/2022)
FREE THROWS MADE	5		at George Washington (11/30/2022)
	6		Presbyterian (12/11/2022)
	6		Clemson (11/11/2022)
FREE THROW ATTEMPTS	9		at George Washington (11/30/2022)
	9		vs Colorado St. (N) (11/17/2022)
FREE THROW PERCENTAGE	.462	(6-13)	Clemson (11/11/2022)
	.480	(12-25)	Western Ky. (12/22/2022)
REBOUNDS	24		vs Furman (N) (11/20/2022)
	25		Presbyterian (12/11/2022)
ASSISTS	6		vs East Carolina (N) (12/17/2022)
	7		vs Davidson (N) (11/18/2022)
STEALS	2		Western Ky. (12/22/2022)
	3		at Georgetown (12/03/2022)
	3		vs Furman (N) (11/20/2022)
	3		vs Colorado St. (N) (11/17/2022)
	3		South Carolina St. (11/08/2022)
BLOCKED SHOTS	0		at Georgetown (12/03/2022)
	1		at Vanderbilt (01/03/2023)
	1		vs East Carolina (N) (12/17/2022)
TURNOVERS	6		Presbyterian (12/11/2022)
	0		USC Upstate (11/25/2022)
	8		
FOULS	0 9		Presbyterian (12/11/2022)
FOULS			





Opponent - Game Lows

Opponent - Game Lows			
POINTS	53		USC Upstate (11/25/2022)
	57		Presbyterian (12/11/2022)
	58		Western Ky. (12/22/2022)
	58		Clemson (11/11/2022)
	64		Eastern Mich. (12/30/2022)
	64		vs East Carolina (N) (12/17/2022)
FIELD GOALS MADE	20		Western Ky. (12/22/2022)
	22		vs East Carolina (N) (12/17/2022)
FIELD GOAL ATTEMPTS	44		vs East Carolina (N) (12/17/2022)
	46		Presbyterian (12/11/2022)
FIELD GOAL PERCENTAGE	.364	(20-55)	Western Ky. (12/22/2022)
	.377		
3 PT FG MADE	2		USC Upstate (11/25/2022)
	3		Western Ky. (12/22/2022)
	3		at Georgetown (12/03/2022)
3 PT FG ATTEMPTS	12		USC Upstate (11/25/2022)
	13		Presbyterian (12/11/2022)
3 PT FG PERCENTAGE	.136	(3-22)	Western Ky. (12/22/2022)
	.167	(3-18)	at Georgetown (12/03/2022)
	.167	(2-12)	USC Upstate (11/25/2022)
FREE THROWS MADE	3	()	USC Upstate (11/25/2022)
	4		Eastern Mich. (12/30/2022)
	4		Presbyterian (12/11/2022)
FREE THROW ATTEMPTS	7		Presbyterian (12/11/2022)
	9		Eastern Mich. (12/30/2022)
	9		USC Upstate (11/25/2022)
	9		vs Furman (N) (11/20/2022)
	9		vs Davidson (N) (11/18/2022)
	9		Clemson (11/11/2022)
FREE THROW PERCENTAGE	.333	(3-9)	USC Upstate (11/25/2022)
	.444	(4-9)	Eastern Mich. (12/30/2022)
REBOUNDS	25	(1.5)	Presbyterian (12/11/2022)
	28		vs East Carolina (N) (12/17/2022)
	28		USC Upstate (11/25/2022)
ASSISTS	4		Western Ky. (12/22/2022)
	8		USC Upstate (11/25/2022)
STEALS	3		at Vanderbilt (01/03/2023)
	3		Presbyterian (12/11/2022)
	3		USC Upstate (11/25/2022)
BLOCKED SHOTS	1		vs East Carolina (N) (12/17/2022)
	1		vs Davidson (N) (11/18/2022)
TURNOVERS	8		Eastern Mich. (12/30/2022)
	8		Western Ky. (12/22/2022)
	8		vs Colorado St. (N) (11/17/2022)
FOULS	0 11		at George Washington (11/30/2022)
	11		at George Washington (11/30/2022) at UAB (12/14/2022)
	1		
	13		Presbyterian (12/11/2022)
	13		USC Upstate (11/25/2022)





2022-23 South Carolina Men's Basketball Player Highs Analysis All games

South Carolina - Individual Game Fighs			
POINTS	26		Chico Carter, Jr. vs Davidson (N) (11/18/2022)
	25		Meechie Johnson vs Western Ky. (12/22/2022)
	24		Chico Carter, Jr. at Vanderbilt (01/03/2023)
	24		Gregory "GG" Jackson II vs Eastern Mich. (12/30/2022)
	22		Gregory "GG" Jackson II at Georgetown (12/03/2022)
	22		Gregory "GG" Jackson II vs USC Upstate (11/25/2022)
FIELD GOALS MADE	9		Chico Carter, Jr. at Vanderbilt (01/03/2023)
	9		Gregory "GG" Jackson II vs Eastern Mich. (12/30/2022)
	9		Gregory "GG" Jackson II at Georgetown (12/03/2022)
	9		Chico Carter, Jr. vs Davidson (N) (11/18/2022)
FIELD GOAL ATTEMPTS	19		Gregory "GG" Jackson II vs Eastern Mich. (12/30/2022)
	19		Gregory "GG" Jackson II at Georgetown (12/03/2022)
FIELD GOAL PERCENTAGE (min 5 made)	.857	(6-7)	Chico Carter, Jr. vs Eastern Mich. (12/30/2022)
	.667	(6-9)	Hayden Brown vs USC Upstate (11/25/2022)
	.667	(6-9)	Chico Carter, Jr. vs Clemson (11/11/2022)
3 PT FG MADE	6		Meechie Johnson vs Western Ky. (12/22/2022)
	6		Chico Carter, Jr. vs Davidson (N) (11/18/2022)
3 PT FG ATTEMPTS	11		Meechie Johnson vs Western Ky. (12/22/2022)
	10		Meechie Johnson at Georgetown (12/03/2022)
3 PT FG PERCENTAGE (min 2 made)	1.000	(4-4)	Chico Carter, Jr. at UAB (12/14/2022)
• • • • •	1.000	(2-2)	Jacobi Wright vs Clemson (11/11/2022)
	1.000	(2-2)	Gregory "GG" Jackson II vs South Carolina St. (11/08/2022)
FREE THROWS MADE	9	. ,	Hayden Brown vs South Carolina St. (11/08/2022)
	6		Hayden Brown vs Eastern Mich. (12/30/2022)
FREE THROW ATTEMPTS	12		Hayden Brown vs South Carolina St. (11/08/2022)
	10		Hayden Brown vs Eastern Mich. (12/30/2022)
FREE THROW PERCENTAGE (min 3 made)	1.000	(4-4)	Hayden Brown vs Davidson (N) (11/18/2022)
······································	1.000	(3-3)	Hayden Brown vs East Carolina (N) (12/17/2022)
	1.000	(3-3)	Hayden Brown vs USC Upstate (11/25/2022)
	1.000	(3-3)	Daniel Hankins-Sanford vs South Carolina St. (11/08/2022)
REBOUNDS	16	()	Gregory "GG" Jackson II vs Western Ky. (12/22/2022)
	10		Josh Gray vs Clemson (11/11/2022)
	10		Gregory "GG" Jackson II vs South Carolina St. (11/08/2022)
ASSISTS	8		Meechie Johnson at Georgetown (12/03/2022)
	7		Meechie Johnson at UAB (12/14/2022)
STEALS	3		Meechie Johnson at UAB (12/14/2022)
	3		Gregory "GG" Jackson II vs Davidson (N) (11/18/2022)
			Gregory "GG" Jackson II at George Washington
BLOCKED SHOTS	3		(11/30/2022)
	3		Hayden Brown vs Davidson (N) (11/18/2022)
	3		Josh Gray vs Clemson (11/11/2022)
TURNOVERS	7		Benjamin Bosmans-Verdonk vs Clemson (11/11/2022)
	5		Gregory "GG" Jackson II at UAB (12/14/2022)
	5		Hayden Brown at George Washington (11/30/2022)
	5		Gregory "GG" Jackson II vs Furman (N) (11/20/2022)
FOULS	5		Hayden Brown at Vanderbilt (01/03/2023)
	5		Benjamin Bosmans-Verdonk at Vanderbilt (01/03/2023)
	5		Hayden Brown at Georgetown (12/03/2022)
	5		Hayden Brown vs USC Upstate (11/25/2022)
	5		Josh Gray vs South Carolina St. (11/08/2022)
	J		jush oray vs south carolina st. (11/00/2022)





2022-23 South Carolina Men's Basketball Player Highs Analysis All games

Opponent - Individual Game Highs

Opponent - Individual Game Fighs			
POINTS	36		Emoni Bates vs Eastern Mich. (12/30/2022)
	28		Dayvion McKnight vs Western Ky. (12/22/2022)
	25		KJ Buffen at UAB (12/14/2022)
	24		Ezra Manjon at Vanderbilt (01/03/2023)
	24		James Bishop at George Washington (11/30/2022)
	24		James Moors vs Colorado St. (N) (11/17/2022)
FIELD GOALS MADE	13		Emoni Bates vs Eastern Mich. (12/30/2022)
	10		Dayvion McKnight vs Western Ky. (12/22/2022)
	10		KJ Buffen at UAB (12/14/2022)
	10		James Moors vs Colorado St. (N) (11/17/2022)
FIELD GOAL ATTEMPTS	25		Emoni Bates vs Eastern Mich. (12/30/2022)
	19		James Bishop at George Washington (11/30/2022)
FIELD GOAL PERCENTAGE (min 5 made)	.833	(10-12)	James Moors vs Colorado St. (N) (11/17/2022)
	.833	(5-6)	Patrick Cartier vs Colorado St. (N) (11/17/2022)
3 PT FG MADE	8	(0 0)	Emoni Bates vs Eastern Mich. (12/30/2022)
	5		Jordan Walker at UAB (12/14/2022)
	5		James Bishop at George Washington (11/30/2022)
3 PT FG ATTEMPTS	15		Emoni Bates vs Eastern Mich. (12/30/2022)
J FI I G ALLEMFIJ	13		Jordan Walker at UAB (12/14/2022)
3 PT FG PERCENTAGE (min 2 made)		(2.2)	
SFIFG PERCENTAGE (mm 2 made)	1.000	(2-2)	James Moors vs Colorado St. (N) (11/17/2022)
	.750	(3-4)	Jordan Wright at Vanderbilt (01/03/2023)
	.750	(3-4)	Garrett Hien vs Furman (N) (11/20/2022)
FREE THROWS MADE	10		Liam Robbins at Vanderbilt (01/03/2023)
	8		Ezra Manjon at Vanderbilt (01/03/2023)
	8		Dayvion McKnight vs Western Ky. (12/22/2022)
FREE THROW ATTEMPTS	15		Liam Robbins at Vanderbilt (01/03/2023)
	10		Dayvion McKnight vs Western Ky. (12/22/2022)
FREE THROW PERCENTAGE (min 3 made)	1.000	(6-6)	Jay Heath at Georgetown (12/03/2022)
	1.000	(5-5)	Jordan Walker at UAB (12/14/2022)
	1.000	(4-4)	KJ Buffen at UAB (12/14/2022)
	1.000	(4-4)	Foster Loyer vs Davidson (N) (11/18/2022)
	1.000	(3-3)	Eric Gaines at UAB (12/14/2022)
	1.000	(3-3)	James Bishop at George Washington (11/30/2022)
REBOUNDS	9		Qudus Wahab at Georgetown (12/03/2022)
	9		Trae Broadnax vs USC Upstate (11/25/2022)
	9		James Moors vs Colorado St. (N) (11/17/2022)
ASSISTS	8		James Bishop at George Washington (11/30/2022)
	8		Mike Bothwell vs Furman (N) (11/20/2022)
STEALS	4		Ezra Ausar vs East Carolina (N) (12/17/2022)
	3		Dayvion McKnight vs Western Ky. (12/22/2022)
	3		RJ Felton vs East Carolina (N) (12/17/2022)
	3		Primo Spears at Georgetown (12/03/2022)
	3		Brandon Murray at Georgetown (12/03/2022)
BLOCKED SHOTS	6		Liam Robbins at Vanderbilt (01/03/2023)
	3		Jamarion Sharp vs Western Ky. (12/22/2022)
			Trey Jemison at UAB (12/14/2022)
TURNOVERS	3		
	3		Trae Broadnax vs USC Upstate (11/25/2022)
			Trae Broadnax vs USC Upstate (11/25/2022) Javon Small vs East Carolina (N) (12/17/2022)
	6		Javon Small vs East Carolina (N) (12/17/2022)
	6 4 4		Javon Small vs East Carolina (N) (12/17/2022) Brendan Adams at George Washington (11/30/2022)
	6		Javon Small vs East Carolina (N) (12/17/2022) Brendan Adams at George Washington (11/30/2022) James Bishop at George Washington (11/30/2022)
	6 4 4 4 4 4		Javon Small vs East Carolina (N) (12/17/2022) Brendan Adams at George Washington (11/30/2022) James Bishop at George Washington (11/30/2022) Jalen Slawson vs Furman (N) (11/20/2022)
	6 4 4 4 4 4 4		Javon Small vs East Carolina (N) (12/17/2022) Brendan Adams at George Washington (11/30/2022) James Bishop at George Washington (11/30/2022) Jalen Slawson vs Furman (N) (11/20/2022) Garrett Hien vs Furman (N) (11/20/2022)
FOULS	6 4 4 4 4 4 4		Javon Small vs East Carolina (N) (12/17/2022) Brendan Adams at George Washington (11/30/2022) James Bishop at George Washington (11/30/2022) Jalen Slawson vs Furman (N) (11/20/2022) Garrett Hien vs Furman (N) (11/20/2022) Foster Loyer vs Davidson (N) (11/18/2022)
FOULS	6 4 4 4 4 4 4		Javon Small vs East Carolina (N) (12/17/2022) Brendan Adams at George Washington (11/30/2022) James Bishop at George Washington (11/30/2022) Jalen Slawson vs Furman (N) (11/20/2022) Garrett Hien vs Furman (N) (11/20/2022)

